

BENEFITS OF TODAY'S SESSION

CASHFLOW

MAINTAINING RELEVANCY

KEEP COMPETITION AT BAY



NETCONNECT Workforce Continuity Impacted by COVID-19 Roger Golland Presenter

THE NETCONNECT SOLUTION

02 BENEFITS TO THE CUSTOMER

03 BENEFITS TO THE RESELLER





RAPID

Provide customers a quick, inexpensive and simple Work-From-Home solution.

RELEVANT

NetConnect keeps your solution suite relevant in these challenging times.

ENABLER

Enable new technologies that **support Business Continuity.**

SUPPORT


Maintain a close relationship with customers helping them to ride-out current challenges.

THE NETCONNECT SOLUTION

NetConnect offers rapid enablement of work-fromhome capabilities. We do this by;

- Providing a simple solution that can be deployed with zero-touch.
- Support for existing BYO devices (staff can use their own equipment)
- Enabling mobility staff can work from anywhere
- Ensuring customer's IP is secure

This allows you to build ongoing engagement and increase loyalty with your customers.



How NetConnect Works



Operate on any Network

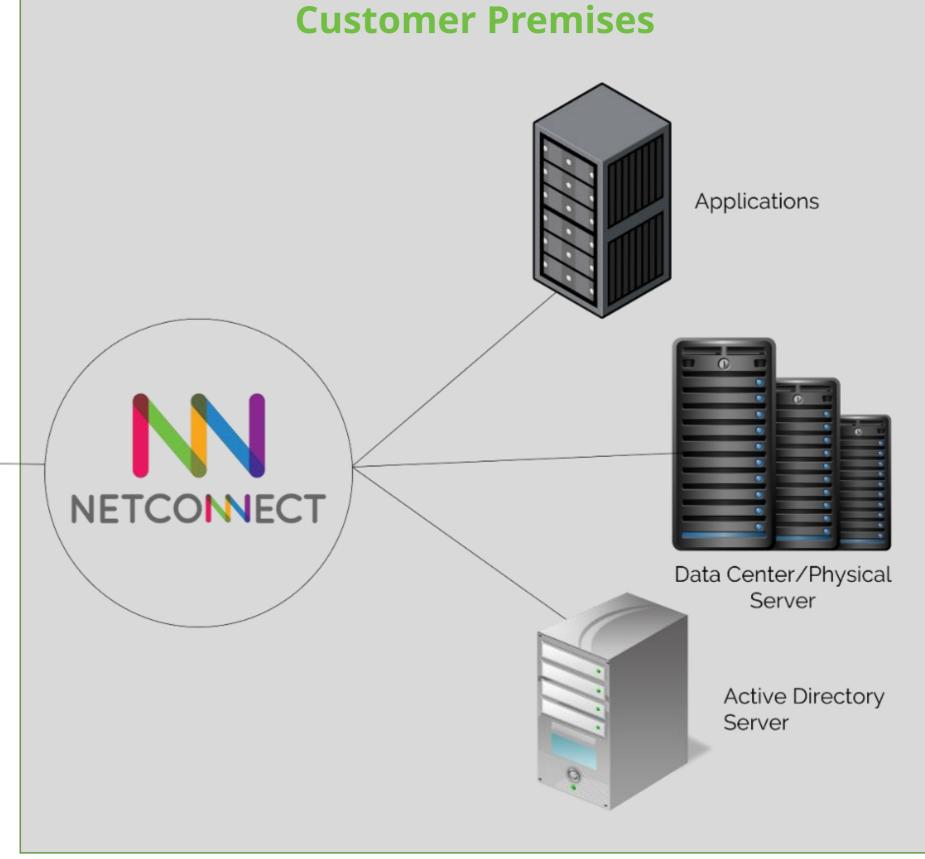
Users can access their office using any internet connection (NBN,4G/3G) via the existing office internet.



App or Browser

NetConnect supports any end-user device with connection to their desktop available through our mobile app (iOS & Android) or web browser





Safe & Secure



NetConnect operates with a built-in SSL certificate and Two-Factor Authentication meaning every user is protected with maximum security. No data is stored on the end-user device.

Network Diagram – Where We Install NetConnect



WHY CUSTOMERS BUY NETCONNECT?

Remote Working

Rapid enablement of workfrom-home capabilities. Easy to configure and use.

Secure

All remote working connections are provided through SSL and 2FA.

Cost-Effective Support

Reduce support issues on remote hardware.

Any Device

Access your own PC on any device using the App or Web Browser.

Local Printing

Users can print to any printer either at home or external to the office.

Simplified Environment

No dedicated VPNs or Firewalls. Deployed either to company server or individual PCs.

Customer Connections

Remain connected and of value to your customers.

Recurring Revenue

Continued cash-flow through annuity commissions

Quick To Start

Quick and easy to deploy – deployment services available if needed.

Increase Sales

Increase your customers' loyalty to your business and maintain sales during COVID-19.



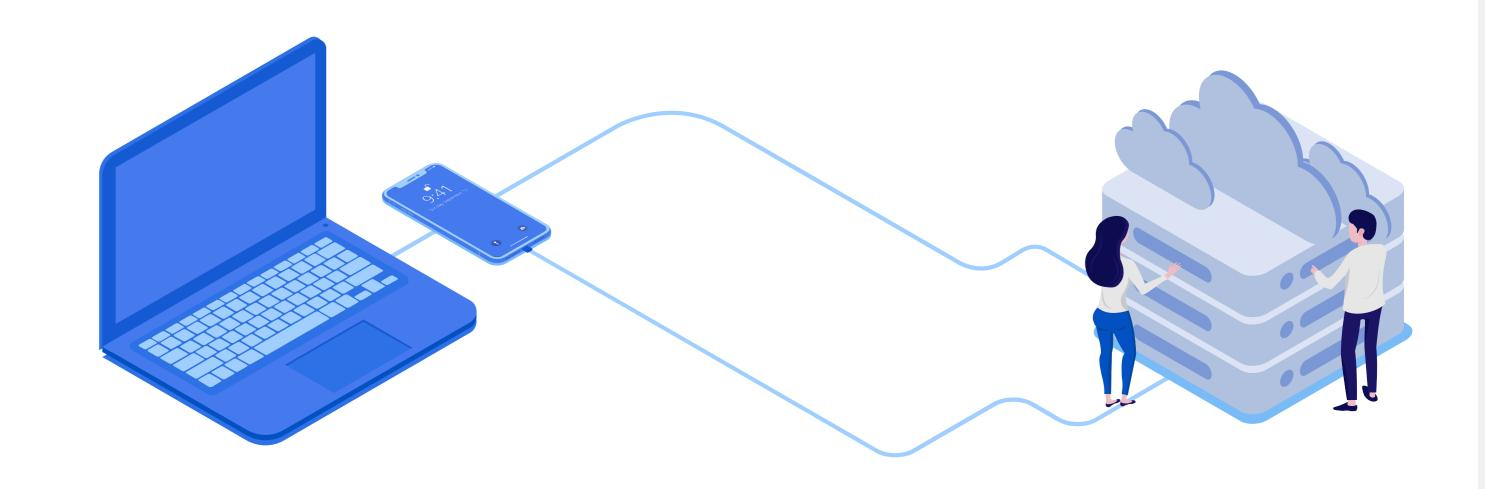
BENEFITS OF NETCONNECT FOR RESELLERS

Offer your customers the ability to keep their business operational while under lockdown allowing them to retain staff and remain connected. NetConnect keeps you relevant to your customers' needs while your competition is scrambling for ideas. This is a great conversation starter to introduce other business enablement solutions you may already sell, allowing you to grow new areas of revenue.



Ideal Customer Profile

NetConnect is an ideal solution for customers who have similar needs to those below



01 Mid-Market

employees. Need to enable staff to work remotely. For example an Electrician may want Admin staff at home but Sparkies on the road.

02 Remote Work

Immediate requirement for staff to **work remotely** due to COVID-19 but not sure how? How are admin staff accessing the network – is it secure? Access & use individual PCs that must be kept in the office.

03 On-Premise

Customers who need staff to

only software (i.e.

Accounting, Stock Control,

Appointment Bookings).

Assure these customers no
data will ever leave the office

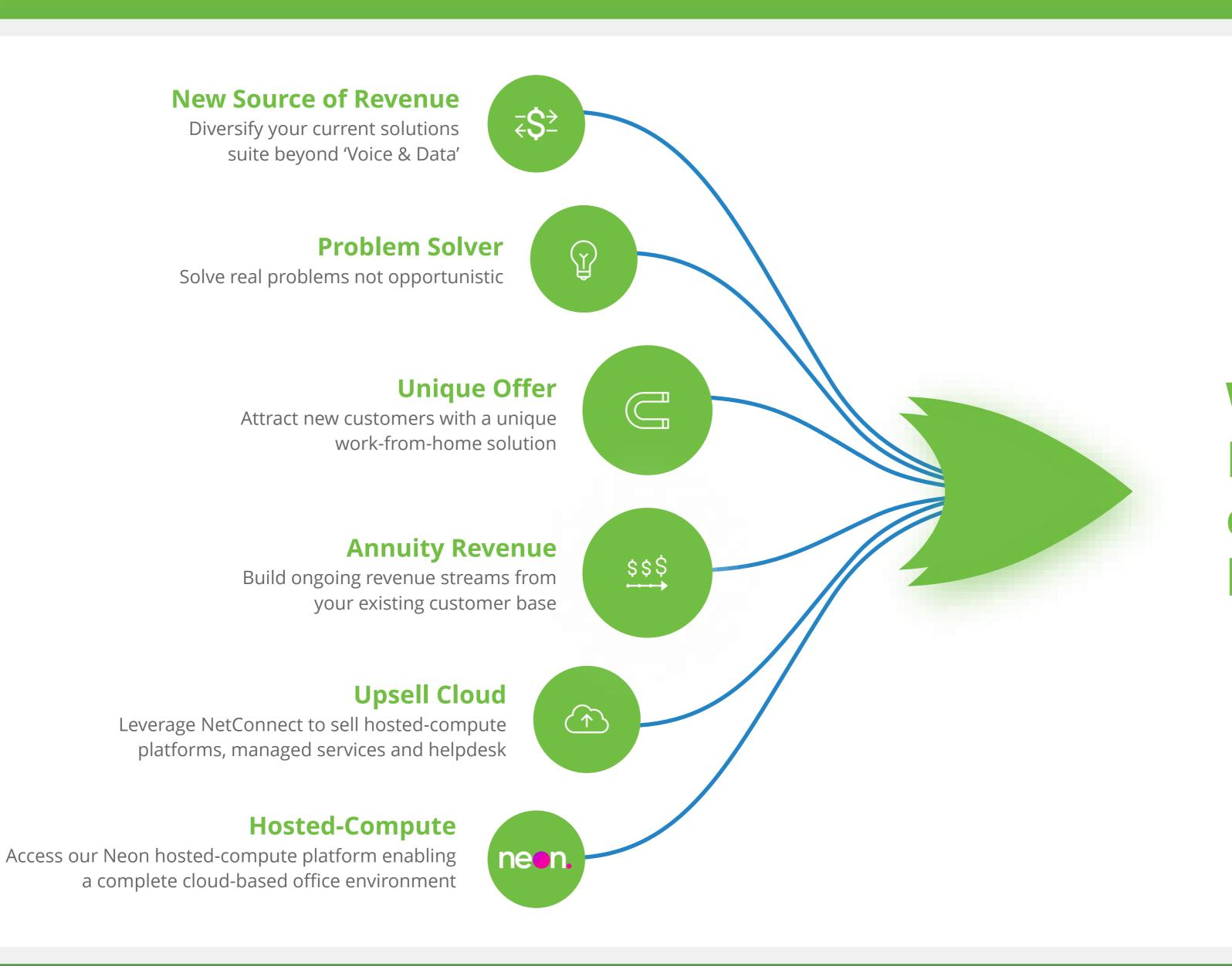
– only allow remote screen

control.

04 Cost Conscious

Want the remote working capability but **can't afford** major infrastructure changes.

NetConnect enables workfrom-home for as little as \$xx per user per month. With minimal or zero capex to get started.




What NetConnect offers your business?

Getting Started

Reseller Buy Price

> \$16.50 ex GST per license



Purchase Process

Orders Process

- Product Reseller Agreement
- 2. Organise Purchase through CAM

Next Steps...

