


## Making the grade.

Education environments, and the people that move through them, challenge signage every day. Inspire is engineered and built to pass every test. It's one-piece raised lettering and braille stays where it belongs. Top-load changeable inserts make updates easy and unwanted mischief difficult. Smooth durable surfaces are easy to clean, even with harsh sanitizing products. Inspire let's you bring on the inspiration with none of the frustration.





enthusiasm. Inspire is an intentionally designed signage system that helps you achieve all three.










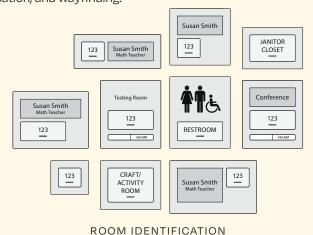


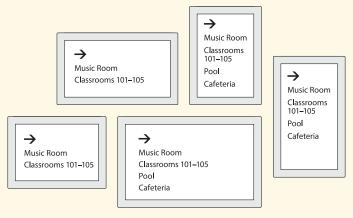
takeform.net/inspire

## Inspire is a complete interior sign system

All the sign types you need for code/safety, room identification, and wayfinding.







WAYFINDING DIRECTORIES/DIRECTIONALS