# N DIEGO STATE BASKETBA

15 NCAA Tournament Appearances (10 times in last 14 years) • Record 16-Time Mountain West Conference Champion

Contact: Richard Stern, Assistant Athletic Director - Media Relations (e-mail: rstern@sdsu.edu)

### LIVE COVERAGE

### TV/Stream: CBS

Andrew Catalon (play-by-play) Steve Lappas/Evan Washburn (analyst) Jonathan Segal (producer)



### Aztec Radio Network: San Diego Sports 760

(pregame starts at 2:30 p.m. PT) Ted Leitner (play-by-play) Jon Schaeffer (pre, half, post)



Live Stats: GoAztecs.com

### SCHEDULE / RESULTS

### Record: 24-9 | Home: 14-1, Away: 6-8, Neutral: 4-0 MW Record: 11-7 | Home: 8-1, Away: 3-6

	cneu	•	0	/n l
<u>Date</u>			Opponent (TV/Stream)	
<u>N.6</u>	17/15		CAL STATE FULLERTON (FS1)	•
<u>N.10</u>	17/15		at Brigham Young (ESPN+)	L, 65-74
<u>N.14</u>	rv/rv		LONG BEACH STATE (YurView)	W, 88-76
<u>N.17</u>	rv/rv	rv/rv	^vs. Saint Mary's (ESPN+)	W, 79-54
<u>N.19</u>	rv/rv		^vs. Washington (ESPN2)	ot-W, 100-97
N.25	rv/rv		#vs. California (MWN)	ot-W, 76-67
<u>N.27</u>	rv/rv		POINT LOMA NAZARENE (YurView)	W, 71-51
D.1	rv/rv		at UC San Diego (ESPN+)	W, 63-62
D.5	25/rv		at Grand Canyon (ESPNU)	L, 73-79
D.9	25/rv		UC IRVINE (FS1)	W, 63-62
D.19	rv/rv		SAINT KATHERINE (YurView)	W, 91-57
D.21	rv/rv		STANFORD (CBSSN)	W, 74-60
D.29	rv/rv	13/16	at Gonzaga (ESPN2)	W, 84-74
J.3	rv/rv		*FRESNO STATE (FS1)	W, 74-47
J.6	rv/rv		*UNLV (CBS)	W, 72-61
J.9	19/19			W, 81-78
J.13	19/19	/rv	*at New Mexico (CBS)	L, 70-88
J.17		rv/rv		
<u>J.20</u>	rv/24	rv/		
J.23	rv/rv		*WYOMING (CBSSN)	
J.30	rv/rv	rv/rv	*at Colorado State (CBSSN)	
F.3	rv/rv	17/17	*UTAH STATE (Fox)	W, 81-67
F.6	24/24		*at Air Force (FS1)	W, 77-64
F.9	24/24		*at Nevada (CBSSN)	•
F.13	rv/rv	rv/25	*COLORADO STATE (CBSSN)	W, 71-55
F.16		rv/rv		W, 81-70
F.20	19/19	rv/rv		L, 63-68
F.24	19/19		*at Fresno State (CBSSN)	W, 73-41
F.27	20/19		*SAN JOSE STATE (CBSSN)	W, 72-64
M.5	21/19		*at UNLV (CBSSN)	
M.8	21/19	rv/rv	*BOISE STATE (FS1)	
M.14			+at UNLV (QF) (CBSSN)	
M.15			+vs. Utah State (SF) (CBSSN)	
M.16			+vs. New Mexico (CH) (CBS)	
A C 11	. 17		. // // // // //	

- ^ Continental Tires Main Event (Las Vegas, Nev.)
- # SoCal Showcase (San Juan Capistrano, Calif.)
- + MW Tournament (Thomas & Mack Center, Las Vegas Nev.) - Mountain West Game.

### GAME 34 - MOUNTAIN WEST TOURNAMENT CHAMPIONSHIP

rv/rv [5-Seed] SAN DIEGO STATE AZTECS (24-9) vs. rv/-- [6-Seed] NEW MEXICO LOBOS (25-9)

Saturday, March 16 • 3 p.m. PT • Thomas & Mack Center • Las Vegas, Nev.

### **SAN DIEGO STATE**

Head Coach: Brian Dutcher Career Record: 175-56 (7th Season) Record at San Diego State: Same Record vs. New Mexico: 7-4



### **NEW MEXICO**

**SERIES INFORMATION** 

Home (Viejas Arena)...

Away (The Pit) .....

Dutcher vs. UNM.

Series: New Mexico leads, 50-45

Neutral (Thomas & Mack Center)...

SDSU as Top 25 Team..... 7-6 (H: 3-2, A: 4-2, N: 0-2)

vs. Top 25 UNM Team.....5-7 (H: 4-1, A: 0-4, N: 1-2)

Head Coach: Richard Pitino Career Record: 219-177 (12th season) Record at UNM: 60-40 (3rd season) Record vs. SDSU: 2-3

.29-14 (16-8)

.... San Diego State leads, 28-24

....7-4 (H: 4-1, A: 2-3, N: 1-0)

### **OFF THE BOUNCE** (through the games of March 15)

- The San Diego State men's basketball team, the 5-seed, which improved to 7-1 on that seed line at the Mountain West Tournament on Friday evening with its 86-70 victory against No. 18 Utah State plays the No. 6 seed New Mexico in the championship game on Saturday at 3 p.m. PT.
- The Aztecs and Lobos are meeting for the 96th time, with New Mexico holding a 50-45 advantage in the all-time series. In the Mountain West era, SDSU has a 28-24 lead in the series and is 1-2 at Thomas & Mack at Mountain West Tournament games. (complete results between San Diego State and New Mexico are listed in the columns on page 4 and 5)
- San Diego State advances to the championship game of the Mountain West tournament for the seventh consecutive year and the record 16th time in league history (tournament host UNLY is second with eight appearances).
- The Aztecs have been the No. 5 seed in the Mountain West Tournament on three previous occasions: 2002, 2003 & 2018. SDSU has an 8-1 record as the No. 5 seed and has won two tournament titles from that position (2002 & 2018). San Diego has faced New Mexico once as the No. 5 seed, an 82-75 Aztecs' victory in the 2018 championship game. In total the teams have met six times in the Mountain West era with UNM holding a 4-2 lead. This will be the fourth time they have met in the championship game. New Mexico has won two of the three; the 2012 and 2014 title games, but New Mexico wins, and the aforementioned 2018 win for San Diego State.
- The Aztecs had five double-digit scorers against Utah State, which is tied for their most in a game this season (also vs. Long Beach State
- After allowing Utah State's Darius Brown II to average 19.0 points per game in the regular season against the Aztecs, while shooting 44.4 percent (12-for-27) from the field and 43.8 percent (7-for-16) from the three-point arc. SDSU held him to eight points on Friday night on 3-of-11 shooting (27.3 percent) and 0-for-4 from three-point range.
- With its 86-70 win in the semifinal game of the 2024 Mountain West Championship, the Aztecs overcame their largest deficit, 17 points, in a win or loss, since a 20-point deficit at Colorado State on Feb. 4, 2022 (SDSU lost that game, 58-57).
- With its win over No. 18 Utah State, San Diego State improves to 14-9 (.609) under Brian Dutcher against AP Top-25 teams. The Aztecs were 29-98 (.228) against AP Top-25 teams prior to Dutcher taking over as head coach in 2017-18. SDSU's .609 winning percentage against AP Top-25 teams since the 2017-18 season is the highest in the country (min. 20 games). Rounding out the top 5 are Kansas (.602), Virginia (.591), Duke (.588) and Gonzaga (.587).
- San Diego State is 17-3 in its last 20 games at the Mountain West Tournament at Thomas & Mack Center. The Aztecs lone meeting against New Mexico in those 20 games was the team's 2018 Championship game win.
- San Diego State's 47 victories at Thomas & Mack Center since the start of the 2008-09 campaign (28 neutral and 19 road wins) are the most by any team in any building in which it has not played at least one home game. Villanova is second with 37 victories at Madison Square Garden.
- Since the start of the 2009-10 season, San Diego State has the SIXTH best record in the nation in neutral site games. The Aztecs are 68-32 (.680) in neutral site games in that timeframe, which includes a 31-10 mark at Thomas & Mack in the Mountain West Tournament.

### **A UNICORN**

Below is a list of men's basketball players who, in the history of the NCAA Tournament, with his team trailing, have scored a game-winning basket in the Final Four.

Rk.	Player	Yr.	Time Left
1.	Lamont Butler	2023	0.0 secs

### **SECOND HOME**

Below is a list of most victories by a team in a venue since the start of the 2008-09 campaign in which the team has not played a home game.

Rk.	Team	Venue	N-A	Wins
1.	San Diego State	TMC	28-19	47
2.	Villanova	MSG	26-11	37
3.	Kansas	TM	36-0	36
	Gonzaga	0A	36-0	36
5	New Marica State	NΛ	29-0	20

H-A - indicates how many of the victories have been on a neutral and away. TMC - Thomas & Mack Center, TM - T-Mobile Center, TMSG - Madison Square Garden, OA - Orleans Arena.

### WIN THE OPENER

Below is a look at the longest active conference tournament opening game win streaks. The Aztecs have won their first game of the league event each of the last 17 seasons.

KK.	leam	Years	Streak
1.	Gonzaga	1998-24	27
2.	Akron	2005-24	19
3.	San Diego State	2008-24	17

# San Diego State Aztecs:

2023-24 Record: 24-9 (H: 14-1; A: 6-8; N: 4-0) 11-7 MW 16-Time MW Champions, 15 Postseason Berths in Last 17 Years

- SDSU has won at least 19 games in 18 straight seasons SDSU has advanced to the postseason in 15 of the last 17 seasons in which a champion was crowned (2006 NCAA, 2007-09 NIT, 2010-15 NCAA, 2016 NIT, 2018, 2021-23 NCAA). SDSU has won 78 of last 83 gms. when leading at the half.
- SDSU has won its last 114-of-123 when having a higher FG pct.
- SDSU is SIXTH nationally in winning percentage (.741) since
- the beginning of the 2005-06 season.
  Since its founding in 1999, no men's basketball program has won more Mountain West championships (regular-season and tournament) than San Diego State's 16.
- Since 2006, SDSU's 14 appearances in its conference championship game are tied for second most in Division I.

appearances, incl. the program's first national title in 1989 His teams are 142-12 when owning a higher FG. Pct.

His teams are 110-12 when the opponent shoots 40 pct. or

His teams are 97-11 at home & 70-6 in its last 76 hm gms.

less from the floor.

2	Cade Alger Forward, 6-9, 196, SrSQ (AL-jer) Oakdale, Calif. (Ripon Christian HS/Seattle U)	PPG RPG APG FG 3FG FT 2023-24 0.3 0.4 0.1 0/5 0/2 2/2 MW 0.0 0.3 0.0 Career Highs: Pts: 6, Wyoming (1-30-21)   Rebs: 2, 3x, last: Saint Katherine (12-19-23)   Asts: 1, Saint Katherine (12-19-23)	Awarded a scholarship prior to the season after three years as a non-scholarship player After breaking his nose, made season debut vs. PLNU Played in a career-high 9 games in 2022-23 all off the bench Sank his first two career 3-point FGs vs. CSF (11-7-22) & Occidental (12-2-22) A career 37.5 percent FG shooter (9-of-24) Averages 15.9 points, 5.7 rebounds and 1.3 steals per 40 minutes played.
3	Micah Parrish Forward, 6-6, 195, Sr1L Detroit, Mich. (River Rouge HS/Oakland Univ.)	PPG RPG APG FG 3FG FT 2023-24 9.7 4.1 1.9 .391 .297 .733 MW 9.4 3.7 1.7 .381 .267 .879 Career Highs: Pts: 20, 3x, last: Wright St. (3-3-22)   Rebs: 12, 3x, last: W. Virginia (11-9-21)   Asts. 4, 9x, last: New Mexico (2-16-24)	1st double double as an Aztec (15 pts, 10 rebs) at UCSD (12-1-23) - 5th of career Multiple steals in 47 games (122 total - 2.6/g) 5+ rebs 68 times in 131 career games, incl. 7 games in double digits 22-6 at SDSU w/ 2+ 3F6M One t/o or less in 55 SDSU games (43-12) Shot .400+ in 72-of-131 games Equaled CH w/ 5-3-ptrs vs. CS Fullerton (11-6-23) 2021-22 Horizon League All-Def. Team
4	Jay Pal Forward, 6-9, 185, SrTR Omaha, Neb. (Omaha Central HS/Campbell)	PPG   RPG   APG   FG   3FG   FT	SH 16 pts vs. Utah State (2/3) on 5-of-5 FG, 2-of-2 3FGs & SH 7 rebs 6 of 36 career 10+pt games have come this year Has 2 or more blocks in a game 30 times (19-11) in his career, incl. 11 times at SDSU (9-2) SDSU is 7-0 when he knocks down at least one 3-pointer & 11-3 when he grabs at least 5 rebounds No. 3 in blocks & rebounding in Big South last year Averaged 12.3 pts (58.0% FG) & 6.9 rebs in 2022-23.
5	Lamont Butler  Guard, 6-2, 205, Sr3L  Moreno Valley, Calif. (Riverside Poly HS)	PPG   RPG   APG   FG   3FG   FT	2023 NCAA All-Tournament Team 2023 NCAA South Regional All-Tournament Team 2023-24 MW Def. Player of the Year 3x MW All-Def. Team Only player in Final Four history w/a game-winning bucket w/team trailing (vs. FAU, 4-1-23) SDSU is 34-8 when he has 10+ pts SDSU is 55-9 when he has 3+ assists & 30-7 when he has 4+ 1st career double double (11 pts., 10 rebs) came against Colorado State (2-13-24).
10	BJ Davis Guard, 6-2, 160, FrHS Modesto, Calif. (Modesto Christian HS)	PPG   RPG   APG   FG   3FG   FT	CH 5 pts vs. St. Katherine (12/19) A 4-star recruit ranked No. 17 PG in the nation by 247Sports.com Completed HS career with more than 1,400 pts, 500 rebs & 400 assits As a senior averaged 18.4 pts, 5.8 rebs, 4.4 assists & 1.9 steals Sac-Joaquin Section Division I champs, named a California All-State third-team honoree, Sac-Joaquin Section co-MVP, and Sacramento Bee Player of the Year as a senior.
11	Demarshay Johnson Jr. Forward, 6-9, 205, SoSQ Richmond, Calif. (Salesian College Prep)	PPG RPG APG FG 3FG FT 2023-24 0.4 1.0 0.1 3/7 - 0/5 MW 0.3 0.1 0.0 1/3 Career Highs: Pts: 8, Occidental (12-2-22)   Rebs: 8, Saint Katherine (12-19-23)   Asts: 1, 2x; last: UC Irvine (12-9-23)	Set CHs in pts (8) vs Occidental (12-2-22), rebs (8) vs. St. Katherine (12/19) 3-star recruit ranked the No. 27 center in the nation by 247Sports.com Was 101-12 in his HS career, including a 37-0 record in Tri-County Athletic League contests Was back-to-back (Fr. & So. yr) CIF North Coast Section Division III champion In first three HS yrs, Salesian HS finished ranked No. 16, No. 14 & No. 31 nationally, respectively.
12	Darrion Trammell  Guard, 5-10, 175, Sr1L (DAIRY-on TRAH-mel)  Marin City, Calif. (Saint Ignatius HS/CCSF/Seattle U)	PPG RPG APG FG 3FG FT 2023-24 7.9 2.2 3.3 3.85 3.08 8.17 MW 7.7 2.6 3.6 4.03 2.69 21/24 Career Highs: PIs: 39, Abilene Christian (3-11-22)   Rebs: 8, Utah Valley (1-12-22)   Asts: 13, Portland (12-30-20)	NCAA Tourney South Region Most Outsanding Player 11.2 pts (38.9 FG%), 3.8 rebs in 2023 NCAA Tourney Hit GW FT vs. Creighton to send SDSU to Final Four Has scored 10+ pts in 13 of last 24 gms (incl. St 17 at Gonzaga) SH 8 assists vs. SJSU (2/27) & 36 in the last 6 games (6.0) In 123 career gms: 10+ point gms: 80; 20+ point gms: 26 3+ assists in 84 of 123 gms (58-25 record) SDSU is 40-11 when he hits a three.
13	Jaedon LeDee Forward, 6-9, 240, Sr1L Houston, Texas (The Kinkaid School/Ohio State/TCU)	PPG RPG APG FG 3FG FT	1st-leam All-MWNo. 18 scorer in the nation (21.0 ppg) 43 10+pts gms at SDSU (71 gms) vs. 8 in 79 games at OSU & TCU Last 9 gms - 23.4 ppg - 57.1 F6%, 57.1 3F6%, 69.2 F7% Shot .500+ in 80 career games/47 as an Aztec One turnover or less in 121-of-151 gms 40-11 at SDSU when he has 5+ rebs 14 career double double, all w/SDSU & 12 in 32 games of the year No. 1 scorer & No. 3 rebounder in MW.
14	Reese Waters  Guard, 6-6, 212, JrTR Long Beach, Calif. (St. Bernard HS/Southern Calif.)	PPG   RPG   APG   FG   3FG   FT	Posted tirst career double double (11 pts, 12 rebs) vs. UCI (12/9) 2nd Aztec w/ 12 rebs in a game w/o an off board since 1999-00 34 career 10+ pt gms (24-10 overall & 13-5 at SDSU) Double figure scoring in 18-of-33 gms w/ SDSU 23 starts at SDSU are a career high 17-6 record when he hits multiple 3-ptrs (10-2 at SDSU) 2022-23 Pac-12 Sixth Player of the Year.
21	Miles Byrd  Guard, 6-7, 185, SoSQ Stockton, Calif. (Lincoln HS)	PPG RPG APG FG 3FG FT 2023-24 4.1 2.5 0.9 .376 .284 .846 MW 4.5 2.6 1.1 .403 .342 14/16 Career Highs: Pts: 13, New Mexico (1-13-24)   Rebs: 6, Saint Katherine (12-19-23)   Asts: 6, 2x, last: New Mexico (2-16-24)	CHs 13 pts at NM (1/13), 6 assts vs. Occidental (12/2/22) equal 2nd most for Frosh in the Dutcher/Fisher era (Chase Tapley 9 assists on 12/31/09) 10 pts at Utah State (2/20)CH 6 boards vs. St. Katherine (12/19) CH 4 blocks vs. New Mexico (2/16) Played 4 games last season & 29 this year 4-star prospect rated No. 89 nationally, No. 20 shooting guard & No. 10 overall in Calif.
<b>25</b>	Elijah Saunders Forward, 6-8, 225, SoSQ Phoenix, Ariz. (Sunnyslope HS)	PPG   RPG   APG   FG   3FG   FT	CH 21 starts this year 4 blocks vs. SMC are a team-high & most since Nathan Mensah swatted five vs. Ala. in the Sweet 16 All 10+ scoring gms (6 in total) have come this season SDSU is 10-2 when he grabs 5+ rebs 4-star prospect, 1,000-pt scorer & McDonald's All-American nominee As a HS Jr. & Sr., earned back-to-back Conference 6A Player of the Year, 6A Southwest Section Player of the Year.
40	Miles Heide Forward, 6-10, 224, FrHS North Bend, Wash. (Mount Si HS)  (HIGH-dee)	PPG RPG APG FG 3FG FT 2023-24 2.1 2.3 0.1 .646 0/3 7/19 MW 2.1 1.8 0.0 16/21 0/1 5/13 Career Highs: Pts: 6, at Air Force (2-6-24)   Rebs: 9, St. Katherine (12-19-23)   Asts: 2, Long Beach State (11-14-23)	1st career start vs. UCI (12/9) No. 40 nationally in off reb/40 mins (5.4/g) No. 32 power forward in the nation by 2475ports.com 2022-23 4A KingCo Player of the Year As a sr. averaged 17.4 pts (.687 FG), 13.4 rebs, 2.0 blks In 3 varsity seasons (not including 2020-21 due to COVID-19 pandemic) was 76-9, incl. 44-1 in league play & won 3 4A KingCo titles State champs in 2020, runner up in 2022 & 4th in 2023.

The only first year coach in the country to guide his team to the NCAA tournament in 2017-18 season.

At least 21 victories in each of his first 6 seasons as HC. A member of all of SDSU's record 16 MW championships. Helped Michigan to 3 NCAA national championship game

7th year Head Coach / 175-56 •

Dutcher

25th season at SDSU / 35th seasons overall

Brian

Post	SCHE	DULE/RESULTS		
Nov. 10	Date	Opponent (Television/Strea	m)	Note
Nov. 10 of 8 Brigham Young 1209-20	Oct. 30	CSU SAN MARCOS (exhibition)	W, 81-50	» The Aztecs and Cougars met for the first time despite being only 31 miles apart, and SDSU won its 30th consecutive exhibition game.
Nov. 14   ONG BEACH STATE notinest   W. 88-76   >> SOSU is 22-10 at home against the Beach, including wins in 10-of-the lost 11 at home since 1978 & are 8-0 in the Dutcher/Fisher Era vs. ISSU.	Nov. 6	CAL STATE FULLERTON (FS1)	W, 83-57	» San Diego State is 24-10 all-time against CSF; on its home floor SDSU is 15-4 against the Titans, incl. an 80-57 victory last season.
Nov. 17	Nov. 10	at Brigham Young (ESPN+)	L, 65-74	» San Diego State is 4-31 in games at the Marriott Center; overall Coach Dutcher is 3-3 vs. the Cougars.
Nov. 27 POINT LONA MAZARENE moves of W.7 6-67 > The Actes or 8 & 95. Gillfornia units series, and the Aztes move to 2-0 in the program's loct two meetings.  Nov. 27 POINT LONA MAZARENE moves with the Aztes or 8 & 95. Gillfornia units in 10-5 in the oll-time series, and the Aztes move to 2-0 in the program's loct two meetings.  POINT LONA MAZARENE moves with the Aztes or 8 & 95. Gillfornia units in 10-5 in the oll-time series and its 3-0 w/ UCSD as a Division Lopponents, including 1-0 or UC San Diego.  Dec. 9 or UCRIVINE are with the Aztes or 8 & 95. Sin home games sty and the See Lions. Since moving to DI, SDSU is 3-0 w/ a 19-pt win margin vs. PMLU.  Dec. 9 UCRIVINE are 1977. In Aztes victories.  Dec. 9 UCRIVINE are 1977. In Aztes victories.  Dec. 19 SAINT KATHERINE mortes with the Aztes of the Aztes	Nov. 14	LONG BEACH STATE (YurView)	W, 88-76	» SDSU is 22-10 at home against the Beach, including wins in 10-of-the last 11 at home since 1978 & are 8-0 in the Dutcher/Fisher Era vs. LBSU.
Nov. 25 POINT LONA MAZKRER Content W, 71-51 Son Diago (1981) Dec. 1 of U. Csan Diago (1981) W, 71-51 Son Diago (1981) W, 71-51 Son Diago (1981) Son Diago (1981) W, 71-57 Son Diago (1981) Son Diago (1981) W, 71-57 Son Diago (1981) Son Diago (1981) W, 71-79 Son Diago (1981) Son Diago (1981) W, 71-79 Son Diago (1981) Son Diago (19	Nov. 17	^vs. Saint Mary's (ESPN+)	W, 79-54	» Aztecs are one of two teams since the start of 2010-11 to hand Saint Mary's multiple 23 point or worse losses (also: Gonzaga)
Nov. 27   POINT LOMA NAZARRINE (notines)   W, 71-51   San Diago State is 10-5 all-time vs. PNLUL, but 9-1 at home against the Sea Lions. Since moving to DI, SDSU is 3-0 w/ a 19-pt win margin vs. PNLUL, but 9-1 at home against the Sea Lions. Since moving to DI, SDSU is 3-0 w/ a 19-pt win margin vs. PNLUL, but 9-1 at home against the Sea Lions. Since moving to DI, SDSU is 3-0 w/ a 19-pt win margin vs. PNLUL, but 9-1 at home against the Sea Lions. Since moving to DI, SDSU is 3-0 w/ a 19-pt win margin vs. PNLUL, but 9-1 at home against standard in the Sea Lions. Since moving to DI, SDSU is 3-0 w/ a 19-pt win margin vs. PNLUL, but 9-1 at home against standard in the Sea Lions. Since moving to DI, SDSU is 3-0 w/ s. Dec. 20 wind from 2019; Aztes visited 1-4 in the series incl. losses of 74-79 (12-7-16) & 73-79 (12-5-23) in appearances at GCU.  Dec. 29 LOUR WINE (SSI)	Nov. 19	^vs. Washington (ESPN2)	ot-W, 100-97	» SDSU & Washington are tied 3-3 in the all-time series, and the Aztecs move to 2-0 in the program's last two meetings.
Dec. 1 at UC San Diego (20%1) W, 63-62 » SDSU leads 14-0 in the all-time series and is 3-0 w/ UCSD as a Division I opponents, including 1-0 at UC San Diego.  Dec. 9 UC (RYNR ES) W, 63-62 » SDSU le 37-72 all-time & 9-3 in home games by an everage of 53-0 points.  Dec. 19 SANT KARHERINE (turber) W, 91-57 » SDSU ls 13-7 all-time & 9-3 in home games by an overage of 53-0 points.  Dec. 21 STANFORD (casts) W, 74-60 » SDSU ls 3-0 vs. the Firebrits and and hor won those games by an overage of 53-0 points.  Dec. 22 STANFORD (casts) W, 74-60 » SDSU le dost 7-1-56 in the all-time series; 27-w/r the Attests going 2-1 in games in Spokene. DSDU is 1-1-1 in the series for SDSU which horse was mining both matchups against Stanford in the two games played since 1997.  Dec. 29 at Gonzaga (store) W, 84-74 » SDSU leads the series 3-2 w/r the Attests going 2-1 in games in Spokene. DSDU is 2-1 in its last two meetings, both w/ Gonzaga notionly ranked.  Jan. 3 "FREND STATE (as) W, 74-74 » SDSU leads the series 3-2 w/r the Attests going 2-1 in games in Spokene. DSDU is 4-1 in the series for SDSU which horse was minine straight vs. ES  Jan. 6 "UNIV (cos) W, 74-61 » Attests one 9-1 in the leat 10 vs. UNIV in VA; Hod game 342 days w/o a loss. A hod a 2-6 game win streak snapped by UNIV in Viejos (2-22-20).  Jan. 9 "of San Joes State (ass) W, 81-78 » SDSU leads the series of location), and is 6-4 at The Event Center, but just 14-26 in San Joes against the Sportnes.  Jan. 13 "of New Mexico (ass) W, 71-59 » SDSU is 1-20 vs. Newdood in Viejos Arterna in the Were and is 1-4 to 1-lime of home vs. the WOMP Pack.  Jan. 20 "at Boise State (ass) W, 81-67 » SDSU is 1-20 vs. Newdood in Viejos Arterna in the Were and is 1-4 to 1-lime of home vs. the WOMP Pack.  Jan. 33 "WYOMINE (asson W, 81-67 » SDSU is 1-20 vs. Newdood in Viejos Arterna in the Were and is 1-4 to 1-lime of home vs. the Wolf Pack.  Jan. 33 "WYOMINE (asson W, 81-67 » SDSU is 1-20 vs. Newdood in Viejos Arterna in the lost six 8 a of those 1-by in sor the you double digits.  Feb. 3 "UNIA	Nov. 25	#vs. California (MWN)	ot-W, 76-67	» The Aztecs are 8-6 vs. California all-time ind. three neutral site wins.
Dec. 5 at Grand Canyon 1999.  Dec. 9 UK INVINE [15] W, 63-62  SDSU is 3-2 vis. He Firebitch and and has won those games by an average of 53.0 points.  Dec. 19 SAINT KATHERINE Tradewal W, 91-57  SSAINT KATHERINE Tradewal W, 91-57  SSAIN TRATHERINE Tradewal W, 91-57  SDSU is 3-0 vs. the Firebitch and and has won those games by an average of 53.0 points.  SDSU is 2-4 vs. the Cardinol with the Aztres wrining both macthups against Stanford in the two games played since 1997.  Dec. 29 at Gonzaga 1997.  W, 84-74  SDSU leads 17-5 foi the all-time series; 27-point win is the 2nd-highest in the series 50 SDU which has won nine straight vs. F5  Jan. 6 "UNIV cress" W, 74-61  Jan. 3 "FRESNO STATE (1911)  W, 74-47  SDSU leads 71-5 foi the all-time series; 27-point win is the 2nd-highest in the series for SDSU which has won nine straight vs. F5  Jan. 9 "at Son Jose State (1953)  W, 81-78  SDSU has won 12 straight (regardless of location), and is 6-4 on The Event Center, but just 14-26 in San Jose against the Spartans.  Jan. 13 "at New Mexica (1953)  W, 71-59  SDSU is 12-0 vs. Nevada in Vieiga Arena in the MW era and is 14-1 all-time at home vs. the Wolf Pack.  Jan. 20 "WYOMING (1953)  W, 81-64  SDSU is 1-8 all-time in Boiss w/ seven of the 12 meetings have been decided by 6 points or less.  Jan. 30 "at Colorado State (1953)  W, 81-65  SDSU is 1-8 all-time in Boiss w/ seven of the 12 meetings have been decided by 6 points or less.  Jan. 30 "at Colorado State (1953)  W, 81-67  SDSU is 1-8 all-time in Boiss w/ seven of the 12 meetings have been decided by 6 points or less.  Jan. 30 "at Colorado State (1953)  W, 81-67  SDSU is 1-8 all-time in Boiss w/ seven of the 12 meetings have been decided by 6 points or less.  Jan. 30 "at Colorado State (1953)  W, 81-67  SDSU is 1-8 all-time in Boiss w/ seven of the 12 meetings have been decided by 6 points or less.  Jan. 30 "at Colorado State (1953)  W, 81-67  SDSU is 1-8 all-time in Boiss w/ seven of the 12 meetings have been decided by 6 points or less.  Jan. 30 "at Colorado State (1953)	Nov. 27	POINT LOMA NAZARENE (YurView)	W, 71-51	» San Diego State is 10-5 all-time vs. PNLU, but 9-1 at home against the Sea Lions. Since moving to DI, SDSU is 3-0 w/a 19-pt win margin vs. PNLU.
Dec. 9 UC IRVINE (151)  Dec. 21 STANFORD (16500)  W. 74-60  SDSU is 3-9 vs. the Firebirds and and hos won those games by an average of 53.0 points.  Dec. 22 of Gorzaga (16700)  W. 74-67  SDSU leads 71-55 the Cardinal with the Aztecs winning both marchups against s160 for in the vog games played since 1997.  Dec. 29 of Gorzaga (16700)  W. 74-67  SDSU leads 71-56 the Cardinal with the Aztecs yaing 2-1 in games in Spakene. SDSU is 2-0 in its lost two meetings, both w/ Gorzaga nationally ranked.  Jan. 3 "FREND STATE (1911)  W. 74-47  SDSU leads 71-56 in the all-time series; 27-point win is the Tarch-highest in the series for SDSU which has wen nine straight vs. FS  Jan. 6 "UNIV (163)  W. 72-61  W. 72-62  W. 72-62  W. 72-61  W. 72-62  W. 72-	Dec. 1	at UC San Diego (ESPN+)	W, 63-62	» SDSU leads 14-0 in the all-time series and is 3-0 w/ UCSD as a Division I opponents, including 1-0 at UC San Diego.
Dec. 19 SAINT KATHERINE Technical  Dec. 29 STANFORD (2058)  W. 74-60  Dec. 29 at Gorzago (2059)  W. 84-74  SDSU is 2-4 vs. the Cordinal with the Aztress yoining both matchups against Stanford in the two games played since 1997.  Dec. 29 at Gorzago (2059)  W. 84-74  SDSU loads the series 3-2 w/ the Aztress going 2-1 in games in Spokene. SDSU is 2-0 in its lost two meetings, both w/ Gorzago antionlly ranked.  Jan. 3 "RESMO STATE (151)  W. 74-61  SAZES are 9-1 in the lost 10 vs. UNIV (161)  W. 72-64  W. 72-64  W. 72-64  W. 72-64  W. 72-64  W. 72-64  W. 72-64	Dec. 5	at Grand Canyon (ESPNU)	L, 73-79	» Return game from 2019; Aztecs trail 1-4 in the series incl. losses of 74-79 (12-7-16) & 73-79 (12-5-23) in appearances at GCU.
Dec. 21 STANFORD (26539) W, 74-60 » SDSU is 2-4 vs. the Cardinal with the Aztecs winning both matchups against Stanford in the two games played since 1997.  Dec. 29 of Gonzaga (1997) W, 84-74 » SDSU leads 71-56 in the all-time series; 27-point win is the 2nd-highest in the series for SDSU which has won nine straight vs. FS  Jan. 6 "UNIV (1905) W, 72-61 » Aztecs are 9-1 in the last 10 vs. UNIV in Vi; Had game 342 days w/o a loss 8, had a 26-game win streak snapped by UNIV in Vijeips (2-22-20).  Jan. 9 "at San Jose State (1958) W, 81-78 » SDSU bas won 12 straight (regardless of location), and is 6-4 of The Event Center, but just 14-26 in San Jose against the Spartons.  Jan. 13 "at New Mexico (1953) I, 70-88 » Aztecs' last 3 games at NMI, a 28-point win (85-57 on 1-29-20), SDSU's largest in The Pit in 43 games & Butler's buzzer-beater last year & this season.  Jan. 10 "at Row Mexico (1953) W, 71-59 » SDSU is 12-0 vs. Nevada in Viejas Azena in the MW era and is 14-1 all-time at home vs. the Wolf Pack.  Jan. 20 "at Boise State (1953) W, 81-65 » Aztecs are 32-11 vs. the courboys in San Diego intol. 19-5 in VA. SDSU has won 16 straight in VA and has not lost at home since 2007 vs. Wyoming.  Jan. 30 "at Colorado State (1953) W, 81-65 » SDSU is 12-0 in its lost 18 at CSU ind. a 4-2 record in Moby Azena in the last six & 3 of those 4 Aztec wins have been by double digits.  Feb. 3 "UTAH STATE (fies) W, 81-67 » SDSU is 12-6 in its lost 18 at CSU ind. a 4-2 record in Moby Azena in the last six & 3 of those 4 Aztec wins have been by double digits.  Feb. 10 "at Air Force (1951) W, 77-64 » The Aztecs are 25-17 all-time at USAFA; Aztecs are 9-2 in the last nine visits to Clume Azena, including wins in its last five, all by double digits.  Feb. 10 "at Air Force (1951) W, 77-64 » The Aztecs are 25-17 all-time at USAFA; Aztecs are 9-2 in the last nine visits to Clume Azena, including wins in its last five, all by double digits.  Feb. 10 "at Hart Next (1953) W, 77-64 » SDSU is 77-71 in games in Reno & 6-6 in Lawdor Events Center, w	Dec. 9	UC IRVINE (FS1)	W, 63-62	» SDSU is 13-7 all-time & 9-3 in home games vs. the Anteaters, but have met only three since 1997, all Aztec victories.
Dec. 29 at Gonzaga (15972) W, 84-74 SDSU leads the series 3-2 w/ the Aztecs going 2-1 in games in Spokane. SDSU is 2-0 in its last two meetings, both w/ Gonzaga nationlly ronked.  Jan. 6 *UNIV (165) W, 74-47 SDSU leads 71-56 in the all-time series; 27-point win is the 2nd-highest in the series for SDSU which has won nine straight vs. FS  Jan. 9 *Ta San Jose State (1659) W, 81-78 SDSU has won 12 straight (regardless of location), and is 6-4 at The Event Center, but just 14-26 in San Jose against the Spartons.  Jan. 13 *Ta New Mexico (165) W, 71-59 SDSU has won 12 straight (regardless of location), and is 6-4 at The Event Center, but just 14-26 in San Jose against the Spartons.  Jan. 17 *NEVADA (1659) W, 71-59 SDSU is 12-0 vs. Nevada in Viejas Arena in the MW era and is 14-1 all-time at home vs. the Wolf Pack.  Jan. 20 *Ta Boise State (165) L, 66-67 SDSU is 12-0 vs. Nevada in Viejas Arena in the MW era and is 14-1 all-time at home vs. the Wolf Pack.  Jan. 23 *WYOMING (1659) W, 81-65 Aztecs are 32-11 vs. the Cowboys in San Diego ind. 19-5 in VA. SDSU has won 16 straight in VA and has not lost at home since 2007 vs. Wyoming.  Jan. 30 *Ta Colorado State (1659) W, 81-65 SDSU is 12-6 in its lost 18 at CSU ind. a 4-2 record in Moby Arena in the lost six & 3 of those 4 Aztec wins have been by double digits.  Feb. 3 *UTAH STATE (1651) W, 77-64 SDSU is 77-7 in games in Rena & 6-6 in Lawlor Events Center, which included losses in its lost two appearances in the Radies; joined the MW in '13-14 & eight of those 10 wins are by double digits.  Feb. 13 *COLORADO STATE (1659) W, 81-70 SDSU is 77-7 in games in Rena & 6-6 in Lawlor Events Center, which included losses in its lost two appearances in the MW era.  Feb. 20 *Tal Utah State (1659) W, 81-70 SDSU is 17-7-1 in games in Rena & 6-6 in Lawlor Events Center, which included losses in its lost two appearances in the MW era.  Feb. 20 *Tal Utah State (1659) W, 77-64 SDSU is 17-7-1 in games in Rena & 6-6 in Lawlor Events Center, which included losses in its lost two appearances in	Dec. 19	SAINT KATHERINE (YurView)	W, 91-57	» SDSU is 3-0 vs. the Firebirds and and has won those games by an average of 53.0 points.
Jan. 3 "FRESNO STATE (153) W, 74-47 SDSU leads 71-56 in the all-time series; 27-point win is the 2nd-highest in the series for SDSU which has won nine straight vs. FS  Jan. 3 "at New Mexico (1653) L, 70-88 Aztecs are 9-1 in the last 10 vs. UNLV in Và; Hod gone 342 days w/o a loss & had a 26-game win streak snapped by UNLV in Viejas (2-22-20).  Jan. 3 "at New Mexico (1653) L, 70-88 Aztecs are 3-1 in the last 10 vs. UNLV in Và; Hod gone 342 days w/o a loss & had a 26-game win streak snapped by UNLV in Viejas (2-22-20).  Jan. 10 "NEVADA (16559) W, 71-59 SDSU has won 12 straight (regardless of location), and is 6-4 at The Event Center, but just 14-26 in Son Jose against the Sportons.  Jan. 10 "NEVADA (16559) W, 71-59 SDSU is 12-0 vs. Nevada in Viejas Arena in the MW era and is 14-1 all-time at home vs. the Wolf Pack.  Jan. 20 "at Boise State (1655) L, 66-67 SDSU is 12-0 vs. Nevada in Viejas Arena in the MW era and is 14-1 all-time at home vs. the Wolf Pack.  Jan. 30 "dt Colorado State (1659) W, 81-65 Aztecs are 32-11 vs. the Cowboys in San Diego ind. 19-5 in VA. SDSU has won 16 straight in VA and has not lost at home since 2007 vs. Wyoming.  Jan. 30 "dt Colorado State (1659) W, 81-67 SDSU is 12-6 in its last 18 at CSU ind. a 4-2 record in Moby Arena in the last six & 3 of those 4 Aztec wins have been by double digits.  Feb. 3 "UTAH STATE (1651) W, 77-64 SDSU is 12-6 in its last 18 at CSU ind. a 4-2 record in Moby Arena in the last six & 3 of those 4 Aztec wins have been by double digits.  Feb. 4 "at Foreigns) W, 81-67 SDSU is 17-7 in games in Reno & 6-6 in Lawlor Events Center, which included losses in its last two appearances in the facility.  Feb. 13 "COLORADO STATE (16590) W, 81-70 SDSU is 12-3 in the last 15 regardless of location; 21-4 vs. CSU in Viejas Arena & CSU's 11 point second half are its fewest in the MW era.  Feb. 20 "at Utah State (16590) W, 81-70 SDSU is 12-3 in the last 15 regardless of location; 21-4 vs. CSU in Viejas Arena & CSU's 11 point second half are its fewest in the MW era.  Feb. 21 "AT Fr	Dec. 21	STANFORD (CBSSN)	W, 74-60	» SDSU is 2-4 vs. the Cardinal with the Aztecs winning both matchups against Stanford in the two games played since 1997.
Jan. 6 "UNLY (ISS) W, 72-61    **Azters are 9-1 in the last 10 vs. UNLY in VA; Had gone 342 days w/o a loss & had a 26-game win streak snapped by UNLY in Yiejas (2-22-20).  Jan. 9 "at San Jose State (ISSS) W, 81-78    **Azters lest 3 games at NM; a 28-point win (85-57 on 1-29-20), SDSU's largest in The Pit in 43 games & Butler's buzzer-beater last year & this season.  Jan. 17 "NEVADA (ISSSI) W, 71-59    **SDSU is 12-0 vs. Nevado in Vieigs Areno in the MW era and is 14-1 all-lime at home vs. the Wolf Pack.  Jan. 20 "at Boise State (ISSS) L, 66-67    **SDSU is 12-0 vs. Nevado in Vieigs Areno in the MW era and is 14-1 all-lime at home vs. the Wolf Pack.  Jan. 20 "at Boise State (ISSSI) L, 66-67    **SDSU is 14-8 all-lime in Boise w/ seven of the 12 meetings have been decided by 6 points or less.  Jan. 30 "at Colorado State (ISSSI) L, 66-67    **SDSU is 14-8 all-lime in Boise w/ seven of the 12 meetings have been decided by 6 points or less.  Jan. 30 "at Colorado State (ISSSI) L, 66-67    **SDSU is 12-6 in its last 18 at CSU ind. a 4-2 record in Moby Arena in the last six & 3 of those 4 Azter wins have been by double digits.  Feb. 3 "UTAH STATE (IFEC) W, 77-64    **The Azters are 25-17 all-time at USAFA; Azters are 9-2 in the last nine visits to Quine Arena, including wins in its last five, all by double digits.  Feb. 13 "COLORADO STATE (ISSSI) W, 77-64    **The Azters are 25-17 all-time at USAFA; Azters are 9-2 in the last nine visits to Quine Arena, including wins in its last five, all by double digits.  Feb. 20 "at Nevada (ISSSI) W, 71-55    **SDSU is 12-3 in the last 15 regardless of location; 21-4 vs. CSU in Vieigs Arena & CSU's 11 point second half are its fewest in the MW era.  Feb. 20 "at Utah State (ISSSI) W, 73-41    **SDSU is 13-3 in the last 15 regardless of location; 21-4 vs. CSU in Vieigs Arena & CSU's 11 point second half are its fewest in the MW era.  Feb. 20 "at Utah State (ISSSI) W, 73-41    **SDSU is 13-4 in Save Mart Center and have won the last six including a limiting the Bulldags to 84 points	Dec. 29	at Gonzaga (ESPN2)	W, 84-74	» SDSU leads the series 3-2 w/ the Aztecs going 2-1 in games in Spokane. SDSU is 2-0 in its last two meetings, both w/ Gonzaga nationlly ranked.
Jan. 9 "at San Jose State (1955) W, 81-78 » SDSU has won 12 straight (regardless of location), and is 6-4 at The Event Center, but just 14-26 in San Jose against the Spartans.  Jan. 17 "NEVADA (1955) W, 71-59 » SDSU is 12-0 vs. Nevada in Viejas Arena in the MW era and is 14-1 all-time at home vs. the Wolf Pack.  Jan. 20 "at Boise State (1955) L, 66-67 » SDSU is 12-0 vs. Nevada in Viejas Arena in the MW era and is 14-1 all-time at home vs. the Wolf Pack.  Jan. 23 "WYOMING (1955) W, 81-65 » Aztecs are 32-11 vs. the Cowboys in San Diego incl. 19-5 in VA. SDSU has won 16 straight in VA and has not lost at home since 2007 vs. Wyoming.  Jan. 30 "at Colorado State (1955) L, 71-79 » SDSU is 12-6 in its last 18 at CSU incl. a 4-2 record in Moby Arena in the last six. & 3 of those 4 Aztec wins have been by double digits.  Feb. 3 "UTAH STATE (1951) W, 77-64 » The Aztecs are 25-17 all-time at USAFA; Aztecs are 9-2 in the last nine visits to Gune Arena, including wins in its last flow, all by double digits.  Feb. 9 "at Nevada (1955) W, 77-54 » Overall SDSU is 7-7 in games in Reno & 6-6 in Lawlor Events Center, which included losses in its last two appearances in the facility.  Feb. 10 "at Utah State (1955) W, 81-70 » SDSU is 12-3 in the last 15 regardless of location; 21-4 vs. CSU in Viejas Arena & CSU's 11 point second half are its fewest in the MW era.  Feb. 20 "at Utah State (1955) W, 81-70 » SDSU is 12-3 in the last 15 regardless of location; 21-4 vs. CSU in Viejas Arena & CSU's 11 point second half are its fewest in the MW era.  Feb. 20 "at Utah State (1955) W, 81-70 » SDSU is 12-8 in the last 15 regardless of location; 21-4 vs. CSU in Viejas Arena & CSU's 11 point second half are its fewest in the MW era.  Feb. 20 "at Utah State (1955) W, 81-70 » SDSU is 11-4 in Sove Mart Center and has won the last six including a limiting the Bulldags to 84 points combined in its last two games in Fresno.  Feb. 20 "at Utah State (1955) W, 72-64 » The Aztecs ara 33-8 all-time vs. SDSU at home incl. 13-0 at VA and are 19-1 in their lo	<u>Jan. 3</u>	*FRESNO STATE (FS1)	W, 74-47	» SDSU leads 71-56 in the all-time series; 27-point win is the 2nd-highest in the series for SDSU which has won nine straight vs. FS
Jan. 13 "at New Mexico (IGS) Jan. 17 "NEVADA (IGSSN) Jan. 20 "at Boise State (IGS) Jan. 20 "at Boise State (IGS) Jan. 21 "WYOMING (IGSSN) Jan. 22 "WYOMING (IGSSN) Jan. 23 "WYOMING (IGSSN) Jan. 24 "AT Fore IT STATE (IGS) Jan. 25 "AT Colorado State (IGSSN) Jan. 26 "at Colorado State (IGSSN) Jan. 27 "AT STATE (IGS) Jan. 28 "WYOMING (IGSSN) Jan. 29 "AT Colorado State (IGSSN) Jan. 20 "at Air Fore (ISS) Jan. 20 "at Nevada (IGSSN) Jan. 20 "at Utah State	<u>Jan. 6</u>	*UNLV (CBS)	W, 72-61	» Aztecs are 9-1 in the last 10 vs. UNLV in VA; Had gone 342 days w/o a loss & had a 26-game win streak snapped by UNLV in Viejas (2-22-20).
Jan. 17 *NEVADA (18589) W, 71-59 *SDSU is 12-0 vs. Nevada in Viejas Arena in the MW era and is 14-1 all-time at home vs. the Wolf Pack.  Jan. 20 *at Boise State (185) L, 66-67 *SDSU is 4-8 all-time in Boise w/ seven of the 12 meetings have been decided by 6 points or less.  Jan. 23 *WYOMING (18589) W, 81-65 *Aztecs are 32-11 vs. the Cowboys in San Diego incl. 19-5 in VA. SDSU has won 16 straight in VA and has not lost at home since 2007 vs. Wyoming.  Jan. 30 *at Colorado State (1858) L, 71-79 *SDSU is 12-6 in its last 18 at CSU incl. a 4-2 record in Moby Arena in the last six & 3 of those 4 Aztec wins have been by double digits.  Feb. 3 *UTAH STATE (1860) W, 81-67 *SDSU is 10-0 vs. Utah State at home since the Aggies joined the MW in '13-14 & eight of those 10 wins are by double digits.  Feb. 6 *at Air Force (1931) W, 77-64 *The Aztecs are 25-17 all-time at USAFA; Aztecs are 9-2 in the last nine visits to Clune Arena, including wins in its last five, all by double digits.  Feb. 13 *COLORADO STATE (18589) Ot-1, 60-77 *Overall SDSU is 7-7 in games in Reno & 6-6 in Lawlor Events Center, which included losses in its last two appearances in the facility.  Feb. 13 *COLORADO STATE (18599) W, 71-55 *SDSU is 12-3 in the last 15 regardless of location; 21-4 vs. CSU in Viejas Arena & CSU's 11 point second half are its fewest in the MW era.  Feb. 20 *at Utah State (18599) W, 71-55 *SDSU is 1-3 average margin of victory since 2019-20 is largest by any opponent in at least 25 years; 8-2 in last 10 vs. UNM at home.  Feb. 24 *at Fresno State (18599) W, 73-41 *SDSU in 11-4 in Save Mart Center and has won the last six including a limiting the Bulldogs to 84 points combined in its last two games in Fresno.  Feb. 27 *SAN JOSE STATE (1859) W, 72-64 *SDSU is 11-4 in Save Mart Center and hos won the last six including a limiting the Bulldogs to 84 points combined in its last two games in Fresno.  **SDSU is 14-8 vs. UNIV (apv location); SDSU 13-2 in its last 15 games vs. UNIV at Thomas & Mack Center; Las Vegas, Nev.)  **Mountain West	<u>Jan. 9</u>	*at San Jose State (CBSSN)	W, 81-78	» SDSU has won 12 straight (regardless of location), and is 6-4 at The Event Center, but just 14-26 in San Jose against the Spartans.
Jan. 20 "at Boise State (185)	<u>Jan. 13</u>	*at New Mexico (CBS)	L, 70-88	» Aztecs' last 3 games at NM; a 28-point win (85-57 on 1-29-20), SDSU's largest in The Pit in 43 games & Butler's buzzer-beater last year & this season.
Azers are 32-11 vs. the Cowboys in San Diego incl. 19-5 in VA. SDSU has won 16 straight in VA and has not lost at home since 2007 vs. Wyoming.  Jan. 30 *at Colorado State (68580) L, 71-79 *SDSU is 12-6 in its last 18 at CSU incl. a 42 record in Moby Arena in the last six & 3 of those 4 Aztec wins have been by double digits.  Feb. 3 *UTAH STATE (Fes.) W, 81-67 *SDSU is 10-0 vs. Utah State at home since the Aggies joined the MW in '13-14 & eight of those 10 wins are by double digits.  Feb. 6 *at Air Force (FS1) W, 77-64 *The Aztecs are 25-17 all-time at USAFA; Aztecs are 9-2 in the last nine visits to Clune Arena, including wins in its last five, all by double digits.  Feb. 9 *at Nevada (68580) ot-1, 60-77 *Overall SDSU is 7-7 in games in Reno & 6-6 in Lawlor Events Center, which included losses in its last two appearances in the facility.  Feb. 13 *COLORADO STATE (68590) W, 71-55 *SDSU is 12-3 in the last 15 regardless of location; 21-4 vs. CSU in Viejas Arena & CSU's 11 point second half are its fewest in the MW era.  Feb. 20 *at Utah State (68590) L, 63-68 *SDSU is 5-5 at USU in the MW era & the Aggies snapped San Diego State's 5-game win streak in the series with its victory.  Feb. 24 *at Fresno State (68590) W, 73-41 *SDSU is 11-4 in Save Mart Center and has won the last six including a limiting the Bulldogs to 84 points combined in its last two games in Fresno.  Feb. 27 *SAN JOSE STATE (68590) W, 72-64 *The Aztecs are 33-8 all-time vs. SJSU at home incl. 13-0 at VA and are 19-1 in their last 20 regardless of location, including the last 12 in a row.  March 14 *In UNIV (GF)* (68590) Ot-1, 77-79 *San Diego State is 8-4 all-time at home against the Broncos & its 20-pt loss at VA last year, is Boise State's second worst MW road loss since 2013-14.  Mountain West Championship (Thomas & Mack Center; Las Vegas, Nev.)  March 14 *In UNIV (GF)* (68590) Ot-W, 74-71 *San Diego State has won Mountesin West tourney titles in 2002, 2006, 2010, 2011, 2018, 2021 & 2023 and is in search of its eighth title in 2024.	<u>Jan. 17</u>	*NEVADA (CBSSN)	W, 71-59	» SDSU is 12-0 vs. Nevada in Viejas Arena in the MW era and is 14-1 all-time at home vs. the Wolf Pack.
Jan. 30 *at Colorado State (18581) L, 71-79 » SDSU is 12-6 in its last 18 at CSU incl. a 4-2 record in Moby Arena in the last six & 3 of those 4 Aztec wins have been by double digits.  Feb. 3 *UTAH STATE (1961) W, 81-67 » SDSU is 10-0 vs. Utah State at home since the Aggies joined the MW in '13-14 & eight of those 10 wins are by double digits.  Feb. 6 *at Air Force (1951) W, 77-64 » The Aztecs are 25-17 all-time at USAFA; Aztecs are 9-2 in the last nine visits to Clune Arena, including wins in its last five, all by double digits.  Feb. 9 *at Nevada (18581) ot-1, 60-77 » Overall SDSU is 7-7 in games in Reno & 6-6 in Lawlor Events Center, which included losses in its last two appearances in the facility.  Feb. 13 *COLORADO STATE (18581) W, 71-55 » SDSU is 12-3 in the last 15 regardless of location; 21-4 vs. CSU in Viejas Arena & CSU's 11 point second half are its fewest in the MW era.  Feb. 16 *NEW MEXICO (1951) W, 81-70 » The Aztecs 17.8 average margin of victory since 2019-20 is largest by any opponent in at least 25 years; 8-2 in last 10 vs. UNIM at home.  Feb. 20 *at Utah State (18581) L, 63-68 » SDSU is 5-5 at USU in the MW era & the Aggies snapped San Diego State's 5-game win streak in the series with its victory.  Feb. 24 *at Fresno State (18581) W, 73-41 » SDSU is 11-4 in Save Mart Center and has won the last six including a limiting the Bulldags to 84 points combined in its last two games in Fresno.  Feb. 27 *SAN JOSE STATE (18591) W, 72-64 » The Aztecs are 33-8 all-time vs. SJSU at home incl. 13-0 at VA and are 19-1 in their last 20 regardless of location, including the last 12 in a row.  March 5 *at UNLV (18580) L, 58-62 » Aztecs 21-3 in last 24 vs. UNLV (any location); SDSU 13-2 in its last 15 games vs. UNLV at Thomas & Mack Center  March 14 [4] at UNLV (QF) (18580) of-W, 74-71 » San Diego State is 8-4 all-time at home against the Broncos & its 20-pt loss at VA last year, is Boise State's second worst MW road loss since 2013-14.  Mountain West Championship (Thomas & Mack Center; Las Vegas, Nev.)  Marc	<u>Jan. 20</u>	*at Boise State (CBS)	L, 66-67	» SDSU is 4-8 all-time in Boise w/ seven of the 12 meetings have been decided by 6 points or less.
Feb. 3 *UTAH STATE (fex) W, 81-67 » SDSU is 10-0 vs. Utah State at home since the Aggies joined the MW in '13-14 & eight of those 10 wins are by double digits.  Feb. 6 *at Air Force (FS1) W, 77-64 » The Aztecs are 25-17 all-time at USAFA; Aztecs are 9-2 in the last nine visits to Clune Arena, including wins in its last five, all by double digits.  Feb. 9 *at Nevada (cassin) of L, 60-77 » Overall SDSU is 7-7 in games in Reno & 6-6 in Lawlor Events Center, which included losses in its last two appearances in the facility.  Feb. 13 *COLORADO STATE (cassin) W, 71-55 » SDSU is 12-3 in the last 15 regardless of location; 21-4 vs. CSU in Viejas Arena & CSU's 11 point second half are its fewest in the MW era.  Feb. 16 *NEW MEXICO (FS1) W, 81-70 » The Aztecs 17.8 average margin of victory since 2019-20 is largest by any opponent in at least 25 years; 8-2 in last 10 vs. UNM at home.  Feb. 20 *at Utah State (cassin) L, 63-68 » SDSU is 5-5 at USU in the MW era & the Aggies snapped San Diego State's 5-game win streak in the series with its victory.  Feb. 24 *at Fresno State (cassin) W, 73-41 » SDSU is 11-4 in Save Mart Center and has won the last six including a limiting the Bulldogs to 84 points combined in its last two games in Fresno.  Feb. 27 *SAN JOSE STATE (cassin) W, 72-64 » The Aztecs are 33-8 all-time vs. SJSU at home incl. 13-0 at Van and are 19-1 in their last 20 regardless of location, including the last 12 in a row.  March 5 *at UNLV (cassin) L, 58-62 » Aztecs 21-3 in last 24 vs. UNLV (any location); SDSU 13-2 in its last 15 games vs. UNLV at Thomas & Mack Center; Las Vegas, Nev.)  March 14 [4] at UNLV (QF) (cassin) of W, 74-71 » San Diego State has won Mountesin West tourney titles in 2002, 2006, 2010, 2011, 2018, 2021 & 2023 and is in search of its eighth title in 2024.  March 15 [1] vs. Utah State (SF) (cassin) W, 86-70 » SDSU is 44-17 (.721) all-time at the MW Championship, representing the best overall record in league history.	<u>Jan. 23</u>	*WYOMING (CBSSN)	W, 81-65	» Aztecs are 32-11 vs. the Cowboys in San Diego incl. 19-5 in VA. SDSU has won 16 straight in VA and has not lost at home since 2007 vs. Wyoming.
Feb. 6	<u>Jan. 30</u>	*at Colorado State (CBSSN)	L, 71-79	» SDSU is 12-6 in its last 18 at CSU incl. a 4-2 record in Moby Arena in the last six & 3 of those 4 Aztec wins have been by double digits.
Feb. 9 *at Nevada ((855M)   Ot-L, 60-77   Overall SDSU is 7-7 in games in Reno & 6-6 in Lawlor Events Center, which included losses in its last two appearances in the facility.  Feb. 13 *COLORADO STATE ((855M)   W, 71-55   SDSU is 12-3 in the last 15 regardless of location; 21-4 vs. CSU in Viejas Arena & CSU's 11 point second half are its fewest in the MW era.  Feb. 16 *NEW MEXICO ((51)   W, 81-70   W, 81-70   The Aztecs 17.8 average margin of victory since 2019-20 is largest by any opponent in at least 25 years; 8-2 in last 10 vs. UNM at home.  Feb. 20 *at Utah State ((855M)   L, 63-68   SDSU is 5-5 at USU in the MW era & the Aggies snapped San Diego State's 5-game win streak in the series with its victory.  Feb. 24 *at Fresno State ((855M)   W, 73-41   SDSU is 11-4 in Save Mart Center and has won the last six including a limiting the Bulldogs to 84 points combined in its last two games in Fresno.  Feb. 27 *SAN JOSE STATE ((855M)   W, 72-64   STAN JOSE STAN JOSE STATE ((855M)   W, 72-64   STA	<u>Feb. 3</u>	*UTAH STATE (Fox)	W, 81-67	» SDSU is 10-0 vs. Utah State at home since the Aggies joined the MW in '13-14 & eight of those 10 wins are by double digits.
Feb. 13 *COLORADO STATE (GBSSN) W, 71-55 » SDSU is 12-3 in the last 15 regardless of location; 21-4 vs. CSU in Viejas Arena & CSU's 11 point second half are its fewest in the MW era.  Feb. 16 *NEW MEXICO (FSI) W, 81-70 » The Aztecs 17.8 average margin of victory since 2019-20 is largest by any opponent in at least 25 years; 8-2 in last 10 vs. UNM at home.  Feb. 20 *at Utah State (GBSSN) L, 63-68 » SDSU is 5-5 at USU in the MW era & the Aggies snapped San Diego State's 5-game win streak in the series with its victory.  Feb. 24 *at Fresno State (GBSSN) W, 73-41 » SDSU is 11-4 in Save Mart Center and has won the last six including a limiting the Bulldogs to 84 points combined in its last two games in Fresno.  Feb. 27 *SAN JOSE STATE (GBSSN) W, 72-64 » The Aztecs are 33-8 all-time vs. SJSU at home incl. 13-0 at VA and are 19-1 in their last 20 regardless of location, including the last 12 in a row.  March 5 *at UNLV (GBSSN) L, 58-62 » Aztecs 21-3 in last 24 vs. UNLV (any location); SDSU 13-2 in its last 15 games vs. UNLV at Thomas & Mack Center  March 8 *BOISE STATE (FSI) ot-L, 77-79 » San Diego State is 8-4 all-time at home against the Broncos & its 20-pt loss at VA last year, is Boise State's second worst MW road loss since 2013-14.  Mountain West Championship (Thomas & Mack Center; Las Vegas, Nev.)  March 14 [4] at UNLV (QF) (GBSSN) ot-W, 74-71 » San Diego State has won Mountesin West tourney titles in 2002, 2006, 2010, 2011, 2018, 2021 & 2023 and is in search of its eighth title in 2024.  **SDSU is 44-17 (721) all-time at the MW Championship, representing the best overall record in league history.	<u>Feb. 6</u>	*at Air Force (FS1)	W, 77-64	» The Aztecs are 25-17 all-time at USAFA; Aztecs are 9-2 in the last nine visits to Clune Arena, including wins in its last five, all by double digits.
Feb. 16 *NEW MEXICO (151) W, 81-70 * The Aztecs 17.8 average margin of victory since 2019-20 is largest by any opponent in at least 25 years; 8-2 in last 10 vs. UNM at home.  Feb. 20 *at Utah State (1858) L, 63-68 * SDSU is 5-5 at USU in the MW era & the Aggies snapped San Diego State's 5-game win streak in the series with its victory.  Feb. 24 *at Fresno State (1858) W, 73-41 * SDSU is 11-4 in Save Mart Center and has won the last six including a limiting the Bulldogs to 84 points combined in its last two games in Fresno.  Feb. 27 *SAN JOSE STATE (1858) W, 72-64 * The Aztecs are 33-8 all-time vs. SJSU at home incl. 13-0 at VA and are 19-1 in their last 20 regardless of location, including the last 12 in a row.  March 5 *at UNLV (1888) L, 58-62 * Aztecs 21-3 in last 24 vs. UNLV (1988) (1988) (1988) STATE (1851) Ot-L, 77-79 * San Diego State is 8-4 all-time at home against the Broncos & its 20-pt loss at VA last year, is Boise State's second worst MW road loss since 2013-14.  Mountain West Championship (Thomas & Mack Center; Las Vegas, Nev.)  March 14 [4] at UNLV (QF) (1988) Ot-W, 74-71 * San Diego State has won Mountesin West tourney titles in 2002, 2006, 2010, 2011, 2018, 2021 & 2023 and is in search of its eighth title in 2024.  March 15 [1] vs. Utah State (SF) (1988) W, 86-70 * SDSU is 44-17 (721) all-time at the MW Championship, representing the best overall record in league history.	<u>Feb. 9</u>	*at Nevada (CBSSN)	ot-L, 60-77	» Overall SDSU is 7-7 in games in Reno & 6-6 in Lawlor Events Center, which included losses in its last two appearances in the facility.
*at Utah State (c8558) L, 63-68 » SDSU is 5-5 at USU in the MW era & the Aggies snapped San Diego State's 5-game win streak in the series with its victory.  **Teb. 24 *at Fresno State (c8558) W, 73-41 » SDSU is 11-4 in Save Mart Center and has won the last six including a limiting the Bulldogs to 84 points combined in its last two games in Fresno.  **Teb. 27 *SAN JOSE STATE (c8558) W, 72-64 » The Aztecs are 33-8 all-time vs. SJSU at home incl. 13-0 at VA and are 19-1 in their last 20 regardless of location, including the last 12 in a row.  **March 5 *at UNLV (c8558) L, 58-62 » Aztecs 21-3 in last 24 vs. UNLV (any location); SDSU 13-2 in its last 15 games vs. UNLV at Thomas & Mack Center  **Mountain West Championship (Thomas & Mack Center; Las Vegas, Nev.)  **March 14 [4] at UNLV (QF) (c8558) ot-W, 74-71 » San Diego State has won Mountesin West tourney titles in 2002, 2006, 2010, 2011, 2018, 2021 & 2023 and is in search of its eighth title in 2024.  **March 15 [1] vs. Utah State (SF) (c8558) W, 86-70 » SDSU is 44-17 (.721) all-time at the MW Championship, representing the best overall record in league history.	<u>Feb. 13</u>	*COLORADO STATE (CBSSN)	W, 71-55	» SDSU is 12-3 in the last 15 regardless of location; 21-4 vs. CSU in Viejas Arena & CSU's 11 point second half are its fewest in the MW era.
*at Fresno State ((855H) W, 73-41 * SDSU is 11-4 in Save Mart Center and has won the last six including a limiting the Bulldogs to 84 points combined in its last two games in Fresno.  **Beb. 27 *SAN JOSE STATE ((855H) W, 72-64 * The Aztecs are 33-8 all-time vs. SJSU at home incl. 13-0 at VA and are 19-1 in their last 20 regardless of location, including the last 12 in a row.  **March 5 **at UNLV ((855H) L, 58-62 * Aztecs 21-3 in last 24 vs. UNLV (any location); SDSU 13-2 in its last 15 games vs. UNLV at Thomas & Mack Center  **Mountain West Championship (Thomas & Mack Center; Las Vegas, Nev.)  **March 14 [4] at UNLV (QF) ((855H) of-W, 74-71 * San Diego State has won Mountesin West tourney titles in 2002, 2006, 2010, 2011, 2018, 2021 & 2023 and is in search of its eighth title in 2024.  **March 15 [1] vs. Utah State (SF) ((855H) W, 86-70 * SDSU is 44-17 (,721) all-time at the MW Championship, representing the best overall record in league history.	<u>Feb. 16</u>	*NEW MEXICO (FS1)	W, 81-70	» The Aztecs 17.8 average margin of victory since 2019-20 is largest by any opponent in at least 25 years; 8-2 in last 10 vs. UNM at home.
**SAN JOSE STATE (GSSNI) W, 72-64 **The Aztecs are 33-8 all-time vs. SJSU at home incl. 13-0 at VA and are 19-1 in their last 20 regardless of location, including the last 12 in a row.  March 5 **at UNLV (GSSNI) L, 58-62 **Aztecs 21-3 in last 24 vs. UNLV (any location); SDSU 13-2 in its last 15 games vs. UNLV at Thomas & Mack Center  March 8 **BOISE STATE (FS1) ot-L, 77-79 **San Diego State is 8-4 all-time at home against the Broncos & its 20-pt loss at VA last year, is Boise State's second worst MW road loss since 2013-14.  **Mountain West Championship (Thomas & Mack Center; Las Vegas, Nev.)*  March 14 [4] at UNLV (QF) (GSSNI) ot-W, 74-71 **San Diego State has won Mountesin West tourney titles in 2002, 2006, 2010, 2011, 2018, 2021 & 2023 and is in search of its eighth title in 2024.  **March 15 [1] vs. Utah State (SF) (GSSNI) W, 86-70 **SDSU is 44-17 (.721) all-time at the MW Championship, representing the best overall record in league history.	Feb. 20	*at Utah State (CBSSN)	L, 63-68	» SDSU is 5-5 at USU in the MW era & the Aggies snapped San Diego State's 5-game win streak in the series with its victory.
March 5 *at UNLV (GBSSM) L, 58-62	<u>Feb. 24</u>	*at Fresno State (CBSSN)	W, 73-41	» SDSU is 11-4 in Save Mart Center and has won the last six including a limiting the Bulldogs to 84 points combined in its last two games in Fresno.
March 15 [1] vs. Utah State (SF) (08580) ot-L, 77-79 son Diego State is 8-4 all-time at home against the Broncos & its 20-pt loss at VA last year, is Boise State's second worst MW road loss since 2013-14.  **Mountain** West Championship (Thomas & Mack Center; Las Vegas, Nev.)*  March 14 [4] at UNLV (QF) (08580) ot-W, 74-71 son Diego State has won Mountesin West tourney titles in 2002, 2006, 2010, 2011, 2018, 2021 & 2023 and is in search of its eighth title in 2024.  **Mountain** West Championship (Thomas & Mack Center; Las Vegas, Nev.)*  **San Diego State has won Mountesin West tourney titles in 2002, 2006, 2010, 2011, 2018, 2021 & 2023 and is in search of its eighth title in 2024.  **Mountain** West Championship, representing the best overall record in league history.**	<u>Feb. 27</u>	*SAN JOSE STATE (CBSSN)	W, 72-64	» The Aztecs are 33-8 all-time vs. SJSU at home incl. 13-0 at VA and are 19-1 in their last 20 regardless of location, including the last 12 in a row.
March 14 [4] at UNLV (QF) ((855N) Ot-W, 74-71 SDSU is 44-17 (.721) all-time at the MW Championship, representing the best overall record in league history.	March 5	*at UNLV (CBSSN)	L, 58-62	» Aztecs 21-3 in last 24 vs. UNLV (any location); SDSU 13-2 in its last 15 games vs. UNLV at Thomas & Mack Center
March 14 [4] at UNLV (QF) ((BSSN) of-W, 74-71 san Diego State has won Mountesin West tourney titles in 2002, 2006, 2010, 2011, 2018, 2021 & 2023 and is in search of its eighth title in 2024.  March 15 [1] vs. Utah State (SF) ((BSSN) W, 86-70 school) where the MW Championship, representing the best overall record in league history.	March 8	*BOISE STATE (FS1)	ot-L, 77-79	» San Diego State is 8-4 all-time at home against the Broncos & its 20-pt loss at VA last year, is Boise State's second worst MW road loss since 2013-14.
March 15 [1] vs. Utah State (SF) (CBSSN) W, 86-70 » SDSU is 44-17 (.721) all-time at the MW Championship, representing the best overall record in league history.	Mountai	in West Championship (Thoma	s & Mack Center	r; Las Vegas, Nev.)
March 16 [6] vs. New Mexico (CH) (GBS) 3 p.m. PT » San Diego State has won a Mountain West-high 16 conference crowns (regular season, tournament).	March 15	[1] vs. Utah State (SF) (CBSSN)	W, 86-70	» SDSU is 44-17 (.721) all-time at the MW Championship, representing the best overall record in league history.
	March 16	[6] vs. New Mexico (CH) (CBS)	3 p.m. PT	» San Diego State has won a Mountain West-high 16 conference crowns (regular season, tournament).

<sup>^ -</sup> Continental Tires Main Event (Las Vegas, Nev.). # - SoCal Showdown (San Juan Capistrano, Calif.). \* - Mountain West game. MW bye dates are Saturday, January 27 and March 2. SDSU will play single MW games vs. Wyoming and at Air Force. All times local to the site. Games and times are subject to change.

- Eight of San Diego State's nine losses have come on the road against Quad 1 opponents, and seven of those eight defeats have come by nine points or less. SDSU has lost Quad 1 road games by 1, 4, 4, 5, 6, 8, 9 & 18 points. The other loss came in its last game, 77-79, vs. Boise State in Visions Arang
- San Diego State's 36 conference tournament wins since the 2008-09 season are the most in the country over that span (Gonzaga is second at 33).
- San Diego State owns a 132-32 record (80.5 percent) since the start of the 2019-20 campaign. That is the THIRD best record in the nation
  trailing only Gonzaga (146-20, 88.0 percent) and Houston (146-25, 85.4 percent).
- The Aztecs metrics rank among the best in the nation. Through the games of March 15, the Aztecs were ranked No. 18 in the NET, No. 15 in KPI, No. 18 in Kenpom, No. 29 in T-Rank and No. 35 in BPI. San Diego State's NET strength of schedule is No. 28.
- Senior forward Jaedon LeDee enters the Mountain West Tournament's championship game with 980 points in his two seasons competing on The Mesa and is poised to become the 37th player, in the 102 years of Aztec basketball, to score 1,000 points in his career with the Scarlet and Black. What is truly amazing is that he scored just 292 points in his first three years of college hoops (as a freshman at Ohio State and sophomore and junior at TCU), a total of 79 games. He enters the New Mexico game just 20 points shy of 1,000, after 71 games at San Diego State. In addition, LeDee has scored 671 points this season, and enters the title game of the Mountain West Tournament just 15 behind Michael Cage's school record of 686 points which was set in the 1983-84 season.
- Senior guard Lamont Butler has a bit further to go but could also join the 1,000-point club. After four straight games of double-digit scoring,
  at the tip of the championship game, the native of Moreno Valley, Calif., will have scored 970 points in his 127 game SDSU career.
- Brian Dutcher is in his seventh season as San Diego State's head coach and his 25th season on the Aztec sidelines. In his six-plus seasons as
  head coach, he has led the Aztecs to five conference titles, seven Mountain West championship game appearances, a 175-56 (.758) overall
  record, the 2023 NCAA national championship game, has been named the national coach of the year, and twice the Mountain West Conference
  Coach of the Year.

### **MEDIA RELATIONS**

### **MEDIA RELATIONS OFFICE**

Fowler Athletics Center 5302 55th Street, Suite 3014 San Diego, CA 92182 Office: 619.594.5547 Fax: 619.582.6541

### RICHARD STERN

**Assistant Athletic Director - Media Relations** 

Coaching Staff & Player Interviews E-Mail: rstern@sdsu.edu Office: 619.594.4348

### STAY CONNECTED

- Athletics Website: goaztecs.com
- Twitter:@GoAztecs / @Aztec MBB
- Facebook: facebook.com/goaztecs / AztecMBB
- Instagram: @goaztecs / aztec\_mbb
- YouTube: youtube.com/goaztecscom

### SERIES VS. NEW MEXICO

		leads, 50-45 1a)	20	IΔ (16.Ω)
		& Mack Center)		
		eam7-6 (H: 5		
vs. Top 25	UNM 1	Team 5-7 (H: 4	4-1 Δ· O-4	1 N· 1-2
		San Diego		
Dutcher vs	. New	<b>Mexico</b> 7-4 (H: 4	4-1. A: 2-	3. N: 1-0)
Date SD				Score
J.2.76		San Diego (SA)	W	78-58
<u>D.20.76</u> J.25.79		Albuquerque *San Diego (SA)	L W	104-107 78-72
F.24.79		*Albuquerque	ï	78-84
J.19.80		*Albuquerque	L	72-73
F.14.80		*San Diego (SA)	W	76-74
J.30.81 M.7.81		*Albuquerque *San Diego (SA)	L W	98-100 92-84
J.14.82		*San Diego (SA)	W	78-62
F.20.82		*Albuquerque	W	86-79
F.3.83 M.5.83		*Albuquerque *San Diego (SA) (d)	W	61-37 77-73
<u>м.э.өэ</u> J.14.84		*Albuquerque	W	74-68
F.11.84		*San Diego (SA) (d)	W	61-60
J.18.85		*Albuquerque	L	85-94
F.16.85 M.8.85		*San Diego (SA) ^N-El Paso, Texas (SF)	W	99-80 98-84
J.16.86		*San Diego (SA)	W	71-68
M.1.86		*Albuquerque	ot-L	92-95
J.3.87		*San Diego (SA)	L	84-88
<u>F.14.87</u> J.14.88	18	*Albuquerque *San Diego (SA)	L W	66-76 64-59
F.12.88	10	*Albuguergue	ï	85-93
J.21.89		*San Diego (SA) (d)	L	76-83
M.2.89		*Albuquerque *San Diego (SA)	L W	72-102
J.18.90 F.24.90		*Albuquerque	W L	78-62 69-91
J.17.91		*San Diego (SA)	W	52-51
J.24.91		*Albuquerque	<u> </u>	68-79
J.16.92 J.25.92		*Albuquerque *San Diego (SA) (d)	L L	68-90 61-71
J.17.93		*San Diego (PG) (d)	ì	52-77
F.20.93		*Albuquerque	L	55-71
J.13.94		*Albuquerque	Ļ	59-77
F.17.94 M.10.94		*San Diego (PG) ^N-Salt Lake City (QF)	L	61-65 46-61
J.9.95		*San Diego (PG)	ot-W	72-69
F.25.95		*Albuquerque	<u> </u>	42-67
J.8.96 F.22.96	25	*Albuquerque *San Diego (SA)	L L	74-77 78-83
M.7.96		^Albuquerque (QF)	Ĺ	75-94
J.7.99	15	*Albuquerque	Ĺ	60-90
F.8.99	17	*San Diego (CA)	<u> </u>	60-85
F.5.00 F.26.00		*San Diego (CA) (d) *Albuquerque	L	57-78 49-78
J.8.01		*San Diego (CA)	Ĺ	67-7
F.17.01		*Albuquerque (d)	L	54-72
F.2.02 F.28.02		*Albuquerque *San Diego (CA)	W W	78-65 84-71
J.25.03		*Albuquerque	vv L	62-66
F.24.03		*San Diego (CA)	W	89-73
F.2.04		*San Diego (CA)	W	72-68
<u>F.28.04</u> J.31.05		*Albuquerque *Albuquerque	<u>L</u> L	60-72 71-88
F.26.05		*San Diego (CA)	į	61-78
M.11.05		^N-Denver (PC) (SF)	L	67-77
J.25.06		*San Diego (CA)	W	75-69
<u>F.25.06</u> J.17.07		*Albuquerque (d) *San Diego (CA)	W W	73-66 73-68
F.20.07		*Albuquerque	ot-W	81-74
J.12.08		*Albuquerque	W	72-67
F.13.08		*San Diego (CA)	<u>L</u>	63-73
J.21.09 F.21.09		*San Diego (CA) *Albuquerque (d)	W	81-7 <i>6</i> 49-75
J.5.10	15	*San Diego (VA)	W	74-64
F.6.10 M.12.10	15 8	*Albuquerque (d) (:02.7)	ot-L	86-88
		^N-Las Vegas (SF)	W	72-69

### **HOW WE WIN**

For San Diego State, defense is the calling card. Following the games of March 15, SDSU is rated No. 8 in KenPom's Adjusted Defensive Efficiency.

- San Diego State has won 111 of its last 120 games (111-9; 92.5 percent) when holding its opponent to less than 60 points.
- San Diego State is 97-8 (92.4 percent) the last 105 times it has outrebounded its opponent.
- San Diego State has won 204 of its last 234 games (204-30; 87.2 percent) when it limits its opponent to 30.0 percent or less from 3-point
  range.
- In its last 432 games in which it has forced at least 10 turnovers, San Diego State has won 341 times (341-91; 78.9 percent).
- San Diego State is 76-14 (84.4 percent) in its last 90 games in which it had blocked at least three shots.
- San Diego State has won 33 of its last 38 games (33-5; 86.8 percent) when it limits its opponent to five or fewer offensive rebounds.
- San Diego State is 75-21 (78.1 percent) in its last 96 games in which it has at least five steals.
- San Diego State is 38-7 (84.4 percent) when Lamont Butler has multiple steals in a game.
- San Diego State is 25-6 (80.6 percent) when Jaedon LeDee has at least five defensive rebounds.

### WHAT HAPPENS IN LAS VEGAS...IS USUALLY GOOD FOR SAN DIEGO STATE

- San Diego State's 47 victories at Thomas & Mack Center since the start of the 2008-09 campaign (28 neutral and 19 road wins) are the
  most by any team in any building in which it has not played at least one home game. Villanova is second with 37 victories at Madison
  Square Garden
- Since March 5, 2014, San Diego State is 14-2 against the Rebels in TMC, while the rest of the country is 52-110 in the facility.
- Since the start of the 2008-09 season, no Division I team has won more road games against a single opponent than San Diego State's 19
  victories over UNLV at Thomas & Mack Center. Saint Mary's (at Loyola Marymount) and Gonzaga (at Pepperdine) are second with 15 wins.
- San Diego State is 19-2 in its last 21 games in Thomas & Mack and 36-9 in its last 45 games in the city, regardless of facility.
- In four regular-season MTEs in Las Vegas, San Diego State has three tournament titles (2010 Las Vegas Holiday Hoops Classic, 2019
  Continental Tire Las Vegas Invitational & 2023 Continental Tire Main Event) and was the runner up at the 2015 Continental Tire Las Vegas Invitational
- In going 7-1 in its Las Vegas MTEs, the Aztecs are 2-0 vs. ranked opponents with wins against No.14/13 California & No. rv/22 West Virginia in 2015.

### **KEYS TO VICTORY**

- San Diego State is 20-0 this season when leading at the half. (SDSU is 211-24 (.898) in the last 235)
- San Diego State is 22-1 this season when leading with five minutes to play. (SDSU is 411-15 (.965) in the last 426)
- San Diego State 10-2 this season when scoring first. (SDSU is 232-58 (.800) in the last 290)
- San Diego State is 18-4 this season when it outrebounds its opponent. (SDSU is 269-42 (.865) in the last 311)
- San Diego State is 16-0 this season when it attempts more free throws than its opponent. (SDSU is 251-33 (.884) in the last 284)
- San Diego State is 18-3 this season when it shoots a higher field goal percentage. (SDSU is 304-21 (.935) in the last 325)
- San Diego State is 12-2 this season when its opponent shoots 40% or lower. (SDSU is 318-41 (.886) in the last 359)
- San Diego State is 8-0 this season when it holds its opponent to under 60 points. (SDSU is 99-7 (.934) in the last 106)
- San Diego State is 15-4 this season when it commits fewer turnovers than its opponent. (SDSU is 163-31 (.840) in the last 194)

### STREAKS ON THE LINE FOR THE AZTECS ON SATURDAY

When the Aztecs play New Mexico on Saturday here are the streaks that are on the line for SDSU:

- 46-game win streak when shooting 50 percent or better.
- 40-game win streak when attempting more free throws than its opponent.
- 35-game win streak when scoring between 80 and 89 points.
- 26-game win streak when leading at the half.
- 24-game win streak when holding its opponent to under 60 points.
- 4-game win streak when scoring the first points of a game.
- 5-game win streak in Mountain West Tournament games.
- 4-game win streak in games played on a neutral court.

### **LAST TIME OUT**

Below are postgame notes from San Diego State's 86-70 overtime victory over Utah State in the semifinal round of the Mountain West Tournament on Friday.

- San Diego State overcomes a 17-point deficit to win, which is SDSU's sixth-largest deficit overcome in a victory since at least the 1996-97
  season and largest since overcoming a 19-point deficit against CSUN on Jan. 1, 2019. SDSU turned a 17-point deficit into a 16-point win.
- San Diego State advances to the championship game of the Mountain West tournament for the seventh consecutive year and the record 16th time in league history (tournament host UNLV is second with eight appearances).
- San Diego State improves to 14-9 (.609) under Brian Dutcher against AP Top-25 teams. The Aztecs were 29-98 (.228) against AP Top-25 teams prior to Dutcher taking over as head coach in 2017-18.
- SDSU's .609 winning percentage against AP Top-25 teams since the 2017-18 season is the highest in the country (min. 20 games).
   Rounding out the top 5 are Kansas (.602), Virginia (.591), Duke (.588) and Gonzaga (.587).
- San Diego State is 16-4 all-time in the semifinal round of this tournament. That is the most wins in this round of the event.
- San Diego State wins its 47th game at Thomas & Mack Center since the start of the 2008-09 campaign. That is the most victories by any
  team in the nation in any venue in which it has not played a home game (Villanova is second with 37 wins).
- San Diego State improves to 44-17 in the Mountain West tournament for a winning percentage of 72.1 percent. The 44 wins are the most
  by any team current or former in league history (second currently is tournament host UNLV with 29).
- San Diego State improves to 17-3 in its last 20 Mountain West tournament games.
- San Diego State's 36 conference tournament wins since the 2008-09 season are the most in the country over that span (Gonzaga is second at 33).
- San Diego State improves to 8-1 as the No. 5 seed in the Mountain West tournament.
- San Diego State improves to 3-0 as the No. 5 seed against the No. 1 seed (previous wins: 70-69 over Wyoming in the 2002 tournament
  and 90-73 over No. 22/22 Nevada in the 2018 tournament). In both occasions the Aztecs beat the No. 1 seed as the No. 5 seed in the
  semifinal game they went onto win the championship game the next day.

- San Diego State eliminates Utah State from the Mountain West tournament for the second straight season and third time in four years.
- San Diego State improves to 175-56 (.762) under head coach Brian Dutcher.
- San Diego State improves to 58-3 under Brian Dutcher when scoring at least 80 points in a game.
- San Diego State's 86 points were its third most in a Mountain West tournament game and most since scoring 90 against No. 22 Nevada on March 9 2018
- San Diego State improves to 20-10 all-time against Utah State, including a 20-7 record in its Mountain West era and a 5-2 mark in MW tournament games.
- Jaedon LeDee logged his 20th game this season with at least 20 points, accounting for 22 points and eight rebounds in just 25 minutes.
- Jaedon LeDee has 56 points and 24 rebounds in two games of the Mountain West tournament so far, averaging 28.0 points and 12.0 rebounds per game.

#### Tournament Note

- San Diego State advances to the semifinal round of the Mountain West tournament for the 17th consecutive season.
- San Diego State is 20-5 all-time in the augrterfinal round of this tournament. That is the most wins in this round of the event.
- The last time SDSU did not win its opening game of the conference tournament was 2007, when the third-seeded Aztecs fell to sixth-seeded Colorado State, 69-64.
- San Diego State improves to 7-1 as the No. 5 seed in the Mountain West tournament and 3-1 as the No. 5 seed against the No. 4 seed.
- San Diego State improves to 6-2 all-time against the No. 4 seed in the Mountain West tournament.
- San Diego State improves to 3-0 all-time in overtime games in the Mountain West tournament.
- San Diego State improves to 7-5 against UNLV in the Mountain West tournament.

### **Player Notes**

### Jaedon LeDee – 22 points, 8-14 FG, 8 rebounds, 2 assists, 1 steal

Scored in double figures for the 32nd time this season in 32 appearances... Now has 51 career double-figure scoring games, 43 of which have come in the 71 games he has played as an Aztec... Logged his 20th 20-point game of the season and 23rd of his career... Led SDSU in scoring for the 24th time this season... Has 671 points this season, just 15 behind Michael Cage's school record of 686 set in the 1983-84 season... Is averaging 28.0 points and 12.0 rebounds per game in the Mountain West tournament this year (two games)... Led the team in rebounding for the 25th time this season and 44th time of his career... Now his 228 field goals, the fourth most in SDSU single-season history... Was 5-for-6 from the free-throw line after going 11-for-18 yesterday at UNLV... His 200 made free-throws are the most in SDSU's Division I history (passing Xavier Thames' 196 in 2013-14) and 13 shy of tying Bob Brady's 213 in the 1952-53 season.

### Lamont Butler - 16 points, 3-5 3PFG, 5 rebounds, 3 assists, 1 steal

Scored in double figures for the fourth straight games, 16th time this season and 42nd time of his career (SDSU is 34-8)... Tied a season high with three 3-pointers (3-for-5) after having a combined three over his previous six games (3-for-17)... Now has nine games this season with multiple three-pointers and 26 for his career... Has 100 three pointers for his career.

### Micah Parrish - 15 points, 6-12 FG, 7 rebounds, 1 block, 2 assists, 2 steals, +23 plus/minus ratio

After going 0-for-8 from the field with two points in a Mountain West quarterfinal game at UNLV on Thursday and shooting a combined 9-for-34 from the field over his last three games, he made his first four shots of the game and finished 6-for-12 with 15 points... Scored in double-figures for the 17th time this season (SDSU is 14-3) and 59th time of his career... The 15 points were his most since scoring 15 at UC San Diego on Dec. 1... His +23 plus/minus ratio was the highest in the game.

### Reese Waters - 11 points, 5 rebounds, 1 block

Scored in double figures for the 18th time this season but first time since scoring 12 at Fresno State on Feb. 24... Numbers over his previous four games since the Fresno State game: 13 points (3.3 ppg), 13 rebounds (3.3 ppg). Tonight he had 11 points and five rebounds.

### Darrion Trammell - 10 points, 2-4 3PFG, 5 assists, 1 steal

Scored in double figures for the 13th time this season and 80th time of his career... Is now 5-for-8 from the three-point range in the Mountain West tournament after entering the weekend making three of his last 19 attempts from beyond the 3-point arc... Recorded his seventh field goal over the final three seconds of the first half this season... Now has 36 assists over the last six games (6.0 apg)... Led the team in assists for the 16th time this season and 83rd time of his career.

### **ROAD (AND NEUTRAL) WARRIORS**

With San Diego State playing 18 neutral site and true road games during the 2023-24 regular season (4 neutral site and 14 true road games), here are some road and neutral site facts about SDSU:

- Since the start of the 2009-10 season, San Diego State's 107-67 (.615) record in road games is the seventh best in the nation.
- Since the start of the 2009-10 season, San Diego State's 68-32 (.680) record in neutral site games (min. 95 games) is the sixth best in the nation
- Since the start of the 2009-10 season, in a minimum of 250 games, San Diego State's 175-99 (.639) record in road/neutral games is
  the sixth best in the nation.
- Since the start of the 2009-10 season, San Diego State's 77-51 (.602) record in road games against the Mountain West, leads the
  conference.

### THE ELITE OF THE ELITE DEFENSE

Known for one of the staunchest defenses since former head coach Steve Fisher arrived on The Mesa prior to the 1999-00 season, current Aztecs' head coach Brian Dutcher has kept the stifling defense as the calling card of his program as well.

- San Diego State has ranked in the top 25 of KenPom's Adjusted Defensive Efficiency in each of the last five seasons: No. 10 in 2019-20,
   No. 21 in 2020-21, No. 2 in 2021-22, No. 4 last year and No. 8 this year (through the games of March 15).
- San Diego State is one of three programs in the nation who have been in the top 25 in Kenpom's Adjusted Defensive Efficiency ranking in
  each of the last five campaigns. The other two are Houston and Kansas.

CEDIEC VC	MEV	N MENICO		
SEKIES VS.	NEV	N MEXICO (continu	ed)	
J.15.11 6		*Albuquerque (d)	W	87-77
<u>F.16.11 6</u>		*San Diego (VA)	W	68-62
J.18.12 16		*Albuquerque	W	75-70
F.15.12 13		*San Diego (VA)	L	67-77
M.10.12 18		^N-Las Vegas (CH) (d)	L	59-68
J.26.13	15	*San Diego (VA) (d)	W	55-34
F.27.13	14	*Albuquerque	L	60-70
M.15.13	15	^N-Las Vegas (SF)	L	50-60
F.22.14 6		*Albuquerque	L	44-58
M.8.14 10		*San Diego (VA) %	W	51-48
M.15.14 8	20	^N-Las Vegas (CH) (d)	L	58-64
J.6.15		*San Diego (VA)	W	56-42
F.17.15		*Albuquerque	W	63-46
F.6.16		*San Diego (VA) (d)	ot-W	78-71
M.1.16		*Albuquerque	W	83-56
J.1.17		*San Diego (VA) (d)	L	62-68
M.4.17		*Albuquerque	L	59-64
J.20.18		*Albuquerque	L	75-79
M.10.18		^N-Las Vegas (CH) (d)	W	82-75
J.15.19		*San Diego (VA)	W	97-77
F.5.19		*Albuquerque	L	70-83
J.29.20 4		*Albuquerque	W	85-57
F.11.20 4		*San Diego (VA) %	W	82-59
F.3.21		*N-Lubbock, Texas	NM forefit,	no contest
F.5.21		*N-Lubbock, Texas	NM forefit,	no contest
J.31.22		*San Diego (VA)	W	72-47
J.14.23 23		*San Diego (VA)	L	67-76
F.25.2322		*Albuquerque (:00)	W	73-71
J.13.23 19		*Albuquerque	L	70-88
2.16.24		*San Diego (VA)	W	81-70
% - clinched outright re				

d - day; PG - Peterson Gym; SA - Sports Arena; CA - Cox Arena; VA - Viejas Arena; PC - PCAA Tournament; SF - Semifinal; QF - Quarterfinal; CH - Championship; N - Neutral site; \* - conference game; ^ - conference tournament; 0:00 - The time denotes when a game-winning shot, within the final 10 seconds was made. The number below team name in the top column refers to Associated Press ranking at game time.

### TO 1,000-POINTS & BEYOND

Below is the list of current Aztecs who have scored 700 or more points in their college careers.

Rk.	Player	Points (at SDSU)
1.	Darrion Trammell	1,628 (618)
2.	Jaedon LeDee	1,272 (980)
3.	Micah Parrish	1,226 (609)
4.	Lamont Butler	970 (970)
5.	Reese Waters	785 (338)
6.	lav Pal	785 (172)

### AZTEC SINGLE-SEASON DOUBLE DOUBLES

Below is the list of the most Aztec single-season double doubles since the start of the 1975-76 season.

Rk.	Player	Year	No.
1.	Kawhi Leonard (So.)	2010-11	23
	Michael Cage (Sr.)	1983-84	23
6.	Randy Holcomb (Sr.)	2001-02	14
7.	Jamaal Franklin (Jr.)	2012-13	13
	Marty Doe (Sr.)	1990-91	13
9.	Jaedon LeDee (Sr.)	2023-24	12
	Jamaal Franklin (So.)	2011-12	12
	Aerick Sanders (Sr.)	2003-04	12

### ELITE LEADERS

Through his first six-plus seasons, head coach Brian Dutcher has led the Aztecs to 175 wins, the most by any SDSU coach in the 102+ seasons of basketball on The Mesa and the fifth most by any head coach since the start of the 2017-18 campaign.

Since the start of the 2017-18 season only two first time head coaches who were hired that year, have amassed at least 150 victories:

- 1. Brian Dutcher, San Diego State (175)
- 2. Bob Richey, Furman (156)

### 2023-24 MW STANDINGS (through March 15)

	Conference		ce	Overall	
	W	L	Pct.	W L Pct	
Utah State (18/18)	14	4	.778	27 6 .818	
Nevada (23/22)	13	5	.765	26 7 .788	
Boise State (rv/rv)	13	5	.765	22 10 .688	
UNLV	12	6	.667	19 12 .613	
San Diego State (rv/rv)	11	7	.611	24 9 .727	
New Mexico (rv/)	10	8	.556	25 9 .735	
Colorado State (rv/)	10	8	.556	24 10 .706	
Wyoming	8	10	.444	15 17 .469	
Fresno State	4	14	.222	11 20 .355	
San Jose State	2	16	.111	9 23 .281	
Air Force	2	16	.111	9 22 .300	

### AZTECS VS. MOUNTAIN WEST

### vs. CURRENT MEMBERSHIP

Record: 442-319 (H: 255-92, A: 146-206, N: 40-21)

Streak: W2 (last: M.15.24 vs. Utah State)

	Overall W-L	Home W-L	Away W-L	Neu. W-L	Strk
Air Force	65-24	35-6	25-17	5-1	W9
Boise State	18-13	10-4	4-8	4-1	L3
Colorado State	52-44	31-14	15-28	6-2	W1
Fresno State	72-56	41-20	27-33	3-3	W10
Nevada	26-8	14-1	7-7	5-0	<u>L1</u>
New Mexico	45-50	29-14	13-31	3-5	W1
San Jose State	49-35	33-8	14-26	2-1	W13
UNLV	44-38	20-13	23-23	1-2	W1
Utah State	20-10	10-1	5-6	5-3	W1
Wyoming	51-41	32-11	13-27	6-3	W11
TOTAL	442-319	255-92	146-208	40-21	

### **MOUNTAIN WEST TOURNEY RECORDS**

Below is a list of the highest winning percentages in Mountain West tournament history (entering the 2024 Tournament).

Rk.	Team	W	L	Pct.	Champs
1.	San Diego State	44	17	.721	02, 06, 10, 11, 18, 21, 23
2.	Utah State	17	9	.654	19, 20
3.	UNLV	29	21	.580	00, 07, 08
4.	BYU	15	- 11	.577	01
5.	Utah	13	10	.565	04, 09
6.	New Mexico	24	20	.545	05, 12, 13, 14
7.	Fresno State	9	11	.450	16
8.	Colorado State	19	24	.442	03
9.	Boise State	9	12	.429	22
10.	Nevada	8	11	.421	17
11.	Wyoming	16	24	.400	15
12.	TCU	2	7	.222	
13.	Air Force	6	25	.194	
14.	San José State	1	10	.091	

### AZTECS' MWT RECORD BY SEED

Below is San Diego State's record by Mountain West Tournament Seed (entering the 2024 Tournament).

	Yrs.	W-L	CH	1	2	3	4	5	6	7	8	9	10	11
#1	7	17-4	3	-	1-4	1-0	3-0	4-0		1-0	5-0	2-0		
#2	2	5-1	1	1-0	-	2-0	0-1			2-0				
#3	2	2-2		0-1	1-0	-			1-1					
#4	5	9-4	1	3-1	0-2	1-0	-	5-0						
#5	3	8-1	2	3-0		2-0	3-1	-						
#6	3	3-3			0-2	2-1			-					1-0
#7	1	0-1				0-1				-				
#8	1	0-1		0-1							-			
Total	25	44-17	7	7-4	2-8	8-2	6-2	9-0	1-1	3-0	5-0	2-0	0-0	1-0

### **SERIES HISTORY VS. NEW MEXICO**

This is the 96th meeting between New Mexico and San Diego State with the Lobos owning a 50-45 advantage in the series.

- Since 2009-10, San Diego State has won 16 of the 26 meetings (16-10) with New Mexico, regardless of location.
- Since the 2005-06 campaign, San Diego State has won 22 of the 34 meetings (22-12).
- Brian Dutcher has been on the Aztec sideline for 26 of SDSU's 45 all-time wins vs. New Mexico and 10 of the school's 13 victories at The Pit
- Since Feb. 25, 2006, San Diego State has beaten the Lobos on Bob King Court nine times. Since that MW championship season, the Aztecs
  are 9-8 at The Pit.
- San Diego State has handed New Mexico nine of its last 60 losses at The Pit (since Feb. 25, 2006). SDSU is 9-8 (52.9 percent) during
  that time frame, while the rest of the nation is 52-220 (19.1 percent).
- San Diego State has won 10 of the last 13 (10-3) and 12 of the last 16 (12-4) at Viejas Arena vs. New Mexico.
- Twelve of the last 19 meetings between SDSU and UNM at Viejas Arena have been decided by 10 points or less, and 13 of the last 28
  have also had a winning margin of 10 or less.
- At neutral sites, New Mexico has won five of the eight all-time meetings (5-3) including four of six (4-2) as members of the Mountain
  West
- San Diego State has made at least 11 free throws in 13 of the last 15 meetings against the Lobos (182 total; 13.3 FTM/gm).
- The Aztecs have held New Mexico to 42.9 percent shooting or less in 14 of the last 18 meetings between the teams. During that stretch New Mexico is 393-of-1,013 from the field (38.8 percent).
- Since the start of the 2014-15 campaign, three of New Mexico's seven lowest field goal percentage games have come against San Diego State, including a 29.8 percent shooting effort in a 42-56 loss to the Aztecs on Jan. 6, 2015.
- All-time series meetings against New Mexico can be found in the columns on page four and five.
- Career stats of current San Diego State student-athletes against the Lobos are located below:

Player	Record	GP	GS	MinAvg.	FG-A	Pct.	3FG-A	Pct.	FT-A	Pct.	OR	DR	TR	RPG	Ast.	TO	Blk.	Stl.	Pts.	PPG
Jaedon LeDee	2-2	4	2	102-25.5	15-30	.500	1-3	.333	11-14	.786	3	9	12	3.0	8	8	2	4	42	10.5
Darrion Tramme	ll 2-2	4	3	110-27.5	14-39	.359	6-22	.273	7-14	.500	2	7	9	2.3	10	6	0	4	41	10.3
Lamont Butler	3-2	5	5	128-25.6	18-42	.429	5-15	.333	7-10	.700	3	10	13	2.6	16	12	0	9	48	9.6
Miles Byrd	1-1	2	0	36-18.0	6-11	.545	4-5	.800	0-1	1.000	0	5	5	2.5	6	3	4	3	16	8.0
Micah Parrish	2-2	4	2	85-21.3	11-26	.423	2-11	.182	5-6	.833	4	9	13	3.3	7	4	0	0	29	7.3
Reese Waters	1-1	2	1	51-25.5	5-12	.417	2-5	.400	2-3	.667	0	10	10	5.0	1	3	0	1	14	7.0
Elijah Saunders	1-2	3	1	76-15.3	7-12	.583	3-6	.500	0-0	.000	- 1	8	9	3.0	3	3	0	0	17	5.7
Jay Pal	1-1	2	1	38-19.0	3-10	.300	0-3	.000	4-9	.444	4	7	11	5.5	2	6	1	3	10	5.0
Miles Heide	1-1	2	0	9-4.5	2-2	1.000	0-0	.000	0-2	.000	2	3	5	2.5	0	0	2	1	4	2.0
Cade Alger	1-0	1	0	3-3.0	0-1	.000	0-0	.000	0-0	.000	0	0	0	0.0	0	0	0	0	0	0.0

### LAST TIME VS. NEW MEXICO

San Diego State 81, New Mexico 70

February 16, 2024 | Steve Fisher Court at Viejas Arena | San Diego, Calif. | Attn: 12,414

SAN DIEGO - Jaedon LeDee's 23 points and career-high four steals led San Diego State past New Mexico 81-70 at Steve Fisher Court at Viejas Arena on Friday evening to extend SDSU's home winning streak to 19 games, the longest active streak in the nation.

Lamont Butler chipped in 13 points and three steals and Elijah Saunders added 12 for the Aztecs (20-6, 9-4 Mountain West). Eight of Saunders' 12 points came on an individual 8-2 run for him to help SDSU pull away late in the second half. Jay Pal grabbed seven rebounds to lead San Diego State while taking three steals of his own, a season-high. Sophomore Miles Byrd had a career-high four blocks and matched a career-high with six assists, becoming the first Aztec to accomplish the feat since at least 1996-97.

When asked about Saunders' stretch, Head Coach Brian Dutcher said: "Elijah Saunders hit critical threes for us in that stretch, and unafraid, he stepped up. He was open, he let it go. Those were important baskets he made."

Jaelen House had 22 points to lead the way for New Mexico (20-6, 8-5). JT Toppin (18 points, ten rebounds) and Mustapha Amzil (10 points, 11 rebounds) logged double-doubles and Donovan Dent scored 11 for the Lobos.

San Diego State shot 61.5% in the first half to take a 39-28 lead into the break. The Aztecs' defense held New Mexico to just 35.5% from the field and 22.7% from deep in the game while SDSU shot 56.9% and 41.2% from beyond the arc. New Mexico was better from the free throw line (91.3%-69.6).

SDSU's bench played a big role in the victory, outscoring New Mexico's reserves 25-15 while San Diego State's defense blocked six shots to the Lobos' O. Each team was sloppy with the ball as the Aztecs turned it over 20 times and New Mexico did so 19 times. SDSU spread the ball around, with every player who saw the court making at least one basket and the team totaling 20 assists on 29 made baskets.

"We withstood. We've always been a next-play mentality team," said Dutcher on the turnovers. "We'll have plenty of time to watch the tape on Sunday when we get back together and correct things. But when you're playing, you can't just sit there and obsess over every mistake, or you're not ready to make the next play. We try to move on to the next play."

### SAN DIEGO STATE VS. THE MOUNTAIN WEST CONFERENCE

- San Diego State is 441-319 (.580) overall against current members of the Mountain West Conference. (H: 256-92, A: 145-206, N: 40-21)
- The Aztecs are 160-45 (.780) all-time at home against all members of the Mountain West (since the start of the 1999-00 season). Of those 160 victories, 98 have come by 10 or more points (61.6 percent).
- SDSU has won 36 of its last 38 (36-2; 94.7 percent) league games at Steve Fisher Court and has outscored its opponents by 16.3 points
  per game in those wins.
- San Diego State is 100-101 all-time in road contests against all members of the Mountain West (since the start of the 1999-00 season). Of
  those 100 victories, 50 have come by 10 or more points.
- Historically, in league contests, against all members of the Mountain West, San Diego State has a 260-146 (.642) record.

### **CLOSING OUT GAMES**

San Diego State is one of the elite teams when it comes to closing out opponents and chalking up the wins.

- SDSU is 22-1 this year, 158-11 under Brian Dutcher and 411-15 in its last 426 games in which it has a lead with five minutes to play.
- The Aztecs are 14-3 in their last 17 games that have been decided by one possession or which have gone into overtime.
- Since Brian Dutcher took control of the program (since the start of the 2017-18 season), San Diego State has won 24-of-39 games (24-15) which have been decided by one possession or which have gone into overtime.

2023	3-24 SAN DIEGO	STATE	ALPHAB	ETICAL R	OSTER					
Most R	ecent Division I Se	ason								
No.	Name	Pos.	Ht.	Wt.	Yr.	Exp.	PPG	RPG	APG	Hometown (High School/Previous School)
2	Cade Alger	F	6-9	196	*Sr.	SQ	7.4	3.6	0.6	Oakdale, Calif. (Ripon Christian High/Seattle U)
5	Lamont Butler	G	6-2	205	Sr.	3L	8.7	2.7	3.2	Moreno Valley, Calif. (Riverside Poly High)
21	Miles Byrd	G	6-7	185	So.	SQ	4.3	0.5	1.5	Stockton, Calif. (Lincoln High)
10	B.J. Davis	G	6-2	165	Fr.	HS				Modesto, Calif. (Modesto Christian High)
0	Magoon Gwath	F	7-0	190	Fr.	HS				Euless, Texas (Veritas Prep (Ca.))
40	Miles Heide	F	6-10	224	Fr.	HS				North Bend, Wash. (Mount Si High)
11	Demarshay Johnson	Jr. F	6-10	205	So.	SQ	0.9	0.6	0.1	Oakland, Calif. (Salesian College Prep)
8	Cameron Lawin	G	6-3	180	R-Fr.	RS				Chicago, Ill. (Orr Academy)
13	Jaedon LeDee	F	6-9	240	*Sr.	1L	7.9	5.3	0.9	Houston, Texas (The Kincaid School/Ohio State/TCU)
32	Desai Lopez	G	6-3	195	Jr.	TR				Fremont, Calif. (Saint Francis High/College of San Mateo)
4	Jay Pal	F	6-9	185	*Sr.	TR	^12.3	6.9	1.4	Omaha, Neb. (Omaha Central High/Jacksonville State/Campbell)
3	Micah Parrish	G/F	6-6	195	Sr.	1L	7.4	3.6	0.6	Detroit, Mich. (River Rouge High/Oakland University)
42	Ryan Raad	G	6-5	190	Fr.	HS				La Crescenta, Calif. (Crescenta Valley High)
25	Elijah Saunders	F	6-8	225	So.	SQ	0.9	1.1	0.5	Phoenix, Ariz. (Sunnyslope High)
24	Ryan Schwarz	G	6-1	175	Jr.	HS				Orinda, Calif. (Miramonte High)
12	Darrion Trammell	G	5-10	175	*Sr.	1L	9.8	2.4	2.9	Marin City, Calif. (St. Ignatius High/CCSF/Seattle U)

<sup>3.2</sup> ^ - Stats from the final full season at his previous Division I institution. \* - utilizing the extra year of eligibility offered by the NCAA due to COVID-19. + - Will sit out the 2021-22 season due to NCAA transfer rules

1.1

Long Beach, Calif. (St. Bernard High/Southern California)

### 2023-24 SAN DIEGO STATE NUMERICAL ROSTER

G

6-6

Reese Waters

212

Most R	ecent Division I Se	eason								
No.	Name	Pos.	Ht.	Wt.	Yr.	Exp.	PPG	RPG	APG	Hometown (High School/Previous School)
0	Magoon Gwath	F	7-0	190	Fr.	HS				Euless, Texas (Veritas Prep (Ca.))
2	Cade Alger	F	6-9	196	*Sr.	SQ	0.7	0.2	0.0	Oakdale, Calif. (Ripon Christian High/Seattle U)
3	Micah Parrish	G/F	6-6	195	Sr.	1L	7.4	3.6	0.6	Detroit, Mich. (River Rouge High/Oakland University)
4	Jay Pal	F	6-9	185	*Sr.	TR	^12.3	6.9	1.4	Omaha, Neb. (Omaha Central High/Jacksonville State/Campbell)
5	Lamont Butler	G	6-2	205	Sr.	3L	8.7	2.7	3.2	Moreno Valley, Calif. (Riverside Poly High)
8	Cameron Lawin	G	6-3	180	R-Fr.	RS				Chicago, Ill. (Orr Academy)
10	B.J. Davis	G	6-2	165	Fr.	HS				Modesto, Calif. (Modesto Christian High)
11	Demarshay Johnson	ı Jr. F	6-10	205	So.	SQ	0.9	0.6	0.1	Oakland, Calif. (Salesian College Prep)
12	Darrion Trammel	l G	5-10	175	*Sr.	1L	9.8	2.4	2.9	Marin City, Calif. (St. Ignatius High/City College of San Francisco/Seattle U)
13	Jaedon LeDee	F	6-9	240	*Sr.	1L	7.9	5.3	0.9	Houston, Texas (The Kincaid School/Ohio State/TCU)
14	Reese Waters	G	6-6	212	Jr.	TR	^9.8	3.2	1.1	Long Beach, Calif. (St. Bernard High/Southern California)
21	Miles Byrd	G	6-7	185	So.	SQ	4.3	0.5	1.5	Stockton, Calif. (Lincoln High)
24	Ryan Schwarz	G	6-1	175	Jr.	HS				Orinda, Calif. (Miramonte High)
25	Elijah Saunders	F	6-8	225	So.	SQ	0.9	1.1	0.5	Phoenix, Ariz. (Sunnyslope High)
32	Desai Lopez	G	6-3	195	Jr.	TR				Fremont, Calif. (Saint Francis High/College of San Mateo)
40	Miles Heide	F	6-10	224	Fr.	HS				North Bend, Wash. (Mount Si High)
42	Ryan Raad	G	6-5	190	Fr.	HS				La Crescenta, Calif. (Crescenta Valley High)

<sup>^ -</sup> Stats from the final full season of competition at previous Division I institution \* - Utilizing extra year of eligibility offered by the NCAA due to COVID-19

Head Coach: Brian Dutcher (Minnesota, 1982), Seventh Season (25th Season Overall at SDSU)

**Assistant Coaches:** David Velasquez (San Diego State, 2007), 11th Season (22nd Season Overall at SDSU)

Chris Acker (Chaminade, 2004), Fifth Season (Fifth Season Overall at SDSU) JayDee Luster (Wyoming, 2011) Third Season (Third Season Overall at SDSU) Mark Fisher (Michigan, 2001), 11th Season (22nd Season Overall at SDSU) Matt Soria (San Diego State, 2002), 17th Season (24th Season Overall at SDSU) Aguek Arop (San Diego State, 2022), First Season (First Season Overall at SDSU) Ali Tavakol (San Diego State, 2022) Second Season (Second Season Overall at SDSU)

**Assistant Director of Athletic Medicine:** Sergio Ibarra (Alfred University, 2006), Eighth Season (Eighth Season Overall at SDSU) **Assistant Director of Strength & Conditioning:** Daniel Marshall (Arizona, 2008), First Season (First Season Overall at SDSU)

Assistant to the Head Coach:

**Director of Player Development:** 

**Assistant A.D. - Director of Operations:** 

**PRONUNCIATIONS** 


**Graduate Assistant:** 

Cade Alger Miles Heide Jaedon LeDee Micah Parrish Elijah Saunders **Darrion Trammell** AL-jer (like Alger Hiss) HIGH-dee JAY-den LUH-dee MIKE-uh ee-LIE-zhah SAWN-ders DAIRY-on truh-MEL

Magoon Gwath Ryan Raad Cam Lawin Desai Lopez Ryan Schwarz MAH-goon GA-wath lah-WEEN DEH-sigh SH-war-zz

# SDSU BROADCAST ROSTER

San Diego State vs. New Mexico | MWT Championship | Thomas & Mack Center | Las Vegas, Nev. | March 16, 2024



# 0 Magoon Gwath

Forward 7-0. 190. Freshman - HS Euless, Texas Veritas Prep (Calif.)

- RPG: PPG: - APG: FG%: - 3FG: - FT%:



# 2 Cade Alaer

Forward 6-9, 196, Senior - SQ Ripon, Calif. Ripon Christian High/Seattle U


PPG: **0.3** RPG: **0.4** APG: **0.1** FG%: 0.0 3FG%: 0.0 FT%: 100



# 3 Micah Parrish

Guard 6-6, 195, Senior - 1L Detroit, Mich. River Rogue High/Oakland

PPG: 9.7 RPG: 4.1 APG: 1.9 FG%: 39.1 3FG%: 29.7 FT%: 73.3



# 4 Jay Pal Forward

6-9, 185, Senior - TR Omaha, Neb. Omaha Central High/Campbell

PPG: **5.2** RPG: **4.2** APG: **0.8** FG%: **46.2** 3FG%: **31.3** FT%: **70.3** 



# 5 Lamont Butler

Guard 6-2, 205, Senior - 3L Moreno Valley, Calif. Riverside Poly High


PPG: 9.3 RPG: 2.7 APG: 2.9 FG%: 43.1 3FG%: 30.1 FT%: 57.3



# 10 **BJ Davis** 

Guard 6-2, 165, Freshman - HS Modesto, Calif. Modesto Christian High

PPG: 0.8 RPG: 0.5 APG: 0.1 FG%: **7.7** 3FG%: **9.1** FT%: **71.4** 



#11 Demarshay Johnson Jr.

6-10, 205, Sophomore - SQ Oakland, Calif. Salesian College Prep

PPG: **0.4** RPG: **1.0** APG: **0.1** FG%: **42.9** 3FG%: - FT%: **0.0** 



# 12 Darrion Trammell

5-10, 175, Senior - 1L Marin City, Calif. Saint Ignatius High/Seattle U

PPG: **7.9** RPG: **2.2** APG: **3.3** FG%: 38.5 3FG%: 30.8 FT%: 81.7



# 13 Jaedon LeDee

Forward 6-9, 240, Senior - 1L Houston, Texas The Kinkaid School/Ohio State/TCU

PPG: 21.0 RPG: 8.5 APG: 1.3 FG%: **55.6** 3FG%: **42.1** FT%: **72.4** 



# 14 Reese Waters

Guard 6-6, 212, Junior - TR Long Beach, Calif. St. Bernard High/Southern California PPG: 10.2 RPG: 3.7 APG: 1.2 FG%: 41.9 3FG%: 37.8 FT%: 91.0



# 21 Miles Byrd

Guard 6-7, 185, Sophomore - SQ Stockton, Calif. Lincoln High

PPG: 4.1 RPG: 2.5 APG: 0.9 FG%: 37.6 3FG%: 28.4 FT%: 84.6



# 25 Elijah Saunders

Forward 6-8, 225, Sophomore - SQ Phoenix, Ariz. Sunnyslope High


PPG: 6.3 RPG: 3.7 APG: 0.8 FG%: 41.7 3FG%: 32.7 FT%: 95.8



# 40 Miles Heide

Forward 6-10. 224. Freshman - HS North Bend, Wash. Mount Si High

PPG: 2.1 RPG: 2.3 BPG: 0.1 FG%: **64.6** 3FG%: **0.0** FT%: **36.8** 



Head Coach

Brian Dutcher 7th season (175-55, 92-32 MW)

USA Today National Coach of the Year 2x NABC Division I District 17 Coach of the Year USBWA District IX Coach of the Year 2x MW Coach of the Year Naismith Coach of the Year Finalist



Won at least 21 games in all 7 season as HC 172 wins - most for 1st time HC hired in '17-18 Only 1st-yr HC to take team to 2018 NCAA Tourney



Assistant Coach

Dave Velasquez

11th season (280-94, 147-49 MW) Defensive emphasis

22nd season overall at SDSU In 2002-03 was a student manager, then head manager, walk-on, scholarship athlete, director of player development and



Assistant Coach

### Chris Acker

5th season (132-32, 70-18 MW) Offensive emphasis


9th season as a Division 1 AC In 6 seasons as HC at Citrus College (92-9), and led Citrus to a California state title



Assistant Coach

JavDee Luster 3rd season (79-25, 39-14 MW)

Recruiting emphasis 8th season as a Division I AC



# **BRIAN DUTCHER**

Head Coach Seventh Season ◆ 25th Season Overall at SDSU ◆ Minnesota, 1982

Brian Dutcher enters his seventh season as head coach after leading the Aztecs to six Mountain West title games, their conference-high 11th, 12th, 13th, 14th, 15th and 16th Mountain West titles and four trips to the NCAA tournament, including a run to the 2023 national championship game.

Dutcher, who ascended to head coach following Steve Fisher's retirement announcement on April 11, 2017, was on The Mesa for all of Fisher's 18 seasons. He held the title of associate head coach/head coach in waiting for six years and is the program's 15th head coach.

Over the course of his 24 years at San Diego State, Dutcher has helped the Aztecs reach the postseason 17 times, including 12 trips to the NCAA tournament, win a conference-best 16 Mountain West titles and record 18 seasons of at least 20 victories. He is the only coach in the 102-year history of San Diego State men's basketball to win at least 20 games in each of his first six seasons and his 151 victories are the most of any first-time Division I head coach who began at their current institution since the start of the 2017-18 season.

His .763-win percentage (151-47) entering the 2023-24 season is the best in program history, as is his .550-win percentage (11-9) against top-25 opposition.

In 2017-18, Dutcher's first roster as head coach featured a pair of seniors, Trey Kell and Malik Pope, that had won multiple league titles and had NCAA tournament experience. The Aztecs won six consecutive games to end the regular season and captured the program's 11th crown, the Mountain West tournament title, and returned to the NCAA tournament. Dutcher was the only first-year head coach to guide his team to the 2018 NCAA tourney and one of six to have won at least 20 games. SDSU finished the campaign with a 22-11 record, with the 22 wins representing the most by a first-year Aztec men's basketball head coach and the second-most among first-year coaches that season.

The 2018-19 season saw the Aztecs return to the Mountain West championship game after twice defeating nationally ranked Nevada, including a 65-56 victory over the Wolf Pack in the semifinal of the MW tournament. The team was 21-13, the 13th consecutive season with at least 19 victories.

In 2019-20, his squad ripped off a program-record 26 straight wins to open the season and peaked, for eight weeks, at No. 4 in both the AP and Coaches top-25 polls, before finishing the regular season at No. 6. The Aztecs went 30-2 on the year, including 17-1 in Mountain West play and Dutcher earned USA Today National Coach of the Year, Mountain West Coach of the Year (in both the coaches and media polls), NABC Division I District 17 Coach of the Year and USBWA District IX Coach of the Year. In addition, he was a finalists for the 2020 Werner Ladder Naismith Men's College Coach of the Year Award.

In program history, the team's 30 wins are the fifth most and its two defeats are the fewest. SDSU's 17 wins in MW play are the most in program history. Its one loss in league action is the fewest in the Aztecs' Division I era and equals the fewest since 1926-27, when it moved from junior college to the National Association of Intercollegiate Athletics (NAIA). San Diego State opened the 2019-20 league slate with a 15-game winning streak also which set a Mountain West record.

Led by junior guard and consensus All-American Malachi Flynn, who would be a first-round selection of the NBA Toronto Raptors, the team won the Continental Tires Las Vegas Invitational with a blowout victory over Creighton and a 16-point comeback win against Iowa in the championship game. In addition, the Aztecs handed Utah a 28-point loss in the Basketball Hall of Fame Classic, three days after the Utes beat No. 6 Kentucky.

In the COVID-affected season of 2020-21, the Aztecs were once again the cream of the Mountain West crop posting a 23-5 record, including a 14-3 mark in league play. San Diego State earned the league's regular season and tournament crowns an in the NCAA tournament were a 6-seed. For the second consecutive campaign, Dutcher was named Coach of the Year of both the Mountain West and NABC Division I District 17.

The Aztecs opened 2020-21 with a win over No. 22 UCLA and later won at No. 23 Arizona State. The team reached the MW title game for the fourth straight season earning a measure of revenge in the championship game, defeating Utah State, 68-57, which had had knocked them off in the previous two league title games.

The team was led by seniors Matt Mitchell and Jordan Schakel, who became the 34th and 35th players in program history, respectively, to score 1,000 points in their careers. Mitchell was named an honorable-mention AP All-American honors, Mountain West Player of the Year, first-team All-Mountain West, Mountain West All-Defensive Team, NABC first-team All-District 17, USBWA first-team All-District IX, Basketball Times West Coast All-District Team, Mountain West Tournament Most Valuable Player, Mountain West All-Tournament Team and was the sixth player, and first Aztec, in Mountain West history to earn Player of the Year & Tournament MVP in the same year. Schakel was second-team All-Mountain West, NABC second-team All-District 17 and a Mountain West All-Tournament Team honoree.

The 2021-22 campaign demonstrated that despite losing its top three scorers from the previous

season, the Aztecs reload while other programs rebuild. For the fifth consecutive year, Dutcher guided the Aztecs to 20-plus wins (23-9), and a bid to the NCAA tournament, the third since taking the helm of the program. If not for the cancellation of the 2020 NCAA tournament, SDSU, which was projected to be a No. 1 or No. 2 seed with a 30-2 record, the 2021-22 season would have marked the program's third straight, and fourth overall, NCAA appearance under Dutcher.

San Diego State authored a 79-49 dismantling of No. 20 Colorado State at Viejas Arena, the worst beating SDSU has ever handed to a ranked opponent, and a 63-58 win over the No. 23 Rams in the semifinal of the Mountain West Championship. Entering 2022-23, Dutcher was 5-0 against top-25 opponents in Viejas Arena and 9-6 overall against ranked teams.

Matt Bradley, a transfer from California, slipped seamlessly into the Aztecs offense, led the team in scoring, 16.9 points per game, and was named the Mountain West Newcomer of the Year, first-team All-Mountain West, second team NABC All-District 17 and earned both ESPN and NCAA March Madness National Player of the Week honors. In addition, sophomore guard Lamont Butler was a Mountain West All-Defensive Team designee and Chad Baker was the league's sixth man of the year.

The years leading to 2022-23 set the stage for men's basketball history. Following its 15th and 16th Mountain West Crowns, San Diego State earned a No. 5-seed in the NCAA Tournament and began the most epic run in program history. In its 10th appearance in the last 13 NCAA Tournaments, the Aztecs ended five multi-game win streaks in snapping the College of Charleston's 10-game win streak in the NCAA First Round and Furman's seven-game win streak in the second round. It then ended No. 1/2 Alabama's five-game win streak in the Sweet 16, Creighton's three-game win streak in the Elite 8 and Florida Atlantic's 11-game win streak in the Final Four.

### Brian Dutcher Year-By-Year (Division I Only)

34-Season Career Totals

		Ove	rall	Confe	erence	
Year	School (Position)	W-L	Pct.	W-L	Pct.	Postseason/Championships
10 Seasons	at Michigan (AC)	233-98	.704	111-67	.624	8 NCAAs, 10 Postseason Appearances, NCAA Champion (1989), NCAA Runner Up (1992, 93)

						Up (1772, 73)
		Ove	rall	Confe	rence	
Year	School (Position)	W-L	Pct.	W-L	Pct.	Postseason/Championships
1999-00	SDSU (Asst. HC)	5-23	.179	0-14	.000	
2000-01	SDSU (Asst. HC)	14-14	.500	4-10	.286	
2001-02	SDSU (Asst. HC)	21-12	.636	7-7	.500	NCAA 1st round; MW Tournament
2002-03	SDSU (Asst. HC)	16-14	.533	6-8	.429	NIT second round
2003-04	SDSU (Asst. HC)	14-16	.467	5-9	.357	
2004-05	SDSU (Asst. HC)	11-18	.379	4-10	.286	
2005-06	SDSU (Asst. HC)	24-9	.727	13-3	.813	NCAA 1st Round; MW RS, Tournament
2006-07	SDSU (Asst. HC)	22-11	.667	10-6	.625	NIT 2nd Round
2007-08	SDSU (Asst. HC)	20-13	.606	9-7	.563	NIT 1st Round
2008-09	SDSU (Asst. HC)	26-10	.722	11-5	.688	NIT Semifinals
2009-10	SDSU (Asst. HC)	25-9	.735	11-5	.688	NCAA 1st Round; MW Tournament
2010-11	SDSU (Asst. HC)	34-3	.919	14-2	.875	NCAA Sweet 16; MW RS, Tournament
2011-12	SDSU (HCIW)	26-8	.765	10-4	.714	NCAA 2nd Round; MW RS
2012-13	SDSU (HCIW)	23-11	.676	9-7	.563	NCAA 3rd Round
2013-14	SDSU (HCIW)	31-5	.861	16-2	.889	NCAA Sweet 16; MW RS
2014-15	SDSU (HCIW)	27-9	.750	14-4	.778	NCAA 3rd Round; MW Co-RS
2015-16	SDSU (HCIW)	28-10	.737	16-2	.889	NIT Semifinals; MW RS
<u>2016-17</u>	SDSU (HCIW)	19-14	.576	9-9	.500	
18 Seasons	as Asst. Coach	386-209	.648	168-114	.596	8 NCAAs, 13 Postseason Appearances
2017-18	SDSU (HC)	22-11	.667	11-7	.611	NCAA 1st Round; MW Tournament
2018-19	SDSU (HC)	21-13	.617	11-7	.611	
2019-20	SDSU (HC)	30-2	.966	17-1	.944	MW Regular Season (postseason canceled)
2020-21	SDSU (HC)	23-5	.821	14-3	.824	NCAA 1st Round, MW RS & Tournament
2021-22	SDSU (HC)	23-9	.719	13-4	.765	NCAA 1st Round
2022-23	SDSU (HC)	32-7	.821	15-3	.833	NCAA title game, MW RS & Tournament
<u>2023-24</u>	SDSU (HC)	24-9	.727	11-7	.611	
6+ Seasons	as SDSU HC	175-56	.758	92-32	.742	4 NCAA, 6 MW Titles
24 Seasons	at SDSU	561-265	.679	260-146	.640	12 NCAAs, 17 Postseason Appearances
		Ove	rall	Confe	rence	
		W-I	Pct	W-I	Pct	Postsenson

21 NCAAs, 27 Postseason Appearances

INSIDE THE SERIES	
All-Time Series History	
Overall	UNM, 50-45
At San Diego, Calif.	SDSU, 29-14
At Viejas Ārena	SDSU, 16-8
At Albuquerque, N.M.	UNM, 31-13
At The Pit	UNM, 31-13
At Neutral Sites	UNM, 5-3
Pre-WAC	Tied, 1-1
WAC	UNM, 25-16
MW	SDSU, 28-24
WAC Tournament	UNM, 2-1
Streaks	
Current	SDSU, 1
Longest SDSU Streak	7
Longest UNM Streak	10
Current Streak At SDSU	SDSU, 1
Current Streak At UNM	UNM, 1
Current MW Tourney	SDSU, 1
Coaching Records	-
Brian Dutcher vs. New Mexico	7-4
Richard Pitino vs. SDSU	2-3
San Diego State	
Most Points	
104 (104-107), Dec. 20, 1976	
Most Points At SDSU	
99 (99-80), Feb. 16, 1985	
Most Points At UNM	
104 (104-107), Dec. 20, 1976	
Most Points in MW Tourney	
82 (82-75), March 10, 2018	
Largest Margin of Victory	
28 (85-57), Jan. 29, 2020	
Largest Margin At SDSU	
<u>25 (72-47), Feb. 11, 2020</u>	
Largest Margin At UNM	
28 (85-57), Jan. 31, 2022	
Largest Margin in MW Tourney	
7 (82-75), March 10, 2018	
N M	
New Mexico Most Points	
107 (107-104), Dec. 20, 1976	
Most Points At SDSU	
88 (88-84), Jan. 3, 1987	
Most Points At UNM	
107 (107-104), Dec. 20, 1976	
Most Points in MW Tourney	
77 (77-67), March 11, 2005	
Largest Margin of Victory	
30 (102-72), March 2, 1989	
30, (90-60), Jan. 7, 1999	
Largest Margin At SDSU	
25 (85-60), Feb. 8, 1999	
Largest Margin At UNM	
30 (102-72), March 2, 1989	
30, (90-60), Jan. 7, 1999	
Largest Margin in MW Tourney	
10 (60-50), March 15, 2013	
10, (77-67), March 11, 2005	

1.25.92

1.17.93

2.20.93

UNM

UNM

UNM

SA-H

PG-H

61 71

52 77

55 71

2.21.09

1.5.10

2.6.10

3.12.10

UNM

15-SDSU

8-SDSU

15-UNM (ot)

Α 49 75

74

86 Α MW-N

72

88

VA-H

# SDSU vs. NEW MEXICO ALL-TIME SERIES HISTORY AND RESULTS





SERIES	- UNM	LEADS	50-	45 (	H: 29-14; <i>A</i>	· 13-31·	N· 3-5)							
Date	Winner	Site	SD	NM	Date	Winner	Site	SD	NM	Date	Winner	Site	SD	NM
1.2.76	SDSU	SA-H	78	58	1.13.94	UNM	Α	59	72	1.15.11	SDSU-6	Α	87	77
12.20.76	UNM	Α	104	107	2.17.94	UNM	PG-H	61	65	2.16.11	SDSU-6	VA-H	68	62
1.25.79	SDSU	SA-H	78	72	3.10.94	UNM	WAC-N	46	61	1.14.12	SDSU-16	Α	75	70
2.24.79	UNM	Α	78	84	1.9.95	SDSU (ot)	PG-H	72	69	2.15.12	UNM-13	VA-H	67	77
1.19.80	UNM	Α	72	73	2.25.95	UNM	A	42	67	3.10.12	UNM-18	MW-N	59	68
2.14.80	SDSU	SA-H	76	74	1.8.96	25-UNM	Α	74	77	1.26.13	15-SDSU	VA-H	55	34
1.30.81	UNM	Α	98	100	2.22.96	UNM	SA-H	78	83	2.27.13	14-UNM	Α	60	70
3.7.81	SDSU	SA-H	92	84	3.7.96	UNM	WAC-A	75	94	3.15.13	15-UNM	MW-N	50	60
1.14.82	SDSU	SA-H	78	62	1.7.99	15-UNM	Α	60	90	2.22.14	UNM-6	Α	44	58
2.20.82	SDSU	A	86	79	2.8.99	17-UNM	CA-H	60	85	3.8.14	15-SDSU-6	VA-H	51	48
2.3.83	SDSU	Α	61	37	2.5.00	UNM	CA-H	57	78	3.15.14	20-UNM-8	MW-N	58	64
3.5.83	SDSU	SA-H	77	73	2.26.00	UNM	A	49	78	1.6.15	SDSU	VA-H	56	42
1.14.84	SDSU	Α	74	68	1.8.01	UNM	CA-H	67	75	2.17.15	SDSU	Α	63	46
2.11.84	SDSU	SA-H	61	60	2.17.01	UNM	Α	54	72	2.6.16	SDSU	VA-H	78	71
1.18.85	UNM	Α	85	94	2.2.02	SDSU	Α	78	65	3.1.16	SDSU	Α	83	56
2.16.85	SDSU	SA-H	99	80	2.28.02	SDSU	CA-H	84	71	1.1.17	UNM	VA-H	62	68
3.8.85	SDSU	WAC-N	98	84	1.25.03	UNM	Α	62	66	3.4.17	UNM	Α	59	64
1.16.86	SDSU	SA-H	71	68	2.24.03	SDSU	CA-H	89	73	1.20.18	UNM	Α	75	79
3.1.86	UNM (ot)	Α	92	95	2.2.04	SDSU	CA-H	72	68	3.10.18	SDSU	MW-N	82	75
1.3.87	UNM	SA-H	84	88	2.28.04	UNM	A	60	72	J.15.19	SDSU	VA-H	97	77
2.14.87	UNM	Α	66	76	1.31.05	UNM	Α	71	88	2.5.19	UNM	Α	70	83
1.14.88	18-SDSU	SA-H	64	59	2.26.05	UNM	CA-H	61	78	1.29.20	SDSU-4	Α	85	57
2.12.88	UNM	A	85	93	3.11.05	UNM	MW-N	67	77	2.11.20	SDSU-4	VA-H	82	59
1.21.89	UNM	SA-H	76	83	1.25.06	SDSU	CA-H	75	69	2.3.21	SDSU (NM fo	orfeit) N		
3.2.89	UNM	A	72	102	2.25.06	SDSU	A	73	65	2.5.21	SDSU (NM fo	orfeit) N		
1.18.90	SDSU	SA-H	78	62	1.17.07	SDSU	CA-H	73	68	1.31.22	SDSU	VA-H	72	47
2.24.90	UNM	A	69	91	2.20.07	SDSU (ot)	A	81	74	1.14.12	UNM-23	VA-H	67	76
1.17.91	SDSU	SA-H	52	51	1.12.08	SDSU	Α	72	67	2.25.23	SDSU-22	Α	73	71
1.24.91	UNM	Α	68	79	2.13.08	UNM	CA-H	63	73	1.13.24	UNM-19	Α	70	88
1.16.92	UNM	Α	68	90	1.21.09	SDSU	CA-H	81	76	2.16.24	SDSU	VA-H	81	70

Opponent national ranking	to the left of winning
team name. SDSU nationa	ranking to the right of
winning team name.	

SAN DIEGO STATE vs. NEW MEXICO - CAREER STATISTICS																			
Player	Record	G-S	MinAvg.	FG-A	Pct.	3FG-A	Pct.	FT-A	Pct.	OR	DR	TR	RPG	Ast.	TO	Blk.	Stl.	Pts.	PPG
<u>Jaedon LeDee</u>	2-2	4-2	102-25.5	15-30	.500	1-3	.333	11-14	.786	3	9	12	3.0	8	8	2	4	42	10.5
<b>Darrion Trammell</b>	l 2-2	4-3	110-27.5	14-39	.359	6-22	.273	7-14	.500	2	7	9	2.3	10	6	0	4	41	10.3
Lamont Butler	3-2	5-5	128-25.6	18-42	.429	5-15	.333	7-10	.700	3	10	13	2.6	16	12	0	9	48	9.6
Miles Byrd	1-1	2-0	36-18.0	6-11	.545	4-5	.800	0-1	1.000	0	_ 5	_ 5	2.5	6	3	4	3	16	8.0
Micah Parrish	2-2	4-2	85-21.3	11-26	.423	2-11	.182	5-6	.833	4	9	13	3.3	7	4	0	0	29	7.3
Reese Waters	1-1	2-1	51-25.5	5-12	.417	2-5	.400	2-3	.667	0	10	10	5.0	_1	3	0	_1_	14	7.0
Elijah Saunders	1-2	3-1	76-15.3	7-12	.583	3-6	.500	0-0	.000	_1	8	9	3.0	3	3	0	0	17	5.7
Jay Pal	1-1	2-1	38-19.0	3-10	.300	0-3	.000	4-9	.444	4	7	11	5.5	2	6	1	3	10	5.0
Miles Heide	1-1	2-0	9-4.5	2-2	1.000	0-0	.000	0-2	.000	2	3	5	2.5	0	0	2	_1_	4	2.0
Cade Alger	1-0	1-0	3-3.0	0-1	.000	0-0	.000	0-0	.000	0	0	0	0.0	0	0	0	0	0	0.0

# SAN DIEGO STATE VS. NEW MEXICO: MOUNTAIN WEST ERA

	Site/Date	FG-FGA	Pct	3P-3PA	Pct	FT-FTA	Pct	Off-Def	Tot	PF	AT	то	BS	ST	1st-2nd	Pts
at SDSU	H	15-45	.333	4-10	.400	23-29	.793	13-17	30	17	7	19	1	5	29-28	57
New Mexico	2/5/00	27-52	.519	9-20	.450	15-20	.750	10-22	32	25	12	15	5	11	38-40	78
SDSU	A	14-43	.326	4-12	.333	17-27	.630	8-17	25	20	11	18	0	4	23-26	49
at New Mexico	2/26/00	27-48	.563	5-12	.417	19-24	.792	6-28	34	18	13	11		7	34-44	78
at SDSU	H	23-51	.451	6-19	.316	15-28	.536	13-22	35	22	15	17	2 2	3	32-35	67
New Mexico	1/8/01	25-54	.463	4-13	.308	21-30	.700	10-21	31	23	10	10		6	33-42	75
SDSU	A	15-47	.319	3-15	.200	21-33	.636	14-24	38	15	8	20	3	5	27-27	54
at New Mexico	2/17/01	27-56	.482	9-18	.500	9-18	.500	10-23	33	25	19	14		13	31-41	72
SDSU	A	26-53	.491	4-13	.308	22-34	.647	7-27	34	19	13	7	3	4	32-46	78
at New Mexico	2/2/02	23-55	.418	5-14	.357	14-21	.667	11-26	37	27	13	13	7		34-31	65
at SDSU	H	30-53	.566	8-18	.444	16-21	.762	7-20	27	14	15	11	8	7	32-52	84
New Mexico	2/28/02	27-61	.443	7-15	.467	10-13	.769	14-17	31	19	12	14	1	5	40-31	71
SDSU	A	27-49	.551	4-15	.267	4-5	.800	5-19	24	21	14	16	4	8	30-32	62
at New Mexico	1/25/03	19-42	.452	9-21	.429	19-24	.792	7-18	25	12	12	15	1		37-29	66
at SDSU New Mexico	H 2/24/03	34-61 23-58	.557 .397	9-18 7-20	.500 .350	12-14 20-23	.857 .870	10-27 8-17	37 25	19 17	18 12	13 9	3	3	36-53 30-43	89 73
at SDSU New Mexico	H 2/2/04	25-59 19-46	.424 .413	4-19 12-29	.211 .414	18-25 18-23	.720 .783	17-26 4-23	43 27	20 19	13 10	9 10	1 3	2 6	35-37 38-30	72 68
SDSU at New Mexico	A 2/28/04	26-66 22-52	.394 .423	5-20 7-20	.250 .350	3-6 21-29	.500 .724	13-25 8-28	38 36	20 14	16 11	11 11	5	5	29-31 36-36	60 72
SDSU	A	23-59	.390	6-21	.286	19-29	.655	10-23	33	23	13	12	3	7	31-40	71
at New Mexico	1/31/05	28-48	.583	12-25	.480	20-33	.606	7-31	38	20	21	17	4		40-48	88
at SDSU	H	21-52	.404	4-15	.267	15-21	.714	9-15	24	17	10	11	1	6	25-36	61
New Mexico	2/26/05	27-48	.563	7-21	.333	17-24	.708	8-22	30	20	11	12		5	27-51	78
SDSU	N	22-63	.349	7-22	.318	16-23	.696	16-21	37	19	12	9	4	9	28-39	67
New Mexico	3/11/05	28-54	.519	9-19	.474	12-18	.667	9-29	38	17	13	13	5		36-41	77
at SDSU	H	23-38	.605	9-13	.692	20-24	.833	5-18	23	10	16	18	2	6	43-32	75
New Mexico	1/25/06	28-55	.509	5-16	.313	8-9	.889	8-13	21	21	10	11		15	32-37	69
SDSU	A	26-56	.464	11-22	.500	10-14	.714	10-22	32	14	17	11	3 2	7	31-42	73
at New Mexico	2/25/06	27-65	.415	6-25	.240	6-12	.500	17-23	40	16	14	11		8	31-35	66
at SDSU	H	28-61	.459	8-20	.400	9-16	.563	16-21	37	8	19	13	2	10	28-45	73
New Mexico	1/17/07	28-55	.509	8-21	.381	4-8	.500	9-17	26	13	18	15		6	24-44	68
SDSU	A	29-65	.446	8-25	.320	15-20	.750	14-36	50	17	21	19	8	9	33-37-11	81
at New Mexico	2/20/07	28-76	.368	9-33	.273	9-15	.600	16-26	42	18	16	14	5	7	33-37-4	74
SDSU	A	25-60	.417	6-21	.286	16-21	.762	18-27	45	18	10	14	5	3	25-47	72
at New Mexico	1/12/08	25-60	.417	7-18	.389	10-20	.500	14-20	34	17	13	8	6	4	33-34	67
at SDSU	H	21-47	.447	7-18	.389	14-18	.778	8-20	28	22	12	20	1	4	33-30	63
New Mexico	2/13/08	23-44	.523	10-18	.556	17-26	.654	5-19	24	20	15	15	6	7	37-36	73
at SDSU	H	23-46	.500	7-20	.350	28-39	.718	11-20	31	25	17	21	1 2	5	37-44	81
New Mexico	1/21/09	24-50	.480	5-17	.294	23-35	.657	10-17	27	33	12	14		10	32-44	76
SDSU	A	18-49	.367	6-14	.429	7-10	.700	9-16	25	17	10	10	1	3	29-20	49
at New Mexico	2/21/09	26-52	.500	10-16	.625	13-15	.867	11-24	35	14	18	8		4	40-35	75

# SAN DIEGO STATE VS. NEW MEXICO: MOUNTAIN WEST ERA

	Site/Date	FG-FGA	Pct	3P-3PA	Pct	FT-FTA	Pct	Off-Def	Tot	PF	AT	то	BS	ST	1st-2nd	Pts
at SDSU	H	24-54	.444	7-18	.389	19-31	.613	16-27	43	22	17	12	4	11	38-36	74
(15/14) New Mexico	1/5/10	20-57	.351	8-21	.381	16-26	.615	17-22	39	22	9	14	3	5	36-28	64
SDSU	A	30-59	.508	12-27	.444	14-27	.519	15-20	35	27	15	14	3	3	37-41-8	86
at (15/23) New Mexico	2/6/10	29-58	.500	8-19	.421	22-35	.629	13-19	32	24	17	8	1	7	42-36-10	88
SDSU	N	27-52	.519	10-16	.625	8-9	.889	6-23	29	15	16	9	4	2	38-34	72
at (8/8) New Mexico	3/12/10	24-54	.444	7-21	.333	14-17	.824	8-19	27	12	13	6	5	4	39-30	69
(6/6) SDSU	A	27-55	.491	13-25	.520	20-29	.690	10-30	40	23	19	8	7	3	37-50	87
at New Mexico	1/15/11	22-58	.379	7-16	.438	26-35	.743	12-23	35	23	15	5	5	5	29-48	77
at (6/6) SDSU	H	21-52	.404	5-8	.625	21-31	.677	14-19	33	16	10	9	9	5	31-37	68
New Mexico	2/16/11	21-52	.415	5-12	.417	13-17	.765	14-23	37	22	13	17	8	5	24-38	62
(16/16) SDSU	A	27-56	.482	9-20	.450	12-15	.800	10-24	34	14	14	6	3	7	30-45	75
at New Mexico	1/14/12	27-69	.391	13-31	.419	3-7	.429	21-21	42	17	22	9	2	3	31-39	70
at (13/15) SDSU	H	25-55	.455	3-14	.214	14-20	.700	8-23	31	14	12	12	2 3	1	32-35	67
New Mexico	2/15/12	28-56	.500	10-19	.526	11-17	.647	8-25	33	22	13	11		5	36-41	77
(18/21) SDSU	N	23-62	.371	6-19	.316	7-11	.636	14-25	39	23	9	15	3	3	23-36	59
vs. New Mexico	3/10/12	20-52	.385	8-18	.444	20-27	.741	10-27	37	14	15	11	3	7	34-34	68
at (rv/25) SDSU	H	23-57	.404	3-15	.200	6-10	.600	13-28	41	14	9	12	5	10	33-22	55
(15/17) New Mexico	1/26/13	11-44	.250	3-15	.200	9-11	.818	6-20	26	10	8	17	5	7	19-15	34
SDSU	A	21-58	.362	4-23	.174	14-21	.667	15-21	36	23	7	11	1	7	26-34	60
at (14/14) New Mexico	2/27/13	21-44	.477	4-13	.308	24-32	.750	6-24	30	20	18	9		1	28-42	70
SDSU	N	20-64	.313	5-21	.238	5-8	.625	12-21	33	15	10	4	2	7	20-30	50
vs. (15/14) New Mexico	3/15/13	21-51	.412	7-19	.368	11-16	.688	9-32	41	12	15	10	5	1	29-31	60
(6/7) SDSU	A	21-65	.323	2-10	.200	0-3	.000	17-17	34	10	4	9	3	8	22-22	44
at New Mexico	2/22/14	25-50	.500	4-13	.308	4-6	.667	7-29	36	11	15	13	7	5	29-29	58
at (10/10) SDSU	H	19-48	.396	0-9	.000	13-20	.650	9-18	27	15	6	9	2	14	20-31	51
(21/21) New Mexico	3/8/14	19-42	.452	2-14	.143	8-12	.667	5-25	30	19	13	16	4	2	26-22	48
SDSU	N	20-56	.357	5-14	.357	13-22	.591	15-16	31	23	5	7	0	11	22-36	58
vs. (20/20) New Mexico	3/15/14	18-44	.409	6-20	.300	22-27	.815	12-26	38	18	11	15	4	2	27-37	64
at SDSU	H	20-51	.392	3-18	.167	13-20	.650	10-27	37	11	11	9	2 3	5	22-34	56
New Mexico	1/6/15	14-47	.298	4-14	.286	10-12	.833	5-26	31	15	8	11		2	18-24	42
(rv/25) SDSU	A	24-51	.471	7-15	.467	8-12	.667	12-21	33	15	13	10	6	4	31-32	63
at New Mexico	2/17/15	17-55	.309	3-9	.333	9-15	.600	19-17	36	11	8	10	8	7	18-28	46
at SDSU	H	29-68	.426	4-27	.148	16-19	.842	17-30	47	16	10	13	6	7	28-38-12	78
New Mexico	2/6/16	24-71	.338	5-20	.250	18-23	.783	18-21	39	16	13	10	7	8	29-37-5	71
SDSU	A	27-49	.551	9-15	.600	20-24	.833	7-22	29	23	13	11	6	7	42-41	83
at New Mexico	3/1/16	14-39	.359	4-15	.267	24-28	.857	6-17	23	18	7	20	3	2	31-25	56
at SDSU	H	22-53	.415	5-23	.217	13-18	.722	8-19	27	18	12	16	4	13	36-26	62
New Mexico	1/1/17	21-51	.412	6-12	.500	20-26	.769	11-27	38	17	13	16	4	6	25-43	68
SDSU	A	17-54	.315	4-21	.190	21-37	.568	13-31	44	24	9	13	6	8	24-35	59
at New Mexico	3/4/17	19-53	.358	3-12	.250	23-34	.676	10-32	42	28	11	12	4	7	25-39	64
SDSU	A	27-61	.443	8-21	.381	13-15	.867	12-28	40	25	13	12	6	3	48-27	75
at New Mexico	1/20/18	24-58	.414	13-29	.448	18-25	.720	11-23	34	16	13	5	3	4	38-41	79

# SAN DIEGO STATE VS. NEW MEXICO: MOUNTAIN WEST ERA

	Site/Date	FG-FGA	Pct	3P-3PA	Pct	FT-FTA	Pct	Off-Def	Tot	PF	AT	TO	BS	ST	1st-2nd	Pts
SDSU	N - MW CH	28-56	.500	5-15	.333	21-29	.724	8-28	36	17	12	12	3	6	39-43	82
vs. New Mexico	3/10/18	26-63	.413	8-24	.333	15-17	.882	9-21	30	25	15	12	2	6	38-37	75
at SDSU	H	38-69	.551	10-23	.435	11-12	.917	14-24	38	19	30	13	2	6	44-53	97
New Mexico	1/15/19	24-56	.429	13-32	.406	16-19	.842	8-17	25	18	17	17		7	39-38	77
SDSU	A	27-65	.415	2-10	.200	14-16	.875	15-19	34	24	9	16	6	6	37-33	70
at New Mexico	2/5/19	28-52	.538	7-20	.350	20-25	.800	8-24	32	18	13	15	5		36-47	83
(4/4) SDSU	A	32-55	.582	15-33	.455	6-10	.600	10-26	36	17	23	16	7	9	48-37	85
at New Mexico	1/29/20	22-65	.338	4-23	.174	9-13	.692	17-16	33	11	9	10	1	10	25-32	57
at (4/4) SDSU	H	29-64	.453	10-28	.357	14-17	.824	16-27	43	19	14	15	2 2	10	35-47	82
New Mexico	2/11/20	23-65	.354	6-29	.207	7-9	.778	17-20	37	16	14	18		8	33-26	59
at SDSU	H	26-58	.448	9-20	.450	11-14	.786	6-30	36	15	19	12	8	12	36-36	72
New Mexico	1/31/22	16-52	.308	7-22	.318	8-10	.800	6-27	33	16	8	19		7	22-25	47
at (23/25) SDSU	H	25-59	.424	6-24	.250	11-21	.524	8-27	35	20	14	12	6	3	28-39	67
(rv/rv) New Mexico	1/14/23	27-58	.466	6-18	.333	16-22	.727	7-29	36	15	5	12	8	1	38-38	76
(22/20) SDSU	A	31-70	.443	9-22	.409	2-4	.500	14-27	41	18	17	12	6	5	27-46	73
at New Mexico	2/25/23	24-54	.444	7-15	.467	16-22	.727	6-24	30	13	13	10	5	1	37-34	71
(19/19) SDSU	A	26-64	.406	7-22	.318	11-20	.550	8-29	37	22	15	13	6	1	37-33	70
at (rv/rv) New Mexico	1/13/24	30-68	.441	7-24	.292	21-31	.677	14-33	47	18	12	10	8	14	40-48	88
at (rv/rv) SDSU	H	29-51	.569	7-17	.412	16-23	.696	7-25	32	22	20	20	12	6	39-42	81
(rv/rv) New Mexico	2/16/24	22-62	.355	5-29	.227	21-23	.913	15-18	33	18	6	19	11	0	28-42	70

### **Points**

Season 2 vs. Saint Katherine (12/19/23)
Career 6 vs. Wyoming (1/30/21)

### <u>Rebounds</u>

Season 2 vs. Saint Katherine (12/19/23)
Career 2 vs. Saint Katherine (12/19/23)
2 vs. Occidental (12/2/22)
2 at Air Force (1/24/21)

### **Assists**

Season 1 vs. Saint Katherine (12/19/23) Career 1 vs. Saint Katherine (12/19/23)

### Field Goals

#### Season

Career 2 vs. Wyoming (1/30/21) 2 at Air Force (1/24/21)

### **Field Goals Attempted**

Season 5 vs. Saint Katherine (12/19/23) Career 5 vs. Saint Katherine (12/19/23)

### **Three-Point Field Goals**

#### Season

Career 1 vs. Occidental (12/2/22)

1 vs. Cal State Fullerton (11/7/22)

### **Three-Point FG Attempted**

Season 2 vs. Saint Katherine (12/19/23) Career 2 vs. Saint Katherine (12/19/23)

> 2 vs. Occidental (12/2/22) 2 vs. Long Beach State (11/30/21)

#### Free Throws

Season 2 vs. Saint Katherine (12/19/23) Career 2 vs. Saint Katherine (12/19/23)

2 vs. Wyoming (1/30/21)

### **Free Throws Attempted**

Season 2 vs. Saint Katherine (12/19/23)
Career 2 vs. Saint Katherine (12/19/23)
2 vs. Wyoming (1/30/21)
2 at Air Force (1/24/21)

### **Steals**

Season

Career 1 vs. Long Beach State (11/30/21) 1 vs. Georgetown (11/25/21)

### **Blocked Shots**

### Season

Career 1 vs. UNLV (1/24/22)

### **Minutes Played**

Season 7:50 vs. Saint Katherine (12/19/23)
Career 7:50 vs. Saint Katherine (12/19/23)

# 2 • CADE ALGER (AL-jer)

FORWARD • 6-9 • 196 • SENIOR - SQ OAKDALE, CALIF. (RIPON CHRISTIAN HIGH/SEATTLE U)

SDSU Record: 29-2 (.935) MW Record: 16-0 (1.000)

### **Quick Hits**

- Earned a scholarship prior to 2023-24 after three years (24 appearances in the last three seasons) as a non-scholarship player.
- Utilizing the NCAA's offer of an additional year of eligibility due to the COVID-19 pandemic.
- His .833 field goal percentage (5-of-6), without minimums applied, was the highest on the squad
  in 2020-21.

### As a Senior (2023-24 Season)

- Made his season debut vs. Saint Mary's (11/17).
- Logged a season-high two minutes against Point Loma Nazarene (11/27).
- Scored his first points of the season and recorded his first career assist vs. Saint Katherine (12/19).
- Played for two minutes against Fresno State (1/3).
- Appeared for one minute at Air Force (2/6).
- Grabbed a rebound against Colorado State (2/13).
- Saw two minutes of action at Fresno State (2/24).

### As a Junior (2022-23 Season)

- Appeared in a career-high nine contests.
- Knocked down his first career 3-pointer vs. Cal State Fullerton (11/7).
- Scored his second career 3-pointer vs. Occidental, and hauled in 2 rebounds vs. Occidental (12/2).
- Was on the floor for a career-high 5:08 vs. Occidental.
- Attempted one shot vs. UConn (4/3) in the NCAA national championship game.

### As a Sophomore (2021-22 Season)

- Appeared in seven games and played a total of 15 minutes, all of the bench.
- Sank 2-of-8 field goal attempts.
- Set single-season bests with a block vs. UNLV (1/24) and two steals, one each vs. Georgetown (11/25) and Long Beach State (11/30).
- Attempted the first three 3-pointers of his career, including a single-game high two vs. Long Beach State.

### As a Redshirt Freshman (2020-21 Season)

- Made his collegiate debut vs. UC Irvine (11/27).
- Saw a season-high 3:44 of action vs. St. Katherine (12/2).
- Recorded his first collegiate points at Air Force (1/22).
- Scored four points and grabbed the first two rebounds of his career at Air Force (1/24).
- Went 2-of-2 from the floor & the line against Wyoming (1/30) to set a career-high w/ 6 pts.
- Scored in back-to-back games (at Air Force 1/22 & 1/24) for the first time in his college career.
- Five consecutive appearances (Jan. 22 at Air Force-to-Feb. 8 vs. San Jose State) are a career-high.

### As a Freshman at Seattle U (2019-20 Season)

• Utilized his redshirt season.

### High School

- A graduate of Ripon (Calif.) Christian High School.
- As a senior averaged 18.0 points, 13.2 rebounds and 3.0 assists (according to MaxPreps.com) and finished his career with more than 1,000 points.
- Led his team to a 20-11 record, 10-2 in Trans Valley League (TVL) play, and a berth in the CIF state tournament in 2018-19 and a two-time first-team All-TVL selection.
- In his senior year (2018-19) was named a first-team Front Row Preps All-Region and CalHiSports.com All-State performer as well as D5 Scholar Athlete of the Year.
- As a junior, led team to the CIF Sac-Joaquin Division 6 Section championship, was named Modesto Bee All-District Team and earned the CIF Sac-Joaquin Sportsmanship Award.
- Named team MVP as a sophomore and senior.

### HONORS

### 2020-21

Academic All-Mountain West

### ALGER CARFER STATISTICS

ALVL	IV AVIV	LLIN JIAII	J11 <b>\</b> J																
Year	G-GS	MinAvg.	FG-FGA	Pct.	3P-3PA	Pct.	FT-FTA	Pct.	OR	DR	Reb	Avg.	PF-D	AT	TO	BS	ST	Pts	Avg.
20-21	8-0	17-2.1	5-6	.833	0-0	.000	3-5	.600	2	0	2	0.3	1-0	0	1	0	0	13	1.6
21-22	7-0	15-2.1	2-8	.250	0-3	.000	0-0	.000	0	2	2	0.3	1-0	0	1	1	2	4	0.6
22-23	9-0	18-2.0	2-5	.400	2-5	.400	0-0	.000	0	2	2	0.2	2-0	0	0	0	0	6	0.7
23-24	7-0	17-2.4	0-5	.000	0-2	.000	2-2	1.000	1	2	3	0.4	1-0	1	2	0	0	2	0.3
TOTAL	31-0	63-2.0	9-24	.375	2-10	.200	5-7	.714	3	6	9	0.3	5-0	1	4	1	2	25	8.0

2														
Opponent	GS	MP	FG	3FG	FT	O-D-R	PF	TP	Α	то	s	В		
CAL STATE FULLERTON		INJ												
at Brigham Young		INJ												
LONG BEACH STATE		DNP												
vs. Saint Mary's		1	0-0	0-0	0-0	0-0-0	0	0	0	1	0	0		
vs. Washington		DNP										_		
vs. California		DNP										_		
POINT LOMA NAZARENE		2	0-0	0-0	0-0	0-0-0	_1_	0	0	0	0	0		
at UC San Diego		DNP												
at Grand Canyon		DNP												
UC IRVINE		INJ												
SAINT KATHERINE		8	0-5	0-2	2-2	1-1-2	0	2	1	0	0	0		
STANFORD		DNP										_		
at Gonzaga		DNP												
FRESNO STATE		2	0-0	0-0	0-0	0-0-0	0	0	0	0	0	0		
UNLV		DNP												
at San Jose State		DNP										_		
at New Mexico		DNP										_		
NEVADA		DNP												
at Boise State		DNP												
WYOMING		DNP												
at Colorado State		DNT												
UTAH STATE		DNP												
at Air Force		- 1	0-0	0-0	0-0	0-0-0	0	0	0	0	0	0		
at Nevada		DNP												
COLORADO STATE		1	0-0	0-0	0-0	0-1-1	0	0	0	0	0	0		
NEW MEXICO		DNP												
at Utah State		DNP												
at Fresno State		2	0-0	0-0	0-0	0-0-0	0	0	0	0	0	0		
SAN JOSE STATE		DNP												
at UNLV		DNP												
BOISE STATE												_		
at UNLV		DNP										_		
vs. Utah State		DNP										_		

### MISCELLANEOUS STATS/SAN DIEGO STATE RECORD

2023-	24 Season		Career	
Category	Games	SDSU W/L	Games	SDSU W/L
Double-Figure Scoring	0	0-0	0	0-0
15-Point Games	0	0-0	0	0-0
Led SDSU in Scoring	0	0-0	0	0-0
Led SDSU in Rebounding	0	0-0	0	0-0
Led SDSU in Assists	0	0-0	0	0-0
Multiple Three-Pointers	0	0-0	0	0-0
One Turnover or Less	7	7-0	31	29-2

Consecutive Games	Current	Long
Consecutive Games Played	-	5
Without Fouling Out	31	31*
Scoring A Point	-	3
At Least One Three-Pointer	-	2
One Turnover or Less	31	31*

<sup>\* -</sup> Denotes an active streak

Season 17 vs. Cal State Fullerton (11/6/23) Career 20 at Wright State (3/3/22)\* 20 vs. Cleveland State (2/26/22)\* 20 at Northern Kentucky (2/4/22)\*

### Rebounds

10 at Nevada (2/9/24) Season 10 at UC San Diego (12/1/23) 12 at West Virginia (11/9/21)\*
12 at Milwaukee (2/20/21)\* Career

12 vs. Cleveland State (2/5/21)\*

### **Assists**

4 vs. New Mexico (2/16/24) Season 4 at Nevada (2/9/24) 4 vs. Point Loma Nazarene (11/27/23) 4 vs. Saint Mary's (11/17/23)

4 - 9x; last vs. New Mexico (2/16/24) Career

### Field Goals

6 vs. Utah State (3/15/24) 6 at UC San Diego (12/1/23) 6 vs. Cal State Fullerton (11/6/23) Career 8 vs. Kennesaw State (12/12/22)

Field Goals Attempted

14 vs. Boise State (3/8/24) 14 vs. Boise State (3/8/24) 14 vs. Purdue Fort Wayne (2/24/22)\*

14 at Northern Kentucky (2/4/22)\*

### **Three-Point Field Goals**

5 vs. Cal State Fullerton (11/6/23) 5 vs. Cal State Fullerton (11/6/23) 5 vs. Wright State (2/18/22)\*

### **Three-Point FG Attempted**

8 vs. Boise State (3/8/24) 8 at Colorado State (1/30/24) 10 vs. IUPUI (3/1/22)\* Career

### **Free Throws**

6 vs. Saint Mary's (11/17/23) Season 11 at Robert Morris (2/13/21)\* Career

### Free Throws Attempted

7 vs. Saint Mary's (11/17/23) 15 at Robert Morris (2/13/21)\* Season Career

### Steals

4 at Grand Canyon (12/5/23) 4 vs. Cal State Fullerton (11/6/23) Season Career 4 - 9x; last: at GCU (12/5/23)

### **Blocked Shots**

2 vs. Utah State (2/3/24) 2 vs. Wyoming (1/23/24) 2 vs. Long Beach State (11/14/23) Career 2 - 10x; last vs. Utah State (2/3/24)

37:52 at Nevada (2/9/24) Season 48:09 at Milwaukee (2/20/21)\* at Oakland

### HONORS

### 2023-24

Continental Tire Main Event All-Tournament Team

### 2021-22

Horizon League All-Defensive Team

Horizon League All-Freshman Team Three-Time Horizon League Freshman of the Week

# MICAH PARRISH (MIKE-uh)

Opponent
CAL STATE FULLERTON

at Brigham Young

LONG BEACH STATE

POINT LOMA NAZARENE

vs. Saint Mary's

vs. Washington

at UC San Diego

at Grand Canvon

SAINT KATHERINE

UC IRVINE

STANFORD

at Gonzaga

UNLV

NEVADA

FRESNO STATE

at San Jose State

at New Mexico

at Roise State

at Colorado State

COLORADO STATE

NEW MEXICO

at Utah State

at Fresno State

SAN JOSE STATE

at UNLV

BOISE STATI

vs. Utah State

Category

Double-Figure Scoring

10-Rebound Games

Led TEAM in Scoring

Led TEAM in Assists

Multiple Three-Pointers

One Turnover or Less

Consecutive Games

One Turnover or Less · - Denotes an active streak

Scoring A Point

Consecutive Games Played

Led TEAM in Rebounding

15-Point Games

WYOMING

UTAH STATE

at Air Force

at Nevada

vs. California

2023-24 GAME-BY-GAME STATISTICS

2-4 1-3 0-1

4-7 2-4 5-5

36 6-12 2-5 1-1 5-5-10

31 3-10 3-7 1-4 1-2-3

18 3-9 0-4 1-1 0-2-2

16 1-6 0-3 0-0 0-1-1

1-4 0-0

2-5 2-2

3-7 1-4 0-0

2-8 2-8 3-3

38 2-11 1-7 4-4 1-9-10

30 3-8 1-5 2-2

21 5-11 2-5 2-2

27 4-6 2-3 4-4

2-8 0-2 1-2

3-6 1-3 0-0

1-7 0-2 0-0

3-6 1-4 2-2

0-8 0-6 2-4

SDSU W/L

4-0

1-1

1-0

1-0

2-1

8-4

20-7

**Long** 91\*

58

19

24 3-10 2-5 2-2

30 4-12 3-9 0-0

25 5-14 2-8 0-0

29 6-12 1-4 2-2 MISCELLANEOUS STATS/SAN DIEGO STATE-OAKLAND RECORD

2023-24 Season

Games

12

27

91

10

Current

5-9 1-4 2-4 0-1-1

4-9 2-5 4-5

5-10

2-7 1-3 6-7

2-6 1-3 0-0

4-9 1-4 1-3

5-8

2-8 1-5 3-4

27

17 2-7 0-3 2-2

30

FG 3FG FT O-D-R PF

0-6-6

0-5-5

0-5-5

0-1-1

1-4-5

2-3-5

1-6-7

2-3-5

2-1-3

2-3-5

0-3-3

0-3-3

1-1-2

0-1-1

0-3-3

1-2-3

2-5-7

0-0-0

1-4-5

1-0-1

6-8 5-6 0-2 0-6-6

3-9 1-1 1-3 0-3-3

A TO S

0 0

0 1

2 0

1 0

0 1

1 0

0 0

0 0

SDSU/OAK W/L

38-21

15-9

1-6

1-4

6-1

6-11

6-2

31-15

58-30

11

15

15

10

14

14

13

14

11 2 0 1

12

Career

Games

46

GUARD/FORWARD • 6-6 • 195 • SENIOR - 1L ROCHESTER, MICH. (RIVER ROUGE HIGH/OAKLAND UNIVERSITY)

SDSU Record: 56-16 (.778) MW Record: 26-10 (.722)

### **Quick Hits**

- First name pronounced MIKE-uh.
- A wing who can score from three levels, plays Aztec-level def. and is an accomplished rebounder.
- Has two years of eligibility available.

As a Senior (2023-24 Season)

- Scored in double figures & matched a career high w/ 2 blocks against Long Beach State
- Matched a career-high with four assists vs. Saint Mary's (11/17), vs. Point Loma Nazarene (11/27), at Nevada (2/9) and vs. New Mexico (2/16).
- Versus Washington (11/19) reached double figure scoring for the fourth time in five
- Put together his first double-double as an Aztec at UC San Diego (12/1)
- Made the game winning shot with 11 seconds left to beat UC Irvine (12/9).
- Reached double figures for the seventh time in nine games at San Jose State (1/9) Matched a career-high with two blocks against Wyoming (1/23) and Utah State (2/3).
- Scored 14 points in consecutive games against Utah State (2/3) and at Air Force (2/6).

As a Junior (2022-23 Season)

Hit the game-winner against UC Irvine (11/29) when he drained a 3-pointer from the

corner with 2 seconds left, putting the Aztecs up 71-69 to seal the win.

Set season-best in points (19), field goals (8) and matched a season-high with 13 field goal attempts (13) vs. Kennesaw State (12/12).

Is the second Aztec (also: Winston Shepard) since at least 1999-00 to go scoreless from the floor, but be successful on at least 7 free throws without a miss (at Air Force, 1/21).

Scored 16 points (6-for-11 FG, 2-for-5 3PFG) with 6 rebounds off the bench vs. Furman in the NCAA Second Round, including 14 in the first half.

As a Sophomore at Oakland (2021-22 Season)

<u>Horizon League Rankings:</u> No. 6 in steals per game, No. 7 in free-throw percentage, No. 8 in steals, No. 8 in minutes per game, No. 9 in free throws, No. 15 in minutes

- NCAA Rankings: No. 105 in steals per game, No. 115 in steals, No. 122 in minutes per game, No. 154 in free-throw percentage, No. 285 in free throws, No. 314 in minutes

  Reached double figure scoring in 19 games, including three times reaching a career high 20 points at Northern Kentucky (2/4), Cleveland State (2/26) and at Wright State
- Recorded two double doubles 10 points and 12 rebounds at West Virginia (11/9) and 15 points and 11 rebounds at Bowling Green (12/7)
- Shot at least 40.0 percent in 17 contests and 50.0 percent or better in 12 games.
- His 179 rebounds were the second most on the sauad.
- Grabbed at least five boards in 20 games and the Golden Grizzlies were 14-6 in those contests.

Among 13 games with multiple assists, Oakland was 11-2 in those contests.

Would have been the fourth player in the MW in 2021-22 to have scored 363 points, dished out 43 assists, and totaled 51 steals. Add in his 179 rebounds and he is one of two and the only one who will compete in the Mountain West in 2022-23.

### As a Freshman at Oakland (2020-21 Season)

<u>Horizon League Rankings:</u> No. 1 in steals, No. 3 in steals per game, No. 9 in minutes, No. 10 in offensive rebounds, No. 11 in rebounds, No. 14 in double doubles

MCAA Rankings: No. 34 in steals, No. 82 in steals per game, No. 137 in offensive rebounds, No. 186 in rebounds, No. 212 in minutes, No. 333 in double doubles
 Made his college debut at Xavier (11/25) grabbing eight rebounds, dishing out an assist and having three steals with two points.
 Shot over 40.0 percent in 21 games, over 50.0 percent in 19, over 60.0 percent in 15 and 70.0 percent or higher in nine.

- In career games against New Mexico, he is averaging 7.3 points, 3.3 rebounds and 1.8 assists per game.
- In career Mountain West tournament games, he is averaging 7.4 points, 5.4 rebounds and 1.0 assist per game. In Mountain West games this season, he averaged 9.4 points, 3.7 rebounds and 1.7 assists per game.
- In 28 games as an Aztec in which he's hit multiple 3-pointers, the team is 22-6 and he is shooting 46.7% from the floor (113-of-242) and 46.2% (67-of-145) from beyond the arc.
  - In the 38 games in which he has grabbed at least four rebounds, the Aztecs are 31-7
  - At UCSD (12/1) recorded first double double as an Aztec (15 pts., 10 rebs) & the fifth of his career, but it was the first in a winning effort.

			_	13 1116 0	iny uchive plu	y GI WIIII C	ii icusi 1,000	poiiiis, o	JU ICHUUI	us, 100 II	iuuc o-po	illiois ulic	i i uu sicuis	III IIIGII (	urcer iii ie	iss illuli o	,1 00 11111	10163.	
															Oakland				
Year	G-GS	MinAvg.	FG-FGA	Pct.	3P-3PA	Pct.	FT-FTA	Pct.	OR	DR	Reb	Avg.	PF-D	ΑT	TO	BS	ST	Pts	Avg.
20-21*	29-27	842-29.0	93-169	.550	15-43	.349	53-75	.707	69	98	167	5.8	79-3	33	32	15	50	254	8.8
21-22*	30-30	1030-34.3	114-259	.440	47-133	.353	88-110	.800	50	129	179	6.0	74-3	43	56	7	51	363	12.1
22-23	39-1	838-21.5	93-246	.378	49-139	.353	55-72	.764	33	108	141	3.6	81-1	25	40	12	27	290	7.4
23-24	33-32	915-27.7	110-281	.391	44-148	.297	55-75	.733	33	102	135	4.1	97-3	62	27	15	37	319	9.7
TOTAL	131-90	3,614-27.6	410-955	.429	155-463	.335	251-332	.756	185	437	622	4.7	331-10	163	155	49	165	1,226	9.4

16 vs. Utah State (2/3/24) Season Career 26 vs. UNC Asheville (3/5/23)\*

### Rebounds

10 vs. Nevada (1/17/24) Season 12 at Radford (2/25/23)\* Career

#### **Assists**

3 vs. Long Beach State (11/14/23) Season 5 vs. Tennessee State (1/14/21)+ Career

### Field Goals

6 at Fresno State (2/24/24) Season 11 vs. UNC Asheville (3/5/23)\* Career

### Field Goals Attempted

10 at UNLV (3/14/24) Season 18 vs. UNC Asheville (3/5/23)\* Career

### **Three-Point Field Goals**

2 vs. Utah State (2/3/24) 2 vs. Stanford (12/21/23) 2 vs. UC Irvine (12/9/23)

Career 3 vs. Charleston Southern (2/15/23)\* 3 at Longwood (2/4/23)\*

### **Three-Point FG Attempted**

4 at UNLV (3/14/24) 7 vs. UNC Asheville (3/5/23)\* 7 at Longwood (2/4/23)\* 7 vs. UNC Asheville (1/28/23)\*

#### Free Throws

7 vs. UNLV (1/6/24) Season Career 8 vs. Presbyterian (3/1/23)\*

### Free Throws Attempted

8 vs. UNLV (1/6/24) Career 10 vs. Presbyterian (3/1/23)\*

### Steals

3 vs. New Mexico (2/16/24) Season Career 4 vs. Jacksonville (11/23/22)\*

### **Blocked Shots**

3 vs. Boise State (3/8/24) 3 vs. Colorado State (2/13/24) 3 at Air Force (2/6/24) Career 4 vs. Jacksonville (11/23/22)\*

4 vs. St. Augustine's College (11/7/22)\*

### Minutes Played

27:51 at UNLV (3/14/24) Season 41 at Charleston Southern (1/21/23)\* Career

### \* - at Campbell

+ - at Jacksonville State

FORWARD • 6-9 • 185 • SENIOR - TR OMAHA, NEBRASKA (OMAHA CENTRAL HIGH/JACKSONVILLE STATE/CAMPBELL)

SDSU Record: 24-9 (.727) MW Record: 11-7 (.611)

### **Quick Hits**

- The prototypical Aztec wing with strength, speed and the ability to play above and finish at the rim. In 2022-23 was the only player in Division I who on a minimum of 250 field goal attempts shot at least 58.0 percent from the field and at least 32.5 percent from the bonus distance in a minimum of 75 3-point shot attempts.
- Utilizing the NCAA's offer of an additional year of eligibility due to the COVID-19 pandemic.

### As a Senior (2023-24 Season)

- Recorded a game-high two blocks in his first game as an Aztec vs. Cal State Fullerton (11/6).
- Set a season high with three assists while matching a season high with two rebounds against Long Beach State (11/14).
- Set a season-high and led the team with 15 points against UC Irvine (12/9).
- Blocked multiple shots and scored in double figures each for the second time as an Aztec vs. Saint Katherine (12/19).
- Made his most free throws as an Aztec (7) while grabbing six rebounds for the second straight game against UNLV (1/6).
- Grabbed his most rebounds as an Aztec (10) vs. Nevada (1/17).
- Scored a season-high 16 points on 100% shooting (5-of-5, 2-of-2 from deep) while grabbing seven rebounds against Utah State (2/3).
- Made a season-high three blocks at Air Force (2/6), vs. Colorado St. (2/13) and vs. Boise St. (3/8).
- Lagged multiple steals for the first time as an Aztec with three against New Mexico (2/16). Put together ten points and nine rebounds at UNLV to start the MW tournament (3/14).

As a Senior at Campbell (2022-23 Season)

Big South Rankings: No. 3 in blocks, No. 3 in defensive rebounding, No. 5 in rebounding, No. 8 in offensive rebounding, No. 16 in scoring

NCAA Rankings: No. 59 in blocks per game, No. 63 in blocks, No. 107 in double doubles, No. 175 in rebounds per game, No. 178 in defensive rebounds per game, No. 186 in rebounds, No. 279 in offensive rebounds per game

- A starter in all 32 games in which he appeared.
- Averaged 12.3 points and 6.9 rebounds in 31.1 minutes per game. Shot 58.0 percent (149-of-257) from the floor, including 32.9 percent (26-of-79) from the bonus distance, and 73.4 percent (69-of-94) from the line.
- More than doubled his steals (13-to-30) and quadrupled his blocks (12-to-48) from 2021-22 to
- Shot at least 40.0 percent 30-of-31 games in which he attempted at least one field goal.
- Scored in double figures in 23 games and among them recorded seven double doubles.

### As a Junior at Jacksonville State (2021-22 Season)

- Appeared in 28 games including one start for the ASUN regular-season champs.

  Averaged 2.9 points and 2.5 rebounds in 11.4 minutes per game.

  Shot 29-of-57 (50.9 percent) from the field, including 8-of-13 (61.5 percent) in the final nine games of the campaign.
- The team finished 21-11 overall, 13-3 in the ASUN and played 2-seed Auburn in the NCAA Tour-

### As a Sophomore at Jacksonville State (2020-21 Season)

### NCAA Rankinas: No. 318 in blocks

- Appeared in 27 games, earning starting assignments in 21.
- Averaged 5.2 points, 4.4 rebounds and 1.7 assists in 24.3 minutes per game.

  Shot 52-of-126 (41.3 percent) from the floor, including 16-of-62 (25.8 percent) from three-point range, and 20-of-31 (64.5 percent) from the line.
- Played at least 20 minutes in 23-of-27 appearances, including a season-high 36 at Morehead State

  One Tumover or Less
   Denotes an active streak

	2023	-24 (	JAMI	E-R A-	GAN	VF 21A	1121	ICS				
Opponent	GS	MP	FG	3FG	FT	O-D-R	PF	TP	Α	TO	S	В
CAL STATE FULLERTON		12	1-3	0-2	1-1	0-1-1	1	3	1	0	0	2
at Brigham Young		15	1-3	0-1	0-1	0-2-2	2	2	1	0	1	0
LONG BEACH STATE		10	1-1	0-0	0-0	0-2-2	3	2	3	1	0	0
vs. Saint Mary's		4	1-3	0-0	0-0	1-1-2	0	2	0	0	0	0
vs. Washington		8	2-5	0-0	1-2	1-0-1	1	5	1	0	0	0
vs. California		- 11	0-1	0-0	2-2	3-0-3	1	2	0	2	0	0
POINT LOMA NAZARENE		14	3-4	0-0	0-0	0-3-3	1	6	1	_1_	0	0
at UC San Diego		8	0-1	0-0	0-0	1-1-2	1	0	0	_1_	0	_1
at Grand Canyon		- 11	1-1	0-0	0-0	1-1-2	3	2	1	0	0	_1
UC IRVINE		24	4-6	2-3	5-7	1-3-4	1	15	2	1	0	0
SAINT KATHERINE		18	3-5	0-0	4-4	1-2-3	3	10	0	1	0	2
STANFORD		12	2-2	2-2	0-0	0-2-2	3	6	0	3	0	0
at Gonzaga		26	2-4	0-1	0-0	2-2-4	2	4	0	0	0	_1
FRESNO STATE		19	2-2	1-1	1-2	2-4-6	2	6	2	5	0	2
UNLV		20	0-2	0-1	7-8	2-4-6	3	7	0	3	0	0
at San Jose State		22	3-6	1-1	3-3	3-6-9	4	10	0	0	0	2
at New Mexico		17	1-4	0-2	2-3	0-4-4	1	4	0	2	0	_1
NEVADA		21	3-5	1-2	1-2	3-7-10	2	8	0	3	0	0
at Boise State		15	1-3	0-1	4-4	1-2-3	3	6	0	2	1	_1
WYOMING		10	0-5	0-3	0-0	0-1-1	1	0	1	2	1	2
at Colorado State		9	0-0	0-0	2-2	0-0-0	0	2	1	0	0	0
UTAH STATE	*	26	5-5	2-2	4-6	2-5-7	1	16	0	_1_	1	_1
at Air Force		20	0-2	0-1	1-3	1-4-5	_1_	_1_	2	0	1	3
at Nevada		24	1-2	0-0	1-1	0-2-2	4	3	0	_1_	1	2
COLORADO STATE		21	1-1	0-0	1-2	4-3-7	2	3	2	2	0	3
NEW MEXICO	*	21	2-6	0-1	2-6	4-3-7	4	6	2	4	3	0
at Utah State	*	17	1-3	0-2	2-2	0-6-6	3	4	1	0	0	0
at Fresno State	*	23	6-9	0-1	2-3	1-4-5	1	14	0	0	0	0
SAN JOSE STATE	*	15	1-4	0-1	1-3	0-3-3	1	3	1	1	0	0
at UNLV	*	13	0-5	0-0	0-0	4-3-7	3	0	0	0	0	_1
BOISE STATE	*	27	1-2	0-0	2-2	2-4-6	2	4	2	2	1	3
at UNLV	*	28	4-10	1-4	1-2	4-5-9	4	10	1	2	0	0
vs. Utah State	*	26	2-4	0-0	2-3	2-4-6	3	6	2	0	0	2

2002 OA CAME DV CAME CTATICTICS

### MISCELLANEOUS STATS/SDSU-CAMPBELL-JACKSONVILLE ST.

2023-2	4 Season		Career	
Category	Games	SDSU W/L	Games	SDSU/CU/JSU W/L
Double-Figure Scoring	6	6-0	33	20-13
15-Point Games	2	2-0	15	9-6
Double-Figure Rebounding	1	1-0	9	5-4
Double Doubles	0	0-0	7	3-4
Led Team in Scoring	2	2-0	- 11	7-4
Led Team in Rebounding	4	1-3	26	11-15
Led Team in Assists	0	0-0	3	1-2
Multiple Blocks	10	8-2	29	18-11
One Turnover or Less	21	15-6	77	51-26

	Consecutive Games	Current	Lon
	Consecutive Games Played	48	48
t	Scoring A Point	3	3
	Scoring in Double Digits		
	One Turnover or Less	1	1

### As a Freshman at Clarendon (Texas) College (2019-20 Season)

- Appeared in 16 games, including nine starts, averaging 10.3 points and 5.6 rebounds. Shot 59.0 percent from the field, including 55.3 percent from distance.
- Helped lead the program to a 29-3 record and a top-10 National Junior College Athletic Association (NJCAA) ranking.

### **Trending**

- In career Mountain West Tournament games, he is averaging 8.0 points, 7.5 rebounds and 1.5 assists per game.

  In career games against New Mexico, he is averaging 5.0 points, 5.5 rebounds and one assist per game.

  In Mountain West games this season, he averaged 5.4 points, 5.2 rebounds and 0.8 assists per game.

  In the last 51 games in which he has attempted at least one field goal, he's shot 50.0 percent from the floor in 33 contests.

- In the 29 career games in which he has at least two blocked shots, he is averaging 9.6 points (51.8 FG%) and grabs 6.8 boards.
- In 76 career games in which he has committed one or fewer turnovers, his teams are 51-26, but as an Aztec when he does it he is 15-6.

PAL	<u> (AKEER</u>	<u>(SIAIISII</u>	<u>CS</u>												+ - at Jac	ksonville St	ate *- at	Campbell	
Year	G-GS	MinAvg.	FG-FGA	Pct.	3P-3PA	Pct.	FT-FTA	Pct.	OR	DR	Reb	Avg.	PF-D	ΑT	TO	BS	ST	Pts	Avg.
20-21+	27-21	655-24.3	52-126	.413	16-62	.258	20-31	.645	34	86	120	4.4	56-2	46	39	18	17	140	5.2
21-22+	28-1	320-11.4	29-57	.509	4-21	.190	18-32	.563	20	51	71	2.5	15-0	18	13	12	13	80	2.9
22-23*	32-32	994-31.1	149-257	.580	26-79	.329	69-94	.734	65	156	221	6.9	88-7	45	57	48	30	393	12.3
23-24	33-9	564-17.1	55-119	.462	10-32	.313	52-74	.703	46	94	140	4.2	67-0	27	40	31	10	172	5.2
TOTAL	120-63	2.535-21.1	285-559	.509	56-194	.289	159-231	.688	165	387	552	4.6	226-9	136	149	108	70	785	6.5

23 vs. Wyoming (1/23/24) Career 23 vs. Wyoming (1/23/24) 23 at Wyoming (1/7/23)

### Rebounds

10 vs. Colorado State (2/13/24) Season 10 vs. Colorado State (2/13/24)

### Assists Season

7 vs. Cal State Fullerton (11/6/23) Career 7 vs. Cal State Fullerton (11/6/23) 7 vs. UNLV (2/11/23)

### Field Goals

10 vs. Wyoming (1/23/24) 10 vs. Wyoming (1/23/24) Season Career

### Field Goals Attempted

15 at Colorado State (1/30/24) 15 at Colorado State (1/30/24) Career 15 at Wyoming (1/7/23)

Three-Point Field Goals
Season 3 vs. Utah State (3/15/24) 3 at Colorado State (1/30/24) 3 vs. Stanford (12/21/23) Career 5 at Wyoming (1/7/23)

### Three-Point FG Attempted

6 vs. Wyoming (1/23/24) 6 vs. Stanford (12/21/23) 6 vs. Long Beach State (11/14/23) Career 11 at Wyoming (1/7/23)

5 vs. Utah State (3/15/24)

### Free Throws

Season

5 vs. Colorado State (2/13/24) 5 vs. Utah State (3/15/24) 5 vs. Colorado State (2/13/24) 5 vs. Colorado State (2/21/23) 5 vs. Saint Mary's (12/10/22) 5 vs. UC Riverside (11/9/21) 5 vs. Nevada (3/12/21)

Free Throws Attempted
Season 8 vs. Utah State (3/15/24)
Career 8 vs. Utah State (3/15/24)
8 vs. Saint Mary's (12/10/22)

### **Steals**

5 vs. Washington (11/19/23) Career 6 vs. Brigham Young (11/11/22)

### Blocked Shots

1 - 7x: last at UNLV (3/14/24) Season 1 - 16x: last at UNLV (3/14/24)

40:07 at UNLV (3/14/24) 40:07 at UNLV (3/14/24) Career

### **HONORS**

### 2023-24

Preseason All-Mountain West

### 2022-23

**NCAA All-Tournament Team** NCAA All-South Regional Team Mountain West All-Defensive Team Third Team All-Mountain West

### 2021-22

Mountain West All-Defensive Team

Paycom Wooden Legacy All-Tournament Team Academic All-Mountain West

### 2020-21

Mountain West Scholar-Athlete Academic All-Mountain West



# 5 • LAMONT BUTLER

**GUARD** • 6-2 • 205 • SENIOR - 3L MORENO VALLEY, CALIF. (RIVERSIDE POLY HIGH)

SDSU Record: 98-29 (.772) MW Record: 52-17 (.754)

### **Quick Hits**

A physical guard who can score from all three levels and is an elite defender.

Had two game-winning shots at the buzzer (no time left) in 2022-23, including in the Final Four vs. Florida Atlantic on April 1 and at New Mexico on Feb. 25.

Completed his high school career as the leading scorer in Riverside Poly history, passing NBA Hallof-Fame inductee Reggie Miller.

Was the only Aztec true freshman (2020-21) to start back-to-back games since Nathan Mensah on March 15 & 16, 2019 and is just the third freshman in the last five seasons to start a game for SDSU (Matt Mitchell & Nathan Mensah).

Since the start of the Dutcher/Fisher era (1999-00) is just the second Aztec to have four steals & a 6:1 assist-to-turnover ratio in a game (also Deandre Moore vs. Wyoming on March 1, 2001). He did it in the 2022-23 season opener vs. Cal State Fullerton (11/7).

### As a Senior (2023-24 Season)

Matched his single-game high with 7 assists vs. Cal State Fullerton (11/6).

Recorded five steals against Washington (11/19), a season-high and one shy of a career-high.

Scored in double figures in consecutive games against Point Loma Nazarene (11/27) and at UC San Diego (12/1).

Reached double figures for the fifth time in his last ten games at San Jose State (1/9).

Matched a career-high with 23 points on a career-best ten field goals vs. Wyoming (1/24).

Led the Aztecs with four assists and finished second with 16 points at Colorado State (1/30).

Logged his first career double-double with 11 points and a career-high ten reboudns vs. Colorado State (2/13).

Became the first Aztec under 6 feet, 3 inches with a points/rebounds double-double and multiple steals in a game since Chad Nelson on Dec. 10, 1996

### As a Junior (2022-23 Season)

<u>MW Rankings:</u> No. 7 in steals, No. 10 in assists-to-turnover ratio, No. 12 in assists NCAA Rankings: No. 82 in steals, No. 141 in assists, No. 199 in steals per game, No. 209 in assist-to-turnover ratio, No. 179 in assists per game.

Scored game-winning jumper as time expired in Aztec win over Florida Atlantic (4/1) in Final Four, making the first buzzer beater in an NCAA Final Four game when trailing.

Set a career-high with 23 points at Wyoming (1/7) with a career-best five 3-pointers and overall

eight made field goals.

Hit the game-winning three at New Mexico (2/25) to secure at least a share of the MW RS title.

Became the second Aztec to record at least 12 points, 6 rebounds and 6 assists in an NCAA Tournament game against Furman (3/18), joining Richie Williams vs. Indiana on March 16, 2006.

### As a Sophomore (2021-22 Season)

MW Rankings: No. 2 in steals

NCAA Rankings: No. 2 til steuts
NCAA Rankings: No. 104 in steals per game, No. 191 in steals
In the first seven games, averaged 9.7 points on 45.8 percent shooting (22-of-48), 47.1 percent from distance (8-of-17) and 72.7 percent from the line (16-of-22), 2.1 rebounds and 2.0 assists, before a wrist injury sidelined him for 40 days.

Scored a then CH 16 points (6-of-6 FG & 3-of-3 3FG) vs. Georgetown in the SF of the Paycom Wooden Legacy (the first SDSU player in 26 seasons to post a perfect night shooting from the field with at least six field goal attempts and at least three 3-point field goal attempts).

### As A Freshman (2020-21 Season)

Is the only player, regardless of class, to compile at least 13 points & five steals off the bench (at Utah State on 1/16/21) for SDSU in the last 26 years.

Combine his 13 pts & 5 steals at Utah State & he is just the third San Diego State true freshman to have at least that many points and steals in a game since the start of the 1996-97 season (Kyle Spain & Richie Williams in 2005-06).

His 13 pts at Utah State (1/16) are the most by a San Diego State true freshman since Matt Mitchell scored 17 points at Air Force on Feb. 21, 2018.

In career games against New Mexico, he is averaging 9.6 points, 2.6 rebounds and 3.2 assists per game.

In career Mountain West Tournament games, he is averaging 9.5 points, 2.3 rebounds and 2.3 assists per game.

In Mountain West games this season, he averaged 9.8 points, 3.1 rebounds and 2.5 assists per game.

As an Aztec is 98-29 in games in which he has played, and is 75-23 in his starts.

In 42 career games with at least 10 points, SDSU has a 34-8 record.

In games in which he has one or fewer turnovers San Diego State has a 55-10 record & in games in which he has started and recorded one or fewer turnovers, SDSU is 37-8.

Has 21 career games of three or more steals and in those contests San Diego State has an 18-3 record.

One of seven players in the nation who will compete in 2023-24, that last season shot at least 42.0 percent from the field, 34.0 percent from distance (min. 115 attempts), had 126

In six 2023 NCAA Tourney games, averaged 10.5 pts, 3.3 rebs, and 3.3 assists. while shooting 50.0 percent (25-of-50) from the floor, incl. 38.9 percent (7-of-18) from distance.

### **BUTLER CAREER STATISTICS**

	47.1.																		
Year	G-GS	MinAvg.	FG-FGA	Pct.	3P-3PA	Pct.	FT-FTA	Pct.	OR	DR	Reb	Avg.	PF-D	AT	TO	BS	ST	Pts	Avg.
20-21	28-2	349-12.4	40-101	.396	9-31	.290	32-48	.667	5	43	48	1.7	49-1	43	35	1	24	121	4.3
21-22	27-25	685-25.4	70-179	.391	23-70	.329	34-44	.773	11	46	57	2.1	67-1	57	53	4	46	197	7.3
22-23	39-38	1010-25.9	128-304	.421	40-117	.342	49-67	.731	17	88	105	2.7	106-1	126	79	4	57	345	8.8
23-24	33-33	907-27.5	116-269	.431	28-93	.301	47-82	.573	19	71	90	2.7	77-2	96	50	7	50	307	9.3
TOTAL	127-98	2,950-23.2	354-853	.415	100-311	.322	162-241	.672	52	248	300	2.4	299-5	322	217	16	177	970	7.6

2	023	-24 (	GAMI	E-BY-	Gan	ne sta	TIST	ICS				
Opponent	GS	MP	FG	3FG	FT	O-D-R	PF	TP	Α	TO	s	В
CAL STATE FULLERTON	*	28	3-9	0-3	2-2	0-4-4	4	8	7	2	1	1
at Brigham Young	*	32	3-11	2-4	1-2	0-0-0	1	9	3	1	0	0
LONG BEACH STATE	*	34	5-10	2-6	2-3	0-2-2	2	14	4	3	1	_1
vs. Saint Mary's	*	23	3-8	0-0	2-5	2-1-3	2	8	3	1	0	0
vs. Washington	*	32	3-7	1-3	0-3	1-2-3	3	7	4	1	5	_1
vs. California	*	18	0-5	0-1	1-2	1-3-4	3	1	1	0	1	0
POINT LOMA NAZARENE	*	28	4-9	1-4	1-3	1-2-3	1	10	3	2	1	0
at UC San Diego	*	33	4-11	2-4	0-0	0-2-2	3	10	5	2	0	0
at Grand Canyon	*	27	3-6	0-2	0-4	0-1-1	5	6	6	_1_	1	0
UC IRVINE	*	25	1-7	0-1	0-0	0-1-1	3	2	1	0	1	0
SAINT KATHERINE	*	15	3-6	0-2	0-0	0-1-1	1	6	3	1	1	0
STANFORD	*	32	7-13	3-6	1-4	0-0-0	1	18	4	1	4	_1
at Gonzaga	*	- 11	2-4	0-1	0-0	0-2-2	4	4	1	3	1	0
FRESNO STATE	*	24	4-8	1-4	2-2	0-1-1	0	-11	4	0	1	0
UNLV	*	28	1-3	0-1	3-4	0-0-0	3	5	3	1	0	0
at San Jose State	*	30	6-10	2-4	2-3	0-2-2	0	16	1	1	1	0
at New Mexico	*	27	2-5	0-1	3-6	0-0-0	4	7	5	2	1	0
NEVADA	*	35	4-9	0-2	2-6	1-3-4	3	10	3	0	2	0
at Boise State	*	29	3-6	1-4	2-2	2-2-4	3	9	2	2	1	0
WYOMING	*	30	10-14	2-6	1-2	0-5-5	2	23	4	0	3	0
at Colorado State	*	30	6-15	3-5	1-1	2-3-5	1	16	4	4	4	0
UTAH STATE	*	30	2-7	0-1	3-4	1-1-2	0	7	4	1	2	0
at Air Force	*	24	5-8	0-0	1-2	0-3-3	2	11	1	3	1	0
at Nevada	*	20	2-5	1-2	0-0	0-0-0	5	5	0	1	1	0
COLORADO STATE	*	34	3-7	0-1	5-6	0-10-10	0	11	1	-1	3	0
NEW MEXICO	*	28	5-9	1-3	2-2	0-2-2	3	13	1	3	3	0
at Utah State	*	23	0-5	0-3	0-0	0-2-2	3	0	0	3	2	0
at Fresno State	*	19	1-6	0-2	0-0	3-2-5	2	2	3	1	1	_1
SAN JOSE STATE	*	27	3-10	1-5	0-0	1-2-3	-1	7	3	-1	1	1
at UNLV	*	27	4-10	2-3	0-0	1-1-2	4	10	4	3	4	0
BOISE STATE	*	34	5-10	0-3	3-4	1-5-6	4	13	2	2	1	0
at UNLV	*	40	5-8	0-1	2-2	1-2-3	1	12	3	2	0	1
vs. Utah State	*	27	4-8	3-5	5-8	1-4-5	3	16	3	1	1	0

### MISCELLANEOUS STATS/SAN DIEGO STATE RECORD

2023-	24 Season		Career	
Category	Games	SDSU W/L	Games	SDSU W/L
Double-Figure Scoring	16	13-3	42	34-8
15-Point Games	5	4-1	13	11-2
Led SDSU in Scoring	2	2-0	8	7-1
Led SDSU in Rebounding	2	1-1	2	1-1
Led SDSU in Assists	15	11-4	40	33-7
Multiple Three-Pointers	9	6-3	26	19-7
Multiple Steals	10	7-3	45	38-7
One Turnover or Less	19	16-3	65	55-10

Consecutive Games	Current	Lone
Consecutive Games Played	92	92
Scoring A Point	6	3.
One Turnover or Less	1	

<sup>\* -</sup> Denotes an active streak

### SEASON HIGHS Points

<u>Points</u>

Season 6 vs. Saint Katherine (12/19/23)

Rebounds Season

1 vs. Fresno State (1/3/24)

Assists

Season 1 vs. Cal State Fullerton (11/6/23)

Field Goals

Season 2 vs. Saint Katherine (12/19/23)

Field Goals Attempted

Season 4 vs. Saint Katherine (12/19/23)

**Three-Point Field Goals** 

Season 1 vs. Saint Katherine (12/19/23)

Three-Point FG Attempted

Season 2 vs. Saint Katherine (12/19/23)

Free Throws

Season 1 vs. Saint Katherine (12/19/23)

Free Throws Attempted

Season 2 vs. Saint Katherine (12/19/23)

Steals

Season

**Blocked Shots** 

Season

**Minutes Played** 

leason 6:29 vs. Saint Katherine (12/19/23)



# 8 • CAM LAWIN

GUARD ● 6-3 ● 180 ● REDSHIRT-FRESHMAN - HS CHICAGO, ILL. (ORR ACADEMY)

SDSU Record: 7-0 (1.000) MW Record: 3-0 (1.000)

### **Quick Hits**

A non-scholarship player who is in his second season as an Aztec and has appeared in five contests.

### As a Sophomore (2023-24 Season)

- Made his college debut vs. Cal State Fullerton (11/6), where he had an assist.
- Played a career-high 2:03 against Point Loma Nazarene (11/27).
- Scored the first points of his collegiate careeer vs. Saint Katherine (12/19).
- Grabbed his first career rebound against Fresno State (1/3).
- Played for one minute against Colorado State (2/13).
- Saw two minutes of action at Fresno State (2/24).

### As a Freshman (2022-23 Season)

Utilized his redshirt season.

### <u>High School</u>

- A 2022 graduate of Orr High School in Chicago, Ill.
- As a senior was a fourth-team Chicago Sun-Times All-City Team performer.
- Chose to attend San Diego State after offers from De Paul and Detroit Mercy.

7	2023-24	GAM	E-BY	-GAI	ME STA	TIST	ics				
Opponent	GS MF		3FG	FT	O-D-R	PF	TP	Α	ΤO	s	E
CAL STATE FULLERTON	7	0-1	0-1	0-0	0-0-0	0	0	1	0	0	(
at Brigham Young	DNF										
LONG BEACH STATE	DNF										
vs. Saint Mary's	]	- 0 0	0-0	0-0	0-0-0	0	0	0	0	0	_(
vs. Washington	DNF	)									
vs. California	DNF										
POINT LOMA NAZARENE			0-0	0-0	0-0-0	0	0	0	0	0	(
at UC San Diego	DNF										
at Grand Canyon	DNF										
UC IRVINE	DNF										
SAINT KATHERINE	6		1-2	1-2	0-0-0	0	6	0	0	0	(
STANFORD	DNF										
at Gonzaga	DNF										
FRESNO STATE			0-1	0-0	0-1-1	0	0	0	0	0	_(
UNLV	DND										
at San Jose State	DN										
at New Mexico	DN										
NEVADA	DNF										
at Boise State	DN										
WYOMING	DNF										

DNP

DNT

DNT

DNP

DNP

DNP

DNP

DNP

vs. Utah State	DNP			
MISCELLANEOUS	STATS/SA	AN DIEGO STAT	TE RECORD	
2023- Category	24 Season Games	SDSU W/L	Career Games	SDSU W
Double-Figure Scoring	0	0-0	0	0
15-Point Games	0	0-0	0	0
Led SDSU in Scoring	0	0-0	0	0
Led SDSU in Rebounding	0	0-0	0	0
Led SDSU in Assists	0	0-0	0	0
Multiple Three-Pointers	0	0-0	0	0
One Turnover or Less	7	7-0	7	7

0-0 0-0 0-0 0-0-0 0 0 0 0 0

0-0 0-0 0-0 0-0-0 0 0 0 0 0

Consecutive Games	Current	Long
Consecutive Games Played	-	Ì
Without Fouling Out	7	7
Scoring A Point	-	
At Least One Three-Pointer	-	
One Turnover or Less	7	7

One Turnover or Less
\* - Denotes an active streak

at Colorado State

COLORADO STATE

NEW MEXICO

at Utah State

at Fresno State

at UNLV

BOISE STATE

SAN JOSE STATE

UTAH STATE

at Air Force

at Nevada

### **LAWIN CAREER STATISTICS**

	ATTIL CAREER STATISTICS																		
Year	G-GS	MinAvg.	FG-FGA	Pct.	3P-3PA	Pct.	FT-FTA	Pct.	OR	DR	Reb	Avg.	PF-D	AT	TO	BS	ST	Pts	Avg.
23-24	7-0	18-2.6	2-6	.333	1-4	.250	1-2	.500	0	1	1	0.1	0-0	1	0	0	0	6	0.9

### SEASON HIGHS

#### Points

Season 5 vs. Saint Katherine (12/19/23)

### Rebounds

Season 2 vs. Fresno State (1/3/24) 2 vs. Saint Katherine (12/19/23)

### Assists

Season 1 vs. Saint Katherine (12/19/23)

### Field Goals

Season 1 vs. Saint Katherine (12/19/23)

### Field Goals Attempted

eason 4 vs. Cal State Fullerton (11/6/23)

### **Three-Point Field Goals**

Season 1 vs. Saint Katherine (12/19/23)

### **Three-Point FG Attempted**

Season 4 vs. Cal State Fullerton (11/6/23)

### Free Throws

Season 2 vs. Saint Katherine (12/19/23)

2 vs. Point Loma Nazarene (11/27/23)

### Free Throws Attempted

Season 2 vs. Fresno State (1/3/24)

2 vs. Saint Katherine (12/19/23)

2 vs. Point Loma Nazarene (11/27/23)

### Steals

Season 2 vs. Point Loma Nazarene (11/27/23)

#### **Blocked Shots**

Season 1 vs. Fresno State (1/3/24)

### Minutes Played

Season 13:38 vs. Cal State Fullerton (11/6/23)



# 10 • BJ DAVIS

GUARD • 6-2 • 165 • FRESHMAN - HS MODESTO, CALIF. (MODESTO CHRISTIAN HIGH)

SDSU Record: 9-1 (.900) MW Record: 4-0 (1.000)

### **Quick Hits**

 A four-star prospect according to 247Sports.com who was rated, at the time of his signing, the No. 122 recruit nationally, the No. 17 point guard and No. 18 overall in California.

### As a Freshman (2023-24 Season)

- Made his college debut in 14 minutes of action vs. Cal State Fullerton (11/6).
- Recorded the first two points and first two steals of his college career against Point Loma Nazarene
  (11,77)
- Made his first career field goal and had his first rebounds and assists vs. Saint Katherine (12/19).
- Blocked a shot for the first time in his career against Fresno State (1/3).
- Saw three minutes of action at Air Force (2/6).
- Grabbed a rebound against Colorado State (2/13).
- Played for five minutes at Fresno State (2/24).

### **High School**

- A 2023 graduate of Modesto (Calif.) High School.
- In his senior campaign he averaged 18.4 points, 5.8 rebounds, 4.4 assists, and 1.9 steals, while shooting 44.8 percent from the field, 43.9 percent from distance and 82.4 percent from the line according to MaxPreps.
- In leading the Crusaders to a Sac-Joaquin Section Division I championship and the NorCal Regional Open Division final, was named a California All-State third-team honoree, the Sac-Joaquin Section co-MVP, and the Sacramento Bee's Player of the Year in his senior campaign.
- In two varsity seasons, according to MaxPreps, his teams went 57-13, including 23-1 in Tri-City Athletic League (TCAL) action.
- Completed his high school career with over 1,400 points, 500 rebounds and 400 assists.
- Chose San Diego State over the likes of Washington, Ole Miss, Washington State as well as Boise State, Fresno State, Wyoming and San Francisco among others.

2023-24 GAME-BY-GAME STATISTICS												
Opponent	GS	MP	FG	3FG	FT	O-D-R	PF	TP	Α	TO	s	В
CAL STATE FULLERTON		14	0-4	0-4	0-0	0-0-0	3	0	0	1	0	0
at Brigham Young		4	0-0	0-0	0-0	0-0-0	0	0	0	0	0	0
LONG BEACH STATE		4	0-1	0-0	0-0	0-0-0	0	0	0	1	0	0
vs. Saint Mary's		1	0-0	0-0	0-0	0-0-0	0	0	0	0	0	0
vs. Washington		DNP										_
vs. California		DNP										
POINT LOMA NAZARENE		7	0-2	0-2	2-2	0-0-0	2	2	0	_1_	2	0
at UC San Diego		DNP										
at Grand Canyon		DNP										
UC IRVINE		DNP										
SAINT KATHERINE		13	1-3	1-3	2-2	0-2-2	2	5	_1_	0	0	0
STANFORD		DNP										_
at Gonzaga		DNP										
FRESNO STATE		10	0-2	0-1	1-2	0-2-2	2	_1_	0	0	0	_1
UNLV		DNP										_
at San Jose State		DNP										
at New Mexico		DNP										
NEVADA		DNP										
at Boise State		DNP										_
WYOMING		DNP										
at Colorado State		DNP										
UTAH STATE		DNP							_		_	_
at Air Force		3	0-0	0-0	0-1	0-0-0	_1_	0	0	0	0	0
at Nevada		DNP										_
COLORADO STATE		1	0-0	0-0	0-0	0-1-1	0	0	0	0	0	0
NEW MEXICO		DNP										
at Utah State		DNP										
at Fresno State		5	0-1	0-1	0-0	0-0-0	2	0	0	0	0	0
SAN JOSE STATE		DNP										_
at UNLV		DNP										_
BOISE STATE		DNP										_
at UNLV		DNP										_
vs. Utah State		DNP										_

MISCELLANEOUS STATS/SAN DIEGO STATE RECORD												
2023-2	24 Season Games	SDSU W/L	Career Games	SDSU W/L								
Double-Figure Scoring	0	0-0	0	0-0								
15-Point Games	0	0-0	0	0-0								
Led SDSU in Scoring Led SDSU in Rebounding	0	0-0 0-0	0	0-0 0-0								
Led SDSU in Assists	U	0-0	U	0-0								
Multiple Three-Pointers	0	0-0	0	0-0								
0 7		0.1	0	0.1								

Consecutive Games	Current	Long
Consecutive Games Played	-	4
Without Fouling Out	9	9*
Scoring A Point	-	2
At Least One Three-Pointer	-	1
One Turnover or Less	9	9*

One Turnover or Less
\* - Denotes an active streat

### DAVIS CAREER STATISTICS

PATI	WAIR AUGER AIVITALIA																		
Year	G-GS	MinAvg.	FG-FGA	Pct.	3P-3PA	Pct.	FT-FTA	Pct.	OR	DR	Reb	Avg.	PF-D	ΑT	TO	BS	ST	Pts	Avg.
23-24	10-0	61-6.2	1-13	.077	1-11	.091	5-7	.714	0	5	5	0.5	12-0	1	4	1	2	8	0.8

#### **Points**

Season 2 vs. Wyoming (1/23/24) 2 vs. Saint Katherine (12/19/23) 2 vs. UC Irvine (12/9/23)

2 vs. UC Irvine (12/9/23) Career 8 vs. Occidental (12/2/22)

### Rebounds

Season 8 vs. Saint Katherine (12/19/23) Career 8 vs. Saint Katherine (12/19/23)

#### Assists

Season 1 vs. UC Irvine (12/9/23) Career 1 vs. UC Irvine (12/9/23) 1 vs. Occidental (12/2/22)

### Field Goals

Season 1 vs. Wyoming (1/23/24) 1 vs. Saint Katherine (12/19/23) 1 vs. UC Irvine (12/9/23) Career 3 vs. Occidental (12/2/22)

### Field Goals Attempted

Season 2 vs. UC Irvine (12/9/23) Career 5 vs. Occidental (12/2/22)

### **Three-Point Field Goals**

Season Career

### **Three-Point FG Attempted**

Season Career

### Free Throws

Season Career

2 vs. Occidental (12/2/22)

### Free Throws Attempted

Season 2 vs. Utah State (3/15/24) 2 vs. Point Loma Nazarene (11/27/23)

2 vs. Utah State (3/15/24) 2 vs. Point Loma Nazarene (11/27/23)

2 vs. Occidental (12/2/22)

### Steals

Career

Season 2 vs. Saint Katherine (12/19/23)
Career 2 vs. Saint Katherine (12/19/23)

### **Blocked Shots**

Season 2 vs. Saint Katherine (12/19/23) Career 2 vs. Saint Katherine (12/19/23)

### **Minutes Played**

Season 16:39 vs. UC Irvine (12/9/23) Career 16:39 vs. UC Irvine (12/9/23)



# 11 • DEMARSHAY JOHNSON JR.

FORWARD ◆ 6-10 ◆ 205 ◆ SOPHOMORE - SQ OAKLAND, CALIF. (SALESIAN COLLEGE PREP)

SDSU Record: 20-3 (.870) MW Record: 9-1 (.900)

### **Quick Hits**

 In four high school seasons, led his team to a 101-12 record, including a 37-0 mark in Tri-County Athletic League (TCAL) play.

### As a Sophomore (2023-24 Season)

- Played seven minutes, grabbing two rebounds and one steal vs. Cal State Fullerton (11/6).
- Played five minutes and grabbed a rebound against Point Loma Nazarene (11/27).
- Matched a season-high with two rebounds at Grand Canyon (12/5).
- Recorded his first two points and first rebound of the season vs. UC Irvine (12/9).
- Blocked multiple shots for the first time in his career and reached a career-high with eight rebounds against Saint Katherine (12/19).
- Appeared in a career-high fourth straight game vs. Stanford (12/21).
- Had a dunk on an alley-oop from Miles Byrd against Wyoming (1/23).
- Saw three minutes of action at Air Force (2/6) and against Colorado State (2/13).
- Logged a rebound and a block at Fresno State (2/24).

### As A Redshirt Freshman (2022-23 Season)

- Appeared in his first game as an Aztec playing 4 minutes vs. Cal State Fullerton (11/7).
- Scored a season-high eight points in the win over Occidental (12/2), also added three rebounds, a block and an assist in a career-high 13:54 of court time.
- In total, saw time in nine games.

### As A Freshman (2021-22 Season)

Utilized his redshirt season.

### **High School**

- A 2021 graduate of Salesian College Prep in Richmond, California.
- A three-star recruit according to Rivals and 247Sports, who also had him rated as the No. 27
  center in the nation.
- The program won three TCAL championships and back-to-back (2017-18 & 2018-19) CIF North Coast Section Division III titles.
- As a sophomore earned honorable mention All-TCAL distinction as Salesian went 31-1, including 10-0 in league play.
- As a junior (2019-20) Salesian posted a 25-7 record, were TCAL champions with a 10-0 mark, and reached the semifinals of the CIF North Coast Section Open Division playoffs.
- In each of his first three years, Salesian finished the season nationally ranked No. 16 (2017-18),
   No. 14 (2018-19) and No. 31 (2019-20) according to maxpreps.com.
- Selected San Diego State among offers from UNLY, Pepperdine, and Cal Poly among others.

2	2023-24 (	jami	E-BY-	GAN	NE STA	IIST	ICS				
Opponent	GS MP	FG	3FG	FT	O-D-R	PF	TP	Α		S	В
CAL STATE FULLERTON	7	0-0	0-0	0-1	1-1-2	2	0	0	0	1	0
at Brigham Young	INJ										
LONG BEACH STATE	INJ										
vs. Saint Mary's	INJ										
vs. Washington	INJ										
vs. California	DNP										
POINT LOMA NAZARENE	5	0-0	0-0	0-2	0-1-1	0	0	0	0	0	0
at UC San Diego	DNP										
at Grand Canyon	3	0-1	0-0	0-0	1-1-2	0	0	0	0	0	0
<u>uc irvine</u>	17	1-2	0-0	0-0	0-0-0	4	2	1	2	0	0
SAINT KATHERINE	15	1-1	0-0	0-0	3-5-8	3	2	0	_1_	2	2
STANFORD	2	0-0	0-0	0-0	0-0-0	0	0	0	0	0	0
at Gonzaga	DNP										
FRESNO STATE	6	0-0	0-0	0-0	0-0-0	0	0	0	0	0	_1
UNLV	3	0-0	0-0	0-0	0-0-0	0	0	0	0	0	0
at San Jose State	DNP										
at New Mexico	DNP										
NEVADA	DNP										
at Boise State	1	0-0	0-0	0-0	0-0-0	0	0	0	0	0	0
WYOMING	3	1-1	0-0	0-0	0-0-0	1	2	0	0	0	0
at Colorado State	DNP										
UTAH STATE	DNP										
at Air Force	3	0-1	0-0	0-0	0-0-0	0	0	0	0	0	0
at Nevada	DNP										
COLORADO STATE	3	0-0	0-0	0-0	0-0-0	2	0	0	0	0	0
NEW MEXICO	DNP										
at Utah State	DNP										
at Fresno State	4	0-1	0-0	0-0	0-1-1	0	0	0	0	0	_1
SAN JOSE STATE	DNP										
at UNLV	DNP										
BOISE STATE	DNP										
at UNLV	DNP										
vs. Utah State	1	0-0	0-0	0-2	0-0-0	0	0	0	0	0	0

### MISCELLANEOUS STATS/SAN DIEGO STATE RECORD

2023-2	24 Season		Career	
Category	Games	SDSU W/L	Games	SDSU W/L
Double-Figure Scoring	0	0-0	0	0-0
15-Point Games	0	0-0	0	0-0
Double Figure Rebounds	0	0-0	0	0-0
Led SDSU in Scoring	0	0-0	0	0-0
Led SDSU in Rebounding	0	0-0	0	0-0
Led SDSU in Assists	0	0-0	0	0-0
Multiple Blocked Shots	1	1-0	1	1-0
One Turnover or Less	13	11-2	21	18-3

Con	secutive Games	Current	Lon
Cons	ecutive Games Played	1	
With	out Fouling Out	23	23
Scor	ing A Point	-	
One	Turnover or Less	10	- 9

\* - Denotes an active streat

### JOHNSON JR. CAREER STATISTICS

		,,,, 4,,,,,																	
Year	G-GS	MinAvg.	FG-FGA	Pct.	3P-3PA	Pct.	FT-FTA	Pct.	OR	DR	Reb	Avg.	PF-D	AT	TO	BS	ST	Pts	Avg.
22-23	9-0	28-3.1	3-5	.600	0-0	.000	2-2	1.000	1	4	5	0.6	1-0	1	4	1	0	8	0.9
23-24	14-0	72-5.1	3-7	.429	0-0	.000	0-5	.000	5	9	14	1.0	12-0	1	3	4	3	6	0.4
TOTAL	23-0	100-4.3	6-12	.500	0-0	.000	2-7	.286	6	13	19	0.8	13-0	2	7	5	3	14	0.6

17 at Gonzaga (12/29/23) Season 39 vs. Abilene Christian (3/11/22)\* Career

Rebounds

Season 6 at Boise State (1/20/24) 8 vs. Utah Valley (1/12/22)\* Career

Assists

Season 8 vs. San Jose State (2/27/24) Career 13 vs. Portland (12/30/20)\*

**Field Goals** 

7 at Gonzaga (12/29/23) Season Career 12 vs. UC San Diego (12/12/21)\*

Field Goals Attempted

13 at Gonzaga (12/29/23) Season Career 24 at Long Beach State (12/6/20)\*

**Three-Point Field Goals** 

3 at UNLV (3/14/24) 3 vs. Colorado State (2/13/24) 3 at Gonzaga (12/29/23) 5 at California Baptist (3/5/21)\* Career 5 at Dixie State (2/6/21)\* 5 at Long Beach State (12/6/20)\*

**Three-Point FG Attempted** 

7 at Gonzaga (12/29/23) 12 at California Baptist (3/5/21) \* Season Career

Free Throws

5 vs. Utah State (2/3/24) Season Career 17 vs. Abilene Christian (3/11/22)\*

Free Throws Attempted

6 vs. Utah State (2/3/24) 20 vs. Abilene Christian (3/11/22)\*

Steals

5 at UNLV (3/14/24) Season 6 vs. UC San Diego (12/12/21)\* Career 6 vs. McNeese (12/1/21)\*

**Blocked Shots** 

1 at Air Force (2/6/24) Season 1 vs. Utah State (2/3/24) 1 at Gonzaga (12/29/23) 2 vs. UNLV (2/11/23) 2 vs. CSUN (11/30/20)\*

**Minutes Played** 

40:50 at Nevada (2/9/24) Season 41 at California Baptist (1/17/22) \* - at Seattle U

HONORS

2022-23

NCAA South Regional Most Outstanding Player **All-South Regional Team** 

Mountain West Player of the Week (Nov. 14)

NABC First Team All-District 6 First Team All-Western Athletic Conference (WAC) WAC All-Defensive Team **WAC All-Tournament Team** 

2020-21

NABC First Team All-District 6 First-Team All-WAC **WAC All-Newcomer Team WAC All-Tournament Team** Two-Time WAC Player of the Week



# 12 • DARRION TRAMMELL (DAIRY-on trah-MEL)

GUARD • 5-10 • 175 • SENIOR - 1L

MARIN CITY, CALIF. (ST. IGNATIUS HIGH/CITY COLLEGE OF SAN FRANCISCO/SEATTLE U)

SDSU Record: 53-16 (.768) MW Record: 25-10 (.714)

**Quick Hits** 

Can play both point and shooting guard & scores from all three levels.

Utilizing the NCAA's offer of an additional year of eligibility due to the COVID-19 pandemic.

One of four players in Division I who totaled at least 539 points, dished out at least 157 assists and had a 1.73:1 assist-to-turnover ratio and if you add his 5-10 height to the mix, he is the only player to accomplish those statistics in 2021-22.

As a Senior (2023-24 Season)

Led SDSU with a season-best six assists against Long Beach St. (11/14) at and Fresno St. (2/24).

Has led the team in assists in games from Long Beach State to Washington

Scored in double figures for the first time this season at Grand Canyon (12/5) with 11 points.

Scored at least ten points for the third straight game against Saint Katherine (12/19).

Scored a season-high 17 points including 15 on 6-of-9 shooting in the first half at Gonzaga (12/29).

Reached double figures for the sixth time in his last nine games at New Mexico (1/13).

Grabbed a season-high six rebounds at Boise State (1/20).

Made a season-high five free throws to reach 12 points vs. Utah State (2/3).

Recorded blocks in consecutive games against Utah State (2/3) and at Air Force (2/6).

Dished out eight assists, his most as an Aztec vs. San Jose State (2/27).

Grabbed a season-high five steals at UNLV (3/14).

As a Senior (2022-23 Season)

MW rankings: No. 1 in field goal percentage, No. 1 in 3-point field goal percentage, No. 1 in 3-point field goals made, No. 5 in points scored, No. 6 in steals

NCAA Rankings: No. 38 in field goal percentage

Made his Aztec debut vs. Cal State Fullerton (11/7) & totaled a team-high 18 pts on 6-of-7 shooting, incl. 4-of-5 from behind the arc.

Is the first Aztec to shoot at least .857 (6-of-7 FG) with a minimum 6 made field goals in an SDSU debut since the start of the 1996-97 season.

As a Junior at Seattle U (2021-22 Season)

<u>WAC Rankings:</u> No. 1 in assists, No. 1 in assists per game, No. 1 in steals, No. 1 in steals per game, No. 2 in free throws, No. 3 in free throw attempts, No. 5 in points, No. 5 in free-throw percentage, No. 5 in points per game, No. 6 in field goal attempts, No. 6 in minutes per game, No. 7 in field goals, No. 7 in field-goal percentage, No. 8 in assist-to-turnover ratio, No. 8 in minutes, No. 9 in 3-point field goal attempts

<u>NCAA Rankings:</u> No. 5 in steals, No. 5 in steals per game, No. 19 in free throws, No. 33 in free throw attempts, No. 39 in assists per game, No. 45 in assists, No. 96 in points per game, No. 110 in points, No. 116 in free-throw percentage, No. 143 in field goal attempts, No. 177 in assist-to-turnover ratio Ranked as the 5th most productive pick and roll scorer in the nation (6.9 ppg) according to Synergy

In the 21 games in which he made a minimum of four field goals, the team was 15-6, and in the 16 games in which he shot at least 40.0 percent from the floor, the Redhawks were 11-5.

Reached double figure scoring in 28-of-31 games averaging 17.3 ppg (No. 5 in the WAC).

Led the WAC in steals (78), assists (155) and assists per game.

In 20 games recorded at least five assists and the Redhawks has a 16-4 record in those contests.

As a Sophomore at Seattle U (2020-21 Season)

WAC Rankings: No. 1 in points, No. 1 in points per game, No. 1 in field goal attempts, No. 1 in field goals, No. 1 in steals, No. 1 in steals per game, No. 1 in 3-point field goals, No. 1 in 3-point field goal attempts, No. 1 in free throw attempts, No. 1 in free throw, No. 1 in free throw percentage, No. 1 in minutes, No. 2 in assists, No. 2 in assists per game, No. 2 in 3-point field goals per game, No. 2 in minutes per game, No. 3 in assist-to-turnover ratio, No. 6 in field goal percentage

NCAA Rankings: No. 17 in free throws, No. 19 in points per game, No. 33 in assists per game, No. 34

in free throw attempts, No. 36 in free-throw percentage, No. 38 in steals per game, No. 43 in points, No. 47 in assists, No. 47 in minutes per game, No. 51 in steals, No. 56 in field goal

Led the WAC (No. 19 nationally) in scoring at 20.5 ppg, reaching double figure scoring 21 times, including 11 games of 20 or more and three games of 30 or more points.

Made at least three buckets in every contest, led by a single-game best 11 field goals at Dixie State (2/6) and also knocked down 10 baskets at Long Beach State (12/6) and at Dixie State (2/5). The two Dixie State games marked the sixth time since the start of the 2008-09 season that a Redhawk made 10 or more buckets in back-to-back games

In career Mountain West Tournament games, he is averaging 8.0 points, 2.2 rebounds and 2.8 assists per game.

In career games against New Mexico, he is averaging 10.3 points, 2.3 rebounds and 2.5 assists.

In Mountain West games this season, he averaged 7.7 points, 2.6 rebounds and 3.6 assists per game.

Has 80 career games scoring at least 10 points and his team is 55-25 in those contests, but when he does it as an Aztec he is 23-8.

Knocked down at least one FG in the first 56 games of his collegiate career, a streak broken at Stanford (11/15/22).

When he totals at least four assists in a game, his team is 56-18, but as an Aztec he is 27-6 when he does it.

Has made at least one 3-pointer in 51 of his 67 games as an Aztec and the team is 40-11, when he knocks down a minimum of one trey in a game.

Is the only active player to have scored at least 1,550 points, dished out at least 410 assists, recoreded at least 150 steals and committed no more than 275 turnovers in fewer than

#### TRAMMELL CAREER STATISTICS \*- at Seattle U 3P-3PA FT-FTA OR DR Avg. PF-D TO Avg. Year G-GS Min.-Avg. FG-FGA Pct. Pct. Pct. Reb ΑT BS ST Pts 20-21\* 23-18 820-35.7 148-359 .412 46-132 .348 129-149 .866 14 73 87 3.8 57-2 123 79 6 45 471 20.5 21-22\* 31-31 1036-33.5 162-403 .402 54-158 .342 161-196 .821 15 102 117 3.8 70-1 157 91 80 539 17.4 4 1033-27.2 123-340 .362 50-159 .314 77-104 .740 11 80 91 2.4 60-0 112 61 50 373 9.8 38-37 82-213 .385 32-104 .308 49-60 45-1 37 <u>23-24</u> 31-14 847-27.3 <u>.817</u> 15 54 69 2.2 102 41 245 7.9 TOTAL 123-100 3.738-30.4 515-1,315 .392 182-553 .329 416-509 .817 309 364 3.0 232-4 494 272 212 1,628 13.2 55

	2023-	-24 (	SAME	-BY-	GAN	NE STA	TIST	ICS				
Opponent	GS	MP	FG	3FG	FT	O-D-R	PF	TP	Λ	TO	s	В
CAL STATE FULLERTON	- 03	INJ	-10	310		ODK				10		
at Briaham Youna		22	3-6	1-2	0-1	0-1-1	0	7	0	1	1	0
LONG BEACH STATE		24	1-3	1-2	1-4	1-1-2	2	4	6	3	2	0
vs. Saint Marv's		19	1-4	1-2	1-3	0-2-2	1	4	4	0	0	0
vs. Washington		20	1-5	1-4	0-0	0-3-3	i	3	4	ì	0	0
vs. California		31	2-7	1-5	0-0	0-3-3	0	9	1	1	2	0
POINT LOMA NAZAREN	E	25	3-8	1-3	1-1	1-2-3	0	8	5	1	3	0
at UC San Diego	*	33	1-11	0-4	2-3	0-3-3	1	4	5	0	0	0
at Grand Canvon		20	3-7	1-4	4-4	0-1-1	1	11	1	2	1	0
UC IRVINE		23	2-8	2-6	4-4	1-1-2	0	10	1	3	1	0
SAINT KATHERINE		17	3-4	1-2	3-4	0-0-0	2	10	0	-1	1	0
STANFORD		25	1-4	0-3	4-4	0-1-1	2	6	2	0	0	0
at Gonzaga		33	7-13	3-7	0-0	0-1-1	1	17	1	-1	0	_1
FRESNO STATE		28	4-9	0-2	1-1	2-2-4	0	9	0	0	1	0
UNLV	*	29	3-10	1-3	3-3	1-1-2	2	10	1	1	2	0
at San Jose State		20	0-3	0-1	0-0	0-0-0	3	0	2	0	0	0
at New Mexico		31	5-11	1-5	1-2	1-1-2	2	12	3	2	2	0
NEVADA		INJ										
at Boise State		25	4-8	1-5	0-0	1-5-6	1	9	2	0	0	0
WYOMING		27	5-6	1-1	1-1	0-3-3	3	12	1	0	1	0
at Colorado State		21	1-8	1-3	0-0	2-1-3	2	3	4	2	0	0
UTAH STATE	*	30	3-5	1-2	5-6	0-2-2	3	12	3	2	1	_1
at Air Force	*	31	2-4	2-2	0-0	0-2-2	2	6	4	0	2	_1
at Nevada	*	41	4-7	0-3	3-4	0-2-2	1	11	4	3	1	0
COLORADO STATE	*	33	4-11	3-6	0-0	1-2-3	2	11	5	4	1	0
NEW MEXICO	*	21	2-5	1-3	2-2	1-3-4	5	7	4	2	0	0
at Utah State	*	26	3-5	0-1	0-0	0-0-0	1	6	3	2	2	0
at Fresno State	*	33	3-7	1-4	0-0	1-1-2	_1_	7	6	0	1	0
SAN JOSE STATE	*	32	0-3	0-3	0-0	0-4-4	0	0	8	3	0	0
at UNLV	*	33	1-8	0-4	3-3	0-2-2	2	5	7	1	4	0
BOISE STATE	*	35	4-9	1-4	2-2	1-2-3	0	11	5	1	2	0
at UNLV	*	36	4-9	3-4	0-0	1-2-3	1	11	5	3	5	0
vs. Utah State	*	31	2-5	2-4	4-5	0-0-0	3	10	5	1	1	0

### MISCELLANEOUS STATS/SAN DIEGO STATE-SEATTLE U RECORD

2023-2	24 Season		Career	
Category	Games	SDSU W/L	Games	SDSU/SU W/L
Double-Figure Scoring	13	9-4	80	55-25
15-Point Games	1	1-0	46	31-15
Double-Figure Assists	0	0-0	1	1-0
Double Doubles	0	0-0	1	1-0
Led TEAM in Scoring	0	0-0	32	20-12
Led TEAM in Rebounding	0	0-0	6	3-3
Led TEAM in Assists	16	10-6	83	55-28
Multiple Steals	7	5-2	54	34-20
One Turnover or Less	20	15-5	47	39-8

Consecutive Games	Current	Lond
Consecutive Games Played	15	3
Scoring A Point	4	77
One Turnover or Less	1	
* - Denotes an active streak		

#### **Points**

34 at UNLV (3/14/24) Season 34 vs. Washington (11/19/23) 34 at UNLV (3/14/24) Career 34 vs. Washington (11/19/23)

### <u>Rebounds</u>

17 vs. Washington (11/19/23) Season 17 vs. Washington (11/19/23) Career

#### **Assists**

4 at New Mexico (1/13/24) Season 4 at New Mexico (1/13/24) Career

### **Field Goals**

11 at UNLV (3/14/24) Season 11 at UNLV (3/14/24) Career

### Field Goals Attempted

21 at UNLV (3/14/24) Season 21 at UNLV (3/14/24)

### **Three-Point Field Goals**

2 at Grand Canyon (12/5/23) Season Career 2 at Grand Canyon (12/5/23)

### Three-Point FG Attempted

3 at Grand Canyon (12/5/23) Season 3 at Brigham Young (11/10/23) 3 vs. Cal State Fullerton (11/6/23) 3 at Grand Canyon (12/5/23) Career 3 at Brigham Young (11/10/23) 3 vs. Cal State Fullerton (11/6/23)

#### Free Throws

14 at San Jose State (1/9/24) 14 vs. Washington (11/19/23) 14 at San Jose State (1/9/24) Career 14 vs. Washington (11/19/23)

### Free Throws Attempted

19 at San Jose State (1/9/24) 19 at San Jose State (1/9/24) Career

### Steals

4 vs. New Mexico (2/16/24) Season Career 4 vs. New Mexico (2/16/24)

### **Blocked Shots**

3 at Fresno State (2/24/24) Season 4 vs. Purdue Ft. Wayne (11/11/18)+ Career

### Minutes Played

42:22 vs. California (11/25/23) 42:22 vs. California (11/25/23) Career - at TCU + - at Ohio State

### **HONORS**

### 2023-24

### MW Player of the Week (11/20)

NCAA March Madness National POW (11/20) Oscar Robertson Award National POW (11/20) ESPN National POW (11/20) Lute Olson National POW (11/20)

### 2022-23

Arthur Ashe Jr. Sports Scholar

### 2021-22

Mountain West Scholar-Athlete



# 3 • JAEDON LEDEE (JAY-den luh-DEE)

FORWARD • 6-9 • 240 • SENIOR - 1L HOUSTON, TEXAS (THE KINKAID SCHOOL/OHIO STATE/TCU)

SDSU Record: 55-16 (.775) MW Record: 26-10 (.722)

### **Quick Hits**

- Name is pronounced JAY-den luh-DEE.
- Is the second Division I player over the last 10 seasons to score 20+ points on at least 55.0 percent shooting in the first five games of a season, joining Obi Toppin in 2019-20 en route to the Wooden
- Vitilizing the NCAA's offer of an additional year of eligibility due to the COVID-19 pandemic.

  Nationally: No. 19 in scoring (21.0/g) & in the top-35 of six other statistical categories.

### As a Senior (2023-24 Season)

- a Senior (2023-24 Season)

  Became the seventh Aztec since 1996-97 with at least 27 points and 10 rebounds (against Cal State Fullerton (11/6)) and the first since Jalen McDaniels had 30 and 13 vs. UNLV on Jan. 26, 2019 & repeated it two games later (10th & 11th occasions overall).

  Set career highs against Washington (11/19) in points (34), free throws (14), free throw attempts (18), rebs (17), off. rebs (9), assists (3), field goals (10) and minutes (40:56).

  His 34 pts vs. Washington marked the first time since Aerick Sanders vs. Portland on Dec. 31, 2003 that an Aztec finished a game with that point total.

  Scored at least 15 points in seven straight agames to start the season & double figures in all games.

- that an Aztec finished a game with that point total.

  Scored at least 15 points in seven straight games to start the season & double figures in all games. Finished with his fifth double-double of the season on the game winner at UC San Diego (12/1). Logged a double-double including his first career game with multiple 3-pointers at GCU (12/5). Led the team with 21 points on season-high 75.0% shooting (9-of-12) vs. Fresno State (1/3). Posted the eighth 30 point, ten rebound performance by an Aztec since 1996-97 at SISU (1/9). Outscored the opponent 22-11 in the second half against Colorado State (2/13). Had a career-high four steals to go with a team-leading 23 points vs. New Mexico (2/16). Became the first Aztec with at least 11 double-doubles in a season since Jalen McDaniels in 2018-19 with 27 points and 11 rebounds against San Jose State (2/25).

  Set a school MW tournament record with 34 points and 16 rebounds at UNLV (3/14).

### As a Senior (2022-23 Season)

MW Rankings: No. 6 in assists-to-turnover ratio, No. 11 in assists

- One of two players nationally in 2022-23 to compete in at least 30 games with no more than one start, who shot at least 48.0 percent from the field, grab at least 200 rebounds and average at east 7.9 points per game.
- In three years before competing for SDSU (79 games) scored in double figures 8 times (4-4 record), vs. in 2022-23 (39 games) he did it 11 times and SDSU was 11-0 in those contests. Led SDSU in rebounds 13 times and in those games the Aztecs went 11-2.
- In games in which he grabs at least 5 rebounds, the Aztecs went 20-2.
- Committed one or fewer turnovers in 28 games (SDSU was 25-3 in those contests).

  First two career-double doubles came vs. Utah State & at the time all four 10+ rebounding games have come at SDSU.

### As a Senior (2021-22 Season) Utilized his redshirt season

- As a Junior at TCU (2020-21 Season)

  Played in 23 games, including his first start for the Horned Frogs vs. Providence (12/9).

  Ranked No. 5 on the team in points per game (5.8) despite playing fewer minutes than any of the top-9 regular players.

- As a Sophomore at TCU (2019-20 Season)

  Made his TCU debut vs. Air Force (11/18) after transferring from Ohio State.

  His .523 field goal percentage (23-of-44) ranked No. 2 on the squad.

  2.9 rebounds per game was 5th best on the team and tops among non-starters.

### As a Freshman at Ohio State (2018-19 Season)

- Made his collegiate debut vs. Purdue Fort Wayne (11/11) and played in 26 games w/ two starts. Reached double-figure scoring three times, including season-highs of 16 points vs. Purdue Fort
- Wayne (11/11) and at Purdue (3/2).

### Trending

- In career Mountain West Tournament games, he is averaging 16.2 points, 8.4 rebounds and 1.6 assists per game.

  In career games against New Mexico, he is averaging 10.5 points, 3.0 rebounds and 2.0 assists per game.

  In Mountain West games this season, he averaged 19.8 points on 55.5% shooting (121-of-218), 7.6 rebounds and 1.2 assists per game.

  Is one of only two players in the nation to average at least 20.0 points and 8.0 rebounds while shooting at least 55.5% (Purdue's Zach Edey) and if you factor in his 16 3-pointers, he is the only one.

  Is the first Aztec to average 25.0 ppg over six games to open a season since at least the start of the 1996-97 campaign.

  Is the first Aztec since at least 1996-97 to have at least 34 pts and 17 rebs in a game and is the only player in Mountain West history to average 25.0+ points and 10.0+ rebounds over his first five games of a season.

  In games in which he grabs at least 5 rebounder in his first three seasons in his last 33 agmes he is averaging 20.5 noints (55 5 F6%) and 8.3 rebounds

- Averaged 5.1 ppg scorer & 3.6 rebounder in his first three seasons, in his last 33 games he is averaging 20.5 points (55.5 FG%) and 8.3 rebounds. Started his career 0-of-18 from the bonus distance, but snapped the streak w/ his first collegiate triple vs. Cal State Fullerton (11/6/23).

<b>LEDE</b> I	CARE	<b>ER STATIS</b>	TICS												+ - at Ohi	o State *-	at TCU		
Year	G-GS	MinAvg.	FG-FGA	Pct.	3P-3PA	Pct.	FT-FTA	Pct.	OR	DR	Reb	Avg.	PF-D	ΑT	TO	BS	ST	Pts	Avg.
18-19+	26-2	171-6.6	18-47	.383	0-3	.000	41-55	.745	18	27	45	1.7	27-0	6	12	6	3	77	3.0
19-20*	30-0	348-11.6	23-44	.523	0-0	.000	36-51	.706	45	41	86	2.9	75-2	3	14	12	13	82	2.7
20-21*	23-1	350-15.2	49-91	.538	0-4	.000	35-50	.700	40	50	90	3.9	48-0	6	12	3	7	133	5.8
22-23	39-1	706-18.1	109-223	.489	0-9	.000	91-125	.728	80	125	205	5.3	75-1	37	39	14	19	309	7.9
23-24	32-32	1043-32.6	228-410	.556	16-38	.421	199-275	.724	106	165	271	8.5	75-2	43	73	18	38	671	21.0
TOTAL	150-36	2,613-17.4	427-815	.524	16-54	.296	402-556	.723	289	408	697	4.6	300-5	95	150	53	80	1,272	8.5

	2023	-24	GAMI	E-BY-	GAMI	STATI	STIC	CS				
Opponent	GS	MP	FG	3FG	FT	O-D-R	PF	TP	Α	TO	S	В
CAL STATE FULLERTON	*	34	8-12	1-3	10-15	4-6-10	1	27	1	2	1	1
at Brigham Young	*	32	9-16	0-3	3-5	3-4-7	1	21	1	3	1	1
LONG BEACH STATE	*	34	8-12	1-1	10-10	4-7-11	3	27	2	4	3	0
vs. Saint Mary's	*	36	10-17	1-2	4-5	3-5-8	2	25	2	1	2	0
vs. Washington	*	41	10-20	0-1	14-18	9-8-17	3	34	3	2	1	1
vs. California	*	42	6-13	0-2	7-10	2-5-7	3	19	2	0	1	_1
POINT LOMA NAZAREN		29	5-8	1-2	4-5	4-9-13	2	15	0	4	1	_1
at UC San Diego	*	30	6-12	1-1	0-0	3-7-10	2	13	2	1	0	2
at Grand Canyon	*	35	9-16	2-3	4-6	6-4-10	2	24	0	2	1_	0
UC IRVINE		INJ										_
SAINT KATHERINE	*	15	7-11	1-1	2-2	3-3-6	0	17	0	_1_	1	0
STANFORD	*	22	5-8	0-1	6-8	0-4-4	3	16	2	0	1_	1
at Gonzaga	*	33	5-12	1-1	9-12	2-5-7	3	20	3	3	0	0
FRESNO STATE	*	25	9-12	0-1	3-4	0-1-1	2	21	2	0	1_	_1
UNLV	*	33	8-14	0-1	4-9	4-7-11	3	20	0	4	3	0
at San Jose State	*	36	8-14	1-2	14-19	7-3-10	3	31	2	3	0	0
at New Mexico	*	36	6-15	0-0	3-3	1-5-6	1	15	4	4	0	0
NEVADA	*	37	7-9	0-0	8-12	5-7-12	2	22	0	5	3	1
at Boise State	*	38	4-9	0-1	5-7	2-6-8	3	13	1	4	0	_1
WYOMING	*	36	6-13	1-3	4-7	1-6-7	1	17	1	0	2	_1
at Colorado State	*	33	6-11	0-0	1-1	4-3-7	1	13	2	3	2	0
UTAH STATE	*	35	6-13	1-2	3-4	1-8-9	3	16	2	5	2	0
at Air Force	*	25	4-9	0-0	6-8	4-5-9	3	14	2	0	1_	0
at Nevada	*	33	4-8	0-0	12-14	2-5-7	4	20	1	7	1_	0
COLORADO STATE	*	26	10-14	0-0	7-11	0-6-6	2	27	0	1	1_	_1
NEW MEXICO	*	35	7-10	1-2	8-11	1-2-3	2	23	2	2	4	0
at Utah State	*	33	8-13	0-0	7-9	4-2-6	3	23	0	1	0	0
at Fresno State	*	26	8-11	1-1	5-6	3-8-11	1	22	2	0	0	3
SAN JOSE STATE	*	35	9-16	0-0	9-11	6-5-11	_1_	27	0	3	2	0
at UNLV	*	35	2-12	0-2	8-12	6-1-7	3	12	0	1	0	0
BOISE STATE	*	40	9-15	0-0	3-7	1-5-6	5	21	1	4	0	_1
at UNLV	*	39	11-21	1-1	11-18	7-9-16	2	34	1	2	2	1
vs. Utah State	*	25	8-14	1-1	5-6	4-4-8	5	22	2	1	1	0

### MISCELLANEOUS STATS/SDSU-OHIO STATE-TCU RECORD

2023-2	4 Season		Career	SDSU/TCU/OSU
Category	Games	SDSU W/L	Games	W/L
Double-Figure Scoring	32	23-9	51	38-13
20-Point Games	20	15-5	23	17-6
Double Figure Rebounding	12	11-1	16	15-1
Double Doubles	12	11-1	14	13-1
Led TEAM in Scoring	24	17-7	30	21-9
Led TEAM in Rebounding	25	18-7	44	31-13
Led TEAM in Assists	2	2-0	3	3-0
Multiple Blocked Shots	2	2-0	9	9-0
Multiple Steals	10	9-1	17	14-3
One Turnover or Less	13	11-2	110	70-40

Consecutive Games	Current	Long
Consecutive Games Played	23	71
Without Fouling Out	-	60
Scoring A Point	54	54*
One Turnover or Less	1	23

24 vs. California (11/25/23) Season 24 vs. California (11/25/23) Career

#### Rebounds

12 vs. UC Irvine (12/9/23) Career 12 vs. UC Irvine (12/9/23)

#### **Assists**

Career

3 vs. San Jose State (2/27/24) Season 3 at Utah State (2/20/24) 3 vs. Washington (11/19/23)

3 vs. Cal State Fullerton (11/6/23) 4 vs. Long Beach State (12/14/22)\*

4 vs Utah (1/14/23)\*

### Field Goals

8 at Gonzaga (12/29/23) Season Career 8 at Gonzaga (12/29/23) 8 vs. Long Beach State (12/14/22)\*

### Field Goals Attempted

13 vs. Cal State Fullerton (11/6/23) Season Career 15 vs. Arizona (3/2/23)\*

### Three-Point Field Goals

5 at Air Force (2/6/24) Career 5 at Air Force (2/6/24)

### Three-Point FG Attempted

8 at Air Force (2/6/24) Season Career 8 at Air Force (2/6/24)

#### Free Throws

10 vs. Callifornia (11/25/23) Season Career 10 vs. California (11/25/23)

### **Free Throws Attempted**

10 vs. California (11/25/23) Career 10 vs. California (11/25/23)

### Steals

2 at Gonzaga (1/30/23) 2 vs. California (11/25/23) 2 at Brigham Young (11/10/23) 2 vs. Cal State Fullerton (11/6/23) Career 3 at Washington State (12/4/21)\* 3 vs. Saint Joseph's (11/25/21)\*

2 at Nevada (2/9/24)

### **Blocked Shots**

2 at Brigham Young (11/10/23) Season Career 2 at Brigham Young (11/10/23) 2 vs. Utah (1/14/23)\* 2 vs. Colorado (1/12/23)\*

2 vs. Long Beach State (12/14/22)\* 2 vs. Tennessee (11/24/22)\*

### Minutes Played

39:55 vs. California (11/25/23) 40 vs. Tennessee (11/24/22)\* - at Southern California

### HONORS

Oscar Robertson Award National POW (12/31) SoCal Showcase Most Valuable Player Mountain West Newcomer of the Year Blue Ribbon Yearbook - Newcomer of the Year

# 14 • REESE WATERS

GUARD • 6-6 • 212 • JUNIOR - TR LONG BEACH, CALIF. (ST. BERNARD HIGH/SOUTHERN CALIFORNIA)

SDSU Record: 24-10 (.706) MW Record: 11-8 (.579)

### **Quick Hits**

- A transfer who is immediately available and has two years of eligibility remaining.
- Reigning Pac-12 Sixth Player of the Year.
- 2023 SoCal Showcase Most Valuable Player

#### As a Junior (2023-24 Season)

- Vs. Long Beach State (11/14), recorded 15 points for the third consecutive game.
- Set career-highs in points (24) and rebounds (7) vs. California (11/25).
- Grabbed a career-high 12 rebounds and had his first double-double with 11 points vs. UCI (12/9).
- Finished with 22 points while matching a career-high with eight field goals at Gonzaga (12/19).
- Led the Aztecs with 17 points on 7-of-9 shooting (3-of-3 from three) at Colorado State (1/30).
- Set a career-high with five three-pointers at Air Force (2/6).

### As a Sophomore (2022-23 Season)

- Earned his first career start in the season opener, vs. Florida Gulf Coast (11/7), and then started the next six contests, as well as the team's regular-season finale vs. Arizona State (3/4).
- Averaged 9.8 points and 3.2 rebounds in 25.3 minutes per game.
- Added 33 assists, 21 steals and 12 blocks in 734 minutes
- Shot 102-of-233 (43.8 percent), 24-of-81 from distance (29.6 percent), & 55-of-71 from the line (77.5 percent).
- Scored in double figures in 13 times, including a career-high 20 vs. Long Beach State (12/14).
- Shot 40.0 percent or better in 15 contests, including a 7-of-7 effort at No. 10 UCLA (1/5).
- Established a career-high when he made three 3-pointers vs. Alabama State (11/10).
- In four games pulled down a career-best six rebounds at California (11/30), vs. Utah (1/14), at Utah (2/25) and vs No. 8 Arizona (3/2).
- Dished out a season-best four assists vs. Long Beach State and Utah among 10 multi-assist games, including a season-high two assists vs. Mount Saint Mary's (11/18), Cal State Fullerton (12/7), Long Beach State, No. 19 Auburn (12/18), Washington State (12/2) and Stanford.
- Set and then equaled a career-best two blocks vs. No. 22 Tennessee (11/24), Long Beach State, Colorado (1/12) and Utah.
- Saw a career-high 40 minutes of action vs. Tennessee.

### As a Freshman (2021-22 Season)

- Appeared in 33 of the team's 34 games, all off the bench.
- Averaged 4.8 points and 1.8 rebounds in 13.8 minutes per game.
- Led the Trojans in both three-point (46.0 percent) and free throw shooting (86.4 percent on 38-
- In games in which he attempted multiple field goals, the team went 20-5 and he shot 46.2 percent (49-of-106).
- When he grabbed at least three rebounds, the team posted an 11-2 mark.

### As a Freshman (2020-21 Season)

- Joined the team in midseason and made his collegiate debut against Santa Clara (12/29) hitting his first shot attempt, a 3-pointer, and grabbing a rebound while scoring five points in five minutes.
- Played a season-best 10 minutes vs. Stanford (3/3), where he arabbed a season-high two rebounds.

#### Opponent CAL STATE FULLERTON FG 3FG FT O-D-R PF 34 5-13 2-5 3-3 0-3-3 36 5-11 1-3 4-4 0-4-4 at Brigham Young 15 LONG BEACH STATE 3-6 2-2 vs. Saint Mary's 7-9 3-4 2-2 0-4-4 19 vs. Washington 37 3-11 1-5 6-6 0-0-0 13 40 6-11 2-310-10 vs. California POINT LOMA NAZARENE 4-9 0-4-4 at UC San Diego 2-7 0-2 0-0 0-4-4 at Grand Canvon 2-9 1-4 6-6 0-4-4 1-1 4-4 0-12-12 UC IRVINE 3-7 11 SAINT KATHERINE 15 6-10 3-3 0-0 0-1-1 STANFORD 33 4-12 0-4 0-0 0-3-3 35 8-11 3-5 3-4 1-4-5 at Gonzaga FRESNO STATE 0-2 0-0 10 0-3 UNLV 0-1 0-0 2-6 0-3-3 at San Jose State 3-8 1-3 0-0 0-1-1 0 0 at New Mexico 2-8 2-5 0-1 26 NEVADA 33 3-10 2-6 6-8 3-4-7 at Boise State 4-8 2-3 0-0 0-3-3 10 2 0 WYOMING 27 0-3 0-0 3-7 0-0-0 at Colorado State 3-3 0-0 1-3-4 **UTAH STATE** 2-8 1-4 2-2 at Air Force 5-8 5-8 0-0 0-4-4 3-9 1-4 0-0 at Nevada 29 0-3-3 COLORADO STATE 0-3 2-2 NEW MEXICO 3-4 0-0 2-2 0-1-1 at Utah State 4-8 1-4 2-2 0-3-3 1 0 2-6 0-0 0-3-3 at Fresno State SAN JOSE STATE 1-6 1-2 2-2 0-6-6 at UNIV 15 1-4 1-4 0-0 1-0-1 0 1 0 **BOISE STATE** 24 1-6 0-3 1-2 1-5-6 1-7 0-1 0-0 0-0-0 25 5-11 0-3 1-2 3-2-5

2023-24 GAME-BY-GAME STATISTICS

### MISCELLANEOUS STATS/SDSU-SOUTHERN CALIFORNIA RECORD

2023-2	24 Season		Career	SDSU/USC
Category	Games	SDSU W/L	Games	W/L
Double-Figure Scoring	18	13-5	34	24-10
15-Point Games	9	7-2	16	10-6
Led TEAM in Scoring	4	3-1	8	5-3
Led TEAM in Rebounding	4	2-2	4	2-2
Led TEAM in Assists	1	0-1	2	1-1
Multiple Steals	5	3-2	14	12-2
One Turnover or Less	26	19-7	76	58-18

Consecutive Games	Current	Long
Consecutive Games Played	40	40*
Without Fouling Out	66	66*
Scoring A Point	19	48
One Turnover or Less	7	19

### **Trendina**

- In career Mountain West Tournament games, he is averaging 6.5 points and 2.5 rebounds per game.
- In career games against New Mexico, he is averaging 7.0 points and 5.0 rebounds per game.
- In Mountain West games this season, he averaged 7.7 points, 3.6 rebounds and 1.1 assists per game.
- In his last 40 games (seven as a Trojan), has averaged 10.5 points on 144-of-338 shooting from the floor (42.6 percent), including 55-of-141 from the bonus distance (39.0 percent), 3.8 rebounds and 1.2 assists.
- Has knocked down multiple 3-pointers in 26 college games and his team is 20-6 when he does and in those games he is hitting treys at a 57.4 percent clip (62-of108).
- In the 27 career games (21-6) in which he records at least two assists, he is averaging 10.6 points, 3.1 rebounds and 2.3 assists.
- In his first 45 career games, averaged 4.0 points, 1.6 rebounds & 0.4 assists vs. the last 59 games in which those numbers have gone up to 10.0 points, 3.5 rebounds & 1.3 assists, which includes 10.2 points, 3.7 rebounds and 1.2 assists in 33 games as an Aztec.
- Has scored in double figures in 20 of the last 35 games, including 18-of-33 to start his Aztec career.
- Attempted more free throws (43) without a miss to start the season than any player in the country.

Pac-12 Sixth Player of the Year

#### WATERS' CAREER STATISTICS \*- at Southern California G-GS FG-FGA 3P-3PA FT-FTA OR DR Avg. PF-D Year Min.-Avg. Pct. Pct. Pct. Reb ΑT TO ST Pts Avg. 20-21\* 10-0 33-3.3 2-8 .250 1-6 .167 0-0 .000 2 4 6 0.6 6-0 0 2 n 5 0.5 21-22\* 33-0 454-13.8 49-111 .441 23-50 .496 38-44 .864 21 38 59 1.8 45-2 18 21 13 159 4.8 6 29-8 734-25.3 102-233 .438 24-81 .296 55-71 .775 22 71 93 62-0 33 55 12 21 283 9.8 22-23\* 3.2 45-119 .910 49-0 338 <u>23-24</u> 33-23 876-26.5 116-277 <u>.419</u> .378 61-67 15 107 122 3.7 41 33 19 10.2 TOTAL 105-31 2,095-20.0 269-629 .428 93-256 .363 154-182 220 280 2.7 162-2 111 26 53 785 7.5 .846 60

### SEASON HIGHS

13 at New Mexico (1/13/24) Season 13 at New Mexico (1/13/24) Career

### Rebounds

6 vs. Saint Katherine (12/19/23) Season Career 6 vs. Saint Katherine (12/19/23)

#### **Assists**

Season 6 vs. New Mexico (2/16/24) 6 vs. New Mexico (2/16/24) Career 6 vs Occidental (12/2/22)

### Field Goals

5 at New Mexico (1/13/24) Season 5 at New Mexico (1/13/24)

### Field Goals Attempted

9 at New Mexico (1/13/24) Season 9 at New Mexico (1/13/24) Career 9 vs. Occidental (12/2/22)

#### **Three-Point Field Goals**

3 at New Mexico (1/13/24) 3 at New Mexico (1/13/24) Career

### Three-Point FG Attempted

5 at Air Force (2/6/24) Season 7 vs. Occidental (12/2/22) Career

#### Free Throws

4 at Boise State (1/20/24) 4 vs. California (11/25/23) Career 4 at Boise State (1/20/24) 4 vs. California (11/25/23)

### Free Throws Attempted

4 at Boise State (1/20/24) 4 vs. California (11/25/23) 4 at Boise State (1/20/24) Career 4 vs. California (11/25/23)

### **Steals**

2 vs. UC Irvine (12/9/23) 2 at Grand Canyon (12/5/23) 2 vs. San Jose State (2/27/24) Career 2 at Utah State (2/20/24) 2 at New Mexico (1/13/24) 2 vs. Stanford (12/21/23) 2 vs. UC Irvine (12/9/23) 2 at Grand Canyon (12/5/23)

2 vs. San Jose State (2/27/24) 2 at Utah State (2/20/24)

2 at New Mexico (1/13/24)

2 vs. Stanford (12/21/23)

### **Blocked Shots**

4 vs. New Mexico (2/16/24) Concon Career 4 vs. New Mexico (2/16/24)

### Minutes Played

22:57 at Gonzaga (12/29/23) Season Career 22:57 at Gonzaga (12/29/23)



# MILES BYRD

GUARD • 6-7 • 185 • SOPHOMORE - SQ STOCKTON, CALIF. (LINCOLN HIGH)

SDSU Record: 26-8 (.765) MW Record: 11-7 (.611)

### **Quick Hits**

A four-star prospect according to 247Sports.com who was rated, at the time of his signing, the No. 89 recruit nationally, the No. 20 shooting guard and No. 10 overall in California.

### As a Sophomore (2023-24 Season)

- Pulled down a career-best three rebounds vs. Cal State Fullerton (11/6).
- Tied for the team lead with four assists vs. Saint Mary's (11/17), a career best.
- Scored a season-best five points against Washington (11/19), incl. his first trey of the campaign.
- Set a career high for free throws (4) while matching a career high for rebounds (3) vs. California
- Recorded multiple steals for the first time in his career while matching a career-high with three rebounds at Grand Canyon (12/5).
- Grabbed a career-high six rebounds vs. Saint Katherine (12/19).
- Set a career-high with nine points at Gonzaga (12/29).
- Extended career-long streaks in games played, games without fouling out, games scoring a point,
- Scored a career-high 13 points at New Mexico (1/13).
- Logged multiple blocks for the first time in his career against Nevada (1/17).
- Matched a career-high by going 4-of-4 from the free throw line at Boise State (1/20).
- Scored nine points on efficient 4-of-6 shooting at Colorado State (1/30).
- Blocked a career-high four shots and matched a career-high with a team-leading six assists vs. New Mexico, becoming the first Aztec to do both since at least 1996-97.
- Reached double figures for the second time in his career with 10 points at Utah State (2/20).

### As a Freshman (2022-23)

- Collegiate debut came vs Cal State Fullerton (11/7) where he knocked down his first FG attempt.
- Scored a season-high eight points, incl. a season-best two 3-pointers, and dished out a season-high
- Was 3-of-3 vs. Kennesaw State (12/12), the second game, out of three appearances, where he is
- Appeared in back-to-back games (vs. Kennesaw State & UC San Diego) for the first time in his

### **High School**

- A 2022 graduate of Lincoln High School in Stockton, California.
- A four-star prospect according to 247Sports.com who was rated, at the time of his signing, the No. 89 recruit nationally, the No. 20 shooting guard and No. 10 overall in California.
- In his senior campaign he averaged 17.2 points, 5.2 rebounds, 3.3 assists, 2.8 steals and 1.2 blocks according to MaxPreps.
- As a senior was a McDonald's All-American nominee, named first team All-Northern California by MaxPreps, first-team all-state by CalHiSports and the SacHiSports Winter Player of the Year, TCAL co-Most Valuable Player of the Year.
- In three varsity seasons, according to MaxPreps, his teams went 58-11, including 26-4 in Tri-City Athletic League (TCAL) action and, as a senior, won the TCAL title for the first time since 2018 and its first playoff game since 2013.
- He led the program to the state playoffs for the first time since 1982.
- In the classroom, earned inclusion on the West team of the All-Academic All-America Game as a senior and was an honor roll designee in six of his eight high school semesters
- In a shortened junior campaign, due to COVID, he averaged 16.8 points, 6.8 rebounds 3.5 assists, 3.5 steals and 2.2 blocks
- Chose San Diego State over the likes of Villanova, Washington, Minnesota, Saint Mary's, and Colorado State among others.

- In career Mountain West Tournament games, he is averaging 1.5 points and 1.0 rebound per game.
- In career games against New Mexico, he is averaging 8.0 points, 2.5 rebounds and 3.0 assists per game.
- In Mountain West games this season, he averaged 4.5 points, 2.6 rebounds and 1.1 assists per game.
- When he dishes out at least two assists in a game, the team is 7-3.

- Logged multiple steals for the second consecutive game against UC Irvine (12/9).

- Made a 3-pointer for a career-high third straight game against Fresno State (1/3).
- games making a 3-pointer and games without multiple turnovers vs. UNLV (1/6).

- six assists vs. Occidental (12/2).
- perfect from the floor (also: vs. Cal State Fullerton).
- college career.

15-Point Games	0	0-0	0	0-0
Led SDSU in Scoring	0	0-0	0	0-0
Led SDSU in Rebounding	0	0-0	0	0-0
Led SDSU in Assists	2	2-0	2	2-0
Multiple Three-Pointers	2	1-1	3	2-1

SDSU W/I

2023-24 GAME-BY-GAME STATISTICS

INJ

19 0-3 0-3 1-2 0-3-3 2

1-3 0-2 0-0 0-2-2

2-3 1-2 0-1 1-1-2

1-3 0-0

0-1 0-1 2-2 0-0-0

4-8 1-4 0-0 0-4-4

1-1 0-0 0-2-2

0-4 0-4 4-4

1-4 0-2 0-0

0-1 0-0 0-0

0-4 0-3 4-4

1-2 0-1 1-1

0-0 0-0

1-2 2-2

1-2 0-0

2-4 0-1 2-2

1-3 1-2 0-0

1-5 0-3 0-0

1-3 1-2 0-0

4-6 1-2 0-0

1-5 1-5 0-0

0-2 0-2 0-0

1-2 1-1 0-0

4-7 1-3 1-2

1-3

MISCELLANEOUS STATS/SAN DIEGO STATE RECORD

19 5-9 3-4 0-1 0-3-3

1-3 0-1 1-1

3-6 2-4 0-0

8 1-1

13

FG 3FG FT O-D-R PF TP A TO S

0-3-3

0-2-2

0-3-3

0-1-1

0-1-1

0-2-2

1-0-1

0-2-2

0-2-2

1-2-3

0-3-3

0-4-4

1-1-2

3-2-5

0-0-0

Career

0

Consecutive Games	Current	Long
Consecutive Games Played	25	25*
Without Fouling Out	34	34*
Scoring A Point	-	12
At Least One Three-Pointer	-	4
	-	

2023-24 Season

One Turnover or Less

Opponent CAL STATE FULLERTON

at Briaham Youna

LONG BEACH STATE vs. Saint Mary's

POINT LOMA NAZARENE

vs. Washington

vs. California

at UC San Diego

at Grand Canyon UC IRVINE

SAINT KATHERINE

STANFORD

at Gonzaga

UNLV

FRESNO STATE

at San Jose State

at New Mexico

at Boise State

at Colorado State

COLORADO STATE

NEW MEXICO

at Utah State

at Fresno State

SAN JOSE STATE

at UNLV

at UNLV

BOISE STATE

vs. Utah State

Double-Figure Scoring

WYOMING

UTAH STATE

at Air Force

at Nevada

- When he hits multiple field goals, the team is 8-3 and he is knocking down shots at a 52.3 percent rate (34-of-65).

### BYRD CAREER STATISTICS

	47 1111																		
Year	G-GS	MinAvg.	FG-FGA	Pct.	3P-3PA	Pct.	FT-FTA	Pct.	OR	DR	Reb	Avg.	PF-D	AT	TO	BS	ST	Pts	Avg.
22-23	4-0	40-10.0	7-13	.538	2-7	.286	1-2	.500	0	2	2	0.5	3-0	6	4	0	2	17	4.3
23-24	30-0	420-14.0	41-109	.376	19-67	.284	22-26	.846	11	63	74	2.5	38-0	28	26	16	25	123	4.1
ΤΟΤΔΙ	34-0	460-13.5	48-122	.393	21-74	.284	23-28	.821	11	65	76	2.2	41-0	34	30	16	27	140	4.1

One Turnover or Less

# SEASON/CAREER HIGHS Points Season Rebounds Season 1 at Fresno State (2/24/24) 1 at Air Force (2/6/24) 1 vs. Saint Katherine (12/19/23) Assists

2 vs. Saint Katherine (12/19/23)

3 vs. Saint Katherine (12/19/23)

8:59 vs. Saint Katherine (12/19/23)

Season

Season

**Field Goals** 

**Free Throws** 

Season

**Steals** 

Season

Season

**Blocked Shots** 

Minutes Played

Field Goals Attempted

**Three-Point Field Goals** 

**Three-Point FG Attempted** 

**Free Throws Attempted** 



# 24 • RYAN SCHWARZ

GUARD ● 6-1 ● 175 ● JUNIOR - HS ORINDA, CALIF. (MIRAMONTE HIGH)

SDSU Record: 5-0 (1.000) MW Record: 3-0 (1.000)

### **Quick Hits**

 A non-scholarship player who has been a member of the program since the start of the 2021-22 season as a student manager.

### As a Junior (2023-24 Season)

- Made his college debut in two minutes of action vs. Cal State Fullerton (11/6).
- Grabbed his first career rebound in nine minutes against Saint Katherine (12/19).
- Played for two minutes vs. Fresno State (1/3).
- Grabbed a rebound in a minute of action at Air Force (2/6).
- Recorded a rebound in two minutes at Fresno State (2/24)

### **High School**

- A 2021 graduate of Miramonte High School in Orinda, Calif.
- A three-year letterwinner who, as a senior, earned first-team All-Diablo Athletic League (DAL) honors and was named the team's most inspirational player.
- In his junior season, he garnered the squads most improved player award and second-team All-DAL
  decignation
- In each of his four years at Miramonte High, he participated in Boys Team Charity, a volunteer service organization dedicated to developing an altruistic spirit in young men through active participation in philanthropic projects in their communities.
- Chose San Diego State over UC Santa Cruz and Cal Lutheran among others.

	UZJ	-24 (	AIVI	ר ער.	UAN	IL JIA	וכוו	IC)				
Opponent	GS	MP	FG	3FG	FT	O-D-R	PF	TP	Α	TO	S	В
CAL STATE FULLERTON		2	0-0	0-0	0-0	0-0-0	0	0	0	0	0	0
at Brigham Young		DNP										
LONG BEACH STATE		INJ										_
vs. Saint Mary's		INJ										
vs. Washington		INJ										
vs. California		INJ										
POINT LOMA NAZARENE		INJ										
at UC San Diego		INJ										
at Grand Canyon		DNP										
UC IRVINE		DNP										
SAINT KATHERINE		9	0-3	0-2	0-0	0-1-1	0	0	0	3	0	0
STANFORD		DNP										
at Gonzaga		DNP							_			_
FRESNO STATE		2	0-0	0-0	0-0	0-0-0	0	0	0	0	0	0
UNLV		DNP										
at San Jose State		DNP										
at New Mexico		DNP										
NEVADA		DNP										_
at Boise State		DNP										
WYOMING		DNP										
at Colorado State		DNP										
UTAH STATE		DNP							_			_
at Air Force		1_	0-1	0-1	0-0	0-1-1	0	0	0	0	0	0
at Nevada		DNT										_
COLORADO STATE		DNP										
NEW MEXICO		DNP										
at Utah State		DNP							_			_
at Fresno State		2	0-1	0-1	0-0	0-1-1	0	0	0	0	0	0
SAN JOSE STATE		DNP										
at UNLV		DNP										
BOISE STATE		DNP										
at UNLV		DNP										
vs. Utah State		DNP										

2023-24 GAME-RY-GAME STATISTICS

#### MISCELLANEOUS STATS/SAN DIEGO STATE RECORD 2023-24 Senson Career SDSU W/L SDSU W/L Category Double-Figure Scoring 0-0 0-0 Led SDSU in Scoring 0-0 0-0 Led SDSU in Rebounding 0-0 0-0 Led SDSU in Assists 0-0 0-0 **Multiple Three-Pointers** 0-0 0-0 One Turnover or Less

Consecutive Games	Current	Long
Consecutive Games Played	-	i
Without Fouling Out	5	5*
Scoring A Point	-	
At Least One Three-Pointer	-	
One Turnover or Less	3	3*

<sup>\* -</sup> Denotes an active streak

Year	G-GS	MinAvg.	FG-FGA	Pct.	3P-3PA	Pct.	FT-FTA	Pct.	OR	DR	Reb	Avg.	PF-D	ΑT	TO	BS	ST	Pts	Avg.
		16-3.2											0-0						

### SEASON HIGHS

### **Points**

16 vs. Washington (11/19/23) Season 16 vs. Washington (11/19/23) Career

### Rebounds

8 vs. Washington (11/19/23) Season 8 vs. Washington (11/9/23) 8 vs. Occidental (12/2/22) Career

### **Assists**

3 vs. Saint Katherine (12/19/23) Season 3 vs. Saint Katherine (12/19/23) Career 3 vs. Kennesaw State (12/12/22)

3 vs. Occidental (12/2/22)

### Field Goals

5 at UNLV (3/5/24) Season 5 at UC San Diego (12/1/23) 5 at UNLV (3/5/24) Career 5 at UC San Diego (12/1/23)

Field Goals Attempted

10 at UNLV (3/5/24) Season Career 10 at UNLV (3/5/24)

### **Three-Point Field Goals**

4 at UNLV (3/5/24) Career 4 at UNLV (3/5/24)

### Three-Point FG Attempted

9 at UNLV (3/5/24) Season Career 9 at UNLV (3/5/24)

### Free Throws

6 vs. Long Beach State (11/14/23) 6 vs. Long Beach State (11/14/23)

### Free Throws Attempted

6 vs. Washington (11/19/23) Season 6 vs. Long Beach State (11/14/23) Career 6 vs. Washington (11/19/23) 6 vs. Long Beach State (11/14/23)

### **Steals**

4 at Brigham Young (11/10/23) Season Career 4 at Brigham Young (11/10/23)

### **Blocked Shots**

4 vs. Saint Mary's (11/17/23) Season 4 vs. Saint Mary's (11/17/23) Career

### Minutes Played

35:23 vs. Washington (11/19/23) Career 35:23 vs. Washington (11/19/23)

# 25 • ELIJAH SAUNDERS

Opponent

UTAH STATE

at Air Force

at Nevada

COLORADO STATE

NEW MEXICO

at Utah State

at Fresno State

**ROISE STAT** 

at UNLV

SAN JOSE STATE

FORWARD • 6-8 • 225 • SOPHOMORE - SQ PHOENIX, ARIZ. (SUNNYSLOPE HIGH)

SDSU Record: 37-12 (.755) MW Record: 17-8 (.680)

#### **Quick Hits**

A four-star prospect by 247Sports.com who was ranked No. 115 at his position nationally and No. 23 at power forward and No. 8 in Arizona at the time of his signing.

### As a Sophomore (2023-24 Season)

- First career start vs. Cal State Fullerton (11/6) & established a then career-high w/9 points.
- Played a CH 25 minutes at Brigham Young (11/10) while dishing out a season-best two dimes.
- Versus Long Beach State (11/14) reached double figures for the first time w/11 points while setting a career high going 6-of-6 from the line.
- Recorded a career high four blocks vs. Saint Mary's (11/17).
- Dropped a career high 16 points against Washington (11/19).
- Set career-highs in made baskets (5) and made 3-pointers (3) at UC San Diego (12/1).
- Matched a season-high with two assists vs. UC Irvine (12/9).
- Tied a career-high with three assists against Saint Katherine (12/19).
- Finished second on the team with five rebounds vs. Stanford (12/21).
- Grabbed five rebounds for the second straight game at Gonzaga (12/29).
- Scored seven points for the first time in his last four games against Fresno State (1/3).
- Led the team with two steals at San Jose State (1/9).
- Matched a career-high with three 3-pointers vs. Wyoming (1/23).
- Went on an individual 8-2 run to help pull away against New Mexico (2/16).
- Reached double figures with ten points vs. San Jose State (2/27).
- Led San Diego State with 14 points including a career-high four 3-pointers at UNLV (3/5).

### As a Freshman (2022-23)

- Made his collegiate debut vs. Cal State Fullerton (11/7) playing nine minutes.
- Scored his first collegiate points vs. Occidental (12/2), also hauled in a game-best eight rebounds and recorded three assists.
- In hitting his first two 3-ptrs of the year, set a season-best w/ 6 points vs. Kennesaw State (12/12).

### **High School**

- A 2022 graduate of Sunnyslope High School in Phoenix, Arizona.
- As a senior, averaged 22.3 points, 8.4 rebounds, and 2.4 assists per game according to MaxPreps and had 11 double doubles.
- Physically is ready to play immediately and can score from all three levels.
- In three seasons at Sunnyslope, according to MaxPreps, his teams went 69-10, including 23-3 in league play & never finished worse than second place and won the 2021 6A state championship and 2021-22 6A Southwest title finishing ranked No. 6 in the state.
- The Arizona Republic honored him with inclusion on its All-Arizona team following both his junior and senior campaigns.
- Chose San Diego State over the likes of Miami, Notre Dame, South Carolina, St. John's and Virginia, and multiple teams in the Mountain West.

### **Trending**

- In career Mountain West Tournament games, he is averaging 1.0 point and 1.3 rebounds per game. \*- Denotes an active streak
- In career games against New Mexico, he is averaging 5.7 points, 3.0 rebounds and 1.0 assist per
- In Mountain West games this season, he averaged 6.3 points, 3.2 rebounds and 0.7 assists per game.
- Collected five of his 11 career blocks in two games (vs. Saint Mary's & Washington), including a career-high 4 vs. Saint Mary's (11/17).
- In 21 starts this season, is averaging 6.0 points, 4.3 rebounds while shooting 40.4 percent (46-of-114) vs. 0.9 points, 1.1 rebounds while shooting 27.8 percent (5-of-18) in 16
- 34 consecutive appearances, from vs. Connecticut-to-vs. Utah State, is the longest such streak of his career.
- In a small sample size, when he grabs at least four rebounds, the team is 14-5.

#### CAL STATE FULLERTON 4-8 1-4 0-0 1-4-5 at Brigham Young 3-7 0-2 0-0 1-3-4 2-7 1-4 6-6 2-4-6 LONG BEACH STATE 2-3 0-1 0-0 2-3-5 vs. Saint Marv's vs. Washington 4-8 3-3 5-6 3-5-8 vs. California 2-6 1-3 2-2 1-4-5 POINT LOMA NAZARENE 2-6 0-2 0-0 2-2-4 at UC San Diego 5-6 3-4 0-0 at Grand Canyon 2-7 1-3 0-0 1-1-2 UC IRVINE 3-6 1-3 0-0 1-3-4 SAINT KATHERINE 1-3 0-1 2-2 STANFORD 1-4 0-3 0-0 0-5-5 at Gonzaaa 2-5 0-3 0-0 0-5-5 FRESNO STATE 3-7 1-4 0-0 21 1-3-4 at San Jose State 1-5 0-3 0-0 0-5-5 at New Mexico 1-2 0-0 2-4 1-3-4 NEVADA 1-5 0-2 0-0 2-0-2 at Boise State 0-4-4 WYOMING 3-9 3-8 0-0 3-2-5 at Colorado State 18 1-3 0-2 0-0 3-0-3

3-5 2-4 0-0

2-0-2

1-2-3

1-1-2

1-4-5

0-3-3

1-1-2

3-3-6

0-2-2

0-2-2

10

0 0 0 1

1-2 1-2 4-4

2-3 0-1 2-2

2-5 1-3 0-0

1-5 1-4 0-0

4-7 2-4 0-0

3-5 3-4 0-0

0-5 0-4 0-0

27 5-10 4-9 0-0

2-6 1-4 0-0

5-8 2-4 0-0 0-3-3

2023-24 GAME-BY-GAME STATISTICS

MP FG 3FG FT O-D-R PF TP A TO S

MISCELLANEOUS STATS/SAN DIEGO STATE RECORD											
2023-	24 Season Games	SDSU W/L	Career Games	SDSU W/L							
Double-Figure Scoring	6	5-1	6	5-1							
15-Point Games	1	1-0	1	1-0							
Led SDSU in Scoring Led SDSU in Rebounding	1	0-1 0-0	<u>1</u>	<u>0-1</u> 1-0							
Led SDSU in Assists	2	2-0	2	2-0							
Multiple Three-Pointers	8	6-2	9	7-2							
One Turnover or Less	24	17-7	39	29-10							

Consecutive Games	Current	Lond
Consecutive Games Played	34	34
Without Fouling Out	50	50°
Scoring A Point	1	31
At Least One Three-Pointer	1	7
One Turnover or Less	3	13

### SAUNDERS CAREER STATISTICS

JAUI	IPEILS	CUITERIA 2	IVIIAIIA	_															
Year	G-GS	MinAvg.	FG-FGA	Pct.	3P-3PA	Pct.	FT-FTA	Pct.	OR	DR	Reb	Avg.	PF-D	AT	TO	BS	ST	Pts	Avg.
22-23	16-0	92-6.1	5-18	.278	2-11	.182	2-6	.333	5	12	17	1.1	3-0	8	8	1	1	14	0.9
23-24	33-21	663-20.1	75-180	.417	36-110	.327	23-24	.958	37	86	123	3.7	61-0	27	27	10	17	209	6.3
TOTAL	49-21	756-15.4	80-198	.404	38-121	.314	25-30	.833	42	98	140	2.9	64-0	35	35	11	18	223	4.6

Points

Season 6 at Air Force (2/6/24)

Rebounds

Season 9 vs. Saint Katherine (12/19/23)

Assists

Season 2 vs. Long Beach State (11/14/23)

**Field Goals** 

Season 3 at Air Force (2/6/24)

Field Goals Attempted

eason 4 vs. Saint Katherine (12/19/23)

4 vs. Long Beach State (11/14/23)

### **Three-Point Field Goals**

Season

Three-Point FG Attempted

eason 1 vs. Fresno State (1/3/24) 1 at UC San Diego (12/1/23) 1 vs. Long Beach State (11/14/23)

#### **Free Throws**

Season 1 vs. Utah State (3/15/24)

1 vs. San Jose State (2/27/24)

1 at Nevada (2/9/24) 1 vs. Utah State (2/3/24)

1 at Boise State (1/20/24)

1 vs. Fresno State (1/3/24) 1 vs. Cal State Fullerton (11/6/23)

Free Throws Attempted

Season 4 vs. Utah State (2/3/24)

Steals Season

3 vs. Long Beach State (11/14/23)

**Blocked Shots** 

Season 3 vs. UC Irvine (12/9/23)

Minutes Played

Season 16:44 vs. Colorado State (1/30/24)



# 40 • MILES HEIDE (HIGH-dee)

FORWARD • 6-10 • 224 • FRESHMAN - HS NORTH BEND, WASH. (MOUNT SI HIGH)

SDSU Record: 24-9 (.727) MW Record: 11-7 (.611)

### **Quick Hits**

- Last name pronounced HIGH-dee
- A three-star prospect by 247Sports.com who was ranked No. 218 nationally and No. 32 at power forward and No. 3 in Washington.

### As a Freshman (2023-24 Season)

- Made his college debut vs. Cal State Fullerton (11/6) w/ three points and five boards.
- Notched his first career assists (2) and set season-high with 3 steals vs. Long Beach State (11/14).
- Set a season-high four points while getting his first college block vs. Saint Mary's (11/17).
- Made his only attempt in a win over California (11/25).
- Put together his first career multi-block game against Point Loma Nazarene (11/27).
- Made multiple shots for the third time in his career at UC San Diego (12/1).
- Made his first career start and set a career-high with three blocks vs. UC Irvine (12/9).
- Grabbed a career-high nine rebounds against Saint Katherine (12/19).
- Led San Diego State with seven rebounds vs. Stanford (12/21).
- Set a career-high with five points against Fresno State (1/3).
- Matched a career-high with five points at Boise State (1/20).
- Blocked a shot in consecutive games for the first time in his career at Boise State (1/20), vs. Wyoming (1/23), and at Colorado State (1/30).
- Scored a career-high six points on 3-of-3 shooting at Air Force (2/6).
- Blocked two shots in consecutive games at Fresno State (2/24) and vs. San Jose State (2/27).

#### High School

- A 2023 graduate of Mount Si High School in Snoqualmie, Washington.
- As a senior, averaged 17.4 points (shooting 68.7 percent), 13.4 rebounds, 2.7 assists and 2.0 blocks per game according to MaxPreps and had 26 double doubles in 29 games.
- Named the 2022-23 4A KingCo Player of the Year.
- In three seasons at Mount Si (not including 2020-21 due to the COVID-19 pandemic), according
  to MaxPreps, his teams went 76-9, including 44-1 in league play & won three 4A KingCo
  championships and won the 2020 4A state championship and was the state runner-up in 2022
  and finished fourth in 2023.
- Chose San Diego State over offers from Brigham Young, Iowa, Washington State, and multiple teams in the Mountain West among others.

### **Trending**

- In career Mountain West Tournament games, he is averaging 1.5 points and 3.0 rebounds per game.
- In career games against New Mexico, he is averaging 2.0 points and 2.5 rebounds per game.
- In Mountain West games this season, he averaged 2.1 points on 76.2% shooting (16-of-21) and 1.8 rebounds per game.
- Has scored in 22 of his first 33 games as an Aztec.
- In his last 30 games is shooting 67.4 percent (29-of-43) from the field, scoring 2.1 points & grabbing 2.3 boards.
- Has shot 100% from the field in 13 of the 22 games that he has scored in.

						AE STA			_		_	_
Opponent	GS	MP	FG	3FG	FT	O-D-R	PF	TP	A	TO_	S	B
CAL STATE FULLERTON		9	1-1	0-0	1-2	3-2-5	1	3	0	2	0	0
at Brigham Young		8_	0-0	0-0	0-0	0-1-1	2	0	0		1	0
LONG BEACH STATE		11	1-4	0-1	0-1	2-0-2	1	2	2	_1_	3	0
vs. Saint Mary's		16	2-2	0-0	0-1	2-2-4	2	4	0	0	0	_1
vs. Washington		6	1-3	0-0	0-0	2-0-2	1	2	0	0	0	0
vs. California		6	1-1	0-0	0-0	0-0-0	0	2	0	0	0	0
POINT LOMA NAZARENE		9	2-2	0-0	0-0	0-1-1	2	4	0	1	0	2
at UC San Diego		13	2-3	0-1	0-0	0-1-1	0	4	1	0	0	0
at Grand Canyon		7	1-1	0-0	0-0	1-0-1	0	2	0	0	0	0
UC IRVINE	*	13	0-1	0-0	0-0	1-2-3	4	0	0	2	0	3
SAINT KATHERINE		12	2-4	0-0	0-0	5-4-9	0	4	0	0	0	0
STANFORD		17	0-2	0-0	0-0	4-3-7	_1_	0	0	0	0	_1
at Gonzaga		7	1-1	0-0	0-0	1-1-2	_1_	2	0	_1_	0	0
FRESNO STATE		13	2-3	0-1	1-1	2-2-4	2	5	0	0	0	0
UNLV		5	0-0	0-0	0-0	1-1-2	2	0	0	0	1	1
at San Jose State		4	1-1	0-0	0-0	1-0-1	1	2	0	1	0	0
at New Mexico		4	1-1	0-0	0-2	1-1-2	1	2	0	0	0	0
NEVADA		6	0-0	0-0	0-0	0-0-0	1	0	0	0	0	0
at Boise State		7	2-3	0-0	1-2	0-0-0	1	5	0	0	0	_1
WYOMING		5	0-0	0-0	0-0	0-1-1	4	0	0	0	0	1
at Colorado State		17	0-0	0-0	0-0	0-1-1	3	0	0	1	0	1
UTAH STATE		5	0-0	0-0	1-4	2-2-4	0	_1_	0	0	0	0
at Air Force		12	3-3	0-0	0-0	0-0-0	_1_	6	0	0	0	0
at Nevada		12	2-2	0-0	1-2	2-0-2	3	5	0	2	0	0
COLORADO STATE		10	0-0	0-0	0-0	1-0-1	2	0	0	1	0	0
NEW MEXICO		5	1-1	0-0	0-0	1-2-3	0	2	0	0	1	2
at Utah State		11	1-2	0-0	0-0	1-2-3	1	2	0	1	0	0
at Fresno State		12	0-2	0-0	0-0	2-3-5	1	0	0	0	0	2
SAN JOSE STATE		6	2-2	0-0	1-2	0-1-1	1	5	0	1	0	2
at UNLV		5	0-0	0-0	0-0	0-0-0	0	0	0	0	0	0
BOISE STATE		5	1-1	0-0	0-0	2-1-3	1	2	0	0	0	0
at UNLV		6	0-0	0-0	0-0	0-3-3	3	0	0	0	0	0
vs. Utah State		12	1-2	0-0	1-2	3-0-3	2	3	0	0	1	1

MISCELLANEOUS STATS/SAN DIEGO STATE RECORD											
2023-2	24 Season		Career								
Category	Games	SDSU W/L	Games	SDSU W/L							
Double-Figure Scoring	0	0-0	0	0-0							
15-Point Games	0	0-0	0	0-0							
Led SDSU in Scoring	0	0-0	0	0-0							
Led SDSU in Rebounding	2	2-0	2	2-0							
Led SDSU in Assists	0	0-0	0	0-0							
Multiple Three-Pointers	0	0-0	0	0-0							
One Turnover or Less	28	21-7	28	21-7							
Consecutive Games	Current	Long									
Consecutive Games Played	33	33*									
Without Fouling Out	33	33*									
Scoring A Point	1	7									

At Least One Three-Pointer
One Turnover or Less
\*- Denotes an active streak

### HEIDE CAREER STATISTICS

Year	G-GS	MinAvg.	FG-FGA	Pct.	3P-3PA	Pct.	FT-FTA	Pct.	OR	DR	Reb	Avg.	PF-D	ΑT	TO	BS	ST	Pts	Avg.
23-24	32-1	285-8.9	30-46	.652	0-3	.000	6-17	.353	37	37	74	2.3	43-0	3	15	17	6	66	2.1



### No. 17 San Diego State 83 Cal State Fullerton 57

Nov. 6, 2023 | San Diego, Calif. Viejas Arena | Att: 12,414

SAN DIEGO — Jaedon LeDee scored six of his career-high 27 points in the first three minutes of the second half and No. 17 San Diego State broke open a close game to beat Cal State Fullerton 83-57 in their season opener Monday night.

LeDee also pulled down 10 rebounds for SDSU, runner-up for last season's national title. Before the game, the school unveiled banners for being an NCAA finalist and for winning the Mountain West regular-season and tournament crowns. The Aztecs reached their first Final Four, beat Florida Atlantic 72-71 on Lamont Butler's buzzer-beater and then lost to UConn 76-59 in the championship game.

"It's great. I'm going to look at it every day and then go to work," coach Brian Dutcher said. "Step onto Steve Fisher Court and look at a Final Four banner. A lot of good stuff's happened here. And the crowd tonight, come on. The energy in the building was incredible. We feed off that. It's a fun place to play and a fun place to come watch a game. It was exciting."

Micah Parrish had five 3-pointers and scored 17 for SDSU, while newcomer Reese Waters added 15.

The Aztecs went on a 15-4 run after the Titans closed to 39-38 on Grayson Carper's 3 early in the second half. The spurt started when LeDee scored six straight points, including a coast-to-coast dunk and a 3-point play. Elijah Saunders had a steal and dunk, Parrish hit a 3 and Butler sank a jumper to make it 54-42.

The Aztecs say it's time to move on from last year's thrilling run through March Madness.

Dominic Brewton scored 13 for the Titans. Max Jones had 11 points and Donovan Oday added 10.

San Diego State lost five key players from last season's team, including leading scorer Matt Bradley and leading rebounder Nathan Mensah. Aztecs guard Darrion Trammell, the leading returning scorer, has been sidelined with a shoulder injury since early October.

SDSU is at former league rival BYU on Friday night, where the Aztecs are 4-30 overall but have split the last two games there.

Cal State F	<u>vlle</u>	rton FG 4-4	3FG 0-0	<u>FT</u> 1-1	R4	<u>F</u>	<u>TP</u>	<b>A</b> 0	TO 1	<u>S</u> 0	<b>B</b> 0	MP
Lee	*	0-0	0-0	2-2	3	4	2	0	0	0	0	<u>12</u> 11
<u>Square</u>	*		3-9		<u>3</u> 8	3	11	U		1		
Jones	*	4-18	1-5	0-0	8 2	<u>კ</u> 1	13	6	<u>6</u> 2	4	0	30
Brewton	*	4-15 2-5	1-3	4-6 0-0	9	2	<u> 13</u>	0	1	0	1	34
<u>Carper</u> Kabamba	_	1-3	0-0	1-3	4	3	3	1	2	0	0	23
<u>Kabamba</u> Oday		3-9	0-0	1-3 4-6	2	2	10	0	3	2	0	24 21
De Luna	_	1-1	0-2	0-0	2	<u>/_</u> 1			<u>3</u> 1	0		
		1-3				4	2	0				14
Cooper		0-3	0-1 0-3	0-0 0-0	<u>4</u> 0	0	0	<u>0</u> 1	1	0	0	15
Robinson	_	0-3		0-0	1	0	0	0	0	0	0	13
Shipp			0-0									2
Williams	_	0-0	0-0	0-0	0	0	0	0	0	0	0	2
TEAM					3				0		_	
Totals		20-61	5-24	12-18	42	22	57	9	18	7	2	200
								-		-	_	
San Dieno	Str	ıte FG	3FG	FT	R			Δ		,	R	
San Diego Parrish	Sto		3FG 5-6	FT 0-7	<u>R</u>		TP	A 3	то	<u>S</u>	<b>B</b>	MP
Parrish		6-8	5-6	0-2	6	4	<b>TP</b>	3	<b>TO</b>	<b>S</b> 4	B 0	MP 21
Parrish Le Dee	*	6-8 8-12	5-6 1-3	0-2 10-15	6 10	4	TP 17 27		10 1	4	0	MP 21 34
Parrish LeDee Saunders	*	6-8 8-12 4-8	5-6 1-3 1-4	0-2 10-15 0-0	6 10 5	1 3	TP 17 27 9	3 1 1	10 1 2 2	1 2	0	MP 21 34 18
Parrish LeDee Saunders Butler	*	6-8 8-12 4-8 3-9	5-6 1-3 1-4 0-3	0-2 10-15 0-0 2-2	6 10 5 4	4	TP 17 27 9 8	3 1 1 7	10 1	4	0 1 0 1	MP 21 34 18 28
Parrish LeDee Saunders Butler Waters	* * *	6-8 8-12 4-8 3-9 5-13	5-6 1-3 1-4 0-3 2-5	0-2 10-15 0-0 2-2 3-3	6 10 5	4 1 3 4	TP 17 27 9	3 1 1	1 2 2 2 1	4 1 2	0 1 0	MP 21 34 18 28 34
Parrish LeDee Saunders Butler Waters Byrd	* * *	6-8 8-12 4-8 3-9	5-6 1-3 1-4 0-3 2-5 0-3	0-2 10-15 0-0 2-2	6 10 5 4 3	4 1 3 4 0 2	TP 17 27 9 8	3 1 1 7 3 2	10 1 2 2 2	4 1 2 1 2	0 1 0 1 0	MP 21 34 18 28 34 19
Parrish LeDee Saunders Butler Waters Byrd Davis	* * *	6-8 8-12 4-8 3-9 5-13 0-3	5-6 1-3 1-4 0-3 2-5	0-2 10-15 0-0 2-2 3-3 1-2	6 10 5 4 3	4 1 3 4 0	TP 17 27 9 8 15 1 0	3 1 1 7 3	10 1 2 2 2 2 1 3	4 1 2 1 2 1	0 1 0 1	MP 21 34 18 28 34 19
Parrish LeDee Saunders Butler Waters Byrd	* * *	6-8 8-12 4-8 3-9 5-13 0-3 0-4	5-6 1-3 1-4 0-3 2-5 0-3 0-4 0-2	0-2 10-15 0-0 2-2 3-3 1-2 0-0	6 10 5 4 3 3	4 1 3 4 0 2 3	TP 17 27 9 8 15 1	3 1 1 7 3 2 0	10 2 2 2 2 1 3	4 1 2 1 2 1 0	0 1 0 1 0	MP 21 34 18 28 34 19 14
Parrish LeDee Saunders Butler Waters Byrd Davis Pal	* * *	6-8 8-12 4-8 3-9 5-13 0-3 0-4 1-3	5-6 1-3 1-4 0-3 2-5 0-3 0-4	0-2 10-15 0-0 2-2 3-3 1-2 0-0	6 10 5 4 3 3 0	4 1 3 4 0 2 3	TP 17 27 9 8 15 1 0 3	3 1 7 3 2 0	10 2 2 2 2 1 3 1	4 1 2 1 2 1 0	0 1 0 1 0 1 0 2	MP 21 34 18 28 34 19 14 12
Parrish LeDee Saunders Butler Waters Byrd Davis Pal Heide	* * *	6-8 8-12 4-8 3-9 5-13 0-3 0-4 1-3 1-1	5-6 1-3 1-4 0-3 2-5 0-3 0-4 0-2 0-0	0-2 10-15 0-0 2-2 3-3 1-2 0-0 1-1 1-2	6 10 5 4 3 3 0 1	4 1 3 4 0 2 3 1	TP 17 27 9 8 15 1 0 3	3 1 7 3 2 0 1	TO 1 2 2 2 1 3 3 1 0 2 2	4 1 2 1 2 1 0 0	0 1 0 1 0 1 0 2	MP 21 34 18 28 34 19 14 12 9
Parrish LeDee Saunders Butler Waters Byrd Davis Pal Heide Johnson Jr. Schwarz	* * *	6-8 8-12 4-8 3-9 5-13 0-3 0-4 1-3 1-1 0-0	5-6 1-3 1-4 0-3 2-5 0-3 0-4 0-2 0-0	0-2 10-15 0-0 2-2 3-3 1-2 0-0 1-1 1-2 0-1	6 10 5 4 3 3 0 1 5	4 1 3 4 0 2 3 1 1	TP 17 27 9 8 15 1 0 3 0	3 1 7 3 2 0 1	TO 1 2 2 2 1 3 3 1 0 2 2 0	4 1 2 1 2 1 0 0	0 1 0 1 0 1 0 2 0	MP 21 34 18 28 34 19 14 12 9 7
Parrish LeDee Saunders Butler Waters Byrd Davis Pal Heide Johnson Jr.	* * *	6-8 8-12 4-8 3-9 5-13 0-3 0-4 1-3 1-1 0-0	5-6 1-3 1-4 0-3 2-5 0-3 0-4 0-2 0-0 0-0	0-2 10-15 0-0 2-2 3-3 1-2 0-0 1-1 1-2 0-1	6 10 5 4 3 3 0 1 5 2	4 1 3 4 0 2 3 1 1 2	TP 17 27 9 8 15 1 0 3 3 0 0 0	3 1 7 3 2 0 1 0	TO 1 2 2 2 1 3 3 1 0 0 2 0 0 0	4 1 2 1 2 1 0 0 0	0 1 0 1 0 1 0 2 0 0	MP 21 34 18 28 34 19 14 12 9

Halftime: San Diego State 37, cal State Fullerton 35. FG%: San Diego State 45.1, cal State Fullerton 32.8. 3FG%: San Diego State 29.0, cal State Fullerton 20.8. FT%: Cal State Fullerton 66.7, San Diego State 64.2. Officials: Bill Vinovich, Frank Harvey III, Janetta Graham. Technicals: Cooper, Cal State Fullerton.



### GAME 2

### Brigham Young 74 No. 17 San Diego State 65

Nov. 10, 2023 | Provo, Utah Marriott Center | Att.: 15,689

PROVO, Utah — Dallin Hall scored 16 of his 18 points in the second half to lead BYU to a 74-65 victory over No. 17 San Diego State on Friday night.

Jaxson Robinson, Richie Saunders and Fousseyni Traore each finished with 12 points for the Cougars and Traore grabbed a teamhigh eight rebounds as BYU earned just its fifth victory over an AP Top 25 opponent in coach Mark Pope's tenure.

Hall and Trevin Knell combined for three 3-pointers to fuel a 9-0 run that gave BYU a 57-50 lead with 5:30 left.

Micah Parrish cut the deficit to two on back-to-back baskets, but the Aztecs were unable to draw closer. Hall made a pair of free throws and followed with a pair of baskets to help boost BYU's lead to 66-57 with 2:34 remaining.

Hall, who is working his way back from a knee injury, played for 25 minutes.

Jaedon LeDee led San Diego State with 21 points and seven rebounds and Reese Waters chipped in 15 points.

Keeping BYU off the glass proved to be a chore for the Aztecs. The Cougars outrebounded San Diego State 42-32.

The Cougars missed 13 of their first 17 shots as they struggled to create a consistent rhythm against a stifling Aztec defense.

Once Robinson got going, however, San Diego State struggled to cool off the Cougars.

BYU took its first lead midway through the half, going up 17-15 on Robinson's 3-pointer that capped a 7-0 run. Robinson then made back-to-back baskets to fuel a 10-0 run that put the Cougars up 29-20.

The Aztecs went 5 1/2 minutes without making a basket late in the first half. They missed seven straight shots and committed four turnovers in that stretch.

BYU outscored San Diego 42-9 in bench points. Hall, Robinson, and Saunders — three of the Cougars' top four scorers — did not start. Hall and Robinson combined for six of BYU's 10 3-pointers.

The Aztecs were thin on bench depth because of injuries to rotation players Miles Byrd and Demarshay Johnson, Jr.

San Diego State: Prolonged scoring droughts and a lack of depth put the Aztecs in a tough position. San Diego State has some work to do to reach a similar level it enjoyed a season ago when it reached the national championship game.

San Diego State: Hosts Long Beach State on Tuesday.

San Diego Stat	e FG	3FG	FT	R	F	TP	Α	TO	S	В	MP
Parrish *	2-4	1-3	0-1	6	5	5	1	4	1	0	27
LeDee *	9-16	0-3	3-5	7	1	21	1	3	1	1	32
Saunders *	3-7	0-2	0-0	4	4	6	2	- 1	4	0	25
Butler *	3-11	2-4	1-2	0	1	9	3	- 1	0	0	32
Waters *	5-11	1-3	4-4	4	3	15	2	2	2	2	36
Heide	0-0	0-0	0-0	1	2	0	0	1	1	0	8
Pal	1-3	0-1	0-1	2	2	2	- 1	0	1	0	15
Trammell	3-6	1-2	0-0	- 1	0	7	0	- 1	- 1	0	22
Davis	0-0	0-0	0-0	0	0	0	0	0	0	0	4
TEAM				7				0			
Totals	26-58	5-18	8-13	32	18	65	10	13	11	3	200
Brigham Youn		3FG	FT	R	F	TP	Α	TO	S	В	MP
Waterman *	0-3	0-1	0-0	5	5	0	1	1	0	0	18
Traore *	5-9	0-0	2-2	8	1	12	4	2	0	1	30
Stewart *	1-4	1-3	0-0	2	2	3	0	3	0	0	15
Johnson *	4-11	2-5	0-2	7	2	10	2	2	0	0	33
Knell *	2-7	1-4	2-3	4	2	7	- 1	0	2	0	30
Hall	6-13	4-8	2-3	2	2	18	3	4	1	0	25
Khalifa	0-0	0-0	0-0	0	2	0	0	0	0	0	5
Robinson	5-10	2-5	0-0	4	1	12	- 1	- 1	1	- 1	21
Saunders	3-4	0-1	6-6	3	1	12	- 1	0	1	0	22
Atiki	0-0	0-0	0-0	0	1	0	0	1	1	0	5
				7				0			
TEAM								U			

Halftime: Brigham Young 33, San Diego State 28. FG%: San Diego State 44.8, Brigham Young 42.6. 3FG%: Brigham Young 37.0, San Diego State 27.8. FT%: Brigham Young 75.0, San Diego State 61.5. Officials: Kipp Kissinger, Keith Kimble, Brooks Wells. Technicals: None.



# GAME 3 San Diego State 88 Long Beach State 76

Nov. 14, 2023 | San Diego, Calif. Vieigs Arena | Att.: 12.414

SAN DIEGO — Senior forward Jaedon LeDee matched his career-high with 27 points to lead the San Diego State Aztecs in an 88-76 win over Long Beach State on Tuesday evening at Steve Fisher Court at Viejas Arena.

LeDee also contributed 11 rebounds and three steals for the Aztecs who improve to 2-1 on the year. Reese Waters scored 15 points for the third time in as many games while shooting 5-of-10, including 3-of-6 from beyond the arc. Lamont Butler had 14 points and shot 5-for-10 (2-of- 6 from 3-point range) and 2-of 3-from the free throw line. Micah Parrish added 13 points also on 5-of-10 from the floor and Elijah Saunders set a career-best with 11 points and pulled down six rebounds. Each of the aforementioned five players started the game and the contest marked the first time all five SDSU starters reached double digits in the scoring column since Feb. 16, 2020, when the Aztecs won 72-55 at Boise State.

SDSU won its 36th straight game against a current Big West school. In addition, SDSU defeated Long Beach State for the 16th time in the last 17 meeting between these programs, regardless of location, and for the eighth straight time.

San Diego State got the first bucket of the contest, a LeDee layup just 16 second in, and never trailed in the game for the second time in three games this season. SDSU used a 10-0 run over 2:08 of the first half to turn a 15-12 lead into a 25-12 advantage with 10:36 to play before intermission and took a 47-39 lead into the break.

The Beach (1-2) which were led in scoring by Marcus Tsohonis, who finished with 17 points, cut the lead to three twice early in the second half. But the Aztecs put together a 12-2 run midway through the half to go up 78-63 and never looked back in the 12 point victory.

San Diego State returns to action on Friday, when it plays Saint Mary's College in it's opening game at the Continental Tire Main Event in Las Vegas.

L. Traore	*	3-6	0-0	0-0	4	5	6	0	1_	0	0	21
A. Traore	*	4-4	0-0	6-9	6	4	14	8	3	1	2	30
Tsohonis	*	7-17	3-7	0-0	5	4	17	0	3	1	0	33
Silva	*	0-1	0-0	2-3	- 1	1	2	2	- 1	2	0	20
Jones	*	3-6	2-5	2-3	- 1	5	10	0	2	2	2	16
Stroud		1-1	1-1	0-0	2	3	2	0	3	1	0	21
Thompson		3-7	0-3	0-0	0	1	6	0	3	3	0	24
George		5-10	0-0	5-5	3	1	15	0	1_	1	0	29
Lewis		1-1	1-1	0-0	0	1	3	0	- 1	1	0	7
TEAM					2				0			
Totals		27-54	7-17	15-20	24	25	76	10	18	12	4	200
San Diego	Sta	te FG	3FG	FT	R	F	TP	Α	TO	S	В	MP
<u>San Diego</u> Parrish	Sta *	5-10	3FG 1-4	FT 2-4	<b>R</b> 5	<u>F</u>	<b>TP</b> 13	<b>A</b> 2	<b>TO</b>	<b>S</b> 2	<b>B</b> 2	MP 36
	Sta *											
Parrish	*	5-10	1-4	2-4	5	i	13	2	0	2	2	36
Parrish LeDee	*	5-10 8-12	1-4 1-1	2-4 10-10	5 11	1	13 27	2	0	2	2	36 34
Parrish LeDee Saunders	*	5-10 8-12 2-7	1-4 1-1 1-4	2-4 10-10 6-6	5 11 6	3	13 27 11	2 2 0	0 4 1	2	2	36 34 25
Parrish LeDee Saunders Butler	* * *	5-10 8-12 2-7 5-10	1-4 1-1 1-4 2-6	2-4 10-10 6-6 2-3	5 11 6 2	3 3 2	13 27 11 14	2 2 0	0 4 1	2 3 0	2 0 0	36 34 25 34
Parrish LeDee Saunders Butler Waters	* * *	5-10 8-12 2-7 5-10 5-10	1-4 1-1 1-4 2-6 3-6	2-4 10-10 6-6 2-3 2-2	5 11 6 2 2	1 3 3 2 4	13 27 11 14 15	2 2 0 4	0 4 1 3	2 3 0 1	2 0 0 1	36 34 25 34 22
Parrish LeDee Saunders Butler Waters Trammell	* * *	5-10 8-12 2-7 5-10 5-10 1-3	1-4 1-1 1-4 2-6 3-6 1-2	2-4 10-10 6-6 2-3 2-2 1-4	5 11 6 2 2	1 3 3 2 4 2	13 27 11 14 15 4	2 2 0 4 1 6	0 4 1 3	2 3 0 1 0 2	2 0 0 1 0	36 34 25 34 22 22
Parrish LeDee Saunders Butler Waters Trammell Pal	* * *	5-10 8-12 2-7 5-10 5-10 1-3 1-1	1-4 1-1 1-4 2-6 3-6 1-2 0-0	2-4 10-10 6-6 2-3 2-2 1-4 0-0	5 11 6 2 2 2 2	1 3 3 2 4 2 3	13 27 11 14 15 4	2 2 0 4 1 6 3	0 4 1 3	2 3 0 1 0 2	2 0 0 1 0 0	36 34 25 34 22 24 10
Parrish LeDee Saunders Butler Waters Trammell Pal Heide	* * *	5-10 8-12 2-7 5-10 5-10 1-3 1-1	1-4 1-1 1-4 2-6 3-6 1-2 0-0	2-4 10-10 6-6 2-3 2-2 1-4 0-0 0-1	5 11 6 2 2 2 2 2 2	3 3 2 4 2 3	13 27 11 14 15 4 2	2 2 0 4 1 6 3	0 4 1 3	2 3 0 1 0 2 0 3	2 0 0 1 0 0	36 34 25 34 22 24 10

FT R

F TP

A TO S

Long Beach State FG 3FG

Halftime: San Diego State 47, Long Beach State 35. FG%: Long Beach State 50.0, San Diego State 48.3. 3FG%: Long Beach State 41.2, San Diego State 37.5. FT%: San Diego State 76.7, Long Beach State 75.0. Officials: Eric Curry, Robert Lehigh, De Selle Dean. Technicals: None.



### San Diego State 79 Saint Mary's 54

Nov. 17, 2023 | Las Vegas, Nev. T-Mobile Arena | Att.: 2.307

LAS VEGAS — Jaedon LeDee scored 25 points as San Diego State beat Saint Mary's 79-54 in the Main Event at T-Mobile Arena on Friday night.

LeDee added eight rebounds for the Aztecs (3-1). Reese Waters shot 7 for 9, including 3 for 4 from beyond the arc to add 19 points. Micah Parrish shot 2 for 7 (1 for 3 from 3-point range) and 6 of 7 from the free throw line to finish with 11 points.

Mitchell Saxen led the Gaels (2-2) in scoring, finishing with 16 points, eight rebounds and two blocks. Joshua Jefferson added 12 points and four assists. Aidan Mahaney also had eight points.



### GAME 5

### San Diego State 100 Washington 97 (OT)

Nov. 19, 2023 | Las Vegas, Nev. T-Mobile Arena | Att.: 2,064

LAS VEGAS — Jaedon LeDee scored a career-high 34 points - 10 after regulation - and grabbed 17 rebounds to help San Diego State beat Washington 100-97 in overtime Sunday night and win the Continental Tire Main Event championship.

Elijah Saunders made 3 of 3 from 3-point range and scored 16 points for San Diego State (4-1). Micah Parrish added 15 points and Reese Waters 13

Keion Brooks Jr. scored eight of his 22 points in overtime, Sahvir Wheeler finished with 19 points and six assists, and Moses Wood added 18 points for Washington (3-2). Paul Mulcahy had 11 points and tied his career-high with 13 of the Huskies' 27 assists - their most since recording 30 against California on February 10, 2011.

LeDee made two free throws with 1:17 to play and hit layup with 36 seconds left gave the Aztecs the lead for good at 98-97. Waters made two free throws to cap the scoring with 9 seconds left and Moses Wood missed a potential tying 3-point shot as time expired.

Wheeler made a layup with 50 seconds left in regulation, Mulcahy also made a layup and Wheeler followed with a third that trimmed Washington's deficit to 85-84 with 7 seconds left. After a tie-up on the inbounds, Washington gained possession, threw the ball in to Mulcahy, who drove into the lane and drew a foul on a fadeaway with 1.0 seconds left. The grad transfer from Rutgers missed the first of two free throws but made the second to force overtime.

San Diego State plays California at the SoCal Showcase on Saturday and Washington is off until the Huskies play host to UC San Diego on Nov. 28.



# GAME 6 San Diego State 76 California 67 (OT)

Nov. 25, 2023 | San Juan Capistano, Calif. The Pavilion | Att.: 2.293

SAN JUAN CAPISTRANO, Calif. — Jaedon Ledee knocked down a pair of jumpers and Reese Waters was 4-for-4 from the line in overtime and San Diego State hit 9-of-10 free-throw attempts in overtime as the Aztecs beat California 76-67 in the SoCal Showcase Saturday in San Juan Capistrano.

San Diego State is now 8-6 all-time against the Golden Bears and 3-0 in games played on a neutral court this season. The Aztecs (5-1) entered the game after winning the 2023 Continental Main Event tournament while Cal (2-5) lost both of its games at the SoCal Classic tournament.

Ledee hit two free throws with 6:15 left to take a 63-54 lead but did not score again in regulation. Rodney Brown Jr. hit back-to-back 3-pointers and Fardaws Aimaq hit 3 of 4 from the line to tie the game with 1:42 left and force overtime.

Waters hit 6 of 11 from the field, including 2 of 3 from long range, and was 10-for-10 from the line to lead the Aztecs with 24 points. Ledee added 19 points, going 7 of 10 from the line. The Aztecs collectively were 31 of 37 from the line (83.8%).

Jaylon Tyson hit 9 of 21 from the field, including 2 of 10 from distance, to lead the Golden Bears with 23 points before fouling out of the game. Aimaq had a double-double, scoring 14 points and grabbing 18 rebounds.

San Diego State plays host to Point Loma Nazarene Monday. Cal will look to snap a four-game losing streak when it plays host to Santa Clara December 2.

Saint Mary	,/e	FG	3FG	FT	R	F	TP	Α	TO	s	В	MP
Jefferson	*	5-11	0-4	2-2	5	3	12	4	3	1	1	23
Saxen	*	7-13	0-0	2-5	8	3	16	Ö	0	i	2	30
Marciulionis	*	0-5	0-3	0-0	2	1	0	0	1	0	0	17
Mahanev	*	3-12	2-5	0-1	1	3	8	1	0	0	0	37
Ducas	*	2-7	2-5	1-2	4	2	7	1	0	0	0	26
Wessels		0-1	0-0	0-0	0	2	0	0	1	0	0	8
Forbes		0-1	0-0	0-2	3	1	0	0	1	0	0	10
Barrett		2-4	1-2	0-0	4	1	5	0	0	0	0	21
Howell		0-4	0-3	1-2	0	1	1	2	1	0	0	14
Ross		1-1	0-0	0-0	2	0	2	1	1	1	0	9
Bennett		0-1	0-1	0-0	0	0	0	1	0	0	0	3
Hawke		1-1	1-1	0-0	0	0	3	0	0	0	0	1
TEAM					4				2			
Totals		21-61	6-24	6-14	33	17	54	10	10	3	3	200
San Diego	Sto	ate FG	3FG	FT	R	F	TP	A	TO	s	В	MP
San Diego Parrish	Sto	ate FG 2-7	<b>3FG</b>	<b>FT</b> 6-7	<b>R</b>	<b>F</b>	<b>TP</b>	<b>A</b>	<b>TO</b>	<b>S</b>	<b>B</b>	<b>MP</b> 31
Parrish	*	2-7	1-3	6-7	5	1	11	4	1	1	1	31
Parrish LeDee	*	2-7 10-17	1-3 1-2	6-7 4-5	5 8	1 2	11 25	4 2	1	1 2	1	31 36
Parrish LeDee Saunders	*	2-7 10-17 2-3	1-3 1-2 0-1	6-7 4-5 0-0	5 8 5 3 4	2	11 25 4	4 2 0	1 2	2	0	31 36 24
Parrish LeDee Saunders Butler Waters Trammell	* *	2-7 10-17 2-3 3-8 7-9 1-4	1-3 1-2 0-1 0-0	6-7 4-5 0-0 2-5	5 8 5 3 4 2	1 2 3 2 1	11 25 4 8 4 4	4 2 0 3	1 2 1 0 0	1 2 0 0 0	1 0 4 0	31 36 24 23 32 19
Parrish LeDee Saunders Butler Waters	* *	2-7 10-17 2-3 3-8 7-9	1-3 1-2 0-1 0-0 3-4	6-7 4-5 0-0 2-5 2-2	5 8 5 3 4	1 2 3 2	11 25 4 8 4	4 2 0 3 4	1 1 2 1 0	1 2 0 0	1 0 4 0	31 36 24 23 32
Parrish LeDee Saunders Butler Waters Trammell	* *	2-7 10-17 2-3 3-8 7-9 1-4 2-2 1-3	1-3 1-2 0-1 0-0 3-4 1-2 0-0	6-7 4-5 0-0 2-5 2-2 1-3 0-1 0-0	5 8 5 3 4 2 4 2	1 2 3 2 1 1 2 0	11 25 4 8 4 4 4 4	4 2 0 3 4 4 0	1 2 1 0 0 0	1 2 0 0 0 0 0	0 4 0 0 0	31 36 24 23 32 19 16 4
Parrish LeDee Saunders Butler Waters Trammell Heide	* *	2-7 10-17 2-3 3-8 7-9 1-4 2-2 1-3 1-3	1-3 1-2 0-1 0-0 3-4 1-2 0-0	6-7 4-5 0-0 2-5 2-2 1-3 0-1	5 8 5 3 4 2 4 2 2	1 2 3 2 1 1 2 0 2	11 25 4 8 4 4 4 2	4 2 0 3 4 4 0 0	1 2 1 0 0 0	1 2 0 0 0 0 0 0	1 0 4 0 0 0 1	31 36 24 23 32 19 16 4
Parrish LeDee Saunders Butler Waters Trammell Heide Pal	* *	2-7 10-17 2-3 3-8 7-9 1-4 2-2 1-3	1-3 1-2 0-1 0-0 3-4 1-2 0-0	6-7 4-5 0-0 2-5 2-2 1-3 0-1 0-0	5 8 5 3 4 2 4 2	1 2 3 2 1 1 2 0	11 25 4 8 4 4 4 4	4 2 0 3 4 4 0	1 2 1 0 0 0	1 2 0 0 0 0 0	0 4 0 0 0	31 36 24 23 32 19 16 4 11
Parrish LeDee Saunders Butler Waters Trammell Heide Pal Byrd	* *	2-7 10-17 2-3 3-8 7-9 1-4 2-2 1-3 1-3 0-0	1-3 1-2 0-1 0-0 3-4 1-2 0-0 0-0	6-7 4-5 0-0 2-5 2-2 1-3 0-1 0-0 0-0	5 8 5 3 4 2 4 2 2 2 0	1 2 3 2 1 1 2 0 2 0	11 25 4 8 4 4 4 2 2 0	4 2 0 3 4 4 0 0 0 0	1 2 1 0 0 0 0 0	1 2 0 0 0 0 0 0 0	1 0 4 0 0 0 1 0	31 36 24 23 32 19 16 4 11
Parrish LeDee Saunders Butler Waters Trammell Heide Pal Byrd Alger	* *	2-7 10-17 2-3 3-8 7-9 1-4 2-2 1-3 1-3 0-0	1-3 1-2 0-1 0-0 3-4 1-2 0-0 0-0 0-2	6-7 4-5 0-0 2-5 2-2 1-3 0-1 0-0 0-0	5 8 5 3 4 2 4 2 2 0 0	1 2 3 2 1 1 2 0 2	11 25 4 8 4 4 4 2 2	4 2 0 3 4 4 0 0 0	1 2 1 0 0 0 0 0	1 2 0 0 0 0 0 0	1 0 4 0 0 0 1 0	31 36 24 23 32 19 16 4 11
Parrish LeDee Saunders Butler Waters Trammell Heide Pal Byrd Alger Lawin	* *	2-7 10-17 2-3 3-8 7-9 1-4 2-2 1-3 1-3 0-0	1-3 1-2 0-1 0-0 3-4 1-2 0-0 0-0 0-2 0-0	6-7 4-5 0-0 2-5 2-2 1-3 0-1 0-0 0-0	5 8 5 3 4 2 4 2 2 2 0	1 2 3 2 1 1 2 0 2 0	11 25 4 8 4 4 4 2 2 0	4 2 0 3 4 4 0 0 0 0	1 2 1 0 0 0 0 0	1 2 0 0 0 0 0 0 0	1 0 4 0 0 0 1 0	31 36 24 23 32 19 16 4 11

Halftime: San Diego State 34, Saint Mary's 33. FG%: San Diego State 51.8, Saint Mary's 34.4. 3FG%: San Diego State 42.9, Saint Mary's 25.0. FT%: San Diego State 65.2, Saint Mary's 42.9. Officials: Tony Padilla, Ray Natili, Michael Irving. Technicals: Heide, San Diego State; Waters, San Dieno State.

Washington	n	FG	3FG	FT	R	F	TP	A	TO	S	В	MP
Brooks Jr.	*	9-15	1-4	3-3	6	2	22	3	4	0	0	41
Wood	*	7-15	4-11	0-0	4	4	18	- 1	2	0	0	36
Kepnana	*	4-6	0-0	2-2	8	5	10	0	1	0	0	23
Wheeler	*	8-13	2-5	1-1	2	3	19	6	4	4	0	42
Mulcahy	*	3-9	0-0	5-8	4	3	- 11	13	- 1	3	1	39
Johnson		3-8	0-3	3-3	- 1	2	9	4	0	0	- 1	19
Meah		2-2	0-0	4-4	4	5	8	0	1	0	0	14
Holland		0-0	0-0	0-0	0	1	0	0	0	0	0	4
<b>Breidenbach</b>	1	0-0	0-0	0-0	2	2	0	0	0	0	0	7
TEAM					4				0			
Totals		36-68	7-23	18-21	35	27	97	27	13	7	2	225
C D:	۲.	FC	250		ь		TD		τ0		ь	MD
San Diego	Sto		3FG	FT	R	F	TP	A	TO	S	<b>B</b>	<u>MP</u>
Parrish	*	4-7	2-4	5-5	1	3	15	3	2	2	0	37
Parrish LeDee	*	4-7 10-20	2-4 0-1	5-5 14-18	1 17	3	15 34	3	2	2	0	37 41
Parrish LeDee Saunders	*	4-7 10-20 4-8	2-4 0-1 3-3	5-5 14-18 5-6	1 17 8	3 3 2	15 34 16	3 3 1	2	1	0	37 41 35
Parrish LeDee Saunders Butler	* * *	4-7 10-20 4-8 3-7	2-4 0-1 3-3 1-3	5-5 14-18 5-6 0-3	1 17 8 3	3 3 2 3	15 34 16 7	3 3 1 4	2 2 1	2 1 1 5	0 1 1	37 41 35 32
Parrish LeDee Saunders Butler Waters	*	4-7 10-20 4-8 3-7 3-11	2-4 0-1 3-3 1-3 1-5	5-5 14-18 5-6 0-3 6-6	1 17 8 3 0	3 3 2 3 3	15 34 16 7 13	3 3 1 4 2	2 2 1 1 0	2 1 1 5 0	0 1 1 1	37 41 35 32 37
Parrish LeDee Saunders Butler Waters Pal	* * *	4-7 10-20 4-8 3-7 3-11 2-5	2-4 0-1 3-3 1-3 1-5 0-0	5-5 14-18 5-6 0-3 6-6 1-2	1 17 8 3 0	3 3 2 3 3	15 34 16 7 13 5	3 3 1 4 2 1	2 2 1 1 0	2 1 1 5 0	0 1 1 1 1 0	37 41 35 32 37 8
Parrish LeDee Saunders Butler Waters	* * *	4-7 10-20 4-8 3-7 3-11	2-4 0-1 3-3 1-3 1-5	5-5 14-18 5-6 0-3 6-6	1 17 8 3 0	3 3 2 3 3	15 34 16 7 13	3 3 1 4 2	2 2 1 1 0	2 1 1 5 0	0 1 1 1	37 41 35 32 37
Parrish LeDee Saunders Butler Waters Pal	* * *	4-7 10-20 4-8 3-7 3-11 2-5	2-4 0-1 3-3 1-3 1-5 0-0	5-5 14-18 5-6 0-3 6-6 1-2	1 17 8 3 0	3 3 2 3 3	15 34 16 7 13 5	3 3 1 4 2 1	2 2 1 1 0	2 1 1 5 0	0 1 1 1 1 0	37 41 35 32 37 8
Parrish LeDee Saunders Butler Waters Pal Trammell	* * *	4-7 10-20 4-8 3-7 3-11 2-5 1-5	2-4 0-1 3-3 1-3 1-5 0-0 1-4	5-5 14-18 5-6 0-3 6-6 1-2 0-0	1 17 8 3 0 1 3	3 3 2 3 3 1	15 34 16 7 13 5	3 3 1 4 2 1 4	2 2 1 1 0 0	2 1 1 5 0 0	0 1 1 1 1 0	37 41 35 32 37 8 20
Parrish LeDee Saunders Butler Waters Pal Trammell Byrd	* * *	4-7 10-20 4-8 3-7 3-11 2-5 1-5 2-3	2-4 0-1 3-3 1-3 1-5 0-0 1-4 1-2	5-5 14-18 5-6 0-3 6-6 1-2 0-0 0-1	1 17 8 3 0 1 3 2	3 3 2 3 3 1 1 2	15 34 16 7 13 5 3	3 3 1 4 2 1 4	2 2 1 1 0 0 0	2 1 1 5 0 0 0	0 1 1 1 1 0 0	37 41 35 32 37 8 20 9

Halftime: San Diego State 43, Washington 40. FG%: Washington 52.9, San Diego State 43.5.
3FG%: San Diego State 40.9, Washington 30.4. FT%: Washington 85.7, San Diego State 75.6.
Officials: Tony Padilla, Ray Natili, Michael Irving. Technicals: None.

	FG	3FG	FT	R	F	TP	Α	TO	S	В	MP
*	0-2	0-2	0-0	6	1	0	0	0	0	0	17
*	4-12	2-7	1-2	8	3	-11	0	4	1	0	34
*	4-11	1-1	5-9	18	3	14	1	- 1	0	-1	39
*	2-14	1-9	3-3	6	2	8	5	2	1	0	42
*	9-21	2-10	3-4	5	5	23	1	4	0	0	41
	3-4	3-3	0-0	3	2	9	0	1	1	0	25
	1-4	0-2	0-0	3	4	2	0	0	0	0	11
	0-0	0-0	0-0	0	- 1	0	0	0	0	0	1
	0-0	0-0	0-0	0	2	0	0	0	0	0	6
	0-4	0-4	0-0	2	2	0	0	0	0	0	9
				1				2			
	23-72	9-38	12-18	52	26	67	7	14	3	1	225
Sto	ite FG	3FG	FT	R	F	TP	Α	TO	S	В	MP
*	3-9	1-1	1-3	3	3	8	1	0	2	0	34
*	6-13	0-2	7-10	7	3	19	2	0	1	1	42
*	2-6	1-3	2-2	5	4	7	2	0	0	0	30
*	0-5	0-1	1-2	4	3	- 1	1	0	1	0	18
*	6-11	2-3	10-10	7	0	24	0	1	2	0	40
	2-7	1-5	4-4	3	0	9	1	1	2	0	31
	0-4	0-4	4-4	3	1	4	0	1	0	0	13
	* * * * * * * * * * * * * * * * * * *	* 0.2 * 4.12 * 4.11 * 9.21 3.4 1.4 0.0 0.0 0.4 23-72 State FG * 3.9 * 6.13 * 2.6 * 0.5 * 6.11 2.7	* 0.2 0.2 * 4.12 2.7 * 4.11 1.9 * 9.21 2.10 * 9.21 2.10 0.0 0.0 0.0 0.0 0.4 0.4  23-72 9-38  State FG 3FG * 3.9 1.1 * 6.13 0.5 * 6.5 0.1 * 6.5 0.1 * 6.11 2.3 2.7 1.5	* 0.2 0.2 0.0 * 4.12 2.7 1.2 * 4.11 1.1 5.9 * 2.14 1.9 3.3 * 9.21 2.10 3.4 3.4 3.3 0.0 1.4 0.2 0.0 0.0 0.0 0.0 0.0 0.0 0.0 0.0 0.0 0.0	* 0.2 0.2 0.0 6 * 4.12 2.7 1.2 8 * 4.11 1.1 5.9 1 * 2.14 1.9 3.3 6 * 9.21 2.10 3.4 5 3.4 3.3 0.0 3 1.4 0.2 0.0 0.0 0.0 0.0 0.0 0.0 0.0 0.0 0.0 0.0	* 0.2 0.2 0.0 6 1 * 4.12 2.7 1.2 8 3 * 4.11 1.1 5.9 18 3 * 2.14 1.9 3.3 6 2 * 9.21 2.10 3.4 5 5 3.4 3.3 0.0 3 2 1.4 0.2 0.0 3 4 0.0 0.0 0.0 0.0 1 0.0 0.0 0.0 0.2 2 0.4 0.4 0.0 2 2 2	* 0.2 0.2 0.0 6 1 0  * 4.12 2.7 1.2 8 3 11  * 4.11 1.1 5.9 18 3 14  * 2.14 1.9 3.3 6 2 8  * 9.21 2.10 3.4 5 5 23  3.4 3.3 0.0 3 2 9  1.4 0.2 0.0 3 4 2  0.0 0.0 0.0 0.0 1 0  0.0 0.0 0.0 0.2 0  0.4 0.4 0.0 2 2 0  0.4 0.4 0.0 2 2 0  23.72 9.38 12.18 52 26 67  State FG 3FG FT R F TP  * 3.9 1.1 1.3 3 3 8  * 6.13 0.2 7.10 7 3 19  * 2.6 1.3 2.2 5 4 7  * 0.5 0.1 1.2 4 3 1  * 6.11 2.3 10.10 7 0 24  2.7 1.5 44 3 0 9	* 0.2 0.2 0.0 6 1 0 0  * 4.12 2.7 1.2 8 3 11 0  * 4.11 1.1 5.9 18 3 14 1  * 2.14 1.9 3.3 6 2 8 5  * 9.21 2.10 3.4 5 5 23 1  3.4 3.3 0.0 3 2 9 0  1.4 0.2 0.0 3 4 2 0  0.0 0.0 0.0 0.0 1 0 0  0.0 0.0 0.0 0.0 1 0 0  0.0 0.0 0.0 0.0 2 0 0  0.4 0.4 0.0 2 2 0 0  23.72 9.38 12.18 52 26 67 7   State FG 3FG FT R F TP A  * 3.9 1.1 1.3 3 3 8 1  * 6.13 0.2 7.10 7 3 19 2  * 6.6 1.3 2.2 5 4 7 2  * 0.5 0.1 1.2 4 3 1 1  * 6.11 2.3 10.10 7 0 24 0  2.7 1.5 44 3 0 9 1	** 0-2 0-2 0-0 6 1 0 0 0  ** 4-12 2-7 1-2 8 3 11 0 4  ** 4-11 1-1 5-9 18 3 11 0 4  ** 2-14 1-9 3-3 6 2 8 5 2  ** 9-21 2-10 3-4 5 5 23 1 4  3-4 3-3 3 0-0 3 2 9 0 1  1-4 0-2 0-0 3 4 2 0 0 0  0-0 0-0 0-0 0 1 0 0 0 0  0-0 0-0 0-0 0 1 0 0 0  0-0 0-0 0-0 0 2 0 0 0  0-4 0-4 0-4 0-0 2 2 0 0 0  23-72 9-38 12-18 52 26 67 7 14  Stute FG 3FG FT R F TP A 10  ** 3-9 1-1 1-3 3 3 3 8 1 0  ** 6-13 0-2 7-10 7 3 19 2 0  ** 6-13 0-2 7-10 7 3 19 2 0  ** 2-6 1-3 2-2 5 4 7 2 0  ** 0-5 0-1 1-2 4 3 1 1 0  ** 6-11 2-3 10-10 7 0 24 0 1	* 0.2 0.2 0.0 6 1 0 0 0 0  * 412 2.7 1.2 8 3 11 0 4 1  * 411 1.1 5.9 18 3 11 1 0 4 1  * 2.14 1.9 3.3 6 2 8 5 2 1  * 9.21 2.10 3.4 5 5 23 1 4 0  3.4 3.3 0.0 3 2 9 0 1 1  1.4 0.2 0.0 3 4 2 0 0 0  0.0 0.0 0.0 0.0 1 0 0 0 0  0.0 0.0 0.0 0.0 1 0 0 0 0  0.0 0.0 0.0 0.0 2 0 0 0  0.4 0.4 0.0 2 2 0 0 0 0  23.72 9.38 12.18 52 26 6 67 7 14 3  State FG 3FG FT R F TP A TO S  * 3.9 1.1 1.3 3 3 8 1 0 2  * 6.13 0.2 7.10 7 3 19 2 0 1  * 6.13 0.2 7.10 7 3 19 2 0 1  * 2.6 1.3 2.2 5 4 7 2 0 0  * 0.5 0.1 1.2 4 3 1 1 0 1  * 6.11 2.3 10.10 7 0 24 0 1 2  2.7 1.5 44 3 0 9 1 1 2	* 0.2 0.2 0.0 6 1 0 0 0 0 0  * 412 2.7 1.2 8 3 11 0 4 1 0  * 4.11 1.1 5.9 18 3 14 1 1 0 1  * 2.14 1.9 3.3 6 2 8 5 2 1 0  * 9.21 2.10 3.4 5 5 23 1 4 0 0 0  3.4 3.3 0.0 3 2 9 0 1 1 0  1.4 0.2 0.0 3 4 2 0 0 0 0 0  0.0 0.0 0.0 0.0 1 0 0 0 0 0 0  0.0 0.0 0.0 0.0 1 0 0 0 0 0 0  0.0 0.0 0.0 0.0 2 0 0 0 0 0 0  0.4 0.4 0.2 2 0 0 0 0 0 0  0.4 0.4 0.2 2 0 0 0 0 0 0  23.72 9.38 12.18 52 26 67 7 14 3 1  State FG 3FG FT R F TP A TO S B  * 3.9 1.1 1.3 3 3 8 1 0 2 2 0  * 6.13 0.2 7.10 7 3 19 2 0 1 1  * 6.13 0.2 7.10 7 3 19 2 0 1 1  * 2.6 1.3 2.2 5 4 7 2 0 0 0  * 0.5 0.1 1.2 4 3 1 1 0 1 0  * 6.11 2.3 10.10 7 0 24 0 1 2 0  * 6.11 2.3 10.10 7 0 24 0 1 2 0

To

Tro

Heide

TEAM

Halftime: San Diego State 39, California 34. FG%: San Diego State 35.1, California 31.9. 3FG%: San Diego State 26.3, California 23.7. FT%: San Diego State 83.8, California 66.7. Officials: Michael Littlewood, Deron White, Larry Spaulding, Technicals: California Coach 2nd 9:24.

38 15 76

0-0 0-0

20-57 5-19 31-37



### San Diego State 71 Point Loma Nazarene 51

Nov. 27, 2023 | San Diego, Calif. Viejas Arena | Att.: 12,240

SAN DIEGO — Three Aztecs scored in double figures led by senior forward Jaedon LeDee's 15 points, 13 rebound double double, his fourth in seven games this season, as San Diego State beat Point Loma Nazarene 71-51 on Monday evening at Steve Fisher Court at Viejas Arena.

"That was a good game for us" Aztec head men's basketball coach Brian Dutcher said. "Point Loma is a ranked Division II program. They played us without their best player tonight. They stretch the floor, they shoot threes, and they provide a whole different challenge than we have faced this year. We've played teams where we're not even guarding certain players because they can't shoot, and we're trying to over-help, and this is a game where you really can't help off anybody because they shoot the ball so well. They do a good job spreading the floor, they run a good offense, and they have a good team. We played a pretty good first half, even though we got down, we had 15 baskets, and 13 of them assisted. We shot 51% from the field, made a lot of threes, and we played good offensive basketball."

Junior wing Reese Waters shot 4-of-9 from the floor, including 3-of-6 from 3-point range, and was 3-of-3 from the free throw line for 14 points and added four rebounds, two assists and a steal. Lamont Butler, a senior guard, had 10 points shooting 4-of-9 from the field with three rebounds, three assists and a steal. Senior guard Darrion Trammell finished with game-highs of five assists and three steals while totaling eight points.

Point Loma Nazarene hit two early 3-pointers to forge a 6-2 lead, but the Aztecs (6-1) responded with a 14-0 run over the next 3:38 of game time to turn that four-point deficit into a 16-6 advantage and never looked back. SDSU led by 15 at the half on its way to a 20-point victory.

San Diego State shot 45.6 percent for the game (26-of-57) while limiting the Sea Lions (4-3) to just 29.3 percent (17-of-58). It is SDSU's 15th straight win when holding its opponent to under 35 percent and the team improved to 50-2 in Brian Dutcher era when holding its opponent to less than 35 percent.

Luke Smith led the way for the Sea Lions with 19 points. Zack

Paulsen	ac	ided 13	3 poir	ıts, six	rebo	ound	s and	two	steals	i.		
Pt Loma No	ıza	rene FG	3FG	FT	R	F	TP	Α	TO	S	В	MP
Smith	*	6-11	5-7	2-2	4	2	19	0	1	0	0	34
Brown	*	2-6	0-1	0-1	4	4	4	3	2	1	_1_	24
T. Paulsen	*	2-8	1-5	0-0	_1_	2	5	_1_	_1_	0	2	30
Barnes	*	0-12	0-8	2-2	1	1	2	4	3	0	0	29
Z. Paulsen	*	5-11	3-8	0-0	6	4	13	_1_	2	2	0	36
Davis		0-0	0-0	0-0	2	0	0	0	0	0	0	7
<u>Matingou</u>		0-7	0-3	2-2	2	3	2	2	3	_1_	0	19
Dhal		2-2	0-0	2-2	4	0	6	0	0	2	0	15
Carlson		0-1	0-1	0-0	0	0	0	0	0	0	0	3 3
<u>Watkins</u>		0-0	0-0	0-0	0	0	0	0	0	0	0	3
TEAM					7				0			
Totals		17-58	9-33	8-9	31	17	51	11	12	6	3	200
C D:	٠.		250	FT		F	TP		τ0		В	
San Diego Parrish	*	ate FG 2-6	3FG 1-3	0-0	<b>R</b> 5	<u>r_</u>	<u> 1P</u>	A 4	<u>TO</u>	<u>S</u>	<b>B</b> 0	MP 25
LeDee	*	<u>Z-6</u> 5-8	1-3	4-5	13	2	15	0	4	1	1	29
Saunders	*	2-6	0-2	0-0	4	0	4	2	0	0	0	22
Saunaers Butler	*	4-9	1-4	1-3	3	U_	10	3	2	1	0	28
Waters	*	4-9	3-6	3-3	4	2	14	2	3	<del>-</del>	0	23
Pal		3-4	0-0	0-0	3	1	6	1		0	0	14
Trammell		3-8	1-3	1-1	3	0	8	5	i	3	0	25
Byrd		1-3	1-3	0-0	1	1	3	0	0	0	0	7
Heide		2-2	0-0	0-0			4	0	1	0	2	9
Davis		0-2	0-2	2-2	0	2	2	0	i	2	0	
Johnson Jr.		0-2	0-0	0-2	ì	0	0	0	0	0	0	
Alger		0-0	0-0	0-0	Ö	0	0	0	0	0	0	2
Lawin		0-0	0-0	0-0	0	0	0	0	0	0	0	2
Lopez		0-0	0-0	0-0	0	0	0	0	0	0	0	2
TEAM		- 00	- 0 0	- 00	7				0			
Totals		26-57	8-25	11-16	45	15	71	17	14	8	3	200

Halftime: San Diego State 41, Point Loma Nazarene 26. FG%: San Diego State 45.6, Point Loma Nazarene 29.3. 3FG%: San Diego State 32.0, Point Loma Nazarene 27.3. FT%: Point Loma Nazarene 88.9, San Diego State 68.8. Officials: Bill Vinovich, Tommy Nunez, Frank Harvey III. Tachnizals: Nane



### **GAME 8**

### San Diego State 63 UC San Diego 62

Dec. 1, 2023 | La Jolla, Calif. LionTree Arena | Att.: 4,000

LA JOLLA, Calif. — Four Aztecs reached double figures highlighted by double-doubles from Micah Parrish and Jaedon LeDee as San Diego State beat UC San Diego at the buzzer 63-62 on Friday night in LionTree Arena in La Jolla, California.

LeDee had a layup with 38 seconds left to play to pull the Aztecs (7-1) within 62-61. Bryce Pope missed a 3-pointer with 10 seconds to go and LeDee grabbed the rebound. Lamont Butler misfired from beyond the arc at the other end with two seconds remaining, but LeDee was there to grab the miss and score the winning basket.

Parrish topped San Diego State with 15 points and 10 rebounds. LeDee and Elijah Saunders scored 13 apiece with LeDee adding 10 boards. Butler scored 10 with five assists.

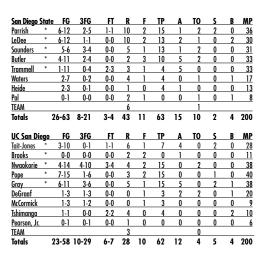
Francis Nwaokorie, Hayden Gray and Pope all finished with 15 points for the Tritons (4-4). Gray added five assists.

Prior to LeDee's game winner, San Diego State only led for 28 seconds at the beginning of the second half. With 7:36 remaining in the game, the Aztecs trailed 57-43 following a 10-0 Triton run. The Aztecs did not lose faith, going on a 13-0 run to bring the score to 57-56 with just over two minutes to go.

"We've got to weather the storm." Parrish said on the team's attitude when they trailed by 14. "We knew they were going to come in here and play hard. They had a great environment tonight. They have a great team. We knew we had to come in and step it up. We knew that we had to get stops and rely on defense getting stops and getting stops. We got three stops in a row at the end of the game. We knew we were going to go down and score. We just needed to get stops."

The Scarlet and Black outshot UC San Diego 41.3 percent (26-of-63) to 39.7 percent (23-of-58) from the field and 38.1 percent (8-of-21) to 34.5 percent (10-of-29) from beyond the arc. The biggest Aztec advantage came in rebounds, where SDSU led by a 43-28 margin overall and 14-5 on the offensive glass.

San Diego State faces a tough road test in its next matchup, when it travels to Phoenix to face the Grand Canyon Antelopes at 7 p.m. MT on Tuesday night. The game will be broadcast by ESPNU on television and San Diego Sports 760 on radio.



Halftime: UC San Diego 31, San Diego State 30. FG%: San Diego State 41.3, UC San Diego 39.7.
3FG%: San Diego State 38.1, UC San Diego 34.5. FT%: UC San Diego 85.7, San Diego State
75.0. Officials: Randy McCall. Mike Reed. Michael Kashirsky. Technicals: None.



### GAME 9

### Grand Canyon 79 No. 25 San Diego State 73

Dec. 5, 2023 | Phoenix, Ariz. GCU Arena | Att.: 7,282

PHOENIX — Jadeon LeDee recorded his sixth double double in nine games, 24 points and 10 rebounds and Micah Parrish passed the 1,000-point milestone for his career, but No. 25 San Diego State fell to Grand Canyon at GCU Arena 79-73 on Tuesday night.

"We didn't make enough plays to win a game like this," Aztecs coach Brian Dutcher said. "We played well in the second half. We shot 48% and scored one more basket than them. They beat us at the foul line. We both made eight threes. Rebounding was a little difference, but we had 13 offensive and they had 10. The difference was that they scored on theirs and we didn't score on ours."

Joining LeDee in double figure scoring were Reese Waters and Darrion Trammell, each with 11 points, and the aforementioned Parrish who finished the game the 10 points.

The game started as a defensive struggle and turned into an offensive outburst to start the second half.

The Antelopes (7-1) got hot and didn't stop until late, using a 17-4 run to take a 13-point lead with 4 1/2 minutes left. Grand Canyon kept the Aztecs at bay from there despite not hitting a field goal over the final 4:27 to win its first game in 10 tries against ranked opponents.

Tyon Grant-Foster added 18 points for the Antelopes, off to their best start since joining Division I in 2013-14.

The Aztecs made shots early in the second half but faded during a key stretch, going more than four minutes without a field goal while the Antelopes revved up the crowd even more.

San Diego State has been one of the nation's best defensive teams, a hard-nosed identity that took the Aztecs to last season's national championship.

Grand Canyon collapsed in the lane to force difficult shots and the Aztecs missed several open 3s. San Diego State missed 13 of its first 16 shots and went scoreless over the final 2:54 of the first half.

McGlothian scored the final four points of a closing 9-0 run that put Grand Canyon up 35-28.

The teams switched gears to start the second half, trading baskets and leads until GCU went on an 17-4 run to go up 69-56.

Parrish	*	3-10	3-7	1-4	3	4	10	1	0	4	0	31
LeDee	*	9-16	2-3	4-6	10	2	24	0	2	- 1	0	35
Saunders	*	2-7	1-3	0-0	2	3	5	0	0	0	0	23
Butler	*	3-6	0-2	0-4	1	5	6	6	1	1	0	27
Waters	*	2-9	1-4	6-6	4	2	11	1	0	1	0	34
Johnson Jr.		0-1	0-0	0-0	2	0	0	0	0	0	0	3
Trammell		3-7	1-4	4-4	-1	- 1	-11	- 1	2	- 1	0	20
Pal		1-1	0-0	0-0	2	3	2	- 1	0	0	1	- 11
Byrd		1-4	0-2	0-0	3	2	2	0	1	2	0	9
Heide		1-1	0-0	0-0	1	0	2	0	0	0	0	7
TEAM					3				0			
Totals	:	25-62	8-25	15-24	32	22	73	10	6	10	1	200
Grand Can	yon	FG	3FG	FT	R	F	TP	A	TO	s	В	MP
Brennan	*	2-2	0-0	1-2	3	3	5	2	0	0	1	27
									U			
McGlothan	*	4-7	1-3	6-6	13	3	15	2	3	1	i	37
McGlothan Harrison	*										1 0	
	*	4-7	1-3	6-6	13	3	15	2	3	1	0 2	37
Harrison	*	4-7 6-11	1-3 2-6	6-6 9-10	13	3	15 23	2 1	3	1		37 34
Harrison Grant-Foster	*	4-7 6-11 5-15	1-3 2-6 2-8	6-6 9-10 6-9	13 8 5	3 3 1	15 23 18	2 1 5	3	1 2		37 34 36
Harrison Grant-Foster Moore	*	4-7 6-11 5-15 6-12	1-3 2-6 2-8 3-7	6-6 9-10 6-9 0-0	13 8 5 5	3 3 1 4	15 23 18 15	2 1 5 3	3	1 2 1	2 1	37 34 36 30
Harrison Grant-Foster Moore Curry	*	4-7 6-11 5-15 6-12 1-2	1-3 2-6 2-8 3-7 0-0	6-6 9-10 6-9 0-0 0-2	13 8 5 5	3 3 1 4 2	15 23 18 15 2	2 1 5 3 0	3 3 3 1	1 2 1	2 1 0	37 34 36 30 13
Harrison Grant-Foster Moore Curry Baker	*	4-7 6-11 5-15 6-12 1-2 0-0	1-3 2-6 2-8 3-7 0-0 0-0	6-6 9-10 6-9 0-0 0-2 0-0	13 8 5 5	3 3 1 4 2	15 23 18 15 2 0	2 1 5 3 0	3 3 3 1 1	1 2 1 1 0	2 1 0	37 34 36 30 13 9
Harrison Grant-Foster Moore Curry Baker Shaw	*	4-7 6-11 5-15 6-12 1-2 0-0 0-1	1-3 2-6 2-8 3-7 0-0 0-0 0-1	6-6 9-10 6-9 0-0 0-2 0-0 1-2	13 8 5 5 3 1	3 3 1 4 2 1 3	15 23 18 15 2 0	2 1 5 3 0 0	3 3 3 1 1 1 0	1 1 2 1 1 0	2 1 0 0	37 34 36 30 13 9
Harrison Grant-Foster Moore Curry Baker Shaw Wur	*	4-7 6-11 5-15 6-12 1-2 0-0 0-1	1-3 2-6 2-8 3-7 0-0 0-0 0-1 0-0	6-6 9-10 6-9 0-0 0-2 0-0 1-2	13 8 5 5 3 1	3 3 1 4 2 1 3	15 23 18 15 2 0	2 1 5 3 0 0	3 3 3 1 1 1 0	1 1 2 1 1 0	2 1 0 0	37 34 36 30 13 9

Halftime: Grand Canyon 35, San Diego State 28. FG%: Grand Canyon 48.0, San Diego State 40.3. 3FG%: San Diego State 32.0, Grand Canyon 32.0. FT%: Grand Canyon 74.2, San Diego State 62.5. Officials: Michael Irving, Brooks Wells, Mike Littlewood. Technicals: None.



### GAME 10 San Diego State 63 UC Irvine 62

Dec. 9, 2023 | San Diego, Calif. Viejas Arena | Att.: 12,414



Darrion Trammell missed a 3-pointer, Jay Pal rebounded and fed Parrish, who made the bucket and drew a foul. He missed the free throw, UC Irvine rebounded and Justin Hohn missed a 3-pointer with about four seconds left.

The Aztecs (8-2) were playing without leading scorer Jaedon LeDee. Reese Waters recorded his first career double-double with 11 points and 12 rebounds. Pal scored 15 points, his most while playing with San Diego State. Trammell chipped in 10 points of his own.

Hohn banked in a 3-pointer with 58.4 seconds left for a 62-57 lead but missed two free throws with 41.5 seconds to go. Pal made a free throw and Trammell hit a 3-pointer with 30.5 seconds to pull the Aztecs within one before Parrish's winning shot.

Hohn had 16 and Derin Saran 14 for UC Irvine (6-4), which lost its third straight game. Prior to that, the Anteaters had won six straight, including a 10-point upset win at then-No. 16 Southern California on Nov. 14.

SDSU beat the Anteaters on a Parrish shot for the second straight season.

The Aztecs led 42-26 with 16:40 left before the Anteaters came racing back behind Saran to tie it at 50-50. The Anteaters then took the lead on a 3-pointer by Hohn.

LeDee, the nation's sixth-leading scorer with an average of 22.8 points, sprained his right elbow in a 79-73 loss at Grand Canyon on Tuesday night.

SDSU hosts Saint Katherine on Dec. 19.



### GAME 11

### San Diego State 91 Saint Katherine 57

Dec. 19, 2023 | San Diego, Calif. Viejas Arena | Att.: 11,932

SAN DIEGO — Four Aztecs scored in double figures highlighted by Jaedon LeDee's 17 points as San Diego State cruised by Saint Katherine 91-57 on Tuesday evening at Viejas Arena.

Reese Waters dropped 15 points and Jay Pal and Darrion Trammell each scored 10 to join him in double figures.

Saint Katherine was led by Maur Tablada's 23 points and Xavier Cooper's 13 points.

True to their name, the Firebirds (9-3) started out hot, making their first four attempts, including a trio of 3-pointers, to take an 11-7 lead. Their shots went cold as they finished the first half 4-of-21. The Aztecs (9-2) led by 30 at halftime, the 13th time that they have accomplished the feat since 1996-97, and coasted the rest of the way.

Miles Heide and Demarshay Johnson Jr. each set a career-high with nine and eight rebounds, respectively.

San Diego State's younger players earned more experience with Cade Alger scoring his first points of the season and BJ Davis and Cam Lawin both making their first collegiate baskets.

The Aztecs outshot Saint Katherine from the field: 45.8 percent (33-72) to 32.8 percent (19-58). The Firebirds shot better from deep: 35.7 percent (10-28) to 30.4 percent (7-23) and from the line: 100 percent (9-9) to 90 percent (18-20). SDSU led in most other fascets of the game: 42-4 in bench points, 46-12 in the paint, 33-2 off turnovers and 19-2 on second chance points. San Diego State had twice as many rebounds as Saint Katherine 50 (19 offensive. 31 defensive) to 25 (five offensive. 20 defensive).

San Diego State does not have a lot of time to prepare for its next game with a home matchup against the Stanford Cardinal set for 6 p.m. on Thursday night at Viejas Arena. The game will be broadcast on CBS Sports Network and San Diego Sports 760.



### GAME 12 San Diego State 74 Stanford 60

Dec. 21, 2023 | San Diego, Calif. Viejas Arena | Att.: 12,414

SAN DIEGO — San Diego State opened the second half on a 15-3 scoring run to pull away from Stanford, defeating the Cardinal 74-60 on Thursday night.

The Aztecs (10-2) started the game on just 2-of-9 shooting but rallied to end the half with four makes on their final five attempts. Darrion Trammell sent SDSU into the break with a two-point lead, hitting a floater at the buzzer to make it 34-32 at half.

SDSU carried that momentum into the second half, increasing their lead to double digits within the first three and a half minutes. From that point on, Stanford (5-5) never brought it back to a single-digit game the rest of the night.

Lamont Butler led all scorers with 18 points on 7-of-13 shooting. He also led the game with four assists on the night. Jaedon LeDee put up 16 points despite playing just 1:34 in the first half after being called for two quick fouls out of the gate. Micah Parrish also finished in double-figures with 10 points to go along with five rebounds and three assists.

The Aztecs outshot Stanford 45% to 41% on the back of a 53.8% shooting effort in the second half. They were 8-of-27 (30%) from beyond the arc compared to the Cardinal's 3-of-20 (15%). The Scarlet and Black also held the advantage in bench points (20-10), points off forced turnovers (15-6), and second chance points (10-4).

San Diego State will end the calendar year and their non-conference slate on the road at No. 15 Gonzaga on Friday, December 29.

UC Irvine		FG	3FG	FT	R	F	TP	A	TO	S	В	MP
H. Welling	*	0-2	0-0	1-2	5	0	- 1	0	0	0	0	14
C. Welling	*	1-4	0-1	1-1	1	2	3	0	1	0	- 1	18
Hohn	*	6-13	4-10	0-2	2	4	16	2	2	0	0	20
Crockrell II	*	5-11	0-0	0-0	2	2	10	3	3	0	0	27
Henry	*	2-6	2-3	0-1	7	1	6	2	0	0	0	32
Redfield		0-3	0-3	0-0	1	1	0	0	1	1	0	14
Saran		6-10	1-3	1-1	6	_1_	14	0	2	4	0	22
<u>Ujadughele</u>		1-3	0-0	2-2	5	2	4	_1_	0	1_	0	24
Keeler		1-3	0-0	0-2	4	4	2	1	_1_	0	0	22
Thoerner		1-2	0-1	4-4	1	2	6	0	1	0	0	7
TEAM					0				_1_			
Totals		23-57	7-21	9-15	34	19	62	9	12	6	- 1	200
San Diego	Stat		3FG	FT	R	F	TP	A	TO	s	В	MP
San Diego Parrish	*	te <b>FG</b> 4-9	<b>3FG</b> 2-5	<b>FT</b> 4-5	5	3	14	3	1	<b>S</b>	<b>B</b>	MP 34
Parrish Saunders	*				5	3			1 2		0	
Parrish	*	4-9	2-5	4-5	5	3	14 7 0	3	1	1	0	34
Parrish Saunders	*	4-9 3-6	2-5 1-3	4-5 0-0	5	3	14 7	3	1 2	1	0	34 20
Parrish Saunders Heide	*	4-9 3-6 0-1	2-5 1-3 0-0	4-5 0-0 0-0	5 4 3	3 3 4	14 7 0	3 2 0	1 2 2	0 0	0 0 3	34 20 13
Parrish Saunders Heide Butler	* * *	4-9 3-6 0-1 1-7	2-5 1-3 0-0 0-1	4-5 0-0 0-0 0-0	5 4 3	3 3 4 3	14 7 0 2	3 2 0	1 2 2 0	1 0 0	0 0 3 0	34 20 13 25
Parrish Saunders Heide Butler Waters	* * *	4-9 3-6 0-1 1-7 3-7	2-5 1-3 0-0 0-1 1-1	4-5 0-0 0-0 0-0 4-4	5 4 3 1	3 3 4 3 0	14 7 0 2	3 2 0 1	1 2 2 0	1 0 0 1	0 0 3 0	34 20 13 25 35
Parrish Saunders Heide Butler Waters Pal	* * *	4-9 3-6 0-1 1-7 3-7 4-6	2-5 1-3 0-0 0-1 1-1 2-3	4-5 0-0 0-0 0-0 4-4 5-7	5 4 3 1 12 4	3 3 4 3 0	14 7 0 2 11 15	3 2 0 1 1 2	1 2 2 0 1	1 0 0 1 1	0 0 3 0 0	34 20 13 25 35 24
Parrish Saunders Heide Butler Waters Pal Trammell	* * *	4-9 3-6 0-1 1-7 3-7 4-6 2-8	2-5 1-3 0-0 0-1 1-1 2-3 2-6	4-5 0-0 0-0 0-0 4-4 5-7 4-4	5 4 3 1 12 4 2	3 3 4 3 0	14 7 0 2 11 15	3 2 0 1 1 2	1 2 2 0 1 1 3	1 0 0 1 1 0	0 0 3 0 0 0	34 20 13 25 35 24 23
Parrish Saunders Heide Butler Waters Pal Trammell Johnson Jr.	* * *	4-9 3-6 0-1 1-7 3-7 4-6 2-8 1-2	2-5 1-3 0-0 0-1 1-1 2-3 2-6 0-0	4-5 0-0 0-0 0-0 4-4 5-7 4-4 0-0	5 4 3 1 12 4 2	3 3 4 3 0 1 0 4	14 7 0 2 11 15 10 2	3 2 0 1 1 2 1	1 2 2 0 1 1 3	1 0 0 1 1 0	0 0 3 0 0 0	34 20 13 25 35 24 23

Halftime: San Diego State 33, UC Irvine 24. FG%: UC Irvine 40.4, San Diego State 38.3. 3FG%: San Diego State 40.0, UC Irvine 33.3. FT%: San Diego State 86.4, UC Irvine 60.0. Officials: Bill Vinovich, Justin Shamion, Mike O'Neill. Technicals: Hohn, UC Irvine (2nd, 17:09); Parrish, San Diego State (2nd, 17:09); Johnson Jr., San Diego State (2nd, 13:41).

Saint Kathe	rine	FG	3FG	FT	R	F	TP	A	TO	S	В	MP
Scott IV	*	2-4	2-3	0-0	4	1	6	3	1	1	0	23
Tablada	*	8-17	5-10	2-2	3	1	23	1	4	1	0	29
Gallegos	*	2-5	0-0	4-4	2	3	8	3	2	_1_	0	26
Harris	*	1-7	1-2	0-0	3	1	3	1	0	0	1	29
Cooper	*	5-13	2-9	1-1	3	3	13	2	3	0	0	26
Turner		0-2	0-0	0-0	1	0	0	0	1	0	0	8
Odinigwe		0-2	0-0	0-0	_1_	0	0	0	0	0	_1_	12
Phillips .		0-1	0-1	2-2	_1_	2	2	0	0	_1_	0	18
Harper		0-2	0-2	0-0	1	2	0	0	6	0	0	
Parker		1-2	0-1	0-0	2	2	2	0	0	0	0	11
Amador		0-1	0-0	0-0	0	0	0	0	0	0	0	6
McManus		0-0	0-0	0-0	0	0	0	0	0	0	0	2
Amiot		0-0	0-0	0-0	0	0	0	0	0	0	0	1
Swanson		0-0	0-0	0-0	0	1	0	0	0	0	0	1
TEAM					3				1			
Totals	19	7-58	10-28	9-9	25	16	57	10	18	4	2	200
San Diego S	tate	FG	3FG	FT	R	F	TP	Α	TO	s	В	MP
San Diego S Parrish	tate *	<b>FG</b> 3-9	<b>3FG</b> 0-4	<b>FT</b>	<b>R</b> 2	<b>F</b> 2	<b>TP</b>	<b>A</b>	<b>TO</b> 2	<b>S</b>	<b>B</b>	<u>MP</u> 18
Parrish	*					_						
Parrish LeDee	*	3-9	0-4	1-1	2	2	7	1	2	1	0	18
Parrish LeDee Saunders	*	3-9 7-11	0-4 1-1	1-1 2-2	<u>2</u> 6	2	7	1 0	2 1	] ]	0	18 15
Parrish Le Dee Saunders Butler	* * *	3-9 7-11 1-3	0-4 1-1 0-1	1-1 2-2 2-2	2 6 3	2 0 0	7 17 4	1 0 3	2 1 0	1 1 1	0 0	18 15 13
Parrish Le Dee Saunders Butler	* * *	3-9 7-11 1-3 3-6	0-4 1-1 0-1 0-2	1-1 2-2 2-2 0-0	2 6 3	2 0 0	7 17 4 6	1 0 3 3	2 1 0 1	1 1 1	0 0 0 0	18 15 13 15
Parrish LeDee Saunders Butler Waters	* * *	3-9 7-11 1-3 3-6 6-10	0-4 1-1 0-1 0-2 3-3	1-1 2-2 2-2 0-0 0-0	2 6 3 1	2 0 0 1	7 17 4 6	1 0 3 3 2	2 1 0 1	1 1 1 1	0 0 0 0	18 15 13 15 15
Parrish LeDee Saunders Butler Waters Pal	* * *	3-9 7-11 1-3 3-6 6-10 3-5	0-4 1-1 0-1 0-2 3-3 0-0	1-1 2-2 2-2 2-2 0-0 0-0 4-4	2 6 3 1 1 3	2 0 0 1 0 3	7 17 4 6 14	1 0 3 3 2 0	2 1 0 1 0	1 1 1 1 1 0	0 0 0 0 0	18 15 13 15 15 15
Parrish LeDee Saunders Butler Waters Pal Trammell	* * *	3-9 7-11 1-3 3-6 6-10 3-5 3-4	0-4 1-1 0-1 0-2 3-3 0-0 1-2	1-1 2-2 2-2 0-0 0-0 4-4 3-4	2 6 3 1 1 3 0	2 0 0 1 0 3	7 17 4 6 14 10	1 0 3 3 2 0 0	2 1 0 1 0	1 1 1 1 0	0 0 0 0 0 0	18 15 13 15 15 15 18 17
Parrish LeDee Saunders Butler Waters Pal Trammell Byrd	* * *	3-9 7-11 1-3 3-6 6-10 3-5 3-4 1-3	0-4 1-1 0-1 0-2 3-3 0-0 1-2 0-1	1-1 2-2 2-2 0-0 0-0 4-4 3-4 1-1	2 6 3 1 1 3 0 6	2 0 0 1 0 3 2	7 17 4 6 14 10 10	1 0 3 3 2 0 0	2 1 0 1 0 1 1	1 1 1 1 0 1 0	0 0 0 0 0 0 2	18 15 13 15 15 18 17 21
Parrish LeDee Saunders Butler Waters Pal Trammell Byrd Heide	* * *	3-9 7-11 1-3 3-6 6-10 3-5 3-4 1-3 2-4	0-4 1-1 0-1 0-2 3-3 0-0 1-2 0-1	1-1 2-2 2-2 0-0 0-0 4-4 3-4 1-1 0-0	2 6 3 1 1 3 0 6	2 0 0 1 0 3 2 1	7 17 4 6 14 10 10 3	1 0 3 3 2 0 0	2 1 0 1 0 1 1 1	1 1 1 1 0 1 0	0 0 0 0 0 2 0 0	18 15 13 15 15 18 17 21
Parrish LeDee Saunders Butler Waters Pal Trammell Byrd Heide Davis	* * *	3-9 7-11 1-3 3-6 6-10 3-5 3-4 1-3 2-4 1-3	0-4 1-1 0-1 0-2 3-3 0-0 1-2 0-1 0-0	1-1 2-2 2-2 0-0 0-0 4-4 3-4 1-1 0-0 2-2	2 6 3 1 1 3 0 6 9 2 8	2 0 0 1 0 3 2 1 0	7 17 4 6 14 10 10 3 4 5 2	1 0 3 3 2 0 0 1	2 1 0 1 0 1 1 1 0	1 1 1 1 0 1 0 0	0 0 0 0 0 2 0 0 0	18 15 13 15 15 15 18 17 21 12
Parrish LeDee Saunders Butler Waters Pal Trammell Byrd Heide Davis Johnson Jr.	* * *	3-9 7-11 1-3 3-6 6-10 3-5 3-4 1-3 2-4 1-3	0-4 1-1 0-1 0-2 3-3 0-0 1-2 0-1 0-0 1-3 0-0	1-1 2-2 2-2 0-0 0-0 4-4 3-4 1-1 0-0 2-2	2 6 3 1 1 3 0 6 9	2 0 0 1 0 3 2 1 0 2 3	7 17 4 6 14 10 10 3 4 5	1 0 3 3 2 0 0 1 0	2 1 0 1 0 1 1 1 0 0	1 1 1 1 0 1 0 0 0	0 0 0 0 0 2 0 0 0	18 15 13 15 15 18 17 21 12 13
Parrish LeDee Saunders Butler Waters Pal Trammell Byrd Heide Davis Johnson Jr. Schwarz	* * *	3-9 7-11 1-3 3-6 6-10 3-5 3-4 1-3 2-4 1-3 1-1 0-3	0-4 1-1 0-1 0-2 3-3 0-0 1-2 0-1 0-0 1-3 0-0	1-1 2-2 2-2 0-0 0-0 4-4 3-4 1-1 0-0 2-2 0-0	2 6 3 1 1 3 0 6 9 2 8	2 0 0 1 0 3 2 1 0 2 3 0	7 17 4 6 14 10 10 3 4 5 2	1 0 3 3 2 0 0 1 0	2 1 0 1 0 1 1 1 0 0 0 1 1 3	1 1 1 1 0 1 0 0 0 0	0 0 0 0 0 2 0 0 0 0	18 15 13 15 15 18 17 21 12 13 15
Parrish LeDee Saunders Butler Waters Pal Trammell Byrd Heide Davis Johnson Jr. Schwarz Alger	* * *	3-9 7-11 1-3 3-6 6-10 3-5 3-4 1-3 2-4 1-3 1-1 0-3 0-5	0-4 1-1 0-1 0-2 3-3 0-0 1-2 0-1 0-0 1-3 0-0 0-2	1-1 2-2 2-2 0-0 0-0 4-4 3-4 1-1 0-0 2-2 0-0 0-0	2 6 3 1 1 3 0 6 9 2 8 1 2	2 0 0 1 0 3 2 1 0 2 3 0	7 17 4 6 14 10 10 3 4 5 2	1 0 3 3 2 0 0 1 0 1 0	2 1 0 1 0 1 1 1 0 0 0 1 1 3	1 1 1 1 0 1 0 0 0 0 2	0 0 0 0 0 2 0 0 0 0 0	18 15 13 15 15 18 17 21 12 13 15 9
Parrish LeDee Saunders Butler Waters Pal Irammell Byrd Heide Davis Johnson Jr. Schwarz Alger Lawin	* * *	3-9 7-11 1-3 3-6 6-10 3-5 3-4 1-3 2-4 1-3 1-1 0-3 0-5 2-4	0-4 1-1 0-1 0-2 3-3 0-0 1-2 0-1 0-0 1-3 0-0 0-2 1-2	1-1 2-2 2-2 0-0 0-0 4-4 3-4 1-1 0-0 2-2 0-0 0-0 2-2	2 6 3 1 1 3 0 6 9 2 8 1 2	2 0 0 1 0 3 2 1 0 2 3 0 0	7 17 4 6 14 10 10 3 4 5 2 0	1 0 3 3 2 0 0 1 0 1 0 0	2 1 0 1 0 1 1 1 0 0 0 1 3 0	1 1 1 1 0 1 0 0 0 0 2 0	0 0 0 0 0 2 0 0 0 0 0 2 0 0	18 15 13 15 15 18 17 21 12 13 15 9

Halftime: San Diego State 52, Saint Katherine 22. FG%: San Diego State 45.8, Saint Katherine 32.8. 3FG%: Saint Katherine 35.7, San Diego State 30.4. FT%: Saint Katherine 100.0, San Diego State 90.0. Officials: Verne Harris, Michaael Mojica, Randy Richardson. Technicals: Saint Katherine team (2nd. 1:29).

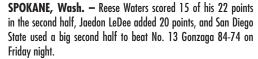
Stanford		FG	3FG	FT	R	F	TP	A	TO	S	В	MP
Angel	*	3-5	1-2	3-3	6	3	10	2	1	0	0	33
Raynaud	*	6-9	0-1	3-3	7	3	15	- 1	2	1	0	32
Bynum	*	1-6	1-3	2-2	2	3	5	3	3	0	0	26
Stojakovic	*	2-9	0-3	2-2	3	0	6	1	3	0	0	21
M. Jones	*	4-6	0-2	6-7	2	0	14	3	1	1	0	34
Carlyle		1-7	0-5	0-0	3	1	2	0	2	0	- 1	17
Gealer		3-7	1-4	0-0	4	4	7	1	1	1	0	22
Murrell		0-0	0-0	0-0	2	2	0	0	0	0	1	11
Keefe		0-0	0-0	1-2	1	0	1	0	0	0	0	4
Thompson		0-0	0-0	0-0	0	1	0	0	0	0	0	1
TEAM					2				3			
Totals		20-49	3-20	17-19	32	17	60	11	16	3	2	200
San Diego	C+	te FG	3FG	FT	R	F	TP		TO	s	В	MP
	JIU	te ru	3FG	гі	ĸ	- 1	IF	Α	10	•	D	MIL
Parrish	*	4-9	1-4	1-3	- K	4	10	3 3	0	2	0	30
Parrish	*	4-9	1-4	1-3	5	4	10	3	0	2	0	30
Parrish LeDee	*	4-9 5-8	1-4 0-1	1-3 6-8	5	4	10 16	3 2	0	2	0	30 22
Parrish LeDee Saunders	*	4-9 5-8 1-4	1-4 0-1 0-3	1-3 6-8 0-0	5 4 5	3 2	10 16 2	3 2 0	0 0	2 1 0	0 1 0	30 22 20
Parrish LeDee Saunders Butler	* * *	4-9 5-8 1-4 7-13	1-4 0-1 0-3 3-6	1-3 6-8 0-0 1-4	5 4 5 0	4 3 2	10 16 2 18	3 2 0 4	0 0 0 1	2 1 0 4	0 1 0	30 22 20 32
Parrish LeDee Saunders Butler Waters	* * *	4-9 5-8 1-4 7-13 4-12	1-4 0-1 0-3 3-6 0-4	1-3 6-8 0-0 1-4 0-0	5 4 5 0	4 3 2 1	10 16 2 18 8	3 2 0 4 3	0 0 0 1	2 1 0 4 0	0 1 0 1 0	30 22 20 32 33
Parrish LeDee Saunders Butler Waters Heide	* * *	4-9 5-8 1-4 7-13 4-12 0-2	1-4 0-1 0-3 3-6 0-4 0-0	1-3 6-8 0-0 1-4 0-0 0-0	5 4 5 0 3 7	4 3 2 1 1	10 16 2 18 8 0	3 2 0 4 3 0	0 0 0 1 1	2 1 0 4 0	0 1 0 1 0	30 22 20 32 33 17
Parrish LeDee Saunders Butler Waters Heide	* * *	4-9 5-8 1-4 7-13 4-12 0-2 2-2	1-4 0-1 0-3 3-6 0-4 0-0 2-2	1-3 6-8 0-0 1-4 0-0 0-0	5 4 5 0 3 7 2	4 3 2 1 1 1 3	10 16 2 18 8 0 6	3 2 0 4 3 0	0 0 0 1 1 0 3	2 1 0 4 0 0	0 1 0 1 0 1	30 22 20 32 33 17 12
Parrish LeDee Saunders Butler Waters Heide Pal Trammel	* * *	4-9 5-8 1-4 7-13 4-12 0-2 2-2 1-4	1-4 0-1 0-3 3-6 0-4 0-0 2-2 0-3	1-3 6-8 0-0 1-4 0-0 0-0 0-0 4-4	5 4 5 0 3 7 2	4 3 2 1 1 1 3 2	10 16 2 18 8 0 6	3 2 0 4 3 0 0	0 0 0 1 1 0 3	2 1 0 4 0 0 0	0 1 0 1 0 1 0	30 22 20 32 33 17 12 25
Parrish LeDee Saunders Butler Waters Heide Pal Trammell Byrd	* * *	4-9 5-8 1-4 7-13 4-12 0-2 2-2 1-4 3-6	1-4 0-1 0-3 3-6 0-4 0-0 2-2 0-3 2-4	1-3 6-8 0-0 1-4 0-0 0-0 0-0 4-4 0-0	5 4 5 0 3 7 2 1	4 3 2 1 1 1 3 2	10 16 2 18 8 0 6 6	3 2 0 4 3 0 0 2	0 0 0 1 1 0 3 0	2 1 0 4 0 0 0 0	0 1 0 1 0 1 0 0	30 22 20 32 33 17 12 25

Halftime: San Diego State 34, Stanford 32. FG%: San Diego State 45.0, Stanford 40.8. 3FG%: San Diego State 29.6, Stanford 15.0. FT%: Stanford 89.5, San Diego State 63.2. Officials: Paul Szelc, Deron White, Glen Mayberry. Technicals: None.



### San Diego State 84 No. 13 Gonzaga 74

Dec. 29, 2023 | Spokane, Wash. McCarthey Athletic Center | Att.: 6,000



The Aztecs (11-2) won their fourth straight and dominated long stretches late in the first half and early in the second half to take the nonconference matchup between two of the better programs on the West Coast.

"We're definitely happy. We came into a hostile environment, a team that's really good, ranked high and we came out and did what we were supposed to do," Waters said. "I think we're a really good team. We had two losses unfortunately but I don't think that defines who we are as a team."

San Diego State handed Gonzaga (9-4) its first nonconference loss on its home floor since falling to UCLA on Dec. 12, 2015. It was just the third home loss overall for the Zags since the start of the 2017 season and their first double-digit home loss since falling to Illinois 85-74 in December 2012.

"I thought we fought and hung in there and battled and played with great spirit, but we didn't play smart enough during this whole game," Gonzaga coach Mark Few said. "They deserve a lot of credit to come on the road and they played great."

After reaching the national title game last season, the Aztecs played a difficult nonconference schedule and lost road games at No. 14 BYU and at Grand Canyon. Winning at Gonzaga will likely be significant for San Diego State's NCAA tournament resume come March.

"We challenged ourselves. Most teams play a lot of these games at neutral sites and we decided we were going to go to Grand Canyon, we were going to go to BYU, we were going to go to Gonzaga and challenge ourselves," San Diego State head coach Brian Dutcher said.

Darrion Trammell added a season-high 17 points, including 15 in the first half and kept the Aztecs hanging around through some early struggles. But it was the end of the first half and start of the second half where the Aztecs took control and built a big enough lead to withstand Gonzaga's late rally.

San Diego	State	FG	3FG	FT	R	F	TP	A	TO	S	В	MP
Parrish	*	1-6	0-3	0-0	1	2	2	1	0	0	1	16
LeDee	*	5-12	1-1	9-12	7	3	20	3	3	0	0	33
Saunders	*	2-5	0-3	0-0	5	3	4	1	1	1	0	15
Butler	*	2-4	0-1	0-0	2	4	4	- 1	3	1	0	- 11
Waters	*	8-11	3-5	3-4	5	0	22	2	0	2	0	35
Pal		2-4	0-1	0-0	4	2	4	0	0	0	- 1	26
Trammell		7-13	3-7	0-0	1	1	17	_1_	1	0	1	33
Byrd		4-8	1-4	0-0	4	1	9	0	1	1	0	23
Heide		1-1	0-0	0-0	2	1	2	0	1	0	0	7
TEAM					2				- 1			
Totals		32-64	8-25	12-16	33	17	84	9	11	5	3	200
ioiuis		UL U.	0 23		-	•••	٠.	•		•	۰	200
								-		-	-	
Gonzaga	*	FG	3FG	FT	R	F	TP	A	TO	s	В	MP
Gonzaga Ike		<b>FG</b> 8-13	<b>3FG</b> 0-0	FT 4-6	<b>R</b>	<b>F</b>	<b>TP</b> 20	<b>A</b>	<b>TO</b> 3	<b>S</b> 2	<b>B</b>	MP 31
Gonzaga Ike Watson	*	<b>FG</b> 8-13 6-10	3FG 0-0 1-1	FT 4-6 3-5	10 4	F 2	TP 20 16	<b>A</b> 0 3	<b>TO</b> 3	\$ 2 3	<b>B</b> 0	MP 31 40
Gonzaga Ike Watson Nembhard	*	FG 8-13 6-10 5-14	3FG 0-0 1-1 0-5	FT 4-6 3-5 5-7	10 4 5	<b>F</b>	TP 20 16 15	<b>A</b> 0 3 9	<b>TO</b> 3 1 5	\$ 2 3 1	<b>B</b> 0 0 0	MP 31 40 40
Gonzaga Ike Watson Nembhard Stromer	* * *	FG 8-13 6-10 5-14 1-3	3FG 0-0 1-1 0-5 1-2	FT 4-6 3-5 5-7 2-2	R 10 4 5	F 2 4 2 1	TP 20 16 15 5	<b>A</b> 0 3 9	3 1 5	\$ 2 3 1	<b>B</b> 0 0 0 0	MP 31 40 40 21
Gonzaga Ike Watson Nembhard Stromer Hickman	*	FG 8-13 6-10 5-14 1-3 2-9	3FG 0-0 1-1 0-5 1-2 2-4	4-6 3-5 5-7 2-2 1-1	R 10 4 5 4	F 2 4 2 1 1	TP 20 16 15 5 7	A 0 3 9	3 1 5 1 2	\$ 2 3 1 0 1	B 0 0 0	MP 31 40 40 21 39
Gonzaga Ike Watson Nembhard Stromer Hickman Gregg	* * *	FG 8-13 6-10 5-14 1-3 2-9 2-6	3FG 0-0 1-1 0-5 1-2 2-4 1-5	FT 4-6 3-5 5-7 2-2 1-1 4-4	R 10 4 5 4 4 2	F 2 4 2 1 1 3	TP 20 16 15 5 7 9	A 0 3 9 1 1 0	10 3 1 5 1 2	\$ 2 3 1 0 1 0 0	B 0 0 0 0	MP 31 40 40 21 39 20
Gonzaga Ike Watson Nembhard Stromer Hickman	* * *	FG 8-13 6-10 5-14 1-3 2-9 2-6 1-4	3FG 0-0 1-1 0-5 1-2 2-4 1-5 0-2	4-6 3-5 5-7 2-2 1-1 4-4 0-0	R 10 4 5 4 4 2	F 2 4 2 1 1 3 0	TP 20 16 15 5 7 9 2	A 0 3 9 1 1 0	3 1 5 1 2 1	\$ 2 3 1 0 1 0 0 0	B 0 0 0 0 0	MP 31 40 40 21 39 20 8
Gonzaga Ike Watson Nembhard Stromer Hickman Gregg	* * *	FG 8-13 6-10 5-14 1-3 2-9 2-6	3FG 0-0 1-1 0-5 1-2 2-4 1-5	FT 4-6 3-5 5-7 2-2 1-1 4-4	R 10 4 5 4 4 2	F 2 4 2 1 1 3	TP 20 16 15 5 7 9	A 0 3 9 1 1 0	10 3 1 5 1 2	\$ 2 3 1 0 1 0 0	B 0 0 0 0	MP 31 40 40 21 39 20
Gonzaga Ike Watson Nembhard Stromer Hickman Gregg Huff	* * *	FG 8-13 6-10 5-14 1-3 2-9 2-6 1-4	3FG 0-0 1-1 0-5 1-2 2-4 1-5 0-2	4-6 3-5 5-7 2-2 1-1 4-4 0-0	R 10 4 5 4 4 2	F 2 4 2 1 1 3 0	TP 20 16 15 5 7 9 2	A 0 3 9 1 1 0	3 1 5 1 2 1	\$ 2 3 1 0 1 0 0 0	B 0 0 0 0 0	MP 31 40 40 21 39 20 8

Halftime: San Diego State 38, Gonzaga 37. FG%: San Diego State 50.0, Gonzaga 42.4. 3FG%: San Diego State 32.0, Gonzaga 26.3. FT%: Gonzaga 76.0, San Diego State 75.0. Officials: Mike Reed, Michael Irving, Doug Shows. Technicals: Stromer, Gonzaga (2nd, 15:09), Pal, San Diego State (2nd, 0:05).



### **GAME 14**

### San Diego State 74 Fresno State 47

Jan. 3, 2024 | San Diego, Calif. Viejas Arena | Att.: 12,414

SAN DIEGO — San Diego State opened Mountain West play with a commanding 74-47 win over Fresno State on Wednesday night. The 27-point victory is the second-largest margin of victory for the Aztecs in series history.

The Aztecs (12-2, 1-0 Mountain West) had three scorers in double-figures led by Jaedon LeDee's 21, his eighth 20-point game this season. Micah Parrish and Lamont Butler each added 11 points in the victory. Parrish also pulled down a game high seven rebounds while Butler dished out a game high four assists.

As a team, SDSU shot 53% from the field while holding Fresno State to 35% shooting. The Aztecs also dominated the glass, 39-28 with 31 coming on the defensive end.

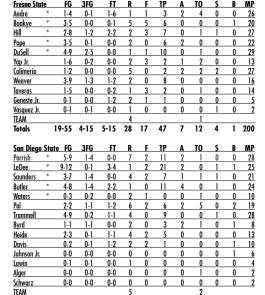
Fresno State (7-7, 0-1 MW) put points on the board first, but the Scarlet and Black responded with a 9-0 run to put them in front by eight. From there, SDSU never looked back taking a 13-point lead into halftime.

Similar to how the night started, the Bulldogs scored first coming out of the break, but the Aztecs responded with another huge scoring run to give themselves a 20-point advantage by the first media timeout of the second half.

The lead never dropped below 20 the rest of the night as the Aztecs cruised to a 74-47 win for their ninth consecutive victory over Fresno State.

It also marks the largest margin of victory over the Bulldogs since Jan 6, 1940, the second-ever meeting between the two proarams.

Up next for San Diego State is UNLV on Saturday. Tip-off from Steve Fisher Court at Vieias Arena will be at 1 p.m. on CBS.



Halftime: San Diego State 39, Fresno State 26. FG%: San Diego State 52.6, Fresno State 34.5. 3FG%: Fresno State 26.7, San Diego State 22.7. FT%: San Diego State 75.0, Fresno State 33.3. Officials: Gregory Nixon, DG Nelson, Mike Littlewood. Technicals: None.

74 13 12

30-57 5-22 9-12 39 13

Totals



### GAME 15

### San Diego State 72 UNLV 61

Jan. 6, 2024 | San Diego, Calif. Viejas Arena | Att.: 12,414

SAN DIEGO — San Diego State took control from the opening tip and never looked back in a 72-61 victory over UNLV on Saturday afternoon.

Jaedon LeDee led the game with 20 points and 11 rebounds for his seventh double-double of the season. The senior forward nearly had the double-double in the first half alone with 11 points and eight boards at the half.

Micah Parrish and Darrion Trammell each reached double-figures as well with 14 and 10, respectively.

The Aztecs (13-2, 2-0 Mountain West) jumped out to a commanding 15-point lead through the first seven minutes of the contest. In that stretch, they shot 6-of-9 (66.7%) from the field while the defense held the Rebels (7-6, 0-1 MW) to a measly 1-of-11 (9.1%). At the break, the SDSU defense was holding UNLV to just 14% shooting from the field leading to a 10-point advantage for the Scarlet and Black.

UNLY came out of halftime with a 13-6 scoring run to shrink the Aztec lead to six points, but that is the closest they would get as San Diego State took their advantage back into double-digits and cruised the rest of the way for the 71-61 victory.

Up next for San Diego State is their first road competition of Mountain West play as they head to San Jose State for a matchup with the Spartans. Tip will be at 8 p.m. on CBS Sports Network.

UNLV		FG	3FG	FT	R	F	TP	A	TO	S	В	MP
Hill	*	3-5	0-1	0-0	2	1	6	1	1	1	0	14
Ka. Boone	*	3-5	0-0	2-2	- 1	3	8	2	4	1	- 1	27
Webster	*	3-10	3-8	0-0	2	3	9	2	1	0	0	31
Thomas Jr.	*	6-15	1-6	0-4	3	2	13	5	1	2	0	38
Rodriguez	*	5-13	3-8	0-0	5	5	13	0	1	1	1	32
Cottrell		0-0	0-0	0-0	0	_1_	0	0	0	0	0	3
Ke. Boone		1-4	1-4	3-4	6	5	6	0	2	0	0	21
Johnson III		0-3	0-3	0-0	0	0	0	0	0	0	0	13
Whaley Jr.		2-3	0-0	2-2	5	4	6	0	2	2	1	18
Nowell		0-0	0-0	0-0	2	0	0	0	0	0	0	2
TEAM					2				2			
Totals		23-58	8-30	7-12	28	24	61	10	14	7	3	200
San Diego	Sto	ıte FG	3FG	FT	R	F	TP	A	TO	s	В	MP
<u>San Diego</u> Parrish	Sto *	te FG 5-8	<b>3FG</b> 2-5	FT 2-2	<b>R</b> 2	<b>F</b> 2	<b>TP</b>	<b>A</b>	<b>TO</b>	<b>S</b>	<b>B</b>	MP 25
Parrish	*	5-8	2-5	2-2	2	2	14	0	1	3	0	25
Parrish LeDee	*	5-8 8-14	2-5 0-1	2-2 4-9	2	2	14 20	0	1 4	3	0	25 33
Parrish LeDee Saunders	*	5-8 8-14 1-2	2-5 0-1 1-2	2-2 4-9 2-2	2 11 2	2 3 1	14 20 5	0 0 2	1 4	3 3 0	0 0	25 33 20
Parrish LeDee Saunders Butler	* * *	5-8 8-14 1-2 1-3	2-5 0-1 1-2 0-1	2-2 4-9 2-2 3-4	2 11 2 0	2 3 1 3	14 20 5 5	0 0 2 3	1 4	3 3 0	0 0 1	25 33 20 28
Parrish LeDee Saunders Butler Trammell Waters Byrd	* * *	5-8 8-14 1-2 1-3 3-10 2-6 2-3	2-5 0-1 1-2 0-1 1-3	2-2 4-9 2-2 3-4 3-3 3-3 2-2	2 11 2 0 2	2 3 1 3 2 2 0	14 20 5 5 10 10	0 0 2 3	1 4 2 1 1	3 0 0 2 2	0 0 1 0	25 33 20 28 29
Parrish LeDee Saunders Butler Trammell Waters	* * *	5-8 8-14 1-2 1-3 3-10 2-6	2-5 0-1 1-2 0-1 1-3 0-1	2-2 4-9 2-2 3-4 3-3 3-3	2 11 2 0 2	2 3 1 3 2 2	14 20 5 5 10	0 0 2 3 1	1 4 2 1 1	3 3 0 0 2 2	0 0 1 0 0	25 33 20 28 29 22
Parrish LeDee Saunders Butler Trammell Waters Byrd	* * *	5-8 8-14 1-2 1-3 3-10 2-6 2-3	2-5 0-1 1-2 0-1 1-3 0-1 1-2	2-2 4-9 2-2 3-4 3-3 3-3 2-2	2 11 2 0 2 2 2	2 3 1 3 2 2 0	14 20 5 5 10 10	0 0 2 3 1 1 0	1 4 2 1 1	3 0 0 2 2	0 0 1 0 0 0	25 33 20 28 29 22 16
Parrish LeDee Saunders Butler Trammell Waters Byrd Pal	* * *	5-8 8-14 1-2 1-3 3-10 2-6 2-3 0-2	2-5 0-1 1-2 0-1 1-3 0-1 1-2 0-1	2-2 4-9 2-2 3-4 3-3 3-3 2-2 7-8	2 11 2 0 2 2 2 4 6	2 3 1 3 2 2 2 0 3	14 20 5 5 10 10 7	0 0 2 3 1 1 0	1 4 2 1 1 1 1 3	3 0 0 2 2 2 0	0 0 1 0 0 0	25 33 20 28 29 22 16 20
Parrish LeDee Saunders Butler Trammell Waters Byrd Pal Heide	* * *	5-8 8-14 1-2 1-3 3-10 2-6 2-3 0-2 0-0	2-5 0-1 1-2 0-1 1-3 0-1 1-2 0-1 0-0	2-2 4-9 2-2 3-4 3-3 3-3 2-2 7-8 0-0	2 11 2 0 2 2 2 4 6	2 3 1 3 2 2 0 3 2	14 20 5 5 10 10 7 7	0 0 2 3 1 1 0 0	1 4 2 1 1 1 1 3	3 0 0 2 2 2 0 0	0 0 1 0 0 0 0	25 33 20 28 29 22 16 20 5

Halftime: San Diego State 35, UNLV 25. FG%: San Diego State 45.8, UNLV 39.7. 3FG%: San Diego State 31.3, UNLV 26.7. FT%: San Diego State 76.7, UNLV 58.3. Officials: Michael Reed, Eric Curry, Kristyne Esparza. Technicals: None.



# GAME 16 No. 19 San Diego State 81 San Jose State 78

Jan. 9, 2024 | San Jose, Calif. The Event Center | Att.: 4,299

SAN JOSE, Calif. — Jaedon LeDee had 31 points and 10 rebounds, and No. 19 San Diego State held off San Jose State 81-78 on Tuesday night for its seventh straight win.

LeDee, the Mountain West's leading scorer at 21.4 points per game, has scored at least 20 in four straight games.

"Just credit to the work and my God-given ability," LeDee said. "Coaches put me in great positions to be successful, and credit to them as well."

Lamont Butler added 16 points and Micah Parrish had 13 for the Aztecs (14-2, 3-0 Mountain West).

Jay Pal scored 10 points and blocked a potential tying layup by Trey Anderson with three seconds remaining to secure the victory for San Diego State.

"He went from goat, and I'm not saying greatest of all-time, to hero," Aztecs coach Brian Dutcher joked. "He basically messed the (defensive) switch up. ... To his credit, he kept playing and made a timely block."

Alvaro Cardenas led the Spartans (7-9, 0-3) with 21 points and six assists, but San Jose State lost its third in a row.

Myron Amey Jr. added 20 points and Tibet Gorener had 15.

San Jose State forced a shot clock violation with 13.6 seconds remaining to get the ball trailing 80-78. Cardenas found Anderson inside, but Pal swatted away his layup attempt and Butler recovered the loose ball for the Aztecs.

Butler was fouled and made one of two free throws. Diogo Seixas attempted a full-court heave for the tie but missed wide left.

"As crazy as it may sound, this is exactly how I thought the game would go," Dutcher said. "They're dynamic offensively. ... Tim Miles has got a good team this year. They just have not won the close game. And that's the difference between having the year we're having and the year they're having."

San Diego State won the rebound battle 37-28 and outscored San Jose State 38-24 in the paint.

The game featured 15 lead changes and 14 ties.

The Aztecs have won 12 in a row against the Spartans and 18 of 19 since San Jose State joined the Mountain West in 2013.

The Aztecs survived a scare to keep a couple of streaks alive. They've won 19 straight games when leading at halftime and 19 in a row when leading with five minutes remaining. San Diego State led 42-41 at the half and 70-67 with five minutes left.

San Diego St	ate	FG	3FG	FT	R	F	TP	Α	TO.	S	В	MP
Parrish	*	5-9	1-4	2-4	1	4	13	3	0	1	1	27
LeDee	*	8-14	1-2	14-19	10	3	31	2	3	0	0	36
Saunders	*	1-5	0-3	0-0	5	- 1	2	- 1	2	2	0	13
Butler	*	6-10	2-4	2-3	2	0	16	- 1	- 1	1	0	30
Waters	*	3-8	1-3	0-0	- 1	1	7	- 1	0	0	-1	34
Pal		3-6	1-1	3-3	9	4	10	0	0	0	2	22
Trammell		0-3	0-1	0-0	0	3	0	2	0	0	0	20
Byrd		0-1	0-0	0-0	3	2	0	0	0	0	0	13
Heide		1-1	0-0	0-0	1	1	2	0	- 1	0	0	4
TEAM					5				- 1			
Totals	2	7-57	6-18	21-29	37	19	81	10	8	4	4	200
San Jose St	ate	FG	3FG	FT	R	F	TP	Α	TO.	S	В	MP
Gorener	*	4-9	4-8	3-5	2	3	15	0	_1_	0	0	35
T. Anderson	*	3-11	0-3	5-5	6	3	_11_	3	0	_1_	0	36
Diongue	*	1-1	0-0	0-0	4	5	2	0	1	0	0	13
Amey Jr.	*	5-12	2-7	8-8	3	2	20	2	3	2	0	36
Cardenas	*	6-13	3-7	6-6	4	2	21	6	2	0	0	39
Humer		0-0	0-0	0-0	_1_	4	0	0	_1_	0	0	12
G. Anderson		2-2	0-0	0-0	0	0	4	0	0	0	0	9
Seixas		2-6	0-2	1-1	2	3	5	1	0	0	0	16
Davis		0-0	0-0	0-0	1	_1_	0	_1_	0	0	0	5
TEAM					5				2			
Totals	2	3-54	9-27	23-25	28	23	78	13	10	3	0	200

Halftime: San Diego State 42, San Jose State 41. FG%: San Diego State 47.4, San Jose State 42.6. 3FG%: San Diego State 33.3, San Jose State 33.3. FT%: San Jose State 92.0, San Diego State 72.4 Officials: Verne Harris, Courtney Holmes, Frank Harvey. Technicals: Trammell, San Diego State (1st, 11:32).



### **GAME 17**

### New Mexico 88 No. 19 San Diego State 70

Jan. 13, 2024 | Albuquerque, N.M. The Pit | Att.: 15,437

ALBUQUERQUE, N.M. — Jaelen House scored 26 points as New Mexico beat No. 19 San Diego State 88-70 Saturday, ending the Aztecs' seven-game winning streak.

"Hats off to the Lobos. They've done what they're supposed to do. They held home court in the Mountain West," said Head Coach Brian Dutcher following the game. "We're going to have an NBA mentality. We're going to learn from up, we're going to put it behind us. We'll get ready for Nevada and our next game."

Jamal Mashburn Jr. added 19 for New Mexico (14-3, 2-2) and JT Toppin had 17 points and 16 rebounds.

Jaedon LeDee led the Aztecs (14-3, 3-1) with 15 points while Miles Byrd scored a career-high 13 points and Darrion Trammell chipped in 12.

The difference in the game was at the foul line, where the Lobos made 21 of 31 attempts. San Diego State was 11 of 20.

The Aztecs struggled with foul issues throughout the game, with starters Lamont Butler, Reese Waters and Micah Parrish spending significant time on the bench.

"I mean, obviously, we saw a couple guys I haven't seen, but it's a hard job. Officiating is a hard job," added Dutcher. "They do the best they can and sometimes the environment affects them too. Sometimes it doesn't, but I thought they did as good a job as they could. Obviously, we're wishing we got to the foul line more in the first half. Especially Jaedon [LeDee], he draws a lot of contact and just because you're big and strong doesn't mean you're not getting fouled. They just don't want to call as much when you're big and strong. Hopefully he'll get some more calls in our next game."

The game turned with five minutes remaining in the first half when New Mexico went on a 17-0 run, reversing a 35-23 San Diego State lead that was built on two 8-2 runs.

Trailing 40-37 at the half, the Aztecs never got any closer after the break. The Lobos took control with an 11-1 run seven minutes into the half and their advantage never fell below double digits.

San Diego State hosts Nevada at 8 p.m. PT on Wednesday night at Viejas Arena. There will be a halftime ceremony to hang the jerseys of Michael Cage, Milky Phelps and Judy Porter in the rafters of Viejas Arena next to Kawhi Leonard's #15 jersey. The game will be broadcast on CBS Sports Network and San Diego Sports 760.

San Diego Stat	e FG	3FG	FT	R	F	TP	Α	TO	S	В	MP
Parrish *	2-7	0-3	2-2	5	5	6	1	2	0	0	17
<u>LeDee</u> *	6-15	0-0	3-3	6	_1_	15	4	4	0	0	36
Saunders *	2-4	1-2	0-0	4	_1_	5	2	0	0	0	23
Butler *	2-5	0-1	3-6	0	4	7	5	2	1_	0	27
Waters *	2-8	2-5	0-1	9	3	6	0	0	1	0	26
Trammell	5-11	1-5	1-2	2	2	12	3	2	2	0	31
Pal	1-4	0-2	2-3	4	_1_	4	0	2	0	_1_	17
Byrd	5-9	3-4	0-1	3	4	13	0	0	2	0	19
Heide	1-1	0-0	0-2	2	_1_	2	0	0	0	0	4
TEAM				2				1_			
Totals	26-64	7-22	11-20	37	22	70	15	13	6	1	200
New Mexico	FG	3FG	FT	R	F	TP	A_	TO_	S	В	MP.
Toppin *	8-15	0-1	1-10	16	3	17	_1_	_1_	2	5	31
Jr. Joseph *	1-3	0-0	0-0	8	4	2	0	0	_1_	5	26
Dent *	1-8	0-3	4-4	4	1	6	4	2	0	1	34
Mashburn Jr. *	7-17	1-6	4-4	4	2	19	2	3	0	0	30
House *	7-16	4-9	8-8	6	3	26	5	1_	3	_1_	33
<u>Washington</u>	2-4	0-2	0-0	3	2	4	0	_1_	2	_1_	17
Amzil	3-4	2-3	4-5	4	3	12	0	2	0	_1_	19
Baker Jr.	0-0	0-0	0-0	0	0	0	0	0	0	0	4
<u>Mushila</u>	0-0	0-0	0-0	0	0	0	0	0	0	0	1
<u>Forsling</u>	1-1	0-0	0-0	0	0	2	0	0	0	0	4
<u>Webb</u>	0-0	0-0	0-0	0	0	0	0	0	0	0	1
TEAM				2				0			
Totals	30-68	7-24	21-31	47	18	88	12	10	8	14	200

Halftime: New Mexico 40, San Diego State 37. FG%: New Mexico 44.1, San Diego State 40.6. 3FG%: San Diego State 31.8, New Mexico 29.2. FT%: New Mexico 67.7, San Diego State 55.0 Officials: Mike Littlewood, Chance Moore, Tommy Johnson. Technicals: Amzil, New Mexico (2nd, 11:52); House, New Mexico (2nd, 200); Parrish, San Diego State (2nd, 200).



### **GAME 18**

### San Diego State 71 Nevada 59

Jan. 17, 2024 | San Diego, Calif. Viejas Arena | Att.: 12,414

SAN DIEGO — San Diego State topped Nevada 71-59 on Wednesday night to move to a perfect 12-0 against the Wolf Pack in Viejas Arena during the Mountain West era.

The Aztecs (15-3, 4-1 Mountain West) dominated the glass, outrebounding the Wolf Pack (15-3, 2-2 MW) 44-25 including a 20-7 advantage on the offensive end. San Diego State also owned a 15-2 advantage in fast break points and made 22 free throws compared to Nevada's seven from the stripe.

The game started with a Nevada score on the first possession of the night, but the Aztecs responded with 10 unanswered points to take control early. They would have a hot hand for the entirety of the first half, shooting 52.0% (13-of-25) from the field while holding the Wolf Pack to 37.5% (9-of-24) including 0-of-10 from beyond the arc. It led to a 14-point SDSU advantage heading into halftime

However, Nevada came out of the break red hot, hitting 10 of their first 13 shots in the second half to tie the game with 11 minutes remaining.

In need of a momentum change, Lamont Butler managed a strip steal and fastbreak the other direction for a layup to end the SDSU scoring drought immediately followed by a Reese Waters three-pointer from to force a Nevada timeout.

The Wolf Pack came out of their personal timeout and scored five straight points of their own to even the score once again. After the under-eight media timeout, Jaedon LeDee took over with a 6-0 scoring run by himself to put the Aztecs back in front for good.

San Diego State wrapped up the night on a 18-6 scoring run to polish off their 71-59 triumph for their fourth win in Mountain West play.

LeDee recorded his ninth double-double of the year, leading the game with 22 points and 12 rebounds. It is his sixth game this season with at least 20 points and 10 rebounds.

Waters and Jay Pal nearly recorded double-doubles of their own in the win. Waters finished the night with 14 points and seven rebounds while Pal had eight points and 10 rebounds.

The Aztecs are back on the road for their next game heading into Idaho for a matchup against Boise State. Tipoff will be at 10 a.m. PT on CBS.

Nevada		FG	3FG	FT	R	F	TP	Α	TO	S	В	MP
Coleman	*	6-10	4-7	0-2	4	1	16	0	1	1	-1	32
Davidson	*	1-4	0-2	0-0	2	3	2	1	1	0	0	25
Hymes	*	3-3	0-0	2-6	3	5	8	0	1	0	0	15
Lucas	*	3-10	1-6	2-2	4	4	9	0	1	2	0	33
Blackshear	*	6-12	0-1	2-5	5	4	14	7	3	3	0	32
Foster		1-3	1-3	0-0	3	4	3	2	1	1	-1	23
McIntosh		0-2	0-1	1-2	- 1	2	1	1	2	0	0	20
Gardner		2-3	0-1	0-0	2	0	4	0	1	0	1	- 11
Pope		0-0	0-0	0-0	0	2	0	0	0	0	0	2
Rolison		1-4	0-2	0-0	0	0	2	0	1	1	0	6
TEAM					1				2			
Totals		23-51	6-23	7-17	25	25	59	11	14	8	3	200
San Diego	Sta	te FG	3FG	FT	R	F	TP	A	TO	s	В	MP
<u>San Diego</u> Parrish	Sta *	te FG 2-8	<b>3FG</b>	<b>FT</b> 3-4	<b>R</b>	<b>F</b>	<b>TP</b>	<b>A</b> 2	<b>TO</b>	<u>s</u>	<b>B</b>	<u>MP</u>
	Sta *								<b>TO</b>			
Parrish	*	2-8	1-5	3-4	3	3	8	2	1	2		26
Parrish LeDee	*	2-8 7-9	1-5 0-0	3-4 8-12	3 12	3	8 22	2	1	2	0	26 37
Parrish LeDee Saunders	*	2-8 7-9 1-5	1-5 0-0 0-2	3-4 8-12 0-0	3 12 2	3 2 2	8 22 2	2 0 0	1 5 0	2 3 0	0 1 0	26 37 22
Parrish LeDee Saunders Butler	* * *	2-8 7-9 1-5 4-9	1-5 0-0 0-2 0-2	3-4 8-12 0-0 2-6	3 12 2 4	3 2 2 2 3	8 22 2 10	2 0 0 3	1 5 0	2 3 0 2	0 1 0	26 37 22 35
Parrish LeDee Saunders Butler Waters	* * *	2-8 7-9 1-5 4-9 3-10	1-5 0-0 0-2 0-2 2-6	3-4 8-12 0-0 2-6 6-8	3 12 2 4 7	3 2 2 3 3	8 22 2 10 14	2 0 0 3	1 5 0 0	2 3 0 2 0	0 1 0 0	26 37 22 35 33
Parrish LeDee Saunders Butler Waters Pal	* * *	2-8 7-9 1-5 4-9 3-10 3-5	1-5 0-0 0-2 0-2 2-6 1-2	3-4 8-12 0-0 2-6 6-8 1-2	3 12 2 4 7	3 2 2 3 3	8 22 2 10 14 8	2 0 0 3 1	1 5 0 0 0 3	2 3 0 2 0	0 1 0 0 0	26 37 22 35 33 21
Parrish LeDee Saunders Butler Waters Pal Heide	* * *	2-8 7-9 1-5 4-9 3-10 3-5 0-0	1-5 0-0 0-2 0-2 2-6 1-2 0-0	3-4 8-12 0-0 2-6 6-8 1-2 0-0	3 12 2 4 7 10	3 2 2 3 3 2 1	8 22 2 10 14 8	2 0 0 3 1 0	1 5 0 0 0 3	2 3 0 2 0 0	0 1 0 0 0	26 37 22 35 33 21 6

Halftime: San Diego State 38, Nevada 24. FG%: Nevada 45.1, San Diego State 41.5. 3FG%: Nevada 26.1, San Diego State 23.8. FT%: San Diego State 64.7, Nevada 41.2. Officials: Gregory Nixon, Paul Szek, Deron White. Technicals: None.



# GAME 19 Boise State 67 San Diego State 66

Jan. 20, 2024 | Boise, Idaho ExtraMile Arena | Att.: 11,705

BOISE, Idaho — O'Mar Stanley's 17 points helped Boise State defeat San Diego State 67-66 at ExtraMile Arena on Saturday.

Boise State survived a late game comeback by SDSU. The Aztecs went on a 12-4 run over the final two minutes but ran out of time, falling by one. San Diego State's defense held the Broncos to just one made field goal over the final 5:30 of the game.

"Basketball is a game of runs," said Head Men's Basketball Coach Brian Dutcher following the game. "Like I said, we didn't get the stops we needed down the stretch, and they did. We have to get stops. It's a hard thing to do. It's easy to say it's a hard thing to do. We need to get timely stops in close games. I don't want to put down our defense like it wasn't good. It was good. It wasn't good with the game on the line. It wasn't what it needed to be to win on the road."

Stanley added seven rebounds for the Broncos (13-5, 4-1 Mountain West Conference). Roddie Anderson III scored 14 points while going 5 of 15 from the floor, including 1 for 4 from 3-point range, and 3 for 4 from the line. Chibuzo Agbo was 2 of 6 shooting, including 1 for 5 from 3-point range, and went 6 for 8 from the line to finish with 11 points.

The Aztecs (15-4, 4-2) were led by Jaedon LeDee, who recorded 13 points and eight rebounds. Reese Waters added 10 points for San Diego State. In addition, Darrion Trammell had nine points and six rebounds.

Boise State went into the half leading San Diego State 34-31 due to ten points from Stanley in the first half. The game featured ten lead changes but San Diego State only led for three minutes. The Aztecs outscored the Broncos 16-3 on fast breaks and 24-10 off the bench but it was not enough.

SDSU outshot Boise State from the field (43.1 percent-39.3 percent) and the free throw line (84.2 percent-70.0 percent) but the Broncos were better from deep (37.5 percent-25.0 percent). San Diego State had two more rebounds (34-32).

Next up for the Aztecs is a home game against Wyoming at Viejas Arena on Tuesday, January 23 at 6 p.m. The game will be broadcast on CBS Sports Network and San Diego Sports 760.

San Diego Sta	te FG	3FG	FT	R	F	TP	A	TO	s	В	MP
Parrish *	3-7	1-4	0-0	5	5	7	0	1	0	1	30
LeDee *	4-9	0-1	5-7	8	3	13	1	4	0	1	38
Saunders *	1-3	1-3	0-0	4	1	3	0	0	1	0	18
Butler *	3-6	1-4	2-2	4	3	9	2	2	1	0	29
Waters *	4-8	2-3	0-0	3	0	10	1	2	0	0	26
Trammell	4-8	1-5	0-0	6	- 1	9	2	0	0	0	25
Pal	1-3	0-1	4-4	3	3	6	0	2	1	_1_	15
Byrd	0-4	0-3	4-4	1	2	4	0	2	1	0	- 11
<u>Heide</u>	2-3	0-0	1-2	0	1	5	0	0	0	1	7
Johnson Jr	0-0	0-0	0-0	0	0	0	0	0	0	0	1
TEAM				0				0			
Totals	22-51	6-24	16-19	34	19	66	6	13	4	4	200
Boise State	FG	3FG	FT	R	F	TP	A	TO	s	В	MP
Stanley *	6-10	3-3	2-2	7	3	17	1	4	1	1	33
Degenhart *	5-9	0-1	1-2	4	- 1	- 11	0	0	1	0	33
Anderson III *	5-15	1-4	3-4	0	3	14	2	3	1	0	32
Agbo *	2-6	1-5	6-8	6	3	- 11	1	2	1	0	33
Rice *	1-8	1-6	1-2	7	4	4	3	1	1	0	33
Martin	1-2	1-1	1-2	3	1	4	2	0	1	0	14
Whiting	1-4	1-2	0-0	0	2	3	2	- 1	0	0	16
Meadow	1-2	1-2	0-0	0	0	3	0	0	0	0	6
TEAM				5				1			
Totals	22-56	9-24	14-20	32	17	67	11	12	6	- 1	200

Halftime: Boise State 34, San Diego State 31. FG%: San Diego State 43.1, Boise State 39.3.
3FG%: Boise State 37.5, San Diego State 25.0. FT%: San Diego State 84.2, Boise State 70.0
Officials: Randy McCall, Eric Curry, Gerry Pollard. Technicals: LeDee, San Diego State (1st, 9:11).



### GAME 20

### San Diego State 81 Wyoming 65

Jan. 23, 2024 | San Diego, Calif. Viejas Arena | Att.: 12,414

SAN DIEGO — San Diego State put together a dominant second half en route to an 81-65 victory over Wyoming at Steve Fisher Court at Vieigs Arena on Tuesday night.

After shooting 36.8 percent from the field through the first 20 minutes of play, the Aztecs (16-4, 5-2 Mountain West) shot a blistering 18-of-27 (66.7 percent) in the second half. San Diego State also forced Wyoming (10-9, 3-3 MW) to make 15 turnovers on the night leading to a 19-0 points off turnover advantage.

The night started as a back-and-forth battle as the first half saw 12 lead changes and seven ties. Ultimately, the Aztecs went into the break with a two-point lead, scoring six unanswered to close the half capped off by another Darrion Trammell halftime buzzer beater.

"These guys are veterans. You don't have to say a whole lot at halftime," said Head Coach Brian Dutcher following the win. "We just give them a few adjustments. There's no rah-rah pep talk, they're ready to go. They play hard. They know they play the right way. The ball started going, and Darrion Trammell came in and was dynamic offensively. Lamont tied a career-high tonight with 23 points. These guys are hard to guard. They're very good players, so it's not for me to motivate them, it's for me to put them in positions to be successful."

Reese Waters made the first shot of the second half but Wyoming responded with a 9-0 run on three consecutive three-pointers. However, the Aztecs immediately answered with a 9-0 scoring run of their own to reclaim the lead and never looked back. Outscoring the Cowboys by 21 across the final 17:53 of the game, SDSU cruised to their 81-65 victory.

Lamont Butler recorded his second career game with 20-plus points, leading all scorers and matching his career-high with 23. It is the second time this season he has led the Aztecs in scoring with SDSU winning both contests. He filled out the stat sheet with five rebounds, four assists, and three steals.

Jaedon LeDee scored 17 points in the win, his 17th game this season with 15-plus points this season and had a team-high seven rebounds. Trammell also reached double-figures with 12 points on 5-of-6 shooting from the field.

The Aztecs will have the rest of the week and weekend off from game action as they get ready for a trip to Colorado State next Tuesday, Jan. 30. Tip from Fort Collins will be at 7 p.m. MT (6 p.m. PT).

Wyoming		FG	3FG	FT	R	F	TP	Α	TO	S	В	MP
Walters	*	7-15	0-2	4-4	5	4	18	2	3	0	0	31
Powell	*	1-3	0-0	0-0	4	4	2	1	1_	0	0	19
Wenzel	*	0-8	0-6	5-6	8	3	5	0	3	0	0	38
Griffin	*	8-16	5-8	1-1	5	0	22	3	3	0	0	40
Kot	*	6-14	4-9	0-0	4	2	16	0	1_	0	1	40
Kojenets		0-0	0-0	0-0	1	0	0	1	1	0	0	11
Manyawu		1-1	0-0	0-0	5	1	2	1	2	1	0	20
Combs		0-0	0-0	0-0	_1_	0	0	0	0	0	0	2
TEAM					6				1			
Totals		23-57	9-25	10-11	39	14	65	8	15	1	1	200
San Diego	Sto	ate FG	3FG	FT	R	F	TP	A	TO	S	В	MP
Parrish	*	3-8	1-5	2-2	3	2	9	2	0	1	2	30
LeDee	*	6-13	1-3	4-7	7	1	17	- 1	0	2	1	36
Saunders	*	3-9	3-8	0-0	5	0	9	2	0	_1_	0	22
<u>Butler</u>	*	10-14	2-6	1-2	5	2	23	4	0	3	0	30
Waters	*	3-7	0-3	0-0	0	1	6	0	0	0	0	27
Pal		0-5	0-3	0-0	1_	1	0	1	2	1	2	10
Trammell		5-6	1-1	1-1	3	3	12	1	0	1	0	27
Byrd		1-2	0-1	1-1	_1_	0	3	2	0	1	0	11
Heide		0-0	0-0	0-0	1	4	0	0	0	0	1	5
Johnson Jr.		1-1	0-0	0-0	0	1	2	0	0	0	0	3
TEAM					3				0			
Totals		32-65	8-30	9-13	29	15	81	13	2	10	6	200

Halftime: San Diego State 34, Wyoming 32. FG%: San Diego State 49.2, Wyoming 40.4. 3FG%: Wyoming 36.0, San Diego State 26.7. FT%: Wyoming 90.9, San Diego State 69.2. Officials: Tony Padilla, Verne Harris, Doug Shows. Technicals: None.



### **GAME 21**

### San Diego State 71 Colorado State 79

Jan. 30, 2024 | Fort Collins, Colo. Moby Arena | Att.: 8,093

FORT COLLINS, Colo. — Isaiah Stevens and Nique Clifford each scored 20 points as Colorado State knocked off San Diego State 79-71 at Moby Arena on Tuesday evenina.

After trailing by as many as 14 points, San Diego State came all the way back to take the lead at 61-60 with seven minutes and change remaining in the game. However, Colorado State came back with a 19-10 run to close out an eight point win.

"We have to execute. They executed," said SDSU Head Coach Brian Dutcher following the defeat. "They did enough to win and 15 turnovers is too many after two last game. They had 10. They shot 54 percent. They're a good team. I mean, this was a ranked team a week ago, on their home court."

Clifford added ten rebounds for the Rams (16-5, 4-4 Mountain West Conference). Stevens tacked on six rebounds to lead CSU. Joel Scott (15 points) and Isaiah Strong (10 points) also finished in double figures for Colorado State.

The Aztecs (16-5, 5-3) were led by Reese Waters, who scored 17 points on 7-of-9 shooting while making all three of his three point attempts. Lamont Butler added 16 points, five rebounds and four assists just a game after matching a career-high with 23 points. Jaedon LeDee posted 13 points and seven rebounds to continue his streak of ten or more points in every game this season. LeDee's first basket of the night made him a member of the 1,000 point club, with 708 of those points coming over his past two seasons in the Scarlet and Black.

SDSU outshot Colorado State from beyond the arc (43.5 percent-33.3 percent) and the free throw line (100.0 percent-72.7 percent) but the Rams were better from the field (53.8 percent-45.0 percent). San Diego State had three more rebounds (31-28).

San Diego State returns to Viejas Arena to play No. 17-ranked Utah State on Saturday, February 3 at 12:30 p.m. The game will be broadcast on FOX and San Diego Sports 760.

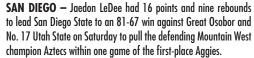
San Diego	State	e FG	3FG	FT	R	F	TP	Α	TO.	S	В	MP
Parrish	*	2-8	2-8	3-3	3	3	9	0	0	0	0	20
<u>LeDee</u>	*	6-11	0-0	1-1	7	_1_	13	2	3	2	0	33
Saunders	*	1-3	0-2	0-0	3	2	2	_1_	4	1	0	18
Butler	*	6-15	3-5	1-1	5	_1_	16	4	4	4	0	30
Waters	*	7-9	3-3	0-0	4	2	17	0	_1_	0	0	30
Pal		0-0	0-0	2-2	0	0	2	1	0	0	0	9
Trammell		1-8	1-3	0-0	3	2	3	4	2	0	0	21
Byrd		4-6	1-2	0-0	2	2	9	2	0	1	1	23
Heide		0-0	0-0	0-0	1	3	0	0	1	0	1	17
TEAM					3				0			
Totals		27-60	10-23	7-7	31	16	71	14	15	8	2	200
<u>Colorado</u>	State	e FG	3FG	FT	R	F	TP	A	TO	S	В	MP
Scott	*	4-7	2-3	5-10	3	2	15	2	2	_1_	0	30
<u>Cartier</u>	*	2-5	0-2	2-2	2	0	6	2	0	_1_	_1_	29
Strong	*	3-6	0-3	4-4	3	0	10	2	0	_1_	_1_	32
Stevens	*	8-14	3-6	1-1	3	2	20	6	3	3	0	37
<u>Clifford</u>	*	8-11	2-4	2-3	10	4	20	5	2	4	_1_	30
Lake		2-3	0-1	0-0	_1_	_1_	4	_1_	2	0	0	15
<u>Palmer</u>		1-5	0-1	0-0	2	0	2	0	0	_1_	0	10
Mbemba		0-0	0-0	0-0	_1_	2	0	0	1_	0	0	11
Evans		0-0	0-0	2-2	0	0	2	0	0	0	0	4
<u>Johnson</u>		0-1	0-1	0-0	0	0	0	0	0	0	0	3
TEAM					3				0			
Totals		28-52	7-21	16-22	28	11	79	18	10	11	3	200

Halftime: Colorado State 37, San Diego State 29. FG%: Colorado State 53.8, San Diego State 45.0. 3FG%: San Diego State 43.5, Colorado State 33.3. FT%: San Diego State 100.0, Colorado State 72.7 Officials: Randy Richardson. Michael Reed. Michael Irvina. Technicals: None.



### San Diego State 81 No. 17 Utah State 67

Feb. 3, 2024 | San Diego, Calif. Viejas Arena | Att.: 12,414



LeDee scored nine points in the second half of the showdown between the conference's top two scorers and rebounders. Osobor had 17 points and seven rebounds for the surprise conference leaders, who were picked ninth in the preseason media poll.

The Aztecs (17-5, 6-3 Mountain West) beat the Aggies (19-3, 7-2) for the fifth straight time. That streak includes a win in the conference tournament championship game, and the Aztecs went on to reach their first Final Four, where they lost to UConn in the national championship game.

Jay Pal scored a season-high 16 points to go with seven rebounds for the Aztecs while Micah Parrish added 14 and Darrion Trammell had 12.

SDSU has won 33 straight games when a loss is followed by a home game.

Mason Falslev scored 16 and Darius Brown II had 13 for Utah State.

SDSU took a 42-36 halftime lead on Reese Waters' corner 3-pointer with four seconds left.

LeDee took over by scoring nine points in the first 4 1/2 minutes of the second half, including a 3-pointer, to help the Aztecs take a 54-44 lend

The Aggies pulled within seven points with seven minutes to go before Elijah Saunders made consecutive shots for the Aztecs, including a 3-pointer that pushed the lead to 70-58.

While the big matchup was LeDee vs. Osobor, Dutcher shook up his lineup by starting Pal and Trammell over Parrish and Saunders.

The Aztecs improved to 10-0 at home against Utah State since it joined the Mountain West in 2013-14. Eight have been by double digits.

San Diego State held a 39-30 rebounding margin in the game. The Aztecs outshot the Aggies from the field (47.3%-41.0%) and from deep (45.0%-26.1%) while USU was better from the free throw line (84.6%-71.4%).

Next up for San Diego State is a road game at Air Force on Tuesday night, February 6, at 8:30 p.m. MT/7:30 p.m. PT. The game will be broadcast on FS1 and San Diego Sports 760.

<b>Utah State</b>		FG	3FG	FT	R	F	TP	Α	TO	S	В	MP
<b>O</b> sobor	*	8-14	0-2	1-1	7	4	17	- 1	0	3	0	37
Johnson	*	3-8	1-4	0-0	1	3	7	1	1	0	1	26
Martinez	*	1-7	1-4	5-7	3	_1_	8	5	4	0	0	36
Brown II	*	4-14	2-7	3-3	8	- 1	13	5	3	3	- 1	40
Falslev	*	7-11	2-3	0-0	5	5	16	1	1	1	0	26
Uduje		1-4	0-1	0-0	- 1	3	2	0	- 1	1	0	16
Templin		1-1	0-0	2-2	0	2	4	0	0	0	2	9
Jackson		0-2	0-2	0-0	0	0	0	1	2	0	0	4
Sakho		0-0	0-0	0-0	1	2	0	1	0	0	0	5
TEAM					4				0			
Totals		25-61	6-23	11-13	30	21	67	15	12	8	4	200
San Diego	Sto	ite FG	3FG	FT	R	F	TP	Α	TO	S	В	MP
Pal	*	5-5	2-2	4-6	7	_1_	16	0	1_	1	_1_	26
LeDee	*	6-13	1-2	3-4	9	3	16	2	5	2	0	35
Butler	*	2-7	0-1	3-4	2	0	7	4	_1_	2	0	30
Trammell	*	3-5	1-2	5-6	2	3	12	3	2	1	1	30
Waters	*	2-8	1-4	2-2	2	0	7	1	0	1	0	25
Parrish		5-11	2-5	2-2	2	4	14	0	0	1	2	21
Byrd		0-1	0-0	0-0	4	- 1	0	0	1	0	1	14
Saunders		3-5	2-4	0-0	- 1	1	8	0	0	0	0	14
Heide		0-0	0-0	1-4	4	0	- 1	0	0	0	0	5
TEAM					6				1			
Totals		26-55	9-20	20-28	30	13	81	10	11	8	- 5	200

Halftime: San Diego State 42, Utah State 36. FG%: San Diego State 47.3, Utah State 41.0. 3FG%: San Diego State 45.0, Utah State 26.1. FT%: Utah State 84.6, San Diego State 71.4. Officials: Deron White, Eric Curry, Jason Garretson. Technicals: None.

# A<sub>F</sub>

### **GAME 23**

### No. 24 San Diego State 77 Air Force 64

Feb. 6, 2024 | USAFA, Colo. Clune Areng | Att.: 1.556

AIR FORCE ACADEMY, Colo. — Reese Waters scored 15 points, making five of San Diego State's season-high 11 3-pointers, and the 24th-ranked Aztecs cruised to a 77-64 win over Air Force on Tuesday night.

The Aztecs (18-5, 7-3 Mountain West) took 5 1/2 minutes to settle in and grab their first lead, but once they did they never looked back. They broke open the game with a 13-0 first-half run and eventually led by 25 in winning their ninth straight over the Falcons (8-14, 1-9).

San Diego State moved into a four-way tie for first place in the conference standings, joining No. 25 New Mexico, No. 22 Utah State and Boise State.

The physical presence of Jaedon LeDee down low proved too much for Air Force to handle as he finished with 14 points and nine rebounds. San Diego State played hounding defense, too, and forced 14 turnovers - including three shot-clock infractions.

Beau Becker and Jeffrey Mills both had 15 points to lead Air Force. Two of the Falcons' top scorers, Rytis Petraitis and Ethan Taylor, were held to a combined 10 points. Petraitis got into foul trouble trying to help contain LeDee.

Micah Parrish added 14 points and Lamont Butler tacked on 11 for the Aztecs. Waters' five 3-pointers were a career-high and the most by an Aztec since the first game of the season on November 6.

San Diego State was dominant in the first half, leading 45-20 at the break. It was the second time since 1996-97 that the Aztecs led a Division One team on the road by that much at halftime. To build that lead, SDSU shot 70.0% from the field, 72.7% from beyond the arc and 75.0% from the free throw line while Air Force turned the hall over 11 times.

The Aztecs outshot the Falcons from the field (51.0%-45.7%) and from the free throw line (72.7%-57.1%) while both teams made half of their three point attempts. San Diego State had more rebounds (29-25) and fewer turnovers (9-14).

San Diego State heads to Reno, Nevada, to face the Wolf Pack on Friday, February 9, at 5 p.m. PT. The game will be broadcast on CBS Sports Network and San Diego Sports 760.

San Diego Sto	ate FG	3FG	FT	R	F	TP	A	TO	S	В	MP
Parrish *	* 4-6	2-3	4-4	1	3	14	2	3	1	0	27
LeDee *	* 4-9	0-0	6-8	9	3	14	2	0	1	0	25
Butler *	* 5-8	0-0	1-2	3	2	-11	- 1	3	1	0	24
Trammell *	* 2-4	2-2	0-0	2	2	6	4	0	2	1	31
Waters *	5-8	5-8	0-0	4	2	15	2	2	1	0	27
Pal	0-2	0-1	1-3	5	1	1	2	0	1	3	20
<u>Heide</u>	3-3	0-0	0-0	0	_1_	6	0	0	0	0	12
Byrd	1-5	1-5	0-0	_1_	_1_	3	0	0	_1_	0	14
Saunders	1-2	1-2	4-4	2	3	7	1	_1_	0	_1_	12
Davis	0-0	0-0	0-1	0	1	0	0	0	0	0	3
Johnson Jr.	0-1	0-0	0-0	0	0	0	0	0	0	0	3
Alger	0-0	0-0	0-0	0	0	0	0	0	0	0	1
Schwarz	0-1	0-1	0-0	1	0	0	0	0	0	0	1
TEAM				1				0			
Totals	25-49	11-22	16-22	29	19	77	14	9	8	5	200
Totals Air Force	25-49 FG	11-22 3FG	16-22 FT	29 R	19 F	77 TP	14 A	9 TO	8 S	5 B	200 MP
	FG				•			-	-	-	
Air Force	<b>FG</b>	3FG	FT	R	F	TP	A	TO	s	В	MP
Air Force Becker *	<b>FG</b> * 5-6 * 0-6	3FG 4-4	FT 1-2	<b>R</b>	F 1	<b>TP</b>	<b>A</b>	<b>TO</b>	<b>S</b>	<b>B</b>	MP 29
Air Force Becker * Petraitis * Taylor * Brown *	FG * 5-6 * 0-6 * 3-12	3FG 4-4 0-0	FT 1-2 4-8	R 4 8	F 1 5	<b>TP</b> 15	A 2 3	<b>TO</b>	S 1 2	<b>B</b> 0	MP 29 30
Air Force Becker * Petraitis * Taylor *	FG 5-6 0-6 3-12 3-5	3FG 4-4 0-0 0-5	FT 1-2 4-8 0-0	R 4 8 4	F 1 5	TP 15 4	A 2 3 2	1 3 0	\$ 1 2	<b>B</b> 0 0 0	MP 29 30 34
Air Force Becker * Petraitis * Taylor * Brown *	FG 5-6 0-6 3-12 3-5	3FG 4-4 0-0 0-5 0-0	FT 1-2 4-8 0-0 3-3	R 4 8 4 3	F 1 5 2 3	TP 15 4 6 9	A 2 3 2 0	1 3 0 2	\$ 1 2 1 0	B 0 0 0	MP 29 30 34 36
Air Force  Becker * Petraitis * Taylor * Brown * Mills *	FG 5-6 0-6 3-12 3-5 5-9	3FG 4-4 0-0 0-5 0-0 3-7	FT 1-2 4-8 0-0 3-3 2-2	R 4 8 4 3 0	F 1 5 2 3 2	TP 15 4 6 9	A 2 3 2 0 3	TO 1 3 0 2 2 2	\$ 1 2 1 0 1	0 0 0 2 0	MP 29 30 34 36 36
Air Force Becker ** Petraitis ** Taylor ** Brown ** Mills ** Boylan	FG * 5-6 * 0-6 * 3-12 * 3-5 * 5-9 1-3	3FG 4-4 0-0 0-5 0-0 3-7 0-1	FT 1-2 4-8 0-0 3-3 2-2 0-0	R 4 8 4 3 0	F 1 5 2 3 2 2	TP 15 4 6 9 15	A 2 3 2 0 3 0	10 1 3 0 2 2	\$ 1 2 1 0 1 0 0	B 0 0 0 2 0	MP 29 30 34 36 36 7
Air Force Becker ** Petraitis ** Taylor ** Brown ** Mills ** Boylan Beasley	FG * 5-6 * 0-6 * 3-12 * 3-5 * 5-9 1-3 0-0	3FG 4-4 0-0 0-5 0-0 3-7 0-1 0-0	FT 1-2 4-8 0-0 3-3 2-2 0-0 0-0	R 4 8 4 3 0 0	F 1 5 2 3 2 2 2 2	TP 15 4 6 9 15 2	A 2 3 2 0 3 0 0 0	10 3 0 2 2 2	\$ 1 2 1 0 1 0 1 1	B 0 0 0 2 0 0	MP 29 30 34 36 36 7 9 10 8
Air Force Becker ** Petraitis ** Iaylor ** Brown ** Mills ** Boylan Beasley Kerney	FG 5-6 0-6 3-12 3-5 5-9 1-3 0-0 2-2	3FG 4-4 0-0 0-5 0-0 3-7 0-1 0-0 2-2	FT 1-2 4-8 0-0 3-3 2-2 0-0 0-0 1-2	R 4 8 4 3 0 0	F 1 5 2 3 2 2 2 1	TP 15 4 6 9 15 2 0 7	A 2 3 2 0 3 0 0 0 0	1 3 0 2 2 0 1	\$ 1 2 1 0 1 0 1 1 1	B 0 0 0 2 0 0 0	MP 29 30 34 36 36 7 9
Air Force Becker ** Petraitis ** Iaylor ** Brown ** Mills ** Boylan Beasley Kerney Giles	FG  * 5-6  * 0-6  * 3-12  * 3-5  * 5-9  1-3  0-0  2-2	3FG 4-4 0-0 0-5 0-0 3-7 0-1 0-0 2-2 1-1	FT 1-2 4-8 0-0 3-3 2-2 0-0 0-0 1-2 1-2	R 4 8 4 3 0 0 0 1 3	F 1 5 2 3 2 2 2 1 1	TP 15 4 6 9 15 2 0 7 6	A 2 3 2 0 3 0 0 0 0 0 0	TO 1 3 0 2 2 0 1 1 1	\$ 1 2 1 0 1 0 1 1 0 0 0 0 0 0 0 0 0 0 0 0	B 0 0 0 2 0 0 0 0	MP 29 30 34 36 36 7 9 10 8
Air Force  Becker ** Petraitis ** Taylor ** Brown ** Mills ** Boylan Beasley Kerney Giles Ruggles	FG * 5-6 * 0-6 * 3-12 * 3-5 * 5-9 1-3 0-0 2-2 2-3 0-0	3FG 4-4 0-0 0-5 0-0 3-7 0-1 0-0 2-2 1-1	FT 1-2 4-8 0-0 3-3 2-2 0-0 0-0 1-2 1-2 0-0	R 4 8 4 3 0 0 0 1 3 0	F 1 5 2 3 2 2 2 1 1 0	TP 15 4 6 9 15 2 0 7 6	A 2 3 2 0 3 0 0 0 0 0 0 0 0 0	10 1 3 0 2 2 2 0 1 1	\$ 1 2 1 0 1 0 1 1 0 0 0 0	B 0 0 0 0 0 0 0 0 0 0 0 0	MP 29 30 34 36 36 7 9 10 8

Halftime: San Diego State 45, Air Force 20. FG%: San Diego State 51.0, Air Force 45.7. 3FG%: San Diego State 50.0, Air Force 50.0. FT%: San Diego State 72.7, Air Force 57.1 Officials: Randy McCall, Shawn Lehigh, Chuck Jones. Technicals: None.



### **GAME 24**

### Nevada 70 No. 24 San Diego State 66

Feb. 9, 2024 | Reno, Nev. Lawlor Events Center | Att.: 11,394

RENO, Nev. — After trailing for the majority of the game, No. 24-ranked San Diego State came back to take a late lead but ran out of steam in overtime, falling 70-66 at Nevada on Friday evenina.

San Diego State (18-6, 7-4 Mountain West) was led by Jaedon LeDee, who scored 20 points and grabbed seven rebounds. Darrion Trammell totaled nine points for the Aztecs while Micah Parrish neared a double-double with nine points and ten rebounds. Parrish and Trammell also combined for eight of SDSU's ten assists.

For the Wolf Pack (19-5, 6-4), Kenan Blackshear scored 22 points including eight of the team's ten points in overtime. Jarod Lucas scored 15 and Nick Davidson tacked on 14.

Nevada led from the first possession of the game until there was 6:46 remaining in regulation, when SDSU evened the score at 46. The Aztecs claimed their first lead on a three-point play by Jay Pal with 3:47. The game remained close, with Nick Davidson making a layup with five seconds remaining to force overtime. San Diego State had a chance to win in regulation but Trammell was unable to get a shot off.

In the overtime period, SDSU started out by scoring the first four points before the Wolf Pack responded with six unanswered to take a two point lead. San Diego State tied things up with a pair of free throws before Tre Coleman scored a go-ahead layup with 12 seconds remaining. Trammell missed a three at the end for SDSU before a Nevada rebound and pair of free throws ended the game.

In a very physical game, San Diego State finished with 27 fouls and Nevada had 25 while both team had a starter foul out (Lamont Butler, SDSU; K.J. Hymes, Nevada). A defensive battle, each team turned the ball over 16 times and struggled from deep, hitting just three 3-pointers each (all in the first half) despite the first three baskets of the game coming from beyond the arc.

As Dutcher alluded to, Nevada outscored SDSU 15-6 on second chance points. The Aztecs outshot the Wolf Pack from the bonus stripe (85.2%-46.2%) but Nevada was better from the field (46.2%-40.8%) and long range (23.1%-15.8%).

San Diego State returns home to Viejas Arena for a pair of big Mountain West matchups next week. SDSU hosts Colorado State at 6 p.m. PT on Tuesday evening and No. 25-ranked New Mexico at 7 p.m. PT on Friday night. Tuesday's game will be televised on CBS Sports Network with a radio broadcast on San Diego Sports 760.

Juli Diego	Jiui	<u> </u>	310					A_	IV		ע	1411
Parrish	*	2-11	1-7	4-4	10	3	9	4	- 1	0	0	38
LeDee	*	4-8	0-0	12-14	7	4	20	- 1	7	1	0	33
Butler	*	2-5	1-2	0-0	0	5	5	0	1	1	0	20
Trammell	*	4-7	0-3	3-4	2	- 1	11	4	3	1	0	41
Waters	*	3-9	1-4	0-0	3	3	7	- 1	0	2	1	29
Pal		1-2	0-0	1-1	2	4	3	0	1	1	2	24
Byrd		0-2	0-2	0-0	2	2	0	0	0	1	0	15
Saunders		2-3	0-1	2-2	3	2	6	0	0	0	0	13
Heide		2-2	0-0	1-2	2	3	5	0	2	0	0	12
TEAM					1				1			
Totals		20-49	3-19	23-27	32	27	66	10	16	7	3	220
Nevada		FG	3FG	FT	R	F	TP	A	TO	s	В	MP
Coleman	*	2-10	1-6	2-2	3	3	7	4	3	2	0	40
Davidson	*	6-10	0-2	2-4	5	4	14	- 1	3	1	0	35
Hymes	*	0-1	0-0	2-4	1	5	2	0	0	0	1	15
Lucas	*	4-9	2-4	5-6	5	4	15	2	1	1	0	39
Blackshear	*	8-15	0-0	6-12	4	4	22	1	6	2	0	33
Foster		0-1	0-0	2-2	6	2	2	4	1	0	0	32
Rolison		2-3	0-0	0-0	2	2	4	2	1	2	0	18
McIntosh		1-2	0-1	0-0	- 1	- 1	2	0	- 1	0	0	9
Gardner		1-1	0-0	0-2	1	0	2	0	0	0	0	4
TEAM					6				0			
Totals		24-52	3-13	19-32	34	25	70	14	16	8	1	220

Halftime: Nevada 30, San Diego State 27. FG%: Nevada 46.2, San Diego State 40.8. 3FG%: Nevada 23.1, San Diego State 15.8. FT%: San Diego State 85.2, Nevada 59.4. Officials: Gregory Nixon. Maraues Petitiarew. Deldre Carr. Technicals: None.



# GAME 25 San Diego State 71 Colorado State 55

Feb. 13, 2024 | San Diego, Calif. Viejas Arena | Att.:12,414

SAN DIEGO — San Diego State overcame a 14-point halftime deficit with a dominant second half to beat Colorado State, 71-55, on Tuesday night. It matches the Aztecs' largest deficit overcome in a victory this season.

The night's scoring started with a Jaedon LeDee dunk on the first possession of the game, but Colorado State responded with a 14-0 scoring run to take a double-digit lead within the first three and a half minutes. The Rams ultimately carried a 14-point lead into the break, giving SDSU their largest halftime deficit in a game this season.

In a tale of two halves, the Scarlet and Black outscored Colorado State 40-11 in the second half on their way to the 16-point victory. It is the second time this season the Aztecs have overcome a 14-point deficit in a victory, while the 11 second half points allowed is the fewest in a half this year.

With 9:47 left in regulation, a pair of Jay Pal free throws gave San Diego State their first lead since the first possession of the game. From that point on, the defense surrendered just three points to the Rams ending the game on an 18-3 scoring run.

LeDee was the second half spark after missing majority of the first 20 minutes due to early foul trouble. The senior forward put up 21 points in the second half, including 14 of the team's first 16. His 27 total points led all scorers.

Lamont Butler recorded the first double-double of his career with 11 points and a career-high 10 rebounds. He also had three of SDSU's eight steals. Darrion Trammell was the third and final Aztec in double-figures, scoring 11 points and adding a game-high five assists

San Diego State remains at home to close out the week as they welcome New Mexico to Viejas Arena on Friday night. Tip-off will be at 7 p.m. on FS1.

Colorado S	tate	FG	3FG	FT	R	F	TP	Α	TO	S	В	MP
Scott	*	1-3	0-0	2-2	6	5	4	1	1	1	0	17
Cartier	*	4-5	0-0	4-5	1	2	12	2	1	1	0	22
Strong	*	5-12	3-7	1-2	3	2	14	2	0	0	0	29
Stevens	*	4-13	3-6	0-0	4	1	- 11	5	2	1	_1_	35
Clifford	*	4-11	1-5	1-2	4	3	10	0	5	1	2	34
Mbemba		0-0	0-0	1-2	0	5	1_	0	1	0	0	11
<u>Palmer</u>		0-2	0-2	0-0	2	3	0	1	0	2	0	23
Lake		1-5	1-4	0-0	2	0	3	0	3	2	0	22
Evans		0-0	0-0	0-0	0	1	0	1	0	1_	0	5
Jackson		0-0	0-0	0-0	0	0	0	0	0	0	0	1
Payne		0-1	0-0	0-0	0	0	0	0	0	0	0	1
Johnson		0-1	0-1	0-0	0	0	0	0	0	0	0	1
TEAM					2				0			
Totals		19-53	8-25	9-13	24	23	55	12	13	9	3	200
C D.												
<u>San viego</u>	Sta	te FG	3FG	FT	R	F	TP	A	TO	S	В	MP
Parrish	*	te FG 2-8	<b>3FG</b> 0-2	1-2	<b>R</b> 5	3	5	3	<b>TO</b>	<u> </u>	<u>B</u>	MP 25
	*	2-8 10-14		1-2 7-11	5 6	3 2	5 27	3	1	1	1	25 26
Parrish LeDee Butler	*	2-8 10-14 3-7	0-2	1-2	5 6 10	3 2 0	5 27 11	3 0 1	1	1	1	25 26 34
Parrish LeDee	* * *	2-8 10-14 3-7 4-11	0-2 0-0 0-1 3-6	1-2 7-11 5-6 0-0	5 6 10 3	3 2 0 2	5 27 11 11	3 0 1 5	1 1 1 4	1 1 3 1	1 1 0	25 26 34 33
Parrish LeDee Butler Trammell Waters	*	2-8 10-14 3-7 4-11 1-6	0-2 0-0 0-1	1-2 7-11 5-6 0-0 2-2	5 6 10 3 6	3 2 0 2	5 27 11 11 4	3 0 1 5	1 1 1 4 3	1 1 3 1	1 1 0 0	25 26 34 33 22
Parrish LeDee Butler Trammell	* * *	2-8 10-14 3-7 4-11 1-6 1-1	0-2 0-0 0-1 3-6 0-3 0-0	1-2 7-11 5-6 0-0 2-2 1-2	5 6 10 3 6 7	3 2 0 2 1 2	5 27 11 11 4 3	3 0 1 5 2 2	1 1 1 4 3 2	1 3 1 1 0	1 1 0 0 0	25 26 34 33 22 21
Parrish LeDee Butler Trammell Waters Pal Byrd	* * *	2-8 10-14 3-7 4-11 1-6 1-1	0-2 0-0 0-1 3-6 0-3 0-0 1-2	1-2 7-11 5-6 0-0 2-2 1-2 2-2	5 6 10 3 6 7	3 2 0 2 1 2	5 27 11 11 4 3	3 0 1 5	1 1 1 4 3 2	1 1 3 1 1 0	1 1 0 0 0 0	25 26 34 33 22 21
Parrish LeDee Butler Trammell Waters Pal Byrd Saunders	* * *	2-8 10-14 3-7 4-11 1-6 1-1 1-2 2-5	0-2 0-0 0-1 3-6 0-3 0-0 1-2 1-3	1-2 7-11 5-6 0-0 2-2 1-2 2-2 0-0	5 6 10 3 6 7 1 2	3 2 0 2 1 2 0 3	5 27 11 11 4 3 5	3 0 1 5 2 2 0	1 1 1 4 3 2 1	1 1 3 1 1 0	1 1 0 0 0 0 3	25 26 34 33 22 21 10
Parrish LeDee Butler Trammell Waters Pal Byrd	* * *	2-8 10-14 3-7 4-11 1-6 1-1 1-2 2-5 0-0	0-2 0-0 0-1 3-6 0-3 0-0 1-2 1-3 0-0	1-2 7-11 5-6 0-0 2-2 1-2 2-2 0-0	5 6 10 3 6 7 1 2	3 2 0 2 1 2 0 3 2	5 27 11 11 4 3 5 5	3 0 1 5 2 2 0 1	1 1 1 4 3 2 1 0	1 1 3 1 1 0 1 0	1 1 0 0 0 3 0 0	25 26 34 33 22 21 10 12
Parrish LeDee Butler Trammell Waters Pal Byrd Saunders	* * *	2-8 10-14 3-7 4-11 1-6 1-1 1-2 2-5 0-0	0-2 0-0 0-1 3-6 0-3 0-0 1-2 1-3	1-2 7-11 5-6 0-0 2-2 1-2 2-2 0-0	5 6 10 3 6 7 1 2	3 2 0 2 1 2 0 3 2	5 27 11 11 4 3 5 5 0	3 0 1 5 2 2 0 1 0	1 1 4 3 2 1 0	1 1 3 1 1 0 1 0 0	1 1 0 0 0 3 0 0 0	25 26 34 33 22 21 10 12 10 3
Parrish LeDee Butler Trammell Waters Pal Byrd Saunders Heide	* * *	2-8 10-14 3-7 4-11 1-6 1-1 1-2 2-5 0-0 0-0	0-2 0-0 0-1 3-6 0-3 0-0 1-2 1-3 0-0 0-0 0-0	1-2 7-11 5-6 0-0 2-2 1-2 2-2 0-0 0-0	5 6 10 3 6 7 1 2 1 0	3 2 0 2 1 2 0 3 2 2 2	5 27 11 11 4 3 5 5 0 0	3 0 1 5 2 2 2 0 1 0	1 1 4 3 2 1 0 1	1 1 3 1 1 0 1 0 0 0	1 1 0 0 0 3 0 0 0	25 26 34 33 22 21 10 12 10 3
Parrish LeDee Butler Trammell Waters Pal Byrd Saunders Heide Johnson Jr.	* * *	2-8 10-14 3-7 4-11 1-6 1-1 1-2 2-5 0-0	0-2 0-0 0-1 3-6 0-3 0-0 1-2 1-3 0-0 0-0	1-2 7-11 5-6 0-0 2-2 1-2 2-2 0-0 0-0	5 6 10 3 6 7 1 2	3 2 0 2 1 2 0 3 2 2 0	5 27 11 11 4 3 5 5 0 0	3 0 1 5 2 2 0 1 0 0	1 1 4 3 2 1 0	1 1 3 1 0 1 0 0 0 0	1 1 0 0 0 3 0 0 0	25 26 34 33 22 21 10 12 10 3 1
Parrish LeDee Butler Trammell Waters Pal Byrd Saunders Heide Johnson Jr. Alger	* * *	2-8 10-14 3-7 4-11 1-6 1-1 1-2 2-5 0-0 0-0 0-0 0-0	0-2 0-0 0-1 3-6 0-3 0-0 1-2 1-3 0-0 0-0 0-0 0-0	1-2 7-11 5-6 0-0 2-2 1-2 2-2 0-0 0-0	5 6 10 3 6 7 1 2 1 0	3 2 0 2 1 2 0 3 2 2 0 0 0	5 27 11 11 4 3 5 5 0 0	3 0 1 5 2 2 0 1 0 0 0	1 1 4 3 2 1 0 1 0 0	1 1 3 1 0 1 0 0 0 0	1 1 0 0 0 3 0 0 0 0 0	25 26 34 33 22 21 10 12 10 3 1 1
Parrish LeDee Butler Trammell Waters Pal Byrd Saunders Heide Johnson Jr. Alger Lawin	* * *	2-8 10-14 3-7 4-11 1-6 1-1 1-2 2-5 0-0 0-0 0-0	0-2 0-0 0-1 3-6 0-3 0-0 1-2 1-3 0-0 0-0 0-0	1-2 7-11 5-6 0-0 2-2 1-2 2-2 0-0 0-0 0-0	5 6 10 3 6 7 1 2 1 0	3 2 0 2 1 2 0 3 2 2 0	5 27 11 11 4 3 5 5 0 0	3 0 1 5 2 2 0 1 0 0	1 1 4 3 2 1 0 1	1 1 3 1 0 1 0 0 0 0	1 0 0 0 3 0 0 0 0	25 26 34 33 22 21 10 12 10 3 1
Parrish LeDee Butler Trammell Waters Pal Byrd Saunders Heide Johnson Jr. Alger Lawin Davis	* * *	2-8 10-14 3-7 4-11 1-6 1-1 1-2 2-5 0-0 0-0 0-0 0-0	0-2 0-0 0-1 3-6 0-3 0-0 1-2 1-3 0-0 0-0 0-0 0-0	1-2 7-11 5-6 0-0 2-2 1-2 2-2 0-0 0-0 0-0 0-0	5 6 10 3 6 7 1 2 1 0 1	3 2 0 2 1 2 0 3 2 2 0 0 0	5 27 11 11 4 3 5 5 0 0	3 0 1 5 2 2 0 1 0 0 0	1 1 4 3 2 1 0 1 0 0	1 1 3 1 0 1 0 0 0 0	1 1 0 0 0 3 0 0 0 0 0	25 26 34 33 22 21 10 12 10 3 1 1

Halftime: Colorado State 44, San Diego State 30. FG%: San Diego State 44.4, Colorado State 33.8. 3FG%: Colorado State 32.0, San Diego State 29.4. FT%: San Diego State 72.0, Colorado State 69.2. Officials: DJ Carstensen, Randy Richardson, Bill Vinovich. Technicals: Colorado State Coach (2nd, 5:42).



### GAME 26 San Diego State 81 New Mexico 70

Feb. 16, 2024 | San Diego, Calif. Viejas Arena | Att.: 12,414

SAN DIEGO — Jaedon LeDee's 23 points and career-high four steals led San Diego State past New Mexico 81-70 at Steve Fisher Court at Viejas Arena on Friday evening to extend SDSU's home winning streak to 19 games, the longest active streak in the nation.

Lamont Butler chipped in 13 points and three steals and Elijah Saunders added 12 for the Aztecs (20-6, 9-4 Mountain West). Eight of Saunders' 12 points came on an individual 8-2 run for him to help SDSU pull away late in the second half. Jay Pal grabbed seven rebounds to lead San Diego State while taking three steals of his own, a season-high. Sophomore Miles Byrd had a career-high four blocks and matched a career-high with six assists, becoming the first Aztec to accomplish the feat since at least 1996-97.

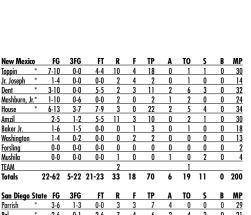
When asked about Saunders' stretch, Head Coach Brian Dutcher said: "Elijah Saunders hit critical threes for us in that stretch, and unafraid, he stepped up. He was open, he let it go. Those were important baskets he made."

Jaelen House had 22 points to lead the way for New Mexico (20-6, 8-5). JT Toppin (18 points, ten rebounds) and Mustapha Amzil (10 points, 11 rebounds) logged double-doubles and Donovan Dent scored 11 for the Lobos.

San Diego State shot 61.5% in the first half to take a 39-28 lead into the break. The Aztecs' defense held New Mexico to just 35.5% from the field and 22.7% from deep in the game while SDSU shot 56.9% and 41.2% from beyond the arc. New Mexico was better from the free throw line (91.3%-69.6).

SDSU's bench played a big role in the victory, outscoring New Mexico's reserves 25-15 while San Diego State's defense blocked six shots to the Lobos' O. Each team was sloppy with the ball as the Aztecs turned it over 20 times and New Mexico did so 19 times. SDSU spread the ball around, with every player who saw the court making at least one basket and the team totaling 20 assists on 29 made baskets.

San Diego State hits the road next week, playing at Utah State at 7 p.m. MT (6 p.m. PT) on Tuesday. The game will be televised on CBS Sports Network and can be heard on San Diego Sports 760.



San Diego	Stat	e FG	3FG	FT	R	F	TP	A	TO	S	В	MP
Parrish	*	3-6	1-3	0-0	3	3	7	4	0	0	0	29
Pal	*	2-6	0-1	2-6	7	4	6	2	4	3	0	21
LeDee	*	7-10	1-2	8-11	3	2	23	2	2	4	0	35
Butler	*	5-9	1-3	2-2	2	3	13	1	3	3	0	28
Trammell	*	2-5	1-3	2-2	4	5	7	4	2	0	0	21
Waters		3-4	0-0	2-2	- 1	1	8	1	3	0	0	25
Byrd		1-2	1-1	0-0	2	1	3	6	3	1	4	17
Saunders		5-8	2-4	0-0	3	3	12	0	3	0	0	19
Heide		1-1	0-0	0-0	3	0	2	0	0	1	2	5
TEAM					4				0			
Totals	- :	29-51	7-17	16-23	32	22	81	20	20	12	6	200

Halftime: San Diego State 39, New Mexico 28. FG%: San Diego State 56.9, New Mexico 35.5. 3FG%: San Diego State 41.2, New Mexico 22.7. FT%: New Mexico 91.3, San Diego State 69.6. Officials: Michael Irving, Michael Reed, Eric Curry. Technicals: Parrish, San Diego State (14:21, 2nd), Washington, New Mexico (14:21, 2nd), New Mexico Coach (2nd, 11:17).



# GAME 27 Utah State 68 No. 19 San Diego State 63

Feb. 20, 2024 | Logan Utah Dee Glenn Smith Spectrum | Att.: 9,233

LOGAN, Utah — Darius Brown II scored a season-high 25 points as Utah State survived a late run by No. 19 San Diego State to win 68-63 on Tuesday night.

Jaedon LeDee led the Aztecs (20-7, 9-5) with 23 points and tied for the team lead with six rebounds. Reese Waters added 11 points and three assists while Miles Byrd scored 10 points including a pair of dunks.

Great Osobor matched his career high with seven assists while adding 17 points and seven rebounds for the Aggies (22-5, 10-4). Mason Falslev chipped in 10 points to reach doubles figures for 11th State

San Diego State trailed 31-26 at halftime and Utah State pushed its lead to 58-49 with 7:52 remaining. The Aztecs responded with a 9-1 run including seven points from LeDee to make it a one-point game with 4:47 left.

The Aggies pulled away from there with SDSU not making another field goal until it cut the lead to five with three seconds remaining.

"We haven't made enough timely plays down the stretch. That's usually what the difference is," said Head Coach Brian Dutcher after the game. "You've got to make a timely play or two and I've watched them blow teams out in here. We fought. We held them to a pretty decent point total, 68 points when they're averaging close to 80 in here."

Utah State outshot the Aztecs from the field (49.0%-42.9%) and from the beyond the arc (31.8%-15.8%) while San Diego State was better from the free throw line (80.0%-73.3%).

San Diego State outscored Utah State off turnovers (20-7) and in bench points (28-6) but the Aggies scored more in the paint (36-26)

San Diego State will play at Fresno State on Saturday in SDSU's final weekend game of the regular season. With a 7 p.m. PT tip time, the game will be broadcast on CBS Sports Network and San Diego Sports 760.

Parrish   * 1.7	Pal LeDee Butler Trammell	*	1-3 8-13	0-2		3							
LeDee         *         8-13         0-0         7-9         6         3         23         0         1         0         0           Burler         *         0-5         0-3         0-0         2         3         0         0         3         2         0           Irrammell         *         3-5         0-1         0-0         0         1         6         3         2         2         0           Waters         4-8         1-4         2-2         3         2         11         3         1         0         0           Saunders         2-6         1-4         0-0         5         2         5         0         3         2         0 <td>LeDee Butler Trammell</td> <td>*</td> <td>8-13</td> <td></td> <td></td> <td></td> <td></td> <td></td> <td></td> <td>U</td> <td>U</td> <td>_1_</td> <td>25</td>	LeDee Butler Trammell	*	8-13							U	U	_1_	25
Butler         * 0.5         0.3         0.0         2         3         0         0         3         2         0           Irommell         * 3.5         0.1         0.0         0         1         6         3         2         2         0           Waters         4.8         1.4         2.2         3         2         11         3         1         0         0           Sounders         2.6         1.4         0.0         5         2         5         0         0         0         0         0         Heide         1.2         0.0         0.0         3         1         2         0         1         0         0         0         1         0 </td <td>Butler Trammell</td> <td>*</td> <td></td> <td></td> <td>2-2</td> <td>6</td> <td>3</td> <td>4</td> <td>1</td> <td>0</td> <td>0</td> <td>0</td> <td>17</td>	Butler Trammell	*			2-2	6	3	4	1	0	0	0	17
Tranmell   * 3.5   0.1   0.0   0   1   6   3   2   2   0	Trammell		Λ.	0-0	7-9	6	3	23	0	1	0	0	33
Waters         4-8         1-4         2-2         3         2         11         3         1         0         0           Sounders         2-6         1-4         0-0         5         2         5         0         0         0         0         0         0         1         2         0         1         0         0         0         3         1         2         0         1         0         0         0         3         1         2         1         2         0         1         0         0         0         3         1         2         1         2         0         1         0         0         0         3         1         2         0         1         0         0         0         0         3         1         2         0         1         0         0         0         0         3         1         2         0         1         0         0         0         3         1         2         0         1         2         0         0         0         0         0         3         0         0         0         0         1         2         0         1 </td <td></td> <td></td> <td>U-3</td> <td>0-3</td> <td>0-0</td> <td>2</td> <td>3</td> <td>0</td> <td>0</td> <td>3</td> <td>2</td> <td>0</td> <td>23</td>			U-3	0-3	0-0	2	3	0	0	3	2	0	23
Sounders         2-6         1-4         0-0         5         2         5         0         0         0         0           Heide         1-2         0-0         0-0         3         1         2         0         1         0         0           Byrd         4-7         1-3         1-2         3         2         10         2         1         2         0           TEAM         3         0         0         0         1         -		*	3-5	0-1	0-0	0	1	6	3	2	2	0	26
Heide	Waters		4-8	1-4	2-2	3	2	11	3	1	0	0	26
Byrd         4-7         1-3         1-2         3         2         10         2         1         2         0           IEAM         3         0	Saunders		2-6	1-4	0-0	5	2	5	0	0	0	0	19
TEAM 3 0 Totals 24-56 3-19 12-15 34 19 63 11 9 6 1	Heide		1-2	0-0	0-0	3	1	2	0	1	0	0	11
Totals 24-56 3-19 12-15 34 19 63 11 9 6 1	Byrd		4-7	1-3	1-2	3	2	10	2	1	2	0	20
	ΓĖΑΜ					3				0			
Utah State FG 3FG FT R F TP A TO S B	Totals		24-56	3-19	12-15	34	19	63	11	9	6	1	200
Utah State FG 3FG FT R F TP A TO S B													
	Utah State	e	FG	3FG	FT	R	F	TP	Δ	TO	S	В	MP
Osobor * 7-10 0-1 3-5 7 2 17 7 2 2 2					3-5	7	2				2	2	38
Johnson * 3-4 0-1 0-0 4 2 6 1 0 0 0		*				4	2		1	0	0	0	25
Martinez * 2-11 0-4 0-0 6 3 4 3 2 1 0		*	2-11	0-4	0-0	6	3	4	3	2	1	0	34
Brown II * 8-13 5-9 4-4 4 0 25 2 2 0 0							_	~-		_	_	n	39
		*		5-9	4-4	4	U	25	2	2	U		
	Brown II		8-13	5-9 1-5	4-4 3-4								
	Brown II Falslev		8-13 3-9	1-5	3-4		2	10 2					31
	Brown II Falslev Sakho		8-13 3-9 1-1	1-5 0-0	3-4 0-0	3	2	10 2	2 0	4	0	0 1	31 16
	Brown II Falslev Sakho Uduje		8-13 3-9 1-1	1-5 0-0	3-4 0-0	3 2 3	2	10 2	2 0	4 0 0	0	0 1	31

Halftime: Utah State 31, San Diego State 26. FG%: Utah State 49.0, San Diego State 42.9. 3FG%: Utah State 31.8, San Diego State 15.8. FT%: San Diego State 80.0, Utah State 73.3 Officials: Greg Nixon, Verne Harris, Chance Moore. Technicals: Sakho, Utah State (14:28, 2nd), Waters, San Diego State (10:16, 2nd).



# **GAME 28**

# No. 19 San Diego State 73 Fresno State 41

Feb. 24, 2023 | Fresno, Calif. Save Mart Center | Att.: 6.452

FRESNO, Calif. — No. 19-ranked San Diego State scored the first 12 points of the game and did not look back from there as it dismantled Fresno State 73-41 at Save Mart Center in Fresno, Calif., on Saturday night.

San Diego State (21-7, 10-5 Mountain West Conference) has won three of its last four.

Jaedon LeDee finished with 22 points on 8-of 11 shooting including 15 points in the first half and grabbed 11 rebounds for his 10th double-double of the season. He is the first Aztecs player to accomplish the feat since Jalen McDaniels in 2018-19. LeDee also had a season-high three blocks.

Jay Pal added 14 points for the Aztecs highlighted by a pair of dunks, Reese Waters had 12 and Micah Parrish 10.

It was the second straight double-digit loss for Fresno State (11-16, 4-10), which had a 27-point loss to the Aztecs on Jan. 3.

Isaiah Hill led the Bulldogs with 12 points. Xavier DuSell added 10.

San Diego State opened on a 29-5 run and led 42-16 at the break. LeDee was 5 of 7 from the floor, made all four of his free throws and grabbed eight rebounds in the first half. Fresno State shot 24% (6 of 25) and missed 11 of 13 3-point attempts before the break. The Bulldogs' 16 points in the first half was the second lowest total in a half allowed by SDSU on the season. The Aztecs also grabbed 25 rebounds and had eight assists to go with five blocks in the opening period.

The Aztecs outscored Fresno State 28-12 in the paint, 14-8 on second chance points, 17-0 on the fast break and 18-2 off the bench. SDSU also finished ahead of the Bulldogs in rebounds (52-34), assists (13-3) and blocks (9-4). San Diego State shot better in all three facets of the game: from the floor (41.8%-24.6%), from deep (29.6%-18.5%) and from the line (81.8%-66.7%).

San Diego State hosts San Jose State on Tuesday night on Steve Fisher Court at Viejas Arena. The Aztecs' Black History Month Celebration game will be broadcast on CBS Sports Network and San Diego Sports 760.

San Diego	Stat	e FG	3FG	FT	R	F	TP	Α	TO	S	В	MP
Parrish	*	3-10	2-5	2-2	7	2	10	1	1	1	1	24
Pal	*	6-9	0-1	2-3	5	-1	14	0	0	0	0	23
LeDee	*	8-11	1-1	5-6	11	1	22	2	0	0	3	26
Butler	*	1-6	0-2	0-0	5	2	2	3	1	1	1	19
Trammell	*	3-7	1-4	0-0	2	1	7	6	0	1	0	33
Waters		5-11	2-6	0-0	3	_1_	12	0	1_	0	0	24
Saunders		1-5	1-4	0-0	3	2	3	1_	0	0	0	13
Byrd		1-3	1-2	0-0	3	0	3	0	1	0	_1_	12
Heide		0-2	0-0	0-0	5	1	0	0	0	0	2	12
Davis		0-1	0-1	0-0	0	2	0	0	0	0	0	5
Johnson Jr.		0-1	0-0	0-0	1	0	0	0	0	0	1	4
Alger		0-0	0-0	0-0	0	0	0	0	0	0	0	2
Lawin		0-0	0-0	0-0	0	0	0	0	0	0	0	2
<u>Schwarz</u>		0-1	0-1	0-0	1	0	0	0	0	0	0	2
TEAM					6				_1_			
Totals		28-67	8-27	9-11	52	13	73	13	5	3	9	200
Fresno Sto	ıte	FG	3FG	FT	R	F	TP	Α	TO	s	В	MP
Hill	*	5-14	1-6	1-2	3	ì	12	1	0	2	0	35
Weaver	*	1-6	0-2	1-2	3	0	3	2	0	0	2	28
Pope	*	2-11	2-6	3-4	5	3	9	0	1	2	0	31
Colimerio	*	2-4	0-1	1-2	8	3	5	0	1	0	0	31
DuSell	*	4-13	2-10	0-0	3	- 1	10	0	2	0	- 1	38
Taveras		0-4	0-0	0-0	2	0	0	0	2	0	1	10
Geneste Jr.		0-1	0-0	2-2	1	1	2	0	0	0	0	8
Vasquez Jr.		0-2	0-2	0-0	2	0	0	0	0	0	0	7
Courtney		0-2	0-0	0-0	3	2	0	0	1	0	0	12
TFΔM					4				n			

Halftime: San Diego State 42, Fresno State 16. FG%: San Diego State 41.8, Fresno State 24.6. 3FG%: San Diego State 29.6, Fresno State 18.5. FT%: San Diego State 81.8, Fresno State 66.7 Officials: Bill Vinovich, Kristyne Esparza, Michael Mojica. Technicals: None.

14-57 5-27 8-12 34 11

Totals



# **GAME 29**

# No. 20 San Diego State 72 San Jose State 64

Feb. 27, 2024 | San Diego, Calif Vieigs Arena | Att.: 12.414

SAN DIEGO — Jaedon LeDee had 27 points - 21 in the second half - and 11 rebounds for No. 20 San Diego State, which held off last-place San Jose State 72-64 on Tuesday night to keep pace in the tight Mountain West Conference race.

The defending regular-season and MWC Tournament champion Aztecs (22-7, 11-5) beat the Spartans for the 13th straight time to remain just behind conference co-leaders Utah State and Boise State. The Aztecs get six days off before playing at UNLV next Tuesday night and then finishing the regular season at home against Boise State on March 8.

LeDee helped the Aztecs to a 52-35 lead midway through the second half before the Spartans clawed back to 57-52. He rebounded Micah Parrish's missed 3-pointer and then had a steal and slam dunk as part of a three-point play to give SDSU a 62-54 advantage.

LeDee finished with his 11th double-double of the season.

"He's a dangerous player and to his credit, everybody knows it, and he still ends up with another double-double," Aztecs coach Brian Dutcher said. "That's a first-team All-American to me."

Dutcher called it "a quiet 27" for LeDee.

"He did it however he could. He rebounded the ball and got some putbacks, he ran the floor, got some baskets, and he scored a lot of different ways, which good players do. It's not just one-dimensional scoring," the coach said.

A 3-pointer by Alvaro Cardenas and a putback by Latrell Davis pulled the Spartans to 64-60 with 2:20 to ao.

Elijah Saunders had 10 points for SDSU, including a huge dunk with 50 seconds left following a San Jose State turnover to give the Aztecs a 66-60 lead. They made six free throws in the final 31 seconds.

Myron Amey Jr. scored 17 points for San Jose State (9-20, 2-14), and Trey Anderson had 14.

LeDee, continually pounded inside by double teams, made a turnaround jumper and a bank shot in the opening minute of the second half, giving the Aztecs a 33-22 lead. He then scored five points during a 15-2 run that pushed it to 52-35.

The Aztecs remained in The Associated Press Top 25 for a second straight week, dropping just one spot after a week in which they lost 68-63 at Utah State and won 73-41 at Fresno State.

San Jose Sto	ate	FG	3FG	FT	R	F	TP	Α	TO	s	В	MP
Gorener	*	3-7	0-3	0-0	3	3	6	1	2	0	0	33
T. Anderson	*	7-15	0-4	0-0	6	3	14	2	1	0	2	36
Seixas	*	1-1	1-1	0-0	3	4	3	0	0	0	- 1	12
Amey Jr.	*	6-14	5-9	0-0	10	3	17	4	4	1	0	33
Cardenas	*	4-12	3-8	0-0	1	3	-11	2	1	1	0	36
Davis		6-11	0-3	1-2	3	1	13	0	0	1	0	26
Humer		0-0	0-0	0-0	2	2	0	0	0	0	2	11
Mitchell Jr.		0-1	0-1	0-0	2	_1_	0	_1_	_1_	0	0	14
TEAM					_1_				_1_			
Totals		27-61	9-29	1-2	31	20	64	10	10	3	5	200
San Diego S	Sta	te FG	3FG	FT	R	F	TP	A	TO	s	В	MP
San Diego S Parrish	Sta *	te FG 3-6	<b>3FG</b>	<b>FT</b> 2-2	<b>R</b>	<b>F</b> 2	<b>TP</b> 9	<b>A</b>	<b>TO</b>	<b>S</b>	<b>B</b>	MP 29
Parrish	*	3-6	1-4	2-2	0	2	9		0	0	1	29
Parrish Pal	*	3-6 1-4	1-4 0-1	2-2 1-3	0	2	9	1 1	0	0	1	29 15
Parrish Pal LeDee	* *	3-6 1-4 9-16	1-4 0-1 0-0	2-2 1-3 9-11	0 3 11	1	9 3 27	1 1 0	0 1 3	0 0 2	0	29 15 35
Parrish Pal LeDee Butler	* * *	3-6 1-4 9-16 3-10	1-4 0-1 0-0 1-5	2-2 1-3 9-11 0-0	0 3 11 3	1 1	9 3 27 7	1 0 3	0 1 3 1	0 0 2 1	0 0 1	29 15 35 27
Parrish Pal LeDee Butler Trammell	* * *	3-6 1-4 9-16 3-10 0-3	1-4 0-1 0-0 1-5 0-3	2-2 1-3 9-11 0-0 0-0	0 3 11 3 4	1 1 1 0	9 3 27 7 0	1 0 3 8	0 1 3 1 3	0 0 2 1 0	1 0 0 1	29 15 35 27 32
Parrish Pal LeDee Butler Trammell Waters	* * *	3-6 1-4 9-16 3-10 0-3 1-6	1-4 0-1 0-0 1-5 0-3 1-2	2-2 1-3 9-11 0-0 0-0 2-2	0 3 11 3 4 6	2 1 1 1 0 0	9 3 27 7 0 5	1 0 3 8 3	0 1 3 1 3 0	0 0 2 1 0	1 0 0 1 0	29 15 35 27 32 19
Parrish Pal LeDee Butler Trammell Waters Saunders	* * *	3-6 1-4 9-16 3-10 0-3 1-6 4-7	1-4 0-1 0-0 1-5 0-3 1-2 2-4	2-2 1-3 9-11 0-0 0-0 2-2 0-0	0 3 11 3 4 6 2	2 1 1 0 0	9 3 27 7 0 5	1 0 3 8 3	0 1 3 1 3 0	0 0 2 1 0 0	1 0 0 1 0 0	29 15 35 27 32 19 22
Parrish Pal LeDee Butler Trammell Waters Saunders Byrd	* * *	3-6 1-4 9-16 3-10 0-3 1-6 4-7 2-4	1-4 0-1 0-0 1-5 0-3 1-2 2-4 0-1	2-2 1-3 9-11 0-0 0-0 2-2 0-0 2-2	0 3 11 3 4 6 2 4	1 1 1 0 0	9 3 27 7 0 5 10	1 0 3 8 3 0	0 1 3 1 3 0	0 0 2 1 0 0 0	0 0 1 0 0 0 0	29 15 35 27 32 19 22 16

Halftime: San Diego State 29, San Jose State 22. FG%: San Jose State 44.3, San Diego State 43.1. 3FG%: San Jose State 31.0, San Diego State 25.0. FT%: San Diego State 77.3, San Jose State 31.0, Officials: Mike Littlewand Deron White Scratt Brown Technicals: Nane



# **GAME 30**

# UNLV 62 No. 21 San Diego State 58

March 5, 2024 | Las Vegas, Nev. Thomas & Mack Center | Att.: 7,911

LAS VEGAS — Lamont Butler scored five points over the final 1:06 to tie a game that No. 21-ranked San Diego State once trailed by 17, but it was not enough as the Aztecs fell to UNLV 62-58 at the Thomas & Mack Center in Las Vegas on Tuesday night.

Elijah Saunders led San Diego State (22-8, 11-6 Mountain West) with 14 points, one of four Aztecs to score in double figures. Saunders' four three-pointers were a career-high. Jaedon LeDee added 12 points and seven rebounds while Micah Parrish scored 11 points and Butler put up ten and four steals. Jay Pal also had seven rebounds for SDSU and Darrion Trammell tallied seven assists and four swipes for the Scarlet and Black.

"It felt good," said Saunders on his shooting. "My shots have been feeling really good lately. I was in rhythm."

It was the fourth win against a ranked team for the surging Rebels (19-10, 12-5), who have won 10 of 11 overall. Keylan Boone had 16 points and 11 rebounds. Dedan Thomas led UNLV with 19 points.

San Diego State has dominated this rivalry in recent years, beating the Rebels in 37 of the previous 48 meetings including 13 of 14 at the Thomas & Mack Center.

UNLV took an early 27-10 lead to begin the game but the Aztecs got back into contention, going on a 13-1 run to close the gap to five points.

The Rebels held onto the lead until Lamont Butler made a 3 and then stole the ball and put in a layup to tie it at 58 with 44.6 seconds left.

Thomas then answered with a jumper with 18 seconds remaining to put UNLV back in front, and Kalib Boone blocked Micah Parrish's 3-point attempt. Thomas' two free throws with 6.5 seconds remaining sealed the victory.

SDSU was dominant on the offensive glass, matching a season-high by grabbing 20 offensive rebounds. The Aztecs spread the ball around, earning 14 assists on 18 made baskets. San Diego State also had ten steals defensively to UNLY's seven.

The Rebels shot better from the field (40.0%-28.1%) and from beyond the arc (44.4%-33.3%) while the Aztecs were better from the free throw line (73.3%-66.7%).

San Diego State wraps up its regular season with one last game at Viejas Arena on Friday night against Boise State. The game is scheduled for 7 p.m. PT and will be televised on FS1 and San Diego Sports 760. The Aztecs will be honoring their seniors prior to tipoff.

												•
San Diego	State	FG	3FG	FT	R	F	TP	A	TO	S	В	MP
Parrish	*	4-12	3-9	0-0	5	3	-11	2	0	1	0	30
Pal	*	0-5	0-0	0-0	7	3	0	0	0	0	1	13
<u>LeDee</u>	*	2-12	0-2	8-12	7	3	12	0	_1_	0	0	35
Butler	*	4-10	2-3	0-0	2	4	10	4	3	4	0	27
Trammell	*	1-8	0-4	3-3	2	2	5	7	_1_	4	0	33
Waters		1-4	1-4	0-0	_1_	2	3	0	1_	0	0	15
Saunders		5-10	4-9	0-0	6	1	14	0	2	1	2	27
Byrd		1-3	1-2	0-0	2	_1_	3	_1_	0	0	_1_	17
Heide		0-0	0-0	0-0	0	0	0	0	0	0	0	5
TEAM					4				0			
Totals		18-64	11-33	11-15	36	20	58	14	8	10	4	200
UNLV		FG	3FG	FT	R	F	TP	A	TO.	S	В	MP
Whaley Jr.	*	<b>FG</b> 2-3	<b>3FG</b> 0-0	<b>FT</b> 0-0	0	3	<b>TP</b> 4	<b>A</b>	<b>TO</b> 2	0	1	37
	*			0-0 4-5		3				0		
Whaley Jr.		2-3	0-0	0-0	0 6 11	3	4	1 1 4	2	0	1	37 30 40
Whaley Jr. Ka. Boone Ke. Boone Thomas Jr.	*	2-3 1-4	0-0 0-0	0-0 4-5	0 6 11 3	3 3 2	4 6 16 10	1 1 4 3	2 0 1 5	0	1	37 30 40 37
Whaley Jr. Ka. Boone Ke. Boone	*	2-3 1-4 6-14 6-15 2-8	0-0 0-0 4-11	0-0 4-5 0-0 5-9 3-4	0 6 11	3 3 2	4 6 16 10 8	1 1 4	2 0 1	0 3 2	1 3 4 0	37 30 40 37 30
Whaley Jr. Ka. Boone Ke. Boone Thomas Jr. Rodriguez Jones	*	2-3 1-4 6-14 6-15 2-8 2-2	0-0 0-0 4-11 2-4	0-0 4-5 0-0 5-9	0 6 11 3	3 3 2 1 2 0	4 6 16 10	1 1 4 3 2 0	2 0 1 5 2 0	0 3 2 0	1 3 4 0	37 30 40 37 30 11
Whaley Jr. Ka. Boone Ke. Boone Thomas Jr. Rodriguez Jones Webster	*	2-3 1-4 6-14 6-15 2-8	0-0 0-0 4-11 2-4 1-2	0-0 4-5 0-0 5-9 3-4	0 6 11 3 8	3 3 2 1 2	4 6 16 10 8 5	1 1 4 3 2 0	2 0 1 5	0 3 2 0	1 3 4 0	37 30 40 37 30 11 8
Whaley Jr. Ka. Boone Ke. Boone Thomas Jr. Rodriguez Jones Webster Hicks	*	2-3 1-4 6-14 6-15 2-8 2-2	0-0 0-0 4-11 2-4 1-2 0-0	0-0 4-5 0-0 5-9 3-4 1-2	0 6 11 3 8 6	3 3 2 1 2 0 0	4 6 16 10 8 5 4	1 1 4 3 2 0 0	2 0 1 5 2 0	0 3 2 0 1 0	1 3 4 0 0 2 0	37 30 40 37 30 11 8
Whaley Jr. Ka. Boone Ke. Boone Thomas Jr. Rodriguez Jones Webster	*	2-3 1-4 6-14 6-15 2-8 2-2 1-3	0-0 0-0 4-11 2-4 1-2 0-0	0-0 4-5 0-0 5-9 3-4 1-2	0 6 11 3 8 6	3 3 2 1 2 0	4 6 16 10 8 5	1 1 4 3 2 0	2 0 1 5 2 0	0 3 2 0 1	1 3 4 0 0 2	37 30 40 37 30 11 8 2
Whaley Jr. Ka. Boone Ke. Boone Thomas Jr. Rodriguez Jones Webster Hicks	*	2-3 1-4 6-14 6-15 2-8 2-2 1-3 0-0	0-0 0-0 4-11 2-4 1-2 0-0 1-1	0-0 4-5 0-0 5-9 3-4 1-2 1-1 0-0	0 6 11 3 8 6 0	3 3 2 1 2 0 0	4 6 16 10 8 5 4	1 1 4 3 2 0 0	2 0 1 5 2 0 1	0 3 2 0 1 0	1 3 4 0 0 2 0	37 30 40 37 30 11 8
Whaley Jr. Ka. Boone Ke. Boone Thomas Jr. Rodriguez Jones Webster Hicks Johnson III	*	2-3 1-4 6-14 6-15 2-8 2-2 1-3 0-0	0-0 0-0 4-11 2-4 1-2 0-0 1-1 0-0	0-0 4-5 0-0 5-9 3-4 1-2 1-1 0-0	0 6 11 3 8 6 0	3 3 2 1 2 0 0	4 6 16 10 8 5 4 0	1 1 4 3 2 0 0 0	2 0 1 5 2 0 1 0	0 3 2 0 1 0 1 0	1 3 4 0 0 2 0 0	37 30 40 37 30 11 8 2
Whaley Jr. Ka. Boone Ke. Boone Thomas Jr. Rodriguez Jones Webster Hicks Johnson III Nowell	* * *	2-3 1-4 6-14 6-15 2-8 2-2 1-3 0-0	0-0 0-0 4-11 2-4 1-2 0-0 1-1 0-0	0-0 4-5 0-0 5-9 3-4 1-2 1-1 0-0	0 6 11 3 8 6 0 1	3 3 2 1 2 0 0	4 6 16 10 8 5 4 0	1 1 4 3 2 0 0 0	2 0 1 5 2 0 1 0 1	0 3 2 0 1 0 1 0	1 3 4 0 0 2 0 0	37 30 40 37 30 11 8 2

Halftime: UNLY 33, San Diego State 28. FG%: UNLY 40.0, San Diego State 28.1. 3FG%: UNLY 44.4, San Diego State 33.3. FT%: San Diego State 73.3, UNLY 66.7 Officials: Mike Reed, Randy Richardson, Mike Littlewood. Technicals: San Diego State (23.3, 27.3).



# GAME 31 Boise State 79 No. 21 San Diego State 77

March 8, 2024 | San Diego, Calif. Viejas Arena | Att.: 12,414

SAN DIEGO — San Diego State suffered their first and only home loss of the season on Friday night, falling to Boise State, 79-77, in overtime

The defeat snaps the Aztecs' 21-game home winning streak, which was the second-longest such streak in the country entering play, and denies them of their first perfect home season since 1966-67, finishing 14-1 on Steve Fisher Court at Viejas Arena.

SDSU twice had 10-point leads in regulation before the Broncos rallied. Lamont Butler made a layup for a 70-67 lead with 1:10 to go in regulation before a corner 3-pointer tied it with 52 seconds left. Butler made both ends of a one-and-one but then missed the front end with 31.1 seconds left and BSU's Roddie Anderson III hit a short jumper to send it to overtime.

In OT, Boise State's Max Rice heaved in a long 3-pointer as the shot clock expired to give BSU a 77-72 lead with 1:58 to go.

The Aztecs tied it with a shot off a rebound by Micah Parrish and a 3-pointer by Darrion Trammell. However, the Broncos' made a pair of free throws with just 1.7 seconds left and blocked the Aztecs' final shot at the buzzer to end the game.

Jaedon LeDee scored a game-high 21 points for the Aztecs while Butler scored 13, Micah Parrish 12 and Trammell 11. LeDee and Butler also pulled down six rebounds.

San Diego State will find out after Saturday's final league games what seed they will be for next week's conference tournament in Las Vegas.

# GAME 32

# [5] San Diego State 74 [4] UNLV 71

March 5, 2024 | Las Vegas, Nev. Thomas & Mack Center | Att.: 8,968

LAS VEGAS — Jaedon LeDee knocked down a jumper with 14 seconds left in overtime to give San Diego State the lead and added two free throws to set the final margin as the Aztecs topped UNLV 74-71 in the Quarterfinals of the Mountain West Conference tournament on Thursday.

San Diego State advances to Friday's Semifinals, where it will face Utah State, which needed overtime to get past Fresno State 87-75.

LeDee scored 34 points, a school record for a Mountain West tournament game, including seven in overtime, and added 16 rebounds for the Aztecs (23-9). Lamont Butler scored 12 points, finishing 5 of 8 from the floor. Darrion Trammell shot 4 for 9, including 3 for 4 from beyond the arc to finish with 11 points to go with a season-high five steals.

The Rebels (19-12) were led in scoring by Dedan Thomas Jr., who finished with 29 points and five assists. UNLV also got 17 points, eight rebounds and four blocks from Keylan Boone. Justin Webster finished with 14 points. The loss snapped the Rebels' five-aame winning streak.

LeDee scored nine points in the first half as San Diego State went into halftime trailing 27-22. For the sixth time this season, Trammell made a field goal in the final three seconds of the first half as he closed the Aztecs' deficit to five points at the break. LeDee's 18-point second half helped San Diego State finish off the three-point victory.

San Diego State was dominant on the glass, outrebounding UNLV 50-31 and outscoring the Rebels 20-8 on second chance points. The Aztecs were better in the paint by a 32-20 scoring margin. SDSU also excelled in transition, with nine steals to UNLV's four and 11 points to the Rebels' four on fast breaks.

UNLV was the better shooting team in the game, with a higher percentage than SDSU from the field (40.0%-36.6%), from beyond the arc (36.8%-26.1%) and from the free throw line (75.9%-61.5%).

San Diego State's Semifinals matchup with Utah State is slated for 6:30 p.m. on Friday. The game will be broadcast on CBS Sports Network and San Diego Sports 760.

Boise State	FG	3FG	FT	R	F	TP	Α	TO	S	В	MP
Stanley *	4-7	1-1	1-4	1	5	10	2	1	2	1	29
Degenhart *	4-9	3-5	3-5	-11	4	14	- 1	- 1	0	0	38
Anderson III	7-17	2-7	0-0	6	2	16	3	2	2	0	41
Agbo *	4-13	2-6	0-0	5	2	10	0	0	1	0	29
Rice *	3-7	2-6	2-2	- 1	2	10	2	3	0	0	34
Meadow	1-4	1-1	0-0	6	_1_	3	_1_	0	0	_1	19
Whiting	2-3	0-0	2-2	2	0	6	2	0	0	0	12
Martin	3-4	0-1	4-6	4	4	10	2	2	0	0	22
Young	0-0	0-0	0-0	0	0	0	0	0	0	0	1
TEAM				- 1				2			
Totals	28-64	11-27	12-19	37	20	79	13	11	5	2	220
ioiuis	200.		,	3,		• •		• • •	•	-	220
San Diego S		3FG	FT	R	F.	TP	13 A	то	s	В	MP
	tate FG			-					-	_	
San Diego S	tate FG 5-14	3FG	FT	R	F	TP	A	TO	s	В	MP
San Diego S Parrish	tate FG 5-14 1-2	3FG 2-8	<b>FT</b> 0-0	<b>R</b>	<b>F</b>	<b>TP</b>	<b>A</b>	<b>TO</b>	<b>S</b>	<b>B</b>	MP 25
San Diego S Parrish *	tate FG 5-14 1-2 9-15	3FG 2-8 0-0	FT 0-0 2-2	R 1 6	F 4 2	12 4	A 2 2	<b>TO</b> 0 2	<b>S</b> 0	<b>B</b> 0	MP 25 27
San Diego S Parrish Pal LeDee	tate FG 5-14 1-2 9-15	3FG 2-8 0-0 0-0	FT 0-0 2-2 3-7	R 1 6 6	F 4 2 5	12 4 21	2 2 1	TO 0 2 4	\$ 0 1	0 3	MP 25 27 40
San Diego S Parrish Pal LeDee Butler	tate FG 5-14 1-2 9-15	3FG 2-8 0-0 0-0 0-3	FT 0-0 2-2 3-7 3-4	R 1 6 6	F 4 2 5	TP 12 4 21 13	2 2 1 2	TO 0 2 4 2	\$ 0 1 0	8 0 3 1	MP 25 27 40 34
San Diego S Parrish ** Pal ** LeDee ** Butler ** Trammell **	tate FG 5-14 1-2 9-15 5-10	3FG 2-8 0-0 0-0 0-3 1-4	FT 0-0 2-2 3-7 3-4 2-2	R 1 6 6 6 3	F 4 2 5 4 0	TP 12 4 21 13	A 2 2 1 2 5	10 0 2 4 2	\$ 0 1 0	B 0 3 1 0	MP 25 27 40 34 35
San Diego S Parrish Pal LeDee 3 Butler 4 Trammell 4 Waters	tate FG 5-14 1-2 9-15 5-10 4-9 1-6	2-8 0-0 0-0 0-3 1-4 0-3	9-10 0-0 2-2 3-7 3-4 2-2 1-2	R 1 6 6 6 3 6	F 4 2 5 4 0 1	TP 12 4 21 13 11 3	A 2 2 1 2 5 2	10 0 2 4 2 1	\$ 0 1 0 1 2	B 0 3 1 0 0	MP 25 27 40 34 35 24
San Diego S Parrish Pal 3 LeDee 3 Butler 7 Trammell 4 Waters Byrd	* 5-14 * 1-2 * 9-15 * 5-10 * 4-9 1-6	3FG 2-8 0-0 0-0 0-3 1-4 0-3 0-3	9-10-2-2-3-7-3-4-2-2-1-2-0-0	R 1 6 6 6 3 6 5	F 4 2 5 4 0 1	TP 12 4 21 13 11 3 2	2 2 1 2 5 2 2	10 0 2 4 2 1 1	\$ 0 1 0 1 2 0	B 0 3 1 0 0 0	MP 25 27 40 34 35 24

Halftime: Boise State 33, San Diego State 31. FG%: San Diego State 44.8, Boise State 43.8.
3FG%: Boise State 40.7, San Diego State 24.0. FT%: San Diego State 64.7, Boise State 63.2.
Officials: Randy McCall, Michael Irving, Deldre Carr. Technicals: Parrish, San Diego State (16:54,

30-67 6-25 11-17 40 18 77 16 11

Totals

San Diego S	State	FG	3FG	FT	R	F	TP	A	TO	S	В	MP
Parrish	*	0-8	0-6	2-4	5	3	2	1	1	1	0	31
Pal	*	4-10	1-4	1-2	9	4	10	- 1	2	0	0	28
LeDee	*	11-21	1-1	11-18	16	2	34	1	2	2	-1	39
Butler	*	5-8	0-1	2-2	3	1	12	3	2	0	1	40
Trammell	*	4-9	3-4	0-0	3	1	11	5	3	5	0	36
Waters		1-7	0-1	0-0	0	4	2	0	_1_	0	0	15
Saunders		0-5	0-4	0-0	2	0	0	0	0	_1_	0	17
Byrd		1-3	1-2	0-0	0	2	3	1	0	0	2	14
<u>Heide</u>		0-0	0-0	0-0	3	3	0	0	0	0	0	6
TEAM					9				2			
Totals		26-71	6-23	16-26	50	20	74	12	13	9	4	220
UNLV		FG	3FG	FT	R	F	TP	A	TO	S	В	MP
UNLV Whaley Jr.	*	<b>FG</b> 2-7	<b>3FG</b> 0-0	<b>FT</b> 2-4	4	4	<b>TP</b> 6	<b>A</b>	<b>TO</b> 2	<b>S</b>	<b>B</b>	<b>MP</b> 37
Whaley Jr. Ke. Boone	*				4 8	4						
Whaley Jr.		2-7	0-0	2-4	4	4	6	1	2 1	0	1	37
Whaley Jr. Ke. Boone Nowell Thomas Jr.	*	2-7 5-13	0-0 3-8	2-4 4-5	4 8	4 3 5 0	6 17	1 1	2 1 1 2	0	1	37 45
Whaley Jr. Ke. Boone Nowell Thomas Jr. Rodriguez	*	2-7 5-13 0-2	0-0 3-8 0-1	2-4 4-5 0-0	4 8 5	4 3 5 0 5	6 17 0	1 1 1	2 1	0 0 1	1 4 0	37 45 27
Whaley Jr. Ke. Boone Nowell Thomas Jr.	*	2-7 5-13 0-2 10-21	0-0 3-8 0-1 1-5	2-4 4-5 0-0 8-10	4 8 5 0	4 3 5 0 5	6 17 0 29 2	1 1 1 5 0	2 1 1 2 3 0	0 0 1	1 4 0 0 2	37 45 27 43 41
Whaley Jr. Ke. Boone Nowell Thomas Jr. Rodriguez Ka. Boone Jones	*	2-7 5-13 0-2 10-21 0-3 0-0 1-1	0-0 3-8 0-1 1-5 0-1 0-0	2-4 4-5 0-0 8-10 2-2 0-0 1-2	4 8 5 0 6 0	4 3 5 0 5 0 2	6 17 0 29 2 0 3	1 1 5 0 0	2 1 1 2 3 0	0 0 1 1 1 0	1 4 0 0 2 2 0	37 45 27 43 41 1 8
Whaley Jr. Ke. Boone Nowell Thomas Jr. Rodriguez Ka. Boone	*	2-7 5-13 0-2 10-21 0-3 0-0	0-0 3-8 0-1 1-5 0-1 0-0	2-4 4-5 0-0 8-10 2-2 0-0	4 8 5 0 6 0	4 3 5 0 5	6 17 0 29 2	1 1 1 5 0	2 1 1 2 3 0	0 0 1 1 1 0	1 4 0 0 2	37 45 27 43 41
Whaley Jr. Ke. Boone Nowell Thomas Jr. Rodriguez Ka. Boone Jones	*	2-7 5-13 0-2 10-21 0-3 0-0 1-1	0-0 3-8 0-1 1-5 0-1 0-0	2-4 4-5 0-0 8-10 2-2 0-0 1-2	4 8 5 0 6 0	4 3 5 0 5 0 2	6 17 0 29 2 0 3	1 1 5 0 0	2 1 1 2 3 0	0 0 1 1 1 0	1 4 0 0 2 2 0	37 45 27 43 41 1 8
Whaley Jr. Ke. Boone Nowell Thomas Jr. Rodriguez Ka. Boone Jones Hicks	*	2-7 5-13 0-2 10-21 0-3 0-0 1-1 0-0	0-0 3-8 0-1 1-5 0-1 0-0 0-0	2-4 4-5 0-0 8-10 2-2 0-0 1-2 0-0	4 8 5 0 6 0 1	4 3 5 0 5 0 2 1	6 17 0 29 2 0 3	1 1 5 0 0 0	2 1 1 2 3 0 0	0 0 1 1 1 0 0	1 4 0 0 2 2 0 0	37 45 27 43 41 1 8
Whaley Jr. Ke. Boone Nowell Thomas Jr. Rodriguez Ka. Boone Jones Hicks Webster	*	2-7 5-13 0-2 10-21 0-3 0-0 1-1 0-0 3-5	0-0 3-8 0-1 1-5 0-1 0-0 0-0 0-0 3-4	2-4 4-5 0-0 8-10 2-2 0-0 1-2 0-0 5-6	4 8 5 0 6 0 1 0 2	4 3 5 0 5 0 2 1	6 17 0 29 2 0 3 0	1 1 5 0 0 0	2 1 1 2 3 0 0	0 0 1 1 1 0 0	1 4 0 0 2 0 0 0	37 45 27 43 41 1 8 4

Halftime: UNIV 27, San Diego State 22. FG%: UNIV 40.4, San Diego State 36.6. 3FG%: UNIV 36.8, San Diego State 26.1. FT%: UNIV 75.9, San Diego State 61.5 Officials: Randy McCall, Randy Ribrardson Justin Shamion Technicals: Nane.



# GAME 33 [5] San Diego State 86 [1] No. 18 Utah State 70

March 5, 2024 | Las Vegas, Nev. Thomas & Mack Center | Att.:

LAS VEGAS — Jaedon LeDee scored 22 points and San Diego State beat No. 18 Utah State 86-70 on Friday night to reach the final of the Mountain West Conference Tournament.

Lamont Butler added 16 points and Micah Parrish had 15 points for the Aztecs (24-9).

Great Osobor led the top-seeded Aggies (27-6) with 19 points and 10 rebounds while Ian Martinez scored 16 points and Isaac Johnson added 11.

San Diego State, the No. 5 seed, trailed by 17 in the first half but built a 69-56 lead with 8:12 left in the game led by LeDee, who scored 13 of his points during that span.

Both LeDee and Osobor were in foul trouble midway through the second half. Osobor picked up his third foul with 13:21 and sat out almost three minutes. LeDee picked up a third foul with 8:51, but stayed in game.

Osobor made one of two free throws to cut the Aztecs' lead to seven, but LeDee made two free throws and Butler added another to build the lead back to 10.

LeDee fouled out with 2:03 but the Aggies never got closer than eight points.

For the second straight game in the tournament, Darrion Trammell hit a 3-pointer as the half ended to cut the Aggies' lead to 39-36 at halftime.

Utah State led 34-17 when Osobor left the game with 6:22 left in the half. At that time, the MWC Player of the Year had 11 points. San Diego State immediately went on a seven-point run, sparked by a dunk by LeDee.

LeDee, who scored 34 points on Thursday against UNLV, played only eight minutes in the first half and scored five points.

SAN DIEGO STATE: The Aztecs had only five points off their bench on Thursday against UNLY, but had five in the first half against Utah State. Reese Waters scored 11 points off the bench against Utah State.

UTAH STATE: The Aggies, under first-year coach Danny Sprinkle, finished as regular-season champions and will wait until Sunday to find out their NCAA Tournament fate.

San Diego State will play the winner of New Mexico and Colorado State in the championship game on Saturday.

iotais		77-33	5-20	21-32	33	22	70	10	0	3	4	200
TEAM Totals		22-55	5-20	21-32	35	22	70	10	<u>0</u> 8	3	4	200
Burris		0-0	0-0	0-0	0	0	00	0	00	0	0	1
Brenchley	_	0-0	0-0	0-2	0	0	0	0	0	0	0	!
Grant		0-0	0-0	0-0	0	0	0	0_	0	0	0	0
<u>Jackson</u>		2-8	1-3	0-0	1	2	5	1	0	0_	0	17
<u>Templin</u>		0-1	0-0	1-2	4	3	1	1_	0	1_	0	9
<u>Uduje</u>		0-4	0-3	0-2	_1_	3	00	0	0	0	0	15
Sakho		1-1	0-0	2-2	2	0	4	0	2	_1_	0	8
Falslev	*	3-8	0-3	0-1	2	3	6	0	1	0	0	20
Brown II	*	3-11	0-4	2-2	5	1	8	5	1	1	_1_	37
Martinez	*	3-7	3-6	7-7	5	5	16	2	1	0	0	34
<u>Johnson</u>	*	3-5	1-1	4-4	5	2	11	0	0	0	0	28
Osobor	*	7-10	0-0	5-10	5	3	19	_1_	3	0	3	31
Utah State	9	FG	3FG	FT	R	F	TP	Α	TO	s	В	MP
Totals		29-62	8-23	20-30	43	23	86	14	5	6	6	200
TEAM					5				0			
Johnson Jr.		0-0	0-0	0-2	0	0	0	0	0	0	0	1
Byrd		0-1	0-1	0-0	2	0	0	0	1	0	0	8
Heide		1-2	0-0	1-2	3	2	3	0	0	1	1	12
Saunders		1-5	1-5	0-0	2	2	3	0	0	0	- 1	17
Waters		5-11	0-3	1-2	5	3	11	0	1	0	1	25
Trammell	*	2-5	2-4	4-5	0	3	10	5	1	1	0	31
Butler	*	4-8	3-5	5-8	5	3	16	3	1	1	0	27
LeDee	*	8-14	1-1	5-6	8	5	22	2	1	1	0	25
Pal	*	2-4	0-0	2-3	6	3	6	2	0	0	2	26
Parrish	*	6-12	1-4	2-2	7	2	15	2	0	2	- 1	29

Halftime: Utah State 39, San Diego State 36. FG%: San Diego State 46.8, Utah State 40.0.
3FG%: San Diego State 34.8, Utah State 25.0. FT%: San Diego State 66.7, Utah State 65.6
Officials: Randy McCall, Deron White, Eric Curry. Technicals: None.

n	г	rn	חח	DOOM	
к	•		KH	BOOK	

		est Tourname	<u>ent</u>		
2000   Seed: # Quarters	M.9	Las Vegas, Nev. (TM)	(#1) UNLV	L	72-77
2001   Seed: # Quarters	<b>₹7</b> M.8	Las Vegas, Nev. (TM)	(#3) Wyoming	L	58-73
2002   Seed: #	5 I Mour	ntain West Champion			
Quarters	M.7	Las Vegas, Nev. (TM)	(#4) BYU	W	62-51
Semis	M.8	Las Vegas, Nev. (TM)	(#1) Wyoming	W	70-69
Champ	M.9	Las Vegas, Nev. (TM)	(#3) UNLV	W	78-75
2003   Seed: # Quarters	<b>5</b> M.13	Las Vegas, Nev. (TM)	(#4) UNLV	L	67-83
2004   Seed: # Quarters	<b>6</b> M.11	Denver, Colo. (PC)	(#3) Utah	L	69-75
2005   Seed: #	6				
Quarters	M.10	Denver, Colo. (PC)	(#3) Air Force	W	73-68
Semis	M.11	Denver, Colo. (PC)	(#2) New Mexico	L	67-77
2006   Seed: #	1   Mour	ntain West Champion			
Quarters	M.9	Denver, Colo. (PC)	(#8) Colorado State	W	64-52
Semis	M.10	Denver, Colo. (PC)	(#4) UNLV	W	63-60
Champ	M.11	Denver, Colo. (PC)	(#7) Wyoming	ot-W	69-64
2007   Seed: # Quarters	<b>3</b> M.8	Las Vegas, Nev. (TM)	(#6) Colorado State	L	64-69
2008   Seed: #					
Quarters	M.13	Las Vegas, Nev. (TM)	(#5) Air Force	W	53-49
Semis	M.14	Las Vegas, Nev. (TM)	(#1)(24/23) BYU	L	54-63
2009   Seed: #					
Quarters	M.12	Las Vegas, Nev. (TM)	(#5) UNLV	W	71-57
Semis	M.13	Las Vegas, Nev. (TM)	(#1)(25/-) BYU	W	64-62
Champ	M.14	Las Vegas, Nev. (TM)	(#2) Utah	L	50-52
		ntain West Champion	///D.C.I. I.C.		70.71
Quarters	M.11	Las Vegas, Nev. (TM)	(#5) Colorado State	W	72-71
Semis Champ	M.12 M.13	Las Vegas, Nev. (TM) Las Vegas, Nev. (TM)	(#1)(8/8) New Mexico (#3) UNLV	W W	72-69 55-45
		•	(// J/ GHLY	"	33-43
2011   Seed: #	* <b>2 I Mou</b> r M.10	ntain West Champion Las Vegas, Nev. (TM)	1#7\ 11+ah	W	64-50
Semis	M.10 M.11	Las Vegas, Nev. (TM)	(#7) Utah (#3) UNLV	W	74-72
Champ	M.12	Las Vegas, Nev. (TM)	(#1)(8/8) BYU	W	72-54
2012   Seed: #	11				
Quarters	M.8	Las Vegas, Nev. (TM)	(#8) Boise State	W	65-62
Semis	M.9	Las Vegas, Nev. (TM)	(#4) Colorado State	W	79-69
Champ	M.10	Las Vegas, Nev. (TM)	(#2) New Mexico	L	59-68
2013   Seed: #	4				
Quarters	M.13	Las Vegas, Nev. (TM)	(#5) Boise State	W	73-67
Semis	M.14	Las Vegas, Nev. (TM)	(#1)(15/14) New Mexico	L	50-60
2014   Seed: #	1				
Quarters	M.13	Las Vegas, Nev. (TM)	(#8) Utah State	W	73-39
Semis	M.14	Las Vegas, Nev. (TM)	(#4) UNLV	W	59-51
Champ	M.15	Las Vegas, Nev. (TM)	(#2) (20/20) New Mexico	L	58-64
2015   Seed: #		Las Vana N. CTAN	1.475 HM19	W	/7 / 4
Quarters Semis	M.12 M.13	Las Vegas, Nev. (TM) Las Vegas, Nev. (TM)	(#7) UNLV (#3) Colorado State	W W	67-64 56-43
Champ	M.13 M.14	Las Vegas, Nev. (TM)	(#4) Wyoming	L	43-45
2016   Seed: #			.· ·, ··, ·····g	-	
Quarters	M.10	Las Vegas, Nev. (TM)	(#9) Utah State	W	71-65
Semis	M.11	Las Vegas, Nev. (TM)	(#5) Nevada	W	67-55
Champ	M.12	Las Vegas, Nev. (TM)	(#2) Fresno State	L	63-68
2017   Seed: #				***	
Opening	M.8	Las Vegas, Nev. (TM)	(#11) UNLV	ot-W	62-52
Quarters Semis	M.9 M.10	Las Vegas, Nev. (TM)	(#3) Boise State (#2) Colorado State	W L	87-68 63-71
Jenns	m. I U	Las Vegas, Nev. (TM)	(#2) Cololida Siale	L	63-71

2018   Seed:	#5 l Mou	ntain West Champion			
Quarters	M.8	Las Vegas, Nev. (TM)	(#4) Fresno State	W	64-52
Semis	M.9	Las Vegas, Nev. (TM)	(#1) (22/22) Nevada	W	90-73
Champ	M.10	Las Vegas, Nev. (TM)	(#3) New Mexico	W	82-75
2019   Seed:	: #4				
Quarters	M.14	Las Vegas, Nev. (TM)	(#5) UNLV	W	63-55
Semis	M.15	Las Vegas, Nev. (TM)	(#1) (14/17) Nevada	W	65-56
Champ	M.16	Las Vegas, Nev. (TM)	(#2) (rv/rv) Utah State	L	57-64
2020   Seed:	: #1				
Quarters	M.4	Las Vegas, Nev. (TM)	(#9) Air Force	W	73-60
Semis	M.5	Las Vegas, Nev. (TM)	(#5) Boise State	W	81-68
Champ	M.6	Las Vegas, Nev. (TM)	(#2) Utah State	L	56-59
2021   Seed:	: #1   Mou	ntain West Champion			
Quarters	M.11	Las Vegas, Nev. (TM)	(#8) Wyoming	W	69-66
Semis	M.12	Las Vegas, Nev. (TM)	(#5) Nevada	W	77-70
Champ	M.13	Las Vegas, Nev. (TM)	(#2) Utah State	W	68-57
2022   Seed:	: #3				
Quarters	M.10	Las Vegas, Nev. (TM)	(#6) Fresno State	W	53-46
Semis	M.11	Las Vegas, Nev. (TM)	(#2) (23/24) Colorado Stato	e W	63-58
Champ	M.12	Las Vegas, Nev. (TM)	(#1) Boise State	L	52-53
2023   Seed:	: #1   Mou	ntain West Champion			
Quarters	M.9	Las Vegas, Nev. (TM)	(#8) Colorado State	W	64-61
Semis	M.10	Las Vegas, Nev. (TM)	(#5) San Jose State	W	64-49
Champ	M.11	Las Vegas, Nev. (TM)	(#3) Utah State	W	62-57
2024   Seed:					
Quarters	M.14	Las Vegas, Nev. (TM)	(#4) UNLV	W-ot	74-71
Semis	M/15	Las Veaas, Nev. (TM)	(#1) (18/18) Utah State	W	86-70

AA - Arena-Auditorium (Laramie, Wyo.); DC - Delta Center (Salt Lake City, Utah); HA - Don Haskins Center (El Paso, Texas); HC - Huntsman Center (Salt Lake City, Utah); MC - Marriott Center (Provo, Utah); PC - Pepsi Center (Denver, Colo.); PI - The Pit (Albuquerque, N.M.); TM - Thomas & Mack Center (Las Vegas, Nev.).

H SD vs.
8 -
2 4-3
5 7-5
2 2-4
0 5-1
0 2-1
1 5-3
0 4-0
1 4-1
0 2-0
0 1-0

<u> 2020</u>	Kecor	d RA W	w See	d										
SDSU		•			0	ppone	nt See	d						
Seed	Yrs.	W-L	CH	- 1	2	3	4	5	6	7	8	9	10	11
No. 1	7	17-4	3	-	1-4	1-0	3-0	4-0		1-0	5-0	2-0		
No. 2	2	5-1	1	1-0	-	2-0	0-1			2-0				
No. 3	2	2-2		0-1	1-0	-			1-1					
No. 4	5	9-4	1	3-2	0-2	1-0	-	5-0						
No. 5	4	8-1	2	3-0		2-0	3-1	-						
No. 6	3	3-3			0-2	2-1			-					1-0
No. 7	1	0-1				0-1				-				
No. 8	1	0-1		0-1							-			
Totals	25	44-17	7	7-4	2-8	8-2	6-2	9-0	1-1	3-0	5-0	2-0	0-0	1-0

# Mountain West Tournament Game Records/Superlatives

### Individual

#### **Points Scored**

34, Jaedon LeDee at UNLV, 3-14-24

#### **Field Goals**

11, Jaedon LeDee at UNLV, 3-14-24 Billy White vs. New Mexico, 3-12-10

#### **Field Goals Attempted**

27, Brandon Heath vs. Wyoming, 3-11-06

# Highest Field Goal Percentage (min. 5 made)

.875 (7-8), Max Hoetzel vs. Boise State, 3-9-17 Jerome Habel vs. Colorado State, 3-8-07

#### **3-Point Field Goals**

5, Aqeel Quinn at UNLY, 3-12-15 Chase Tapley vs. New Mexico, 3-10-12 Brandon Heath vs. Colorado State, 3-8-07

### **3-Point Field Goals Attempted**

10, Brandon Heath vs. Colorado State, 3-8-07

## 3-Point Field Goal Percentage (min. 3 made)

1.000 (3-3), Lamont Butler vs. Boise State, 3-12-22

#### **Free Throws**

11, Jaedon LeDee at UNLV, 3-14-24 Lorrenzo Wade vs. Brigham Young, 3-13-09

#### Free Throws Attempted

18, Jaedon LeDee at UNLV, 3-14-24

### Free-Throw Percentage (min. 5 made)

1.000 (11-11), Lorrenzo Wade vs. BYU, 3-13-09 (10-10), Brandon Heath vs. Air Force, 3-10-05 (7-7), Billy White vs. BYU, 3-12-11

> (6-6), Matt Mitchell vs. Utah State, 3-13-21, Matt Mitchell vs. Wyoming, 3-11-21, JJ O'Brien at UNLY, 3-12-15 Mike Mackell vs. UNLY, 3-7-02

(5-5), Devin Watson vs. Nevada, 3-9-18 Xavier Thames at UNLY, 3-14-14 Billy White vs. New Mexico, 3-12-10

#### Offensive Rebounds

8, Marcus Slaughter vs. Colorado State, 3-9-06

### **Defensive Rebounds**

14, Kawhi Leonard at UNLV, 3-13-10

#### Total Rebounds

21, Kawhi Leonard at UNLV, 3-13-10

#### Assists

9, Lorrenzo Wade vs. Colorado State, 3-8-07

#### **Blocked Shots**

5, Nathan Mensah vs. Fresno State, 3-10-22 Valentine Izundu at UNLV, 3-8-17

#### Stenls

6, Josh Davis vs. Utah State, 3-13-14

#### **Minutes Played**

41, Brandon Heath vs. Wyoming, 3-11-06

#### Team

#### Points Scored

90, vs. Nevada, 3-9-18

#### **Fewest Points**

43, vs. Wyoming, 3-14-15

#### **Fewest Points in Win**

55, at UNLV, 3-13-10

#### Winning Margin

34, vs. Utah State, 3-13-14

#### Losina Marain

16, at UNLV, 3-13-03

#### Field Goals

33, at UNLV, 3-9-02

#### **Field Goals Attempted**

71, at UNLV, 3-14-24

#### **Highest Field Goal Percentage**

.547 (29-53), vs. Boise State, 3-9-17

#### **Three-Point Field Goals**

10, vs. New Mexico, 3-12-10

### Three-Point Field Goals Attempted

24. vs. Colorado State, 3-8-07

# Three-Point Field Goal Percentage

.643 (9-14), vs. Boise State, 3-9-17

#### Free Throws

28, vs. Wyoming, 3-11-06

#### Free Throws Attempted

37, vs. Wyoming, 3-11-06

# Free-Throw Percentage (min. 5 made)

.923 (12-13), vs. Wyoming, 3-11-21

#### Offensive Rebounds

25. at UNLV. 3-14-24

### **Defensive Rebounds**

32, at UNLV, 3-8-17

vs. Boise State, 3-13-13

#### **Total Rebounds**

51, vs. Wyoming, 3-11-06

#### Assists

20, vs. Colorado St., 3-8-07

#### **Blocked Shots**

10, at UNLV, 3-8-17

#### Steals

11, vs. Nevada, 3-11-16

vs. New Mexico, 3-15-14

vs. Utah State, 3-13-14

#### Turnovers

19, vs. Boise State, 3-13-13 vs. UNLV, 3-9-02

### **Fewest Turnovers**

4, vs. Wyoming, 3-14-15 vs. New Mexico, 3-15-15

#### Opponent Individual

#### **Points Scored**

31, Marcus Bailey, Wyoming, 3-8-02

#### Highest Field Goal Percentage (min. 5 made)

.778 (7-9), Stuart Creason, Colorado State, 3-8-07

#### Three-Point Field Goals

7, Nick Jacobson, Utah, 3-11-04

# Three-Point Field Goal Percentage (min. 4 made)

1.000 (4-4), Marcus Bailey, Wyoming, 3-8-02

#### Rebounds

17, Kaspars Kambala, UNLV, 3-9-00

#### Acciete

9, Mark Dickel, UNLV, 3-9-00

### **Blocked Shots**

6, Justin Williams, Wyoming, 3-11-06 Michael Harrison, Colorado State, 3-9-06

#### 2lnat2

7, Tim Anderson, Air Force, 3-13-08

### **Opponent** Team

### **Points Scored**

83, UNLV, 3-13-03

# Highest Field Goal Percentage

.558 (29-52), UNLV, 3-13-03

#### **Three-Point Field Goals**

13, Air Force, 3-10-05

### Three-Point Field Goal Percentage

.533 (8-15), Colorado State, 3-11-10

#### Rebounds

45, Brigham Young, 3-7-02

#### **Assists**

20, UNLV, 3-9-00

#### **Blocked Shots**

10, Colorado State, 3-9-06, Wyoming, 3-8-01

#### Steals

11, Fresno State, 3-12-1

# **Mountain West Tournament Career Records**

#### ---

152 by Malik Pope, 2015-18 (12 games)

# Scoring Average

Rebound Average

20.4 by Brandon Heath, 2004-07 (7 games)

#### . .

73 by Marcus Slaughter, 2004-06 (6 games)

12.2 by Marcus Slaughter, 2004-06 (6 games)

#### Acciet

31 by Richie Williams, 2006-09 (9 games)

# Assist Average

4.3 by Lorrenzo Wade, 2007-09 (6 games)

#### . . DI

Minutes Played 350, Matt Mitchell, 2018-21 (12 gms.)

#### . ...

Average Minutes Played 36.6 by Brandon Heath, 2004-07 (7 games)

#### **Field Goals**

57 by Malik Pope, 2015-18 (12 games)

### Free Throws

42, Matt Mitchell, 2018-21 (12 gms.)

# Three-Point Field Goals

22 by Chase Tapley, 2010-13 (11 games)

### **Blocked Shots**

22 by Skylar Spencer, 2013-16 (11 games)

#### Steals

19 by Chase Tapley, 2010-13 (11 games)

# **SDSU Composite Mountain West Tournament Statistics**

	=				TO	ΓAL	3-	PTS				REBO	UNDS								
Player	GP	GS	Min	Avq	FG-FGA	Pct 3	FG-FGA	Pct	FT-FTA	Pct	Off	Def	Tot	Avq	PF-FO	Α	TO	Blk	Stl	Pts	Avq
Abramowitz, David	2	0	61	30.5	10-22	.455	3-11	.273	0-0	.000	2	5	7	3.5	5-0	8	2	0	1	23	11.5
Abukar, Mohamed	4	4	136	34.0	15-48	.313	0-12	.000	10-14	.714	6	12	18	4.5	12-0	4	7	4	3	40	10.0
Alger, Čade	1	0	1	1.0	0-0	.000	0-0	.000	0-0	.000	0	0	0	0.0	1-0	0	0	0	0	0	0.0
Allen, Dakarai	9	5	210	23.3	16-41	.390	2-12	.167	13-27	.481	6	22	28	3.1	18-1	9	13	5	11	47	5.2
Amoroso, Ryan	5	5	141	28.2	23-45	.511	1-4	.250	16-22	.727	7	21	28	5.6	14-0	1	5	2	2	63	12.6
Arop, Aquek	14	0	220	15.7	22-50	.440	1-4	.250	6-8	.750	17	20	37	2.6	23-0	7	13	11	9	51	3.6
Baker-Mazara, Chad	3	0	41	13.7	5-16	.313	1-2	.500	2-2	1.000	3	6	9	3.0	6-0	0	3	1	2	13	4.3
Barnett, Jared	1	0	1	1.0	0-0	.000	0-0	.000	0-0	.000	0	0	0	0.0	0-0	0	0	0	0	0	0.0

# **SDSU Composite Mountain West Tournament Statistics**

Player	GP	GS Mi		FG-FGA	Pct 3FG-FGA	PTS Pct	FT-FTA	Pct	Off	Def	BOUNDS Tot	Avg	PF-FO	Ą	TO	Blk	Stl	Pts	A
erokoff, Jeffrey land, Tony	4	4 13	27 27.0 33 33.3	2-5 14-38	.400 1-3 .368 0-3	.333	0-1 13-17	.000 .765	5	<u>3</u> 20	4 25	4.0 6.3	3-0 8-0	12	12	<u>0</u> 1	<u>Z</u>	41	10
radley, Matt	6	6 16		23-63	.365 8-19	.421	12-15	.800	6	22	28	4.7	12-0	10	14	0	3	66	1
ırns, Evan	i		28 28.0	3-11	.273 0-4	.000	1-3	.333	3	4	7	7.0	4-0	1	3	Ö	i	7	
ıtler, Lamont	- 11	8 26		33-72	.458 12-29	.414	26-34	.765	6	19	25	2.3	21-0	25	15	1	7	104	
/rd, Miles	2		20 10.0	1-4	.250 1-3	.333	0-0	.000	0	2	2	1.0	2-0	1		2	0	3	
ımara, Mohamed	5		31 6.2	0-1	.000 0-0	.000	0-0	.000	1	4	5	1.0	3-0	2	0	0_	2	0	
rlwell, Brian	<u>6</u>	0 6 1 11	62 10.3 17 19.5	3-9 15-29	.333 0-0 .517 0-1	.000	7-10 15-22	.700	<u>2</u> 10	9 12	11 22	1.8 3.7	7-0 12-0	<u>2</u> 3	13	<u> </u>	0 2	13 45	
<u>ieatham, Zylan</u> ieriet, Mehdi	2		31 15.5	0-2	.517 0-1 .000 0-1	.000 .000	0-0	.682 .000	3	4	7	3.5	6-0	1	0	0	0	0	
ol, Angelo	- 6		72 12.0	6-16	.375 0-0	.000	9-11	.818	6	6	12	2.0	9-0	0	3	0	2	21	
rrea, Marcelo	2		57 28.5	7-16	.438 0-0	.000	4-4	1.000	6	11	17	8.5	7-0	2	6	4	1	18	- ;
ivis, Josh	3		94 31.3	7-17	.412 0-0	.000	0-0	.000	5	20	25	8.3	7-0	ī	2	<u>.</u>	8	14	-
ıvis, Kelvin	5	3 10		7-23	.304 4-15	.267	1-4	.250	1	4	5	1.0	11-0	4	5	0	7	19	;
avis, Trimaine	5		62 12.4	5-11	.455 0-0	.000	3-4	.750	4	9	13	2.6	7-0	0	2	3	2	13	
abate, Tahirou	2		6 2.0	0-2	.000 0-0	.000	0-0	.000	0	1	1	0.5	0-0	0	0	0	0	0	1
ps, Myron	5		95 19.0	7-17	.412 0-0	.000	7-12	.583	5	11	16	3.2	9-0	1	10	0	0	21	13
iux, Al	4	4 14		24-61	.393 6-20	.300	8-11		2	14	16	4.0	7-0	11	9	0_	2	62	
agin, KJ	3		05 35.0	13-31	.419 8-20	.400	3-3	1.000	3	12	15	5.0	3-0	6		0		37	12
ynn, Malachi	3	3 10 0 3		17-43	.395 8-21	.381	12-14	.857	2	13 1	15 2	5.0	8-0	15	<u>8</u>	<u>U</u>	<u> </u>	<u>54</u> 5	18
anklin, LaBradford anklin, Jamaal	8	5 19	32 10.7 95 24.4	2-5 29-67	.400 1-3 .433 14-28	.333 .500	0-0 25-33	.000 .758	12	31	43	0.7 5.4	2-0 20-0	<u>4</u> 17	18	U	5	97	13
ny, D.J.	11	8 34		18-72	.250 11-40	.275	10-14	.714	12	15	16	1.4	11-0	18	17	2		57	
II-Caesar, Montaque	1		7 7.0	0-2	.000 0-0	.000	0-0	.000	0	13	1	1.0	0-0	0	0	0	0	0	
omez, Terrell	3		82 27.3	15-28	.536 3-12	.250	5-5	1.000	0	5	5	1.7	2-0	5	3	0	4	38	12
een, Garrett	3		58 19.3	6-8	.750 1-1	1.000	5-7	.714	3	10	13	4.3	5-0	1	2	3	Ö	18	
ibel, Jerome	ĭ		36 36.0	7-8	.875 0-0	.000	0-2	.000	4	3	7	7.0	3-0	0	0	i	0	14	14
ath, Brandon	7	7 25		49-122	.402 18-50	.360	27-34	.794	9	23	32	4.6	7-0	20	17	Ö	11	143	2
ide, Miles	2	0 1	17 8.5	1-2	.500 0-0	.000	1-2	.500	3	3	6	3.0	5-0	0	0	1	1	3	
msley, Jeremy	12	6 29		30-85	.353 8-29	.276		.500	5	26	31	2.6	32-2	21	24	3	6	78	
etzel (Montana), Max	6		86 14.3	11-26	.423 8-20	.400		.700	5	7	12	2.0	5-0	1	4	1	0	37	
lcomb, Randy	4	4 14		27-53	.509 2-5	.400	17-26	.654	11	19	30	7.5	10-0	8	13	4	<u> </u>	73	1
undu, Valentine	3		61 20.3	5-8	.625 0-0	.000	2-3	.667	5	2	7	2.3	6-0	0	2	10	0	12	
knoon Ir Domarchay	<u> </u>	<u> </u>	33 33.0 1 0.5	2-6 0-0	.333 1-3 .000 0-0	.333	1-2 0-2	.500 .000	I	0	3 0	3.0 0.0	4-0 0-0	2 0	4	0	2	6 0	
hnson Jr., Demarshay hnson, James	2		8 4.0	<u>U-U</u> 1-1	1.000 0-0 1.000 0-0	.000 .000	0-2 0-0	.000	0	<u>U</u> 1	<u>U</u> 1	0.0	<del>U-U</del> 0-0	0	<u>I</u>	<u>U</u> 1	<u>U</u>	<u>U</u>	
hnson, Jer'Vaughn	1		3 3.0	0-0	.000 0-0	.000	0-0	.000	0	0	0	0.0	1-0	0	0	0	0	0	(
hnson. Keshad	9		60 17.8	16-35	.457 0-6	.000	8-13	.615	7	23	30	3.3	7-0	5	6	5	3	40	
hnson, Tommy	3		35 11.3	5-9	.556 3-5	.600	0-1	.000	Ô	2	2	0.7	4-0	5	i	0	Ö	13	
ll, Trey	12	9 33		43-120	.358 10-39	.256	40-52	.769	8	39	47	3.9	14-0	29	18	5	13	136	11
ovacic, Karlo	1	0	2 2.0	0-0	.000 0-0	.000	0-0	.000	0	0	0	0.0	0-0	0	0	0	0	0	
mb, Chris	2		6 3.0	1-1	1.000 0-0	.000	0-0	.000	1	0	1	0.5	3-0	0	1	0	0	2	
Dee, Jaedon	5		18 23.6	27-51	.529 2-2	1.000	25-37	.676	21	21	42	8.4	11-1	8	9	4	4	81	1
onard, Kawhi	6	6 19		37-79	.468 6-14	.429	14-15	.933	23	44	67	11.2	16-1	11	16	3	10	94	1.
ackell, Mike	3		99 24.8	17-35	.486 0-0	.000	9-11	.818	5	10	15	3.8	15-1	0	5	1	0	43	1(
anker, Chris	3		31 10.3 13 13.0	4-7	.571 1-3 .000 0-0	.333		.600 1.000	3	4	7 3	2.3	4-0	0	0	0	I	12	
ann, Joe arion, Michael	<u> </u>		13 13.0 1 1.0	0-2 0-0	.000 0-0 .000 0-0	.000	2-2 0-0	.000	0	0	0	3.0 0.0	2-0 0-0	0	0	0	0	0	-
arion, michaei cDaniels, Jalen	6		64 27.3	29-60	.483 3-8	.375		.762	12	41	53	8.8	23-2	10	9	5	6	77	1:
ensah, Nathan	12	12 26		55-54	.407 0-0	.000	10-21	.435	33	41	74	6.2	32-2	11	9	20	5	54	-
itchell, Matt	12	12 35		36-89	.404 14-47	.299	42-53	.792	8	46	54	4.5	28-0	18	28	4	10	128	10
oore, Deandre	5	5 13		11-28	.393 4-15	.267	6-8	.750	2	5	7	1.4	11-0	13	4	i	7	32	
ırain, Nolan	4	0 3	33 8.3	3-5	.600 0-0	.000	0-1	.000	2	3	5	1.3	5-0	0	i	0	i	6	
Brien, JJ	8	8 23	32 29.0	21-53	.396 1-6	.167	15-20	.750	9	13	22	2.8	17-1	12	7	0	7	58	
cotie, Vincent	1	0 1	13 13.0	2-5	.400 1-2	.500	3-5	.600	0	0	0	0.0	4-0	0	1	0	0	8	- 1
l, Jay	2	2 5	52 26.0	6-14	.429 1-4	.250	3-5	.600	6	9	15	7.5	7-0	3	2	2	0	16	
rrish, Micah	5	2 12	25 25.0	11-46	.239 3-25	.120	12-16	.750	9	18	27	5.4	11-0	5	2	3	4	37	
storek, Jon	2		3 1.5	0-0	.000 0-0	.000	0-0	.000	0	0	0	0.0	0-0	0	0	0	0	0	
lee II, Dwayne		1 12		18-40	.450 9-17	.529	13-15	.867	5	15	20	2.9	11-0	6	6	0	4	58	1
pe, Malik	12	9 28		57-110	.518 14-23	.609	24-32	.750	21	41	62	5.2	23-0	12	6	6_	4	152	
lliam, Trey inn. Ageel	<u>,</u>	6 22 3 12		34-68	.500 2-12 .471 9-18	.167	3-7	.429	2 0	159	17	1.9	19-0	<u>27</u>	11		13	73	-
	<u> </u>	3 12 3 18		16-34 15-50	.471 9-18 .300 5-25	.500 .200	4-6 0-0	<u>.667</u> .000	2	9	9 11	1.5 1.4	12-0 14-0	<u> </u>	2	0	4	45 35	
ihon, James oks, Kameron	3		45 15.0	3-5	.600 0-0	.000	7-10	.700	7	8	15	5.0	8-0	1	3	2	0	13	- 1
ban, Jim	i		12 12.0	0-2	.000 0-1	.000	0-0	.000	<u>,</u>	1	1	1.0	2-0	i	0	0	1	0	
nders, Aerick	5		98 19.6	18-35	.514 0-0	.000	1-3	.333	10	<u> 1i</u>	21	4.2	16-1	4	3	8	4	37	
iunders, Elijah	3	0 3	35 11.7	1-10	.100 1-9	.111	0-0	.000	0	4	4	1.3	2-0	Ö	0	ĭ	i	3	
hakel, Jordan	12	6 27	72 22.7	24-61	.393 15-44	.341	13-16	.813	8	27	35	2.9	26-0	5	2	1	5	76	
iko, Adam	15	0 22	28 15.2	13-39	.333 9-32	.281	16-20	.800	3	12	15	1.0	19-0	14	6	1	4	51	
arper, John	7	2 15		10-27	.370 7-23	.304	8-8	1.000	1	4	5	0.7	11-0	5	6	0	4	35	
elley, Tyrone	3	0 2	23 7.7	3-4	.750 0-0	.000	2-2	1.000	0	<u>l</u>	10	0.3	5-0	2	2	0	<u> </u>	8	
elton, Tim	9 11	3 12 9 30		17-33	.515 3-6 362 1.0	.500	3-7	.429	10	9	19	2.1	19-1	<u>5</u>	3 10	<u> </u>	1 9	115	1
epard, Winston igley, Matt	11	9 30 2 17		38-105 9-34	.362 1-9 .265 6-25	.111 .240	38-61 3-4	.623 .750	23 4	46 14	69 18	1.6	15-1 16-0	<u>22</u> 4	19 6	1	<u> </u>	115 27	
Steve	1		77 16.1 10 10.0	2-4	.500 1-2	.500	0-0	.000	0	0	0	0.0	1-0	1	1	0	0	5	
ughter, Marcus	6	6 20		32-64	.500 0-1	.000	40-53	.755	28	45	73	12.2	22-1	7	16	3	12	104	1
ith, Tyler	2		16 8.0	0-1	.000 0-1	.000	0-2	.000	0	1	1	0.5	0-0	1	1	0	0	0	
hikish, Michael	ī	_ •	1 1.0	0-0	.000 0-0	.000	0-0	.000	0	Ö	Ö	0.0	0-0	0	Ö	0	0	0	
kes, Wesley	1	1 3	35 35.0	3-13	.231 0-5	.000	0-0	.000	Ö	Ö	Ö	0.0	1-0	7	3	Ö	Ö	6	
ith, Brandon	3	0 2	20 6.7	1-2	.500 1-1	1.000	0-0	.000	2	2	4	1.3	5-0	0	1	0	0	3	
ain, Kyle	7	6 18		18-58	.310 5-18	.278	15-24	.625	17	21	38	5.4	13-0	9	10	4	9	56	
ncer, Skylar	11	9 25		12-25	.480 0-0	.000	1-4	.250	23	23	46	4.2	30-1	2	8	22	10	25	
phens, DeShawn	5		96 19.2	6-13	.462 0-0	.000	2-5	.400	7	20	27	5.4	14-0		3	4	2	14	1
ley, Chase	11	8 30		55-110	.500 22-45	.489	8-11	.727	3	31	34	3.1	15-0	26	13	0	19	140	!
mes, Xavier	8	8 26		33-80	.413 10-29	.345	28-33	.848	5	25	30	3.8	19-1	30	17	I	12	104	]
mas, Malcolm mas, Matt	<u>6</u> 10	6 20		24-48 7.35	.500 0-0 200 2.7	.000	16-28	.571	15	29 17	44 21	7.3	13-0	25	10 7	10	<u>5</u> 7	64 18	1
mas, Matt naic, Joshua	10 6	4 18 0 7		7-35 6-15	.200 2-7 .400 3-5	.286	2-6 0-2	.333	<u>14</u> 5	17	31 11	3.1	18-0 13-0	<u>  ]]</u>	5	0	3	18 15	
nmell, Darrion		5 13		6-15 12-33	.400 3-5 .364 7-17	.600 .412	9-12	.750	<u>)</u>	6	11	1.8 2.2	9-0	14		1	<u> </u>	40	
nmeii, varrion de, Lorrenzo	6	6 20		27-67	.403 5-16	.313		. <del>750</del> .962	6	26	32	5.3	19-1	26	15	2	12	84	
ton, Chris	7	3 13	33 19.0	12-37	.324 5-16	.313		.600	<u>0</u> 5	19	24	3.4	17-0	13	3	3	3	32	
rdrop, Ben	7		2 1.0	0-0	.000 0-0	.000	0-0	.000	0	0	0	0.0	0-0	0	0	0	<u>3</u> 0	0	
rarop, ben tson, Devin	6	6 20		25-64	.391 16-40	.400	29-35	.829	3	19	22	3.7	9-0	20	7	0	3	95	
ters, Reese	2		40 20.0	6-18	.333 0-4	.000	1-2	.500	3	2	5	2.5	7-0	0	2	1	0	13	
tzell, Yanni	3		84 28.0	14-26	.538 0-1	.000	6-8	.750	8	14	22	7.3	10-0	3	5	2	4	34	
ite, Billy	11	9 31		47-84	.559 1-5	.200	27-35	.771	24	30	54	4.9	22-0	14	18	7	13	122	
	5		47 9.4	4-9	.444 0-1	.000	4-5	.800	<u> </u>	3	4	0.8	4-0	5	2	Ô	1	12	
lliams, D'Erryl						.385			10					31		- 1	1.5	65	
liams, Richie	9	9 26		23-54	.426 10-26		9-14	.643	12	19	31	3.4	31-2	<u> </u>	22		15		
liams, Richie son, Donte	9 1		58 <u>29.8</u> 20 <u>20.0</u>	23-54 5-7	.714 3-4	.750	1-2	.500	1	1	2	2.0	31-2 4-0	]	1	0	0	14	1
liams, Richie	9 1 <b>61</b>				.714 3-4	.750			12 1 72 <b>699</b>			2.0 2.7				0 1 223			

# **Individual Season Records**

n		•	
r	ΛI	m	t۹

Rk	DI	Name	Pts.	Yr.
1.	1.	Michael Cage (Sr.)	686	84
2.	2.	Jaedon LeDee (Sr.)	671	24
3.	3.	Brandon Heath (Sr.)	637	07
4.	5.	Xavier Thames (Sr.)	633	14
5.	5.	Anthony Watson (Sr.)	630	86
6.	6.	Brandon Heath (Jr.)	607	06
7.	-	Bob Brady (Jr.)	585	53
8.	7.	Malachi Flynn (Jr.)	564	20
9.	8.	Jamaal Franklin (Jr.)	560	13
10.	9.	Randy Holcomb (Sr.)	558	02
11.	10.	Jamaal Franklin (So.)	557	12
		Kawhi Leonard (So.)	557	11
13.	12.	Michael Cage (Jr.)	547	83
14.	13.	Anthony Watson (Jr.)	544	85
15.	14.	Devin Watson (Sr.)	543	19
16.	15.	Matt Bradley (Sr.)	542	22
17.	16.	Jalen McDaniels (So.)	541	19
18.	17.	Chase Tapley (Jr.)	537	12
19.	18.	Brandon Heath (So.)	532	05
		Kim Goetz (Sr.)	532	79
21.	-	Tony Pinkins (Sr.)	529	57
22.	-	Bernie Finlay (Sr.)	522	60
	-	Tony Pinkins (Jr.)	522	56
24.	20.	Shawn Jamison (Jr.)	520	90
	-	Steve Copp (Sr.)	520	76

# **Scoring Average**

		3	71101490		
	Rk	DI	Name (Class)	PPG	Yr.
	1.	1.	Michael Cage (Sr.)	24.5	84
	2.	2.	Anthony Watson (Sr.)	22.5	86
	3.	3.	Jaedon LeDee (Sr.)	21.0	24
	4.	-	Bob Brady (Jr.)	20.9	53
	5.	4.	Kim Goetz (Sr.)	20.5	79
	6.	-	Bernie Finlay (Sr.)	20.1	60
	7.	-	Tony Pinkins (Sr.)	19.6	57
	8.	5.	Michael Cage (Jr.)	19.5	83
	9.	6.	Brandon Heath (Sr.)	19.3	07
	10.	-	Bob Brady (Sr.)	18.7	54
	11.	7.	Brandon Heath (Jr.)	18.4	06
		-	Von Jacobsen (So.)	18.4	69
	13.	8.	Brandon Heath (So.)	18.34	05
	14.	9.	Carlus Groves (Sr.)	18.27	94
	15.	-	Tony Pinkins (Jr.)	18.0	56
	16.	10.	Steve Copp (Sr.)	17.9	76
	17.	11.	Marcus Slaughter (So.)	17.8	05
	18.	12.	Will Connelly (So.)	17.7	75
	19.	13.	Malachi Flynn (Jr.)	17.63	20
	20.	14.	Jason Richey (Jr.)	17.6	97
	21.	15.	Xavier Thames (Sr.)	17.58	14
	22.	16.	Anthony Watson (Jr.)	17.5	85
	23.	17.	Steve Malovic (Sr.)	17.44	79
	24.	18.	Jamaal Franklin (So.)	17.41	12
_	25.	19.	Jason Richey (Sr.)	17.36	98
	26.	20.	Zach Jones (Jr.)	17.1	81
	27.	21.	Al Faux (Sr.)	17.0	02
	28.		Marty Dow (Sr.)	17.0	91
	29.	23.	Jamaal Franklin (Jr.)	16.97	13
	30.	24.	Matt Bradley (Sr.)	16.94	22
			•		

# Rebounds

Rk	DI	Name (Class)	Rebs.	Yr.
_1.	-	Al Skalecky (Jr.)	394	67
2.	1.	Kawhi Leonard (So.)	380	11
3	-	Al Skalecky (So.)	356	66
4.	2.	Michael Cage (Fr.)	355	81
5.	3.	Michael Cage (Jr.)	354	83
6.	4.	Michael Cage (Sr.)	352	84
7.	5.	Chris McMurray (Jr.)	350	72
8.	-	Tony Pinkins (Jr.)	346	56
9.	6.	Josh Davis (Sr.)	342	14
10.	-	Al Skalecky (Sr.)	340	68
11.	7.	Kawhi Leonard (Fr.)	336	10
12.	8.	Marcus Slaughter (Jr.)	329	06
13.	9.	Jamaal Franklin (Jr.)	312	13
14.	10.	Malcolm Thomas (Sr.)	301	11
15.	11.	Randy Holcomb (Sr.)	296	02
16.	12.	Aerick Sanders (Sr.)	295	04

_1/	13.	Jalen McDaniels (So.)	281	19
18.	-	Eric Martensen (Jr.)	278	69
19.	-	Larry Meek (So.)	277	63
20.	14.	Marty Dow (Sr.)	274	91
21.	15.	Jaedon LeDee (Sr.)	271	24
22.	16.	Steve Malovic (Sr.)	265	79
23.	17.	Malcolm Thomas (Jr.)	260	10
24.	18.	Will Connelly (Jr.)	258	76
25.	19.	Joel Kramer (Jr.)	257	77
26.	20.	Michael Cage (So.)	256	82

# **Rebound Average**

Rk	DI	Name (Class)	RPG	Yr
1.	-	Al Skalecky (So.)	13.7	66
2.	-	Al Skalecky (Jr.)	13.6	67
3.	1.	Michael Cage (Fr.)	13.1	81
4.	2.	Michael Cage (Jr.)	12.64	83
5.	-	Al Skalecky (Sr.)	12.59	68
6.	3.	Michael Cage (Sr.)	12.57	84
7.	4.	Chris McMurray (Jr.)	12.50	72
8.	-	Tony Pinkins (Jr.)	11.9	56
9.	5.	Marcus Slaughter (Jr.)	11.0	06
10.	-	Larry Meek (Sr.)	10.68	6.
11.	-	Larry Meek (So.)	10.654	63
12.	6.	Kawhi Leonard (So.)	10.56	11
13.	7.	Chris McMurray (Sr.)	10.1	73
14.	8.	Josh Davis (Sr.)	10.06	14
15.	9.	Kawhi Leonard (Fr.)	9.9	10
16.	10.	Aerick Sanders (Sr.)	9.83	04
17.	11.	Steve Malovic (Sr.)	9.81	79
18.	12.	Jamaal Franklin (Jr.)	9.45	13
19.	13.	Marty Dow (Sr.)	9.4	9
20.	14.	Will Connelly (So.)	9.19	7.
21.	15.	Joel Kramer (Jr.)	9.18	77
22.	16.	Steve Copp (Jr.)	9.15	7.
23.	17.	Joel Kramer (Sr.)	9.11	78
24.	18.	Randy Holcomb (Sr.)	8.97	02
25.	19.	Marcus Slaughter (So.)	8.96	0.5
		=		

### **Assists**

Rk   Name (Class)   Assis.   Yr.	ASSISTS			
1.         Tony Gwynn (Jr.)         221         80           2.         Keith Smith (Jr.)         212         82           3.         Dean Decker (Sr.)         176         78           4.         Wesley Stokes (Jr.)         175         04           5.         Creon Dorsey (Jr.)         171         85           6.         Tony Gwynn (Sr.)         163         20           Ray Learry (Sr.)         163         76           9.         Tony Gwynn (So)         153         79           10.         Richie Williams (So.)         151         07           11.         Raymond King (Fr.)         150         96           12.         Bryan Williams (Jr.)         148         88           13.         Devin Watson (Sr.)         142         19           14.         Arthur Massey (Sr.)         139         91           15.         Keith Smith (Sr.)         137         83           16.         Jeff Konek (Jr.)         132         84           17.         Dean Decker (Jr.)         131         77           18.         Xavier Thomes (So.)         128         12           19.         Richie Williams (Fr.)         126				
2.         Keith Smith (Jr.)         212         82           3.         Dean Decker (Sr.)         176         78           4.         Wesley Stokes (Jr.)         175         04           5.         Creon Dorsey (Jr.)         171         85           6.         Tony Gwynn (Sr.)         163         20           7.         Molachi Flynn (Jr.)         163         20           8 Ray Leary (Sr.)         163         76           9.         Tony Gwynn (So)         153         79           10.         Richie Williams (So.)         151         07           11.         Raymond King (Fr.)         150         96           12.         Bryan Williams (Jr.)         148         88           13.         Devin Watson (Sr.)         142         19           14.         Arthur Massey (Sr.)         139         91           15.         Keith Smith (Sr.)         137         83           16.         Jeff Konek (Jr.)         132         84           17.         Dean Decker (Jr.)         131         77           18.         Xavier Thames (So.)         128         12           19.         Richie Williams (Fr.)         127 </th <th></th> <th></th> <th></th> <th></th>				
3.         Dean Decker (Sr.)         176         78           4.         Wesley Stokes (Jr.)         175         04           5.         Creon Dorsey (Jr.)         171         85           6.         Tony Gwynn (Sr.)         164         81           7.         Malachi Hynn (Jr.)         163         20           Ray Leary (Sr.)         163         76           9.         Tony Gwynn (So)         153         79           10.         Richie Williams (So.)         151         07           11.         Raymond King (Fr.)         150         96           12.         Bryan Williams (Jr.)         148         88           13.         Devin Watson (Sr.)         142         19           14.         Arthur Massey (Sr.)         139         91           15.         Keith Smith (Sr.)         137         83           16.         Jeff Konek (Jr.)         132         84           17.         Dean Decker (Jr.)         131         77           18.         Xavier Thames (So.)         128         12           19.         Richie Williams (Fr.)         127         06           20.         Lamont Butler (Jr.)         126 </td <td></td> <td></td> <td></td> <td>80</td>				80
4.         Wesley Stokes (Jr.)         175         04           5.         Creon Dorsey (Jr.)         171         85           6.         Tony Gwynn (Sr.)         164         81           7.         Malachi Flynn (Jr.)         163         20           Ray Leary (Sr.)         163         76           9.         Tony Gwynn (So)         153         79           10.         Richie Williams (So.)         151         07           11.         Raymond King (Fr.)         150         96           12.         Bryan Williams (Jr.)         148         88           13.         Devin Wotson (Sr.)         142         19           14.         Arthur Mossey (Sr.)         139         91           15.         Keith Smith (Sr.)         137         83           16.         Jeff Konek (Jr.)         132         84           17.         Dean Decker (Jr.)         131         77           18.         Xavier Thames (So.)         128         12           19.         Richie Williams (Fr.)         127         06           20.         Lamont Butler (Jr.)         126         23           Richie Williams (Sr.)         126 <td< td=""><td>2.</td><td>Keith Smith (Jr.)</td><td>212</td><td>82</td></td<>	2.	Keith Smith (Jr.)	212	82
5.         Greon Dorsey (Jr.)         171         85           6.         Tony Gwynn (Sr.)         164         81           7.         Molachi Flynn (Jr.)         163         20           Ray Leary (Sr.)         163         76           9.         Tony Gwynn (So)         153         79           10.         Richie Williams (So.)         151         07           11.         Raymond King (Fr.)         150         96           12.         Bryan Williams (Jr.)         148         88           13.         Devin Watson (Sr.)         142         19           14.         Arthur Massey (Sr.)         139         91           15.         Keith Smith (Sr.)         137         83           16.         Jeff Konek (Jr.)         132         84           17.         Dean Decker (Jr.)         131         77           18.         Xavier Thames (So.)         128         12           19.         Richie Williams (Fr.)         127         06           20.         Lamont Butler (Jr.)         126         23           Richie Williams (Sr.)         126         09           22.         Michael Best (Sr.)         125 <td< td=""><td>3.</td><td>Dean Decker (Sr.)</td><td>176</td><td>78</td></td<>	3.	Dean Decker (Sr.)	176	78
6.         Tony Gwynn (Sr.)         164         81           7.         Malachi Flynn (Jr.)         163         20           Ray Leary (Sr.)         163         76           9.         Tony Gwynn (So)         153         79           10.         Richie Williams (So.)         151         07           11.         Raymond King (Fr.)         150         96           12.         Bryan Williams (Jr.)         148         88           13.         Devin Watson (Sr.)         142         19           14.         Arthur Massey (Sr.)         139         91           15.         Keith Smith (Sr.)         137         83           16.         Jeff Konek (Jr.)         132         84           17.         Dean Decker (Jr.)         131         77           18.         Xavier Thames (So.)         128         12           19.         Richie Williams (Fr.)         127         06           20.         Lamont Butler (Jr.)         126         23           Richie Williams (Sr.)         126         09           22.         Michael Best (Sr.)         125         90           23.         Devin Watson (Jr.)         124 <t< td=""><td>4</td><td>Wesley Stokes (Jr.)</td><td>175</td><td>04</td></t<>	4	Wesley Stokes (Jr.)	175	04
7.         Malachi Flynn (Jr.)         163         20           Ray Leary (Sr.)         163         76           9.         Tony Gwynn (So)         153         79           10.         Richie Williams (So.)         151         07           11.         Raymond King (Fr.)         150         96           12.         Bryan Williams (Jr.)         148         88           13.         Devin Watson (Sr.)         142         19           14.         Arthur Massey (Sr.)         139         91           15.         Keith Smith (Sr.)         137         83           16.         Jeff Konek (Jr.)         132         84           17.         Dean Decker (Jr.)         131         77           18.         Xavier Thames (So.)         128         12           19.         Richie Williams (Fr.)         127         06           20.         Lamont Butler (Jr.)         126         23           Richie Williams (Sr.)         126         09           22.         Michael Best (Sr.)         125         90           23.         Devin Watson (Jr.)         124         03           25.         Deandre Moore (So.)         124	5	Creon Dorsey (Jr.)	171	85
Ray Leary (Sr.)   163   76   9.   Tony Gwynn (So)   153   79   10.   Richie Williams (So.)   151   07   11.   Raymond King (Fr.)   150   96   12.   Bryan Williams (Jr.)   148   88   13.   Devin Wilsons (Sr.)   142   19   14.   Arthur Massey (Sr.)   139   91   15.   Keith Smith (Sr.)   137   83   16.   Jeff Konek (Jr.)   132   84   17.   Dean Decker (Jr.)   131   77   18.   Xavier Thames (So.)   128   12   19.   Richie Williams (Fr.)   127   06   23   Richie Williams (Fr.)   126   23   Richie Williams (Sr.)   126   09   22.   Michael Best (Sr.)   125   90   23.   Devin Watson (Jr.)   124   18   Deandre Moore (So.)   124   03   25.   Deandre Moore (So.)   122   01	6	Tony Gwynn (Sr.)	164	81
9.         Tony Gwynn (So)         153         79           10.         Richie Williams (So.)         151         07           11.         Raymond King (Fr.)         150         96           12.         Bryan Williams (Jr.)         148         88           13.         Devin Watson (Sr.)         142         19           14.         Arthur Massey (Sr.)         139         91           15.         Keith Smith (Sr.)         137         83           16.         Jeff Konek (Jr.)         132         84           17.         Dean Decker (Jr.)         131         77           18.         Xavier Thames (So.)         128         12           19.         Richie Williams (Fr.)         127         06           20.         Lamont Butler (Jr.)         126         23           Richie Williams (Sr.)         126         09           22.         Michael Best (Sr.)         125         90           23.         Devin Watson (Jr.)         124         18           Deandre Moore (So.)         124         03           25.         Deandre Moore (Sr.)         122         01	<u> 7.</u>	Malachi Flynn (Jr.)	163	20
10.         Richie Williams (So.)         151         07           11.         Raymond King (Fr.)         150         96           12.         Bryan Williams (Jr.)         148         88           13.         Devin Watson (Sr.)         142         19           14.         Arthur Massey (Sr.)         139         91           15.         Keith Smith (Sr.)         137         83           16.         Jeff Konek (Jr.)         132         84           17.         Dean Decker (Jr.)         131         77           18.         Xavier Thames (So.)         128         12           19.         Richie Williams (Fr.)         127         06           20.         Lamont Bufler (Jr.)         126         23           Richie Williams (Sr.)         126         09           22.         Michael Best (Sr.)         125         90           23.         Devin Watson (Jr.)         124         18           Deandre Moore (So.)         124         03           25.         Deandre Moore (Sr.)         122         01		Ray Leary (Sr.)	163	76
10.         Richie Williams (So.)         151         07           11.         Raymond King (Fr.)         150         96           12.         Bryan Williams (Jr.)         148         88           13.         Devin Watson (Sr.)         142         19           14.         Arthur Mossey (Sr.)         139         91           15.         Keith Smith (Sr.)         137         83           16.         Jeff Konek (Jr.)         132         84           17.         Dean Decker (Jr.)         131         77           18.         Xavier Thames (So.)         128         12           19.         Richie Williams (Fr.)         127         06           20.         Lamont Butler (Jr.)         126         23           Richie Williams (Sr.)         126         09           22.         Michael Best (Sr.)         125         90           23.         Devin Watson (Jr.)         124         18           25.         Deandre Moore (So.)         124         03           25.         Deandre Moore (Sr.)         122         01	9.	Tony Gwynn (So)	153	79
12.         Bryan Williams (Jr.)         148         88           13.         Devin Watson (Sr.)         142         19           14.         Arthur Massey (Sr.)         139         91           15.         Keith Smith (Sr.)         137         83           16.         Jeff Konek (Jr.)         132         84           17.         Dean Decker (Jr.)         131         77           18.         Xavier Thames (So.)         128         12           19.         Richie Williams (Fr.)         127         06           20.         Lamont Butler (Jr.)         126         23           Richie Williams (Sr.)         126         09           22.         Michael Best (Sr.)         125         90           23.         Devin Watson (Jr.)         124         18           Deandre Moore (So.)         124         03           25.         Deandre Moore (Sr.)         122         01	10.		151	07
13.         Devin Watson (Sr.)         142         19           14.         Arthur Massey (Sr.)         139         91           15.         Keith Smith (Sr.)         137         83           16.         Jeff Konek (Jr.)         132         84           17.         Dean Decker (Jr.)         131         77           18.         Xavier Thomes (So.)         128         12           19.         Richie Williams (Fr.)         127         06           20.         Lamont Butler (Jr.)         126         23           Richie Williams (Sr.)         126         09           22.         Michael Best (Sr.)         125         90           23.         Devin Watson (Jr.)         124         18           Deandre Moore (So.)         124         03           25.         Deandre Moore (Sr.)         122         01	11.	Raymond King (Fr.)	150	96
14.         Arthur Massey (Sr.)         139         91           15.         Keith Smith (Sr.)         137         83           16.         Jeff Konek (Jr.)         132         84           17.         Dean Decker (Jr.)         131         77           18.         Xavier Thames (So.)         128         12           19.         Richie Williams (Fr.)         127         06           20.         Lamont Butler (Jr.)         126         23           Richie Williams (Sr.)         126         09           22.         Michael Best (Sr.)         125         90           23.         Devin Watson (Jr.)         124         18           Deandre Moore (So.)         124         03           25.         Deandre Moore (Sr.)         122         01	12.	Bryan Williams (Jr.)	148	88
15.         Keith Smith (Śr.)         137         83           16.         Jeff Konek (Jr.)         132         84           17.         Dean Decker (Jr.)         131         77           18.         Xavier Thames (So.)         128         12           19.         Richie Williams (Fr.)         127         06           20.         Lamont Butler (Jr.)         126         23           Richie Williams (Sr.)         126         09           22.         Michael Best (Sr.)         125         90           23.         Devin Watson (Jr.)         124         18           Deandre Moore (So.)         124         03           25.         Deandre Moore (Sr.)         122         01	13.	Devin Watson (Sr.)	142	19
16.         Jeff Konek (Jr.)         132         84           17.         Dean Decker (Jr.)         131         77           18.         Xavier Thames (So.)         128         12           19.         Richie Williams (Fr.)         127         06           20.         Lamont Butler (Jr.)         126         23           Richie Williams (Sr.)         126         09           22.         Michael Best (Sr.)         125         90           23.         Devin Watson (Jr.)         124         18           Deandre Moore (So.)         124         03           25.         Deandre Moore (Sr.)         122         01	14.	Arthur Massey (Sr.)	139	91
17.         Dean Decker (Jr.)         131         77           18.         Xavier Thames (So.)         128         12           19.         Richie Williams (Fr.)         127         06           20.         Lamont Bufler (Jr.)         126         23           Richie Williams (Sr.)         126         09           22.         Michael Best (Sr.)         125         90           23.         Devin Watson (Jr.)         124         18           Deandre Moore (So.)         124         03           25.         Deandre Moore (Sr.)         122         01	15.	Keith Smith (Sr.)	137	83
18.         Xavier Thames (So.)         128         12           19.         Richie Williams (Fr.)         127         06           20.         Lamont Butler (Jr.)         126         23           Richie Williams (Sr.)         126         09           22.         Michael Best (Sr.)         125         90           23.         Devin Watson (Jr.)         124         18           Deandre Moore (So.)         124         03           25.         Deandre Moore (Sr.)         122         01	16.	Jeff Konek (Jr.)	132	84
19.         Richie Williams (Fr.)         127         06           20.         Lamont Butler (Jr.)         126         23           Richie Williams (Sr.)         126         09           22.         Michael Best (Sr.)         125         90           23.         Devin Watson (Jr.)         124         18           Deandre Moore (So.)         124         03           25.         Deandre Moore (Sr.)         122         01	17.	Dean Decker (Jr.)	131	77
20.         Lamont Butler (Jr.)         126         23           Richie Williams (Sr.)         126         09           22.         Michael Best (Sr.)         125         90           23.         Devin Watson (Jr.)         124         18           Deandre Moore (So.)         124         03           25.         Deandre Moore (Sr.)         122         01	18.	Xavier Thames (So.)	128	12
Richie Williams (Sr.)         126         09           22.         Michael Best (Sr.)         125         90           23.         Devin Watson (Jr.)         124         18           Deandre Moore (So.)         124         03           25.         Deandre Moore (Sr.)         122         01	19.	Richie Williams (Fr.)	127	06
22.     Michael Best (Sr.)     125     90       23.     Devin Watson (Jr.)     124     18       Deandre Moore (So.)     124     03       25.     Deandre Moore (Sr.)     122     01	20.	Lamont Butler (Jr.)	126	23
22.     Michael Best (Sr.)     125     90       23.     Devin Watson (Jr.)     124     18       Deandre Moore (So.)     124     03       25.     Deandre Moore (Sr.)     122     01		Richie Williams (Sr.)	126	09
Deandre Moore (So.)         124         03           25.         Deandre Moore (Sr.)         122         01	22.		125	90
25. Deandre Moore (Sr.) 122 01	23.	Devin Watson (Jr.)	124	18
		Deandre Moore (So.)	124	03
Chad Nelson (Jr.) 122 96	25.	Deandre Moore (Sr.)	122	01
		Chad Nelson (Jr.)	122	96

# **Assist Average**

		in existence since 19/2-/3	s season
Rk	Name (Class)	APG	Yr.
_1.	Tony Gwynn (Jr.)	8.2	80
2.	Keith Smith (Jr.)	7.3	82
3.	Tony Gwynn (Sr.)	6.31	81
4.	Dean Decker (Sr.)	6.28	78
5.	Wesley Stokes (Jr.)	5.8	04
6.	Bryan Williams (Jr.)	5.8	88
7.	Keith Smith (Sr.)	5.71	83

8.	Tony Gwynn (So.)	5.67	79
9.	Ray Leary (Sr.)	5.6	76
10	(reon Dorsey (Ir )	5.5	85

# **Field Goals**

Rk	DI	Name (Class)	FG	Yr.
1.	1.	Michael Cage (Sr.)	250	84
2.	2.	Anthony Watson (Sr.)	246	86
3.	3.	Kim Goetz (Sr.)	229	79
4.	4.	Jaedon LeDee (Sr.)	228	24
5.	5.	Brandon Heath (Sr.)	225	07
6.	6.	Anthony Watson (Jr.)	222	85
7.	7.	Randy Holcomb (Sr.)	220	02
8.	8.	Jalen McDaniels (So.)	212	19
9.	9.	Kawhi Leonard (So.)	211	11
10.	10.	Marty Dow (Sr.)	207	91
		Steve Copp (Sr.)	207	76
12.	12.	Kim Goetz (Jr.)	206	78
13.	13.	Brandon Heath (Jr.)	204	06
14.	14.	Shawn Jamison (Jr.)	203	90
15.	15.	Chase Tapley (Jr.)	200	12
		Aerick Sanders (Sr.)	200	04
17.	17.	Will Connelly (So.)	196	75
18.	18.	Steve Malovic (Sr.)	192	79
19.	19.	Michael Cage (Jr.)	191	83
20.	20.	Xavier Thames (Sr.)	188	14
21.	21.	Will Connelly (Jr.)	187	76
22.	22.	Matt Bradley (Sr.)	186	22
23.	23.	Mohamed Ábukar (Sr.)	185	07
24.	24.	Tony Bland (Jr.)	185	02
25.	25.	Malachi Flynn (Jr.)	184	20

# **Field Goal Attempts**

	our minompio		
DI	Name (Class)	FGA	Yr.
1.	Brandon Heath (Sr.)	534	07
2.	Anthony Watson (Sr.)	520	86
3.	Brandon Heath (Jr.)	481	06
4.	Kawhi Leonard (So.)	475	11
	Anthony Watson (Jr.)	475	85
6.	Xavier Thames (Sr.)	457	14
7.	Jalen McDaniels (So.)	455	19
8.	Kim Goetz (Sr.)	451	79
9.	Michael Cage (Sr.)	445	84
10.	Chase Tapley (Jr.)	440	12
11.	Brandon Heath (So.)	432	05
12.	Matt Bradley (sr.)	430	23
13.	Chris McMurray (Jr.)	428	72
14.	Randy Holcomb (Sr.)	426	02
15.	Matt Bradley (Sr.)	425	22
16.	Devin Watson (Sr.)	421	19
17.	Malachi Flynn (Jr.)	417	20
	Steve Copp (Sr.)	417	76
19.	Tony Bland (Jr.)	416	02
20.	Jimmy Harris (Sr.)	413	72
21.	Jaedon LeDee	410	24
	Will Connelly (So.)	410	75
23.	Jamaal Franklin (Jr.)	409	13
24.	Kim Goetz (Jr.)	401	78
25	Jamaal Franklin (So.)	400	12

# Field Goal Percentage

			min. 3 rua per	game
Rk	DI	Name (Class)	Pct.	Yr.
_1.	-	Danny Newport (Fr.)	79.9	54
2.	1.	Billy White (So.)	66.3	09
3.	2.	Billy White (Fr.)	61.5	08
4.	3.	Leon Carter (Sr.)	60.5	96
5.	4.	Leonard Allen (Sr.)	60.1	85
6.	5.	Kevin Betts (Sr.)	59.8	98
7.	6.	Jerome Habel (Jr.)	59.6	07
8.	7.	Yanni Wetzell (Sr.)	59.2	20
9.	8.	Jalen McDaniels (Fr.)	58.6	18
10.	9.	Billy White (Jr.)	58.3	10
11.	10.	Mitch McMullen (Sr.)	58.0	89
12.	11.	Joe McNaull (So.)	57.9	92
13.	12.	Nathan Mensah (Jr.)	57.8	21
14.	13.	Von Jacobsen (Sr.)	57.3	71
15.	14.	Marty Dow (Sr.)	57.2	91
16.	15.	Michael Cage (Jr.)	57.0	83

# **Individual Season Records**

17.	16.	Kevin Betts (Jr.)	56.9	97
18.	17.	Shawn Jamison (Jr.)	56.23	90
19.	18.	Leonard Allen (So.)	56.20	83
20.	19.	Billy White (Sr.)	56.18	11
		Michael Cage (Sr.)	56.18	84
22.	21.	Steve Malovic (Jr.)	56.0	78
23.	22.	Michael Kennedy (Sr.)	55.93	85
24.	23.	Leonard Allen (Jr.)	55.88	84
25.	24.	Roy Kruiswyk (Sr.)	55.84	98
26.	25.	Michael Cage (Fr.)	55.83	81
		Inedon LeDee (Sr.)	55.6	24

# **Three-Point Field Goals**

		in existence since	1986-87	season
Rk	Name (Class)		3FGs	Yr.
1.	Tony Ross (Fr.)		104	87
2.	Tony Ross (So.)		100	88
3.	Brandon Heath (Jr.)		98	06
4.	Devin Watson (Sr.)		89	19
5.	Brandon Heath (Sr.)		87	07
6.	Jordan Schakel (Sr.)		83	21
7.	John Sharper (Sr.)		79	06
8.	Chase Tapley (Jr.)		77	12
9.	Malachi Flynn (Jr.)		76	20
10.	D.J. Gay (Sr.)		73	11
11.	Jason Richey (Sr.)		72	98
12.	Jordan Schakel (Jr.)		71	20
	Trey Kell (So.)		71	16
14.	Chase Tapley (Sr.)		70	13
15.	Kyle Spain (Sr.)		67	09
16.	Al Faux (Sr.)		66	02
	Tony Ross (Jr.)		66	89
18.	Jason Richey (Jr.)		64	97
19.	Xavier Thames (Sr.)		61	14
	D.J. Gay (Jr.)		61	10
21.	Matt Bradley (Sr.)		57	23
	Matt Bradley (Sr.)		57	22
23.	Jeremy Hemsley (So.	.)	56	17
	Michael Best (Sr.)		56	90
25.	Josko Visnjic (Jr.)		55	98

# **Three-Point Field Goal Atts.**

		in existence since 1986-82	7 season
Rk	Name (Class)	3FGA	Yr.
1.	Brandon Heath (Sr.)	247	07
2.	Brandon Heath (Jr.)	240	06
3.	Devin Watson (Sr.)	233	19
4.	Tony Ross (Fr.)	223	87
5.	Tony Ross (So.)	213	88
6.	Malachi Flynn (Jr.)	204	20
	D.J. Gay (Sr.)	204	11
8.	Jason Richey (Sr.)	202	98
9.	John Sharper (Sr.)	188	06
10.	Chase Tapley (Sr.)	186	13
11.	Trey Kell (So.)	185	16
12.	Jordan Schakel (Sr.)	180	21
13.	Josko Visnjic (Jr.)	179	98
	Jason Richey (Jr.)	179	97
15.	Chase Tapley (Jr.)	178	12
16.	Michael Best (Sr.)	173	90
17.	Kyle Spain (Sr.)	171	09
18.	Xavier Thames (Sr.)	164	14
19.	Jordan Schakel (Jr.)	163	20
20.	Al Faux (Sr.)	161	02
21.	Matt Bradley (Sr.)	160	23
	D.J. Gay (Jr.)	160	10
	Brandon Heath (Fr.)	160	04
24.	Darrion Trammell (Sr	.) 159	23
25.	Jamaal Franklin (So.)	157	12

Three-Point FG Percentage

	min. 20 3FGs; in existence since	1986-87	seaso
Rk	Name (Class)	Pct.	Yr
1.	Jason Hamilton (Fr.)	50.0	93
2.	Tony Ross (So.)	46.9	88
3.	Chad Nelson (Fr.)	46.7	94
4.	Tony Ross (Fr.)	46.6	87
5.	Jordan Schakel (Sr.)	46.1	2

6.	Richie Williams (So.)	45.8	07
7	Adam Seiko (Sr.)	45.7	23
8.	Jordan Schakel (Jr.)	43.6	20
9.	James Rahon (So.)	43.4	11
10.	Chase Tapley (Jr.)	43.3	12
11.	Tony Ross (Jr.)	43.1	89
12.	Michael Best (Jr.)	42.9	89
13.	Al Faux (Jr.)	42.1	01
14.	John Sharper (Sr.)	42.0	06
15.	Jordan Schakel (So.)	41.5	19
16.	Al Faux (Sr.)	41.0	02
_17.	Brady Trenkle (So.)	40.84	97
18.	Brandon Heath (Jr.)	40.83	06
19.	Adam Seiko (Sr.)	40.43	22
20.	Steve Sir (Fr.)	40.4	03
21.	Terrell Gomez (Sr.)	40.2	21
22.	Matt Bradley (Sr.)	40.1	22
23.	John Sharper (So.)	40.0	04
24.	Matt Mitchell (Jr.)	39.3	20
25.	Chad Baker-Mazara (So.)	39.28	22

# Free Throws

Rk	DI	Name (Class)	FT	Yr.
_1.	-	Bob Brady (Jr.)	213	53
2.	1.	Jaedon LeDee (Sr.)	199	24
3.	2.	Xavier Thames (Sr.)	196	14
4.	3.	Marcus Slaughter (Jr.)	192	06
5.	4.	Michael Cage (Sr.)	186	84
	-	Bernie Finlay (Sr.)	186	60
7	5.	Jamaal Franklin (Jr.)	180	13
8.	-	Tony Pinkins (So.)	170	55
9.	6.	Michael Cage (Jr.)	165	83
	-	Tony Pinkins (Sr.)	165	57
_11.	7.	Jamaal Franklin (So.)	160	12
12.	-	Tony Pinkins (Jr.)	150	56
13.	-	Bob Brady (Sr.)	145	54
14.	8.	Chad Nelson (Sr.)	142	97
15.	9.	Marcus Slaughter (So.)	141	05
16.	10.	Anthony Watson (Sr.)	138	86
17.	9.	Winston Shepard (Sr.)	137	16
		Kyle Spain (Sr.)	137	09
		Leonard Allen (Sr.)	137	85
20.	12.	Brandon Heath (So.)	132	05
21.	13.	John Martens (Sr.)	130	86
22.	14.	Matt Mitchell (Sr.)	123	21
23.	15.	Jason Richey (Jr.)	122	97
		Chad Nelson (So.)	122	95
25.	17.	Malachi Flynn (Jr.)	120	20
		Tony Bland (Jr.)	120	02
		Devin Watson (Sr.)	118	19

Free Throw Attempts

DI	Name (Class)	FTA	Yr.
1.	Jaedon LeDee (Sr.)	275	24
2.	Marcus Slaughter (Jr.)	252	06
3.	Michael Cage (Sr.)	251	84
4.	Xavier Thames (Sr.)	235	14
5.	Shawn Jamison (Jr.)	232	90
6.	Jamaal Franklin (Jr.)	229	13
7.	Michael Cage (Jr.)	221	83
8.	Leonard Allen (Sr.)	204	85
9.	Winston Shepard (So.)	202	14
	Marcus Slaughter (So.)	202	05
11.	Jamaal Franklin (So.)	200	12
12.	Winston Shepard (Sr.)	194	16
13.	John Martens (Sr.)	183	86
14.	Anthony Watson (Sr.)	182	86
15.	Mitch McMullen (Jr.)	181	88
16.	Mitch McMullen (Sr.)	175	89
17.	Lorrenzo Wade (Jr.)	173	08
18.	Myron Epps (So.)	172	00
19.	Tony Bland (Sr.)	171	03
20.	Tony Bland (Jr.)	169	04
21.	Malcolm Thomas (Jr.)	167	10
	Randy Holcomb (Sr.)	167	02
23.	Chad Nelson (Sr.)	166	97
24.	Kyle Spain (Sr.)	164	09
25.	Mike Mackell (Sr.)	164	03

Free Throw Percentage

		J	min. 3 FTA per	game
Rk	DI	Name (Class)	Pct.	Yr.
1.	1.	Kim Goetz (Sr.)	90.2	79
2.	2.	Matt Mitchell (Jr.)	87.3	20
3.	3.	Jason Richey (Sr.)	85.7	98
4.	4.	Malachi Flynn (Jr.)	85.7	20
5.	5.	Chad Nelson (Sr.)	85.5	97
6.	6.	Gary Schneider (Sr.)	85.2	71
7.	7.	Brandon Heath (Jr.)	84.9	06
8.	8.	Steve Malovic (Sr.)	83.7	79
9.	9.	Kyle Spain (Sr.)	83.5	09
10.	10.	Xavier Thames (Sr.)	83.4	14
11.	-	Mike Spilger (Sr.)	83.3	70
	-	Bob Brady (Sr.)	83.3	54
13.	11.	Mohamed Abukar (Sr.)	82.9	07
14.	12.	Xavier Thames (So.)	82.8	12
15.	-	Bernie Finlay (So.)	82.6	59
16.	13.	Brandon Heath (So.)	82.0	05
17.	14.	Courtie Miller (Jr.)	81.7	93
18.	15.	Mark Delsman (Sr.)	81.3	77
19.	16.	Courtie Miller (Sr.)	81.1	94
		Steve Malovic (Jr.)	81.1	78
21.	18.	Matt Mitchell (Sr.)	80.9	21
22.	19.	Jamaal Franklin (So.)	80.0	12
		Kyle Spain (Jr.)	80.0	08
24.	21.	Chad Nelson (Jr.)	79.8	96
25.	22.	Tony Gwynn (Jr.)	79.0	80

# **Blocks**

		in existence since 1	978-79	season
Rk	Name (Class)		3lks.	Yr.
_1.	Skylar Spencer (Jr.)		91	15
2.	Skylar Spencer (So.)		89	14
3.	Leonard Allen (Sr.)		82	85
4.	Malcolm Thomas (Sr.)		75	11
5.	Skylar Spencer (Sr.)		72	16
6.	Nathan Mensah (Sr.)		71	22
7.	Nathan Mensah (Sr.)		64	23
8.	Valentine Izundu (Sr.)		53	17
8.	Malcolm Thomas (Jr.)		52	10
10.	Skylar Spencer (Fr.)		51	13

# Steals

		in existence since	1978-79	season
Rk	Name (Class)		Stls.	Yr.
1.	Richie Williams (Sr.)		77	09
2.	Anthony Watson (Jr.)		74	85
3.	Richie Williams (So.)		69	07
4.	Matt Watts (Sr.)		65	99
	Michael Best (Sr.)		65	90
6.	Brandon Heath (Sr.)		64	07
7.	Brandon Heath (So.)		63	05
	Raymond King (Fr.)		63	96
	Creon Dorsey (Jr.)		63	85
10.	Lorrenzo Wade (So.)		62	07

# **Minutes Played**

		since 1978-79	season
Rk	Name (Class)	Min.	Yr.
_1.	D.J. Gay (Sr.)	1,302	11
2.	Brandon Heath (Sr.)	1,217	07
3.	JJ O'Brien (Sr.)	1,183	15
4.	D.J. Gay (Jr.)	1,175	10
5.	Kawhi Leonard (So.)	1,172	11
6.	Brandon Heath (Jr.)	1,164	06
7.	Chase Tapley (Jr.)	1,157	12
8.	Devin Watson (Sr.)	1,155	19
9.	Tony Bland (Jr.)	1,140	02
10.	Malcolm Thomas (Sr.)	1,126	11
11.	Xavier Thames (Sr.)	1,126	14
12.	Richie Williams (So.)	1,123	07
13.	Jamaal Franklin (Jr.)	1,091	13
14.	Richie Williams (Sr.)	1,090	09
15.	Michael Cage (Sr.)	1,085	84
16.	Trey Kell (So.)	1,084	16
17.	Shawn Jamison (Jr.)	1,082	90
18.	Michael Cage (So.)	1,076	82
	<del>-</del>	-	

# **Individual Season Records**

19.	Malachi Flynn (Jr.)	1,072	20
20.	Michael Cage (Jr.)	1,070	83
21.	Winston Shepard (Sr.)	1,067	16
	Randy Holcomb (Sr.)	1,067	02
23.	Kawhi Leonard (Fr.)	1,064	10
24.	Malcolm Thomas (Jr.)	1,063	10
25.	Mohamed Abukar (Sr.)	1.061	07

# **Efficiency Points**

	oncy i oniis	since 1978-79	season
Rk	Name (Class)	Pts.	Yr.
1.	Michael Cage (Sr.)	820	84
2.	Kawhi Leonard (So.)	725	11
3.	Michael Cage (Jr.)	717	83
4.	Jaedon LeDee (Sr.)	710	24
5.	Jamaal Franklin (Jr.)	659	13
6.	Marcus Slaughter (Jr.)	643	06
7.	Aerick Sanders (Sr.)	634	04
8.	Malcolm Thomas (Sr.)	628	11
9.	Steve Malovic (Sr.)	620	79
10.	Malachi Flynn (Sr.)	619	20
11.	Kawhi Leonard (Fr.)	597	10
12.	Jalen McDaniels (So.)	589	19
	Marty Dow (Sr.)	589	91
14.	Randy Holcomb (Sr.)	584	02
15.	Leonard Allen (Sr.)	584	85
16.	Xavier Thames (Sr.)	558	14
17.	Jamaal Franklin (So.)	545	12
18.	Michael Cage (Fr.)	537	81
19.	Anthony Watson (Sr.)	527	86
20.	Malcolm Thomas (Jr.)	525	10
21.	Jalen McDaniels (Fr.)	519	18
22.	Chase Tapley (Jr.)	517	12
23.	Leon Carter (Sr.)	504	96
24.	Brandon Heath (Sr.)	503	07
25.	Rodney Hawkins (Sr.)	503	98

# **Efficiency Average**

	,	since 1978-79	season
Rk	Name (Class)	EPG	Yr.
1.	Michael Cage (Sr.)	29.29	84
2.	Michael Cage (Jr.)	25.61	83
3.	Steve Malovic (Sr.)	22.96	79
4.	Jaedon LeDee (Sr.)	22.19	24
5.	Marcus Slaughter (Jr.)	21.43	06
6.	Aerick Sanders (Sr.)	21.13	04
7.	Nathan Mensah (Sr.)	21.06	23
8.	Marty Dow (Sr.)	20.31	91
9.	Kawhi Leonard (So.)	20.14	11
10.	Jamaal Franklin (Jr.)	19.97	13
11.	Michael Cage (Fr.)	19.89	81
12.	Malachi Flynn (Jr.)	19.34	20
13.	Leonard Allen (Sr.)	18.84	85
14.	Anthony Watson (Sr.)	18.82	86
15.	Kim Goetz (Sr.)	18.23	79
16.	Marcus Slaughter (So.)	18.22	05
17.	Keshad Johnson (Sr.)	17.99	23
18.	Randy Holcomb (Sr.)	17.70	02
19.	Kawhi Leonard (Fr.)	17.55	10
20.	Leon Carter (Sr.)	17.38	96
21.	Rodney Hawkins (Sr.)	17.34	88
22.	Jalen McDaniels (So.)	17.32	19
23.	Lamont Butler (Jr.)	17.28	23
24.	Aguek Arop (Sr.)	17.05	23
25.	Jamaal Franklin (So.)	17.03	12

# Pts.-Rebs.-Assists (PRA)

		since 1972-73 s	eason
Rk	Name (Class)	PRA	Yr.
_1	Michael Cage (Sr.)	1,050	84
2.	Kawhi Leonard (So.)	1,028	11
3.	Jaedon LeDee (Sr.)	985	24
4.	Jamaal Franklin (Jr.)	981	13
5.	Michael Cage (Jr.)	932	83
6.	Randy Holcomb (Sr.)	911	02
7.	Jalen McDaniels (So.)	894	19
8.	Brandon Heath (Sr.)	884	07
9.	Marcus Slaughter (Jr.)	879	06

_10.	Malachi Flynn (Jr.)	870	20
11.	Anthony Watson (Sr.)	868	86
12.	Jamaal Franklin (So.)	856	12
13.	Xavier Thames (Sr.)	853	14
14.	Kawhi Leonard (Fr.)	834	10
15.	Brandon Heath (Jr.)	832	06
	Steve Copp (Sr.)	832	76
17.	Aerick Sanders (Sr.)	808	04
18.	Malcolm Thomas (Sr.)	807	11
19.	Matt Bradley (Sr.)	801	22
20.	Steve Malovic (Sr.)	793	79
21.	Devin Watson (Sr.)	791	19
22.	Marty Dow (Sr.)	786	91
23.	Will Connelly (Jr.)	771	76
24.	Winston Shepard (Sr.)	768	16
25.	Tony Bland (Jr.)	762	02
	•		

# PRA Average

	•	since 1972-73	season
Rk	Name (Class)	PRA/G	Yr.
_1.	Michael Cage (Sr.)	37.50	84
2.	Michael Cage (Jr.)	33.29	83
3.	Anthony Watson (Sr.)	31.00	86
4.	Jaedon LeDee (Sr.)	29.85	24
5.	Jamaal Franklin (Jr.)	29.73	13
6.	Steve Malovic (Sr.)	29.37	79
7.	Marcus Slaughter (Jr.)	29.30	06
8.	Steve Copp (Sr.)	28.69	76
9.	Chris McMurray (Jr.)	28.64	72
10.	Kawhi Leonard (So.)	28.56	11
11.	Marcus Slaughter (So.)	28.04	05
12.	Randy Holcomb (Sr.)	27.61	02
13.	Will Connelly (So.)	27.52	75
14.	Malachi Flynn (Jr.)	27.19	20
15.	Marty Dow (Sr.)	27.10	91
16.	Aerick Sanders (Sr.)	26.93	04
17.	Brandon Heath (Sr.)	26.78	07
18.	Kim Goetz (Sr.)	26.77	79
19.	Jamaal Franklin (So.)	26.75	12
20.	Will Connelly (Jr.)	26.59	76
21.	Jalen McDaniels	26.29	19
22.	Carlus Groves (Sr.)	25.95	94
23.	Brandon Heath (So.)	25.52	05
24.	Jason Richey (Jr.)	25.48	97
25.	Brandon Heath (Jr.)	25.21	06

# Victories DI Name (Class)

U	Name (Class)	Wins	Yr.
1	Brian Carlwell (Sr.)	34	11
	D.J. Gay (Sr.)	34	11
	James Rahon (So.)	34	11
-	Malcolm Thomas (Sr.)	34	11
5.	Kawhi Leonard (So.)	33	11
	Billy White (Sr.)	33	11
7.	Matt Bradley (Sr.)	32	23
	Lamont Butler (Sr.)	32	23
	Keshad Johnson (Sr.)	32	23
	Jaedon LeDee (Sr.)	32	23
	Nathan Mensah (Sr.)	32	23
	Micah Parrish (Jr.)	32	23
7.	Aguek Arop (Sr.)	31	23
	Darrion Trammell (Sr.)	31	23
	Matt Shrigley (Fr.)	31	14
	Skylar Spencer (So.)	31	14
	Xavier Thames (Sr.)	31	14
	Chase Tapley (So.)	31	11
11.	Adam Seiko (Sr.)	30	23
	KJ Feagin (Sr.)	30	20
	Malachi Flynn (Jr.)	30	20
	Matt Mitchell (Jr.)	30	20
	Trey Pulliam (Jr.)	30	20
	Jordan Schakel (Jr.)	30	20
	Yanni Wetzell (Sr.)	30	20
	Josh Davis (Sr.)	30	14
	JJ O'Brien (So.)	30	14
	Winston Shepard (So.)	30	14
20.	Dwayne Polee II (Jr.)	29	14
	Ageel Quinn (Jr.)	29	14
22.	Dakarai Allen (Jr.)	28	16
	Angelo Chol (Sr.)	28	16
	•		

	Zylan Cheatham (Fr.)	28	16
	Trey Kell (So.)	28	16
	Malik Pope (So.)	28	16
	Skylar Spencer (Sr.)	28	16
	Tim Shelton (Jr.)	28	11
29.	Adam Seiko (So.)	27	20
	Jeremy Hemsley (Fr.)	27	16
	Winston Shepard (Sr.)	27	16
	JJ O'Brien (Sr.)	27	16
	Winston Shepard (Jr.)	27	16
	Skylar Spencer (Jr.)	27	16

# **Win Shares**

win :	onares		
		since 1995-96	
Rk	Name (Class)	Win Shares	Yr.
_1	Xavier Thames (Sr.)	7.5	14
2.	Malachi Flynn (Jr.)	7.4	20
3.	Kawhi Leonard (So.)	6.8	11
4.	Malcolm Thomas (Sr.)	5.7	11
5.	Aerick Sanders (Sr.)	5.5	04
6.	Chase Tapley (Jr.)	5.4	12
	Billy White (So.)	5.4	09
	Marcus Slaughter (Jr.)	5.4	06
9.	Jamaal Franklin (Jr.)	5.3	13
	Kyle Spain (Sr.)	5.3	09
11.	Jordan Schakel (Sr.)	5.0	21
	JJ O'Brien (Sr.)	5.0	15
	Kawhi Leonard (Fr.)	5.0	10
14.	Matt Bradley (Sr.)	4.8	22
	Jamaal Franklin (So.)	4.8	12
	Billy White (Fr.)	4.8	08
	Leon Carter (Sr.)	4.8	96
18.	Matt Mitchell (Jr.)	4.7	20
	Chase Tapley (Sr.)	4.7	13
20.	D.J. Gay (Sr.)	4.6	11
	Billy White (Sr.)	4.6	11
22.	Randy Holcomb (Sr.)	4.5	02
	Yanni Wetzel (Sr.)	4.5	20
	Jalen McDaniels (Fr.)	4.5	18
	Malcolm Thomas (Jr.)	4.5	10
26.	Brandon Heath (Jr.)	4.4	06
27.	Jordan Schakel (Jr.)	4.2	20
28.	Josh Davis (Sr.)	4.1	14
29.	Jalen McDaniels (So.)	4.0	19
	Winston Shepard (Sr.)	4.0	16
31.	Matt Mitchell (Sr.)	3.9	21
	Trey Kell (So.)	3.9	16
	Lorreno Wade (Jr.)	3.9	08
	Kevin Betts (Sr.)	3.9	98
		0.7	

# **Individual Career Records**

Po	ints				
Rk	DI	Name	Years	GP	Points
_1.	1.	Brandon Heath	04-05-06-07	125	2,189
2.	2.	Michael Cage	81-82-83-84	112	1,846
3.	3.	Anthony Watson	83-84-85-86	110	1,735
4.	4.	Chase Tapley	10-11-12-13	134	1,526
5.	-	Tony Pinkins	55-56-57	82	1,475
6.	5.	Matt Mitchell	18-19-20-21	124	1,471
7.	6.	Trey Kell	15-16-17-18	134	1,403
8.	7.	Winston Shepard	13-14-15-16	139	1,401
9.	8.	Jeremy Hemsley	16-17-18-19	134	1,392
10.	-	Bob Brady	52-53-54	74	1,389
11.	9.	Steve Copp		93	1,307
12.	10.	Billy White	08-09-10-11	134	1,294
13.	-	Al Śkalecky	66-67-68	82	1,271
14.	11.	Tony Ross	87-88-89	85	1,259
15.	12.	Xavier Thames	12-13-14	97	1,232
16.	13.	Kyle Spain	06-07-08-09	115	1,230
17.	14.	Chad Nelson	94-95-96-97	112	1,225
18.	15.	Marcus Slaughter	04-05-06	87	1,211
19.	16.	Lorrenzo Wade	07-08-09	92	1,200
20.	17.	Will Connelly	75-76-77	82	1,188
	-	Von Jacobsen	69-70-71	78	1,188
22.	18.	Jamaal Franklin	11-12-13	87	1,181
23.	19.	D.J. Gay		140	1,178
24.	20.	Malik Pope	15-16-17-18	125	1,111
25.	-	Bernie Finlay	58-59-60	73	1,110
26.	21.	Myron Epps	99-00-01-02	113	1,090
27.	22.	Eddie Morris	80-81-82-83	105	1,089
28.	-	Danny Newport	54-55-56	76	1,048
29.	-	Milton Phelps	39-40-41	97	1,043
30.	23.	Jordan Schakel	18-19-20-21	121	1,034
	-	Dave Miller	66-67-68	82	1,034
31.	24.	Matt Bradley	22-23	71	1,033
32.	25.	Leonard Allen	82-83-84-85	116	1,019
33.	26.	Tony Bland	02-03	63	1,012
34.	27.	Kim Goetz	78-79	54	1,005
35.	28.	Randy Holcomb	01-02	61	1,002
36.	29.	Kawhi Leonard	10-11	70	990
	nr	laedon LeDee	23-24	71	980

	Average

300	ווו וע	y Averuge			
		•	min. 600 points		
Rk	DI	Name	Years	GP	PPG
1.	-	Bob Brady	52-53-54	74	18.8
2.	1.	Kim Goetz	78-79	54	18.6
3.	-	Tony Pinkins	55-56-57	83	18.1
4.	2.	Brandon Heath	04-05-06-07	125	17.51
5.	3.	Jason Richey	97-98	52	17.46
6.	4.	Michael Cage	81-82-83-84	112	16.5
_7.	5.	Randy Holcomb	01-02	61	16.4
8.	6.	Tony Bland	02-03	63	16.1
9.	7.	Anthony Watson	83-84-85-86	110	15.8
10.	-	Al Skalecky	66-67-68	82	15.5
11.	-	Von Jacobsen	69-70-71	77	15.4
12.	8.	Chris McMurray	72-73	42	15.238
13.	9.	Steve Malovic	78-79	55	15.236
14.	-	Bernie Finlay	58-59-60	73	15.205
15.	10.	Mohamed Abukar	06-07	54	15.167
16.	-	Dick Maureau	61-62	49	15.1
17.	11.	Marty Dow	90-91	52	14.9
18.	12.	Jimmy Harris	71-72	54	14.814
19.	13.	Tony Ross	87-88-89	85	14.812
20.	14.	Zack Jones	81-82	54	14.7
21.	15.	Matt Bradley	22-23	71	14.54
22.	16.	Will Connelly	75-76-77	82	14.48
23.	-	Bob Lundgren	67-68	45	14.3
24.	17.	Devin Watson	18-19	67	14.18
25.	18.	Kawhi Leonard	10-11	70	14.14

# Rebounds

Rk	DI	Name	Years	GP	Rebs.
1.	1.	Michael Cage	81-82-83-84	112	1,317
2.	- Al Skalecky		66-67-68	82	1,090
3.	2.	Nathan Mensah	19-20-21-22-23	146	899
4.	3.	Marcus Slaughter	04-05-06	87	775
5.	-	Larry Meek	63-64-65	75	764
6.	4.	Steve Copp	73-74-75-76	93	737

_/.	<u>).</u>	Leonara Allen	02-03-04-03	110	124
8.	6.	Kawhi Leonard	10-11	70	716
9.	7.	Joel Kramer	74-76-77-79	99	711
10.	8.	Winston Shepard	13-14-15-16	139	708
11.	9.	Aerick Sanders	01-02-03-04	109	686
12.	10.	Skylar Spencer	13-14-15-16	144	652
13.	-	Noel Mickelsen	54-55-56	79	642
14.	11.	Will Connelly	75-76-77	82	641
15.	12.	Malik Pope	15-16-17-18	125	636
16.	13.	Eddy Gordon	80-81-82-83	107	631
17.	14.	Billy White	08-09-10-11	134	614
18.	15.	Jamaal Franklin	11-12-13	87	605
19.	-	Tony Pinkins	55-56-57	82	604
20.	16.	Kyle Spain	06-07-08-09	115	596

**Rebound Average** 

Noboona Avorago						
Rk	DI	Name	Years	GP	RPG	
1.	-	Al Skalecky	66-67-68	82	13.3	
2.	1.	Michael Cage	81-82-83-84	112	11.8	
3.	2.	Kawhi Leonard	10-11	70	10.2	
4.	3.	Marcus Slaughter	04-05-06	87	8.9	
5.	4.	Steve Malovic	78-79	55	8.8	
6.	5.	Marty Dow	90-91	52	7.98	
7.	6.	Steve Copp	73-74-75-76	93	7.9247	
8.	7.	Larry Jones	72-73	53	7.9245	
9.	8.	Malcolm Thomas	10-11	71	7.90	
10.	9.	Jalen McDaniels	18-19	67	7.896	
11.	10.	Randy Holcomb	01-02	61	7.89	
12.	11.	Will Connelly	75-76-77	82	7.82	
13.	12.	Joel Kramer	74-76-77-78	99	7.2	
14.	13.	Mitch McMullen	88-89	58	7.03	
15.	14.	Jamaal Franklin	11-12-13	87	6.95	
16.	15.	Leon Carter	95-96	57	6.93	
17.	16.	John Anderson	73-74	52	6.8	
18.	17.	Jaedon LeDee	23-24	71	6.7	
	17.	Joe McNaull	91-92-93	86	6.7	
20.	19.	Aerick Sanders	01-02-03-04	109	6.294	
21.	20.	Roy Kruiswyk	97-98	55	6.290	

# **Assists**

		since	1972-73	season
Rk	Name	Years	GP	Assists
1.	Tony Gwynn	78-79-80-81	107	590
2.	Richie Williams	06-07-08-09	127	479
3.	Chad Nelson	94-95-96-97	112	412
4.	Brandon Heath	04-05-06-07	125	394
5.	Mark Delsman	74-75-76-77	109	376
6.	Anthony Watson	83-84-85-86	110	356
7.	Keith Smith	82-83	53	349
8.	D.J. Gay	08-09-10-11	140	344
9.	Deandre Moore	01-02-03	88	339
10.	Lamont Butler	21-22-23-24	127	322
11.	Trey Kell	15-16-17-18	134	320
12.	Xavier Thames	12-13-14	97	316
13.	Winston Shepard	13-14-15-16	139	315
14.	Dean Decker	77-78	56	307
15.	Chase Tapley	10-11-12-13	134	303
16.	Jeremy Hemsley	16-17-18-19	134	286
17.	Ray Leary	74-75-76	76	279
18.	Lorrenzo Wade	07-08-09	92	275
19.	Mike Dodd	76-77-78-79	91	271
20.	Devin Watson	18-19	67	266

# **Assist Average**

	•	min. 50 games: since	1972-73	season
Rk	Name	Years	GP	APG
1.	Keith Smith	82-83	53	6.6
2.	Tony Gwynn	78-79-80-81	107	5.51
3.	Dean Decker	77-78	56	5.48
4.	Creon Dorsey	85-86	59	4.5
_ 5.	Michael Best	89-90	56	4.3
6.	Devin Watson	18-19	67	3.97
7.	Deandre Moore	01-02-03	88	3.85
8.	Richie Williams	06-07-08-09	127	3.77
9.	Jeff Konek	85	57	3.702
10.	Chad Nelson	94-95-96-97	112	3.679

# **Field Goals**

Rk	DI	Name	Years	GP	FG
1.	1.	Brandon Heath	04-05-06-07	125	749
2.	2.	Anthony Watson	83-84-85-86	110	702
3.	3.	Michael Cage	81-82-83-84	112	679
4.	4.	Chase Tapley	10-11-12-13	134	573
5.	5.	Billy White	08-09-10-11	134	529
6.	6.	Steve Copp	73-74-75-76	93	507
_7.	-	Tony Pinkins	55-56-57	82	495
8.	7.	Jeremy Hemsley	16-17-18-19	134	483
		Eddie Morris	80-81-82-83	105	483
10.	-	Al Skalecky	66-67-68	82	481
11.	9.	Will Connelly	75-76-77	82	477
12.	10.	Matt Mitchell	18-19-20-21	124	472
13.	11.	Winston Shepard	13-14-15-16	139	466
14.	12.	Trey Kell	15-16-17-18	134	461
	-	Bob Brady	52-53-54	74	461
15.	13.	Von Jacobsen	69-70-71	78	457
16.	14.	Lorrenzo Wade	07-08-09	92	448
17.	15.	Kim Goetz	78-79	54	435
18.	16.	Malik Pope	15-16-17-18	125	421
19.	17.	Tony Ross	87-88-89	85	413
20.	18.	Myron Epps	99-00-01-02	113	407

**Field Goal Attempts** 

IICIU	Out Allempia			
Rk	Name "	Years	GP	FG <i>F</i>
1.	Brandon Heath	04-05-06-07	125	1,815
2.	Anthony Watson	83-84-85-86	110	1,576
3.	Chase Tapley	10-11-12-13	134	1,247
4.	Michael Cage	81-82-83-84	112	1,238
5.	Trey Kell	15-16-17-18	134	1,212
6.	Winston Shepard	13-14-15-16	139	1,164
7.	Jeremy Hemsley	16-17-18-19	134	1,135
8.	Steve Copp	73-74-75-76	93	1,126
9.	Eddie Morris	80-81-82-83	105	1,098
10.	Matt Mitchell	18-19-20-21	124	1,075
11.	D.J. Gay	08-09-10-11	140	1,046
12.	Will Connelly	75-76-77	82	1,020
13.	Lorrenzo Wade	07-08-09	92	977
14.	Xavier Thames	12-13-14	97	949
15.	Tony Ross	87-88-89	85	933
16.	Kyle Spain	06-07-08-09	115	912
17.	Malik Pope	15-16-17-18	125	910
18.	Billy White	08-09-10-11	134	881
19.	Jamaal Franklin	11-12-13	87	857
20.	Matt Bradley	22-23	71	855
	Lamont Butler	21-22-23-24	127	853

# Field Goal Percentage

			3-		
			min. 5	500 career a	ttempts
Rk	DI	Name	Years	FG/FGA	FG%
1.	1.	Billy White	08-09-10-11	529/881	60.0
2.	2.	Leonard Allen	82-83-84-85	396/692	57.2
3.	3.	Mitch McMullen	88-89	296/527	56.2
4.	4.	Marty Dow	90-91	309/557	55.5
5.	5.	Steve Malovic	78-79	337/609	55.3
6.	-	Danny Newport	54-55-56	379/686	55.2
7.	6.	Michael Cage	81-82-83-84	679/1,238	54.8
8.	7.	Aerick Sanders	01-02-03-04	334/619	54.0
9.	8.	Malcolm Thomas	10-11	298/553	53.88
10.	9.	Mike Mackell	02-03	291/543	53.6
11.	10.	Nathan Mensah	19-20-21-22-23	376/703	53.48
12.	11.	Joe McNaull	91-92-93	333/627	53.11
13.	12.	Jaedon LeDee	23-24	337/635	53.07
14.	13.	Joel Kramer	74-76-77-78	406/779	52.1
15.	14.	Mike Dodd	76-77-78-79	392/758	51.7
16.	15.	Kim Goetz	78-79	435/852	51.1
17.	16.	Myron Epps	99-00-01-02	407/803	50.7
18.	17.	Jalen McDaniels	18-19	338/670	50.4
19.	18.	Marcelo Correa	97-98-99-00-01	273/546	50.0
20.	19.	Jimmy Wilkins	71-72	253/517	48.9

# **Three-Point Field Goals**

		in existence since 1	986-87	season
Rk	Name	Years	GP	3FG
1.	Brandon Heath	04-05-06-07	125	281
2.	Tony Ross	87-88-89	85	270
3.	Jordan Schakel	18-19-20-21	121	225

# **Individual Career Records**

4.	Chase Tapley	10-11-12-13	134	223
5.	D.J. Gay	08-09-10-11	140	219
6.	Matt Mitchell	18-19-20-21	124	166
7.	John Sharper	03-04-05-06	119	166
8.	Adam Seiko	19-20-21-22-23	154	153
	Jeremy Hemsley	16-17-18-19	134	153
10.	Trey Kell	15-16-17-18	134	150
11.	Devin Watson	18-19	67	138
	Matt Shrigley	14-15-16-17	113	138
13.	Jason Richey	97-98	52	136
14.	Kyle Spain	06-07-08-09	115	130
15.	James Rahon	11-12-13	100	129
16.	Chad Nelson	94-95-96-97	112	122
17.	Matt Bradley	22-23	71	114
	Xavier Thames	12-13-14	97	114
19.	Richie Williams	06-07-08-09	127	112
20.	Michael Best	89-90	56	107
	Lamont Butler	21-22-23-24	127	100
	Micah Parrish	23-24	72	93

# Three-Point Field Goal Attempts

		in existence since	1986-87	season
Rk	Name	Years	GP	3FGA
1.	Brandon Heath	04-05-06-07	125	798
2.	D.J. Gay	08-09-10-11	140	607
3.	Tony Ross	87-88-89	85	589
4.	Chase Tapley	10-11-12-13	134	565
5.	Jordan Schakel	18-19-20-21	121	527
6.	Trey Kell	15-16-17-18	134	485
7.	Matt Mitchell	18-19-20-21	124	469
8.	Jeremy Hemsley	16-17-18-19	134	443
9.	Matt Shrigley	14-15-16-17	113	420
10.	John Sharper	03-04-05-06	119	412
11.	Adam Seiko	19-20-21-22-23	154	381
-	Jason Richey	97-98	52	381
13.	James Rahon	11-12-13	100	368
14.	Devin Watson	18-19	67	359
15.	Chad Nelson	94-95-96-97	112	337
16.	Kyle Spain	06-07-08-09	115	332
17.	Jamaal Franklin	11-12-13	87	328
18.	Xavier Thames	12-13-14	97	320
19.	Lamont Butler	21-22-23-24	127	311
20.	Richie Williams	06-07-08-09	127	303

# **Three-Point Field Goal Percentage**

		min. 100 career three-point field goals		
Rk	Name	Years		3FG%
1.	Tony Ross	87-88-89	270/589	45.84
2.	Jordan Schakel	18-19-20-21	225/527	42.69
3.	Al Faux	01-02	106/256	41.41
4.	John Sharper	03-04-05-06	166/412	40.29
5.	Adam Seiko	19-20-21-22-23	153/381	40.15
6.	Chase Tapley	10-11-12-13	223/565	39.47
7.	Kyle Spain	06-07-08-09	130/332	39.16
8.	Devin Watson	18-19	138/359	38.44
9.	Matt Bradley	22-23	114/302	37.74
10.	Richie Williams	06-07-08-09	112/303	36.96
11.	Michael Best	89-90	107/292	36.64
12.	Chad Nelson	94-95-96-97	122/337	36.20
13.	D.J. Gay	08-09-10-11	219/607	36.08
14.	Jason Richey	97-98	136/381	35.69
15.	Xavier Thames	12-13-14	114/320	35.62
16.	Matt Mitchell	18-19-20-21	166/469	35.39
17.	Brandon Heath	04-05-06-07	281/798	35.21
18.	James Rahon	11-12-13	129/368	35.05
19.	Jeremy Hemsley	16-17-18-19	153/443	34.53
20.	Matt Shrigley	14-15-16-17	138/420	32.85

# Free Throws

Rk	DI	Name	Years	GP	<u>FT</u>
1.	1.	Michael Cage	81-82-83-84	112	488
2.	-	Tony Pinkins	55-56-57	82	485
3.	-	Bob Brady	52-53-54	74	467
4.	2.	Winston Shepard	13-14-15-16	139	428
		Chad Nelson	94-95-96-97	112	415
6.	4.	Brandon Heath	04-05-06-07	125	410
7.	5.	Marcus Slaughter	04-05-06	87	388

8.	6.	Xavier Thames	12-13-14	97	372
9.	7.	Matt Mitchell	18-19-20-21	124	361
10.	-	Bernie Finlay	58-59-60	73	352
11.	8.	Jamaal Franklin	11-12-13	87	349
12.	9.	Kyle Spain	06-07-08-09	115	336
13.	10.	Trey Kell	15-16-17-18	134	331
		Anthony Watson	83-84-85-86	110	331
15.	-	Al Skalecky	66-67-68	82	309
16.	12.	Courtie Miller	90-91-92-93-94	101	302
17.	13.	Steve Copp	73-74-75-76	93	293
18.	14.	Jaedon LeDee	23-24	71	290
	-	Danny Newport	54-55-56	76	290
20.	15.	Myron Epps	99-00-01-02	113	274
21.	16.	Jeremy Hemsley	16-17-18-19	134	273
22.	17.	Tony Gwynn	78-79-80-81	107	245
23.	18.	Lorrenzo Wade	07-08-09	92	240
24.	19.	Will Connelly	75-76-77	82	234
25.	20.	Tony Bland	02-03	63	233

# **Free Throw Attempts**

DI	Name	Years	GP	FTA
1.	Michael Cage	81-82-83-84	112	667
2.	Winston Shepard	13-14-15-16	139	653
3.	Marcus Slaughter	04-05-06	87	530
4.	Brandon Heath	04-05-06-07	125	524
5.	Chad Nelson	94-95-96-97	112	519
6.	Trey Kell	15-16-17-18	134	468
7.	Myron Epps	99-00-01-02	113	466
8.	Matt Mitchell	18-19-20-21	124	449
9.	Jamaal Franklin	11-12-12	87	446
	Anthony Watson	83-84-85-86	110	446
11.	Xavier Thames	12-13-14	97	443
12.	Steve Copp	73-74-75-76	93	439
13.	Kyle Spain	06-07-08-09	115	434
14.	Jeremy Hemsley	16-17-18-19	134	406
15.	Jaedon LeDee	23-24	71	400
16.	Courtie Miller	90-91-92-93-94	101	398
17.	Will Connelly	75-76-77	82	376
18.	Leonard Allen	82-83-84-85	116	369
19.	Mitch McMullen	88-89	58	356
20.	Nathan Mensah	19-20-21-22-23	146	341
	Lorrenzo Wade	07-08-09	92	341

# Free Throw Percentage

			min. 100 career free ti	hrows
Rk	DI	Name	Years FT/FTA	FT%
_1.	1.	Jordan Schakel	18-19-20-21 147/169	86.98
2.	2.	Malachi Flynn	20 120/140	85.71
3.	3.	Kim Goetz	78-79 135/158	85.44
4.	-	Mike Spigler	69-70 112/134	83.58
_ 5.	4.	Xavier Thames	12-13-14 372/449	82.85
6.	5.	Steve Malovic	78-79 164/199	82.41
_7.	6.	Mohamed Abukar	06-07 186/226	82.30
8.	7.	Jason Richey	97-98 218/271	80.44
9.	8.	Matt Mitchell	18-19-20-21 361/449	80.40
10.	9.	Tony Ross	87-88-89 163/203	80.30
11.	10.	Chad Nelson	94-95-96-97 415/519	79.96
12.	11.	Matt Bradley	22-23 205/260	78.84
13.	12.	Jamaal Franklin	11-12-13 349/446	78.25
14.	13.	Brandon Heath	04-05-06-07 410/524	78.24
15.	14.	Matt Bradley	22 113/145	77.93
16.	15.	Mike Dodd	76-77-78-79 144/185	77.84
17.	-	Bernie Finlay	58-59-60 352/453	77.70
18.	16.	Kyle Spain	06-07-08-09 336/434	77.42
19.	17.	Chris McMurray	72-73 130/169	76.92
20.	18.	Chase Tapley	10-11-12-13 157/206	76.21

# **Blocks**

		since	1978-79	season
Rk	Name	Years	GP	Blk.
_1	Skylar Spencer	13-14-15-16	144	303
2.	Nathan Mensah	19-20-21-22-23	146	236
3.	Leonard Allen	82-83-84-85	116	214
4.	Malcolm Thomas	10-11	71	127
_ 5.	Michael Cage	81-82-83-84	112	118
6.	Joe McNaull	91-92-93	86	114
7.	Malik Pope	15-16-17-18	125	113
8.	Aerick Sanders	01-02-03-04	109	105
9.	Billy White	08-09-10-11	134	102

10.	Marcelo Correa	97-98-99-00-01	112	100
11.	Marcus Slaughter	04-05-06	87	78
12.	Lorrenzo Wade	07-08-09	92	72
13.	Eddy Gordon	80-81-82-83	107	71
14.	Marty Dow	90-91	52	68
	Rodney Hawkins	86-87-88	70	68
16.	Dakarai Allen	14-15-16-17	133	66
17.	Leon Carter	95-96	57	58
18.	Marc Carter	94-95	56	55
19.	Chase Tapley	10-11-12-13	134	54
20.	Valentine Izundu	17	30	53

# Steals

		since	1978-79	season
Rk	Name	Years	GP	Steals
1.	Richie Williams	06-07-08-09	127	246
2.	Brandon Heath	04-05-06	125	217
3.	Anthony Watson	83-84-85-86	110	192
4.	Chase Tapley	10-11-12-13	134	187
5.	Lamont Butler	21-22-23-24	127	177
6.	Chad Nelson	94-95-96-97	112	175
7.	Billy White	08-09-10-11	134	149
8.	Tony Gwynn	78-79-80-81	107	141
9.	Kyle Spain	06-07-08-09	115	137
10.	Eddie Morris	80-81-82-83	105	131
11.	Matt Mitchell	18-19-20-21	124	129
12.	Lamont Butler	21-22-23	94	127
13.	Trey Kell	15-16-17-18	134	126
	D.J. Gay	08-09-10-11	140	126
	Matt Watts	98-99	53	126
	Michael Best	89-90	56	126
	Michael Cage	81-82-83-84	112	126
18.	Lorrenzo Wade	07-08-09	92	125
19.	Dakarai Allen	14-15-16-17	133	121
20.	Xavier Thames	12-13-14	97	120

# **Games Played**

Rk	DI	Name	Years	GF
1.	1.	Adam Seiko	19-20-21-22-23	154
2.	2.	Nathan Mensah	19-20-21-22-23	146
3.	3.	Skylar Spencer	13-14-15-16	144
4.	4.	D.J. Gay	08-09-10-11	140
5.	5.	Winston Shepard	13-14-15-16	139
6.	6.	Aguek Arop	19-20-21-22-23	135
7.	7.	Jeremy Hemsley	16-17-18-19	134
		Trey Kell	15-16-17-18	134
		Chase Tapley	10-11-12-13	134
		Billy White	08-09-10-11	134
11.	11.	Dakarai Allen	14-15-16-17	133
12.	12.	Lamont Butler	21-22-23-24	127
		Richie Williams	06-07-08-09	127
14.	14.	Malik Pope	15-16-17-18	125
		Brandon Heath	04-05-06-07	125
16.	16.	Matt Mitchell	18-19-20-21	124
17.	17.	Matt Thomas	05-06-07-08-09	124
18.	18.	Jordan Schakel	18-19-20-21	121
	19.	John Sharper	03-04-05-06	119
20.	20.	Leonard Allen	82-83-84-85	116

# **Games Started**

			since 19	78-79
Rk	Name	Years	GP	GS
1.	Nathan Mensah	19-20-21-22	146	130
2.	Billy White	08-09-10-11	134	124
3.	D.J. Gay	08-09-10-11	140	120
	Brandon Heath	04-05-06-07	125	120
5.	Chase Tapley	10-11-12-13	134	114
6.	Trey Kell	15-16-17-18	134	112
	Michael Cage	81-82-83-84	112	112
8.	Leonard Allen	82-83-84-85	116	110
9.	Richie Williams	06-07-08-09	127	109
10.	Matt Mitchell	18-19-20-21	124	108
11.	JJ O'Brien	13-14-15	105	104
12.	Chad Nelson	94-95-96-97	112	103
13.	Skylar Spencer	13-14-15	144	102
14.	Winston Shepard	13-14-15	139	101
15.	Lamont Butler	21-22-23-24	127	98
16.	Jeremy Hemsley	16-17-18-19	134	95
	Kyle Spain	06-07-08-09	115	95

# **Individual Career Records**

18.	Anthony Watson	83-84-85-86	110	93
19.	Xavier Thames	12-13-14	97	91
	Marcelo Correa	97-98-99-00-01	112	91

# **Consecutive Games Started**

		since	1980-81	season
Rk	Name	Years	GP	CGS
1.	Michael Cage	81-82-83-84	112	112
2.	Chad Nelson	94-95-96-97	112	103
3.	Brandon Heath	04-05-06-07	125	85
4.	Skylar Spencer	13-14-15-16	144	76
5.	Matt Bradley	22-23	71	71
	Keshad Johnson	20-21-22-23	113	71
	D.J. Gay	08-09-10-11	140	71
8.	Leonard Allen	82-83-84-85	116	70
9.	Malcolm Thomas	10-11	71	68
10.	Devin Watson	2018-19	67	67
11.	Nathan Mensah	19-20-21-22	146	66
	Trey Kell	15-16-17	106	66
13.	Kawhi Leonard	10-11	70	64
14.	Winston Shepard	13-14-15-16	139	62
	JJ O'Brien	13-14-15	105	62
16.	Randy Holcomb	01-02	61	61
17.	Matt Mitchell	18-19-20-21	124	60
	Aerick Sanders	01-02-03-04	109	60
19.	Trey Pulliam	20-21-22	91	59
20.	Myron Epps	99-00-01-02	113	58

# **Minutes Played**

	,	since 19	nce 1978-79 season	
Rk	Name	Years	GP	Min.
1.	Brandon Heath	04-05-06-07	125	4,275
2.	Michael Cage	81-82-83-84	112	4,262
3.	D.J. Gay	08-09-10-11	140	4,222
4.	Chase Tapley	10-11-12-13	134	3,813
5.	Richie Williams	06-07-08-09	127	3,780
6.	Chad Nelson	94-95-96-97	103	3,692
7.	Trey Kell	15-16-17-18	134	3,640
8.	Jeremy Hemsley	16-17-18-19	134	3,632
9.	Winston Shepard	13-14-15-16	139	3,583
10.	Billy White	08-09-10-11	134	3,532
11.	Matt Mitchell	18-19-20-21	124	3,340
12.	Anthony Watson	83-84-85-86	110	3,330
13.	Leonard Allen	82-83-84-85	116	3,191
14.	Nathan Mensah	19-20-21-22-23	146	3,107
15.	Skylar Spencer	13-14-15-16	144	3,100
16.	JJ O'Brien	13-14-15	105	3,077
17.	Xavier Thames	12-13-14	97	3,035
18.	Myron Epps	99-00-01-02	113	2,971
19.	Kyle Spain	06-07-08-09	115	2,948
20.	Lorrenzo Wade	07-08-09	92	2,911

# **Efficiency Points**

	=	since 1978-79 season		season
Rk	Name	Years	GP E	ff. Pts.
1.	Michael Cage	81-82-83-84	112	2,534
2.	Nathan Mensah	19-20-21-22-23	146	1,667
3.	Brandon Heath	04-05-06-07	125	1,652
4.	Billy White	08-09-10-11	134	1,635
5.	Chase Tapley	10-11-12-13	134	1,574
6.	Marcus Slaughter	04-05-06	87	1,495
7.	Matt Mitchell	18-19-20-21	124	1,485
8.	Steve Copp	73-74-75-76	93	1,450
9.	Joel Kramer	74-76-77-78	99	1,407
10.	Leonard Allen	82-83-84-85	116	1,395
13.	Chad Nelson	94-95-96-97	112	1,351
14.	Winston Shepard	13-14-15-16	139	1,343
15.	Anthony Watson	83-84-85-86	110	1,337
16.	Kawhi Leonard	10-11	70	1,322
17.	Malik Pope	15-16-17-18	125	1,311
18.	Kyle Spain	06-07-08	115	1,308
19.	Trey Kell	15-16-17-18	134	1,302
20.	Aerick Sanders	01-02-03-04	109	1,276

# **Efficiency Average**

	,	min. 50 games; since	1978-79	season
Rk	Name	Years	GP	EPG
_1.	Michael Cage	81-82-83-84	112	22.63
2.	Nathan Mensah	19-20-21-22-23	146	21.46
3.	Steve Malovic	78-79	55	20.67
4.	Kawhi Leonard	10-11	70	18.89
5.	Matt Bradley	22-23	71	17.80
6.	Marty Dow	90-91	52	17.52
7.	Marcus Slaughter	04-05-06	87	17.18
8.	Keshad Johnson	20-21-22-23	113	17.11
9.	Jalen McDaniels	18-19	67	16.54
10.	Malcolm Thomas	10-11	71	16.24
11.	Kim Goetz	78-79	54	16.09
12.	Steve Copp	73-74-75-76	93	15.59
13.	Jaedon LeDee	23-24	71	15.59
14.	Randy Holcomb	01-02	61	15.34
15.	Will Connelly	75-76-77	82	14.83
16.	Jamaal Franklin	11-12-13	87	14.74
17.	Jason Richey	97-98	52	14.40
18.	Joel Kramer	74-76-77-78	99	14.21
19.	Mohamed Abukar	06-07	54	14.20
20.	Leon Carter	95-96	57	13.82

# Points-Rebounds-Assists

		since l	972-73	season
Rk	Name	Years	GP	PRA
_1	Michael Cage	81-82-83-84	112	3,261
2.	Brandon Heath	04-05-06-07	125	3,002
3.	Anthony Watson	83-84-85-86	110	2,453
_4	Winston Shepard	13-14-15-16	139	2,424
5.	Matt Mitchell	18-19-20-21	124	2,259
6.	Trey Kell	15-16-17-18	134	2,241
7.	Chase Tapley	10-11-12-13	134	2,238
8.	Steve Copp	73-74-75-76	93	2,215
9.	Marcus Slaughter	04-05-06	87	2,099
10.	Billy White	08-09-10-11	134	2,069
11.	Chad Nelson	94-95-96-97	112	2,007
12.	Jeremy Hemsley	16-17-18-19	134	2,000
13.	Kyle Spain	06-07-08-09	115	1,959
14.	Jamaal Franklin	11-12-13	87	1,952
15.	Nathan Mensah	19-20-21-22-23	146	1,947
16.	Lorrenzo Wade	07-08-09	92	1,918
17.	Will Connelly	75-76-77	82	1,901
18.	Malik Pope	15-16-17-18	124	1,869
19.	Kawhi Leonard	10-11	70	1,862
20.	Xavier Thames	12-13-14	97	1,833

# **Victories**

			since 19	975-76
Rk	Name	Years	GP	Wins
1.	Adam Seiko	19-20-21-22-23	154	120
2.	Nathan Mensah	19-20-21-22-23	146	112
3.	Skylar Spencer	13-14-15-16	144	109
4.	D.J. Gay	08-09-10-11	140	105
5.	Winston Shepard	13-14-15-16	139	104
6.	Chase Tapley	10-11-12-13	134	103
7.	Aguek Arop	19-20-21-22-23	135	102
8.	Billy White	08-09-10-11	134	101
9.	Dakarai Allen	14-15-16-17	133	99
10.	Lamont Butler	21-22-23-24	127	98
11.	Matt Mitchell	18-19-20-21	124	96
12.	Trey Kell	15-16-17-18	134	92
13.	Jordan Schakel	18-19-20-21	121	90
14.	Jeremy Hemsley	16-17-18-19	134	87
15.	Malik Pope	15-16-17-18	125	86
16.	Matt Shrigley	14-15-16-17	113	85
	Tim Shelton	08-09-10-11-12	109	85
	Richie Williams	06-07-08-09	127	85
19.	JJ O'Brien	13-14-15	105	80
	Kyle Spain	06-07-08-09	115	80

# **Conference Victories**since 1975-76

		Since 17/3-/0		
Rk	Name	Years	CGP	Wins
1.	Adam Seiko	19-20-21-22-23	83	65
2.	Nathan Mensah	19-20-21-22-23	72	55
3.	Winston Shepard	13-14-15-16	70	55

	Skylar Spencer	13-14-15-16	70	55
5.	Aguek Arop	19-20-21-22-23	70	54
6.	Lamont Butler	21-22-23-24	67	52
7.	Dakarai Allen	14-15-16-17	68	52 51
8.	Matt Mitchell	18-19-20-21	66	50
9.	Matt Shrigley	14-15-16-17	64	49
10.	Trey Kell	15-16-17-18	68	48
	Malik Pope	15-16-17-18	67	48
12.	Jordan Schakel	18-19-20-21	63	47
13.	Jeremy Hemsley	16-17-18-19	69	45
	D.J. Gay	08-09-10-11	64	45
15.	Trey Pulliam	20-21-22	51	43
	Billy White	08-09-10-11	56	43
17.	Chase Tapley	10-11-12-13	59	41
18.	JJ O'Brien	13-14-15	51	39
	Richie Williams	06-07-08-09	60	39
20.	Kyle Spain	06-07-08-09	51	36
	Leonard Allen	82-83-84-85	64	36

# **Win Shares**

			since 19	95-96
Rk	Name	Years	CGP	WS
1.	Billy White	08-09-10-11	134	18.4
2.	Chase Tapley	10-11-12-13	134	17.1
3.	Nathan Mensah	19-20-21-22	146	14.0
4.	Matt Mitchell	18-19-20-21	124	13.7
5.	Jordan Schakel	18-19-20-21	121	13.2
6.	Xavier Thames	12-13-14	97	13.1
7.	Brandon Heath	04-05-06-07	125	12.5
8.	Trey Kell	15-16-17-18	134	12.4
9.	Kyle Spain	06-07-08-09	115	12.2
10.	Skyler Spencer	13-14-15-16	144	12.0
11.	Kawhi Leonard	10-11	70	11.8

# **Division 1 Freshman Season Records**

	•				
-	ν,	n	m	•	
-		vi	ш		3

Rk	Name	Points	Year
1.	Tony Ross	455	1987
2.	Jeremy Hemsley	443	2016
3.	Kawhi Leonard	433	2010
4.	Brandon Heath	413	2004
5.	Matt Mitchell	346	2018
6.	Jalen McDaniels	345	2018
	Eddy Gordon	345	1980
8.	Presnell Gilbert	338	1977
9.	Anthony Watson	319	1983
9.	Eddie Morris	319	1980

### **Scoring Average**

Rk	Name	PPG	Year
1.	Tony Ross	16.3	1987
2.	Presnell Gilbert	15.4	1977
3.	Brandon Heath	13.8	2004
4.	Eddie Morris	13.3	1980
5.	Eddy Gordon	12.8	1980
6.	Kawhi Leonard	12.7	2010
7.	Jeremy Hemsley	12.0	2016
8.	Myron Epps	11.8	1999
9.	Anthony Watson	11.4	1983
10.	Michael Cage	10.9	1981

### Rebounds

Rk	Name	Rebounds	Year
_1.	Michael Cage	355	1981
2.	Kawhi Leonard	336	2010
3.	Jalen McDaniels	248	2018
4.	Eddy Gordon	239	1980
5.	Zylan Cheatham	205	2016
6.	Marcus Slaughter	204	2004
_7.	Billy White	195	2008
8.	Nathan Mensah	187	2019
9.	Steve Copp	173	1973
10.	Tim Shelton	161	2009

# Rebound Average

_KK	Name	KPG	Tear
1.	Michael Cage	13.1	1981
2.	Kawhi Leonard	9.9	2010
3.	Eddy Gordon	8.9	1980
4.	Jalen McDaniels	7.5	2018
5.	Marcus Slaughter	6.8	2004
6.	Steve Copp	6.7	1973
_7.	Presnell Gilbert	6.5	1977
8.	Billy White	5.9	2008
9.	Kyle Spain	5.6	2006
	Myron Epps	5.6	1999

## Assists

KK	Name	ASSISTS	<u>rear</u>
1.	Raymond King	150	1996
2.	Richie Williams	127	2006
3.	Mark Delsman	120	1974
4.	Bradley Jackson	101	2000
5.	Jason Hamilton	97	1993
6.	Chad Nelson	90	1994
7.	Anthony Watson	85	1983
8.	Tracy Dildy	73	1986
9.	Chase Tapley	72	2010
10.	Jeremy Hemsley	68	2016

# Assist Average

Rk	Name	APG	Year
_1.	Raymond King	5.2	1996
2.	Mark Delsman	4.6	1974
3.	Richie Williams	3.8	2006
4.	Jason Hamilton	3.7	1993
5.	Bradley Jackson	3.6	2000
6.	Chad Nelson	3.2	1994
7.	Anthony Watson	3.0	1983
8.	Tracy Dildy	2.5	1986
9.	David Abramowitz	2.3	1999
10.	Chase Tapley	2.2	2010

### **Blocks**

Rk	Name	Blocks	Year
_1	Skylar Spencer	51	2013
2.	Leonard Allen	45	1982
3.	Eddy Gordon	43	1980
4.	Nathan Mensah	39	2019
5.	Joe McNaull	32	1991
6.	Zylan Cheatham	26	2016
7.	Billy White	25	2008
	Evan Burns	25	2003
9.	Malik Pope	24	2015
10.	Kawhi Leonard	24	2010

### Steals

Rk	Name	Steals	Year
_1.	Raymond King	63	1996
2.	Richie Williams	58	2006
3.	Jason Hamilton	55	1993
4.	Kawhi Leonard	47	2010
	Billy White	47	2008
6.	Brandon Heath	41	2004
7.	Tracy Dildy	40	1986
8.	Bradley Jackson	38	2000
9.	Chase Tapley	37	2010
10.	Matt Mitchell	36	2018
	Chad Nelson	36	1994

### **Field Goals**

Rk	Name	FG	Year
1.	Kawhi Leonard	166	2010
2.	Tony Ross	152	1987
3.	Eddy Gordon	149	1980
4.	Presnell Gilbert	148	1977
5.	Jeremy Hemsley	147	2016
6.	Brandon Heath	144	2004
	Eddie Morris	144	1980
8.	Anthony Watson	132	1983
9.	Jalen McDaniels	126	2018
10.	Billy White	118	2008

### **Field Goal Attempts**

Rk	Name	FGA	Yea
_1.	Brandon Heath	368	2004
2.	Kawhi Leonard	365	2010
3.	Tony Ross	364	1987
4.	Jeremy Hemsley	342	2016
5.	Eddie Morris	326	1980
6.	Presnell Gilbert	321	1977
7	Anthony Watson	320	1983
8.	Eddy Gordon	312	1980
9.	Matt Mitchell	258	2018
10.	Myron Epps	241	1999

### Field Goal Percentage

### min. 5 FGA per game

Rk	Name	Pct.	Year
_1.	Billy White	61.5	2008
2.	Jalen McDaniels	58.6	2018
3.	Michael Cage	55.8	1981
4.	Zylan Cheatham	52.8	2016
5.	Tim Shelton	50.2	2009
6.	Chase Tapley	50.0	2010
_7.	Kyle Spain	49.5	2006
8.	Evan Burns	49.2	2003
9.	Myron Epps	48.1	1999
10.	Eddy Gordon	47.8	1980

### **Three-Point Field Goals**

#### in existence since 1986-87 season

Rk	Name	3FGs	<u>Year</u>
_1.	Tony Ross	104	1987
2.	Matt Mitchell	49	2018
3.	Brandon Heath	48	2004
4.	Steve Sir	46	2003
5.	D.J. Gay	45	2008
6.	Jeremy Hemsley	42	2016
7.	Matt Shrigley	40	2014
8.	Chase Tapley	35	2010
9.	David Abramowitz	29	1999

10.	Jason Hamilton	28	1993

# Three-Point Field Goal Attempts in existence since 1986-87 season

Rk	Name	3FGA	Year
1.	Tony Ross	223	1987
2.	Brandon Heath	160	2004
3.	Matt Mitchell	137	2018
4.	D.J. Gay	121	2008
5.	Jeremy Hemsley	118	2016
6.	Steve Sir	114	2003
7.	Matt Shrigley	113	2014
8.	Chase Tapley	93	2010
9.	David Abramowitz	87	1999
10.	Robert Ringo	84	1992
	•		

### Three-Point Field Goal Pct.

min.	min. 20 3FGs; in existence since 1986-87 season				
Rk	Name	Pct.	Year		
_1.	Jason Hamilton	50.0	1993		
2.	Chad Nelson	46.7	1994		
3.	Tony Ross	46.6	1987		
4.	Steve Sir	40.4	2003		
5.	Chase Tapley	37.6	2010		
6.	D.J. Gay	37.2	2008		
7	Matt Mitchell	35.8	2018		
8.	Jeremy Hemsley	35.6	2016		
9.	Matt Shrigley	35.4	2014		
10.	Jordan Schakel	34.6	2018		

#### Free Throws

1166	11110442		
Rk	Name	FT	Year
1.	Zylan Cheatham	111	2016
2.	Jeremy Hemsley	107	2016
3.	Jalen McDaniels	89	2018
4.	Kawhi Leonard	85	2010
5.	Brandon Heath	77	2004
6.	Myron Epps	76	1999
7.	Steve Copp	76	1973
8.	Matt Mitchell	65	2018
	Matt Thomas	65	2005
	Michael Cage	65	1981

#### **Free Throw Attempts** Rk Name

Rk	Name	. FTA	Year
_1.	Zylan Cheatham	155	2016
2.	Myron Epps	147	1999
3.	Jeremy Hemsley	141	2016
4.	Kawhi Leonard	117	2010
5.	Jalen McDaniels	113	2018
	Steve Copp	113	1973
7.	Brandon Heath	110	2004
8.	Vincent Okotie	96	1999
9.	Matt Thomas	95	2005
10.	Kyle Spain	92	2006

# Free Throw Percentage

#### min. 2.5 FTA per game

Rk	Name	Pct.	Year
_1.	Jalen McDaniels	78.8	2018
2.	Matt Mitchell	76.5	2018
3.	Jeremy Hemsley	75.9	2016
4.	Michael Cage	75.6	1981
5.	Bradley Jackson	74.0	2000
6.	Chad Nelson	73.2	1994
7.	Kawhi Leonard	72.6	2010
8.	Marcus Slaughter	72.4	2004
9.	Zylan Cheatham	71.6	2016
	Richie Williams	71.6	2006

### **Minutes Played**

#### since 1978-79 season

R	k Name	Min.	Year
_1	. Kawhi Leonard	1,064	2010
_ 2	2. Michael Cage	1,031	1981
3	B. Raymond King	1,016	1996
4	. Jeremy Hemsley	1,014	2016
5	i. Billy White	946	2008
6	. Richie Williams	935	2006

7.	Brandon Heath	897	2004
8.	Matt Mitchell	874	2018
	Jason Hamilton	874	1993
10	Bradley Incheon	830	2000

# **Efficiency Points**

#### since 1978-79 season

	JIIIC 1770 77 Judgon											
Rk	Name	Points	Year									
1.	Kawhi Leonard	597	2010									
2.	Michael Cage	537	1981									
3.	Jalen McDaniels	519	2018									
4.	Eddy Gordon	453	1980									
5.	Billy White	429	2008									
6.	Zylan Cheatham	390	2016									
7.	Marcus Slaughter	360	2004									
8.	Matt Mitchell	350	2018									
9.	Nathan Mensah	343	2019									
10.	Jeremy Hemsley	339	2016									

# Efficiency Average since 1978-79 season

	311100 1770 7	, ,,,,,,,,,,,,,,,,,,,,,,,,,,,,,,,,,,,,,	
Rk	Name	EPG	Year
1.	Michael Cage	19.89	1981
2.	Kawhi Leonard	17.55	2010
3.	Eddy Gordon	16.78	1980
4.	Jalen McDaniels	15.73	2018
5.	Billy White	13.00	2008
6.	Marcus Slaughter	12.00	2004
7.	Evan Burns	11.69	2003
8.	Kyle Spain	11.43	2006
9.	Matt Mitchell	10.61	2018
10.	Jason Hamilton	10.42	1993

# Points-Rebs.-Assists (PRA)

since 19/2-/3 season										
Rk	Name	PRA	Yea							
1.	Kawhi Leonard	834	2010							
2.	Michael Cage	661	1981							
3.	Eddy Gordon	630	1980							
4.	Jalen McDaniels	622	2018							
5.	Jeremy Hemsley	600	2016							
6.	Tony Ross	551	1987							
7.	Brandon Heath	546	2004							
8.	Zylan Cheatham	541	2016							
9.	Matt Mitchell	534	2018							
10.	Presnell Gilbert	516	1977							

# **PRA Average**

### since 1972-73 season

Rk	Name	PRAPG	Year
_1	Kawhi Leonard	24.53	2010
2.	Michael Cage	24.48	1981
3.	Presnell Gilbert	23.45	1977
4.	Eddy Gordon	23.33	1980
5.	Tony Ross	19.68	1987
6.	Jalen McDaniels	18.85	2018
7.	Steve Copp	18.31	1973
8.	Brandon Heath	18.20	2004
9.	Eddie Morris	18.08	1980
10.	Myron Epps	17.96	1999

# SAN DIEGO STATE SCHEDULE/RESULTS

**Record: 24-9** (Home: 14-1, Away: 6-8, Neutral: 4-0) **Mountain West: 11-7** (Home: 8-1, Away: 3-6)

	SDSU								San Diego State High			
Date	NR	Opponent		l Result	W-L	Record	MW	Scorer	Rebounder	Assists	Attendance	
Nov. 6	17/15	CAL STATE FULLERTON	W	83-57	W1	1-0		LeDee - 27	LeDee - 10	Butler - 7	12,414	
Nov. 10	17/15	at Brigham Young	L	65-74	L1	1-1		LeDee - 21	LeDee - 7	Butler - 3	15,689	
Nov. 14	rv/rv	LONG BEACH STATE	W	88-76	W1	2-1		LeDee - 27	LeDee - 11	Trammell - 6	12,414	
Nov. 17	rv/rv	#vs. Saint Mary's	W	79-54	W2	3-1		LeDee - 25	LeDee - 8	Byrd, Parish, Trammell - 4	2,307	
Nov. 19	rv/rv	#vs. Washington	ot-W	100-97	W3	4-1		LeDee - 34	LeDee - 17	Butler, Trammell - 4	2,064	
Nov. 25	rv/rv	^vs. California	ot-W	76-67	W4	5-1		Waters - 27	LeDee, Waters - 7	LeDee, Saunders - 2	2,293	
Nov. 27	rv/rv	POINT LOMA NAZARENE	W	71-51	W5	6-1		LeDee - 15	LeDee - 13	Trammell - 5	12,240	
Dec. 1	rv/rv	at UC San Diego	W	63-62	W6	7-1		Parrish - 15	LeDee, Parrish - 10	Butler, Trammell - 5	4,000	
Dec. 5	25/rv	at Grand Canyon	L	73-79	L1	7-2		LeDee - 24	LeDee - 10	Butler - 6	7,282	
Dec. 9	25/rv	UC IRVINE	W	63-62	W1	8-2		Pal - 15	Waters- 12	Parrish - 3	12,414	
Dec. 19	rv/rv	SAINT KATHERINE	W	91-57	W2	9-2		LeDee - 17	Heide - 9	Butler, Saunders - 3	11,932	
Dec. 21	rv/rv	STANFORD	W	74-60	W3	10-2		Butler - 18	Heide- 7	Butler - 4	12,414	
Dec. 29	rv/rv	at (13/16) Gonzaga	W	84-74	W4	11-2		Waters - 24	LeDee - 7	LeDee - 3	6,000	
Jan. 3	rv/rv	*FRESNO STATE	W	74-47	W5	12-2	1-0	LeDee - 21	Parrish - 7	Butler - 4	12,414	
Jan. 6	rv/rv	*UNLV	W	72-61	W6	13-2	2-0	LeDee - 20	LeDee - 11	Butler - 3	12,414	
Jan. 9	19/19	*at San Jose State	W	81-78	W7	14-2	3-0	LeDee - 31	LeDee - 10	Parrish - 3	4,299	
Jan. 13	19/19	*at New Mexico	L	88-70	LI	14-3	3-1	LeDee - 15	Waters - 9	Butler - 5	15,437	
Jan. 17	rv/24	*NEVADA	W	71-59	W1	15-3	4-1	LeDee - 22	LeDee - 12	Butler - 3	12,414	
Jan. 20	rv/24	*at Boise State	L	66-67	LI	15-4	4-2	LeDee - 13	LeDee - 8	Butler, Trammell - 2	11,705	
Jan. 23	rv/rv	*WYOMING	W	81-65	W1	16-4	5-2	Butler - 23	LeDee - 7	Butler - 4	12,414	
Jan. 30	rv/rv	*at Colorado State	L	71-79	LI	16-5	5-3	Waters - 17	LeDee - 7	Butler, Trammell - 4	8,093	
Feb. 3	rv/rv	*(17/17) UTAH STATE	W	81-67	W1	17-5	6-3	LeDee, Pal - 16	LeDee - 9	Butler - 4	12,414	
Feb. 6	24/24	*at Air Force	W	77-64	W2	18-5	7-3	Waters - 15	LeDee - 9	Trammell - 4	1,556	
Feb. 9	24/24	*at Nevada	ot-L	66-70	L1	18-6	7-4	LeDee - 20	Parrish - 10	Parrish, Trammell - 4	11,394	
Feb. 13	rv/rv	*COLORADO STATE	W	71-55	W1	19-6	8-4	LeDee - 27	Butler - 10	Trammell - 5	12,414	
Feb. 16	rv/rv	*NEW MEXICO	W	81-70	W2	20-6	9-4	LeDee - 23	Pal - 7	Byrd - 6	12,414	
Feb. 20	19/19	*at Utah State	L	63-68	L1	20-7	9-5	LeDee - 23	LeDee, Pal - 6	Trammell, Waters - 3	9,233	
Feb. 24	19/19	*at Fresno State	W	73-41	W1	21-7	10-5	LeDee - 22	LeDee - 11	Trammell - 6	6,452	
Feb. 27	19/19	*SAN JOSE STATE	W	72-64	W2	22-7	11-5	LeDee - 27	LeDee - 11	Trammell - 8	12,414	
March 5	21/19	*at UNLV	L	58-62	L1	22-8	11-6	Saunders - 14	LeDee, Pal - 7	Trammell - 7	7,911	
March 9	21/19	*BOISE STATE	ot-L	77-79	L2	22-9	11-7	LeDee - 21	LeDee, Pal,	Trammell - 5	12,414	
									Butler, Waters - 6		•	
March 14		+at [4] UNLV (Quarterfinal)	ot-W	74-71	W1	23-9		LeDee - 34	LeDee - 16	Trammell - 5	8,968	
March 15	rv/rv	+vs. (18/18) [1] Utah State (Semifinal)	W	86-70	W2	24-9		LeDee - 22	LeDee - 8	Trammell - 5	13,213	
March 16	rv/rv	+vs. New Mexico (Championship)									.,	

Caps denotes home game. # - Continental Tires Main Event (Las Vegas, Maui). ^ - SoCal Showcase (San Juan Capistrano, Calif.). \* — Mountain West Game. + - Mountain West Men's Basketball Championship (Thomas & Mack Center; Las Vegas, Nevada). SDSU NR - San Diego State national ranking (Associated Press and USA Today coaches polls at game time). Time to the right of opponent name indicates time remaining on a game-winning shot. D - Indicates game played during the afternoon.

# **Record/Attendance Summary**

	G	W-L	Total	Average	High
Home	15	14-1	185,554	12,370	12,414 - 13 times; last: vs. Boise State (March 8)
Mountain West	9	8-1	111,726	12,414	12,414 - 9 times, last vs. Boise State (March 8)
Away	14	6-8	118,019	8,429	15,689 at Brigham Young (Nov. 10)
Mountain West	9	3-6	76,080	8,453	15,437 at New Mexico (Jan. 13)
Neutral	4	4-0	19,877	4,969	13,213 vs. Utah State (March 15)
Total	33	24-9	322,895	9,785	15,689 at Brigham Young (Nov. 10)
Mountain West	18	11-7	187,461	10,415	15,437 at New Mexico (Jan. 13)

N A		/1				•
W	/ın/	/L	oss	M	ar	aın

	1	2	3_	4	5	6	7	8	9	10	11	12	13	14	15	16	17	18	19	20	21	25	26	27	32	34	=<3	=<5	=<10
Win	2		3					1	1	1	2	2	1	2		3				1		1	1	1	1	1	5	5	8
Loss	1	1		2	1	1		1	1									1									2	5	8

# **SEASON STATISTICS**

552

615

OPPONENTS

17

-1184

Record: 24-9 (Home: 14-1, Away: 6-8, Neutral: 4-0)

							TOTAL			3-PTS						REBO	UNDS									
No.	Player	GP	GS	Min	Avg	FG	FGA	Pct	3FG	FGA	Pct	FT	FTA	Pct	Off	Def	Tot	Avg	PF	FO	Α	TO	Blk	Stl	Pts	Avg
13	LEDEE, Jaedon	32	32	1043	32.6	228	410	.556	16	38	.421	199	275	.724	106	165	271	8.5	75	2	43	73	18	38	671	21.0
14	WATERS, Reese	33	23	876	26.5	116	277	.419	45	119	.378	61	67	.910	15	107	122	3.7	49	0	41	33	7	19	338	10.2
03	PARRISH, Micah	33	32	915	27.7	110	281	.391	44	148	.297	55	75	.733	33	102	135	4.1	97	3	62	27	15	37	319	9.7
05	BUTLER, Lamont	33	33	907	27.5	116	269	.431	28	93	.301	47	82	.573	19	71	90	2.7	77	2	96	50	7	50	307	9.3
12	TRAMMELL, Darrion	31	14	847	27.3	82	213	.385	32	104	.308	49	60	.817	15	54	69	2.2	45	1	102	41	2	37	245	7.9
25	SAUNDERS, Elijah	33	21	663	20.1	75	180	.417	36	110	.327	23	24	.958	37	86	123	3.7	61	0	27	27	10	17	209	6.3
04	PAL, Jay	33	9	564	17.1	55	119	.462	10	32	.313	52	74	.703	46	94	140	4.2	67	0	27	40	31	10	172	5.2
21	BYRD, Miles	30	0	420	14.0	41	109	.376	19	67	.284	22	26	.846	11	63	74	2.5	38	0	28	26	16	25	123	4.1
40	HEIDE, Miles	33	1	297	9.0	31	48	.646	0	3	.000	7	19	.368	40	37	77	2.3	45	0	3	15	18	7	69	2.1
08	LAWIN, Cam	7	0	18	2.6	2	6	.333	1	4	.250	1	2	.500	0	1	1	0.1	0	0	1	0	0	0	6	0.9
10	DAVIS, BJ	10	0	62	6.2	1	13	.077	1	11	.091	5	7	.714	0	5	5	0.5	12	0	1	4	1	2	8	0.8
11	JOHNSON, Demarshay	14	0	72	5.1	3	7	.429	0	0	.000	0	5	.000	5	9	14	1.0	12	0	1	3	4	3	6	0.4
02	ALGER, Cade	7	0	17	2.4	0	5	.000	0	2	.000	2	2	1.000	1	2	3	0.4	1	0	1	2	0	0	2	0.3
24	SCHWARZ, Ryan	5	0	16	3.2	0	5	.000	0	4	.000	0	0	.000	0	3	3	0.6	0	0	0	3	0	0	0	0.0
32	LOPEZ, Desai	3	0	8	2.7	0	1	.000	0	0	.000	0	0	.000	0	1	1	0.3	0	0	0	1	0	0	0	0.0
	TEAM														61	68	129	3.9	0			21			0	
SAN	DIEGO STATE	33				860	1943	.443	232	735	.316	523	718	.728	389		1257		579	8	433	366	129	245	2475	75.0
OPP	ONENTS	33				763	1881	.406	239	782	.306	430	607	.708	322	773	1095	33.2	623	20	375	419	104	195	2195	66.5
560	DE DV DEDIADE.		1.4		01		ОТ	T. s.d																		
	RE BY PERIODS:		1st		2nd		<u>OT</u> 48	Total																		
	DIEGO STATE		1166		1261			-2475																		
UPPC	NENTS		1039		1117		39	-2195																		

**Mountain West: 11-7** (Home: 8-1, Away: 3-6)

							TOTAL			3-PTS						REBO	UNDS									
No.	Player	GP	GS	Min	Avg	FG	FGA	Pct	3FG	FGA	Pct	FT	FTA	Pct	Off	Def	Tot	Avg	PF	FO	A	TO	Blk	Stl	Pts	Avg
13	LEDEE, Jaedon	18	18	598	33.2	121	218	.555	5	15	.333	110	155	.710	52	85	137	7.6	43	1	22	47	9	22	357	19.8
05	BUTLER, Lamont	18	18	500	27.8	66	147	.449	14	50	.280	30	44	.682	12	44	56	3.1	40	1	45	29	2	32	176	9.8
03	PARRISH, Micah	18	17	476	26.4	59	155	.381	23	86	.267	29	33	.879	18	48	66	3.7	55	2	31	12	10	12	170	9.4
14	WATERS, Reese	18	11	442	24.6	50	129	.388	22	64	.344	17	21	.810	10	54	64	3.6	25	0	20	19	2	6	139	7.7
12	TRAMMELL, Darrion	17	11	494	29.1	48	119	.403	14	52	.269	21	24	.875	11	33	44	2.6	30	1	62	23	1	20	131	7.7
25	SAUNDERS, Elijah	18	8	327	18.2	41	94	.436	24	65	.369	8	8	1.000	20	38	58	3.2	28	0	12	15	4	7	114	6.3
04	PAL, Jay	18	7	340	18.9	28	66	.424	5	19	.263	36	52	.692	29	65	94	5.2	38	0	14	28	22	9	97	5.4
21	BYRD, Miles	18	0	269	14.9	27	67	.403	13	38	.342	14	16	.875	8	38	46	2.6	19	0	19	16	12	15	81	4.5
40	HEIDE, Miles	18	0	144	8.0	16	21	.762	0	1	.000	5	13	.385	16	17	33	1.8	25	0	0	7	10	2	37	2.1
11	JOHNSON, Demarshay	7	0	23	3.3	1	3	.333	0	0	.000	0	0	.000	0	1	1	0.1	3	0	0	0	2	0	2	0.3
10	DAVIS, BJ	4	0	19	4.8	0	3	.000	0	2	.000	1	3	.333	0	3	3	8.0	5	0	0	1	1	0	1	0.3
32	LOPEZ, Desai	1	0	1	1.0	0	0	.000	0	0	.000	0	0	.000	0	0	0	0.0	0	0	0	0	0	0	0	0.0
24	SCHWARZ, Ryan	3	0	5	1.7	0	2	.000	0	2	.000	0	0	.000	0	2	2	0.7	0	0	0	0	0	0	0	0.0
08	LAWIN, Cam	3	0	7	2.3	0	1	.000	0	1	.000	0	0	.000	0	1	1	0.3	0	0	0	0	0	0	0	0.0
02	ALGER, Cade	4	0	5	1.3	0	0	.000	0	0	.000	0	0	.000	0	1	1	0.3	0	0	0	1	0	0	0	0.0
	TEAM														28	35	63	3.5	0			9			0	
SAN	DIEGO STATE	18				457	1025	.446	120	395	.304	271	369	.734	204	465	669	37.2	311	5	225	207	75	125	1305	72.5
OPP	ONENTS	18				416	1008	.413	131	415	.316	221	324	.682	174	402	576	32.0	330	11	200	223	60	113	1184	65.8
<u>SCO</u>	RE BY PERIODS:		<u>l st</u>		2nd		OT	<u>Total</u>																		
SAN	DIEGO STATE		624		670		11	-1305																		

# **HOME/AWAY STATISTICS**

OPPONENTS

591

642

1265

Home: 14-1

							TOTAL			3-PTS						REBO	UNDS									
No.	Player	GP	GS	Min	Avg	FG	FGA	Pct	3FG	FGA	Pct	FT	FTA	Pct	Off	Def	Tot	Avg	PF	FO	Α	TO	Blk	Stl	Pts	Avg
13	LEDEE, Jaedon	14	14	436	31.1	104	167	.623	7	17	.412	81	116	.698	34	76	110	7.9	30	1	13	35	8	25	296	21.1
05	BUTLER, Lamont	15	15	432	28.8	60	131	.458	- 11	48	.229	27	42	.643	5	39	44	2.9	28	0	47	18	4	25	158	10.5
03	PARRISH, Micah	15	14	406	27.1	57	129	.442	21	67	.313	20	29	.690	13	41	54	3.6	42	0	32	9	8	18	155	10.3
14	WATERS, Reese	15	11	370	24.7	43	117	.368	16	49	.327	27	30	.900	9	49	58	3.9	16	0	24	18	0	7	129	8.6
12	TRAMMELL, Darrion	13	6	345	26.5	35	85	.412	13	40	.325	27	32	.844	9	24	33	2.5	21	1	41	21	0	15	110	8.5
25	SAUNDERS, Elijah	15	10	289	19.3	38	87	.437	18	52	.346	10	10	1.000	16	34	50	3.3	24	0	14	- 11	1	5	104	6.9
04	PAL, Jay	15	4	268	17.9	29	53	.547	8	18	.444	29	43	.674	21	47	68	4.5	30	0	17	30	16	6	95	6.3
21	BYRD, Miles	14	0	190	13.6	16	43	.372	8	27	.296	13	14	.929	6	32	38	2.7	12	0	17	18	10	12	53	3.8
40	HEIDE, Miles	15	1	131	8.7	12	21	.571	0	2	.000	4	10	.400	24	22	46	3.1	22	0	2	8	12	5	28	1.9
10	DAVIS, BJ	6	0	49	8.2	1	12	.083	1	10	.100	5	6	.833	0	5	5	0.8	9	0	1_	4	1	2	8	1.3
08	LAWIN, Cam	5	0	15	3.0	2	6	.333	1	4	.250	1	2	.500	0	1	1	0.2	0	0	1_	0	0	0	6	1.2
11	JOHNSON, Demarshay	9	0	60	6.7	3	4	.750	0	0	.000	0	3	.000	4	7	- 11	1.2	12	0	1	3	3	3	6	0.7
02	ALGER, Cade	4	0	13	3.3	0	5	.000	0	2	.000	2	2	1.000	1	2	3	0.8	1	0	1	1	0	0	2	0.5
24	SCHWARZ, Ryan	3	0	13	4.3	0	3	.000	0	2	.000	0	0	.000	0	1_	1	0.3	0	0	0	3	0	0	0	0.0
32	LOPEZ, Desai	3	0	8	2.7	0	1	.000	0	0	.000	0	0	.000	0	1	1	0.3	0	0	0	1	0	0	0	0.0
	TEAM														28	31	59	3.9	0			10			0	
SAN	DIEGO STATE	15				400	864	.463	104	338	.308	246	339	.726	170	412	582	38.8	247	2	211	190	63	123	1150	76.7
OPP	ONENTS	15				335	859	.390	107	362	.296	153	215	.712	133	330	463	30.9	296	10	152	214	36	94	930	62.0
	RE BY PERIODS:		<u>1st</u>		<u>2nd</u>	0		<u>Total</u>																		
	DIEGO STATE		561		584		5	-1150																		
OPPC	NENTS		448		475		7	930																		

# Away/Neutral: 10-8 (Away: 6-8, Neutral: 4-0)

							TOTAL			3-PTS						REBO	UNDS									
No.	Player	GP	GS	Min	Avg	FG	FGA	Pct	3FG	FGA	Pct	FT	FTA	Pct	Off	Def	Tot	Avg	PF	FO	Α	TO	Blk	Stl	Pts	Avg
13	LEDEE, Jaedon	18	18	607	33.7	124	243	.510	9	21	.429	118	159	.742	72	89	161	8.9	45	1	30	38	10	13	375	20.8
14	WATERS, Reese	18	12	506	28.1	73	160	.456	29	70	.414	34	37	.919	6	58	64	3.6	33	0	17	15	7	12	209	11.6
03	PARRISH, Micah	18	18	509	28.3	53	152	.349	23	81	.284	35	46	.761	20	61	81	4.5	55	3	30	18	7	19	164	9.1
05	BUTLER, Lamont	18	18	475	26.4	56	138	.406	17	45	.378	20	40	.500	14	32	46	2.6	49	2	49	32	3	25	149	8.3
12	TRAMMELL, Darrion	18	8	502	27.9	47	128	.367	19	64	.297	22	28	.786	6	30	36	2.0	24	0	61	20	2	22	135	7.5
25	SAUNDERS, Elijah	18	11	374	20.8	37	93	.398	18	58	.310	13	14	.929	21	52	73	4.1	37	0	13	16	9	12	105	5.8
21	BYRD, Miles	16	0	230	14.4	25	66	.379	- 11	40	.275	9	12	.750	5	31	36	2.3	26	0	- 11	8	6	13	70	4.4
04	PAL, Jay	18	5	296	16.4	26	66	.394	2	14	.143	23	31	.742	25	47	72	4.0	37	0	10	10	15	4	77	4.3
40	HEIDE, Miles	18	0	166	9.2	19	27	.704	0	1	.000	3	9	.333	16	15	31	1.7	23	0	1	7	6	2	41	2.3
08	LAWIN, Cam	2	0	3	1.5	0	0	.000	0	0	.000	0	0	.000	0	0	0	0.0	0	0	0	0	0	0	0	0.0
11	JOHNSON, Demarshay	5	0	12	2.4	0	3	.000	0	0	.000	0	2	.000	1	2	3	0.6	0	0	0	0	1	0	0	0.0
02	ALGER, Cade	3	0	4	1.3	0	0	.000	0	0	.000	0	0	.000	0	0	0	0.0	0	0	0	1	0	0	0	0.0
24	SCHWARZ, Ryan	2	0	3	1.5	0	2	.000	0	2	.000	0	0	.000	0	2	2	1.0	0	0	0	0	0	0	0	0.0
10	DAVIS, BJ	4	0	13	3.3	0	1	.000	0	1	.000	0	1	.000	0	0	0	0.0	3	0	0	0	0	0	0	0.0
	TEAM														33	37	70	3.9	0			- 11			0	
SAN	DIEGO STATE	18				460	1079	.426	128	397	.322	277	379	.731	219	456	675	37.5	332	6	222	176	66	122	1325	73.6
OPP	ONENTS	18				428	1022	.419	132	420	.314	277	392	.707	189	443	632	35.1	327	10	223	205	68	101	1265	70.3
	RE BY PERIODS:		<u>l st</u>		<u>2nd</u>		<u>0T</u>	<u>Total</u>																		
SAN	DIEGO STATE		605		677		43	1325																		

# **WIN/LOSS STATISTICS**

17

-666

306

OPPONENTS

Wins: 24

							TOTAL			3-PTS						REBO	UNDS									
No.	Player	GP	GS	Min	Avg	FG	FGA	Pct	3FG	FGA	Pct	FT	FTA	Pct	Off	Def	Tot	Avg	PF	FO	Α	TO	Blk	Stl	Pts	Avg
13	LEDEE, Jaedon	23	23	727	31.6	171	295	.580	14	29	.483	153	211	.725	77	130	207	9.0	52	1	33	44	15	33	509	22.1
14	WATERS, Reese	24	17	634	26.4	87	205	.424	33	86	.384	48	52	.923	12	73	85	3.5	31	0	31	25	4	13	255	10.6
03	PARRISH, Micah	24	23	674	28.1	86	201	.428	31	97	.320	45	61	.738	24	70	94	3.9	63	0	49	19	13	31	248	10.3
05	BUTLER, Lamont	24	24	653	27.2	88	196	.449	19	66	.288	37	63	.587	13	57	70	2.9	47	0	70	31	7	35	232	9.7
12	TRAMMELL, Darrion	22	10	595	27.0	54	144	.375	26	73	.356	36	45	.800	10	39	49	2.2	35	1	73	27	2	24	170	7.7
25	SAUNDERS, Elijah	24	16	479	20.0	54	132	.409	25	80	.313	21	22	.955	26	64	90	3.8	44	0	22	20	8	10	154	6.4
04	PAL, Jay	24	6	417	17.4	48	96	.500	10	26	.385	39	59	.661	38	70	108	4.5	46	0	21	33	22	6	145	6.0
21	BYRD, Miles	22	0	289	13.1	25	69	.362	13	46	.283	17	19	.895	5	48	53	2.4	23	0	21	21	14	15	80	3.6
40	HEIDE, Miles	24	1	222	9.3	23	38	.605	0	3	.000	5	13	.385	33	31	64	2.7	33	0	3	10	16	6	51	2.1
10	DAVIS, BJ	9	0	58	6.4	1	13	.077	1	- 11	.091	5	7	.714	0	5	5	0.6	12	0	1	4	1	2	8	0.9
08	LAWIN, Cam	7	0	18	2.6	2	6	.333	1	4	.250	1	2	.500	0	1	1	0.1	0	0	1_	0	0	0	6	0.9
11	JOHNSON, Demarshay	12	0	68	5.7	3	6	.500	0	0	.000	0	5	.000	4	8	12	1.0	12	0	1	3	4	3	6	0.5
02	ALGER, Cade	7	0	17	2.4	0	5	.000	0	2	.000	2	2	1.000	1	2	3	0.4	1	0	1	2	0	0	2	0.3
24	SCHWARZ, Ryan	5	0	16	3.2	0	5	.000	0	4	.000	0	0	.000	0	3	3	0.6	0	0	0	3	0	0	0	0.0
32	LOPEZ, Desai	3	0	8	2.7	0	1	.000	0	0	.000	0	0	.000	0	1	1	0.3	0	0	0	1	0	0	0	0.0
	TEAM														52	52	104	4.3	0			19			0	
SAN	DIEGO STATE	24				642	1412	.455	173	527	.328	409	561	.729	295	654	949	39.5	399	2	327	262	106	178	1866	77.8
OPP	ONENTS	24				536	1377	.389	169	581	.291	288	400	.720	227	535	762	31.8	466	17	254	309	63	135	1529	63.7
	RE BY PERIODS:		<u>l st</u>		<u>2nd</u>		<u>OT</u>	<u>Total</u>																		
	DIEGO STATE		901		928		37	-1866																		
OPPO	NENTS		733		774		22	-1529																		

# Losses: 9

							TOTAL			3-PTS						REBO	UNDS									
No.	Player	GP	GS	Min	Avg	FG	FGA	Pct	3FG	FGA	Pct	FT	FTA	Pct	Off	Def	Tot	Avg	PF	FO	Α	TO	Blk	Stl	Pts	Avg
13	LEDEE, Jaedon	9	9	316	35.1	57	115	.496	2	9	.222	46	64	.719	29	35	64	7.1	23	1	10	29	3	5	162	18.0
14	WATERS, Reese	9	6	242	26.9	29	72	.403	12	33	.364	13	15	.867	3	34	37	4.1	18	0	10	8	3	6	83	9.2
05	BUTLER, Lamont	9	9	254	28.2	28	73	.384	9	27	.333	10	19	.526	6	14	20	2.2	30	2	26	19	0	15	75	8.3
12	TRAMMELL, Darrion	9	4	252	28.0	28	69	.406	6	31	.194	13	15	.867	5	15	20	2.2	10	0	29	14	0	13	75	8.3
03	PARRISH, Micah	9	9	241	26.8	24	80	.300	13	51	.255	10	14	.714	9	32	41	4.6	34	3	13	8	2	6	71	7.9
25	SAUNDERS, Elijah	9	5	184	20.4	21	48	.438	- 11	30	.367	2	2	1.000	11	22	33	3.7	17	0	5	7	2	7	55	6.1
21	BYRD, Miles	8	0	131	16.4	16	40	.400	6	21	.286	5	7	.714	6	15	21	2.6	15	0	7	5	2	10	43	5.4
04	PAL, Jay	9	3	147	16.3	7	23	.304	0	6	.000	13	15	.867	8	24	32	3.6	21	0	6	7	9	4	27	3.0
40	HEIDE, Miles	9	0	75	8.3	8	10	.800	0	0	.000	2	6	.333	7	6	13	1.4	12	0	0	5	2	11	18	2.0
11	JOHNSON, Demarshay	2	0	4	2.0	0	1	.000	0	0	.000	0	0	.000	1	1	2	1.0	0	0	0	0	0	0	0	0.0
10	DAVIS, BJ	1	0	4	4.0	0	0	.000	0	0	.000	0	0	.000	0	0	0	0.0	0	0	0	0	0	0	0	0.0
	TEAM														9	16	25	2.8	0			2			0	
SAN	DIEGO STATE	9				218	531	.411	59	208	.284	114	157	.726	94	214	308	34.2	180	6	106	104	23	67	609	67.7
OPP	ONENTS	9				227	504	.450	70	201	.348	142	207	.686	95	238	333	37.0	157	3	121	110	41	60	666	74.0
	RE BY PERIODS:		<u>1st</u>		<u>2nd</u>		ОТ	<u>Total</u>																		
SAN	DIEGO STATE		265		333		11	-609																		

# **2023 CONTINENTAL TIRE MAIN EVENT**

**Record: 2-0** (Neutral: 2-0)

							TOTAL			3-PTS						REBO	UNDS									
No.	Player	GP	GS	Min	Avg	FG	FGA	Pct	3FG	FGA	Pct	FT	FTA	Pct	Off	Def	Tot	Avg	PF	FO	Α	TO	Blk	Stl	Pts	Avg
13	LEDEE, Jaedon	2	2	77	38.5	20	37	.541	1	3	.333	18	23	.783	12	13	25	12.5	5	0	5	3	1	3	59	29.5
14	WATERS, Reese	2	2	70	35.0	10	20	.500	4	9	.444	8	8	1.000	0	4	4	2.0	4	0	4	1	1	1	32	16.0
03	PARRISH, Micah	2	2	68	34.0	6	14	.429	3	7	.429	- 11	12	.917	0	6	6	3.0	4	0	7	3	1	3	26	13.0
25	SAUNDERS, Elijah	2	2	59	29.5	6	- 11	.545	3	4	.750	5	6	.833	5	8	13	6.5	5	0	1	3	5	1	20	10.0
05	BUTLER, Lamont	2	2	54	27.0	6	15	.400	1	3	.333	2	8	.250	3	3	6	3.0	5	0	7	2	1	5	15	7.5
04	PAL, Jay	2	0	12	6.0	3	8	.375	0	0	.000	1	2	.500	2	1	3	1.5	1	0	1	0	0	0	7	3.5
21	BYRD, Miles	2	0	21	10.5	3	6	.500	1	4	.250	0	1	.000	1	3	4	2.0	4	0	5	0	1	2	7	3.5
12	TRAMMELL, Darrion	2	0	39	19.5	2	9	.222	2	6	.333	1	3	.333	0	5	5	2.5	2	0	8	1	0	0	7	3.5
40	HEIDE, Miles	2	0	21	10.5	3	5	.600	0	0	.000	0	1	.000	4	2	6	3.0	3	0	0	0	1	0	6	3.0
10	DAVIS, BJ	1	0	1	1.0	0	0	.000	0	0	.000	0	0	.000	0	0	0	0.0	0	0	0	0	0	0	0	0.0
08	LAWIN, Cam	1	0	1	1.0	0	0	.000	0	0	.000	0	0	.000	0	0	0	0.0	0	0	0	0	0	0	0	0.0
02	ALGER, Cade	1	0	2	2.0	0	0	.000	0	0	.000	0	0	.000	0	0	0	0.0	0	0	0	1	0	0	0	0.0
	TEAM														3	7	10	5.0	0			3			0	
SAN	DIEGO STATE	2				59	125	.472	15	36	.417	46	64	.719	30	52	82	41.0	33	0	38	17	11	15	179	89.5
OPP	ONENTS	2				57	129	.442	13	47	.277	24	35	.686	24	44	68	34.0	44	2	37	23	5	10	151	75.5

 SCORE BY PERIODS:
 1st
 2nd
 OT
 Total

 SAN DIEGO STATE
 77
 87
 15
 -179

 OPPONENTS
 73
 66
 12
 -151

# **2023 SOCAL SHOWCASE**

**Record: 1-0** (Neutral: 1-0)

						TOTAL			3-PTS						REBO	UNDS									
No.	Player	GP GS	Min	Avg	FG	FGA	Pct	3FG	FGA	Pct	FT	FTA	Pct	Off	Def	Tot	Avg	PF	FO	Α	TO	Blk	Stl	Pts	Avg
14	WATERS, Reese	1 1	40	40.0	6	- 11	.545	2	3	.667	10	10	1.000	0	7	7	7.0	0	0	0	1	0	2	24	24.0
13	L <u>E</u> DEE, Jaedon	1 1	42	42.0	6	13	.462	0	2	.000	7	10	.700	2	5	7	7.0	3	0	2	0	1	1	19	19.0
12	TRAMMELL, Darrion	1 0	30	30.0	2	7	.286	1	5	.200	4	4	1.000	0	3	3	3.0	0	0	1	1	0	2	9	9.0
03	PARRISH, Micah	1 1	34	34.0	3	9	.333	1	1	1.000	1	3	.333	0	3	3	3.0	3	0	1	0	0	2	8	8.0
25	SAUNDERS, Elijah	1 1	30	30.0	2	6	.333	1	3	.333	2	2	1.000	1	4	5	5.0	4	0	2	0	0	0	7	7.0
21	BYRD, Miles	1 0	13	13.0	0	4	.000	0	4	.000	4	4	1.000	0	3	3	3.0	1	0	0	1	0	0	4	4.0
04	PAL, Jay	1 0	- 11	11.0	0	1	.000	0	0	.000	2	2	1.000	3	0	3	3.0	1	0	0	2	0	0	2	2.0
40	HEIDE, Miles	1 0	7	7.0	1	1	1.000	0	0	.000	0	0	.000	0	0	0	0.0	0	0	0	0	0	0	2	2.0
05	BUTLER, Lamont	1 1	18	18.0	0	5	.000	0	1_	.000	1	2	.500	1	3	4	4.0	3	0	1	0	0	1	1	1.0
	TEAM													0	3	3	3.0	0			0			0	
SAN	DIEGO STATE	1			20	57	.351	5	19	.263	31	37	.838	7	31	38	38.0	15	0	7	5	1	8	76	76.0
<u>OPP</u>	ONENTS	1			23	72	.319	9	38	.237	12	18	.667	21	31	52	52.0	25	_1_	7	14	_1_	3	67	<u>67.0</u>

 SCORE BY PERIODS:
 1st
 2nd
 OT
 Total

 SAN DIEGO STATE
 39
 24
 13
 -76

 OPPONENTS
 34
 29
 4
 -67

# **QUADRANT 1 & 2 GAMES**

Record: 11-9 (Home: 5-1, Away: 3-8, Neutral: 3-0)

							TOTAL			3-PTS						REBO	UNDS									
No.	Player	GP	GS	Min	Avg	FG	FGA	Pct	3FG	FGA	Pct	FT	FTA	Pct	Off	Def	Tot	Avg	PF	FO	Α	TO	Blk	Stl	Pts	Avg
13	LEDEE, Jaedon	19	19	653	34.4	133	250	.532	9	21	.429	108	153	.706	57	93	150	7.9	49	2	26	50	9	21	383	20.2
14	WATERS, Reese	20	13	548	27.4	70	163	.429	24	65	.369	45	51	.882	14	76	90	4.5	32	0	20	20	5	14	209	10.5
12	TRAMMELL, Darrion	19	10	540	28.4	56	147	.381	23	74	.311	35	42	.833	9	34	43	2.3	27	1_	63	31	1	24	170	8.9
03	PARRISH, Micah	20	19	555	27.8	58	176	.330	24	93	.258	32	44	.727	26	64	90	4.5	63	3	35	15	8	19	172	8.6
05	BUTLER, Lamont	20	20	558	27.9	61	156	.391	15	47	.319	32	54	.593	13	45	58	2.9	55	2	52	33	1	29	169	8.5
25	SAUNDERS, Elijah	20	11	405	20.3	47	107	.439	22	66	.333	4	4	1.000	20	49	69	3.5	42	0	12	17	7	9	120	6.0
04	PAL, Jay	20	7	363	18.2	31	69	.449	6	19	.316	31	45	.689	35	58	93	4.7	42	0	15	23	18	8	99	5.0
21	BYRD, Miles	18	0	267	14.8	26	72	.361	- 11	42	.262	15	17	.882	8	34	42	2.3	26	0	18	17	12	17	78	4.3
40	HEIDE, Miles	20	1	175	8.8	16	21	.762	0	1	.000	4	13	.308	18	19	37	1.9	27	0	1	9	9	3	36	1.8
11	JOHNSON, Demarshay	5	0	24	4.8	1	3	.333	0	0	.000	0	2	.000	1	1	2	0.4	6	0	1	2	0	0	2	0.4
08	LAWIN, Cam	2	0	2	1.0	0	0	.000	0	0	.000	0	0	.000	0	0	0	0.0	0	0	0	0	0	0	0	0.0
02	ALGER, Cade	2	0	3	1.5	0	0	.000	0	0	.000	0	0	.000	0	1	1	0.5	0	0	0	1	0	0	0	0.0
32	LOPEZ, Desai	1	0	1	1.0	0	0	.000	0	0	.000	0	0	.000	0	0	0	0.0	0	0	0	0	0	0	0	0.0
10	DAVIS, BJ	3	0	6	2.0	0	0	.000	0	0	.000	0	0	.000	0	1	1	0.3	0	0	0	1	0	0	0	0.0
	TEAM														32	39	71	3.6	0			10			0	
SAN	DIEGO STATE	20				499	1164	.429	134	428	.313	306	425	.720	233	514	747	37.3	369	8	243	229	70	144	1438	71.9
OPP	ONENTS	20				474	1145	.414	144	464	.310	285	413	.690	213	480	693	34.7	371	11	236	242	73	127	1377	68.8

 SCORE BY PERIODS:
 1st
 2nd
 OT
 Total

 SAN DIEGO STATE
 646
 759
 33
 -1438

 OPPONENTS
 663
 687
 27
 1377

# **MOUNTAIN WEST TOURNAMENT**

Record: 2-0 (Away: 1-0; Neutral: 1-0)

							TOTAL			3-PTS						REBO	UNDS									
No.	Player	GP	GS	Min	Avg	FG	FGA	Pct	3FG	FGA	Pct	FT	FTA	Pct	Off	Def	Tot	Avg	PF	FO	Α	TO	Blk	Stl	Pts	Avg
13	LEDEE, Jaedon	2	2	64	32.0	19	35	.543	2	2	1.000	16	24	.667	- 11	13	24	12.0	7	1	3	3	1	3	56	28.0
05	BUTLER, Lamont	2	2	67	33.5	9	16	.563	3	6	.500	7	10	.700	2	6	8	4.0	4	0	6	3	1	1	28	14.0
12	TRAMMELL, Darrion	2	2	65	32.5	6	14	.429	5	8	.625	4	5	.800	1	2	3	1.5	4	0	10	4	0	6	21	10.5
03	PARRISH, Micah	2	2	60	30.0	6	20	.300	1	10	.100	4	6	.667	5	7	12	6.0	5	0	3	1	1	3	17	8.5
04	PAL, Jay	2	2	54	27.0	6	14	.429	1	4	.250	3	5	.600	6	9	15	7.5	7	0	3	2	2	0	16	8.0
14	WATERS, Reese	2	0	41	20.5	6	18	.333	0	4	.000	1	2	.500	3	2	5	2.5	7	0	0	2	1	0	13	6.5
21	BYRD, Miles	2	0	21	10.5	1	4	.250	1	3	.333	0	0	.000	0	2	2	1.0	2	0	1	1	2	0	3	1.5
25	SAUNDERS, Elijah	2	0	34	17.0	1	10	.100	1	9	.111	0	0	.000	0	4	4	2.0	2	0	0	0	1	1	3	1.5
40	HEIDE, Miles	2	0	18	9.0	1	2	.500	0	0	.000	1	2	.500	3	3	6	3.0	5	0	0	0	1	1	3	1.5
11	JOHNSON, Demarshay	1	0	1	1.0	0	0	.000	0	0	.000	0	2	.000	0	0	0	0.0	0	0	0	0	0	0	0	0.0
	TEAM														8	6	14	7.0	0			2			0	
SAN	DIEGO STATE	2				55	133	.414	14	46	.304	36	56	.643	39	54	93	46.5	43	1	26	18	10	15	160	80.0
OPP	ONENTS	2				43	107	.402	12	39	.308	43	61	.705	19	47	66	33.0	45	3	19	21	11	7	141	70.5

SCORE BY PERIODS:	1 st	2nd	OT	Tota
SAN DIEGO STATE	58	93	9	-160
OPPONENTS	66	69	6	-141

# **TEAM GAME-BY-GAME**

at (17/15) SDSU	12 5 7 2 11 3 6 2 11 3 12 4 5 7 3 3	28-37 65 33-41 74 47-41 88 39-37 76 34-45 79 33-21 54 43-42-15 100
at Brigham Young 11/10 26-61 .426 10-27 .370 12-16 .750 12-30 42 19 13 14  at (rv/rv) SDSU H 28-58 .483 9-24 .375 23-30 .767 12-22 34 19 20 18 Long Beach State 11/14 27-54 .500 7-17 .412 15-20 .750 3-21 24 25 10 18  (rv/rv) SDSU N 29-56 .518 6-14 .429 15-23 .652 13-27 40 14 19 9 vs. (rv/rv) Saint Mary's 11/17 21-61 .344 6-24 .250 6-14 .429 16-17 33 17 10 10  (rv/rv) SDSU N 30-69 .435 9-22 .409 31-41 .756 17-25 42 19 19 8 vs. Washington 11/19 36-68 .529 7-23 .304 18-21 .857 8-27 35 27 27 13	6 2 11 3 12 4 5 7 3 3 10 4 7 2	33-41 74 47-41 88 39-37 76 34-45 79 33-21 54 43-42-15 100
Long Beach State 11/14 27-54 .500 7-17 .412 15-20 .750 3-21 24 25 10 18  (rv/rv) SDSU N 29-56 .518 6-14 .429 15-23 .652 13-27 40 14 19 9 vs. (rv/rv) Saint Mary's 11/17 21-61 .344 6-24 .250 6-14 .429 16-17 33 17 10 10  (rv/rv) SDSU N 30-69 .435 9-22 .409 31-41 .756 17-25 42 19 19 8 vs. Washington 11/19 36-68 .529 7-23 .304 18-21 .857 8-27 35 27 27 13  (rv/rv) SDSU N 20-57 .351 5-19 .263 31-37 .838 7-31 38 15 7 5	12 4 5 7 3 3 10 4 7 2	39-37 76 34-45 79 33-21 54 43-42-15 100
vs. (rv/rv) Saint Mary's     11/17     21-61     .344     6-24     .250     6-14     .429     16-17     33     17     10     10       (rv/rv) SDSU     N     30-69     .435     9-22     .409     31-41     .756     17-25     42     19     19     8       vs. Washington     11/19     36-68     .529     7-23     .304     18-21     .857     8-27     35     27     27     13       (rv/rv) SDSU     N     20-57     .351     5-19     .263     31-37     .838     7-31     38     15     7     5	3 3 10 4 7 2	33-21 54 43-42-15 100
vs. Washington 11/19 36-68 .529 7-23 .304 18-21 .857 8-27 35 27 27 13 (rv/rv) SDSU N 20-57 .351 5-19 .263 31-37 .838 7-31 38 15 7 5	7 2	
		40-45-12 97
• • • • • • • • • • • • • • • • • • •	8 1 3 1	39-24-13 76 34-29-4 67
at (rv/rv) SDSU H 26-57 .456 8-25 .320 11-16 .688 12-33 45 15 17 14 Point Loma Nazarene 11/27 17-58 .293 9-33 .273 8-9 .889 9-22 31 17 11 12	8 3 6 3	41-30 71 26-25 51
(rv/rv) SDSU     A     26-63     .413     8-21     .381     3-4     .750     14-29     43     11     15     10       at UC San Diego     12/1     23-58     .397     10-29     .345     6-7     .857     5-23     28     10     12     4	2 4 5 4	30-33 63 31-31 62
(25/rv) SDSU A 25-62 .403 8-25 .320 15-24 .625 13-19 32 22 10 6 at Grand Canyon 12/5 24-50 .480 8-25 .320 23-31 .742 10-30 40 21 13 13	10 1 6 5	28-45 73 35-44 79
at (25/rv) SDSU H 18-47 .383 8-20 .400 19-22 .864 5-26 31 20 11 13 UC Irvine 12/9 23-57 .404 7-21 .333 9-15 .600 10-24 34 19 9 12	6 3 6 1	33-30 63 24-38 62
at (rv/rv) SDSU H 33-72 .458 7-23 .304 18-20 .900 19-31 50 14 12 13 Saint Katherine 12/19 19-58 .328 10-28 .357 9-9 1.000 5-20 25 16 10 18	8 4 4 2	52-39 91 22-35 57
at (rv/rv) SDSU H 27-60 .450 8-27 .296 12-19 .632 8-25 33 20 14 7 Stanford 12/21 20-49 .408 3-20 .150 17-19 .895 6-26 32 17 11 16	9 3 3 2	34-40 74 32-24 60
(rv/rv) SDSU A 32-64 .500 8-25 .320 12-16 .750 8-25 33 17 9 11 at (13/16) Gonzaga 12/29 25-59 .424 5-19 .263 19-25 .760 11-24 35 13 14 13	5 3 7 2	38-46 84 37-37 74
at (rv/rv) SDSU H 30-57 .526 5-22 .227 9-12 .750 8-31 39 13 13 12 Fresno State 1/3 19-55 .345 4-15 .267 5-15 .333 9-19 28 17 7 12	4 6 4 1	39-35 74 26-21 47
at (rv/rv) SDSU H 22-48 .458 5-16 .313 23-30 .767 11-27 38 17 8 17 UNLV 1/6 23-58 .397 8-30 .267 7-12 .583 11-17 28 24 10 14	9 3 7 3	35-37 72 25-36 61
(19/19) SDSU A 27-57 .474 6-18 .333 21-29 .724 13-24 37 19 10 8 at San Jose State 1/9 23-54 .426 9-27 .333 23-25 .920 8-20 28 23 13 10	4 4 3 0	42-39 81 41-37 78
(19/19) SDSU A 26-64 .406 7-22 .318 11-20 .550 8-29 37 22 15 13 at (rv/rv) New Mexico 1/13 30-68 .441 7-24 .292 21-31 .677 14-33 47 18 12 10	6 1 8 14	37-33 70 40-48 88
at (rv/24) SDSU H 22-53 .415 5-21 .238 22-34 .647 20-24 44 17 6 12 (rv/rv) Nevada 1/17 23-51 .451 6-23 .261 7-17 .412 7-18 25 25 11 14	8 3 8 3	38-33 71 24-35 59
(rv/24) SDSU A 22-51 .431 6-24 .250 16-19 .842 8-26 34 19 6 13 at (rv/) Boise State 1/20 22-56 .393 9-24 .375 14-20 .700 10-22 32 17 11 12	4 4 6 1	31-35 66 34-33 67
at (rv/rv) SDSU H 32-65 .492 8-30 .267 9-13 .692 6-23 29 15 13 2 Wyoming 1/23 23-57 .404 9-25 .360 10-11 .909 10-29 39 14 8 15	10 6 1 1	34-47 81 32-33 65
(rv/rv) SDSU A 27-60 .450 10-23 .435 7-7 1.000 12-19 31 16 14 15 at (rv/rv) Colorado State 1/30 28-52 .538 7-21 .333 16-22 .727 7-21 28 11 18 10	8 2 11 3	29-42 71 37-42 79

# 2023-24 STATISTICS

# **TEAM GAME-BY-GAME**

Opponent	Site/Date	FG-FGA	Pct	3P-3PA	Pct	FT-FTA	Pct	Off-Def	Tot	PF	AT	TO	ST	BS	1st-2nd	Pts
at (rv/rv) SDSU	H	26-55	.473	9-20	.450	20-28	.714	12-27	39	13	10	11	8	5	42-39	81
(17/17) Utah State	2/3	25-61	.410	6-23	.261	11-13	.846	10-20	30	21	15	12		4	36-31	67
(24/24) SDSU	A	25-49	.510	11-22	.500	16-22	.727	9-20	29	19	14	9	8	5	45-32	77
at Air Force	2/6	21-46	.457	10-20	.500	12-21	.571	8-17	25	19	10	14	7	2	20-44	64
(24/24) SDSU	A	20-49	.408	3-19	.158	23-27	.852	6-26	32	27	10	16	7	3	27-33-6	66
at Nevada	2/9	24-52	.462	3-13	.231	19-32	.594	11-23	34	25	14	16	8	1	30-30-10	70
at (rv/rv) SDSU	H	24-54	.444	5-17	.294	18-25	.720	14-32	46	17	14	16	8	5	30-41	71
(rv/25) Colorado State	2/13	19-53	.358	8-25	.320	9-13	.692	4-20	24	23	12	13	9	3	44-11	55
at (rv/rv) SDSU	H	29-51	.569	7-17	.412	16-23	.696	7-25	32	22	20	20	12	6	39-42	81
(rv/rv) New Mexico	2/16	22-62	.355	5-29	.227	21-23	.913	15-18	33	18	6	19	11	0	28-42	70
(19/19) SDSU	A	24-56	.429	3-19	.158	12-15	.800	8-26	34	19	11	9	6	1	26-37	63
at (rv/rv) Utah State	2/20	25-51	.490	7-22	.318	11-15	.733	4-27	31	14	16	10	3		31-37	68
(19/19) SDSU	A	28-67	.418	8-27	.296	9-11	.818	17-35	52	13	13	5	3	9	42-31	73
at Fresno State	2/24	14-57	.246	5-27	.185	8-12	.667	11-23	34	11	3	7	4	4	16-25	41
at (20/19) SDSU	H	25-58	.431	5-20	.250	17-22	.773	13-27	40	6	18	10	5	4	29-43	72
San Jose State	2/27	27-61	.443	9-29	.310	1-2	.500	8-23	31	20	10	10	3	5	22-42	64
(21/19) SDSU	A	18-64	.281	11-33	.333	11-15	.733	20-16	36	20	14	8	10	4	28-30	58
at UNLV	3/5	20-50	.400	8-18	.444	14-21	.667	14-28	42	12	11	14	7	10	33-29	62
at (21/19) SDSU	H	30-67	.448	6-25	.240	11-17	.647	12-28	40	18	16	11	5	4	31-41-5	77
(rv/rv) Boise State	3/9	28-64	.438	11-27	.407	12-19	.632	13-24	37	20	13	11	5	2	33-39-7	79
(rv/rv) [5] SDSU	A	26-71	.366	6-23	.261	16-26	.615	25-25	50	20	12	13	9	4	22-43-9	74
at [4] UNLV	3/14	21-52	.404	7-19	.368	22-29	.759	9-22	31	23	9	13	4	7	27-38-6	71
(rv/rv) [5] SDSU	N	29-62	.468	8-23	.348	20-30	.667	14-29	43	23	14	5	6	6	36-50	86
vs. (18/18) [1] Utah State	3/15	22-55	.400	5-20	.250	21-32	.656	10-25	35	22	10	8	3	4	39-31	70

# INDIVIDUAL GAME-BY-GAME (POINTS/REBOUNDS/ASSISTS)

Opponent	0 Magoon Gwath	2 Cade Alger	3 Micah Parrish	4 Jay Pal	5 Lamont Butler	8 Cam Lawin	10 BJ Davis	11 Demarshay Johnson Jr.	12 Darrion Trammell	13 Jaedon LeDee	14 Reese Waters	21 Miles Byrd	24 Ryan Schwarz	25 Elijah Saunders	32 Desai Lopez	40 Miles Heide	42 Ryan Radd
CAL STATE FULLERTON	INJ	INJ	17/6/3	3/1/1	8/4/7	0/0/1	0/0/0	0/2/0	INJ	27/10/1	15/3/3	1/3/2	0/0/0	9/5/1	DNP	3/5/0	DNP
at Brigham Young	DNT	DNT	5/6/1	2/2/1	9/0/3	DNP	0/0/0	INJ	7/1/0	21/7/1	15/4/2	INJ	DNP	6/4/2	DNT	0/1/0	DNT
LONG BEACH STATE	INJ	INJ	13/5/2	2/2/3	14/2/4	DNP	0/0/0	INJ	4/2/6	27/11/2	15/2/1	INJ	INJ	11/6/0	DNP	2/2/2	DNP
#vs. Saint Mary's	DNT	0/0/0	11/5/4	2/2/0	8/3/3	0/0/0	0/0/0	INJ	4/2/4	25/8/2	19/4/2	2/2/4	DNT	4/5/0	DNT	4/4/0	DNT
#vs. Washington	DNT	DNP	15/1/3	5/1/1	7/3/4	DNP	DNP	INJ	3/3/4	34/17/3	13/0/2	5/2/1	DNT	16/8/1	DNT	2/2/0	DNT
^vs. California	INJ	DNP	8/3/1	2/3/0	1/4/1	DNP	DNP	DNP	9/3/1	19/7/2	24/7/0	4/3/0	INJ	7/5/2	DNT	2/0/0	DNT
POINT LOMA NAZARENE	INJ	0/0/0	5/5/4	6/3/1	10/3/3	0/0/0	2/0/0	0/1/0	8/3/5	15/13/0	14/4/2	3/1/0	INJ	4/4/2	0/0/0	4/1/0	DNP
at UC San Diego	INJ	DNP	15/10/1	0/2/0	10/2/5	DNP	DNP	DNP	4/3/5	13/10/2	4/4/0	INJ	DNP	13/5/1	DNP	4/1/1	DNP
at Grand Canyon	INJ	DNT	10/3/1	2/2/1	6/1/6	DNP	DNP	0/2/0	11/1/1	24/10/0	11/4/1	2/3/0	DNP	5/2/0	DNT	2/1/0	DNT
UC IRVINE	INJ	INJ	14/5/3	15/4/2	2/1/2	DNP	DNP	2/0/1	10/2/1	INJ	11/12/1	2/0/0	DNP	7/4/2	DNP	0/3/0	DNP
SAINT KATHERINE	INJ	2/2/1	7/2/1	10/3/0	6/1/3	6/0/0	5/2/1	2/8/0	10/0/0	17/6/0	15/1/2	3/6/1	0/1/0	4/3/3	0/1/0	4/9/0	DNP
STANFORD	INJ	DNP	10/5/3	6/2/0	18/0/4	DNP	DNP	0/0/0	6/1/2	16/4/2	8/3/3	8/2/0	DNP	2/5/0	DNP	0/7/0	DNP
at Gonzaga	INJ	DNP	2/1/1	4/4/0	4/2/1	DNP	DNP	DNP	17/1/1	20/7/3	22/5/2	9/4/0	DNP	4/5/1	DNT	2/2/0	DNT
*FRESNO STATE	INJ	0/0/0	11/7/2	6/6/2	11/1/4	0/1/0	1/2/0	0/0/0	9/4/0	21/1/2	0/2/0	3/2/2	0/0/0	7/4/1	DNP	5/4/0	DNP
*UNLV	DND	DNP	14/2/0	7/6/0	5/0/3	DND	DNP	0/0/0	10/2/1	20/11/0	4/3/2	7/4/0	DNP	5/2/2	DNP	0/2/0	DNP
*at San Jose State	DND	DNP	13/1/3	10/9/0	16/2/1	DNT	DNP	DNP	0/0/2	31/10/2	7/1/1	0/3/0	DNP	2/5/1	DND	2/1/0	DNT
*at New Mexico	DND	DNP	6/5/1	4/4/0	7/0/5	DNT	DNP	DNP	12/2/3	15/6/4	6/9/0	13/3/0	DNT	5/4/2	DNT	2/2/0	DNT
*NEVADA	DND	DNP	8/3/2	8/10/0	10/4/3	DNP	DNP	DNP	DND	22/12/0	14/7/1	7/3/0	DNP	2/2/0	DNP	0/0/0	DNP
*at Boise State	DND	DNP	7/5/0	6/3/0	9/4/2	DNT	DNP	0/0/0	9/6/2	13/8/1	10/3/1	4/1/0	DNP	3/4/0	DNT	5/0/0	DNT
*WYOMING	DND	DNP	9/3/2	0/1/1	23/5/4	DNP	DNP	2/0/0	12/3/1	17/7/1	6/0/0	3/1/2	DNP	9/5/2	DNP	0/1/0	DND
*at Colorado State	DND	DNT	9/3/0	2/0/1	16/5/4	DNP	DNP	DNP	3/3/4	13/7/2	17/4/0	9/2/2	DNP	2/3/1	DNT	0/1/0	DNT
*UTAH STATE	DND	DNP	14/2/0	16/7/0	7/2/4	DNP	DNP	DNP	12/2/3	16/9/2	7/2/1	0/4/0	DNP	8/1/0	DNP	1/4/0	DND
*at Air Force	DND	DNP	14/1/2	1/5/2	11/3/1	DNT	0/0/0	0/0/0	6/2/4	17/9/2	15/4/2	3/1/0	0/1/0	7/2/1	DNT	6/0/0	DNT
*at Nevada	DNT	DNP	9/10/4	3/2/0	5/0/0	DNT	DNP	DNP	11/2/4	20/7/1	7/3/1	0/2/0	DNT	6/3/0	DNT	5/2/0	DNT
*COLORADO STATE	DND	0/1/0	5/5/3	3/7/2	11/10/1	0/0/0	0/1/0	0/0/0	11/3/5	27/6/0	4/6/2	5/1/0	DNP	5/2/1	0/0/0	0/1/0	DND
*NEW MEXICO	DND	DNP	7/3/4	6/7/2	13/2/1	DNP	DNP	DNP	7/4/4	23/3/2	8/1/1	3/2/6	DNP	12/3/0	DNP	2/3/0	DND
*at Utah State	DND	DNP	2/3/2	4/6/1	0/2/0	DNP	DNP	DNP	6/0/3	23/6/0	11/3/3	10/3/2	DNP	5/5/0	DNT	2/3/0	DNT
*at Fresno State	DNT	0/0/0	10/7/1	14/5/0	2/5/3	0/0/0	0/0/0	0/1/0	7/2/6	22/11/2	12/3/0	3/3/0	0/1/0	3/3/1	DNT	0/5/0	DNT
*SAN JOSE STATE	DND	DNP	9/0/1	3/3/1	7/3/3	DNP	DNP	DNP	0/4/8	27/11/0	5/6/3	6/4/2	DNP	10/2/0	DNP	5/1/0	DND
<u>*at UNLV</u>	DND	DNP	11/5/2	0/7/0	10/2/4	DNP	DNP	DNP	5/2/7	12/7/0	3/1/0	3/2/1	DNP	14/6/0	DNT	0/0/0	DNT
*BOISE STATE	DND	DNP	12/1/2	4/6/2	13/6/2	DNP	DNP	DNP	11/3/5	21/6/1	3/6/2	2/5/2	DNP	9/2/0	DNP	2/3/0	DND
+at [4] UNLV (MWC-QF)	DND	DNP	2/5/1	10/9/1	12/3/3	DNP	DNP	DNP	11/3/5	34/16/1	2/0/0	3/0/1	DNP	0/2/0	DNP	0/3/0	DND
+vs. [1] Utah State (MWC-SF)	DND	DNP	15/7/2	6/6/2	16/5/3	DNP	DNP	0/0/0	10/0/5	22/8/2	11/5/0	0/2/0	DNP	3/2/0	DNP	3/3/0	DND
+vs. [6] New Mexico (MWC-CH)																	

Red indicates players started. DNP — Did Not Play-Coach's Decision. DND - Did Not Dress. DNT - Did Not Travel. INJ — Did Not Play-Injured. SUSP - Suspension. Caps denotes home game. # - Continental Tires Main Event (T-Mobile Arena; Las Vegas, Nev.). ^ - SoCal Showcase (The Pavillion; San Juan Capistrano, Calif.). \* - Mountain West Game. + - Mountain West Game. + - Mountain West Men's Basketball Championship (Thomas & Mack Center; Las Vegas, Nevada).

# **STARTING LINEUPS**

F	F	G	G	G	W-L	Record As SDSU Starter	Season	Career*
LeDee	Saunders	Waters	Parrish	Butler	13-5	Lamont Butler	24-9	75-23
LeDee	Pal	Trammell	Parrish	Butler	5-3	Miles Heide	1-0	1-0
LeDee	Parrish	Waters	Trammell	Butler	2-1	Jaedon LeDee	23-9	24-9
LeDee	Saunders	Trammell	Parrish	Butler	2-0	Jay Pal	6-3	6-3
Heide	Saunders	Waters	Parrish	Butler	1-0	Micah Parrish	23-9	24-9
LeDee	Pal	Waters	Trammell	Butler	1-0	Elijah Saunders	16-5	16-5
						Darrion Trammell	8-4	40-12
						Reese Waters	17-6	17-6

<sup>\* -</sup> Aztec career

#### 2023-24 STATISTICS

# **INDIVIDUAL SUPERLATIVES**

Category	San Diego State	Opponent
Points Scored	34 - 2x; last: Jaedon LeDee at UNLV (3-14-24)	29, Dedan Thomas Jr., UNLV (3-14-24)
Field Goals	11, Jaedon LeDee at UNLV (3-14-24)	10, Dedan Thomas Jr., UNLV (3-14-24)
Field Goals Attempted	21, Jaedon LeDee at UNLV (3-14-24)	21, Dedan Thomas Jr., UNLV (3-14-24)
Highest FG Percentage (min. 5 made)	1.000 (5-of-5), Jay Pal vs. *Utah State (2-3-24)	.833 (5-of-6), Beau Becker, *Air Force (2-6-24)
Highest FG Percentage (min. 10 made)	.714 (10-14) - 2x; last: Jaedon LeDee vs. *Colorado State (2-13-24)	.476 (10-21), Dedan Thomas Jr., UNLV (3-14-24)
3-Point Field Goals Made	5 - 2x; last: Reese Waters at *Air Force (2-6-24)	5 -5x; last: Myron Amey Jr., *San Jose State (2-27-24)
3-Point Field Goals Attempted	8 - 4x; last: Micah Parrish vs. *Boise State (3-8-24)	11 - 2x; last: Keylan Boone, *UNLV (3-5-24)
3-Point Field Goal Percentage (min. 4 made)	.833 (5-of-6), Micah Parrish vs. Cal State Fullerton (11-6-23)	1.000 (4-of-4), Beau Becker, *Air Force (2-6-24)
3-Point Field Goal Percentage (min. 5 made)	.833 (5-of-6), Micah Parrish vs. Cal State Fullerton (11-6-23)	.714 (5-of-7), Luke Smith, Point Loma Nazarene (11-27-23)
Free Throws	14 - 2x; last: Jaedon LeDee at *San Jose State (1-9-24)	9, Ray Harrison, Grand Canyon (12-5-23)
Free Throws Attempted	19, Jaedon LeDee at San Jose State (1-9-24)	12, Kenan Blackshear, *Nevada (2-9-24)
Free Throw Percentage (min. 7 made)	1.000 (10-of-10) - 2x; last: Reese Waters vs. California (11-25-23)	1.000 (7-of-7) - 3x; last: lan Martinez, *Utah State (3-15-24)
Free Throw Percentage (min. 10 made)	1.000 (10-of-10) - 2x; last: Reese Waters vs. California (11-25-23)	
Offensive Rebounds	9, Jaedon LeDee vs. Washington (11-19-23)	9, JT Toppin, *New Mexico (1-13-24)
Defensive Rebounds	12, Reese Waters vs. UC Irvine (12-9-23)	10, Fardaws Aimaq, California (11-25-23)
Total Rebounds	17, Jaedon LeDee vs. Washington (11-19-23)	18, Fardaws Aimaq, California (11-25-23)
Assists	8, Darrion Trammell vs. *San Jose State (2-27-24)	13, Paul Mulcahy, Washington (11-19-23)
Blocked Shots	4 - 2x; last: Miles Byrd vs. *New Mexico (2-16-24)	5 - 2x; last: JT Toppin, Nelly Joseph, *New Mexico (1-13-24)
Steals	5 - 2x; last: Darrion Trammell at UNLV (3-14-24)	4 - 5x; last: Jalen House, *New Mexico (2-16-24)
Minutes Played	42:22, Jaedon LeDee vs. California (11-25-23)	45:00, Keylan Boone, UNLV (3-14-24)

# **TEAM SUPERLATIVES**

SDSU High	SDSU Low	Category	Opponent High	Opponent Low
100, vs. Washington (11-19-23)	58, at *UNLV (3-5-24)	Points Scored	97, Washington (11-19-23)	41, *Fresno State (1-24-24)
33, vs. Saint Katherine (12-19-23)	18 - 2x; last: at *UNLV (3-5-24)	Field Goals	36, Washington (11-19-23)	14, *Fresno State (1-24-24)
72, vs. Saint Katherine (12-19-23)	47, vs. UC Irvine (12-9-23)	Field Goals Attempted	72, California (11-25-23)	46, *Air Force (2-6-24)
.569, vs. *New Mexico (2-16-24)	.281, at *UNLV (3-5-24)	FG Percentage	.538, *Colorado State (1-30-24)	.246, *Fresno State (1-24-24)
11 - 2x; last: at *UNLV (3-5-24)	3 - 2x; last: at *Utah State (2-20-24)	3-Point Field Goals Made	11, *Boise State (3-8-24)	3 - 2x; last: *Nevada (2-9-24)
33, at *UNLV (3-5-24)	14, vs. Saint Mary's (11-17-23) 3	-Point Field Goals Attempted	38, California (11-25-23)	13, *Nevada (2-9-24)
.500, at *Air Force (2-6-24)	.158 - 2x; last: at *Utah State (2-20-24) 3	3-Point Field Goal Percentage	.500, *Air Force (2-6-24)	.150, Stanford (12-21-23)
31 - 2x; last: vs. California (11-25-23)	3, at UC San Diego (12-1-23)	Free Throws Made	23- 2x; last: *San Jose State (1-9-24)	1, *San Jose State (2-27-24)
41, vs. Washington (11-19-23)	4, at UC San Diego (12-1-23)	Free Throws Attempted	32, 2x; last: Utah State (3-15-24)	2, *San Jose State (2-27-24)
1.000, at *Colorado State (1-30-24)	.550, at *New Mexico (1-13-24)	Free Throw Percentage	1.000, Saint Katherine (12-19-23)	.333, *Fresno State (1-3-24)
25, at UNLV (3-14-24)	5, vs. UC Irvine (12-9-23)	Offensive Rebounds	21, California (11-25-23)	3, Long Beach State (11-14-23)
35, at *Fresno State (2-24-24)	16, at *UNLV (3-5-24)	Defensive Rebounds	33, *New Mexico (1-13-24)	17 - 3x; last: *Air Force (2-6-24)
52, at *Fresno State (2-24-24)	29 - 2x; last: at *Air Force (2-6-24)	Total Rebounds	52, California (11-25-23)	24 - 2x,; last: *Colorado State (2-13-24)
27, at *Nevada (2-9-24)	6, vs. *San Jose State (2-27-24)	Fouls	27, Washington (11-19-23)	10, UC San Diego (12-1-23)
1 - 8x; last vs. Utah State (3-15-24)	0 - 24x; last: at *UNLV (3-5-24)	Fouled Out	2 - 4x; last: vs. *Colorado State (2-13-24)	0 - 17x; last: *ÜNLV (3-5-24)
20 - 2x; last: vs. *New Mexico (2-16-24)	6 - 2x; last: at *Boise State (1-20-24)	Assists	27, Washington (11-19-23)	3, *Fresno State (1-24-24)
20, vs. *New Mexico (2-16-24)	2, vs. *Wyoming (1-23-24)	Turnovers	19, *New Mexico (2-16-24)	4, UC San Diego (12-1-23)
9, at *Fresno State (2-24-24)	1 - 4x; last: at *Utah State (2-20-24)	Blocked Shots	14, *New Mexico (1-13-24)	0 - 2x; last: *New Mexico (2-16-24)
12 - 2x; last: *New Mexico (2-16-24)	2, at UC San Diego (12-1-23)	Steals	12, Long Beach State (11-14-23)	3 - 6x; last: *San Jose State (2-27-24)
52 (1st), vs. Saint Katherine (12-19-23)	22 (1st), at UNLV (3-14-24)	Points/Half	48 (2nd), *New Mexico (1-13-24)	11 (2nd), *Colorado State (2-13-24)
.700 (1st), at *Air Force (2-6-24)	.222 (2nd), vs. California (11-25-23)	FG Percentage/Half	.600 (2nd), Grand Canyon (12-5-23)	.120 (2nd), *Colorado State (2-13-24)
5 - 2x; last: vs. Utah State (3-15-24)	2 - 5x; last: vs. *San Jose State (2-27-24)	Double-Figure Scorers	6, *Boise State (3-8-24)	1, *Fresno State (1-3-24)
+25, vs. Saint Katherine (12-19-23)	-14, vs. California (11-25-23)	Rebound Margin	+14, California (11-25-23)	-25, Saint Katherine (12-19-23)
+30, vs. Saint Katherine (12-19-23)	-14, vs. *Colorado State (2-13-24)	Halftime Scoring Margin	+14, *Colorado State (2-13-24)	-30, Saint Katherine (12-19-23)

# **BIGGEST LEADS/TIME IN LEAD/SPECIALTY STATISTICS**

Nov. 6         CAL STATE FULLERTON         W         83-57         27         0         1         0         ! 39:18         0:00         0:42         36         30         22         16         7         12         7         17           Nov. 10         at Brigham Young         L         65-74         7         11         6         9         16:49         20:07         3:04         22         26         10         11         8         6         9         42           Nov. 14         LONG BEACH STATE         W         88-76         16         0         1         0         ! 38:19         0:00         1:41         38         34         19         20         13         5         8         27           Nov. 17         #vs. Saint Mary's         W         79-54         28         6         6         8         22:38         14:01         3:21         44         30         11         11         12         11         12         11         12         11         12         11         12         11         12         11         12         11         12         11         12         11         12         11         13         22:4				SDSU Big	Opp Big			SDSU in	Opp in			int	Off	TOs	2nd	Ch.	Be	nch
Nov. 10         at Brigham Young         L         65-74         7         11         6         9         16:49         20:07         3:04         22         26         10         11         8         6         9         42           Nov. 14         LONG BEACH STATE         W         88-76         16         0         1         0         ! 38:19         0:00         1:41         38         34         19         20         13         5         8         27           Nov. 17         #vs. Saint Mary's         W         79-54         28         6         6         8         22:38         14:01         3:21         44         30         11         11         12         11         12         11           Nov. 19         #vs. Washington         ot-W         100-97         12         7         11         13         22:45         15:46         6:29         28         46         22         13         17         12         15         17           Nov. 25         ^vs. California         ot-W         76-67         12         5         7         5         35:34         2:58         6:28         14         26         15         8	Date Opponent	SDSU	Result	Lead	Lead	Ties	LC	Lead	Lead	Tied	SD	Орр	SD	Орр	SD	Орр	SD	Орр
Nov. 14         LONG BEACH STATE         W         88-76         16         0         1         0         ! 38:19         0:00         1:41         38         34         19         20         13         5         8         27           Nov. 17         #vs. Saint Mary's         W         79-54         28         6         6         8         22:38         14:01         3:21         44         30         11         11         12         11         12         11           Nov. 19         #vs. Washington         ot-W         100-97         12         7         11         13         22:45         15:46         6:29         28         46         22         13         17         12         15         17           Nov. 25         ^vs. California         ot-W         76-67         12         5         7         5         35:34         2:58         6:28         14         26         15         8         7         8         17         11           Nov. 27         POINT LOMA NAZARENE         W         71-51         26         4         0         1         !35:30         3:06         1:24         36         14         14         4	Nov. 6 CAL STATE FULLERTOR	N W	83-57	27	0	1	0	! 39:18	0:00	0:42	36	30	22	16	7	12	7	17
Nov. 17         #vs. Saint Mary's         W         79-54         28         6         6         8         22:38         14:01         3:21         44         30         11         11         12         11         12         11           Nov. 19         #vs. Washington         ot-W         100-97         12         7         11         13         22:45         15:46         6:29         28         46         22         13         17         12         15         17           Nov. 25         ^vs. California         ot-W         76-67         12         5         7         5         35:34         2:58         6:28         14         26         15         8         7         8         17         11           Nov. 27         POINT LOMA NAZARENE         W         71-51         26         4         0         1         !35:30         3:06         1:24         36         14         14         4         4         5         23         8	Nov. 10 at Brigham Young	L	65-74	7	11	6	9	16:49	20:07	3:04	22	26	10	11	8	6	9	42
Nov. 19         #vs. Washington         ot-W         100-97         12         7         11         13         22:45         15:46         6:29         28         46         22         13         17         12         15         17           Nov. 25         ^vs. California         ot-W         76-67         12         5         7         5         35:34         2:58         6:28         14         26         15         8         7         8         17         11           Nov. 27         POINT LOMA NAZARENE         W         71-51         26         4         0         1         ! 35:30         3:06         1:24         36         14         14         4         4         5         23         88	Nov. 14 LONG BEACH STATE	W	88-76	16	0	1	0	! 38:19	0:00	1:41	38	34	19	20	13	5	8	27
Nov. 25 ^vs. California       ot-W       76-67       12       5       7       5       35:34       2:58       6:28       14       26       15       8       7       8       17       11         Nov. 27       POINT LOMA NAZARENE       W       71-51       26       4       0       1       ! 35:30       3:06       1:24       36       14       14       4       4       5       23       8	,	W	79-54	28	6	6	8	22:38	14:01	3:21	44	30	11	11	12	11	12	11
Nov. 27 POINT LOMA NAZARENE W 71-51 26 4 0 1 ! 35:30 3:06 1:24 36 14 14 4 4 5 23 8		ot-W	100-97	12	7	11	13	22:45	15:46	6:29	28	46	22	13	17	12	15	17
	Nov. 25 ^vs. California	ot-W	76-67	12	5	7	5	35:34	2:58	6:28	14	26	15	8	7	8	17	11
Dec. 1 at UC San Diego W 63-62 2 14 6 3 0:28 35:38 3:54 32 18 10 13 13 0 8 10	Nov. 27 POINT LOMA NAZARF	ENE W	71-51	26	4	0	1	! 35:30	3:06	1:24	36	14	14	4	4	5	23	8
	Dec. 1 at UC San Diego	W	63-62	2	14	6	3	0:28	35:38	3:54	32	18	10	13	13	0	8	10
Dec. 5 at Grand Canyon L 73-79 3 13 7 10 4:17 32:58 2:45 20 26 11 5 9 16 17 3	Dec. 5 at Grand Canyon	L	73-79	3	13	7	10	4:17	32:58	2:45	20	26	11	5	9	16	17	3
Dec. 9 UC IRVINE W 63-62 16 6 4 5 24:05 13:10 2:45 18 30 10 13 9 20 29 26	Dec. 9 UC IRVINE	W	63-62	16	6	4	5	24:05	13:10	2:45	18	30	10	13	9	20	29	26
Dec. 19 SAINT KATHERINE W 91-57 37 7 1 1 34:15 4:34 1:11 46 12 33 2 19 2 42 4	Dec. 19 SAINT KATHERINE	W	91-57	37	7	1	1	34:15	4:34	1:11	46	12	33	2	19	2	42	4
Dec. 21 STANFORD W 74-60 15 5 9 10 22:52 11:16 5:52 32 28 15 6 10 4 20 10	Dec. 21 STANFORD	W	74-60	15	5	9	10	22:52	11:16	5:52	32	28	15	6	10	4	20	10
Dec. 29 at Gonzaga W 84-74 15 8 8 6 ! 24:11 12:49 3:00 40 36 21 19 10 11 32 11	Dec. 29 at Gonzaga	W	84-74	15	8	8	6	! 24:11	12:49	3:00	40	36	21	19	10	11	32	11
Jan. 3 *FRESNO STATE W 74-47 31 2 0 3 ! 38:33 0:39 0:48 38 30 18 12 9 9 24 15	Jan. 3 *FRESNO STATE	W	74-47	31	2	0	3	! 38:33	0:39	0:48	38	30	18	12	9	9	24	15
Jan. 6 *UNLV W 72-61 16 0 0 0 ! 39:11 0:00 0:49 28 28 13 19 10 11 18 12	Jan. 6 *UNLV	W	72-61	16	0	0	0	! 39:11	0:00	0:49	28	28	13	19	10	11	18	12
Jan. 9 *at San Jose State W 81-78 8 3 14 15 23:08 8:42 8:10 38 24 14 6 18 9 12 9	Jan. 9 *at San Jose State	W	81-78	8	3	14	15	23:08	8:42	8:10	38	24	14	6	18	9	12	9
Jan.13 *at New Mexico L 70-88 12 22 1 3 13:16 25:00 11:44 32 38 11 16 12 15 31 18	Jan.13 *at New Mexico	L	70-88	12	22	1	3	13:16	25:00	11:44	32	38	11	16	12	15	31	18
Jan. 17 *NEVADA W 71-58 16 2 2 1 ! 36:22 1:57 1:41 30 28 19 12 18 15 15 10	Jan. 17 *NEVADA	W	71-58	16	2	2	1	! 36:22	1:57	1:41	30	28	19	12	18	15	15	10
Jan. 20 *at Boise State L 66-67 3 10 4 10 3:01 34:47 2:12 24 22 12 11 8 8 24 10	Jan. 20 *at Boise State	L	66-67	3	10	4	10	3:01	34:47	2:12	24	22	12	11	8	8	24	10
Jan. 23 *WYOMING W 81-65 18 5 7 14 25:47 8:31 5:42 34 22 19 0 3 9 17 2	Jan. 23 *WYOMING	W	81-65	18	5	7	14	25:47	8:31	5:42	34	22	19	0	3	9	17	2
Jan. 30 *at Colorado State L 71-79 1 14 0 2 0:16 39:00 0:44 22 30 13 14 13 10 14 8	Jan. 30 *at Colorado State	L	71-79	1	14	0	2	0:16	39:00	0:44	22	30	13	14	13	10	14	8
Feb. 3 *UTAH STATE W 81-67 15 7 4 4 ! 26:10 11:02 2:38 22 32 15 11 13 8 23 6	Feb. 3 *UTAH STATE	W	81-67	15	7	4	4	! 26:10	11:02	2:38	22	32	15	11	13	8	23	6
Feb. 6 *at Air Force W 77-64 25 3 3 1 ! 34:33 2:48 2:39 26 22 18 6 8 8 17 15	Feb. 6 *at Air Force	W	77-64	25	3	3	1	! 34:33	2:48	2:39	26	22	18	6	8	8	17	15
Feb. 9 *at Nevada ot-L 66-70 4 7 8 2 4:50 35:14 4:56 22 30 11 12 6 15 14 10	Feb. 9 *at Nevada	ot-L	66-70	4	7	8	2	4:50	35:14	4:56	22	30	11	12	6	15	14	10
Feb. 13 *COLORADO STATE W 71-55 16 14 2 4 9:43 29:39 0:38 34 20 14 6 11 6 13 4	Feb. 13 *COLORADO STATE	W	71-55	16	14	2	4	9:43	29:39	0:38	34	20	14	6	11	6	13	4
Feb. 16 *NEW MEXICO W 81-70 13 3 1 1 ! 33:09 5:28 1:23 34 32 25 26 12 10 25 15	Feb. 16 *NEW MEXICO	W	81-70	13	3	1	1	! 33:09	5:28	1:23	34	32	25	26	12	10	25	15
Feb. 20 *at Utah State L 63-68 3 10 5 6 2:34 32:34 4:52 26 36 20 7 10 9 28 6	Feb. 20 *at Utah State	L	63-68	3	10	5	6	2:34	32:34	4:52	26	36	20	7	10	9	28	6
Feb. 24 *at Fresno State W 73-41 32 0 0 0 ! 38:43 0:00 1:17 28 12 8 3 14 8 18 2	Feb. 24 *at Fresno State	W	73-41	32	0	0	0	! 38:43	0:00	1:17	28	12	8	3	14	8	18	2
Feb. 27 *SAN JOSE STATE W 72-64 17 5 3 5 25:56 10:32 3:32 40 30 19 18 11 8 23 13	Feb. 27 *SAN JOSE STATE	W	72-64	17	5	3	5	25:56	10:32	3:32	40	30	19	18	11	8	23	13
March 5 *at UNLY L 58-62 0 17 1 0 0:00 36:59 3:01 12 22 16 8 16 11 20 9	March 5 *at UNLV	L	58-62	0	17	1	0	0:00	36:59	3:01	12	22	16	8	16	11	20	9
March 8 *BOISE STATE of-L 77-79 7 10 5 12 17:51 22:08 5:01 44 34 13 12 15 16 16 19	March 8 *BOISE STATE	ot-L	77-79	7	10	5	12	17:51	22:08	5:01	44	34	13	12	15	16	16	19
March 14 at [4] +UNLV (QF) of-W 74-71 10 10 6 5 18:26 23:08 3:26 32 20 16 13 20 8 5 17	March 14 at [4] +UNLV (QF)	ot-W	74-71	10	10	6	5	18:26	23:08	3:26	32	20	16	13	20	8	5	17
March 15 vs. [1] + Utah State (SF) W 86-70 16 17 7 7 19:01 17:42 3:17 26 26 13 2 20 15 17 10	March 15 vs. [1] +Utah State (	(SF) W	86-70	16	17	7	7	19:01	17:42	3:17	26	26	13	2	20	15	17	10

Caps denotes home game. ! - Game in which San Diego State never trailed in the second half. D - Game what was played during the day (tip prior to 5 p.m. local time). # - Continental Tire Main Event (T-Mobile Arena; Las Vegas, Nev.). ^ - SoCal Showcase (The Pavillion; San Juan Capistrano, Calif.). \* — Mountain West Game. + - Mountain West Men's Basketball Championship (Thomas & Mack Center; Las Vegas, Nevada).

# LARGEST LEADS/DEFICITS

LEADS AND DEFICITS	SEASON	MOUNTAIN WEST GAME
SDSU Biggest Halftime Lead	30, vs. Saint Katherine (12-19-23)	26, at Fresno State (1-24-24)
SDSU Biggest Halftime Lead Lost	9, vs. UC Irvine (12-9-23)	14, vs. Nevada (1-17-24)
SDSU Biggest Halftime Lead Lost in a Loss		
SDSU Biggest Halftime Deficit	14, vs. Colorado State (2-13-24)	14, vs. Colorado State (2-13-24)
SDSU Biggest Halftime Deficit Overcome	14, vs. Colorado State (2-13-24)	14, vs. Colorado State (2-13-24)
SDSU Biggest Halftime Deficit Overcome for Victory	14, vs. Colorado State (2-13-24)	14, vs. Colorado State (2-13-24)
SDSU Biggest Lead	37, vs. Saint Katherine (12-19-23)	32, at Fresno State (1-24-24)
SDSU Biggest Lead Lost	16, vs. UC Irvine (12-9-23)	14, vs. Nevada (1-17-24)
SDSU Biggest Lead Lost in a Loss	12, at New Mexico (1-13-24)	12, at New Mexico (1-13-24)
SDSU Biggest Deficit	17, vs. Utah State (3-15-24)	22, at New Mexico (1-13-24)
SDSU Biggest Deficit Overcome	17, vs. Utah State (3-15-24)	14, vs. Colorado State (2-13-24), at Colorado State (1-30-24)
SDSU Biggest Deficit Overcome in a Victory	17, vs. Utah State (3-15-24)	14, vs. Colorado State (2-13-24)

# 2023-24 STATISTICS

# LARGEST SAN DIEGO STATE RUNS (runs of at least 10-0)

Date	Opponent	Run	нт	ime Elapsed	SDSU First Scored	Opponent Scored	SDSU FGM-A	SDSU 3FG-A	SDSU FTM-A	Opp. FGM-A	Opp. 3FG-A	Opp. FTM-A	San Diego State Points By:
Nov. 6	CAL STATE FULLERTON	14-0	lst	4:42	19:18	14:36	5-8	2-4	2-3	0-9	0-5	0-0	LeDee 6, Saunders, 5, Waters 3
Nov 14	LONG BEACH STATE	10-0	lst	1:56	12:14	10:18	4-4	2-2	0-1	0-2	0-0	0-0	Butler 5, Parrish 3, Pal 2
Nov. 17	#vs. Saint Mary's	11-0	2nd	3:28	16:38	13:10	4-5	1-1	2-2	0-4	0-3	0-1	LeDee 8, Waters 3
	,	14-0	2nd	3:47	6:49	3:02	5-5	1-1	0-0	0-7	0-4	0-0	LeDee 5, Trammell 3, Butler 2,
													Saunders 2, Waters 2
Nov. 27	POINT LOMA NAZARENE	14-0	1st	3:59	17:35	13:36	6-7	4-4	0-0	0-6	0-5	0-0	Waters 8, LeDee 5, Butler 3
		10-0	2nd	6:22	11:29	5:07	4-11	4-7	0-0	0-10	0-5	0-0	Trammell 5, Waters 3, Butler 2
Dec. 1	at UC San Diego	13-0	2nd	5:13	6:57	1:46	5-7	2-3	1-1	0-8	0-4	0-0	Butler 8, Parrish 3, LeDee 2
Dec. 9	UC IRVINE	11-0	1st/2nd	4:26	1:27/1st	17:01/2nd	3-6	1-2	2-2	0-8	0-5	0-0	Saunders 7, Johnson Jr. 2, Trammell 2
Dec. 19	SAINT KATHERINE	20-0	1st	6:54	11:22	4:28	9-18	2-6	0-0	0-9	0-6	0-0	Waters 8, Heide 4, Pal 4, LeDee 2,
													Saunders 2
		12-0	1st/2nd	5:01	3:10/1st	18:09/2nd	3-6	0-1	6-7	0-5	0-1	0-0	Waters 4, Butler 2, Pal 2, Saunders 2,
													Trammell 2
Dec. 21	STANFORD	11-0	2nd	4:16	18:37	14:21	5-8	0-2	1-2	0-5	0-3	0-0	LeDee 5, Waters 4, Butler 2
Dec. 29	at Gonzaga	10-0	1st	2:17	13:22	11:05	3-4	2-2	2-2	0-2	0-1	0-0	Trammell 6, LeDee 2, Parrish 2
		11-0	1st/2nd	2:55	1:25/1st	18:30/2nd	5-7	1-3	0-0	0-4	0-2	0-0	Butler 4, Trammell 3, Saunders 2,
													Waters 2
Jan. 3	*FRESNO STATE	12-0	2nd	3:50	18:08	14:18	5-5	1-1	1-1	0-6	0-2	0-0	Butler 7, LeDee 5
Jan. 6	*UNLV	10-0	1st	4:01	16:36	12:35	3-5	1-2	3-3	0-7	0-4	0-0	LeDee 4, Butler 3, Byrd 3
Jan. 17	*NEVADA	10-0	1st	5:17	19:06	13:49	4-7	1-1	1-2	0-6	0-6	0-0	Parrish 6, Butler 2, LeDee 2
Jan. 30	*at Colorado State	10-0	1st	1:31	9:29	7:58	4-4	2-2	0-0	0-2	0-1	0-0	Waters 5, Trammell 3, Byrd 2
Feb. 6	*at Air Force	10-0	1st	2:22	14:54	12:32	3-4	1-1	3-3	0-1	0-0	0-0	Parrish 3, Trammell 3, Heide 2,
													Saunders 2
		13-0	1st	4:58	10:07	5:09	5-6	1-2	2-3	0-6	0-1	0-0	LeDee 6, Butler 4, Waters 3
Feb. 13	*COLORADO STATE	14-0	2nd	5:30	9:03	4:33	4-6	1-3	5-6	0-4	0-2	0-0	Parrish 5, LeDee 4, Trammell 3, Butler 2
Feb. 24	*at Fresno State	12-0	1st	3:31	18:43	15:12	5-8	2-2	0-0	0-5	0-5	0-0	LeDee 5, Parrish 5, Pal 2
		12-0	1st	5:05	14:24	9:19	4-5	2-3	2-2	0-6	0-3	0-1	LeDee 6, Byrd 3, Saunders 3
March 5	*at UNLV	10-0	1st	1:26	5:57	4:31	3-3	2-2	2-2	0-0	0-0	0-0	Butler 5, Saunders 3, LeDee 2
March 8	*BOISE STATE	11-0	2nd	3:07	16:52	13:45	4-4	0-0	1-1	0-3	0-1	0-0	LeDee 6, Trammell 3, Parrish 2
March 14	at +UNLV	12-0	2nd	2:57	17:15	13:18	5-7	2-3	0-0	0-4	0-0	0-0	Trammell 6, LeDee 4, Pal 2

Caps denotes home game. D - Game what was played during the day. # - Continental Tires Main Event (T-Mobile Arena; Las Vegas, Nev.). ^ - SoCal Showcase (The Pavillion; San Juan Capistrano, Calif.). \* — Mountain West Game. + - Mountain West Men's Basketball Championship (Thomas & Mack Center; Las Vegas, Nevada).

# **MISCELLANEOUS STATISTICS**

	SDSU Team	Leader		Games With					Double-Doubles-	
SEASON	Points	Rebounds	Assists	10+ Pts	20+Pts	30+Pts	10+Rebs	10+Ast	Point/Reb.	Point/Ast.
ALGER, Cade										
BUTLER, Lamont	2	2	15	17	1		1		1	
BYRD, Miles			2	2						
DAVIS, BJ										
GWATH, Magoon										
HEIDE, Miles		2								
JOHNSON JR., Demarshay										
LAWIN, Cam										
LEDEE, Jaedon	24	25	2	32	20	3	12		12	
PAL, Jay	2	4		6			1			
PARRISH, Micah	1	3	4	16			2		1	
RAAD, Ryan										
SAUNDERS, Elijah	1		2	6						
SCHWARZ, Ryan										
TRAMMELL, Darrion			16	13						
WATERS, Reese	4	4	1	18	2	·	1	·	1	

440000	SDSU/Team	ı Leader		Games With -					Double-Doubles-	
CAREER	Points	Rebounds	Assists	10+ Pts	20+Pts	30+Pts	10+Rebs	10+Ast	Point/Reb.	Point/Ast.
ALGER, Cade										
BUTLER, Lamont	8	2	40	42	2		1		1	
BYRD, Miles			2	2						
DAVIS, BJ										
GWATH, Magoon										
HEIDE, Miles		2								
JOHNSON JR., Demarshay										
LAWIN, Cam										
LEDEE, Jaedon	30	44	3	51	23	3	16		14	
PAL, Jay	11	26	3	33	3		9		7	
PARRISH, Micah	7	17	8	59	3		7		5	
RAAD, Ryan										
SAUNDERS, Elijah	1	1	2	6						
SCHWARZ, Ryan										
TRAMMELL, Darrion	32	6	83	80	26	5		1		1
WATERS, Reese	8	4	2	34	3		1		1	

# **SEASON BESTS**

DUNKS	Season	Gm. High
Jay Pal	1/	3
Jaedon LeDee	10	2 2 2 2 2 2
Elijah Saunders	9	2
Lamont Butler		2
Miles Heide		7
Miles Byrd		2
Micah Parrish		1
Reese Waters	<u>Z</u>	
Demarshay Johnson Jr.		
TOTAL	62	4
TOD CCODING DEDECORMANCES		
TOP SCORING PERFORMANCES		24
Jaedon LeDee at UNLV (3-14-24) Jaedon LeDee vs. Washington (11-19-23)	•••••	34
Jaedon LeDee at *San Jose State (1-9-24)	•••••	34
Jaedon LeDee at San Jose State (1-9-24) Jaedon LeDee vs. *San Jose State (2-27-24)		
Jacquil Lebee vs. Sall Jose State (2-27-24)	•••••	
Jaedon LeDee vs. *Colorado State (2-13-24) Jaedon LeDee vs. Long Beach State (11-14-23) Jaedon LeDee vs. Cal State Fullerton (11-6-23)	•••••	
Jaedon Levee vs. Long Beach State (11-14-23)	•••••	
Jaedon Lebee vs. Cai State Fullerion (11-0-25)	•••••	
Jaedon LeDee vs. Saint Mary's (11-17-23) Jaedon LeDee at Grand Canyon (12-5-23)	•••••	Z
Jaedon Levee at Grand Canyon (12-5-23)	•••••	24
Reeese Waters vs. California (11-25-23)	•••••	24
Jaedon LeDee at *Utah State (2-20-240 Jaedon LeDee vs. *New Mexico (2-16-24)	•••••	
Jaedon Lepee vs. New Mexico (2-10-24)	•••••	23
Lamont Burtler vs. *Wyoming (1-23-24) Jaedon LeDee vs. Utah STate (3-15-24)	•••••	
Jaeaon Levee vs. utan State (3-13-24)	•••••	
Jaedon LeDee at *Fresno State (2-24-24)		22
Jaedon LeDee vs. *Nevada (1-17-23)		22
Reese Waters at Gonzaga (12-29-23)		22
Jaedon LeDee vs.*Boise State (3-8-24)		21
Jaedon LeDee vs. *Fresno State (1-3-24)		21
Jaedon LeDee at Brigham Young (11-10-23)		21
Jaedon LeDee at *Nevada (2-9-24)		20
Jaedon LeDee vs. *UNLV (1-6-24)		20
Jaedon LeDee at Gonzaga (12-29-23)		20

Jaedon LeDee vs. Washington (11-19-23)1
Jaedon LeDee at UNLY (3-14-23)
Jaedon LeDee vs. Point Loma Nazarene (11-27-23)
Jaedon LeDee vs. *Nevada (1-17-24)
Reese Wateres vs. UC Irvine (12-9-23)1
Jaedon LeDee vs. *San Jose State (2-27-24)
Jaedon LeDee vs. *UNLV (1-6-24)
Jaedon LeDee vs. Long Beach State (11-14-23)1
LaeDon LeDee at *Fresno State (2-24-24)
Lamont Butler vs. *Colorado State (2-13-24)
Micah Parrish at *Nevada (2-9-24)
Jav Pal vs. *Nevada (1-17-24)
Jaedon LeDee at *San Jose State (1-9-24)
Jaedon LeDee at Grand Canyon (12-5-23)
Jaedon LeDee at UC San Diego (12-1-23)1
Micah Parrish at UC San Diego (12-1-23)
Micah Parrish at UC San Diego (12-1-23)
TOP ASSISTS PERFORMANCES
Darrion Trammell vs. *San Jose State (2-27-24)
Darrion Trammell vs. *San Jose State (2-27-24)
Darrion Trammell vs. *San Jose State (2-27-24)
Darrion Trammell vs. *San Jose State (2-27-24) Darrion Trammell at *UNLY (3-5-24).  Lamont Butler vs. Cal State Fullerton (11-6-23) Darrion Trammell at *Fresno State (2-24-24)
Darrion Trammell vs. *San Jose State (2-27-24)
Darrion Trammell vs. *San Jose State (2-27-24)
Darrion Trammell vs. *San Jose State (2-27-24)
Darrion Trammell vs. *San Jose State (2-27-24) Darrion Trammell at *UNLY (3-5-24).  Lamont Butler vs. Cal State Fullerton (11-6-23) Darrion Trammell at *Fresno State (2-24-24)
Darrion Trammell vs. *San Jose State (2-27-24).  Darrion Trammell at *UNLV (3-5-24).  Lamont Butler vs. Cal State Fullerton (11-6-23)  Darrion Trammell at *Fresno State (2-24-24).  Miles Byrd vs. *New Mexico (2-16-24).  Lamont Butler at Grand Canyon (12-5-23).  Darrion Trammell vs. Long Beach State (11-14-23).
Darrion Trammell vs. *San Jose State (2-27-24).  Darrion Trammell at *UNLV (3-5-24).  Lamont Butler vs. Cal State Fullerton (11-6-23)  Darrion Trammell at *Fresno State (2-24-24).  Miles Byrd vs. *New Mexico (2-16-24).  Lamont Butler at Grand Canyon (12-5-23).  Darrion Trammell vs. Long Beach State (11-14-23).
Darrion Trammell vs. *San Jose State (2-27-24)
Darrion Trammell vs. *San Jose State (2-27-24)
Darrion Trammell vs. *San Jose State (2-27-24)
Darrion Trammell vs. *San Jose State (2-27-24)
Darrion Trammell vs. *San Jose State (2-27-24) Darrion Trammell at *UNLV (3-5-24).  Lamont Butler vs. Cal State Fullerton (11-6-23) Darrion Trammell at *Tresno State (2-24-24) Miles Byrd vs. *New Mexico (2-16-24). Lamont Butler at Grand Canyon (12-5-23). Darrion Trammell vs. Long Beach State (11-14-23).  TOP 3-POINT FG PERFORMANCES Reese Waters at *Air Force (2-6-24). Micah Parrish vs. Cal State Fullerton (11-6-23) Elijah Saunders at *UNLV (3-5-24). Lamont Butler vs. Utah State (3-15-24). Darrion Trammell at UNLV (3-14-24).
Darrion Trammell vs. *San Jose State (2-27-24)
Darrion Trammell vs. *San Jose State (2-27-24) Darrion Trammell at *UNLV (3-5-24).  Lamont Butler vs. Cal State Fullerton (11-6-23) Darrion Trammell at *Tresno State (2-24-24) Miles Byrd vs. *New Mexico (2-16-24). Lamont Butler at Grand Canyon (12-5-23). Darrion Trammell vs. Long Beach State (11-14-23).  TOP 3-POINT FG PERFORMANCES Reese Waters at *Air Force (2-6-24). Micah Parrish vs. Cal State Fullerton (11-6-23) Elijah Saunders at *UNLV (3-5-24). Lamont Butler vs. Utah State (3-15-24). Darrion Trammell at UNLV (3-14-24).

**TOP REBOUNDING PERFORMANCES** 

Lamont Butler at *Colorado State (1-30-24)	
Reese Waters at *Colorado State (1-30-24)	.3
Elijah Saunders vs. *Wyoming (1-23-24)	.3
Miles Byrd at *New Mexico (1-13-24)	
Reese Waters at Gonzaga (12-29-23)	.3
Darrion Trammell at Gonzaga (12-29-23)	.3
Lamont Butler vs. Stanford (12-21-23)	.3
Reese Waters vs. Saint Katherine (12-19-23)	.3
Elijah Saunders at UC San Diego (12-1-23)	.3
Elijah Saunders vs. Washington (11-19-23)	.3
Reese Waters vs. Point Loma Nazarene (11-27-23)	
Reese Waters vs. Saint Mary's (11-17-23)	.3
Reese Waters vs. Long Beach State (11-14-23)	.3
•	

# TOP STEALS PERFORMANCES Darrion Trammell at UNLY (3-14-24). Lamont Butler vs. Washington (11-19-23). Lamont Butler at \*UNLY (3-5-24). Darrion Trammell at \*UNLY (3-5-24). Jaedon LeDee vs. \*New Mexico (2-16-24). Lamont Butler at \*Colorado State (1-30-24). Lamont Butler vs. Stanford (12-21-23). Micah Parrish at Grand Canyon (12-5-23). Micah Parrish vs. Cal State Fullerton (11-6-23). Elijah Saunders at Brigham Young (11-10-23).

GAMES MISSED	
Ryan Schwarz	
Cade Alaer	- (
Demarshay Johnson Jr.	
Miles Ryrd	-
Darrion Trammell	
DUITOR ITAINING	

<sup>\* -</sup> conference game. ^ - conference tournament game. red - career high

# **SEASON/CAREER HIGHS**

### #2 • CADE ALGER

	Season	Career
Points	2 vs. Saint Katherine, 12-19-23	6 vs. Wyoming*, 1-30-21
Rebounds	2 vs. Saint Katherine, 12-19-23	2 - 3x; last: vs. Saint Katherine, 12-19-23
Assists	1 vs. Saint Katherine, 12-19-23	1 vs. Saint Katherine, 12-19-23
Steals		1 - 2x; last: vs. Long Beach State, 11-30-21
Blocked Shots		1 vs. UNLV*, 1-24-22
Minutes	7:50 vs. Saint Katherine, 12-19-23	7:50 vs. Saint Katherine, 12-19-23
10+ Scoring Games		

### #3 • MICAH PARRISH (+ - at Oakland)

	Season	Career
Points	17 vs. Cal State Fullerton, 11-6-23	20 - 3x; last +Wright State, 3-3-22
Rebounds	10 - 2x; last: at *Nevada, 2-9-24	12 - 3x; last: at +West Virginia, 11-9-21
Assists	4 - 4x; last: vs. *New Mexico, 2-16-24	4 - 9x; last: vs. *New Mexico, 2-16-24
Steals	4 - 2x; last: at Grand Canyon, 12-5-23	4 - 9x; last: at Grand Canyon, 12-5-23
Blocked Shots	2 - 3x; last: vs. *Utah State, 2-3-24	2 - 10x; last: vs. *Utah State, 2-3-24
Minutes	37:52 at *Nevada, 2-9-24	48:09 at +Milwaukee, 2-20-21
20+ Scoring Games		3 times (1-2)
10+ Scoring Games	17 times (14-3)	59 times (38-21)
10+ Rebounding Games	2 times (1-1)	7 times (1-6)
Double Doubles	1 time (1-0)	5 times (1-4)

### #4 • JAY PAL (+- at Campbell. ^ - at Jacksonville State)

	Season	Career
Points	16 vs. *Utah State, 2-3-24	26 vs. +UNC Ashville, 3-5-23
Rebounds	10 vs. *Nevada, 1-17-24	12 at +Radford, 2-25-23
Assists	3 vs. Long Beach State, 11-14-23	5 vs. ^Tennessee State, 1-14-21
Steals	3 vs. *New Mexico, 2-16-24	4 vs. +Jacksonville, 11-23-22
Blocked Shots	3 - 3x; last vs.*Boise State, 3-8-24	4 - 2x: last: vs. +Jacksonville, 11-23-22
Minutes	27:51 at UNLV (3-14-24)	41 vs. +Charleston Southern, 1-21-23
20+ Scoring Games		3 times (2-1)
10+ Scoring Games	6 times (6-0)	33 times (20-13)
10+ Rebounding Games	1 time (1-0)	9 times (5-4)
Double Doubles		7 times (3-4)

### **#5 • LAMONT BUTLER**

Season	Career
23 vs. *Wyoming, 1-23-24	23 - 2x; last: vs. *Wyoming, 1-23-24
10 vs. *Colorado State, 2-13-24	10 vs. *Colorado State, 2-13-24
7 vs. Cal State Fullerton, 11-6-23	7 - 2x; last: vs. Cal State Fullerton, 11-6-23
5 vs. Washington, 11-19-23	6 vs. Brigham Young, 11-11-22
1 - 7x; last: at UNLV (3-14-24)	1 - 15x; last: at UNLV (3-14-24)
40:07 at UNLV (3-14-24)	40:07 at UNLV (3-14-24)
	1 time (1-0)
16 times (13-3)	42 times (34-8)
1 time (1-0)	2 times (2-0)
1 time (1-0)	1 time (1-0)
1 time (1-0)	1 time (1-0)
	23 vs. *Wyoming, 1-23-24 10 vs. *Colorado State, 2-13-24 7 vs. Cal State Fullerton, 11-6-23 5 vs. Washington, 11-19-23 1 - 7x; last: at UNLV (3-14-24) 40:07 at UNLV (3-14-24) 16 times (13-3) 1 time (1-0) 1 time (1-0)

### #8 • CAM LAWIN

	Season	Career
Points	6 vs. Saint Katherine, 12-19-23	6 vs. Saint Katherine, 12-19-23
Rebounds	1 vs. *Fresno State, 1-3-24	1 vs. *Fresno State, 1-3-24
Assists	1 vs. Cal State Fullerton, 11-6-23	1 vs. Cal State Fullerton, 11-6-23
Steals	·	
Blocked Shots		
Minutes	6:29 vs. Saint Katherine, 12-19-23	6:29 vs. Saint Katherine, 12-19-23
10+ Scoring Games	·	·

### #10 • BJ DAVIS

Season	Career
5 vs. Saint Katherine, 12-19-23	5 vs. Saint Katherine, 12-19-23
2 - 2x; last: vs. *Fresno State, 1-3-24	2 - 2x; last: vs. *Fresno State, 1-3-24
1 vs. Saint Katherine, 12-19-23	1 vs. Saint Katherine, 12-19-23
2 vs. Point Loma Nazarene, 11-27-23	2 vs. Point Loma Nazarene, 11-27-23
1 vs. *Fresno State, 1-3-24	1 vs. *Fresno State, 1-3-24
13:38 vs. Cal State Fullerton, 11-6-23	13:38 vs. Cal State Fullerton, 11-6-23
	5 vs. Saint Katherine, 12-19-23 2 - 2x; last: vs. *Fresno State, 1-3-24 1 vs. Saint Katherine, 12-19-23 2 vs. Point Loma Nazarene, 11-27-23 1 vs. *Fresno State, 1-3-24

# #11 • DEMARSHAY JOHNSON JR.

	Season	Career
Points	2 - 3x; last: vs. *Wyoming, 1-23-24	8 vs. Occidental, 12-2-22
Rebounds	8 vs. Saint Katherine, 12-19-23	8 vs. Saint Katherine, 12-19-23
Assists	1 vs. UC Irvine, 12-9-23	1 - 2x; last: vs. UC Irvine, 12-9-23
Steals	2 vs. Saint Katherine, 12-19-23	2 vs. Saint Katherine, 12-19-23
Blocked Shots	2 vs. Saint Katherine, 12-19-23	2 vs. Saint Katherine, 12-19-23
Minutes	16:39 vs. UC Irvine, 12-9-23	16:39 vs. UC Irvine, 12-9-23
10+ Scoring Games	· •	

### #12 • DARRION TRAMMELL (+ - at Seattle U)

	Season	Career
Points	17 at Gonzaga, 12-29-23	39 vs. +Abilene Christian, 3-11-22
Rebounds	6 at *Boise State, 1-20-24	8 vs. +Utah Valley, 1-12-22
Assists	8 vs. *San Jose State, 2-27-24	13 vs. +Portland, 12-30-20
Steals	5 at UNLV, 3-14-24	6 - 2x; last: vs. +UC San Diego, 12-12-21
Blocked Shots	1 - 2x; last: at *Air Force, 2-6-24	2 - 2x; last: vs. *UNLV, 2-11-23
Minutes	40:50 at *Nevada, 2-9-24	41 at +Cal Baptist, 1-17-22
30+ Scoring Games		5 times (2-3)
20+ Scoring Games		26 times (15-11)
10+ Scoring Games	13 times (9-4)	80 times (55-25)
10+ Assist Games		1 time (1-0)
Double Doubles		1 time (1-0)

### #13 • JAEDON LeDEE (+- at Ohio State)

	Season	Career
Points	34 - 2x; last at UNLV, 3-14-24	34 - 2x; last at UNLV, 3-14-24
Rebounds	17 vs. Washington, 11-19-23	17 vs. Washington, 11-19-23
Assists	4 at *New Mexico, 1-13-24	4, at *New Mexico, 1-13-24
Steals	4 vs. *New Mexico, 2-16-24	4 vs. *New Mexico, 2-16-24
Blocked Shots	3 at *Fresno State, 2-24-24	4 vs. +Purdue Fort Wayne, 11-11-18
Minutes	42:22 vs. California, 11-25-23	40:56 vs. Washington, 11-19-23
30+ Scoring Games	3 times (3-0)	3 times (3-0)
20+ Scoring Games	20 times (15-5)	23 times (17-6)
10+ Scoring Games	32 times (23-9)	51 times (38-13)
10+ Rebounding Games	12 times (11-1)	16 times (15-1)
Double Doubles	12 times (11-1)	14 times (13-1)

### #14 • REESE WATERS (+- at Southern California)

	Season	Career
Points	24 vs. California, 11-25-23	24 vs. California, 11-25-23
Rebounds	12 vs. UC Irvine, 12-9-23	12 vs. UC Irvine, 12-9-23
Assists	3 - 4x; last: vs. *San Jose State, 2-27-24	4 - 2x; last: vs. +Utah, 1-14-23
Steals	2 - 5x; last: at *Nevada, 2-9-24	3 - 2x; last: at +Washington State, 12-4-21
Blocked Shots	2 at Brigham Young, 11-10-23	2 - 5x; last: at Brigham Young, 11-10-23
Minutes	39:55 vs. California, 11-25-23	40 vs. +Tennessee, 11-24-22
20+ Scoring Games	2 time (2-0)	3 times (3-0)
10+ Scoring Games	18 times (13-5)	34 times (24-10)
10+ Rebounding Games	1 time (1-0)	1 time (1-0)
Double Doubles	1 time (1-0)	1 time (1-0)

### #21 • MILES BYRD

	Season	Career
Points	13 at *New Mexico, 1-13-24	13 at *New Mexico, 1-13-24
Rebounds	6 vs. Saint Katherine, 12-19-23	6 vs. Saint Katherine, 12-19-23
Assists	6 vs. *New Mexico, 2-16-24	6 - 2x; las: vs. *New Mexico, 2-16-24
Steals	2 - 6x; last: vs. *San Jose State, 2-27-24	2 - 5x; last: at *Utah State, 2-20-24
Blocked Shots	4 vs. *New Mexico, 2-16-24	4 vs. *New Mexico, 2-16-24
Minutes	22:57 at Gonzaga, 12-29-23	22:57 at Gonzaga, 12-29-23
10+ Scoring Games	2 times (0-2)	2 times (0-2)

### #24 • RYAN SCHWARZ

	Season	Career
Points		
Rebounds	1 - 3x; last: at *Fresno State, 2-24-24	1 - 3x; last: at *Fresno State, 2-24-24
Assists		
Steals		
Blocked Shots		
Minutes	8:59 vs. Saint Katherine, 12-19-23	8:59 vs. Saint Katherine, 12-19-23
10+ Scoring Games		

<sup>\* -</sup> Mountain West game; ^ - Mountain West Tournament game.

# **SEASON/CAREER HIGHS**

### **#25 • ELIJAH SAUNDERS**

	Season	Career
Points	16 vs. Washington, 11-19-23	16 vs. Washington, 11-19-23
Rebounds	8 vs. Washington, 11-19-23	8 - 2x; last: vs. Washington, 11-19-23
Assists	3 vs. Saint Katherine, 12-19-23	3 - 3x; last: vs. Saint Katherine, 12-19-23
Steals	4 at Brigham Young, 11-10-23	4 at Brigham Young, 11-10-23
Blocked Shots	4 vs. Saint Mary's, 11-17-23	4 vs. Saint Mary's, 11-17-23
Minutes	35:23 vs. Washington, 11-19-23	35:23 vs. Washington, 11-19-23
10+ Scoring Games	6 times (5-1)	6 times (5-1)

### #40 • MILES HEIDE

	Season	Career
Points	6 at *Air Force, 2-6-24	6 at *Air Force, 2-6-24
Rebounds	9 vs. Saint Katherine, 12-19-23	9 vs. Saint Katherine, 12-19-23
Assists	2 vs. Long Beach State, 11-14-23	2 vs. Long Beach State, 11-14-23
Steals	3 vs. Long Beach State, 11-14-23	3 vs. Long Beach State, 11-14-23
Blocked Shots	3 vs. UC Irvine, 12-9-23	3 vs. UC Irvine, 12-9-23
Minutes	16:44 at *Colorado State, 1-30-24	16:44 at *Colorado State, 1-30-24
10+ Scoring Games	·	·

<sup>\* -</sup> Mountain West game; ^ - Mountain West Tournament game.

# **MISCELLANEOUS STATISTICS**

San Diego State's Record When...

Heart		2023-24	Dutcher	SDSU	n .
Lange 4 8 5 3 War 1 School	Category Homo	Season	Era 07 11	Streak Lost 1	Note  CDCII is 51. 2 in its last 54. 60 4 in its last 75 and 78. 7 in its last 85 home games: 20 game homeocust win stook supposed by Roise State (3.8.24).
Section   Sect					
Supposed Force   1.7   3.1-22   No. 2   599.1 \$ 5-90 in the PD and 12.2 \$ 100 in the PD and 12					
Supposed Force   1.7   3.1-22   No. 2   599.1 \$ 5-90 in the PD and 12.2 \$ 100 in the PD and 12					
Limiting and Field   24   15   5   Mark   200   18   5   Mark   200   18   5   Mark   19   17   18   18   18   19   18   18   18   18					
Fashing 1 Hells					
Trail Freide 1982 1983 1984 1985 298 1984 1985 1985 298 1984 1985 1985 298 1984 1985 298 1985 298 1984 1985 298 1985 298 1984 1985 298 1985 29					
Leading with \$400 Left		4-7			
Indiago with 6010ch	1100 01 11011			2001 1	
The chemistre	Leading with 5:00 Left	22-1		Won 2	Won 411 of last 426; 164-game win streak snapped vs. Boise (2-27-16); Last loss before 164-game win streak: at WYO (1-9-10); 37-game streak snapped vs. Creighton (3-17-22)
10 Outstand 10 1 1 1 1 1 1 1 1 1 1 1 1 1 1 1 1 1 1		2-8			
\$1.00   \$1.0		2.0			
\$500   Soft-American	in Overtime	J-Z	0-4	WON I	3 DUDU IS 27-3 IN ITS 10ST 32 IN UI; LOST 10SS: VS. BOISE STATE (3-6-24); 9-1 IN 10ST 1U OVERTIME NOME games
\$500   Soft-American	SDSII Outrehounds Onn	18-4	128-16	Won 2	SDSU is 80-7 in its last 87· 97-8 in its last 105· 159-23 in its last 182 and 269-42 in its last 311 games
The content of the					
\$500 March   \$1.50   \$1.74   \$1.75   \$501 is \$3.1 in last of \$1.90 at \$2.50 is \$3.0 in last of \$1.90 at \$2.50 is \$3.00 is \$3.0 in last of \$1.90 at \$2.50 is \$3.0 in last of \$1		14-4	120-30	Won 1	SDSU is 91-18 in its last 109 and 164-31 in its last 195 when committing fewer turnovers. Last loss: at UNLV (3-5-24)
Sign   Sept   History					
Spot   Sheet Peter (days   18,3   141.11   West   Spot   6.65 in least 55; 114.7 in least 127; 144.11 in least 155; 204.21 in least 255 with higher file part, Least bear, 2, those Setter (3.4.8.42)					
Company   Comp	Upp. More F1 Affempts	6-8	53-41	Won 2	UZU IS 96-72 in its last 108 games in this category. Last win: vs. Utan State (3-15-24)
Company   Comp	SDSII Shoots Retter than Onn	18-3	141-11	Won 1	SDSII is 60-5 in lost 65: 114-7 in lost 121: 144-11 in lost 155: 304-21 in lost 325 with higher FG not Lost loss: vs. Roise State (3-8-24)
\$9.00 Short 80 or Better   \$-10   \$-1   \$-10   \$-					
\$2500 Stores for Section   \$750 Stores   \$					
Opp. Shorts SP or Better					
The property of the property	SDSU Shoots 40% or Less	2-1	32-24	Won 1	SDSU is 165-32 when shooting 38.9 pct. or better (since Jan. 31, 2015); SDSU is 124-9 since Feb. 22, 2012, at home, when shooting at least 38.9 pct.
The property of the property	O Ch F00/ B	0.1	C 14	L.a.1	Landing Wednesday (1) 10 00)
Spp. Shorts 53 for Less   12.7   116-11   Was   1   Sp31 is 8.4 in lar 94.319-14 in lard 3.60 imms the appearent has due of the rest, card loss or UNIV 15-24-21   Sp31 is 10.4 in lard 3.60 imms the appearent has due of the rest, card loss or UNIV 15-24-27   Sp31 is 10.4 in lard 4.8 in lar 94.319-14 in lard 3.60 imms the appearent has due to the due to the card prove west CSU(25-27); Tp53/4-6 in lard 4.8 in lard 4.8 in lard 94.319-14 in lard 3.60 imms the appearent has due to the due to the card of the 2010-11 seasons and the card of the c					
2009   Search Decision 535 or Less   7-9   54-2   Wen 18   Med vow 0.5 Stripply and Will Vs. Bolow Sear (1-22-22); Price less I loos in the category was an Excitagory and the Collegory was an Excitagory was a					
SSSU Scores Less Than 60					
SSSU Scores Less Than 60					
SSUI Scare Less Tilan 60  O. 1  4.18  Lost 2  SSUI is 27.46 in its less 72 games when scoring less than 60 gts, Lest wise: vs. Craighton (2.26-22), at Freson St. (2/15/23), vs. Freson 61. (3/10.22) - snopped 9 gm losing streak SSUI Scores Revere RP 79  1.4  6.81  Month 1  SSUI is 100 47 in its less 172 games, Less floor 2. 10 the State (2.20-24); 18.4 sizes Month 15, 20/19 of homes  SSUI Scores Revere RP 99  1.0  1.5  1.5  1.0  1.5  1.0  1.5  1.0  1.0					
2505   Score Returner 00 Pc   Pc   Pc   Pc   Pc   Pc   Pc   P	Opp. Bench Outscores SDSU	5-2	52-26	Won 1	SDSU is 108-59 in this category since the beginning of the 2010-11 season
2505   Score Returner 00 Pc   Pc   Pc   Pc   Pc   Pc   Pc   P	CDCII Cearge Loce Than 60	0.1	/ 10	Loct 2	CDCII is 27.46 in its last 72 games when scoring loss than 60 nts last wines us. Cosinhton /2.26.20) at Freezn St. (2.15.722) us. Freezn St. (2.10.72), compand 0. gm losing stream
SSUS   Scores Between 90-99   1-9   12-4   68-11   Won 1   SSUS   16-70   18 in leaf 81, 15-7-9 m in leaf 17 where scoring 70-79; 31-9 amone win streek scoropolar Vs. Actionn (11-22-22); 112-9 of home in leaf 121   SSUS   Scores Between 90-99   1-0   15-0   Won 28   The Acties Norw won 30 straight games and ora 35-2 sincs 1999-2000 where scoring 90-points					
SSSI Scores Between 80-89   8-0   42-3   Won 35   SSSI is 63-5 in is lest 68 games when soming between 80-89 points					
290   Scores 100+   1-0   2-0   Won 28   The Aztecs have won 28 straight games when reaching triple digits. 505U is 5-0 in games where it has scored 100+ points since the 1999-2000 season	SDSU Scores Between 80-89	8-0	42-3	Won 35	SDSU is 63-5 in its last 68 games when scoring between 80-89 points
Opp. Scores Less Than 60					The Aztecs have won 30 straight games and are 35-2 since 1999-2000 when scoring 90+ points
Spoil to 7-0   90-7   Wo. 74   Spoil to 97-8 in this lest 105 games in the category; Lotes Such soles State (3-12-22)	SDSU Scores 100+	1-0	2-0	Won 28	The Aztecs have won 28 straight games when reaching triple digits. SDSU is 5-0 in games where it has scored 100+ points since the 1999-2000 season
Spoil to 7-0   90-7   Wo. 74   Spoil to 97-8 in this lest 105 games in the category; Lotes Such soles State (3-12-22)	Onn Scores Less Than 50	3-0	19.1	Won 8	SDSII ic 23.1 in last 24: 87.5 in last 92 in this ratagory (lassas: at IIW 12.7.14: vs. Wyn. 3.14.15: Iitila Bark. 11.21.15: vs. Raica 1.22.22)
Spile 177-7 the lest 184 8. hes wan 20 straight home games when holding the opponent to 60 points or less (lest loss: vs. Boies State, 1-22-27)   Opp. Scores Between 50-59					
Opp. Scores Between 50-59   6-0   67-5   Wom 1 9   SDSU is 84-8 in its lost 97 gomes and 165-18 in lost 183 gomes in this category.					SDSU is 177-7 the last 184 & has won 20 straight home games when holding the opponent to 60 points or less (last loss: vs. Boise State, 1-22-22)
Dip. Scores Between 70-79   6-5   30-20   Won 2   SDSU is 47-42 in its lest 89 games when allowing between 70-79 points					SDSU is 84-8 in its last 92 games and 165-18 in last 183 games in this category
Opp. Scores Between 80-89					
Opp. Scores Between 90-99					
Dept. Scores 100+   Lost 9					
Wearing Albernate Black   6-8   54-37   Won 2   SDSU is 40-20 in last 60 and 97-68 in its last 165 in the black uniforms; Last worn at home: vs. Air Force (2-12-22)		1-0	1-0		
Wearing Alternate Black (Red Writing)					
Wearing Red					
Wearing White   17-1   112-17   Lost   Aztecs are 82-8 in last 90; Lost worn on the road at Fresno State (2-24-24); Last neutral: vs. California (11-25-23)		ng)			
Wearing Retro White   3-1   Won 2   Wore vs. USD and vs. No. 2/3 Kansas in 2015-16; vs. Alabama State, Wyoming, Air Force in 2016-17; vs. Georgia and California, USU, CSU in 2017-18		17 1			
Wearing Retro White Shorts   7-0   Won 7   Debuted vs. Colorado State (1-4-21)		17-1			
Wearing Pewter Gray   Won 2   Uniforms made its debut vs. USD (12-15-12); Also worn against UNLV (1-16-13), FS (2-9-13), BSU (3-13-13)					
Wearing Turquoise   1-0   7-1   Won 1   Made its debut vs. Bakersfield (11-20-14); Also vs. SD Christian (11-18-15), vs. Savannah St. (11-28-16), vs. McNeese (11-17-17), vs. Jackson St. (11-27-18), vs. Tennessee State (11-25-19), vs. UC Irvine (11-27-20), vs. UT Arlington (11-20-21), vs. UC Irvine (11-29-22), vs. Saint Mary's (12-10-22), vs. Long Beach State (11-14-23)	Wearing Camouflage				
vs. Tennessee State (11-25-19), vs. UC Irvine (11-27-20), vs. UC Irvine (11-29-22), vs. Saint Marry's (12-10-22), vs. Long Beach State (11-14-23)  On Monday  2-0  12-2  Won 2  Aztecs are 24-4 on Monday since the beginning of 2010-11. Last loss: vs. Connecticut (4-3-23) which snapped a 10-game win streak on the day  On Tuesday  7-4  31-13  Lost 1  SDSU is 63-20 in its last 33 games played on Tuesday. Last loss: at UNIV (3-5-24)  On Wednesday  2-0  28-7  Won 7  SDSU is 43-11 in last 54 and 73-19 in its last 92 games played on Wednesday  On Thursday  2-0  21-3  Won 4  Aztecs played just 46 Thursday games since the start of the 2010-11 season and only once this regular season (12-21-23 vs. Stanford)  On Friday  5-3  24-8  Won 1  SDSU is 46-13 in its last 149 games played on Staturday  On Sunday  1-0  9-1  Won 9  The Aztecs have played only 32 Sunday games since the beginning of the 2010-11 campaign (22-8)  In November  6-1  36-9  Won 5  SDSU is 70-18 in November since the beginning of the 2010-11 campaign  The Aztecs are 73-18 in their last 91 games played in December. Last loss: at Grand Canyon (12-5-23)  In January  5-3  39-17  Lost 1  SDSU is 67-24 in last 91 games played in December. Last loss: at Grand Canyon (12-5-23)  In Eebruary  6-2  43-10  Won 2  SDSU is 70-23 in its last 93 games played during the month  In March  2-2  27-10  Won 2  The Aztecs are 73-27 in their last 100 March games					
On Monday 2-0 12-2 Won 2 Aztecs are 24-4 on Monday since the beginning of 2010-11. Last loss: vs. Connecticut (4-3-23) which snapped a 10-game win streak on the day On Tuesday 7-4 31-13 Lost 1 SDSU is 63-20 in its last 83 games played on Tuesday. Last loss: at UNIV (3-5-24) On Wednesday 2-0 28-7 Won 7 SDSU is 43-11 in last 54 and 73-19 in its last 92 games played on Wednesday On Thursday 2-0 21-3 Won 4 Aztecs played just 46 Thursday games since the start of the 2010-11 season and only once this regular season (12-21-23 vs. Stanford) On Friday 5-3 24-8 Won 1 SDSU is 46-13 in its last 59 games played on the day On Saturday 5-2 49-22 Won 2 SDSU is 103-46 in its last 149 games played on Saturday On Sunday 1-0 9-1 Won 9 The Aztecs have played only 32 Sunday games since the beginning of the 2010-11 campaign (22-8)  In November 6-1 36-9 Won 5 SDSU is 70-18 in November since the beginning of the 2010-11 campaign In December 5-1 29-9 Won 4 The Aztecs are 73-18 in their last 91 games played in December. Last loss: at Grand Canyon (12-5-23) In January 5-3 39-17 Lost 1 SDSU is 67-24 in last 91 and 83-28 in last 111 January games In India 111 January games India 11	Wearing Turquoise	1-0	7-1	Won 1	
On Tuesday         7-4         31-13         Lost 1         SDSU is 63-20 in its last 83 games played on Tuesday. Last loss: at UNLV (3-5-24)           On Wednesday         2-0         28-7         Won 7         SDSU is 43-11 in last 54 and 73-19 in its last 92 games played on Wednesday           On Tinusday         2-0         21-3         Won 4         Aztecs played just 46 Thursday games since the start of the 2010-11 season and only once this regular season (12-21-23 vs. Stanford)           On Friday         5-3         24-8         Won 1         SDSU is 46-13 in its last 59 games played on the day           On Suturday         5-2         49-22         Won 2         SDSU is 103-46 in its last 149 games played on Saturday           On Sunday         1-0         9-1         Won 9         The Aztecs have played only 32 Sunday games since the beginning of the 2010-11 campaign (22-8)           In November         6-1         36-9         Won 5         SDSU is 70-18 in November since the beginning of the 2010-11 campaign           In December         5-1         29-9         Won 4         The Aztecs are 73-18 in their last 91 games played in December. Last loss: at Grand Canyon (12-5-23)           In January         5-3         39-17         Lost 1         SDSU is 67-24 in last 91 and 83-28 in last 111 January games           In February         6-2         43-10         Won 2         SDSU is 67-24 in last					Vs. Tennessee State (11-25-19), vs. UC Irvine (11-27-20), vs. UT Artington (11-20-21), vs. UC Irvine (11-27-22), vs. Saint Mary's (12-10-22), vs. Long Beach State (11-14-23)
On Tuesday         7-4         31-13         Lost 1         SDSU is 63-20 in its last 83 games played on Tuesday. Last loss: at UNLV (3-5-24)           On Wednesday         2-0         28-7         Won 7         SDSU is 43-11 in last 54 and 73-19 in its last 92 games played on Wednesday           On Tinusday         2-0         21-3         Won 4         Aztecs played just 46 Thursday games since the start of the 2010-11 season and only once this regular season (12-21-23 vs. Stanford)           On Friday         5-3         24-8         Won 1         SDSU is 46-13 in its last 59 games played on the day           On Suturday         5-2         49-22         Won 2         SDSU is 103-46 in its last 149 games played on Saturday           On Sunday         1-0         9-1         Won 9         The Aztecs have played only 32 Sunday games since the beginning of the 2010-11 campaign (22-8)           In November         6-1         36-9         Won 5         SDSU is 70-18 in November since the beginning of the 2010-11 campaign           In December         5-1         29-9         Won 4         The Aztecs are 73-18 in their last 91 games played in December. Last loss: at Grand Canyon (12-5-23)           In January         5-3         39-17         Lost 1         SDSU is 67-24 in last 91 and 83-28 in last 111 January games           In February         6-2         43-10         Won 2         SDSU is 67-24 in last	On Monday	2-0	12-2	Won 2	Azters are 24-4 on Monday since the beginning of 2010-11. Last loss: vs. Connecticut (4-3-23) which snapped a 10-name win streak on the day
On Wednesday         2-0         28-7         Won 7         SDSU is 43-11 in last 54 and 73-19 in its last 92 games played on Wednesday           On Thursday         2-0         21-3         Won 4         Aztecs played just 46 Thursday games since the start of the 2010-11 season and only once this regular season (12-21-23 vs. Stanford)           On Friday         5-3         24-8         Won 1         SDSU is 46-13 in its last 59 games played on the day           On Saturday         5-2         49-22         Won 2         SDSU is 103-46 in its last 149 games played on Saturday           On Sunday         1-0         9-1         Won 9         The Aztecs have played only 32 Sunday games since the beginning of the 2010-11 campaign (22-8)           In November         6-1         36-9         Won 5         SDSU is 70-18 in November since the beginning of the 2010-11 campaign           In December         5-1         29-9         Won 4         The Aztecs are 73-18 in their last 91 games played in December. Last loss: at Grand Canyon (12-5-23)           In January         5-3         39-17         Lost 1         SDSU is 67-24 in last 91 and 83-28 in last 111 January games           In February         6-2         43-10         Won 2         SDSU is 70-23 in its last 93 games played during the month           In March         2-2         27-10         Won 2         The Aztecs are 73-27 in their lost 100 March gam					, , , , , , , , , , , , , , , , , , , ,
On Friday         5-3         24-8         Won 1         SDSU is 46-13 in its last 59 games played on the day           On Saturday         5-2         49-22         Won 2         SDSU is 103-46 in its last 149 games played on Saturday           On Sunday         1-0         9-1         Won 9         The Aztecs have played only 32 Sunday games since the beginning of the 2010-11 campaign (22-8)           In November         6-1         36-9         Won 5         SDSU is 70-18 in November since the beginning of the 2010-11 campaign           In December         5-1         29-9         Won 4         The Aztecs are 73-18 in their last 91 games played in December. Last loss: at Grand Canyon (12-5-23)           In January         5-3         39-17         Lost 1         SDSU is 67-24 in last 91 and 83-28 in last 111 January games           In February         6-2         43-10         Won 2         SDSU is 70-23 in its last 93 games played during the month           In March         2-2         27-10         Won 2         The Aztecs are 73-27 in their last 100 March games	On Wednesday	2-0	28-7	Won 7	
On Saturday         5-2         49-22         Won 2         SDSU is 103-46 in its last 149 games played on Saturday           On Sunday         1-0         9-1         Won 9         The Aztecs have played only 32 Sunday games since the beginning of the 2010-11 campaign (22-8)           In November         6-1         36-9         Won 5         SDSU is 70-18 in November since the beginning of the 2010-11 campaign           In December         5-1         29-9         Won 4         The Aztecs are 73-18 in their last 91 games played in December. Last loss: at Grand Canyon (12-5-23)           In January         5-3         39-17         Lost 1         SDSU is 67-24 in last 91 and 83-28 in last 111 January games           In February         6-2         43-10         Won 2         SDSU is 70-23 in its last 93 games played during the month           In March         2-2         27-10         Won 2         The Aztecs are 73-27 in their last 100 March games					
On Sunday         1-0         9-1         Won 9         The Aztecs have played only 32 Sunday games since the beginning of the 2010-11 campaign (22-8)           In November         6-1         36-9         Won 5         SDSU is 70-18 in November since the beginning of the 2010-11 campaign           In December         5-1         29-9         Won 4         The Aztecs are 73-18 in their last 91 games played in December. Last loss: at Grand Canyon (12-5-23)           In January         5-3         39-17         Lost 1         SDSU is 67-24 in last 91 and 83-28 in last 111 January games           In February         6-2         43-10         Won 2         SDSU is 70-23 in its last 93 games played during the month           In March         2-2         27-10         Won 2         The Aztecs are 73-27 in their last 100 March games					
November   6-1   36-9   Won 5   SDSU is 70-18 in November since the beginning of the 2010-11 campaign					2020 IS 103-40 IN IIS IGST 149 games played on Saturday The Arters have alread only 32 Sunday games since the beginning of the 2010.11 campaign (22.8)
In December         5-1         29-9         Won 4         The Aztecs are 73-18 in their last 91 games played in December. Last loss: at Grand Canyon (12-5-23)           In January         5-3         39-17         Lost 1         SDSU is 67-24 in last 91 and 83-28 in last 111 January games           In February         6-2         43-10         Won 2         SDSU is 70-23 in its last 93 games played during the month           In March         2-2         27-10         Won 2         The Aztecs are 73-27 in their last 100 March games	On Juliuuy	1-0	7-1	11011 7	The Azioca mare proyect only as someting and the neglining of the soft-11 (military) (25-0)
In December         5-1         29-9         Won 4         The Aztecs are 73-18 in their last 91 games played in December. Last loss: at Grand Canyon (12-5-23)           In January         5-3         39-17         Lost 1         SDSU is 67-24 in last 91 and 83-28 in last 111 January games           In February         6-2         43-10         Won 2         SDSU is 70-23 in its last 93 games played during the month           In March         2-2         27-10         Won 2         The Aztecs are 73-27 in their last 100 March games	In November	6-1	36-9	Won 5	SDSU is 70-18 in November since the beginning of the 2010-11 campaign
In February         6-2         43-10         Won 2         SDSU is 70-23 in its last 93 games played during the month           In March         2-2         27-10         Won 2         The Aztecs are 73-27 in their last 100 March games	In December	5-1	29-9		
In March 2-2 27-10 Won 2 The Aztecs are 73-27 in their last 100 March games	In January				SDSU is 67-24 in last 91 and 83-28 in last 111 January games
III APATI 1-1 LOST 1 3030 DEGLI FIOTIGU ANGINIC (4-1-23) III TIIST-EVEL APITI GUINE, DOLI IOST IO CONNECTICUI (4-3-23) III TIIB NOTIONI CHOINPIONISMIP GUINE		2-2			
	ширш		1-1	LUSI I	Seed some from a minime (T-1-20) in misrorer apin guine, doi not to connecticul (T-0-20) in me manonal champholismp guine