United States Air Force Academy Men's Basketball | 2023-24 Game #31: vs. New Mexico

AIR FORCE

A_F

Building leaders of character for our United States Air Force | @AF_MBB | Web: goAirForceFalcons.com

Mission Statement: The mission of the United States Air Force Academy is to educate, train, and inspire men and women to become leaders of character, motivated to lead the United States Air Force in service to our nation.

Schedule

Date	Opponent (TV/Digital) Time/Result
11/6	PORTLAND STATE (ALT2/MWN) L, 65-72
11/10	at LIU (SNY/NEC Front Row) W, 82-67
11/12	at Delaware (Flohoops) L, 57-65
11/16	LINDENWOOD (Altitude/MWN)\$ W, 76-58
11/17	WILLIAM & MARY (MWN)\$ W, 80-71, OT
11/19	OMAHA (ALT2/MWN) W, 58-56
11/22	VMI (ALT2/MWN) W, 64-54
11/26	at South Dakota (SLN) W, 58-57
12/3	at Portland (ESPN+) W, 80-58
12/9	EASTERN WASHINGTON (Altitude/MWN) L, 68-73
12/16	vs. UT Arlington ^ (ESPN+) L, 73-76
12/21	NORTHERN COLORADO (Altitude/MWN) L, 79-83
1/2	LITALI CTATE* (ALTO/MANAN)
1/2	UTAH STATE* (ALT2/MWN) L, 60-88
1/9	at Nevada* (NSN/MWN) L, 54-67
1/13	SAN JOSE STATE* (MWN) L, 67-70
1/16	at Colorado State* (MWN) L, 69-78, OT
1/20	NEW MEXICO* (CBSSN) L, 66-85
1/23	at UNLV* (CBSSN) W, 90-58
1/27	at Fresno State* L, 70-84
1/30	WYOMING* (Altitude/MWN) L, 72-83
2/3	at Boise State* (MWN) L, 56-94
2/6	#24 SAN DIEGO STATE* (FS1) L, 64-77
2/10	FRESNO STATE* (MWN) L, 66-68
2/13	at San Jose State* (NBC Sports Bay Area) L, 66-73
2/13	UNLV* (FS1) L, 43-72
2/24	at New Mexico* (CBSSN) W, 78-77
2/27	BOISE STATE* (Altitude/MWN) L, 48-79
~! <i>~ !</i>	DOIDEDIALE (Altitude/INTRIT) L, 70-79
3/1	at #22/23 Utah State* (FS1) L, 60-72
3/5	at Wyoming* (MWN) L, 63-74
3/9	COLORADO STATE* (ALT2/MWN) L, 73-82
3/13	vs. New Mexico (MWN)** 4 pm PT
	•

- * Mountain West Contest
- ** MW Championship Tournament
- \$ Air Force Classic (MTE)

^ US LBM Coast-To-Coast Challenge - Dickies Arena, Fort Worth, Texas

Home games in BOLD CAPS

All times local to site.

All date and times are subject to change.

MBB Contact: Nick Arseniak email: nicholas.arseniak@afacademy.af.edu Office: 719-333-9251

Web: goAirForceFalcons.com Twitter: @AF_MBB Home Game Video for non-televised games:

http://www.goAirForceFalcons.com/WatchLive

Mountain West: The MW.com MW Twitter: @MW_MBB

#11-seed Air Force vs. #6-seed New Mexico

2024 Mountain West Championship Tournament Wednesday, March 13 - 4 pm PT Thomas & Mack Center (18,000) - Las Vegas, NV



BROADCAST INFORMATION

THE BREAKDOWN

Quick Facts:	Air Force	New Mexico
Record:	9-21, 2-16 MW	22-9, 10-8 MW
Streak:	L4	L1
Last Game:	L, 82-73, vs. (RV/) Colorado State	L, 87-75 at (22/23) Utah State
Nickname:	Falcons	Lobos
Location/Enrollment:	Colorado Springs, CO/4,000	Albuquerque, NM/21,638
Website:	GoAirForceFalcons.com	goLobos.com

THE COACHES

THE COACHES		
Head Coach:	Joe Scott	Richard Pitino
Alma Mater:	Princeton, 1987	Providence, 2005
School Record:	90-140 (8th season)	57-40 (3rd season)
Career Record:	274-317 (20th season)	216-177 (12th season)
Record vs. Opponent:	8-17	4-2

THE SERIES

Overall:	New Mexico leads, 66-27
First Meeting:	Dec. 7, 1957 at New Mexico (AF 68-50)
Last Meeting:	Feb. 24, 2024 at Albuquerque (AF 78-77)
4	

Streak: AF, 1 (snapped 13 game losing streak at The Pit dating back to 2007)

NOTABLE:

- Air Force is 6-24 all-time at MW Championships and is playing for the first time ever as the #11 seed.
- Air Force is 1-2 all-time vs. New Mexico at the MW Championship Tournament, last meeting in 2015.
- Air Force is one of four teams in the nation with no seniors and no grad transfers.
- Air Force's five road wins and six road/neutral wins are the most since 2007.
- Air Force's 116 blocked shots is second best all-time in a season in program history.
- Air Force ranks 52nd in nation in 3 pt FG% (36.5) and 45th in three's made per game (8.9).
- Junior guard Ethan Taylor ranks 6th in nation in minutes played (37.2) and 44th in three's per game (2.77).
- Air Force's 32-point win at UNLV was biggest ever over the Rebels and in a MW road game for the program.
- Air Force has its first seniorless team since 1987, a span of 36 years.

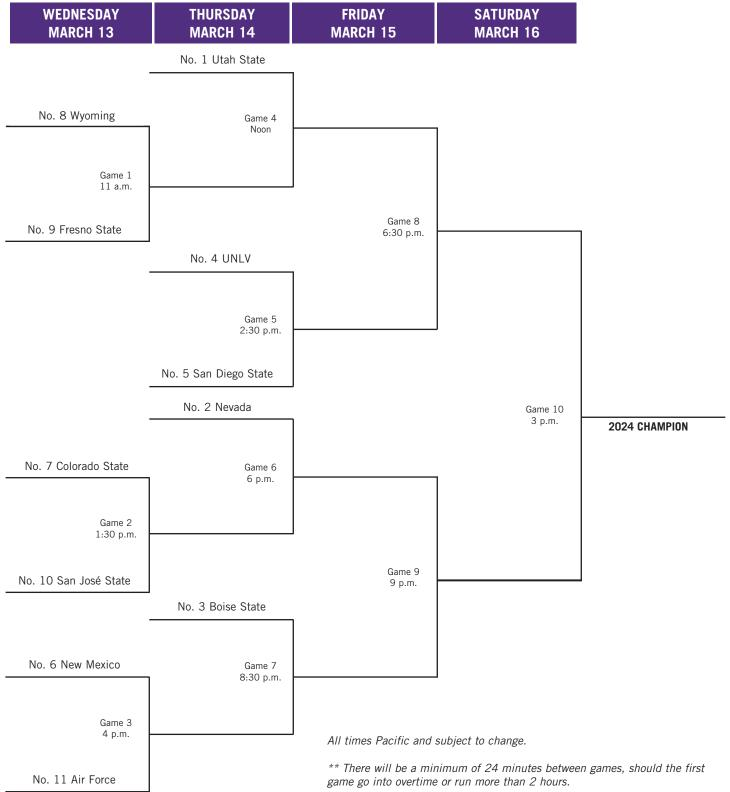
THE TOURNAMENT BREAKDOWN

Opponent	Series	This season
Boise State:	Boise State leads, 20-6	(BSU 2-0)
Colorado State:	Colorado State leads, 89-34	(CSU leads 2-0)
Fresno State:	Fresno State leads, 28-9	(FS leads 2-0)
Nevada:	Nevada leads, 18-3	(Nevada leads 1-0)
New Mexico:	New Mexico leads, 66-27	(Tied 1-1)
San Diego State:	San Diego State leads, 64-24	(SDSU 1-0)
San Jose State:	Tied, 13-13	(SJSU 2-0)
UNLV:	UNLV leads, 46-16	(Tied 1-1)
Utah State:	Utah State leads, 27-7	(USU 2-0)
Wyoming:	Wyoming leads, 84-42	(WYO 2-0)

2024 MOUNTAIN WEST MEN'S BASKETBALL CHAMPIONSHIP

WEDNESDAY-SATURDAY, MARCH 13-16 THOMAS & MACK CENTER LAS VEGAS, NEVADA





Air Force Basketball Quick Facts: 2023-24

QUICK FACTS

USAFA/Colorado Springs, Colo. City **Population** 483,956 (2021 via US Census) **Founded** 1954 **Enrollment** 4,000 Nickname **Falcons School Colors** Blue & Silver Clune Arena (5,843) Arena Conference Mountain West Lt. Gen. Richard Clark Superintendent **Athletics Director** Nathan Pine

ALL-TIME RECORD

Years of AF basketball 68th in 2023-24, since 1957

Overall Record 808-1,055

Mountain West Record 1

NCAA Appearances 3

Postseason NIT Appearances 1

CLUNE ARENA

 Season
 54th season

 Opened
 1968

 Overall Record
 592-338

 Mountain West Record
 97-109

 Capacity
 5,843

MW TOURNAMENT

Record 6-24 First Round 6-12 Quarterfinal 0-18

TEAM INFORMATION

Head Coach

Career Record 274-317/20th season Record At Air Force 90-140/8th season 35-101 MW Record at Air Force **David Metzendorf Assistant Coach Assistant Coach** Jared Czech Lt. Col. Matt McCraw Assistant Coach **Assistant Coach** Zack Curran Assistant Coach **Derek Brooks Assistant Coach** Jehyve Floyd Assistant/Operations Jon Jordan Athletic Trainer Woody Graham **Bryce Taylor** Strength & Conditioning Basketball Administrator Shondell Reed

Joe Scott

2022-23 Season Review

Record 14-18 Mountain West Record 5-13/10th

Team Information

Starters Returning/Lost 4/1
Returning/Lost 10/8
Newcomers 10

Athletic Communications

Assistant Director Nick Arseniak
Cell 719-510-2684
Email Nicholas.Arseniak@afacademy.af.edu

RADIO

Flagship Radio Station KVOR 740 AM/KCSF Extra Sports 1300 AM AF Play-By-Play Jim Arthur

MEDIA INFORMATION

INTERVIEWS

Air Force players and coaches are available on assigned days. All interviews must be scheduled in advance. All requests should be made at least one day in advance.

PRACTICES

All Air Force basketball practices are open to the media. However, any media wishing to attend practice must contact Nick Arseniak in the athletic communications office at least one day in advance and to gain access to the base.

CONTACTING PLAYERS/STAFF

All communications with Air Force cadet-athletes, coaches and staff must go through the athletic communications office – **ABSOLUTELY NO EXCEPTIONS.** Failure to follow this policy will result in loss of credentials and access to Air Force athletes, coaches and staff.

Cadet-athlete's private phone numbers and email addresses will not be issued to the media. Air Force cadet-athletes have also been instructed not to accept calls from media without prior notification from athletic communications.

BASKETBALL CONTACT

Nick Arseniak	MR Assistant
	MBB Contact
Office:	719-333-9251
Cell:	719-510-2684
Email: nicholas.arseniak@	@afacademy.af.edu

Air Force Men's Basketball 2023-24 Roster

No.	Name	Yr.	Pos.	Ht.	Wt.	Squadron/Name	Hometown (Prevous School/High School)
0	Josh Gatete	Fr.	F	6-9	190	17 Stalag 17	Granger, IN (Penn HS)
1	Sam Akinrelere	Fr.	G	6-2	228	33 King Ratz	Houston, TX (USAFA Prep/Foster HS)
2	Dawson Sarblah	Jr.	G	6-6	200	35 Wild Weasels	Greenville, AL (Greenville HS)
3	Luke Kearney	Fr.	F	6-7	205	15 War Eagles	Phoenix, AZ (USAFA Prep/Bella Vista Prep)
4	Wyatt Boeker	Fr.	F	6-8	205	24 The Phantoms	Tomball, TX (The Woodlands Christian Academy HS)
5	Ethan Taylor*	Jr.	G	6-5	195	3 Dogs of War	Houston, TX (USAFA Prep/Memorial HS)
10	Caleb Walker	Fr.	F	6-9	230	30 Knights of Thirty	Jefferson City, MO (USAFA Prep/Eugene HS)
11	Byron Brown	Jr.	G	6-4	205	2 Deuce	Sahuarita, AZ (USAFA Prep/Sahuarita HS)
13	Chase Beasley	Jr.	G/F	6-6	190	9 Viking Nine	Fort Washington, MD (USAFA Prep/St. Stephens & St. Agnes)
14	Beau Becker	Jr.	F	6-7	205	2 Deuce	Dallas, TX (USAFAP Prep/Woodrow Wilson HS)
15	Corbin Green	So.	F	6-5	230	26 Barons	Midlothian, TX (USAFA Prep/Midlothian HS)
21	Solo Jones	So.	F	6-8	202	21 Blackjacks	Long Beach, CA (USAFA Prep/Los Alamitos HS)
23	Kellan Boylan	So.	G/F	6-7	200	5 Wolfpack	Overland Park, KS (Bishop Miege HS)
24	Jeffrey Mills*	Jr.	G	6-4	200	22 Raptors	Flower Mound, TX (USAFA Prep/Flower Mound HS)
25	Warren Gorman	Fr.	F	6-7	205	26 Barons	Washington, DC (Bishop Ireton HS)
31	Rytis Petraitis	So.	F	6-7	210	6 Bull Six	Arlington, TX (USAFA Prep/The Oak Ridge School)
32	Kolby Gilles	Fr.	F	6-5	240	39 Jedi Knights	Chicago, IL (USAFA Prep/St. Ignatius College Prep)
33	Brady Ruggles	Fr.	G	6-6	195	14 Cobras	Wheaton, IL (USAFA Prep/Danville HS)
40	Nate Robinson	Fr.	G	5-9	145	17 Stalag 17	Orlando, FL (Bishop Moore Catholic HS)
51	Wesley Celichowski	Fr.	C	7-0	245	4 Fightin' Fourth	Georgetown, IN (USAFA Prep/Floyd Central HS)

^{*} Team Captains

Head Coach: Joe Scott (Princeton, 1987) - 8th/4th season (Air Force head coach from 2000-04 and 2020-Present)

Associate Head Coach: David Metzendorf (Ithaca College, 2013) – 4th season Assistant Coach: Jared Czech (Manhattanville College, 2013) – 4th season

Assistant Coach: Lt. Col. Matt McCraw (USAFA, 2007) – 3rd season Assistant Coach: Zack Curran (Virginia Tech, 2015) – 3rd season Assistant Coach: Derek Brooks (USAFA, 2011) – 1st season Assistant Coach: Jehyve Floyd (Holy Cross, 2019) - 1st season Assistant Coach/Operations: Jon Jordan (USAFA, 1985) – 7th season

0 Josh Gatete	Gun-TE-TAY
1 Akinrelere	Ah-kin-LARRY
3 Kearney	keer-nee
31 Rytis Petraitis	REE-tis Peh-TRY-tis
32 Kolby Gilles	Jill
51 Celichowski	SILL-uh-HUSKY
Czech	Check

je-HIGH-vuh

PRONUNCIATION GUIDE

Jehyve

Falcons By Class

Juniors (6): Chase Beasley Beau Becker Byron Brown Jeffrey Mills Dawson Sarblah Ethan Taylor

Sophomores (4): Kellan Boylan Corbin Green Solo Jones Rytis Petraitis Freshmen (10):

Sam Akinrelere
Wyatt Boeker
Wesley Celichowski
Josh Gatete
Kolby Gilles
Warren Gorman
Luke Kearney
Nate Robinson
Brady Ruggles

Caleb Walker

<u>Falcons By State</u> (10 States/1 District)

Alabama: Sarblah (Greenville)
Arizona (2): Brown (Sahuarita),
Kearney (Phoenix)

California: Jones (Long Beach)
Florida: Robinson (Orlando)
Illinois (2): Gilles (Chicago),
Ruggles (Wheaton)

Indiana (2): Celichowski (George-

town), Gatete (Granger)

Kansas: Boylan (Overland Park)
Maryland: Beasley (Fort Washington)
Missouri: Walker (Jefferson City)
Texas (7): Akinrelere (Houston,
Becker (Dallas), Boeker (Tomball),
Green (Midlothian), Mills (Flower
Mound), Petraitis (Arlington),

Taylor (Houston)

Washington DC: Gorman

AIR FORCE IN THE MW TOURNAMENT

Air Force is 6-24 in 24 previous appearances in the Mountain West Tournament. The Falcons are 6-6 in the opening round and 0-18 in the quarterfinals. Air Force is the 11-seed for the first time in tournament history. Air Force is 5-19 as the lower seed.

Team	Record
Boise State	0-1
Colorado State	1-2
Fresno State	1-2
Nevada	0-0
New Mexico	1-2
San Diego State	0-3
San Jose State	1-0
UNLV	0-6
Utah State	0-1
Wyoming	2-3
Others	0-4
Total	6-24

AF Seed	Record
#1	0-1
#2	0-1
#3	0-1
#4	0-1
#5	0-1
#6	1-3
#7	0-3
#8	3-2
#9	1-5
#10	1-5

Air Force MW Tournament Seeds

131 1 (2004)
2nd 1 (2006)
3rd 1 (2005)
4th 1 (2007)
5th 1 (2008)
6th 3 (2011, 2013, 2019)
7th 3 (2000, 2001, 2012)
8th 2 (2002, 2003)
9th 5 (2009, 2010, 2015, 2018, 2020)
10th 5 (2014, 2016, 2017, 2021, 2022, 2023)

Year-by-Year AF MW Tournament Results

Yr. (Seed)	Preliminary	Quarterfinals		
2000 (7th)		#2 Utah, L 74-65		
2001 (7th)		#2 BYU, L 69-54		
2002 (8th)		#1 Wyo., L 69-67ot		
2003 (8th)		#1 Utah, L 38-42		
2004 (1st)		#8 CSU, L 48-60		
2005 (3rd)		#6 SDSU, L 68-73		
2006 (2nd)		#7 Wyo., L 55-57		
2007 (4th)		#5 Wyo. L 62-67		
2008 (5th)		#4 SDSU, L 49-53		
2009 (9th)	#8 CSU, W 71-67	#1 BYU, L 69-80		
2010 (9th)	#8 Wyo., W 59-40	#1 UNM, L 69-75		
2011 (6th)		#3 UNLV, L 53-69		
2012 (7th)		#2 UNM, L 64-79		
2013 (6th)		#3 UNLV, L 56-72		
2014 (10th)	#7 FSU, L 59-61			
2015 (9th)	#8 UNM, W 68-61	#1 BSU, L 68-80		
2016 (10th)	#7 UNLV, L 102-108*	•		
2017 (10th)	#7 Wyo, W 83-68	#2 CSU, L 81-55		
2018 (9th)	#8 UNLV, L 97-90*			
2019 (6th)	#11 SJSU, W 87-56	#3 FS, L 76-50		
2020 (9th)	#9 FS, W 77-70	#1 SDSU, L 60-73		
2021 (10th)	#7 UNLV, L 80-52			
2022 (10th)	#7 Utah St., L83-56			
2023 (10th)	#7 UNLV, L 78-70, O	Γ		
* - 3 overtimes				

LAST SEASON AT MW CHAMPIONSHIPS Air Force vs. UNLV

(March 8, 2023)

Tenth-seeded Air Force fell 78-70 to seventh-seeded UNLV in overtime in the opening round of play at the 2023 Mountain West Men's Basketball Championships Wednesday afternoon at Thomas & Mack Center.

The trio of Jake Heidbreder, Carter Murphy and Rytis Petraitis combined to score 57 points for the Falcons, but it was not enough as the Rebels came away with the win.

Elijah Harkless scored 35 pts to lead UNLV. Harkless got to the free throw line 18 times.

With the game tied up with 11 seconds remaining in regulation the Falcons had the ball with a chance to take the lead. Senior Carter Murphy got caught on the baseline underneath the basket and a loose ball was deflected off his knee to force a turnover. UNLV then missed the half-court shot to send the game to overtime.

UNLV then out-scored Air Force 21-13 in OT.

The game was back and forth the whole way, featuring 10 lead changes and seven ties. UNLV led by 7 in both the first and 2nd halves, but Air Force rallied both times, even taking leads several times.

Heidbreder led Air Force with 24 points and a career-high nine rebounds in 45 minutes played. Heidbreder also tied a career-high with five three's. He finished the season with 75 three's to rank seventh most in a season at Air Force.

Murphy scored a career-high 19 points. He played over 40 minutes and dished out five assists, both career-high's. Murphy capped a strong finish to his career by reaching double figures in scoring for the seventh consecutive game.

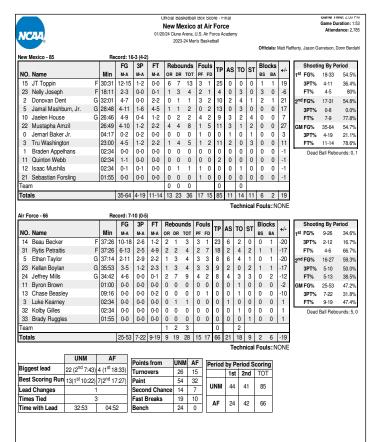
Petraitis scored 15 pts and pulling down 10 rebounds for his 7th double-double for the season.

Last Year At MW Championships

NC44					(sketba Forci				inal								ne: 1:30 F ration: 2:
ACTOR.					031			125 & M				Vega	s							
							2022	23 Me	n's B	sket	all				Offici	ials: M	ike Gro	enstein, Tommy	Nunez Jr.	Nate Har
Vir Force - 70		Re	cord: 1																	
			FG	3P	FT			ınds		Ŗ	TP	AS	то	ST		icks	+/-		ng By Pe	
NO. Name		Min	M-A	M-A	M-A			TOT		FD		-			ì	BA		1st FG%	8-23	34.89
14 Beau Becker		27:56	1-8	0-5	0-0	1	6	7	2	1	2	0	2	0	0	0	-14	3PT%	3-10	30.09
31 Rytis Petraitis	F			0-0	7-8	4		10	4	8	15	4	2	0	0	2	-8	FT%	3-4	759
 Jake Heidbred 				5-10	3-3	1	8	9	4	3	24	1	4	0	0	1	-8	2 nd FG%	11-28	39.39
4 Carter Murphy				1-3	6-6	0		0	4	4	19	5	5	0	0	1	-12	3PT%	4-11	36.49
5 Ethan Taylor	G		1-2	0-1 2-4	1-1	0	1	1	0		3	1	1	0	0	0	-2	FT%	9-10	909
30 Camden Vand	er Zwaag	30:56			0-0	1		3		1	6				1	0	4	:OTFG%	3-6	50.09
22 Niko Jackson Team		15:49	0-1	0-0	1-2	0	2	5	4	2	0	1	1	0	1	1	8	3PT% FT%	1-2 6-6	50.09
			00.57	0.00	10.00	•		_					_			,		GM FG%	22-57	38.69
Totals			22-57	8-23	18-20	10	28	38	20	21	70	14	17	2	2	5	-8	GM FG%	8-23	34.81
												T	echr	iical	Fou	ıls::N	ONE	FT%	18-20	90.0%
																				unds: 2.
JNLV - 78		Re	cord: 19	9-12														Deau	Dali Heur	191195. 2,
			FG	3P	FT			ınds	Fo	uls	TP	AS	то	ST	Blo	icks	+/-	Shooti	ng By Pe	eriod
NO. Name		Min	M-A	M-A	M-A			TOT	-	FD					BS	BA		1st FG%	9-29	31.0%
12 David Muoka	C		2-2	0-0	0-0	1	1	2	5	0	4	0	0	2	0	0	-6	3PT%	4-12	33.39
Justin Webste				2-6	0-0	0	2	2	3	0	12	4	3	3	0	0	7	FT%	2-4	509
3 Shane Nowell	G			0-2	0-0	1	5	6	3	0	0	0	1	1	0	1	-10	2 nd FG%	11-22	50.09
5 Jordan McCab				1-1	0-0	0		0	0	0	3	3	0	0	0	0	-1	3PT%	3-9	33.3%
55 Elijah Harkless				4-10	13-18	1		6			35	4	4	2	0	0	7	FT%	8-11	72.7%
15 Luis Rodriguez		32:49		0-1	2-2	5		11	3		10	1	2	0	0	0	17	:OTFG%	5-8	62.5%
24 Jackie Johnso		26:21	2-6	1-3	3-3	1	1	2	0	3	8	2	0	2	0	0	12	3PT%	2-3	66.7%
Victor Iwuakor		22:08		0-0	1-3	2	2	4	5	4	3	0	2	1	5	0	9	FT%	9-11	81.8%
14 Keyshawn Hal		00:55	0-0	0-0	0-0	0	0	0	0	0	0	0	1	0	0	0	4	GM FG%	25-59	42.4%
34 Cameron Buris	st	12:16	1-2	1-1	0-0	0	2	2	0	0	3	0	0	0	0	1	1	3PT%	9-24	37.5%
Team			45.54		10.00	0	1	1	01		0		0					FT%	19-26 Rall Rehr	73.1%
Totals			25-59	9-24	19-26	11	25	36	21	20	78	14	13	_	5	2	8	Dead	Ball Hebo	unds: 2,
												T	echr	iical	Fou	ils::N	ONE			
	AFA	UN		Poi	nts fro	m	1	AFA	UNI	V	Dor	ind	hu D	ario	100	oring	1			
Biggest lead	5 (2 nd 17:27)	10 (1 st	^{OT} 0:57)	Tur	novers		+	14	21		1 01					TOT				
Best Scoring Run	7(1 st 2:15)	10(1 st	13:24)	Pai	nt		+	22	26			-	-	-		-	1			
Lead Changes	-	10		Sec	ond C	han	ce	9	9	7	AF	Α	22 :	35	13	70				
Times Tied		7		Fas	t Breal	ks		0	15	i					21	1	1			
Time with Lead	10:27	31	:10	Ber	nch			7	24	ļ	UN	LV	24 :	33	21	78				

Air Force MW Championship	Records
Team	
Most Points:	102 vs. UNLV, 2016
Most Pts Allowed:	108 vs. UNLV, 2016
Fewest Pts:	38 vs. Utah, 2003
Fewest Pts Allowed:	40 vs. Wyoming, 2010
Win Margin:	31 vs. San Jose State, 2019
Loss Margin:	28 vs. UNLV, 2021
Field Goals:	36 vs. UNLV, 2016
Field Goals Attempted:	81 vs. UNLV, 2016
FG Percentage:	55.3 vs. Boise St., 2015
Free Throws:	29 vs. Wyoming, 2017
Free Throws Attempted:	34 vs. Wyoming, 2017
FT Percentage:	95.0 vs. Wyoming, 2002
3PT FG:	13 vs. UNLV 2018; vs. SDSU, 2005
3PT Percentage:	50.0 vs. BYU, 2001
Rebounds:	45 vs. San Jose St., 2019
Assists:	25 vs. San Jose St., 2019
Blocks:	7 vs. UNLV, 2021
Steals:	13 vs. UNLV, 2016
Indiv	
Most Points:	37, Jacob Van vs UNLV, 2016
Most Opponent Pts:	38, Ike Nwamu, UNLV, 2016
Most Rebounds:	10, Rytis Petraitis vs. UNLV, 2023; Zach Kocur vs. UNLV, 2016
Most Assists:	7, AJ Walker vs. SJSU 2019 & Trevor Lyons vs. UNLV 2018
Most Field Goals:	12, Jacob Van vs. UNLV, 2016
Most Three's:	8, Jarvis Croff vs. Utah, 2000
Most Free Throws Made:	11, Jacob Van vs. UNLV, 2016
Most Steals:	7, Tim Anderson vs. SDSU, 2008
Most Blocks:	5, Nikc Jackson vs. UNLV, 2021
Double-Doubles:	3x, most recent: Rytis Petraitis vs. UNLV, 2023 (15 pts, 10 reb)

LAST TWO MEETINGS VS. NEW MEXICO



					,	JIIICI	al Bask	vernai	BOX	5001	e - F	inal									
							Forc													Game Du	ration: 1
NCAA						02/2	24/24 TI					М								Attenda	mce: 15,
*							2023-2	24 Mei	n's Ba	sketb	all										
														Of	fficials	: Gler	n Maybe	erry, T	ommy Joh	nnson, Jan	etta Graf
Air Force - 78		He	cord: 9-		_	-			_						D.			_			
			FG	3P	FT		boun		Fo	-	TP	AS	то	ST		cks	+/-	١		ng By Pe	
NO. Name		Min	M-A	M-A	M-A	OR		тот	PF						BS	BA		151	FG%	15-30	50.0
14 Beau Becker	F		8-17	3-8	0-0	1	5	6	2	1	19	2	1	0	0	2	1		3PT%	3-8	37.5
31 Rytis Petraiti:			6-11	2-3	1-1	1	2	3	4	3	15	2	0	1	1	4	3		FT%	4-5	80
5 Ethan Taylor	G		4-13	3-9	0-0	1	3	4	3	3	11	3	2	2	0	1	1	2 ^{no}	FG%	16-30	53.3
23 Kellan Boylar		38:28	5-7	0-0	0-0	0	3	3	3	3	10	4	3	2	0	0	-4		3PT%	8-17	47.1
24 Jeffrey Mills	G		0-1	0-1	0-0	0	0	0	2	0	0	0	0	0	1	0	-4		FT%	1-2	50
11 Byron Brown		35:36	3-4	0-1	4-6	2	1	3	3	4	10	4	0	0	1	0	5	GN	IFG%	31-60	51.7
3 Luke Kearne		20:04	3-5	2-2	0-0	0	3	3	2	0	8	0	1	1	1	0	3		3PT%	11-25	44.0
51 Wesley Celic	howski	09:26	2-2	1-1	0-0	0	1	1	2	0	5	0	0	0	0	0	0		FT%	5-7	71.4
Team						1	1	2			0		1						Dead I	Ball Rebo	unds: 2
Totals			31-60	11-25	5-7	6	19	25	21	14	78	15	8	6	4	7	1				
												Te	chn	ical	Foul	ls::N	ONE				
New Mexico - 77		Red	cord: 21	1-7 (9-6)																	
			FG	3P	FT	Re	bour	nds	Fo	uls	TP	AS	ОТ	ST	Blo	cks	+/-		Shootin	ng By Pe	eriod
NO. Name		Min	M-A	M-A	M-A	OR	DR	TOT	PF	FD	IF	AS	10	31	BS	BA	T /-		FG%	12-24	50.0
																		1 st	1 0 /0		
15 JT Toppin	F	29:09	2-5	0-0	2-4	2	5	7	2	2	6	0	1	0	2	1	0	1 st	3PT%	2-5	40.0
15 JT Toppin 23 Nelly Joseph	F F	29:09 30:32	2-5 6-8	0-0 0-0	2-4 5-9	2 4	5	7	2	2	6 17	0	0	00	2	1	0	1 st		2-5 10-17	
23 Nelly Joseph 2 Donovan Der	rt G	30:32 35:59	6-8 5-7	0-0 0-0			5	9	2		17 14	0	0	-		1	4	Ĺ	3PT%		58.8
23 Nelly Joseph	rt G	30:32 35:59	6-8	0-0	5-9	4	5	9	2	6	17	0	0	0	3	1	4	Ĺ	3PT% FT%	10-17	58.8 44.4
23 Nelly Joseph 2 Donovan Der	nt G ourn, Jr. G	30:32 35:59 37:34	6-8 5-7	0-0 0-0	5-9 4-5	4 0	5	9	2	6 4	17 14	0	0	0	3	1	4	Ĺ	3PT% FT% FG%	10-17 16-36	58.8° 44.4° 9.1°
23 Nelly Joseph 2 Donovan Der 5 Jamal Mashb 10 Jaelen House 22 Mustapha An	Fourn, Jr. Go e G	30:32 35:59 37:34	6-8 5-7 5-12	0-0 0-0 2-5	5-9 4-5 4-4	4 0 1	5 5 1	9 5 2	1 1 4 1	6 4 4 1	17 14 16 8 12	0 5 0	0 1 3	0 0	3 2 0	1 0 0	4 -1 9	2 ^{nc}	3PT% FT% FG% 3PT%	10-17 16-36 1-11	58.8 44.4 9.1 80
23 Nelly Joseph 2 Donovan Der 5 Jamal Mashb 10 Jaelen House 22 Mustapha An 0 Jemarl Baker	Fourn, Jr. Go	30:32 35:59 37:34 19:33 20:22 08:52	6-8 5-7 5-12 3-11 6-8 0-1	0-0 0-0 2-5 1-6 0-1 0-1	5-9 4-5 4-4 1-1 0-0 0-0	4 0 1 2 3	5 5 1 3 3	9 5 2 5 6	2 1 1 4 1 2	6 4 4 1 1	17 14 16 8 12 0	0 5 0 1 1	0 1 3 3 1 0	0 0 0 0 1	3 2 0 0 0	1 0 0 1 1 0	4 -1 9 6 -9 -15	2 ^{nc}	3PT% FT% FG% 3PT% FT% I FG% 3PT%	10-17 16-36 1-11 8-10	58.8 44.4 9.1 80 46.7
23 Nelly Joseph 2 Donovan Der 5 Jamal Mashb 10 Jaelen House 22 Mustapha An	Fort Gourn, Jr. Goe Gonzil	30:32 35:59 37:34 19:33 20:22	6-8 5-7 5-12 3-11 6-8	0-0 0-0 2-5 1-6 0-1	5-9 4-5 4-4 1-1 0-0	4 0 1 2 3 1 2	5 5 1 3 3 0 1	9 5 2 5 6 1 3	1 1 4 1	6 4 4 1	17 14 16 8 12 0 4	0 5 0 1	0 1 3 3 1 0	0 0 0 0	3 2 0 0	1 0 0 1	4 -1 9 6 -9	2 ^{nc}	3PT% FT% FG% 3PT% FT%	10-17 16-36 1-11 8-10 28-60	58.8° 44.4° 9.1° 80° 46.7° 18.8°
23 Nelly Joseph 2 Donovan Der 5 Jamal Mashb 10 Jaelen House 22 Mustapha An 0 Jemarl Baker	Fort Gourn, Jr. Goe Gonzil	30:32 35:59 37:34 19:33 20:22 08:52	6-8 5-7 5-12 3-11 6-8 0-1	0-0 0-0 2-5 1-6 0-1 0-1	5-9 4-5 4-4 1-1 0-0 0-0	4 0 1 2 3	5 5 1 3 3	9 5 2 5 6	2 1 1 4 1 2	6 4 4 1 1	17 14 16 8 12 0	0 5 0 1 1	0 1 3 3 1 0	0 0 0 0 1	3 2 0 0 0	1 0 0 1 1 0	4 -1 9 6 -9 -15	2 ^{nc}	3PT% FT% FG% 3PT% FT% I FG% 3PT% FT%	10-17 16-36 1-11 8-10 28-60 3-16	58.8° 44.4° 9.1° 80° 46.7° 18.8° 66.7°
23 Nelly Joseph 2 Donovan Der 5 Jamal Mashb 10 Jaelen House 22 Mustapha An 0 Jemarl Baker 3 Tru Washingt	Fort Gourn, Jr. Goe Gonzil	30:32 35:59 37:34 19:33 20:22 08:52	6-8 5-7 5-12 3-11 6-8 0-1	0-0 0-0 2-5 1-6 0-1 0-1 0-3	5-9 4-5 4-4 1-1 0-0 0-0	4 0 1 2 3 1 2	5 5 1 3 3 0 1	9 5 2 5 6 1 3	2 1 1 4 1 2	6 4 1 1 0 3	17 14 16 8 12 0 4	0 5 0 1 1	0 1 3 3 1 0	0 0 0 0 1	3 2 0 0 0	1 0 0 1 1 0	4 -1 9 6 -9 -15	2 ^{nc}	3PT% FT% FG% 3PT% FT% I FG% 3PT% FT%	10-17 16-36 1-11 8-10 28-60 3-16 18-27	58.8 44.4 9.1 80 46.7 18.8 66.7
23 Nelly Joseph 2 Donovan Der 5 Jamal Mashb 10 Jaelen House 22 Mustapha An 0 Jemarl Baker 3 Tru Washingt	Fort Gourn, Jr. Goe Gonzil	30:32 35:59 37:34 19:33 20:22 08:52	6-8 5-7 5-12 3-11 6-8 0-1 1-8	0-0 0-0 2-5 1-6 0-1 0-1 0-3	5-9 4-5 4-4 1-1 0-0 0-0 2-4	4 0 1 2 3 1 2	5 5 1 3 3 0 1	9 5 2 5 6 1 3	2 1 1 4 1 2 1	6 4 1 1 0 3	17 14 16 8 12 0 4	0 5 0 1 1 0 2	0 1 3 3 1 0 1 0	0 0 0 0 1 0 2	3 2 0 0 0 0 0	1 0 0 1 1 0 0	4 -1 9 6 -9 -15 1	2 ^{nc}	3PT% FT% FG% 3PT% FT% I FG% 3PT% FT%	10-17 16-36 1-11 8-10 28-60 3-16 18-27	58.8° 44.4° 9.1° 80° 46.7° 18.8° 66.7°
23 Nelly Joseph 2 Donovan Der 5 Jamal Mashb 10 Jaelen House 22 Mustapha An 0 Jemarl Baker 3 Tru Washingt	Fort Gourn, Jr. Goe Gonzil	30:32 35:59 37:34 19:33 20:22 08:52	6-8 5-7 5-12 3-11 6-8 0-1 1-8	0-0 0-0 2-5 1-6 0-1 0-1 0-3	5-9 4-5 4-4 1-1 0-0 0-0 2-4	4 0 1 2 3 1 2 2	5 5 1 3 3 0 1 0 23	9 5 2 5 6 1 3 2	2 1 1 4 1 2 1	6 4 1 1 0 3	17 14 16 8 12 0 4	0 5 0 1 1 0 2	0 1 3 3 1 0 1 0	0 0 0 0 1 0 2	3 2 0 0 0 0 0	1 0 0 1 1 0 0	4 -1 9 6 -9 -15 1	2 ^{nc}	3PT% FT% FG% 3PT% FT% I FG% 3PT% FT%	10-17 16-36 1-11 8-10 28-60 3-16 18-27	58.8° 44.4° 9.1° 80° 46.7° 18.8° 66.7°
23 Nelly Joseph 2 Donovan Der 5 Jamal Masht 10 Jaelen Houst 22 Mustapha An 0 Jemarl Baker 3 Tru Washingt Team Totals	nt G ourn, Jr. G o G nzil r Jr. on	30:32 35:59 37:34 19:33 20:22 08:52 17:59	6-8 5-7 5-12 3-11 6-8 0-1 1-8	0-0 0-0 2-5 1-6 0-1 0-1 0-3 3-16	5-9 4-5 4-4 1-1 0-0 0-0 2-4 18-27	4 0 1 2 3 1 2 2	5 5 1 3 3 0 1 0 23	9 5 2 5 6 1 3 2 40	2 1 1 4 1 2 1	6 4 4 1 1 0 3	17 14 16 8 12 0 4 0 77	0 5 0 1 1 0 2	0 1 3 3 1 0 1 0	0 0 0 0 1 0 2	3 2 0 0 0 0 0 7	1 0 0 1 1 0 0	4 -1 9 6 -9 -15 1	2 ^{nc}	3PT% FT% FG% 3PT% FT% I FG% 3PT% FT%	10-17 16-36 1-11 8-10 28-60 3-16 18-27	58.8° 44.4° 9.1° 80° 46.7° 18.8° 66.7°
23 Nelly Joseph 2 Donovan Der 5 Jamal Rahel 10 Jaelen House 22 Mustapha An 0 Jemari Baket 3 Tru Washingt Team Totals	nt G purn, Jr. G puri, Jr. G puril Jr. pon	30:32 35:59 37:34 19:33 20:22 08:52 17:59	6-8 5-7 5-12 3-11 6-8 0-1 1-8 28-60	0-0 0-0 2-5 1-6 0-1 0-3 3-16	5-9 4-5 4-4 1-1 0-0 0-0 2-4 18-27	4 0 1 2 3 1 2 2	5 5 1 3 3 0 1 0 23	9 5 2 5 6 1 3 2 40	2 1 1 4 1 2 1	6 4 4 1 1 0 3	17 14 16 8 12 0 4 0 77	0 5 0 1 1 0 2	0 1 3 3 1 0 1 0 10	0 0 0 0 1 0 2	3 2 0 0 0 0 0 7	1 0 0 1 1 0 0 4	4 -1 9 6 -9 -15 1	2 ^{nc}	3PT% FT% FG% 3PT% FT% I FG% 3PT% FT%	10-17 16-36 1-11 8-10 28-60 3-16 18-27	58.8° 44.4° 9.1° 80° 46.7° 18.8° 66.7°
23 Nelly Joseph 2 Donovan Der 5 Jamal Mashli 10 Jaelen House 22 Mustapha An 0 Jemarl Baker 3 Tru Washingt Team Totals Biggest lead Best Scoring Run	For the term of th	30:32 35:59 37:34 19:33 20:22 08:52 17:59	6-8 5-7 5-12 3-11 6-8 0-1 1-8 28-60	0-0 0-0 2-5 1-6 0-1 0-3 3-16 Points Turnov	5-9 4-5 4-4 1-1 0-0 0-0 2-4 18-27	4 0 1 2 3 1 2 2 17	5 5 1 3 3 0 1 0 23	9 5 2 5 6 1 3 2 40	2 1 1 4 1 2 1 14 14	6 4 4 1 1 0 3	17 14 16 8 12 0 4 0 77	0 5 0 1 1 0 2 9 Te	0 1 3 3 1 0 1 0 10 echn	0 0 0 0 1 0 2 3 ical	3 2 0 0 0 0 0 7 Foul	1 0 0 1 1 0 0 4	4 -1 9 6 -9 -15 1	2 ^{nc}	3PT% FT% FG% 3PT% FT% I FG% 3PT% FT%	10-17 16-36 1-11 8-10 28-60 3-16 18-27	58.8° 44.4° 9.1° 80° 46.7° 18.8° 66.7°
23 Nelly Joseph 2 Donovan Der 5 Jamal Marib 10 Jaeien Houst 22 Mustapha An 0 Jemarl Baker 3 Tru Washingt Team Totals Biggest lead Best Scoring Rur Lead Changes	Fint G Surr, Jr. G S Sizil - Jr. Son - AFA - 7 (2 nd 13:16) - 7(1 st 11:03) - 9	30:32 35:59 37:34 19:33 20:22 08:52 17:59	6-8 5-7 5-12 3-11 6-8 0-1 1-8 28-60	0-0 0-0 2-5 1-6 0-1 0-1 0-3 3-16 Points Turnov Paint Second	5-9 4-5 4-4 1-1 0-0 0-0 2-4 18-27 from vers	4 0 1 2 3 1 2 2 17	5 5 1 3 3 0 1 0 23 AFA 8 38	9 5 2 5 6 1 3 2 40 7 4 2	2 1 1 4 1 2 1 14 14	6 4 4 1 1 0 3	17 14 16 8 12 0 4 0 77	0 5 0 1 1 0 2	0 1 3 3 1 0 1 0 10	0 0 0 0 1 0 2 3 ical	3 2 0 0 0 0 0 7 Foul	1 0 0 1 1 0 0 4	4 -1 9 6 -9 -15 1	2 ^{nc}	3PT% FT% FG% 3PT% FT% I FG% 3PT% FT%	10-17 16-36 1-11 8-10 28-60 3-16 18-27	58.8° 44.4° 9.1° 80° 46.7° 18.8° 66.7°
23 Nelly Joseph 2 Donovan Der 5 Jamal Marit 10 Jaelen House 22 Mustapha An 0 Jemari Bake 3 Tru Washingt Team Totals Biggest lead Best Scoring Run	For the term of th	30:32 35:59 37:34 19:33 20:22 08:52 17:59	6-8 5-7 5-12 3-11 6-8 0-1 1-8 28-60	0-0 0-0 2-5 1-6 0-1 0-3 3-16 Points Turnov	5-9 4-5 4-4 1-1 0-0 0-0 2-4 18-27	4 0 1 2 3 1 2 2 17	5 5 1 3 3 0 1 0 23	9 5 2 5 6 1 3 2 40	2 1 1 4 1 2 1 14 14 14	6 4 4 1 1 0 3 21	17 14 16 8 12 0 4 0 77	0 5 0 1 1 0 2 9 Te	0 1 3 3 1 0 1 0 10 echn	0 0 0 0 1 0 2 3 iical	3 2 0 0 0 0 0 7 Foul	1 0 0 1 1 0 0 4	4 -1 9 6 -9 -15 1	2 ^{nc}	3PT% FT% FG% 3PT% FT% I FG% 3PT% FT%	10-17 16-36 1-11 8-10 28-60 3-16 18-27	40.05 58.85 44.45 9.15 805 46.75 18.85 66.79

LAST 10 MEETINGS VS. NEW MEXICO

Date	Location Score	AF leading Scorer	UNM Leading Scorer	AF FG-%	3PT-%	FT-%	UNM FG-%	3PT-%	FT-%
1-11-20	Albuquerque (NM 84-78)	Lavelle Scottie - 26	Jaquan Lyle - 20	30-71/42.3	8-28/28.6	10-14/71.4	30-52/57.7	6-17/35.3	18-25/72.0
2-26-20	USAFA (AF 60-58)	Lavelle Scottie - 16	Jaquan Lyle - 18	23-60/38.3	10-25/40.0	4-8/50.0	20-56/35.7	9-28/32.1	9-13/69.2
2-22-21	USAFA (NM 73-65)	AJ Walker - 26	Makuach Maluach - 22	23-54/42.6	6-24/25.0	13-19/68.4	30-51/58.8	2-9/22.2	11-16/68.8
2-24-21	USAFA (AF 62-55)	Joseph Octave - 18	Makuach Maluach - 20	22-52/42.3	4-13/30.8	14-20/70.0	20-50/40.0	5-20/25.0	10-18/55.6
2-5-22	USAFA (NM 91-77)	Jake Heidbreder - 20	Jaelen House - 42	26-57/45.6	7-21/33.3	18-24/75.0	33-56/58.9	8-16/50.0	17-21/81.0
2-26-22	Albuquerque (NM 69-65)	Joseph Octave - 18	Jamal Mashburn Jr 24	24-53/45.3	4-17/23.5	13-23/56.5	21-54/38.9	2-16/12.5	25-30/83.3
1-27-23	Albuquerque (NM 81-73)	Rytis Petraitis - 19	Jamal Mashburn Jr 24	26-55/47.3	9-26/34.6	12-15/80.0	28-53/52.8	5-17/29.4	20-26/76.9
2-10-23	USAFA (AF 89-77)	Jake Heidbreder - 26	Jamal Mashburn Jr 32	35-53/66.0	9-17/52.9	10-16/62.5	28-55/50.9	7-15/46.7	14-22/63.6
1-20-24	USAFA (UNM 85-66)	Beau Becker - 23	JT Toppin -25	25-63/47.2	7-22/31.8	9-19/47.4	35-64/54.7	4-19/21.1	11-14/78.6
2-16-24	Albuquerque (AF 78-77)	Beau Becker - 19	Nell Joseph - 17	31-60/51.7	11-25/44.0	5-7/71.4	28-60/46.7	3-16/18.8	18-27/66.7

AIR FORCE CAREER VS. NEW MEXICO

Player	G-GS	MIN/Avg.	Points/Avg.	FG-%	3FG-%	FT-%	Reb./Avg.	Assists/Avg.	Highs P/R/A
Chase Beasley	2-0	10/5.0	0/0.0	0-0/0.0	0-0/0.0	0-2/0.0	0/0.0	0/0.0	0/0/0
Beau Becker	4-4	112/28.0	69/17.3	29-53/54.7	10-25/40.0	1-2/50.0	13/3.3	12/3.0	23/6/6
Wesley Celichowski	1-0	9/9.0	5/5.0	2-2/100	1-1/100	0-0/0.0	1/1.0	0/0.0	5/1/0
Kellan Boylan	3-3	75/25.0	19/6.3	8-12/66.7	1-2/50.0	2-3/66.7	7/3.5	6/3.0	10/4/4
Byron Brown	3-1	38/19.0	10/5.0	3-4/75.0	0-1/0.0	4-6/66.7	3/1.5	4/2.0	10/3/4
Kolby Gilles	1-0	3/3.0	0/0.0	0-0/0.0	0-0/0.0	0-0/0.0	0/0.0	0/0.0	0/0/0
Luke Kearney	2-0	23/11.5	8/4.0	3-5/60.0	2-2/100.0	0-0/0.0	4/2.0	1/0.5	6/3/1
Jeffrey Mills	5-4	100/20.0	13/2.6	6-17/35.3	0-5/0.0	1-4/25.0	16/3.2	13/2.6	8/9/6
Rytis Petraitis	4-4	127/31.8	64/16.0	21-39/53.9	6-10/60.0	16-27/59.3	24/6.0	11/2.8	19/11/4
Brady Ruggles	1-0	2/2.0	0/0.0	0-0/0.0	0-0/0.0	0-0/0.0	0/0.0	0/0.0	0/0/0
Ethan Taylor	5-5	163/32.6	51/10.2	18-46/37.1	10-27/37.0	5-8/62.5	15/3.0	20/4.0	17/4/6

70-72

THE SERIES

Air Force and New Mexico are meeting for the 94th time overall. The Lobos hold a 66-27 overall lead in the series.

- Air Force is 20-25 at the Academy, 5-38 at UNM and 2-3 in neutral site games.
- The two teams last met at MW tourney in 2015.
- The teams first played Dec. 7, 1957 in Albuquerque. The Falcons won the game, 68-50.

RECAPPING FIRST TWO GAMES

Game 1 - Jan. 20, 2024

Air Force men's basketball (7-10, 0-5 MW) fell to (RV/RV) New Mexico (15-3, 4-2 MW), 85-66, in Mountain West play Saturday afternoon at Clune Arena. Junior Beau Becker led Air Force with 23 points.

New Mexico scored 54 points in the paint and Air Force committed 18 turnovers, which led to 26 points for the Lobos.

Air Force led early at 12-9 seven minutes into the game. New Mexico took control of the game with a 13-0 run to go ahead 22-12 at the 10:22 mark. The Lobos forced 11 turnovers and scored 16 points off turnovers and went to halftime leading 44-24.

The Falcons played better in the second half, out-scoring the Lobos 42-41. Unfortunately, Air Force was only able to get to within 13 points of the Lobos in the second half. After shooting 35 percent from the field in the opening half, the Falcons shot 59 percent from the field in the second half.

JT Toppin led five New Mexico players in doubles figures scoring with 25 points and 13 rebounds. Jamal Mashburn Jr. added 13 points. Mustapha Amzil and Tru Washington scored 11 points each.

Becker was 10 of 18 shooting from the field and tied a career-high with six assists. Sophomore Rytis Petraitis scored 18 points and four rebounds. Junior Jeffrey Mills added eight points, a career-high nine rebounds and three steals. Sophomore Kellan Boylan added nine points and

Game 2 - Jan. 20, 2024

Air Force pulled off a 78-77 win at New Mexico in Mountain West play Saturday afternoon in front of a crowd of 15,011 at the Pit. Rytis Petraitis hit the game-winning three with seven seconds left to lift Air Force to its first win at The Pit since 2007.

With the win, Air Force snapped a 13-game losing streak to the Lobos at The Pit.

In a back-and-forth battle that featured nine lead changes, Air Force battled back late to take the win. An 11-0 run by New Mexico erased a sixpoint lead and had the Falcons trailing by five with 4:30 to play.

Air Force quickly tied the game back up with a basket by Petraitis and a three by Ethan Taylor to make it 70-70 with 3:12 to play.

2-6-86

Albuquerque

Jamal Mashburn Jr. then followed with back-to-back baskets to put New Mexico up by four with under two minutes to play. The Falcons kept it close with another three by Taylor and a bucket by Byron Brown, sandwiched around a UNM bucket, to make it a one-point New Mexico lead with 58 seconds to play.

Following a free throw that put the Lobos up two, Beau Becker was able to swing the ball to a wide open Petraitis, who calmly drilled the three from the top of the arc to give the Falcons the lead. Air Force was able to withstand a last second shot by New Mexico to pull out a rare win in Albuquerque. It was just the program's 5-ever win at The Pit.

Air Force shot 52 percent of the day and committed just eight turnovers. Becker led five Falcons in double-figures with 19 points and six rebounds. Petraitis scored 15 points to go with three rebounds. Kellan Boylan scored 10 points and had four assists.

Taylor scored 11 points, adding three rebounds three assists and two steals. Taylor made three three's to give him 77 on the season, moving him into fifth all-time at Air Force for most three's made in a season.

The Air Force bench provided much-needed help with 23 points. Byron Brown led the reserves with 10 points and four assists. Freshmen Luke Kearney and Wesley Celichowski also played impact minutes, with Kearny hitting a pair of three's to go with eight points. Celichowski scored five points, making his first-career three as well.

New Mexico had four in double figures, led by forward Nelly Joseph, who scored 17 pts and blocked three shots. Mashburn Jr. added 16 pts.

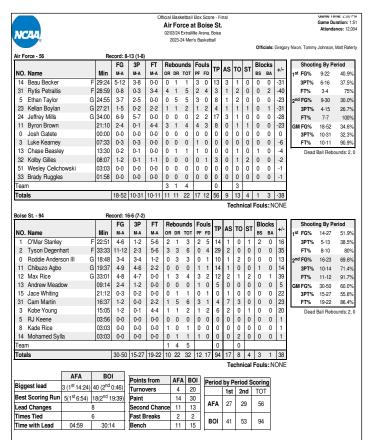
Series History vs. New Mexico

12-7-57	Albuquerque	W	68-50	
1-30-60	Denver%	W	70-66	
12-1-60	USAFA	W	85-73	
2-7-62	Albuquerque	W	62-56	
2-11-67	USAFA (OT)	L	64-73	
1-3-68	Albuquerque	L	60-88	
2-7-70	USAFA	L	61-64	
1-11-71	Albuquerque	L	66-73	
1-22-81	USAFA	L	37-38	
2-28-81	Albuquerque	L	69-79	
1-8-82	Albuquerque	L	61-68	
2-27-82	USAFA	W	64-59	
1-17-83	Albuquerque	L	76-89	
2-10-83	USAFA	W	61-52	
1-19-84	USAFA	L	47-57	
2-20-84	Albuquerque	L	48-49	
1-12-85	Albuquerque	L	50-91	
2-1-85	USAFA	L	52-58	

Category/NCAA Rank (As of March 10)	Air Force	NCAA/MW	New Mexico	NCAA
		Rankings		Rankings
Games Played	30		31	
Points/Game	66.5	321/11	82.6	18/1
Scoring Defense	72.0	179/8	71.7	170/7
Scoring Margin	-5.5	310/10	+10.8	24/1
Field Goal Percentage	45.5	127/7	46.3	79/4
Field Goal Percentage Defense	47.5	338/11	43.2	146/5
Free Throw Percentage	68.2	301/10	70.6	236/8
Free Throws Made/Game	10.5	340/10	15.5	71/6
3-Pt Field Goal Percentage	36.5	52/3	33.9	188/7
3-Pt Field Goals Made/Game	8.9	45/1	6.7	244/10
3-Pt Field Goal Percentage Defense	36.9	332/9	31.3	41/3
Rebounds/Game	28.2	350/11	39.2	33/1
Rebound Margin	-4.1	320/10	+4.3	53/3
Blocks/Game	3.9	103/4	4.9	26/1
Assists/Game	14.6	95/5	14.8	87/4
Turnovers/Game	11.9	185/9	10.2	39/1
Assist-to-Turnover Ratio	1.2	126/6	1.5	39/4
Steals/Game	6.5	169/5	8.9	19/1

2-6-86	Albuquerque	L	70-72
2-22-86	USAFA	W	66-64
1-17-87	USAFA	L	65-80
2-28-87	Albuquerque	L	73-80
1-8-88	Albuquerque	L	67-80
2-4-88	USAFA	W L	65-58
2-11-89 2-25-89	Albuquerque USAFA	L	67-79
		L	73-80
3-9-89	Salt Lake City\$	L	60-74 44-61
1-27-90 2-28-90	Albuquerque USAFA	Ĺ	54-62
12-31-90	Albuquerque	Ĺ	55-92
2-28-91	USAFA	Ĺ	56-66
1-11-92	Albuquerque	Ĺ	63-78
2-29-92	USAFA	Ĺ	55-70
1-9-93	Albuquerque	Ĺ	43-63
2-27-93	USAFA	Ĺ	60-80
1-8-94	USAFA	Ĺ	54-80
2-24-94	Albuquerque	Ĺ	71-90
1-4-95	Albuquerque	Ĺ	72-86
3-4-95	USAFA	W	59-58
1-4-96	USAFA	L	49-61
2-29-96	Albuquerque	Ĺ	55-67
1-3-97	Albuquerque	Ĺ	59-92
2-14-97	USAFA	Ĺ	72-96
1-22-00	Albuquerque	Ĺ	72-89
2-12-00	USAFA	Ĺ	67-81
1-13-01	Albuquerque	Ĺ	52-59
2-10-01	USAFA	W	53-49
1-14-02	Albuquerque	L	47-50
2-9-02	USAFA	W	47-44
2-8-03	Albuquerque	L	59-73
3-8-03	USAFA	W	68-60
1-17-04	Albuquerque	W	68-42
2-14-04	USAFA	W	51-50
1-15-05	USAFA	W	64-62
2-14-05	Albuquerque	Ĺ	52-63
1-21-06	Albuquerque	Ĺ	59-62
2-22-06	USAFA	W	51-46
1-9-07	USAFA	W	65-57
2-10-07	Albuquerque	W	60-51
1-19-08	Albuquerque	Ĺ	44-59
2-20-08	USAFA	Ĺ	51-68
1-10-09	Albuquerque	Ĺ	53-78
2-11-09	USAFA	Ĺ	66-76
1-20-10	USAFA	Ĺ	50-73
2-20-10	Albuquerque	Ĺ	56-59
3-11-10	Las Vegas&	Ĺ	69-75
2-1-11	USAFA	Ĺ	61-75
3-5-11	Albuquerque	L	61-66
1-31-12	USAFA	L	42-81
2-29-12	Albuquerque	L	56-86
3-8-12	Las Vegas&	L	64-79
2-6-13	Albuquerque	L	58-81
3-9-13	USAFA	W	89-88
3-5-14	Albuquerque	L	52-80
1-14-15	Albuquerque	L	48-60
2-4-15	USAFA	W	53-49
3-11-15	Las Vegas&	W	68-61
1-27-16	Albuquerque	L	55-84
2-20-16	USAFA	W	76-72
2-8-17	USAFA	L	67-74
12-27-17	Albuquerque	L	58-87
2-10-18	USAFA	W	100-92
1-2-19	USAFA	L	58-65
1-11-20	Albuquerque	L	78-84
2-26-20	USAFA	W	60-58
2-22-21	USAFA	L	65-73
2-24-21	USAFA	W	62-55
2-5-22	USAFA	Ĺ	77-91
2-26-22	Albuquerque	Ĺ	65-69
1-27-23	Albuquerque	Ĺ	73-81
2-10-23	USAFA	W	89-77
1-20-24	USAFA	L	66-85
2-16-24	Albuquerque	W	78-77
	er Auditorium Arena		
	ournament		
Q-IVIVVC I	ournament		

LAST TWO MEETINGS VS. BOISE STATE



No. Name	NO. Name Min MA MA MA MA MA MA MA M	NCAA _e						B (Dise Dise Diune A 2023-2	St. a	at Ai	ir F	orce A		,				fi=i=1	Dane 1	1-0-1		ration: 1 lance: 1,0
NO. Name Min MA MA MA MA MA MA MA M	NO. Name	3oise St 79		Re	cord: 2	0-8 (11-	4)											U	TICIAIS:	Handy N	ACCAIL,	Eric Gurry,	Bill Vinov
Moname	No. Name							1					TP	Δς	TΩ	SТ			1/-				eriod
2 Tyson Degenhart F 31:00 6-11 0-1 9-10 2 3 5 2 5 21 2 1 1 0 1 34	2 Tyson Degenhart F 31:00 6-11 0-1 9-10 2 3 5 2 5 2 1 1 1 0 1 34 0 Roddie Anderson III G 19:02 23 0-0 4-5 4-1 3 3 4 3 2 8 2 1 1 0 0 1 34 11 C Mibuzo Agho G 27:50 5-7 4-5 4-4 1 3 4 3 2 8 2 1 1 0 0 0 0 1 12 Max Rice G 25:31 1-7 1-7 0-0 0 2 2 2 0 3 0 1 0 0 0 0 15 12 Max Rice G 25:31 1-7 1-7 0-0 0 2 2 2 0 3 0 0 1 0 0 0 0 0 15 Jace Whiting 18:53 3-4 1-2 0-0 0 1 1 0 0 0 1 0 0																			1.		9-23	39.19
0 Roddle Anderson III	0 Roddle Anderson III							Ι.		_	1 .						-	-		-			12.59
11 Chibuzo Agbo	11 Chibuzo Agbo				-		9-10	2		-					1	1	0		-			9-11	81.89
12 Max Rice G 25.31 1-7 1-7 0-0 0-1 2-2 2-0 0-1 0-0 0-1 0-0	12 Max Rice							1 .	-	•			-	_			-	-		2 nd F	G%	15-27	55.69
15 Jace Whiting 18:53 3.4 1.2 0.0 0 1 1 1 0 0 0 7 1 1 0 0 1 0 0 0 9 31 Gam Martin 25:09 1.6 0.0 3.4 2 4 6 0 2 3 5 5 2 2 2 0 1 0 0 0 17 5 RJ Keene 19:17 0-1 0 0 0 0 2 2 3 3 0 0 1 0 0 0 0 0 1 3 Andrew Meadow 04:34 0-0 0.0 0 0 1 1 1 3 0 0 0 1 1 0 0 0 0 0 0 0 0	15 Jace Whiting 18:53 3-4 1-2 0-0 0 1 1 1 0 0 7 7 1 0 1 0 0 9 9 31 Cam Martin 25:09 1-16 0-0 3 42 2 3 0 0 1 0 0 0 0 9 31 Cam Martin 25:09 1-16 0-0 0 0 0 2 2 3 0 0 1 0 0 0 0 0 0 0 17 5 RJ Keene 19:17 0-1 0-1 0-0 0 2 2 3 0 0 1 0 0 0 0 0 0 0 0 17 13 Andrew Meadow 04:34 0-0 0-0 0-0 0 1 1 1 3 0 0 0 1 0 0 0 0 0 0 0 0 1 1 31 Acriew Meadow 04:34 0-0 0-0 0-0 0 1 1 1 0 0 0 0 2 2 0 3 0 0 1 0 0 0 0 0 0 0 0 0 0 0 0 0 0 0								-	-		_		-				-		3	PT%	6-10	60.09
31 Cam Martin 25.09 1-6 0-0 3-4 2 4 6 2 3 8 7 2 2 2 0 1 19 5 FT% 24.27 88.99 5 RJ Keene 19:17 0-1 0-1 0-0 0-0 0 1 1 3 0 0 1 0 0 0 0 0 0 0	31 Cam Martin 25.09 1-6 0-0 3-4 2 4 6 2 3 5 2 2 2 0 1 19 5 RJ Keene 19:17 0-1 0-1 0-1 0-0 0 0 0 2 2 3 5 2 2 2 0 1 19 5 RJ Keene 19:17 0-1 0-1 0-1 0-0 0 0 0 0 0 0 0 0	12 Max Rice	G	25:31	1-7	1-7	0-0	0	2	2		0		-	1	0	0	0	15	F	T%	15-16	93.89
S RJ Keene	5 RJ Keene 19:17 0-1 0-1 0-0 0 0 2 2 3 3 0 0 0 1 0 0 0 0 0 0 17 13 Archaev Meadow 04:34 0-0 0-0 0-0 0-0 1 1 1 3 0 0 0 1 0 0 0 0 0 0 0 0 0 0 0	15 Jace Whiting		18:53	3-4	1-2	0-0	0	1	1					0		0	0	9	GM F	G%	24-50	48.09
13 Andrew Meadow 04.34 0-0 0-0 0-0 0-1 1 3 0 0 1 0 0 0 0 0 4 3 Kobe Young 06.45 1-3 1-2 0-0 0 0 1 1 0 0 0 3 1 0 0 0 0 0 0 8 Kade Rice 01.20 0-0 0 0 0 0 0 0 0 0	13 Andrew Meadow 04.34 0.0 0.0 0.0 0.0 0.1 1 0 0 0 0 0 0 0 0	31 Cam Martin		25:09	1-6	0-0	3-4	2	4	6		3			2	2	0	1	19	3	PT%	7-18	38.99
3 Kobe Young	3 Kobe Young 06.45 1.3 1.2 0.0 0 1 1 0 0 0 3 1 0 1 0 2 8 8 Kade Rice 0120 0.0 0.0 0.0 0 0 0 0 0	5 RJ Keene		19:17	0-1	0-1	0-0	0	2	2	3	0	0	1	0	0	0	0	17	F	T%	24-27	88.99
8 Kade Rice	8 Kade Rice	13 Andrew Mead	ow	04:34	0-0	0-0	0-0	0	1	1	3	0	0	1	0	0	0	0	4	•	Dead	Ball Rebo	unds: 4,
Totals	Totals	3 Kobe Young		06:45	1-3	1-2	0-0	0	1	1	0	0	3	1	0	1	0	2	8				
Totals	Totals	8 Kade Rice		01:20	0-0	0-0	0-0	0	0	0	0	0	0	0	0	0	0	0	2				
NO. Name Min M-A	Technical Fouls: NONE Air Force -48 Record: 9-18 (2-13) Force -48 Force -4	Team						1	0	1			0		0								
NO. Name Min M-A	Technical Fouls: NONE Air Force -48 Record: 9-18 (2-13) Force -48 Force -4	Totals			24-50	7-18	24-27	7	24	31	19	18	79	11	6	6	1	4	31				
No. Name	Min				FG	3P	FT					-	TP	AS .	то	ST			+/-				
31 Rytis Petraitis F 38:40 5-12 2-5 7-8 1 8 9 9 2 8 19 3 2 0 0 1 0 2 9 FT% 2-4 500 5 5 Ethan Taylor G 30:16 3-9 1-6 1-2 1 1 2 5 4 8 8 4 2 2 0 0 0 0 2 21 2 9 9 FT% 3-8 35:09 5 5 Ethan Taylor G 20:32 3-4 1-1 0-2 0 0 0 0 0 0 0 0 0 0 0 0 0 0 0 0 0 0	31 Rytis Petraitis							-												1, ,			
5 Ethan Taylor G 30:16 3-9 1-6 1-2 1 1 2 5 4 8 8 4 2 0 0 0 0 -21 2 2 4 5 6 5 6 5 6 5 6 5 6 6 6 6 6 6 6 6 6 6	S							-	-	-				-		-	-	-		-			
11 Byron Brown G 20.32 3.4 1.1 0.2 0 0 0 0 4 1 7 7 1 3 1 0 1 1.8 3PT% 1.8 12.59 23 Kelala Boylan G 35.32 1.2 1.1 1.2 0 5 5 3 3 4 2 2 1 1 1 0 2 20 0 2 7 3 Luke Kearney 30.28 2.6 0.3 0-0 0 2 2 2 1 1 0 1 0 2 0 0 2 7 51 Wesley Celichowski 18.33 3.4 0.1 0.1 0 1 0 1 1 2 1 6 0 1 0 0 2 0 18 3PT% 5.18 27.88 51 Wesley Celichowski 18.33 3.4 0.1 0.1 0 1 0 1 1 2 1 6 0 1 0 0 0 0 0 0 0 0 0 0 0 0 0 0 0 0	11 Byron Brown G 20:32 3.4 1.1 0.2 0 0 0 0 4 1 7 7 1 3 1 0 1 -18 23 Kellan Boylan G 35:32 1.2 1.1 1.2 0 5 5 3 3 3 4 2 2 1 1 1 0 -2 0 0 0 7 5 1 3 3 1 0 0 1 -18 23 Kellan Boylan G 35:32 1.2 1.2 1.1 1.2 0 5 5 3 3 3 4 2 2 1 1 1 0 0 2 0 0 -2 7 5 1 Wesley Celichowski 18:33 3.4 0.1 0.1 0.1 0 1 0 1 0 1 0 0 0 0 0 0 0 0											-											
23 Kellan Boylan G 35:32 1-2 1-1 1-2 0 5 5 5 3 3 4 2 2 2 1 1 0 0 28 FT% 7-11 63:69 3 1 Uke Keamey 30:28 2-6 0-3 0-0 0 2 2 2 1 1 4 0 1 1 2 0 0 0 27 GMFG% 17:39 43:69 13 Chase Beasley 03:12 0-0 0-0 0-0 0 0 0 0 0 0 0 0 0 0 0 0 0	23 Kellan Boylan G 35.32 1.2 1.1 1.2 0 5 5 5 3 3 4 4 2 2 1 1 1 0 2 28 3 Luke Kearney 3028 2-6 0.3 0.0 0 2 2 2 1 1 4 0 1 2 0 0 2 0 -18 13 Chase Beasley 30:12 0-0 0-0 0 0 0 0 0 0 0 0 0 0 0 0 0 0 0												-			-		-					
3 Luke Kearney 30.28 2-6 0-3 0-0 0 2 2 2 2 1 4 4 0 1 2 0 0 0 2 7 4 51 Wesley Celichowski 18:33 3-4 0-1 0-1 0 1 1 1 2 1 6 0 1 0 2 0 -18 5 5 1 Wesley Celichowski 18:33 3-4 0-1 0-1 0 1 1 1 2 1 6 0 0 1 0 0 0 0 0 0 0 1 3 5 7 5 5 18 27.8 13 Chase Beasley 03:12 0-0 0-0 0 0 0 0 0 0 0 0 0 0 0 0 0 0 0	3 Luke Kearney 30.28 2-6 0.3 0-0 0 2 2 2 1 1 4 0 1 2 0 0 -27 51 Wesley Celichowski 18:33 3-4 0-1 0-1 0 1 1 2 1 6 0 1 1 0 2 0 -0 1 8 39T's 5-13 13 Chase Beasley 30:12 0-0 0-0 0 0 0 0 0 0 0 0 0 0 0 0 0 0 0									-										-			
51 Wesley Celichowski 18:33 3-4 0-1 0-1 0 1 0 1 0 2 1 6 0 1 0 2 0 -18 39T% 5-18 27.89 13 Chase Beasley 03:12 0-0 0-0 0-0 0 0 0 0 0 0 0 0 0 0 0 0 0	51 Wesley Celichowski 18:33 3-4 0-1 0-1 0-1 0 1 1 2 1 6 0 0 1 0 0 2 0 -18 13 03:12 0-0 0-0 0-0 0 0 0 0 0 0 0 0 0 0 0 0 0		G									-											
13 Chase Beasley 03:12 0-0 0-0 0-0 0 0 0 0 0 0 0 0 0 0 0 0 0	13 Chase Beasley 03:12 0-0 0-0 0-0 0-0 0 0 0 0 0 0 0 0 0 0 0								_	-													43.69
32 Kolby Gilles 01:20 0-0 0-0 0-0 0 0 0 0 0 0 0 0 0 0 0 0 0	32 Kolby Gilles 0120 0-0 0							-				•	-	-		-	_	-	-	_			27.89
	Team		y							-		-	-	-	-	-		-		F	Т%	9-15	60.09
	Totals	,		01:20	0-0	0-0	0-0	-	-	,	0	0	-	0		0	0	0	-2		Dead	Ball Rebo	unds: 2,
	Technical Fouls: Coach 2 nd 11:00Taylor 2 nd 7:52	Team						-	_						_								
T-1	BSU AF Biggest lead 31 (2 nd 0.43) 1 (1 st 15:11) Best Scoring Run 12(2 nd 13:01) 5(1 st 62:1) Paint 30 24 Contact C	Totals			17-39	5-18	9-15	2	18	20	20	19	48	10	14	4	4	1	-31				
10tais 17-39 5-18 9-15 2 18 20 20 19 48 10 14 4 4 1 -31	Biggest lead 31 (2 nd 0.43) 1 (1 st 15:11) Points from BSU AF Turnovers 6 7 Points Scoring Run 12(2 nd 13:01) 5(1 st 62:1) Points From BSU AF Points From BSU								Tec	hnic	al F	oul	s:Co	ach 2	nd ₁	1:00	Γaylo	r 2 ⁿ	¹ 7:52				
Technical Fouls:Coach 2 nd 11:00Taylor 2 nd 7:52	Biggest lead 31 (2 nd 0.43) 1 (1 st 15.11) Turnovers 6 7		BSU	Al	=	Point	s from	_	BSI	J	٩F	г	orio -	l by F	lov:	-d C							
Technical Fouls:Coach 2 nd 1:.00Taylor 2 nd 7:52	Best Scoring Run 12(2 nd 13:01) 5(1 st 6:21) Paint 30 24 Popul 20 54 70	Biggest lead	31 (2 nd 0:43)	1 (1 st 1	5:11)			_	_	_		М	erioc	<u> </u>	_								
Technical Fouls:Coach 2 ^{rud} 1:00Taylor 2 ^{rud} 7:52 BSU AF Points from BSU AF Period by Period Scoring Period Scoring		Best Scoring Run	12(2 nd 13:01)	5/1 st 6	3:21)				_	-	_	H			4	na		4					
Technical Fouls: Coach 2 ^{rt-1} 1:00Taylor 2 ^{rt-2} 7:52	Lead Changes 2 Second Change 14 4 200 20 00 100		,	-1 .	,	Seco	nd Cha	ance	14	T	4	1	BSU	28	5	51	79						
Technical Fouls:Coach 2 nd 11:00Taylor 2 nd 7:52	Times Tied 0 Fast Breaks 2 6									_	•	H		\vdash	+	\dashv		-					
Technical Fouls:Coach 2 nd 11:00Taylor 2 nd 7:52	Time with Lead 37:26 00:23 Bench 15 10 AF 26 22 48				23					_	-		ΑF	26	2	22	48						
7 7 7 7	Biggest lead 31 (2 rd 0,43) 1(1 rd 15:11) Points from BSU AF Period by Period Scoring	51 Wesley Celich 13 Chase Beasle 32 Kolby Gilles Team	y	18:33 03:12 01:20	3-4 0-0 0-0 17-39	0-1 0-0 0-0	0-1 0-0 0-0	0 0 0	1 0 0 1	1 0 0 1	2 0 0	1 0 0	6 0 0 0	0 0 0	1 0 0 2	0 0 0	2 0 0	0 0 0	-18 1 -2 -31	3 F	PT% T%	5-18 9-15	6
	BSU AF Biggest lead 31 (2 nd 0.43) 1 (1 nd 15:11) Turnovers 6 7 Paint 30 24 Paint 30 Paint	lotais			17-39	5-18	9-15	2							• •		-	÷	-				
10/48 10 14 4 1 -31	Biggest lead 31 (2 nd 0.43) 1 (st 15:11) Points from BSU AF Turnovers 6 7								Tec	hnic	al F	oul	s:Co	ach 2	nd ₁	1:00	Taylo	r 2 ⁿ	¹ 7:52				
1. 2. 2. 2. 2. 2. 2. 2. 2. 2. 2. 2. 2. 2.	Biggest lead 31 (2 nd 0.43) 1 (1 st 15:11) Points from BSU AF Period by Period Scoring								rec	nnic	ai F	oul	s: Co	ach 2	1	1:00	aylo	ır 2'''	1:52				
Technical Fouls:Coach 2 nd 11:00Taylor 2 nd 7:52	Turnovers 6 7 Total				_	Point	s from		BSI	J	٩F	P	orion	l hy F	Orio	nd S	corii	'n					
Technical Fouls:Coach 2 nd 1:.00Taylor 2 nd 7:52	Best Scoring Run 12(2 nd 13:01) 5(1 st 6:21) Paint 30 24 Popul 20 54 70	Biggest lead	31 (2 nd 0:43)	1 (1 st 1	5:11)				_	_		۲	erio0	<u> </u>	_								
Technical Fouls: Coach 2 nd 11:00Taylor 2 nd 7:52 BSU AF Points from BSU AF Period by Period Scoring		Best Scoring Run	12(2 nd 13:01)	5(1 st 6	3:21)				30	_	_	t.			┿			-					
Technical Fouls:Coach 2 nd 11:00Taylor 2 nd 7:52	Lead Changes 2 Second Chance 14 4 255 25 5 75		,	-1 .	r.£1)			ance				1	BSU	28	5	51	79						
Technical Fouls:Coach 2 nd 11:00Taylor 2 nd 7:52					-					_	•	H		-	+			4					
Technical Fouls: Coach 2 ^{ricd} 11:00Taylor 2 ^{ricd} 7:52	AE 26 22 49				20					_	-		ΑF	26	2	22	48						

LAST 10 MEETINGS VS. BOISE STATE

<u>Date</u>	Location Score	AF leading Scorer	BSU Leading Scorer	AF FG-%	3PT-%	FT-%	BSU FG-%	3PT-%	FT-%
3-9-19	Boise (BSU 80-52)	Lavelle Scottie - 10	Derrick Alston - 22	18-49/36.7	6-22/27.3	10-11/90.9	30-59/50.8	12-31/38.7	8-11/72.7
1-15-20	USAFA (AF 85-78)	Lavelle Scottie - 21	Abu Kigab - 20	27-54/50.0	5-16/31.3	26-30/86.7	29-60/48.3	10-30/33.3	10-13/76.9
2-11-20	Boise (BSU 74-57)	Lavelle Scottie - 16	Justinian Jessup - 18	20-48/41.7	6-24/25.0	11-16/68.8	27-64/42.2	7-29/24.1	13-15/86.7
1-6-21	Boise (BSU 78-59)	AJ Walker - 16	Derrick Alston - 16	23-49/46.9	5-21/23.8	8-12/66.7	26-54/48.1	10-22/45.5	16-18/88.9
1-8-21	Boise (BSU 80-69)	AJ Walker - 23	Abu Kigab - 25	24-45/53.3	9-20/45.0	12-13/92.3	31-59/52.5	7-17/64.7	11-17/64.7
1-22-22	Boise (BSU 62-56)	Nikc Jackson - 17	Tyson Degenhart - 19	22-43/51.2	6-13/46.2	6-14/42.9	19-39/48.7	5-14/35.7	19-32/59.4
2-16-22	USAFA (BSU 85-59)	AJ Walker - 19	Marcus Shaver Jr 20	23-51/45.1	7-24/29.2	6-9/66.7	33-48/68.8	10-18/55.6	9-9/100
1-31-23	USAFA (BSU 59-52)	Rytis Petraitis - 20	Max Rice - 22	20-51/39.2	4-24/16.7	8-10/80.0	22-51/43.1	7-22/31.8	8-9/88.9
2-3-24	Boise (BSU 94-56)	Jeffrey Mills - 17	Tyson Degenhart - 29	18-52/34.6	10-31/32.2	10-11/90.9	30-50/60.0	15-27/55.6	19-22/86.4
2-27-24	USAFA (BSU79-48)	Rytis Petraitis - 19	Tyson Degenhart - 21	17-39/43.6	5-18/27.8	9-15/60.0	24-50/48.0	7-18/38.9	24-27/88.0

AIR FORCE CAREER VS. BOISE STATE

Player	G-GS	MIN/Avg.	Points/Avg.	FG-%	3FG-%	FT-%	Reb./Avg.	Assists/Avg.	Career High Pts/Reb/Ast
Chase Beasley	2-0	17/15.7	0/0.0	0-2/0.0	0-1/0.0	0-0/0.0	1/0.5	0/0.0	0/1/0
Beau Becker	3-3	83/27.7	16/5.3	6-21/22.2	4-14/30.8	0-0/0.0	11/3.7	4/1.3	13/10/3
Kellan Boylan	2-2	63/31.5	9/4.5	2-7/28.6	1-3/33.3	3-4/75.0	7/3.5	3/1.5	4/5/2
Byron Brown	3-1	44/14.7	15/5.0	5-8/62.5	1-2/50.0	4-6/66.7	4/1.3	1/0.3	8/4/1
Wesley Celichowski	2-0	22/11.0	6/3.0	3-4/75.0	0-1/0.0	0-1/0.0	1/0.5	0/0.0	0/0/0
Corbin Green	1-0	6/6.0	0/0.0	0-1/0.0	0-0/0.0	0-0/0.0	0/0.0	1/1.0	0/0/0
Kolby Gilles	2-0	9/4.5	3/1.5	1-2/50.0	0-1/0.0	0-0/1.0	0/0.0	0/0.0	3/0/0
Luke Kearney	2-0	38/19.0	4/2.0	2-9/22.2	0-6/0.0	0-0/0.0	2/1.0	0/0.0	4/2/0
Jeffrey Mills	4-2	105/28.3	31/7.8	12-22/54.5	6-13/46.2	1-3/33.3	6/1.5	10/2.5	17/3/5
Rytis Petraitis	3-3	108/36.0	52/17.3	13-32/40.6	3-9/33.3	13-16/81.3	17/5.7	5/1.7	20/9/3
Brady Ruggles	1-0	2/2.0	0/0.0	0-0/0.0	0-0/0.0	0-0/0.0	0/0.0	0/0.0	0/0/0
Ethan Taylor	5-5	157/31.4	33/6.6	14-41/34.1	4-21/19.0	1-3/33.3	19/3.8	10/2.0	9/6/4

THE SERIES

Air Force and Boise State are meeting for the 26th time overall and 25th time as conference foes. Boise State leads the overall series, 19-6. Air Force is 5-6 at home, 1-12 in Boise and 0-1 in neutral site games. Boise State won the lone meeting last year.

The teams first played in the Albertson's Classic in Boise on Dec. 27, 1991 resulting in a Boise State victory, 77-68.

RECAPPING SERIES

Game 1 - Jan. 31, 2023

Air Force fell 94-56 at Boise State in Mountain West play Saturday night at ExtraMile Arena. Jeffrey Mills led Air Force with 17 points.

Boise State shot 60 percent from the field and 56 from three point range. Forward Tyson Degenhart scored a career-high 29 points to lead five Broncos in double-figures scoring.

Air Force went back-and-forth with Boise State for much of the first half, with the lead changing hands eight times. The Falcons led 27-25 at the 6:54 mark before the Broncos took control of the game with a 16-0 run to end the half

Mills tied his career-high for points. He made a career-high five three's on six attempts.

Beau Becker added 13 points, making three three's. Byron Brown led the bench with eight points and four rebounds.

Ethan Taylor and Rytis Petraitis had teamhigh's of five rebounds each. Freshman Wesley Celichowski made his collegiate debut for the Falcons, logging three minutes in reserve.

Game 2 - Feb. 27, 2024

Air Force men's basketball fell 79-48 to (RV/RV) Boise State in Mountain West play Tuesday night at Clune Arena. Sophomore Rytis Petraitis led the Falcons with 19 points and nine rebounds.

The first half was a defensive battle, with the Falcons trailing by just two at 28-26 at the break. Air Force held Boise State to 39 percent from the field and 13 percent from 3-pt range in the 1st half.

Things turned in the second-half, when a 17-1 run turned a two-point lead into a 19-point lead for Boise State in the second half. With the score 32-30, the Falcons went scoreless for over seven minutes to fall into the big hole.

Air Force struggled to find its offense in the second half, shooting just 35 percent from the field in the 2nd half, including 12 percent from 3.

Ethan Taylor was Air Force's second-leading scorer with eight points. Taylor made one three, giving him 78 for the season to move him into fourth-place for three's in a season at Air Force and the most since Tim Keller made 78 in 2002-03.

Byron Brown scored seven points in 21 foul-plagued minutes. Wesley Celichowski led the Falcon bench with six points and a career-high two blocked shots.

Boise State had three in double figures, led by forward Tyson Degenhart, who scored 21 points. Guard Chibuzo Agbo scored 17 and forward O'Mar Stanley added 15.

Series History vs. Boise State

Date	Site	Res	ult
12-27-91	Boise\$	L	68-77
1-14-12	Boise	W	74-59
2-11-12	USAFA	L	61-72
1-19-13	USAFA	W	91-80
2-20-13	Boise	L	65-77
1-29-14	Boise	L	58-69
3-8-14	USAFA (OT)	W	64-61
1-24-15	USAFA	L	68-77
2-11-15	Boise	L	42-67
3-12-15	Las Vegas&	L	68-80
2-6-16	USAFA	W	61-53
2-11-17	Boise	L	66-76
3-4-17	USAFA	L	98-70
1-27-18	USAFA	L	64-70
<u>2-17-18</u>	Boise	L	52-76
1-22-19	USAFA	W	74-60
3-9-19	Boise	L	52-80
1-15-20	USAFA	W	85-78
2-11-20	Boise	L	57-74
1-6-21	Boise	L	59-78
1-8-21	Boise	L	69-80
1-18-22	Boise	L	56-62
2-16-22	USAFA	L	59-85
1-31-23	USAFA	L	52-59
2-3-24	Boise	L	56-94
2-27-24	USAFA	L	48-79

- \$ Albertson's Classic
- & MWC Tournament

Inside the Mountain West

2023-24 Mountain West Standings (as of 3/9/24)

Team	MW	All	L10	Str
Utah State (22/22)	14-4	26-5	7-3	W5
Nevada (RV/RV)	13-5	26-6	9-1	W7
Boise State (RV/RV)	13-5	22-9	7-3	W1
UNLV	12-6	19-11	8-2	L1
San Diego St. (21/19)	11-7	22-9	6-4	L2
New Mexico (RV/)	10-8	22-9	4-6	L1
Colorado State (RV/)	10-8	22-9	6-4	W2
Wyoming	8-10	15-16	3-7	W2
Fresno State	4-14	11-20	2-8	L7
San Jose St.	2-16	9-22	1-9	L6
Air Force	2-16	9-21	1-9	L4

AF in MW Rankings

Beau Becker	
Field Goal Percentage48.9	7th
3 pt Made Per Game2.4	3rd
Three's Made72	5th
Jeffrey Mills	
Assist/Turnover Ratio2.53	5th
Minutes33.9	9th
Rytis Petraitis	
Scoring15.2	8th
Field Goal Percentage47.4	9th
Assists3.8	8th
Steals1.65	2nd
Blocked Shots0.91	9th
Ethan Taylor	
3 pt FG Pct36.3	2nd
3 pt made83	2nd
3 pt made per game2.77	1st
Minutes Played37.4	1st

AF in NCAA Rankings - All Games (As of 3/1/24)

Ethan Taylor		
Minutes Per Game	37.35	6th
3 pt Attempts	228	49th
3 pt made per game	2.77	44th
Total Three's	83	56th

2023 MW Predicted Order of Finish

2023 MW Fredicted Order OFFIMISH			
Rk	Team (First-Place Votes)	Pts.	
1.	San Diego State (25)	333	
2.	Boise State (4)	299	
3.	New Mexico (1)	278	
4.	Nevada (1)	240	
5.	Colorado State	218	
6.	UNLV	199	
7.	San José State	124	
8.	Fresno State	115	
9.	Utah State	105	
10.	Wyoming	74	
11.	Air Force	61	

LAST TIME OUT

Air Force men's basketball fell 82-73 to Colorado State in its Mountain West and regular season finale Saturday afternoon at Clune Arena. Rytis Petraitis led the Falcons with a career-high 27 pts.

Playing in front of a crowd of 4,647, the biggest crowd at Clune Arena since 2013, the Falcons were unable to maintain a double-digit lead over the Rams.

Air Force went ahead 31-21 with 5:51 left in the first half, utilizing an 8-1 run to jump to the big lead. Colorado State fought back to tie the game up at the half, leaning heavily on senior guard Isaiah Stevens. Stevens scored 22 of his game-high 29 points in the first half, capping the 1st-half with a basket to tie the game before the half at 42-42.

In the second half, Air Force could not slow down the CSU offense, as the Rams shot 73 percent from the field in the second half. Colorado State closed the game by making 10 consecutive field goals. Air Force got the game to within 6 pts with under three minutes to play, but CSU made 4 consecutive baskets to remain ahead for good.

Petraitis went 10 for 15 from the field and also led the team with eight rebounds, four assist and three steals.

Beau Becker added 14 points, making four three's. He finished the regular season with 72 three's, moving him into a tie for 10th most in a season at Air Force.

Freshman Luke Kearney was the third Falcon in double-figures, scoring 11 points. Kearney was a perfect 4 for 4 from the free throw line.

Air Force connected on 9 three's on the day to finish with 163 three's in MW play, which is a new program record for most 3's in a MW season.

The Falcons shot 47 percent from the field, 40 percent from 3 and 80 percent from the line.

Colorado State Postgame Notes

Team Notes

• Air Force starters: Beau Becker (F), Kellan Boylan (G/F), Byron Brown (G), Rytis Petraitis (F), Ethan Taylor (G). This is the fourth time with this starting lineup and the third straight game. Air Force has used four different starting lineups this season. Air Force's announced attendance of 4,647 was the biggest crowd since Nov. 30, 2013, when Air Force had 5,394 fans vs. Colorado.

• Air Force had shooting splits of 47 pct from the field, 40 pct from 3 and 80 percent from the line. • Air Force was over 80 percent shooting from the free throw line for the sixth time this season.

• Air Force out-rebounded CSU 28-24. It was the third time out-rebounding an opponent in MW play and the second-consecutive time vs. CSU. · Air Force made nine three's on the night, giving it 266 on the season, which is the fifth-most in a season at Air Force and most since 2012-13. Its 163 three's in MW play is the most in program history, surpassing the 153 made in 2019-20.

Individual Notes

• Sophomore forward Rytis Petraitis scored a career-high 27 points. It was his fifth time over 20 points this season. His previous high was 26 points against San Jose State. Petraitis also led the Falcons with 8 rebounds, 4 assists and three steals. Petraitis finished with 68 assists in MW play, which is 5th most in a season at Air Force in a MW season. • Freshman forward Luke Kearney scored 11 points to reach double-figures in scoring for the second straight game. He was the top scoring reserve player. Kearney went a perfect 4-4 from the line. · Junior forward Beau Becker scored 14 points. Becker went 4 for 8 from 3-pt range. Becker has 72 three's on the season and moves into a tie for 10th in most 3's in a season at Air Force. His 44 three's in MW play are 6th most in a season at Air Force. • Junior guard Ethan Taylor finished with six points and four assists. He made one three, giving him 83 for the season, which moves him into a tie for second all-time in a season at Air Force with Jarvis Croff (1999-00).

SHOOTING THE THREE BALL

Air Force is amongst the top three-point shooting teams in the nation. The Falcons rank 52nd in the nation in three-point shooting percentage and 45th in three's made per game.

Team 3-PT %/MW/NCAA Rank	.365/3/52
Team 3's PG/MW/NCAA Rank	8.9/1/45

MW Individual	3PG/Rank	3FG%/Rank
Ethan Taylor	2.77/1	36.4/2
Beau Becker	2.4/3	

SCHOOL RECORD FOR THREES IN MW PLAY

Air Force set a program record for most three's made in a season with 163, surpassing the 2020 team's 153 threes.

MOST THREE'S MADE (MW Play)

No.	3FG	Gms.	Season
1.	163	18	2023-24
2.	153	18	2019-20
3.	144	18	2017-18

ONE OF BEST IN MW IN THREE-PT SHOOTING

Air Force is first in three's made and second in three-point shooting team in MW play, averaging 9.1 three's and 36.8 percent from long distance. Air Force has four players shooting over 38 percent from three in MW play.

MW Three Pct.	36.8	2nd
MW Three's P/Game	9.1	1st

Three point percentage (MW Games)

Kellan Boylan	46.7 (14-30)
Jeffrey Mills	44.1 (26-59)
Byron Brown	42.9 (9-21)
Beau Becker	38.9 (44-113)
Ethan Taylor	34.5 (41-119)

SHOT BLOCKING 2ND IN PROGRAM HISTORY

Despite starting nobody taller than 6-foot-7, Air Force is averaging 3.9 blocked shots per game, which ranks 103rd in the nation and 4th in the Mountain West. The Falcons' 116 blocks overall and 56 in MW play are the second most in program history for both categories.

MOST BLOCKED SHOTS - SEASON AT AF

No.	Blks	Gms.	Season
1.	127	32	2022-23
2.	116	30	2023-24
3.	111	26	1993-94

MOST BLOCKED SHOTS (MW Play) AT AF

No.	Blks	Gms.	Season
1.	59	18	2022-23
2.	56	18	2023-24
3.	53	18	2017-18

ROAD WINS

Air Force has five road wins and six road/neutral site wins this season, the most since 2007. Its five road wins are the fourth-most in a season in the Mountain West era.

Most Road and Road/Neutral Wins MW ERA

Year	Road	Road/Neutral Wins
2003-04	8	9
2006-07	6	10
2005-06	6	9
2023-23	5	6

ROAD STREAKS SNAPPED

Air Force has snapped a couple of long-standing road losing streaks this season.

- The Falcons dismantled UNLV 90-58 on Jan. 23 to snap a 14-game losing streak to the Runnin' Rebels at Thomas & Mack center that dated back to 2014. - Air Force won at New Mexico 78-77 on Feb. 24 to snap a 13-game losing streak to the Lobos at The Pit that dated back to 2007.

HOME ROAD SPLITS

Air Force enters the UNM game with a 4-13 home record and 5-8 mark in road/neutral site games.

Cat.	PPG/OPP	FG/OPP	3FG/OPP	REB/OPP
Home	64.9/72.6	.451/.489	.351/.381	27.1/32.6
Road	68.3/71.4	.459/.459	.381/.356	29.5/32.1

AIR FORCE ONE OF FOUR WITH NO SENIORS AND GRAD TRANSFERS

Air Force is one of four programs in the nation with no seniors or grad transfers.

Air Force Louisiana Rhode Island Wofford

ETHAN TAYLOR AMONGST NCAA LEADERS

Junior guard Ethan Taylor is amongst the NCAA leaders in several categories. He is 6th in the nation in minutes per game and is 44th in three's made per game.

Ethan Taylor	.NCAA Ranl
3 pt ATT	.49th/228
3 pt Made	.56th/83
3 pt per game	.44th/2.77
Minutes Per Game	.6th/37.4

Most Three's Made In A Season At Air Force

1.	105	Raymond Dudley	1988-89
2.	82	Ethan Taylor	2023-24
2.	83	Jarvis Croff	1999-00

BECKER DOUBLES SCORING

Junior forward Beau Becker is Air Force's second-leading scorer at 14.0 points per game. He has doubled his scoring from his sophomore year. His 72 three's is 10th most in a season at Air Force.

22-23

23-24

140

Beau Becker 2022-23/2023-24 Comparison

Jeoning	/ · · · ·	17.0
Rebounds	3.4	4.4
Mins Per Game	21.1	30.0
Becker In MW Leaders		
Field Goal Percentage:	7th	48.9
Three's Per Game:	4th	2.4

PETRAITIS RETURNS

Scoring

Sophomore forward Rytis Petraitis made his season debut at South Dakota. Petraitis missed the first seven games of the season recovering from off-season surgery. He was cleared for competition for the South Dakota game, just one day after practicing for the first time since last March, and scored a game-high 18 points, adding six rebounds and three steals. In his second game back, Petraitis scored 20 points. He leads the team in scoring, rebounding and assists at 15.2 points, 6.2 rebounds and 3.8 assists per game since returning.

MILLS HAVING STRONG JUNIOR SEASON

Junior guard Jeffrey Mills has been one of Air Force's most consistent players. The second-year starter is averaging 9.4 ppg and is second on the team in shooting percentage and three percentage. He is fifth in the MW in assist/turnover ratio

TRIPLE-DOUBLE FOR PETRAITIS

Sophomore forward Rytis Petraitis notched a triple-double in the win vs. UNLV with 18 points, 13 rebounds and 11 assists. It is the second triple-double in program history (Ethan Taylor with first in 2021) and the 11th in Mountain West History. Petraitis also set a career-high with three blocked shots in the game.

BOYLAN WITH 9 THREE'S VS. WYOMING

Sophomore guard/forward Kellan Boylan had career-high's of 32 points and 9 three's made against Wyoming on Jan. 30. His nine three's tied the school record and set a new program record for most three's in a conference game. It was also the most three's made by a sophomore in Mountain West history for a conference game. Boylan surpassed his career-high for points in the first half. His previous high for points was 15, done twice, and his previous high for three's was three against Northern Colorado. His nine three's are the most three's in a game at Air Force since Jarmica Reese made nine against Doane on Nov. 22, 1997.

Most Three's In A Game At Air Force

- 1. Kellan Boylan 9 vs. Wyoming, 1-30-24
- 2. Jarmica Reese 9 vs. Doane, 11-22-97
- 3. Chris Lowry 9 vs. Nicholls St., 2-9-91

HISTORIC WIN AT UNLV

Noting Air Force's 90-58 win at UNLV on Tuesday, Jan. 23.

- 32-point win margin was biggest ever over UNLV.
- Biggest win margin in MW road game in program
- Snapped 14-game losing streak to UNLV at Thomas & Mack Center dating back to 2014.
- First-ever win at Thomas & Mack for Joe Scott.

SCHOOL RECORD FOR NON-CONFERENCE **ROAD WINS**

With its road wins at LIU, South Dakota and Portland, Air Force has tied the program record with three true road wins in non-conference play. It is the first time it has happened since 2006.

No other team in the Mountain West has more than one non-conference road win this season.

Most True Road Wins

Season	Wins
2023	3
2006	3
2005	3
2002	3
1982	3

BIGGEST NON-CONFERENCE ROAD WIN SINCE 2006

Air Force's 22-point win at Portland was its first 20-point win in a true non-conference road game since the 2006 season. Air Force defeated Santa Clara by 30 points, 78-48, to win the Cable Car Classic in Santa Clara, Calif.

A Day In The Life Of A Cadet

Ethan Taylor, Junior, Guard (2x MW All-Academic) Systems Engineering Major with a focus in human factors

Activity/Duty <u>Time</u> 6:20 Wake up Morning Accountability Formation 6:30 Breakfast 7:00 7:30 **Political Science** Social Science 8:30 9:30 **Economics** (double period)

- Mandatory March to Lunch 11:35
- 11:55
- Squadron Meeting 12:30
- 1:30 Prehab with trainers
- 2:15 Warm up/ Shoot before practice
- Practice 2:45
- 5:00
- 6:00 Treatment with trainers/shower
- 7:00 Dinner 8:00 Homework 9:00 Free Time
- 10:15 Bed

Rytis Petraitis, Sophomore, Forward MW All-Academic **Operations Reseach Major**

<u>Time</u> **Activity/Duty**

- Wake up 6:20
- Morning Accountability Formation 6:30
- 7:00 Breakfast
- 7:30 Leadership 200
- 8:30 English 211
- Calculus 3 9:30
- Aeronautical Engineering 10:30
- 11:35 Mandatory March to Lunch
- 11:55 Lunch
- Officer Development 12:30
- Prehab with trainers 1:30
- Warm up/ Shoot before practice 2:15
- 2:30 Practice
- 5:00 Lift
- Treatment with trainers/shower 6:00
- 7:00 Dinner
- Homework 8:00
- 11:00 Bedtime

SQUADRON JOBS

In order to prepare for life as an officer, the Cadet Wing at the United States Air Force Academy simulates the organization of an operational Air Force wing. Cadets are responsible for running and operating the wing - an unparalleled leadership opportunity to understand the importance of respect amongst peers and how to be an honorable, well-balanced officer. All cadets learn how to use a chain of command, how to function as part of various military formations and how military units organize to accomplish collective tasks. The Cadet Wing's 4,000 members are organized into four groups of 10 squadrons each. Cadets live, eat and take part in military training with their squadrons.

Air Force Academy

The United States Air Force Academy (USAFA) is a world-class institution providing a comprehensive developmental experience to graduate innovative, resilient and committed airpower leaders of character. It provides an intensive immersion in leadership training and officer development founded on integrity, built on the pillars of academic, military and athletic excellence and which inculcates in our cadets a spirit of selfless service to our Nation. USAFA fosters a culture of commitment and climate of respect focusing future leaders on innovation and continual improvement. It produces air-minded leaders and career officers with the character, critical thinking skills and strategic agility to lead our Nation's Air Force today and into the future.

USAFA strives to offer the best education in a liberal arts environment to prepare thoughtful, caring, innovative leaders.

- USAFA is consistently ranked by multiple sources as one of the country's top public universities, particularly when it comes to engineering and liberal arts education.
- The Academy ranked number two in Aero space/Aeronautical/Astronautical Engineering at schools where doctorate degrees are not offered, just behind Emory Riddle Aeronautical University, Prescott, Ariz.
- The school also tied for second place with the U.S. Military Academy (West Point) in High School Counselor Ranking at Liberal Arts Colleges.
- The number 3 ranking for Top Public Schools Ranking also went to the Academy.
- The Academy tied for fifth place with U.S. Naval Academy (Annapolis) for Best Undergraduate Engineering Program also where doctorate degrees are not offered.
- #6 Electrical/Electronic/Communications
- #8 Mechanical Engineering
- #26 National Liberal Arts Colleges
- #45 Best Undergraduate Business Programs

Service above self is at the core of the USAFA experience and USAFA cadets strive to always serve with purpose, honor, and selflessness.

- 61% of USAFA graduates serve 10 years and 45% serve 20 years.
- USAFA cadets contribute 38,000 volunteer hours per year in the local community, as well as across the Nation.
- STEM Outreach Club, as ambassadors for Air Force innovation, received the 2015 National Society of Black Engineers Golden Torch Award for Government Community Service for 5,500 hours of outreach.

Facts about the class of 2012

- 10,202 applications received
- 1,216 processed into Academy
- 65% National Honor Society

High School:

- · Average GPA: 3.85
- Average SAT scores: 673 Math, 661 Reading
 Average ACT scores: 30.8

SIX GAME WIN STREAK

Air Force had a six-game win streak during non-conference play, its longest since winning seven in a row in 2021.

Notes on 6 game win streak:

- 5 of 6 opponents held under 60 points.
- Falcons holding 69.3-59.0 scoring advantage.
- Falcons holding opponents to 38.9 percent shooting and 30.0 from three during streak.
- Air Force averaging 5.3 blocks and 9.0 steals.
- Four Falcons (Rytis Petraitis 19.0, Ethan Taylor 17.2, Beau Becker 15.0, Jeffrey Mills 11.0) in double figures scoring during the streak.

Longest Win Streaks In Mountain West Era

2006-07.....13

2003-04.....13

2005.....12

20217 **2023 6**

FALCONS WIN AIR FORCE CLASSIC

Air Force went 3-0 as the host school for the Air Force Classic MTE (Multi-Team Even).

- The Falcons defeated Lindenwood, William & Mary and Omaha to take the AF Classic Title.
- Junior guard Ethan Taylor was named Air Force Classic MVP after averaging 21 points across the three games.
- Beau Becker and Jeffrey Mills were named to the All-Tourmanent Team.
- The Falcons rolled to a 76-58 win over Lindenwood in the opener. Lindenwood ended up going 2-1 in the tourney.
- Air Force defeated William & Mary 80-71 in overtime in their second game. Ethan Taylor tied the game with 3 seconds in regulation and the Falcons went on to outscore the Tribe 18-9 in OT.
- Beau Becker scored a career-high 31 points in the game.
- Air Force defeated Omaha 58-56 in game three. Corbin Green's bucket with 15 seconds left in regulation was the difference.

RETURNERS

Air Force returns four starters and 10 players from the 2022-23 team, that posted a 14-18 record.

Returning Starters

Jr. 6-5, G Ethan Taylor - 7.1 ppg, 3.5 apg, 38.4 percent from three

Jr. 6-4, G Jeffrey Mills - 4.7 ppg, 2.6 apg, 2.6 assist-turnover ratio

Jr. 6-7, F Beau Becker - 7.4 ppg, 3.4 rpg, 32 three's, 23 blocks

So. 6-7, F Rytis Petraitis - 10.4 ppg, 6.2 rpg, 332 pts in 2022-23 was MW era freshman record at Air Force

Other Notable Returners

So. 6-5, F Corbin Green - 6.5 ppg, 2.8 rpg, .518 FG%, 34 blocks

Jr. 6-7, F Chase Beasley - 9 gp, 0.8 ppg, 0.8 rpg. So. 6-7 G Kellan Boylan - 6 gp

Jr. 6-5, G Byron Brown - 7 gp

NEWCOMERS

Air Force welcomes 10 freshmen, with six of them being 6-foot-6 or taller. Six of the players come from the USAFA Prep School.

Sam Akinrelere* G 6-2 Houston, TX Wyatt Boeker Tomball, TX F 6-8 Wesley Celichowski* C 7-0 Georgetown, IN Josh Gatete Granger, IN F 6-9 Kolby Gilles* F Chicago, IL 6-5 Warren Gorman Washington, DC F 6-7

Luke Kearney* F 6-7 Phoenix, AZ Nate Robinson G 5-9 Orlando, FL **Brady Ruggles*** G 6-6 Wheaton, IL Caleb Walker* 6-9 F Jefferson City, MO *At USAFA Prep School in 2022-23

Percentage Returning for Air Force in 2023-24

	Tota
Scoring	51%
Rebounding	65%
Games Started	63%
Minutes	55%

FIRST NON-SENIOR TEAM SINCE 1987

Air Force has no seniors on its team. It is the first Air Force team without a senior in 37 years, dating back the 1986-87 season.

NEW STAFF MEMBERS

- Air Force welcomes two new assistant coaches to the staff in 2023-24.
- Derek Brooks, who is a 2011 USAFA graduate. Brooks comes to the Academy after a stint at Siena last season.
- Jehyve Floyd, who is a 2019 graduate of Holy Cross. Floyd was playing proffessionally overseas and this is his first season coaching.

UPPERCLASSMEN

After having just three upperclassmen last season, the Falcons have doubled that total with six. Air Force has been one of the youngest teams in the nation the previous two seasons.

TEXAS WELL REPRESENTED

Seven of the 20 players on the roster hail from the state of Texas, the most of any state.

Texas Natives (Hometown)

Fr. Sam Akinrelere (Houston

Jr. Beau Becker (Dallas)

Fr. Wyatt Boeker (Tomball)

So. Corbin Green (Midlothian)

Jr. Jeffrey Mills (Flower Mound) So. Rytis Petraitis (Arlington)

Jr. Ethan Taylor (Houston)

TAYLOR NAMED TEAM CAPTAIN

Junior guard Ethan Taylor has been named team captain for 2023-24. Taylor is a two-year starter, having started 58 of 59 career games entering the season. Taylor has led the team in assists each of his first two years. He recorded the first-ever triple double in program history as a freshman against Nevada in 2021.

PETRAITIS COMING OFF STANDOUT FRESHMAN SEASON

Sophomore forward Rytis Petraitis is coming off a standout freshman season. He ranked second on the team in scoring last year, averaging 10.4 points and led the team in rebounding, pulling down 6.2 boards per game. His 332 points and 198 rebounds both rank second all-time at Air Force amongst freshmen. Petraitis earned team MVP honors last year. His 161 free throw attempts set a school freshman record and his 104 free throw attempts in conference play set a new MW freshman record. Petraitis also earned MW Freshman of the Week honors six times last year.

BECKER BECOMES CONTRIBUTOR

After not appearing in a game as a freshman, Beau Becker not only cracked the lineup as a sophomore, he became an integral part of the offense. Becker was third on the team in scoring, averaging 7.4 points per game and was fourth in three's made with 32. In addition to his offense, he was tied for second on the team with 23 blocked shots.

MILLS EFFICENT WITH BALL
Junior guard Jeffrey Mills was Air Force's most
efficent passer last season, leading the team with
a 2.43 assist/turnover ratio. He was third on the
team with 73 assists, while committing just 30

turnovers. Mills started 26 games for the Falcons last season.

JOE SCOTT ERA PART II

Joe Scott took over the helm of Air Force basketball for the second time in 2020-21. Scott was previously Air Force's head coach for four seasons from 2000-04, amassing a 51-63 record during that time. Scott guided the Falcons to it's first-ever Mountain West title in 2003-04, as the Falcons posted a 22-7 overall record and 12-2 conference mark.

SCOTT THE FIRST TWO-TIME MW COACH

Joe Scott is the first men's basketball coach to coach the same program twice during the Mountain West era.

AIR FORCE'S 3-POINT STREAK

Air Force has hit at least one 3-pointer in 386 straight games dating back to Nov. 21, 2009 vs. Northern Colorado.

PRINCETON FAMILY

Basketball at Princeton is a family affair for Joe Scott. Scott is a 1987 Princeton graduate, having played four years for the Tigers under legendary coach Pete Carrill. Scott's wife, Leah, is a 1992 Princeton grad and was a four-year starter with the Tigers women's basketball program. The Princeton legacy continues as Joe and Leah's son Jack, is a sophomore guard on the Princeton basketball team in 2023-24.

STAFF FAMILIARITY

Head coach Joe Scott has surrounded hisself with familiar faces so far in his tenure at Air Force. Nearly the entire staff have worked with or played under Scott in prior stops.

Prior Stints with Joe Scott

David Metzendorf (assistant w/Scott at Holy Cross)
Lt. Col. Matt Craw (player at Air Force)
Maj. Marc Holum (player at Air Force)
Jared Czech (grad. assistant at Denver)
Jon Jordan (assistant during Scott's first stint at AF and assistant at Denver)
Jehyve Floyd (player for Scott at Holy Cross)

Notable from 2022-23:

Team

- Nine non-conference wins was third-most ever and most since 2003-04 season.
- 151 NET ranking is improvement of 113 spots from 264 finish in 2021-22.
- Program record 127 blocked shots.
- Program record 59 blocks shots in MW games.
- Program record 272 assists in MW games.

AIR FORCE AND THE MOUNTAIN WEST CONFERENCE

Air Force is in its 25th season as a charter member of the Mountain West Conference. Air Force has one MW title, winning the regular season championship in 2004-05. Air Force is 6-24 all-time at the MW Championships. The Falcons have never advanced past the quarterfinals of the tournament.

Air Force's Mountain West Record

MW 9 teams from 2006-11 MW 8 teams in 2011-12 MW 9 teams in 2012-13 MW 11 teams from 2013-Present

<u>Year</u>	Coach	w		VV		Place	MIW Iournament
1999-00	Reggie Minton	8	20	4	10	7th	reached MW quarterfinals (0-1)
2000-01	Joe Scott	8	21	3	11	8th	reached MW quarterfinals (0-1)
2001-02	Joe Scott	9	19	3	11	T-7th	reached MW quarterfinals (0-1)
2002-03	Joe Scott	12	16	3	11	8th	reached MW quarterfinals (0-1)
2003-04	Joe Scott	22	7	12	2	1st	reached MW quarterfinals (0-1)
2004-05	Chris Mooney	18	12	9	5	3rd	reached MW quarterfinals (0-1)
2005-06	Jeff Bzdelik	24	7	12	4	T-2nd	reached MW quarterfinals (0-1)
2006-07	Jeff Bzdelik	26	9	10	6	T-3rd	reached MW quarterfinals (0-1)
2007-08	Jeff Reynolds	16	14	8	8	5th	reached MW quarterfinals (0-1)
2008-09	Jeff Reynolds	10	21	0	16	8th	won prelim, reached MW quarterfinals (1-1)
2009-10	Jeff Reynolds	10	21	1	15	8th	won prelim, reached MW quarterfinals (1-1)
2010-11	Jeff Reynolds	16	16	6	10	T-6th	reached MW quarterfinals (0-1)
2011-12	Reynolds/Pilipovich	13	16	3	11	T-7th	reached MW quarterfinals (0-1)
2012-13	Dave Pilipovich	18	14	8	8	6th	reached MW quarterfinals (0-1)
2013-14	Dave Pilipovich	12	18	6	12	10th	lost in prelims (0-1)
2014-15	Dave Pilipovich	14	17	6	12	9th	won prelim, reached MW quarterfinals (1-1)
2015-16	Dave Pilipovich	14	18	5	13	10th	lost in prelims (0-1)
2016-17	Dave Pilipovich	12	21	4	14	T-10th	won prelim, reached MW quarterfinals (1-1)
2017-18	Dave Pilipovich	12	19	6	12	9th	lost in prelims (0-1)
2018-19	Dave Pilipovich	14	18	8	10	6th	won prelim, reached MW quarterfinals (1-1)
2019-20	Dave Pilipovich	12	20	5	13	9th	won prelim, reached MW quarterfinals (1-1)
2020-21	Joe Scott	5	20	3	17	10th	lost in prelims (0-1)
2021-22	Joe Scott	11	18	4	13	10th	lost in prelims (0-1)
2022-23	Joe Scott	14	18	5	13	10th	lost in prelims (0-1)
2023-24	Joe Scott	9	21	2	16	11th	
MW 8 tea	ms from 1999-05						

Record Book Watch

Single Season

Mos	Most Three's Made					
1.	105	Raymond Dudley	1988-89			
2.	83	Ethan Taylor	2023-24			
2.	83	Jarvis Croff	1999-00			
Mos	st Three	e's Made (MW Games)				
1.	46	AJ Walker	2020-21			
2.	44	Beau Becker	2023-24			
3.	42	Tom Fow	2010-11			
4.	41	Ethan Taylor	2023-24			
4.	41	Tre' Coggins	2013-14			
Mos	st Assis	ts (MW Games)				
1.	78	Evan Washington	2010-11			
2.	68	Rytis Petraitis	2023-24			
3.	64	Trevor Lyons	2017-18			
4.	60	Rytis Petraitis	2022-23			
Mos	st Block	red Shots (MW Games)				
1.	21	Lucas Moerman	2021-22			
2.	20	Beau Becker	2022-23			
3.	19	Rytis Petraitis	2023-24			
3.	19	Kamryn Williams	2013-14			
3.	19	Taylor Broekhuis	2011-12			
		*				

MOST BLOCKED SHOTS SEASON

No.	Blks	Gms.	Season
1.	127	32	2022-23
2.	116	30	2023-24
3.	111	26	1993-94

MOST BLOCKED SHOTS (MW Play)

No.	Blks	Gms.	Season
1.	59	18	2022-23
2.	55	17	2023-24
3.	53	18	2017-18

MOST THREE'S MADE

No.	3FG	Gms.	Season
1.	316	35	2006-07
2.	276	31	2005-06
3.	275	32	2019-20
4.	272	32	2012-13
5.	266	30	2023-24
5.	266	30	2004-05

MOST THREE'S MADE (MW Play)

No.	3FG	Gms.	Season	
1.	163	18	2023-24	
2.	153	18	2019-20	

TEAM HONORS/AWARDS

Beau Becker

- Air Force Classic All-Tournament
- Air Force Athletics AOW 11/27

Jeffrey Mills

- Air Force Classic All-Tournament

Rytis Petraitis

- Air Force Athletics AOW 1/29

Ethan Taylor

- Air Force Classic Tournament MVP

Head Coach Joe Scott



Joe Scott enters year four of his second stint as head men's basketball coach at Air Force for the 2023-24 season.

Scott, who led the Air Force men's basketball program from 2001-04 to unprecedented heights, returns to the Academy to once again to lead the program,

announced on March 31, 2020, by Director of Athletics Nathan Pine.

A veteran of 31 years in the coaching ranks and 18 as a head coach, Scott returned to the Academy in 2020-21 after spending the previous two seasons as an assistant coach at Georgia. During his time at Georgia, Scott worked with freshman guard Anthony Edwards, who went on to become the top selection in the 2020 NBA Draft by the Minnesota Timberwolves.

Scott, who in 2013 was tabbed one of the nation's top-20 "Xs & Os" coaches in a survey of his peers by ESPN's Jeff Goodman, was also head coach at Princeton, his alma mater, for three campaigns and Denver for nine seasons.

Scott first came to the Academy in 2001, taking over a program that had not had a winning season in 22 years and led it to new levels of success. In just four seasons he led the Falcons to their only Mountain West regular season title, first NCAA tournament appearance in 42 years, a top 25 national ranking and a then-school-record 22 wins. He was named MW coach of the year, National Association of Basketball Coaches (NABC) coach of the year and finished fourth in the balloting for Associated Press national coach of the year in 2004. Scott compiled a 22-4 (.846) record at home over his final two seasons, including a 3-0 mark in 2003-04. Attendance surged by more than 300 percent during his time leading the Falcons.

Scott was the head coach at Princeton from 2004-07 The Tigers finished first nationally in scoring

where he inherited a program that was 4-25 and ranked 335th (of 336) in the NCAA RPI prior to his arrival. He led the program to a school-record 22 Division I victories in 2012 and 2013. In 2012, Scott was a finalist for the Hugh Durham Award as the nation's top mid-major head coach. In 2013, Denver shared the WAC regular-season title, earned a National Invitational Tournament (NIT) bid and secured its first postseason win ever. Within his first five years, Denver was a top 100 RPI team and a top 65 RPI team at the end of his sixth season. Denver was 75-15 (.833) at home over a six year stretch, including a 15-game home winning streak which tied as the ninth longest in the nation entering 2010-11. Denver also had the fifth largest attendance increase in the country in 2011-12.

Not afraid of difficult situations and rebuilding programs, Scott has a 235-240 career record in 16 seasons as a head coach while recruiting and coaching 29 all-league players (10 in the Mountain West, four in the Ivy League, six in the Western Athletic Conference, five in the Sun Belt and four in the Summit). His teams have been known for playing with tenacity, tempo and collective toughness. His teams showed continued improvement and developed a culture of winning.

Before breaking into the head coaching ranks, Scott was an assistant coach at Monmouth and at Princeton. While at Princeton, Scott helped the Tigers to five consecutive postseason appearances, with trips to the 1996, 1997 and 1998 NCAAs and the 1999 and 2000 NITs. The Tigers won three lvy League titles from 1996-98, including perfect 14-0 records in the final two seasons. Princeton upset defending national champion UCLA in the 1996 NCAA Tournament and ranked as high as No. 7 nationally in 1998 en route to earning a No. 5 NCAA seed, the highest ever for an Ivy League team.

Scott spent two seasons on Bill Carmody's staff

defense in 2006-07 after being second in Scott's	
îrst two seasons.	
From 2007-16, Scott was head coach at Denver	

2003-04 Mountain West Coach of Year 2003-04 MW Champions (first and only at AF) 2003-04 NCAA Tournament Participant

The Scott File

Education College: Princeton

B.A., History, 1987 Four-year letterman, 2x All-lvy League PG

Hometown: Pelican Island, NJ High School: Toms River East

Coaching Career (30th year/17th as HC)

Monmouth	
Assistant Coach	1991-92
Princeton	
Assistant Coach	1992-00
Air Force	
Head Coach	2000-04
Princeton	
Head Coach	2004-2007
Denver	
Head Coach	2007-16
Holy Cross	
Assistant Coach	2016-18
Georgia	
Assistant Coach	2018-20
Air Force	
Head Coach	2020-Present

at Holy Cross. Carmody was an assistant coach at Princeton when Scott was a four-year letterwinner from 1983-87. Scott also served as an assistant coach along with Carmody under Pete Carril from

Scott was a three-year starter and two-time All-lvy selection at point guard at Princeton. As a freshman, he helped the Tigers win the Ivy League title and reach the second round of the NCAA Tournament. Scott led Princeton in steals as a sophomore, junior and senior and still ranks No. 7 among the Tigers' career leaders with 144. Scott connected on what was then a school-record 59 3-pointers as a senior. He scored 809 points in 99 career outings which is an 8.2 career scoring average.

Scott earned his bachelor's degree in history from Princeton in 1987 and then secured his law degree from Notre Dame in 1990. He worked for the Morristown, N.J., law firm of Ribis, Graham & Curtin before beginning his coaching career.

A native of Pelican Island, N.J., Scott was a threesport prep star (basketball, football and baseball) at Toms River East High. He has been inducted into four halls of fame - the Tom Rivers Schools Athletic Hall in 2004, both the NJSIAA and the Toms River Regional Schools Halls in 2005 and the Jersey Shore Sports Hall in 2013.

Scott is married to the former Leah Spraragen, a 1992 Princeton graduate who was a four-year starter at point guard for the Tigers and was an assistant coach at Princeton, Dartmouth and Arizona State. The Scotts have two sons, Ben and Jack. Jack is a sophomore at Princeton and is a member of the basketball team.

		Joe	Scott Head Coaching Record
Year	School	Record	Conf/Finish
2000	Air Force	8-21	3-11/7th MW
2002	Air Force	9-19	3-11/8th MW
2003	Air Force	12-16	3-11/8th MW
2004	Air Force	22-7	12-2/1st MW - 1st MW Title at AF - NCAA Round of 64
	(4 years)	51-63	21-35
2005	Princeton	15-13	6-8/6th lvy
2006	Princeton	12-15	10-4/2nd lvy
<u>2007</u>	Princeton	11-17	2-12/8th lvy
	(3 years)	38-45	18-14
2008	Denver	11-19	7-11/5th Sun Belt - West
2009	Denver	15-16	9-9/3rd Sun Belt - West
2010	Denver	19-13	10-8/3rd Sun Belt - West
2011	Denver	13-17	9-7/3rd Sun Belt - West
2012	Denver	22-9	11-5/3rd Sun Belt - West
2013	Denver	22-10	16-2/T1st - WAC - NIT Round of 16 (2nd round)
2014	Denver	16-15	8-6/4th Summit League
2015	Denver	12-18	6-10/T6th Summit League
<u>2016</u>	Denver	<u> 16-15</u>	7-9/6th Summit League
	(9 years)	146-132	
2021	Air Force	5-20	3-17/10th MW wins over Nevada and Wyoming
2022	Air Force	11-18	4-13/9th MW 10 freshmen on roster
2023	Air Force	14-18	5-13/10th MW 3rd most Div. I non-conf. wins ever
<u>2024</u>	Air Force	9-21	2-16/11th MW
	(4th/8th yea	r) 90-140	
	Total (20 yr	s) 274-317	

Joe Scott vs. Opponents

OPPONENT	TOTAL	W	<u>L</u>	OPPONENT	TOTAL	W	<u>L</u>	OPPONENT
Air Force Alabama A&M	1 1	0 1	1 0	Montana State	1 1	1 1	0	Weber State Western Illino
Alaska-Anchorange	1	1	0	Morgan State Navy	4	2	2	Western Kenti
Alcorn State	2	2	0	Nevada	6	1	5	William & Ma
Arkansas State	13	9	4	New Mexico	16	8	8	Wisconsin-Mil
Arkansas-Little Rock	9	2	7	New Mexico State	1	0	1	Wyoming
Arkansas-Pine Bluff	4	4	0	New Orleans	8	4	4	Yale
Army	1	1	0	North Carolina	1	0	1	Career
Auburn	1	0	1	North Dakota State	10	2	8	
Belmont	4	2	2	North Texas	9	3	6	MW
Bethune-Cookman	1	1	0	Northern Arizona	2	1	1	Boise State
Bowling Green	1	0	1	Northern Colorado	8	4	4	Colorado State
Boise State Brown	9 6	1 2	8 4	Northern Iowa	4	1	3	Fresno State
Bryant	1	0	1	NW State	1 2	1 0	0 2	Nevada
Bucknell	1	1	0	Oakland Ohio	1	1	0	New Mexico
BYU	9	2	7	Oklahoma	1	0	1	San Jose State
Cal	4	1	3	Omaha	9	7	2	San Diego Sta UNLV
Cal State Northridge	4	3	1	Oral Roberts	4	2	2	Utah State
Carnegie Mellon	1	0	1	Oregon	1	0	1	Wyoming
Central Connecticut St.	1	1	0	Prairie View A&M	1	1	0	Overall MW C
Charleston Southern	1	1	0	Penn	6	2	4	Overall MW a
The Citadel	1	1	0	Penn State	1	0	1	MW Regular S
Colorado	1	0	1	Pepperdine	1	0	1	MW Tournam
Colorado State	25	7	18	Portland	4	1	3	
Colgate	1	0	1	Portland State	3	1	2	Joe Scott vs. I
Columbia	6	4	2	Rice	2	1	1	11/17/01, #18
Coppin State Cornell	1 7	1 2	0 5	Rutgers	3	1	2	11/14/01, #8 N
Davidson	2	1	5 1	San Diego	1	1	0	12/1/01, #24 F
Dartmouth	6	3	3	San Diego State	14	3	11	3/18/04, #18 N
Delaware	2	ა 1	1	San Jose State	10	4	6	11/12/04, #6 S
Denver	5	3	2	Santa Clara	2	1	1	1/5/05, #5 Dul
Drake	1	0	1	Savannah State	2	2	0	12/17/05, #16
Drexel	1	0	1	Seattle	4	3 0	1	11/26/11, #18
Duke	1	0	1	Seton Hall South Alabama	1 8	5	1 3	1/4/22, #20 Cc
East Central (Okla)	1	1	0	South Carolina	o 1	0	3 1	1/22/22, #23 C
Eastern Washington	2	0	2	South Carolina State	1	0	1	2/19/22, #22 V
Fort Wayne	7	2	5	South Dakota	10	7	3	1/27/23, #25 N
Fresno State	8	1	7	South Dakota State	10	4	6	2/6/24, #24 Sa
Florida Atlantic	6	3	3	Southern	1	1	0	3/1/24, #22 Ut
Florida International	7	5	2	Southern Mississippi	2	1	1	
Georgia Southern	2	2	0	Southern Utah	1	1	0	
Grambling State	1	1	0	Stanford	4	0	4	
Harvard Haverford	7 1	4 1	3 0	Stetson	1	1	0	
Holy Cross	2	2	0	St. Francis	1	1	0	
Houston	1	1	0	St. Joseph's	1	1	0	
Idaho	2	2	0	St. Mary's	3	1	2	
Idaho State	2	2	0	Syracuse	1	0	1	
lona	2	1	1	Tarleton State	2	1	1	
IUPUI	6	2	4	Temple	2	0	2	
Lafayette	3	2	1	Tennessee Tech	2	0	2	
Lamar	3	2	1	Texas Southern	1	1	0	
Lehigh	3	2	1	Texas State	3	2	1	
Liberty	2	2	0	Texas-Arlington	4 4	3 1	1 3	
Lindenwood	1	1	0	Texas-Rio Grande Valley Texas-San Antonio	2	2	0	
Lipscomb	1	1	0	Texas A&M-Commerce	1	0	1	
LIU	1	1	0	Texas A&M-Corpus Christi	6	6	0	
Long Beach State	1	0	1	Troy	5	2	3	
Louisiana Tech	2	1	1	Tulane	1	1	0	
Louisiana-Lafayette	10	5 8	5 2	Tulsa	1	1	0	
Louisiana-Monroe Louisville	10 1	0	1	UAB	1	0	1	
Loyola (III.)	1	0	1	UC Irvine	1	0	1	
Loyola (III.) Loyola (Md.)	1	1	0	UC Riverside	2	1	1	
Manhattan	1	1	0	UC Santa Barbara	1	0	1	
Marshall	1	1	0	UNLV	17	4	13	
Maryland	1	0	1	USC-Upstate	1	1	0	
Mercer	2	1	1	Utah State	15	5	10	
Middle Tennessee	7	3	4	Utah	9	3	6	
Mississippi Valley State	1	0	0	Utah Valley	1	1	0	
Missouri	1	0	1	UTEP	3	2	1	
Monmouth	2	1	1	VMI	2	2	0	
Montana	4	2	2	Wake Forest	2	0	2	

OPPONENT	TOTAL	W	L
Weber State	1	1	0
Western Illinois	6	5	1
Western Kentucky	6	4	2
William & Mary	1	1	0
Wisconsin-Milwaukee	2	1	1
Wyoming	28	10	18
Yale	7	4	3
Career	591	274	317

MW	TOTAL	W	L
Boise State	9	1	8
Colorado State	25	7	18
Fresno State	8	1	7
Nevada	6	1	5
New Mexico	16	8	8
San Jose State	10	4	6
San Diego State	14	3	11
UNLV	16	4	13
Utah State	15	5	10
Wyoming	28	10	1
Overall MW Career	148	44	104
Overall MW at AF	136	35	101
MW Regular Season	130	35	95
MW Tournament	7	0	7

Joe Scott vs. Ranked Opponents

11/17/01, #18 Wake Forest	L, 44-84
11/14/01, #8 Missouri	L, 58-86
12/1/01, #24 Fresno St.	L, 52-68
3/18/04, #18 North Carolina	L, 52-63
11/12/04, #6 Syracuse	L, 45-56
1/5/05, #5 Duke	L, 46-59
12/17/05, #16 Wake Forest	L, 42-61
11/26/11, #18 Cal	L, 59-80
1/4/22, #20 Colorado St.	L, 59-67
1/22/22, #23 Colorado St.	L, 53-73
2/19/22, #22 Wyoming	L, 65-73
1/27/23, #25 New Mexico	L, 73-81
2/6/24, #24 San Diego St.	L, 64-77
3/1/24, #22 Utah State	L, 60-72
	0-14

The Last Time ...

IN THE RANKINGS (Listed AP/ESPN-USA Today Coaches Poll)									
Air Force was ranked	Feb, 26, 2007, AP (2	25th) Feb. 26, 2007, ESPN/USA Today (20th)							
Air Force faced a ranked opponent	March 1, 2024 vs. No. 22/23 Utah State: AF lost 72-60								
Air Force defeated a ranked opponent	,	12/11 New Mexico: AF won 89-88 at USAFA							
Air Force lost to a ranked opponent		, 2024 at No. 22/23 Utah State: AF lost 72-60							
Air Force defeated a ranked opponent at home	March 9, 2013 vs. No.	12/11 New Mexico: AF won 89-88 at USAFA							
Air Force defeated a ranked opponent on the road Air Force faced a top 10 ranked opponent	March 5, 2020 vs. No. 5/5 San Diego State: AF lost	Never							
All Porce faced a top To fanked opponent	March 3, 2020 vs. No. 3/3 San Diego State. At Tost	7 3-00 at ivivi quai terririais iri Las vegas, ivev.							
OVERTIME / THE LAST SECOND									
Air Force won an overtime game	Nov. 17, 2023 v	s. William & Mary: Air Force won 80-71 in OT							
Air Force lost an overtime game		, 2024 at Colorado State: AF lost 78-69 in OT							
Air Force won a buzzer-beater (or within last 5 seconds)									
Air Force lost a buzzer-beater (or within last 5 seconds)	Jan. 13, 2024 vs. SJSU: AF lost 70-67 as MJ Amey m	nade a buzzer-beating three as time expired							
DOUBLE FIGURE SCORING									
DOUBLE-FIGURE SCORING Air Force had one in double figures	Eah	o. 27, 2024, vs. Boise State: Rytis Petraitis (19)							
Air Force had two in double figures		ego State: Jeffrey Mills (15), Beau Becker (15)							
Air Force had three in double figures	March 9, 2024, vs. Colorado State: Rytis Petra								
Air Force had four in double figures	•	or (15), Petraitis (14), Becker (12), Brown (11)							
Air Force had five in double figures	Feb. 24, 2024, at New Mexico: Becker (19), Petro								
Air Force had six in double figures Jan. 10	5, 2020, vs. UNLV: R. Swan (22), C. Morris (19), AJ Walker	(15), C. Joyce (14), L. Scottie (14), Akaya (10)							
Air Force had five starters in double figures	Nov. 14, 2017, vs. Canisius: L. Scottie (18), R. Manning								
Air Force had two players with 20-plus points	Nov. 17, 2023, vs. William	n & Mary: Beau Becker (31), Ethan Taylor (24)							
INDIVIDUAL CCODING									
INDIVIDUAL SCORING Air Force player had 20 or more points	March 9, 2024 vs. Colorado State	Rytis Petraitis (27)							
Air Force player had 20 or more points in a half	Jan. 17, 2023 vs. Wyoming	Beau Becker (20 - 2nd half)							
Air Force player had 30 or more points	Jan. 30, 2024 vs. Wyoming	Kellan Boylan (32)							
Air Force player had 40 or more points	Feb. 16, 2013 vs. Colorado State	Michael Lyons (45)							
Opponent player had 20 or more points	March 9, 2024 vs. Colorado State	Isaiah Stevens (29)							
Opponent player had 30 or more points	Jan. 2, 2024 at Utah State	Great Osobor (31)							
Opponent player had 40 or more points	Feb. 5, 2022 vs. New Mexico	Jaelen House (42)							
INDIVIDUAL THREE'S	In 20, 2024 in White min	Kallan Bankar (0)							
Air Force player had 7 or more three's Air Force player had 6 or more three's	Jan. 30, 2024 vs. Wyoming Dec. 21, 2023 vs. Northern Colorado	Kellan Boylan (9) Beau Becker (6)							
Air Force player had 5 or more three's Air Force player had 5 or more three's	Feb. 3, 2024 at Boise State	Jeffrey Mills (5)							
All Force player had 5 of more timees	reb. 5, 2024 at boise State	Jenney Willis (5)							
INDIVIDUAL REBOUNDING									
Air Force player had 10 or more rebounds	Feb. 10, 2024 vs. Fresno State	Rytis Petraitis (11)							
Air Force player had 15 or more rebounds	Nov. 6, 2023 vs. Portland State	Kellan Boylan (15)							
Air Force player had 20 or more rebounds	Nov. 29, 1978 vs. Washburn (KS)	Randy Gricius (21)							
Opponent player had 10 or more rebounds	Feb. 10, 2024 vs. Fresno State	Enoch Boakye (10)							
INDIVIDUAL ASSISTS									
Air Force player had five-plus assists	March 5, 2024 vs. Wyoming	Rytis Petraitis (5)							
Air Force player had 10-plus assists	Jan. 24, 2024 vs. UNLV	Rytis Petraitis (11)							
INDIVIDUAL BLOCKS									
Air Force player had three-plus blocks	Feb. 21, 2024 vs. UNLV	Petraitis (4), Brown (3)							
Air Force player had four-plus blocks	Nov. 22, 2023 vs. VMI	Beau Becker (4)							
Air Force player had five-plus blocks	Nov. 30, 2022 vs. UAPB	Corbin Green (6)							
INDIVIDUAL STEALS									
Air Force player had five-plus steals	Feb. 10, 2024 vs. Fresno State	Rytis Petraitis (5)							
Air Force player had seven steals	Nov. 20, 2013, vs. Colorado Christian Max Yon (7)								
DOUBLE DOUBLE									
Air Force player had a double-double (points-rebounds)	Feb. 10, 2024 vs. Fresno State	Rytis Petraitis (14 pts, 11 reb)							
Air Force player had a double-double (points-assists)	Feb. 6, 2018, vs. Colorado St.	Trevor Lyons (10 pts, 10 ast)							
Air Force had two players with a double-double	Feb. 26, 2020, vs. New Mexico	Ryan Swan (14 pts, 11 reb)							
TRIPLE DOUBLE		Sid Tomes (10 pts, 10 reb)							
TRIPLE DOUBLE	s) an 24 2024 vs LINII V	Putic Potraitic (10D 12D 11A)							
Air Force player had a triple double (point-rebound-assist	s) Jan. 24, 2024 vs. UNLV	Rytis Petraitis (18P, 13R, 11A)							

The Last Time ...

SCORING		
Air Force scored 100 or more points	Dec. 31, 2019 vs. UC Riverside	AF (105) - AF won 105-56
Air Force scored 90 or more points	Jan. 24, 2024 vs. UNLV	AF (90) - AF won 90-58
Air Force scored 80 or more points	Dec. 3, 2023 at Portland	AF (80) - AF won 82-58
Air Force scored fewer than 50 points	Feb. 27, 2024 vs. Boise State	AF (48) - AF lost 79-48
Opponent scored 100 or more points	Dec. 7, 2019 vs. Nevada	Nevada (100) - AF lost 100-85
Opponent scored 90 or more points	Feb. 3, 2024 at Boise State	Boise St. (94) - AF lost 94-56
Opponent scored fewer than 50 points	Jan. 14, 2023 vs. Fresno State	Fresno St. (48) - AF won 51-48
Opponent scored fewer than 40 points	Nov. 30, 2014 vs. Grambling State	GSU (34) - AF won 59-34
REBOUNDING		
Air Force had more than 50 rebounds	Jan. 7, 2020 vs. Utah State	AF (50)
Air Force had more than 40 rebounds	Nov. 21, 2022 vs. USC-Upstate	AF (44)
Air Force had fewer than 25 rebounds	March 1, 2024 vs. Utah State	AF (22)
Opponent had more than 50 rebounds	Jan. 26, 2019 vs. San Jose St.	SJSU (56)
Opponent had more than 40 rebounds	Feb. 21, 2024 vs. UNLV	UNLV (44)
Opponent had fewer than 25 rebounds	March 9, 2024 vs. Colorado State	CSU (24)
ASSISTS	Inc. 22, 2024 LINUV	A.E. (2.E.)
Air Force had more than 20 assists	Jan. 23, 2024 vs. UNLV	AF (25)
Air Force had more than 15 assists Air Force had fewer than 10 assists	Feb. 10, 2024 vs. Fresno State Feb. 21, 2024 vs. UNLV	AF (17) AF (9)
All Force flad fewer than To assists	1 ED. 21, 2024 V3. OINEV	A1 (9)
BLOCKS		
Air Force had more than 7 blocks	Feb. 21, 2024 vs. UNLV	AF (8)
Air Force had more than 5 blocks	Jan. 13, 2024 vs. San Jose State	AF (6)
STEALS	5 L 40 0004	A.E. (4.4)
Air Force had more than 10 steals Air Force had fewer than 5 steals	Feb. 10, 2024 vs. Fresno State	AF (11)
Air Force nad lewer than 5 steals	March 9, 2024 vs. Colorado State	AF (4)
FIELD GOALS		
Air Force had more than 40 field goals made	Jan. 16, 2019 vs. UNLV	AF (40)
Air Force had more than 30 field goals made	Jan. 23, 2024 at UNLV	AF (31)
Air Force had fewer than 20 field goals made	Feb. 27, 2024 vs. Boise State	AF (17)
Air Force had more than 70 field goal attempts	Jan. 11, 2020 at New Mexico	AF (71)
Air Force had more than 60 field goal attempts	Jan. 30, 2021 vs. San Jose State	AF (61)
Air Force had fewer than 40 field goal attempts	Feb. 27, 2024 vs. Boise State	AF (39)
Air Force shot over 60 percent from the field Air Force shot over 50 percent from the field	Feb. 10, 2023 vs. New Mexico Feb. 24, 2024 vs. New Mexico	AF (.660) AF (.500)
Air Force shot less than 30 percent from the field	Jan. 21, 2020 at Utah State	AF (.294)
	542.1, 2020 at 0 tall 0 tale	7.1. (1 <u>2</u> 5.1)
3-POINT FIELD GOALS		
Air Force had more than 15 three-point field goals	Dec. 4, 2019 at Wyoming	AF (17)
Air Force had more than 10 three-point field goals	March 5, 2024 vs. Wyoming	AF (14)
Air Force had fewer than five three-point field goals	Jan. 2, 2024 vs. Utah State	AF (2)
Air Force did not make a three-point field goal Air Force had more than 30 three-point field goal attempts	Nov. 21, 2009 vs. Northern Colorado March 5, 2024 vs. Wyoming	AF (0) AF (36)
Air Force had fewer than 10 three-point field goal attempts	Jan. 29, 2014 at Boise State	AF (30) AF (6)
Air Force shot over 50 percent on three-pointers	Feb. 6, 2024 vs. #24 San Diego State	AF (.500)
Air Force shot over 40 percent on three-pointers	March 9, 2024 vs. Colorado State	AF (.409)
Air Force shot less than 25 percent on three-pointers	Feb. 21, 2024 vs. UNLV	AF (.179)
FREE THROWS	New 14 2017 or Contidue	A.E. (20)
Air Force had more than 30 free throws made Air Force had more than 20 free throws made	Nov. 14, 2017 vs. Canisius Nov. 16, 2023 vs. Lindenwood	AF (38)
Air Force had fewer than 10 free throws made	March 5, 2024 at Wyoming	AF (28) AF (7)
Air Force had more than 30 free throw attempts	Nov. 16, 2023 vs. Lindenwood	AF (38)
Air Force had more than 20 free throw attempts	Feb. 27, 2024 vs. Boise State	AF (15)
Air Force had fewer than 10 free throw attempts	March 5, 2024 vs. Wyoming	AF (9)
Air Force had fewer than five three throw attempts	March 1, 2024 at Utah State	AF (5)
Air Force shot 100 percent on free throws	Dec. 28, 2022 vs. San Diego State	AF 1.000 percent (5-for-5)
Air Force shot over 90 percent on free throws	Feb. 3, 2024 at Boise State	AF .900 percent (10-for-11)
Air Force shot less than 50 percent on free throws	Jan. 20, 2024 vs. New Mexico	AF .474 percent (9-for-19)
FOULS		
Air Force had more than 20 fouls	March 9, 2024 at Colorado State	AF (22)
Air Force had fewer than 10 fouls	Nov. 22, 2023 vs. VMI	AF (9)
Air Force had fewer than five fouls	· , · · · · · · · · · · · · · · · · · ·	
TURNOVERS	Feb 24 2024 No. 34	A.F. (24)
Air Force had more than 20 turnovers Air Force had fewer than 10 turnovers	Feb. 24, 2024 vs. New Mexico	AF (21)
Air Force had fewer than 10 turnovers Air Force had fewer than five turnovers	March 5, 2024 vs. Wyoming Dec. 9, 2022 vs. Arkansas State	AF (8) AF (5)
5.56 may ferrer chair five calliorers	S CO. 7/ LOLL VS. / MAUISUS State	, 11 (2)

Starting Li	neup	S												
Guard	Gu	ıard		G/F		G	/F		Fo	rwar	d To	tal Gam	nes	Record
Taylor	Mi	lls		Beasl	ey	В	oylan		Be	cker	11	1-10	, 13	7-4
Taylor	Mi	lls		Petra	itis	В	oylan		Be	cker	11	11-1	2, 14-21	2-9
Taylor	Bo	ylan		Petra	itis	В	rown		Be	cker	5	25, 2	7-30	0-5
Taylor	Mi	lls		Petra	itis	В	rown		Be	cker	3	22-2	4	0-3
Margin of	Victo	rv/Def	eat											
Margin	1	2	3	4	5	6	7	8	9	10	11-15	16-19	20-24	25+
Wins	2	1							1	1	1	1	1	1
Losses		1	2	1	1		2	1	2		6	1		4

Team Notes
Biggest Lead29, LIU 11/10
(MW)37, UNLV 1/23
Biggest Deficit18, Eastern Washington 12/9
(MW)40, Boise State 2/3
Biggest Lead/Win29, LIU 11/10
(MW)37, UNLV 1/23
Biggest Lead/Loss9, UNC 12/21
(MW)12, CSU 1/16
Biggest Deficit Overcome6, LIU 11/10
(MW)8, New Mexico 2/24
Biggest Halftime Lead16, twice
(MW)15, UNLV 1/23
Biggest Halftime Deficit15, EWU 12/9
(MW)25 vs. #24 SDSU 2/6
Most Points 1st Half43, 2x
(MW)42, CSU 3/9
Most Points 2nd Half43, Portland 12/3
(MW)51, UNLV 3/23
Most Pts Allowed 1st Half 43, UNC 12/23
(MW)46, SJSU, 1/13
Most Pts Allowed 2nd Half40, 2x
(MW)53, Boise State 2/3
Fewest Points Half19, Delaware 11/12
(MW)19, vs. UNLV 2/21
Fewest Pts Allowed Half20, VMI 11/22
(MW)24, twice

Individual Highs		
10-Plus Points	23-24	Career
Beau Becker	24	31
Ethan Taylor	21	40
Rytis Petraitis	19	38
Jeffrey Mills	11	17
Kellan Boylan	6	6
Byron Brown	5	5
Luke Kearney	3	3
Chase Beasley	2	2
Corbin Green	1	8
20-Plus Points	23-24	Career
Ed. T. I	_	_

20-Plus Points	23-24	Career
Ethan Taylor	6	6
Rytis Petraitis	5	8
Beau Becker	5	6
Kellan Boylan	1	1
Jeffrey Mills	1	1

<u>10-Plus Rebounds</u>	23-24	Career
Kellan Boylan	2	2
Rytis Petraitis	2	10
Ethan Taylor	1	4
Beau Becker		1
Corbin Green		1

10-Plus Assist	s	22-23	Career
Rytis Petraitis		1	1
Ethan Taylor			1
Points Leader	*	23-24	Career
Ethan Taylor		11	17
Beau Becker		9	11
Rytis Petraitis		8	11
Jeffrey Mills		4	5
Chase Beasley		1	1
Kellan Boylan		1	1
Rebounds Lea	der*	23-24	Career
Rytis Petraitis		12	29
Beau Becker		8	13
Kellan Boylan		8	8
Ethan Taylor		5	16
Jeffrey Mills		2 1	3
Corbin Green		1	5 1
Byron Brown		·	ı
Assists Leader	**	23-24	Career
Jeffrey Mills		11	24
Rytis Petraitis		11	20
Ethan Taylor		6	31
Kellan Boylan		5	5
Beau Becker		3	4
Chase Beasley		1	1
Byron Brown		1	1
Corbin Green	*- Includ	des ties	2
		acs ties	
Miscellaneous Double-Doub	_	23-24	Career
Rytis Petraitis		1	8
Ethan Taylor		1	3
Corbin Green			1
Triple-Double	<	23-24	Career
Rytis Petraitis (P-		1	1
Ethan Taylor (P-R		•	1
Multiple players	in double	figures	
# of Players	#	Most Rece	nt
One Player	2	Boise State	
Two Players	7	San Diego	
Three Players	12	Colorado S	
Four Players	6	Utah State	
Five Players	3	New Mexic	:0
•			

Air Force Record when
Leading at the half9-4 Trailing at the half0-14 Tied at the half0-3
Leading with 10:00 remaining9-3 Trailing with 10:00 remaining0-18 Tied with 10:00 remaining0-0
Leading with 5:00 remaining
Overtime games1-1
Air Force out-rebounds opponent5-3 Air Force out-rebounded4-17 Rebounds tied0-1
Air Force commits more TOs
Air Force out-shoots opponent8-5 Air Force out-shot by opponent1-16 FG percentage tied0-0
Air Force scores less than 50: .0-2 Air Force scores 50-59. .2-4 Air Force scores 60-69. .1-10 Air Force scores 70-79. .2-5 Air Force scores 80-89. .3-0 Air Force scores 90-99. .1-0 Air Force scores 100 or more. .0-0 Air Force allows less than 50: .0-0 Air Force allows 60-69. .1-4 Air Force allows 70-79. .2-10 Air Force allows 80-89. .0-6 Air Force allows 90-99. .0-1
Air Force allows 100 or more
Blue Uni's

Game-By-Game Leaders

Opponent	Date	Score	Points	Rebounds	Assists	Steals	Blocks
Portland State	11/6	55-62	14 - Beasley, Becker	15 - Boylan	5 - Taylor	2 - Taylor	2 - Becker
LIU	11/10	82-67	26 - Taylor	12 - Taylor	6 - Taylor	2 - Taylor	4 - Green
Delaware	11/12	57-65	24 - Taylor	5 - Boylan	4 - Mills	2 - Mills	2 - Beasley
Lindenwood	11/16	76-58	21 - Taylor	6 - Becker, Mills	3 - Becker, Boylan, Tayl	or 4 - Mills	2 - Becker, Boylan, Green
William & Mary	11/17	80-71	31 - Becker	10 - Boylan	5 - Beasley	3 - Boylan	3 - Boylan
Omaha	11/19	58-56	16 - Taylor	9 - Green	3 - Taylor	1 - 4 players	3 - Green
VMI	11/22	64-54	19 - Becker, Taylor	8 - Becker, Taylor	4 - Boylan, Mills	3 - Taylor	4 - Becker
South Dakota	11/26	58-57	18 - Petraitis	8 - Becker	5 - Boylan	5 - Mills	3 - Taylor
Portland	12/3	80-58	20 - Petraitis	6 - Boylan	4 - Mills	5 - Boylan	2 - Boylan
Eastern Wash.	12/9	68-73	22 - Taylor	8 - Petraitis	4 - Petraitis	3 - Mills	2 - Boylan
UT Arlington	12/16	73-76	21 - Petraitis	7 - Petraitis	4 - Mills	4 - Mills	2 - Green
Northern Colorad	o 12/21	79-83	26 - Becker	9 - Boylan	8 - Petraitis	2 - Brown, Mills	2 - Becker, Boylan
Utah State	1/2	60-88	15 - Petraitis	5 - Becker, Taylor	4 - Mills	3 - Taylor	1 - Boylan, Mills
Nevada	1/9	54-67	14 - Becker, Taylor	9 - Boylan	4 - Mills	3 - Boylan	1 - Becker, Petraitis, Taylor
San Jose State	1/13	67-70	19 - Taylor	7 - Becker, Petraitis	5 - Mills	1 - Mills, Petraitis	2 - Becker
Colorado State	1/16	69-78	22 - Petraitis	8 - Taylor	5 - Petraitis	4 - Boylan	2 - Boylan
New Mexico	1/20	66-85	23 - Becker	9 - Mills	6 - Becker, Taylor	3 - Mills	1 - Boylan, Petraitis
UNLV	1/23	90-58	22 - Taylor	13 - Petraitis	11 - Petraitis	2 - Petraitis	3 - Petraitis
Fresno State	1/27	70-84	22 - Becker	6 - Boylan	6 - Mills	2 - Becker, Mills	3 - Petraitis
Wyoming	1/30	72-83	32 - Boylan	6 - Becker	5 - Petraitis	2 - Petraitis, Taylor	1 - Boylan, Kearney, Taylor
Boise State	2/3	56-94	17 - Mills	5 - Petraitis, Taylor	3 - Becker, Mills	2 - Gilles	1 - Beasley
San Diego State	2/6	64-77	15 - Becker, Mills	8 - Petraitis	3 - Mills, Petraitis	2 - Petraitis	2 - Brown
Fresno State	2/10	66-68	20 - Mills	11 - Petraitis	6 - Petraitis	5 - Petraitis	2 - Becker, Brown
San Jose State	2/13	66-73	26 - Petraitis	8 - Becker, Petraitis	3 - Mills, Petraitis	3 - Petraitis	-
UNLV	2/21	43-72	17 - Taylor	5 - Boylan	3 - Boylan	2 - Becker, Taylor	4 - Petraitis
New Mexico	2/24	78-77	19 - Becker	6 - Becker	4 - Boylan, Brown	2 - Boylan, Taylor	1 - 4 players
Boise State	2/27	48-79	19 - Petraitis	9 - Petraitis	4 - Taylor	2 - Kearney	2 - Celichowski
Utah State	3/1	60-72	15 - Taylor	5 - Brown, Petraitis	5 - Petraitis	3 - Brown	-
Wyoming	3/5	63-74	17 - Mills	9 - Petraitis	5 - Petraitis	1 - 4 players	1 - Becker, Brown, Petraitis
Colorado State	3/9	73-82	27 - Petraitis	8 - Petraitis	4 - Petraitis, Taylor	3 - Petraitis	1 - Celichowski

Points-Rebounds-Assists

			3	5	10	11	13	14	15	23	24	31	32	33	51
			Luke	Ethan	Caleb	Byron	Chase	Beau	Corbin	Kellan	Jeffrey	Rytis	Kolby	Brady	Wesley
Opponent	Date	Score	Kearney	Taylor	Walker	Brown	Beasley	Becker	Green	Boylan	Mills	Petraitis	Gilles	Ruggles	Celichowski
Portland State	11/6	55-62	DNP	11-2-5^	DNP	3-0-0	14-2-3^	14-7-0^	0-2-0	7-15-2^	3-3-2^	DNP	3-2-0	DNP	DNP
LIU	11/10	82-67	2-0-0	26-12-6^	DNP	13-2-1	3-3-2^	20-6-1^	6-6-4	6-6-3^	4-2-5^	DNP	2-0-0	0-0-0	DNP
Delaware	11/12	57-65	DNP	24-4-3^	DNP	7-2-0	2-1-2^	10-4-2^	2-4-2	6-5-1^	6-3-4^	DNP	DNP	DNP	DNP
Lindenwood	11/16	76-58	2-0-0	21-4-3^	DNP	2-0-1	11-5-2^	13-6-3^	2-5-2	6-4-3^	17-6-0^	DNP	2-2-0	0-0-0	DNP
William & Mary	11/17	80-71	DNP	24-6-2^	DNP	4-1-2	2-3-5^	31-5-2^	1-0-0	8-10-2^	8-1-0^	DNP	2-0-1	DNP	DNP
Omaha	11/19	58-56	DNP	16-4-3^	DNP	2-2-0	2-2-1^	6-4-0^	11-9-1	13-6-2^	8-6-1^	DNP	0-0-2	DNP	DNP
VMI	11/22	64-54	DNP	19-8-3^	DNP	0-0-0	7-6-2^	19-8-2^	0-0-0	5-7-4^	14-3-4^	DNP	0-0-1	DNP	DNP
South Dakota	11/26	58-57	DNP	7-6-2^	DNP	4-2-1	2-2-0^	10-8-1^	2-1-0	6-4-5^	9-6-3^	18-6-2	0-0-0	DNP	DNP
Portland	12/3	80-58	1-0-0	16-4-3^	DNP	4-5-2	1-4-1^	11-4-3^	4-5-2	15-6-3^	10-1-4^	20-5-2	0-0-0	0-0-0	DNP
Eastern Wash.	12/9	68-73	DNP	22-2-3^	DNP	0-2-1	0-0-0^	17-4-1^	0-0-0	8-5-3^	8-4-2^	13-8-4	DNP	DNP	DNP
UT Arlington	12/16	73-76	DNP	16-3-2^	DNP	2-3-3	0-0-0	13-1-1^	6-2-0	5-6-3^	10-2-4^	21-7-3^	DNP	DNP	DNP
Northern Colo.	12/21	79-83	DNP	10-1-4^	DNP	3-0-2	DNP	26-3-2^	0-1-3	15-9-0^	7-3-2^	18-3-8^	DNP	DNP	DNP
Utah State	1/2	60-88	3-10	12-5-2^	0-0-0	5-4-0	0-0-1^	2-5-0^	DNP	11-3-1^	12-2-4^	15-4-2	0-0-0	0-1-0	DNP
Nevada	1/9	54-67	0-0-2	14-5-1^	DNP	6-3-1	0-0-0	14-6-3^	DNP	2-9-1^	5-1-4^	13-0-1^	DNP	DNP	DNP
San Jose State	1/13	67-70	4-0-0	19-2-0^	DNP	2-1-2	2-4-0	18-7-2^	DNP	5-2-1^	2-0-5^	15-7-4^	DNP	DNP	DNP
Colorado State	1/16	69-78	0-0-0	18-8-1^	DNP	0-2-0	0-0-0	18-7-1^	DNP	7-7-3^	4-4-3^	22-7-5^	DNP	DNP	DNP
New Mexico	1/20	66-85	0-1-1	8-4-6^	DNP	0-0-0	0-0-0	23-3-6^	DNP	9-4-2^	8-9-4^	18-4-2^	0-0-0	0-0-0	DNP
UNLV	1/23	90-58	16-4-1	22-5-3^	DNP	5-3-2	0-1-0	14-0-1^	DNP	2-4-2^	11-3-4^	18-13-11^	0-1-1	2-0-0	DNP
Fresno State	1/27	70-84	2-0-0	6-2-2^	DNP	8-3-0	0-0-0	22-4-0^	DNP	3-6-0^	15-2-6^	14-5-5^	DNP	DNP	DNP
Wyoming	1/30	72-83	0-0-0	11-3-4^	DNP	6-1-0	0-0-0	3-6-2^	DNP	32-2-3^	9-3-4^	11-4-5^	DNP	DNP	DNP
Boise State	2/3	56-94	0-0-0	8-5-1^	DNP	8-4-0	0-1-0	13-1-3^	DNP	4-2-1^	17-0-3^	3-5-1^	3-0-0	0-0-0	0-0-0
San Diego State	2/6	64-77	7-1-0	6-4-2^	DNP	9-3-0^	0-0-0	15-4-2^	DNP	2-0-0	15-0-3^	4-8-3^	6-3-0	0-0-0	0-1-0
Fresno State	2/10	66-68	DNP	5-1-3^	DNP	10-0-2^	0-3-2	17-4-1^	DNP	DNP	20-3-3^	17-11-6^	0-1-0	DNP	DNP
San Jose State	2/13	66-73	0-2-0	11-1-2^	DNP	0-3-1^	0-0-0	13-8-1^	DNP	5-2-2	9-0-3^	26-8-3^	DNP	DNP	2-4-1
UNLV	2/21	43-72	5-0-0	17-2-2^	DNP	4-1-0^	0-1-1	7-2-0^	DNP	2-5-3^	DNP	6-3-2^	0-2-0	0-0-0	2-1-0
New Mexico	2/24	78-77	8-3-0	11-4-3^	DNP	10-3-4^	DNP	19-6-2^	DNP	10-3-5^	0-0-0^	15-3-2^	DNP	DNP	5-1-0
Boise State	2/27	48-79	4-2-0	8-2-4^	DNP	7-0-1^	0-0-0	0-0-0^	DNP	4-5-2^	DNP	10-9-3^	0-0-0	DNP	6-1-0
Utah State	3/1	60-72	0-1-2	15-4-2^	DNP	11-5-4^	DNP	12-4-0^	DNP	6-3-1^	DNP	14-5-5^	DNP	DNP	2-0-1
Wyoming	3/5	63-74	13-2-0	5-4-2^	DNP	16-1-1^	DNP	6-3-1^	DNP	0-2-1^	17-1-3	6-9-5^	DNP	DNP	0-0-1
Colorado State	3/9	73-82	11-1-0	6-5-4^	DNP	0-1-1^	DNP	14-2-0^	DNP	7-7-2^	6-3-1	27-8-4^	DNP	DNP	2-0-0

Game-By-Game Comparison

		By Half							Rebounds	:				Sco	ring By	
Teams	Score	(1-2-OT)	FG-FGA	Pct.	3G-3GA	Pct.	FT-FTA	Pct.	O-D-T	FL-D	AS	то	ST	BL	Starters	Bench
Portland State	62	31-31	18-50	.360	7-27	.259	19-29	.655	14-27-41	18-0	5	12	2	3	38	24
Air Force	55	27-28	20-50	.400	6-25	.240	9-19	.474	9-25-34	24-0	13	12	6	2	49	6
LIU	67	27-40	23-61	.377	6-17	.353	15-24	.625	12-23-35	19-0	19	10	7	3	46	21
Air Force	82	43-39	28-55	.509	10-23	.435	16-23	.696	8-30-38	20-0	22	12	4	7	59	23
Delaware	65	29-36	22-49	.449	6-18	.333	15-20	.750	8-20-28	10-0	12	6	8	2	46	19
Air Force	57	19-38	23-49	.469	6-21	.286	5-7	.714	7-21-28	14-0	14	12	2	5	48	9
Lindenwood	58	29-29	16-50	.320	6-20	.300	20-23	.870	9-23-32	30-1	8	17	3	3	40	18
Air Force	76	41-35	20-44	.455	8-17	.471	28-39	.718	6-27-33	22-2	14	12	11	7	68	88
William & Mary	71	27-35-9	27-65	.415	9-28	.321	8-13	.615	12-25-37	21-1	7	9	2	0	56	15
Air Force	80	33-29-18	25-50	.500	12-24	.500	18-21	.857	3-28-31	14-0	14	10	6	6	73	7
Omaha	56	24-32	20-58	.351	5-14	.357	11-16	.688	11-19-30	17-0	8	10	8	0	26	30
Air Force	58	30-28	19-44	.432	7-25	.280	13-17	.765	4-29-33	17-0	10	16	4	6	45	13
VMI	54	20-34	24-57	.421	3-16	.188	3-8	.375	10-27-37	17-0	7	13	4	3	38	16
Air Force	64	36-28	25-56	.446	8-29	.276	6-14	.429	9-25-34	9-0	16	11	8	4_	64	0
South Dakota	57	28-29	22-56	.393	6-18	.333	7-10	.700	9-30-39	15-0	7	17	3	1	55	2
Air Force	<u>58</u>	33-25	21-59	.356	6-22	.273	10-18	.556	10-28-38	13-0	14	8	13	4	34	24_
Portland	58	33-25	22-52	.423	7-24	.292	7-13	.538	6-21-27	11-1	14	18	7	4	51 52	7
Air Force	80	37-43	31-57	.544	9-25	.360	9-14	.643	6-28-34	14-0	19 16	13 20	12 8	<u>5</u> 9	53 47	27
Eastern Washing Air Force	68	41-32 26-42	24-46 22-57	.522 .379	10-18 11-29	.556 .379	15-18 13-17	.833 .765	6-26-32 12-16-28	21-0 12-0	14	20 15	8 11	4	47 55	26
UT Arlington	76	42-34	24-55	.436	9-24	.375	19-22	.864	11-21-32	21-0	17	20	11	4	50	<u>13</u> 26
Air Force	76 73	42-34 37-36	24-55 26-50	.520	9-24 5-17	.294	16-22	.727	6-22-28	18-0	16	19	12	5	65	8
Northern Colora		43-40	31-55	.564	9-20	.450	12-14	.857	7-21-28	15-0	17	12	5		62	21
Air Force	40 83 79	43-40	29-55	.527	15-29	.517	6-8	.750	4-17-21	15-0	21	11	6	5	76	3
Utah State	88	42-46	31-49	.633	4-12	.333	22-35	.629	9-20-29	21-1	15	9	9	3	75	13
Air Force	60	29-31	21-48	.438	2-14	.143	16-24	.667	11-17-28	23-2	10	16	7	2	37	23
Nevada	67	30-37	20-43	.465	7-15	.467	20-29	.690	8-22-30	14-0	15	10	4	5	59	8
Air Force	54	24-30	19-51	.373	10-23	.435	6-7	.857	9-19-28	29-2	13	13	5	3	48	6
San Jose State	70	46-24	27-56	.482	9-23	.391	7-8	.875	9-22-31	16-1	12	7	3	4	51	19
Air Force	67	33-34	25-48	.521	9-21	.429	8-14	.571	5-20-25	11-0	14	7	2	6	59	8
Colorado State	78	24-40-14	25-57	.439	10-24	.417	18-23	78.3	10-24-34	15-0	18	9	7	4	53	25
Air Force	69	27-37-5	23-56	.411	10-22	.455	13-17	76.5	11-26-37	21-2	13	16	6	5	69	0
New Mexico	85	44-41	35-64	.547	4-19	.211	11-14	.766	13-23-36	17-0	11	14	11	6	61	24
Air Force	66	24-42	25-53	.472	7-22	.318	9-19	.474	9-19-28	15-0	21	18	9	2	66	0
UNLV	58	24-34	18-57	.316	5-28	.179	17-23	.739	12-19-31	16-0	12	8	4	3	41	17
Air Force	90	39-51	31-56	.554	14-28	.500	14-17	.824	7-30-37	20-0	25	88	3	4	67	23
Fresno State	84	40-44	27-51	.529	11-25	.440	19-25	.760	12-22-34	11-0	19	10	9	1	58	26
Air Force	70	43-27	27-55	.491	11-25	.440	5-8	.625	7-16-23	17-0	13	11	7	<u>3</u> 0	60 77	10
Wyoming Air Force	83 72	34-49 36-36	28-50 26-52	.560 .500	12-19 13-33	.632 .394	15-18 7-10	.833 .700	7-23-30 5-16-21	11-1 17-1	16 18	9 9	2 4	3	66	6 6
Boise State	94	41-53	30-50	.600	15-27	.556	19-22	.864	10-22-32	12-0	17	8	4	3	79	15
Air Force	56	27-29	18-52	.346	10-31	.323	10-11	.909	11-11-22	17-0	9	13	4	1	45	11
San Diego State	77	45-32	25-49	.510	11-22	.500	16-22	.727	9-20-29	19-0	14	9	8	5	60	17
Air Force	64	20-44	21-46	.457	10-20	.500	12-21	.571	8-17-25	19-1	3	3	2	2	49	15
Fresno State	66	28-40	24-42	.571	8-13	.615	12-16	.750	6-25-31	13-0	10	19	7	2	68	0
Air Force	68	28-38	26-59	.441	9-32	.281	5-10	.500	10-16-26	14-0	17	11	11	5	66	0
San Jose State	73	31-42	25-39	.641	3-8	.375	20-26	.769	1-18-19	16-0	14	9	6	2	66	7
Air Force	66	34-32	20-46	.435	8-22	.364	18-26	.692	11-17-28	19-1	13	12	5	0	59	7
UNLV	72	37-35	26-52	.500	4-13	.308	16-21	.762	16-28-44	10-0	8	11	2	3	47	25
Air Force	43	24-19	18-52	.346	5-28	.179	2-3	.667	7-12-19	16-0	9	8	7	8	36	7
New Mexico	77	36-41	28-60	.467	3-16	.188	18-27	.667	17-23-40	14-0	9	10	3	7	61	16
Air Force	78	37-41	31-60	.517	11-25	.440	5-7	.714	9-16-25	21-0	15	8	6	4	55	23
Boise State	79	28-51	24-50	.480	7-18	.389	24-27	.889	7-24-31	19-0	11	6	6	1	64	15
Air Force	48	26-22	17-39	.436	5-18	.278	9-15	.600	2-18-20	20-1	10	14	4	4	38	10
Utah State	72	43-29	25-47	.532	3-14	.214	19-25	.760	7-26-33	12-0	10	13	11	4	58	14
Air Force	60	30-30	25-53	.472	6-21	.286	4-5	.800	3-19-22	18-0	<u>15</u>	13	0	6	58	2
Wyoming	74	27-47	24-53	.453	8-20	.400	18-19	.947	10-25-35	9-0	7	6	2	1	64	10
Air Force	63	22-41	21-51	.412	14-36	.389	7-9	.778	6-19-25	18-1	14	8	4	3	33	30_
Colorado State	82	42-40	27-41	.659	6-17	.353	22-34	.647	3-21-24	21-0	10	8	3	5	69	13
Air Force	73	42-31	24-51	.471	9-22	.409	16-20	.800	9-19-28	22-0	12	8	4	1	54	19

Air Force/Opponent Highs/Lows

POINTS	90		at UNLV (01/23/2024)	
	82		at LIU (11/10/2023)	
	80		at Portland (12/03/2023)	
	80		William & Mary (11/17/2023)	
	79		Northern Colo. (12/21/2023)	
FIELD GOALS MADE	31		at New Mexico (02/24/2024)	
	31		at UNLV (01/23/2024)	
	31		at Portland (12/03/2023)	
FIELD GOAL ATTEMPTS	60		at New Mexico (02/24/2024)	
	59		Fresno St. (02/10/2024)	
	59		at South Dakota (11/26/2023)	
FIELD GOAL PERCENTAGE	.554	(31-56)	at UNLV (01/23/2024)	
	.544	(31-57)	at Portland (12/03/2023)	
3 PT FG MADE	15		Northern Colo. (12/21/2023)	
	14		at Wyoming (03/05/2024)	
	14		at UNLV (01/23/2024)	
3 PT FG ATTEMPTS	36		at Wyoming (03/05/2024)	
	33		Wyoming (01/30/2024)	
3 PT FG PERCENTAGE	.517	(15-29)	Northern Colo. (12/21/2023)	_
	.500	(14-28)	at UNLV (01/23/2024)	
	.500	(12-24)	William & Mary (11/17/2023)	
	.500	(10-20)	San Diego St. (02/06/2024)	
FREE THROWS MADE	28		Lindenwood (11/16/2023)	
	18		at San Jose St. (02/13/2024)	
	18		William & Mary (11/17/2023)	
FREE THROW ATTEMPTS	39		Lindenwood (11/16/2023)	_
	26		at San Jose St. (02/13/2024)	
FREE THROW PERCENTAGE	.909	(10-11)	at Boise St. (02/03/2024)	
	.857	(18-21)	William & Mary (11/17/2023)	
	.857	(6-7)	at Nevada (01/09/2024)	
REBOUNDS	38		at South Dakota (11/26/2023)	
	38		at LIU (11/10/2023)	
ASSISTS	25		at UNLV (01/23/2024)	
	22		at LIU (11/10/2023)	
STEALS	13		at South Dakota (11/26/2023)	
	12		vs UT Arlington (N) (12/16/2023)	
	12		at Portland (12/03/2023)	
BLOCKED SHOTS	8		UNLV (02/21/2024)	
	7		Lindenwood (11/16/2023)	
	7		at LIU (11/10/2023)	
TURNOVERS	19		vs UT Arlington (N) (12/16/2023)	
	18		New Mexico (01/20/2024)	
FOULS	24		Portland St. (11/06/2023)	
	23		Utah St. (01/02/2024)	

POINTS	94		at Boise St. (02/03/2024)
	88		Utah St. (01/02/2024)
	85		New Mexico (01/20/2024)
	84		at Fresno St. (01/27/2024)
	83		Wyoming (01/30/2024)
	83		Northern Colo. (12/21/2023)
FIELD GOALS MADE	35		New Mexico (01/20/2024)
	31		Utah St. (01/02/2024)
	31		Northern Colo. (12/21/2023)
FIELD GOAL ATTEMPTS	65		William & Mary (11/17/2023)
	64		New Mexico (01/20/2024)
FIELD GOAL PERCENTAGE	.659	(27-41)	Colorado St. (03/09/2024)
	.641	(25-39)	at San Jose St. (02/13/2024)
3 PT FG MADE	15		at Boise St. (02/03/2024)
	12		Wyoming (01/30/2024)
3 PT FG ATTEMPTS	28		at UNLV (01/23/2024)
	28		William & Mary (11/17/2023)
3 PT FG PERCENTAGE	.632	(12-19)	Wyoming (01/30/2024)
	.615	(8-13)	Fresno St. (02/10/2024)
FREE THROWS MADE	24		Boise St. (02/27/2024)
	22		Colorado St. (03/09/2024)
	22		Utah St. (01/02/2024)
FREE THROW ATTEMPTS	35		Utah St. (01/02/2024)
	34		Colorado St. (03/09/2024)
FREE THROW PERCENTAGE	.947		
	.889	(24-27)	Boise St. (02/27/2024)
REBOUNDS	44		UNLV (02/21/2024)
	41		Portland St. (11/06/2023)
ASSISTS	19		at Fresno St. (01/27/2024)
	19		at LIU (11/10/2023)
STEALS	11		at Utah St. (03/01/2024)
	11		New Mexico (01/20/2024)
	11		vs UT Arlington (N) (12/16/2023)
BLOCKED SHOTS	9		Eastern Wash. (12/09/2023)
	7		at New Mexico (02/24/2024)
TURNOVERS	20		vs UT Arlington (N) (12/16/2023)
	20		Eastern Wash. (12/09/2023)
FOULS	30		Lindenwood (11/16/2023)
	21		Colorado St. (03/09/2024)
	21		Utah St. (01/02/2024)
	21		vs UT Arlington (N) (12/16/2023)
	21		Eastern Wash. (12/09/2023)
	21		William & Mary (11/17/2023)

POINTS	43		UNLV (02/21/2024)	
	48		Boise St. (02/27/2024)	
	54		at Nevada (01/09/2024)	
	55		Portland St. (11/06/2023)	
	56		at Boise St. (02/03/2024)	
FIELD GOALS MADE	17		Boise St. (02/27/2024)	
	18		UNLV (02/21/2024)	
	18		at Boise St. (02/03/2024)	
FIELD GOAL ATTEMPTS	39		Boise St. (02/27/2024)	
	44		Omaha (11/19/2023)	
	44		Lindenwood (11/16/2023)	
FIELD GOAL PERCENTAGE			UNLV (02/21/2024)	
		(18-52)	at Boise St. (02/03/2024)	
3 PT FG MADE	2		Utah St. (01/02/2024)	
	5		Boise St. (02/27/2024)	
	5		UNLV (02/21/2024)	
	5		vs UT Arlington (N) (12/16/2023)	
3 PT FG ATTEMPTS	14		Utah St. (01/02/2024)	
	17		vs UT Arlington (N) (12/16/2023)	
	17		Lindenwood (11/16/2023)	
3 PT FG PERCENTAGE		(2-14)	Utah St. (01/02/2024)	
	.179	(5-28)	UNLV (02/21/2024)	
FREE THROWS MADE	2		UNLV (02/21/2024)	
	4		at Utah St. (03/01/2024)	
FREE THROW ATTEMPTS	3		UNLV (02/21/2024)	
	5		at Utah St. (03/01/2024)	
FREE THROW PERCENTAGE	.429	. ,	VMI (11/22/2023)	
	.474	(9-19)		
DEDOUNDS	.474	(9-19)	Portland St. (11/06/2023)	
REBOUNDS	19		UNLV (02/21/2024)	
ACCICTO	20		Boise St. (02/27/2024)	
ASSISTS	9		UNLV (02/21/2024)	
CTFALC	9		at Boise St. (02/03/2024)	
STEALS	2		San Jose St. (01/13/2024)	
BI OCKED CHOTC	2		at Delaware (11/12/2023)	
BLOCKED SHOTS	0		at Utah St. (03/01/2024)	
TURNOVERS	0		at San Jose St. (02/13/2024)	
TURNOVERS	7		San Jose St. (01/13/2024)	
	8		Colorado St. (03/09/2024)	
	8		at Wyoming (03/05/2024)	
	8		at New Mexico (02/24/2024)	
	8		UNLV (02/21/2024)	
	8		at UNLV (01/23/2024)	

POINTS	54		VMI (11/22/2023)	
	56		Omaha (11/19/2023)	
	57		at South Dakota (11/26/2023)	
	58		at UNLV (01/23/2024)	
	58		at Portland (12/03/2023)	
	58		Lindenwood (11/16/2023)	
FIELD GOALS MADE	16		Lindenwood (11/16/2023)	
	18		at UNLV (01/23/2024)	
	18		Portland St. (11/06/2023)	
FIELD GOAL ATTEMPTS	39		at San Jose St. (02/13/2024)	
	41		Colorado St. (03/09/2024)	
FIELD GOAL PERCENTAGE	.316	(18-57)	at UNLV (01/23/2024)	
	.320	(16-50)	Lindenwood (11/16/2023)	
3 PT FG MADE	3		at Utah St. (03/01/2024)	
	3		at New Mexico (02/24/2024)	
	3		at San Jose St. (02/13/2024)	
	3		VMI (11/22/2023)	
3 PT FG ATTEMPTS	8		at San Jose St. (02/13/2024)	
	12		Utah St. (01/02/2024)	
3 PT FG PERCENTAGE	.179	(5-28)	at UNLV (01/23/2024)	_
	.188	(3-16)	at New Mexico (02/24/2024)	
	.188	(3-16)	VMI (11/22/2023)	
FREE THROWS MADE	3		VMI (11/22/2023)	
	7		San Jose St. (01/13/2024)	
	7		at Portland (12/03/2023)	
	7		at South Dakota (11/26/2023)	
FREE THROW ATTEMPTS	8		San Jose St. (01/13/2024)	
	8		VMI (11/22/2023)	
FREE THROW PERCENTAGE	.375	(3-8)	VMI (11/22/2023)	
	.538	(7-13)	at Portland (12/03/2023)	
REBOUNDS	19		at San Jose St. (02/13/2024)	
	24		Colorado St. (03/09/2024)	
ASSISTS	5		Portland St. (11/06/2023)	
	7		at Wyoming (03/05/2024)	
	7		at South Dakota (11/26/2023)	
	7		VMI (11/22/2023)	
	7		William & Mary (11/17/2023)	
STEALS	2		at Wyoming (03/05/2024)	
	2		UNLV (02/21/2024)	

Air Force/Opponent Individual Highs

POINTS	32		Kellan Boylan vs Wyoming (01/30/2024)
	31		Beau Becker vs William & Mary (11/17/2023)
	27		Rytis Petraitis vs Colorado St. (03/09/2024)
	26		Rytis Petraitis at San Jose St. (02/13/2024)
	26		Beau Becker vs Northern Colo. (12/21/2023)
	26		Ethan Taylor at LIU (11/10/2023)
FIELD GOALS MADE	12		Beau Becker vs William & Mary (11/17/2023)
	11		Kellan Boylan vs Wyoming (01/30/2024)
FIELD GOAL ATTEMPTS	19		Rytis Petraitis at Utah St. (03/01/2024)
	19		Ethan Taylor at Delaware (11/12/2023)
FIELD GOAL PERCENTAGE (min 5 made)	.857	(6-7)	Jeffrey Mills vs Lindenwood (11/16/2023)
	.833	(5-6)	Byron Brown at Utah St. (03/01/2024)
	.833	(5-6)	Beau Becker vs San Diego St. (02/06/2024)
3 PT FG MADE	9		Kellan Boylan vs Wyoming (01/30/2024)
	6		Beau Becker vs Northern Colo. (12/21/2023)
	6		Ethan Taylor vs William & Mary (11/17/2023)
	6		Ethan Taylor at LIU (11/10/2023)
B PT FG ATTEMPTS	14		Kellan Boylan vs Wyoming (01/30/2024)
	12		Ethan Taylor vs William & Mary (11/17/2023)
	12		Ethan Taylor vs Portland St. (11/06/2023)
3 PT FG PERCENTAGE (min 2 made)	1.000	(4-4)	Beau Becker vs San Diego St. (02/06/2024)
	1.000	(3-3)	Rytis Petraitis vs Northern Colo. (12/21/2023)
	1.000	(2-2)	Luke Kearney at New Mexico (02/24/2024)
	1.000	(2-2)	Luke Kearney vs San Diego St. (02/06/2024)
	1.000	(2-2)	Chase Beasley vs Lindenwood (11/16/2023)
FREE THROWS MADE	13		Rytis Petraitis at San Jose St. (02/13/2024)
	10		Ethan Taylor vs Lindenwood (11/16/2023)
FREE THROW ATTEMPTS	18		Rytis Petraitis at San Jose St. (02/13/2024)
	14		Ethan Taylor vs Lindenwood (11/16/2023)
FREE THROW PERCENTAGE (min 3 made)	1.000	(4-4)	Luke Kearney vs Colorado St. (03/09/2024)
	1.000	(4-4)	Byron Brown at Boise St. (02/03/2024)
	1.000	(4-4)	Ethan Taylor vs Utah St. (01/02/2024)
	1.000	(4-4)	Kellan Boylan vs Northern Colo. (12/21/2023)
	1.000	(4-4)	Byron Brown vs William & Mary (11/17/2023)
	1.000	(4-4)	Ethan Taylor at Delaware (11/12/2023)
	1.000	(3-3)	Byron Brown vs San Diego St. (02/06/2024)
	1.000	(3-3)	Kellan Boylan at Portland (12/03/2023)
	1.000	(3-3)	Jeffrey Mills vs Omaha (11/19/2023)
REBOUNDS	15		Kellan Boylan vs Portland St. (11/06/2023)
	13		Rytis Petraitis at UNLV (01/23/2024)
ASSISTS	11		Rytis Petraitis at UNLV (01/23/2024)
	8		Rytis Petraitis vs Northern Colo. (12/21/2023)
STEALS	5		Rytis Petraitis vs Fresno St. (02/10/2024)
	5		Kellan Boylan at Portland (12/03/2023)
	5		Jeffrey Mills at South Dakota (11/26/2023)
BLOCKED SHOTS	4		Rytis Petraitis vs UNLV (02/21/2024)
	4		Beau Becker vs VMI (11/22/2023)
	4		Corbin Green at LIU (11/10/2023)
TURNOVERS	7		Chase Beasley vs Lindenwood (11/16/2023)
	6		Kellan Boylan vs UT Arlington (N) (12/16/2023)
	6		Rytis Petraitis vs Eastern Wash. (12/09/2023)
	6		Kellan Boylan at Delaware (11/12/2023)

	IIVECTATE
MCAA	LIVESTATS
	BY GENTUS SPORTS

Opponent - Individual Game Highs			
POINTS	32		Great Osobor vs Utah St. (01/02/2024)
	29		Isaiah Stevens vs Colorado St. (03/09/2024)
	29		Xavier DuSell vs Fresno St. (02/10/2024)
	29		Tyson Degenhart at Boise St. (02/03/2024)
	28		Phillip Russell vs UT Arlington (N) (12/16/2023)
FIELD GOALS MADE	12		IT Toppin vs New Mexico (01/20/2024)
	11		Tyson Degenhart at Boise St. (02/03/2024)
	11		Great Osobor vs Utah St. (01/02/2024)
FIELD GOAL ATTEMPTS	20		Trey Moss vs William & Mary (11/17/2023)
	17		Akuel Kot vs Wyoming (01/30/2024)
	17		Phillip Russell vs UT Arlington (N) (12/16/2023)
FIELD GOAL PERCENTAGE (min 5 made)	1.000	(7-7)	lan Martinez vs Utah St. (01/02/2024)
, , , , , , , , , , , , , , , , , , , ,	.917	(11-12)	
3 PT FG MADE	7	(,	Xavier DuSell vs Fresno St. (02/10/2024)
	6		Brendan Wenzel vs Wyoming (01/30/2024)
3 PT FG ATTEMPTS	11		Xavier DuSell at Fresno St. (01/27/2024)
	10		Gabe Dorsey vs William & Mary (11/17/2023)
3 PT FG PERCENTAGE (min 2 made)	1.000	(3-3)	Myron Amey Jr. at San Jose St. (02/13/2024)
J J. Z. Z. Z. Z. T. POLITICAL (IIIII E IIII E)	1.000	(2-2)	Darrion Trammell vs San Diego St. (02/05/2024)
	1.000	(2-2)	Javon Jackson vs Utah St. (01/02/2024)
	1.000	(2-2)	Casey Jones vs Eastern Wash. (12/09/2023)
	1.000	(2-2)	Lejuan Watts vs Eastern Wash. (12/09/2023)
FREE THROWS MADE	10	(22)	Alvaro Cardenas at San Jose St. (02/13/2024)
TREE TIMONS PASE	10		Great Osobor vs Utah St. (01/02/2024)
FREE THROW ATTEMPTS	16		loel Scott vs Colorado St. (03/09/2024)
TREE THROW ATTEMPTS	16		Great Osobor vs Utah St. (01/02/2024)
FREE THROW PERCENTAGE (min 3 made)	1.000	(6-6)	Akuel Kot at Wyoming (03/05/2024)
TREE THROW PERCENTAGE (IIIII 3 IIIaue)	1.000	(6-6)	Xavier DuSell vs Fresno St. (02/10/2024)
	1.000	(5-5)	Ian Martinez at Utah St. (03/01/2024)
	1.000	(5-5)	O'Mar Stanley vs Boise St. (02/27/2024)
	1.000	(5-5)	larod Lucas at Nevada (01/09/2024)
	1.000	(5-5)	Keenon Cole vs Lindenwood (11/16/2023)
	1.000	(4-4)	Mason Walters at Wyoming (03/05/2024)
	1.000	(4-4)	Roddie Anderson III vs Boise St. (02/27/2024)
	1.000	(4-4)	Jamal Mashburn, Jr. at New Mexico (02/24/2024)
	1.000	(4-4)	Luis Rodriquez vs UNLV (02/21/2024)
	1.000	(4-4)	Elijah Saunders vs San Diego St. (02/06/2024)
	1.000	(4-4)	Micah Parrish vs San Diego St. (02/06/2024)
	1.000	(4-4)	Kobe Young at Boise St. (02/03/2024)
	1.000	(4-4)	Isaiah Pope at Fresno St. (01/27/2024)
	1.000	(4-4)	Taviontae Jackson at Colorado St. (01/16/2024)
	1.000	(4-4)	Myron Amey Jr. vs San Jose St. (01/13/2024)
	1.000	(4-4)	Brock Wisne vs Northern Colo. (12/21/2023)
	1.000	(4-4)	Makaih Williams vs UT Arlington (N) (12/16/2023)
	1.000	(3-3)	loe Palmer vs Colorado St. (03/09/2024)
	1.000	(3-3)	Jalen Weaver vs Fresno St. (02/10/2024)
REBOUNDS	15		DaJuan Gordon vs UT Arlington (N) (12/16/2023)
	15		Lahat Thioune at South Dakota (11/26/2023)
ASSISTS	10		Isaiah Hill at Fresno St. (01/27/2024)
	9		Isaiah Stevens at Colorado St. (01/16/2024)
	9		Alvaro Cardenas vs San Jose St. (01/13/2024)
STEALS	4		Jaelen House vs New Mexico (01/20/2024)
	4		Darius Brown II vs Utah St. (01/22/2024)
	1 7		Sames Storm II AS Offill St. (ATINEITALL)



BS BA

2023-24 Box Scores



Portland St. at Air Force 11/06/23 Clune Arena, U.S. Air Force Academy 2023-24 Men's Basketball

Game Time: 7:30 PM Game Duration: 1:57 Attendance: 1,417

NC44

Air Force - 82

NO. Name

14 Beau Becker

5 Ethan Taylor

23 Kellan Boylan 24 Jeffrey Mills 15 Corbin Green

11 Byron Brown

32 Kolby Gilles

3 Luke Kearney

33 Brady Ruggles Team

Totals

2

FG M-A 1-3

8-12 9-17 3-5 6-11

M-A

1-1 2-2 4-7 1-2 0-1 5-6 0-0 2-2

Min

F 26:00 F 19:44

G 35:56

G 39:16 G 26:40 20:16 1-3 1-5 3-7 4-7 1-1 0-0 0-0 1-3 0-3 0-1 0-0 0-0

26:27 04:04

00:44 0-0 0-0 0-0

Air Force at LIU

OR DR TOT PF FD 1 2 3 4 1

28-55 10-23 16-23 8 30 38 20 19 82 22 12 4 7 3 15

Shooting By Period

d FG% 13-29 44.8%

3PT% 3-11 27.3% FT% 10-14 71.4%

M FG% 28-55 3PT% 10-23

FT% 16-23

t FG% 15-26 57.7

3PT% 7-12 58.39

FT% 6-9 66.79

50.9% 43.5%

69.6%

																UIIICIa	115. OH	twii Lengii, wit	iuii nuiaiiu,	Jeli Malia
Portla	and St 62	Re	cord: 1-	0																
			FG	3P	FT	Re	bou	ınds	Fo	uls	TP		то	ОТ	Blo	cks	,	Shoo	ting By Pe	eriod
NO.	Name	Min	M-A	M-A	M-A	OR	DR	TOT	PF	FD	IP	AS	10	51	BS	BA	+/-	1 st FG%	8-23	34.8%
3	KJ Allen F	22:22	0-5	0-2	8-10	1	2	3	2	6	8	1	2	0	0	1	-10	3PT%	6-15	40.0%
44	Kendall Munson F	16:51	2-4	0-0	1-2	2	2	4	4	3	5	0	0	0	1	1	-5	FT%	9-14	64.3%
2	Bobby Harvey G	17:23	2-6	2-6	2-2	1	0	1	2	2	8	0	0	1	0	0	3	2 nd FG%	10-27	37.0%
23	Jorell Saterfield G	33:05	3-8	2-6	2-2	1	6	7	1	1	10	1	2	0	0	0	5	3PT%	1-12	8.3%
24	Ismail Habib G	20:59	2-8	2-8	1-2	0	2	2	1	3	7	0	0	0	0	0	2	FT%	10-15	66.7%
10	Hayden Curtiss	12:40	1-1	0-0	0-0	1	2	3	0	0	2	0	2	0	0	0	5	GM FG%	18-50	36.0%
22	Isaiah Johnson	22:48	2-6	0-0	3-7	5	8	13	3	6	7	0	2	0	1	0	16	3PT%	7-27	25.9%
25	Hunter Woods	21:58	1-5	1-5	2-4	0	1	1	3	2	5	1	2	1	1	0	5	FT%	19-29	65.5%
5	Isiah Kirby	19:01	4-5	0-0	0-0	0	2	2	0	1	8	2	2	0	0	0	5	Dear	Ball Rebo	ounds: 3, 0
0	Cole Farrell	05:18	1-2	0-0	0-0	0	0	0	1	0	2	0	0	0	0	0	4			
55	Keshaun Saunders	03:08	0-0	0-0	0-0	0	0	0	0	0	0	0	0	0	0	0	-2			

25.9% 65.5% 19-29 all Rebounds: 3. 0

Technical Fouls::NONE

Period by Period Scoring

PSU 31 31 62

ΑF 27 28 55

1st 2nd TOT

			FG	3P	FT	Re	bou	ınds	Fo	uls	TP	40	то	СТ	Blo	cks	. /
NO.	Name	Min	M-A	M-A	M-A	OR	DR	TOT	PF	FD	IP	AS	10	31	BS	BA	+/-
3	KJ Allen F	22:22	0-5	0-2	8-10	1	2	3	2	6	8	1	2	0	0	1	-10
44	Kendall Munson F	16:51	2-4	0-0	1-2	2	2	4	4	3	5	0	0	0	1	1	-5
2	Bobby Harvey G	17:23	2-6	2-6	2-2	1	0	1	2	2	8	0	0	1	0	0	3
23	Jorell Saterfield G	33:05	3-8	2-6	2-2	1	6	7	1	1	10	1	2	0	0	0	5
24	Ismail Habib G	20:59	2-8	2-8	1-2	0	2	2	1	3	7	0	0	0	0	0	2
10	Hayden Curtiss	12:40	1-1	0-0	0-0	1	2	3	0	0	2	0	2	0	0	0	5
22	Isaiah Johnson	22:48	2-6	0-0	3-7	5	8	13	3	6	7	0	2	0	1	0	16
25	Hunter Woods	21:58	1-5	1-5	2-4	0	1	1	3	2	5	1	2	1	1	0	5
5	Isiah Kirby	19:01	4-5	0-0	0-0	0	2	2	0	1	8	2	2	0	0	0	5
0	Cole Farrell	05:18	1-2	0-0	0-0	0	0	0	1	0	2	0	0	0	0	0	4
55	Keshaun Saunders	03:08	0-0	0-0	0-0	0	0	0	0	0	0	0	0	0	0	0	-2
4	Tre-Vaughn Minott	04:27	0-0	0-0	0-0	1	1	2	1	0	0	0	0	0	0	0	7
Tear	n		2	1	3			0		0							
Tota	ls	19-29	14	27	41	18	24	62	5	12	2	3	2	7			
												Te	echn	ical	Fou	ls::N	ONE

AIF F	orce - 55	HE	cora: v-	1																	
			FG	3P	FT	Re	bou	ınds	Fo	uls	тр	AS	то	ст	Blo	cks	+/-		Shootin	ng By Pe	riod
NO.	Name	Min	M-A	M-A	M-A	OR	DR	TOT	PF	FD	IF	AS	10	31	BS	BA	+/-	1 st	FG%	9-25	36.09
13	Chase Beasley F	37:01	5-7	0-0	4-6	0	2	2	4	5	14	4	5	1	0	1	÷		3PT%	3-12	25.0%
14	Beau Becker F	29:58	6-12	2-6	0-2	1	6	7	4	5	14	0	2	1	2	1	5		FT%	6-8	75%
5	Ethan Taylor G	38:16	3-14	3-12	2-2	0	2	2	3	1	11	5	3	2	0	1	-8	2 ^{no}	FG%	11-25	44.09
23	Kellan Boylan G	35:37	3-5	1-2	0-1	6	9	15	4	2	7	2	1	1	0	0	-8		3PT%	3-13	23.19
24	Jeffrey Mills G	36:12	1-8	0-5	1-4	1	2	3	3	3	3	2	1	1	0	0	-5		FT%	3-11	27.39
11	Byron Brown	05:46	1-3	0-0	1-2	0	0	0	1	1	3	0	0	0	0	0	-5	GN	IFG%	20-50	40.09
15	Corbin Green	10:02	0-0	0-0	0-0	0	2	2	1	0	0	0	0	0	0	0	-12		3PT%	6-25	24.09
32	Kolby Gilles	07:08	1-1	0-0	1-2	0	2	2	4	1	3	0	0	0	0	0	4		FT%	9-19	47.49

1 0 1

PSU AF

14 14

16 28

8 2

24 6

Second Chance 16 6

0 Dead Ball Rebounds: 4. 0 20-50 6-25 9-19 9 25 34 24 18 55 13 12 6 2 3 -7

															iicui	· ou	13	OITE			
LIU -	67		Re	cord: 0-	1																
				FG	3P	FT	Re	bou	nds	Fo	uls	ΤP	AS	то	ст	Blo	cks	+/-	Shooti	ng By Pe	riod
NO	. Name		Min	M-A	M-A	M-A	OR	DR	TOT	PF	FD	ir.	AS	10	31	BS	ВА	+/-	1st FG%	10-27	37.0%
43	Gezim Bajrami	С	15:23	1-4	0-1	1-2	2	1	3	1	3	3	1	0	0	2	1	-14	3PT%	4-10	40.0%
5	Andre Washington	G	31:17	3-10	1-2	2-2	1	0	1	1	1	9	4	0	1	0	0	-11	FT%	3-5	60%
6	Tana Kopa	G	35:35	3-11	3-8	2-2	1	9	10	3	2	11	3	1	1	0	1	-10	2 nd FG%	13-34	38.2%
10	RJ Greene	G	22:46	3-6	0-0	6-13	4	3	7	3	7	12	0	1	1	1	2	7	3PT%	2-7	28.6%
11	Terell Strickland	G	28:27	3-9	2-3	3-4	0	3	3	3	5	11	5	5	1	0	1	-14	FT%	12-19	63.2%
2	Eric Acker		32:04	5-15	0-2	0-0	0	2	2	1	0	10	4	1	1	0	2	-28	GM FG%	23-61	37.7%
15	CJ Delancy		20:08	4-4	0-0	1-1	3	3	6	4	1	9	0	1	1	0	0	6	3PT%	6-17	35.3%
21	Ahmed Essahaty		09:51	0-1	0-1	0-0	0	0	0	1	1	0	2	1	1	0	0	-4	FT%	15-24	62.5%
23	Nikola Djapa		04:29	1-1	0-0	0-0	0	0	0	2	0	2	0	0	0	0	0	-7	Dead	Ball Rebo	unds: 5, 0
Tea	m		•				1	2	3			0		0							
Tot	als			23-61	6-17	15-24	12	23	35	19	20	67	19	10	7	3	7	-15			
													Te	echn	ical	Fou	ls::N	ONE			

riod by Period Scoring	
	riod by Period Scoring

	AFA	LIU							
			Points from	AFA	LIU	Period	hy P	eriod S	coring
		6 (1 st 17:23)	Turnovers	11	10	Criou	1st	2nd	TOT
Best Scoring Run	13(1 st 0:41)	6(2 nd 12:07)	Paint	32	30		40		
Lead Changes	7		Second Chance	14	8	AFA	43	39	82
Times Tied	0		Fast Breaks	5	17	LIU	27	40	67
Time with Lead	33:45	05:35	Bench	23	21	LIU	21	40	0/

Team

Totals

Biggest lead

Lead Changes

Times Tied

3

PSU

Best Scoring Run 8(2nd 4:54) 7(2nd 16:47)

Time with Lead 24:44 09:53

AF

9 (1st 3:22) 5 (2nd 12:41)

Points from

Fast Breaks

Turnovers

Paint

Bench

Air Force at Delaware 11/12/23 Bob Carpenter Center, Ne 2023-24 Men's Basketball

4 NCAA

Lindenwood at Air Force

Game Time: 4:30 PM Game Duration: 1:57 Attendance: 1,209

Air Fo	orce - 57		Red	ord: 1-2	2							_						
NO.	Name		Min	FG M-A	3P M-A	FT M-A			Inds TOT		uls FD	TP	AS	то	ST	BIG	CKS BA	+/-
13	Chase Beasley	F	20:06	1-2	0-0	0-0	0	1	1	1	0	2	2	0	0	2	0	4
14	Beau Becker	F	26:28	5-8	0-3	0-0	0	4	4	3	1	10	2	2	0	0	0	-3
5	Ethan Taylor	G	40:00	8-19	4-11	4-4	0	4	4	2	3	24	3	3	0	1	0	-8
23	Kellan Boylan	G	40:00	3-5	0-1	0-1	1	4	5	3	2	6	1	6	0	1	1	-8
24	Jeffrey Mills	G	36:29	2-5	2-3	0-0	1	2	3	3	2	6	4	0	2	1	0	-8
11	Byron Brown		23:25	3-7	0-2	1-2	2	0	2	0	1	7	0	0	0	0	1	-12
15	Corbin Green		13:32	1-3	0-1	0-0	1	3	4	2	1	2	2	0	0	0	0	-5
Tear	n				•		2	3	5			0		1				
Tota	ls			23-49	6-21	5-7	7	21	28	14	10	57	14	12	2	5	2	-8
													1	echi	nical	Fou	ıls::N	IONE

Shooting By Period FG% 8-26 30.8% 3PT% 3-12 25.0% FT% 0-0 0% st FG% 2nd FG% 15-23 65.2% 3PT% 3-9 33.3% FT% 5-7 71.4% GM FG% 23-49 3PT% 6-21 46.9% FT% 5-7 71.4%

t FG% 11-27 40.7

3PT% FT% 3-8 4-5 37.5% 80%

3PT% FT% 3-10 11-15 30.0% 73.3%

M FG% 3PT% FT% 22-49 6-18 15-20 44.9% 33.3% 75.0%

d FG% 11-22

50.09

Officials: Tony Chiazza, Jeff Clark, Jemel Spearmai

																	Off	iciale: I	Mike Reed, Mike
Linde	nwood - 58		Re	cord: 1-	3												0	ciuis.	mice i reco, mice
				FG	3P	FT	Re	ebou	ınds	Fo	uls	ТР		то	ОТ.	Blo	cks		Shootii
NO.	Name		Min	M-A	M-A	M-A	OR	DR	TOT	PF	FD	IP	AS	10	51	BS	BA	+/-	1st FG%
5	Jaylon McDaniel	F	20:42	1-3	0-0	4-5	1	3	4	2	4	6	1	2	0	2	0	-1	3PT%
13	Keith Haymon II	F	24:34	3-10	2-8	0-0	0	3	3	3	0	8	0	3	1	1	-1	-17	FT%
24	Keenon Cole	F	22:23	5-8	2-4	5-5	1	1	2	4	3	17	0	4	0	0	0	-6	2 nd FG%
3	Tommie Williams	G	13:47	0-2	0-0	0-0	0	0	0	3	2	0	1	0	0	0	2	-8	3PT%
25	Darius Beane	G	19:03	3-5	0-0	3-4	0	1	1	5	2	9	0	3	0	0	0	-12	FT%
23	Jeremiah Talton		23:18	1-5	0-2	3-3	0	3	3	4	3	5	0	2	1	0	-1	-12	GM FG%
22	Isaac Ondekane		05:09	0-1	0-0	0-0	1	2	3	1	1	0	0	0	0	0	1	-7	3PT%
1	Colin Ruffin		29:40	2-6	1-2	0-0	0	4	4	3	2	5	4	1	1	0	0	-7	FT%
15	Nathan Johnson Jr.		16:11	0-4	0-1	1-2	1	1	2	3	1	1	2	0	0	0	2	-3	Dead
0	David Ware		10:34	0-2	0-1	2-2	2	1	3	1	2	2	0	1	0	0	0	-9	i
11	Amoro Lado		13:58	1-4	1-2	2-2	2	2	4	0	2	5	0	0	0	0	0	-5	
10	RJ Horry		00:41	0-0	0-0	0-0	0	0	0	0	0	0	0	0	0	0	0	-3	i
Tear	n						1	2	3			0		1					
Tota	ls			16-50	6-20	20-23	9	23	32	30	22	58	8	17	3	3	7	-18	i

Linde	nwood - 58		Re	cord: 1-	3																	
				FG	3P	FT	Re	bou	ınds	Fo	uls	Ŧ	•	то	от.	Blo	cks	+/-		Shooti	ng By Pe	riod
NO.	Name		Min	M-A	M-A	M-A	OR	DR	TOT	PF	FD	IP	AS	10	51	BS	BA	+/-	15	t FG%	6-25	24.0%
5	Jaylon McDaniel	F	20:42	1-3	0-0	4-5	1	3	4	2	4	6	1	2	0	2	0	-1		3PT%	2-8	25.0%
13	Keith Haymon II	F	24:34	3-10	2-8	0-0	0	3	3	3	0	8	0	3	1	1	1	-17		FT%	15-17	88.2%
24	Keenon Cole	F	22:23	5-8	2-4	5-5	1	1	2	4	3	17	0	4	0	0	0	-6	2r	d FG%	10-25	40.0%
3	Tommie Williams	G	13:47	0-2	0-0	0-0	0	0	0	3	2	0	1	0	0	0	2	-8		3PT%	4-12	33.3%
25	Darius Beane	G	19:03	3-5	0-0	3-4	0	1	1	5	2	9	0	3	0	0	0	-12		FT%	5-6	83.3%
23	Jeremiah Talton		23:18	1-5	0-2	3-3	0	3	3	4	3	5	0	2	1	0	1	-12	G	M FG%	16-50	32.0%
22	Isaac Ondekane		05:09	0-1	0-0	0-0	1	2	3	1	1	0	0	0	0	0	1	-7		3PT%	6-20	30.0%
1	Colin Ruffin 29:40 2-6 1-2 0-0 0 4 4 3 2 5 4 1 1 0 0 -7															-7		FT%	20-23	87.0%		
15																-3		Dead	Ball Rebo	unds: 0, 0		
0	David Ware		10:34	0-2	0-1	2-2	2	1	3	1	2	2	0	1	0	0	0	-9				
11	Amoro Lado		13:58	1-4	1-2	2-2	2	2	4	0	2	5	0	0	0	0	0	-5				
10	RJ Horry		00:41	0-0	0-0	0-0	0	0	0	0	0	0	0	0	0	0	0	-3				
Tear	n						1	2	3			0		1								
Tota	ls			16-50	6-20	20-23	9	23	32	30	22	58	8	17	3	3	7	-18				
						•			Tech	nic	al Fo	ouls	Cole	1 st 1	6:56	Coa	ch 1 ^s	^{at} 1:43				
Air Fo	orce - 76		Red	cord: 2-	2																	
				EG	3D	ET	D	hoi	ınde	Ec	ule					BI	neke			Shooti	na Ry Pa	riod

									Tech	nica	al Fo	uls:	Cole	1 st 1	6:56	Coad	ch 1 ^s	^t 1:43			
Air F	orce - 76		Re	cord: 2-	2																
				FG	3P	FT	Re	ebou	nds	Fo	uls	TP	AS	τ0	от.	Blo	cks	+/-	Shoot	ing By Pe	eriod
NO.	Name		Min	M-A	M-A	M-A	OR	DR	тот	PF	FD	IP	AS	10	51	BS	BA	+/-	1st FG%	8-18	44.4%
13	Chase Beasley	F	28:43	3-5	2-2	3-4	3	2	5	5	6	11	2	7	2	0	0	19	3PT%	5-9	55.6%
14	Beau Becker	F	25:13	4-9	1-2	4-5	0	6	6	1	3	13	3	0	0	2	0	14	FT%	20-25	80%
5	Ethan Taylor	G	38:29	4-13	3-7	10-14	0	4	4	1	6	21	3	0	1	1	2	18	2 nd FG%	12-26	46.2%
23	Kellan Boylan	G	28:16	1-4	1-3	3-4	0	4	4	4	2	6	3	0	1	2	0	13	3PT%	3-8	37.5%
24	Jeffrey Mills	G	36:04	6-7	1-2	4-6	1	5	6	1	6	17	0	1	4	0	0	22	FT%	8-14	57.1%
15	Corbin Green		14:47	0-1	0-0	2-2	0	5	5	3	2	2	2	0	2	2	0	4	GM FG%	20-44	45.5%
11	Byron Brown		06:03	0-0	0-0	2-2	0	0	0	5	2	2	1	3	1	0	0	1	3PT%	8-17	47.1%
32	Kolby Gilles		19:23	1-4	0-1	0-2	1	1	2	2	1	2	0	1	0	0	1	-1	FT%	28-39	71.8%
3	Luke Kearney		01:31	1-1	0-0	0-0	0	0	0	0	0	2	0	0	0	0	0	0	Dead	d Ball Rebo	unds: 6, 1
33	Brady Ruggles		01:31	0-0	0-0	0-0	0	0	0	0	0	0	0	0	0	0	0	0			
Tea	n						1	0	1			0		0							
Tota	ıls			20-44	8-17	28-39	6	27	33	22	28	76	14	12	11	7	3	18			
													Te	chn	ical	Foul	s::N	ONE			

							Te	chnica	I Fouls:
	LIN	AF	Points from	LIN	AF	Dorio	d by D	oriod (Scorina
Biggest lead	0 (1 st 20:00)	19 (2 nd 5:22)	Turnovers	13	22	1 8110	1st	2nd	TOT
Best Scoring Run	5(1st 1:09)	9(1 st 14:27)	Paint	18	22	·			
Lead Changes		0	Second Chance	6	5	LIN	29	29	58
Times Tied		0	Fast Breaks	7	11	AF	41	35	76
Time with Lead	00:00	39:38	Bench	18	8	٠.	41	33	70

Delaware - 65 FG M-A TP AS TO ST Blocks Rebounds Fouls
OR DR TOT PF FD NO. Name 13 Jyare Davis 2 Jalun Trent F 33:02 G 30:35 6-1 0 1 1 0 0 2 1 1 1 0 1 1 14 0 1 9 0 1 8 0 0 1 1 1 0 0 0 0 0 0 1 1 1 0 0 6-11 4-7 1-5 1-7 3-5 3-6 1 1 4 3 1 1 0 0 4 1 4 1 0 0 2 3 1 7 2 3 2 1 1 0 0 0 2 2 0 0 0 0 G 24:39 G 26:02 G 27:44 23:11 1 0 1 1 1 6 0 2 0 0 1 1 0-0 Cavan Reilly 1-4 0-0 0-2 2-2 0-0 1-3 1-2 1-2 0-0 0-0 3-5 0-0 0-0 0-0 4 Niels Lane
5 Christian Ray
1 Gerald Drumgoole Jr. 11 Kobe Jerome 44 Tyler Houser 13:02 18:14 0-0 4-7 24 Wes Peterson 22-49 6-18 15-20 8 20 28 10 14 65 12 6 8 2 5 8

	AIR	DEL
Biggest lead	2 (2 nd 8:11)	11 (1 st 7:18)
Best Scoring Run	7(2 nd 12:33)	8(2 nd 0:31)
Lead Changes		3
Times Tied	4	ļ.
Time with Lead	01:11	37:01

Points from AIR DEL Turnovers 5 11 Paint 30 28 1st 2nd TOT AIR 19 38 57 Second Chance 9 5
Fast Breaks 3 1 DEL 29 36 65 9 19



William & Mary at Air Force
11/17/23 Clune Arena, U.S. Air Force Academy
2023-24 Men's Basketball

Game Time: 4:30 PM Game Duration: 2:02 Attendance: 1,411

NC44

6

Official Basketball Box Score - Fi
Omaha at Air Force 11/19/23 Clune Arena, U.S. Air Force Academy 2023-24 Men's Basketball

Officials: David Hall, Larry Spaulding, Doran Gotschall

 Shooting By Period

 1st FG%
 7-25
 28.0%

 3PT%
 3-9
 33.3%

 FT%
 7-10
 70%

 2nd FG%
 13-32
 40.6%

3PT% 2-5 40.0% FT% 4-6 66.7% GM FG% 20-57 35.1% 3PT% 5-14 35.7% FT% 11-16 68.8%

Willia	m & Mary - 71	Re	cord: 2-	3																
			FG	3P	FT	Re	bou	nds	Fo	uls	ΤD	AS	то	от	Blo	cks	+/-	Shooti	ng By Pe	eriod
NO.	Name	Min	M-A	M-A	M-A	OR	DR	TOT	PF	FD	115	AS	10	31	BS	ВА	+/-	1st FG%	11-29	37.9%
5	Noah Collier F	26:40	3-7	0-0	0-0	3	4	7	3	0	6	0	0	0	0	2	-1	3PT%	4-11	36.4%
11	Jack Karasinski F	33:27	4-6	0-0	3-3	2	5	7	2	2	11	1	0	0	0	1	-6	FT%	1-2	50%
7	Sean Houpt C	34:43	2-11	1-8	2-2	0	2	2	2	2	7	0	1	0	0	1	-7	2 nd FG%	14-30	46.7%
8	Trey Moss	39:45	8-20	4-8	0-2	2	5	7	2	3	20	4	6	0	0	1	-14	3PT%	4-13	30.8%
21	Gabe Dorsey C	35:28	4-11	4-10	0-0	0	4	4	3	1	12	0	0	0	0	0	-12	FT%	3-7	42.9%
0	Caleb Dorsey	14:12	0-2	0-1	0-0	1	3	4	3	1	0	0	0	1	0	0	3	:OT FG%	2-6	33.3%
2	Chase Lowe	13:49	4-5	0-0	2-2	1	0	1	5	2	10	0	1	1	0	1	5	3PT%	1-4	25.0%
33	Charlie Williams	17:47	2-3	0-1	0-0	1	0	1	1	1	4	2	0	0	0	0	-6	FT%	4-4	100%
24	Tai Hamilton	05:21	0-0	0-0	0-2	0	2	2	0	1	0	0	0	0	0	0	-3	GM FG%	27-65	41.5%
12	Jayden Lemond	03:49	0-0	0-0	1-2	0	0	0	0	1	1	0	1	0	0	0	-4	3PT%	9-28	32.1%
Tear	n					2	0	2			0		0					FT%	8-13	61.5%
Tota	ls		27-65	9-28	8-13	12	25	37	21	14	71	7	9	2	0	6	-9	Dead	Ball Rebo	ounds: 3, 0

7	9	2	0	6	-9	
т	ochr	ical	Fou	le ··N	ONE	

Tota	ıls			27-65	9-28	8-13	12 2	25 3	37 2	21 '	14	71 7 9 2 0 6				6	-9		Dead	Ball Rebo	ounds: 3	
													Te	chni	cal	Foul	s::N	ONE				
ir F	orce - 80		Re	cord: 3-	2																	
				FG	3P	FT	Re	bou	ınds	Fo	ouls	TD	AS	τ0	ОТ.	Blo	cks	,		Shootii	ng By Pe	eriod
NO.	Name		Min	M-A	M-A	M-A	OR	DR	TOT	PF	FD	IP	AS	10	51	BS	ВА	+/-	1 st	FG%	12-23	52.2
13	Chase Beasley	F	21:52	1-4	0-0	0-0	0	3	3	0	1	2	5	1	1	1	0	6	i I	3PT%	6-12	50.0
14	Beau Becker	F	35:08	12-18	5-9	2-2	1	4	5	3	2	31	2	0	0	1	0	16		FT%	3-5	60
5	Ethan Taylor	G	43:43	8-18	6-12	2-2	0	6	6	1	2	24	2	2	1	1	0	11	2 nd	FG%	8-20	40.0
23	Kellan Boylan	G	42:11	2-3	0-1	4-5	2	8	10	2	5	8	2	1	3	3	0	11		3PT%	4-10	40.0
24	Jeffrey Mills	G	36:53	2-7	1-2	3-4	0	1	1	2	6	8	0	1	1	0	0	4		FT%	9-10	90
11	Byron Brown		27:31	0-0	0-0	4-4	0	1	1	3	3	4	2	1	0	0	0	11	:ОТ	FG%	5-7	71.4
15	Corbin Green		09:52	0-0	0-0	1-2	0	0	0	3	1	1	0	1	0	0	0	-7		3PT%	2-2	100.0
32	Kolby Gilles		07:50	0-0	0-0	2-2	0	0	0	0	1	2	1	1	0	0	0	-7		FT%	6-6	100
Tear	n						0	5	5			0		2					GM	FG%	25-50	50.0
Tota	ls			25-50	12-24	18-21	3	28	31	14	21	80	14	10	6	6	0	9	i I	3PT%	12-24	50.0
							-			_			то	ahni	aal	Earri	eN	ONE		FT%	18-21	85.79

FOUIS::NONE		
	Dead Ball	Rebounds

							recii	IIICai	rouis
W&M	AF	Points from	W&M	ΔF	.				
5 (2 nd 4:58)	11 (1 st 9:49)		7	8					
8(2 nd 5:37)	8(1 st 13:23)	Paint	34	24					
	4	Second Chance	14	4	W&M	2/	35	9	71
	7	Fast Breaks	5	3	45		-00	40	80
07:12	33:41	Bench	15	7	AF	33	29	18	80
	5 (2 nd 4:58) 8(2 nd 5:37)	5 (2 nd 4:58) 11 (1 st 9:49) 8(2 nd 5:37) 8(1 st 13:23) 4 7	5 (2 nd 4:58) 11 (1 st 9:49) 8(2 nd 5:37) 8(1 st 13:23) 8(3 nd 5:37) 8(1 st 13:23) 9 Paint Second Chance 7	5 (2 nd 4:58) 11 (1 st 9:49) Turnovers 7 8(2 nd 5:37) 8(13:23) Paint 34 5 (2 nd 5:37) 8(13:23) Paint 34 Fast Breaks 5	5 (2 nd 4.58) 11 (1 st 9.49) 7 Turnovers 7 8 Paint 34 24 8 Paint 37 Fast Breaks 5 3	5 (2 ⁷⁶⁴ 4.58) 11 (1 ⁸¹ 9.49) Points from W&M AF Running Reprint 11 (181 9.49) Point 34 24 Reprint 34 24 Reprint 37 Reprint 34 24 Reprint 37 Reprint 38	Period by Points from W&M AF Period by Turnovers 7 8 8 Period by Turnovers 7 8 8 8 Period by Turnovers 7 8 8 8 Period by Turnovers 7 8 8 8 8 8 8 8 8 8 8 8 8 8 8 8 8 8 8	Nam	5 (2 nd 4.58) 11 (1 st 9.49) Points from W&M AF Period by Period SC Turnovers 7 8 Ist 2nd OT1

Jillali	a = 30		110	coru. 2	-													
				FG	3P	FT	Re	bou	ınds	Fo	uls	ΤP	AS	то	ет	Blo	cks	+/-
NO.	Name		Min	M-A	M-A	M-A	OR	DR	TOT	PF	FD	IP	AS	10	31	BS	ВА	+/-
10	Marquel Sutton	F	18:41	1-7	0-0	0-0	2	3	5	0	2	2	0	2	0	0	3	-14
21	Nick Davis	F	19:55	5-7	0-0	3-5	0	1	1	2	3	13	2	0	1	0	0	3
23	Frankie Fidler	F	30:38	2-9	1-1	2-2	2	0	2	4	2	7	3	5	2	0	1	8
2	Jaeden Marshall	G	09:46	0-3	0-2	0-0	0	1	1	0	0	0	0	1	0	0	1	-5
3	Grant Stubblefield	G	24:42	2-7	0-1	0-0	0	2	2	1	0	4	2	0	3	0	1	-3
32	Tony Osburn		30:46	3-7	3-7	2-2	0	6	6	1	2	11	0	0	2	0	0	-2
0	Luke Jungers		20:00	1-4	1-2	4-5	0	2	2	2	3	7	0	0	0	0	0	1
1	JJ White		24:07	2-6	0-1	0-0	2	1	3	1	2	4	1	1	0	0	0	-5
14	Marcel Bryant		12:35	3-6	0-0	0-1	1	1	2	4	2	6	0	1	0	0	0	9
24	Jamal Ambrose		07:26	1-1	0-0	0-1	1	0	1	1	1	2	0	0	0	0	0	-3
5	Ja'Sean Glover		01:24	0-0	0-0	0-0	0	0	0	1	0	0	0	0	0	0	0	1
Tean	n			•	•		3	2	5			0		0				
Tota	ls			20-57	5-14	11-16	11	19	30	17	17	56	8	10	8	0	6	-2
Technical Fouls: Fidler 1st 12:08																		

Air Fo	orce - 58	Re	cord: 4-	2																
			FG	3P	FT	Re	bou	nds	Fo	uls	тр	AS	то	ет	Blo	cks	+/-	Shootii	ng By Pe	eriod
NO.	Name	Min	M-A	M-A	M-A	OR	DR	TOT	PF	FD	IF	AS	10	31	BS	BA	+/-	1st FG%	8-21	38.1%
13	Chase Beasley F	16:47	1-2	0-1	0-0	1	1	2	3	0	2	1	2	1	0	0	1	3PT%	4-13	30.8%
14	Beau Becker F	18:26	2-4	2-4	0-0	0	4	4	4	0	6	0	1	0	1	0	-4	FT%	10-13	76.9%
5	Ethan Taylor G	38:20	6-12	2-6	2-3	0	4	4	1	4	16	3	3	0	0	0	0	2 nd FG%	11-23	47.8%
23	Kellan Boylan G	37:35	4-8	2-5	3-4	3	3	6	2	2	13	2	1	0	0	0	-3	3PT%	3-12	25.0%
24	Jeffrey Mills G	38:18	2-9	1-6	3-3	0	6	6	2	5	8	1	1	1	1	0	2	FT%	3-4	75%
11	Byron Brown	24:44	1-4	0-2	0-0	0	2	2	2	1	2	0	2	1	1	0	10	GM FG%	19-44	43.2%
15	Corbin Green	21:34	3-5	0-1	5-7	0	9	9	2	4	11	1	2	0	3	0	6	3PT%	7-25	28.0%
32	Kolby Gilles	04:16	0-0	0-0	0-0	0	0	0	1	0	0	2	1	1	0	0	-2	FT%	13-17	76.5%
Tear	n					0	0	0			0		3					Dead	Ball Rebo	unds: 5, 0
Tota	ls		19-44	7-25	13-17	4	29	33	17	16	58	10	16	4	6	0	2			
	Technical Fouls::NONE																			

	OMA	AF	Points from	OMA	AF				
Biggest lead	o cond to so	to (and a aa)		-	AF	Period	by Pe	riod S	coring
	2 (2 nd 13:56)	. ,	Turriovers	22	15		1st	2nd	TOT
Best Scoring Run	9(2 nd 2:17)	10(2 nd 5:03)	Paint	28	22				
Lead Changes	- 1	3	Second Chance	2	5	OMA	24	32	56
Times Tied		7	Fast Breaks	10	1	AF	30	28	58
Time with Lead	00:30	35:57	Bench	30	13	AF	30	20	36

Official Basketball Box Score - Final VMI at Air Force 11/22/23 Clune Arena, U.S. Air Force Academy 2023-24 Men's Basketball Game Time: 3:00 PM Game Duration: 1:37 Attendance: 1,048

Officials: Kip Kissinger, Tommy Johnson, Marcus Hicks

v IVII -	34		neu	Julu. 14																	
				FG	3P	FT	Re	bou	nds	Foi	uls	TP	40	то	ет	Blo	cks	+/-	Shooti	ng By Pe	riod
NO.	Name		Min	M-A	M-A	M-A	OR	DR	TOT	PF	FD	IP	AS	10	31	BS	ВА	+/-	1st FG%	8-29	27.6%
42	DJ Nussbaum	С	23:16	3-4	0-0	0-0	1	0	1	3	1	6	0	2	0	0	0	-2	3PT%	1-7	14.3%
1	Brennan Watkins	G	30:53	4-11	0-4	2-2	0	4	4	1	2	10	3	3	1	0	0	0	FT%	3-6	50%
2	Taeshaud Jackson	G	29:48	2-4	0-0	0-2	1	6	7	3	2	4	0	1	1	0	0	4	2 nd FG%	16-28	57.1%
4	Koree Cotton	G	24:23	7-16	1-6	0-0	1	6	7	4	1	15	1	3	1	0	0	1	3PT%	2-9	22.2%
11	Devin Butler	G	15:29	1-2	1-1	0-0	1	1	2	4	0	3	1	0	0	0	1	1	FT%	0-2	0%
0	Tyran Cook		22:03	4-8	1-2	0-0	1	0	1	0	0	9	2	3	0	0	1	-20	GM FG%	24-57	42.1%
10	Stephen Olowoniyi		16:44	1-5	0-0	0-2	2	5	7	0	1	2	0	0	1	2	2	-8	3PT%	3-16	18.8%
12	Corey Chesley		19:07	1-4	0-2	1-2	0	1	1	0	1	3	0	0	0	0	0	-13	FT%	3-8	37.5%
32	Robert Peters		10:12	0-0	0-0	0-0	0	1	1	1	0	0	0	1	0	0	0	-14	Dead	Ball Rebo	unds: 3,
23	Maurice Wright, Jr.		08:05	1-3	0-1	0-0	0	2	2	1	0	2	0	0	0	1	0	1			
Tean	n						3	1	4			0		0							
Tota	ls			24-57	3-16	3-8	10	27	37	17	8	54	7	13	4	3	4	-10			

Technical	Fouls:Cot	ton 2 nd 7:2

	Re	cord: 5-	2																
		FG	3P	FT	Re	bou	nds	Fo	uls	f	•	Τ0	CT	Blo	cks	,	Shooti	ng By Pe	riod
	Min	M-A	M-A	M-A	OR	DR	TOT	PF	FD	IP	AS	10	51	BS	ВА	+/-	1st FG%	15-31	48.4
F	30:01	1-4	0-3	5-6	4	2	6	1	4	7	2	2	0	0	0	17	3PT%	5-13	38.5
F	36:37	9-17	1-8	0-0	1	7	8	1	0	19	2	2	0	4	0	12	FT%	1-5	20
G	40:00	7-13	4-8	1-3	2	6	8	1	4	19	3	1	3	0	0	10	2 nd FG%	10-25	40.0
G	37:09	2-7	1-5	0-1	1	6	7	1	4	5	4	3	2	0	0	11	3PT%	3-16	18.8
G	37:39	6-10	2-4	0-2	0	3	3	2	3	14	4	1	2	0	0	7	FT%	5-9	55.6
	12:41	0-3	0-1	0-0	0	0	0	3	0	0	0	0	0	0	2	-8	GM FG%	25-56	44.6
	03:23	0-2	0-0	0-0	0	0	0	0	0	0	0	1	1	0	1	-2	3PT%	8-29	27.6
	02:30	0-0	0-0	0-2	0	0	0	0	1	0	1	0	0	0	0	3	FT%	6-14	42.9
					1	1	2			0		1					Dead	Ball Rebo	unds:
		25-56	8-29	6-14	9	25	34	9	16	64	16	11	8	4	3	10			
	F G G	Min F 30:01 F 36:37 G 40:00 G 37:09 G 37:39 12:41 03:23	Min FG M-A F 30:01 1-4 F 36:37 9-17 G 40:00 7-13 G 37:09 2-7 G 37:39 6-10 12:41 0-3 03:23 0-2 02:30 0-0	Min M-A MA F 30:01 1.4 0.3 F 36:37 9.1 1.8 G 40:00 7.13 4.8 G 37:09 2.7 1.5 G 37:39 6-10 2.4 12:41 0.3 0.1 0.3 03:23 0.2 0.0 02:30 0.0 0.0	Min MA MA MA MA F 3001 14 0.3 5.6 F 5837 9.17 18 0.0 G 4000 7.13 4.8 1.3 G 37.09 7.1 1.5 0.1 G 37.39 6.10 2.4 0.2 1241 30 0.1 0.0 0323 0.2 0.0 0.0 02:30 0.0 0.0 0.2	Nin FG 3P FT Re Re Re Re Re Re Re R	Min FG 3P FT Rebout	Min FG 3P FT Rebounds FT Rebound	Min	High FG 3P FT Rebounds Fouls Fou	Min FG 3P FT Rebounds Fouls FP P P P P P P P P	Min FG 3P FT Rebounds Fouls The AS FOUND FOUND FOUND The Fr The AS FOUND F	Min	Min	Min MA MA MA MA MA OR 107 F F OR 1 T AS T ST Blo ST ST ST ST ST ST ST S	Min FG 3P FT Rebounds Fouls TP AS TO ST Blocks Fouls Fouls TP AS TO ST St St St St St St St	N	N	Min

_			
Techi	nical Fo	uls:Bea	sley 2 nd 7:2

	VMI	AFA							
			Points from	VMI	AFA	Period	by P	eriod S	Scoring
	0 (1 st 20:00)	. ,	Turnovers	17	15		1st	2nd	TOT
Best Scoring Run	8(2 nd 17:24)	9(2 nd 7:23)	Paint	40	28	T			i.
Lead Changes	()	Second Chance	11	12	VMI	20	34	54
Times Tied			Fast Breaks	6	4	AFA	36	28	64
Time with Lead	00:00	38:22	Bench	16	0	AFA	36	28	64



8

Air Force at South Dakota

																					NO GUITOU
Air F	orce - 58		Re	cord: 6-	2																
				FG	3P	FT	Re	bou	nds	Fo	uls	Ŧ	AS	τ0	СТ	Blo	cks	.,	Shooti	ng By Pe	riod
NO	Name		Min	M-A	M-A	M-A	OR	DR	TOT	PF	FD	IP	AS	10	31	BS	BA	+/-	1st FG%	12-29	41.4%
13	Chase Beasley	F	12:38	1-3	0-2	0-0	1	1	2	2	0	2	0	0	0	0	0	-13	3PT%	3-9	33.3%
14	Beau Becker	F	30:39	4-10	1-4	1-2	1	7	8	1	1	10	1	1	0	1	0	0	FT%	6-10	60%
5	Ethan Taylor	G	40:00	2-13	1-6	2-2	0	6	6	1	1	7	2	1	2	3	0	1	2 nd FG%	9-30	30.0%
23	Kellan Boylan	G	29:55	2-5	0-2	2-2	2	2	4	3	3	6	5	1	2	0	0	-3	3PT%	3-13	23.1%
24	Jeffrey Mills	G	36:41	4-10	1-2	0-2	2	4	6	1	3	9	3	1	5	0	0	6	FT%	4-8	50%
31	Rytis Petraitis		21:43	6-12	2-4	4-8	1	5	6	2	6	18	2	1	3	0	1	17	GM FG%	21-59	35.6%
11	Byron Brown		17:00	1-3	1-2	1-2	1	1	2	1	1	4	1	0	1	0	0	-4	3PT%	6-22	27.3%
32	Kolby Gilles		02:03	0-1	0-0	0-0	0	0	0	2	0	0	0	1	0	0	0	0	FT%	10-18	55.6%
15	Corbin Green		09:21	1-2	0-0	0-0	0	1	1	0	0	2	0	0	0	0	0	1	Dead	Ball Rebo	unds: 5, 0
Tea	m						2	1	3			0		2							
Tota	als			21-59	6-22	10-18	10	28	38	13	15	58	14	8	13	4	1	1			

													16	ecnn	ııcal	Fou	IS::N	ONE			
South	Dakota - 57		Re	cord: 4-	3																
				FG	3P	FT	Re	ebou	nds	Fo	uls	ΤP	AS	τ0	СТ	Blo	cks	+/-	Shooti	ng By Pe	eriod
NO.	Name		Min	M-A	M-A	M-A	OR	DR	TOT	PF	FD	IP	AS	10	31	BS	BA	+/-	1st FG%	12-28	42.9%
34	Lahat Thioune	F	32:09	3-9	0-0	3-4	3	12	15	2	2	9	1	2	0	1	0	-2	3PT%	4-9	44.4%
1	Kaleb Stewart	G	27:55	5-12	3-7	0-0	0	0	0	2	0	13	0	4	0	0	1	-5	FT%	0-1	0%
3	Max Burchill	G	37:03	1-5	0-2	0-0	0	3	3	2	0	2	0	5	2	0	0	3	2 nd FG%	10-28	35.7%
5	Bostyn Holt	G	34:54	7-11	0-1	1-3	2	5	7	1	6	15	3	3	0	0	1	10	3PT%	2-9	22.2%
23	Paul Bruns	G	36:50	5-10	3-6	3-3	1	1	2	3	3	16	1	0	1	0	1	7	FT%	7-9	77.8%
24	Steven Kramer		19:11	1-6	0-1	0-0	0	2	2	3	1	2	2	2	0	0	0	-9	GM FG%	22-56	39.3%
12	Isaac Bruns		03:30	0-1	0-1	0-0	0	0	0	2	0	0	0	0	0	0	0	-6	3PT%	6-18	33.3%
33	Felix Brostrom		00:39	0-0	0-0	0-0	0	0	0	0	0	0	0	1	0	0	0	-4	FT%	7-10	70.0%
0	Mayuom Buom		02:16	0-2	0-0	0-0	0	1	1	0	1	0	0	0	0	0	1	-6	Dead	Ball Rebo	ounds: 0, 1
21	Jake Brack		05:33	0-0	0-0	0-0	0	2	2	0	0	0	0	0	0	0	0	7			
Tean	n						3	4	7			0		0		•					
Tota	ls			22-56	6-18	7-10	9	30	39	15	13	57	7	17	3	1	4	-1			

								CUITIL	ai rouis	5.
	AFA	USD	Points from	AEA	USD					
Discost load	a (18t 4 40)	et . e = e		AFA	บอบ	Period	by P	eriod S	coring	
	, ,	4 (1 st 16:54)	Turriovers	19	2		1st	2nd	TOT	
Best Scoring Run	10(1st 7:16)	8(2 nd 16:29)	Paint	30	32					
Lead Changes		2	Second Chance	10	10	AFA	33	25	58	
Times Tied		4	Fast Breaks	7	5	USD	28	29	57	
Time with Lead	28:57	06:34	Bench	24	2	USD	20	29	5/	

NC44

Air Force - 68

NO. Name

14 Beau Becker

5 Ethan Taylor

23 Kellan Boylan

24 Jeffrey Mills

31 Rytis Petraitis 11 Byron Brown

15 Corbin Green

Team Totals



Air Force at Portland 3/23 Chiles Center, Portland 2023-24 Men's Basketball

Game Time: 1:00 PM Game Duration: 1:47 Attendance: 1,043

Official Raskethall Boy Score - Final Eastern Wash. at Air Force 12/09/23 Clune Arena, U.S. Air Force Academy 2023-24 Men's Basketball

Game Time: 4:00 PM Game Duration: 1:57 Attendance: 2,377

Officials: Wilson Holland, Donn Berdahl, Wacey Lyn

Name Chase Beasley			FG														
				3P	FT			nds	Fo	-	TP	ΔS	то	ST	Blo		+/
Chase Beneley		Min	M-A	M-A	M-A	OR	DR	TOT	PF	FD		~~	٠٠,	٠.	BS	BA	١.
Uliase Deasley	Т	12:20	0-0	0-0	1-2	0	4	4	0	1	1	2	0	0	0	0	-
Beau Becker	F	28:05	5-11	1-4	0-0	1	3	4	2	0	11	2	2	1	1	1	1
Ethan Taylor	G	35:39	6-10	4-6	0-0	1	3	4	3	0	16	3	3	2	0	2	1
Kellan Boylan	G	33:42	5-10	2-5	3-3	0	6	6	2	3	15	3	3	5	2	0	2
Jeffrey Mills	G	36:57	5-7	0-2	0-0	0	1	1	1	2	10	4	0	0	0	0	2
Rytis Petraitis		21:25	8-12	1-3	3-5	3	2	5	3	3	20	2	2	3	1	0	1
Corbin Green		10:45	1-3	0-1	0-0	1	2	3	1	0	2	1	1	1	1	1	8
Byron Brown		17:13	1-2	1-2	1-2	0	5	5	2	1	4	2	1	0	0	0	1
Kolby Gilles		01:30	0-0	0-0	0-0	0	0	0	0	0	0	0	0	0	0	0	1
Luke Kearney		01:14	0-2	0-2	1-2	0	0	0	0	1	1	0	0	0	0	0	1
Brady Ruggles		01:10	0-0	0-0	0-0	0	0	0	0	0	0	0	0	0	0	0	1
						0	2	2			0		1				
S			31-57	9-25	9-14	6	28	34	14	11	80	19	13	12	5	4	2
FCE	Ethan Taylor Kellan Boylan leffrey Mills Rytis Petraitis Corbin Green Syron Brown Kolby Gilles Luke Kearney Brady Ruggles	Ethan Taylor G Gellan Boylan G leffrey Mills G Aytis Petraitis Corbin Green Byron Brown Colby Gilles Luke Kearney byrady Ruggles	Chan Taylor G 35:39 G G G G G G G G G	Ethan Taylor G 35:39 6:10 Kellan Boylan G 33:42 5:10 Getfrey Mills G 36:57 5:7 Rylis Petralitis 21:25 8:12 Jorobin Green 10:45 1:3 Syron Brown 17:13 1:2 Kolby Gilles 01:30 0-0 ulke Kearney 01:14 0-2 grady Ruggles 01:10 0-0	Ethan Taylor G 35:39 6:10 4-6 Kellan Boylan G 33:42 5:10 2-5 Ethrey Mills G 36:67 5.7 0.2 Rytis Petralitis 21:25 8:12 1:3 Jorbin Green 10:45 1:3 0.1 Yyron Brown 17:13 1:2 1:2 Kolby Gilles 01:30 0-0 0-0 Juke Kearney 01:14 0:2 0:2 grady Ruggles 01:10 0:0 0:0	Ethan Taylor G 35:39 6:10 4:6 0.0 Kellan Boylan G 36:37 5:7 0.2 0.0 Rytis Petralitis 21:25 8:12 1:3 3:5 Jorion Green 10:45 1:3 0.1 0.0 Yoynon Brown 17:13 1:2 1:2 1:2 Kolby Gilles 01:30 0.0 0.0 0.0 0.0 uke Kearney 01:14 0.2 0.2 1:2 grady Ruggles 01:10 0.0 0.0 0.0	Ethan Taylor G 35.39 6-10 4-6 0-0 1 Kellan Boylan G 3342 5-10 2-5 3-3 0 </td <td>Chan Taylor G 35:39 6:10 4-6 0.0 1 3 36:00 2 5:00 2-5 33 0 6 0.0 1 3 3 0 0 0 1 3 3 0</td> <td>Ethan Taylor G 35:39 6:10 4-6 0-0 1 3 4 Kellan Boylan G 33:42 5:10 2:5 3.3 0 6 6 Rytis Petraitis 21:25 8:12 1:3 3:5 3 2 5 Jorbin Green 10:45 1:3 0:1 0:0 0 1 2 3 Yoyno Brown 17:13 1:2 1:2 0</td> <td>Ethan Taylor G 35:39 6-10 4-6 0-0 1 3 4 3 Kellan Boylan G 33:42 5-10 25 3-3 0 6 6 2 Rytis Petraltis 21:25 8-12 1-3 3-5 3 2 5 3 2 5 3 2 5 3 1 2 3 1 2 3 1 2 3 1 3 4 3 1 3 4 3 3 2 5 3 2 5 3 2 5 3 2 5 3 2 5 3 2 5 3 2 5 3 2 5 3 2 5 3 2 5 3 2 5 3 2 5 3 2 5 3 2 5 3 2 5 3 2 6 6 <</td> <td>Ethan Taylor G 35:39 6-10 4-6 0-0 1 3 4 3 0 0 (ellan Boylan G) 33:42 5-10 2-5 3:3 0 6 6 2 3 0 0 6 7 0 0 0 1 1 1 2 0 0 0 0 0 0 0 0 0 1 1 1 1</td> <td>Ethan Taylor G 35:39 6:10 4:6 0.0 1 3 4 3 0 16 (ellan Boylan G 3342 5:10 2.5 3:3 0 6 6 2 3 15 (ellan Boylan G 3627 5.7 0.2 0 0 10 1 1 2 1 0 2 10 (ellan Boylan G 3627 5.7 0.2 0 10 1 1 1 2 1 0 1 0 1 0 1 2 2 1 0 1 0</td> <td>Ethan Taylor G 35:39 6:10 4:6 0.0 1 3 4 3 0 16 3 3 4 3 0 16 3 3 4 3 0 16 3 3 4 3 0 16 3 3 4 3 0 16 3 3 4 3 0 16 3 3 4 3 0 16 3 3 4 3 0 16 3 3 4 3 0 16 3 3 4 3 0 16 3 3 4 3 0 16 3 3 4 3 0 16 3 3 4 3 0 16 3 3 4 3 0 16 3 3 4 3 1 3 1 3 4 3 1 3 1 3 1 3 1 3 1 3</td> <td>Ethan Taylor G 35:39 6:10 4-6 0-0 1 3 4 3 0 16 3 3 3 (ellan Boylan G 33:42 5:10 2-5 3-3 0 6 6 2 3 15 3 3 3 (ellan Boylan G 33:42 5:10 2-5 3-3 0 6 6 2 3 15 3 3 3 4 (ellan Boylan G 36:57 5-7 0-2 0 0 1 1 1 1 2 10 4 2 2 2 2 2 2 2 2 2 2 2 2 2 2 3 3 3 3 3</td> <td>Ethan Taylor G 35.39 6-10 4-8 0-0 1 3 4 3 0 16 3 3 2 2 (ellan Boylan G 33.42 5-10 2-5 3-3 0 6 6 2 3 15 3 3 5 5 (ellan Boylan G 36.57 5-7 0-2 0 0 0 1 1 1 2 10 4 0 2 2 3 5 5 5 5 5 5 5 5 5 5 5 5 5 5 5 5 5</td> <td>Ethan Taylor G 35:39 8-10 4-8 0-0 1 3 4 3 0 16 3 3 2 0 0 16 18 3 5 3 5 9 16 18 3 5 3 5 9 16 18 3 18 18 18 18 18 18 18 18 18 18 18 18 18</td> <td>Ethan Taylor G 35:39 6-10 4-6 0-0 1 3 4 4 3 0 16 3 3 2 0 0 2 Glellan Boylan G 3344 5-10 2-5 33 3 0 6 6 2 3 16 3 3 3 2 0 0 2 0 Gletlan Boylan G 3657 5-7 0-2 0-0 0 0 1 1 1 2 10 4 0 0 0 0 0 0 0 0 0 0 0 0 0 0 0 0 0</td>	Chan Taylor G 35:39 6:10 4-6 0.0 1 3 36:00 2 5:00 2-5 33 0 6 0.0 1 3 3 0 0 0 1 3 3 0	Ethan Taylor G 35:39 6:10 4-6 0-0 1 3 4 Kellan Boylan G 33:42 5:10 2:5 3.3 0 6 6 Rytis Petraitis 21:25 8:12 1:3 3:5 3 2 5 Jorbin Green 10:45 1:3 0:1 0:0 0 1 2 3 Yoyno Brown 17:13 1:2 1:2 0	Ethan Taylor G 35:39 6-10 4-6 0-0 1 3 4 3 Kellan Boylan G 33:42 5-10 25 3-3 0 6 6 2 Rytis Petraltis 21:25 8-12 1-3 3-5 3 2 5 3 2 5 3 2 5 3 1 2 3 1 2 3 1 2 3 1 3 4 3 1 3 4 3 3 2 5 3 2 5 3 2 5 3 2 5 3 2 5 3 2 5 3 2 5 3 2 5 3 2 5 3 2 5 3 2 5 3 2 5 3 2 5 3 2 5 3 2 5 3 2 6 6 <	Ethan Taylor G 35:39 6-10 4-6 0-0 1 3 4 3 0 0 (ellan Boylan G) 33:42 5-10 2-5 3:3 0 6 6 2 3 0 0 6 7 0 0 0 1 1 1 2 0 0 0 0 0 0 0 0 0 1 1 1 1	Ethan Taylor G 35:39 6:10 4:6 0.0 1 3 4 3 0 16 (ellan Boylan G 3342 5:10 2.5 3:3 0 6 6 2 3 15 (ellan Boylan G 3627 5.7 0.2 0 0 10 1 1 2 1 0 2 10 (ellan Boylan G 3627 5.7 0.2 0 10 1 1 1 2 1 0 1 0 1 0 1 2 2 1 0 1 0	Ethan Taylor G 35:39 6:10 4:6 0.0 1 3 4 3 0 16 3 3 4 3 0 16 3 3 4 3 0 16 3 3 4 3 0 16 3 3 4 3 0 16 3 3 4 3 0 16 3 3 4 3 0 16 3 3 4 3 0 16 3 3 4 3 0 16 3 3 4 3 0 16 3 3 4 3 0 16 3 3 4 3 0 16 3 3 4 3 0 16 3 3 4 3 0 16 3 3 4 3 1 3 1 3 4 3 1 3 1 3 1 3 1 3 1 3	Ethan Taylor G 35:39 6:10 4-6 0-0 1 3 4 3 0 16 3 3 3 (ellan Boylan G 33:42 5:10 2-5 3-3 0 6 6 2 3 15 3 3 3 (ellan Boylan G 33:42 5:10 2-5 3-3 0 6 6 2 3 15 3 3 3 4 (ellan Boylan G 36:57 5-7 0-2 0 0 1 1 1 1 2 10 4 2 2 2 2 2 2 2 2 2 2 2 2 2 2 3 3 3 3 3	Ethan Taylor G 35.39 6-10 4-8 0-0 1 3 4 3 0 16 3 3 2 2 (ellan Boylan G 33.42 5-10 2-5 3-3 0 6 6 2 3 15 3 3 5 5 (ellan Boylan G 36.57 5-7 0-2 0 0 0 1 1 1 2 10 4 0 2 2 3 5 5 5 5 5 5 5 5 5 5 5 5 5 5 5 5 5	Ethan Taylor G 35:39 8-10 4-8 0-0 1 3 4 3 0 16 3 3 2 0 0 16 18 3 5 3 5 9 16 18 3 5 3 5 9 16 18 3 18 18 18 18 18 18 18 18 18 18 18 18 18	Ethan Taylor G 35:39 6-10 4-6 0-0 1 3 4 4 3 0 16 3 3 2 0 0 2 Glellan Boylan G 3344 5-10 2-5 33 3 0 6 6 2 3 16 3 3 3 2 0 0 2 0 Gletlan Boylan G 3657 5-7 0-2 0-0 0 0 1 1 1 2 10 4 0 0 0 0 0 0 0 0 0 0 0 0 0 0 0 0 0

1st FG% 15-30 50.09 FT% 3-6 50% id FG% 16-27 59.3% 3PT% 5-11 45.5% FT% 6-8 75% GM FG% 31-57 54.4% 3PT% 9-25 36.0% FT% 9-14 64.3%

Officials: Tony Padilla, Michael Reed, Mark Fultor

aste	rn Wash 73		Re	cord: 2-	6													
				FG	3P	FT	Re	bou	ınds	Fo	uls	ΤP	2	то	СТ	Blo	cks	
NO.	Name		Min	M-A	M-A	M-A	OR	DR	TOT	PF	FD	IP	AS	10	31	BS	ВА	+/-
0	Cedric Coward	F	21:42	2-6	1-4	0-0	1	4	5	2	4	5	1	2	1	1	1	0
10	Ethan Price	F	23:57	3-5	0-1	0-0	1	3	4	2	1	6	2	3	1	3	0	0
31	Casey Jones	F	27:35	2-5	2-2	2-2	1	8	9	4	4	8	3	3	0	1	0	4
13	Jake Kyman	G	30:40	6-10	4-6	9-10	1	1	2	0	4	25	0	2	1	1	0	12
55	Ellis Magnuson	G	25:01	1-1	1-1	0-0	0	0	0	1	0	3	2	4	1	0	0	5
4	LeJuan Watts		26:46	4-6	2-2	3-4	0	5	5	5	2	13	3	2	0	2	1	3
21	Sebastian Hartmann		15:56	1-2	0-1	0-0	0	1	1	3	0	2	0	0	0	0	0	-5
32	Dane Erikstrup		18:53	4-9	0-1	1-2	1	1	2	4	4	9	3	3	3	1	2	0
2	Mason Williams		09:30	1-2	0-0	0-0	0	2	2	0	0	2	2	1	1	0	0	6
Tear	n						1	1	2			0		0				
Tota	ls			24-46	10-18	15-18	6	26	32	21	19	73	16	20	8	9	4	5
											-	Tech	nica	l Foi	ıls:	lone	s 2 nd	3:40

FG 3P **M-A**

M-A

Min

1st FG% 17-29 58.6% **3PT**% 5-11 45.5% FT% 2-4 50% nd FG% 7-17 41.2% **3PT**% 5-7 71.4% FT% 13-14 92.9% GM FG% 24-46 **3PT%** 10-18 55.6% **FT%** 15-18 83.3%

1st FG% 7-25 28.09

> FT% 10-13 76.9%

id FG%

3PT% 9-16 FT% 3-4

GM FG% 22-57 3PT% 11-29

FT% 13-17

15.4%

56.3% 75%

37.9%

15-32 46.9%

ortla	and - 58		Red	ord: 5-4	1													
				FG	3P	FT	Re	bou	nds	Fo	uls	TP	AS	то	ст	Blo	cks	+/-
١٥.	Name		Min	M-A	M-A	M-A	OR	DR	TOT	PF	FD	11	AS	10	31	BS	ВА	+/-
23	Vasilije Vucinic	F	13:30	1-3	0-0	0-2	0	1	1	1	1	2	0	1	0	1	2	-7
0	Vukasin Masic	G	24:59	5-8	1-4	0-0	0	3	3	2	2	11	1	4	1	0	0	-12
2	Tyler Robertson	G	35:44	4-6	4-5	2-2	0	2	2	1	2	14	5	5	1	0	0	-22
5	Chris Austin	G	29:35	6-11	0-2	3-4	2	0	2	5	2	15	3	1	2	0	1	-7
15	Tyler Harris	G	33:57	3-8	1-3	2-5	2	7	9	0	4	9	0	3	2	2	1	-11
14	Alimamy Koroma		20:58	2-5	0-0	0-0	0	2	2	0	2	4	1	1	0	1	0	-10
4	Juan Sebastian Gorosito		25:59	1-8	1-7	0-0	0	2	2	0	1	3	3	3	1	0	1	-25
21	Noah Jordan		12:19	0-2	0-2	0-0	1	1	2	1	0	0	1	0	0	0	0	-12
10	Coleman Lemke		01:30	0-1	0-1	0-0	0	0	0	1	0	0	0	0	0	0	0	-2
24	Bol Dengdit		01:30	0-0	0-0	0-0	0	0	0	0	0	0	0	0	0	0	0	-2
ear	n						1	3	4			0		0				

Shooting By Period st FG% 12-23 52.2% 3PT% FT% 4-9 5-8 44.49 62.5% 2nd FG% 10-29 34.5% 3PT% 3-15 20.0% FT% 2-5 40% 40% AFG% 22-52 42.3% 3PT% 7-24 29.2% GM FG% FT% 7-13 53.8% Dead Ball Rebounds: 2, 0

				-	. best ear			^		ndo	400	1	anda	200		ı. on	do oo
			22-57	11-29	13-17	12	16	28	22	20	68	14	15	11	4	9	-5
						3	0	3			0		0				
ireen		03:42	0-0	0-0	0-0	0	0	0	2	0	0	0	1	0	0	0	-14
rown		10:57	0-2	0-2	0-0	1	1	2	1	0	0	1	1	0	0	0	-9
traitis		35:56	3-12	0-3	7-9	4	4	8	3	11	13	4	6	2	0	4	9
Mills	G	31:24	3-4	2-3	0-0	2	2	4	4	1	8	2	1	3	0	0	-5
oylan	G	40:00	1-6	0-1	6-8	2	3	5	4	7	8	3	3	1	2	1	-4
aylor	G	39:31	9-17	4-10	0-0	0	2	2	3	1	22	3	1	3	1	1	-4
cker	F	36:18	6-16	5-10	0-0	0	4	4	3	0	17	1	1	2	1	3	9
easley	F	02:13	0-0	0-0	0-0	0	0	0	0	0	0	0	1	0	0	0	-7

			recillical r	ouis.	aleeli	_	3.4000	Jacii	2 2.0	GOOGGII	~
	EWU	AF	Dainta fram	EW/II	AF	1 -		_			
Biggest lead		and = a.u	Points from	EWU	AF	Į įF	Period	by Pe	eriod S	coring	ì
Diggest lead	18 (1° 5:55)	1 (2 nd 5:31)	Turnovers	14	31	Г		1st	2nd	TOT	ı
Best Scoring Run	12(1st 7:21)	13(2 nd 9:45)	Paint	24	18	Ì					ı
Lead Changes		2	Second Chance	10	18	ı	EWU	41	32	73	ı
Times Tied		1	Fast Breaks	6	5	ĺ	AF	26	42	68	ì
Time with Lead	39:25	00:15	Bench	26	13	Ш	AF	20	42	00	ì

AFA

22-52 7-24 7-13 6 21 27 11 14 58 14 18 7 4 5 -22

POR Points fro 22 (2nd 1:10) 1 (2nd 19:01) Turnove Best Scoring Run 11(2nd 1:10) 6(1st 1:51) Paint

Points from	AFA	POR	Period	by Pe	eriod S	coring
Turnovers	24	14		1st	2nd	TOT
Paint	44	24	AFA	37		
Second Chance	8	8	AFA	3/	43	80
Fast Breaks	10	4	POR	ŝ	25	58
Bench	27	7	FUN	33	20	30

Technical Fouls::NONE

NC44

Biggest lead

Lead Changes

Time with Lead 37:11

Times Tied

Air Force at UT Arlington 12/16/23 Dickies Arena, Fort Worth 2023-24 Men's Basketball

Game Time: 4:00 PM Game Duration: 2:10 Attendance: 3,752

AII 1 1	JICE - 73	110	coiu. /-																		
			FG	3P	FT	Re	bou	nds	Fo	uls	Ŧ	AS	Τ0	ОТ.	Blo	cks	,		Shooti	ng By Pe	eriod
NO.	Name	Min	M-A	M-A	M-A	OR	DR	TOT	PF	FD	IP	AS	10	51	BS	BA	+/-	18	t FG%	14-23	60.9
14	Beau Becker F	25:40	5-11	1-2	2-2	0	1	1	3	2	13	1	1	0	1	0	10		3PT%	4-11	36.4
31	Rytis Petraitis F	32:29	7-11	0-1	7-12	1	6	7	3	11	21	3	2	2	0	1	8		FT%	5-8	62.5
5	Ethan Taylor G	39:15	6-15	3-11	1-2	1	2	3	3	2	16	2	2	3	0	1	-3	21	id FG%	12-27	44.4
23	Kellan Boylan G	23:20	1-3	1-2	2-2	2	4	6	4	2	5	3	6	1	1	1	7		3PT%	1-6	16.7
24	Jeffrey Mills G	38:32	4-6	0-0	2-2	0	2	2	3	1	10	4	3	4	0	1	-1		FT%	11-14	78.6
11	Byron Brown	23:06	1-1	0-0	0-0	0	3	3	1	1	2	3	3	1	1	0	-13	G	M FG%	26-50	52.0
15	Corbin Green	14:20	2-3	0-1	2-2	0	2	2	1	1	6	0	0	1	2	0	-13		3PT%	5-17	29.4
13	Chase Beasley	03:18	0-0	0-0	0-0	0	0	0	0	0	0	0	1	0	0	0	-10		FT%	16-22	72.7
Tear	n					2	2	4			0		1					_	Dead	Ball Rebo	unds: 3
Tota	ls		26-50	5-17	16-22	6	22	28	18	20	73	16	19	12	5	4	-3				

			FG	3P	FT	Re	bou	nds	Fo	uls	Ŧ	40	τ0	ОТ	Blo	cks	,	Г	Shootii	ng By Pe	riod
NO.	Name	Min	M-A	M-A	M-A	OR	DR	TOT	PF	FD	IP	AS	10	51	BS	ВА	+/-	15	FG%	14-23	60.9%
14	Beau Becker F	25:40	5-11	1-2	2-2	0	1	1	3	2	13	1	1	0	1	0	10		3PT%	4-11	36.4%
31	Rytis Petraitis F	32:29	7-11	0-1	7-12	1	6	7	3	11	21	3	2	2	0	1	8		FT%	5-8	62.5%
5	Ethan Taylor G	39:15	6-15	3-11	1-2	1	2	3	3	2	16	2	2	3	0	1	-3	2 ^r	d FG%	12-27	44.4%
23	Kellan Boylan G	23:20	1-3	1-2	2-2	2	4	6	4	2	5	3	6	1	1	1	7		3PT%	1-6	16.7%
24	Jeffrey Mills G	38:32	4-6	0-0	2-2	0	2	2	3	1	10	4	3	4	0	1	-1		FT%	11-14	78.6%
11	Byron Brown	23:06	1-1	0-0	0-0	0	3	3	1	1	2	3	3	1	1	0	-13	G	∥ FG%	26-50	52.0%
15	Corbin Green	14:20	2-3	0-1	2-2	0	2	2	1	1	6	0	0	1	2	0	-13		3PT%	5-17	29.4%
13	Chase Beasley	03:18	0-0	0-0	0-0	0	0	0	0	0	0	0	1	0	0	0	-10		FT%	16-22	72.7%
Tear	n					2	2	4			0		1						Dead	Ball Rebo	unds: 3, 0
Tota	ls		26-50	5-17	16-22	6	22	28	18	20	73	16	19	12	5	4	-3				
									•		Tec	hnic	al F	ouls	:Tay	lor 1	⁵ t5:13				
		_																			

UT A	rlington - 76	Re	cord: 6-	4													
			FG	3P	FT	Re	bou	ınds	Fo	uls	TP	40	то	ет	Blo	cks	+/-
NO.	Name	Min	M-A	M-A	M-A	OR	DR	TOT	PF	FD	IF	AS	10	31	BS	BA	+ /-
11	Dwayne Koroma F	11:54	1-2	0-0	0-0	1	0	1	1	1	2	1	1	1	0	0	-9
22	Shemar Wilson F	28:30	4-9	0-0	2-3	4	2	6	2	3	10	1	2	1	2	3	-12
1	Phillip Russell G	28:57	9-17	4-9	6-7	0	0	0	4	6	28	2	5	2	0	1	2
2	Makaih Williams G	19:45	2-3	0-0	4-4	1	1	2	4	3	8	0	3	1	0	0	-1
5	Brandyn Talbot G	14:21	1-4	0-2	0-0	0	1	1	2	0	2	1	0	0	0	0	-6
3	DaJuan Gordon	27:38	3-10	2-5	7-8	4	11	15	3	4	15	4	5	1	0	0	-4
4	Akili Vining	30:32	1-3	0-1	0-0	0	3	3	3	0	2	3	1	2	0	1	9
13	Kade Douglas	23:46	3-7	3-7	0-0	0	1	1	2	0	9	3	2	1	1	0	17
00	Aaron Cash	11:15	0-0	0-0	0-0	1	1	2	0	0	0	1	1	2	1	0	15
30	Fabio Basili	03:22	0-0	0-0	0-0	0	0	0	0	0	0	1	0	0	0	0	4
Tear	n					0	1	1			0		0				
Tota	ils		24-55	9-24	19-22	11	21	32	21	17	76	17	20	11	4	5	3

Shooti	ng By Pe	riod
1 st FG%	12-27	44.4%
3PT%	5-11	45.5%
FT%	13-13	100%
2 nd FG%	12-28	42.9%
3PT%	4-13	30.8%
FT%	6-9	66.7%
GM FG%	24-55	43.6%
3PT%	9-24	37.5%
FT%	19-22	86.4%

Totals			24-55	9-24	19-22	11	21	32	21	17	76	17	20	11	4	5	3
										1	Гесh	nica	l Fo	uls:F	Russe	ll 1 ^s	^t 5:13
	USAF	UTA	ı	Point	s from		USA	FIII	ТΔ	ln.	1	l beer	Di	0	corin		
Biggest lead	8 (1 st 14:41)	10 (2 nd 6	40)	Turno			19	-	25	PE	erioc	<u> </u>	$\overline{}$	00 S 2nd	TO	~	
Best Scoring Run	7(1 st 16:27)	10(1 st 6		Paint			38	_	26	Н		_		_		4	
ead Changes	1	2		Secor	nd Cha	псе	4	١.	12	ļ	JSA	F 3	37	36	73		
Times Tied		6		Fast E	Breaks		6		17	T.		Τ,	12	0.4	76	1	
Time with Lead	09:45	28:1	7	Benci	1		8	- 2	26	1	UTA	4	12	34	76		
		•								_			•				

NC44

Official Basketball Box Score - Final Northern Colo. at Air Force 12/21/23 Clune Arena, U.S. Air Force Academy 2023-24 Men's Basketball Game Time: 2:00 PM Game Duration: 1:48 Attendance: 1,827

Officials: Ryan Holmes, Doran Gotschall, Justin Shamion

Northe	ern Colo 83	Re	cord: 5-1	5																
			FG	3P	FT	Re	bou	nds	Fo	uls	ΤP	AS	Τ0	СТ	Blo	cks	. 1	Shooti	ng By Pe	riod
NO.	Name	Min	M-A	M-A	M-A	OR	DR	TOT	PF	FD	IP	AS	10	51	BS	ВА	+/-	1st FG%	18-32	56.3%
0	Saint Thomas F	31:51	10-13	3-5	1-1	1	9	10	3	2	24	3	4	2	1	0	7	3PT%	5-12	41.7%
14	Brock Wisne F	23:32	1-5	0-0	4-4	3	2	5	3	3	6	3	1	0	0	2	12	FT%	2-3	66.7%
22	Riley Abercrombie F	24:14	4-8	2-5	1-1	1	0	1	1	2	11	0	1	0	0	1	1	2 nd FG%	13-23	56.5%
2	Dejour Reaves G	19:43	3-7	1-3	0-0	0	0	0	2	2	7	0	2	0	0	1	4	3PT%	4-8	50.0%
9	Jaron Rillie G	36:46	5-9	1-2	3-3	0	4	4	2	2	14	6	1	1	0	0	3	FT%	10-11	90.9%
32	Theo Hughes	16:28	3-4	0-0	0-0	0	1	1	1	1	6	3	0	0	0	1	-8	GM FG%	31-55	56.4%
3	Langston Reynolds	19:03	3-4	0-1	1-2	0	2	2	2	2	7	1	2	1	0	0	-6	3PT%	9-20	45.0%
11	Zach Bloch	17:17	2-4	2-4	2-3	0	2	2	0	1	8	1	0	0	0	0	9	FT%	12-14	85.7%
20	Marcell McCreary	11:06	0-1	0-0	0-0	0	1	1	1	0	0	0	1	1	0	0	-2	Dead	Ball Rebo	unds: 2, 1
Tean	n	•	•		•	2	0	2			0		0							
Tota	ls		31-55	9-20	12-14	7	21	28	15	15	83	17	12	5	1	5	4			

Technical Fouls::NONE

Air Force - 79		Re	cord: 7-5	5																
			FG	3P	FT	Re	bou	ınds	Fo	uls	TD	AS	то	ет	Blo	cks	+/-	Shooti	ing By Pe	eriod
NO. Name		Min	M-A	M-A	M-A	OR	DR	TOT	PF	FD	IF	AS	10	31	BS	BA	+/-	1st FG%	15-26	57.7%
14 Beau Becker	F	31:46	10-15	6-9	0-0	0	3	3	1	1	26	2	1	1	2	0	0	3PT%	10-17	58.8%
31 Rytis Petraitis	F	27:59	7-10	3-3	1-2	2	1	3	5	4	18	8	5	0	1	0	2	FT%	3-4	75%
5 Ethan Taylor	G	40:00	4-15	2-9	0-0	0	1	1	1	0	10	4	3	0	0	0	-4	2 nd FG%	14-29	48.3%
23 Kellan Boylan	G	40:00	4-5	3-4	4-4	2	7	9	3	5	15	0	0	2	2	0	-4	3PT%	5-12	41.7%
24 Jeffrey Mills	G	37:55	3-7	1-3	0-0	0	3	3	2	4	7	2	0	2	0	1	-9	FT%	3-4	75%
11 Byron Brown		14:06	1-2	0-0	1-2	0	0	0	3	1	3	2	1	0	0	0	-1	GM FG%	29-55	52.7%
15 Corbin Green		08:14	0-1	0-1	0-0	0	1	1	0	0	0	3	0	1	0	0	-4	3PT%	15-29	51.7%
Team		•	•			0	1	1			0		1					FT%	6-8	75.0%
Totals			29-55	15-29	6-8	4	17	21	15	15	79	21	11	6	5	1	-4	Dead	Ball Rebo	ounds: 2, 0
												Te	echn	ical	Foul	s::N	ONE			

	UNC	AFA	Points from	LINC	AFA	I			
Biggest lead	11 (18] 10:20)	o (and 15:16)	Turnovers	UNC	-	Period	by Pe	eriod S	coring
Diggest icua	11 (1-12.39)	9 (2 10.10)	Turnovers	11	13		1st	2nd	TOT
Best Scoring Run	8(2 nd 8:50)	10(1st 8:38)	Paint	44	28		40	40	00
Lead Changes	6	i	Second Chance	9	4	UNC	43	40	83
Times Tied	1	0	Fast Breaks	7	2	AFA	43	36	79
Time with Lead	25:21	09:43	Bench	21	3	AFA	43	36	19

Utah St. - 88

NO. Name

1 Great Osobor 4 Ian Martinez 10 Darius Brown II 12 Mason Falslev

14 Josh Uduje 22 Javon Jackson

20 Isaac Johnson 35 Nigel Burris

0 Landon Brenchley

34 Kalifa Sakho

13

M-A M-A

11-14 7-7 4-8 6-9 0-4 2-4

1-1

0-0 0-0

F 32:51 G 27:18

G 37:58 G 31:18

G 21:25 24:09

01:08 09:14 12:37 0-0 M-A

0-0 0-0

2-4

0-0 10-16 1-1 2-3

0-2 1-3 0-3 2-2 0-0 0-1 0-0 0-0 5-6 0-0 2-4

Official Basketball Box Score - Final Utah St. at Air Force

											OIIIC	iais. V	reille i i	arris, mari	uy mooai,	ivery i ner
	Re	bou	nds	Fo	uls	TP	40	то	ет	Blo	cks	+/-		Shooti	ng By Pe	riod
	OR	DR	TOT	PF	FD	115	AS	10	31	BS	ВА	+/-	1 st	FG%	15-25	60.0%
6	3	6	9	1	9	32	4	0	1	0	0	30		3PT%	3-5	60.0%
	1	1	2	4	2	17	2	3	1	0	0	24		FT%	9-13	69.2%
	0	5	5	2	1	8	8	0	4	0	1	26	2 ^{nc}	FG%	16-24	66.7%
	1	3	4	2	5	18	1	1	3	0	0	33		3PT%	1-7	14.3%
	0	3	3	3	0	0	0	0	0	0	0	18		FT%	13-22	59.1%
	0	1	1	5	3	8	0	1	0	0	0	16	GN	IFG%	31-49	63.3%
	0	0	0	2	0	0	0	1	0	0	0	-2		3PT%	4-12	33.3%
	1	0	1	1	0	0	0	2	0	1	1	-4		FT%	22-35	62.9%
	2	0	2	1	2	4	0	1	0	2	0	-3		Dead	Ball Rebo	unds: 5, 0
	0	0	0	0	1	1	0	0	0	0	0	2				

31-49 4-12 22-35 9 20 29 21 23 88 15 9 9 3 2 28

Air F	orce - 60		Re	cord: 7-	6 (0-1)																
				FG	3P	FT	Re	bou	ınds	Fo	uls	-	AS		~=	Blo	cks	,	Shoot	ing By Po	eriod
NO.	Name		Min	M-A	M-A	M-A	OR	DR	TOT	PF	FD	TP	AS	10	51	BS	ВА	+/-	1st FG%	9-24	37.5%
13	Chase Beasley	F	11:52	0-2	0-1	0-0	0	0	0	0	0	0	1	1	1	0	0	-13	3PT%	2-9	22.2%
14	Beau Becker	F	18:28	1-4	0-3	0-0	0	5	5	4	0	2	0	2	0	0	0	-26	FT%	9-15	60%
5	Ethan Taylor	G	35:41	3-8	2-5	4-4	0	5	5	0	3	12	2	2	3	0	1	-24	2 nd FG%	12-24	50.0%
23	Kellan Boylan	G	34:02	3-7	0-1	5-8	1	2	3	5	5	11	1	0	0	1	1	-24	3PT%	0-5	0.0%
24	Jeffrey Mills	G	36:46	4-7	0-2	4-6	2	0	2	3	4	12	4	3	0	0	0	-19	FT%	7-9	77.8%
31	Rytis Petraitis		25:19	7-12	0-0	1-4	2	2	4	1	6	15	2	3	2	1	0	-9	GM FG%	21-48	43.8%
11	Byron Brown		16:08	2-2	0-0	1-1	3	1	4	1	1	5	0	1	1	0	0	-7	3PT%	2-14	14.3%
3	Luke Kearney		11:16	1-5	0-2	1-1	1	0	1	5	2	3	0	1	0	0	1	-7	FT%	16-24	66.7%
32	Kolby Gilles		07:08	0-1	0-0	0-0	0	0	0	4	0	0	0	1	0	0	0	-6	Dead	Ball Rebo	ounds: 4, 0
33	Brady Ruggles		02:02	0-0	0-0	0-0	0	1	1	0	0	0	0	1	0	0	0	-2			
10	Caleb Walker		01:18	0-0	0-0	0-0	0	0	0	0	0	0	0	0	0	0	0	-3			
Ton	m		•		•	•	2	-1	2			0		1		_					

Technical Fouls::NO

21-48 2-14 16-24 11 17 28 23 21 60 10 16 7 2 3 -28

	USU	AFA	Points from	пеп	AFA	n · ·			
Biggest lead	28 (2 nd 3:11)	0 (481.00-00)			AI A	Period	by P	erioa S	coring
	. ,		Turnovers	21	11		1st	2nd	TOT
Best Scoring Run	13(2 nd 8:13)	8(1 st 0:01)	Paint	52	34				
Lead Changes	()	Second Chance	14	5	USU	42	46	88
Times Tied	1		Fast Breaks	17	5	AFA	29	31	60
Time with Lead	38:47	00:00	Bench	13	23	AFA	29	31	00

Air Force at Nevada

Game Time: 7:00 PM Game Duration: 1:51 Attendance: 7,645

Air F	orce - 54		Rei	cord: 7-7	7 (0-2)																	
				FG	3P	FT	Re	bou	ınds	Fo	uls	Ŧ	AS	τ0	СТ	Blo	cks		Г	Shooti	ng By Pe	riod
NO.	Name		Min	M-A	M-A	M-A	OR	DR	TOT	PF	FD	IP	AS	10	31	BS	BA	+/-	18	t FG%	10-26	38.5%
14	Beau Becker	F	32:03	5-10	4-8	0-0	2	4	6	2	0	14	3	2	0	1	0	-8		3PT%	4-9	44.4%
31	Rytis Petraitis	F	33:41	5-13	1-2	2-2	0	0	0	2	4	13	1	3	1	1	2	-17		FT%	0-1	0%
5	Ethan Taylor	G	39:00	5-16	4-10	0-1	0	5	5	2	2	14	1	1	1	1	1	-11	2 ^r	d FG%	9-25	36.0%
23	Kellan Boylan	G	28:51	0-1	0-0	2-2	3	6	9	3	2	2	1	3	3	0	0	-10		3PT%	6-14	42.9%
24	Jeffrey Mills	G	35:07	2-6	1-2	0-0	0	1	1	5	4	5	4	1	0	0	1	-14		FT%	6-6	100%
11	Byron Brown		19:14	2-3	0-0	2-2	2	1	3	5	2	6	1	1	0	0	1	1	G	M FG%	19-51	37.3%
3	Luke Kearney		07:57	0-2	0-1	0-0	0	0	0	0	0	0	2	1	0	0	0	-5	ľ	3PT%	10-23	43.5%
13	Chase Beasley		04:07	0-0	0-0	0-0	0	0	0	1	0	0	0	1	0	0	0	-1		FT%	6-7	85.7%
Tear	n						2	2	4			0		0					-	Dead	Ball Rebo	unds: 0, I
Tota	ls			19-51	10-23	6-7	9	19	28	20	14	54	13	13	5	3	5	-13				
													T	echr	nical	Fou	ıls::N	ONE				

FG 3P Rebounds Fouls Blocks Shooting By Period AS TO ST M-A 3-6 M-A 0-2 NO. Name OR DR TOT PF FD 4 Tre Coleman 31:15 0 2 0 0 1-2 3PT% 4-8 50.0° 11 Nick Davidson FT% 42 K.J. Hymes d FG% 12-23 52.2% 2 Jarod Lucas **3PT**% 3-7 42.9% **FT**% 10-17 58.8% 13 Kenan Blackshear Hunter McIntosh M FG% 20-43 46.59 20 Daniel Foster 3 Tyler Rolison 33 Tylan Pope 3PT% 7-15 FT% 20-29 46.7% 69.0%

20-43 7-15 20-29 8 22 30 14 20 67 15 10 4 5 3 13

	AFU	NEV							
			Points from	AFU	NEV	Period	hy P	prind 9	Corina
Biggest lead	3 (1 st 14:57)	15 (2 nd 0:47)	Turnovers	10	21	1 01100	1st	2nd	TOT
Best Scoring Run	6(2 nd 11:45)	7(1 st 10:16)	Paint	16	26				
Lead Changes		8	Second Chance	5	6	AFU	24	30	54
Times Tied		1	Fast Breaks	4	10	NEV	30	37	67
Time with Lead	03:22	34:24	Bench	6	8	NEV	30	3/	0/

San Jose St. at Air Force

Game Time: 7:30 PM Game Duration: 1:43 Attendance: 1,804

San J	ose St 70		Rec	ord: 8-9	(1-3)														
				FG	3P	FT	Re	bou	nds	Fo	uls	ΤP	AS	то	ст	Blo	cks	+/-	П
NO.	Name		Min	M-A	M-A	M-A	OR	DR	TOT	PF	FD	IF	АЭ	10	31	BS	BA	+/-	1
5	Tibet Gorener	F	34:03	5-13	2-6	3-4	2	3	5	3	2	15	1	0	0	0	1	-2	
15	Trey Anderson	F	14:60	2-2	1-1	0-0	1	1	2	5	0	5	0	0	1	0	0	-6	
4	Adrame Diongue	С	14:46	2-2	0-0	0-0	3	0	3	0	2	4	0	2	0	2	0	0	1
0	Myron Amey Jr.	G	36:51	5-12	2-4	4-4	0	9	9	0	6	16	2	1	1	1	2	-3	Н
13	Alvaro Cardenas	G	38:22	5-11	1-3	0-0	0	4	4	1	1	11	9	0	1	1	2	0	Н
23	Diogo Seixas		15:40	2-3	2-3	0-0	0	2	2	3	0	6	0	1	0	0	0	-2	
1	Garrett Anderson		20:04	3-8	0-3	0-0	0	1	1	1	0	6	0	1	0	0	1	11	Н
6	Latrell Davis		12:35	2-3	0-1	0-0	0	1	1	1	0	4	0	1	0	0	0	7	Н
21	William Humer		03:43	0-0	0-0	0-0	0	1	1	1	0	0	0	1	0	0	0	2	-
2	Rickey Mitchell Jr.		08:57	1-2	1-2	0-0	0	0	0	1	0	3	0	0	0	0	0	8	
Tean	n						3	0	3			0		0					
Tota	ls			27-56	9-23	7-8	9	22	31	16	11	70	12	7	3	4	6	3	

Shooting By Period st FG% 18-29 3PT% 5-10 50.0% FT% 5-6 83.3% nd FG% 9-27 33.39 **3PT**% 4-13 **FT**% 2-2 1009 3PT% 9-23 39.19 FT% Dead Ball Rehounds: 1 (

													Т	echr	nical	Fou	ıls::N	ONE			
Air F	orce - 67		Re	cord: 7-1	3 (0-3)																
				FG	3P	FT	Re	bou	nds	Fo	uls	Ŧ	40	то	СТ	Blo	cks	+/-	Shooti	ng By Pe	eriod
NO.	Name		Min	M-A	M-A	M-A	OR	DR	TOT	PF	FD	IP	AS	10	31	BS	BA	+/-	1st FG%	13-24	54.29
14	Beau Becker	F	35:33	6-11	3-7	3-4	2	5	7	1	3	18	2	0	0	2	0	-7	3PT%	4-10	40.09
31	Rytis Petraitis	F	32:50	5-8	1-1	4-9	0	7	7	2	11	15	4	3	1	1	0	9	FT%	3-7	42.99
5	Ethan Taylor	G	37:47	7-12	5-8	0-0	1	1	2	0	0	19	0	0	0	1	2	-3	2 nd FG%	12-24	50.09
23	Kellan Boylan	G	24:59	2-2	0-0	1-1	0	2	2	4	1	5	1	1	0	1	0	-10	3PT%	5-11	45.59
24	Jeffrey Mills	G	33:29	1-8	0-3	0-0	0	0	0	1	1	2	5	1	1	0	1	-5	FT%	5-7	71.49
11	Byron Brown		15:40	1-1	0-0	0-0	0	1	1	1	0	2	2	0	0	0	0	-6	GM FG%	25-48	52.19
3	Luke Kearney		04:27	2-4	0-2	0-0	0	0	0	1	0	4	0	0	0	1	1	4	3PT%	9-21	42.99
13	Chase Beasley		15:15	1-2	0-0	0-0	2	2	4	1	0	2	0	0	0	0	0	3	FT%	8-14	57.19
Tea	m						0	2	2			0		2					Dead	Ball Rebo	ounds: 2
Tota	als			25-48	9-21	8-14	5	20	25	11	16	67	14	7	2	6	4	-3			
													Т	echr	nical	Fou	ıls::N	ONE			

							Tech	nical l	Fouls::
L	SJSU	AF	Points from	SJSU	AF	Period I	ov Pe	riod S	corina
Biggest lead	15 (1 st 0:14)	5 (2 nd 2:22)	Turnovers	5	4	-	_	2nd	TOT
Best Scoring Run	6(2 nd 1:19)	11(2 nd 14:13)	Paint	34	30				
Lead Changes		5	Second Chance	12	3	SJSU	46	24	70
Times Tied		4	Fast Breaks	2	2	AF	00	34	67
Time with Lead	34:20	04:23	Bench	19	8	AF	33	34	6/

NCAA 16

Totals

Official Baskethall Boy Score - Fina Air Force at Colorado St. 01/16/24 Moby Arena, Fort Collins 2023-24 Men's Basketball

Game Time: 7:00 PM Game Duration: 2:08 Attendance: 6,345

Officials: Verne Harris, Randy McCall, Tony Padilla

Air F	rce - 69		Re	cord: 7-	9 (0-4)																
				FG	3P	FT	Re	bou	nds	Fo	uls	TD		то	ОТ.	Blo	cks	. ,	Shooti	ng By Pe	eriod
NO.	Name		Min	M-A	M-A	M-A	OR	DR	TOT	PF	FD	IP	AS	10	51	BS	ВА	+/-	1st FG%	10-26	38.5%
14	Beau Becker	F	43:57	7-16	4-8	0-0	2	5	7	3	1	18	1	1	0	0	2	-9	3PT%	5-12	41.7%
31	Rytis Petraitis	F	35:29	6-11	1-2	9-10	2	5	7	5	9	22	5	2	1	1	1	-1	FT%	2-2	100%
5	Ethan Taylor	G	45:00	6-15	5-11	1-1	0	8	8	2	0	18	1	1	1	0	0	-9	2 nd FG%	11-26	42.3%
23	Kellan Boylan	G	41:44	2-6	0-0	3-4	2	5	7	3	3	7	3	3	4	2	1	-10	3PT%	4-8	50.0%
24	Jeffrey Mills	G	35:19	2-7	0-1	0-0	4	0	4	5	1	4	3	2	0	1	0	8	FT%	11-13	84.6%
11	Byron Brown		16:49	0-1	0-0	0-2	1	1	2	2	1	0	0	0	0	0	0	-13	:OTFG%	2-4	50.0%
13	Chase Beasley		04:11	0-0	0-0	0-0	0	0	0	0	0	0	0	1	0	1	0	-9	3PT%	1-2	50.0%
3	Luke Kearney		02:31	0-0	0-0	0-0	0	0	0	1	0	0	0	1	0	0	0	-2	FT%	0-2	0%
Tear	n						0	2	2			0		5					GM FG%	23-56	41.1%
Tota	ls			23-56	10-22	13-17	11	26	37	21	15	69	13	16	6	5	4	-9	3PT%	10-22	45.5%
										_			T	chn	ical	Fou	leN	ONE	FT%	13-17	76.5%

																			Dead	Ball Reb	ounds: 2, 0
Colo	ado St 78		Re	cord: 1	4-3 (2-2)																
				FG	3P	FT	Re	bou	nds	Fo	uls	ΤD	۸0	то	ст	Blo	cks	+/-	Shooti	ng By P	eriod
NO.	Name		Min	M-A	M-A	M-A	OR	DR	TOT	PF	FD	117	AS	10	31	BS	ВА	+/-	1st FG%	8-24	33.3%
1	Joel Scott	F	33:49	2-3	1-2	8-10	4	3	7	1	7	13	1	1	1	2	0	16	3PT%	4-11	36.4%
12	Patrick Cartier	F	17:39	1-4	1-2	0-0	0	5	5	2	0	3	0	1	0	0	2	-10	FT%	4-4	100%
3	Josiah Strong	G	25:50	3-7	2-5	0-0	0	2	2	4	1	8	2	0	0	0	1	2	2 nd FG%	12-27	44.4%
4	Isaiah Stevens	G	38:26	4-12	1-1	3-4	1	2	3	1	4	12	9	0	2	0	1	11	3PT%	5-12	41.7%
10	Nique Clifford	G	38:11	7-15	1-4	2-3	1	5	6	2	4	17	3	2	1	1	0	15	FT%	11-15	73.3%
15	Jalen Lake		26:58	3-6	1-3	1-2	1	2	3	0	2	8	1	1	1	0	1	19	:OTFG%	5-6	83.3%
21	Rashaan Mbemba		06:50	1-1	0-0	0-0	1	0	1	1	1	2	1	1	0	0	0	-8	3PT%	1-1	100.0%
20	Joe Palmer		25:22	4-8	3-6	0-0	2	3	5	4	0	11	0	1	2	1	0	12	FT%	3-4	75%
2	Taviontae Jackson		06:49	0-0	0-0	4-4	0	0	0	0	2	4	1	2	0	0	0	-6	GM FG%	25-57	43.9%
0	Kyan Evans		05:06	0-1	0-1	0-0	0	0	0	0	0	0	0	0	0	0	0	-6	3PT%	10-24	41.7%
Tea	n					•	0	2	2			0		0					FT%	18-23	78.3%
Tota	ls			25-57	10-24	18-23	10	24	34	15	21	78	18	9	7	4	5	9	Dead	Ball Reb	ounds: 1, 0

Technical Fouls: Jackson 2nd 12:37

	AFA	CSU	Points from	AFA	CSU			_		
Biggest lead	10 (18 7-20)	9 (1 ^{st OT} 1:28)				Perio				
	,	. (-)	Turnovers	10	24		1st	2nd	OT1	TOT
Best Scoring Run	9(1 st 7:32)	9(1 st 0:17)	Paint	24	22		07		,	-00
Lead Changes		4	Second Chance	16	14	AFA	2/	3/	5	69
Times Tied		3	Fast Breaks	6	8	CSU	24	40	14	78
Time with Lead	34:08	08:10	Bench	0	25	CSU	24	40	14	/0

Game Notes:12:37 Technical Foul #2 CSU Flop ◆

Official Basketball Box Score - Final New Mexico at Air Force 01/20/24 Clune Arena, U.S. Air Force Academy 2023-24 Men's Basketball

Official Basketball Box Score - Final Air Force at UNLV

Game Time: 8:00 PM Game Duration: 1:51 Attendance: 6,392

New I	Mexico - 85		Re	cord: 16	-3 (4-2)												
				FG	3P	FT	Re	bou	inds	Fo	uls	ΤP	AS	то	ст	Blo	cks	+/-
NO.	Name		Min	M-A	M-A	M-A	OR	DR	TOT	PF	FD	II-	AS	10	31	BS	ВА	+/-
15	JT Toppin	F	30:31	12-15	1-2	0-0	6	7	13	3	1	25	0	0	0	1	1	19
23	Nelly Joseph	F	18:11	2-3	0-0	0-1	1	3	4	2	1	4	0	3	0	3	0	-6
2	Donovan Dent	G	32:01	4-7	0-0	2-2	0	1	1	3	2	10	2	4	1	2	1	21
5	Jamal Mashburn, Jr.	G	28:48	4-11	1-6	4-5	1	1	2	0	2	13	0	3	0	0	0	17
10	Jaelen House	G	26:46	4-9	0-4	1-2	0	2	2	4	2	9	3	2	4	0	0	7
22	Mustapha Amzil		26:49	4-10	1-2	2-2	4	4	8	1	5	11	3	1	2	0	0	27
0	Jemarl Baker Jr.		04:17	0-2	0-2	0-0	0	0	0	1	0	0	1	0	1	0	0	3
3	Tru Washington		23:00	4-5	1-2	2-2	1	4	5	1	2	11	2	0	3	0	0	11
1	Braden Appelhans		02:34	0-0	0-0	0-0	0	0	0	0	0	0	0	0	0	0	0	-1
11	Quinton Webb		02:34	1-1	0-0	0-0	0	0	0	0	0	2	0	0	0	0	0	-1
12	Isaac Mushila		02:34	0-1	0-1	0-0	0	1	1	1	0	0	0	1	0	0	0	-1
21	Sebastian Forsling		01:55	0-0	0-0	0-0	0	0	0	1	0	0	0	0	0	0	0	-1
Tear	n						0	0	0			0		0				
Tota	ls			35-64	4-19	11-14	13	23	36	17	15	85	11	14	11	6	2	19

Shooting By Period st FG% 18-33 54.5% 3PT% 4-11 36.4% FT% 4-5 80% nd FG% 17-31 54.8% 0-8 0.0% FT% 7-9 77.8% M FG% 35-64 54.7% **3PT**% 4-19 **FT**% 11-14 21.1% Dead Ball Rebounds: 0.

Officials: Matt Raffterty, Jason Garretson, Donn Berdahl

NO.	Name	Min	M-A	M-A	M-A	OR	DR	TOT	PF	FD			. •	٠.	BS	BA	
15	JT Toppin F	30:31	12-15	1-2	0-0	6	7	13	3	1	25	0	0	0	1	1	19
23	Nelly Joseph F	18:11	2-3	0-0	0-1	1	3	4	2	1	4	0	3	0	3	0	-6
2	Donovan Dent G	32:01	4-7	0-0	2-2	0	1	1	3	2	10	2	4	1	2	1	21
5	Jamal Mashburn, Jr. G	28:48	4-11	1-6	4-5	1	1	2	0	2	13	0	3	0	0	0	17
10	Jaelen House G	26:46	4-9	0-4	1-2	0	2	2	4	2	9	3	2	4	0	0	7
22	Mustapha Amzil	26:49	4-10	1-2	2-2	4	4	8	1	5	11	3	1	2	0	0	27
0	Jemarl Baker Jr.	04:17	0-2	0-2	0-0	0	0	0	1	0	0	1	0	1	0	0	3
3	Tru Washington	23:00	4-5	1-2	2-2	1	4	5	1	2	11	2	0	3	0	0	11
1	Braden Appelhans	02:34	0-0	0-0	0-0	0	0	0	0	0	0	0	0	0	0	0	-1
11	Quinton Webb	02:34	1-1	0-0	0-0	0	0	0	0	0	2	0	0	0	0	0	-1
12	Isaac Mushila	02:34	0-1	0-1	0-0	0	1	1	1	0	0	0	1	0	0	0	-1
21	Sebastian Forsling	01:55	0-0	0-0	0-0	0	0	0	1	0	0	0	0	0	0	0	-1
Tear	n		•			0	0	0			0		0		•		
Tota	ls		35-64	4-19	11-14	13	23	36	17	15	85	11	14	11	6	2	19
												Te	echn	ical	Foul	s::N	ONE
Air Fo	orce - 66	Re	cord: 7-	10 (0-5)												
	_		FG	3P	FT	Rel	oou	nds	Fou	ıls	ΤP	AS	TΩ	ст	Bloc	cks	+/-
NO.	Name	Min	M-A	M-A	M-A	OR	DR	тот	PF	FD		43	.0	31	BS	ВА	- /-

	Re	cord: 7-1	10 (0-5)	1															
		FG	3P	FT	Re	bou	ınds	Fo	uls	ΤP	AS	Τ0	ST	Blo	cks		Shoot	ing By Pe	riod
	Min	M-A	M-A	M-A	OR	DR	TOT	PF	FD	IP	AS	10	31	BS	ВА	+/-	1st FG%	9-26	34.6%
F	37:26	10-18	2-6	1-2	2	1	3	3	1	23	6	2	0	0	1	-20	3PT%	2-12	16.7%
F	37:26	6-13	2-5	4-9	2	2	4	2	7	18	2	4	2	1	1	-17	FT%	4-6	66.7%
G	37:14	2-11	2-9	2-2	1	3	4	3	3	8	6	4	1	0	1	-20	2 nd FG%	16-27	59.3%
G	35:53	3-5	1-2	2-3	1	3	4	3	3	9	2	0	2	1	1	-17	3PT%	5-10	50.0%
G	34:42	4-6	0-0	0-1	2	7	9	4	2	8	4	3	3	0	2	-12	FT%	5-13	38.5%
	01:00	0-0	0-0	0-0	0	0	0	0	0	0	0	1	0	0	0	-2	GM FG%	25-53	47.2%
	09:16	0-0	0-0	0-2	0	0	0	0	1	0	0	1	0	0	0	-10	3PT%	7-22	31.8%
	02:34	0-0	0-0	0-0	0	1	1	0	0	0	1	0	0	0	0	1	FT%	9-19	47.4%
	02:34	0-0	0-0	0-0	0	0	0	0	0	0	0	1	0	0	0	1	Dead	Ball Rebo	ounds: 5, 0
	01:55	0-0	0-0	0-0	0	0	0	0	0	0	0	0	1	0	0	1			
	•				1	2	3			0		2							

,	U	U	- 1
,			

Shooti	Shooting By Period									
1st FG%	9-26	34.6%								
3PT%	2-12	16.7%								
FT%	4-6	66.7%								
2 nd FG%	16-27	59.3%								
3PT%	5-10	50.0%								
FT%	5-13	38.5%								
GM FG%	25-53	47.2%								
3PT%	7-22	31.8%								
FT%	9-19	47.4%								

т.	aahr	iool	Fou	lov:M	ON

	UNM	AF
Biggest lead	22 (2 nd 7:43)	4 (1st 18:33)
Best Scoring Run	13(1st 10:22)	7(2 nd 17:27)
Lead Changes	1	
Times Tied	3	3
Time with Lead	32:53	04:52

Points from	UNM	AF	Period	by Pe	riod S	coring
Turnovers	26	15		1st	2nd	TOT
Paint	54	32				
Second Chance	14	7	UNM	44	41	85
Fast Breaks	19	10	AF	24	42	66
Bench	24	0	AF	24	42	Ф

								٠						
	25-53	7-22	9-19 9	19	28	15	17	66	21	18	9	2	6	-19
									Te	echr	nical	Foul	s::N	ONE
٩F		Points	from	UN	INA .	AF							_	
40	3:33)	PUIIIIS	IIOIII	UIN	elvi A	AF	P	eriod	by F	Perio	od S	corin	ng	
_	,	Turno	vers	2	6	15			15	t 2	nd	TO	Т	
17	7:27)	Paint		5	4	32	١.					0.5		
		Secon	d Chan	ce 1	4	7	11	JNM	44	1 4	41	85		

Air Force - 90

NO. Name

14 Beau Becker 31 Rytis Petraitis

5 Ethan Taylor 23 Kellan Boylan

24 Jeffrey Mills 11 Byron Brown

3 Luke Kearney 13 Chase Beasley

32 Kolby Gilles 33 Brady Ruggles

Totals

18

					2	023-2	4 Men	s Ba	sketb	all								=		
	Re	cord: 8-	10 (1-5)											UI	riciais	: Greg	jory ivi	xon, Enc (Jurry, D.J.	. Carstenser
		FG	3P	FT	Re	bou	nds	Fo	uls	TP		то	~~	Blo	cks	,		Shootin	ng By Pe	eriod
	Min	M-A	M-A	M-A	OR	DR	TOT	PF	FD	IP	AS	10	51	BS	ВА	+/-	1 st	FG%	16-31	51.6%
F	18:46	5-7	4-6	0-0	0	0	0	4	0	14	1	0	0	0	0	28		3PT%	6-15	40.0%
F	38:29	7-11	2-3	2-2	1	12	13	2	4	18	11	2	2	3	1	30		FT%	1-1	100%
G	37:36	7-15	4-9	4-5	0	5	5	3	3	22	3	1	0	0	0	29	2 ^{nc}	FG%	15-25	60.0%
G	20:58	0-1	0-0	2-2	0	4	4	4	2	2	2	2	0	0	1	32		3PT%	8-13	61.5%
G	37:15	5-8	0-2	1-1	1	2	3	2	2	11	4	0	0	0	0	26		FT%	13-16	81.3%
	16:58	2-4	0-0	1-2	1	2	3	1	2	5	2	1	0	0	1	6	GN	IFG%	31-56	55.4%
	21:14	5-10	4-8	2-2	1	3	4	2	2	16	1	1	0	0	0	4		3PT%	14-28	50.0%
	05:20	0-0	0-0	0-0	1	0	1	2	0	0	0	0	0	1	0	0		FT%	14-17	82.4%
	01:54	0-0	0-0	0-0	0	1	1	0	0	0	1	0	1	0	0	3		Dead	Ball Rebo	unds: 2, 0
	01:31	0-0	0-0	2-3	0	0	0	0	1	2	0	0	0	0	0	2				
					2	1	3			0		1								
		31-56	14-28	14-17	7	30	37	20	16	90	25	8	3	4	3	32				

31-56 14-28 14-17 7 30 37 20 16 90 25 8 3 4 3 32

JNLV	- 58		Re	cord: 9-	9 (2-4)													
				FG	3P	FT	Re	bou	nds	Fo	uls	Ŧ	AS	τ0	СТ	Blo	cks	. 1
NO.	Name		Min	M-A	M-A	M-A	OR	DR	TOT	PF	FD	IP	AS	10	51	BS	ВА	+/
10	Kalib Boone	F	20:52	2-4	0-0	0-0	3	1	4	3	2	4	1	1	0	0	1	-1:
20	Keylan Boone	F	32:21	4-12	2-8	1-1	2	4	6	2	2	11	1	3	1	1	0	-17
2	Justin Webster	G	23:07	5-8	2-4	2-2	0	0	0	1	1	14	1	0	2	0	0	-16
11	Dedan Thomas Jr.	G	29:27	2-9	0-3	0-3	0	1	1	1	5	4	4	0	0	0	1	-26
15	Luis Rodriguez	G	27:36	3-9	1-6	1-2	2	6	8	1	1	8	2	0	1	0	0	-8
5	Rob Whaley Jr.		20:34	2-3	0-0	7-9	2	2	4	2	6	11	0	1	0	2	1	-23
24	Jackie Johnson III		20:58	0-9	0-5	2-2	0	2	2	2	1	2	2	1	0	0	1	-24
13	Brooklyn Hicks		14:01	0-1	0-1	2-2	1	0	1	0	1	2	1	0	0	0	0	-12
0	Isaiah Cottrell		04:42	0-0	0-0	0-0	0	1	1	1	0	0	0	1	0	0	0	-7
3	Shane Nowell		04:51	0-2	0-1	2-2	0	0	0	2	1	2	0	0	0	0	0	-1
22	Karl Jones		01:31	0-0	0-0	0-0	0	0	0	1	0	0	0	0	0	0	0	-2
Tear	n						2	2	4			0		1				
Tota	ls			18-57	5-28	17-23	12	19	31	16	20	58	12	8	4	3	4	-3
													Te	echn	ical	Fou	ls::N	10

+/-	Jilootii	ig by i c	iiiou
	1st FG%	10-31	32.3%
-15	3PT%	4-17	23.5%
-17	FT%	0-0	0%
-16	2 nd FG%	8-26	30.8%
-26	3PT%	1-11	9.1%
-8	FT%	17-23	73.9%
-23	GM FG%	18-57	31.6%
-24	3PT%	5-28	17.9%
-12	FT%	17-23	73.9%
-7	Dead	Ball Rebo	unds: 3, 0

Shooting By Period

	AFA	UNLV	Points from	
Biggest lead	37 (2 nd 5:37)	2 (181 19-57)		
	, ,	1 /	Turnovers	
Best Scoring Run	12(2 nd 13:41)	8(2 nd 3:04)	Paint	
Lead Changes	1		Second Chance	
Times Tied	0		Fast Breaks	
Time with Lead	38:39	00:18	Bench	

Points from	AFA	UNLV	Period b	v Pe	rind S	coring
Turnovers	18	9			2nd	TOT
Paint	32	22				
Second Chance	6	13	AFA	39	51	90
Fast Breaks	6	9	UNLV	24	0.4	58
Bench	23	17	UNLV	24	34	38

14 Beau Becker 31 Rytis Petraitis Ethan Taylor 23 Kellan Boylan 24 Jeffrey Mills 11 Byron Brown 13 Chase Beasley 3 Luke Kearney 32 Kolby Gilles 33 Brady Ruggles

19

Official Raskethall Roy Score - Final Air Force at Fresno St. 01/27/24 Save Mart Center, Fresno 2023-24 Men's Basketball

Game Time: 4:00 PM Game Duration: 1:51 Attendance: 4,433

Officials: Deron White, Michael Schyphers, Ray Ames

		FG	3P	FT	Re	bou	nds	Fo	uls	TD	40	то	ст	Blo	cks	.,	
Name	Min	M-A	M-A	M-A	OR	DR	TOT	PF	FD	IF	AS	10	31	BS	ВА	+/-	
Beau Becker	32:20	9-15	4-8	0-0	1	3	4	4	0	22	0	1	2	0	0	-14	ı
Rytis Petraitis	40:00	4-12	1-4	5-8	0	5	5	3	6	14	5	1	1	3	1	-14	l
Ethan Taylor (37:26	2-6	2-4	0-0	1	1	2	1	1	6	2	5	1	0	0	-6	
Kellan Boylan (32:18	1-5	1-3	0-0	2	4	6	4	3	3	0	2	0	0	0	-19	l
Jeffrey Mills	35:45	6-10	3-6	0-0	0	2	2	2	0	15	6	0	2	0	0	-13	l
Byron Brown	14:31	4-6	0-0	0-0	3	0	3	2	1	8	0	1	0	0	0	-4	
Luke Kearney	07:33	1-1	0-0	0-0	0	0	0	1	0	2	0	1	1	0	0	0	
Chase Beasley	00:07	0-0	0-0	0-0	0	0	0	0	0	0	0	0	0	0	0	0	l
1					0	1	1			0		0					ĺ
ls		27-55	11-25	5-8	7	16	23	17	11	70	13	11	7	3	1	-14	ĺ
	Beau Becker Rytis Petratitis Ethan Taylor CKellan Boylan Geffrey Mills Byron Brown Luke Kearney Chase Beasley	Beau Becker F 32:20 Rylis Petralitis F 40:00 Ethan Taylor G 32:16 Kellan Boylan G 32:41 Jufferey Mills G 35:45 Byron Brown 14:31 14:31 Luke Kearney 07:33 00:07 Nasse Beasley 00:007 14:00	Beau Becker F 32.20 9.15 Rytis Petraltis F 40.00 4.12 Ethan Taylor G 37.26 2.6 Kellan Boylan G 32.18 1.5 Jeffrey Mills G 35.45 6-10 Byron Brown 14:31 4.6 Luke Kearney 07.33 1.1 Chase Beasley 00:07 0-0	Beau Becker F 32:20 9:15 4-8 Rytis Petraltis F 40:00 4-12 1-4 Ethan Taylor G 37:26 2-6 2-6 4-8 Kellan Boylan G 32:18 1-5 1-3 Jeffrey Mills G 35:45 6-10 3-6 Byron Brown 14:31 4-6 0-0 Luke Kearney 07:33 1-1 0-0 Chase Beasley 00:07 0-0 0-0	Beau Becker F 32.20 9.15 4.8 0.0 Rylis Petraitis F 40.00 4.2 1.4 5.8 Ethan Taylor G 37.26 2.6 2.4 0.2 Kellan Boylan G 32.18 1.5 1.3 0.0 Jeftrey Mills G 35.45 6-10 3.6 0.0 Juke Kearney 07.33 1.1 0.0 0.0 Chase Beasley 00.07 0.0 0.0 0.0	Beau Becker F 3220 9.15 4.8 0.0 1 Rylis Petralitis F 4000 4.12 1.4 5.8 0.0 1 1.4 5.8 0.0 1 4.58 0.0 1 4.58 0.0 1 4.58 0.0 1.4 5.8 0.0 1.4 5.8 0.0 0.0 0.0 2.0 0.0	Beau Becker F 32:20 9:15 4-8 0-0 1 3 Rylis Petraltis F 40:00 4:12 1.4 58 0 5 0 1.4 5.8 0 5 0 1.0 0 1 1 0 1 1 0 0 1 1 0 0 1 1 0 0 0 1 1 0	Beau Becker F 32.20 9-15 4-8 0-0 1 3 4 Rylis Petralis F 49.00 4-12 1-4 5-8 0 5 5 Ethan Taylor G 37.26 2-6 2-6 1-4 0-0 1 1 2 4 6 0-0 1 2 2 2 4 6 0-0 2	Beau Becker F 3220 9-15 4-8 0-0 1 3 4 4 Rylise Perailis F 4000 4-12 1-4 58 0 5 5 5 3 Ethan Taylor G 3726 2-6 2-4 0-0 1 1 2 1 1 2 1 6 4 </td <td>Beau Becker F 32:20 9-15 4-8 0-0 1 3 4 4 0 Rylis Petralitis F 40:00 4-12 1-4 58.8 0 5 3 6 5 3 6 0 0 1 1 2 1 1 5 5 3 6 0 0 1 1 2 1 1 1 4 0 0 1 1 2 1 1 Kellan Boylan G 32:18 1-5 1-3 60 0 0 0 2 2 2 0 0 0 0 2 2 2 0 0 0 0 0 2 2 2 0 <</td> <td>Name Min MA MA MA OR DR TOT PF FP FP Beau Becker F 3220 9-15 48 0-0 1 3 4 4 0 22 Rytis Petraitis F 4000 4-12 1.4 5-8 0 5 3 6 14 Ethan Taylor G 3726 2-6 2-4 00 1 1 2 1 1 3 3 Kellan Boylan G 3545 6-10 3-6 0-0 0 2 2 2 1 3 3 3 2 1 4 3 3 2 1 8 6 0 <td< td=""><td>Name MIn MA MA MA MA MA MA NA MA NA NA</td><td>Name Min Is-A Is-A Is-A OR DR TOT FF FO Image: Control of the property of the p</td><td>Beau Becker F 32:20 9:15 4.8 0.0 1 3.4 4 0.2 2.0 1 2 Rylis Petraliis F 40:00 4:12 1.4 5:8 0.5 5.5 3.6 1.4 5.1 1 1 5.1 1.5 1.1 1.5 1.1 1.1 1.5 1.1 <td< td=""><td>Name Min IAA IAA<td>Name Min MA MA MA ORA TOT PF FP V SS BA Beau Becker F 32:20 9-15 48 0-0 1 3 4 4 0 22 0 1 2 0</td><td>Name MIn M-A M-A M-A Na Na Na Na Na</td></td></td<></td></td<></td>	Beau Becker F 32:20 9-15 4-8 0-0 1 3 4 4 0 Rylis Petralitis F 40:00 4-12 1-4 58.8 0 5 3 6 5 3 6 0 0 1 1 2 1 1 5 5 3 6 0 0 1 1 2 1 1 1 4 0 0 1 1 2 1 1 Kellan Boylan G 32:18 1-5 1-3 60 0 0 0 2 2 2 0 0 0 0 2 2 2 0 0 0 0 0 2 2 2 0 <	Name Min MA MA MA OR DR TOT PF FP FP Beau Becker F 3220 9-15 48 0-0 1 3 4 4 0 22 Rytis Petraitis F 4000 4-12 1.4 5-8 0 5 3 6 14 Ethan Taylor G 3726 2-6 2-4 00 1 1 2 1 1 3 3 Kellan Boylan G 3545 6-10 3-6 0-0 0 2 2 2 1 3 3 3 2 1 4 3 3 2 1 8 6 0 <td< td=""><td>Name MIn MA MA MA MA MA MA NA MA NA NA</td><td>Name Min Is-A Is-A Is-A OR DR TOT FF FO Image: Control of the property of the p</td><td>Beau Becker F 32:20 9:15 4.8 0.0 1 3.4 4 0.2 2.0 1 2 Rylis Petraliis F 40:00 4:12 1.4 5:8 0.5 5.5 3.6 1.4 5.1 1 1 5.1 1.5 1.1 1.5 1.1 1.1 1.5 1.1 <td< td=""><td>Name Min IAA IAA<td>Name Min MA MA MA ORA TOT PF FP V SS BA Beau Becker F 32:20 9-15 48 0-0 1 3 4 4 0 22 0 1 2 0</td><td>Name MIn M-A M-A M-A Na Na Na Na Na</td></td></td<></td></td<>	Name MIn MA MA MA MA MA MA NA MA NA NA	Name Min Is-A Is-A Is-A OR DR TOT FF FO Image: Control of the property of the p	Beau Becker F 32:20 9:15 4.8 0.0 1 3.4 4 0.2 2.0 1 2 Rylis Petraliis F 40:00 4:12 1.4 5:8 0.5 5.5 3.6 1.4 5.1 1 1 5.1 1.5 1.1 1.5 1.1 1.1 1.5 1.1 <td< td=""><td>Name Min IAA IAA<td>Name Min MA MA MA ORA TOT PF FP V SS BA Beau Becker F 32:20 9-15 48 0-0 1 3 4 4 0 22 0 1 2 0</td><td>Name MIn M-A M-A M-A Na Na Na Na Na</td></td></td<>	Name Min IAA IAA <td>Name Min MA MA MA ORA TOT PF FP V SS BA Beau Becker F 32:20 9-15 48 0-0 1 3 4 4 0 22 0 1 2 0</td> <td>Name MIn M-A M-A M-A Na Na Na Na Na</td>	Name Min MA MA MA ORA TOT PF FP V SS BA Beau Becker F 32:20 9-15 48 0-0 1 3 4 4 0 22 0 1 2 0	Name MIn M-A M-A M-A Na Na Na Na Na

Record: 8-11 (1-6)

+/-		Shooti	ng By Pe	riod
-/-	1 st	FG%	17-29	58.6%
14		3PT%	8-14	57.1%
14		FT%	1-2	50%
-6	2 nd	FG%	10-26	38.5%
19		3PT%	3-11	27.3%
13		FT%	4-6	66.7%
-4	GN	IFG%	27-55	49.1%
0		3PT%	11-25	44.0%
0		FT%	5-8	62.5%
		Dead	Ball Rebo	unds: 2, 0

				FG	3P	FT	Da	hou	nds	En	uls					Blo	oke	
												TP	AS	то	ST			+/-
NO.	Name		Min	M-A	M-A	M-A	OR	DR	TOT	PF	FD					BS	BA	
35	Eduardo Andre	F	11:11	0-0	0-0	0-0	1	0	1	0	0	0	0	1	0	0	0	-2
13	Enoch Boakye	С	33:06	9-10	0-0	1-2	4	6	10	3	4	19	0	2	0	1	0	12
3	Isaiah Hill	G	40:00	3-8	3-5	2-2	2	2	4	1	1	11	10	2	3	0	2	14
21	Isaiah Pope	G	27:41	4-10	1-4	4-4	1	3	4	3	3	13	5	1	0	0	0	22
53	Xavier DuSell	G	30:44	5-11	5-11	0-1	0	3	3	2	0	15	0	0	1	0	1	3
5	Jalen Weaver		15:36	3-5	1-2	7-8	2	2	4	0	4	14	1	0	0	0	0	7
23	Leo Colimerio		23:50	1-3	0-1	2-4	1	2	3	0	3	4	2	1	3	0	0	14
0	Donavan Yap Jr.		15:53	2-4	1-2	3-4	0	2	2	0	2	8	1	1	1	0	0	-1
1	Isaac Taveras		02:00	0-0	0-0	0-0	0	0	0	2	0	0	0	2	1	0	0	1
Tear	n						1	2	3			0		0				
Tota	ls			27-51	11-25	19-25	12	22	34	11	17	84	19	10	9	1	3	14

Shooti	ng By Pe	riod
1st FG%	16-27	59.3%
3PT%	5-11	45.5%
FT%	3-6	50%
2 nd FG%	11-24	45.8%
3PT%	6-14	42.9%
FT%	16-19	84.2%
GM FG%	27-51	52.9%
3PT%	11-25	44.0%
FT%	19-25	76.0%

Shooting By Period 18 FG% 16-27 99.3% 187% 5-11 45.5% FT% 3-6 50% 194 FG% 11-24 45.8% BFT% 6-14 42.9% SMFG% 27-51 52.9% BFT% 16-19 84.2% SMFG% 27-51 52.9% BFT% 19-25 76.0% Dead Ball Rebounds: 2.0					
9F7% 5-11 45.5% FF% 3-6 50% prd FG% 11-24 45.8% 9F7% 6-14 42.9% FT% 16-19 84.2% SMFG% 27-51 52.9% 9F7% 11-25 44.0% FT% 19-25 76.0%		Shooti	ng By Pe	riod	
FT% 3-6 50% prd FG% 11-24 45.8% 3PT% 6-14 42.9% FT% 16-19 84.2% SPF% 11-25 44.0% FT% 19-25 76.0%	1 st	FG%	16-27	59.3%	
2nd FG% 11-24 45.8% 3PT% 6-14 42.9% FT% 16-19 84.2% 3PF% 15-29 9% 3PT% 11-25 44.0% FT% 19-25 76.0%		зрт%	5-11	45.5%	ı
3PT% 6-14 42.9% FT% 16-19 84.2% 3M FG% 27-51 52.9% 3PT% 11-25 44.0% FT% 19-25 76.0%		FT%	3-6	50%	ı
FT% 16-19 84.2% GM FG% 27-51 52.9% 3PT% 11-25 44.0% FT% 19-25 76.0%	2 ^{no}	FG%	11-24	45.8%	ı
GM FG% 27-51 52.9% 3PT% 11-25 44.0% FT% 19-25 76.0%		3PT%	6-14	42.9%	ı
3PT % 11-25 44.0% FT % 19-25 76.0%		FT%	16-19	84.2%	ı
FT% 19-25 76.0%	GN	IFG%	27-51	52.9%	ı
		3PT%	11-25	44.0%	ı
Dead Ball Rebounds: 2, 0		FT%	19-25	76.0%	ı
		Dead	Ball Rebo	unds: 2, 0	ı
					ı

20

WYO AF

15 (2nd 4:10) 8 (1st 15:59) Best Scoring Run 16(2nd 9:53) 7(1st 15:59)

Time with Lead 19:24 17:24 Bench

Biggest lead

Lead Changes Times Tied

Official Baskethall Box Score - Final Wyoming at Air Force 01/30/24 Clune Arena, U.S. Air Force Academy 2023-24 Men's Basketball Game Time: 7:00 PM Game Duration: 1:41 Attendance: 1,888

Officials: Deldre Carr, Jason Garretson, James Schippe

wyor	ning - 83		ne	cora: 12	:-9 (5-3)																	
				FG	3P	FT			Fo	uls	TD	۸ς.	то	ет	Blo	cks	+/-		Shootin	ng By Pe	riod	
NO.	Name		Min	M-A	M-A	M-A	OR	DR	TOT	PF	FD	IF	AJ	10	31	BS	ВА	T /-	1 st	FG%	14-27	51.9%
33	Mason Walters	Ŧ	33:33	8-12	0-0	6-7	3	4	7	5	5	22	3	6	1	0	0	0		3PT%	5-9	55.6%
44	Caden Powell	F	25:59	2-4	0-0	0-0	0	2	2	1	3	4	3	0	0	0	0	10		FT%	1-3	33.3%
1	Brendan Wenzel	G	40:00	6-8	6-8	7-8	0	2	2	1	5	25	1	1	1	0	0	11	2 nd	FG%	14-23	60.9%
3	Sam Griffin	G	29:51	2-4	2-4	0-0	1	3	4	0	0	6	3	1	0	0	0	0		3PT%	7-10	70.0%
13	Akuel Kot	G	40:00	7-17	4-7	2-2	0	3	3	0	2	20	5	0	0	0	2	11		FT%	14-15	93.3%
5	Cam Manyawu		19:33	2-3	0-0	0-0	2	5	7	2	1	4	1	0	0	0	0	11	GM	FG%	28-50	56.0%
11	Kael Combs		11:04	1-2	0-0	0-1	0	2	2	2	1	2	0	0	0	0	1	12		3PT%	12-19	63.2%
Tea	n						1	2	3			0		1					FT% 15-18 83.3%			
Tota	ls			28-50	12-19	15-18	7	23	30	11	17	83	16	9	2	0	3	11	Dead Ball Rebounds: 2, 0			

										Tec	hnic	cal F	ouls	:Mar	ıyaw	u 2'"	4:08				
Air Fo	orce - 72	Re	cord: 8-	12 (1-7)														_		_	
			FG	3P	FT	Re	bou	nds	Fo	uls	ΤP	AS	Τ0	СТ	Blo	cks	+/-	Shoo	ting By Pe	eriod	
NO.	Name	Min	M-A	M-A	M-A	OR	DR	TOT	PF	FD	IP	AS	10	31	BS	ВА	+/-	1st FG%	14-25	56.0%	
14	Beau Becker	34:20	0-6	0-3	3-4	1	5	6	1	3	3	2	0	0	0	0	-2	3PT%	8-18	44.4%	
31	Rytis Petraitis	30:32	5-8	0-2	1-2	0	4	4	2	4	11	5	2	2	0	0	-4	FT%	0-0	0%	
5	Ethan Taylor (36:52	4-9	1-5	2-2	2	1	3	4	1	11	4	3	2	1	0	-6	2 nd FG%	12-27	44.4%	
23	Kellan Boylan (38:30	11-16	9-14	1-2	0	2	2	5	1	32	3	1	0	1	0	-7	3PT%	5-15	33.3%	
24	Jeffrey Mills (39:22	4-7	1-3	0-0	0	3	3	2	1	9	4	1	0	0	0	-11	FT%	7-10	70%	
11	Byron Brown	13:06	2-4	2-4	0-0	1	0	1	1	0	6	0	1	0	0	0	-16	GM FG%	26-52	50.0%	
3	Luke Kearney	05:40	0-1	0-1	0-0	0	0	0	2	0	0	0	1	0	1	0	-9	3PT%	13-33	39.4%	
13	Chase Beasley	01:39	0-1	0-1	0-0	0	0	0	0	0	0	0	0	0	0	0	0	FT%	7-10	70.0%	
Tear	n					1	1	2			0		0					Dead Ball Rebounds: 1,			
Tota	ls		26-52	13-33	7-10	5	16	21	17	10	72	18	9	4	3	0	-11				

Points from WYO AF

6 6

Period by Period Scoring											
	1st	2nd	TOT								
WYO	34	49	83								
AF	36	36	72								

Technical Fouls::NONE

	AFU	FST	Point
Biggest lead	5 (1 st 14:03)	14 (2 nd 3:13)	Turn
Best Scoring Run	6(1 st 14:03)	8(2 nd 3:13)	Paint
Lead Changes		8	Seco
Times Tied		5	Fast
Time with Lead	15:44	20:46	Benc

Points from	AFU	FST	Period	by P	eriod S	coring
Turnovers	15	14		1st	2nd	TOT
Paint	32	30			-07	70
Second Chance	8	15	AFU	43	27	70
Fast Breaks	2	19	FST	40	44	84
Bench	10	26	FSI	40	44	84

21

Air Force at Boise St.

22

San Diego St. at Air Force 02/06/24 Clune Ārena, U.S. Air Force Academy 2023-24 Men's Basketball Game Time: 8:45 PM Game Duration: 1:58 Attendance: 1,556

70.09

72.7% 75%

11-29 37.9%

1st FG% 14-20

nd FG%

3PT% 8-11 FT% 9-12

Shooting By Period

3PT% 3-11 27.3% FT% 7-10 70% GM FG% 25-49 51.0% 3PT% 11-22 50.0% FT% 16-22 72.7% 51.0% 50.0% 72.7%

																OII		,	. ,		
Air F	orce - 56		Re	cord: 8-	13 (1-8)	1															
				FG	3P	FT	Re	bou	ınds	Fo	uls	ΤD	40	то	ст	Blo	cks	. /	Shooti	ng By Pe	eriod
NO	. Name		Min	M-A	M-A	M-A	OR	DR	TOT	PF	FD	IP	AS	10	31	BS	BA	+/-	1st FG%	9-22	40.9%
14	Beau Becker	F	29:24	5-12	3-8	0-0	0	1	1	3	0	13	3	1	0	0	0	-31	3PT%	6-16	37.5%
31	Rytis Petraitis	F	28:59	0-8	0-3	3-4	4	1	5	2	4	3	1	2	0	0	2	-40	FT%	3-4	75%
5	Ethan Taylor	G	24:55	3-7	2-5	0-0	0	5	5	3	0	8	1	2	0	0	0	-23	2 nd FG%	9-30	30.0%
23	Kellan Boylan	G	27:21	1-5	0-2	2-2	1	1	2	1	2	4	1	1	1	0	1	-31	3PT%	4-15	26.7%
24	Jeffrey Mills	G	34:00	6-9	5-7	0-0	0	0	0	2	2	17	3	1	0	0	0	-28	FT%	7-7	100%
11	Byron Brown		21:10	2-4	0-1	4-4	3	1	4	4	3	8	0	1	1	0	0	-23	GM FG%	18-52	34.6%
0	Josh Gatete		00:00	0-0	0-0	0-0	0	0	0	0	0	0	0	0	0	0	0	0	3PT%	10-31	32.3%
3	Luke Kearney		07:33	0-3	0-3	0-0	0	0	0	1	0	0	0	0	0	0	0	-6	FT%	10-11	90.9%
13	Chase Beasley		13:30	0-2	0-1	0-0	0	1	1	1	0	0	0	1	0	1	0	-4	Dead	Ball Rebo	unds: 2, 0
32	Kolby Gilles		08:07	1-2	0-1	1-1	0	0	0	0	1	3	0	1	2	0	0	-2			
51	Wesley Celichowski		03:03	0-0	0-0	0-0	0	0	0	0	0	0	0	0	0	0	0	-1			
33	Brady Ruggles		01:58	0-0	0-0	0-0	0	0	0	0	0	0	0	0	0	0	0	-1			
Tea	m						3	1	4			0		3							
Tot	als			18-52	10-31	10-11	11	11	22	17	12	56	9	13	4	1	3	-38			

			Te	chn	ical	Fouls::N	С

50.00	3L - 34	- 11	cora. It	, , , ,													
			FG	3P	FT	Re	bou	ınds	Fo	uls	тв	AS	то	ет	Blo	cks	+/-
NO.	Name	Min	M-A	M-A	M-A	OR	DR	TOT	PF	FD	IF	AS	10	31	BS	BA	+/-
1	O'Mar Stanley	22:51	4-6	1-2	5-6	2	1	3	2	5	14	1	0	1	2	0	16
2	Tyson Degenhart I	33:33	11-12	2-3	5-6	3	3	6	0	4	29	2	0	0	0	0	35
0	Roddie Anderson III C	18:48	3-4	3-4	1-2	0	3	3	0	1	10	1	2	0	0	0	13
11	Chibuzo Agbo C	19:37	4-9	4-6	2-2	0	0	0	1	1	14	1	0	0	1	0	14
12	Max Rice 0	33:01	4-8	4-7	0-0	1	3	4	3	2	12	2	1	2	0	1	39
13	Andrew Meadow	09:14	2-4	1-2	0-0	0	0	0	1	0	5	0	0	0	0	0	5
15	Jace Whiting	21:12	0-3	0-2	0-0	0	1	1	0	1	0	1	0	0	0	0	22
31	Cam Martin	16:37	1-2	0-0	2-2	1	5	6	3	1	4	7	3	0	0	0	23
3	Kobe Young	15:05	1-2	0-1	4-4	1	1	2	1	2	6	2	0	1	0	0	20
5	RJ Keene	03:56	0-0	0-0	0-0	0	0	0	0	0	0	0	0	0	0	0	1
8	Kade Rice	03:03	0-0	0-0	0-0	1	0	1	0	0	0	0	0	0	0	0	1
14	Mohamed Sylla	03:03	0-0	0-0	0-0	0	1	1	1	0	0	0	2	0	0	0	1
Tear	n					1	4	5			0		0				
Tota	ls		30-50	15-27	19-22	10	22	32	12	17	94	17	8	4	3	1	38

,	Shootii	ng By Pe	riod
-	1st FG%	14-27	51.9%
ô	3PT%	5-13	38.5%
5	FT%	8-10	80%
3	2 nd FG%	16-23	69.6%
4	3PT%	10-14	71.4%
Э	FT%	11-12	91.7%
	GM FG%	30-50	60.0%
2	3PT%	15-27	55.6%
3	FT%	19-22	86.4%
)	Dead	Ball Rebo	unds: 2, 0

Tarketari	FINONE
i ecnnicai	Fouls::NONE

								,,,,,,,,,,,,,,,,,,,,,,,,,,,,,,,,,,,,,,	. 00.0.	1
	AFA	BOI	Points from	ΛEΛ	BOI					1
Biggest lead	3 (1 st 14:24)	40 (2 nd 0:46)	Turnovers	A A	20	Perio		_	Coring	ł
Best Scoring Run	5/15t 6-54)	18/2 nd 10-30)		14	30	-	1st	2nd	TOT	ł
Lead Changes	3(1 0.34)	8	Second Chance		13	AFA	27	29	56	
Times Tied		6	Fast Breaks	2	2	+	+			
Time with Lead	04:59	30:14	Bench	11	15	BOI	41	53	94	

an L	nego St 77		116	cora: 10	3-5 (1-5)													
				FG	3P	FT	Re	bou	nds	Fo	uls	TP	AS	то	от	Blo	cks	+
NO.	Name		Min	M-A	M-A	M-A	OR	DR	TOT	PF	FD	IF	AS	10	31	BS	ВА	Τ,
3	Micah Parrish	F	26:41	4-6	2-3	4-4	0	1	1	3	2	14	2	3	1	0	0	1
13	Jaedon LeDee	F	24:45	4-9	0-0	6-8	4	5	9	3	11	14	2	0	1	0	1	1
5	Lamont Butler	G	24:26	5-8	0-0	1-2	0	3	3	2	1	11	1	3	1	0	0	1
12	Darrion Trammell	G	30:59	2-4	2-2	0-0	0	2	2	2	0	6	4	0	2	1	0	1
14	Reese Waters	G	26:56	5-8	5-8	0-0	0	4	4	2	0	15	2	2	1	0	0	1
4	Jay Pal		19:50	0-2	0-1	1-3	1	4	5	1	2	1	2	0	1	3	1	1
40	Miles Heide		12:26	3-3	0-0	0-0	0	0	0	1	0	6	0	0	0	0	0	1
21	Miles Byrd		13:42	1-5	1-5	0-0	1	0	1	1	0	3	0	0	1	0	0	1
25	Elijah Saunders		12:25	1-2	1-2	4-4	2	0	2	3	2	7	1	1	0	1	0	(
10	BJ Davis		02:49	0-0	0-0	0-1	0	0	0	1	1	0	0	0	0	0	0	-
11	Demarshay Johnson Jr.		02:49	0-1	0-0	0-0	0	0	0	0	0	0	0	0	0	0	0	-1
2	Cade Alger		01:06	0-0	0-0	0-0	0	0	0	0	0	0	0	0	0	0	0	4
24	Ryan Schwarz		01:06	0-1	0-1	0-0	0	1	1	0	0	0	0	0	0	0	0	4
ear	n						1	0	1			0		0				Π
ota	ls			25-49	11-22	16-22	9	20	29	19	19	77	14	9	8	5	2	1
													То	chni	ical I	oul	e··M	n!

													Te	echn	ical	Fou	ls::N	ONE			
Air F	orce - 64		Re	cord: 8-	14 (1-9)																
				FG	3P	FT	Re	bοι	ınds	Fo	uls	7	AS	τ0	ОТ.	Blo	cks	.,	Shooti	ng By Pe	riod
NO.	Name		Min	M-A	M-A	M-A	OR	DR	TOT	PF	FD	IP	AS	10	51	BS	ВА	+/-	1st FG%	7-22	31.8%
14	Beau Becker	F	29:14	5-6	4-4	1-2	1	3	4	1	1	15	2	1	1	0	0	-16	3PT%	2-8	25.0%
31	Rytis Petraitis	F	29:53	0-6	0-0	4-8	5	3	8	5	7	4	3	3	2	0	0	-12	FT%	4-7	57.1%
5	Ethan Taylor	G	34:21	3-12	0-5	0-0	1	3	4	2	2	6	2	0	1	0	2	-14	2 nd FG%	14-24	58.3%
11	Byron Brown	G	35:45	3-5	0-0	3-3	0	3	3	3	4	9	0	2	0	2	1	-6	3PT%	8-12	66.7%
24	Jeffrey Mills	G	35:35	5-9	3-7	2-2	0	0	0	2	1	15	3	2	1	0	0	-14	FT%	8-14	57.1%
23	Kellan Boylan		06:32	1-3	0-1	0-0	0	0	0	2	1	2	0	0	0	0	1	-13	GM FG%	21-46	45.7%
13	Chase Beasley		09:16	0-0	0-0	0-0	0	0	0	2	0	0	0	1	1	0	0	-4	3PT%	10-20	50.0%
3	Luke Kearney		09:40	2-2	2-2	1-2	0	1	1	1	1	7	0	1	1	0	0	0	FT%	12-21	57.1%
32	Kolby Gilles		07:32	2-3	1-1	1-2	1	2	3	1	1	6	0	1	0	0	1	8	Dead	Ball Rebo	unds: 6,
33	Brady Ruggles		01:06	0-0	0-0	0-0	0	0	0	0	0	0	0	0	0	0	0	3			
51	Wesley Celichowski		01:06	0-0	0-0	0-2	0	1	1	0	1	0	0	0	0	0	0	3			

0 1 1

21-46 10-20 12-21 8 17 25 19 19 64 10 14 7 2 5 -13

	SDSU	AF							
				SDSU	AF	Period b	v Pe	riod S	corina
Biggest lead	25 (1 st 1:04)	3 (1 st 18:21)	Turnovers	18	6		<u>, </u>	2nd	TOT
Best Scoring Run	13(1 st 6:45)	8(2 nd 0:01)	Paint	26	22				
Lead Changes	1		Second Chance	8	8	SDSU	45	32	77
Times Tied	3	3	Fast Breaks	8	2	AF	20	44	64
Time with Lead	34:33	02:48	Bench	17	15	AF	20	44	04

NCAA 23

Official Baskethall Box Score - Final Fresno St. at Air Force

02/10/24 Clune Arena, U.S. Air Force Academy 2023-24 Men's Basketball

Game Time: 1:00 PM Game Duration: 1:51 Attendance: 2,287

Officials: Mike Littlewood, Casey McClellan, Wacey Lyn

Liesi	IO 31 00		ne	cora: 11	-10 (4-	")															
				FG	3P	FT	Re	bou	nds	Fo	uls	TD	AS	то	ст	Blo	cks	+/-	Shoot	ing By P	eriod
NO.	Name		Min	M-A	M-A	M-A	OR	DR	TOT	PF	FD	ır	AS	10	31	BS	BA	+/-	1st FG%	9-22	40.9%
13	Enoch Boakye	С	34:22	1-3	0-0	3-5	4	6	10	3	5	5	0	1	1	2	0	1	3PT%	4-9	44.4%
3	Isaiah Hill	G	40:00	7-13	0-2	0-1	1	1	2	1	2	14	7	5	2	0	2	2	FT%	6-8	75%
5	Jalen Weaver	G	34:19	6-11	1-3	3-3	0	2	2	2	3	16	2	6	1	0	2	1	2 nd FG%	15-20	75.0%
21	Isaiah Pope	G	22:55	2-3	0-0	0-0	0	3	3	3	0	4	0	2	1	0	1	4	3PT%	4-4	100.0%
53	Xavier DuSell	G	38:12	8-11	7-8	6-6	0	4	4	1	3	29	0	1	0	0	0	4	FT%	6-8	75%
0	Donavan Yap Jr.		02:18	0-0	0-0	0-0	0	0	0	0	0	0	0	1	1	0	0	1	GM FG%	24-42	57.1%
23	Leo Colimerio		22:04	0-0	0-0	0-1	0	5	5	2	1	0	1	1	0	0	0	-2	3PT%	8-13	61.5%
1	Isaac Taveras		05:51	0-1	0-0	0-0	0	0	0	1	0	0	0	0	1	0	0	-1	FT%	12-16	75.0%
Tear	n						1	4	5			0		2					Dead	Ball Reb	ounds: 0, 1
Tota	ıls			24-42	8-13	12-16	6	25	31	13	14	68	10	19	7	2	5	2			

Air Fo	rce - 66		Red	cord: 8-1	15 (1-1	0)																
				FG	3P	FT	Re	bou	nds	Fo	uls	TD	AS	Τ.	СТ	Blo	cks	+/-	Sh	ooti	ng By Pe	riod
NO.	Name		Min	M-A	M-A	M-A	OR	DR	TOT	PF	FD	IP	AS	10	31	BS	BA	+/-	1 st FC	1%	11-24	45.8%
14	Beau Becker	F	40:00	8-18	1-9	0-0	3	1	4	4	2	17	1	1	1	2	0	-2	3F	Т%	3-12	25.0%
31	Rytis Petraitis	F	40:00	5-11	1-3	3-7	2	9	11	1	6	14	5	0	5	1	0	-2	FI	%	3-5	60%
5	Ethan Taylor	G	27:55	1-8	1-6	2-2	1	0	1	3	1	5	3	2	1	0	1	-1	2 nd FC	1%	15-35	42.99
11	Byron Brown	G	29:32	4-8	2-4	0-0	0	0	0	4	0	10	2	1	1	2	1	-4	3F	T%	6-20	30.0%
24	Jeffrey Mills	G	40:00	8-13	4-9	0-1	2	1	3	1	3	20	3	2	2	0	0	-2	FI	%	2-5	40%
13	Chase Beasley		20:38	0-1	0-1	0-0	1	2	3	1	1	0	3	4	1	0	0	0	GM FC	1%	26-59	44.1%
32	Kolby Gilles		01:55	0-0	0-0	0-0	0	1	1	0	0	0	0	0	0	0	0	1	3P	T%	9-32	28.1%
Tean	n				-	-	1	2	3			0		1					FT	%	5-10	50.0%
Tota	ls			26-59	9-32	5-10	10	16	26	14	13	66	17	11	11	5	2	-2		ead)	Ball Rebo	unds: 2,
													Te	echn	ical	Fou	ls::N	ONE				

		 	•	 ٠	 •	 	•	 ŧ	•••	• • •		١	
									т,	echn	iool	Ear	ıla.
									10	CIIII	IUdi	FUL	115.
	4.5	Т											
FS	A F	Iг	_			 	 						

	FS	AF	·						
			Points from	FS	AF	Perio	d by	Period 9	Scoring
Biggest lead	11 (2 nd 7:53)	3 (1 st 10:59)	Turnovers	5	14	Ħ	1st	2nd	TOT
Best Scoring Run	9(2 nd 7:53)	7(2 nd 2:28)	Paint	28	30				
Lead Changes	ę)	Second Chance	6	12	FS	28	40	68
Times Tied	9)	Fast Breaks	10	10	AF	00	38	22
Time with Lead	24:57	06:14	Bench	0	0	AF	28	38	66



24

Official Basketball Box Score - Final Air Force at San Jose St.

Officials: Gerry Pollard, Verne Harris, Amy Bonne

Air Force - 66 TP AS TO ST BIOCKS FG 3P FT Shooting By Period M-A M-A M-A OR DR TOT PF FD NO. Name 11-22 50.0% 3PT% FT% 3-8 9-14 14 Beau Becker 37.59 31 Rytis Petraitis 64.3% 5 Ethan Taylor 11 Byron Brown G 37:39 G 27:34 nd FG% 9-24 37.5% **3PT**% 5-14 35.79 **FT**% 9-12 759 24 Jeffrey Mills 3 Luke Kearney GM FG% 20-46 43.59 23 Kellan Boylan 51 Wesley Celichowski 3PT% 8-22 FT% 18-26 69.2% 13 Chase Beasley 0 0 0 20-46 8-22 18-26 11 17 28 19 16 66 13 12 5 0 2 -7 Totals

													16	ecnn	ical	Foul	s::N	JNE			
San J	ose St 73		Red	cord: 9-1	16 (2-	10)															
				FG	3P	FT	Re	bou	nds	Fo	uls	ΤP	AS	то	ст	Blo	cks	+/-	Shoot	ing By Pe	riod
NO.	Name		Min	M-A	M-A	M-A	OR	DR	TOT	PF	FD	IF	AS	10	31	BS	ВА	+/-	1st FG%	10-19	52.6%
5	Tibet Gorener	F	26:31	3-6	0-3	1-1	0	0	0	2	1	7	2	1	0	0	0	-4	3PT%	0-4	0.0%
15	Trey Anderson	F	28:34	3-4	0-0	0-0	0	3	3	4	1	6	1	0	0	0	0	2	FT%	11-15	73.3%
23	Diogo Seixas	F	12:22	1-2	0-0	0-0	0	1	1	2	0	2	2	0	0	0	0	3	2 nd FG%	15-20	75.0%
0	Myron Amey Jr.	G	36:33	7-12	3-3	8-10	0	4	4	1	6	25	1	2	3	1	0	7	3PT%	3-4	75.0%
13	Alvaro Cardenas	G	38:58	6-9	0-2	10-12	0	3	3	1	9	22	2	3	1	0	0	7	FT%	9-11	81.8%
20	Christian Wise		16:09	1-1	0-0	0-0	1	1	2	2	0	2	1	0	1	0	0	7	GM FG%	25-39	64.1%
1	Garrett Anderson		22:12	3-4	0-0	0-1	0	3	3	0	1	6	4	1	1	1	0	18	3PT%	3-8	37.5%
4	Adrame Diongue		06:12	1-1	0-0	1-2	0	1	1	2	1	3	0	1	0	0	0	1	FT%	20-26	76.9%
6	Latrell Davis		07:58	0-0	0-0	0-0	0	0	0	2	0	0	0	0	0	0	0	-3	Dead	Ball Rebo	unds: 2, 0
2	Rickey Mitchell Jr.		04:31	0-0	0-0	0-0	0	0	0	0	0	0	1	0	0	0	0	-3			
Tear	n						0	2	2			0		1							
Tota	ls			25-39	3-8	20-26	1	18	19	16	19	73	14	9	6	2	0	7			

							Tech	nical l	Fouls::N
	AF	SJSU	Points from	AF	SJSU	Period I	ny Do	rind S	coring
Biggest lead	6 (2 nd 19:09)	16 (2 nd 6:01)	Turnovers	5	16	reliou	1st		TOT
Best Scoring Run	7(1st 6:56)	16(2 nd 6:01)	Paint	24	44				
Lead Changes	!	9	Second Chance	8	4	AF	34	32	66
Times Tied		В	Fast Breaks	2	9	SJSU	31	42	73
Time with Lead	13:59	21:32	Bench	7	11	3030	31	42	13



Official Basketball Box Score - Final UNLV at Air Force 02/21/24 Clune Arena, U.S. Air Force Academy 2023-24 Men's Basketball Game Time: 9:00 PM Game Duration: 1:46 Attendance: 1,089

NC44

26

Air Force at New Mexico

Game Time: 2:00 PM Game Duration: 1:52 Attendance: 15,011

UNLV	- 72	Re	cord: 15	-10 (8-	5)												
			FG	3P	FT	Re	bou	ınds	Fo	uls	ΤP	40	то	ст	Blo	cks	+/-
NO.	Name	Min	M-A	M-A	M-A	OR	DR	TOT	PF	FD	IF	AS	10	31	BS	ВА	+/-
5	Rob Whaley Jr.	22:20	6-7	0-0	3-4	4	3	7	2	3	15	1	2	0	0	0	21
10	Kalib Boone	17:49	3-6	0-0	0-0	5	3	8	3	3	6	0	3	1	3	3	9
20	Keylan Boone	31:22	5-7	1-1	0-0	1	4	5	0	0	11	1	0	1	0	0	28
11	Dedan Thomas Jr. 0	24:36	2-5	0-1	2-2	0	5	5	0	1	6	1	1	0	0	0	23
15	Luis Rodriguez C	23:29	2-6	1-3	4-4	1	4	5	3	3	9	0	0	0	0	1	19
3	Shane Nowell	11:13	0-1	0-1	0-0	0	0	0	0	0	0	0	0	0	0	0	2
13	Brooklyn Hicks	16:47	3-5	1-1	5-7	0	4	4	0	3	12	2	2	0	0	0	5
2	Justin Webster	22:30	2-5	1-3	2-4	1	3	4	0	2	7	1	0	0	0	2	20
24	Jackie Johnson III	20:33	3-9	0-3	0-0	0	2	2	1	1	6	2	3	0	0	1	15
0	Isaiah Cottrell	04:19	0-1	0-0	0-0	1	0	1	0	0	0	0	0	0	0	1	3
22	Karl Jones	04:00	0-0	0-0	0-0	0	0	0	1	0	0	0	0	0	0	0	0
31	Nick Walters	01:02	0-0	0-0	0-0	0	0	0	0	0	0	0	0	0	0	0	0
Tean	n					3	0	3			0		0				
Tota	ls		26-52	4-13	16-21	16	28	44	10	16	72	8	11	2	3	8	29

Technical Fouls::NONE

Shooti	ng By Pe	riod
1st FG%	15-30	50.0%
3PT%	2-5	40.0%
FT%	5-5	100%
2 nd FG%	11-22	50.0%
3PT%	2-8	25.0%
FT%	11-16	68.8%
GM FG%	26-52	50.0%
3PT%	4-13	30.8%
FT%	16-21	76.2%

Officials: Mike Littlewood, Olandis Poole, Leslie Jones

AIT FC	rce - 43		Hec	ord: 8-1	7 (1-12	2)												
				FG	3P	FT	Re	bou	nds	Fo	uls	ΤP	40	то	ст	Blo	cks	+/-
NO.	Name		Min	M-A	M-A	M-A	OR	DR	TOT	PF	FD	IF	AS	10	31	BS	ВА	+/-
14	Beau Becker	T	29:48	3-9	1-6	0-0	0	2	2	2	0	7	0	0	2	1	0	-18
31	Rytis Petraitis	F	27:12	3-11	0-6	0-0	0	3	3	3	3	6	2	3	0	4	0	-19
5	Ethan Taylor	G	38:58	6-14	3-9	2-2	0	2	2	3	4	17	2	3	2	0	1	-29
11	Byron Brown	G	31:19	2-6	0-0	0-0	1	0	1	2	0	4	0	0	0	3	1	-28
23	Kellan Boylan	G	32:41	1-3	0-1	0-0	3	2	5	1	2	2	3	0	0	0	0	-22
3	Luke Kearney		13:46	2-4	1-3	0-0	0	0	0	2	0	5	0	0	1	0	0	-10
13	Chase Beasley		08:55	0-1	0-1	0-0	0	1	1	0	0	0	1	0	1	0	0	-9
51	Wesley Celichowski		09:24	1-2	0-1	0-0	1	0	1	2	0	2	0	0	0	0	0	-7
32	Kolby Gilles		05:53	0-2	0-1	0-1	1	1	2	1	1	0	0	1	1	0	1	-3
4	Wyatt Boeker		01:02	0-0	0-0	0-0	0	0	0	0	0	0	1	0	0	0	0	0
33	Brady Ruggles		01:02	0-0	0-0	0-0	0	0	0	0	0	0	0	0	0	0	0	0
Tear	n						1	1	2			0		1				
Tota	ls			18-52	5-28	2-3	7	12	19	16	10	43	9	8	7	8	3	-29
_					•	_				_			_			-		ONE

	UNLV	AF
Biggest lead	30 (2 nd 1:02)	1 (1st 18:34)
Best Scoring Run	7(1 st 6:40)	4(2 nd 2:27)
Lead Changes	2	2
Times Tied	()
Time with Lead	38:03	00:43

Points from	UNLV	AF
Turnovers	9	4
Paint	40	22
Second Chance	15	2
Fast Breaks	4	0
Bench	25	7



9	8	7	8	3	-29
-			-		ONE

3PT% FT%	4-18 0-0	22.2%
FT%	0.0	
	0-0	0%
2 nd FG%	8-25	32.0%
3PT%	1-10	10.0%
FT%	2-3	66.7%
GM FG%	18-52	34.6%
3PT%	5-28	17.9%
FT%	2-3	66.7%

		recn	nicai	rouis::	NONE
1	Period b	y Pei	riod S	coring	
		1st	2nd	TOT	
	UNLV	37	35	72	
	AF	24	19	43	

			Red		OD.		ъ.	h	a de	Е.	l.					DI.	-to-		01	D. D.	at a d
				FG	3P	FT	Re	bou	nds	FO	uls	TP	AS	TΩ	ST	RIO	cks	+/-		ng By Pe	eriod
NO.	Name		Min	M-A	M-A	M-A	OR	DR	TOT	PF	FD	"			٥.	BS	BA	T/-	1st FG%	15-30	50.09
14	Beau Becker	F	30:34	8-17	3-8	0-0	1	5	6	2	1	19	2	1	0	0	2	1	3PT%	3-8	37.59
31	Rytis Petraitis	F	21:28	6-11	2-3	1-1	1	2	3	4	3	15	2	0	1	1	4	3	FT%	4-5	809
5	Ethan Taylor	G	40:00	4-13	3-9	0-0	1	3	4	3	3	11	3	2	2	0	1	1	2 nd FG%	16-30	53.39
23	Kellan Boylan	G	38:28	5-7	0-0	0-0	0	3	3	3	3	10	4	3	2	0	0	-4	3PT%	8-17	47.19
24	Jeffrey Mills	G	04:24	0-1	0-1	0-0	0	0	0	2	0	0	0	0	0	1	0	-4	FT%	1-2	509
11	Byron Brown		35:36	3-4	0-1	4-6	2	1	3	3	4	10	4	0	0	1	0	5	GM FG%	31-60	51.79
3	Luke Kearney		20:04	3-5	2-2	0-0	0	3	3	2	0	8	0	1	1	1	0	3	3PT%	11-25	44.0
51	Wesley Celichowski		09:26	2-2	1-1	0-0	0	1	1	2	0	5	0	0	0	0	0	0	FT%	5-7	71.49
Tear	n				•		1	1	2			0		1					Dead	Ball Rebo	unds: 2
Tota	ls			31-60	11-25	5-7	6	19	25	21	14	78	15	8	6	4	7	1			

														CUIII	licai	ı ou	131	OIVL			
New I	Mexico - 77		Re	cord: 21	-7 (9-6)															
				FG	3P	FT	Re	bou	nds	Fo	uls	ΤP	40	то	СТ	Blo	cks	.,	Shooti	ng By Pe	riod
NO.	Name		Min	M-A	M-A	M-A	OR	DR	TOT	PF	FD	IP	AS	10	31	BS	ВА	+/-	1st FG%	12-24	50.0%
15	JT Toppin	F	29:09	2-5	0-0	2-4	2	5	7	2	2	6	0	1	0	2	1	0	3PT%	2-5	40.0%
23	Nelly Joseph	F	30:32	6-8	0-0	5-9	4	5	9	2	6	17	0	0	0	3	1	4	FT%	10-17	58.8%
2	Donovan Dent	G	35:59	5-7	0-0	4-5	0	5	5	1	4	14	5	1	0	2	0	-1	2 nd FG%	16-36	44.4%
5	Jamal Mashburn, Jr.	G	37:34	5-12	2-5	4-4	1	1	2	1	4	16	0	3	0	0	0	9	3PT%	1-11	9.1%
10	Jaelen House	G	19:33	3-11	1-6	1-1	2	3	5	4	1	8	1	3	0	0	1	6	FT%	8-10	80%
22	Mustapha Amzil		20:22	6-8	0-1	0-0	3	3	6	1	1	12	1	1	1	0	1	-9	GM FG%	28-60	46.7%
0	Jemarl Baker Jr.		08:52	0-1	0-1	0-0	1	0	1	2	0	0	0	0	0	0	0	-15	3PT%	3-16	18.8%
3	Tru Washington		17:59	1-8	0-3	2-4	2	1	3	1	3	4	2	1	2	0	0	1	FT%	18-27	66.7%
Tear	n						2	0	2			0		0					Dead	Ball Rebo	ounds: 5,
Tota	ıls			28-60	3-16	18-27	17	23	40	14	21	77	9	10	3	7	4	-1			
							_			-			T	aahn	امما	Eau	lav-M	ONE			

							160	iiiiica	i i ouis.
	AFA	UNM	Points from	AEA	UNM	<u> </u>			
Biggest lead	7 (2 nd 13:16)	8 (1 st 14:35)	Turnovers	8 8	7	Period	<u> </u>		
Best Scoring Run	7/1St 11:00)	11(and 4.an)		38	48		1st	2nd	TOT
Lead Changes	7(1 11.03)	11(2 4.30)	Second Chance		22	AFA	37	41	78
Times Tied		}	Fast Breaks	1	22				
Time with Lead	18:37	17:31	Bench	23	16	UNM	36	41	77

27

Boise St. at Air Force
02/27/24 Clune Arena, U.S. Air Force Academy
2023-24 Men's Basketball

NCAA 28

Air Force - 60

Boise	St 79		Re	cord: 20	-8 (11-	4)												
				FG	3P	FT	Re	bou	ınds	Fo	uls	ΤP	40	то	ст	Blo	cks	+/-
NO.	Name		Min	M-A	M-A	M-A	OR	DR	TOT	PF	FD	115	AS	10	31	BS	ВА	+/-
1	O'Mar Stanley	F	20:39	5-8	0-0	5-5	1	1	2	4	6	15	1	1	0	0	0	10
2	Tyson Degenhart	F	31:00	6-11	0-1	9-10	2	3	5	2	5	21	2	1	1	0	1	34
0	Roddie Anderson III	G	19:02	2-3	0-0	4-4	1	3	4	3	2	8	2	1	1	0	0	24
11	Chibuzo Agbo	G	27:50	5-7	4-5	3-4	0	6	6	0	2	17	0	0	0	1	0	13
12	Max Rice	G	25:31	1-7	1-7	0-0	0	2	2	2	0	3	0	1	0	0	0	15
15	Jace Whiting		18:53	3-4	1-2	0-0	0	1	1	0	0	7	1	0	1	0	0	9
31	Cam Martin		25:09	1-6	0-0	3-4	2	4	6	2	3	5	2	2	2	0	1	19
5	RJ Keene		19:17	0-1	0-1	0-0	0	2	2	3	0	0	1	0	0	0	0	17
13	Andrew Meadow		04:34	0-0	0-0	0-0	0	1	1	3	0	0	1	0	0	0	0	4
3	Kobe Young		06:45	1-3	1-2	0-0	0	1	1	0	0	3	1	0	1	0	2	8
8	Kade Rice		01:20	0-0	0-0	0-0	0	0	0	0	0	0	0	0	0	0	0	2
Tean	n						1	0	1			0		0				
Tota	ls			24-50	7-18	24-27	7	24	31	19	18	79	11	6	6	1	4	31

Shooting By Period st FG% 9-23 **3PT**% 1-8 12.5% **FT**% 9-11 81.8% 2nd FG% 15-27 55.6% 3PT% 6-10 60.0% FT% 15-16 93.8% GM FG% 24-50 48.0% 3PT% 7-18 38.9% FT% 24-27 88.9%

ð	11	6	6	1	4	31
	т.	-1		F	I N I /	SAIL

	orce - 48		110	FG	3P	FT	Do	hau	ınds	Ea	ula					Dia	cks	
NO.	Name		Min	M-A	M-A	M-A			TOT	PF		TP	AS	то	ST	BS	BA	+/-
14	Beau Becker	F	21:27	0-2	0-1	0-0	0	0	0	1	1	0	0	1	0	0	0	-13
31	Rytis Petraitis	F	38:40	5-12	2-5	7-8	1	8	9	2	8	19	3	2	0	1	0	-29
5	Ethan Taylor	G	30:16	3-9	1-6	1-2	1	1	2	5	4	8	4	2	0	0	0	-21
11	Byron Brown	G	20:32	3-4	1-1	0-2	0	0	0	4	1	7	1	3	1	0	1	-18
23	Kellan Boylan	G	35:32	1-2	1-1	1-2	0	5	5	3	3	4	2	2	1	1	0	-28
3	Luke Kearney		30:28	2-6	0-3	0-0	0	2	2	2	1	4	0	1	2	0	0	-27
51	Wesley Celichowski		18:33	3-4	0-1	0-1	0	1	1	2	1	6	0	1	0	2	0	-18
13	Chase Beasley		03:12	0-0	0-0	0-0	0	0	0	0	0	0	0	0	0	0	0	1
32	Kolby Gilles		01:20	0-0	0-0	0-0	0	0	0	0	0	0	0	0	0	0	0	-2
Геаг	n				-		0	1	1			0		2				
Tota	ls			17-39	5-18	9-15	2	18	20	20	19	48	10	14	4	4	1	-31

. 1	Shootin	ng By Pe	eriod
+/-	1st FG%	10-19	52.6%
-13	3PT%	4-10	40.0%
-29	FT%	2-4	50%
-21	2 nd FG%	7-20	35.0%
-18	3PT%	1-8	12.5%
-28	FT%	7-11	63.6%
-27	GM FG%	17-39	43.6%
-18	3PT%	5-18	27.8%
1	FT%	9-15	60.0%
-2	Dead I	Ball Rebo	unds: 2, 0

0	0	1	0	0	0	-13	Ī	3PT%	4-10	40.0%
19	3	2	0	1	0	-29		FT%	2-4	50%
8	4	2	0	0	0	-21		2 nd FG%	7-20	35.0%
7	1	3	1	0	1	-18		3PT%	1-8	12.5%
4	2	2	1	1	0	-28		FT%	7-11	63.6%
4	0	1	2	0	0	-27		GM FG%	17-39	43.6%
6	0	1	0	2	0	-18		3PT%	5-18	27.8%
0	0	0	0	0	0	1		FT%	9-15	60.0%
0	0	0	0	0	0	-2		Dead	Ball Rebo	unds: 2,
0		2					ĺ			
48	10	14	4	4	1	-31	Ī			
		ond.	4.00	T1	on	d=.cc				

orce - 60		Re	cord: 9	-19 (2-1	4)															
			FG	3P	FT	Rel	oou	nds	Fo	uls	тр	۸۹	то	ет	Blo	cks	. /-	Shooti	ng By Pe	eriod
Name		Min	M-A	M-A	M-A	OR	DR	TOT	PF	FD	IF	АЭ	2	5	BS	BA	+/-	1st FG%	13-26	50.0%
Beau Becker		F 33:55	4-9	2-6	2-2	0	4	4	1	2	12	0	1	1	0	0	-5	3PT%	2-10	20.0%
Rytis Petraitis		F 40:00	7-19	0-4	0-0	2	3	5	2	5	14	5	4	1	0	2	-12	FT%	2-2	100%
Ethan Taylor	(40:00	5-11	3-7	2-2	0	4	4	4	3	15	2	2	0	0	1	-12	2 nd FG%	12-27	44.4%
Byron Brown	(39:02	5-6	1-1	0-1	1	4	5	4	1	11	4	3	3	0	0	-9	3PT%	4-11	36.4%
	(3-4	0-1		0	-	3	4	1	6	1	1	1	0	0	-	FT%	2-3	66.7%
						0	1	1	0	0	0	2	1	0	0	0	-	GM FG%	25-53	47.2%
Wesley Celich	nowski	06:05	1-2	0-0	0-0	0	0	0	3	0	2	1	0	0	0	1	-7	3PT%	6-21	28.6%
n						0	0	0			0		1					FT%	4-5	80.0%
ls			25-53	6-21	4-5	3	19	22	18	12	60	15	13	6	0	4	-12	Dead	Ball Rebo	ounds: 0, 0
												Т	echr	nical	Fou	ıls::N	ONE			
tah State - 72		Re	cord: 2	4-5 (12-	4)															
			FG	3P	FT	R	ebo	unds	s F	ouls	s				. Bl	ocks	,	Shooti	ng By Pe	eriod
Name		Min	M-A	M-A	M-A	OF	R DF	R TO	T PI	FFE	11	AS	٥١١٥	31	BS	BA	+/-	1st FG%	17-29	58.6%
Great Osobor		F 28:27	2-6	0-0	2-3	0	3	3	2	5	6	0	3	0	4	0	3	3PT%	2-8	25.0%
Ian Martinez	(29:10	7-10	2-5	5-5	0	6	6	2	3	21	1	5	3	0	0	6	FT%	7-9	77.8%
Darius Brown	11 (37:55	3-6	1-3	3-4	0	4	4	3	1			3	3	0	0	11	2 nd FG%	8-18	44.4%
Mason Falsley	, (33:00	4-9	0-2	2-2	2	4	6	2			5	1	2	0	0	13	3PT%	1-6	16.7%
Josh Uduje	(30:32	4-8	0-2	3-4	1	3	4	2	2	11	0	1	1	0	0	5	FT%	12-16	75%
	n	29:23	4-6	0-2	1-1	0	-1	- 1			-	1	0	2	0	0	13	GM FG%	25-47	53.2%
			1-1			1	0	- 1	0	2	4	0	0	0	0	0	6	3PT%	3-14	21.4%
Isaac Johnson	1	02:34	0-1	0-0	1-2	1	2	-		2	1	0	0	0	0	0	3	FT%	19-25	76.0%
n						2	_	_					0					Dead	Ball Rebo	ounds: 2, 0
ıls			25-47	3-14	19-25	7	26	33	12	2 18	B 72	10	13	11	4	0	12			
												Т	echr	nical	Fou	ıls::N	ONE			
Í	AFA	USL	J					-		T										
est lead	0 (1st 20:00)	19 (2 nd !	5:27)				_			P	erioc	· -		_		_				
		_	_		vers			-		ŀ⊨		1s	t 2	nd	TO	T				
d Changes			-		d Ch	ance	-	-	5	1	AFA	30) 3	30	60)				
es Tied	()		Fast E	reaks	;	()	16	tt.		١.,	١,		70	.				
with Lead	00:00		-	D I		_	Η.		14	t I l	บรบ	1 43	3 2	29	72					
	Name Beau Becker Rytis Petraltis Efthan Taylor Byon Brown Kellan Boylan Luke Kearney Wesley Celich Is Sah State - 72 Name Great Osobor Ian Martinez Darius Brown Mason Falsles Javon Jackso Kajifa Sakho Isaac Johnson Is S	Name Beau Becker Rytis Petraitis Ethan Taylor Bytis Petraitis Ethan Taylor (I) Bytis Petraitis Ethan Taylor (I) Charles Boylan (I) Luke Kearney Wesley Celichowski In Is	Name	Name	Name	Name	Name	Name	Name	Name	Name	Name	Name	Name	Name	Name	Name	Name	Name	Name

Air Force at #22 Utah State Dee Glen Smith Spectrum, Logan, Utah 2023-24 Men's Basketball

am				0	1 1		0		2			1 1	Dinmont load	at	nd
otals		17.	-39 5-18 9-15		18 2	n 2n		10		1 4	31	1 1		0 (1 st 20:00)	
Julia		17	33 3-10 3-13	-						_			Best Scoring Run	6(2 nd 17:28	11(2 nd 5:27
			_		Tech	nical F	ouls:C	oach 2	20011:0	00Taylor	:52		Lead Changes		0
	BSU	AF	Points from	n	BSII	AF	David						Times Tied		0
Biggest lead	31 (2 nd 0:43)	1 (1 st 15:11	Turnovers		6	7	Perio		Period 2nd	Scoring TOT		li	Time with Lead	00:00	39:47
Best Scoring Run	12(2 nd 13:01)	5(1 st 6:21)			30	24									
ead Changes	2		Second Ch	ance	14	4	BSI	J 28	51	79					
Times Tied	0		Fast Break	s	2	6	45		22	40					
Time with Lead	37:26	00:23	Bench		15	10	AF	26	22	48					

Totals

29

Official Basketball Box Score - Final Air Force at Wyoming 03/05/24 Arena-Auditorium, Laramie, Wyo. 2023-24 Men's Basketball Game Time: 6:30 PM Game Duration: 1:44 Attendance: 3,681

30

Official Basketball Box Score - Final Colorado St. at Air Force 03/09/24 Clune Arena, U.S. Air Force Academy 2023-24 Men's Basketball Game Time: 4:00 PM Game Duration: 1:55 Attendance: 4,668

1
4

NO. Name 33 Mason Walters
1 Brendan Wenzel
3 Sam Griffin

13 Akuel Kot 22 Kenny Foster 5 Cam Manyawu 11 Kael Combs 44 Caden Powell
2 Kobe Newton
31 Cort Roberson

Totals

Rei	cord: 9-2	20 (2-15)
	FG	3P

	71C6 - 00		1100	Joiu. 3-2	20 (2-13)																
		Т		FG	3P	FT	Re	bou	nds	Fo	uls	TD	40	то	ст	Blo	cks	+/-	Shoot	ing By Pe	eriod
NO.	Name	l	Min	M-A	M-A	M-A	OR	DR	TOT	PF	FD	IF	AS	10	31	BS	ВА	+/-	1st FG%	8-24	33.39
14	Beau Becker	F	32:54	2-7	2-6	0-0	1	2	3	3	0	6	1	2	0	1	1	-11	3PT%	5-14	35.79
31	Rytis Petraitis	F 3	38:45	0-2	0-1	6-8	3	6	9	4	6	6	5	2	1	1	0	-8	FT%	1-2	50%
5	Ethan Taylor (3	36:21	2-4	1-2	0-0	0	4	4	3	0	5	2	1	1	0	0	-7	2 nd FG%	13-27	48.19
11	Byron Brown (3 2	23:01	6-13	3-9	1-1	0	1	1	1	2	16	1	2	0	1	0	-7	3PT%	9-22	40.99
23	Kellan Boylan (3 2	20:07	0-2	0-1	0-0	0	2	2	2	1	0	1	0	1	0	0	-15	FT%	6-7	85.79
3	Luke Kearney	1	17:39	5-14	3-9	0-0	1	1	2	1	0	13	0	0	0	0	0	-7	GM FG%	21-51	41.29
24	Jeffrey Mills	2	24:07	6-8	5-7	0-0	1	0	1	3	0	17	3	1	1	0	0	0	3PT%	14-36	38.99
51	Wesley Celichowski	(07:06	0-1	0-1	0-0	0	0	0	1	0	0	1	0	0	0	0	0	FT%	7-9	77.89
Tear	n						0	3	3			0		0					Dead	Ball Rebo	ounds: 1,
Tota	ls			21-51	14-36	7-9	6	19	25	18	9	63	14	8	4	3	1	-11			

	U	U	-/	2"° FG%	13-21	40.17/
0	1	0	-7	3PT%	9-22	40.9%
1	0	0	-15	FT%	6-7	85.79
0	0	0	-7	GM FG%	21-51	41.29
1	0	0	0	3PT%	14-36	38.99
0	0	0	0	FT%	7-9	77.8%
				Dead	Ball Rebo	unds: 1,
	•					

Officials: Michael Greenstein, Eric Curry, Chance Moore

											T	echn	ical	Fou	ls::N	IONE			
	Re	cord: 14	-16 (7-	-10)															
		FG	3P	FT	Re	bou	nds	Fo	uls	ΤP		то		Blo	cks	,	Shoot	ing By Pe	riod
	Min	M-A	M-A	M-A	OR	DR	TOT	PF	FD	IP	AS	10	51	BS	BA	+/-	1st FG%	10-27	37.0%
F	34:13	0-5	0-0	4-4	2	0	2	1	4	4	2	1	0	1	0	23	3PT%	4-12	33.3%
G	35:13	7-13	3-6	3-4	0	6	6	3	4	20	1	0	1	0	1	9	FT%	3-3	100%
G	32:09	7-12	4-7	1-1	0	2	2	0	2	19	1	0	0	0	0	18	2 nd FG%	14-26	53.8%
G	35:05	6-13	1-5	6-6	1	1	2	0	6	19	2	2	0	0	0	14	3PT%	4-8	50.0%
G	10:36	1-4	0-1	0-0	1	1	2	2	0	2	0	0	1	0	2	-1	FT%	15-16	93.8%
	27:54	3-5	0-0	2-2	5	9	14	1	1	8	0	1	0	0	0	16	GM FG%	24-53	45.3%
	10:13	0-1	0-1	2-2	0	2	2	1	1	2	0	1	0	0	0	-10	3PT%	8-20	40.0%
	11:47	0-0	0-0	0-0	0	1	1	0	0	0	0	0	0	0	0	-14	FT%	18-19	94.7%
	02:33	0-0	0-0	0-0	0	1	1	1	0	0	1	1	0	0	0	0	Dead	Ball Rebo	unds: 1, 0
	00:17	0-0	0-0	0-0	0	0	0	0	0	0	0	0	0	0	0	0			
					1	2	3			0		0							
		24-53	8-20	18-19	10	25	35	9	18	74	7	6	2	1	3	11			

+/-			Snooti	ng By Pe	rioa
+/-	Т	1 st	FG%	10-27	37.0%
23	T		3PT%	4-12	33.3%
9	Н		FT%	3-3	100%
18	L	2 nd	FG%	14-26	53.8%
14			3PT%	4-8	50.0%
-1			FT%	15-16	93.8%
16		GM	FG%	24-53	45.3%
-10			3PT%	8-20	40.0%
-14	ļ		FT%	18-19	94.7%
0			Dead	Ball Rebo	unds: 1, 0

									Te	chn	ical	Fou	leN	ONE	ì
24-53	8-20	18-19	10	25	35	9	18	74	7	6	2	1	3	11	ĺ
				-	•			•		•					1

	AFA	WYO	
Biggest lead	6 (1 st 18:02)	19 (2 nd 13:58)	
Best Scoring Run	8(2 nd 12:32)	14(2 nd 13:58)	
Lead Changes		5	
Times Tied		2	
Time with Lead	08:08	28:56	

Points from	AFA	WYO	Period by Period Scoring									
Turnovers	6	9		1st	2nd	TOT						
Paint	12	30	AFA	22	41	63						
Second Chance	8	15	AFA	22	41	63						
ast Breaks	1	2	WYO	07	47	74						
Bench	30	10	WYO	21	4/	/4						

Color	ado St 82		Re	cord: 22	-9 (10-	-8)															
				FG	3P	FT	Re	bou	ınds	Fo	uls	ΤP	AC	то	ст	Blo	cks	+/-	Shoo	ting By Po	eriod
NO.	Name		Min	M-A	M-A	M-A	OR	DR	TOT	PF	FD	ir.	AS	10	31	BS	BA	+/-	1st FG%	13-22	59.1%
1	Joel Scott	F	32:22	4-6	0-2	8-16	1	2	3	2	10	16	0	1	0	2	0	10	3PT9	4-12	33.3%
12	Patrick Cartier	F	23:54	2-2	1-1	0-0	0	2	2	2	0	5	0	0	0	0	0	7	FT%	12-18	66.7%
3	Josiah Strong	G	18:40	2-6	0-3	0-0	0	3	3	1	0	4	1	0	1	0	0	5	2 nd FG%	14-19	73.7%
4	Isaiah Stevens	G	34:36	10-14	3-5	6-7	0	2	2	4	3	29	3	3	0	0	1	5	3PT9	2-5	40.0%
10	Nique Clifford	G	33:52	4-5	2-3	5-8	1	8	9	3	4	15	4	3	1	1	0	12	FT%	10-16	62.5%
20	Joe Palmer		16:55	2-3	0-1	3-3	0	2	2	3	2	7	0	0	0	2	0	3	GM FG%	27-41	65.9%
15	Jalen Lake		24:03	3-5	0-2	0-0	0	0	0	2	0	6	2	1	1	0	0	7	3PT%	6-17	35.3%
21	Rashaan Mbemba		06:49	0-0	0-0	0-0	1	0	1	1	1	0	0	0	0	0	0	-2	FT%	22-34	64.7%
2	Taviontae Jackson		06:08	0-0	0-0	0-0	0	1	1	1	0	0	0	0	0	0	0	-3	Dea	d Ball Rebi	ounds: 4, 0
0	Kyan Evans		02:41	0-0	0-0	0-0	0	0	0	1	0	0	0	0	0	0	0	1			
Tear	n						0	1	1			0		0							
Tota	ıls			27-41	6-17	22-34	3	21	24	21	20	82	10	8	3	5	1	9			

												Tec	hnic	al Fo	uls:	Coa	ch 1	it3:28				
Air Fo	orce - 73		Re	cord: 9-	21 (2-1	6)																
				FG	3P	FT	Re	boı	ınds	Fo	uls	ΤP	40	то	ст	Blo	cks	.,		Shooti	ng By Pe	riod
NO.	Name		Min	M-A	M-A	M-A	OR	DR	TOT	PF	FD	IP	AS	10	31	BS	ВА	+/-	1 st	FG%	13-22	59.1%
14	Beau Becker	F	23:47	4-9	4-8	2-2	1	1	2	4	3	14	0	0	0	0	0	-6		3РТ%	6-8	75.0%
31	Rytis Petraitis	F	37:27	10-15	0-1	7-9	2	6	8	3	8	27	4	1	3	0	1	-5		FT%	10-12	83.3%
5	Ethan Taylor	G	34:25	1-6	1-3	3-4	1	4	5	1	1	6	4	2	0	0	1	-3	2 nd	FG%	11-29	37.9%
11	Byron Brown	G	11:26	0-1	0-0	0-0	0	1	1	3	0	0	1	1	0	0	1	-2		3PT%	3-14	21.4%
23	Kellan Boylan	G	29:30	3-6	1-2	0-1	4	3	7	3	4	7	2	1	1	0	0	-12		FT%	6-8	75%
3	Luke Kearney		24:42	3-8	1-4	4-4	0	1	1	4	3	11	0	0	0	0	2	-8	GM	FG%	24-51	47.1%
24	Jeffrey Mills		26:57	2-5	2-4	0-0	1	2	3	3	1	6	1	1	0	0	0	-6		3PT%	9-22	40.9%
51	Wesley Celichowski		11:46	1-1	0-0	0-0	0	0	0	0	0	2	0	0	0	1	0	-3		FT%	16-20	80.0%
Tear	n						0	1	1			0		2						Dead	Ball Rebo	ounds: 1, 0

24-51 9-22 16-20 9 19 28 22 20 73 12 8 4 1 5 -9

	Tec	hnical	Fouls:Becker 1st1:32Coach 1st1:32	
_	CGII	۸E	Davied by Davied Cooring	

	CSU	AF	Points from	CSU	ΔF	Davis	h D	:	
Biggest lead	12 (2 nd 0:42)	10 (18] 5.51)				Period	by P	erioa s	coring
Diggoot load	12 (2 0.42)	10 (13.31)	Turnovers	10	10		1st	2nd	TOT
Best Scoring Run	10(2 nd 15:05)	5(1st 17:34)	Paint	34	28				
Lead Changes	3		Second Chance	10	13	CSU	42	40	82
Times Tied	5		Fast Breaks	8	3	AF	42	31	73
Time with Lead	16:56	19:18	Bench	13	19	AF	42	31	13



0 Josh Gatete

F, 6-9, 190, Fr. Granger, IN (Penn HS)

Before Air Force

<u>Year</u>

2023-24

GP-GS

Helped lead Penn to 2022-23 conference, sectional and regional championships ... his Penn teams from 2020-23 had the most wins and best win percentage of all schools in the state of Indiana ... high school coach was Al Rhodes ... has played club ball for Indiana Elite Team Indiana, Mac Irvin Fire EYBL, Indiana Elite Gold Gauntlet and Sky Digg Elite ... graduated with a 3.96 grade-point average.

1 Sam Akinrelere

G, 6-2, 228, Fr. Houston, TX (USAFA Prep/Foster HS)

Before Air Force

Attended the USAFA Prep School in 2022-23 and played on the basketball team ... District MVP while at Foster ... three-time defensive player of the year ... high school coach was Reuben Fatheree.

2023-24 Game-by-Game

Opponent G-S FG	3FG FT	O-D Rb F	Pts	Α	Т	В	S	Mn
Portland St.		DNP						
LIU		DNP						
Delaware		DNP						
Lindenwood		DNP						
William & Mary		DNP						
Omaha		DNP						
VMI		DNP						
South Dakota		DNP						
Portland		DNP						
E. Washington		DNP						
UT Arlington		DNP						
Northern Colo.		DNP						
Utah State		DNP						
Nevada		DNP						
San Jose St.		DNP						
Colorado St.		DNP						
New Mexico		DNP						
UNLV		DNP						
Fresno St.		DNP						
Wyoming		DNP						
Boise St.		DNP						
San Diego St.		DNP						
Fresno St.		DNP						
San Jose St.		DNP						
UNLV		DNP						
New Mexico		DNP						
Boise St.		DNP						
Utah State		DNP						
Wyoming		DNP						
Colorado St.		DNP						
New Mexico								

2023-24 Game-by-Game

	2U2J-24 Vallig-by-Vallig	
Opponent G-S FG	3FG FT O-D Rb F Pts A T B S	Mn
Portland St.	DNP	
LIU	DNP	
Delaware	DNP	
Lindenwood	DNP	
William & Mary	DNP	
Omaha	DNP	
VMI	DNP	
South Dakota	DNP	
Portland	DNP	
E. Washington	DNP	
UT Arlington	DNP	
Northern Colo.	DNP	
Utah State	DNP	
Nevada	DNP	
San Jose St.	DNP	
Colorado St.	DNP	
New Mexico	DNP	
UNLV	DNP	
Fresno St.	DNP	
Wyoming	DNP	
Boise St.	DNP	
San Diego St.	DNP	
Fresno St.	DNP	
San Jose St.	DNP	
UNLV	DNP	
New Mexico	DNP	
Boise St.	DNP	
Utah State	DNP	
Wyoming	DNP	
Colorado St.	DNP	
New Mexico		

Season Highs
Points.....
Rebs......
Assists....
FGM......
3FGM......
BIK......
Steals......
Min

Season Highs	Career Highs
Points	
Rebs	
Assists	
FGM	
3FGM	
FTM	
Blk	
Steals	
Min	

Gatele Career Statistics g FG-A Pct 3F-A Pct FT-A Pct Off-Def Tot Avg PF-FO A TO B St Pts Avg

Akinrelere Career Statistics

<u>Year GP-GS Min-Avg FG-A Pct 3F-A Pct FT-A Pct Off-Def Tot Avg PF-FO A TO B St Pts Avg</u> 2023-24



2 Dawson Sarblah

G, 6-6, 200, Jr. Greenville, AL (Greenville)

- Did not appear in any games as a freshman or sophomore.

Before Air Force

5A first-team All-State ... Alabama vs. Mississippi All-Star ... 2020 5A Area 3 Tournament MVP ... 2021 5A Area 4 Tournament MVP ... school-record 24 points in a quarter, which is tied for fourth in the state ... school-record 31 rebounds in a game which is tied for second in the state.

2023-24 Game-by-Game

		LUL	J 24	Juille	wy u	Juli	IG					
Opponent G-S	FG	3FG	FT	O-D	Rb	F	Pts	Α	Т	В	S	Mn
Portland St.				DNP								
LIU				DNP								
Delaware				DNP								
Lindenwood				DNP								
William & Mary				DNP								
Omaha				DNP								
VMI				DNP								
South Dakota				DNP								
Portland				DNP								
E. Washington				DNP								
UT Arlington				DNP								
Northern Colo.				DNP								
Utah State				DNP								
Nevada				DNP								
San Jose St.				DNP								
Colorado St.				DNP								
New Mexico				DNP								
UNLV				DNP								
Fresno St.				DNP								
Wyoming				DNP								
Boise St.				DNP								
San Diego St.				DNP								
Fresno St.				DNP								
San Jose St.				DNP								
UNLV				DNP								
New Mexico				DNP								
Boise St.				DNP								
Utah State				DNP								
Wyoming				DNP								
Colorado St.				DNP								
New Mexico												

Season Highs	Career Highs
Points	_
Rebs	
Assists	
FGM	
3FGM	
FTM	
Blk	
Steals	
Min	



3 Luke Kearney

F, 6-7, 205, Fr.
Phoenix, AZ
(USAFA Prep/Bella Vista Prep)

- Has played in 20 games in reserve. Played in 17 MW games.
- Averaging 3.9 ppg in 10.2 mpg. 13 three's on season.
- vs. CSU: 8 pts, 2 three's and 4-4 from line in 20mins.
- vs. Boise: 4 pts, career-high 2 steals and 30 mins.
- vs. UNM: 9 pts in 20 min, 3 reb.
- vs. SDSU: 7 pts in 10 mins. Two three's made
- vs. UNLV: Erupted for 16 pts on 5-10 shooting, 4-8 from three. Most pts by a freshman in a game this season.
- vs. SJSU: Career-high 4 pts and a blocked shot in 4 mins.

Before Air Force

Attended the USAFA Prep School and played on basketball team in 2022-23 ... averaged 15 points a game on the Grind Session as a senior for Bella Vista Prep in 2021-22 2023-24 Gamp-hy-Gamp

2023-24 Vallie-Dy-Dallie													
Opponent	G-S	FG	3FG	FT	O-D	Rb	F	Pts	Α	Т	В	S	Mn
Portland St.					DNP								
LIU	1-0	0-0	0-0	2-2		0	1	2	0	0	0	0	1
Delaware					DNP								
	1-0	1-1	0-0	0-0		0	0	0	0	0	0	0	1
William & Mar	У				DNP								
Omaha					DNP								
VMI					DNP								
South Dakota					DNP								
Portland	1-0	0-2	0-2	1-2		0	0	1	0	0	0	0	2
E. Washington	1				DNP								
UT Arlington					DNP								
Northern Cold					DNP	_	_	_	_	_	_	_	
Utah State	1-0	1-5	0-2	1-1		1	5	3	0	1	0	0	11
Nevada	1-0	0-2	0-1	0-0		0	0	0	2	1	0	0	8
San Jose St.	1-0	2-4	0-2	0-0		0	1	4	0	0	1	0	4
Colorado St.	1-0	0-0	0-0	0-0		0	1	0	0	1	0	0	3
New Mexico	1-0	0-0	0-0	0-0	• .	1	0	0	1	0	0	0	3
UNLV	1-0	5-10	4-8	2-2		4	2	16	1	1	0	0	21
Fresno St.	1-0	1-1	0-0	0-0		0	1	2	0	1	0	1	8
Wyoming	1-0	0-1	0-1	0-0		2	0	0	0	1	1	0	6
Boise St.	1-0	0-3	0-3	0-0		0	1	0 7	0	0	0	0	8
San Diego St. Fresno St.	1-0	2-2	2-2	1-2	0-0 DNP	1	ı	/	0	- 1	- 1	0	10
	1-0	0-0	0-0	0-0		2	^	0	^	1	0	0	6
San Jose St. UNLV	1-0	0-0 2-4	1-3	0-0		0	0 2	0 5	0	0	0	0 1	6 14
New Mexico	1-0	3-5	2-2	0-0		3	2	8	0	1	1	1	20
Boise St.	1-0	2-6	0-3	0-0		2	2	4	0	1	0	2	30
Utah State	1-0	0-2	0-3	0-0		2 1	0	0	2	1	0	0	30 7
Wyoming	1-0	5-14		0-0	• .	2	1	13	0	0	0	0	7 18
Colorado St.	1-0	3-14	2-2	0-0		3	2	8	0	1	0	1	20
New Mexico	1-0	5-5	2-2	0-0	0-3	J	2	O	U	1	U	1	20
I MEW MEXICO													

Career Highs

Season Highs

Points...... 16 vs. UNLV 1-23 Rebs....... 4 vs. UNLV 1-23 Assists..... 2 vs. Nevada 1-9 FGM....... 5 twice 3FGM...... 4 vs. UNLV 1-23

FTM 4 vs. Colorado State 3-9

Blk...... 1, 4x

Steals....... 2 vs. Boise State 2-27 **Min** 30 vs. Boise State 2-27

Sarblah Career Statistics

Year GP-GS Min-Avg FG-A Pct 3F-A Pct FT-A Pct Off-Def Tot Avg PF-FO A TO B St Pts Avg 2023-24

W.	ng rii			-	n			
	ונולי	1.11	I HOI	400	1.7	ν 11	เจา	пцч

GP-GS Min-Avg FG-A Pct 3F-A Pct FT-A Pct Off-Def Tot Avg PF-FO Α TO B St Pts Avg 27-70 .386 2023-24 20-0 204/10.2 13-44 .295 11-13 .846 4-14 18 0.9 25-1 6 78 3.9



4 Wyatt Boeker F, 6-8, 205, Fr. Tomball, TX (The Woodlands Christian Academy)

- Collegiate debut vs. UNLV, dishing out one assist.

Before Air Force

Lettered three years at The Woodlands Christian Academy ... First-team All-State, First-Team All-District ... helped lead team to state title in 2020-21 ... high school coach was Tanner Field ... National Honor Society and National Science Honor Society member ... scored a 1500 on SAT and graduated with 4.56 grade-point average.

2023-24 Game-by-Game

Opponent G-S FG 3FG FT O-D Rb F Pts A T	В	S Mn
Portland St. DNP		
LIU DNP		
Delaware DNP		
Lindenwood DNP		
William & Mary DNP		
Omaha DNP		
VMI DNP		
South Dakota DNP		
Portland DNP		
E. Washington DNP		
UT Arlington DNP		
Northern Colo. DNP		
Utah State DNP		
Nevada DNP		
San Jose St. DNP		
Colorado St. DNP		
New Mexico DNP		
UNLV DNP		
Fresno St. DNP		
Wyoming DNP		
Boise St. DNP		
San Diego St. DNP		
Fresno St. DNP		
San Jose St. DNP	_	
UNLV 1-0 0-0 0-0 0-0 0 0 0 1 0	0	0 1
New Mexico DNP		
Boise St. DNP		
Utah State DNP		
Wyoming DNP		
Colorado St. DNP		

Season Highs	Career Highs
Points	_
Rebs	
Assists 1 vs. UNLV 2-21	
FGM	
3FGM	
FTM	
Blk	
Steals	
Min 1 vs. UNI V 2-21	



5 Ethan Taylor

G, 6-5, 195, Jr. Houston, TX (USAFA Prep/Memorial)

- Team co-captain for 2023-24
- 6th in NCAA in mins (37.4) and 44th in three's per game (2.77).
- -Third on team and 14th in MW in scoring at 13.8 ppg.
- 83 three's made ranks 2nd in a season at Air Force.
- vs. USU: Team-high 15 pts in 40 mins.
- vs. UNLV: Team-high 17 pts, 3 three's in 39 mins.
- vs. CSU: 45 mins played, 18 pts, 5 three's. 8 rebounds.
- vs. SJSU: Game-high 19 pts, 5 of 8 from three. - vs. EWU: 22 pts, 4 three's, 3 assists, 3 steals in 39 mins.
- vs. WM: Game-tying bucket with 3 seconds left to send game to OT. 24 pts, 17 in second half.
- vs. LIU: Career-high's of 26 pts, 12 reb, 6 three's. 3rd career double-double. Also led team with 6 assists and 2 steals.

2023-24 Game-by-Game

Opponent	G-S	FG	3FG	FT	O-D	Rb	F	Pts	Α	Т	В	S	Mn
Portland St.	1-1	3-14	3-12	2-2	0-2	2	3	11	5	3	0	2	38
LIU	1-1	9-17	6-11	2-2	4-2	6	1	26	6	1	1	2	36
Delaware	1-1	8-19	4-11	4-4	0-4	4	2	24	3	3	1	0	40
Lindenwood	1-1	4-13	3-7	10-14	0-4	4	1	21	3	0	1	1	38
William & Mary	1-1	8-18	6-12	2-2	0-6	6	1	24	2	2	1	1	44
Omaha	1-1	6-12	2-8	2-3	0-4	4	1	16	3	3	0	0	38
VMI	1-1	7-13		1-3	2-6	8	1	19	3	1	0	3	40
South Dakota	1-1	2-13	1-6	2-2	0-6	6	1	7	2	1	3	2	40
Portland	1-1	6-10	4-6	0-0	1-3	4	3	16	3	3	0	2	36
E. Washington	1-1	9-17	4-10	0-0	0-2	2	3	22	3	1	1	3	39
UT Arlington	1-1	6-15	3-11	1-2	1-2	3	4	16	2	2	0	3	39
Northern Colo	.1-1	4-15	2-9	0-0	0-1	1	1	10	4	3	0	0	40
Utah State	1-1	3-8	2-5	4-4	0-5	5	0	12	2	2	0	3	36
Nevada	1-1	5-16	4-10	0-1	0-5	5	2	14	1	1	1	1	39
San Jose St.	1-1	7-12	5-8	0-0	1-1	2	0	19	0	0	1	0	38
Colorado St.	1-1	6-15	5-11	1-1	0-8	8	2	18	1	1	0	1	45
New Mexico	1-1	2-11	2-9	2-2	1-3	4	3	8	6	4	0	1	37
UNLV	1-1	7-15	4-9	4-5	0-5	5	3	22	3	1	0	0	38
Fresno St.	1-1	2-6	2-4	0-0	1-1	2	1	6	2	5	1	0	37
Wyoming	1-1	4-9	1-5	2-2	2-1	3	4	11	4	3	1	2	37
Boise St.	1-1	3-7	2-5	0-0	0-5	5	3	8	1	2	0	0	25
San Diego St.	1-1	3-12	0-5	0-0	1-3	4	2	6	2	0	0	1	34
Fresno Št.	1-1	1-8	1-6	2-2	1-0	1	3	5	3	2	0	1	28
San Jose St.	1-1	4-12	1-6	2-2	0-1	1	1	11	2	1	0	0	38
UNLV	1-1	6-14	3-9	2-2	0-2	2	3	17	2	3	0	2	39
New Mexico	1-1	4-13	3-9	0-0	1-3	4	3	11	3	2	0	2	40
Boise St.	1-1	3-9	1-6	1-2	1-1	2	5	8	4	2	0	0	30
Utah State	1-1	5-11	3-7	2-2	0-4	4	4	15	2	2	0	0	40
Wyoming	1-1	2-4	1-2	0-0	0-4	4	3	5	2	1	0	1	36
Colorado St.	1-1	1-6	1-3	3-4	1-4	5	1	6	4	2	0	0	34
New Mexico													

Season Highs	Career Highs
Points 26 vs. LIU 11-10	26 vs. LIU 11-10-23
Rebs 12 vs. LIU 11-10	12 vs. LIU 11-10-23
Assists 6 vs. LIU 11-10	10 vs. Nevada 1-15-22

Assists..... 6 vs. LIU 11-10
FGM....... 9 twice
3FGM...... 6 twice
FTM...... 10 vs. Lindenwood 11-16
Blk....... 3 vs. South Dakota 11-26
Steals..... 3, 4x
Min....... 45 vs. Colorado State 1-16

6 twice 10 vs. Lindenwood 11-16-23 3 vs. South Dakota 11-26-23 5 vs. TAMUC 11-14-22 45 vs. Colorado State 1-16

9 twice

DUENCI GALECI GIGIISTICS																		
Year	GP-GS	Min-Avg	FG-A	Pct	3F-A	Pct	FT-A	Pct	Off-Def	Tot	Avg	PF-FO	Α	то	В	St	Pts	Avg
2023-24	1-0	1-1.0	0-0	.000	0-0	.000	0-0	.000	0-0	0	0.0	0-0	1	0	0	0	0	0.0

	Taylor Career Statistics																	
Year	GP-GS	Min-Avg	FG-A	Pct	3F-A	Pct	FT-A	Pct	Off-Def	Tot	Avg	PF-FO	Α	то	В	St	Pts	Avg
2021-22	28-28	977/34.9	86-215	.400	31-97	.320	37-53	.698	21-112	133	4.8	75-0	103	90	9	38	240	8.6
2022-23	31-30	933/30.1	78-195	.400	43-112	.384	22-36	.611	13-89	102	3.3	61-0	96	60	7	28	221	7.1
2023-24	30-30	1121/37.4	140-364	.385	83-228	.364	51-63	.810	15-107	122	4.1	65-1	83	57	11	35	414	13.8
TOTAL	89-88	3030/34.0	304-774	.393	157-437	7 .359	110-152	.724	49-308	357	4.0	201-1	282	207	27	101	875	9.8



10 Caleb Walker

F, 6-9, 230, Fr. Jefferson City, MO (Eugene HS)

- Collegiate debut vs. Utah State.

Before Air Force

Attended USAFA Prep School and was on the basketball team in 2022-23 ... all-state and all-conference at Eugene HS ... high school coach was Ethan Shackelford ... also played club ball for Missouri Elite, coached by Kyle Bowers ... graduated with 4.2 grade-point average ... National Honor Society member in addition to FBLA and FCA.

- father, Steve (Lt. Col. Retired) is a USAFA grad and played on the football team as a linebacker.

2023-24 Game-by-Game

FG	3FG	FT	O-D Rb	F	Pts	Α	Т	В	S	Mn
			DNP							
			DNP							
			DNP							
			DNP							
			DNP							
			DNP							
			DNP							
			DNP							
			DNP							
			DNP							
0-0	0-0	0-0		0	0	0	0	0	0	1
			DNP							
			DNP							
			DNP							
			DNP							
			DNP							
			DNP							
			DNP							
			DNP							
			DNP							
			DNP							
			DNP							
			DNP							
			DNP							
			DNP							
			DNP							
			DNP							
	0-0			ONP DNP DNP DNP DNP DNP DNP DNP DNP DNP D	ONP DNP DNP DNP DNP DNP DNP DNP DNP DNP D	ONP DNP DNP DNP DNP DNP DNP DNP DNP DNP D	ONP DNP DNP DNP DNP DNP DNP DNP DNP DNP D	ONP	DNP	ONP

Season Highs	Career Highs
Points	
Rebs	
Assists	
FGM	
3FGM	
FTM	
Blk	
Steals	
Min 1 vs. USU 1-2	

11 Byron Brown

Ğ, 6-4, 205, Jr. Sahuarita, AZ (USAFA Prep/Sahuarita)

- Averaging 5.0 ppg. Shooting 51 percent from field.
- Has started last nine games and shot 57.0 pct from field and 43 pct from three in MW games.
- Entered season with four career points in 10 games played.
- vs. WYO: Career-high's of 16 pts and 3 three's.
- vs. USU: 11 pts, career's high's of 39 mins, 4 assists and 3 steals.
- vs. Boise: 7 pts on 3-for-4 shooting.
- vs. UNM: 10 pts, 4 assists in 36 mins.
- vs. UNLV: career-high 3 blocks in 31 mins.
- vs. FS: 10 pts, 2 blocks, 2 three's in 30 mins.
- vs. SDSU: 1st-career start, 9 pts, 3-5 FG, 3-3 FTH, 2 blocks
- vs. USU: 5 pts, 4 reb in 16 mins, 2-2 from field and one steal
- vs. LIU: Career high's of 13 pts, 4 FG, 5-6 FTH in 26 mins.

2023-24 Game-by-Game

Opponent	G-S	FG	3FG	FT	O-D	Rb	F	Pts	Α	Т	В	S	Mn
Portland St.	1-0	1-3	0-0	1-2	0-0	0	1	3	0	0	0	0	6
LIU	1-0	4-7	0-1	5-6	0-2	2	3	13	1	1	1	0	26
Delaware	1-0	3-7	0-2	1-2	2-0	2	0	7	0	0	0	0	23
Lindenwood	1-0	0-0	0-0	2-2	0-0	0	5	2	1	3	0	1	6
William & Mary	1-0	0-0	0-0	4-4	0-1	1	3	4	2	1	0	0	28
Omaha	1-0	1-4	0-2	0-0	0-2	2	2	2	0	2	1	1	25
VMI	1-0	0-3	0-1	0-0	0-0	0	3	0	0	0	0	0	13
South Dakota	1-0	1-3	1-2	1-2	1-1	2	1	4	1	0	0	1	17
Portland	1-0	1-2	1-2	1-2	0-5	5	2	4	2	1	0	0	17
E. Washington		0-2	0-2	0-0	1-1	2	1	0	1	1	0	0	11
UT Arlington	1-0	1-1	0-0	0-0	0-3	3	1	2	3	3	1	1	23
Northern Colo		1-2	0-0	1-2	0-0	0	3	3	2	1	0	0	14
Utah State	1-0	2-2	0-0	1-1	3-1	4	1	5	0	1	0	1	16
Nevada	1-0	2-3	0-0	2-2	2-1	3	5	6	1	1	0	0	19
San Jose St.	1-0	1-1	0-0	0-0	0-1	1	1	2	2	0	0	0	16
Colorado St.	1-0	0-1	0-0	0-2	1-1	2	2	0	0	0	0	0	17
New Mexico	1-0	0-0	0-0	0-0	0-0	0	0	0	0	1	0	0	1
UNLV	1-0	2-4	0-0	1-2	1-2	3	1	5	2	1	0	0	17
Fresno St.	1-0	4-6	0-0	0-0	3-0	3	2	8	0	1	0	0	15
Wyoming	1-0	2-4	2-4	0-0	1-0	1	1	6	0	1	0	0	13
Boise St.	1-0	2-4	0-1	4-4	3-1	4	4	8	0	1	0	1	21
San Diego St.	1-1	3-5	0-0	3-3	0-3	3	3	9	0	2	2	0	36
Fresno St.	1-1	4-8	2-4	0-0	0-0	0	4	10	2	1	2	1	30
San Jose St.	1-1	0-0	0-0	0-2	0-3	3	5	0	1	0	0	0	28
UNLV	1-1	2-6	0-0	0-0	1-0	1	2	4	0	0	3	0	31
New Mexico	1-1	3-4	0-1	4-6	2-1	3	4	10	4	0	1	0	36
Boise St.	1-1	3-4	1-1	0-2	0-0	0	4	7	1	3	0	1	21
Utah State	1-1	5-8	1-1	0-1	1-4	5	4	11	4	3	0	3	39
Wyoming	1-1	6-13	3-9	1-1	0-1	1	1	16	1	2	1	0	23
Cólorado St.	1-1	0-1	0-0	0-0	0-1	1	3	0	1	1	0	0	11
New Mexico													

Season Highs

oodoon mgmo	
Points 16 vs. Wyoming 3-5	
Rebs 5 twice	
Assists 4 vs. Utah State 3-1	

Min 39 vs. Utah State 3-1-24

Career Highs

16 vs. Wyoming 3-5-24 5 twice 4 vs. Utah State 3-1-24

4 vs. Utah State 3-1-24 6 vs. Wyoming 3-5-24 3 vs. Wyoming 3-5-24 5 vs. LIU 11-10-23 3 vs. UNLV 2-21-24

3 vs. Utah State 3-1-24 39 vs. Utah State 3-1-24

Walker Career Statistics

<u>Year GP-GS Min-Avg FG-A Pct 3F-A Pct FT-A Pct Off-Def Tot Avg PF-FO A TO B St Pts Avg</u> 2023-24

						B	rown Ca	reer Sta	atistics									
Year	GP-GS	Min-Avg	FG-A	Pct	3F-A	Pct	FT-A	Pct	Off-Def	Tot	Avg	PF-FO	Α	то	В	St	Pts	Avg
2021-22	3-0	10/3.4	1-1	1.000	0-0	.000	1-3	.333	0-0	0	0.0	0-0	0	0	1	0	3	1.0
2022-23	7-0	18/2.6	0-2	.000	0-2	.000	1-4	.250	0-1	1	0.1	3-0	1	1	1	3	1	0.1
2023-24	30-8	597/19.9	54-106	.509	11-33	.333	32-48	.667	22-35	57	1.9	71-3	32	32	12	11	151	5.0
TOTAL	40-8	626/15.6	55-109	.505	11-35	.314	34-55	.618	22-36	58	1.5	74-3	33	33	14	14	155	3.9



13 Chase Beasley

G/F, 6-6, 190, Jr. Fort Washington, MD (USAFA Prep/St. Stephens & St. Agnes)

- 1.8 ppg, 1.0 apg, 12.9 mpg. Has 11 starts.
- Entered season having played 22 minutes for career.
- vs. FS: 3 reb, 3 assists, 1 steal in 21 mins.
- vs. SJSU: 2 pts, 4 reb in 15 mins.
- vs. Portland: 1 pts, 2 assists and 4 reb.
- vs. VMI: 7 pts, 6 reb, 2 assists, 5-6 from line.
- vs. WM: Career-high 5 assists.
- vs. Delaware: 2 pts, 2 assists, 2 blocks in 20 mins.
- vs. LIU: 3 pts, 2 assists, 3 reb in 26 mins.
- vs. Portland St.: Career-high 14 pts and 4 assists in 37 mins.

2022-23

- Played in nine games, shooting a perfect 3-3 from field.

2023-24 Game-by-Game

Opponent	G-S	FG	3FG	FT	O-D	Rb	F	Pts	Α	<u>T</u>	В	S	Mn
Portland St.	1-1	5-7	0-0	4-6	0-2	2	4	14	4	5	0	1	37
LIU	1-1	1-3	0-0	1-2	1-2	3	4	3	2	3	0	1	26
Delaware	1-1	1-2	0-0	0-0	0-1	1	1	2	2	0	2	0	20
Lindenwood	1-1	3-5	2-2	3-4	3-2	5	5	11	2	7	0	2	29
William & Mary	/ 1-1	1-4	0-0	0-0	0-3	3	0	2	5	1	1	1	22
Omaha	1-1	1-2	0-1	0-0	1-1	2	3	2	1	2	0	1	17
VMI	1-1	1-4	0-3	5-6	4-2	6	1	7	2	2	0	0	30
South Dakota	1-1	1-3	0-2	0-0	1-1	2	2	2	0	0	0	0	13
Portland	1-1	0-0	0-0	1-2	0-4	4	0	1	2	0	0	0	12
E. Washington	1-1	0-0	0-0	0-0	0-0	0	0	0	0	1	0	0	2
UT Arlington	1-0	0-0	0-0	0-0	0-0	0	0	0	0	1	0	0	3
Northern Cold						DNF)						
Utah State	1-1	0-2	0-1	0-0	0-0	0	0	0	1	1	0	1	12
Nevada	1-0	0-0	0-0	0-0	0-0	0	1	0	0	1	0	0	4
San Jose St.	1-0	1-2	0-0	0-0	2-2	4	1	2	0	0	0	0	15
Colorado St.	1-0	0-0	0-0	0-0	0-0	0	0	0	0	1	1	0	4
New Mexico	1-0	0-0	0-0	0-2	0-0	0	0	0	0	1	0	0	9
UNLV	1-0	0-0	0-0	0-0	1-0	1	2	0	0	0	1	0	5
Fresno St.	1-0	0-0	0-0	0-0	0-0	0	0	0	0	0	0	0	1
Wyoming	1-0	0-1	0-1	0-0	0-0	0	0	0	0	0	0	0	2
Boise St.	1-0	0-2	0-1	0-0	0-1	1	1	0	0	1	1	0	14
San Diego St.	1-0	0-0	0-0	0-0	0-0	0	2	0	0	1	0	1	9
Fresno St.	1-0	0-1	0-1	0-0	1-2	3	1	0	3	4	0	1	21
San Jose St.	1-0	0-1	0-0	0-0	0-0	0	2	0	0	0	0	0	4
UNLV	1-0	0-1	0-1	0-0	0-1	1	0	0	1	0	0	1	9
New Mexico						DNI)						
Boise St.	1-0	0-0	0-0	0-0	0-0	0	0	0	0	0	0	0	3
Utah State						DNI							
Wyoming						DNI							
Colorado St.						DNF)						
New Mexico													

Season Highs	Career Highs
Points 14 vs. Portland St. 11-6	14 vs. Portland St. 11-6-22
Rebs 6 vs. VMI 11-22	6 vs. VMI 11-22-23
Assists 5 vs. William & Mary 11-17	vs. William & Mary 11-17-23
FGM 5 vs. Portland St. 11-6	5 vs. Portland St. 11-6-23
3FGM 2 vs. Lindenwood 11-16	2 vs. Lindenwood 11-16-23
FTM 5 vs. VMI 11-22	5 vs. VMI 11-22
Blk 2 vs. Delaware 11-12	2 vs. Delaware 11-12-23
Steals 2 vs. Lindenwood 11-16	2 vs. Lindenwood 11-16-23
Min 37 vs. Portland St. 11-6	37 vs. Portland St. 11-6-23



14 Beau Becker

F, 6-7, 205, Jr. Dallas, TX (USAFA Prep/Woodrow Wilson)

- 2nd on team in scoring at 14.0 ppg, to go with 4.4 rpg in 30.0 mpg.
- Third in MW in 3's per game (2.4). 72 three's is 10th in a season at AF.
- 48.9 percent shooting ranks 7th in MW.
- Did not appear in any games as a freshman. Averaged 7.4 ppg as a soph.
- vs. CSU: 14 pts, 4 three's vs. CSU.
- vs. SDSU: 15 pts, 5-6 shooting, 4-4 from three.
- vs. FS: 22 pts on 9-15 shooting, 4-8 from three in 32 mins.
- vs. UNM: 23 pts, 10-18 FG, 2-6 from three, career-high 6 assists.
- vs. UNC: 26 pts, career-high six three's made. 10-15 FG, 6-9 3pt
- Air Force Classic All-Tournament after averaging 16.7 ppg in three games.
- vs. WM: Career-high 31 points. 5-9 from three.
- vs. LIU: 20 pts in 20 mins, 14 pts in 2nd half. $\,$ 8-12 FG, 3-5 3FG, 6 reb. 2nd career 20 pt game.

2023-24 Game-by-Game

ı	Opponent	G-S	FG	3FG	FT	O-D	Rb	F	Pts	Α	Т	В	S	Mn
	Portland St.	1-1	6-12	2-6	0-2	1-6	7	4	14	0	2	2	1	30
	LIU	1-1	8-12	3-5	1-1	4-2	6	4	20	1	0	0	0	20
l	Delaware	1-1	5-8	0-3	0-0	0-4	4	3	10	2	2	0	0	26
l	Lindenwood	1-1	4-9	1-2	4-5	0-6	6	1	13	3	0	2	0	25
l	William & Mary	1-1	12-18	5-9	2-2	1-4	5	3	31	2	0	1	0	35
l	Omaha	1-1	2-4	2-4	0-0	0-4	4	4	6	0	1	1	0	18
l	VMI	1-1	9-17	1-8	0-0	1-7	8	1	19	2	2	4	0	37
l	South Dakota	1-1	4-10	1-4	1-2	1-7	8	1	10	1	1	1	0	31
l	Portland	1-1	5-11	1-4	0-0	1-3	4	2	11	2	2	1	1	28
l	E. Washington	1-1	6-16	5-10	0-0	0-4	4	3	17	1	1	1	2	36
l	UT Arlington	1-1	5-11	1-2	2-2	0-1	1	3	13	1	1	0	1	26
l	Northern Colo	.1-1	10-15	6-9	0-0	0-3	3	1	26	2	1	2	1	32
l	Utah State	1-1	1-4	0-3	0-0	0-5	5	4	2	0	2	0	0	18
l	Nevada	1-1	5-10	4-6	0-0	2-4	6	2	14	3	2	1	0	32
l	San Jose St.	1-1	6-11	3-7	3-4	2-5	7	1	18	2	0	2	0	36
l	Colorado St.	1-1	7-16	4-8	0-0	2-5	7	3	18	1	1	0	0	44
l	New Mexico	1-1	10-18	2-6	1-2	2-1	3	3	23	6	2	0	0	37
l	UNLV	1-1	5-7	4-6	0-0	0-0	0	4	14	1	0	0	0	19
l	Fresno St.	1-1	9-15	4-8	0-0	1-3	4	4	22	0	1	0	2	32
l	Wyoming	1-1	0-6	0-3	3-4	1-5	6	1	3	2	0	0	0	34
l	Boise St.	1-1	5-12	3-8	0-0	0-1	1	3	13	3	1	0	0	30
l	San Diego St.	1-1	5-6	4-4	1-2	1-3	4	1	15	2	1	0	1	29
ı	Fresno Št.	1-1	8-18	1-9	0-0	3-1	4	4	17	1	1	2	1	40
ı	San Jose St.	1-1	5-14	3-8	0-0	2-6	8	2	13	1	1	0	1	32
ı	UNLV	1-1	3-9	1-6	0-0	0-2	2	2	7	0	0	1	2	30
ı	New Mexico	1-1	8-17	3-8	0-0	1-5	6	2	19	1	1	0	0	31
ı	Boise St.	1-1	0-2	0-1	0-0	0-0	0	1	0	0	1	0	0	21
ı	Utah State	1-1	4-9	2-6	2-2	0-4	4	1	12	0	1	0	1	34
ı	Wyoming	1-1	2-7	2-6	0-0	1-2	3	3	6	1	2	1	0	33
ı	Colorado St.	1-1	4-9	4-8	2-2	1-1	2	4	14	0	0	0	0	24
ı	New Mexico	-	-	-	_	-			-			-		

Points 31 vs. William & Mary 11-17	31 vs. William & Mary 11-17-23
Rebs8 twice	10 vs. Boise State 1-31-23
Assists 3 vs. Lindenwood 11-16	6 vs. UNLV 2-24-23
FGM 12 vs. William & Marv 11-17	12 vs. William & Mary 11-17-23

 Steals....... 2 vs. EWU 12-9
 2, 4x

 Min 44 vs. Colorado State 1-16
 44 vs. Colorado State 1-16-24

						Be	easley C	areer St	atistics									
Year	GP-GS	Min-Avg	FG-A	Pct	3F-A	Pct	FT-A	Pct	Off-Def	Tot	Avg	PF-FO	Α	то	В	St	Pts	Avg
2022-23	9-0	22/2.4	3-3	1.000	0-0	.000	1-2	.500	3-4	7	0.8	0-0	1	1	0	0	7	0.8
2023-24	25-11	322/12.9	15-40	.375	2-13	.154	14-22	.636	14-24	38	1.5	30-1	25	32	6	10	46	1.8
TOTAL	34-11	344/10.1	18-43	.419	2-13	.154	15-24	.625	17-28	45	1.3	30-1	26	33	6	10	53	1.6

Season Highs

						R	ecker Ca	reer St	atistics									
Year	GP-GS	Min-Avg	FG-A	Pct	3F-A	Pct	FT-A	Pct	Off-Def	Tot	Avg	PF-FO	Α	то	В	St	Pts	Avg
2022-23	27-15	571/21.1	76-182	.418	32-95	.337	15-25	.600	20-73	93	3.4	53-1	26	16	23	11	199	7.4
2023-24	30-30	900/30.0	163-333	.489	72-179	.402	22-30	.733	28-104	132	4.4	75-0	42	30	23	13	420	14.0
TOTAL	57-45	1471/25.8	239-515	.464	104-274	4 .380	37-55	.673	48-177	225	3.9	128-1	68	46	46	24	619	10.9

Career Highs



15 Corbin Green

F, 6-5, 230, Fr. Midlothian, TX (USAFA Prep/Midlothian)

- 2.7 ppg, 2.8 rpg, 1.0 bpg in 11.6 mpg.
- vs. UTA: 6 pts, 2 reb, 2 blocks, 1 steal in 14 mins
- vs. Portland: 2 pts, 3 reb, assist, steal and block in 11 mins.
- vs. Omaha: 11 pts, 9 reb. Game-winning basket with 15 seconds left.
- vs. Delaware: 2 pts, 4, reb, 2 assists in 14 mins.
- vs. LIU: 6 pts, 4 BLK, 4 assists, 6 reb in 20 mins.
- vs. Portland St.: 2 rebounds in 10 mins.

21 Solo Jones

F, 6-8, 199, Fr. Long Beach, CA (USAFA Prep/Los Alamitos)

2022-23

- Made debut against South Dakota.

2023-24 Game-by-Game

Opponent G-S	FG	3FG	FT	O-D	Rb	F	Pts	Α	Т	В	S	Mn
Portland St. 1-0	0-0	0-0	0-0		2	1	0	0	0	0	0	10
LIU 1-0	3-7	0-3	0-1	2-4	6	3	6	4	3	4	0	20
Delaware 1-0	1-3	0-1	0-0		4	2	2	2	0	0	0	14
Lindenwood 1-0	0-1	0-0	2-2	0-5	5	3	2	2	0	2	2	15
William & Mary 1-0	0-0	0-0	1-2	0-0	0	3	1	0	1	0	0	10
Omaha 1-0	3-5	0-1	5-7	0-9	9	2	11	1	2	3	0	22
VMI 1-0	0-2	0-0	0-0	0-0	0	0	0	0	1	0	1	3
South Dakota 1-0	1-2	0-0	0-0		1	0	2	0	0	0	0	9
Portland 1-0	1-3	0-1	0-0	1-2	3	1	2	1	1	1	1	11
E. Washington 1-0		0-0	0-0		0	2	0	0	1	0	0	4
UT Arlington 1-0		0-1	2-2		2	1	6	0	0	2	1	14
Northern Colo.1-0	0-1	0-1	0-0		1	0	0	3	0	0	1	8
Utah State				DNP								
Nevada				DNP								
San Jose St.				DNP								
Colorado St.				DNP								
New Mexico				DNP								
UNLV				DNP								
Fresno St.				DNP								
Wyoming				DNP								
Boise St.				DNP								
San Diego St.				DNP								
Fresno St.				DNP								
San Jose St.				DNP								
UNLV				DNP								
New Mexico				DNP								
Boise St.				DNP								
Utah State				DNP								
Wyoming				DNP								
Colorado St.				DNP								
New Mexico												

2023-24 Game-by-Game

					Dallie.	ny-c	Jali	IG					
Opponent G-S	F	G	3FG	FT	O-D	Rb	F	Pts	Α	Т	В	S	Mn
Portland St.					DNP								
LIU					DNP								
Delaware					DNP								
Lindenwood					DNP								
William & Mary					DNP								
Omaha					DNP								
VMI					DNP								
South Dakota					DNP								
Portland					DNP								
E. Washington					DNP								
UT Arlington					DNP								
Northern Colo.					DNP								
Utah State					DNP								
Nevada					DNP								
San Jose St.					DNP								
Colorado St.					DNP								
New Mexico					DNP								
UNLV					DNP								
Fresno St.					DNP								
Wyoming					DNP								
Boise St.					DNP								
San Diego St.					DNP								
Fresno St.					DNP								
San Jose St.					DNP								
UNLV					DNP								
New Mexico					DNP								
Boise St.					DNP								
Utah State					DNP								
Wyoming					DNP								
Colorado St.					DNP								
New Mexico													

Season Highs Career Highs Points 11 vs. Omaha 11-19 17 vs. USC-Upstate 11-21-22 Rebs 9 vs. Omaha 11-19 12 vs. USC-Upstate 11-21-22 Assists 4 vs. LIU 11-10 6 vs. USC-Upstate 11-21-22 FGM 3 vs. LIU 11-10 6, 3x 3FGM 2 vs. Montana 11-27-22 FTM 5 vs. Omaha 11-19 5 vs. Omaha 11-19-23 Blk 4 vs. LIU 11-10 4 vs. Montana 11-27-22 Steals 2 vs. Lindenwood 11-16 4 vs. MVSU 11-23-22 Min 22 vs. Omaha 11-19 37 vs. MVSU 11-23-22

Season Highs	Career Highs
Points	
Rebs	
Assists	
FGM	
3FGM	
FTM	
Blk	
Steals	
Min	1 vs. South Dakota 12-6-22

							reen Ca	reer Sta	tistics									
Year	GP-GS	Min-Avg	FG-A	Pct	3F-A	Pct	FT-A	Pct	Off-Def	Tot	Avg	PF-FO	Α	то	В	St	Pts	Avg
2022-23	24-12	463/19.3	59-114	.518	7-24	.292	31-50	.620	15-51	66	2.8	56-1	35	35	34	16	156	6.5
2023-24	12-0	140/11.6	11-27	.407	0-8	.000	10-14	.714	4-29	33	2.8	18-0	13	9	12	6	32	2.7
TOTAL	36-12	603/16.8	70-141	.496	7-32	.219	41-64	.641	19-80	99	2.8	74-1	48	44	46	22	188	5.2

							ones Ca	areer Sta	tistics									
Year	GP-GS	Min-Avg	FG-A	Pct	3F-A	Pct	FT-A	Pct	Off-Def	Tot	Avg	PF-FO	Α	то	В	St	Pts	Avg
2022-23	1-0	1-1.0	0-0	.000	0-0	.000	0-0	.000	0-0	0	0.0	0-0	0	0	0	0	0	0.0



23 Kellan Boylan G/F, 6-7, 200, So.

Overland Park, KS (Bishop Miege)

- 7.3 pg, 5.1 rpg in 31.9 mpg.
- Entered season having played 8 minutes across 6 games as a freshman.
- 9 three's vs. WYO is AF record in a conference game and most ever in MW by a sophomore in a conference game.
- vs. UNM: 10 pts, 3 reb, 4 assists, 2 steals in 38 mins.
- vs. WYO: Career-high 32 pts, tied school-record with 9 three's made.
- vs. UNM: 9 pts, 4 reb, 2 assists, 2 steal, 1 block
- vs. CSU: 42 mins, 7, pts, 7, reb, 3 assists, 4 steals, 2 blocks.
- vs. USU: 12 pts, 3 reb, 4 assists.
- vs. Portland: 15 pts, 6 reb, career-high 5 steals in 34 mins.
- vs. Omaha: Career-high 13 pts, to go with 6 reb in 38 mins.
- His 15 boards vs. Portland State are the most in a game by a Falcon since 2019 (Ryan Swan with 16 vs. UNLV on Feb. 12, 2019.

n	m	nn		0	L		_
7,		77		Game-	.nvi	:om	
L	ш		-24	name.	MA-E	10111	ь

Opponent	G-S	FG	3FG	FT	O-D	Rb	F	Pts	Α	_T_	В	<u>S</u>	Mn
Portland St.	1-1	3-5	1-2	0-1	6-9	15	4	7	2	1	0	1	36
LIU	1-1	1-3	0-0	4-7	0-6	6	1	6	3	2	1	1	39
Delaware	1-1	3-5	0-1	0-1	1-4	5	3	6	1	6	1	0	40
Lindenwood	1-1	1-4	1-3	3-4	0-4	4	4	6	3	0	2	1	28
William & Mary	/ 1-1	2-3	0-1	4-5	2-8	10	2	8	2	1	3	3	42
Omaha	1-1	4-8	2-5	3-4	3-3	6	2	13	2	1	0	0	38
VMI	1-1	2-7	1-5	0-1	1-6	7	1	5	4	3	0	2	37
South Dakota	1-1	2-5	0-2	2-2	2-2	4	3	6	5	1	0	2	30
Portland	1-1	5-10	1-4	0-0	0-6	6	2	15	3	3	2	5	34
E. Washingtor	า 1-1	1-6	0-1	6-8	2-3	5	4	8	3	2	2	1	40
UT Arlington	1-1	1-3	1-2	2-2	2-4	6	4	5	3	6	1	1	23
Northern Cold	5.1-1	4-5	3-4	4-4	2-7	9	3	15	0	0	2	2	40
Utah State	1-1	3-7	0-1	5-8	1-2	3	5	12	4	3	0	0	34
Nevada	1-1	0-1	0-0	2-2	3-6	9	3	2	1	3	0	3	29
San Jose St.	1-1	2-2	0-0	1-1	0-2	2	4	5	1	1	1	0	25
Colorado St.	1-1	2-6	0-0	3-4	2-5	7	3	7	3	3	3	4	42
New Mexico	1-1	3-5	1-2	2-3	1-3	4	3	9	2	0	1	2	36
UNLV	1-1	0-1	0-0	2-2	0-4	4	4	2	2	2	0	0	21
Fresno St.	1-1	1-5	1-3	0-0	2-4	6	4	3	0	2	0	0	32
Wyoming	1-1	11-16	9-14	1-2	0-2	2	5	32	2	1	1	0	38
Boise St.	1-1	1-5	0-2	2-2	1-1	2	1	4	1	1	0	1	27
San Diego St.	1-0	1-3	0-1	0-0	0-0	0	2	2	0	0	0	0	7
Fresno St.					DNP								
San Jose St.	1-0	1-1	1-1	2-2	1-1	2	1	5	2	3	0	0	17
UNLV	1-1	1-3	0-1	0-0	3-2	5	1	2	3	0	0	0	33
New Mexico	1-1	5-7	0-0	0-0	0-3	3	3	10	4	3	0	2	38
Boise St.	1-1	1-2	1-1	1-2	0-5	5	3	4	2	2	1	1	36
Utah State	1-1	3-4	0-1	0-0	0-3	3	4	6	1	1	0	1	34
Wyoming	1-1	0-2	0-1	0-0	0-2	2	2	0	1	0	0	1	20
Colorado St.	1-1	3-6	1-2	0-1	4-3	7	3	7	2	1	1	0	30
New Mexico													

Season Highs	Career Highs
Points 32 vs. Wyoming 1-30	32 vs. Wyoming 1-30-24
Rebs 15 vs. Portland State 11-16	15 vs. Portland State 11-16-23
Assists 5 vs. South Dakota 11-26	5 vs. South Dakota 11-26-23
FGM 5 11 vs. Wyoming 1-30	11 vs. Wyoming 1-30-24
3FGM 9 vs. Wyoming 1-30	9 vs. Wyoming 1-30-24
FTM 6 vs. EWU 12-9	6 vs. EWU 12-9
Blk 3 vs. William & Mary 11-17	3 vs. William & Mary 11-17-23
Steals 5 vs. Portland 12-3	5 vs. Portland 12-3-23
Min 42 vs. William & Mary 11-17	42 vs. William & Mary 11-17-23

24 Jeffrey Mills G, 6-4, 200, Jr.

Flower Mound, TX (USAFA Prep/Flower Mound)

- Co-team captain.
- 2nd-year starter averaging 9.4 ppg and 2. rpg.
- 5th in MW in Assist/Turnover ratio 2.55.
- Has led team in assists a team-best 11 times.
- Hit go-ahead three to lift Air Force to 58-57 win at South Dakota.
- vs. WYO: Returned to linep and led team w/17pts and 5 three's off bench.
- vs. FS: Career-high 20 pts, adding 4 three's, 3 assists, 2 steals in 40 mins.
- vs. Boise: tied career-high w/17 pts. Career-high 5 three's made.
- vs. FS: 15 pts, season-high 6 assists, 3 three's.
- vs. UNM: 8 pts, career-high 9 reb, to go with 4 assists and 3 steals.
- vs. SD: 9 pts, 6 reb, 3 assists, career-high 5 steals. Hit key three late in game.
- vs. VMI: 14 pts, 3 reb, 4 assists, 2 steals.
- vs. Lindenwood: Career-high 17 pts, 6-7 from field.

2023-24 Game-by-Game

Opponent	G-S	FG	3FG	FT	O-D	Rb	F	Pts	Α	Т	В	S	Mn
Portland St.	1-1	1-8	0-5	1-4	1-2	3	3	3	2	1	0	1	36
LIU	1-1	1-5	1-3	1-2	0-2	2	3	4	5	2	0	0	27
Delaware	1-1	2-5	2-3	0-0	1-2	3	3	6	4	0	0	2	36
Lindenwood	1-1	6-7	1-2	4-6	1-5	6	1	17	0	1	0	4	36
William & Mary	1-1	2-7	1-2	3-4	0-1	1	2	8	0	1	0	1	37
Omaha	1-1	2-9	1-6	3-3	0-6	6	2	8	1	1	1	1	38
VMI	1-1	6-10	2-4	0-2	0-3	3	2	14	4	1	0	2	38
South Dakota	1-1	4-10	1-2	0-2	2-4	6	1	9	3	1	0	5	37
Portland	1-1	5-7	0-2	0-0	0-1	1	1	10	4	0	0	0	37
E. Washington	1-1	3-4	2-3	0-0	2-2	4	4	8	2	1	0	3	31
	1-1	4-6	0-0	2-2	0-2	2	3	10	4	3	0	4	39
Northern Colo	.1-1	3-7	1-3	0-0	0-3	3	2	7	2	0	0	2	38
Utah State	1-1	4-7	0-2	4-6	2-0	2	3	12	4	3	0	0	37
Nevada	1-1	2-6	1-2	0-0	0-1	1	5	5	4	1	0	0	35
San Jose St.	1-1	1-8	0-3	0-0	0-0	0	1	2	5	1	0	1	33
Colorado St.	1-1	2-7	0-1	0-0	4-0	4	5	4	3	2	1	0	35
New Mexico	1-1	4-6	0-0	0-1	2-7	9	4	8	4	3	0	3	35
UNLV	1-1	5-8	0-2	1-1	1-2	3	2	11	4	0	0	0	37
Fresno St.	1-1	6-10	3-6	0-0	0-2	2	2	15	6	0	0	2	36
Wyoming	1-1	4-7	1-3	0-0	0-3	3	2	9	4	1	0	0	39
Boise St.	1-1	6-9	5-7	0-0	0-0	0	2	17	3	1	0	0	34
San Diego St.	1-1	5-9	3-7	2-2	0-0	0	2	15	3	2	0	1	36
Fresno St.	1-1	8-13	4-9	0-1	2-1	3	1	20	3	2	0	2	40
San Jose St.	1-1	3-6	2-5	1-2	0-0	0	4	9	3	2	0	1	34
UNLV					DNP								
New Mexico	1-1	0-1	0-1	0-0	0-0	0	2	0	0	0	1	0	4
Boise St.					DNP								
Utah State					DNP								
Wyoming	1-0	6-8	5-7	0-0	1-0	1	3	17	3	1	0	1	24
Colorado St.	1-0	2-5	2-4	0-0	1-2	3	3	6	1	1	0	0	27
New Mexico													

Season Highs	Career Highs
Points 20 vs. Fresno State 2-10	20 vs. Fresno State 2-10-24
Rebs 9 vs. New Mexico 1-20	9 vs. New Mexico 1-20-24
Assists 6 vs. Fresno State 1-27	9 vs. UAPB 11-30-22
FGM 8 vs. Fresno State 2-10	8 vs. Fresno State 2-10-24
3FGM 5 twice	5 twice
FTM 4 twice	6 vs. Portland 11-17-22
Blk	1, 6x
Steals 5 vs. South Dakota 11-26	5 vs. South Dakota 11-26
Min 40 vs. Fresno State 2-10	40 vs. Fresno State 2-10-24
1	

	Boylan Career Statistics																	
Year	GP-GS	Min-Avg	FG-A	Pct	3F-A	Pct	FT-A	Pct	Off-Def	Tot	Avg	PF-FO	Α	TO	В	St	Pts	Avg
2022-23	6-0	8/1.3	0-1	.000	0-0	.000	0-0	.000	0-0	0	0.0	2-0	0	0	0	0	0	0.0
2023-24	29-27	926/31.9	67-140	.479	25-61	.410	52-71	.732	39-110	149	5.1	84-2	60	50	21	35	211	7.3
TOTAL	35-27	934/26.7	67-141	.475	25-61	.410	52-71	.732	39-110	149	4.3	86-2	60	50	21	35	211	6.0

							Mills Car	eer Sta	tistics									
Year	GP-GS	Min-Avg	FG-A	Pct	3F-A	Pct	FT-A	Pct	Off-Def	Tot	Avg	PF-FO	Α	TO	В	St	Pts	Avg
2021-22	27-1	460/17.1	32-82	.390	6-34	.176	8-19	.421	10-20	30	1.1	35-0	41	29	0	16	78	2.9
2022-23	28-26	646/23.1	50-115	.435	13-43	.302	19-29	.655	19-39	58	2.1	68-1	73	30	3	12	132	4.7
2023-24	27-25	917/33.9	97-195	.497	38-94	.404	22-38	.579	20-51	71	2.6	68-2	81	32	4	36	254	9.4
TOTAL	82-52	2023/24.7	179-392	.457	57-171	.333	49-86	.570	49-110	159	1.9	171-3	195	91	7	64	464	5.7
<u>2023-24</u>	27-25	917/33.9	97-195	.497	38-94	.404	22-38	.579	20-51	71	2.6	68-2	81	32	4	36	254	



25 Warren Gorman

G, 6-7, 205, Fr. Washington, DC (Bishop Ireton)

Before Air Force

Team MVP ... also earned team Grindhouse and Minds in Motion Award ... high school coach was Drayne Bryant ... also played club ball for Team Truth and Team Loaded ... also competed in track as a high jumper ... graduated with High Honors, National Honors Society member, Superintendent's Scholar Award, Principal's Academic Excellence Award, AP scholar with honors.

2023-24 Game-by-Game

Opponent G-S FG	3FG F	T O-D Rb	F	Pts	Α	Т	В	S	Mn
Portland St.		DNP							
LIU		DNP							
Delaware		DNP							
Lindenwood		DNP							
William & Mary		DNP							
Omaha		DNP							
VMI		DNP							
South Dakota		DNP							
Portland		DNP							
E. Washington		DNP							
UT Arlington		DNP							
Northern Colo.		DNP							
Utah State		DNP							
Nevada		DNP							
San Jose St.		DNP							
Colorado St.		DNP							
New Mexico		DNP							
UNLV		DNP							
Fresno St.		DNP							
Wyoming		DNP							
Boise St.		DNP							
San Diego St.		DNP							
Fresno St.		DNP							
San Jose St.		DNP							
UNLV		DNP							
New Mexico		DNP							
Boise St.		DNP							
Utah State		DNP							
Wyoming		DNP							
Colorado St.									

Season Highs	Career Highs
Points	_
Rebs	
Assists	
FGM	
3FGM	
FTM	
Blk	
Steals	
Min	

31 Rytis Petraitis F, 6-7, 210, So.

Arlington, TX (USAFA Prep/The Oak Ridge School)

- Leads team in several categories (15.2 ppg, 6.2 rpg, 3.8 apg).
- MW Top 10 in assists (8th), steals (2nd, 1.65) & blocks (9th, 0.91).
- Missed first 7 games recovering from offseason shoulder surgery.
- vs. CSU: Career-high 27 pts, adding 8 reb, 4 assists, 3 steals in 37 mins.
- vs. Boise: 19 pts, 9 reb, 3 assists in 39 mins.
- vs. UNM: Game-winning basket w/7 seconds left. 13 pts, 1 steal, 1 block vs. SJ: Career-high 26 pts. 13-18 FTH. Most FTH att in a MW game in AF history. vs. FS: Double-double with 14 pts, 11 reb, 5 assists, 5 steals in 40 mins.
- vs. UNLV: 2nd ever triple double in program history with 18 pts, 13 reb, 11
- assists. Added 2 steals and career-high 3 blocks in 38 mins.
- vs. UNM: 18 pts, 9 free throw attempts, 2 steals in 37 mins.
- vs. CSU: Tied career-high with 22 pts, adding 7 reb, 5 assists, 9 fouls drawn.
- vs. Portland: Game-high 20 pts in 21 mins; 5 reb, 3 steals
- vs. South Dakota: season debut with game-high 18 pts, adding 6 reb, 3 steals.
- Both of his parents played college basketball at Oregon State.

2023-24 Game-by-Game

Opponent G-S	FG	3FG	FT	O-D	Rb	F	Pts	Α	Т	В	S	Mn
Portland St.				DNP								
LIU				DNP								
Delaware				DNP								
Lindenwood				DNP								
William & Mary				DNP								
Omaha				DNP								
VMI				DNP								
South Dakota 1-0	6-12		4-8	1-5	6	2	18	2	1	0	3	22
Portland 1-0	8-12		3-5	3-2	5	3	20	2	2	1	3	21
E. Washington 1-0	3-12		7-9	4-4	8	3	13	4	6	0	2	36
UT Arlington 1-1	7-11	0-1	7-12	1-6	7	3	21	3	2	0	2	32
Northern Colo.1-1	7-10	3-3	1-2	2-1	3	5	18	8	5	1	0	28
Utah State 1-0	7-12		1-4	2-2	4	1	15	2	3	1	2	25
Nevada 1-1	5-13	1-2	2-2	0-0	0	2	13	1	3	1	1	34
San Jose St. 1-1	5-8	1-1	4-9	0-7	7	2	15	4	3	1	1	33
Colorado St. 1-1	6-11	1-2	9-10		7	5	22	5	2	1	1	35
New Mexico 1-1	6-13	2-5	4-9	2-2	4	2	18	2	4	1	2	37
UNLV 1-1	7-11	2-3	2-2	1-12		2	18	11	2	3	2	38
Fresno St. 1-1	4-12	1-4	5-8	0-5	5	3	14	5	1	3	1	40
Wyoming 1-1	5-8	0-2	1-2	0-4	4	2	11	5	2	0	2	31
Boise St. 1-1	0-8	0-3	3-4	4-1	5	2	3	1	2	0	0	29
San Diego St. 1-1	0-6	0-0	4-8	5-3	8	5 1	4	3 5	3	0	2 5	30
Fresno St. 1-1 San Jose St. 1-1	5-11	1-3 1-1	3-7 13-18	2-9	11 8	3	14	3	0	0	3	40
San Jose St. 1-1 UNLV 1-1	6-9 3-11		0-0	0-3	3	3	26 6	2	3	4	0	35 27
New Mexico 1-1	6-11	0-6 2-3	1-1	0-3 1-2	3	4	13	2	0	1	1	21
Boise St. 1-1	5-12	2-5	7-8	1-8	9	2	19	3	2	1	0	39
Utah State 1-1	7-19	0-4	0-0	2-3	5	2	14	5	4	0	1	40
Wyoming 1-1	0-2	0-4	6-8	3-6	9	4	6	5	2	1	1	39
Colorado St. 1-1	10-15		7-9	2-6	8	3	27	4	1	0	3	37
New Mexico	10 12		, ,	20	U	,	۷,	-т		J	,	51

Season Highs

Points...... 27 vs. Colorado State 3-9 **Rebs** 13 vs. UNLV 1-23

Assists..... 11 vs. UNLV 1-23 FGM...... 10 vs. Colorado State 3-9 **3FGM**....... 3 vs. Northern Colorado 12-21 3 vs. Northern Colorado 12-21-23

FTM 13 vs. San Jose State 2-13 .. 4 vs. UNLV 2-21 Blk.... Steals...... 5 vs. Fresno State 2-10

Min 40, 3x

Career Highs

27 vs. Colorado State 3-9-24 13 twice 11 vs. UNLV 1-23-24

10 vs. Colorado State 3-9-24 13 vs. San Jose State 2-13-24 4 vs. UNLV 2-21

> 5 vs. Fresno State 2-10-24 45 vs. Colorado St. 1-10

Gorman Career Statistics

Min-Avg FG-A Pct 3F-A Pct FT-A Pct Off-Def Tot Avg PF-FO A TO B St Pts Avg <u>Year</u> 2023-24

						Pe	etraitis Ca	reer S	tatistics									
Year	GP-GS	Min-Avg	FG-A	Pct	3F-A	Pct	FT-A	Pct	Off-Def	Tot	Avg	PF-FO	Α	то	В	St	Pts	Avg
2022-23	32-16	850/26.6	101-209	.483	17-52	.327	113-161	.702	53-145	198	6.2	85-1	87	51	23	30	332	10.4
2023-24	23-19	751/32.6	118-249	.474	20-60	.333	94-145	.648	43-99	142	6.2	64-3	87	56	21	38	350	15.2
TOTAL	55-35	1601/29.1	219-458	.478	37-112	.330	207-306	.676	96-244	340	6.2	149-4	174	107	44	68	682	12.4



32 Kolby Gilles F, 6-5, 240, Fr. Chicago, IL (USAFA Prep/St. Ignatius College Prep)

- 16 games played.
- vs. SDSU: Career-high 6 pts, 3 reb
- vs. Boise: 3 pts.
- vs. UNLV: 1 reb, 1 assist, 1 steal in 2 mins.
- vs. Omaha: two assists in 4 mins.
- vs. LIU: One basket in 4 mins.
- vs. Portland St.: Lone freshman to play, collecting 2 pts and 2 reb in 7 mins.

Before Air Force

Attended the USAFA Prep School in 2022-23 and played on the basketball team ... lettered four years in basketball at St. Ignatius ... led St. Ignatius to a third-place finish in state championships, also earning IHSA conference, 3A regional, 3A sectional and 3A super sectional championships ... All-Chicago Catholic League ... team captain

7117	Z_7/I	Game-	NV-II	1 0111	•
	4-6-6	UA 1116-	M A - F		G

						-, -							
Opponent	G-S	FG	3FG	FT	O-D	Rb	F	Pts	Α	Т	В	S	Mn
Portland St.	1-0	1-1	0-0	1-2	0-2	2	4	3	0	0	0	0	7
LIU	1-0	1-1	0-0	0-0	0-0	0	1	2	0	0	0	0	4
Delaware					DNP								
Lindenwood	1-0	1-4	0-1	0-2	1-1	2	2	2	0	1	0	0	19
William & Mary	/ 1-0	0-0	0-0	2-2	0-0	0	0	2	1	1	0	0	8
Omaha	1-0	0-0	0-0	0-0	0-0	0	1	0	2	1	0	1	4
VMI	1-0	0-0	0-0	0-2	0-0	0	0	0	1	0	0	0	3
South Dakota	1-0	0-1	0-0	0-0	0-0	0	2	0	0	1	0	0	2
Portland	1-0	0-0	0-0	0-0	0-0	0	0	0	0	0	0	0	2
E. Washington	ı				DNP								
UT Arlington					DNP								
Northern Cold).				DNP								
Utah State	1-0	0-1	0-0	0-0	0-0	0	4	0	0	1	0	0	7
Nevada					DNP								
San Jose St.					DNP								
Colorado St.					DNP								
New Mexico	1-0	0-0	0-0	0-0	0-0	0	0	0	0	1	0	0	3
UNLV	1-0	0-0	0-0	0-0	0-1	1	0	0	1	0	0	1	2
Fresno St.					DNP								
Wyoming					DNP								
Boise St.	1-0	1-2	0-1	1-1	0-0	0	0	3	0	1	0	2	8
San Diego St.	1-0	2-3	1-1	1-2	1-2	3	1	6	0	1	0	0	8
Fresno St.	1-0	0-0	0-0	0-0	0-1	1	0	0	0	0	0	0	2
San Jose St.					DNP								
UNLV	1-0	0-2	0-1	0-1	1-1	2	1	0	0	1	0	1	6
New Mexico					DNP								
Boise St.	1-0	0-0	0-0	0-0	0-0	0	0	0	0	0	0	0	1
Utah State					DNP								
Wyoming					DNP								
Colorado St.					DNP								
New Mexico													
I ACAN INICVICO													

Season Highs	Career Highs
Points 3 vs. Portland St. 11-6	_

Rebs 2 vs. Portland St. 11-6 **Assists** 2 vs. Omaha 11-19 **FGM** 1, 3x

3FGM......

FTM 2 vs. William & Mary 11-17 **Blk**......

Steals...... 2 vs. Boise State 2-3

Min 19 vs. Lindenwood 11-16

33 Brady Ruggles

G, 6-6, 195, Fr. Wheaton, IL (USAFA Prep/Danville HS)

- Has played in nine games in reserve.
- vs. UNLV: 2 pts on 2-3 shooting from line. First career points in 2 mins.
- vs. UNM: One steal in 2 mins.
- vs. LIU: Collegiate debut with one minute.

Before Air Force

Attended the USAFA Prep School and was on the basketball team in 2022-23 ... earned two varsity letters at Danville ... all-state ... team captain ... helped lead Danville to sectional and conference championships ... set school record for most points in a season ... high school coach was Brian Barber ... also played for Mercury Elite, coached by Jon Rush ... academic all-state and high honor roll.

2023-24 Game-by-Game

			LUL	U LT	buille by t	Juli	IU					
Opponent	G-S	FG	3FG	FT	O-D Rb	F	Pts	Α	Т	В	S	Mn
Portland St.					DNP							
LIU	1-0	0-0	0-0	0-0	0-0 0	0	0	0	0	0	0	1
Delaware					DNP							
Lindenwood	1-0	0-0	0-0	0-0	0-0 0	0	0	0	0	0	0	1
William & Mar	У				DNP							
Omaha					DNP							
VMI					DNP							
South Dakota					DNP							
Portland	1-0	0-0	0-0	0-0	0-0 0	0	0	0	0	0	0	1
E. Washington	1				DNP							
UT Arlington					DNP							
Northern Cold					DNP	_		_	_	_	_	_
Utah State	1-0	0-0	0-0	0-0	0-1 1	0	0	0	1	0	0	2
Nevada					DNP							
San Jose St. Colorado St.					DNP DNP							
New Mexico	1-0	0-0	0-0	0-0	0-0 0	0	0	0	0	0	1	2
UNLV	1-0	0-0	0-0	2-3	0-0 0	0	2	0	0	0	1	2
Fresno St.	1-0	0-0	0-0	2-3	DNP	U	2	U	U	U	U	2
Wyoming					DNP							
Boise St.	1-0	0-0	0-0	0-0	0-0 0	0	0	0	0	0	0	2
San Diego St.		0-0	0-0	0-0	0-0 0	0	0	0	0	0	0	1
Fresno St.	1 0	0 0	0 0	0 0	DNP	0	O	U	O	U	U	'
San Jose St.					DNP							
UNLV	1-0	0-0	0-0	0-0	0-0 0	0	0	0	0	0	0	1
New Mexico					DNP	-	-	-	-	-	-	-
Boise St.					DNP							
Utah State					DNP							
Wyoming					DNP							
Cólorado St.					DNP							
New Mexico												

Season Highs

Points...... 2 vs. UNLV 1-23

Rebs 1 vs. Utah State 1-2

Assists..... FGM.....

3FGM.....

FTM 2 vs. UNLV 1-23

Steals...... 1 vs. New Mexico 1-20

Min 2 twice

Gilles Career Statistics GP-GS Min-Avg 3F-A Pct FT-A Off-Def PF-FO <u>Year</u> FG-A Pct Pct Tot Avg <u>A</u> TO В St Pts Avg 2023-24 16-0 85/5.3 5-12 6-15 .400 1-4 .250 .417 3-8 0.7 16-0 9 0 18 1.1 11

						Ru	ıggles C	areer S	Statistics									
<u>Year</u>	GP-GS	Min-Avg	FG-A	Pct	3F-A	Pct	FT-A	Pct	Off-Def	Tot	Avg	PF-FO	Α	TO	В	St	Pts	Avg
2023-24	9-0	13/1.4	0-0	.000	0-0	.000	2-3	.667	0-1	1	0.1	0-0	0	1	0	1	2	0.2

Career Highs



40 Nate Robinson G, 5-9, 145, Fr. Orlando, FL (Bishop Moore Catholic HS)

Before Air Force

Sharp-shooter Award, Coaches Award and tournament MVP at Bishop Moore ... high school coach was Alain Laroche ... played club ball for Tnt Elite ... graduated with a 4.0 unweighted grade-point average, Mu Alpha Theta, National Honor Society, Athletic Honor Society, Las Avispas and Rho Kappa.

2023-24 Game-by-Game

ZUZJ-Z4 Vallig-by-Vi	allic			
	F Pts	A T	B S	Mn
DNP				
	## O-D Rivers STG ST	3FG FT O-D Rb F Pts DNP DNP DNP DNP DNP DNP DNP	3FG FT O-D Rb F Pts A T DNP DNP	3FG FT O-D Rb F Pts A T B S DNP DNP

Season Highs	Career Highs
Points	•
Rebs	
Assists	
FGM	
3FGM	
FTM	
Blk	
Steals	
Min	



51 Wesley Celichowski

Georgetown, IN (USAFA Prep/Floyd Central HS)

- Has played in 9 of last 10 games.
- vs. CSU: First-career blocked shot and 2 pts in 12 mins.
- vs. WYO: One assist in 7 mins.
- vs. Boise: Career-high 6 pts, 3-4 from field, 2 blocks in 19 mins.
- vs. UNM: 5 pts, first-career three, 1 reb in 9 mins.
- vs. SJSU: 2 pts, 4 reb in 6 mins.
- vs. Boise: Collegiate debut with three mins played.

Before Air Force

Attended USAFA Prep School in 2022-23 and played on basketball team ... averaged 13.5 ppg and 8.5 rpg as a senior at Floyd Central ... 2022 HBCA All-Star, Hoosier Basketball Magazine Top 60 Workout, All-Hoosier Hills Conference ... helped lead Floyd Central to Hoosier Hills Basketball Conference titles in 2021 and 2022 ... part of 2020 and 2022 Sectional Championship teams.

2023-24 Game-by-Game

Opponent	G-S	FG	3FG	FT	O-D Rb	F	Pts	Α	Т	В	S	Mn
Portland St.					DNP							
LIU					DNP							
Delaware					DNP							
Lindenwood					DNP							
William & Mar	у				DNP							
Omaha					DNP							
VMI					DNP							
South Dakota					DNP							
Portland					DNP							
E. Washington	1				DNP							
UT Arlington					DNP							
Northern Cold).				DNP							
Utah State					DNP							
Nevada					DNP							
San Jose St.					DNP							
Colorado St.					DNP							
New Mexico					DNP							
UNLV					DNP							
Fresno St.					DNP							
Wyoming					DNP							
Boise St.	1-0	0-0	0-0	0-0	0-0 0	0	0	0	0	0	0	3
San Diego St.	1-0	0-0	0-0	0-2	0-1 1	0	0	0	0	0	0	1
Fresno St.					DNP							
San Jose St.	1-0	1-3	0-1	0-0	2-2 4	0	2	1	0	0	0	6
UNLV	1-0	1-2	0-1	0-0	1-0 1	2	2	0	0	0	0	9
New Mexico	1-0	2-2	1-1	0-0	0-1 1	2	5	0	0	0	0	9
Boise St.	1-0	3-4	0-1	0-1	0-1 1	2	6	0	1	2	0	19
Utah State	1-0	1-2	0-0	0-0	0-0 0	3	2	1	0	0	0	6
Wyoming	1-0	0-1	0-1	0-0	0-0 0	1	0	1	0	0	0	7
Colorado St.	1-0	1-1	0-0	0-0	0-0 0	0	2	0	0	0	1	12
New Mexico												

Career Highs

Season Highs

Robinson Career Statistics

Year GP-GS Min-Avg FG-A Pct 3F-A Pct FT-A Pct Off-Def Tot Avg PF-FO A TO B St Pts Avg 2023-24

						Celi	chowsk	i Caree	er Statistic	S								
<u>Year</u>	GP-GS	Min-Avg	FG-A	Pct	3F-A	Pct	FT-A	Pct	Off-Def	Tot	Avg	PF-FO	Α	TO	В	St	Pts	Avg
2023-24	9-0	73/8.1	9-15	.600	1-5	.200	0-3	.000	3-5	8	0.9	10-0	3	1	3	0	19	2.1



2023-24 Air Force Men's Basketball Combined Team Statistics All games

Page 1/1 **as of Mar 11, 2024**

Game Records				
Record	Overall	Home	Away	Neutral
ALL GAMES	9-21	4-12	5-8	0-1
CONFERENCE	2-16	0-9	2-7	0-0
NON-CONFERENCE	7-5	4-3	3-1	0-1

	Score by Periods				
	Team	1st	2nd	ОТ	тот
	Air Force	950	1022	23	1995
١	Opponents	1016	1122	23	2161

Team Box Score

	III DOX SCOLE																					
N.	Diaman				Tota	I	3-Poir	nt	F-Thre	ow		Rebo	ounds	3								
NO.	Player	GP-GS	MIN	AVG	FG-FGA	FG%	3FG-3FGA	3FG%	FT-FTA	FT%	OFF	DEF	TOT	AVG	PF	DQ	Α	то	BLK	STL	PTS	AVG
31	PETRAITIS, Rytis	23-19	750:51	32.6	118-249	.474	20-60	.333	94-145	.648	43	99	142	6.2	64	3	87	56	21	38	350	15.2
14	BECKER, Beau	30-30	899:59	30.0	163-333	.489	72-179	.402	22-30	.733	28	104	132	4.4	75	0	42	30	23	13	420	14.0
5	TAYLOR, Ethan	30-30	1120:35	37.4	140-364	.385	83-228	.364	51-63	.810	15	107	122	4.1	65	1	83	57	11	35	414	13.8
24	MILLS, Jeffrey	27-25	916:33	33.9	97-195	.497	38-94	.404	22-38	.579	20	51	71	2.6	68	2	81	32	4	36	254	9.4
23	BOYLAN, Kellan	29-27	926:04	31.9	67-140	.479	25-61	.410	52-71	.732	39	110	149	5.1	84	2	60	50	21	35	211	7.3
11	BROWN, Byron	30-8	597:20	19.9	54-106	.509	11-33	.333	32-48	.667	22	35	57	1.9	71	3	32	32	12	11	151	5.0
3	KEARNEY, Luke	20-0	203:35	10.2	27-70	.386	13-44	.295	11-13	.846	4	14	18	0.9	25	1	6	11	3	6	78	3.9
15	GREEN, Corbin	12-0	139:48	11.6	11-27	.407	0-8	.000	10-14	.714	4	29	33	2.8	18	0	13	9	12	6	32	2.7
51	CELICHOWSKI, Wesley	9-0	72:35	8.1	9-15	.600	1-5	.200	0-3	.000	3	5	8	0.9	10	0	3	1	3	0	19	2.1
13	BEASLEY, Chase	25-11	322:14	12.9	15-40	.375	2-13	.154	14-22	.636	14	24	38	1.5	30	1	25	32	6	10	46	1.8
32	GILLES, Kolby	16-0	85:07	5.3	6-15	.400	1-4	.250	5-12	.417	3	8	11	0.7	16	0	5	9	0	5	18	1.1
33	RUGGLES, Brady	9-0	12:59	1.4	0-0	.000	0-0	.000	2-3	.667	0	1	1	0.1	0	0	0	1	0	1	2	0.2
10	WALKER, Caleb	1-0	01:18	1.3	0-0	.000	0-0	.000	0-0	.000	0	0	0	0.0	0	0	0	0	0	0	0	0.0
4	BOEKER, Wyatt	1-0	01:02	1.0	0-0	.000	0-0	.000	0-0	.000	0	0	0	0.0	0	0	1	0	0	0	0	0.0
Tea	am										26	39	65					38				
Tot	tal	30	6050		707-1554	.455	266-729	.365	315-462	.682	221	626	847	28.2	526	13	438	358	116	196	1995	66.5
Op	ponents	30	6050		742-1563	.475	213-577	.369	464-624	.744	281	690	971	32.4	479	7	365	339	92	169	2161	72.0

Team Statistics

	USAFA	OP
Scoring	1995	2161
Points per game	66.5	72.0
Scoring margin	-5.5	-
Field goals-att	707-1554	742-1563
Field goal pct	.455	.475
3 point fg-att	266-729	213-577
3-point FG pct	.365	.369
3-pt FG made per game	8.9	7.1
Free throws-att	315-462	464-624
Free throw pct	.682	.74
F-Throws made per game	10.5	15.5
Rebounds	847	97
Rebounds per game	28.2	32.
Rebounding margin	-4.1	
Assists	438	36
Assists per game	14.6	12.2
Turnovers	358	339
Turnovers per game	11.9	11.3
Turnover margin	-0.6	
Assist/turnover ratio	1.2	1.3
Steals	196	169
Steals per game	6.5	5.6
Blocks	116	92
Blocks per game	3.9	3.3
Winning streak	0	
Home win streak	0	
Attendance	28843	71943
Home games-Avg/Game	16-1803	13-553
Neutral site-Avg/Game	-	1-3752

Team Results

Date	Opponent	Opponent			
11/06/2023	Portland St.	L	55-62	1417	
11/10/2023	at LIU	W	82-67	812	
11/12/2023	at Delaware	L	57-65	2028	
11/16/2023	Lindenwood	W	76-58	1209	
11/17/2023	William & Mary	Wot	80-71	1411	
11/19/2023	Omaha	W	58-56	1466	
11/22/2023	VMI	W	64-54	1048	
11/26/2023	at South Dakota	W	58-57	1633	
12/03/2023	at Portland	w	80-58	1043	
12/09/2023	Eastern Wash.	L	68-73	2377	
12/16/2023	vs UT Arlington	L	73-76	3752	
12/21/2023	Northern Colo.	L	79-83	1827	
01/02/2024	Utah St.	L	60-88	945	
01/09/2024	at Nevada	L	54-67	7645	
01/13/2024	San Jose St.	L	67-70	1804	
01/16/2024	at Colorado St.	Lot	69-78	6345	
01/20/2024	New Mexico	L	66-85	2785	
01/23/2024	at UNLV	W	90-58	6392	
01/27/2024	at Fresno St.	L	70-84	4433	
01/30/2024	Wyoming	L	72-83	1888	
02/03/2024	at Boise St.	L	56-94	12004	
02/06/2024	San Diego St.	L	64-77	1556	
02/10/2024	Fresno St.	L	66-68	2287	
02/13/2024	at San Jose St.	L	66-73	1722	
02/21/2024	UNLV	L	43-72	1089	
02/24/2024	at New Mexico	W	78-77	15011	
02/27/2024	Boise St.	L	48-79	1066	
03/01/2024	at Utah St.	L	60-72	9194	
03/05/2024	at Wyoming	L	63-74	3681	
03/09/2024	Colorado St.	L	73-82	4668	



2023-24 Air Force Men's Basketball Combined Team Statistics In Conference games

Page 1/1 as of Mar 10, 2024

Game Records

came necoras				
Record	Overall	Home	Away	Neutral
ALL GAMES	2-16	0-9	2-7	0-0
CONFERENCE	2-16	0-9	2-7	0-0
NON-CONFERENCE	0-0	0-0	0-0	0-0

Score	bν	Periods
JUILE	IJΥ	renous

Team	1st	2nd	ОТ	тот
Air Force	545	615	5	1165
Opponents	642	725	14	1381

Team Box Score

ı ea	m Box Score																					
NI.	Player				Tota	ıl	3-Poir	nt	F-Thre	ow		Rebo	ounds	;								
NO.	riayei	GP-GS	MIN	AVG	FG-FGA	FG%	3FG-3FGA	3FG%	FT-FTA	FT%	OFF	DEF	TOT	AVG	PF	DQ	Α	TO	BLK	STL	PTS	AVG
31	PETRAITIS, Rytis	18-17	611:19	34.0	87-192	.453	14-46	.304	72-109	.661	32	81	113	6.3	48	2	68	40	19	28	260	14.4
14	BECKER, Beau	18-18	555:57	30.9	87-190	.458	44-113	.389	12-16	.750	19	53	72	4.0	45	0	25	17	7	8	230	12.8
5	TAYLOR, Ethan	18-18	651:26	36.2	68-188	.362	41-119	.345	25-29	.862	10	56	66	3.7	44	1	44	34	3	16	202	11.2
24	MILLS, Jeffrey	15-13	486:49	32.5	58-110	.527	26-59	.441	8-13	.615	13	18	31	2.1	41	2	50	20	2	11	150	10.0
23	BOYLAN, Kellan	17-15	499:03	29.4	38-76	.500	14-30	.467	21-29	.724	18	48	66	3.9	51	2	29	23	7	16	111	6.5
11	BROWN, Byron	18-8	388:22	21.6	41-72	.569	9-21	.429	16-26	.615	18	20	38	2.1	46	2	19	19	9	7	107	5.9
3	KEARNEY, Luke	17-0	199:57	11.8	26-67	.388	13-42	.310	8-9	.889	4	14	18	1.1	25	1	6	11	3	6	73	4.3
51	CELICHOWSKI, Wesley	9-0	72:35	8.1	9-15	.600	1-5	.200	0-3	.000	3	5	8	0.9	10	0	3	1	3	0	19	2.1
32	GILLES, Kolby	8-0	36:23	4.5	3-8	.375	1-3	.333	2-4	.500	2	5	7	0.9	6	0	1	5	0	4	9	1.1
33	RUGGLES, Brady	6-0	09:34	1.6	0-0	.000	0-0	.000	2-3	.667	0	1	1	0.2	0	0	0	1	0	1	2	0.3
13	BEASLEY, Chase	14-1	111:15	7.9	1-10	.100	0-5	.000	0-2	.000	4	6	10	0.7	10	0	5	10	3	4	2	0.1
10	WALKER, Caleb	1-0	01:18	1.3	0-0	.000	0-0	.000	0-0	.000	0	0	0	0.0	0	0	0	0	0	0	0	0.0
4	BOEKER, Wyatt	1-0	01:02	1.0	0-0	.000	0-0	.000	0-0	.000	0	0	0	0.0	0	0	1	0	0	0	0	0.0
Tea	im										14	23	37					26				
Tot	:al	18	3625		418-928	.450	163-443	.368	166-243	.683	137	330	467	25.9	326	10	251	207	56	101	1165	64.7
Op	ponents	18	3625		469-910	.515	130-333	.390	313-414	.756	166	407	573	31.8	265	3	228	175	59	101	1381	76.7

Team Statistics

	USAFA	OPI
Scoring	1165	1381
Points per game	64.7	76.7
Scoring margin	-12.0	-
Field goals-att	418-928	469-910
Field goal pct	.450	.515
3 point fg-att	163-443	130-333
3-point FG pct	.368	.390
3-pt FG made per game	9.1	7.2
Free throws-att	166-243	313-414
Free throw pct	.683	.756
F-Throws made per game	9.2	17.4
Rebounds	467	573
Rebounds per game	25.9	31.8
Rebounding margin	-5.9	-
Assists	251	228
Assists per game	13.9	12.7
Turnovers	207	175
Turnovers per game	11.5	9.7
Turnover margin	-1.8	-
Assist/turnover ratio	1.2	1.3
Steals	101	101
Steals per game	5.6	5.6
Blocks	56	59
Blocks per game	3.1	3.3
Winning streak	0	
Home win streak	0	-
Attendance	18067	66427
Home games-Avg/Game	9-2007	9-7381
Neutral site-Avg/Game	-	0-0

Team Results

Date	Opponent		Score	Att.
01/02/2024	Utah St.	L	60-88	945
01/09/2024	at Nevada	L	54-67	7645
01/13/2024	San Jose St.	L	67-70	1804
01/16/2024	at Colorado St.	Lot	69-78	6345
01/20/2024	New Mexico	L	66-85	2785
01/23/2024	at UNLV	W	90-58	6392
01/27/2024	at Fresno St.	L	70-84	4433
01/30/2024	Wyoming	L	72-83	1888
02/03/2024	at Boise St.	L	56-94	12004
02/06/2024	San Diego St.	L	64-77	1556
02/10/2024	Fresno St.	L	66-68	2287
02/13/2024	at San Jose St.	L	66-73	1722
02/21/2024	UNLV	L	43-72	1089
02/24/2024	at New Mexico	w	78-77	15011
02/27/2024	Boise St.	L	48-79	1066
03/01/2024	at Utah St.	L	60-72	9194
03/05/2024	at Wyoming	L	63-74	3681
03/09/2024	Colorado St.	L	73-82	4647

AIR FORCE MEN'S BASKETBALL 2023-24 TV ROSTER



Josh Gatete Fr. - F - 6-9 Granger, IN



Sam Akinrelere Fr. - G - 6-2 Houston, TX



Dawson Sarblah Jr. - G - 6-6 Greenville, AL



Luke Kearney Fr. - F - 6-7 Phoenix, AZ



Wyatt Boeker Fr. - F - 6-8 Tomball, TX



Ethan Taylor Jr. - G - 6-5 Houston, TX



Caleb Walker Fr. - F - 6-9 Jefferson City, MO



Byron Brown Jr. - G - 6-4 Sahuarita, AZ



Chase Beasley Jr. - F - 6-6 Fort Washington, MD



Beau Becker Jr. - F - 6-7 Dallas, TX



Corbin Green So. - F - 6-5 Midlothian, TX



Solo Jones So. - F - 6-8 Long Beach, CA



Kellan Boylan So. - G - 6-7 Overland Park, KS



Jeffrey Mills Jr. - G - 6-4 Flower Mound, TX



Warren Gorman Fr. - F - 6-7 Washington, DC



Rytis Petraitis So. - F - 6-7 Arlington, TX



Kolby Gilles Fr. - F - 6-5 Chicago, IL



Brady Ruggles Fr. - G - 6-6 Wheaton, IL



Nate Robinson Fr. - G - 5-9 Orlando, FL



Wesley Celichowski Fr. - C - 7-0 Georgetown, IN



Joe Scott Head Coach



David Metzendorf Associate Head Coach



Jared Czech Assistant Coach



Lt. Col. Matt McCraw Assistant Coach



Zack Curran Assistant Coach



Derek Brooks Assistant Coach



Jehyve Floyd Assistant Coach



Jon Jordan Assistant/ Operations