

Broadcast Information

Television: MW Network Play-by-Play: Nate Kreckman Analyst: Terrence Ogelsby

Colorado State Sports Network (K99.1 FM)

Play-by-Play: Brian Roth Analyst: Adam Nigon Varsity Network App/CSURams.com

Live Stats CSURams.com

SCHEDULE

	SCHEDOLE	
<u>Date</u>	Opponent	Time
Nov. 6	Louisiana Tech	W, 81-73
Nov. 10	Wright State	W, 105-77
Nov. 14	at Northern Colorado	W, 83-64
Nov. 17	Kansas City	W, 84-61
Nov. 22	vs Boston College^	W, 86-74
Nov. 23	vs Creighton^	W, 69-48
Nov. 29	Colorado	W, 88-83
Dec. 2	vs Washington&	W, 86-81
Dec. 6	Denver	W, 90-80
Dec. 9	Saint Mary's	L, 61-64
Dec. 17	CSU-Pueblo	W, 86-54
Dec. 22	at LMU	W, 76-67
Dec. 29	Adams State	W, 106-61
Jan. 2	New Mexico*	W, 76-68
Jan. 6	at Utah State*	L, 72-77
Jan. 9	at Boise State*	L, 58-65
Jan. 16	Air Force*	W, 78-69 (ot)
Jan. 19	UNLV	W, 78-75
Jan. 24	at Nevada*	L, 64-77
Jan. 27	at Wyoming*	L, 76-79 (ot)
Jan. 30	San Diego State*	W, 79-71
Feb. 3	at Fresno State*	W, 73-61
Feb. 6	Boise State*	W, 75-62
Feb. 9	San Jose State*	W, 66-47
Feb. 13	at San Diego State*	L, 55-71
Feb. 17	Utah State*	W, 75-55
Feb. 21	at New Mexico*	L, 66-68
Feb. 24	at UNLV*	L, 60-66
Feb. 27	Nevada*	L, 74-77
Mar. 2	Wyoming*	W, 70-62
Mar. 9	at Air Force*	W, 82-73
	<u>/est Tournament (Las V</u>	egas, Nevada)
Mar. 13	vs San Jose State	2:30 pm
Mar. 14	Quarterfinals	
Mar. 15	Semifinals	
Mar. 16	Championship	

- *- Mountain West Games
- ^ Hall of Fame Classic (Kansas City, Mo.)
- & Legends of Basketball Classic (Las Vegas, Nev.)

Home Games

All times mountain and subject to change

WHAT'S INSIDE

Game Info	1
Roster	2
Head Coach Niko Medved	3
Notes	5
Polls & Metrics	10
Around the Mountain West	11
Miscellaneous Stats	12
The Last Time	14
Starting Lineups	15
Player Pages	16
Overall Stats	31
Conference Stats	32
CSU/Opponent Superlatives	33
TV/Radio Roster	41

GAME 32 VS SAN JOSE STATE

Mar. 13 | 2:30 pm MT | Thomas & Mack Center | Las Vegas, Nevada



RV/- COLORADO STATE RAMS - 22-9 (10-8 MW)

Head Coach: Niko Medved

Career Record / At CSU: 193-160 / 114-73 Record vs San Jose State: 7-2



SAN JOSE STATE SPARTANS - 9-22 (2-16 MW)

Head Coach: Tim Miles

Career Record / At San Jose State: 437-393 / 38-59 Record vs Colorado State: 2-4 (2-2 at San Jose State)

OPENING TIP

- Colorado State enters the 2024 Mountain West Tournament as the No. 7 seed. This is the second time CSU has been the No. 7 seed, the other coming in 2002 where they fell in the quarterfinals to No. 2 seed Utah 69-66.
- Isaiah Stevens and Nique Clifford earned All-Mountain West honors for the 2023-24 season. Stevens for the second straight year was on the first team while Clifford earned third team honors.
- Stevens is the only player in Mountain West history to earn All-Conference honors for five seasons.
- Colorado State has had a first team All-Mountain West selection for six straight years under Niko Medved in Stevens (2023, 24), David Roddy (2021, 22) and Nico Carvacho (2019, 20).
- -The Rams enter the tournament coming off a win at Air Force Saturday 82-73.
- Isaiah Stevens scored a season-high 29 in the win while Joel Scortt and Nique Clifford added in 16 and 15, respectively in their home coming.
- CSU has won 20 games four times in the past five years.
- The 22 wins is tied for the sixth most in program history. The program record is 27 by the 2014-15 team.
- Head coach Niko Medved became the first coach in program history to win 20-plus games four times.
- The Rams finished the year 15-2 inside Moby Arena this season.
- The 15 wins inside Moby this season is the second most in program history, trailing only the 16 by the 2012-13 team.
- Head coach Niko Medved is in his sixth year leading Colorado State. He is 114-73 as the Rams' head coach. The win on December 2 against Washington was the 100th for him leading the Green & Gold. Medved is now one of five coaches in the program's history to reach the 100 wins mark.

 - Medved was an assistant coach at CSU under San Jose State head coach Tim Miles from 2007-12.
- Isaiah Stevens returns for his final year of eligibility and the nation is taking notice of the guard. Stevens was named the Mountain West Preseason Player of the Year, Wooden Top 50 Preseason List and one of 20 players named to the Bob Cousy Preseason Watch List. He has added on the Wooden Midseason Top 25 and Lute Olson Midseason Watch
- He was named one of the 10 finalists for the Bob Cousy Award. It's the second time in his career earning the honor.
- Stevens became the second Ram in three years to earn a spot on the Naismith mid season team. He was also named one of the top 40 players in the nation by the USBWA.
- He sits in the top 5 for active players in scoring (5th) and assists (2nd).
- Stevens has four double-doubles on the year and already reset one of his own records when he posted 14 assists against Wright State. He is averaging 16.8 points, 7.0 assists, 3.2 rebounds and 1.3 steals per game while shooting a career-best 49.1% from the field and 45.7% behind the arc.
- He became the program's all-time leading scorer against LMU (Dec. 22) when he passed Pat Durham (1985-89) and
- Stevens surpassed the 2,000 point mark with his first basket against New Mexico (Jan. 2) and currently sits at 2,296.
- Newcomer Joel Scott continues to be a big presence inside for CSU averaging 12.5 points and 5.9 rebounds.
- Scott scored 16 points against Air Force drawing 10 fouls against the Falcons.
- Nique Clifford has enjoyed his time in Fort Collins transferring to Colorado State from Colorado. He is shooting an impressive 53.6% from the field including 40.2% from behind the arc on his way to averaging 12.5 points and 7.3
- Patrick Cartier missed two games for Colorado State, but since returning has not missed a beat. He is averaging 10.9 points on 52.8% shooting.
- CSU is the only program across all of collegiate men's basketball with not two, but three 2,000 point scorers on their roster. The trio is Isaiah Stevens (2,296), Patrick Cartier (2,357) and Joel Scott (2,860).
- Colorado State leads the Mountain West in assist-to-turnover ratio (1.83), assists per game (18.5), effective field goal percentage (56.0%) and free throw percentage (75.6%).

TALE OF THE TAPE

CSU	Stats	SJSU
76.7	Points/Game	69.9
68.1	Opponent Points/Game	75.2
49.3	FG%	44.9
34.6	3 FG%	34.6
75.6	FT%	69.9
43.0	FG% Defense	47.2
33.3	3 FG% Defense	38.9
32.5	Rebound/Game	30.9
18.5	Assists/Game	13.5
1.8	Assists-to-Turnover	1.3
3.2	Blocks/Game	3.4
6.7	Steals/Game	5.2



UNIVERSITY INFORMATION

Location	Fort Collins, Colo.
Founded	1870
Enrollment	33,648
Nickname	Rams
Colors	Green and Gold
Conference	Mountain West
President	Amy Parsons
Provost	Dr. Marion Underwood
Interim Director of Athletic	
Faculty Representative	Kyle Saunders

HISTORY

First Year of Basketball	1901-02
Overall Record	1,365-1,323 (.507)
Conference Championships	5
NCAA Tournament Appearan	ces 11
Last	2022, First Round
NIT Appearances	10
Last 20	21, Third place game

MOBY ARENA

Year Opened	January 24, 1966
Capacity	8,093
Record	608-250 (.707)

TEAM INFORMATION

2022-23 Record	15-18
Home	9-7
Away	4-8
Neutral	2-3
2022-23 Conference	6-12
Home	3-6
Away	3-6
Finish	T-8th
Starters Returning/Lost	3/2
Letterwinners Returning/Lost	7/6
Newcomers	6
Freshman	6 3 3
Transfers	3

COACHING STAFF

Head Coach	Niko Medved
Alma Mater	Minnesota, '97
Years at CSU	6
Record	114-73 (.609)
Years as Head Coach	11
Record	193-160 (.543)
Assistant Coach	Ali Farokhmanesh
Alma Mater	Northern Iowa, '10
Years at CSU	6
Assistant Coach	Brian Cooley
Alma Mater	Nebraska Wesleyan, '06
Years at CSU	3
Assistant Coach	CJ Rivers
Alma Mater	Drake, '18
Years at CSU	1
Assistant Coach	Tim Shelton
Alma Mater	San Diego State, 12
Years at CSU	1

SUPPORT STAFF

Director of Operations	Taylor Sinclair
Director of Player Development	Joe De Ciman
Strength & Conditioning	Jason Phillips
Athletic Trainer	Tony Pressley, Jr.
Graduate Assistant	Cole Gentry
Deputy AD/Sport Admin	Steve Cottingham

COMMUNICATIONS

	3110
Assistant Director (MB	B) Ryan Pfeifer
Cell Phone	720-290-8886
Email	ryan.pfeifer@coloState.edu
Website	CSURams.com
Twitter	@CSUMBasketball
Instagram	@CSUMBasketball
Facebook	/CSUMBasketball

NUMERICAL ROSTER

NO	NAME	POS	HT	WT	YR	EXP	HOMETOWN / LAST SCHOOL
0	Kyan Evans	G	6-2	175	Fr.	HS	Kansas City, Mo. / Staley HS
1	Joel Scott	F	6-7	225	Gr.	TR	Monument, Colo. / Black Hills State
2	Taviontae Jackson	G	6-2	165	So.	1L	Las Vegas, Nev. / Las Vegas HS
3	Josiah Strong	G	6-4	195	Gr.	1L	Brooklyn Park, Minn. / Illinois State
4	Isaiah Stevens	G	6-0	185	Gr.	4L	Allen, Texas / Allen HS
10	Nique Clifford	G	6-6	191	Sr.	TR	Colorado Springs, Colo. / Colorado
11	Jack Payne	G	6-6	195	Rs-Fr.	RS	Boise, Idaho / Owyhee HS
12	Patrick Cartier	F	6-8	220	Gr.	1L	Brookfield, Wis. / Hillsdale (MI) College
13	Javonte Johnson	G	6-6	215	Sr.	TR	Colorado Springs, Colo. / New Mexico
14	Luke Murphy	G	6-2	170	Rs-Fr.	RS (Calabasas, Calif. / Southern California Academy
15	Jalen Lake	G	6-4	190	Jr.	2L	Waxahachie, Texas / Waxahachie HS
20	Joe Palmer	G	6-4	190	Gr.	1L	Faribault, Minn. / Augsburg
21	Rashaan Mbemba	F	6-7	250	Fr	HS	Vienna, Austria / Borgl St. Polten
22	Cam Lowe	G	6-5	182	Fr	HS	Monument, Colo. / Lewis Palmer HS
32	Kyle Evans	F	6-10	200	So.	1L /	Aliso Viejo, Calif. / Santa Margarita Catholic HS

ALPHABETICAL ROSTER

NO	NAME	POS	HT	WT	YR	EXP	HOMETOWN / LAST SCHOOL
12	Patrick Cartier	F	6-8	220	Gr.	1L	Brookfield, Wis. / Hillsdale (MI) College
10	Nique Clifford	G	6-6	191	Sr.	TR	Colorado Springs, Colo. / Colorado
0	Kyan Evans	G	6-2	175	Fr.	HS	Kansas City, Mo. / Staley HS
32	Kyle Evans	F	6-10	200	So.	1L /	Aliso Viejo, Calif. / Santa Margarita Catholic HS
2	Taviontae Jackson	G	6-2	165	So.	1L	Las Vegas, Nev. / Las Vegas HS
13	Javonte Johnson	G	6-6	215	Sr.	TR	Colorado Springs, Colo. / New Mexico
15	Jalen Lake	G	6-4	190	Jr.	2L	Waxahachie, Texas / Waxahachie HS
22	Cam Lowe	G	6-5	182	Fr	HS	Monument, Colo. / Lewis Palmer HS
21	Rashaan Mbemba	F	6-7	250	Fr	HS	Vienna, Austria / Borgl St. Polten
14	Luke Murphy	G	6-2	170	Rs-Fr.	RS (Calabasas, Calif. / Southern California Academy
20	Joe Palmer	G	6-4	190	Gr.	1L	Faribault, Minn. / Augsburg
11	Jack Payne	G	6-6	195	Rs-Fr.	RS	Boise, Idaho / Owyhee HS
1	Joel Scott	F	6-7	225	Gr.	TR	Monument, Colo. / Black Hills State
4	Isaiah Stevens	G	6-0	185	Gr.	4L	Allen, Texas / Allen HS
3	Josiah Strong	G	6-4	195	Gr.	1L	Brooklyn Park, Minn. / Illinois State

Head Coach: Niko Medved (Sixh Year at CSU)

Assistant Coach: Ali Farokhmanesh (Sixth Year at CSU)

Assistant Coach: Brian Cooley (Third Year at CSU)

Assistant Coach: CJ Rivers (First Year at CSU)
Assistant Coach: Tim Shelton (First Year at CSU)

Director of Basketball Operations: Taylor Sinclair (First Year at CSU)

Director of Player Development: Joe DeCiman (Sixth Year at CSU)

Graduate Assistant: Cole Gentry (Second Year at CSU)

PRO-NUN-SEE-A-SHUNS

Patrick Cartier - CART-ee-a

Tavi Jackson -TAY-vee

Rashaan Mbemba – RAH-shawn Bem-buh Ali Farokmanesh- fuh-ROAK-muh-nesh





Medved File

Years at Colorado State	<u>5th</u>
Hometown	Minneapolis, Minn.
Education	Minnesota (BS, 1997; MS, 1999)
Wife	Erica
Children	Aly, Taylor

Resume

1997-99	Macalester College (Asco. HC)
1999-06	Furman (AC)
2006-07	Minnesota (AC)
2007-13	Colorado State (AC/RC)
2013-16	Furman (HC)
2016-17	Drake (HC)
2017-	Coloraod State (HC)

Honors

USBWA District Coach of the Year
MW Coach of the Year (media)
USBWA District Coach of the year
Southern Conference Coach of the Year

Postseason

2022	NCAA Tournament (1st Round)
2021	NIT (Semifinals)
2020	CBI (1st Round)
2018	CIT (1st Round)
2017	CIT (2nd Round)
2016	CIT (2nd Round)

Career Record

Year	School	Overall	Conf.
2013-14	Furman	9-21	3-13
2014-15	Furman	11-22	5-13
2015-16	Furman	19-16	11-7
2016-17	Furman	23-11	14-4
2017-18	Drake	17-17	10-8
2018-19	Colorado State	12-20	7-11
2019-20	Colorado State	20-12	11-7
2020-21	Colorado State	20-8	14-4
2021-22	Colorado State	25-6	14-4
2022-23	Colorado State	15-18	6-12
2023-24	Colorado State	22-9	10-8
	Overall	193-160	106-91

Niko Medved

Head Coach (193-160 overall, 114-73 at CSU) 11th Season Overall, Sixth at CSU

Niko Medved became the 10th coach in Colorado State men's basketball history in March of 2018. Returning to Fort Collins after he was an assistant coach from 2007-13.

In his five years in charge of the Rams, he has compiled a 92-64 record including a trip to the NCAA Tournament in 2022 and advancing to the NIT semifinals in 2021. The NCAA Tournament appearance in 2022 was the program's first in nine seasons. Over his first four years in Fort Collins, he saw his team's wins improve year over year.

Medved has a great record of developing talent having coached 16 all-conference selections, three conference players of the year and four NABC and USBWA all-district selections over his nine-year head coaching career. This long list of players includes 2021 All-America selection, David Roddy. Roddy earned Colorado State's first All-America honors since Gian Clavell in 2017 and was just the fifth player in CSU history to be an All-American. He went on to be Medved's first NBA Draft pick, being selected by the Memphis Grizzlies with the 23rd overall pick in 2022.

The 2021-22 season was a special one for Colorado State going 25-6 and making the NCAA Tournament. Medved earned USBWA District Coach of the Year honors. David Roddy was the Mountain West Player of the Year along with a finalist for the Karl Malone Power Forward of the Year, Lute Olson National Player of the Year and John Wooden Award. Meanwhile, Isaiah Stevens was a finalist for the Bob Cousy Point Guard of the Year.

Medved helped the Rams improve from 11 to 12 wins in his first season at the helm of the Green and Gold but took it to another level posting three straight 20-win seasons.

He made his head coaching debut at Furman, leading the Paladins from 2013-16. He had an overall record of 62-70 at Furman, taking them to the CIT in 2016 and 2017 and earning the Southern Conference Coach of the Years honor in 2017. He twice coached the SoCon Player of the Year.

Before returning to Colorado State, Medved spent one year at Drake for the 2016-17 season. He saw instant success with the Bulldogs going 17-17 and leading them to their first postseason tournament in six years competing in the CIT.

Medved started his coaching career at the University of Minnesota as a student manager and assistant before taking his first full-time job at Macalester College. He became an assistant coach at Furman, Minnesota and CSU before becoming a head coach. During his stint as an assistant coach with Colorado State, Medved was on staff for teams that went to five straight postseason tournaments, including back-to-back NCAA Tournaments in his final two seasons.

He earned his bachelor's degree and master's degree from Minnesota in kinesiology and sport management, respectively.

Medved and his wife Erica have two daughters, Aly and Taylor.





at CSU Opponent Overall Abilene Christian 1-0 Adams State 1-0 1-0 Air Force 11-1 11-1 Allen 1-0 Appalachian State 3-0 0-1 0-1 Arkansas Arkansas-Pine Bluff 2-0 2-0 Arkansas-State 0-1 0-1 Bluefield 1-0 **Boise State** 5-6 5-6 **Boston College** 1-0 1-0 Bradley 3-1 1-0 Brevard 1-0 Buffalo 1-0 1-0 California 0-1 Campbell 1-0 Charlotte 0-1 Chattanooga 3-6 Chicago State 1-0 --0-1 Clemson --Coe College 1-0 College of Charleston 0-3 0-1 1-4 1-3 Colorado Colorado Christian 1-0 1-0 Connecticut 0-1 Creighton 2-0 2-0 **CSU Pueblo** 2-0 2-0 Davidson 0-2 Dayton 0-1 2-0 Denver 2-0 Doane 1-0 1-0 Drexel 1-0 0-2 0-1 Duke East Tennessee State 3-4 Elon 0-1 Evansville 1-1 Florida Gulf Coast 1-2 1-0 Fordham 0-1 Fresno State 11-1 11-1 Gardner-Webb 3-2 1-0 Georgia 0-1 --Georgia Southern 0-3 Hiwassee 1-0 Illinois State 1-1 Indiana State 2-0 lowa 0-1 1-0 Kansas City 1-0 Liberty 3-1 1-0 Little Rock 1-0 Long Beach State 0-1 0-1 0-2 0-1 Louisiana Louisiana-Monroe 1-0 Louisiana Tech 1-1 1-1 Loyola Chicago 1-2 1-0 3-0 Loyola Marymount 3-0 Maryland Eastern Shore 1-0 Memphis 0-1 0-1 Mercer 4-3 Michigan 0-2 0-1 Minnesota 0-2 Minnesota Crookston 1-0 Mississippi State 1-0 1-0 Mississippi Valley State 1-0 1-0 Missouri State 2-0 Montana State 1-0 1-0

MEDVED VS. OPPONENTS

Opponent	Overall	at CSU
Nevada	3-6	3-6
New Mexico	8-4	8-4
New Mexico State	0-2	0-2
Northeastern	1-0	1-0
Northern Arizona	1-0	1-0
Northern Colorado	2-2	2-1
Northern Iowa	1-1	
Omaha	2-1	1-0
Oral Roberts	1-0	1-0
Penn State	1-0	1-0
Peru State	2-0	2-0
Piedmont International	1-0	
Presbyterian	2-1	
Saint Mary's (Calif.)	2-2	2-2
Sam Houston State	1-0	1-0
Samford	5-4	
San Diego State	3-10	3-10
San Jose State	7-2	7-2
Santa Clara	1-0	1-0
Sewanee	1-0	
South Carolina	1-0	1-0
South Carolina State	0-1	
South Dakota	0-2	0-1
South Dakota State	1-2	1-1
Southeastern Louisiana		1-0
Southern California	0-1	0-1
Southern Illinois	1-2	0-1
St. Andrews	1-0	
TCU	0-1	
Tennessee Tech	1-0	
Texas A&M	0-1	
The Citadel	7-2	
Trinity Baptist	1-0	
Tulsa	1-0	1-0
UAB	1-0	
UC Davis	1-1	
UNC Asheville	0-2	
UNC Greensboro	4-4	
UNLV	5-7	5-7
USC Upstate	1-0	
Utah State	4-8	4-8
Utah Valley	1-0	1-0
Valparaiso	0-2	
Virginia Tech	0-1	
VMI	4-2	
Wake Forest	1-0	
Washington	1-0	1-0
Washington State	1-0	1-0
Weber State	1-0	1-0
Western Carolina	4-3	
Winthrop	0-1	
Wofford	2-7	
Wright State	1-0	1-0
Wyoming	8-7	8-6
,9	J ,	3.0



Navy NC State

Mount St. Mary's

1-0 1-1

1-0

1-0



WHERE THEY RANK

Games Thru 3/10/24

Garries	,	,	
Stat	NCAA	MW	Value
Assist/Turnover	3	1	1.83
Assists/Game	4	1	18.5
Bench Points/Game	231	6	17.35
Blocks/Game	202	8	3.2
Defensive Rebounds/Game	e 171	6	25.23
Effective FG%	17	1	.560
Fastbreak Points/Game	53	2	12.68
FG %	13	2	49.3
FG% Defense	133	4	43.0
Fouls/Game	179	5	16.9
FT %	45	1	75.6
Offensive Rebounds/Game	343	11	7.32
Rebound Margin	220	8	-0.4
Rebounds/Game	315	8	32.55
Scoring Defense	72	5	68.1
Scoring Margin	48	5	8.6
Scoring Offense	93	3	76.7
Steals/Game	156	4	6.7
3-Pt FG Defense	159	7	33.3
3-Pt/Game	166	4	7.5
3-Pt %	147	5	34.6
Turnovers Forced	182	6	11.81
Turnovers/Game	38	2	10.1

Stat	Player	NCAA	MW	Value
Assist/Turnover	I. Stevens	15	2	3.16
Assists/Game	I. Stevens	6	1	7.0
Blocks/Game	J. Scott	256	8	0.97
Double-Doubles	N. Clifford	113	5	7
	I. Stevens	231	9	4
FG%	I. Stevens	123	7	49.1
Free Throw %	I. Stevens	122	5	83.3
Minutes/Game	I. Stevens	109	7	34:23
Points/Game	I. Stevens	131	4	16.8
Def Reb./Game	N. Clifford	45	1	6.32
Reb./Game	N. Clifford	147	7	7.3
Steals/Game	N. Clifford	207	8	1.48
3pt/Game	I. Stevens	322	13	1.90

SERIES HISTORY

Series Record: 24-2 In Fort Collins: 10-1 In San Jose: 10-1 Neutral: 4-0

Last Meeting: Feb. 9, 2024, CSU, 66-47 in Fort Collins

Streak: W1

Last 10 Meetings

Feb. 9, 2024	CSU, 66-47 (H)
Feb. 28, 2023	SJSU, 63-68 (A)
Dec. 31, 2022	SJSU, 78-70 (H)
<u>Jan. 15, 2022</u>	CSU 78-42 (A)
<u>Jan. 16, 2021</u>	CSU, 88-61 (N)
Jan. 14, 2021	CSU, 90-57 (N)
Feb. 22, 2020	CSU, 78-71 (H)
Jan. 11, 2020	CSU, 81-70 (A)
Feb. 20, 2019	CSU, 91-70 (A)
Feb. 10, 2018	CSU, 90-79 (H)

Last Time Out

Colorado State took care of business to end the regular season with an 82-73 win at Air Force on Saturday.

Isaiah Stevens took over in the first half scoring 22 of his 29 points and then Joel Scott put Air Force in foul trouble in the second half drawing 10 fouls on his way to 16 points.

Nique Clifford missed out on another doubledouble by a rebound scoring 15 points in his homecoming.

Scouting the Spartans

Former Colorado State head coach Tim Miles leads his San Jose State team into the Mountain West tournament with a 9-22 overall record. They won two Mountain West games, both against Air Force and are on a six game losing streak.

Four players are averaging the majority of their points this season in Myron Amey Jr (15.7), Alvaro Cardenas (13.1), Tibet Gorner (11.5) and Trey Anderson (11.1). After that no Spartan is averaging over 5.5 points.

Opponents have found ways to score against SJSU averaging 75.2 points and shooting 47.2% against them.

History against San Jose State

Colorado State has dominated the series with San Jose State winning the first 23 meetings before SJSU won both games last year.

Overall the series stands at 24-2 in favor of the Rams after they defeated the Spartans inside Moby Arena 66-47 during the regular season.

This is the second time the two teams have met in the Mountain West Tournament. The other meeting came in 2016 when No. 6 seed CSU won over No. 11 SJSU 80-61.

Rams in the Mountain West Tournament

Colorado State is 17-23 all-time in the Mountain West Tournament. The Rams have won it one time in 2003 as the No. 6 seed.

Rams against the Mountain West

Part of the original eight founding members of the conference, CSU has been in the Mountain West since 1999. The Rams are 431-467 all-time against current conference members.

Since the conferences inception, Colorado State is 235-217.

Rank'em

Colorado State has reached new heights for the program in the 2023-24 season. The Rams earned the highest rankings in program history for both the AP and Coaches Poll at No. 13 and 12, respectively in the December 4 polls.

CSU reached back up to the No. 13 spot in the AP poll on January 1.

CSU returned to the polls during the final week of November after earning a 21-point win over then No. 8 Creighton.

The Rams set their longest consecutive weeks ranked mark at five by appearing in the December 25/26 polls. The streak reached seven weeks before dropping out of the January 15 poll.

After a week hiatus, CSU returned to the polls on January 22 coming in at No. 24 in the AP and No. 23 in the Coaches.

Colorado State returned to the Coaches poll on February 12 at No. 25.

Zay Mode

Isaiah Stevens enters his final year at Colorado State already with an accomplished career.

Stevens became the first player in Mountain West history to earn a spot on the All-Conference team all four seasons, earning first team honors last year. This year he was named the conference's Preseason Player of the Year.

He added onto his legacy earning first team honors for the second straight year. He is the only player in Mountain West history to earn All-Conference honors five times.

His name is also on the Bob Cousy Preseason Watch List and Wooden Award Top 50 List.

He picked up midseason recolonization being on the Wooden Award Midseason Top 25 and Lute Olson Midseason Watch List.

For the second time in his career, he was named to the Bob Cousy Award Top 10 on January 29.

He became the second Ram in three years to find his name on the Naismith Player of the Year Midseason list, joining David Roddy in 2021-22.

Stevens was also named to the USBWA Top 40 players in the nation list and Oscar Robertson Player of the Year watch list.

Stevens sits in the top 5 for active DI players in scoring (5th) and assists (2nd)

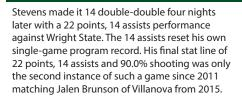
Active DI Leaders Career Scoring

Pl	Name (School)	<u>Points</u>
1	Max Abmas (Texas)	3,084
2	Jahmir Young (Maryland)	2,597
3	Tyler Thomas (Hofstra)	2,321
4	Antonio Reevse (Kentucky)	2,310
5	Isaiah Stevens (Colorado State)	2,296

Active DI Leaders Career Assists

PI	Name (School)	Assists
1	Sahvir Wheeler (Washington)	837
2	Isaiah Stevens (Colorado State)	836

He wasted no time showing why he is garnering so much national attention recording the 13th double-double of his career in the season opener with 15 points and 10 assists. It was the 12th points-assists double-double of his career.



The Rams' point guard is sixth in the nation and leads the Mountain West with 7.0 assists per game.

He the nations fifth best assist rate at 40.7%. It is the amount of assists divided by the field goals made by the player's teammates while he is on the court.

During his 14 assist performance against Wright State he became the Mountain West's all-time leader in assists.

Mountain West Career Assists

PI	Name (Years)	<u>\ssists</u>
1	Isaiah Stevens, CSU (2019-pres.)	836
2	Hunter Maldonado, Wyo. (2018-23)	630

He is now second in Mountain West history in scoring too.

Mountain West Career Scoring

PI	Name (Years)	Points
1	Jimmer Fredette, BYU (2007-11)	2,599
2	Isaiah Stevens, CSU (2019-pres.)	2, 296

He made it back-to-back 20-point games when he scored a smooth 24 at Northern Colorado, making four of his five 3-point attempts.

Stevens was named the Hall of Fame Classic MVP after averaging 19.0 points, 7.5 assists. 3.5 rebounds and 1.0 steals while shooting 58.6% and 60.0% from 3-point land. He had an impressive 5.0 assist-to-turnover ratio in the games against Boston College and Creighton. He also earned the Mountain West Player of the Week for it.

The Allen, Texas native turned in a big performance again on a big stage against rival Colorado. He scored 20 points and 11 assists for his third doubledouble of the year and 15th of his career.

He picked up his second straight Mountain West Player of the Week honor on December 4 with his 16.0 points. 8.0 assists and 2.0 steals per game against Colorado as the Rams picked up the pair of wins.

Stevens recorded the fourth double-double of the year against Boise State when he scored 16 points and dished out 11 assists while only turning the ball over once.

Double-doubles have become a part of Isaiah Stevens game, unlike most, his are of the points-assists variety. Stevens has 16 double-doubles in his career with 15 being points-assists. That ranks as the fifth most since Stevens stepped foot on the campus of CSU.

Point-Assists Double-Doubles Since 2019-20

<u>Pl</u>	Name (Years) Assi	<u>sts</u>
1	Jalen Moore, Oakland (2021-22)	18
	Markquis Nowell, Kan. St & Ark-LR (2020-23)	18
3	Yuri Collins, St. Louis (2022-23)	16
4	Isaiah Stevens, CSU (2019-pres.)	15
	Sahvir Wheeler, UGA, UK, Wash (2021-24)	15

Stevens is second in the nation for games with 15-plus points, 10-plus assists this season with four. Only Western Carolina's Vonterius Woolbright has more.

15+ Points, 10+ Assists Games

<u>Date</u>	Opponent	Pts/Asts
11/6	Louisiana Tech	15/10
11/10	Wright State	22/14
11/29	Colorado	20/11
2/6	Boise State	16/11

He has recorded 15-plus points and eight-plus assists in 11 of CSU's 31 games this season, the most of any player in the country. The fifth-year has reached 6-plus assists 22 times, tied for the third most this season.

Stevens now owns the program's record for single game assist (14 vs Wright State, 11/10/23), single season assists (218) and career (836).

He took over the single season record at UNLV on February 24 passing Ryan Yoder's mark of 204 in 1992-93.

CSU Single Season Assists

Pl	Name (Season)	Assists
1	Isaiah Stevens (2023-24)	218
2	Ryan Yoder (1992-93)	204

Stevens is inside the top 5 for most in a season for the Mountain West.

Mountain Single Season Assists

Name (Schoo, Season)	Assists
Mark Dickel (UNLV, 1999-00)	280
Hank Thorns (TCU, 2010-11)	225
Isaiah Stevens (2023-24)	218
	Mark Dickel (UNLV, 1999-00) Hank Thorns (TCU, 2010-11)

He became the program's all-time scoring leader in the win over LMU. Stevens scored 19 points in the game to pass Pat Durham (1985-89). This honor goes along with being the program's leader in assists and field goals made.

He then became CSU's first 2,000 point scorer against New Mexico (Jan. 2) with his first basket on the way to an 18 point performance in the win.

Stevens is one of three players in Colorado State basketball history regardless of gender to score 2,000 points with Becky Hammon (2,740) and McKenna Hofschild (2,153).

CSU Career Scoring

Pl	Name (Years)	Points
1	Isaiah Stevens (2019-pres.)	2,296
2	Pat Durham (1985-89)	1,980

CSU Career Assists

Pl	Name (Years)	Assists
1	Isaiah Stevens (2019-pres.)	836
2	Ryan Yoder (1990-94)	530

CSU Career Field Goals Made

Pl	Name (Years)	FGs
1	Isaiah Stevens (2019-pres.)	823
2	Pat Durham (1985-89)	705

CSU Career Games Played

Pl	Name (Years)	Games
1	Isaiah Stevens (2019-pres.)	148
2	Nico Carvacho (2015-20)	132

CSU Career 3-pointers

PI	Name (Years)	2nt FCc
PI	Name (rears)	3pt FGs
1	Isaiah Stevens (2019-pres.)	246
2	Andy Birley (1999-03)	234

Steven's has more records within his eye sight.

CSU Career Steals

PI	Name (Years)	Steals
1	Pierce Hornung (2009-13)	156
2	Isaiah Stevens (2019-pres.)	155

Cartier by Patrick

Patrick Cartier made a big impact for Colorado State as a transfer. The big man originally came off the bench to start the year, but worked his way into the starting line up by conference season.

Cartier averaged 12.3 points and 4.7 rebounds for CSU in 2022-23. He was one of the most efficient scorers in the country shooting 64.7% from the field including making 44.1% of his threes stretching defenses out that didn't respect his shooting.

The 64.7% mark was the sixth-best mark in program history.

He opened with 2023-24 season with back-to-back double figure scoring games putting up 14 against Louisiana Tech and 17 against Wright State.

Missing essentially two games Cartier returned to the court for Colorado State against Washington scoring 16 points on 7-of-11 points in 20 minutes off the bench.

He scored a season-high 21 points in the Mountain West opener against New Mexico on 8-of-12 shooting.

The big man connected on a career-best four 3-pointers at Wyoming on his way to a team-high 19 points.

Cartier is averaging 10.9 ppg on 52.8% shooting.

The Wisconsin native surpassed the 2,000 career points mark near the end of the season, he now sits at 2,357 points.

Prior to CSU, Cartier was a two-time consensus All-American at Division II Hilsdale (MI) College.



Great Scott

Joel Scott has wasted no time introducing himself to Colorado State fans with scoring double figures in his first three games.

He led CSU with 18 points and two blocks to go th his four rebounds in the season opening win over Louisiana Tech. Scott followed it up with 17 points on 70.0% shooting and nine rebounds against Wright State.

His first 20-point game with the Rams came in his third game when he dropped 20 on Northern Colorado.

He filled up the stat sheet in a win over Boston College with 12 points, seven rebounds, three assists and two steals.

The big man had scored double figure points in 52 straight games dating back to his time at Black Hills State. The streak came to an end against Creighton, but he still had an impressive game grabbing nine rebounds with his six points playing without front court mate Patrick Cartier.

He led the team against Washington with 17 points and eight rebounds while adding in two steals and two assists.

He lived at the free throw line in the comeback win against Air Force scoring eight of his 12 points there and grabbing seven rebounds, four on the offensive end.

The big man showed off his passing ability against Fresno State with a career-high tying six assists to go along side his team-leading 14 points and

He set the tone in the Utah State game scoring the first seven points on his way to 17 on 7-of-9 shooting.

His first double-double in the Green & Gold came at New Mexico when he scored 18 points and grabbed 13 rebounds.

Scott's second 20-point game of the year came on Senior Day against Wyoming when he scored 20 points on 8-of-15 shooting and grabbed five rebounds.

After going to the free throw line 10 times in the first match up against Air Force, Scott went there 16 times in the second match up. He ended up with 16 points in the game drawing 10 fouls.

Scott is averaging 12.5 ppg and 5.9 rebounds on the year.

The Monument, Colorado native returned home after a great four-year career at Black Hills State. During his time at BHSU he was twice an All-American and the 2022-23 Division II Player of the Year.

Scott is currently third in the nation in active leaders of players across all divisions for scoring.

Active All Divisions Leaders Career Scoring

PI	Name (School)	Points
1	Max Abmas (Texas)	3,084
2	Kelvin Jones (Emmanuel (GA))	3,064
3	Joel Scott (Colorado State)	2,860

Rams 2K

Across all divisions of college basketball only 39 active players have scored 2,000 points. Three of them reside on the Colorado State roster in Joel Scott (2,860), Patrick Cartier (2,357) and Isaiah Stevens (2,296). They ranks third, ninth and 13th, respectively.

CSU is the only program with three players on the list. Fellow 2023-24 foes Wright State and Wyoming have a pair on it.

(U)Nique Talent

Nique Clifford has stepped on the court and been and made an instant impact for Colorado State.

His performance in 2023-24 earned him third team All-Mountain West honors.

The Colorado transfer is averaging 12.5 points and 7.3 rebounds this season. He has been shooting the ball well going 53.9% from the field including 40.2% behind the arc.

Clifford scored a career-high 19 points against Wright State, finishing a rebound shy of a double-double.

He followed up the career-best scoring game, with a career-high in rebounds grabbing 14 at Northern Colorado. He picked up his second career doubledouble in the game adding in 11 points.

In the match up with his former team, Clifford scored 15 points and grabbed a team-high six rebounds including the game-sealing dunk inside the final minute.

He showed off his passing ability against Denver with a career-best seven assists to go with his 15 points and five rebounds.

Clifford recorded his second double-double of the season against Saint Mary's with 15 points and 11 rebounds going a perfect 5-for-5 from the free throw line.

A trip to his dad's hometown, LA saw Clifford record the first 20 point game of his career when he went off for 23 against LMU. The Colorado Springs native was an impressive 9-for-10 from the field.

In the conference opener, Clifford had his third double-double of the year with 12 points and 10 rebounds.

His layup with 6.0 seconds left helped force overtime in the Rams' 12-point comeback win over Air Force. He led the team with 17 points adding in six rebounds, three assists and a steal.

Clifford followed up the Air Force performance by going almost perfect shooting against UNLV. He was 7-of-8 from the field including 3-for-3 from behind the arc and 4-for-4 at the charity stripe on his way to 21 points in the win.

The senior recorded his fourth double-double of the year with 13 points and 12 rebounds at Wyoming.

Clifford made two straight double-doubles when he scored 20 points and grabbed 11 rebounds against San Diego State along with a career-best four steals.

He had his sixth double-double of the year on his birthday against San Jose with 11 points and 11 rebounds.

On Senior Day Clifford added on his seventh double-double scoring 10 points and grabbing 11 rebounds against Wyoming.

He just missed out on another double-double in the return to his hometown of Colorado Springs with 15 points and nine rebounds at Air Force to close out the regular season.

Headband Joe

The man, the myth, the legend of Headband Joe continues to grow for CSU. A fan favorite, Joe Palmer is averaging 4.6 points and 2.8 rebounds in 15.9 minutes off the bench.

While the numbers may not pop off the page its his ability to help spark the Rams that plays a key factor. He is +77 when on the floor.

Palmer led the team with five rebounds in the season-opener against Louisiana Tech and then scored 10 points against Wright State.

He grew his cult following when he hit a trio of threes in the first half against Colorado on his way to 11 points for the night.

Palmer surpassed the 1,000 points scored mark against CU and has 1,096 overall.

He had his second straight double digit scoring game off the bench when he scored 10 in the win against Washington.

Palmer's spark off the bench was key to keep CSU in the game against Air Force on January 16. He buried a trio of 3s on his way to 11 points and five rebounds in the overtime win.

Strong Return

Josiah Strong returns to Colorado State this year after playing just seven games in 2022-23 due to an illness. He will bring his strong defense and sharp shooting to the floor.

After almost a year and a half off he finally started to find his stroke against Kansas City scoring 10 points including making a pair of threes.



Missing six games he returned against Utah State playing almost 20 minutes scoring four points to go with three rebounds and three assists.

Strong came out hot at San Diego State making his first three 3s of the night on his way to a team-high 14 points.

Strong is averaging 7.2 points, 2.7 rebounds and 1.8 assists while consistently getting the first crack at defending the opponents best guard.

J-Lake

Junior Jalen Lake turned in one of the gutsiest performances in CSU history against Colorado. With a broken finger on his left hand and knowing he was going to have surgery on it the next day, Lake came out and scored 16 points in the win over the rival Buffs.

Lake made his return to the CSU lineup on December 29 against Adams State. Stepping right into the starting lineup. He looked like he didn't miss a beat scoring 12 points to go with five assist. Lake made his first four shot attempts of the game.

He led the team in scoring at Nevada with 13 points off the bench. He shot the ball well from deep connecting on a trio of 3s.

The Rams sixth man is averaging 6.0 points while being one of the teams best perimeter defenders.

Experience Elevated

Colorado State is a very veteran team entering the 2023-24 season. The Rams have five super seniors on their roster thanks to the COVID-19 waiver.

The transfer portal helped CSU with experience as well with the additions of Joel Scott, Javonte Johnson and Nique Clifford. The trio has came to CSU having combined to play 284 college basketball games, starting in 228 of them.

The Rams have seven players on their roster with more than 100 games played in their career.

100+ Games Played

Name	GP/GS
Isaiah Stevens	148/148
Joel Scott	147/145
Patrick Cartier	146/133
Joe Palmer	121/43
Josiah Strong	118/67
Nique Clifford	113/81
Javonte Johnson	106/65

Getting Defensive

Colorado State's defense continues to move up the ranks this year now ranking 34th in efficiency on KenPom and 37th Bartorvik.

In Mountain West play, CSU is holding opponents to 67.9 points a game and they are shooting 42.7%.

The Rams have the second most efficient defense on Bartorvik behind only San Diego State and third on KenPom trailing SDSU and Boise State during conference play.

Rocky Road

Winning on the road in the Mountain West has been a struggle across the board, especially for the top seven teams against each other. Top seven road teams are 12-27 against another top seven team

Valuing the Ball

Colorado State did a good job taking care of the basketball in 2022-23. CSU ranked 55th in the nation in turnovers per game at a rate of 11.2 and 14th in assist-to-turnover ratio at 1.48.

Isaiah Stevens was impressive averaging 6.7 assists and an assist-to-turnover ratio of 3.07. Those numbers ranked fourth and sixth in the country.

CSU is back to that formula once again this year with a 1.83 assist-to-turnover ratio that leads the nation and 40th turning the ball over just 10.1 times a game.

Fifteen times this year, the Rams have turned the ball over less than 10 times including a season-low five at Fresno State.

Colorado State has the second best assist percentage in the nation at 65.6% only trailing Kansas (66.5).

Stevens is once again leading the charge with his 3.16 assist-to-turnover ratio that is 16th in the nation and sixth best 7.0 assists per game.

Find the Best Shot

A key to CSU's success in 2022-23 was not forcing bad shots. The Rams shot 48.8% from the field. That led the Mountain West and was ninth in the nation. Colorado State was second in the conference in effective field goal percentage at 55.8%, that put them 11th in the nation.

CSU has continued that trend during the 2023-24 season. The Rams are shooting 49.3% from the field to rank 13th in the nation. Their effective field goal percentage of 56.0% is also 16th the nation.

The Rams offense is the 40th most efficient according to KenPom.

Sharing is Caring

Ball movement and sharing the ball are key components of Niko Medved's offense. The Rams averaged 16.5 assists per game in 2022-23. That ranked second in the Mountain West and 12th nationally.

Good ball movement and taking care of the ball also helped the Rams turn in the 14th best assistto-turnover ratio in the nation at 1.48.

The Rams put this idea on display in the second game of the season when they recorded 37 assists on 42 makes.

The 37 assists set a program record and are the most assists in a game featuring two Division I teams since 2019. It is tied for the 18th most assists ever in an NCAA game.

CSU surpassed the 30 assists mark again when they had 33 against Adams State on 41 makes.

The Rams have recorded 20-plus assists in 12 games and 15-plus, 23 times.

Colorado State is averaging 18.5 assists per game to rank fourth in the nation and have the nations third best assist-to-turnover ratio of 1.83.

Guard Isaiah Stevens is fifth in the nation with 7.2 assists per game.

Out in Transition

CSU has done a good job getting out in transition this season averaging 12.68 fast break points per game. That ranks 53rd in the nation and second in the Mountain West.

The Rams have scored 20-plus fast break points five times this year and topped the 15 point mark, eight times.

Party Like It's 1984

Colorado State picked up their first win over a top 10 team in 39 years when they defeated No. 8/7 Creighton on Thanksgiving Day 69-48. In the win CSU held the Bluejays to just 27.9% shooting. The second lowest mark by an opponent ever.

Talent Evaluators

Head coach Niko Medved and his staff have shown the ability to find talent anywhere.

For the third straight season CSU welcomes a Division II All-American to their roster. Joel Scott, the 2023 Division II Player of the Year and two-time All-American, joins current Ram, Patrick Cartier and former Ram, Chandler Jacobs coming to Fort Collins from the DII ranks.

Little Game of Kickball

Following the game at Wyoming where the Rams blew an 11 point lead in the final minute to lose in overtime, head coach Niko Medved and his staff changed up practice the next day. Instead of dwelling on what happened that Saturday, the team and staff enjoyed a beautiful Sunday in Fort Collins and played a game of kickball to lift spirits.

Colorado State won four straight games following it.

The Injury Bug

The injury bug found Colorado State and latched on like a leach in 2022-23. CSU had a total of 61 games missed by rotation players last season.

In the previous four season's that Coach Niko Medved has been at CSU he had a total of 34 games missed.

Unfortunately for the Rams the bug is lingering again in 2023-24 with injuries to Patrick Cartier, Jalen Lake and Josiah Strong during nonconference play.



Season	Games Missed
2018-19	19
2019-20	4
2020-21	1
2021-22	10
2022-23	61
2023-24	14

Up for the Challenge

Colorado State will face arguably the toughest non-conference schedule in program history in 2023-24. The Rams host key games at Moby Arena against Colorado and Saint Mary's to go with neutral site games against Boston College, Washington and Creighton.

The Rams went 3-1 in those games.

Non-Conference Warriors

Colorado State has become non-conference warriors over the past five seasons. CSU is 42-11 in the regular season non-conference games.

Its 15-game win streak was snapped with the loss at College of Charleston last season.

Season	Record
2019-20	9-4
2020-21	3-1
2021-22	10-0
2022-23	8-5
2023-24	12-1
Total	42-11

Cardiac Rams

Colorado State has a knack for the comeback under head coach Niko Medved.

The three biggest comeback wins in program history have come in the past six years under Medved.

In 2021-22 CSU had four comebacks of 10-plus points including erasing a 20-point deficit in the USVI Paradise Jam Championship game against Northeastern.

CSU's rally from 26 points down at No. 23 San Diego State on Jan. 2, 2021 made history as the largest comeback in both school and Mountain West history. The win was the largest comback win in Division I men's basketball that season and one of just five road comebacks of 26 points of more between two DI opponents in the past 10 years. The previous largest comeback occurred just the year before against Wyoming when the Rams rallied from down 19 in Laramie.

For the second straight year, CSU came back from double figures in there season opener. The Rams over came an 11-point second half deficit to defeat Louisiana Tech 81-73.

The Rams once again trailed by double figures against Wright State early on, but came back from down 11 to win by 28.

CSU's largest comeback of the season came against Air Force on January 16 when they overcame a 12-point deficit. Nique Clifford's layup with 6.0 seconds left forced overtime in which the Rams went on to win 78-69.

It was two straight double digit comebacks when the team earned the 78-75 win over UNLV, after trailing by as much as 10 during the game.

Come-From-10+Behind Wins Under Niko Medved (20)

2018-19		
Sam Houston State	W, 71-65	trailed by 11
2019-20		
at Loyola Marymount	W, 74-64	trailed by 14
vs. Loyola Chicago	W, 61-60	trailed by 14
Nevada	W, 92-91	trailed by 10
at Wyoming	W, 77-70	trailed by 19
ut wyoning	VV, 77 70	truiled by 15
2020-21		
at #23 San Diego State	W, 70-67	trailed by 26
UNLV	W, 74-71	trailed by 13
at Utah State	W, 84-76	trailed by 10
<u>2021-22</u>		
vs. Northeastern	W, 71-61	trailed by 20
Northern Colorado	W, 88-79	trailed by 13
vs. Mississippi State	W, 66-63	trailed by 11
Nevada	W, 77-66	trailed by 10
2022-23	VII 45 40	
Gardner-Webb	W, 65-63	trailed by 13
at UNLV	W, 82-81 (ot)	trailed by 10
at Fresno State	W, 60-57	trailed by 11
2023-24		
Louisiana Tech	W, 81-73	trailed by 11
Wright State	W, 105-77	trailed by 11
Air Force	W, 78-69 (ot)	trailed by 11
UNLV	W, 78-75	trailed by 12
Air Force	W, 82-73	trailed by 10
	, 02 / 3	anca by 10

Medved Moving Up The CSU Charts

Niko Medved continues to work his way up the charts at CSU. He became the fifth coach in program history to win 100 games in Fort Collins when the Rams defeated Washington on December 2. He is also in the top four for win percentage.

By Wins

Coach	Years	Gm	W	L	Pct.
Jim Williams (1955-80)	26	645	352	293	.546
Larry Eustachy (2012-18)	6	195	121	74	.621
Stew Morrill (1992-98)	7	207	121	86	.585
Niko Medved (2018-pres.)	6	187	114	73	.610
Dale Layer (2001-07)	7	209	103	106	.493

By Wins %

Coach	Years	Gm	W	L	Pct.
Boyd Grant (1988-91)	4	127	81	46	.638
Larry Eustachy (2012-18)	6	195	121	74	.621
Ritchie McKay (1999-2000)	2	60	37	23	.617
Niko Medved (2018-pres.)	6	187	114	73	.610

Moby Madness

CSU has a record of 608-250 (.709) all-time at Moby Arena, including 61-15 (.803) the last five years.

2019-20's 12-4 mark had to do with some significant difference in major categories in favor of the Rams, with similarities returning in a 10-1 mark in 2020-21, tying for the fifth-best single-season win percentage in Moby.

2021-22's 14-1 record at home follows a similar trend, as CSU tied for the second best home win percentage.

Colorado State had a 13-game home win streak that extended from the 2020-21 season to the 2021-22. It tied for the fourth-longest in arena history and sixth-longest in program history.

CSU recorded the second most home wins in program history with 15 this season.

Fort Collins 76ers

The Philadelphia 76ers held their three-day training camp inside Moby Arena prior to the start of the 2023-24 season. The Rams were able to take in teams practices while the 76ers were on campus.

What's Ahead

With a win Colorado State advances to the Mountain West Quarterfinals for the fourth straight year where they will face second seed Nevada at 7 p.m. MT / 6 p.m. PT.

Coaches Show

The Coors Light Coaches Show is back again at Lucky Joe's Saloon. Hear from men's and women's head coaches Niko Medved and Ryun Williams each week to get the inside scoop on the teams.

Check CSURams.com and the team's social media channels for dates.



Polls and Metrics

	AP To	p 25				USA Today Coa	iches 1	Гор 2	5		Mountain We	est Ken	Pom	
No.	Team	Rec.	Pts.	Prev.	No.	Team	Rec.	Pts.	Prev.	No.	Team	Rec.	Off.	Def.
1	Houston (52)	28-3	1540	1	1	Houston (29)	28-3	772	1	20	San Diego State	22-9	67	8
2	UConn (6)	28-3	1471	2	2	UConn	28-3	732	2	34	New Mexico	22-9	36	37
3	Purdue (4)	28-3	1453	3	3	Purdue (2)	28-3	728	3	35	Nevada	26-6	42	31
4	North Carolina	25-6	1361	7	4	North Carolina	25-6	671	7	36	Colorado State	22-9	40	35
5	Tennessee	24-7	1291	4	5	Tennessee	24-7	653	4	38	Boise State	22-9	48	28
6	Arizona	24-7	1125	5	6	Creighton	23-8	569	10	44	Utah State	26-5	38	50
7	Iowa State	24-7	1120	6	7	Arizona	24-7	566	5	72	UNLV	19-11	77	86
8	Creighton	23-8	1094	10	8	Iowa State	24-7	546	6	154	Wyoming	15-16	130	196
9	Kentucky	23-8	1018	15	9	Kentucky	23-8	513	13	245	Fresno State	11-20	232	241
10	Marquette	23-8	1011	8	10	Marquette	23-8	487	9	249	San Jose State	9-22	183	298
11	Duke	24-7	976	9	11	Duke	24-7	481	8	259	Air Force	9-21	175	322
12	Auburn	24-7	914	13	12	Auburn	24-7	423	14					
13	Illinois	23-8	802	12	13	Baylor	22-9	387	11					
14	Baylor	22-9	786	11	14	Illinois	23-8	385	12		Mountain \	West N	ET	
15	South Carolina	25-6	567	17	15	Gonzaga	24-6	274	18	No.	Team	Q1	Q2	Q3+
16	Kansas	22-9	558	14	16	South Carolina	25-6	273	16	20	San Diego State	3-9	7-0	10-0
17	Gonzaga	24-6	511	19	17	Kansas	22-9	256	15	23	Boise State	6-4	3-5	11-0
18	Utah State	26-5	486	22	18	Utah State	26-5	249	22	28	New Mexico	2-7	4-1	15-1
19	Alabama	21-10	432	16	19	Alabama	21-10	217	17	31	Nevada	7-5	2-0	16-1
20	BYU	22-9	381	20	20	Saint Mary's	24-7	193	21	32	Utah State	5-4	4-1	15-0
21	Saint Mary's	24-7	306	23	21	BYU	22-9	166	23	36	Colorado State	<i>5-7</i>	4-1	11-1
22	Washington State	23-8	223	18	22	Nevada	26-6	109	NR	75	UNLV	5-4	1-4	11-3
23	Nevada	26-6	223	NR	23	Texas Tech	22-9	104	NR	151	Wyoming	0-10	3-2	10-4
24	Dayton	24-6	155	25	24	Dayton	24-6	103	NR	240	Fresno State	0-10	0-5	10-5
25	Texas Tech	22-9	149	NR	25	Washington State	23-8	82	20	242	San Jose State	0-10	1-3	7-9
										269	Air Force	2-7	0-3	7-11

Receiving Votes: Boise St. 46, South Florida 27, San Diego St. 21, Drake 16, Texas 14, James Madison 14, FAU 11, Florida 8, Princeton 7, Nebraska 6, New Mexico 4, Colorado 2, McNeese St. 2, Colorado St. 1, Wake Forest 1, Indiana St 1 Receiving Votes: Boise State 30; San Diego State 19; James Madison 19; Florida 17; Drake 15; South Florida 11; Nebraska 7; Oklahoma 6; Florida Atlantic 6; Colorado 3; Princeton 1; Northwestern 1; Indiana State 1



Moun	tain	West	Presease	on Poll
Team	(1st P	lace V	otes)	Po

	Team (1st Place Votes)	Points
1	San Diego State (25)	333
2	Boise State (4)	299
3	New Mexico (1)	278
4	Nevada (1)	240
5	Colorado State	218
6	UNLV	199
7	San Jose State	124
8	Fresno State	115
9	Utah State	105
10	Wyoming	74
11	Air Force	61

Mountain West Preseason Team

Name	School	Position
Isaiah Stevens*	Colorado State	G
Tyson Degenhart	Boise State	F
Jamal Mashburn Jr	New Mexico	G
Jaelen House	New Mexico	G
Lamont Butler	San Diego State	G

^{* -} Preseason Player of the Year

Mountain West Player of the Week

Kenan Blacksher, Nevada
Jaedon Ledee, San Diego State
Isaiah Stevens, Colorado State
Isaiah Stevens, Colorado State
Donovan Dent, New Mexico
lan Martinez, Utah State
Jarod Lucas, Nevada
Reese Waters, San Diego State
Great Osobor, Utah State
Great Osobor, Utah State
Sam Griffin, Wyoming
Jaelen House, New Mexico
Max Rice, Boise State
Nick Davidson, Nevada
Jaedon LeDee, San Diego State
Darius Brown II, Utah State
Jarod Lucas, Nevada
Darious Brown II, Utah State

Mountain West Freshman of the Week

Mountail	ii Mest Liesiiiiidii oi file Meel
Nov. 13	Cam Wanyawu, Wyoming
Nov. 20	JT Toppin, New Mexico
Nov. 27	JT Toppin, New Mexico
Dec. 4	Tru Washington, New Mexico
Dec. 11	JT Toppin, New Mexico
Dec. 18	Dedan Thomas Jr., UNLV
Dec. 26	JT Toppin, New Mexico
Jan. 2	None
Jan. 8	Mason Falsvel, Utah State
<u>Jan. 15</u>	JT Toppin, New Mexico
Jan. 22	JT Toppin, New Mexico
Jan. 29	JT Toppin, New Mexico
Feb. 5	Dedan Thomas Jr., UNLV
Feb. 12	Dedan Thomas Jr., UNLV
Feb. 19	JT Toppin, New Mexico
Feb. 26	Mason Falsvel, Utah State
Mar. 4	JT Toppin, New Mexico
Mar. 11	Mason Falsvel, Utah State



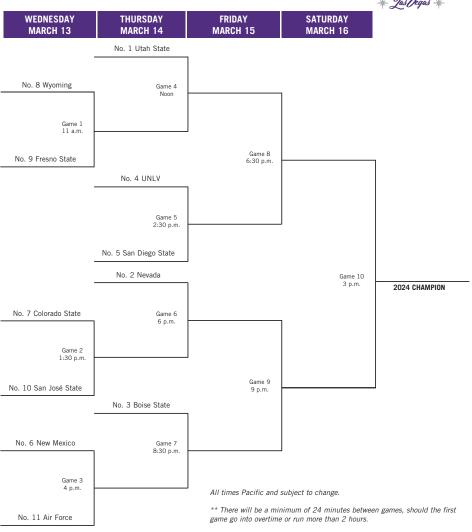
Mountain West Standing

		Conference	Overall	
Place	Team	Record	Record	Streak
1	Utah State	14-4	26-5	W5
2	Nevada	13-5	26-6	W7
	Boise State	13-5	22-9	W1
4	UNLV	12-6	19-11	L1
5	San Diego State	11-7	22-9	L2
6	New Mexico	10-8	22-9	<u>L1</u>
	Colorado State	10-8	22-9	W2
8	Wyoming	8-10	15-16	W2
9	Fresno State	4-14	11-20	L7
10	San Jose State	2-16	9-22	<u>L6</u>
	Air Force	2-16	9-21	L4

2024 MOUNTAIN WEST MEN'S BASKETBALL CHAMPIONSHIP

WEDNESDAY-SATURDAY, MARCH 13-16 THOMAS & MACK CENTER LAS VEGAS, NEVADA





Miscellaneous Stats

		Largest Leads	Paint	Off TOs	2nd Chance	Fastbreak	Bench
Орр	Result	CSU/Opp/Ties/LC	CSU/Opp	CSU/Opp	CSU/Opp	CSU/Opp	CSU/Opp
Tech	W, 81-73	11/11/7/5	38/28	16/9	0/13	21/5	10/33
WSU	W, 105-77	29/11/2/5	46/26	28/7	4/8	28/3	6/26
at UNC	W, 83-64	21/5/3/2	30/28	9/7	5/5	9/6	18/12
UMKC	W, 84-61	24/0/0/0	22/26	17/10	2/13	16/2	29/25
vs BC	W, 86-74	17/2/3/3	40/26	21/19	13/11	13/3	15/9
vs Creigl	n W, 69-48	23/2/2/7	34/20	11/3	7/5	7/0	28/7
CU	W, 88-83	15/1/1/4	26/40	17/9	4/14	12/12	27/13
vs Wash	W, 86-81	9/7/7/15	40/34	14/8	21/17	18/17	34/7
DU	W, 90-80	12/4/7/7	42/28	14/16	12/10	14/9	23/27
SMC	L, 61-64	8/10/4/9	18/22	14/20	8/14	18/3	2/8
CSUP	W, 86-54	32/2/3/2	36/12	31/8	9/3	20/7	18/10
at LMU	W, 76-67	16/2/1/3	36/14	16/8	4/5	13/3	14/24
ASU	W, 106-61	47/0/0/0	42/20	20/10	15/6	24/4	47/23
UNM	W, 76-68	17/7/2/1	32/26	8/15	7/3	12/6	9/7
at USU	L, 72-77	10/9/5/6	36/40	12/9	13/14	9/2	9/13
at BSU	L, 58-65	4/13/2/8	28/20	7/11	8/11	9/0	11/11
AF	W, 78-69 (ot)	9/12/3/4	22/24	24/10	14/16	8/6	25/0
UNLV	W, 78-75	6/10/5/9	28/30	18/10	9/13	15/6	7/18
at Nev	L, 64-77	3/15/3/4	30/26	11/12	7/12	11/5	25/8
at UW	L, 76-79 (ot)	11/6/9/14	28/40	5/16	10/10	8/9	9/8
SDSU	W, 79-71	14/1/0/2	30/22	14/13	10/13	18/12	8/14
at FSU	W, 73-61	15/2/2/4	34/32	16/5	6/7	9/5	11/24
BSU	W, 75-62	15/2/2/2	40/30	10/11	6/6	13/9	23/8
SJSU	W, 66-47	20/2/2/3	38/22	9/4	3/6	12/8	23/1
at SDSU	L, 55-71	14/16/2/4	20/34	6/14	6/11	4/10	4/13
USU	W, 75-55	20/0/1/0	48/26	10/9	18/7	9/4	21/21
at UNM	L, 66-68	5/12/8/9	30/30	5/9	6/9	9/5	15/4
at UNLV	L, 60-66	10/6/9/10	24/22	5/5	6/8	9/8	10/4
Nev	L, 74-77	3/11/1/1	26/14	10/17	9/15	4/7	16/19
UW	W, 70-62	11/2/4/2	30/22	6/13	19/6	10/2	8/22
at AF	W, 82-73	12/10/5/3	34/28	10/10	10/13	8/3	13/19

Streaks

Overall	W2
Unranked teams anywhere	W2
Ranked teams anywhere	W2
Mountain West Opponent	W2
Home	W1
Home MW	W1
Home Nonconference	W2
Home unranked nonconference	W2
Home unranked teams	W1
Home ranked teams	L4
Road	W1
Road MW	W1
Road unranked teams	W1
Road ranked teams	L2
Neutral	W3
Neutral MW	L1
Neutral unranked teams	W3
Neutral ranked teams	W1

Consecutive Games with a Three-Pointer

	Current	Career
Isaiah Stevens	12	14
Josiah Strong		14
Jalen Lake		11
Joel Scott		9
Nique Clifford	1	7
Joe Palmer		7
Javonte Johnson		6
Patrick Cartier	2	6
Taviontae Jackson		2
Rashaan Mbemba		2
Kyan Evans		2

Games Played				
	2023-24	Career		
Isaiah Stevens	31	148		
Joel Scott	31	147		
Patrick Cartier	30	146		
Joe Palmer	31	121		
Josiah Strong	25	118		
Nique Clifford	31	113		
Javonte Johnson	20	106		
Jalen Lake	26	83		
Taviontae Jackson	17	45		
Kyan Evans	31	31		
Rashaan Mbemba	29	29		
Kyle Evans	9	20		
Jack Payne	7	7		
Luke Murphy	3	3		

	Starts	
	Consecutive	Career
Isaiah Stevens	148	148
Joel Scott	108	145
Patrick Cartier	23	133
Nique Clifford	81	81
Josiah Strong	15	67
Javonte Johnson		65
Joe Palmer		42
Jalen Lake		25
Taviontae Jackson		4
Rashaan Mbemba		2

Double-Dig	it Scoring Games 2023-24	
_	2023-24	Career
Joel Scott	25	138
Isaiah Stevens	28	128
Patrick Cartier	19	120
Joe Palmer	5	47
Josiah Strong	7	41
Nigue Clifford	25	40
Javonte Johnson	1	20
Jalen Lake	3	12
Taviontae Jackson	1	6
Rashaan Mbemba	2	2

20+-Point Games 2023-24	Career
2	65
1	46 33
10	33
	17
	<u>5</u>
3	3
	1
	2023-24 2 1 10 3

	10+-Rebound Games 2023-24	Career
Joel Scott	1	46
Joe Palmer		15
Patrick Cartier		10
Nigue Clifford	9	10
Javonte Johnson		1
saiah Stevens		1

	5+-Assist Games 2023-24	Career
Isaiah Stevens	24	82
Patrick Cartier	3	8
Jalen Lake	2	6
Josiah Strong	1	5
Nique Clifford	5	5
Taviontae Jackson		4
Kyan Evans	2	2
Jóel Scott	1	2
Joe Palmer		1

	Double-Doubles 2023-24	Caree
Joel Scott	1	46
Joe Palmer		15
Isaiah Stevens	4	16
Nigue Clifford	7	8
Josiah Strong		1

	3+ Steal Games 2023-24	Career
Patrick Cartier	1	10
Isaiah Stevens	3	10
Joe Palmer		6
Nique Clifford	7	7
Joel Scott	1	5
Josiah Strong		4
Tavionte Jackson	1	4
Javonte Johnson		3

3	+ Three-Pointer Games 2023-24	Career
Isaiah Stevens	9	29
Joshia Strong	1	22
Joe Palmer	3	18
Joel Scott		14
Jalen Lake	3	10
Javonte Johnson		5
Patrick Cartier	3	4
Nique Clifford	3	3

Scoring Lea	iders (Including Lies)	
-	2023-24	Career
Joel Scott	4	70
Patrick Cartier	6	67
Isaiah Stevens	17	57
Joe Palmer		19
Josiah Strong	1	6
Nique Clifford	4	4
Javonte Johnson		2
Jalen Lake	1	2
Rashaan Mbemba	1	1

Rebounding Lead	ders (Including Ties) 2023-24	Career
Joel Scott	11	83
Patrick Cartier	1	47
Joe Palmer	3	28
Nigue Clifford	19	19
Isaíah Stevens		10
Josiah Strong		4
Taviontae Jackson		4
Javonte Johnson		2
Rashaan Mbemba	_2	2
Jalen Lake		1
Kyle Evans		1

s (Including Ties) 2023-24	Caree
27	113
3	16
1	13
1	12
	3
1	7
1	1
	2023-24 27 3 1



2023-24 RAMS' MISCELLANEOUS STATISTICS

	202	3-24		2023-24	1	Medved	Medved	I	2023	3-24		2023-24	ļ	Medved	Medved
	<u>Overall</u>	MW	<u>Home</u>	Road	Neutral	<u>CSU</u>	MW		Overall	MW	<u>Home</u>	Road	<u>Neutral</u>	<u>CSU</u>	MW
Leading at halftime	16-3	7-3	11-0	3-3	2-0	86-15	51-11	When CSU shoots 45%+ FG	20-2	8-2	13-1	4-1	3-0	93-25	51-16
Trailing at halftime	5-5	2-4	4-2	0-3	1-0	27-54	11-33	When CSU shoots below 45% FG	2-7	2-6	2-1	0-6	0-0	20-46	11-30
Tied at halftime	1-1	1-1	0-0	1-1	0-0	2-2	1-2								
								When oppts shoot 45%+ FG	11-2	6-1	7-1	2-1	2-0	34-50	19-32
Leading with five minutes	20-1	8-1	13-0	4-1	3-0	97-6	51-5	When oppts shoot below 45% FG	11-7	4-7	8-1	2-6	1-0	80-22	43-14
Trailing with five minutes left	2-8	2-7	2-2	0-6	0-0	15-65	8-40								
Tied with five minutes left	0-0	0-0	0-0	0-0	0-0	3-1	1-1	When CSU leads in FG%	20-5	9-5	13-1	4-4	3-0	102-18	56-12
								When opponent leads in FG%	2-4	1-3	2-1	0-3	0-0	10-54	4-34
Leading with two minutes left	21-2	9-1	14-1	4-1	3-0	100-5	55-4	When game ends tied in FG%	0-0	0-0	0-0	0-0	0-0	2-0	2-0
Trailing with two minutes left	1-7	1-7	1-1	0-6	0-0	11-66	6-43								
Tied with two minutes left	0-0	0-0	0-0	0-0	0-0	3-1	1-1	When CSU leads in 3FG%	13-3	4-3	9-0	2-3	2-0	80-21	44-11
								When opponent leads in 3FG%	9-6	6-5	6-2	2-4	1-0	32-50	17-35
BY OFFENSE								When game ends tied in 3FG%	0-0	0-0	0-0	0-0	0-0	1-1	1-0
CSU scores 90+ points	3-0	0-0	3-0	0-0	0-0	19-1	7-1								
CSU scores 80-89 points	8-0	1-0	4-0	2-0	2-0	37-4	18-2	When CSU shoots 70%+ FT	19-3	8-2	13-2	3-1	3-0	83-38	46-22
CSU scores 70-79 points	9-3	8-3	7-1	2-2	0-0	40-21	28-15	When CSU shoots below 70% FT	3-6	2-6	2-0	1-6	0-0	31-34	16-24
CSU scores 60-69 points	2-4	1-3	1-1	0-3	1-0	16-29	8-18								
CSU scores 50-59 points	0-2	0-2	0-0	0-2	0-0	2-14	1-8	When CSU leads in FT%	12-4	6-3	8-2	3-2	2-0	72-28	41-16
CSU scores less than 50 points	0-0	0-0	0-0	0-0	0-0	0-4	0-2	When opponent leads in FT%	10-5	4-5	7-0	1-5	1-0	41-43	21-29
								When game ends tied in FT%	0-0	0-0	0-0	0-0	0-0	1-0	0-0
BY DEFENSE								l							
Opp. scores 90+ points	0-0	0-0	0-0	0-0	0-0	2-7	1-3	CSU shoots more free throws	15-1	8-0	12-1	2-0	1-0	86-28	46-14
Opp. scores 80-89 points	3-0	0-0	2-0	0-0	1-0	8-22	3-16	CSU shoots fewer free throws	6-7	2-7	2-0	2-7	2-0	24-42	13-30
Opp. scores 70-79 points	6-5	3-5	4-1	1-4	1-0	32-25	21-20	Same number of free throws	1-0	0-0	1-0	0-0	0-0	4-1	3-1
Opp. scores 60-69 points	9-4	5-3	6-1	3-3	0-0	41-15	16-7	<u> </u>							
Opp. scores 50-59 points	2-0	1-0	2-0	0-0	0-0	24-3	16-1	CSU outrebounds the opponent	12-3	4-3	7-0	2-3	3-0	74-16	44-11
Opp. scores less than 50 points	2-0	1-0	1-0	0-0	1-0	7-0	5-0	CSU is outrebounded	8-6	4-5	6-2	2-4	0-0	35-53	14-33
DV DOINT DIFFERENTIAL								Same number of rebounds	2-0	2-0	2-0	0-0	0-0	3-3	3-2
BY POINT DIFFERENTIAL	2.5	1.4	2.2	0.2	1.0	25 10	12.12	CCI I and a language to the	20.6	0.5	142	4.4	2.0	00.22	40.17
Games decided by 1-5	3-5	1-4	2-2	0-3	1-0	25-19	12-12	CSU leads in assists	20-6	9-5	14-2	4-4	2-0	89-22	48-17
Games decided by 6-10	8-2	5-2	6-0	2-2	0-0	28-17	16-10	Opponent leads in assists	2-2	1-2	1-0	0-2	1-0	22-46	12-27
Games decided by 11-15	3-1	2-1	1-0	1-1	1-0	21-15	14-11	Game ends tied in assists	0-1	0-1	0-0	0-1	0-0	3-5	1-2
Games decided by 16+	8-1	2-1	6-0	1-1	1-0	41-20	20-13	CSU leads in blocks	12.2	6.2	11.0	2.2	0-0	57-19	34-12
BY OVERTIME								Opponent leads in blocks	13-2 7-6	6-2 3-5	11-0 4-1	2-2 1-5	2-0	36-44	20-28
Overtime	1 1	1.1	1.0	0-1	0-0	3-6	3-5	Game ends tied in blocks	7-0 2-1	3-3 1-1	0-1	1-0	2-0 1-0	19-9	20-28 6-6
Double Overtime	1-1 0-0	1-1 0-0	1-0 0-0	0-0	0-0	0-0	0-0	Game ends tied in blocks	2-1	1-1	0-1	1-0	1-0	19-9	0-0
Triple Overtime	0-0	0-0	0-0	0-0	0-0	1-0	0-0	CSU leads in steals	14-4	6-4	10-0	2-4	2-0	66-27	30-18
inple overtime	0-0	0-0	0-0	0-0	0-0	1-0	0-0	Opponent leads in steals	3-4	1-3	1-2	1-2	1-0	38-39	27-22
BY MONTH								Game ends tied in steals	5-1	3-1	4-0	1-1	0-0	10-6	5-6
November	7-0	0-0	4-0	1-0	2-0	29-7	0-0	dame chas tied in stears	5 1	J 1	70	' '	0 0	10 0	3.0
December	5-1	0-0	3-1	1-0	1-0	20-15	2-4	CSU commits less than 12 turnovers	19-6	9-5	13-2	3-4	2-0	67-35	32-24
January	4-4	4-4	4-0	0-4	0-0	28-23	28-23	CSU commits 12 or more turnovers	3-3	1-3	2-0	0-3	1-0	46-37	29-22
February	4-4	4-4	3-1	1-3	0-0	26-15	26-15	C30 commits 12 of more turnovers	3 3	13	20	0.5	10	40 37	27 22
March	2-0	2-0	1-0	1-0	0-0	11-11	6-4	CSU forces 12 or more turnovers	14-4	6-3	11-1	2-3	1-0	74-34	36-21
Mulcii	20	20	10	10	0 0		0 1	CSU forces less than 12 turnovers	8-5	4-5	4-1	2-4	2-0	40-38	26-25
								C30 forces less than 12 tarriovers	0 3	7.5	7.1	2 7	20	10 30	20 23
								Opponent has more turnovers	15-4	5-3	10-1	2-3	3-0	68-23	29-17
								CSU has more turnovers	2-3	2-3	2-1	0-2	0-0	29-42	23-23
								Game ends tied in turnovers	5-1	3-1	3-0	2-1	0-0	17-7	10-5
									- 1	- 1		- '		,	
								Opponent has more fouls	15-2	10-1	12-2	2-0	1-0	85-28	46-18
								CSU has more fouls	4-6	0-6	2-0	0-6	2-0	20-38	12-23
								Game ends tied in fouls	3-0	0-0	1-0	2-0	0-0	9-5	4-4

INSIDE THE GAME

Largest Victory: 45 vs Adams State (12/29/23) Smallest Victory: 3 vs UNLV (1/19/24)

Largest Defeat: 16 at San Diego State (2/13/24) Smallest Defeat: 2 at New Mexico (2/21/24)

Largest Halftime Lead: 21 vs Adams State (12/29/23) Largest Halftime Deficit: 11 vs Nevada (2/27/24)

Most Points in 1st Half: 56 vs Adams State (12/29/23) Fewest Points in 1st Half: 21 at Boise State (1/9/24)

Most Points in 2nd Half: 60 vs Wright State (11/10/23) Fewest Points in 2nd Half: 11 at San Diego State (2/13/24) Most Points Allowed in 1st Half: 44 vs Washington (12/2/23) Fewest Points Allowed in 1st Half: 19 vs Creighton (11/23/23), vs San Jose State (2/9/24)

Most Points Allowed in 2nd Half: 57 vs Colorado (11/29/23) Lowest Points Allowed in 2nd Half: 26 vs Adams State (12/29/23)

Most Points in Overtime:14 vs Air Force (1/16/24) Lowest Points in Overtime: 11 at Wyoming (1/27/24)

Most Points Allowed in Overtime: 14 at Wyoming (1/27/24) Lowest Points Allowed in Overtime: 5 vs Air Force (1/16/24)

Largest Lead in a game won: 47 vs Adams State (12/29/23) Largest Oppt lead in a game won: 12 vs Air Force (1/16/24) Largest Lead in a game lost: 14 at San Diego State (2/13/24) Largest Oppt lead in a game lost: 16 at San Diego State (2/13/24)

Most Lead Changes: 15 vs Washington (12/2/23) Most Ties In a Game: 9 at Wyoming (1/27/24); at UNLV (2/24/24)

Games Led Start to Finish (never trailed):

- Kansas City (11/17/23)
- Adams State (12/29/23)
- Utah State (2/17/24)



The Last Time The Rams Had...

Player score 25 points:

Isaiah Stevens (29), at Air Force, Mar. 9, 2024

Player score 30 points:

Isaiah Stevens (33), at UNLV, Jan. 14, 2023

Player score 35 points:

Isaiah Stevens (35), vs. UNLV, Jan. 28, 2022

Player score 40 points:

Marcus Walker (43), vs. Tennessee State, Nov. 17, 2007

Player grab 15 rebounds:

Nico Carvacho (17), at Wyoming, Feb. 15, 2020

Player grab 20 rebounds:

Nico Carvacho (20), vs. UNLV, March 9, 2019

Player record a double-double:

Nique Clifford (10p, 11r) vs Wyoming, Mar. 2, 2024

Two players record a double-double:

David Roddy (20p, 15r), Isaiah Stevens (12p 10a), vs. Boise State, Jan. 27, 2021

A player record a triple-double:

Never

A player dish out 10 assists:

Isaiah Stevens (11) vs San Jose State, Feb. 9, 2024

A player block five shots:

Stanton Kidd (5), vs. San Diego State, March 13, 2015

A player collect five steals:

Tavi Jackson (5), vs CSU-Pueblo, Dec. 17, 2023

A player hit five+ three-point baskets:

Jalen Lake (5), vs San Diego State, Jan. 18, 2023

A player make 10 free throws:

David Roddy (10-13), vs. Bradley (PJ), Nov. 19, 2021

Two players score 20 points in a game:

Isaiah Stevens (20), Nique Clifford (20) vs San Diego State, Jan. 30, 2024

Three players score 20 points in a game:

Colton Iverson (26), Wes Eikmeier (22) and Dorian Green (20) vs. New Mexico, Feb. 23, 2013

A player hit a last-second shot to win a game (last 30 seconds):

Isaiah Stevens, vs Fresno State (in Las Vegas), Mar. 8, 2023

Two players grab 10 rebounds in a game:

Joel Scott (13) & Nique Clifford (11) at New Mexico, Feb. 21, 2024

Three players grab 10 rebounds in a game:

Emmanuel Omogbo (11), Gian Clavell (10), Nico Carvacho (10) vs San Diego State, Feb. 25, 2017

Five players score in double figures:

Joel Scott (14), Patrick Cartier (14), Isaiah Stevens (12), Nique Clifford (12), Josiah Strong (10) at Fresno State, Feb. 3, 2024

Six players score in double figures:

Isaiah Stevens (24), John Tonje (19), Patrick Cartier (12), James Moors (12), Isaiah Rivera (12), Baylor Hebb (10), vs Peru State, Dec. 11, 2022

Seven players score in double figures:

Patrick Cartier (13), Isaiah Stevens (13), Jalen Lake (12), Nique Clifford (11), Joe Palmer (11), Joel Scott (10), Javonte Johnson (10) vs Adams State, Dec. 29, 2023

A player play an entire game:

Isaiah Stevens (40), at San Diego State, Jan. 4, 2021

The Last Time CSU...

Scored 100 points or more:

Dec. 29, 2023 -- CSU 106, Adams State 61

Scored less than 50 points:

Feb. 28, 2023 -- San Jose State 63, CSU 46

Scored less than 50 points and won:

Dec. 5, 2007 -- CSU 44, Denver 40

Allowed 100 points:

Dec. 21, 2019 -- CSU 111, at Tulsa 104 (3ot)

Held an opponent to less than 40 points:

Nov. 21, 1999 -- CSU 73, Seattle University 31

Held an opponent to less than 50 points:

Feb. 9, 2024 -- CSU 66, San Jose State 47

Had 50+ rebounds:

Feb. 15, 2020 -- at Wyoming (52)

Had 25+ assists:

Dec. 29, 2023 -- vs Adams State (33)

Had 10+ steals:

Jan. 30, 2024 -- vs San Diego State (11)

Held an opponent to less than 25% shooting:

Jan. 17, 2015, at San José State (20.8)

Shot better than 70% from the field:

Dec. 15, 2001, vs. Denver (.710)

Shot under 30% from the field:

Jan. 8, 2022, at San Diego State (12-43, .279)

Shot better than 90% from the free throw line:

Feb. 3, 2024, at Fresno State (8-8, 1.000%)

Attempted 40 free throws:

Mar. 9, 2024, at Air Force (27-41, .659)

Made 10 3-Pointers:

Jan. 27, 2024, at Wyoming (10-29, .345)

Won an overtime game:

Jan. 16, 2024 -- CSU 78, vs Air Force 69 (OT)

Lost an overtime game:

Jan. 27, 2024 -- at Wyoming 79, CSU 76 (OT)

Played a double-overtime game:

Dec. 21, 2019 -- CSU 111, at Tulsa 104 (3OT)

Played a triple-overtime game:

Dec. 21, 2019 -- CSU 111, at Tulsa 104 (3OT)

Defeated a Top 25 Team:

Nov. 23, 2023 -- CSU 69, Creighton 48

Had a 30-point win:

Dec. 17, 2023 - CSU 86, CSU-Pueblo 54

Had a 40-point win:

Dec. 29, 2023 - CSU 106, Adams State 61

Had a 50-point win:

Jan. 14, 2015 -- CSU 98, Nevada 42

Won Back-to-Back Road Games:

Nov. 14, 2023 at Northern Colorado (83-64), Dec. 22, 2023 at LMU (76-67)

Had a Double-Figure Victory Over MW Team:

Feb. 17, 2024 vs Utah State (75-55)



2023-24 COLORADO STATE STARTING LINEUPS

							Points Sc	ored
Opponent	Score	Guard	Guard	Guard	Forward	Center	Starters	Bench
Louisiana Tech	81-73	Stevens	Strong	Clifford	Scott	Cartier	71	10
Wright State	105-77	Stevens	Strong	Clifford	Scott	Cartier	79	26
at Northern Colorado	83-64	Stevens	Strong	Clifford	Scott	Cartier	65	18
Kansas City	84-61	Stevens	Strong	Clifford	Scott	Cartier	55	29
vs Boston College	86-74	Stevens	Strong	Clifford	Scott	Cartier	71	15
vs Creighton	69-48	Stevens	Strong	Clifford	Scott	Cartier	41	28
Colorado	88-83	Stevens	Strong	Clifford	Scott	Mbemba	61	27
vs Washington	86-81	Stevens	Strong	Clifford	Scott	Mbemba	52	34
Denver	90-80	Stevens	Palmer	Clifford	Scott	Cartier	67	23
Saint Mary's	61-64	Stevens	Palmer	Clifford	Scott	Cartier	59	2
CSU-Pueblo	86-54	Stevens	Jackson	Clifford	Scott	Cartier	68	18
at LMU	76-67	Stevens	Jackson	Clifford	Scott	Cartier	62	14
Adams State	106-61	Stevens	Lake	Clifford	Scott	Cartier	59	47
New Mexico	76-68	Stevens	Lake	Clifford	Scott	Cartier	67	9
at Utah State	72-77	Stevens	Lake	Clifford	Scott	Cartier	63	9
at Boise State	58-65	Stevens	Lake	Clifford	Scott	Cartier	47	11
Air Force	78-69 (ot)	Stevens	Strong	Clifford	Scott	Cartier	53	25
UNLV	78-75	Stevens	Strong	Clifford	Scott	Cartier	71	7
at Nevada	64-77	Stevens	Strong	Clifford	Scott	Cartier	39	25
at Wyoming	76-79 (ot)	Stevens	Strong	Clifford	Scott	Cartier	67	9
San Diego State	79-71	Stevens	Strong	Clifford	Scott	Cartier	71	8
at Fresno State	73-61	Stevens	Strong	Clifford	Scott	Cartier	62	11
Boise State	75-62	Stevens	Strong	Clifford	Scott	Cartier	52	23
San Jose State	66-47	Stevens	Strong	Clifford	Scott	Cartier	43	23
at San Diego State	55-71	Stevens	Strong	Clifford	Scott	Cartier	51	4
Utah State	75-55	Stevens	Strong	Clifford	Scott	Cartier	54	21
at New Mexico	66-68	Stevens	Strong	Clifford	Scott	Cartier	41	15
at UNLV	60-66	Stevens	Strong	Clifford	Scott	Cartier	50	10
Nevada	74-77	Stevens	Strong	Clifford	Scott	Cartier	58	16
Wyoming	70-62	Stevens	Strong	Clifford	Scott	Cartier	62	8
at Air Force	82-73	Stevens	Strong	Clifford	Scott	Cartier	69	13
Totals							1840	538
							(77.4%)	(22.6%)

^{*} Started an additional guard

2023-24 Rams Starting Lineups

Stevens	Strong	Clifford	Scott	Cartier	14-6
Stevens	Strong	Clifford	Scott	Mbemba	2-0
Stevens	Palmer	Clifford	Scott	Cartier	1-1
Stevens	Jackson	Clifford	Scott	Cartier	2-0
Stevens	Lake	Clifford	Scott	Cartier	2-2

^{*}Started additional guard



N KYAN **EVANS**

Freshman | Guard | 6-2 | 175 Kansas City, Mo. | Stanly HS



Career Highs

7, two times (last vs Adams State, 12/29/23) **Rebounds**

5 vs Washington (12/2/23)

Field Goals 3 vs Adams State (12/29/23)

Field Goal Attempts

8 vs Adams State (12/29/23) 3pt. Field Goals

2 vs CSU-Pueblo (12/17/23)

3pt. Field Goal Attempts 4, three times (last vs Adams State, 12/29/23)

Free Throws

4 vs Denver (12/6/23) Free Throw Attempts

8 vs Denver (12/6/23)

Assists

5, two times (last at LMU, 12/22/23) Blocks

1 vs Saint Mary's (12/9/23)

Steals

2, two times (last vs Adams State, 12/29/23)

Minutes 26 vs CSU-Pueblo (12/17/23)

Season Highs

Points

7, two times (last vs Adams State, 12/29/23) **Rebounds**

5 vs Washington (12/2/23)

Field Goals 3 vs Adams State (12/29/23)

Field Goal Attempts

8 vs Adams State (12/29/23) 3pt. Field Goals

2 vs CSU-Pueblo (12/17/23)

3pt. Field Goal Attempts 4, three times (last vs Adams State, 12/29/23)

Free Throws

4 vs Denver (12/6/23) Free Throw Attempts

8 vs Denver (12/6/23)

Assists 5, two times (last at LMU, 12/22/23)

Blocks

1 vs Saint Mary's (12/9/23)

Steals

2, two times (last vs Adams State, 12/29/23)

Minutes 26 vs CSU-Pueblo (12/17/23)

Game by Game

				Tot	al	3-Point	ers	Free th	rows	-	Rebo	unds	5							
Opponent	Date	GS	MIN	FG-FGA	PCT	3FG-3FGA	PCT	FT-FTA	PCT	OFF	DEF	тот	AVG	PF	Α	то	BLK	STL	PTS	AVG
Louisiana Tech	11/06/2023		04:22	1-2	.500	0-0	.000	0-0	.000	0	1	1	1.0	1	0	0	0	1	2	2.0
Wright St.	11/10/2023		10:37	2-4	.500	1-2	.500	0-0	.000	0	0	0	0.5	2	1	0	0	0	5	3.5
at Northern Colo.	11/14/2023		05:41	1-1	1.000	0-0	.000	0-0	.000	0	1	1	0.7	0	1	1	0	0	2	3.0
Kansas City	11/17/2023		09:20	2-2	1.000	0-0	.000	0-0	.000	0	0	0	0.5	0	3	0	0	0	4	3.3
vs Boston College	11/22/2023		07:20	1-1	1.000	0-0	.000	0-0	.000	0	0	0	0.4	1	2	3	0	2	2	3.0
vs Creighton	11/23/2023		16:50	1-1	1.000	0-0	.000	2-2	1.000	0	2	2	0.7	3	0	1	0	1	4	3.2
Colorado	11/29/2023		07:08	0-0	.000	0-0	.000	0-0	.000	0	0	0	0.6	2	0	0	0	0	0	2.7
vs Washington	12/02/2023		24:09	1-5	.200	1-4	.250	2-2	1.000	0	5	5	1.1	2	2	1	0	1	5	3.0
Denver	12/06/2023		21:13	1-1	1.000	1-1	1.000	4-8	.500	0	2	2	1.2	0	2	2	0	0	7	3.4
Saint Mary's (CA)	12/09/2023		17:27	0-2	.000	0-2	.000	0-0	.000	0	1	1	1.2	0	2	1	1	1	0	3.1
CSU Pueblo	12/17/2023		26:28	2-4	.500	2-4	.500	0-0	.000	0	3	3	1.4	0	5	3	0	1	6	3.4
at LMU (CA)	12/22/2023		25:19	0-3	.000	0-2	.000	0-0	.000	0	3	3	1.5	1	5	2	0	0	0	3.1
Adams St.	12/29/2023		20:45	3-8	.375	1-4	.250	0-0	.000	1	3	4	1.7	2	3	0	0	2	7	3.4
New Mexico	01/02/2024		05:21	1-1	1.000	0-0	.000	2-2	1.000	0	0	0	1.6	0	0	0	0	0	4	3.4
at Utah St.	01/06/2024		04:10	0-2	.000	0-1	.000	0-0	.000	0	0	0	1.5	0	0	0	0	0	0	3.2
at Boise St.	01/09/2024		05:36	0-1	.000	0-1	.000	0-0	.000	0	1	1	1.4	1	0	1	0	0	0	3.0
Air Force	01/16/2024		05:06	0-1	.000	0-1	.000	0-0	.000	0	0	0	1.4	0	0	0	0	0	0	2.8
UNLV	01/19/2024		01:51	0-0	.000	0-0	.000	0-0	.000	0	1	1	1.3	0	0	0	0	0	0	2.7
at Nevada	01/24/2024		03:17	0-0	.000	0-0	.000	0-0	.000	0	0	0	1.3	0	0	1	0	0	0	2.5
at Wyoming	01/27/2024		03:01	0-0	.000	0-0	.000	0-0	.000	0	0	0	1.2	1	0	1	0	0	0	2.4
San Diego St.	01/30/2024		03:30	0-0	.000	0-0	.000	2-2	1.000	0	0	0	1.1	0	0	0	0	0	2	2.4
at Fresno St.	02/03/2024		05:12	0-0	.000	0-0	.000	0-0	.000	0	1	1	1.1	1	1	0	0	0	0	2.3
Boise St.	02/06/2024		04:34	0-0	.000	0-0	.000	0-0	.000	0	1	1	1.1	1	0	0	0	0	0	2.2
San Jose St.	02/09/2024		07:06	1-2	.500	1-2	.500	0-0	.000	0	1	1	1.1	0	0	1	0	1	3	2.2
at San Diego St.	02/13/2024		05:18	0-0	.000	0-0	.000	0-0	.000	0	0	0	1.1	1	1	0	0	1	0	2.1
Utah St.	02/17/2024		07:53	0-0	.000	0-0	.000	0-0	.000	0	0	0	1.0	0	0	1	0	0	0	2.0
at New Mexico	02/21/2024		03:28	0-0	.000	0-0	.000	0-0	.000	0	1	1	1.0	1	0	0	0	0	0	2.0
at UNLV	02/24/2024		04:41	0-1	.000	0-0	.000	0-1	.000	0	0	0	1.0	2	0	0	0	0	0	1.9
Nevada	02/27/2024		03:31	0-0	.000	0-0	.000	0-0	.000	1	0	1	1.0	0	0	1	0	0	0	1.8
Wyoming	03/02/2024		04:24	1-1	1.000	1-1	1.000	0-0	.000	0	1	1	1.0	1	0	0	0	0	3	1.9
at Air Force	03/09/2024		02:41	0-0	.000	0-0	.000	0-0	.000	0	0	0	1.0	1	0	0	0	0	0	1.8
Totals		0	277:19	18-43	.419	8-25	.320	12-17	.706	2	28	30	1.0	24	28	20	1	11	56	1.8

Player Averages

Games Played	Minutes/ game	Points/ game	FG Pct	3FG Pct	FT Pct	Rebounds/ game	Assists/ game	Turnovers/ game	Assist/Turnover ratio	Steals/ game	Blocks/ game
31	8.9	1.8	41.9	32.0	70.6	1.0	0.9	0.6	1.4	0.4	0.0

				Field G	oals	3-Poi	nt	F-Thr	ows	F	Rebo	unds	:						Scor	ring
SEASON	TEAM	GP-GS	MIN/AVG	FG-FGA	FG%	3FG-3FGA	3FG%	FT-FTA	FT%	OFF	DEF	тот.	AVG	PF-FO	Α	то	BLK	STL	PTS	AVG
2023-24	CSU	31-0	277/8.9	18-43	.419	8-25	.320	12-17	.706	2	28	30	1.0	24-0	28	20	1	11	56	1.8
TOT	AL	31-0	277/8.9	18-43	.419	8-25	.320	12-17	.706	2	28	30	1.0	24-0	28	20	1	11	56	1.8





JOEL SCOTT

Graduate | Forward | 6-7 | 225 Monument, Colo. | Black Hills St.

Career Highs

Points

50 vs Western Colorado (12/3/21) **Rebounds**

20 at Colorado School of Mines (12/10/22)

Field Goals 19 vs Western Colorado (12/3/21)

Field Goal Attempts

28 vs Western Colorado (12/3/21) **3pt. Field Goals**

4, three times (last vs New Mexico Highlands, 3/1/22)

3pt. Field Goal Attempts 7, two times (last vs Arkansas-Fort Smith, 11/11/22)

Free Throws

12 vs Regis (3/5/22) Free Throw Attempts

16, two times (last at Air Force, 3/9/24) Assists

6, two times (last at Fresno State, 2/4/24)

Blocks 4, three times (last at CSU Pueblo, 1/21/23)

Steals 4, two times (last vs Fort Lewis, 3/12/23)

Minutes

42 at Colorado School of Mines (12/10/22)

Season Highs

20, two times (last vs Wyoming, 3/2/24) **Rebounds**

13 at New Mexico (2/21/24)

Field Goals 8 vs Wyoming (3/2/24)

Field Goal Attempts 15 vs Wyoming (3/2/24)
3pt. Field Goals

2, two times (last at Fresno State, 2/4/24) 3pt. Field Goal Attempts 4 at Northern Colorado (11/14/23)

Free Throws

8, four times (last at Air Force, 3/9/24)

Free Throw Attempts

16 at Air Force (3/9/24)

Assists 6 at Fresno State (2/4/24)

Blocks

3 vs Adams State (last vs Adams State, 12/29/23)

Steals

3 vs Kansas City (11/14/23)

Minutes

34, two times (last vs Air Force, 1/16/24)

Game by Game

-				Tota	ıl	3-Pointe	ers	Free th	rows		Rebo	unds								
Opponent	Date	GS	MIN	FG-FGA	PCT	3FG-3FGA	PCT	FT-FTA	PCT	OFF	DEF	тот	AVG	PF	Α	то	BLK	STL	PTS	AVG
Louisiana Tech	11/06/2023	*	31:50	6-9	.667	1-2	.500	5-6	.833	0	4	4	4.0	2	0	1	2	0	18	18.0
Wright St.	11/10/2023	*	24:48	7-10	.700	1-3	.333	2-4	.500	0	9	9	6.5	1	2	1	1	1	17	17.5
at Northern Colo.	11/14/2023	*	30:31	6-10	.600	1-4	.250	7-12	.583	2	4	6	6.3	4	3	2	2	1	20	18.3
Kansas City	11/17/2023	*	28:25	2-2	1.000	0-0	.000	8-12	.667	0	6	6	6.3	4	3	1	0	3	12	16.8
vs Boston College	11/22/2023	*	30:27	6-14	.429	0-3	.000	2-3	.667	2	5	7	6.4	3	3	0	0	2	14	16.2
vs Creighton	11/23/2023	*	25:50	2-8	.250	1-3	.333	1-2	.500	2	7	9	6.8	2	1	1	2	1	6	14.5
Colorado	11/29/2023	*	31:50	5-8	.625	0-1	.000	5-6	.833	1	4	5	6.6	1	1	1	2	2	15	14.6
vs Washington	12/02/2023	*	34:28	5-10	.500	1-3	.333	6-8	.750	4	4	8	6.8	2	2	1	0	2	17	14.9
Denver	12/06/2023	*	30:29	4-7	.571	0-1	.000	3-4	.750	3	4	7	6.8	1	0	1	1	0	11	14.4
Saint Mary's (CA)	12/09/2023	*	26:51	0-4	.000	0-2	.000	2-2	1.000	2	3	5	6.6	3	1	0	0	0	2	13.2
CSU Pueblo	12/17/2023	*	19:50	4-6	.667	0-1	.000	3-4	.750	1	3	4	6.4	4	3	2	1	1	11	13.0
at LMU (CA)	12/22/2023	*	25:35	2-6	.333	0-0	.000	2-2	1.000	1	2	3	6.1	2	0	2	0	1	6	12.4
Adams St.	12/29/2023	*	19:15	5-6	.833	0-0	.000	0-3	.000	1	1	2	5.8	3	1	3	3	1	10	12.2
New Mexico	01/02/2024	*	24:27	5-11	.455	0-2	.000	0-0	.000	3	4	7	5.9	2	0	0	1	2	10	12.1
at Utah St.	01/06/2024	*	27:35	2-7	.286	0-1	.000	2-4	.500	0	4	4	5.7	2	0	1	1	0	6	11.7
at Boise St.	01/09/2024	*	25:19	2-5	.400	0-0	.000	1-4	.250	2	5	7	5.8	1	0	2	0	1	5	11.3
Air Force	01/16/2024	*	33:49	2-3	.667	1-2	.500	8-10	.800	4	3	7	5.9	1	1	1	2	1	13	11.4
UNLV	01/19/2024	*	29:06	7-9	.778	0-1	.000	0-0	.000	1	2	3	5.7	1	1	0	0	1	14	11.5
at Nevada	01/24/2024	*	26:52	4-8	.500	0-0	.000	2-2	1.000	3	2	5	5.7	3	1	1	2	0	10	11.4
at Wyoming	01/27/2024	*	32:14	6-10	.600	0-1	.000	3-5	.600	2	6	8	5.8	3	1	2	2	0	15	11.6
San Diego St.	01/30/2024	*	30:22	4-7	.571	2-3	.667	5-10	.500	2	1	3	5.7	2	2	2	0	1	15	11.8
at Fresno St.	02/03/2024	*	30:11	6-8	.750	2-3	.667	0-0	.000	1	5	6	5.7	1	6	1	0	0	14	11.9
Boise St.	02/06/2024	*	26:57	4-6	.667	0-1	.000	5-6	.833	2	4	6	5.7	3	2	0	1	2	13	11.9
San Jose St.	02/09/2024	*	28:09	6-10	.600	0-0	.000	0-0	.000	1	5	6	5.7	1	1	1	1	0	12	11.9
at San Diego St.	02/13/2024	*	17:17	1-3	.333	0-0	.000	2-2	1.000	3	3	6	5.7	5	1	1	0	1	4	11.6
Utah St.	02/17/2024	*	28:08	7-9	.778	0-1	.000	3-4	.750	2	6	8	5.8	4	2	0	0	1	17	11.8
at New Mexico	02/21/2024	*	31:14	5-12	.417	0-1	.000	8-9	.889	3	10	13	6.1	0	0	0	1	0	18	12.0
at UNLV	02/24/2024	*	29:13	5-8	.625	0-1	.000	3-5	.600	1	6	7	6.1	4	1	1	0	1	13	12.1
Nevada	02/27/2024	*	32:30	6-10	.600	0-0	.000	3-4	.750	0	5	5	6.1	2	2	1	2	0	15	12.2
Wyoming	03/02/2024	*	31:23	8-15	.533	1-3	.333	3-5	.600	3	2	5	6.0	3	1	0	1	0	20	12.4
at Air Force	03/09/2024	*	32:22	4-6	.667	0-2	.000	8-16	.500	1	2	3	5.9	2	0	1	2	0	16	12.5
Totals		31	877:16	138-247	.559	11-45	.244	102-154	.662	53	131	184	5.9	72	42	31	30	26	389	12.5

Player Averages

Games Played	Minutes/ game	Points/ game	FG Pct	3FG Pct	FT Pct	Rebounds/ game	Assists/ game	Turnovers/ game	Assist/Turnover ratio	Steals/ game	Blocks/ game
31	28.3	12.5	55.9	24.4	66.2	5.9	1.4	1.0	1.4	0.8	1.0



				Field Go	als	3-Poi	nt	F-Thro	ws		Reb	ounds							Sco	ring
SEASON	TEAM	GP-GS	MIN/AVG	FG-FGA	FG%	3FG-3FGA	3FG%	FT-FTA	FT%	OFF	DEF	TOT	AVG	PF-FO	Α	TO	BLK	STL	PTS	AVG
2019-20	BHSU	29-28	884/30.5	196-326	.601	34-70	.486	80-110	.727	47	126	173	6.0	79-1	33	49	14	15	506	17.4
2020-21	BHSU	18-17	555/30.8	143-237	.603	18-60	.300	69-94	.734	23	104	127	7.1	52-1	32	43	9	11	373	20.7
2021-22	BHSU	34-34	1229/36.1	291-475	.613	36-93	.387	169-231	.732	63	299	362	10.6	63-0	53	66	38	29	787	23.1
2022-23	BHSU	35-35	1162/33.2	290-478	.607	38-95	.400	187-258	.725	63	274	337	9.6	82-1	51	66	40	31	805	23.0
2023-24	CSU	31-31	877/28.3	138-247	.559	11-45	.244	102-154	.662	53	131	184	5.9	72-1	42	31	30	26	389	12.5
TOTAL FO	OR CSU	31-31	877/28.3	138-247	.559	11-45	.244	102-154	.662	53	131	184	5.9	72-1	42	31	30	26	389	12.5
TOT	AL	147-145	4707/32.0	1058-1763	.600	137-363	.377	607-847	.717	249	934	1183	8.0	348-4	211	255	131	112	2860	19.5





TAVI JACKSON

Sophomore | Guard | 6-2 | 165 Las Vegas, Nev. | Las Vegas HS

Career Highs

Points

16 vs Mississippi Valley State (11/26/22) **Rebounds**

8 at Fresno State (2/18/23)

Field Goals 6 vs Weber State (11/14/22)

Field Goal Attempts

7 vs Weber State (11/14/22) 3pt. Field Goals

2, two times (last vs CSU-Pueblo, 12/17/23) **3pt. Field Goal Attempts** 3, two times (last vs Mississippi Valley State, 11/26/22)

Free Throws

7, two times (last vs CSU-Pueblo, 12/17/23)

Free Throw Attempts 8, two times (last vs CSU-Pueblo, 12/17/23)

Assists 7 vs Peru State (12/11/22)

Blocks

1, six times (last vs New Mexico, 1/4/24)

Steals

5, two times (last vs CSU-Pueblo, 12/17/23) Minutes

29, two times (last vs Peru State, 12/11/22)

Season Highs

Points 13 vs CSU-Pueblo (12/17/23)

Rebounds

4, two times (last vs CSU-Pueblo, 12/17/23)

Field Goals

3, two times (last vs Adams State, 12/29/23)

Field Goal Attempts

4 vs Denver (12/6/23)

3pt. Field Goals

2, two times (last vs Adams State, 12/29/23)

3pt. Field Goal Attempts
2, three times [last vs Adams State, 12/29/23]

Free Throws

7 vs CSU-Pueblo (12/17/23) Free Throw Attempts

8 vs CSU-Pueblo (12/17/23)

Assists

3, two times (last at LMU, 12/22/23)

Blocks

1, two times (last vs New Mexico, 1/2/24)

Steals

5 vs CSU-Pueblo (12/17/23)

Minutes 22 vs CSU-Pueblo (12/17/23)

Game by Game

_				Tot	al	3-Point	ers	Free th	nrows	ı	Rebo	unds	5							
Opponent	Date	GS	MIN	FG-FGA	PCT	3FG-3FGA	PCT	FT-FTA	PCT	OFF	DEF	тот	AVG	PF	Α	тο	BLK	STL	PTS	AVG
vs Washington	12/02/2023		01:04	0-0	.000	0-0	.000	0-0	.000	0	0	0	0.0	0	0	0	0	0	0	0.0
Denver	12/06/2023		12:41	3-4	.750	0-0	.000	0-0	.000	1	3	4	2.0	1	2	0	1	1	6	3.0
Saint Mary's (CA)	12/09/2023		18:55	0-1	.000	0-0	.000	0-0	.000	0	2	2	2.0	3	3	0	0	0	0	2.0
CSU Pueblo	12/17/2023	*	21:49	2-2	1.000	2-2	1.000	7-8	.875	2	2	4	2.5	3	2	1	0	5	13	4.8
at LMU (CA)	12/22/2023	*	17:54	0-3	.000	0-2	.000	0-0	.000	1	1	2	2.4	4	3	1	0	0	0	3.8
Adams St.	12/29/2023		16:16	3-3	1.000	2-2	1.000	0-0	.000	0	2	2	2.3	1	1	1	0	0	8	4.5
New Mexico	01/02/2024		10:02	0-0	.000	0-0	.000	0-0	.000	0	3	3	2.4	1	1	1	1	2	0	3.9
at Utah St.	01/06/2024		07:41	1-2	.500	0-0	.000	0-0	.000	0	1	1	2.3	1	0	0	0	0	2	3.6
at Boise St.	01/09/2024		03:56	0-1	.000	0-0	.000	0-0	.000	1	0	1	2.1	1	0	1	0	0	0	3.2
Air Force	01/16/2024		06:49	0-0	.000	0-0	.000	4-4	1.000	0	0	0	1.9	0	1	2	0	0	4	3.3
UNLV	01/19/2024		05:00	0-0	.000	0-0	.000	0-0	.000	0	0	0	1.7	0	0	0	0	0	0	3.0
at Nevada	01/24/2024		01:59	0-1	.000	0-1	.000	0-0	.000	0	0	0	1.6	0	0	0	0	0	0	2.8
at San Diego St.	02/13/2024		01:00	0-0	.000	0-0	.000	0-0	.000	0	0	0	1.5	0	0	0	0	0	0	2.5
Utah St.	02/17/2024		04:52	1-1	1.000	0-0	.000	0-0	.000	1	2	3	1.6	1	0	0	0	1	2	2.5
at UNLV	02/24/2024		01:48	0-1	.000	0-0	.000	0-0	.000	0	0	0	1.5	0	0	0	0	0	0	2.3
Wyoming	03/02/2024		05:26	1-1	1.000	1-1	1.000	0-0	.000	0	1	1	1.4	2	1	0	0	0	3	2.4
at Air Force	03/09/2024		06:08	0-0	.000	0-0	.000	0-0	.000	0	1	1	1.4	1	0	0	0	0	0	2.2
Totals		2	143:19	11-20	.550	5-8	.625	11-12	.917	6	18	24	1.4	19	14	7	2	9	38	2.2

Player Averages

. iaye. r	.vc.ugcs										
Games Played	Minutes/ game	Points/ game	FG Pct	3FG Pct	FT Pct	Rebounds/ game	Assists/ game	Turnovers/ game	Assist/Turnover ratio	Steals/ game	Blocks/ game
17	8.4	2.2	55.0	62.5	91.7	1.4	0.8	0.4	2.0	0.5	0.1



							Jaice	Juan	3											
				Field G	ioals	3-Poi	nt	F-Thr	ows		Rebo	ounds	;						Scoi	ring
SEASON	TEAM	GP-GS	MIN/AVG	FG-FGA	FG%	3FG-3FGA	3FG%	FT-FTA	FT%	OFF	DEF	TOT	AVG	PF-FO	Α	то	BLK	STL	PTS	AVG
2022-23	CSU	28-2	577/20.6	49-101	.485	10-32	.313	18-26	.692	21	77	98	3.5	72-1	67	43	4	29	126	4.5
2023-24			143/8.4	11-20	.550	5-8	.625	11-12	.917	6	18	24	1.4	19-0	14	7	2	9	38	2.2
ТОТ	AL	45-4	721/16.0	60-121	.496	15-40	.375	29-38	.763	27	95	122	2.7	91-1	81	50	6	38	164	3.6





JOSIAH STRONG

Graduate | Guard | 6-4 | 195 Brooklyn Park, Minn. | Champlin Park HS

Career Highs

Points

26 at Chicago Sate (12/11/21) Rebounds

6, eight times (last vs Creighton 11/23/23)

Field Goals 8, three times (last vs Ball State, 12/18/21)

Field Goal Attempts

15, two times (last vs Bradley, 1/20/21)

3pt. Field Goals

6, two times (last vs Ball State, 12/18/21) **3pt. Field Goal Attempts** 10, two times (last vs Northern Iowa, 2/15/22)

Free Throws

6, three times (last vs Washington, 12/2/23) Free Throw Attempts

8 vs Washington (12/2/23) Assists

11 vs Greenville (12/2/20)

Blocks 2, two times (last vs Valparaiso, 1/23/21)

Steals

4 vs Bradley (1/20/21)

Minutes

43 vs Northern Iowa (2/27/21)

Season Highs

Points 16 points vs Washington (12/2/23)

Rebounds

6 vs Creighton (11/23/23) Field Goals

6 vs Boston College (11/22/23)

Field Goal Attempts

12 at San Diego State (2/13/24) **3pt. Field Goals**

3 at San Diego State (2/13/24)
3pt. Field Goal Attempts
7 at San Diego State (2/13/24)

Free Throws

6 vs Washington (12/2/23) Free Throw Attempts

8 vs Washington (12/2/23)

Assists 5 vs Washington (12/2/23)

Blocks

1 three times, (last vs Wyoming, 3/2/24)

Steals

2 vs Colorado (11/29/23)

Minutes

33, two times (last at UNLV, 2/24/24)

Game by Game

				Tota	al	3-Point	ers	Free th	irows		Rebo	unds	5							
Opponent	Date	GS	MIN	FG-FGA	PCT	3FG-3FGA	PCT	FT-FTA	PCT	OFF	DEF	тот	AVG	PF	Α	то	BLK	STL	PTS	AVG
Louisiana Tech	11/06/2023	*	28:09	3-5	.600	0-2	.000	2-2	1.000	0	2	2	2.0	0	1	0	0	0	8	8.0
Wright St.	11/10/2023	*	28:54	2-7	.286	0-4	.000	0-0	.000	0	3	3	2.5	2	3	4	0	0	4	6.0
at Northern Colo.	11/14/2023	*	20:11	1-6	.167	0-5	.000	0-0	.000	0	3	3	2.7	0	2	0	0	0	2	4.7
Kansas City	11/17/2023	*	24:07	4-8	.500	2-4	.500	0-2	.000	1	0	1	2.3	2	4	1	0	0	10	6.0
vs Boston College	11/22/2023	*	26:24	6-7	.857	2-3	.667	1-1	1.000	1	1	2	2.2	3	0	0	0	0	15	7.8
vs Creighton	11/23/2023	*	27:42	4-8	.500	0-2	.000	1-1	1.000	0	6	6	2.8	0	1	2	0	1	9	8.0
Colorado	11/29/2023	*	26:17	1-4	.250	0-2	.000	2-2	1.000	0	2	2	2.7	4	1	0	0	2	4	7.4
vs Washington	12/02/2023	*	33:17	4-9	.444	2-6	.333	6-8	.750	2	3	5	3.0	1	5	0	0	0	16	8.5
at Utah St.	01/06/2024		18:30	2-5	.400	0-2	.000	0-0	.000	2	1	3	3.0	2	3	0	0	1	4	8.0
at Boise St.	01/09/2024		19:42	4-6	.667	1-3	.333	0-0	.000	1	1	2	2.9	4	2	0	0	1	9	8.1
Air Force	01/16/2024	*	25:50	3-7	.429	2-5	.400	0-0	.000	0	2	2	2.8	4	2	0	0	0	8	8.1
UNLV	01/19/2024	*	28:41	3-6	.500	1-3	.333	1-2	.500	0	2	2	2.8	1	1	1	0	1	8	8.1
at Nevada	01/24/2024	*	27:15	5-9	.556	1-4	.250	1-2	.500	0	1	1	2.6	2	1	1	0	0	12	8.4
at Wyoming	01/27/2024	*	28:44	1-4	.250	1-4	.250	0-0	.000	2	3	5	2.8	4	2	0	1	0	3	8.0
San Diego St.	01/30/2024	*	32:14	3-6	.500	0-3	.000	4-4	1.000	0	3	3	2.8	0	2	0	1	1	10	8.1
at Fresno St.	02/03/2024	*	24:04	4-5	.800	2-3	.667	0-0	.000	0	2	2	2.8	0	1	0	0	0	10	8.3
Boise St.	02/06/2024	*	28:05	3-5	.600	0-1	.000	0-0	.000	0	1	1	2.6	2	3	2	0	1	6	8.1
San Jose St.	02/09/2024	*	27:25	2-5	.400	1-2	.500	2-2	1.000	0	3	3	2.7	2	4	1	0	1	7	8.1
at San Diego St.	02/13/2024	*	28:58	5-12	.417	3-7	.429	1-2	.500	0	3	3	2.7	2	2	0	0	0	14	8.4
Utah St.	02/17/2024	*	22:34	2-7	.286	0-3	.000	0-1	.000	1	2	3	2.7	0	2	0	0	0	4	8.2
at New Mexico	02/21/2024	*	26:24	0-2	.000	0-2	.000	0-0	.000	0	1	1	2.6	3	0	1	0	0	0	7.8
at UNLV	02/24/2024	*	33:20	2-5	.400	1-4	.250	0-0	.000	0	4	4	2.7	3	1	0	0	0	5	7.6
Nevada	02/27/2024	*	22:39	1-4	.250	0-2	.000	0-0	.000	0	1	1	2.6	3	1	1	0	0	2	7.4
Wyoming	03/02/2024	*	25:08	1-5	.200	0-2	.000	3-4	.750	1	4	5	2.7	0	0	1	1	0	5	7.3
at Air Force	03/09/2024	*	18:40	2-6	.333	0-3	.000	0-0	.000	0	3	3	2.7	1	1	0	0	1	4	7.2
Totals		23	653:13	68-153	.444	19-81	.235	24-33	.727	11	57	68	2.7	45	45	15	3	10	179	7.2

riayer A	werages										
Games Played	Minutes/ game	Points/ game	FG Pct	3FG Pct	FT Pct	Rebounds/ game	Assists/ game	Turnovers/ game	Assist/Turnover ratio	Steals/ game	Blocks/ game
25	26.1	7.2	44.4	23.5	72.7	2.7	1.8	0.6	3.0	0.4	0.1



	- W			Field G	oals	3-Poi	nt	F-Thre	ows		Rebo	unds							Sco	ring
SEASON	TEAM	GP-GS	MIN/AVG	FG-FGA	FG%	3FG-3FGA	3FG%	FT-FTA	FT%	OFF	DEF	TOT	AVG	PF-FO	Α	то	BLK	STL	PTS	AVG
2018-19	Navy	31-0	325/10.5	34-90	.378	17-47	.362	11-12	.917	5	19	24	0.8	27-0	30	20	1	9	96	3.1
2020-21	ILS	22-18	659/30.0	93-223	.417	39-105	.371	29-41	.707	1	57	58	2.6	38-0	59	30	5	21	254	11.5
2021-22	ILS	33-26	1075/32.6	131-326	.402	85-208	.409	31-43	.721	6	104	110	3.3	53-1	71	40	4	34	378	11.5
2022-23	CSU	7-0	143/20.5	10-38	.263	8-29	.276	3-4	.750	1	16	17	2.4	10-0	11	5	1	5	31	4.4
2023-24	CSU	25-23	653/26.1	68-153	.444	19-81	.235	24-33	.727	11	57	68	2.7	45-0	45	15	3	10	179	7.2
TOTAL FO	OR CSU	32-23	796/24.9	78-191	.408	27-110	.245	27-37	.730	12	73	85	2.7	55-0	56	20	4	15	210	6.6
тот	AL.	118-67	2856/24.2	336-830	.405	168-470	.357	98-133	.737	24	253	277	2.3	173-1	216	110	14	79	938	7.9





4 ISAIAH STEVENS Graduate | Guard | 6-0 | 185 Allen, Texas | Allen HS

Career Highs

Points 35 vs UNLV (1/28/22) Rebounds

10 at Wyoming (1/21/23)

Field Goals 12, two times (last at UNLV, 1/14/23)

Field Goal Attempts

22, two times (last at UNLV, 1/14/23)
3pt. Field Goals

8 at UNLV (1/14/23)

3pt. Field Goal Attempts 16 at UNLV (1/14/23)

Free Throws

11 at Utah State (1/21/21) Free Throw Attempts

13 at Utah State (1/21/21) Assists

14 vs Wright State (11/10/23)

Blocks 2 vs Oral Roberts (11/9/21)

Steals

5 vs Tulsa (12/21/19) Minutes

44, two times (last vs San Diego State, 1/18/23)

Season Highs Points 29 at Air Force [3/9/24] Rebounds

6, three times (last vs Wyoming, 3/2/24)

Field Goals 10 at Air Force (3/9/24)

Field Goal Attempts

20 at Wyoming (1/27/24)
3pt. Field Goals

4, four times (last vs UNLV, 1/19/24)

3pt. Field Goal Attempts 8, two times (last vs UNLV, 1/19/24)

Free Throws

8 vs Utah State (2/17/24)

Free Throw Attempts

9, two times (last vs Utah State, 2/17/24)

Assists 14 vs Wright State (11/10/23)

Blocks

1, six times, (last at New Mexico, 2/21/24)

Steals

3, three times (last vs San Diego State, 1/30/24)

Minutes 40 at Wyoming (1/27/24)

Game by Game

				Tota	ıl	3-Point	ers	Free th	irows		Rebo	unds	5							
Opponent	Date	GS	MIN	FG-FGA	PCT	3FG-3FGA	PCT	FT-FTA	PCT	OFF	DEF	тот	AVG	PF	Α	то	BLK	STL	PTS	AVG
Louisiana Tech	11/06/2023	*	35:38	4-9	.444	0-3	.000	7-8	.875	0	3	3	3.0	2	10	4	0	2	15	15.0
Wright St.	11/10/2023	*	29:23	9-10	.900	3-4	.750	1-1	1.000	0	1	1	2.0	1	14	3	0	1	22	18.5
at Northern Colo.	11/14/2023	*	34:19	8-15	.533	4-5	.800	4-4	1.000	1	3	4	2.7	1	4	0	0	2	24	20.3
Kansas City	11/17/2023	*	30:40	2-5	.400	0-2	.000	2-4	.500	0	2	2	2.5	2	4	2	0	2	6	16.8
vs Boston College	11/22/2023	*	32:40	8-13	.615	1-2	.500	1-1	1.000	0	1	1	2.2	0	8	2	0	1	18	17.0
vs Creighton	11/23/2023	*	32:17	9-16	.563	2-3	.667	0-0	.000	2	4	6	2.8	0	7	1	0	1	20	17.5
Colorado	11/29/2023	*	35:35	6-13	.462	1-3	.333	7-8	.875	0	2	2	2.7	3	11	3	0	2	20	17.9
vs Washington	12/02/2023	*	32:50	5-13	.385	2-6	.333	0-0	.000	1	2	3	2.8	3	5	4	0	2	12	17.1
Denver	12/06/2023	*	35:38	6-12	.500	0-4	.000	6-9	.667	0	2	2	2.7	1	9	2	1	0	18	17.2
Saint Mary's (CA)	12/09/2023	*	37:30	6-16	.375	1-3	.333	7-8	.875	2	2	4	2.8	1	3	6	0	3	20	17.5
CSU Pueblo	12/17/2023	*	29:47	6-13	.462	4-7	.571	2-3	.667	1	3	4	2.9	1	6	2	0	2	18	17.5
at LMU (CA)	12/22/2023	*	35:00	8-13	.615	1-3	.333	2-2	1.000	0	3	3	2.9	0	7	1	1	0	19	17.7
Adams St.	12/29/2023	*	21:18	5-5	1.000	3-3	1.000	0-0	.000	0	3	3	2.9	1	7	2	0	0	13	17.3
New Mexico	01/02/2024	*	34:39	5-10	.500	1-2	.500	7-7	1.000	0	2	2	2.9	1	8	3	0	3	18	17.4
at Utah St.	01/06/2024	*	35:50	8-16	.500	4-8	.500	1-3	.333	1	3	4	2.9	1	8	3	1	1	21	17.6
at Boise St.	01/09/2024	*	34:24	6-12	.500	0-1	.000	3-4	.750	0	4	4	3.0	1	3	6	0	1	15	17.4
Air Force	01/16/2024	*	38:26	4-12	.333	1-1	1.000	3-4	.750	1	2	3	3.0	1	9	0	0	2	12	17.1
UNLV	01/19/2024	*	38:09	6-14	.429	4-8	.500	2-3	.667	1	5	6	3.2	0	7	2	0	1	18	17.2
at Nevada	01/24/2024	*	36:43	4-16	.250	0-4	.000	0-0	.000	1	2	3	3.2	1	10	0	0	0	8	16.7
at Wyoming	01/27/2024	*	40:14	7-20	.350	2-6	.333	1-2	.500	0	1	1	3.1	2	9	1	0	2	17	16.7
San Diego St.	01/30/2024	*	36:30	8-14	.571	3-6	.500	1-1	1.000	0	3	3	3.0	2	6	3	0	3	20	16.9
at Fresno St.	02/03/2024	*	34:48	5-9	.556	2-3	.667	0-0	.000	0	2	2	3.0	2	2	0	0	2	12	16.6
Boise St.	02/06/2024	*	35:26	5-8	.625	2-3	.667	4-4	1.000	1	2	3	3.0	1	11	1	0	0	16	16.6
San Jose St.	02/09/2024	*	32:54	3-9	.333	3-6	.500	0-0	.000	0	3	3	3.0	0	11	3	0	1	9	16.3
at San Diego St.	02/13/2024	*	34:42	4-13	.308	3-6	.500	0-0	.000	0	4	4	3.0	1	5	2	1	1	11	16.1
Utah St.	02/17/2024	*	32:07	4-12	.333	2-3	.667	8-9	.889	1	2	3	3.0	1	8	2	1	0	18	16.2
at New Mexico	02/21/2024	*	36:32	8-12	.667	2-3	.667	2-2	1.000	1	4	5	3.1	2	9	5	1	1	20	16.3
at UNLV	02/24/2024	*	35:19	6-13	.462	2-6	.333	4-4	1.000	0	1	1	3.0	0	6	2	0	1	18	16.4
Nevada	02/27/2024	*	36:29	9-15	.600	2-6	.333	3-3	1.000	0	5	5	3.1	3	6	1	0	2	23	16.6
Wyoming	03/02/2024	*	35:36	5-13	.385	1-4	.250	1-1	1.000	2	4	6	3.2	0	2	0	0	1	12	16.4
at Air Force	03/09/2024	*	34:36	10-14	.714	3-5	.600	6-7	.857	0	2	2	3.2	4	3	3	0	0	29	16.8
Totals		31	1065:59	189-385	.491	59-129	.457	85-102	.833	16	82	98	3.2	39	218	69	6	40	522	16.8

Player Averages

Games Played	Minutes/ game	Points/ game	FG Pct	3FG Pct	FT Pct	Rebounds/ game	Assists/ game	Turnovers/ game	Assist/Turnover ratio	Steals/ game	Blocks/ game
31	34.4	16.8	49.1	45.7	83.3	3.2	7.0	2.2	3.2	1.3	0.2



				Field Go	als	3-Poi	nt	F-Thro	ws		Rebo	unds							Scor	ring
SEASON	TEAM	GP-GS	MIN/AVG	FG-FGA	FG%	3FG-3FGA	3FG%	FT-FTA	FT%	OFF	DEF	TOT	AVG	PF-FO	Α	TO	BLK	STL	PTS	AVG
2019-20	CSU	32-32	1044/32.6	147-315	.467	46-121	.380	84-103	.816	13	86	99	3.1	44-0	144	71	2	26	424	13.3
2020-21	CSU	28-28	984/35.1	151-325	.465	50-117	.427	77-89	.865	13	106	119	4.3	55-1	152	86	2	31	429	15.3
2021-22	CSU	31-31	1074/34.7	165-358	.461	43-114	.377	83-92	.902	11	88	99	3.2	57-1	147	52	4	38	456	14.7
2022-23	CSU	26-26	956/36.8	171-368	.465	48-127	.378	75-87	.862	17	71	88	3.4	44-0	175	57	7	20	465	17.9
2023-24	CSU	31-31	1066/34.4	189-385	.491	59-129	.457	85-102	.833	16	82	98	3.2	39-0	218	69	6	40	522	16.8
TOTA	\L	148-148	5124/34.6	823-1751	.470	246-608	.405	404-473	.854	70	433	503	3.4	239-2	836	335	21	155	2296	15.5





NIQUE CLIFFORD Senior | Guard | 6-6 | 191 Colorado Springs, Colo. | Colorado

Career Highs

Points 23 at LMU (12/22/23) Rebounds

14 at Northern Colorado (11/14/23)

Field Goals 9 at LMU (12/22/23) Field Goal Attempts

15 vs Air Force (1/16/24) **3pt. Field Goals**

3, four times (last vs UNLV, 1/19/24)

3pt. Field Goal Attempts 5, seven times (last vs Utah State, 2/17/24)

Free Throws

6, two times (last vs New Mexico, 1/2/24)

Free Throw Attempts

7 vs New Mexico (1/2/24)

Assists 7 vs Denver (12/6/23)

Blocks

2, 18 times (last vs Nevada, 2/27/24)

Steals

4, two times (last vs Wyoming, 3/2/24)

Minutes 38 vs Air Force (1/16/24)

Season Highs Points 23 at LMU (12/22/23) Rebounds

14 at Northern Colorado (11/14/23)

Field Goals 9 at LMU (12/22/23) Field Goal Attempts

15 vs Air Force (1/16/24) 3pt. Field Goals

3, three times (last vs UNLV, 1/19/24)
3pt. Field Goal Attempts
5, four times (last vs Utah State, 2/17/24)

Free Throws

6, two times (last vs New Mexico, 1/2/24)

Free Throw Attempts

8 at Air Force (3/9/24)

Assists 7 vs Denver (12/6/23)

Blocks

2, five times (last vs Nevada, 2/27/24)

Steals

4, two times (last vs Wyoming, 3/2/24) **Minutes**38 vs Air Force (1/16/24)

Game by Game

				Tota	al	3-Point	ers	Free th	irows		Rebo	unds								
Opponent	Date	GS	MIN	FG-FGA	PCT	3FG-3FGA	PCT	FT-FTA	PCT	OFF	DEF	тот	AVG	PF	Α	то	BLK	STL	PTS	AVG
Louisiana Tech	11/06/2023	*	23:28	4-6	.667	2-2	1.000	6-6	1.000	0	4	4	4.0	4	3	1	0	3	16	16.0
Wright St.	11/10/2023	*	24:43	8-12	.667	3-5	.600	0-0	.000	3	6	9	6.5	3	2	0	0	2	19	17.5
at Northern Colo.	11/14/2023	*	35:01	4-8	.500	3-5	.600	0-0	.000	1	13	14	9.0	3	1	2	1	0	11	15.3
Kansas City	11/17/2023	*	24:33	5-5	1.000	1-1	1.000	2-2	1.000	0	3	3	7.5	3	1	2	0	1	13	14.8
vs Boston College	11/22/2023	*	28:11	6-8	.750	1-2	.500	1-2	.500	1	4	5	7.0	2	2	0	1	3	14	14.6
vs Creighton	11/23/2023	*	29:38	3-8	.375	0-1	.000	0-0	.000	0	5	5	6.7	3	2	1	1	1	6	13.2
Colorado	11/29/2023	*	33:00	5-10	.500	1-4	.250	4-6	.667	1	5	6	6.6	3	1	3	1	1	15	13.4
vs Washington	12/02/2023	*	05:39	0-1	.000	0-0	.000	0-0	.000	0	0	0	5.8	1	2	0	0	0	0	11.8
Denver	12/06/2023	*	31:24	6-11	.545	1-3	.333	2-2	1.000	0	5	5	5.7	2	7	0	0	0	15	12.1
Saint Mary's (CA)	12/09/2023	*	33:31	4-10	.400	2-4	.500	5-5	1.000	2	9	11	6.2	1	3	1	1	1	15	12.4
CSU Pueblo	12/17/2023	*	26:14	5-10	.500	1-3	.333	2-2	1.000	1	8	9	6.5	3	3	3	2	2	13	12.5
at LMU (CA)	12/22/2023	*	34:04	9-10	.900	2-2	1.000	3-3	1.000	1	3	4	6.3	2	1	0	1	0	23	13.3
Adams St.	12/29/2023	*	22:30	5-9	.556	1-2	.500	0-0	.000	0	4	4	6.1	2	3	1	0	3	11	13.2
New Mexico	01/02/2024	*	32:32	3-5	.600	0-0	.000	6-7	.857	0	10	10	6.4	3	1	4	2	2	12	13.1
at Utah St.	01/06/2024	*	25:33	8-13	.615	2-5	.400	0-1	.000	0	4	4	6.2	5	3	1	1	2	18	13.4
at Boise St.	01/09/2024	*	30:50	5-7	.714	2-3	.667	0-0	.000	3	5	8	6.3	5	2	3	1	1	12	13.3
Air Force	01/16/2024	*	38:11	7-15	.467	1-4	.250	2-3	.667	1	5	6	6.3	2	3	2	1	1	17	13.5
UNLV	01/19/2024	*	28:26	7-8	.875	3-3	1.000	4-4	1.000	2	5	7	6.3	3	4	2	0	1	21	13.9
at Nevada	01/24/2024	*	34:28	3-8	.375	1-4	.250	0-1	.000	1	8	9	6.5	3	2	3	0	3	7	13.6
at Wyoming	01/27/2024	*	32:09	6-10	.600	1-2	.500	0-1	.000	2	10	12	6.8	5	0	2	0	1	13	13.6
San Diego St.	01/30/2024	*	30:14	8-11	.727	2-4	.500	2-3	.667	3	7	10	6.9	4	5	2	1	4	20	13.9
at Fresno St.	02/03/2024	*	35:24	5-11	.455	0-3	.000	2-2	1.000	2	6	8	7.0	0	4	0	1	0	12	13.8
Boise St.	02/06/2024	*	31:40	3-8	.375	0-3	.000	1-1	1.000	0	6	6	6.9	0	4	3	1	0	7	13.5
San Jose St.	02/09/2024	*	33:04	3-7	.429	0-1	.000	5-6	.833	0	11	11	7.1	2	5	2	2	2	11	13.4
at San Diego St.	02/13/2024	*	33:41	4-11	.364	1-5	.200	1-2	.500	1	3	4	7.0	3	0	5	2	1	10	13.2
Utah St.	02/17/2024	*	30:18	4-10	.400	0-5	.000	0-0	.000	3	7	10	7.1	0	2	0	0	2	8	13.0
at New Mexico	02/21/2024	*	34:55	1-9	.111	0-4	.000	0-0	.000	0	11	11	7.2	3	0	3	1	0	2	12.6
at UNLV	02/24/2024	*	33:42	4-10	.400	2-4	.500	0-0	.000	1	6	7	7.2	5	5	2	1	3	10	12.5
Nevada	02/27/2024	*	34:50	4-8	.500	2-4	.500	0-0	.000	0	5	5	7.1	5	5	1	2	1	10	12.4
Wyoming	03/02/2024	*	34:39	4-10	.400	0-1	.000	2-3	.667	1	10	11	7.3	2	4	3	0	4	10	12.4
at Air Force	03/09/2024	*	33:52	4-5	.800	2-3	.667	5-8	.625	1	8	9	7.3	3	4	3	1	1	15	12.5
Totals		31	940:25	147-274	.536	37-92	.402	55-70	.786	31	196	227	7.3	85	84	55	25	46	386	12.5

Player Averages

. , .											
Games Played	Minutes/ game	Points/ game	FG Pct	3FG Pct	FT Pct	Rebounds/ game	Assists/ game	Turnovers/ game	Assist/Turnover ratio	Steals/ game	Blocks/ game
31	30.3	12.5	53.6	40.2	78.6	7.3	2.7	1.8	1.5	1.5	0.8



		-		Field G	oals	3-Poii	nt	F-Thro	ws		Rebo	unds							Sco	ring
SEASON	TEAM	GP-GS	MIN/AVG	FG-FGA	FG%	3FG-3FGA	3FG%	FT-FTA	FT%	OFF	DEF	TOT	AVG	PF-FO	Α	то	BLK	STL	PTS	AVG
2020-21	CU	14-0	57/4.0	3-21	.143	2-6	.333	6-9	.667	0	4	4	0.3	9-0	5	2	1	5	14	1.0
2021-22	CU	33-17	762/23.1	82-181	.453	24-60	.400	32-48	.667	30	122	152	4.6	59-0	43	47	22	19	220	6.7
2022-23	CU	35-33	763/21.8	80-214	.374	21-73	.288	25-47	.532	34	103	137	3.9	74-1	52	60	20	25	206	5.9
2023-24	CSU	31-31	940/30.3	147-274	.536	37-92	.402	55-70	.786	31	196	227	7.3	85-5	84	55	25	46	386	12.5
TOTAL FO	R CSU	31-31	940/30.3	147-274	.536	37-92	.402	55-70	.786	31	196	227	7.3	85-5	84	55	25	46	386	12.5
TOTA	AL.	113-81	2522/22.3	312-690	.452	84-231	.364	118-174	.678	95	425	520	4.6	227-6	184	164	68	95	826	7.3



11 JACK PAYNE

RS-Freshman | Guard | 6-6 | 195 Boise, Idaho | Owyhee HS



Career Highs

2 vs Kansas City (11/17/23) Rebounds

3 vs CSU-Pueblo (12/17/23) Field Goals 1 vs Kansas City (11/17/23)

Field Goal Attempts

2 vs Adams State (12/29/23) 3pt. Field Goals

3pt. Field Goal Attempts 2 vs Adams State (12/29/23) Free Throws

1 vs CSU-Pueblo (12/17/23) Free Throw Attempts

2 vs CSU-Pueblo (12/17/23)

Assists 2 vs Wright State (11/10/23)

Blocks

1 vs Wright State (11/10/23) Minutes

6 vs Adams State (12/29/23)

Season Highs

2 vs Kansas City (11/17/23) Rebounds

3 vs CSU-Pueblo (12/17/23)

Field Goals 1 vs Kansas City (11/17/23)

Field Goal Attempts 2 vs Adams State (12/29/23) 3pt. Field Goals

3pt. Field Goal Attempts 2 vs Adams State (12/29/23)

Free Throws

1 vs CSU-Pueblo (12/17/23) Free Throw Attempts

2 vs CSU-Pueblo (12/17/23)

Assists 2 vs Wright State (11/10/23)

Blocks

Steals

1 vs Wright State (11/10/23)

Minutes

6 vs Adams State (12/29/23)

Game by Game

				Tot	al	3-Point	ers	Free th	rows		Rebo	und	5							
Opponent	Date	GS	MIN	FG-FGA	PCT	3FG-3FGA	PCT	FT-FTA	PCT	OFF	DEF	тот	AVG	PF	Α	то	BLK	STL	PTS	AVG
Wright St.	11/10/2023		01:23	0-0	.000	0-0	.000	0-0	.000	0	1	1	1.0	0	2	0	0	1	0	0.0
Kansas City	11/17/2023		00:56	1-1	1.000	0-0	.000	0-0	.000	0	1	1	1.0	0	0	0	0	0	2	1.0
vs Creighton	11/23/2023		01:55	0-0	.000	0-0	.000	0-0	.000	0	0	0	0.7	0	0	0	0	0	0	0.7
CSU Pueblo	12/17/2023		03:46	0-1	.000	0-0	.000	1-2	.500	0	3	3	1.3	0	0	0	0	0	1	0.8
Adams St.	12/29/2023		06:12	0-2	.000	0-2	.000	0-0	.000	0	2	2	1.4	1	0	0	0	0	0	0.6
at San Diego St.	02/13/2024		01:00	0-1	.000	0-0	.000	0-0	.000	0	0	0	1.2	0	0	0	0	0	0	0.5
Wyoming	03/02/2024		00:05	0-0	.000	0-0	.000	0-0	.000	0	0	0	1.0	0	0	0	0	0	0	0.4
Totals		0	15:17	1-5	.200	0-2	.000	1-2	.500	0	7	7	1.0	1	2	0	0	1	3	0.4

Player Averages

Games Played	Minutes/ game	Points/ game	FG Pct	3FG Pct	FT Pct	Rebounds/ game	Assists/ game	Turnovers/ game	Assist/Turnover ratio	Steals/ game	Blocks/ game
7	2.2	0.4	20.0	0.0	50.0	1.0	0.3	0.0	2.0	0.1	0.0

	-	-								•											
					Field G	ioals	3-Poi	nt	F-Thr	ows	R	ebou	ınds							Sco	ring
SE	ASON	TEAM	GP-GS	MIN/AVG	FG-FGA	FG%	3FG-3FGA	3FG%	FT-FTA	FT%	OFF D	EF T	ОТ А	VG	PF-FO	Α	TO E	3LK	STL	PTS	AVG
20	23-24	CSU	7-0	15/2.2	1-5	.200	0-2	.000	1-2	.500	0	7	7	1.0	1-0	2	0	0	1	3	0.4
	TOT	٩L	7-0	15/2.2	1-5	.200	0-2	.000	1-2	.500	0	7	7 1	1.0	1-0	2	0	0	1	3	0.4





PATRICK CARTIER

Graduate | Forward | 6-8 | 220 Brookfield, Wis. | Hillsdale (MI) College

Career Highs

Points 34 at Saginaw Valley (11/12/21) Rebounds

12 at Kentucky Wesleyan (1/23/21)

Field Goals 15 at Saginaw Valley (11/12/21)

Field Goal Attempts

20 at Saginaw Valley (11/12/21) 3pt. Field Goals

4 at Wyoming (1/27/24)
3pt. Field Goal Attempts
8 at Wyoming (1/27/24)

Free Throws

14 at Cedarville (2/2/21) Free Throw Attempts

19 at Cedarville (2/2/21)

Assists 6 at Tiffin (1/15/22)

Blocks

4 at Wisconsin-Parkside (11/15/19)

5 vs Concordia-St. Paul (11/16/19)

Minutes 49 at Cedarville (2/2/21)

Season Highs

21 vs New Mexico (1/2/24) Rebounds

8 vs Nevada (2/27/24)

Field Goals 8, two times (last vs New Mexico, 1/2/24)

Field Goal Attempts

14 at Wyoming (1/27/24) 3pt. Field Goals

4 at Wyoming (1/27/24)

3pt. Field Goal Attempts 8 at Wyoming (1/27/24)

Free Throws

5 vs UNLV (1/19/24) Free Throw Attempts

5, five times (last vs Nevada, 2/27/24) Assists

5, three times (last vs Wyoming, 3/2/24)

Blocks 1, five times (last vs Wyoming, 3/2/24)

Steals 3 vs UNLV (1/19/24)

Minutes

34 at Wyoming (1/27/24)

Game by Game

				Tota	ıl	3-Point	ers	Free ti	nrows	F	Rebo	unds	5							
Opponent	Date	GS	MIN	FG-FGA	PCT	3FG-3FGA	PCT	FT-FTA	PCT	OFF	DEF	тот	AVG	PF	Α	то	BLK	STL	PTS	AVG
Louisiana Tech	11/06/2023	*	25:05	5-11	.455	1-1	1.000	3-4	.750	0	2	2	2.0	1	2	2	0	0	14	14.0
Wright St.	11/10/2023	*	24:38	7-8	.875	1-2	.500	2-2	1.000	1	1	2	2.0	1	5	0	0	0	17	15.5
at Northern Colo.	11/14/2023	*	23:56	3-9	.333	0-2	.000	2-2	1.000	1	2	3	2.3	4	3	1	1	0	8	13.0
Kansas City	11/17/2023	*	20:12	5-10	.500	3-6	.500	1-1	1.000	0	1	1	2.0	5	3	0	0	1	14	13.3
vs Boston College	11/22/2023	*	21:18	4-7	.571	2-2	1.000	0-0	.000	1	4	5	2.6	5	2	3	0	1	10	12.6
vs Creighton	11/23/2023	*	01:26	0-1	.000	0-1	.000	0-0	.000	0	0	0	2.2	0	1	0	0	0	0	10.5
vs Washington	12/02/2023		19:46	7-11	.636	0-2	.000	2-2	1.000	2	2	4	2.4	2	0	0	0	0	16	11.3
Denver	12/06/2023	*	26:58	8-10	.800	3-3	1.000	0-0	.000	0	1	1	2.3	3	3	0	0	2	19	12.3
Saint Mary's (CA)	12/09/2023	*	27:33	5-7	.714	2-3	.667	4-5	.800	0	0	0	2.0	2	0	1	0	0	16	12.7
CSU Pueblo	12/17/2023	*	22:04	5-6	.833	1-2	.500	2-2	1.000	2	2	4	2.2	3	2	3	0	0	13	12.7
at LMU (CA)	12/22/2023	*	17:34	6-10	.600	1-4	.250	1-1	1.000	0	1	1	2.1	4	0	0	0	0	14	12.8
Adams St.	12/29/2023	*	16:10	4-7	.571	2-3	.667	3-3	1.000	0	2	2	2.1	0	4	0	1	0	13	12.8
New Mexico	01/02/2024	*	26:24	8-12	.667	2-4	.500	3-5	.600	1	3	4	2.2	0	2	2	0	0	21	13.5
at Utah St.	01/06/2024	*	24:32	7-12	.583	0-2	.000	1-3	.333	2	1	3	2.3	5	2	1	0	1	15	13.6
at Boise St.	01/09/2024	*	25:35	4-7	.571	0-1	.000	0-0	.000	0	3	3	2.3	1	2	0	1	1	8	13.2
Air Force	01/16/2024	*	17:39	1-4	.250	1-2	.500	0-0	.000	0	5	5	2.5	2	0	1	0	0	3	12.6
UNLV	01/19/2024	*	23:30	2-7	.286	1-5	.200	5-5	1.000	0	0	0	2.4	3	5	1	0	3	10	12.4
at Nevada	01/24/2024	*	14:54	1-5	.200	0-1	.000	0-0	.000	1	0	1	2.3	5	1	2	0	1	2	11.8
at Wyoming	01/27/2024	*	33:53	6-14	.429	4-8	.500	3-4	.750	0	4	4	2.4	2	0	0	0	1	19	12.2
San Diego St.	01/30/2024	*	28:37	2-5	.400	0-2	.000	2-2	1.000	0	2	2	2.4	0	2	0	1	1	6	11.9
at Fresno St.	02/03/2024	*	28:03	5-9	.556	2-5	.400	2-2	1.000	1	1	2	2.3	2	2	2	0	1	14	12.0
Boise St.	02/06/2024	*	19:27	4-5	.800	0-0	.000	2-2	1.000	0	0	0	2.2	4	0	1	0	1	10	11.9
San Jose St.	02/09/2024	*	22:11	2-7	.286	0-3	.000	0-0	.000	0	0	0	2.1	1	2	1	1	0	4	11.6
at San Diego St.	02/13/2024	*	21:32	4-5	.800	0-0	.000	4-5	.800	0	1	1	2.1	2	2	1	0	1	12	11.6
Utah St.	02/17/2024	*	24:01	3-6	.500	1-1	1.000	0-0	.000	1	4	5	2.2	2	4	2	0	1	7	11.4
at New Mexico	02/21/2024	*	27:50	5-12	.417	1-4	.250	0-0	.000	1	2	3	2.2	2	0	0	0	0	11	11.4
at UNLV	02/24/2024	*	27:53	2-8	.250	0-4	.000	0-0	.000	3	1	4	2.3	2	2	2	0	1	4	11.1
Nevada	02/27/2024	*	29:28	2-6	.333	0-1	.000	4-5	.800	3	5	8	2.5	1	4	2	0	0	8	11.0
Wyoming	03/02/2024	*	28:44	5-12	.417	1-5	.200	4-4	1.000	1	5	6	2.6	1	5	1	1	0	15	11.1
at Air Force	03/09/2024	*	23:54	2-2	1.000	1-1	1.000	0-0	.000	0	2	2	2.6	2	0	0	0	0	5	10.9
Totals		29	694:47	124-235	.528	30-80	.375	50-59	.847	21	57	78	2.6	67	60	29	6	17	328	10.9

Player Averages

Games Played	Minutes/ game	Points/ game	FG Pct	3FG Pct	FT Pct	Rebounds/ game	Assists/ game	Turnovers/ game	Assist/Turnover ratio	Steals/ game	Blocks/ game
30	23.2	10.9	52.8	37.5	847	2.6	2.0	1.0	2.1	0.6	0.2



				Field Go	als	3-Poi	nt	F-Thro	ws		Rebo	unds							Sco	ring
SEASON	TEAM	GP-GS	MIN/AVG	FG-FGA	FG%	3FG-3FGA	3FG%	FT-FTA	FT%	OFF	DEF	тот	AVG	PF-FO	Α	то	BLK	STL	PTS	AVG
2019-20	HC	28-28	825/29.5	184-286	.643	12-28	.429	71-96	.740	53	117	170	6.1	58-0	34	46	22	31	451	16.1
2020-21	HC	24-24	775/32.3	190-292	.651	11-24	.458	101-130	.777	39	109	148	6.2	51-0	44	50	9	23	492	20.5
2021-22	HC	31-31	1010/32.6	266-403	.660	21-48	.438	128-171	.749	36	152	188	6.1	62-0	74	72	18	27	681	22.0
2022-23	CSU	33-21	722/21.9	161-249	.647	15-34	.441	68-97	.701	29	72	101	3.1	80-0	37	48	3	18	405	12.3
2023-24	CSU	30-29	695/23.2	124-235	.528	30-80	.375	50-59	.847	21	57	78	2.6	67-4	60	29	6	17	328	10.9
TOTAL FO	OR CSU	63-50	1416/22.5	285-484	.589	45-114	.395	118-156	.756	50	129	179	2.8	147-4	97	77	9	35	733	11.6
TOTA	AL	146-133	4026/27.6	925-1465	.631	89-214	.416	418-553	.756	178	507	685	4.7	318-4	249	245	58	116	2357	16.1





JAVONTE JOHNSON Senior | Guard | 6-6 | 215

Colorado Springs, Colo. | New Mexico

Career Highs

23 vs Utah State (1/8/22)

Rebounds 10 vs Grambling (11/15/21)

Field Goals 8 vs Utah State (1/8/21)

Field Goal Attempts 12 vs Utah State (1/8/21) 3pt. Field Goals

7 vs Utah State (1/8/22)

3pt. Field Goal Attempts 9 vs Utah State (1/8/22)

Free Throws

6 at New Mexico State (11/30/21)

Free Throw Attempts

6, two times (last at Colorado State, 3/3/21)

Assists 4 vs Colorado State (12/28/22)

Blocks

3 vs Colorado State (2/17/22)

Steals

4 vs Wyoming (2/14/23)

Minutes

38 vs Nevada (3/9/22)

Season Highs

Points

10 vs Adams State (12/29/23) **Rebounds**

2, four times (last at Wyoming, 1/27/24)

Field Goals 3 vs Adams State (12/29/23)

Field Goal Attempts

5, two times (last vs Adams State, 12/29/23) **3pt. Field Goals**

1, six times (last at Nevada, 1/24/24)

3pt. Field Goal Attempts 3 vs Adams State (12/29/23)

Free Throws

3 vs Adams State (12/29/23)

Free Throw Attempts

3 vs Adams State (12/29/23)

Assists 2 at LMU (12/22/23)

Blocks

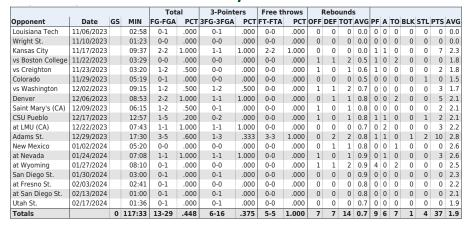
1 vs Adams State (12/29/23)

Steals

2 vs Adams State (12/29/23) Minutes

18 vs Adams State (12/29/23)

Game by Game



Player Averages

Games Played	Minutes/ game	Points/ game	FG Pct	3FG Pct	FT Pct	Rebounds/ game	Assists/ game	Turnovers/ game	Assist/Turnover ratio	Steals/ game	Blocks/ game
19	6.2	19	44.8	37.5	100.0	0.7	0.3	0.4	0.9	0.2	0.1



				Field G	oals	3-Poir	nt	F-Th	rows		Rebo	unds	,						Scor	ring
SEASON	TEAM	GP-GS	MIN/AVG	FG-FGA	FG%	3FG-3FGA	3FG%	FT-FTA	FT%	OFF	DEF	TOT	AVG	PF-FO	Α	то	BLK	STL	PTS	AVG
2020-21	UNM	22-3	275/12.5	21-73	.288	6-34	.176	16-22	.727	14	21	35	1.6	21-0	7	4	2	7	64	2.9
2021-22	UNM	32-29	916/28.6	83-178	.466	45-99	.455	34-49	.694	30	118	148	4.6	60-2	27	21	10	18	245	7.7
2022-23	UNM	33-33	878/26.6	71-155	.458	27-87	.310	21-23	.913	20	98	118	3.6	55-0	28	27	5	19	190	5.8
2023-24	CSU	19-0	118/6.2	13-29	.448	6-16	.375	5-5	1.000	7	7	14	0.7	9-0	6	7	1	4	37	1.9
TOTAL FO	R CSU	19-0	118/6.2	13-29	.448	6-16	.375	5-5	1.000	7	7	14	0.7	9-0	6	7	1	4	37	1.9
TOTA	AL.	106-65	2186/20.6	188-435	.432	84-236	.356	76-99	.768	71	244	315	3.0	145-2	68	59	18	48	536	5.1





14 LUKE MURPHY

Rs-Freshman | Guard | 6-0 | 170 Calabasas, Calif. | Southern California Academy



Points

2 vs Adams State (12/29/23) Rebounds

Field Goals 1 vs Adams State (12/29/23)

Field Goal Attempts

1, two times (last vs Adams State, 12/29/23)
3pt. Field Goals

3pt. Field Goal Attempts 1 vs CSU-Pueblo (12/17/23)

Free Throws

Free Throw Attempts

Assists

1 two times (last vs Adams State, 12/29/23)

Blocks

Steals

1 vs CSU-Pueblo (12/17/23)

Minutes

2 two times (last vs Adams State, 12/29/23)

Season Highs

2 vs Adams State (12/29/23) Rebounds

Field Goals 1 vs Adams State (12/29/23)

Field Goal Attempts

1, two times (last vs Adams State, 12/29/23)
3pt. Field Goals

3pt. Field Goal Attempts 1 vs CSU-Pueblo (12/17/23)

Free Throws

Free Throw Attempts

Assists

1 two times (last vs Adams State, 12/29/23)

Blocks

Steals

1 vs CSU-Pueblo (12/17/23)

Minutes

2 two times (last vs Adams State, 12/29/23)

Game by Game

				Tot	tal	3-Pointe	ers	Free th	rows	R	ebo	unds	5							
Opponent	Date	GS	MIN	FG-FGA	PCT	3FG-3FGA	PCT	FT-FTA	PCT	OFF	DEF	тот	AVG	PF /	٦	O E	3LK S	STL P	TS A	١VG
Wright St.	11/10/2023		01:23	0-0	.000	0-0	.000	0-0	.000	0	0	0	0.0	1	0	0	0	0	0	0.0
CSU Pueblo	12/17/2023		01:56	0-1	.000	0-1	.000	0-0	.000	0	0	0	0.0	0	1	0	0	1	0	0.0
Adams St.	12/29/2023		02:08	1-1	1.000	0-0	.000	0-0	.000	0	0	0	0.0	0	1	0	0	0	2	0.7
Totals		0	05:27	1-2	.500	0-1	.000	0-0	.000	0	0	0	0.0	1	2	0	0	1	2	0.7

riayei i	Averages										
Games Played	Minutes/ game	Points/ game	FG Pct	3FG Pct	FT Pct	Rebounds/ game	Assists/ game	Turnovers/ game	Assist/Turnover ratio	Steals/ game	Blocks/ game
3	1.8	0.7	50.0	0.0	0.0	0.0	0.7	0.0	2.0	0.3	0.0



					Field G	ioals	3-Poii	nt	F-Thr	ows	Re	ebou	ınds						Scoring
SE	ASON	TEAM	GP-GS	MIN/AVG	FG-FGA	FG%	3FG-3FGA	3FG%	FT-FTA	FT%	OFF D	EF T	OT AVG	PF-FO	Α	то	BLK	STL	PTS AVG
20	23-24	CSU	3-0	5/1.8	1-2	.500	0-1	.000	0-0	.000	0	0	0.0	1-0	2	0	0	1	2 0.7
	TOTA	AL.	3-0	5/1.8	1-2	.500	0-1	.000	0-0	.000	0	0	0.0	1-0	2	0	0	1	2 0.7





15 JALEN LAKE

Junior | Guard | 6-4 | 190 Waxahachie, Texas | Waxahachie HS

Career Highs

17 vs San Diego State (1/18/23) **Rebounds**

7 vs Southeastern Louisiana (11/11/12)

Field Goals 6, two times (last vs New Mexico, 3/3/23)

Field Goal Attempts

11, two times (last vs Fresno State, 1/7/23)
3pt. Field Goals

5 vs San Diego State (1/18/23)

3pt. Field Goal Attempts 8 vs Fresno State (1/7/23)

Free Throws

5 vs Colorado (11/29/23)

Free Throw Attempts

7 vs Colorado (11/29/23) Assists 7 vs Air Force (1/10/23)

Blocks

2, four times (last vs Northern Colorado 12/3/22)

2, five times (last at San Diego State, 2/13/24) Minutes

38, two times (last at UNLV, 1/14/23)

Season Highs

16 vs Colorado (11/29/23) Rebounds

5 vs Creighton (11/23/23)

Field Goals 5, two times (last Nevada, 1/24/24)

Field Goal Attempts 9 vs Boise State (2/6/24) **3pt. Field Goals**

3, three times (last at New Mexico, 2/21/24)

3pt. Field Goal Attempts 6, three times (last vs Boise State, 2/6/24)

Free Throws

5 vs Colorado (11/29/23) Free Throw Attempts

7 vs Colorado (11/29/23)

Assists 6 vs Wright State (11/10/23)

Blocks

1, four times (last at UNLV, 2/24/24)

2, three times (last at San Diego State, 2/13/24)

Minutes 32 vs New Mexico (1/2/24)

Game by Game

_				Tota	al	3-Pointe	ers	Free th	irows		Rebo	und	5							
Opponent	Date	GS	MIN	FG-FGA	PCT	3FG-3FGA	PCT	FT-FTA	PCT	OFF	DEF	тот	AVG	PF	Α	то	BLK	STL	PTS	AVG
Louisiana Tech	11/06/2023		29:33	2-6	.333	1-3	.333	0-0	.000	0	1	1	1.0	2	0	0	0	0	5	5.0
Wright St.	11/10/2023		23:37	2-7	.286	1-4	.250	2-2	1.000	0	1	1	1.0	2	6	1	1	1	7	6.0
at Northern Colo.	11/14/2023		24:48	2-5	.400	0-2	.000	0-0	.000	0	2	2	1.3	0	1	1	0	0	4	5.3
Kansas City	11/17/2023		20:47	2-5	.400	2-3	.667	2-2	1.000	0	4	4	2.0	1	1	2	0	1	8	6.0
vs Boston College	11/22/2023		24:48	2-7	.286	1-5	.200	2-2	1.000	0	1	1	1.8	2	2	0	0	0	7	6.2
vs Creighton	11/23/2023		23:05	3-7	.429	1-4	.250	0-0	.000	0	5	5	2.3	2	0	0	0	0	7	6.3
Colorado	11/29/2023		21:30	4-7	.571	3-5	.600	5-7	.714	0	0	0	2.0	2	2	0	0	2	16	7.7
Adams St.	12/29/2023	*	19:33	5-8	.625	1-2	.500	1-1	1.000	0	1	1	1.9	0	5	0	0	1	12	8.3
New Mexico	01/02/2024	*	32:06	2-6	.333	2-6	.333	0-0	.000	0	1	1	1.8	2	0	1	1	0	6	8.0
at Utah St.	01/06/2024	*	28:16	1-6	.167	1-4	.250	0-0	.000	1	1	2	1.8	0	1	2	0	0	3	7.5
at Boise St.	01/09/2024	*	30:54	3-8	.375	1-4	.250	0-0	.000	0	1	1	1.7	1	1	1	0	0	7	7.5
Air Force	01/16/2024		26:58	3-6	.500	1-3	.333	1-2	.500	1	2	3	1.8	0	1	1	0	1	8	7.5
UNLV	01/19/2024		21:56	1-5	.200	1-3	.333	2-2	1.000	0	1	1	1.8	0	1	0	0	1	5	7.3
at Nevada	01/24/2024		21:25	5-8	.625	3-6	.500	0-0	.000	0	0	0	1.6	2	0	0	0	0	13	7.7
at Wyoming	01/27/2024		23:25	0-3	.000	0-3	.000	1-2	.500	0	1	1	1.6	0	2	0	0	0	1	7.3
San Diego St.	01/30/2024		14:32	2-3	.667	0-1	.000	0-0	.000	0	1	1	1.6	1	1	2	0	0	4	7.1
at Fresno St.	02/03/2024		17:51	0-6	.000	0-3	.000	0-0	.000	0	0	0	1.5	0	0	0	0	0	0	6.6
Boise St.	02/06/2024		20:15	3-9	.333	2-6	.333	0-0	.000	0	2	2	1.5	1	1	1	1	0	8	6.7
San Jose St.	02/09/2024		22:41	1-2	.500	0-1	.000	0-0	.000	1	2	3	1.6	0	1	0	0	2	2	6.5
at San Diego St.	02/13/2024		21:30	1-5	.200	1-4	.250	0-0	.000	0	2	2	1.6	0	0	3	0	2	3	6.3
Utah St.	02/17/2024		21:56	2-8	.250	0-5	.000	2-2	1.000	0	1	1	1.6	2	2	1	0	0	6	6.3
at New Mexico	02/21/2024		18:57	3-8	.375	3-5	.600	0-0	.000	0	2	2	1.6	2	2	0	0	0	9	6.4
at UNLV	02/24/2024		13:24	1-2	.500	1-2	.500	0-0	.000	1	1	2	1.6	1	1	0	1	0	3	6.3
Nevada	02/27/2024		22:36	2-5	.400	1-2	.500	2-2	1.000	0	1	1	1.6	2	0	1	0	0	7	6.3
Wyoming	03/02/2024		15:10	0-1	.000	0-1	.000	0-2	.000	0	2	2	1.6	1	1	0	0	1	0	6.0
at Air Force	03/09/2024		24:03	3-5	.600	0-2	.000	0-0	.000	0	0	0	1.5	2	2	1	0	1	6	6.0
Totals		4	585:35	55-148	.372	27-89	.303	20-26	.769	4	36	40	1.5	28	34	18	4	13	157	6.0

Player Averages

Games Played	Minutes/ game	Points/ game	FG Pct	3FG Pct	FT Pct	Rebounds/ game	Assists/ game	Turnovers/ game	Assist/Turnover ratio	Steals/ game	Blocks/ game
26	22.5	6.0	37.2	30.3	76.9	1.5	1.3	0.7	1.9	0.5	0.2



				Field G	oals	3-Poii	nt	F-Thr	ows		Rebo	unds							Sco	ring
SEASON	TEAM	GP-GS	MIN/AVG	FG-FGA	FG%	3FG-3FGA	3FG%	FT-FTA	FT%	OFF	DEF	TOT	AVG	PF-FO	Α	то	BLK	STL	PTS	AVG
2021-22	CSU	31-0	436/14.1	42-113	.372	22-72	.306	7-9	.778	2	31	33	1.1	20-0	16	11	8	13	113	3.6
2022-23	CSU	26-21	771/29.6	71-171	.415	43-114	.377	11-12	.917	5	62	67	2.6	36-0	64	27	7	11	196	7.5
2023-24	CSU	26-4	586/22.5	55-148	.372	27-89	.303	20-26	.769	4	36	40	1.5	28-0	34	18	4	13	157	6.0
TOT	AL	83-25	1792/21.6	168-432	.389	92-275	.335	38-47	.809	11	129	140	1.7	84-0	114	56	19	37	466	5.6





20 JOE PALMER

Graduate | Guard | 6-4 | 190 Faribault, Minn. | Augsburg



Career Highs

Points 34 at Saint Mary's (MN) (2/9/22) Rebounds

16 vs Concordia-Moorehead (3/6/21)

Field Goals
12, three times (at Saint Mary's (MN), 2/9/22)

Field Goal Attempts

23 vs Gust. Adolphus (2/7/22) **3pt. Field Goals**

7 vs Carleton (12/4/21)

3pt. Field Goal Attempts 12 vs Carleton (12/4/21)

Free Throws

12 at Gust. Adolphus (2/7/22) Free Throw Attempts

12 at Gust. Adolphus (2/7/22) Assists 7 vs Saint John's (MN) (3/6/21)

Blocks 2, three times (last at Air Force, 3/9/24)

Steals 6 at Crown (MN) (11/10/21)

Minutes

41 vs Wisconsin-La Crosse (11/17/21)

Season Highs

11, three times (last vs Air Force, 1/16/24) **Rebounds**

6, two times (last vs Washington, 12/2/23)

Field Goals
4, three times (last vs Air Force, 1/16/24)

Field Goal Attempts

9 vs Washington (12/2/23) **3pt. Field Goals**

3, three times (last vs Air Force, 1/16/24)

3pt. Field Goal Attempts 6, three times (last vs Air Force, 1/16/24)

Free Throws

4 vs Kansas City (11/17/23) Free Throw Attempts

4, three times [last vs Nevada, 2/27/24]

Assists

2, five times (last vs UNLV, 1/19/24)

Blocks

2 at Air Force (3/9/24)

Steals

2, five times (last vs at San Diego State, 2/13/24)

Minutes

25, two times (last vs Air Force, 1/16/24)

Game by Game

				Tota	al	3-Point	ers	Free th	irows		Rebo	unds	5							
Opponent	Date	GS	MIN	FG-FGA	PCT	3FG-3FGA	PCT	FT-FTA	PCT	OFF	DEF	тот	AVG	PF	Α	то	BLK	STL	PTS	AVG
Louisiana Tech	11/06/2023		12:29	1-2	.500	1-2	.500	0-0	.000	0	5	5	5.0	2	2	1	1	1	3	3.0
Wright St.	11/10/2023		13:49	3-5	.600	2-4	.500	2-2	1.000	0	3	3	4.0	2	1	0	0	1	10	6.5
at Northern Colo.	11/14/2023		15:12	3-4	.750	2-3	.667	0-0	.000	2	4	6	4.7	1	0	1	0	1	8	7.0
Kansas City	11/17/2023		22:05	1-4	.250	1-4	.250	4-4	1.000	0	5	5	4.8	2	0	1	1	0	7	7.0
vs Boston College	11/22/2023		21:36	2-6	.333	2-4	.500	0-0	.000	1	2	3	4.4	0	2	2	0	2	6	6.8
vs Creighton	11/23/2023		10:58	0-2	.000	0-2	.000	0-0	.000	1	3	4	4.3	3	0	0	0	0	0	5.7
Colorado	11/29/2023		18:11	4-8	.500	3-6	.500	0-0	.000	2	0	2	4.0	1	0	0	0	0	11	6.4
vs Washington	12/02/2023		19:18	4-9	.444	2-6	.333	0-1	.000	3	3	6	4.3	4	0	1	0	0	10	6.9
Denver	12/06/2023	*	20:33	1-4	.250	1-3	.333	1-2	.500	1	2	3	4.1	2	1	0	1	0	4	6.6
Saint Mary's (CA)	12/09/2023	*	24:54	2-5	.400	0-2	.000	2-3	.667	0	0	0	3.7	4	0	1	1	1	6	6.5
CSU Pueblo	12/17/2023		17:13	0-4	.000	0-3	.000	0-0	.000	1	1	2	3.5	2	1	0	0	1	0	5.9
at LMU (CA)	12/22/2023		18:01	2-5	.400	1-4	.250	0-0	.000	0	4	4	3.6	0	2	0	0	0	5	5.8
Adams St.	12/29/2023		14:33	3-5	.600	3-5	.600	2-2	1.000	1	1	2	3.5	2	2	0	1	1	11	6.2
New Mexico	01/02/2024		17:13	1-6	.167	1-5	.200	0-0	.000	1	3	4	3.5	2	1	1	0	0	3	6.0
at Utah St.	01/06/2024		18:40	1-3	.333	1-1	1.000	0-0	.000	2	3	5	3.6	2	0	0	0	0	3	5.8
at Boise St.	01/09/2024		14:08	0-4	.000	0-3	.000	0-0	.000	0	2	2	3.5	1	0	0	0	0	0	5.4
Air Force	01/16/2024		25:22	4-8	.500	3-6	.500	0-0	.000	2	3	5	3.6	4	0	1	1	2	11	5.8
UNLV	01/19/2024		20:02	0-5	.000	0-5	.000	0-0	.000	0	3	3	3.6	0	2	1	1	2	0	5.4
at Nevada	01/24/2024		12:21	0-2	.000	0-1	.000	3-4	.750	1	2	3	3.5	1	1	0	0	0	3	5.3
at Wyoming	01/27/2024		12:46	2-4	.500	2-4	.500	0-0	.000	1	0	1	3.4	2	0	3	0	2	6	5.4
San Diego St.	01/30/2024		09:38	1-5	.200	0-1	.000	0-0	.000	0	2	2	3.3	0	0	0	0	1	2	5.2
at Fresno St.	02/03/2024		11:42	1-2	.500	1-2	.500	2-2	1.000	0	1	1	3.2	3	0	1	0	1	5	5.2
Boise St.	02/06/2024		20:42	3-4	.750	0-1	.000	1-2	.500	0	3	3	3.2	2	1	0	1	1	7	5.3
San Jose St.	02/09/2024		11:51	2-4	.500	1-2	.500	0-0	.000	0	1	1	3.1	3	0	0	0	0	5	5.3
at San Diego St.	02/13/2024		23:00	0-2	.000	0-2	.000	0-0	.000	0	2	2	3.1	3	1	0	0	2	0	5.0
Utah St.	02/17/2024		15:07	1-4	.250	1-4	.250	2-2	1.000	1	4	5	3.2	2	0	0	0	0	5	5.0
at New Mexico	02/21/2024		08:46	0-1	.000	0-1	.000	1-2	.500	0	1	1	3.1	1	0	1	0	1	1	4.9
at UNLV	02/24/2024		08:34	0-2	.000	0-2	.000	0-0	.000	0	0	0	3.0	1	0	1	0	0	0	4.7
Nevada	02/27/2024		07:30	0-2	.000	0-2	.000	3-4	.750	0	0	0	2.9	3	1	0	0	0	3	4.7
Wyoming	03/02/2024		08:33	1-3	.333	0-2	.000	0-0	.000	0	1	1	2.8	3	1	1	0	0	2	4.6
at Air Force	03/09/2024		16:55	2-3	.667	0-1	.000	3-3	1.000	0	2	2	2.8	3	0	0	2	0	7	4.6
Totals		2	491:41	45-127	.354	28-93	.301	26-33	.788	20	66	86	2.8	61	19	17	10	20	144	4.6

Player Averages

Games Played	Minutes/ game	Points/ game	FG Pct	3FG Pct	FT Pct	Rebounds/ game	Assists/ game	Turnovers/ game	Assist/Turnover ratio	Steals/ game	Blocks/ game
31	15.9	4.6	35.4	30.1	78.8	2.8	0.6	0.5	1.1	0.6	0.3

				Field G	oals	3-Poi	nt	F-Thro	ws		Rebo	unds							Scor	ring
SEASON	TEAM	GP-GS	MIN/AVG	FG-FGA	FG%	3FG-3FGA	3FG%	FT-FTA	FT%	OFF	DEF	TOT	AVG	PF-FO	Α	то	BLK	STL	PTS	AVG
2019-20	AUG	26-8	581/22.4	75-174	.431	34-96	.354	39-47	.830	23	69	92	3.5	53-0	31	26	5	13	223	8.6
2020-21	AUG	7-7	226/32.2	43-93	.462	13-40	.325	30-36	.833	14	44	58	8.3	16-0	19	15	4	7	129	18.4
2021-22	AUG	24-24	819/34.1	188-372	.505	53-156	.340	77-94	.819	37	179	216	9.0	47-1	54	38	8	33	506	21.1
2022-23	CSU	33-1	412/12.5	38-92	.413	20-57	.351	9-10	.900	24	55	79	2.4	43-0	15	13	3	11	105	3.2
2023-24	CSU	31-2	492/15.9	45-127	.354	28-93	.301	26-33	.788	20	66	86	2.8	61-0	19	17	10	20	144	4.6
TOTAL FO	R CSU	64-3	904/14.1	83-219	.379	48-150	.320	35-43	.814	44	121	165	2.6	104-0	34	30	13	31	249	3.9
TOTA	TOTAL		2530/20.9	389-858	.453	148-442	.335	181-220	.823	118	413	531	4.4	220-1	138	109	30	84	1107	9.1



RASHAAN MBEMBA

Freshman | Forward | 6-7 | 250 Vienna, Austria | Borgi St. Polten

Field Goal Attempts

8 vs Creighton (11/23/23) **3pt. Field Goals**

1, four times (last vs Nevada, 2/27/24)

3pt. Field Goal Attempts 2, two times (last vs Adams State, 12/29/23)

Free Throws

5 at UNLV (2/24/24) Free Throw Attempts 8 at UNLV (2/24/24)

Assists 3 vs Adams State (12/29/23)

Blocks

2 vs Denver (12/6/23) Steals

2 at LMU (12/22/23) Minutes

20, two times (last vs Washington, 12/2/23)

Season Highs

13, two times (last vs San Jose State, 2/9/24) **Rebounds**

6 vs Adams State (12/29/23)

Field Goals 6 vs Creighton (11/23/23)

Field Goal Attempts

8 vs Creighton (11/23/23) **3pt. Field Goals**

1, four times (last vs Nevada, 2/27/24)

3pt. Field Goal Attempts 2, two times (last vs Adams State, 12/29/23)

Free Throws

5 at UNLV (2/24/24) Free Throw Attempts

8 at UNLV (2/24/24)

Assists 3 vs Adams State (12/29/23)

Blocks

2 vs Denver (12/6/23)

Steals

2 at LMU (12/22/23)

Minutes

20, two times (last vs Washington, 12/2/23)

Game by Game

				Tot	al	3-Point	ers	Free ti	hrows		Rebo	unds	5							
Opponent	Date	GS	MIN	FG-FGA	PCT	3FG-3FGA	PCT	FT-FTA	PCT	OFF	DEF	тот	AVG	PF	Α	TO E	BLK	STL	PTS	AVG
Wright St.	11/10/2023		13:59	1-2	.500	0-1	.000	0-0	.000	0	1	1	1.0	2	1	0	0	0	2	2.0
at Northern Colo.	11/14/2023		10:21	1-3	.333	0-0	.000	2-2	1.000	1	2	3	2.0	3	1	2	0	0	4	3.0
Kansas City	11/17/2023		09:02	0-1	.000	0-1	.000	1-2	.500	0	2	2	2.0	2	1	2	1	0	1	2.3
vs Boston College	11/22/2023		03:48	0-0	.000	0-0	.000	0-0	.000	1	0	1	1.8	1	0	1	0	0	0	1.8
vs Creighton	11/23/2023		19:58	6-8	.750	1-2	.500	0-0	.000	1	3	4	2.2	2	1	2	0	0	13	4.0
Colorado	11/29/2023	*	16:23	2-2	1.000	1-1	1.000	2-2	1.000	1	2	3	2.3	3	0	0	0	0	7	4.5
vs Washington	12/02/2023	*	20:14	3-3	1.000	0-0	.000	1-2	.500	1	2	3	2.4	1	1	1	0	0	7	4.9
Denver	12/06/2023		12:11	1-2	.500	1-1	1.000	2-2	1.000	0	2	2	2.4	4	0	1	2	0	5	4.9
Saint Mary's (CA)	12/09/2023		07:04	0-2	.000	0-1	.000	0-0	.000	1	0	1	2.2	2	0	1	0	0	0	4.3
at LMU (CA)	12/22/2023		16:41	2-2	1.000	0-0	.000	2-5	.400	1	3	4	2.4	4	1	2	1	2	6	4.5
Adams St.	12/29/2023		15:12	2-4	.500	0-2	.000	0-1	.000	4	2	6	2.7	2	3	0	0	1	4	4.5
New Mexico	01/02/2024		11:56	1-2	.500	0-0	.000	0-0	.000	2	2	4	2.8	3	1	2	1	1	2	4.3
at Utah St.	01/06/2024		07:37	0-1	.000	0-0	.000	0-0	.000	0	0	0	2.6	3	0	0	0	0	0	3.9
at Boise St.	01/09/2024		09:37	0-0	.000	0-0	.000	2-2	1.000	0	2	2	2.6	1	0	1	1	0	2	3.8
Air Force	01/16/2024		06:50	1-1	1.000	0-0	.000	0-0	.000	1	0	1	2.5	1	1	1	0	0	2	3.7
UNLV	01/19/2024		03:19	1-1	1.000	0-0	.000	0-0	.000	0	0	0	2.3	3	0	1	1	0	2	3.6
at Nevada	01/24/2024		13:38	1-3	.333	0-1	.000	4-6	.667	1	2	3	2.4	1	1	1	0	1	6	3.7
at Wyoming	01/27/2024		10:24	0-3	.000	0-1	.000	2-2	1.000	1	3	4	2.4	2	0	0	0	0	2	3.6
San Diego St.	01/30/2024		11:23	0-0	.000	0-0	.000	0-0	.000	0	1	1	2.4	2	0	1	0	0	0	3.4
at Fresno St.	02/03/2024		10:04	2-2	1.000	0-0	.000	2-2	1.000	0	2	2	2.4	3	0	1	0	0	6	3.6
Boise St.	02/06/2024		12:54	2-3	.667	0-0	.000	4-4	1.000	0	4	4	2.4	3	0	3	0	0	8	3.8
San Jose St.	02/09/2024		14:39	5-5	1.000	0-0	.000	3-4	.750	1	2	3	2.5	1	0	2	1	0	13	4.2
at San Diego St.	02/13/2024		11:02	0-0	.000	0-0	.000	1-2	.500	0	0	0	2.3	5	0	1	0	0	1	4.0
Utah St.	02/17/2024		11:28	4-4	1.000	0-0	.000	0-1	.000	2	2	4	2.4	3	0	4	0	1	8	4.2
at New Mexico	02/21/2024		11:54	2-2	1.000	0-0	.000	1-2	.500	0	2	2	2.4	4	0	1	0	0	5	4.2
at UNLV	02/24/2024		12:07	1-4	.250	0-1	.000	5-8	.625	1	1	2	2.4	2	1	0	0	1	7	4.3
Nevada	02/27/2024		10:27	1-2	.500	1-1	1.000	3-4	.750	1	2	3	2.4	4	1	0	0	1	6	4.4
Wyoming	03/02/2024		10:54	0-0	.000	0-0	.000	0-0	.000	2	1	3	2.4	2	1	0	0	0	0	4.3
at Air Force	03/09/2024		06:49	0-0	.000	0-0	.000	0-0	.000	1	0	1	2.4	1	0	0	0	0	0	4.1
Totals		2	331:55	39-62	.629	4-13	.308	37-53	.698	24	45	69	2.4	70	15	31	8	8	119	4.1

Player Averages

Games Played	Minutes/ game	Points/ game	FG Pct	3FG Pct	FT Pct	Rebounds/ game	Assists/ game	Turnovers/ game	Assist/Turnover ratio	Steals/ game	Blocks/ game
29	11.4	4.1	62.9	30.8	69.8	2.4	0.5	1.1	0.5	0.3	0.3



			Field G	ioals	3-Poir	nt	F-Thr	ows	Re	ebou	nds						Scor	ring
SEASON TEA	M GP-GS	MIN/AVG	FG-FGA	FG%	3FG-3FGA	3FG%	FT-FTA	FT%	OFF D	EF T	OT AVG	PF-FO	Α	то	BLK	STL	PTS	AVG
2023-24 CSU	29-2	332/11.4	39-62	.629	4-13	.308	37-53	.698	24	45 (69 2.4	70-1	15	31	8	8	119	4.1
TOTAL	29-2	332/11.4	39-62	.629	4-13	.308	37-53	.698	24	45 (59 2.4	70-1	15	31	8	8	119	4.1





22 CAM LOWE Freshman | Guard | 6-2 | 215 Monument, Colo. | Lewis Palmer HS

Minutes

Game by Game







32 KYLE EVANS

Sophomore | Forward | 6-10 | 215 Aliso Viejo, Calif. | Santa Margarita Catholic HS

Career Highs

9 vs CSU-Pueblo (12/17/23) Rebounds

5, three times (last vs CSU-Pueblo, 12/17/23)

Field Goals 4 vs CSU-Pueblo (12/17/23)

Field Goal Attempts

5, two times (last vs CSU-Pueblo, 12/17/23)

3pt. Field Goals

3pt. Field Goal Attempts 2 at New Mexico (12/28/22)

Free Throws

2 at Colorado (12/8/22) Free Throw Attempts

4 vs Mississippi Valley State (11/26/22)

Assists

3 vs Peru State (12/11/22)

Blocks

2, two times (last vs CSU-Puebo, 12/17/23)

2 vs Mississippi Valley State (11/26/22)

Minutes

20 at New Mexico (12/28/22)

Season Highs Points 9 vs CSU-Pueblo (12/17/23) Rebounds

5 vs CSU-Pueblo (12/17/23)

Field Goals 4 vs CSU-Pueblo (12/17/23)

Field Goal Attempts

5 vs CSU-Pueblo (12/17/23) **3pt. Field Goals**

3pt. Field Goal Attempts 1, two times (last vs CSU-Pueblo, 12/17/23)

Free Throws

1 two times (last vs Adams State, 12/29/23) **Free Throw Attempts**

2 vs CSU-Pueblo (12/17/23)

Assists 2 vs Adams State (12/29/23)

Blocks 2 vs CSU-Pueblo (12/17/23)

Steals

1 vs CSU-Pueblo (12/17/23)

Minutes 18 vs CSU-Pueblo (12/17/23)

Game by Game

				Tot	al	3-Point			hrows		Rebo	und	5							
Opponent	Date	GS	MIN	FG-FGA	PCT	3FG-3FGA	PCT	FT-FTA	PCT	OFF	DEF	тот	AVG	PF	Α	то	BLK	STL	PTS	AVG
Louisiana Tech	11/06/2023		06:28	0-0	.000	0-0	.000	0-0	.000	0	0	0	0.0	0	1	1	0	0	0	0.0
Wright St.	11/10/2023		01:23	1-1	1.000	0-0	.000	0-0	.000	0	0	0	0.0	0	0	0	0	0	2	1.0
vs Creighton	11/23/2023		07:01	1-2	.500	0-1	.000	0-0	.000	0	0	0	0.0	0	1	0	0	0	2	1.3
Colorado	11/29/2023		04:47	0-0	.000	0-0	.000	0-0	.000	0	0	0	0.0	0	0	0	0	0	0	1.0
CSU Pueblo	12/17/2023		17:56	4-5	.800	0-1	.000	1-2	.500	0	5	5	1.0	1	0	1	2	1	9	2.6
at LMU (CA)	12/22/2023		02:09	0-0	.000	0-0	.000	0-0	.000	0	0	0	0.8	0	0	0	0	0	0	2.2
Adams St.	12/29/2023		08:38	2-2	1.000	0-0	.000	1-1	1.000	2	3	5	1.4	1	2	4	1	0	5	2.6
at Utah St.	01/06/2024		01:36	0-0	.000	0-0	.000	0-0	.000	0	1	1	1.4	0	0	0	0	0	0	2.3
Totals		0	49:58	8-10	.800	0-2	.000	2-3	.667	2	9	11	1.4	2	4	6	3	1	18	2.3

Player <i>P</i>	Averages										
Games Played	Minutes/	Points/ game	FG Pct	3FG Pct	FT Pct	Rebounds/ game	Assists/ game	Turnovers/	Assist/Turnover ratio	Steals/ game	Blocks/ game
,	9	9				9	9	9	10.00	9	9
8	6.2	2.3	80.0	0.0	66.7	1.4	0.5	0.8	0.7	0.1	0.4



-	_						-													
				Field G	ioals	3-Poi	nt	F-Thr	ows		Rebo	unds	5						Sco	ring
SEASON	TEAM	GP-GS	MIN/AVG	FG-FGA	FG%	3FG-3FGA	3FG%	FT-FTA	FT%	OFF	DEF	тот	AVG	PF-FO	Α	то	BLK	STL	PTS	AVG
2022-23	CSU	11-0	83/7.5	8-16	.500	0-4	.000	6-12	.500	5	19	24	2.2	6-0	8	4	3	4	22	2.0
2023-24	CSU	8-0	50/6.2	8-10	.800	0-2	.000	2-3	.667	2	9	11	1.4	2-0	4	6	3	1	18	2.3
TOT	AL	19-0	133/7.0	16-26	.615	0-6	.000	8-15	.533	7	28	35	1.8	8-0	12	10	6	5	40	2.1



2023-24 OVERALL STATS

Game Records

Record	Overall	Home	Away	Neutral
ALL GAMES	22-9	15-2	4-7	3-0
CONFERENCE	10-8	8-1	2-7	0-0
NON-CONFERENCE	12-1	7-1	2-0	3-0

Score by Periods

Team	1st	2nd	ОТ	тот							
Colorado St.	1103	1250	25	2378							
Opponents	957	1134	19	2110							

Team Box	(Score

No. Player					Total		3-Poir	nt	F-Thr	ow		Reb	ounds									
NO.	Player	GP-GS	MIN	AVG	FG-FGA	FG%	3FG-3FGA	3FG%	FT-FTA	FT%	OFF	DEF	TOT	AVG	PF	DQ	Α	то	BLK	STL	PTS	AVG
4	STEVENS, Isaiah	31-31	1065:59	34.4	189-385	.491	59-129	.457	85-102	.833	16	82	98	3.2	39	0	218	69	6	40	522	16.8
1	SCOTT, Joel	31-31	877:16	28.3	138-247	.559	11-45	.244	102-154	.662	53	131	184	5.9	72	1	42	31	30	26	389	12.5
10	CLIFFORD, Nique	31-31	940:25	30.3	147-274	.536	37-92	.402	55-70	.786	31	196	227	7.3	85	5	84	55	25	46	386	12.5
12	CARTIER, Patrick	30-29	694:47	23.2	124-235	.528	30-80	.375	50-59	.847	21	57	78	2.6	67	4	60	29	6	17	328	10.9
3	STRONG, Josiah	25-23	653:13	26.1	68-153	.444	19-81	.235	24-33	.727	11	57	68	2.7	45	0	45	15	3	10	179	7.2
15	LAKE, Jalen	26-4	585:35	22.5	55-148	.372	27-89	.303	20-26	.769	4	36	40	1.5	28	0	34	18	4	13	157	6.0
20	PALMER, Joe	31-2	491:41	15.9	45-127	.354	28-93	.301	26-33	.788	20	66	86	2.8	61	0	19	17	10	20	144	4.6
21	MBEMBA, Rashaan	29-2	331:55	11.4	39-62	.629	4-13	.308	37-53	.698	24	45	69	2.4	70	1	15	31	8	8	119	4.1
32	EVANS, Kyle	8-0	49:58	6.2	8-10	.800	0-2	.000	2-3	.667	2	9	11	1.4	2	0	4	6	3	1	18	2.3
2	JACKSON, Taviontae	17-2	143:19	8.4	11-20	.550	5-8	.625	11-12	.917	6	18	24	1.4	19	0	14	7	2	9	38	2.2
13	JOHNSON, Javonté	19-0	117:33	6.2	13-29	.448	6-16	.375	5-5	1.000	7	7	14	0.7	9	0	6	7	1	4	37	1.9
0	EVANS, Kyan	31-0	277:19	8.9	18-43	.419	8-25	.320	12-17	.706	2	28	30	1.0	24	0	28	20	1	11	56	1.8
14	MURPHY, Luke	3-0	05:27	1.8	1-2	.500	0-1	.000	0-0	.000	0	0	0	0.0	1	0	2	0	0	1	2	0.7
11	PAYNE, Jack	7-0	15:17	2.2	1-5	.200	0-2	.000	1-2	.500	0	7	7	1.0	1	0	2	0	0	1	3	0.4
Tea	im										30	43	73					8				
Tot	:al	31	6250		857-1740	.493	234-676	.346	430-569	.756	227	782	1009	32.5	523	11	573	313	99	207	2378	76.7
Op	ponents	31	6250		753-1752	.430	201-604	.333	403-542	.744	287	733	1020	32.9	522	8	358	366	83	166	2110	68.1

Team Statistics

	CSU	OPI		
Scoring	2378	2110		
Points per game	76.7	68.1		
Scoring margin	+8.6	-		
Field goals-att	857-1740	753-1752		
Field goal pct	.493	.430		
3 point fg-att	234-676	201-604		
3-point FG pct	.346	.333		
3-pt FG made per game	7.5	6.5		
Free throws-att	430-569	403-542		
Free throw pct	.756	.744		
F-Throws made per game	13.9	13.0		
Rebounds	1009	1020		
Rebounds per game	32.5	32.9		
Rebounding margin	-0.4	-		
Assists	573	358		
Assists per game	18.5	11.5		
Turnovers	313	366		
Turnovers per game	10.1	11.8		
Turnover margin	+1.7	-		
Assist/turnover ratio	1.8	1.0		
Steals	207	166		
Steals per game	6.7	5.4		
Blocks	99	83		
Blocks per game	3.2	2.7		
Winning streak	2	-		
Home win streak	1	-		
Attendance	114781	86637		
Home games-Avg/Game	17-6752	11-7876		
Neutral site-Avg/Game	-	3-6593		

Team Results

Date	Opponent		Score	Att.
11/06/2023	Louisiana Tech	W	81-73	4331
11/10/2023	Wright St.	W	105-77	4802
11/14/2023	at Northern Colo.	W	83-64	2181
11/17/2023	Kansas City	W	84-61	3830
11/22/2023	vs Boston College	W	86-74	6764
11/23/2023	vs Creighton	W	69-48	4899
11/29/2023	Colorado	W	88-83	8083
12/02/2023	vs Washington	W	86-81	8116
12/06/2023	Denver	W	90-80	7135
12/09/2023	Saint Mary's (CA)	L	61-64	8083
12/17/2023	CSU Pueblo	W	86-54	5739
12/22/2023	at LMU (CA)	W	76-67	1365
12/29/2023	Adams St.	W	106-61	6852
01/02/2024	New Mexico	W	76-68	5165
01/06/2024	at Utah St.	L	72-77	10270
01/09/2024	at Boise St.	L	58-65	12058
01/16/2024	Air Force	Wot	78-69	6345
01/19/2024	UNLV	W	78-75	8083
01/24/2024	at Nevada	L	64-77	9029
01/27/2024	at Wyoming	Lot	76-79	7133
01/30/2024	San Diego St.	w	79-71	8093
02/03/2024	at Fresno St.	l w	73-61	4331
02/06/2024	Boise St.	W	75-62	7221
02/09/2024	San Jose St.	W	66-47	7783
02/13/2024	at San Diego St.	L	55-71	12414
02/17/2024	Utah St.	W	75-55	8083
02/21/2024	at New Mexico	L	66-68	14618
02/24/2024	at UNLV	L	60-66	8591
02/27/2024	Nevada	L	74-77	7070
03/02/2024	Wyoming	W	70-62	8083
03/09/2024	at Air Force	w	82-73	4647



2023-24 CONFERENCE STATS

0-0

Game Records Record Overall Home Away Neutral ALL GAMES 10-8 8-1 2-7 0-0 CONFERENCE 10-8 8-1 2-7 0-0

0-0

0-0

0-0

	Score by Periods				
	Team	1st	2nd	ОТ	ТОТ
l	Colorado St.	586	666	25	1277
١	Opponents	539	665	19	1223

Теа	m Box Score																					
N.o.	Player				Tota	1	3-Poi	nt	F-Thr	ow		Rebo	ounds	:								
NO.	Player	GP-GS	MIN	AVG	FG-FGA	FG%	3FG-3FGA	3FG%	FT-FTA	FT%	OFF	DEF	TOT	AVG	PF	DQ	Α	то	BLK	STL	PTS	AVG
4	STEVENS, Isaiah	18-18	643:24	35.7	107-232	.461	37-81	.457	46-54	.852	9	51	60	3.3	23	0	123	37	4	22	297	16.5
1	SCOTT, Joel	18-18	517:07	28.7	84-147	.571	6-22	.273	56-86	.651	34	75	109	6.1	40	1	22	15	16	11	230	12.8
10	CLIFFORD, Nique	18-18	588:29	32.7	83-166	.500	19-58	.328	30-42	.714	21	127	148	8.2	53	5	53	41	17	29	215	11.9
12	CARTIER, Patrick	18-18	448:07	24.9	65-138	.471	14-49	.286	30-37	.811	14	39	53	2.9	37	2	35	19	4	13	174	9.7
3	STRONG, Josiah	17-15	438:13	25.8	43-99	.434	13-53	.245	12-17	.706	7	37	44	2.6	33	0	28	8	3	7	111	6.5
15	LAKE, Jalen	18-3	397:54	22.1	33-96	.344	17-61	.279	8-12	.667	4	21	25	1.4	17	0	17	14	3	8	91	5.1
21	MBEMBA, Rashaan	18-0	187:02	10.4	21-33	.636	1-4	.250	27-37	.730	13	26	39	2.2	44	1	6	19	4	5	70	3.9
20	PALMER, Joe	18-0	262:50	14.6	19-64	.297	10-45	.222	15-19	.789	8	33	41	2.3	36	0	8	10	5	12	63	3.5
2	JACKSON, Taviontae	11-0	54:40	5.0	3-7	.429	1-2	.500	4-4	1.000	2	8	10	0.9	7	0	3	4	1	3	11	1.0
0	EVANS, Kyan	18-0	80:40	4.5	3-9	.333	2-6	.333	4-5	.800	1	7	8	0.4	10	0	2	6	0	2	12	0.7
13	JOHNSON, Javonté	7-0	28:55	4.1	1-6	.167	1-4	.250	0-0	.000	2	2	4	0.6	4	0	1	3	0	0	3	0.4
11	PAYNE, Jack	2-0	01:05	0.5	0-1	.000	0-0	.000	0-0	.000	0	0	0	0.0	0	0	0	0	0	0	0	0.0
32	EVANS, Kyle	1-0	01:36	1.6	0-0	.000	0-0	.000	0-0	.000	0	1	1	1.0	0	0	0	0	0	0	0	0.0
Tea	m										22	27	49					6				

Team Statistics

18

18

3650

3650

Total

Opponents

NON-CONFERENCE

	CSU	OPF		
Scoring	1277	1223		
Points per game	70.9	67.9		
Scoring margin	+3.0	-		
Field goals-att	462-998	429-1005		
Field goal pct	.463	.427		
3 point fg-att	121-385	115-330		
3-point FG pct	.314	.348		
3-pt FG made per game	6.7	6.4		
Free throws-att	232-313	250-337		
Free throw pct	.741	.742		
F-Throws made per game	12.9	13.9		
Rebounds	591	618		
Rebounds per game	32.8	34.3		
Rebounding margin	-1.5	-		
Assists	298	218		
Assists per game	16.6	12.1		
Turnovers	182	190		
Turnovers per game	10.1	10.6		
Turnover margin	+0.4	-		
Assist/turnover ratio	1.6	1.1		
Steals	112	101		
Steals per game	6.2	5.6		
Blocks	57	51		
Blocks per game	3.2	2.8		
Winning streak	2			
Home win streak	1	-		
Attendance	65926	83091		
Home games-Avg/Game	9-7325	9-9232		
Neutral site-Avg/Game	-	0-0		

Team Results

462-998 .463 | 121-385 | .314 | 232-313 | .741 | 137 | 454 | 591 | 32.8 | 304 | 9 | 298 | 182 | 57 | 112 | 1277 | 70.9

429-1005 .427 | 115-330 | .348 | 250-337 | .742 | 170 | 448 | 618 | 34.3 | 300 | 6 | 218 | 190 | 51 | 101 | 1223 | 67.9

Date	Opponent		Score	Att.
01/02/2024	New Mexico	W	76-68	5165
01/06/2024	at Utah St.	L	72-77	10270
01/09/2024	at Boise St.	L	58-65	12058
01/16/2024	Air Force	Wot	78-69	6345
01/19/2024	UNLV	W	78-75	8083
01/24/2024	at Nevada	L	64-77	9029
01/27/2024	at Wyoming	Lot	76-79	7133
01/30/2024	San Diego St.	W	79-71	8093
02/03/2024	at Fresno St.	W	73-61	4331
02/06/2024	Boise St.	W	75-62	7221
02/09/2024	San Jose St.	W	66-47	7783
02/13/2024	at San Diego St.	L	55-71	12414
02/17/2024	Utah St.	W	75-55	8083
02/21/2024	at New Mexico	L	66-68	14618
02/24/2024	at UNLV	L	60-66	8591
02/27/2024	Nevada	L	74-77	7070
03/02/2024	Wyoming	W	70-62	8083
03/09/2024	at Air Force	W	82-73	4647



COLORADO STATE TEAM GAME HIGHS

POINTS	106		Adams St. (12/29/2023)
POINTS	105		
			Wright St. (11/10/2023)
	90		Denver (12/06/2023)
	88		Colorado (11/29/2023)
	86		CSU Pueblo (12/17/2023)
	86		vs Washington (N) (12/02/2023)
	86		vs Boston College (N) (11/22/2023)
FIELD GOALS MADE	42		Wright St. (11/10/2023)
	41		Adams St. (12/29/2023)
FIELD GOAL ATTEMPTS	69		at Wyoming (01/27/2024)
	67		at Utah St. (01/06/2024)
FIELD GOAL PERCENTAGE	.659	(27-41)	at Air Force (03/09/2024)
	.636	(42-66)	Wright St. (11/10/2023)
3 PT FG MADE	14		Adams St. (12/29/2023)
	12		Wright St. (11/10/2023)
3 PT FG ATTEMPTS	29		at Wyoming (01/27/2024)
	29		vs Washington (N) (12/02/2023)
	29		Wright St. (11/10/2023)
3 PT FG PERCENTAGE	.500	(14-28)	Adams St. (12/29/2023)
	.471	(8-17)	Denver (12/06/2023)
FREE THROWS MADE	25		Colorado (11/29/2023)
	23		Louisiana Tech (11/06/2023)
FREE THROW ATTEMPTS	34		at Air Force (03/09/2024)
	31		Colorado (11/29/2023)
	31		Kansas City (11/17/2023)
FREE THROW PERCENTAGE	1.000	(8-8)	at Fresno St. (02/03/2024)
	.895	(17-19)	Boise St. (02/06/2024)
REBOUNDS	46		at Wyoming (01/27/2024)
	45		Utah St. (02/17/2024)
ASSISTS	37		Wright St. (11/10/2023)
	33		Adams St. (12/29/2023)
STEALS	15		CSU Pueblo (12/17/2023)
	11		San Diego St. (01/30/2024)
	11		Adams St. (12/29/2023)
	11		vs Boston College (N) (11/22/2023)
BLOCKED SHOTS	7		Adams St. (12/29/2023)
	6		New Mexico (01/02/2024)
	6		Denver (12/06/2023)
TURNOVERS	16		at Boise St. (01/09/2024)
	15		New Mexico (01/02/2024)
	15		CSU Pueblo (12/17/2023)
FOULS	25		at Wyoming (01/27/2024)
	23		Nevada (02/27/2024)
	23		at San Diego St. (02/13/2024)
	43:		: at Jan Diego Jt. (02/13/2024)



COLORADO STATE TEAM GAME LOWS

POINTS	55		at Can Diago St. (02/12/2024)
POINTS	58		at San Diego St. (02/13/2024)
			at Boise St. (01/09/2024)
	60		at UNLV (02/24/2024)
	61		Saint Mary's (CA) (12/09/2023)
FIFT D COAL C MADE	64		at Nevada (01/24/2024)
FIELD GOALS MADE	18		Saint Mary's (CA) (12/09/2023)
TITLD COAL ATTEMPTS	19		at San Diego St. (02/13/2024)
FIELD GOAL ATTEMPTS	41		at Air Force (03/09/2024)
	45	(10.50)	Kansas City (11/17/2023)
FIELD GOAL PERCENTAGE	.358	,	at San Diego St. (02/13/2024)
	.367	(18-49)	Saint Mary's (CA) (12/09/2023)
3 PT FG MADE	4		Utah St. (02/17/2024)
	4		Boise St. (02/06/2024)
	4		at Boise St. (01/09/2024)
3 PT FG ATTEMPTS	15		Boise St. (02/06/2024)
	16		at Boise St. (01/09/2024)
	16		Louisiana Tech (11/06/2023)
3 PT FG PERCENTAGE	.174	, ,	Utah St. (02/17/2024)
	.250	, ,	at UNLV (02/24/2024)
	.250	(5-20)	Wyoming (03/02/2024)
	.250	(4-16)	at Boise St. (01/09/2024)
FREE THROWS MADE	4		at Utah St. (01/06/2024)
	4		vs Creighton (N) (11/23/2023)
FREE THROW ATTEMPTS	5		vs Creighton (N) (11/23/2023)
	8		at Fresno St. (02/03/2024)
FREE THROW PERCENTAGE	.364	(4-11)	at Utah St. (01/06/2024)
	.600	(6-10)	at Boise St. (01/09/2024)
REBOUNDS	21		Colorado (11/29/2023)
	23		Louisiana Tech (11/06/2023)
ASSISTS	10		at Air Force (03/09/2024)
	10		at Boise St. (01/09/2024)
STEALS	2		at New Mexico (02/21/2024)
	3		at Air Force (03/09/2024)
	3		at LMU (CA) (12/22/2023)
	3		Denver (12/06/2023)
BLOCKED SHOTS	0		vs Washington (N) (12/02/2023)
	1		Utah St. (02/17/2024)
	1		at Fresno St. (02/03/2024)
	1		vs Boston College (N) (11/22/2023)
TURNOVERS	5		at Fresno St. (02/03/2024)
	7		Wyoming (03/02/2024)
	7		Colorado (11/29/2023)
FOULS	10		San Jose St. (02/09/2024)
	11		San Diego St. (01/30/2024)



COLORADO STATE INDIVIDUAL GAME HIGHS

POINTS	29		Isaiah Stevens at Air Force (03/09/2024)
	24		Isaiah Stevens at Northern Colo. (11/14/2023)
	23		Isaiah Stevens vs Nevada (02/27/2024)
	23		Nique Clifford at LMU (CA) (12/22/2023)
	22		Isaiah Stevens vs Wright St. (11/10/2023)
FIELD GOALS MADE	10		Isaiah Stevens at Air Force (03/09/2024)
	9		Isaiah Stevens vs Nevada (02/27/2024)
	9		Nique Clifford at LMU (CA) (12/22/2023)
	9		Isaiah Stevens vs Creighton (N) (11/23/2023)
	9		Isaiah Stevens vs Wright St. (11/10/2023)
FIELD GOAL ATTEMPTS	20		Isaiah Stevens at Wyoming (01/27/2024)
	16		Isaiah Stevens at Nevada (01/24/2024)
	16		Isaiah Stevens at Utah St. (01/06/2024)
	16		Isaiah Stevens vs Saint Mary's (CA) (12/09/2023)
	16		Isaiah Stevens vs Creighton (N) (11/23/2023)
FIELD GOAL PERCENTAGE (min 5 made)	1.000	(5-5)	Rashaan Mbemba vs San Jose St. (02/09/2024)
	1.000	(5-5)	Isaiah Stevens vs Adams St. (12/29/2023)
	1.000	(5-5)	Nique Clifford vs Kansas City (11/17/2023)
3 PT FG MADE	4		Patrick Cartier at Wyoming (01/27/2024)
	4		Isaiah Stevens vs UNLV (01/19/2024)
	4		Isaiah Stevens at Utah St. (01/06/2024)
	4		Isaiah Stevens vs CSU Pueblo (12/17/2023)
	4		Isaiah Stevens at Northern Colo. (11/14/2023)
3 PT FG ATTEMPTS	8		Patrick Cartier at Wyoming (01/27/2024)
	8		Isaiah Stevens vs UNLV (01/19/2024)
	8		Isaiah Stevens at Utah St. (01/06/2024)
3 PT FG PERCENTAGE (min 2 made)	1.000	(3-3)	Nique Clifford vs UNLV (01/19/2024)
	1.000	(3-3)	Isaiah Stevens vs Adams St. (12/29/2023)
	1.000	(3-3)	Patrick Cartier vs Denver (12/06/2023)
	1.000	(2-2)	Taviontae Jackson vs Adams St. (12/29/2023)
	1.000	(2-2)	Nique Clifford at LMU (CA) (12/22/2023)
	1.000	(2-2)	Taviontae Jackson vs CSU Pueblo (12/17/2023)
	1.000	(2-2)	Patrick Cartier vs Boston College (N) (11/22/2023)
	1.000	(2-2)	Nique Clifford vs Louisiana Tech (11/06/2023)
FREE THROWS MADE	8		Joel Scott at Air Force (03/09/2024)
	8		Joel Scott at New Mexico (02/21/2024)
	8		Isaiah Stevens vs Utah St. (02/17/2024)
	8		Joel Scott vs Air Force (01/16/2024)
	8		Joel Scott vs Kansas City (11/17/2023)
FREE THROW ATTEMPTS	16		Joel Scott at Air Force (03/09/2024)
	12		Joel Scott vs Kansas City (11/17/2023)
	12		Joel Scott at Northern Colo. (11/14/2023)



COLORADO STATE INDIVIDUAL GAME HIGHS

FREE THROW PERCENTAGE (min 3 made)	1.000	(7-7)	Isaiah Stevens vs New Mexico (01/02/2024)
	1.000	(6-6)	Nique Clifford vs Louisiana Tech (11/06/2023)
	1.000	(5-5)	Patrick Cartier vs UNLV (01/19/2024)
	1.000	(5-5)	Nique Clifford vs Saint Mary's (CA) (12/09/2023)
	1.000	(4-4)	Patrick Cartier vs Wyoming (03/02/2024)
	1.000	(4-4)	Isaiah Stevens at UNLV (02/24/2024)
	1.000	(4-4)	Rashaan Mbemba vs Boise St. (02/06/2024)
	1.000	(4-4)	Isaiah Stevens vs Boise St. (02/06/2024)
	1.000	(4-4)	Josiah Strong vs San Diego St. (01/30/2024)
	1.000	(4-4)	Nique Clifford vs UNLV (01/19/2024)
	1.000	(4-4)	Taviontae Jackson vs Air Force (01/16/2024)
	1.000	(4-4)	Joe Palmer vs Kansas City (11/17/2023)
	1.000	(4-4)	Isaiah Stevens at Northern Colo. (11/14/2023)
	1		
	1.000	(3-3)	Joe Palmer at Air Force (03/09/2024)
	1.000	(3-3)	Isaiah Stevens vs Nevada (02/27/2024)
	1.000	(3-3)	Patrick Cartier vs Adams St. (12/29/2023)
	1.000	(3-3)	Javonté Johnson vs Adams St. (12/29/2023)
	1.000	(3-3)	Nique Clifford at LMU (CA) (12/22/2023)
REBOUNDS	14		Nique Clifford at Northern Colo. (11/14/2023)
	13		Joel Scott at New Mexico (02/21/2024)
ASSISTS	14		Isaiah Stevens vs Wright St. (11/10/2023)
	11		Isaiah Stevens vs San Jose St. (02/09/2024)
	11		Isaiah Stevens vs Boise St. (02/06/2024)
	11		Isaiah Stevens vs Colorado (11/29/2023)
STEALS	5		Taviontae Jackson vs CSU Pueblo (12/17/2023)
	4		Nique Clifford vs Wyoming (03/02/2024)
	4		Nique Clifford vs San Diego St. (01/30/2024)
BLOCKED SHOTS	3		Joel Scott vs Adams St. (12/29/2023)
	2		Joel Scott at Air Force (03/09/2024)
	2		Joe Palmer at Air Force (03/09/2024)
	2		Joel Scott vs Nevada (02/27/2024)
	2		Nique Clifford vs Nevada (02/27/2024)
	2		Nique Clifford at San Diego St. (02/13/2024)
	2		Nique Clifford vs San Jose St. (02/09/2024)
	2		Joel Scott at Wyoming (01/27/2024)
	2		Joel Scott at Nevada (01/24/2024)
	2		Joel Scott at Nevada (01/24/2024)
	2		
	1		Nique Clifford vs New Mexico (01/02/2024)
	2		Kyle Evans vs CSU Pueblo (12/17/2023)
	2		Nique Clifford vs CSU Pueblo (12/17/2023)
	2		Rashaan Mbemba vs Denver (12/06/2023)
	2		Joel Scott vs Colorado (11/29/2023)
	2		Joel Scott vs Creighton (N) (11/23/2023)
	2		Joel Scott at Northern Colo. (11/14/2023)
	2		Joel Scott vs Louisiana Tech (11/06/2023)
TURNOVERS	6		Isaiah Stevens at Boise St. (01/09/2024)
_	6		Isaiah Stevens vs Saint Mary's (CA) (12/09/2023)
FOULS	5		Nique Clifford vs Nevada (02/27/2024)
	5		Nique Clifford at UNLV (02/24/2024)
	5		Joel Scott at San Diego St. (02/13/2024)
	5		Rashaan Mbemba at San Diego St. (02/13/2024)
	5		Nique Clifford at Wyoming (01/27/2024)
	5		Patrick Cartier at Nevada (01/24/2024)
	5		Nigue Clifford at Boise St. (01/09/2024)
	5		Patrick Cartier at Utah St. (01/06/2024)
	5		Nigue Clifford at Utah St. (01/06/2024)
	1		Patrick Cartier vs Boston College (N) (11/22/2023)
	5 5		Patrick Cartier vs Kansas City (11/17/2023)



OPPONENT TEAM GAME HIGHS

DOMES.	1 00		C
POINTS	83		Colorado (11/29/2023)
	81		vs Washington (N) (12/02/2023)
	80		Denver (12/06/2023)
	79		at Wyoming (01/27/2024)
	77		Nevada (02/27/2024)
	77		at Nevada (01/24/2024)
	77		at Utah St. (01/06/2024)
	77		Wright St. (11/10/2023)
FIELD GOALS MADE	31		vs Washington (N) (12/02/2023)
	30		Colorado (11/29/2023)
FIELD GOAL ATTEMPTS	67		vs Washington (N) (12/02/2023)
	65		at Northern Colo. (11/14/2023)
	65		Louisiana Tech (11/06/2023)
FIELD GOAL PERCENTAGE	.545	(30-55)	:
	.537	(29-54)	at Nevada (01/24/2024)
3 PT FG MADE	12		at LMU (CA) (12/22/2023)
	10		Nevada (02/27/2024)
	10		San Diego St. (01/30/2024)
	10		Air Force (01/16/2024)
	10		Denver (12/06/2023)
	10		vs Washington (N) (12/02/2023)
3 PT FG ATTEMPTS	29		vs Creighton (N) (11/23/2023)
	27		at Northern Colo. (11/14/2023)
3 PT FG PERCENTAGE	.476	(10-21)	Nevada (02/27/2024)
	.476	(10-21)	Denver (12/06/2023)
FREE THROWS MADE	26		at UNLV (02/24/2024)
	23		Nevada (02/27/2024)
FREE THROW ATTEMPTS	31		at UNLV (02/24/2024)
	30		Nevada (02/27/2024)
FREE THROW PERCENTAGE	1.000	(20-20)	vs Boston College (N) (11/22/2023)
	1.000	(7-7)	San Diego St. (01/30/2024)
REBOUNDS	46		at San Diego St. (02/13/2024)
	45		at Utah St. (01/06/2024)
ASSISTS	21		vs Washington (N) (12/02/2023)
	19		at Nevada (01/24/2024)
STEALS	10		at Boise St. (01/09/2024)
	10		New Mexico (01/02/2024)
BLOCKED SHOTS	6		vs Washington (N) (12/02/2023)
	5		Utah St. (02/17/2024)
	5		at San Diego St. (02/13/2024)
	5		Air Force (01/16/2024)
	5		at Utah St. (01/06/2024)
TURNOVERS	20		CSU Pueblo (12/17/2023)
	18		Kansas City (11/17/2023)
FOULS	27		Kansas City (11/17/2023)
	23		Louisiana Tech (11/06/2023)



OPPONENT TEAM GAME LOWS

			:
POINTS	47		San Jose St. (02/09/2024)
	48		vs Creighton (N) (11/23/2023)
	54		CSU Pueblo (12/17/2023)
	55		Utah St. (02/17/2024)
	61		at Fresno St. (02/03/2024)
	61		Adams St. (12/29/2023)
	61		Kansas City (11/17/2023)
FIELD GOALS MADE	17		at UNLV (02/24/2024)
	17		vs Creighton (N) (11/23/2023)
FIELD GOAL ATTEMPTS	45		at UNLV (02/24/2024)
	50		at Fresno St. (02/03/2024)
FIELD GOAL PERCENTAGE	.279	(17-61)	vs Creighton (N) (11/23/2023)
	.328	(19-58)	San Jose St. (02/09/2024)
3 PT FG MADE	3		Adams St. (12/29/2023)
	4		Utah St. (02/17/2024)
	4		at Nevada (01/24/2024)
	4		CSU Pueblo (12/17/2023)
	4		Colorado (11/29/2023)
	4		Kansas City (11/17/2023)
3 PT FG ATTEMPTS	10		at Nevada (01/24/2024)
	14		Colorado (11/29/2023)
3 PT FG PERCENTAGE	.182	(4-22)	CSU Pueblo (12/17/2023)
	.188	(3-16)	Adams St. (12/29/2023)
FREE THROWS MADE	3		San Jose St. (02/09/2024)
	4		New Mexico (01/02/2024)
FREE THROW ATTEMPTS	6		San Jose St. (02/09/2024)
	7		San Diego St. (01/30/2024)
FREE THROW PERCENTAGE	.364	(4-11)	New Mexico (01/02/2024)
	.500	(9-18)	at Northern Colo. (11/14/2023)
	.500	(7-14)	Utah St. (02/17/2024)
	.500	(3-6)	San Jose St. (02/09/2024)
REBOUNDS	23		Denver (12/06/2023)
	24		vs Boston College (N) (11/22/2023)
ASSISTS	6		CSU Pueblo (12/17/2023)
	6		Colorado (11/29/2023)
STEALS	1		at Fresno St. (02/03/2024)
	2		UNLV (01/19/2024)
	2		vs Creighton (N) (11/23/2023)
	2		Kansas City (11/17/2023)
BLOCKED SHOTS	0		Colorado (11/29/2023)
	1		at Air Force (03/09/2024)
	1		Wyoming (03/02/2024)
	1		Boise St. (02/06/2024)
	1		at Fresno St. (02/03/2024)
	1		at Boise St. (01/09/2024)
	1		Adams St. (12/29/2023)
	1		CSU Pueblo (12/17/2023)
	1		Denver (12/06/2023)
	1		Kansas City (11/17/2023)
TURNOVERS	4		at New Mexico (02/21/2024)
	7		Wyoming (03/02/2024)
	7		Nevada (02/27/2024)
	7		at Wyoming (01/27/2024)
FOULS	7		vs Creighton (N) (11/23/2023)
	12		San Jose St. (02/09/2024)
	12		at Boise St. (01/09/2024)
	12		Adams St. (12/29/2023)
	12		Wright St. (11/10/2023)



OPPONENT INDIVIDUAL GAME HIGHS

Opponent - Individual Game Highs			
POINTS	33		Trey Calvin vs Wright St. (11/10/2023)
	30		KJ Simpson vs Colorado (11/29/2023)
	28		Jarod Lucas at Nevada (01/24/2024)
	28		Tommy Bruner vs Denver (12/06/2023)
	27		Rytis Petraitis at Air Force (03/09/2024)
	27		Jaedon LeDee at San Diego St. (02/13/2024)
	27		Will Johnston at LMU (CA) (12/22/2023)
FIELD GOALS MADE	12		Trey Calvin vs Wright St. (11/10/2023)
	10		Rytis Petraitis at Air Force (03/09/2024)
	10		Jaedon LeDee at San Diego St. (02/13/2024)
	10		Tyson Degenhart vs Boise St. (02/06/2024)
	10		Jarod Lucas at Nevada (01/24/2024)
FIELD GOAL ATTEMPTS	22		Tommy Bruner vs Denver (12/06/2023)
	21		Trey Calvin vs Wright St. (11/10/2023)
FIELD GOAL PERCENTAGE (min 5 made)	.818	(9-11)	Keion Brooks Jr. vs Washington (N) (12/02/2023)
	.778	(7-9)	Reese Waters vs San Diego St. (01/30/2024)
3 PT FG MADE	8		Will Johnston at LMU (CA) (12/22/2023)
	5		Ethan Taylor vs Air Force (01/16/2024)
	5		Moses Wood vs Washington (N) (12/02/2023)
3 PT FG ATTEMPTS	12		Will Johnston at LMU (CA) (12/22/2023)
	11		Ethan Taylor vs Air Force (01/16/2024)
	11		Moses Wood vs Washington (N) (12/02/2023)
3 PT FG PERCENTAGE (min 2 made)	1.000	(3-3)	Reese Waters vs San Diego St. (01/30/2024)
	1.000	(3-3)	Jarod Lucas at Nevada (01/24/2024)
	1.000	(2-2)	Javon Jackson vs Utah St. (02/17/2024)
	1.000	(2-2)	DeAndre Craig vs Denver (12/06/2023)
FREE THROWS MADE	12		Dedan Thomas Jr. at UNLV (02/24/2024)
	9		Rytis Petraitis vs Air Force (01/16/2024)
	9		KJ Simpson vs Colorado (11/29/2023)
FREE THROW ATTEMPTS	12		Dedan Thomas Jr. at UNLV (02/24/2024)
	11		Jarod Lucas vs Nevada (02/27/2024)
	11		Jaedon LeDee at San Diego St. (02/13/2024)
FREE THROW PERCENTAGE (min 3 made)	1.000	(12-12)	Dedan Thomas Jr. at UNLV (02/24/2024)
	1.000	(9-9)	KJ Simpson vs Colorado (11/29/2023)
	1.000	(8-8)	Luis Rodriguez at UNLV (02/24/2024)
	1.000	(8-8)	Great Osobor at Utah St. (01/06/2024)
	1.000	(8-8)	Quinten Post vs Boston College (N) (11/22/2023)
	1.000	(7-7)	Jaeden Zackery vs Boston College (N) (11/22/2023)
	1.000	(6-6)	Max Rice at Boise St. (01/09/2024)
	1.000	(5-5)	Jarod Lucas at Nevada (01/24/2024)
	1.000	(5-5)	Trey Calvin vs Wright St. (11/10/2023)
	1.000	(4-4)	Luke Kearney at Air Force (03/09/2024)
	1.000	(4-4)	Sam Griffin vs Wyoming (03/02/2024)
	1.000	(4-4)	Hunter McIntosh vs Nevada (02/27/2024)
	1.000	(4-4)	Tyler Rolison vs Nevada (02/27/2024)
	1.000	(4-4)	Tyson Degenhart vs Boise St. (02/06/2024)
	1.000	(4-4)	Nick Davidson at Nevada (01/24/2024)
	1.000	(4-4)	Keylan Boone vs UNLV (01/19/2024)
	1.000	(4-4)	Kalib Boone vs UNLV (01/19/2024)
	1.000	(4-4)	Darius Brown II at Utah St. (01/06/2024)
	1.000	(4-4)	Javon Jackson at Utah St. (01/06/2024)
	1.000	(4-4)	Prince Aligbe vs Boston College (N) (11/22/2023)
REBOUNDS	15		Saint Thomas at Northern Colo. (11/14/2023)
	14		Great Osobor at Utah St. (01/06/2024)



OPPONENT INDIVIDUAL GAME HIGHS

ASSISTS	12	Sahvir Wheeler vs Washington (N) (12/02/2023)
	9	Isaiah Hill at Fresno St. (02/03/2024)
	9	Donovan Dent vs New Mexico (01/02/2024)
STEALS	4	Lamont Butler vs San Diego St. (01/30/2024)
	4	Kellan Boylan vs Air Force (01/16/2024)
BLOCKED SHOTS	3	Jay Pal at San Diego St. (02/13/2024)
	2	Tre Coleman vs Nevada (02/27/2024)
	2	Kalib Boone at UNLV (02/24/2024)
	2	JT Toppin at New Mexico (02/21/2024)
	2	Isaac Johnson vs Utah St. (02/17/2024)
	2	Adrame Diongue vs San Jose St. (02/09/2024)
	2	Caden Powell at Wyoming (01/27/2024)
	2	Tylan Pope at Nevada (01/24/2024)
	2	Keylan Boone vs UNLV (01/19/2024)
	2	Kellan Boylan vs Air Force (01/16/2024)
	2	Great Osobor at Utah St. (01/06/2024)
	2	Rick Issanza at LMU (CA) (12/22/2023)
	2	Moses Wood vs Washington (N) (12/02/2023)
	2	Trey Alexander vs Creighton (N) (11/23/2023)
	2	Devin McGlockton vs Boston College (N) (11/22/2023)
	2	Brandon Noel vs Wright St. (11/10/2023)
TURNOVERS	6	Quinten Post vs Boston College (N) (11/22/2023)
	5	Kenan Blackshear at Nevada (01/24/2024)
	5	Kalib Boone vs UNLV (01/19/2024)
	5	Darius Brown II at Utah St. (01/06/2024)
	5	Brevin Walter vs CSU Pueblo (12/17/2023)
	5	Alex Ducas vs Saint Mary's (CA) (12/09/2023)
	5	Jaeden Zackery vs Boston College (N) (11/22/2023)
FOULS	5	Cam Manyawu vs Wyoming (03/02/2024)
	5	Tre Coleman vs Nevada (02/27/2024)
	5	Mason Walters at Wyoming (01/27/2024)
	5	Cam Manyawu at Wyoming (01/27/2024)
	5	Rytis Petraitis vs Air Force (01/16/2024)
	5	Jeffrey Mills vs Air Force (01/16/2024)
	5	Augustas Marciulionis vs Saint Mary's (CA) (12/09/2023)
	5	Isaiah Crawford vs Louisiana Tech (11/06/2023)



2023-24 COLORADO STATE MEN'S BASKETBALL GAME NOTES TV/Radio Roster



Kyan Evans 6-2 • 175 • Fr. • F Kansas City, Mo



Joel Scott 6-7 • 225 • Gr. • F Monument, Colo.



Tavi Jackson 6-2 • 165 • So. • G Las Vegas, Nev.



Josiah Strong 6-4 • 195 • Gr. • G Brooklyn Park, Minn.



Isaiah Stevens 6-0 • 185 • Gr. • G Allen, Texas



Nique Clifford 6-6 • 191 • Sr. • G Colorado Springs, Colo.



Jack Payne 6-6 • 195 • R-Fr. • G Boise, Idaho



Patrick Cartier 6-8 • 220 • Gr. • F Brookfield, Wis.



Javonte Johnson 6-6 • 215 • Sr. • G Colorado Springs, Colo.



Luke Murphy 6-2 • 170 • R-Fr. • G Calabasas, Calif.



Jalen Lake 6-4 • 190 • So. • G Waxahachie, Texas



Joe Palmer 6-4 • 190 • Sr. • G Faribault, Minn.



Rashann Mbemba 6-7 • 250 • Fr. • F Vienna, Austria



Cam Lowe 6-5 • 210 • Fr. • G Monument, Colo.



Kyle Evans 6-10 • 200 • So. • F Aliso Viejo, Calif.



Niko Medved Head Coach Sixth Season



Ali Farokmanesh Assistant Coach Sixth Season



Brian Cooley Assistant Coach Third Season



CJ Rivers Assistant Coach First Season



Tim Shelton Assistant Coach First Season



Taylor Sinclair Dir. of Ops. First Season



Joe De Ciman Dir. of Player Devlopment Fifth Season



Cole Gentry Graduate Assistant Second Season