AIR FORCE

Athletic Media Relations | Women's Basketball Contact: Aaron A. Ferguson | 719-922-2758 | aaron.ferguson@afacademy.af.edu | goairforcefalcons.com

2023-24 SCHEDULE

15-16 (8-10 MW) HOME 10-6 | AWAY 5-8 | NEÚTRAL 0-2

Date	Opponent	Result/Time
11/06	vs. DENVER	W, 65-63
11/10	at Houston	L, 99-61
11/14	vs. REGIS	W, 78-68
11/17	vs. ARMY	W, 83-61
11/24	at Hawaii!	W, 54-51
1/25	vs. Washington!	L, 73-53
11/26	vs. Idaho State!	L, 55-52
2/02	vs. 7/7 COLORADO	L, 74-58
12/05	vs. UCCS	W, 61-56
12/09	vs. NORTHERN COLORADO	W, 68-60
12/16	vs. WEBER STATE	W, 70-58
12/19	at Clemson	L, 70-54
12/21	at SMU	L, 75-44
12/30	at Fresno State*	L, 59-49
1/03	vs. SAN DIEGO STATE*	(OT) W, 71-63
1/06	vs. WYOMING*	L, 68-51
1/10	at Nevada*	W, 75-71
1/13	vs. 25 UNLV*	L, 76-64
1/17	at Colorado State*	L, 81-67
1/24	at Wyoming*	L, 66-63
1/27	vs. NEW MEXICO*	L, 66-51
1/31	vs. COLORADO STATE*	W, 59-49
2/03	at San Jose State*	W, 78-56
2/07	vs. NEVADA*	L, 62-56
2/10	at Utah State*	W, 78-72
2/14	vs. FRESNO STATE*	L, 74-68
2/17	at (RV) UNLV*	L, 95-68
2/21	at San Diego State*	L, 73-63
2/24	vs. SAN JOSE STATE*	W, 67-53
2/28	vs. UTAH STATE*	W, 85-46
3/02	at Boise State	W, 67-66
! Rainbow	Wahine Showdown - Honol	ulu, Hawaii

Home contests are in **BOLD CAPS** All dates/times are subject to change

Air Force		Fresno State
15-16	W-L	14-17
63.9	PPG	65.3
.385	FG%	.402
.313	3PT%	.343
.757	FT%	.720
32.2	RPG	34.0
12.5	APG	11.4
14.7	TURNOVERS	13.5
11.0	STEALS	8.9
W3	STREAK	L3







#8 Air Force **Falcons**

15-16 (8-10 MW)

#9 Fresno State **Bulldogs**

14-17 (7-11 MW)

2024 Mountain West Basketball Championships March 10-16, 2024 Thomas & Mack Center | Las Vegas, Nev.

Watch: Mountain West Network

Listen: XtraSports AM 1300 (Ryan Kaufman)

Quick Hits:

Air Force: Fresno State: Record: 15-16 (8-10 MW) 14-17 (7-11 MW) Last Game: at Boise St. (W, 67-66) vs. New Mexico (L, 72-58)

Coaches' Numbers:

Air Force: Fresno State: Head Coach: Chris Gobrecht Jaime White USC, 1977 Alma Mater/Year: Utah Valley, 1989 Record w/ Program: 84-188 (2015-Current) 354-237 (2014-Current) Career Record: 626-661 (1979-Current) 294-267 (2006-Current)

		PR	OJE	CTED	STAF	RTERS	: :		
	#1	Ale	exis Cor	tez FR C	Guard 5'1	ı" Allen,	en H.S.		
		GP/GS:	Min:	FG:	PPG:	RPG:	AST:	STL:	
		31/15	753	.371	4.7	3.3	36	27	
	#2	Milahnie Pe	rry SO	Guard	5'7" Tam	pa, Fla./S	effner Ch	ristian Acade	emy
		GP/GS:	Min:	FG:	PPG:	RPG:	AST:	STL:	
		31/29	989	.401	16.8	2.4	84	41	
	#4	Madis	on Smit	h JR Gu	ard 5'8"	Connell,	Wash./C	onnell H.S.	
		GP/GS:	Min:	FG:	PPG:	RPG:	AST:	STL:	
		31/27	851	.414	11.5	5.3	61	65	
	#10	Jayda N	1cNabb	FR Gua	rd 5'10"	Rapid C	ity, S.D./S	tevens H.S.	
		GP/GS:	Min:	FG:	PPG:	RPG:	AST:	STL:	
The state of the s		31/31	875	·375	6.2	6.3	54	56	
	#30	Dasha Mac	millan	SR Forwa	ard 5'7"	Colleyvil	le, Texas/	Grapevine F	l.S.
25		GP/GS:	Min:	FG:	PPG:	RPG:	AST:	STL:	
		31/31	947	.383	7.1	3.2	26	23	

^{*} Conference Regular-Season Contest

[^]Mountain West Conference Tournament All times MT

OUICK FACTS

GENERAL INFORMATION:

Location: U.S. Air Force Academy, Colo.

(Colorado Springs, Colo.) Founded: 1954 Enrollment: 4,000 Nickname: Falcons Colors: Blue and Silver Affiliation: NCAA Division I

Conference: Mountain West (1999-Present)

Home Venue: Clune Arena Seating Capacity: 5,838

Superintendent: Lt. Gen. Richard M. Clarke

Athletic Director: Nathan Pine

Women's Basketball AD/SWA: Shondell Reed

Ticketing Office: (719) 472-1895

HEAD COACH:

Head Coach: Chris Gobrecht (44th season, 9th at AF) Alma Mater: University of Southern California '77

Office Phone: (719) 333-0994 Air Force Record: 84-188 (.309) DI Career Record: 626-661 (.486)

WOMEN'S BASKETBALL STAFF:

Associate Head Coach:

Stacy McIntyre (Kentucky '94), 19th season, 9th at AF

Assistant Coaches:

Caitlyn Sears (Southern Utah '11) 10th season, 4th at AF Nicole Heyn (Valdosta State '22) 2nd season, 1st at AF Lauren Brocke (Colorado State '21) 4th season, 1st at AF Capt. Tina Scales (USAFA '16) 2nd season

Support Staff:

Athletic Trainer: Caitlyn Broberg Director of Basketball Operations: Alyssia Martinez Media Relations Director: Aaron Ferguson

TEAM INFORMATION:

2022-23 Overall Record: 13-18 (9-5 Home / 4-9 Away / 0-4 Neutral) 2022-23 MW Record (Finish): 8-10 (7th) Conference Tournament Finish: Quarterfinal

Starters R/L: 4/2 Letterwinners R/L: 9/5 Newcomers: 7 Freshmen

HISTORY:

First Year of Basketball: 1976-77 Overall Record: 510-788 (.393)

Home: 308-320 (.490) Away: 167-429 (.280) Neutral: 40-70 (.364) Division I: 1996-Present Division II: 1976-1996

ATHLETIC COMMUNICATIONS:

Associate AD - Communications: Troy Garnhart Women's Basketball Contact: Aaron Ferguson

Address: 2169 Field House Drive

U.S. Air Force Academy, CO 80840

SID Cell Phone: (719) 922-2758 Press Row Phone: (719) 333-6006

E-mail address: aaron.ferguson@afacademy.af.edu

Official website: goairforcefalcons.com

Twitter: @AF_WBB Instagram: AF WBB

Facebook: Facebook.com/AirForceWBB

GAME NOTES

Falcons at a Glance:

Falcon scoring is led by back court duo Milahnie Perry and Madison Smith, both averaging 16.8 and 11.5 points per game, respectively.

In Mountain West games, the Falcons closed the season leading the league in three-point production (.350) and steals per game (11.00, 20th nationally). Across all games, Air force leads the Mountain West in turnover margin (+4.61, 25th nationally) and turnovers forced per game (19.32, 37th nationally).

MW Offensive Boards Leader:

Freshman Jayda McNabb's 3.9 offensive rebounds per game currently leads the Mountain West across all games and ranks 22nd in Division I. At 5'10", McNabb is one of four players in the country shorter than 6'0" currently averaging 3.9 offensive boards or greater. Against the Mountain West, McNabb currently averages 1.22 more offensive boards than second (Desi-Rae Young, UNLV).

All-Time/Last Time in the Tournament:

Air Force sports a 4-8 record in the Mountain West Tournament since the start of Chris Gobrecht's tenure as head coach. The Falcons, finishing league play with an 11-7 conference record in 2021-22, earned its first-ever bye in the tournament on the way to a 75-60 win over Nevada. Prior to the Gobrecht era of Falcon hoops, Air Force had won one postseason game in its Division I era, both over Colorado State in 2007 and 2011.

On March 5 of last season, the Falcons' season came to close, falling to No. 10 San Jose State, 62-51, in the opening round of the 2023 Mountain West Basketball Championships.

All Time/This Season Against Fresno State:

Air Force is 4-21 in the all-time series against Fresno State, with all four victories belonging to Chris Gobrecht's Falcons. Air Force went 0-2 against the Bulldogs in 2023-24, falling 74-68 at the Academy on Feb. 14 and 59-49 in Fresno to open Mountain West play on Dec. 30.

An Upward Trajectory for the Falcons

Across the board, Air Force's offensive production has improved since the start of Mountain West play in December. The Falcons, closing non-conference play averaging 61.6 points per game and sitting ninth in the league (61.00), currently ranks third in the Mounain West with a 65.56 scoring average in conference games. In field goal percentage, Air Force opened league play shooting .360 from the field (Utah State - last in the category - currently averages .369). The Falcons currently rank sixth in shooting percentage, getting .403 against MW opponents. From three-point range, Air Force - who shot what would currently be a league-low .266 from three at the start of conference play - leads the conference at .350 across the 18-game series.

Defeating Boise State on the road to close the 2023-24 regular season, Air Force rides a three-game win streak into postseason play for the first time since 1993-94.

By Land, Sea, or

A trio consisting of McNabb, Keelie O'Hollaren and Perry tops Air Force's league-leading three-point production, averaging .391 (18-46), .364 (60-165) and .353 (41-116), respectively.

Steal Brigade:

Air Force sports three players (Smith, Perry, McNabb) with top-ten league numbers in steals against Mountain West opponents. No other MW program has more than two. in 17 Mountain West games, McNabb's 1.82 steals average ranks second in the conference.

Air Force is Undefeated Overall When...

- Scoring 80 or more points (3-0);
- Scoring 70 or more points (8-0);
- Leading with five minutes to go (14-0);
- Shooting better than opponents (11-0).

Air Force is Undefeated in Clune Arena When...

- Leading opponents at halftime (7-0);
- Holding opponents to 60 points or less (5-0);
- Allowing opponents more points off turnovers (4-0);
- Out-rebounding opponents (6-0);
- Shooting 15 or more free throws (5-0).
- Leading opponents with five minutes to go (9-0).

Air Superiority:

Perry leads the Falcons in total points (522), points per game (16.8), field goal attempts (481) and baskets (193) and assists (84). Perry's 3.50 assist average in Mountain West games is currently the sixth-best mark in the league.

Earning a game high 20 points in Air Force's 85-46 win over Utah State (Feb. 28) to total 499 in 2023-24, Perry became Air Force's Division I single season points record holder, surpassing Riley Snyder's 490 in 2021-22.

Falling against Nevada on Feb. 7, Perry reset her career best, scoring 30 points on 10-20 FG and 4-5 from three, marking just the fifth 30-point output by a Falccon in the past decade and the second this season.

Defeating San Jose State on the road, 78-56, on Feb. 3, The Falcons were led by Perry's 24 points (9-14 FG, 4-6 3FG). Perry, opening the game with 14 points on a perfect 4-4 from three and 5-5 from the field gave the Falcons' leading scorer more points than the entire San Jose offense through the majority of the first half.

In Air Force's 75-71 win at Nevada (Jan. 10), Perry earned 26 points and led the floor in scoring, going 2-3 from three-point range and 8-10 from the free throw line, marking her third game since Dec. 16 with 26 points or more. Air Force's .625 mark from three against the Wolfpack is the highest percentage posted in a Mountain West game this season. In the Falcons' preceding home contest against San Diego State on Dec. 3, Perry once again reset her career best, earning 28 in a 71-63 overtime victory over the Aztecs.

Perry scored eight in the extra session against the Aztecs, paving the way for the Falcons' win.

Perry's 27 against Weber State (Dec. 16) was the Falcons' highest scoring individual performance since Kamri Heath earned 27 in Air Force's 2022-23 win over Navy (90-50, Nov. 11, 2022). Perry then followed up that performance by earning 28 in an overtime win over San Diego State (Jan. 3).

With 672 career points under her belt, Perry is currently on pace to become Air Force's 19th all-time career 1000-point scorer.

Career Showing for Smith:

At Colorado State (Jan. 17) Madison Smith earned 31 points on 14-20 shooting and 3-6 from three, marking a career-best for the junior and the highest scoring performance for a Falcon since Riley Snyder put up 34 at New Mexico on Feb. 24, 2020. 31 points at CSU is just the fourth 30-point-or-better performance for a Falcon in the past ten years.

14 made shots in a game currently is the highest mark for a player among Mountain West competitors in 2023-24.

Rainbow Wahine Standouts:

Perry finished the Rainbow Waine Showdown in Honolulu the top scorer of the event, averaging 14.33 PPG and being named one of five to the All-Showdown team.

Madison Smith completed her time in Hawaii a perfect 10-10 from the free-throw line – The only player in the fourteam field to finish perfect from the stripe.

Senior Taylor Britt led the event in steals, totaling ten while averaging 3.33 a game.

Starting Off Right:

Air Force opened Mountain West play at 2-2 for the thirdstraight season, all three marking the best starts to conference play since Air Force joined Division I in 1996. A 3-2 start would be the best league mark a Falcon team has earned since 1994-95.

Who's Back in 2023-24:

Air Force returns eight lettermen and three starters from 2022-23:

Top Returning Scorers: 2022-23 Team Rank:	PPG:					
Madison Smith	12.8					
1st	7.1					
Milahnie Perry 5th	7.1					
Jo Huntimer	5.5					
6th						

Top Returning Rebounders: RPG:

	GAME
2022-23 Team Rank: Jo Huntimer	3.3
4th	5.5
Madison Smith 5th	2.6
Taylor Britt 6th	2.5
Top Returning Assists: 2022-23 Team Rank:	APG:
Jo Huntimer	4.2
1st Taylor Britt 2nd	1.5
Madison Smith	1.4
Top Returning Steals: 2022-23 Team Rank:	Steals:
Jo Huntimer 1st	69
Madison Smith 4th	48
Taylor Britt 5th	33

Next-Gen Fighters:

The 2023-24 Falcons roster seven freshmen, the largest class at Air Force since the 2016-17 season and the largest in the Mountain West this season. The newest cadre of cadets under Chris Gobrecht have had an immediate and seismic impact in 2023-24:

O'Hollaren, with 58 made threes in her freshman season, surpassed Mariah Forde's 57 (2017-18) on Feb. 28, going 4-6 in the Falcons' 85-46 win over Utah State to possess the most-ever made three-pointers by a freshman in their first year.

In the same game, McNabb surpassed Alecia Steele (2004-05) as the program's Division I freshman rebounds record holder, now with 190 in 2023-24.

O'Hollaren, at San Diego State on Feb. 21, went 4-6 from three, finishing the night with 14 points, marking the tenth game of O'Hollaren's freshman season to shoot .500 or better from distance.

Alexis Cortez, at UNLV (Feb. 17), reset her career high, scoring 19 points on 8-11 from the field. McNabb added nine points, but also pulled down 15 rebounds career high), four assists and three steals.

McNabb, in a loss to Fresno State (Feb. 14), had an extremely efficient evening, conributing ten points, six rebounds, six assists (career high) and five steals (tied career high). Fellow newcomer Alexis Cortez also earned ten points on

4-7 shooting.

NOTES

O'Hollaren earned Mountain West Freshman of the Week honors after earning 12 points on 4-5 FG and 3-4 from three at San Jose State (Feb. 3), marking her eighth game of the season to shoot .500 or better from three-point range. At Nevada (Jan. 10), O'Hollaren earned 18 points behind 6-10 from the field and and a 4-6 showing from three., including an eight-point performance in the first quarter of the game, proving critical to the Falcons' 75-71 win over the Wolfpack.

In Air Force's 71-63 overtime win over San Diego State (Jan. 3), freshman Jordyn Devaughn contributed 11 points on 3-4 shooting from three.

Devaughn led the way in Air Force (7-5, 0-0 MW) scoring, earning a career-high 16 points at Clemson on Dec. 19. Fellow newcomer Keelie O'Hollaren followed up with 14 on 5-12 shooting and 4-8 from three-point range. Air Force finished the game with its second-best three-point percentage to this point of the season, shooting .387 while making a season-best 12 baskets from distance. An even .500 (28-56) from the field also marks a season-high in field goal percentage.

O'Hollaren's 15 points against Weber State (Dec. 16) were complimented by a 3-6 performance from three-point range, paving the way for the Falcons' 70-58 victory behind a season-best eight made threes.

Jayda McNabb earned the first double-double of her collegiate career, going for 13 points and 12 rebounds (team season high) in the Falcons' 61-56 win over UCCS (Dec. 5). Tuesday evening marked McNabb's second outing to score in double digits and her third with ten or more rebounds.

In Air Force's 83-61 win over Army (Nov. 17), O'Hollaren broke loose to the tune of 24 points on 9-18 shooting. With the Falcons beginning to gap Army down the final minutes of the third quarter, O'Hollaren ripped off eight points inside of 60 seconds including a pair of three-pointers on consecutive drives, pushing Air Force out to an 18-point advantage that ultimately could not be made up.

At Houston (Nov. 10), McNabb, in her second career start, earned six points, ten rebounds (game-high) and a block in 33 minutes; O'Hollaren logged seven points and four rebounds in 15 minutes.

In the Falcons' home-opening win against Denver on Nov. 6, O'Hollaren logged 16 points on 4-6 from three-point range; McNabb, starting in her intercollegiate debut, totaled nine points on the evening and three blocks – one more than any individual Falcon had in 2022-23; Alexis Cortez, in 19 minutes played, logged five points, seven rebounds, two assists and a steal.

All-Time/Division I Single Season Record Tracker: Milahnie Perry:

522 single season points - First in DI history and third all time.

545 ties second all time (Stacey Goss, 1985-86)

16.8 season PPG - Currently second in DI history and tenth all time.

17.4 ties first in DI history (LaToya Howell, 2002-03) 17.4 ties ninth all time (LaToya Howell, 2002-03)

.401 season FG% -

.430 ties tenth in DI history (Dymond James, 2009-10) .508 ties tenth all-time (Melissa Standley, 1988-89)

Madison Smith:

65 season steals - currently fourth in DI history. 80 ties third in DI history (Courtney Porter, 2017-18) 70 ties tenth all-time (Jo Huntimer, 2022-23).

.825 FT% -

.827 ties tenth in DI history (Raimee Beck, 2009-10) .826 ties tenth all time (Riley Snyder, 2019-20)

.414 season FG% -

.430 ties tenth in DI history (Dymond James, 2010-11) .508 ties tenth all-time (Melissa Standley, 1986-87)

Taylor Britt:

59 season steals - currently ranks fifth in DI history. 60 ties fourth in DI history (Shanekia Peebles, 2000-01) 70 ties tenth all-time (Jo Huntimer, 2022-23).

All-Time/Division I Freshman Record Tracker: Keelie O'Hollaren:

60 season 3PT - Ranks first in freshman DI/all-time history, is third in overall DI history and fourth all time.
72 ties second in DI history (Raimee Beck, 2008-09)
72 ties third all time (Raimee Beck, 2008-09)

165 season 3PTA - Ties second in freshman DI/all-time history, ties sixth in overall DI history and eighth all time. 202 ties first in freshman DI history and the all-time freshman reocrd (Kaelin Immel, 2017-18)

167 ties fifth in DI history and seventh all time (Megan Thiedeman, 1998-99).

Jayda McNabb:

195 season rebounds ranks first in freshman DI history, third on the all-time freshman rankings and ties eighth in the overall Division I rankings.

237 ties second in the all-time freshman rankings (Stacie Brodzik, 1978-79)

209 ties seventh in overall DI history (Katie Hilbig, 2012-13) 228 ties tenth all time (Alecia Steele, 2006-07).

56 season steals - Currently ties for both third in freshman

DI history, fourth on the all-time freshman rankings and is ninth in the overall Division I rankings.

58 ties second in freshman DI history (Cortney Porter, 2014-15)

58 ties third on the all-time freshman rankings (Cortney Porter, 2014-15)

57 ties eighth in Division I history (Briana Autrey-Thompson, 2020-21)

40 blocks - Currently ranks third in freshman DI history and fourth on the all-time freshman rankings.

26 ties second in DI freshman history (Ellen Jaeschke, 2004-05)

24 ties third in the all-time freshman rankings (Carrie Carrow, 1993-94)

48 FTM -

49 ties tenth in DI history (Riley Snyder, 2018-19) 62 ties tenth all-time (Rozalyn Russ, 1998-99)

Service Before Self:

In 2022-23, then-sophomore Jo Huntimer led Air Force in total assists (131), assists per game (4.2) and assist/turnover ratio (2.30, 25th nationally) - all top-four figures among Mountain West competitors. On the defensive side, Huntimer led the program in total steals (70) and steals per game (2.26). Huntimer logged multiple steals in 21 of the Falcons' 31 games, posting a career-high six against Colorado on Nov. 19 and tying that figure against Boise State (Feb. 17) and New Mexico (Feb. 23).

Huntimer's 264 career assists currently puts her fourth in Air Force's DI history and eighth all-time; 15 more will tie third in DI history and seventh all-time (Raimee Beck, 2007-11.).

First-Ever Matchups in 2023-24:

The Falcons faced off in three first-ever program matchups for Air Force in 2023-24: At Houston, Nov. 10; vs. Washington (N), Nov. 25; at Clemson, Dec. 19.

A Toast to the Host:

Air Force is one of six Mountain West members hosting a Power Five opponent in 2023-24. The Falcons faced Colorado at Clune Arena on Dec. 2 after trailing CU last season by just one possession in the final minute in Boulder.

AP Top-25 in Clune:

Air Force hosted two programs featured in the first AP Top-25 poll of 2023-24; Colorado came to Clune on Dec. 2 ranked No. 7, while Mountain West foe UNLV (Jan. 13) recieved two votes in the preseason AP poll, ranked as high as 23rd in week six and currently ranks 25th.

In 2022-23, CU closed its season with a 25-9 record, a Sweet 16 run in the NCAA Tournament and the No. 15 spot in final AP poll; current reigning MW champion UNLV climbed as high as 22.

Texas Two-Step:

Air Force faced both Houston (Nov. 10) and SMU (Dec. 21) at unique milestones for both opponents; UH opened its inaugural season as a member of the Big 12 hosting the Falcons, and Air Force was SMU's final regular season nonconference opponent before joining the Atlantic Coast Conference in 2024.

An Historic Reunion:

The Falcons faced off against Washington on Nov. 25 in the Rainbow Wahine Showdown in Honolulu, Hawaii. Head Coach Chris Gobrecht is the current all-time winningest coach at both Air Force and Washington (and Yale). Leading the Washington program from 1985-96, Gobrecht guided Washington to three Pac 10 titles and eight NCAA tournament appearances. Gobrecht was the first women's basketball coach to lead Washington for five consecutive seasons, the first to win 100 games, and the first to reach the 300-win milestone in her career. Gobrecht and Washington's successes made the Huskies the most attended women's collegiate program in a major city at the time.

Cardiac Cadets:

Ten of the Falcons' contests in 2023-24 have fallen to a two-possession-or-less margin, with the most recent being Air Force's 62-56 loss to Nevada at home on Feb. 7.

On Jan. 3 in the Falcons' Mountain West home opener against San Diego State, Air Force stormed back from behind as much as 12 points in the third quarter to a tied game at the end of regulation. An eight-point overtime performance for Milahnie Perry drove a 10-0 Air Force run inthe extra session to win 71-63.

At the Rainbow Wahine Showdown, (Nov. 24-26), games against both Hawaii (W, 54-51) and Idaho State (L, 55-52) were both decided by a single possession at the end of regulation.

Air Force's 65-63 win over Denver at Clune Arena (Nov. 6) in the Falcons' home opener fell to a decisive foul drawn by Madison Smith with just 1.5 seconds remaining in regulation to send her to the free throw line. Smith's pair of successful makes proved game-winning.

14 games in 2022-23 were decided by two possessions or less, with six contests falling to a single possession. At Colorado (Nov. 19), the Falcons trailed by two points entering the final minute of regulation before falling by eight, threatening the program's first-ever win against a Power Five opponent. At Northwestern (Dec. 17), Air Force led their Big Ten opponent with 2:30 remaining in regulation before the Wildcats slipped away, winning 64-58. All 31 games in 2022-23 were decided in regulation.

2023 MW Postseason Honors:

Madison Smith: All-MW Honorable Mention Milahnie Perry: All-MW Freshman Team

Coach G Gaining Ground:

Head Coach Chris Gobrecht served her 43rd season as a Division I head coach - the second-longest tenure in Division I women's hoops behind Stanford's Tara VanDerveer (44). Gobrecht's career win tally surpassed 600 wins in the Falcons' Nov. 11, 2022 home opener against Navy.

Capping her eighth season at the head of the Falcons' program in 2022-23, Coach Gobrecht currently has 84 career Air Force wins to her name, making her the all-time winningest coach at three separate institutions- Air Force, Yale and Washington.

Gobrecht was named 2021-22 Mountain West Coach of the Year following Air Force's 19-14 season – A year punctuated by Gobrecht's fourth career WNIT appearance as a head coach, and the Falcons' first-ever postseason appearance and subsequent win in program history – a 64-60 victory over WCC opponent San Francisco on March 17.

Mountain West in the NET:

UNLV	27
Colorado State	102
Wyoming	115
Boise State	135
New Mexico	149
San Diego State	153
Nevada	194
Air Force	197
Fresno State	210
San Jose State	282
Utah State	344

Last Time Out:

Air Force women's basketball claimed its first-ever win in Boise on Saturday afternoon, earning a 67-66 win at Extra-Mile Arena off of a go-ahead jumper from Milahnie Perry with 3.5 seconds to go.

The Falcons (15-16, 8-10 MW), having to navigate a furious Boise comeback and significant foul trouble late in Saturday's game, led by as much as 20 points over the Broncos after a 15-29 (.517) first-half shooting performance that saw sophomore Milahnie Perry's eight second-quarter points outscore Boise State. Perry closed the day with a team-high 23 points (8-15 FG, 1-3 3FG, 6-6 FT), followed by 15 for junior Madison Smith.

Air Force got out to a quick 11-2 start behind 5-6 shooting in the first three minutes of the contest and was able to maintain and extend a double-digit lead into halftime. Boise shot 5-15 and just 1-13 in the first and second quarters, relegating Boise to just three points off of free throws down the final seven minutes of the half, while the Falcons ripped off a 9-0 run, outscoring Boise State 14-3 through that frame to go into the locker room with a 36-18 lead.

Facing a grounded Boise State entering the third quarter, the Falcons managed to just to keep their opponent at bay, scoring 23 to Boise's 25. The Broncos, intent on making up their deficit from the free throw line in the second half, shot 13-17 from the stripe in the third, after making just eight trips to the line total in the first half. After being called for just eight fouls in the first half total, the Falcons were drawn into five team fouls in the first four minutes of the second half and 11 for the quarter, allowing the Broncos to begin chipping away at their deficit from the line. With Air Force's lead down to 13 on the final possession of the third quarter, Perry beat the buzzer on a step back three-pointer to give Air Force a 59-43 advantage going into the final quarter.

The Falcons had to weather a 23-8 scoring advantage for Boise in the fourth which had them on the receiving end of a 19-2 run for the Broncos, which resulted in the Falcons' lead evaporating, as Boise's Mya Hansen and Tatum Thompson combined for 19 points and 9-10 from the free throw line in the fourth to give Boise its first lead of the game with just two minutes remaining in regulation.

Perry, drawing a foul off of Thompson on the following possession, was able to reclaim an Air Force lead with 97 seconds to go, but Boise's Mya Hansen took back a 64-63 lead with 19 seconds remaining, driving the paint for an uncontested basket. The Perry/Hansen battle continued down to the final possession, as Perry drew Abby Muse into a shooting foul to reclaim a 65-64 lead, before Hansen was able to drive the Air Force basket for the final time, awarding the Broncos with a 66-65 lead with nine seconds remaining.

Air Force, advancing the ball off their final timeout, in-bounded the ball from Perry to Macmillan on the right wing, who handed it back. Perry, with seconds to go, drove from the top of the arc into heavy Boise traffic as the Bronco post defense converged on her in the paint, made the pull up jumper with 3.5 seconds to go. Boise, advancing to mid-court after its final timeout, in-bounded to Natalie Pasco who floated her attempt from the free throw line, missed her attempt, sealing the Falcons' first-ever win at ExtraMile Arena.

CADET STRUCTURE | MEDIA INFORMATION

Squadron Jobs:

In order to prepare for life as an officer, the Cadet Wing at the United States Air Force Academy simulates the organization of an operational Air Force wing. Cadets are responsible for running and operating the wing – an unparalleled leadership opportunity to understand the importance of respect amongst peers and how to be an honorable, well-balanced officer. All cadets learn how to use a chain of command, how to function as part of various military formations and how military units organize to accomplish collective tasks. The Cadet Wing's 4,000 members are organized into four groups of 10 squadrons each. Cadets live, eat and take part in military training with their squadrons.

Typical Day for a Women's Basketball Cadet:

6:15: Wake up

6:45: Morning accountability formation

7:00: Breakfast

7:30-11:30: Academics

11:35-11:50: Noon meal formation

11:55-12:15: Lunch

12:45-1:30: Briefings

2:30-6:30: Basketball practice/lift

7:00: Dinner

8:00: Homework

11:00: Lights out

MEDIA INFORMATION:

INTERVIEWS:

Air Force players and coaches are available on assigned days. All interviews must be scheduled in advance. All requests should be made at least one day in advance.

PRACTICES:

All Air Force basketball practices are open to the media. However, any media wishing to attend must contact Aaron Ferguson (info below) in the athletic communications office at least one day in advance and to gain access to the base.

CONTACTING PLAYERS/STAFF:

All communications with Air Force cadet-athletes, coaches and staff must go through the athletic communications office – ABSOLUTELY NO EXCEPTIONS. Failure to follow this policy will result in the revokation of credentials and denial of access to Air Force athletes, coaches and staff.

Cadet-athlete's private phone numbers and email addresses will not be issued to the media. Air Force cadet-athletes have also been instructed not to accept calls from media without prior notification from athletic communications.

WOMEN'S BASKETBALL CONTACT:

Aaron rerguso	[]
Cell:	719-922-2758
	. aaron.ferguson@afacademy.af.edu

Air Force When ...

	Ovr.	н	Α	N	ОТ	Conf.	Н	Α	ОТ
Record	15-16	10-6	5-8	0-2	1-0	8-10	4-5	4-5	1-0
Home	10-6	10-6			1-0	4-5	4-5		1-0
Road	5-8		5-8			4-5		4-5	
Neutral	0-2			0-2					
Overtime	1-0	1-0			1-0	1-0	1-0		1-0
Leading at Half	11-3	7-0	4-2	0-1		7-2	4-0	3-2	
Trailing at Half	2-13	2-7	0-5	1-1	1-0	1-8	1-6	0-2	1-0
Tied at Half	1-0	1-0							
Leading at end of 1st Quarter	9-2	5-1	4-1			7-2	3-1	4-1	
Trailing at end of 1st Quarter	3-13	2-4	1-7	0-2	1-0	1-7	1-4	0-3	1-0
Leads with 5 left in 4th Quarter	14-0	9-0	5-0		1-0	8-0	4-0	4-0	1-0
Trails with 5 left in 4th Quarter	0-13	0-4	0-7	0-2		0-7	0-3	0-4	
Scores 70 or more	8-0	5-0	3-0		1-0	5-0	2-0	3-0	1-0
Scores 80 or more	3-0	3-0				1-0	1-0		
Scores 90 or more	1				1				
Opponent scores 70 or more	3-10	1-3	2-6	0-1	1-0	3-5	1-2	2-3	1-0
Opponent scores 80 or more	0-3		0-3		1	0-2		0-2	
Opponent scores 90 or more	0-1		0-1			0-1		0-1	
Scores less than 60	2-9	1-4	1-3	0-2		1-4	1-3	0-1	
Scores less than 70	6-15	4-5	2-9	0-2	1	2-9	1-4	1-5	
Opponent scores less than 60	6-2	5-0	1-2	0-1		4-1	3-0	1-1	
Opponent scores less than 70	9-6	7-3	2-2	0-1	1-0	4-5	3-3	1-2	1-0
Margin is 3 points or less	3-2	1-0	2-1	0-1		1-1		1-1	
Margin is 5 points or less	5-2	2-0	3-1	0-1		1-1		1-1	
Margin is 9 points or less	5-4	3-2	2-1	0-1	1-0	2-3	1-2	1-1	1-0
Margin is 10+ points	7-12	6-4	1-7	0-1		4-7	3-3	1-4	
Shoots better than opponent	11-0	8-0	3-0			6-0	3-0	3-0	
Shoots worse than opponent	3-16	3-6	0-8	0-2	1-0	1-10	1-5	0-5	1-0
Shoots same as opponent	2-0	1-0	1-0			1-0		1-0	
Air Force 50%+ FG	2-0	1-0	1-0			2-0	1-0	1-0	
Opp. 50%+ FG	1-7	0-2	1-5			1-5	0-2	1-3	
Opp. < 50% FG	13-9	9-4	4-3	0-2	1-0	7-5	4-3	3-2	1-0
Air Force out-rebounds	7-2	6-0	1-2			2-2	2-0	0-2	
Opp. out-rebounds	7-13	4-6	3-5	0-2	1-0	5-8	2-5	3-3	1-0
Rebounds are even	1-0		1-0			1-0		1-0	
Attempts more FTs	4-4	3-2	1-1	0-1	1-0	3-1	2-1	1-0	1-0
Attempts less FTs	11-12	7-4	4-7	0-1		5-9	2-4	3-5	
Attempts equal FTs									
Attempts 15+ FTs	7-4	5-0	2-2	0-2	1-0	3-1	1-0	2-1	1-0
Attempts 14 or less FTs	7-12	5-6	2-6			4-9	3-5	1-4	
Opponent Attempts 15+ FTs	12-6	8-3	4-2	0-1	1	6-4	2-3	4-1	
FTA Differential 10+	5-5	2-2	3-3		1	3-4	1-2	2-2	
FTA Differential 9 or less	11-12	8-4	3-3	0-2	1-0	5-6	3-3	2-3	1-0
Versus AP-Top 25	0-2	0-2				0-1	0-1		
Versus AP/Coaches Receiving Votes	0-1		0-1			0-1		0-1	
Plays during the day (before 6 pm)	9-10	5-4	4-4	0-2		5-5	2-3	3-2	1
Plays at night (6 pm or later)	6-6	5-2	1-4		1-0	3-5	2-2	1-3	1-0
November	4-3	3-0	1-1	0-2				1	
December	2-3	2-1	0-2		1				
January	3-5	2-3	1-2		1-0	3-5	2-3	1-2	1-0
February	5-4	2-2	3-2			5-4	2-2	3-2	
March	1	I	I	1	1	1	1	1	1

Air Force When ...

	Ovr.	Н	Α	N	ОТ	Conf.	Н	A	ОТ
Has more turnovers Has less turnovers Turnovers are equal	2-7 9-8 1-0	2-3 8-3	0-4 3-4 1-0	0-1	1-0	1-6 5-4 1-0	1-3 3-2	0-4 2-2 1-0	1-0
Has more steals Has less steals Steals are equal	12-9 2-4 0-4	9-4 1-1 0-1	3-4 1-2 0-2	0-1 0-1	1-0	5-5 2-2 0-3	3-3 2-1 0-1	2-2 0-1 0-2	1-0
Points in the paint greater Points in the paint less Points in the paint equal	5-1 6-13 2-0	5-1 4-4 1-0	2-8 1-0	0-1		1-1 4-9	1-1 2-4	2-5	
Points off turnovers greater Points off turnovers less Points off turnovers equal	8-7 4-6	6-5 3-0	2-2 1-6		1-0	3-5 3-4	2-4 2-0	1-1 1-4	1-0
Second chance points greater Second chance points less Second chance points equal	10-4 3-8 0-2	9-2 1-4	1-2 2-3 0-2	0-1	1-0	3-3 3-4 0-2	3-2 1-3	0-1 2-1 0-2	1-0
Bench points greater Bench points less Bench points equal	7-4 7-10	7-1 3-4	0-3 4-4	0-1	1-0	3-3 4-6	3-1 1-4	0-2 3-2	1-0
Successful 3PT greater Successful 3PT less Successful 3PT equal	11-9 2-6 1-0	8-4 2-3	3-4 0-4 1-0	0-1	1-0	6-6 0-4 1-0	4-4 0-1	2-2 0-3 1-0	1-0
Has a player with double-double Opp. has double-double Has 2+ players with 10+ points Opp. has 2+ players with 10+ points	2-1 3-4 14-12 12-10	2-0 3-2 9-5 8-5	0-1 0-2 4-7 4-5	0-1	1-0 1-0	0-1 1-3 6-8 6-7	1-2 3-4 3-4	0-1 0-1 3-4 3-3	1-0
On Mountain West Network In televised games	13-11 3-1	10-6 2-0	3-5 1-1		1-0	7-10 1-0	4-5 1-0	3-5	1-0
In Colorado In California In Hawaii In Nevada In Texas	10-7 1-2 1-2 1-1 0-2	10-6	0-1 1-2 1-0 1-1 0-2	0-2	1-0	4-6 1-2 1-1	4-5	0-1 1-2 1-1	1-0
Games in HT Games in PT Games in MT Games in CT Games in ET	1-2 1-3 12-7 0-2 0-1	10-6	1-0 1-3 2-1 0-2 0-1	0-2	1-0	1-3 6-6	4-5	1-3 2-1	1-0

2023-24 ROSTER

NUMERICAL

#	Player	Class	Pos.	Ht.	Hometown (High School)
0.	Jordyn Devaughn	FR	G	5'6"	Little Elm, Texas/Lone Star HS
1.	Alexis Cortez	FR	G	5′0″	Allen, Texas/Allen HS
2.	Milahnie Perry	SO	G	5′7″	Tampa, Fla./Seffner Christian Academy
4.	Madison Smith	JR	G	5'8"	Connell, Wash./Connell HS
5.	Taylor Britt	SR	G	5′7″	Columbia, S.C./Spring Valley/USAFA Prep
10.	Jayda McNabb	FR	G	5′10″	Rapid City, S.D./Stevens HS
13.	Keelie O'Hollaren	FR	G	5′10	Lake Oswego, Ore./Lakeridge HS
20.	Clara Teigland	FR	F	5′10″	Treynor, Iowa/Treynor HS
22.	Grace Walsh	FR	G	5′9″	Joilet, Ill./Joilet West HS
23.	Parker Brown	SO	F	6'0"	Spokane, Wash./Mead HS
24.	Marissa Hargrave	FR	G	5'8"	El Paso, Texas/Andress HS
30.	Dasha Macmillan	JR	F	6'0"	Colleyville, Texas/Grapevine HS
31.	Emily Adams	FR	F	6'0"	Lebanon, Ohio/Bishop Fenwick/USAFA Prep
40.	Jo Huntimer	SO	G	5′7″	Honolulu, Hawaii/'Iolani School

ALPHABETICAL

#	Player	Class	Pos.	Ht.	Hometown (High School)
31.	Adams, Emily	SO	F	6'0"	Lebanon, Ohio/Bishop Fenwick/USAFA Prep
5.	Britt, Taylor	SR	G	5′7″	Columbia, S.C./Spring Valley/USAFA Prep
23.	Brown, Parker	SO	F	6'0"	Spokane, Wash./Mead HS
1.	Cortez, Alexis	FR	G	5′0″	Allen, Texas/Allen HS
0.	Devaughn, Jordyn	FR	G	5'6"	Little Elm, Texas/Lone Star HS
24.	Hargrave, Marissa	FR	G	5′8″	El Paso, Texas/Andress HS
40.	Huntimer, Jo	JR	G	5′7″	Honolulu, Hawaii/Lolani School
30.	Macmillan, Dasha	SR	F	6'0"	Colleyville, Texas/Grapevine HS
10.	McNabb, Jayda	FR	G	5′10″	Rapid City, S.D./Stevens HS
13.	O'Hollaren, Keelie	FR	G	5′10	Lake Oswego, Ore./Lakeridge HS
2.	Perry, Milahnie	SO	G	5′7″	Tampa, Fla./Seffner Christian Academy
4.	Smith, Madison	JR	G	5′8″	Connell, Wash./Connell HS
20.	Teigland, Clara	FR	F	5′10″	Treynor, Iowa/Treynor HS
22.	Walsh, Grace	FR	G	5′9″	Joilet, III./Joilet West HS

COACHING STAFF

Head Coach: Chris Gobrecht (USC '77), 43rd season, 9th at AF Associate Head Coach: Stacy McIntyre (Kentucky '94), 19th season, 9th at AF Assistant Coaches:

Caitlyn Sears (Southern Utah '11) 10th season, 5th at AF Nicole Heyn (Valdosta State '22) 2nd season, 1st at AF Lauren Brocke (Colorado State '21) 4th season, 1st at AF Capt. Tina Scales (USAFA '16) 1st season

PRONUNCIATIONS

Jo Huntimer: Hunt-uh-muhr
Dasha Macmillan: Dah-shuh
Milahnie Perry: Muhl-AH-NEE
Clara Teigland: Teg(egg)-luhnd
Keelie O'Hollaren: OH-Holl-uh-ren
Chris Gobrecht: GOH-breckt

FALCONS BY STATE (10 STATES)

Florida (1) Perry (Tampa)

Hawaii (1) Huntimer (Honolulu)

Illinois (1) Walsh (Joilet)

lowa (1) Teigland (Treynor)

Ohio (1) Adams (Lebanon) **Oregon (2)**O'Hollaren (Lake Oswego)

South Carolina (1) Britt (Columbia)

South Dakota (1) McNabb (Rapid City) **Texas (4)** Cortez (Allen) DeVaughn (Little Elm) Hargrave (El Paso)

Macmillan (Colleyville)

Washington (2) Brown (Spokane) Smith (Connell)

FALCONS BY CLASS:

Seniors (2) Britt, MacMillan

Juniors (2) Huntimer, Smith

Sophomores (4) Adams, Brown, Perry

Freshmen (7)

Cortez, De Vaughn, Hargrave, McNabb, O'Hollaren, Tiegland, Walsh

T.V./RADIO VISUAL ROSTER





Chris Gobrecht Head Coach



Stacy McIntyre Assoc. Head Coach



Caitlyn Sears Asst. Coach



Nicole Heyn Asst. Coach



Lauren Brocke Asst. Coach



Capt. Tina Scales
Director of Operations



#31, FORWARD 6'0" | Sophomore

Lebanon, OH (Bishop Fenwick/USAFA Prep)

FRESHMAN | 2022-23: Appeared in 22 games, averaging over eight minutes a game while scoring 36 points on the season ... Set career marks in points (7), rebounds (7), steals (3), FG made (3), FG attempts (8), and free-throw attempts (7) against Saint Louis in the Gulf Coast Showcase (Nov. 27).

#31 ADAMS, Emily

				Tot	Total 3-Pointers Fr		Free throws Rebounds													
Opponent	Date	GS	MIN	FG-FGA	PCT	3FG-3FGA	PCT	FT-FTA	PCT	OFF	DEF	тот	AVG	PF	Α	то	BLK	STL	PTS	AVG
at Clemson	12/19/2023		17:04	1-2	.500	0-0	.000	0-0	.000	1	3	4	4.0	0	0	2	0	0	2	2.0
at SMU	12/21/2023		13:48	1-3	.333	0-0	.000	0-0	.000	0	3	3	3.5	0	0	1	0	2	2	2.0
at Fresno St.	12/30/2023		07:14	0-1	.000	0-0	.000	0-0	.000	1	1	2	3.0	3	0	1	0	0	0	1.3
San Diego St.	01/03/2024		04:38	0-1	.000	0-0	.000	0-0	.000	0	1	1	2.5	2	0	0	0	0	0	1.0
Wyoming	01/06/2024		09:14	1-2	.500	0-0	.000	0-0	.000	0	0	0	2.0	1	1	1	0	1	2	1.2
New Mexico	01/27/2024		07:56	2-4	.500	0-0	.000	0-0	.000	0	2	2	2.0	2	0	1	1	0	4	1.7
Colorado St.	01/31/2024		07:32	2-4	.500	0-0	.000	1-2	.500	0	2	2	2.0	1	0	1	0	0	5	2.1
at San Jose St.	02/03/2024		11:52	1-4	.250	0-0	.000	2-2	1.000	0	1	1	1.9	1	0	0	0	3	4	2.4
Nevada	02/07/2024		03:54	1-2	.500	0-0	.000	0-0	.000	0	0	0	1.7	0	0	0	0	0	2	2.3
Fresno St.	02/14/2024		04:30	0-0	.000	0-0	.000	0-0	.000	0	0	0	1.5	0	0	0	0	0	0	2.1
at UNLV	02/17/2024		11:07	2-4	.500	0-0	.000	0-0	.000	1	0	1	1.5	3	1	0	0	0	4	2.3
at San Diego St.	02/21/2024		04:34	0-1	.000	0-0	.000	0-0	.000	1	1	2	1.5	0	0	0	0	0	0	2.1
San Jose St.	02/24/2024		09:04	2-3	.667	0-0	.000	0-0	.000	0	0	0	1.4	0	0	0	0	0	4	2.2
Utah St.	02/28/2024		11:45	1-2	.500	0-0	.000	2-2	1.000	5	4	9	1.9	0	0	2	0	1	4	2.4
at Boise St.	03/02/2024		20:19	1-1	1.000	0-0	.000	0-0	.000	1	2	3	2.0	4	0	1	2	2	2	2.3
Totals		0	144:30	15-34	.441	0-0	.000	5-6	.833	10	20	30	2.0	17	2	10	3	9	35	2.3

Player Averages

. ,											
Games Played	Minutes/ game	Points/ game	FG Pct	3FG Pct	FT Pct	Rebounds/ game	Assists/ game	Turnovers/ game	Assist/Turnover ratio	Steals/ game	Blocks/ game
15	9.6	2.3	44.1	0.0	83.3	2.0	0.1	0.7	0.2	0.6	0.2

CAREER STATS

ADAMS, Emily

				Field G	ioals	3-Poir	nt	F-Thr	ows		Rebo	unds	5						Sco	ring
SEASON	TEAM	GP-GS	MIN/AVG	FG-FGA	FG%	3FG-3FGA	3FG%	FT-FTA	FT%	OFF	DEF	тот	AVG	PF-FO	Α	то	BLK	STL	PTS	AVG
2022-23	USAFA	22-0	186/8.4	14-49	.286	0-0	.000	8-18	.444	15	23	38	1.7	26-1	6	10	4	7	36	1.6
2023-24	USAFA	14-0	124/8.9	14-33	.424	0-0	.000	5-6	.833	9	18	27	1.9	13-0	2	9	1	7	33	2.4
тот	AL	36-0	310/8.6	28-82	.341	0-0	.000	13-24	.542	24	41	65	1.8	39-1	8	19	5	14	69	1.9

Siligle Gaille Highs		
Statistic	Value	
Points	7	vs Saint Louis 11/27/22
Rebounds	9	vs Utah St. 02/28/24
Assists	2	vs San Jose St. 01/16/23
Steals	3	vs Saint Louis 11/27/22, at San Jose St. 02/03/24
Blocks	1	5 times
FG Made	3	vs Saint Louis 11/27/22
FG Attempts	8	vs Saint Louis 11/27/22
FT Made	2	4 times
FT Attempts	7	vs Saint Louis 11/27/22



Taylor BRITT #5, GUARD

5'7" | Senior

Columbia, SC (Spring Valley/USAFA Prep)

JUNIOR | 2022-23:

Played in 30 games, averaging 14 minutes an outing ... Led Air Force from the free-throw line, making 18-20 (.900) on the season ... Finished second on the Falcon roster in assists (46) ... Reset career-highs in points, FG made and FG attempts, logging 12 points on 5-9 shooting in the Air Force's first-ever program win at Fresno State (Feb. 2).

SOPHOMORE I 2021-22: Played in 21 games, making one start ... averaged 12.5 minutes per appearance ... produced 2.6 PPG and 2.5 RPG ... managed a career-high nine points against UNLV on January 6 ... shot 32% from all levels of the floor, including 30.4% from beyond the arc ... made five of her six free throw attempts.

FRESHMAN I 2020-21: Did not play.

HIGH SCHOOL/PREP:

Played for the women's basketball team at the Prep School ... four-time varsity athlete at Spring Valley HS ... first-team Region III 4A 2017-18 ... represented South Carolina in state Junior All-Star Game and won MVP of game ... also played soccer in high school.

PERSONAL:

Cadet Squadron 1 ... parents are Lamont and Maxine Britt ... has two older sisters, Paige and Morgan, and a younger brother, Lamont ... major is undecided.

#5 BRITT, Taylor

				Tot	al	3-Point	ers	Free ti	nrows		Rebo	unds	5							
Opponent	Date	GS	MIN	FG-FGA	PCT	3FG-3FGA	PCT	FT-FTA	PCT	OFF	DEF	тот	AVG	PF	Α	то	BLK	STL	PTS	AVG
Denver	11/06/2023	*	22:11	0-3	.000	0-1	.000	0-0	.000	1	6	7	7.0	4	3	4	0	2	0	0.0
at Houston	11/10/2023	*	24:39	3-6	.500	1-2	.500	0-2	.000	3	3	6	6.5	4	0	4	0	3	7	3.5
Regis (CO)	11/14/2023	*	28:59	2-7	.286	0-3	.000	0-0	.000	1	1	2	5.0	5	3	0	0	3	4	3.7
Army West Point	11/17/2023	*	26:17	3-6	.500	0-2	.000	1-2	.500	0	5	5	5.0	1	6	4	0	3	7	4.5
at Hawaii	11/24/2023	*	28:48	1-6	.167	0-4	.000	0-0	.000	1	5	6	5.2	3	1	2	0	4	2	4.0
vs Washington	11/25/2023	*	26:30	1-8	.125	0-4	.000	0-0	.000	1	7	8	5.7	2	3	1	0	4	2	3.7
vs Idaho St.	11/26/2023	*	28:23	3-4	.750	1-1	1.000	2-2	1.000	1	3	4	5.4	3	3	2	0	2	9	4.4
Colorado	12/02/2023	*	24:24	6-10	.600	1-3	.333	0-0	.000	0	7	7	5.6	2	1	0	0	1	13	5.5
UC-Colo. Springs	12/05/2023	*	22:34	1-5	.200	0-2	.000	0-0	.000	0	3	3	5.3	0	5	4	0	5	2	5.1
Northern Colo.	12/09/2023	*	19:36	0-3	.000	0-1	.000	0-0	.000	0	2	2	5.0	5	2	2	0	1	0	4.6
Weber St.	12/16/2023		20:02	1-3	.333	0-2	.000	0-0	.000	0	3	3	4.8	1	3	0	0	2	2	4.4
at Clemson	12/19/2023	*	21:49	0-6	.000	0-4	.000	0-0	.000	1	2	3	4.7	3	1	7	0	5	0	4.0
at SMU	12/21/2023	*	20:38	4-11	.364	1-4	.250	1-2	.500	2	1	3	4.5	4	6	0	1	5	10	4.5
at Fresno St.	12/30/2023		21:26	2-6	.333	1-4	.250	0-0	.000	0	2	2	4.4	3	1	2	0	2	5	4.5
San Diego St.	01/03/2024	*	26:05	0-4	.000	0-2	.000	3-4	.750	0	1	1	4.1	2	5	2	0	1	3	4.4
Wyoming	01/06/2024	*	27:45	3-7	.429	2-2	1.000	0-0	.000	1	3	4	4.1	4	3	1	0	2	8	4.6
at Nevada	01/10/2024		11:17	1-1	1.000	1-1	1.000	0-0	.000	0	0	0	3.9	5	0	2	0	2	3	4.5
UNLV	01/13/2024		10:06	0-1	.000	0-1	.000	0-0	.000	0	3	3	3.8	1	2	0	0	1	0	4.3
at Colorado St.	01/17/2024		15:48	1-2	.500	1-2	.500	0-0	.000	0	3	3	3.8	5	5	0	0	0	3	4.2
at Wyoming	01/24/2024		18:06	2-4	.500	1-1	1.000	0-0	.000	1	2	3	3.8	2	0	2	0	2	5	4.3
New Mexico	01/27/2024		03:00	0-1	.000	0-0	.000	0-0	.000	0	0	0	3.6	2	1	0	0	0	0	4.0
Colorado St.	01/31/2024		10:05	0-3	.000	0-2	.000	0-0	.000	0	1	1	3.5	1	2	1	0	3	0	3.9
at San Jose St.	02/03/2024		12:16	1-1	1.000	0-0	.000	0-0	.000	1	1	2	3.4	3	2	2	0	3	2	3.8
Nevada	02/07/2024		09:02	0-0	.000	0-0	.000	0-0	.000	2	2	4	3.4	0	0	2	0	1	0	3.6
at UNLV	02/17/2024		23:19	2-8	.250	0-2	.000	0-0	.000	1	2	3	3.4	4	2	0	0	0	4	3.6
at San Diego St.	02/21/2024		08:55	1-3	.333	0-2	.000	0-0	.000	1	1	2	3.3	2	0	2	0	2	2	3.6
San Jose St.	02/24/2024		04:23	0-0	.000	0-0	.000	0-0	.000	0	0	0	3.2	0	0	0	0	0	0	3.4
Totals		14	516:23	38-119	.319	10-52	.192	7-12	.583	18	69	87	3.2	71	60	46	1	59	93	3.4

Player Averages

Games Played	Minutes/ game	Points/ game	FG Pct	3FG Pct	FT Pct	Rebounds/ game	Assists/ game	Turnovers/ game	Assist/Turnover ratio	Steals/ game	Blocks/ game
27	19.1	3.4	31.9	19.2	58.3	3.2	2.2	1.7	1.3	2.2	0.0

CAREER STATS

BRITT, Taylor

				Field G	oals	3-Poir	nt	F-Thr	ows		Rebo	unds							Sco	ring
SEASON	TEAM	GP-GS	MIN/AVG	FG-FGA	FG%	3FG-3FGA	3FG%	FT-FTA	FT%	OFF	DEF	TOT	AVG	PF-FO	Α	то	BLK	STL	PTS	AVG
2021-22	USAFA	23-1	287/12.5	24-75	.320	7-23	.304	5-6	.833	15	42	57	2.5	37-0	30	25	1	20	60	2.6
2022-23	USAFA	30-0	422/14.1	42-117	.359	9-39	.231	18-20	.900	20	54	74	2.5	61-1	46	36	2	33	111	3.7
2023-24	USAFA	27-14	516/19.1	38-119	.319	10-52	.192	7-12	.583	18	69	87	3.2	71-4	60	46	1	59	93	3.4
тот	AL	80-15	1225/15.3	104-311	.334	26-114	.228	30-38	.789	53	165	218	2.7	169-5	136	107	4	112	264	3.3

Statistic	Value	
Points	13	vs Colorado 12/02/23
Rebounds	9	vs Adams St. 11/16/22
Assists	6	vs Adams St. 11/16/22, vs Army West Point 11/17/23, at SMU 12/21/23
Steals	5	vs UC-Colo. Springs 12/05/23, at Clemson 12/19/23, at SMU 12/21/23
Blocks	1	4 times
FG Made	6	vs Colorado 12/02/23
FG Attempts	11	at SMU 12/21/23
3FG Made	2	at San Diego St. 01/27/22, vs Wyoming 01/06/24
3FG Attempts	4	5 times
FT Made	5	vs Georgia Tech 11/26/22
FT Attempts	5	vs Georgia Tech 11/26/22



Parker BROWN #23, FORWARD

6'0" | Sophomore Spokane, WA (Mead HS)

FRESHMAN | 2022-23:

Made her career debut in the Falcons' 90-50 win over Navy (Nov. 11), logging four points on 2-2 shooting and an offensive rebound in four minutes of

BEFORE AIR FORCE: Member of women's basketball team at Mead.

Personal:

Member of cadet squadron 40...Daughter of Tom Norton and Kim Osborne... Has three sisters, Zoe, Maya, and Hudson...Born in Scottsdale, AZ...Major is undecided.

#23 BROWN, Parker

				Tota	al	3-Pointe	ers	Free th	rows		Rebo	unds	5							
Opponent	Date	GS	MIN	FG-FGA	PCT	3FG-3FGA	PCT	FT-FTA	PCT	OFF	DEF	тот	AVG	PF	Α	то	BLK	STL	PTS	AVG
at Houston	11/10/2023		06:13	0-0	.000	0-0	.000	0-0	.000	0	0	0	0.0	1	0	2	0	0	0	0.0
Regis (CO)	11/14/2023		03:13	0-0	.000	0-0	.000	0-0	.000	0	0	0	0.0	0	0	0	0	0	0	0.0
Army West Point	11/17/2023		02:51	0-0	.000	0-0	.000	0-0	.000	0	1	1	0.3	0	0	0	0	0	0	0.0
vs Idaho St.	11/26/2023		10:45	0-2	.000	0-0	.000	3-4	.750	1	1	2	8.0	2	0	0	1	1	3	0.8
Colorado	12/02/2023		06:16	0-1	.000	0-0	.000	0-0	.000	0	0	0	0.6	0	0	0	0	0	0	0.6
UC-Colo. Springs	12/05/2023		01:55	0-0	.000	0-0	.000	0-0	.000	0	0	0	0.5	0	0	0	0	0	0	0.5
Weber St.	12/16/2023		05:03	0-1	.000	0-0	.000	0-0	.000	0	1	1	0.6	0	0	0	0	1	0	0.4
at Clemson	12/19/2023		01:03	0-0	.000	0-0	.000	0-0	.000	0	0	0	0.5	0	0	0	0	0	0	0.4
at SMU	12/21/2023		02:04	0-0	.000	0-0	.000	0-0	.000	0	0	0	0.4	0	0	0	0	0	0	0.3
at Nevada	01/10/2024		01:32	0-0	.000	0-0	.000	0-0	.000	0	0	0	0.4	0	0	0	0	0	0	0.3
UNLV	01/13/2024		11:51	0-1	.000	0-0	.000	0-0	.000	0	0	0	0.4	1	1	2	0	0	0	0.3
at Colorado St.	01/17/2024		05:19	1-2	.500	0-0	.000	0-0	.000	0	0	0	0.3	0	0	0	0	0	2	0.4
at Wyoming	01/24/2024		08:48	0-1	.000	0-0	.000	0-0	.000	0	0	0	0.3	0	1	0	1	0	0	0.4
New Mexico	01/27/2024		01:52	0-0	.000	0-0	.000	0-0	.000	0	0	0	0.3	0	0	0	0	0	0	0.4
Colorado St.	01/31/2024		01:52	0-0	.000	0-0	.000	0-0	.000	0	1	1	0.3	0	0	0	0	0	0	0.3
at San Jose St.	02/03/2024		04:56	0-0	.000	0-0	.000	0-0	.000	0	0	0	0.3	2	0	1	0	0	0	0.3
at Utah St.	02/10/2024		00:16	0-1	.000	0-0	.000	0-0	.000	0	0	0	0.3	0	0	0	0	0	0	0.3
Utah St.	02/28/2024		01:58	0-0	.000	0-0	.000	0-0	.000	0	0	0	0.3	1	0	0	0	0	0	0.3
Totals		0	77:46	1-9	.111	0-0	.000	3-4	.750	1	4	5	0.3	7	2	5	2	2	5	0.3

Player Averages

Games Played	Minutes/ game	Points/ game	FG Pct	3FG Pct	FT Pct	Rebounds/ game	Assists/ game	Turnovers/ game	Assist/Turnover ratio	Steals/ game	Blocks/ game
18	4.3	0.3	11.1	0.0	75.0	0.3	0.1	0.3	0.4	0.1	0.1

CAREER STATS

BROWN, Parker

				Field C	Goals	3-Poi	nt	F-Thr	ows		Rebo	und	5						Sco	ring
SEASON	TEAM	GP-GS	MIN/AVG	FG-FGA	FG%	3FG-3FGA	3FG%	FT-FTA	FT%	OFF	DEF	тот	AVG	PF-FO	Α	то	BLK	STL	PTS	AVG
2022-23	USAFA	1-0	4/3.6	2-2	1.000	0-0	.000	0-0	.000	1	0	1	1.0	1-0	0	0	0	0	4	4.0
2023-24	USAFA	18-0	78/4.3	1-9	.111	0-0	.000	3-4	.750	1	4	5	0.3	7-0	2	5	2	2	5	0.3
тот	AL	19-0	81/4.3	3-11	.273	0-0	.000	3-4	.750	2	4	6	0.3	8-0	2	5	2	2	9	0.5

Single Game High	5	
Statistic	Value	
Points	4	vs Navy 11/11/22
Rebounds	2	vs Idaho St. 11/26/23
Assists	1	vs UNLV 01/13/24, at Wyoming 01/24/24
Steals	1	vs Idaho St. 11/26/23, vs Weber St. 12/16/23
Blocks	1	vs Idaho St. 11/26/23, at Wyoming 01/24/24
FG Made	2	vs Navy 11/11/22
FG Attempts	2	vs Navy 11/11/22, vs Idaho St. 11/26/23, at Colorado St. 01/17/24
FT Made	3	vs Idaho St. 11/26/23
FT Attempts	4	vs Idaho St. 11/26/23



#1, GUARD
5'11" | Freshman
Allen, Texas
(Allen HS)

HIGH SCHOOL/PREP: Cortez, a team captain for Allen High School in her upperclassmen years, is a two-way specialist that brings value on both sides of the floor. The two-time Allen ISD offensive MVP and three-time all-district selection has layers to her scoring game which make her a threat from anywhere on the court ... Cortez's defensive skill set and ability to disrupt opposing offenses was on full display in her final full season, logging multiple steals in a number of contests ... Cortez ranked No. 48 on J. Key's Texas Rankings, via Premier Basketball.

#1 CORTEZ, Alexis

				Tota	ıl	3-Point	ers	Free ti	nrows		Rebo	unds	5							
Opponent	Date	GS	MIN	FG-FGA	PCT	3FG-3FGA	PCT	FT-FTA	PCT	OFF	DEF	TOT	AVG	PF	A	то	BLK	STL	PTS	AVG
Denver	11/06/2023		19:49	2-3	.667	0-1	.000	1-2	.500	1	6	7	7.0	3	2	0	0	1	5	5.0
at Houston	11/10/2023		19:16	1-3	.333	0-1	.000	0-0	.000	2	2	4	5.5	0	1	1	0	0	2	3.5
Regis (CO)	11/14/2023		15:59	2-3	.667	0-0	.000	3-4	.750	0	1	1	4.0	4	2	1	1	1	7	4.7
Army West Point	11/17/2023		23:06	3-6	.500	0-1	.000	1-2	.500	1	3	4	4.0	4	0	1	0	0	7	5.3
at Hawaii	11/24/2023		22:13	0-3	.000	0-1	.000	0-0	.000	0	2	2	3.6	4	1	1	1	1	0	4.2
vs Washington	11/25/2023		23:46	5-9	.556	0-1	.000	0-0	.000	0	2	2	3.3	2	0	2	0	0	10	5.2
vs Idaho St.	11/26/2023		16:17	0-4	.000	0-0	.000	1-2	.500	0	0	0	2.9	4	1	0	0	0	1	4.6
Colorado	12/02/2023		21:08	4-8	.500	1-2	.500	0-0	.000	0	1	1	2.6	2	1	2	0	1	9	5.1
UC-Colo. Springs	12/05/2023		20:57	1-6	.167	0-0	.000	0-0	.000	0	3	3	2.7	2	2	1	0	1	2	4.8
Northern Colo.	12/09/2023		22:29	0-3	.000	0-0	.000	0-0	.000	2	4	6	3.0	0	0	1	0	1	0	4.3
Weber St.	12/16/2023		07:20	0-0	.000	0-0	.000	0-0	.000	1	0	1	2.8	2	1	0	0	0	0	3.9
at Clemson	12/19/2023		09:49	0-2	.000	0-1	.000	0-0	.000	0	1	1	2.7	1	0	0	0	0	0	3.6
at SMU	12/21/2023		19:31	0-4	.000	0-0	.000	0-0	.000	1	0	1	2.5	3	2	2	0	1	0	3.3
at Fresno St.	12/30/2023		23:57	1-3	.333	0-0	.000	0-0	.000	0	1	1	2.4	2	1	0	0	1	2	3.2
San Diego St.	01/03/2024		17:04	1-4	.250	0-0	.000	0-0	.000	1	3	4	2.5	0	1	1	0	2	2	3.1
Wyoming	01/06/2024		16:47	1-7	.143	0-2	.000	1-2	.500	2	2	4	2.6	2	0	2	1	1	3	3.1
at Nevada	01/10/2024	*	23:30	2-3	.667	1-1	1.000	0-0	.000	2	0	2	2.6	3	2	3	0	0	5	3.2
UNLV	01/13/2024	*	34:02	2-11	.182	0-1	.000	0-0	.000	0	5	5	2.7	2	2	1	0	1	4	3.3
at Colorado St.	01/17/2024	*	29:02	4-8	.500	1-2	.500	0-0	.000	3	2	5	2.8	2	1	1	0	1	9	3.6
at Wyoming	01/24/2024	*	18:29	3-7	.429	1-2	.500	3-3	1.000	1	0	1	2.8	5	0	1	0	0	10	3.9
New Mexico	01/27/2024	*	36:48	3-10	.300	1-3	.333	1-2	.500	3	2	5	2.9	4	1	0	0	2	8	4.1
Colorado St.	01/31/2024	*	30:43	2-6	.333	1-2	.500	0-0	.000	1	5	6	3.0	4	1	2	0	0	5	4.1
at San Jose St.	02/03/2024	*	29:57	3-6	.500	0-2	.000	0-0	.000	0	2	2	3.0	2	2	7	0	3	6	4.2
Nevada	02/07/2024	*	33:36	1-2	.500	0-0	.000	0-0	.000	0	7	7	3.1	2	3	0	2	0	2	4.1
at Utah St.	02/10/2024	*	28:58	3-8	.375	0-2	.000	4-4	1.000	1	2	3	3.1	3	3	1	0	0	10	4.4
Fresno St.	02/14/2024	*	35:12	4-7	.571	0-1	.000	2-2	1.000	0	4	4	3.2	3	0	1	0	0	10	4.6
at UNLV	02/17/2024	*	32:20	8-11	.727	1-2	.500	1-3	.333	0	2	2	3.1	1	2	1	0	2	18	5.1
at San Diego St.	02/21/2024	*	35:46	1-3	.333	0-0	.000	0-0	.000	2	7	9	3.3	4	2	2	0	0	2	5.0
San Jose St.	02/24/2024	*	25:05	1-3	.333	0-1	.000	2-2	1.000	1	3	4	3.3	4	0	1	0	3	4	4.9
Utah St.	02/28/2024	*	26:04	1-3	.333	0-1	.000	0-0	.000	2	1	3	3.3	2	1	2	2	0	2	4.8
at Boise St.	03/02/2024	*	34:20	0-3	.000	0-0	.000	2-2	1.000	0	2	2	3.3	4	1	3	0	4	2	4.7
Totals		15	753:22	59-159	.371	7-30	.233	22-30	.733	27	75	102	3.3	80	36	41	7	27	147	4.7

Player Averages

Games Played	Minutes/ game	Points/ game	FG Pct	3FG Pct	FT Pct	Rebounds/ game	Assists/ game	Turnovers/ game	Assist/Turnover ratio	Steals/ game	Blocks/ game
31	24.3	4.7	37.1	23.3	73.3	3.3	1.2	1.3	0.9	0.9	0.2

CAREER STATS

CORTEZ, Alexis

				Field G	ioals	3-Poi	nt	F-Thr	ows		Rebo	unds	,						Sco	ring
SEASON	TEAM	GP-GS	MIN/AVG	FG-FGA	FG%	3FG-3FGA	3FG%	FT-FTA	FT%	OFF	DEF	TOT	AVG	PF-FO	Α	то	BLK	STL	PTS	AVG
2023-24	USAFA	30-14	719/24.0	59-156	.378	7-30	.233	20-28	.714	27	73	100	3.3	76-1	35	38	7	23	145	4.8
тот	AL	30-14	719/24.0	59-156	.378	7-30	.233	20-28	.714	27	73	100	3.3	76-1	35	38	7	23	145	4.8

Siligle Gaille Highs		
Statistic	Value	
Points	18	at UNLV 02/17/24
Rebounds	9	at San Diego St. 02/21/24
Assists	3	vs Nevada 02/07/24, at Utah St. 02/10/24
Steals	3	at San Jose St. 02/03/24, vs San Jose St. 02/24/24
Blocks	2	vs Nevada 02/07/24, vs Utah St. 02/28/24
FG Made	8	at UNLV 02/17/24
FG Attempts	11	vs UNLV 01/13/24, at UNLV 02/17/24
3FG Made	1	7 times
3FG Attempts	3	vs New Mexico 01/27/24
FT Made	4	at Utah St. 02/10/24
FT Attempts	4	vs Regis (CO) 11/14/23, at Utah St. 02/10/24



Jordyn DEVAUGHN
#O, GUARD
5'6" | Freshman
Little Elm, Texas
(Lone Star HS)

HIGH SCHOOL/PREP:
A three-and-D guard from North Texas, Devaughn was a force for a Lone Star High School program which went 57-11 in Frisco ISD during her scholastic playing career ... Devaughn, who served as team captain in her junior and senior years, was the 14th-ranked 2023 prospect in the Dallas/Ft. Worth area per the Dallas Morning News and ranked 55th on J. Key's Texas rankings ... DeVaughn's many awards through high school include 2022-23 UIL Region 9-5A Offensive MVP, Frisco ISD Newcomer of the Year, three-time All-District selection, two-time Texas Association of Basketball Coaches (TABC) all-region honoree, Academic All-District and All-State recognition, and being named to the College Board National African American Recognition Award.

#0 DEVAUGHN, Jordyn

				Tot	al	3-Point	ers	Free ti	hrows	1	Rebo	unds	5							
Opponent	Date	GS	MIN	FG-FGA	PCT	3FG-3FGA	PCT	FT-FTA	PCT	OFF	DEF	тот	AVG	PF	Α	то	BLK	STL	PTS	AVG
Denver	11/06/2023		05:06	0-4	.000	0-0	.000	0-0	.000	0	0	0	0.0	0	0	0	0	0	0	0.0
at Houston	11/10/2023		00:10	0-0	.000	0-0	.000	0-0	.000	0	0	0	0.0	1	0	0	0	0	0	0.0
vs Washington	11/25/2023		03:02	0-0	.000	0-0	.000	0-0	.000	0	0	0	0.0	1	0	1	0	1	0	0.0
vs Idaho St.	11/26/2023		08:28	1-1	1.000	1-1	1.000	0-0	.000	0	0	0	0.0	0	0	0	0	0	3	0.8
Colorado	12/02/2023		04:33	0-1	.000	0-1	.000	1-2	.500	0	0	0	0.0	0	1	0	0	1	1	0.8
UC-Colo. Springs	12/05/2023		07:39	0-3	.000	0-1	.000	0-0	.000	1	0	1	0.2	0	1	1	0	0	0	0.7
Northern Colo.	12/09/2023		12:56	2-3	.667	0-0	.000	0-0	.000	0	0	0	0.1	2	2	1	0	1	4	1.1
Weber St.	12/16/2023	*	14:55	1-5	.200	0-1	.000	0-0	.000	0	0	0	0.1	3	1	1	0	1	2	1.3
at Clemson	12/19/2023		23:45	6-13	.462	2-6	.333	2-2	1.000	0	1	1	0.2	1	2	2	0	3	16	2.9
at SMU	12/21/2023		23:18	4-12	.333	2-7	.286	0-0	.000	1	3	4	0.6	0	1	2	1	0	10	3.6
at Fresno St.	12/30/2023	*	13:58	2-5	.400	0-3	.000	0-0	.000	1	0	1	0.6	2	1	2	0	1	4	3.6
San Diego St.	01/03/2024		18:55	4-8	.500	3-4	.750	0-0	.000	1	2	3	0.8	0	0	0	0	0	11	4.3
Wyoming	01/06/2024		13:54	1-4	.250	0-1	.000	2-2	1.000	1	0	1	0.8	0	1	2	0	1	4	4.2
at Nevada	01/10/2024		09:20	0-4	.000	0-0	.000	0-0	.000	0	1	1	0.9	1	3	1	0	0	0	3.9
UNLV	01/13/2024		06:05	2-4	.500	0-1	.000	0-0	.000	0	0	0	0.8	0	0	1	0	0	4	3.9
at Colorado St.	01/17/2024		01:47	0-0	.000	0-0	.000	0-0	.000	0	0	0	0.8	0	1	0	0	0	0	3.7
at Wyoming	01/24/2024		08:48	2-2	1.000	2-2	1.000	2-2	1.000	0	0	0	0.7	2	0	0	0	0	8	3.9
New Mexico	01/27/2024		05:58	0-3	.000	0-1	.000	0-0	.000	0	0	0	0.7	1	0	1	0	1	0	3.7
Colorado St.	01/31/2024		01:52	0-0	.000	0-0	.000	0-0	.000	0	0	0	0.6	1	0	0	0	0	0	3.5
at San Jose St.	02/03/2024		04:56	1-1	1.000	0-0	.000	4-4	1.000	0	0	0	0.6	1	0	0	0	0	6	3.7
Nevada	02/07/2024		02:14	0-0	.000	0-0	.000	0-0	.000	0	1	1	0.6	1	1	0	0	0	0	3.5
at Utah St.	02/10/2024		13:08	2-3	.667	1-1	1.000	0-0	.000	1	1	2	0.7	2	2	0	0	0	5	3.5
Fresno St.	02/14/2024		13:10	1-1	1.000	0-0	.000	3-4	.750	0	1	1	0.7	5	0	1	0	1	5	3.6
at UNLV	02/17/2024	*	11:08	0-1	.000	0-1	.000	2-2	1.000	0	0	0	0.7	2	0	0	0	0	2	3.5
at San Diego St.	02/21/2024		10:32	1-5	.200	0-2	.000	0-0	.000	0	2	2	0.7	1	2	1	0	0	2	3.5
San Jose St.	02/24/2024		16:08	1-10	.100	1-4	.250	0-0	.000	0	1	1	0.7	1	1	2	0	0	3	3.5
Utah St.	02/28/2024		09:38	4-4	1.000	0-0	.000	1-3	.333	0	0	0	0.7	3	1	1	0	1	9	3.7
at Boise St.	03/02/2024		02:42	1-2	.500	0-1	.000	0-0	.000	0	0	0	0.7	0	0	1	0	0	2	3.6
Totals		3	268:05	36-99	.364	12-38	.316	17-21	.810	6	13	19	0.7	31	21	21	1	12	101	3.6

Player Averages

Games Played	Minutes/ game	Points/ game	FG Pct	3FG Pct	FT Pct	Rebounds/ game	Assists/ game	Turnovers/ game	Assist/Turnover ratio	Steals/ game	Blocks/ game
28	9.6	3.6	36.4	31.6	81.0	0.7	0.8	0.8	1.0	0.4	0.0

CAREER STATS

DEVAUGHN, Jordyn

l					Field G	ioals	3-Poi	nt	F-Thr	ows		Rebo	unds	5						Sco	ring
	SEASON	TEAM	GP-GS	MIN/AVG	FG-FGA	FG%	3FG-3FGA	3FG%	FT-FTA	FT%	OFF	DEF	тот	AVG	PF-FO	Α	то	BLK	STL	PTS	AVG
ſ	2023-24	USAFA	27-3	265/9.8	35-97	.361	12-37	.324	17-21	.810	6	13	19	0.7	31-1	21	20	1	12	99	3.7
	тот	AL	27-3	265/9.8	35-97	.361	12-37	.324	17-21	.810	6	13	19	0.7	31-1	21	20	1	12	99	3.7

Statistic	Value	
Points	16	at Clemson 12/19/23
Rebounds	4	at SMU 12/21/23
Assists	3	at Nevada 01/10/24
Steals	3	at Clemson 12/19/23
Blocks	1	at SMU 12/21/23
FG Made	6	at Clemson 12/19/23
FG Attempts	13	at Clemson 12/19/23
3FG Made	3	vs San Diego St. 01/03/24
3FG Attempts	7	at SMU 12/21/23
FT Made	4	at San Jose St. 02/03/24
FT Attempts	4	at San Jose St. 02/03/24, vs Fresno St. 02/14/24



Marissa HARGRAVE #24, GUARD

5'8" | Freshman El Paso, Texas (Andress HS)

HIGH SCHOOL/PREP: As a senior at Andress High School, Hargrave averaged 10.0 points, 4.1 assists, 6.3 rebounds and 1.7 steals per game in her senior year before attending the USAFA Preparatory School, where she averaged 9.0 rebounds a game

... Andress was named district and bi-district champs all three of Hargrave's varsity years, winning a UIL 5A state championship in 2022, with Hargrave finishing second in 5A Region District 1 in assists that season (131, 4.1 APG).

#24 HARGRAVE, Marissa

				Tot	al	3-Point	ers	Free th	rows		Rebo	unds	5						
Opponent	Date	GS	MIN	FG-FGA	PCT	3FG-3FGA	PCT	FT-FTA	PCT	OFF	DEF	тот	AVG	PF	Α	TO BLI	STL	PTS	AVG
Denver	11/06/2023		02:02	0-0	.000	0-0	.000	0-0	.000	0	0	0	0.0	1	0	1 (0	0	0.0
Army West Point	11/17/2023		03:22	0-0	.000	0-0	.000	0-0	.000	0	0	0	0.0	1	1	0 (0	0	0.0
Colorado	12/02/2023		01:14	0-0	.000	0-0	.000	0-0	.000	0	0	0	0.0	0	0	0 (0	0	0.0
Northern Colo.	12/09/2023		00:38	0-0	.000	0-0	.000	0-0	.000	0	0	0	0.0	0	0	0 (0	0	0.0
Weber St.	12/16/2023		02:29	0-0	.000	0-0	.000	0-0	.000	0	0	0	0.0	3	0	1 (0	0	0.0
at Wyoming	01/24/2024		08:48	0-1	.000	0-1	.000	0-0	.000	0	2	2	0.3	1	1	3 (0	0	0.0
New Mexico	01/27/2024		10:28	0-1	.000	0-1	.000	0-0	.000	2	0	2	0.6	1	0	0 (2	0	0.0
Colorado St.	01/31/2024		01:52	0-1	.000	0-0	.000	0-0	.000	0	0	0	0.5	0	0	0 () 1	0	0.0
at San Jose St.	02/03/2024		09:14	0-2	.000	0-1	.000	0-0	.000	0	1	1	0.6	3	1	0 (0	0	0.0
Nevada	02/07/2024		04:48	0-0	.000	0-0	.000	0-0	.000	0	0	0	0.5	1	0	0 () 1	0	0.0
at Utah St.	02/10/2024		04:08	0-1	.000	0-0	.000	0-0	.000	0	1	1	0.5	1	1	1 (0	0	0.0
Fresno St.	02/14/2024		06:27	2-5	.400	0-0	.000	0-0	.000	2	0	2	0.7	2	0	1 (0	4	0.3
at UNLV	02/17/2024		03:22	0-2	.000	0-0	.000	0-0	.000	0	0	0	0.6	0	0	1 (0	0	0.3
at San Diego St.	02/21/2024		01:56	0-0	.000	0-0	.000	0-0	.000	0	0	0	0.6	1	0	0 (0	0	0.3
San Jose St.	02/24/2024		03:49	0-0	.000	0-0	.000	0-0	.000	1	0	1	0.6	0	0	0 (0	0	0.3
Utah St.	02/28/2024		05:40	2-2	1.000	0-0	.000	0-0	.000	0	0	0	0.6	3	0	0 (0	4	0.5
at Boise St.	03/02/2024		08:01	1-1	1.000	1-1	1.000	0-0	.000	0	2	2	0.6	3	0	0 (0	3	0.6
Totals		0	78:17	5-16	.313	1-4	.250	0-0	.000	5	6	11	0.6	21	4	8 (4	11	0.6

Player Averages

Games Played	Minutes/ game	Points/ game	FG Pct	3FG Pct	FT Pct	Rebounds/ game	Assists/ game	Turnovers/ game	Assist/Turnover ratio	Steals/ game	Blocks/ game
17	4.6	0.6	31.3	25.0	0.0	0.6	0.2	0.5	0.5	0.2	0.0

CAREER STATS

HARGRAVE, Marissa

	SON TEAM GP-GS MIN/A			ioals	3-Poi	nt	F-Thr	ows	F	Rebo	unds							Sco	ring
SEASON TEAM	GP-GS	MIN/AVG	FG-FGA	FG%	3FG-3FGA	3FG%	FT-FTA	FT%	OFF	DEF	TOT	AVG	PF-FO	Α	то	BLK	STL	PTS	AVG
2023-24 USAFA	16-0	70/4.4	4-15	.267	0-3	.000	0-0	.000	5	4	9	0.6	18-0	4	8	0	4	8	0.5
TOTAL	16-0	70/4.4	4-15	.267	0-3	.000	0-0	.000	5	4	9	0.6	18-0	4	8	0	4	8	0.5

Statistic	Value	
Points	4	vs Fresno St. 02/14/24, vs Utah St. 02/28/24
Rebounds	2	at Wyoming 01/24/24, vs New Mexico 01/27/24, vs Fresno St. 02/14/24
Assists	1	4 times
Steals	2	vs New Mexico 01/27/24
FG Made	2	vs Fresno St. 02/14/24, vs Utah St. 02/28/24
FG Attempts	5	vs Fresno St. 02/14/24
3FG Attempts	1	at Wyoming 01/24/24, vs New Mexico 01/27/24, at San Jose St. 02/03/24



Jo HUNTIMER #40, GUARD

5'7" | Junior Honolulu, Hawaii ('Iolani School)

SOPHOMORE | 2022-23: Led Air Force in total assists (131), assists per game (4.2) and assist/turnover ratio (2.30, 25th nationally) - all top-four figures among Mountain West competitors ... On the defensive side. Huntimer led the program in total steals (70) and steals per game (2.26) while earning multiple steals in 21 of the Falcons' 31 games ... Earned a career-high and team-best six steals against Colorado (Nov. 19), tying that figure against Boise State (Feb. 17) and New Mexico (Feb. 23) ... Earned a team-best eight assists in the Falcons' season debut, a 67-63 win at Denver (Nov. 7) ... With 131 assists on the season and 253 for her collegiate career, Huntimer closed 2022-23 in fifth on the program's Division I assists leaderboard, surpassing LaToya Howell (2001-03) at Fresno State on Feb. 2 ... 25 more career assists will tie fourth, a position currently held by former Falcon Cherae Medina (2010-14).

FRESHMAN I 2021-22 Appeared in all 33 games, making 28 starts ... Managed 2.8 PPG over 28.3 MPG ... Averaged a team-best 3.7 APG ... Set the Falcons' Division I freshman assists record with 122 assists, the most by a first-year player since Kallie Quinn (1994-95) ... Her 2.14 assist-to-turnover ratio was 5th in the MW and 32nd in Division I ... Grabbed 117 rebounds, seventh-most among Air Force freshman in the program's Division I history ... Totaled a career-high eight assists against Utah State (Frb. 19_ ... Scored a career-high 14 points in a road win at

BEFORE AIR FORCE:

Colorado State on (Jan. 13).

Attended 'Iolani School in Honolulu, Hawaii...four-year varsity player for 'lolani, coached by Dean Young...named to the Honolulu Star-Advertiser Fab-15 list twice...two-time ILH and Hawaii State champion...played club basketball for the Kalakaua Foundation as well as PROformance Hawaii.

PERSONAL:

Cadet Squadron 3...first name is Alexis, also goes by "Jo"...parents are James and Karen Huntimer...has three sisters...born in Panama City, Florida... enjoys hiking, scuba diving, and annoying her sisters...she is undecided on her major.

#40 HUNTIMER. Io

				Tot	al	3-Point	ers	Free th	rows		Rebo	unds	5							
Opponent	Date	GS	MIN	FG-FGA	PCT	3FG-3FGA	PCT	FT-FTA	PCT	OFF	DEF	тот	AVG	PF	Α	то	BLK	STL	PTS	AVG
at Colorado St.	01/17/2024		06:18	0-1	.000	0-1	.000	0-0	.000	0	0	0	0.0	0	1	0	0	0	0	0.0
at Wyoming	01/24/2024		07:20	0-0	.000	0-0	.000	0-0	.000	0	1	1	0.5	2	3	0	0	0	0	0.0
New Mexico	01/27/2024		13:07	0-2	.000	0-2	.000	0-0	.000	0	1	1	0.7	1	0	0	0	0	0	0.0
Colorado St.	01/31/2024		12:14	1-1	1.000	1-1	1.000	0-0	.000	0	2	2	1.0	0	2	4	0	2	3	0.8
at San Jose St.	02/03/2024		13:41	0-1	.000	0-1	.000	0-0	.000	0	0	0	8.0	0	2	1	0	3	0	0.6
Nevada	02/07/2024		10:21	1-2	.500	1-1	1.000	0-0	.000	0	0	0	0.7	0	1	1	0	2	3	1.0
at Utah St.	02/10/2024	*	06:46	1-1	1.000	1-1	1.000	0-0	.000	0	0	0	0.6	0	2	1	0	1	3	1.3
Utah St.	02/28/2024		12:25	0-1	.000	0-1	.000	0-0	.000	0	1	1	0.6	0	5	0	0	0	0	1.1
at Boise St.	03/02/2024		03:47	0-0	.000	0-0	.000	0-0	.000	0	0	0	0.6	0	1	0	0	0	0	1.0
Totals		1	85:59	3-9	.333	3-8	.375	0-0	.000	0	5	5	0.6	3	17	7	0	8	9	1.0

Player Averages

Games Played	Minutes/ game	Points/ game	FG Pct	3FG Pct	FT Pct	Rebounds/ game	Assists/ game	Turnovers/ game	Assist/Turnover ratio	Steals/ game	Blocks/ game
9	9.6	1.0	33.3	37.5	0.0	0.6	1.9	0.8	2.4	0.9	0.0

CAREER STATS

HUNTIMER, Jo

				Field G	ioals	3-Poi	nt	F-Thr	ows		Rebo	unds							Sco	ring
SEASON	TEAM	GP-GS	MIN/AVG	FG-FGA	FG%	3FG-3FGA	3FG%	FT-FTA	FT%	OFF	DEF	TOT	AVG	PF-FO	Α	то	BLK	STL	PTS	AVG
2021-22	USAFA	33-28	934/28.3	37-110	.336	12-45	.267	7-8	.875	28	89	117	3.5	50-0	122	57	7	50	93	2.8
2022-23	USAFA	31-31	989/31.9	53-139	.381	26-76	.342	40-50	.800	5	96	101	3.3	70-0	131	57	11	70	172	5.5
2023-24	USAFA	8-1	82/10.3	3-9	.333	3-8	.375	0-0	.000	0	5	5	0.6	3-0	16	7	0	8	9	1.1
тот	AL	72-60	2005/27.8	93-258	.360	41-129	.318	47-58	.810	33	190	223	3.1	123-0	269	121	18	128	274	3.8

Single Game High	ıs	
Statistic	Value	
Points	16	vs San Jose St. 01/16/23
Rebounds	9	vs Colorado St. 01/28/23
Assists	8	vs Utah St. 02/19/22, at Denver 11/07/22
Steals	6	at Colorado 11/19/22, vs Boise St. 02/16/23, vs New Mexico 02/23/23
Blocks	2	at Denver 11/07/22, vs Georgia Tech 11/26/22
FG Made	6	at Colorado St. 01/13/22
FG Attempts	10	vs New Mexico 02/23/23
3FG Made	3	at Colorado 11/19/22, vs Colorado St. 01/28/23, at Colorado St. 02/18/23
3FG Attempts	7	at Nevada 01/07/23
FT Made	6	at Nevada 01/07/23
FT Attempts	6	at Nevada 01/07/23, vs San Jose St. 01/16/23



Dasha MACMILLAN #30, Forward

6'0" | Senior Colleyville, Texas (Grapevine HS)

JUNIOR | 2022-23: Appeared in 25 of the Falcons' 31 games, starting in 16 ... Averaged 4.3 points per game and 2.0 rebounds, playing 15.3 minutes per outing ... Set a season high (13) in the Falcons' 67-63 season opener at Denver (Nov. 7) ... Posted two other double-digit performances on the season, scoring 11 at home versus Adams State (Nov. 16) and 12 at Colorado (Nov. 19) ... Versus Adams State, logged a career-high three assists in the Falcons' 90-50 win over Navy, also tying that figure at Colorado.

SOPHOMORE I 2021-22:

Appeared in 28 games, making six starts ... Averaged 3.9 PPG and 13.5 MPG ... Totaled a career-high 20 points againts UNLV on January 6 ... Managed double-digit points in six of her 28 games.

FRESHMAN I 2020-21:

Played in 16 games, averaging 10.9 MPG... Saw season-high 25 minutes against Colorado State (Mar. 1), while setting a including a career-high 11 points against the Rams... Finished her debut season as a 32.1% 3PT shooter, fourth-best on the team... Led the roster with a 1.8 assist-to-turnover ratio (1.8).

HIGH SCHOOL:

Four-time varsity athlete ... most points scored in school history ... played for coach Greg Gray at Grapevine HS ... first-team all-district ... all-region ... all-state ... team MVP and district MVP ... Higher Goals Basketball Club for eight years ... club team captain ... all-league ... National Honors Society.

PERSONAL:

Member of cadet squadron 18 ... parents are Doug and Tanya MacMillan ... plans to major in biology and minor in Russian ... hobbies are paining, hiking, biking and traveling.

#30 MACMILLAN, Dasha

				Tota	al	3-Pointe	ers	Free ti	hrows		Rebo	unds	5							
Opponent	Date	GS	MIN	FG-FGA	PCT	3FG-3FGA	PCT	FT-FTA	PCT	OFF	DEF	тот	AVG	PF	Α	то	BLK	STL	PTS	AVG
Denver	11/06/2023	*	26:27	3-10	.300	0-3	.000	0-0	.000	1	3	4	4.0	3	2	1	0	0	6	6.0
at Houston	11/10/2023	*	26:21	0-7	.000	0-2	.000	0-0	.000	1	0	1	2.5	1	1	5	0	0	0	3.0
Regis (CO)	11/14/2023	*	27:06	2-10	.200	2-5	.400	0-0	.000	0	5	5	3.3	2	0	1	0	0	6	4.0
Army West Point	11/17/2023	*	29:54	4-8	.500	0-1	.000	1-2	.500	1	0	1	2.8	1	0	2	0	1	9	5.3
at Hawaii	11/24/2023	*	37:05	4-10	.400	2-6	.333	0-0	.000	1	2	3	2.8	2	1	1	1	1	10	6.2
vs Washington	11/25/2023	*	30:23	2-8	.250	1-5	.200	0-0	.000	1	3	4	3.0	2	2	0	0	0	5	6.0
vs Idaho St.	11/26/2023	*	34:31	1-7	.143	1-5	.200	1-2	.500	1	3	4	3.1	2	1	0	0	1	4	5.7
Colorado	12/02/2023	*	25:07	2-4	.500	1-3	.333	0-0	.000	0	1	1	2.9	3	0	2	0	0	5	5.6
UC-Colo. Springs	12/05/2023	*	32:05	4-9	.444	0-2	.000	0-0	.000	3	3	6	3.2	3	3	3	0	2	8	5.9
Northern Colo.	12/09/2023	*	37:00	7-11	.636	0-2	.000	1-1	1.000	1	3	4	3.3	3	0	4	0	1	15	6.8
Weber St.	12/16/2023	*	33:43	3-9	.333	1-4	.250	0-0	.000	0	5	5	3.5	2	1	0	2	0	7	6.8
at Clemson	12/19/2023	*	30:15	1-3	.333	1-2	.500	0-0	.000	1	1	2	3.3	2	2	2	0	1	3	6.5
at SMU	12/21/2023	*	27:53	1-6	.167	1-5	.200	0-0	.000	3	0	3	3.3	2	0	2	0	2	3	6.2
at Fresno St.	12/30/2023	*	32:46	3-7	.429	0-0	.000	0-0	.000	2	4	6	3.5	1	0	4	2	0	6	6.2
San Diego St.	01/03/2024	*	40:22	2-5	.400	0-1	.000	0-0	.000	0	3	3	3.5	3	0	1	0	2	4	6.1
Wyoming	01/06/2024	*	30:46	2-5	.400	0-2	.000	0-0	.000	0	2	2	3.4	2	1	1	1	0	4	5.9
at Nevada	01/10/2024	*	31:42	2-5	.400	0-2	.000	1-2	.500	3	2	5	3.5	4	0	1	0	1	5	5.9
UNLV	01/13/2024	*	28:09	7-11	.636	3-6	.500	2-2	1.000	4	3	7	3.7	3	2	0	1	1	19	6.6
at Colorado St.	01/17/2024	*	23:27	2-8	.250	0-2	.000	0-0	.000	0	1	1	3.5	1	0	2	0	0	4	6.5
at Wyoming	01/24/2024	*	31:12	2-8	.250	0-4	.000	0-0	.000	1	2	3	3.5	2	1	1	0	2	4	6.4
New Mexico	01/27/2024	*	22:30	3-9	.333	1-4	.250	0-0	.000	0	1	1	3.4	4	0	0	0	1	7	6.4
Colorado St.	01/31/2024	*	27:20	6-10	.600	1-4	.250	0-0	.000	2	2	4	3.4	1	0	2	0	1	13	6.7
at San Jose St.	02/03/2024	*	28:08	4-7	.571	2-3	.667	0-0	.000	0	2	2	3.3	0	0	2	0	0	10	6.8
Nevada	02/07/2024	*	36:06	2-9	.222	1-4	.250	0-2	.000	0	5	5	3.4	2	1	2	1	1	5	6.8
at Utah St.	02/10/2024	*	35:14	5-12	.417	0-0	.000	2-2	1.000	1	2	3	3.4	0	1	0	0	0	12	7.0
Fresno St.	02/14/2024	*	34:02	2-5	.400	0-1	.000	0-0	.000	0	1	1	3.3	2	0	1	0	1	4	6.8
at UNLV	02/17/2024	*	25:08	1-5	.200	0-2	.000	0-0	.000	0	2	2	3.3	1	3	1	0	0	2	6.7
at San Diego St.	02/21/2024	*	36:20	8-13	.615	2-3	.667	2-2	1.000	0	5	5	3.3	3	1	2	0	1	20	7.1
San Jose St.	02/24/2024	*	30:33	3-8	.375	0-1	.000	2-2	1.000	0	2	2	3.3	1	2	3	0	2	8	7.2
Utah St.	02/28/2024	*	26:17	4-7	.571	0-1	.000	0-0	.000	1	2	3	3.3	1	0	2	1	1	8	7.2
at Boise St.	03/02/2024	*	27:08	1-7	.143	1-2	.500	2-2	1.000	0	1	1	3.2	4	1	2	0	0	5	7.1
Totals		31	945:01	93-243	.383	21-87	.241	14-19	.737	28	71	99	3.2	63	26	50	9	23	221	7.1

Player Averages

Games Played	Minutes/ game	Points/ game	FG Pct	3FG Pct	FT Pct	Rebounds/ game	Assists/ game	Turnovers/ game	Assist/Turnover ratio	Steals/ game	Blocks/ game
31	30.5	7.1	38.3	24.1	73.7	3.2	0.8	1.6	0.5	0.7	0.3

CAREER STATS

MACMILLAN, Dasha

				Field G	oals	3-Poir	nt	F-Thr	ows		Rebo	unds							Scor	ring
SEASON	TEAM	GP-GS	MIN/AVG	FG-FGA	FG%	3FG-3FGA	3FG%	FT-FTA	FT%	OFF	DEF	TOT	AVG	PF-FO	Α	то	BLK	STL	PTS	AVG
2020-21	USAFA	16-0	175/10.9	17-47	.362	9-28	.321	2-2	1.000	4	20	24	1.5	13-0	9	5	0	2	45	2.8
2021-22	USAFA	28-6	378/13.5	45-143	.315	12-59	.203	7-13	.538	10	29	39	1.4	19-0	10	30	5	6	109	3.9
2022-23	USAFA	25-16	383/15.3	39-111	.351	13-45	.289	16-24	.667	12	37	49	2.0	24-0	18	25	2	11	107	4.3
2023-24	USAFA	30-30	918/30.6	92-236	.390	20-85	.235	12-17	.706	28	70	98	3.3	59-0	25	48	9	23	216	7.2
тот	AL	99-52	1854/18.7	193-537	.359	54-217	.249	37-56	.661	54	156	210	2.1	115-0	62	108	16	42	477	4.8

Statistic	Value	
Points	20	vs UNLV 01/06/22, at San Diego St. 02/21/24
Rebounds	7	vs Adams St. 11/16/22, vs UNLV 01/13/24
Assists	3	4 times
Steals	2	10 times
Blocks	2	vs Weber St. 12/16/23, at Fresno St. 12/30/23
FG Made	9	vs UNLV 01/06/22
FG Attempts	15	vs UNLV 01/06/22
3FG Made	3	vs Colorado St. 03/01/21, vs Colorado 11/14/21, vs UNLV 01/13/24
3FG Attempts	8	vs Colorado 11/14/21



Jayda MCNABB #10, GUARD 5'10" | Freshman Rapid City, S.D. (Stevens HS)

HIGH SCHOOL/PREP: Attended and played for USAFA Prep, where she averaged a double-double, scoring a season-high 40 points against Northwest ... as a junior at Stevens High School, McNabb was selected team MVP in both basketball (and volleyball) and was named to the Class AA All-Tournament Team and the All-State Team, helping lead the Raiders to a 20-5 finish and state championship berth to the tune of 11.1 points, 4.6 assists and three steals per game ... was named Raider Female Athlete of the Year, was a South Dakota Miss Basketball finalist and was the Rapid City Journal's Class AA Girls Basketball Player of the Year ... on top of a decorated basketball career at Stevens, McNabb won state titles in volleyball (2018) and in the sprint medley relay on the track (2021).

#10 MCNABB, Jayda

				Tota	ıl	3-Point	ers	Free ti	hrows		Rebo	unds								
Opponent	Date	GS	MIN	FG-FGA	PCT	3FG-3FGA	PCT	FT-FTA	PCT	OFF	DEF	тот	AVG	PF	Α	то	BLK	STL	PTS	AVG
Denver	11/06/2023	*	33:44	2-4	.500	0-0	.000	5-8	.625	5	1	6	6.0	1	4	3	3	2	9	9.0
at Houston	11/10/2023	*	32:20	2-8	.250	0-1	.000	2-2	1.000	5	5	10	8.0	3	1	2	1	0	6	7.5
Regis (CO)	11/14/2023	*	33:42	6-10	.600	0-0	.000	3-6	.500	7	1	8	8.0	1	1	0	0	4	15	10.0
Army West Point	11/17/2023	*	21:53	2-6	.333	0-0	.000	2-2	1.000	7	3	10	8.5	4	2	2	1	3	6	9.0
at Hawaii	11/24/2023	*	21:16	0-1	.000	0-1	.000	2-2	1.000	4	3	7	8.2	4	1	0	0	1	2	7.6
vs Washington	11/25/2023	*	30:59	1-7	.143	1-4	.250	1-2	.500	2	1	3	7.3	3	0	1	0	1	4	7.0
vs Idaho St.	11/26/2023	*	12:04	1-4	.250	0-0	.000	1-2	.500	0	1	1	6.4	3	0	1	0	1	3	6.4
Colorado	12/02/2023	*	27:29	1-6	.167	0-1	.000	4-4	1.000	2	2	4	6.1	4	2	1	2	1	6	6.4
UC-Colo. Springs	12/05/2023	*	31:00	4-6	.667	1-2	.500	4-8	.500	7	5	12	6.8	4	2	1	2	4	13	7.1
Northern Colo.	12/09/2023	*	26:54	0-3	.000	0-1	.000	0-0	.000	3	2	5	6.6	4	2	5	1	2	0	6.4
Weber St.	12/16/2023	*	33:03	2-8	.250	1-2	.500	2-2	1.000	4	0	4	6.4	3	2	3	2	3	7	6.5
at Clemson	12/19/2023	*	22:31	0-1	.000	0-0	.000	0-0	.000	1	1	2	6.0	2	3	3	0	2	0	5.9
at SMU	12/21/2023	*	20:01	1-3	.333	0-1	.000	1-2	.500	4	2	6	6.0	1	1	0	0	1	3	5.7
at Fresno St.	12/30/2023	*	32:09	4-6	.667	1-1	1.000	4-5	.800	6	2	8	6.1	4	1	3	0	2	13	6.2
San Diego St.	01/03/2024	*	26:44	2-5	.400	0-1	.000	2-4	.500	3	4	7	6.2	3	0	2	0	2	6	6.2
Wyoming	01/06/2024	*	29:34	3-5	.600	3-5	.600	1-2	.500	0	0	0	5.8	3	2	2	0	0	10	6.4
at Nevada	01/10/2024	*	36:20	4-9	.444	2-3	.667	0-0	.000	3	4	7	5.9	3	1	1	1	2	10	6.6
UNLV	01/13/2024	*	22:37	2-6	.333	1-3	.333	0-0	.000	0	3	3	5.7	3	1	1	0	0	5	6.6
at Colorado St.	01/17/2024	*	33:53	1-6	.167	0-2	.000	0-2	.000	8	6	14	6.2	1	2	3	0	2	2	6.3
at Wyoming	01/24/2024	*	30:36	4-7	.571	2-3	.667	0-2	.000	5	1	6	6.2	2	1	1	0	1	10	6.5
New Mexico	01/27/2024	*	25:24	1-11	.091	1-2	.500	1-2	.500	6	2	8	6.2	1	0	1	0	1	4	6.4
Colorado St.	01/31/2024	*	24:54	2-6	.333	1-3	.333	1-1	1.000	5	3	8	6.3	2	2	1	0	1	6	6.4
at San Jose St.	02/03/2024	*	24:48	2-3	.667	0-0	.000	1-1	1.000	0	0	0	6.0	3	1	1	0	3	5	6.3
Nevada	02/07/2024	*	23:19	0-3	.000	0-0	.000	0-2	.000	3	5	8	6.1	2	1	2	0	1	0	6.0
at Utah St.	02/10/2024	*	33:04	1-2	.500	0-1	.000	2-2	1.000	4	3	7	6.2	3	4	2	1	2	4	6.0
Fresno St.	02/14/2024	*	36:48	4-8	.500	0-0	.000	2-3	.667	5	1	6	6.2	2	6	0	0	5	10	6.1
at UNLV	02/17/2024	*	38:35	3-7	.429	1-2	.500	2-2	1.000	10	5	15	6.5	2	4	2	0	3	9	6.2
at San Diego St.	02/21/2024	*	20:09	3-6	.500	1-3	.333	0-1	.000	4	0	4	6.4	5	2	2	1	0	7	6.3
San Jose St.	02/24/2024	*	33:59	0-2	.000	0-1	.000	3-4	.750	1	3	4	6.3	3	2	2	2	3	3	6.1
Utah St.	02/28/2024	*	30:26	2-3	.667	1-1	1.000	2-2	1.000	4	3	7	6.3	2	2	0	1	3	7	6.2
at Boise St.	03/02/2024	*	24:02	3-6	.500	1-2	.500	0-0	.000	3	2	5	6.3	3	1	0	2	0	7	6.2
Totals		31	874:17	63-168	.375	18-46	.391	48-75	.640	121	74	195	6.3	84	54	48	20	56	192	6.2

Player Averages

Games Played	Minutes/ game	Points/ game	FG Pct	3FG Pct	FT Pct	Rebounds/ game	Assists/ game	Turnovers/ game	Assist/Turnover ratio	Steals/ game	Blocks/ game
31	28.2	6.2	37.5	39.1	64.0	6.3	1.7	1.5	1.1	1.8	0.6

CAREER STATS

MCNABB, Jayda

				Field G	ioals	3-Poi	nt	F-Thr	ows	1	Rebo	unds							Sco	ring
SEASO	N TEAM	GP-GS	MIN/AVG	FG-FGA	FG%	3FG-3FGA	3FG%	FT-FTA	FT%	OFF	DEF	тот	AVG	PF-FO	Α	то	BLK	STL	PTS	AVG
2023-2	24 USAFA	30-30	850/28.3	60-162	.370	17-44	.386	48-75	.640	118	72	190	6.3	81-1	53	48	18	56	185	6.2
Т	OTAL	30-30	850/28.3	60-162	.370	17-44	.386	48-75	.640	118	72	190	6.3	81-1	53	48	18	56	185	6.2

Statistic	Value	
Points	15	vs Regis (CO) 11/14/23
Rebounds	15	at UNLV 02/17/24
Assists	6	vs Fresno St. 02/14/24
Steals	5	vs Fresno St. 02/14/24
Blocks	3	vs Denver 11/06/23
FG Made	6	vs Regis (CO) 11/14/23
FG Attempts	11	vs New Mexico 01/27/24
3FG Made	3	vs Wyoming 01/06/24
3FG Attempts	5	vs Wyoming 01/06/24
FT Made	5	vs Denver 11/06/23
FT Attempts	8	vs Denver 11/06/23, vs UC-Colo. Springs 12/05/23



Keelie O'HOLLAREN #13, GUARD

5'10" | Freshman Lake Oswego, Oregon (Lakeridge HS)

HIGH SCHOOL/PREP:
O'Hollaren, a 1,000-point scorer playing
as a wing at Lakeridge High School, was
the leading scorer and rebounder all
four years for the Pacers, averaging 18
points and eight rebounds in her senior
season on the way to being named the
2022-23 Three Rivers League Player of
the Year ... "O'Hollaren is ... a skilled
facilitator and a feisty defender, always
ready to jump into a passing lane," said
current Lakeridge head coach Jason
Brown of O'Hollaren entering her senior
season. "We've got a heck of a leader in
Keelie O'Hollaren." ... along with a fouryear basketball career in high school,
O'Hollaren also competed two years in
volleyball (second-team all-league selection) playing outside/middle hitter, played
a season at second base in softball and
one year as a defender in lacrosse.

#13 O'HOLLAREN, Keelie

				Tot	al	3-Point	ers	Free ti	hrows		Rebo	unds	5							
Opponent	Date	GS	MIN	FG-FGA	PCT	3FG-3FGA	PCT	FT-FTA	PCT	OFF	DEF	тот	AVG	PF	Α	то	BLK	STL	PTS	AVG
Denver	11/06/2023		25:08	6-14	.429	4-6	.667	0-0	.000	0	3	3	3.0	3	0	1	0	0	16	16.0
at Houston	11/10/2023		14:02	2-6	.333	1-4	.250	2-2	1.000	1	2	3	3.0	4	0	1	0	0	7	11.5
Regis (CO)	11/14/2023		14:55	5-9	.556	2-6	.333	0-1	.000	1	3	4	3.3	1	0	2	0	1	12	11.7
Army West Point	11/17/2023		25:58	9-18	.500	3-10	.300	3-3	1.000	0	4	4	3.5	2	1	2	0	4	24	14.8
at Hawaii	11/24/2023		16:35	2-5	.400	2-4	.500	2-2	1.000	0	0	0	2.8	3	0	1	0	0	8	13.4
vs Washington	11/25/2023		12:57	2-5	.400	2-4	.500	0-0	.000	0	1	1	2.5	2	0	3	0	0	6	12.2
vs Idaho St.	11/26/2023		16:26	3-8	.375	1-5	.200	0-0	.000	0	1	1	2.3	4	0	0	0	0	7	11.4
Colorado	12/02/2023		27:26	2-11	.182	0-7	.000	0-0	.000	1	3	4	2.5	0	1	1	0	2	4	10.5
UC-Colo. Springs	12/05/2023		10:39	0-4	.000	0-3	.000	0-0	.000	0	0	0	2.2	4	0	2	0	0	0	9.3
Northern Colo.	12/09/2023		20:55	4-10	.400	2-6	.333	2-2	1.000	1	4	5	2.5	0	2	4	0	3	12	9.6
Weber St.	12/16/2023		15:23	4-9	.444	3-6	.500	4-4	1.000	0	1	1	2.4	2	1	2	0	0	15	10.1
at Clemson	12/19/2023	*	23:51	5-12	.417	4-8	.500	0-0	.000	0	2	2	2.3	1	1	1	1	0	14	10.4
at SMU	12/21/2023		20:32	1-6	.167	1-6	.167	0-0	.000	0	0	0	2.2	2	2	2	1	3	3	9.8
at Fresno St.	12/30/2023		12:04	2-10	.200	1-4	.250	0-0	.000	1	1	2	2.1	0	0	1	0	1	5	9.5
San Diego St.	01/03/2024		18:20	2-4	.500	1-3	.333	0-0	.000	0	0	0	2.0	1	0	1	0	4	5	9.2
Wyoming	01/06/2024		20:23	3-5	.600	2-2	1.000	0-0	.000	1	1	2	2.0	2	0	1	1	0	8	9.1
at Nevada	01/10/2024	*	27:21	6-10	.600	4-6	.667	2-2	1.000	0	4	4	2.1	4	2	2	1	2	18	9.6
UNLV	01/13/2024	*	31:14	6-9	.667	3-5	.600	0-0	.000	1	3	4	2.2	2	0	3	0	1	15	9.9
at Colorado St.	01/17/2024	*	17:14	2-9	.222	1-5	.200	1-2	.500	0	1	1	2.2	4	1	2	0	0	6	9.7
at Wyoming	01/24/2024		13:24	1-5	.200	1-3	.333	0-0	.000	1	1	2	2.2	1	0	0	0	2	3	9.4
New Mexico	01/27/2024		19:24	1-10	.100	1-9	.111	0-0	.000	0	2	2	2.1	2	0	0	0	1	3	9.1
Colorado St.	01/31/2024		25:50	3-8	.375	3-8	.375	0-0	.000	0	4	4	2.2	2	3	4	0	2	9	9.1
at San Jose St.	02/03/2024		15:26	4-5	.800	3-4	.750	1-2	.500	0	0	0	2.1	1	1	2	0	0	12	9.2
Nevada	02/07/2024		17:28	1-9	.111	0-7	.000	0-0	.000	0	1	1	2.1	2	0	0	0	0	2	8.9
at Utah St.	02/10/2024		17:38	3-9	.333	1-6	.167	3-3	1.000	0	3	3	2.1	1	0	1	0	0	10	9.0
Fresno St.	02/14/2024		05:07	0-1	.000	0-1	.000	0-0	.000	0	0	0	2.0	1	0	0	0	0	0	8.6
at UNLV	02/17/2024		09:04	1-5	.200	0-3	.000	0-0	.000	0	0	0	2.0	1	2	0	0	0	2	8.4
at San Diego St.	02/21/2024		24:45	4-9	.444	4-6	.667	2-2	1.000	1	3	4	2.0	4	0	2	0	2	14	8.6
San Jose St.	02/24/2024		08:46	2-2	1.000	2-2	1.000	0-0	.000	0	0	0	2.0	3	0	1	0	0	6	8.5
Utah St.	02/28/2024		25:03	6-15	.400	6-12	.500	0-0	.000	0	9	9	2.2	0	1	0	0	2	18	8.8
at Boise St.	03/02/2024		11:23	3-6	.500	2-4	.500	0-0	.000	0	0	0	2.1	4	0	0	0	1	8	8.8
Totals		4	564:41	95-248	.383	60-165	.364	22-25	.880	9	57	66	2.1	63	18	42	4	31	272	8.8

Player Averages

Games Played	Minutes/ game	Points/ game	FG Pct	3FG Pct	FT Pct	Rebounds/ game	Assists/ game	Turnovers/ game	Assist/Turnover ratio	Steals/ game	Blocks/ game
31	18.2	8.8	38.3	36.4	88.0	2.1	0.6	1.4	0.4	1.0	0.1

CAREER STATS

O'HOLLAREN, Keelie

		Field Goals	3-Point	F-Throws	Rebounds		Scoring
SEASON TEAM G	P-GS MIN/AVG	FG-FGA FG%	3FG-3FGA 3FG%	FT-FTA FT%	OFF DEF TOT AVG	PF-FO A TO BLK STL	PTS AVG
2023-24 USAFA 3	30-4 553/18.4	92-242 .380	58-161 .360	22-25 .880	9 57 66 2.2	59-0 18 42 4 30	264 8.8
TOTAL 3	30-4 553/18.4	92-242 .380	58-161 .360	22-25 .880	9 57 66 2.2	59-0 18 42 4 30	264 8.8

Single Game ingits		
Statistic	Value	
Points	24	vs Army West Point 11/17/23
Rebounds	9	vs Utah St. 02/28/24
Assists	3	vs Colorado St. 01/31/24
Steals	4	vs Army West Point 11/17/23, vs San Diego St. 01/03/24
Blocks	1	4 times
FG Made	9	vs Army West Point 11/17/23
FG Attempts	18	vs Army West Point 11/17/23
3FG Made	6	vs Utah St. 02/28/24
3FG Attempts	12	vs Utah St. 02/28/24
FT Made	4	vs Weber St. 12/16/23
FT Attempts	4	vs Weber St. 12/16/23



Milahnie PERRY #2, GUARD

5'7" | Sophmore Tampa, Florida (Seffner Christian Acad.)

AWARDS:

2022-23 Mountain West All-Freshman Team

Mountain West Freshman of the Week (Jan. 16, 2023)

FRESHMAN | 2022-23:

Was first off the bench in the Falcons' rotation as a freshman ... appeared in 29 games in 2022-23, averaging 7.1 points per game in 19.0 minutes of play time ... led Air Force in blocked shots, logging 12 on the year ... posted a career-best in points (22) and free throws made (9) against Wyoming (Jan. 11) ... was second among the Falcon roster in free throws made (51) and third in field goal attempts (220).

BEFORE AIR FORCE:

Played for Joe Cooper at Seffner Christian Academy...Play4Kay Shootout MVP...MLK Shootout MVP...Class 4A State Champion...Two-time Regional Champion...Three-time District Champion...averaged 16.7 PPG, 6.2 RPG, and 4.1 APG her senior season...played club for Candace Parker Hoop Dreams Elite.

PERSONAL:

Member of cadet squadron 16...daughter of Mark and Karen Perry...Has two sisters, Maliyah and Mila...intended major is business management with a minor in Spanish...born in Bakersfield, Calif.

#2 PERRY, Milahnie

				Tota	I	3-Point	ers	Free th	rows		Rebo	unds	5							
Opponent	Date	GS	MIN	FG-FGA	PCT	3FG-3FGA	PCT	FT-FTA	PCT	OFF	DEF	тот	AVG	PF	Α	то	BLK	STL	PTS	AVG
Denver	11/06/2023	*	34:28	5-13	.385	0-1	.000	1-3	.333	0	1	1	1.0	4	3	0	1	0	11	11.0
at Houston	11/10/2023	*	36:03	6-19	.316	1-4	.250	6-8	.750	1	1	2	1.5	3	2	5	1	0	19	15.0
Regis (CO)	11/14/2023	*	35:01	5-15	.333	0-1	.000	6-7	.857	1	1	2	1.7	1	3	0	0	3	16	15.3
Army West Point	11/17/2023	*	29:07	6-13	.462	0-2	.000	0-0	.000	1	3	4	2.3	3	2	1	1	1	12	14.5
at Hawaii	11/24/2023	*	34:29	6-14	.429	1-3	.333	3-4	.750	2	1	3	2.4	2	0	1	0	2	16	14.8
vs Washington	11/25/2023	*	35:16	4-12	.333	1-2	.500	6-10	.600	1	1	2	2.3	0	2	1	0	0	15	14.8
vs Idaho St.	11/26/2023	*	27:30	4-12	.333	1-6	.167	3-5	.600	2	3	5	2.7	4	1	3	0	0	12	14.4
Colorado	12/02/2023	*	33:01	4-15	.267	0-1	.000	4-6	.667	1	1	2	2.6	1	0	1	0	0	12	14.1
UC-Colo. Springs	12/05/2023	*	34:29	7-18	.389	2-5	.400	0-1	.000	0	2	2	2.6	2	3	4	1	5	16	14.3
Northern Colo.	12/09/2023	*	25:32	5-11	.455	1-3	.333	6-7	.857	1	1	2	2.5	2	2	1	0	1	17	14.6
Weber St.	12/16/2023	*	33:15	11-19	.579	3-4	.750	2-3	.667	1	1	2	2.5	2	2	0	0	1	27	15.7
at Clemson	12/19/2023		24:59	3-13	.231	2-5	.400	0-0	.000	0	1	1	2.3	4	1	0	0	1	8	15.1
at SMU	12/21/2023	*	30:35	5-15	.333	1-7	.143	2-3	.667	0	1	1	2.2	2	0	3	0	1	13	14.9
at Fresno St.	12/30/2023	*	35:18	3-12	.250	0-2	.000	2-4	.500	2	1	3	2.3	1	3	4	1	2	8	14.4
San Diego St.	01/03/2024	*	38:23	11-26	.423	1-4	.250	5-6	.833	1	2	3	2.3	1	3	1	0	2	28	15.3
Wyoming	01/06/2024	*	24:54	5-10	.500	0-0	.000	0-0	.000	0	0	0	2.2	3	2	0	0	2	10	15.0
at Nevada	01/10/2024	*	35:39	8-20	.400	2-3	.667	8-10	.800	0	4	4	2.3	0	3	3	0	3	26	15.6
UNLV	01/13/2024	*	33:55	3-12	.250	1-2	.500	3-4	.750	1	3	4	2.4	1	6	2	2	0	10	15.3
at Colorado St.	01/17/2024	*	33:13	3-12	.250	0-4	.000	4-4	1.000	0	0	0	2.3	2	7	3	1	0	10	15.1
at Wyoming	01/24/2024	*	30:03	6-12	.500	0-0	.000	2-2	1.000	0	4	4	2.4	0	3	2	0	1	14	15.0
New Mexico	01/27/2024	*	34:02	7-18	.389	4-7	.571	1-2	.500	0	4	4	2.4	1	4	0	1	2	19	15.2
Colorado St.	01/31/2024	*	30:02	7-12	.583	1-2	.500	1-1	1.000	0	2	2	2.4	2	4	2	0	0	16	15.2
at San Jose St.	02/03/2024	*	24:40	9-14	.643	4-6	.667	2-2	1.000	0	0	0	2.3	2	7	2	0	2	24	15.6
Nevada	02/07/2024	*	31:39	10-20	.500	4-5	.800	6-7	.857	2	2	4	2.4	0	1	4	2	3	30	16.2
at Utah St.	02/10/2024	*	32:48	9-14	.643	2-4	.500	4-5	.800	2	2	4	2.4	2	4	2	0	2	24	16.5
Fresno St.	02/14/2024	*	33:33	9-22	.409	1-7	.143	0-0	.000	0	1	1	2.4	0	2	3	0	3	19	16.6
at UNLV	02/17/2024		31:07	7-20	.350	4-10	.400	5-5	1.000	0	2	2	2.4	3	0	2	0	0	23	16.9
at San Diego St.	02/21/2024	*	33:49	5-22	.227	0-5	.000	2-2	1.000	0	3	3	2.4	1	4	1	2	0	12	16.7
San Jose St.	02/24/2024	*	32:18	4-17	.235	1-2	.500	3-5	.600	0	4	4	2.4	1	4	4	0	3	12	16.5
Utah St.	02/28/2024	*	26:09	8-14	.571	2-6	.333	2-2	1.000	1	0	1	2.4	2	4	3	2	1	20	16.6
at Boise St.	03/02/2024	*	34:38	8-15	.533	1-3	.333	6-6	1.000	1	0	1	2.4	0	2	2	0	0	23	16.8
Totals		29	989:55	193-481	.401	41-116	.353	95-124	.766	21	52	73	2.4	52	84	60	15	41	522	16.8

Player Averages

Games Played	Minutes/ game	Points/ game	FG Pct	3FG Pct	FT Pct	Rebounds/ game	Assists/ game	Turnovers/ game	Assist/Turnover ratio	Steals/ game	Blocks/ game
31	31.9	16.8	40.1	35.3	76.6	2.4	2.7	1.9	1.4	1.3	0.5

CAREER STATS

PERRY, Milahnie

				Field G	oals	3-Poir	nt	F-Thro	WS		Rebo	unds	6						Sco	ring
SEASON	TEAM	GP-GS	MIN/AVG	FG-FGA	FG%	3FG-3FGA	3FG%	FT-FTA	FT%	OFF	DEF	тот	AVG	PF-FO	Α	TO	BLK	STL	PTS	AVG
2022-23	USAFA	29-0	552/19.0	69-220	.314	17-67	.254	51-73	.699	15	38	53	1.8	32-0	16	27	12	24	206	7.1
2023-24	USAFA	30-28	955/31.8	185-466	.397	40-113	.354	89-118	.754	20	52	72	2.4	52-0	82	58	15	41	499	16.6
тот	AL	59-28	1508/25.6	254-686	.370	57-180	.317	140-191	.733	35	90	125	2.1	84-0	98	85	27	65	705	11.9

Single dame night	•	
Statistic	Value	
Points	30	vs Nevada 02/07/24
Rebounds	5	at New Mexico 01/01/23, vs Idaho St. 11/26/23
Assists	7	at Colorado St. 01/17/24, at San Jose St. 02/03/24
Steals	5	vs UC-Colo. Springs 12/05/23
Blocks	2	5 times
FG Made	11	vs Weber St. 12/16/23, vs San Diego St. 01/03/24
FG Attempts	26	vs San Diego St. 01/03/24
3FG Made	4	4 times
3FG Attempts	10	at UNLV 02/17/24
FT Made	9	vs Wyoming 01/11/23
FT Attempts	10	vs San Jose St. 03/05/23, vs Washington 11/25/23, at Nevada 01/10/24



Madison SMITH #4, GUARD

5'8" | Junior Connell, Washington (Connell HS)

AWARDS: 2022-23 All-Mountain West Honorable

SOPHOMORE | 2022-23: Played in 30 of the Falcons' 31 games, averaging 26.0 minutes a contest . Led Air Force in scoring average (12.8 PPG) and was second in total points (385) ... Led the team in three-pointers made (36) and attempts (104) while finishing second in 3PT percentage (.346) . Went 5-7 (.714) at San Jose State (Jan. 5) on the way to a career-high 23 points in the Falcons' 77-64 win. Five threes in a game marks a team best .. Led the team in free throws made (69) .. Led the Mountain West in most consecutive free throws made in a single game, going 14-14 in the Falcons' 66-59 comeback victory at Utah State (Jan. 19), setting single game career highs in both FT made and attempts ... Posted a career-best 11 rebounds versus Colorado State (Jan. 28), earning her first career double-double while adding 11 points in Air Force's 67-65 win ove the Rams

FRESHMAN | 2021-22: Appeared in 19 games, averaging 6.6 minutes per game ... Scored a career-high seven points in Air Force's 58-46 win over San Jose State on Jan. 22 ... Played a career-high 24 minutes against Nevada on Jan. 24 ... Finished with a 3PT FG% of 25%.

BEFORE AIR FORCE:
Attended Connell High School in
Connell, Wash...departed Connell as
all-time leading scorer...averaged 23
PPG and 8 RPG as a prep player...
three-time All-League MVP...played
for Sagebrush Hoops from 2018-21...
played soccer and participated in track
& field at Connell...named salutatorian
upon graduation.

PERSONAL: Cadet Squadron 32...parents are Kenny and Sarah Smith...has three siblings... intends on majoring in business.

				Tota	I	3-Pointe	ers	Free t	hrows		Rebo	unds	;							
Opponent	Date	GS	MIN	FG-FGA	PCT	3FG-3FGA	PCT	FT-FTA	PCT	OFF	DEF	TOT	AVG	PF	Α	то	BLK	STL	PTS	AVG
Denver	11/06/2023	*	31:05	8-13	.615	0-0	.000	2-2	1.000	2	5	7	7.0	3	0	4	1	4	18	18.0
at Houston	11/10/2023	*	31:44	3-13	.231	1-5	.200	8-10	.800	3	5	8	7.5	5	1	5	0	2	15	16.5
Regis (CO)	11/14/2023	*	32:40	7-19	.368	1-5	.200	3-4	.750	3	8	11	8.7	4	3	2	0	2	18	17.0
Army West Point	11/17/2023	*	27:48	4-8	.500	0-0	.000	7-7	1.000	3	1	4	7.5	3	4	3	0	3	15	16.5
at Hawaii	11/24/2023	*	33:59	5-16	.313	0-3	.000	6-6	1.000	4	2	6	7.2	2	3	3	0	5	16	16.4
vs Washington	11/25/2023	*	28:04	3-8	.375	1-4	.250	2-2	1.000	0	5	5	6.8	2	1	2	0	2	9	15.2
vs Idaho St.	11/26/2023	*	33:38	3-8	.375	2-3	.667	2-2	1.000	1	4	5	6.6	1	1	5	0	0	10	14.4
Colorado	12/02/2023	*	27:15	4-12	.333	0-4	.000	0-0	.000	2	3	5	6.4	0	3	3	0	3	8	13.6
UC-Colo. Springs	12/05/2023	*	35:51	8-19	.421	3-6	.500	1-2	.500	3	4	7	6.4	3	1	6	1	4	20	14.3
Northern Colo.	12/09/2023	*	34:00	8-11	.727	2-3	.667	2-2	1.000	1	5	6	6.4	5	2	5	0	4	20	14.9
Weber St.	12/16/2023	*	29:52	3-7	.429	0-1	.000	1-2	.500	1	3	4	6.2	3	4	0	0	3	7	14.2
at Clemson	12/19/2023	*	24:54	4-8	.500	3-5	.600	0-0	.000	4	2	6	6.2	2	2	3	0	4	11	13.9
at SMU	12/21/2023	*	21:40	0-8	.000	0-6	.000	0-0	.000	0	5	5	6.1	1	0	2	0	0	0	12.8
at Fresno St.	12/30/2023	*	21:08	2-9	.222	0-4	.000	2-2	1.000	1	2	3	5.9	0	0	2	0	1	6	12.4
San Diego St.	01/03/2024	*	34:29	4-14	.286	0-3	.000	4-5	.800	0	7	7	5.9	4	1	2	0	2	12	12.3
Wyoming	01/06/2024	*	26:43	1-2	.500	0-0	.000	0-0	.000	0	2	2	5.7	0	0	1	0	1	2	11.7
at Nevada	01/10/2024		23:19	2-7	.286	0-0	.000	4-6	.667	0	3	3	5.5	4	3	4	0	3	8	11.5
UNLV	01/13/2024		22:01	3-4	.750	1-2	.500	0-0	.000	0	2	2	5.3	3	1	0	0	1	7	11.2
at Colorado St.	01/17/2024		33:59	14-20	.700	3-6	.500	0-0	.000	1	12	13	5.7	4	4	0	0	3	31	12.3
at Wyoming	01/24/2024	*	24:26	3-7	.429	0-2	.000	3-3	1.000	0	1	1	5.5	3	0	1	0	4	9	12.1
New Mexico	01/27/2024	*	19:31	3-5	.600	0-1	.000	0-0	.000	1	0	1	5.3	3	6	1	0	2	6	11.8
Colorado St.	01/31/2024	*	25:44	0-5	.000	0-2	.000	2-2	1.000	2	10	12	5.6	0	3	3	0	1	2	11.4
at San Jose St.	02/03/2024	*	16:56	3-8	.375	1-3	.333	2-2	1.000	1	0	1	5.4	3	1	3	0	2	9	11.3
Nevada	02/07/2024	*	27:33	5-13	.385	0-3	.000	2-2	1.000	0	2	2	5.3	3	1	7	0	1	12	11.3
at Utah St.	02/10/2024		27:60	4-9	.444	2-6	.333	0-2	.000	1	4	5	5.2	5	2	4	0	2	10	11.2
Fresno St.	02/14/2024	*	31:11	6-14	.429	1-2	.500	3-5	.600	1	1	2	5.1	5	4	1	1	1	16	11.4
at UNLV	02/17/2024	*	14:50	2-7	.286	0-1	.000	0-1	.000	0	3	3	5.0	2	1	1	0	0	4	11.1
at San Diego St.	02/21/2024	*	23:14	1-7	.143	0-3	.000	2-2	1.000	2	7	9	5.2	3	2	5	0	1	4	10.9
San Jose St.	02/24/2024	*	35:55	11-15	.733	3-4	.750	2-2	1.000	0	5	5	5.2	3	2	3	0	4	27	11.4
Utah St.	02/28/2024	*	20:16	3-10	.300	3-5	.600	2-2	1.000	0	5	5	5.2	4	4	1	0	0	11	11.4
at Boise St.	03/02/2024	*	33:40	5-13	.385	1-4	.250	4-5	.800	0	8	8	5.3	4	1	2	0	0	15	11.5
Totals		27	855:25	132-319	.414	28-96	.292	66-80	.825	37	126	163	5.3	87	61	84	3	65	358	11.5

Player Averages

#4 CMITH Madiage

	Games Played	Minutes/ game	Points/ game	FG Pct	3FG Pct	FT Pct	Rebounds/ game	Assists/ game	Turnovers/ game	Assist/Turnover ratio	Steals/ game	Blocks/ game
Г	31	27.6	11.5	41.4	29.2	82.5	5.3	2.0	2.7	0.7	2.1	0.1

CAREER STATS

SMITH, Madison

				Field G	oals	3-Poi	nt	F-Thro	ws		Rebo	unds							Sco	ring
SEASON	TEAM	GP-GS	MIN/AVG	FG-FGA	FG%	3FG-3FGA	3FG%	FT-FTA	FT%	OFF	DEF	TOT	AVG	PF-FO	Α	то	BLK	STL	PTS	AVG
2021-22	USAFA	19-0	125/6.6	9-37	.243	3-12	.250	8-12	.667	10	6	16	0.8	17-0	3	9	1	5	29	1.5
2022-23	USAFA	30-27	780/26.0	140-344	.407	36-104	.346	69-83	.831	24	53	77	2.6	87-3	42	70	7	48	385	12.8
2023-24	USAFA	30-26	822/27.4	127-306	.415	27-92	.293	62-75	.827	37	118	155	5.2	83-4	60	82	3	65	343	11.4
тот	AL	79-53	1727/21.9	276-687	.402	66-208	.317	139-170	.818	71	177	248	3.1	187-7	105	161	11	118	757	9.6

Siligle Gaille Highs		
Statistic	Value	
Points	31	at Colorado St. 01/17/24
Rebounds	13	at Colorado St. 01/17/24
Assists	6	vs New Mexico 01/27/24
Steals	5	at Hawaii 11/24/23
Blocks	2	at Nevada 01/07/23
FG Made	14	at Colorado St. 01/17/24
FG Attempts	20	vs Georgia Tech 11/26/22, at Colorado St. 01/17/24
3FG Made	5	at San Jose St. 01/05/23
3FG Attempts	8	vs Georgia Tech 11/26/22
FT Made	14	at Utah St. 01/19/23
FT Attempts	14	at Utah St. 01/19/23



Clara TEIGLAND #20, GUARD

5'10" | Freshman Treynor, Iowa (Treynor HS)

HIGH SCHOOL/PREP:

A three-time all-state selection and 2022-23 all-academic honoree, Tiegland finished her senior year at Treynor High School the 32nd-ranked prospect in the state of lowa ... at the close of her scholastic playing career the 5'10" guard averaged 16.8 points, 5.1 assists, 6.4 rebounds and an eye-popping 5.6 steals per game ... Tiegland, along with a four-year letter in basketball, played two years as a forward on the varsity soccer team, earning all-state recognition both years ... Tiegland finished fifth in the state as a sophomore in cross country, and lettered twice in track, winning state champion in both 400 and 100 hurdles as a senior, while also medaling in both the 4x2 and shuttle hurdle ... Tiegland graduated as the 2023 valedictorian with a 4.0 GPA.

#20 TEIGLAND, Clara

				Tota	al	3-Pointe	ers	Free th	rows	-	Rebo	unds	5							
Opponent	Date	GS	MIN	FG-FGA	PCT	3FG-3FGA	PCT	FT-FTA	PCT	OFF	DEF	тот	AVG	PF	Α	то	BLK	STL	PTS	AVG
Army West Point	11/17/2023		01:55	0-0	.000	0-0	.000	0-0	.000	0	1	1	1.0	0	0	0	0	0	0	0.0
Weber St.	12/16/2023		01:19	0-0	.000	0-0	.000	0-0	.000	0	0	0	0.5	0	0	0	0	0	0	0.0
at San Jose St.	02/03/2024		03:11	0-0	.000	0-0	.000	0-0	.000	0	0	0	0.3	0	0	0	0	0	0	0.0
Utah St.	02/28/2024		04:18	1-3	.333	0-1	.000	0-0	.000	0	0	0	0.3	0	0	0	0	0	2	0.5
Totals		0	10:43	1-3	.333	0-1	.000	0-0	.000	0	1	1	0.3	0	0	0	0	0	2	0.5

Player Averages

Games Played	Minutes/ game	Points/ game	FG Pct	3FG Pct	FT Pct	Rebounds/ game	Assists/ game	Turnovers/ game	Assist/Turnover ratio	Steals/ game	Blocks/ game
4	2.7	0.5	33.3	0.0	0.0	0.3	0.0	0.0	0.0	0.0	0.0

CAREER STATS

TEIGLAND, Clara

				Field C	ioals	3-Point		F-Throws		Rebounds									Scoring		
SEASON	TEAM	GP-GS	MIN/AVG	FG-FGA	FG%	3FG-3FGA	3FG%	FT-FTA	FT%	OFF	DEF	тот	AVG	PF-FO	Α	то	BLK	STL	PTS	AVG	
2023-24	2023-24 USAFA 4-0 11/2.7		1-3	.333	0-1	.000	0-0	.000	0	1	1	0.3	0-0	0	0	0	0	2	0.5		
TOTAL		4-0	11/2.7	1-3	.333	0-1	.000	0-0	.000	0	1	1	0.3	0-0	0	0	0	0	2	0.5	

Jingie Game mgm		
Statistic	Value	
Points	2	vs Utah St. 02/28/24
Rebounds	1	vs Army West Point 11/17/23
FG Made	1	vs Utah St. 02/28/24
FG Attempts	3	vs Utah St. 02/28/24
3FG Attempts	1	vs Utah St. 02/28/24



Grace WALSH #22, GUARD

5'9" | Freshman Joilet, Illinois (Joilet West HS)

HIGH SCHOOL/PREP: Walsh, the 2022-23 team captain for USAFA Prep, averaged 11.4 points and 5.1 rebounds in a 78-game career at Joliet West HS from 2019-22 ... as a junior, Walsh posted double-digit figures in 21 of the Tigers' 30 games, leading Joilet West to an untouched 16-0 finish in the Southwest Prairie-East conference on the way to a regional finals run ... Walsh, a two-time all-state, four-time all-area and three-time all-conference selection, led Joilet West on a three-year run which culminated in three conference championships, two regional titles and a 42-1 record against conference opponents.

#22 WALSH, Grace

				Total		3-Pointers		Free throws												
Opponent	Date	GS	MIN	FG-FGA	PCT	3FG-3FGA	PCT	FT-FTA	PCT	OFF	DEF	TOT.	AVG	PF	Α	то	BLK	STL	PTS	AVG
at Houston	11/10/2023		09:12	0-1	.000	0-1	.000	5-6	.833	0	1	1	1.0	1	0	0	0	0	5	5.0
Regis (CO)	11/14/2023		08:26	0-0	.000	0-0	.000	0-0	.000	1	0	1	1.0	1	0	1	0	1	0	2.5
Army West Point	11/17/2023		07:49	1-1	1.000	1-1	1.000	0-0	.000	1	0	1	1.0	4	0	1	0	1	3	2.7
at Hawaii	11/24/2023		05:35	0-0	.000	0-0	.000	0-0	.000	0	0	0	8.0	1	0	0	0	0	0	2.0
vs Washington	11/25/2023		09:02	0-0	.000	0-0	.000	2-2	1.000	0	2	2	1.0	1	0	0	0	0	2	2.0
vs Idaho St.	11/26/2023		11:57	0-0	.000	0-0	.000	0-0	.000	0	1	1	1.0	1	0	0	1	0	0	1.7
Colorado	12/02/2023		02:06	0-0	.000	0-0	.000	0-0	.000	0	0	0	0.9	1	1	0	0	0	0	1.4
UC-Colo. Springs	12/05/2023		02:51	0-0	.000	0-0	.000	0-0	.000	0	0	0	8.0	0	0	0	0	1	0	1.3
Weber St.	12/16/2023		03:36	0-1	.000	0-0	.000	3-4	.750	0	0	0	0.7	0	0	2	0	0	3	1.4
Totals		0	60:34	1-3	.333	1-2	.500	10-12	.833	2	4	6	0.7	10	1	4	1	3	13	1.4

Player Averages

	Games Played	Minutes/ game	Points/ game	FG Pct	3FG Pct	FT Pct	Rebounds/ game	Assists/ game	Turnovers/ game	Assist/Turnover ratio	Steals/ game	Blocks/ game
ĺ	9	6.7	1.4	33.3	50.0	83.3	0.7	0.1	0.4	0.3	0.3	0.1

CAREER STATS

WALSH, Grace

				Field 6	Goals	3-Poi	F-Thr	Rebounds									Scoring			
SEASO	N TEAM	GP-GS	MIN/AVG	FG-FGA	FG%	3FG-3FGA	3FG%	FT-FTA	FT%	OFF	DEF	тот	AVG	PF-FO	Α	то	BLK	STL	PTS	AVG
2023-2	023-24 USAFA 9-0 61/6.7		1-3	.333	1-2	.500	10-12	.833	2	4	6	0.7	10-0	1	4	1	3	13	1.4	
TOTAL		9-0	61/6.7	1-3	.333	1-2	.500	10-12	.833	2	4	6	0.7	10-0	1	4	1	3	13	1.4

Statistic	Value	
Points	5	at Houston 11/10/23
Rebounds	2	vs Washington 11/25/23
Assists	1	vs Colorado 12/02/23
Steals	1	vs Regis (CO) 11/14/23, vs Army West Point 11/17/23, vs UC-Colo. Springs 12/05/23
Blocks	1	vs Idaho St. 11/26/23
FG Made	1	vs Army West Point 11/17/23
FG Attempts	1	at Houston 11/10/23, vs Army West Point 11/17/23, vs Weber St. 12/16/23
3FG Made	1	vs Army West Point 11/17/23
3FG Attempts	1	at Houston 11/10/23, vs Army West Point 11/17/23
FT Made	5	at Houston 11/10/23
FT Attempts	6	at Houston 11/10/23

INSIDE THE MOUNTAIN WEST



WOMEN'S BASKETBALL

DAILY UPDATE

MARCH 2, 2024

Hannah Parker, Assistant Director, Strategic Communications E: hparker@themw.com \cdot 0: (719) 488-4052

MOUNTAIN WEST WOMEN'S BASKETBALL STANDINGS

			CO	NFERENCE					OVERALL					
Team (AP/Coaches)	W	L	Pct.	Home	Away	Neutral	W	L	Pct.	Home	Away	Neutral	Last 10	Strk
UNLV (24/24)^	16	1	.941	8-1	8-0	0-0	26	2	.929	12-1	13-1	1-0	10-0	W11
New Mexico	11	6	.647	6-3	5-3	0-0	20	10	.667	14-4	6-4	0-2	6-4	L1
Wyoming	11	6	.647	7-2	4-4	0-0	16	12	.571	10-4	5-7	1-1	5-5	W2
Boise State	10	7	.588	6-3	4-4	0-0	19	11	.633	13-3	5-6	1-2	6-4	L2
Colorado State	9	8	.529	7-1	2-7	0-0	18	10	.643	12-2	5-8	1-0	6-4	L1
San Diego State	9	8	.529	6-1	2-7	0-0	18	12	.600	11-4	5-8	2-0	6-4	L2
Nevada	9	8	.529	4-4	5-4	0-0	15	15	.500	8-6	5-7	2-2	4-6	W1
Air Force	8	10	.444	4-5	4-5	0-0	15	16	.484	10-6	5-8	0-2	6-4	W3
Fresno State	7	10	.412	4-4	3-6	0-0	14	16	.467	10-6	3-9	1-1	4-6	L2
San José State	2	15	.118	1-8	1-7	0-0	7	22	.241	4-9	3-12	0-1	1-9	W1
Utah State	2	15	.118	0-8	2-7	0-0	5	23	.179	2-12	3-11	0-0	2-8	L2

^ MW Regular Season Champions

% MW Tournament Champion

A LOOK AHEAD IN THE MW

UNLV at Utah State* (MWN)	6 p.m. MT
Boise State at Colorado State* (MWN)	6:30 p.m. MT
Wyoming at San Diego State* (MWN)	6 p.m. PT
New Mexico at Fresno State* (MWN)	6 p.m. PT
San José State at Nevada* (NSN/MWN)	6:30 p.m. PT

Mountain West Women's Basketball Championship

Sunday.	March	10 -	Firet	Round
Sulluay,	IVIAILII	10 -	riist	KUUIIU

Game	1:	No.	8	Seed	VS.	No.	9 5	Seed 9	6 (I	MWN)	2	p.m.	PΤ
Game	2:	No.	7	Seed	VS.	No.	10	Seed	%	(MWN)	4:30	p.m.	PΤ
Game	3:	No.	6	Seed	VS.	No.	11	Seed	%	(MWN)	7	p.m.	PΤ

Monday, March 11 - Quarterfinals

Game 4: UNLV VS. Game 1 Winner % (WWN)	Noon PT
Game 5: No. 4 Seed vs. No. 5 Seed % (MWN)	2:30 p.m. PT
Game 6: No. 2 Seed vs. Game 2 Winner % (MWN)	5 p.m. PT
Game 7: No. 3 Seed vs. Game 3 Winner % (MWN)	7:30 p.m. PT

Tuesday, March 12 - Semifinals

Game	8: Game	4	Winner	VS.	Game	5	Winner % (MWN)	5 p.m.	PT
Game	9: Game	6	Winner	VS.	Game	7	Winner % (N	MWN)	7:30 p.m.	PT

Wednesday, March 13 - Championship

Game 10: Game 8 Winner vs. Game 9 Winner* (CBSSN) 7:30 p.m. PT

A LOOK BACK IN THE MW

Saturday, March 2

Wyoming 62, Fresno State 51* (MWN)
Air Force 67, Boise State 66* (MWN)
Nevada 83, New Mexico 80* (MWN)
San José State 68, Colorado State 56* (MWN)
24/24 UNLV 100, San Diego State 41* (MWN)

Wednesday, February 28

Air Force 85, Utah State 46* (MWN)
Colorado State 54, Nevada 51*(MWN)
New Mexico 66, San Diego State 63* (MWN)
24/24 UNLV 63, Boise State 57* (MWN)
Wyoming 88, San José State 73* (MWN)

Saturday, February 24

Air Force 67, San José State 53* (MWN) Boise State 70, Fresno State 65* (MWN) New Mexico 59, Wyoming 58* (MWN) Colorado State 90, Utah State 68*(MWN) RV/RV UNLV 98, Nevada 67* (FS1)

MOUNTAIN WEST NETWORK APP

All matches streamed on the Mountain West Network will be available on the Mountain West App. Be sure to download the app, which is available on Android, IOS, Apple TV, Roku, Amazon Fire Stick and Android TV.

For more information visit TheMW.com



BOLD Denotes Home Game *Denotes MW Games % Denotes Conference Championship Games

MOUNTAIN WEST

WEEKLY RELEASE • 1

COMBINED TEAM STATISTICS



2023-24 Air Force Women's Basketball **Combined Team Statistics** All games

Page 1/1 as of Mar 04, 2024

Game Records				
Record	Overall	Home	Away	Neutral
ALL GAMES	15-16	10-6	5-8	0-2
CONFERENCE	8-10	4-5	4-5	0-0
NON-CONFERENCE	7-6	6-1	1-3	0-2

	Score by Periods						
	Team	1st	2nd	3rd	4th	ОТ	тот
	Air Force	460	451	509	546	15	1981
l	Opponents	465	482	526	579	7	2059

Геа	m Box Score																					
Nο	Player				Tota	!	3-Poi	nt	F-Thre	ow		Reb	ounds									
	layer	GP-GS	MIN	AVG	FG-FGA	FG%	3FG-3FGA	3FG%	FT-FTA	FT%	OFF	DEF	TOT	AVG	PF	DQ	Α	то	BLK	STL	PTS	AVG
2	PERRY, Milahnie	31-29	989:55	31.9	193-481	.401	41-116	.353	95-124	.766	21	52	73	2.4	52	0	84	60	15	41	522	16.8
4	SMITH, Madison	31-27	855:25	27.6	132-319	.414	28-96	.292	66-80	.825	37	126	163	5.3	87	4	61	84	3	65	358	11.5
13	O'HOLLAREN, Keelie	31-4	564:41	18.2	95-248	.383	60-165	.364	22-25	.880	9	57	66	2.1	63	0	18	42	4	31	272	8.8
30	MACMILLAN, Dasha	31-31	945:01	30.5	93-243	.383	21-87	.241	14-19	.737	28	71	99	3.2	63	0	26	50	9	23	221	7.1
10	MCNABB, Jayda	31-31	874:17	28.2	63-168	.375	18-46	.391	48-75	.640	121	74	195	6.3	84	1	54	48	20	56	192	6.2
1	CORTEZ, Alexis	31-15	753:22	24.3	59-159	.371	7-30	.233	22-30	.733	27	75	102	3.3	80	1	36	41	7	27	147	4.7
0	DEVAUGHN, Jordyn	28-3	268:05	9.6	36-99	.364	12-38	.316	17-21	.810	6	13	19	0.7	31	1	21	21	1	12	101	3.6
5	BRITT, Taylor	27-14	516:23	19.1	38-119	.319	10-52	.192	7-12	.583	18	69	87	3.2	71	4	60	46	1	59	93	3.4
31	ADAMS, Emily	15-0	144:30	9.6	15-34	.441	0-0	.000	5-6	.833	10	20	30	2.0	17	0	2	10	3	9	35	2.3
22	WALSH, Grace	9-0	60:34	6.7	1-3	.333	1-2	.500	10-12	.833	2	4	6	0.7	10	0	1	4	1	3	13	1.4
40	HUNTIMER, Jo	9-1	85:59	9.6	3-9	.333	3-8	.375	0-0	.000	0	5	5	0.6	3	0	17	7	0	8	9	1.0
24	HARGRAVE, Marissa	17-0	78:17	4.6	5-16	.313	1-4	.250	0-0	.000	5	6	11	0.6	21	0	4	8	0	4	11	0.6
20	TEIGLAND, Clara	4-0	10:43	2.7	1-3	.333	0-1	.000	0-0	.000	0	1	1	0.3	0	0	0	0	0	0	2	0.5
23	BROWN, Parker	18-0	77:46	4.3	1-9	.111	0-0	.000	3-4	.750	1	4	5	0.3	7	0	2	5	2	2	5	0.3
Tea	am										73	62	135					30				
Tot	tal	31	6225		735-1910	.385	202-645	.313	309-408	.757	358	639	997	32.2	589	11	386	456	66	340	1981	63.9
Op	ponents	31	6225		734-1653	.444	135-424	.318	456-605	.754	340	856	1196	38.6	454	7	320	599	111	243	2059	66.4

OPP

2059

2-1576

USAFA

1981

Points per game

Team Statistics

Scoring	1301	2033
Points per game	63.9	66.4
Scoring margin	-2.5	-
Field goals-att	735-1910	734-1653
Field goal pct	.385	.444
3 point fg-att	202-645	135-424
3-point FG pct	.313	.318
3-pt FG made per game	6.5	4.4
Free throws-att	309-408	456-605
Free throw pct	.757	.754
F-Throws made per game	10.0	14.7
Rebounds	997	1196
Rebounds per game	32.2	38.6
Rebounding margin	-6.4	-
Assists	386	320
Assists per game	12.5	10.3
Turnovers	456	599
Turnovers per game	14.7	19.3
Turnover margin	+4.6	-
Assist/turnover ratio	0.8	0.5
Steals	340	243
Steals per game	11.0	7.8
Blocks	66	111
Blocks per game	2.1	3.6
Winning streak	3	-
Home win streak	2	-
Attendance	8758	15638
Home games-Avg/Game	16-547	13-1203

Team	Results
------	---------

Date	Opponent		Score	Att.
11/06/2023	Denver	w	65-63	579
11/10/2023	at Houston	L	61-99	935
11/14/2023	Regis (CO)	w	78-68	225
11/17/2023	Army West Point	w	83-61	776
11/24/2023	at Hawaii	w	54-51	1493
11/25/2023	vs Washington	L	53-73	1372
11/26/2023	vs Idaho St.	L	52-55	1780
12/02/2023	Colorado	L	58-74	2177
12/05/2023	UC-Colo. Springs	w	61-56	176
12/09/2023	Northern Colo.	W	68-60	210
12/16/2023	Weber St.	w	70-58	214
12/19/2023	at Clemson	L	54-70	870
12/21/2023	at SMU	L	44-75	1031
12/30/2023	at Fresno St.	L	49-59	1109
01/03/2024	San Diego St.	Wot	71-63	172
01/06/2024	Wyoming	L	51-68	511
01/10/2024	at Nevada	w	75-71	1142
01/13/2024	UNLV	L	64-76	631
01/17/2024	at Colorado St.	L	67-81	1248
01/24/2024	at Wyoming	L	63-66	2333
01/27/2024	New Mexico	L	51-66	688
01/31/2024	Colorado St.	w	59-49	305
02/03/2024	at San Jose St.	w	78-56	505
02/07/2024	Nevada	L	56-62	342
02/10/2024	at Utah St.	w	78-72	394
02/14/2024	Fresno St.	L	68-74	217
02/17/2024	at UNLV	L	68-95	1908
02/21/2024	at San Diego St.	L	63-73	939
02/24/2024	San Jose St.	w	67-53	485
02/28/2024	Utah St.	w	85-46	1050
03/02/2024	at Boise St.	w	67-66	1731



Neutral site-Avg/Game

AIR FORCE STAT LEADERS



2023-24 Air Force Women's Basketball Category Leaders All games

Page 1/3 as of Mar 04, 2024

Points

##	Player	G	Pts	Pts/G
2	Perry, Milahnie	31	522	16.8
4	Smith, Madison	31	358	11.5
13	O'Hollaren, Keelie	31	272	8.8
30	Macmillan, Dasha	31	221	7.1
10	McNabb, Jayda	31	192	6.2
1	Cortez, Alexis	31	147	4.7
0	DeVaughn, Jordyn	28	101	3.6
5	Britt, Taylor	27	93	3.4
31	Adams, Emily	15	35	2.3
22	Walsh, Grace	9	13	1.4
24	Hargrave, Marissa	17	11	0.6
40	Huntimer, Jo	9	9	1.0
23	Brown, Parker	18	5	0.3
20	Teigland, Clara	4	2	0.5

Field Goal Percentage

##	Player	FG	Att	Pct
31	Adams, Emily	15	34	.441
4	Smith, Madison	132	319	.414
2	Perry, Milahnie	193	481	.401
13	O'Hollaren, Keelie	95	248	.383
30	Macmillan, Dasha	93	243	.383
10	McNabb, Jayda	63	168	.375
1	Cortez, Alexis	59	159	.371
0	DeVaughn, Jordyn	36	99	.364
22	Walsh, Grace	1	3	.333
40	Huntimer, Jo	3	9	.333
20	Teigland, Clara	1	3	.333
5	Britt, Taylor	38	119	.319
24	Hargrave, Marissa	5	16	.313
23	Brown, Parker	1	9	.111

Scoring Average

##	Player	G	Pts	Pts/G
2	Perry, Milahnie	31	522	16.8
4	Smith, Madison	31	358	11.5
13	O'Hollaren, Keelie	31	272	8.8
30	Macmillan, Dasha	31	221	7.1
10	McNabb, Jayda	31	192	6.2
1	Cortez, Alexis	31	147	4.7
0	DeVaughn, Jordyn	28	101	3.6
5	Britt, Taylor	27	93	3.4
31	Adams, Emily	15	35	2.3
22	Walsh, Grace	9	13	1.4
40	Huntimer, Jo	9	9	1.0
24	Hargrave, Marissa	17	11	0.6
20	Teigland, Clara	4	2	0.5
23	Brown, Parker	18	5	0.3

Field Goal Attempts

##	Player	G	Att	Att/G
2	Perry, Milahnie	31	481	15.5
4	Smith, Madison	31	319	10.3
13	O'Hollaren, Keelie	31	248	8.0
30	Macmillan, Dasha	31	243	7.8
10	McNabb, Jayda	31	168	5.4

Field Goals Made

	a dodis i lade			
##	Player	G	Made	Made/G
2	Perry, Milahnie	31	193	6.2
4	Smith, Madison	31	132	4.3
13	O'Hollaren, Keelie	31	95	3.1
30	Macmillan, Dasha	31	93	3.0
10	McNabb, Jayda	31	63	2.0

AIR FORCE STAT LEADERS

3-Point FG Percentage

##	Player	3FG	Att	Pct
22	Walsh, Grace	1	2	.500
10	McNabb, Jayda	18	46	.391
40	Huntimer, Jo	3	8	.375
13	O'Hollaren, Keelie	60	165	.364
2	Perry, Milahnie	41	116	.353
0	DeVaughn, Jordyn	12	38	.316
4	Smith, Madison	28	96	.292
24	Hargrave, Marissa	1	4	.250
30	Macmillan, Dasha	21	87	.241
1	Cortez, Alexis	7	30	.233
5	Britt, Taylor	10	52	.192

3-Point FG Attempts

##	Player	G	Att	Att/G
13	O'Hollaren, Keelie	31	165	5.3
2	Perry, Milahnie	31	116	3.7
4	Smith, Madison	31	96	3.1
30	Macmillan, Dasha	31	87	2.8
5	Britt, Taylor	27	52	1.9

3-Point FG Made

##	Player	G	Made	Made/G
13	O'Hollaren, Keelie	31	60	1.9
2	Perry, Milahnie	31	41	1.3
	Smith, Madison	31	28	0.9
30	Macmillan, Dasha	31	21	0.7
10	McNabb, Jayda	31	18	0.6

Free Throw Percentage

##	Player	Made	Att	Pct
13	O'Hollaren, Keelie	22	25	.880
31	Adams, Emily	5	6	.833
22	Walsh, Grace	10	12	.833
4	Smith, Madison	66	80	.825
0	DeVaughn, Jordyn	17	21	.810
2	Perry, Milahnie	95	124	.766
23	Brown, Parker	3	4	.750
30	Macmillan, Dasha	14	19	.737
1	Cortez, Alexis	22	30	.733
10	McNabb, Jayda	48	75	.640
5	Britt, Taylor	7	12	.583

Free Throw Attempts

##	Player	G	Att	Att/G
2	Perry, Milahnie	31	124	4.0
4	Smith, Madison	31	80	2.6
10	McNabb, Jayda	31	75	2.4
1	Cortez, Alexis	31	30	1.0
13	O'Hollaren, Keelie	31	25	0.8

Free Throws Made

	i e e e e e e e e e e e e e e e e e e e			
##	Player	G	Made	Made/G
2	Perry, Milahnie	31	95	3.1
4	Smith, Madison	31	66	2.1
10	McNabb, Jayda	31	48	1.5
13	O'Hollaren, Keelie	31	22	0.7
1	Cortez, Alexis	31	22	0.7

Rebounds

##	Player	G	Reb	Reb/G
10	McNabb, Jayda	31	195	6.3
4	Smith, Madison	31	163	5.3
1	Cortez, Alexis	31	102	3.3
30	Macmillan, Dasha	31	99	3.2
5	Britt, Taylor	27	87	3.2

Assists

##	Player	G	Ast	Ast/G
2	Perry, Milahnie	31	84	2.7
4	Smith, Madison	31	61	2.0
5	Britt, Taylor	27	60	2.2
10	McNabb, Jayda	31	54	1.7
1	Cortez, Alexis	31	36	1.2

Rebounds Average

##	Player	G	Reb	Reb/G
10	McNabb, Jayda	31	195	6.3
4	Smith, Madison	31	163	5.3
1	Cortez, Alexis	31	102	3.3
5	Britt, Taylor	27	87	3.2
30	Macmillan, Dasha	31	99	3.2

Steals

##	Player	G	Stl	Stl/G
4	Smith, Madison	31	65	2.1
5	Britt, Taylor	27	59	2.2
10	McNabb, Jayda	31	56	1.8
2	Perry, Milahnie	31	41	1.3
13	O'Hollaren, Keelie	31	31	1.0

AIR FORCE STAT LEADERS

Offensive Rebounds

0	on ensire new and s				
##	Player	G	OReb	OReb/G	
10	McNabb, Jayda	31	121	3.9	
4	Smith, Madison	31	37	1.2	
30	Macmillan, Dasha	31	28	0.9	
1	Cortez, Alexis	31	27	0.9	
2	Perry, Milahnie	31	21	0.7	

Blocked Shots

##	Player	G	Blk	Blk/G
10	McNabb, Jayda	31	20	0.6
2	Perry, Milahnie	31	15	0.5
30	Macmillan, Dasha	31	9	0.3
1	Cortez, Alexis	31	7	0.2
13	O'Hollaren, Keelie	31	4	0.1

Defensive Rebounds

##	Player	G	DReb	DReb/G
4	Smith, Madison	31	126	4.1
1	Cortez, Alexis	31	75	2.4
10	McNabb, Jayda	31	74	2.4
30	Macmillan, Dasha	31	71	2.3
5	Britt, Taylor	27	69	2.6

Minutes

##	Player	G	Min	Min/G
2	Perry, Milahnie	31	990	31:56
30	Macmillan, Dasha	31	945	30:29
10	McNabb, Jayda	31	874	28:12
4	Smith, Madison	31	855	27:36
1	Cortez, Alexis	31	753	24:18

Fouls

##	Player	G	PF	PF/G
4	Smith, Madison	31	87	2.8
10	McNabb, Jayda	31	84	2.7
1	Cortez, Alexis	31	80	2.6
5	Britt, Taylor	27	71	2.6
13	O'Hollaren, Keelie	31	63	2.0

Turnovers

##	Player	G	то	TO/G
4	Smith, Madison	31	84	2.7
2	Perry, Milahnie	31	60	1.9
30	Macmillan, Dasha	31	50	1.6
10	McNabb, Jayda	31	48	1.5
5	Britt, Taylor	27	46	1.7

Foul Outs

##	Player	G	FO
4	Smith, Madison	31	4
5	Britt, Taylor	27	4
10	McNabb, Jayda	31	1
1	Cortez, Alexis	31	1
0	DeVaughn, Jordyn	28	1

TEAM GAME HIGHS

Air Force - Game Highs

POINTS 85	Air Force - Game nighs			
### ATTEMPTS The Committee of the Comm	POINTS	85		Utah St. (02/28/2024)
T8		83		Army West Point (11/17/2023)
Regis (CO) (11/14/2023) Urah St. (02/28/8/024) Urah St. (02/28/024) Urah		78		at Utah St. (02/10/2024)
Section		78		at San Jose St. (02/03/2024)
FIELD GOAL ATTEMPTS		78		Regis (CO) (11/14/2023)
FIELD GOAL ATTEMPTS	FIELD GOALS MADE	32		Utah St. (02/28/2024)
FIELD GOAL PERCENTAGE		32		Army West Point (11/17/2023)
Sample	FIELD GOAL ATTEMPTS	74		New Mexico (01/27/2024)
3 PT FG MADE		73		Regis (CO) (11/14/2023)
3 PT FG MADE 12 12 12 13 3 PT FG ATTEMPTS 36 31 3 PT FG PERCENTAGE 31 3 PT FG PERCENTAGE 32 3 PT FG PERCENTAGE 33 3 PT FG PERCENTAGE 34 4 Nevada (01/10/2024) 4 to Nevada (01/10/2023) 4 to Nevada (01/10/2024) 4 to Nevada (01/10/2023) 4 to Nevada (01/10/2024) 4 to Nevada (01/10/2023) 4 to Nevada (01/10/2024) 5 to Nevada (01/10/2023) 4 to Nevada (01/10/2023) 4 to Nevada (01/10/2023) 4 to Nevada (01/10/2023) 5 to Nevada (01/10/2023) 5 to Nevada (01/10/2023) 6 to Nevada (01/10/2023) 6 to Nevada (01/10/2023) 6 to Nevada (01/10/2023) 6 to Nevada (01/10/2024) 6 to Nevada (01/10/2023) 7 to Nevada (01/10/2024) 7 to Nevada (01/10/2023) 7 to Nevada (01/10/2024) 7 to Nevada (01/10/2023) 7 to Nevada (01/10/2024) 7 to Nevada (01/10/2023) 7 to Ne	FIELD GOAL PERCENTAGE	.538	(28-52)	at San Jose St. (02/03/2024)
12		.500	(32-64)	Utah St. (02/28/2024)
3 PT FG ATTEMPTS 36 31 at Clemson (12/19/2023) at A levada (01/10/2024) at San Jose St. (02/03/2024) at Nevada (01/10/2023) at Utah St. (02/10/2024) at Nevada (01/10/2024) at Nevada (01/10/2023) at Houston (11/10/2023) at Houston (11/10/2023) at Houston (11/10/2023) at Boise St. (03/03/2024) at Houston (11/10/2023) at Boise St. (03/03/2024) at Houston (11/10/2023) at Houston (11/10/2023) at Clorado St. (01/17/2024) at Utah St. (02/10/2024) at Utah St. (02/10/2023) at San Jose St. (02/03/2024) Denver (11/06/2023) at San Jose St. (02/03/2024) Denver (11/06/2023) at San Jose St. (03/03/2024) Denver (11/06/2023) Denver (11/06/2024) Denver (11/06/2024) Den	3 PT FG MADE	12		Utah St. (02/28/2024)
31 at Clemson (12/19/2023) 3 PT FG PERCENTAGE		12		at Clemson (12/19/2023)
3 PT FG PERCENTAGE	3 PT FG ATTEMPTS	36		at SMU (12/21/2023)
1.500 (10-20) at San Jose St. (02/03/2024) Wyoming (01/06/2024) Wyoming (01/06/2024) Wyoming (01/06/2024) Wyoming (01/06/2024) Wyoming (01/06/2024) Wyoming (01/06/2024) Wyoming (01/06/2023) at Utah St. (02/10/2024) at Nevada (01/10/2024) Army West Point (11/17/2023) Regis (CO) (11/14/2023) Regis (CO) (11/14/2023) Regis (CO) (11/14/2023) Regis (CO) (11/14/2023) Regis (CO) (11/14/2023) Regis (CO) (11/14/2023) Regis (CO) (11/14/2023) Regis (CO) (11/14/2023) Regis (CO) (11/14/2023) Regis (CO) (11/14/2023) Regis (CO) (11/14/2023) Regis (CO) (11/14/2023) Regis (CO) (11/14/2023) Regis (CO) (11/14/2023) Regis (CO) (11/14/2023) Regis (CO) (11/14/2023) Regis (CO) (11/16/2023) Regis (CO		31		at Clemson (12/19/2023)
3.500 (7-14) Wyoming (01/06/2024)	3 PT FG PERCENTAGE	.625	(10-16)	at Nevada (01/10/2024)
The transfer of the transfer		.500	(10-20)	at San Jose St. (02/03/2024)
15		.500	(7-14)	Wyoming (01/06/2024)
15	FREE THROWS MADE	23		at Houston (11/10/2023)
15		15		at Utah St. (02/10/2024)
15		15		at Nevada (01/10/2024)
FREE THROW ATTEMPTS 30 at Houston (11/10/2023) Regis (CO) (11/14/2023) Regis (CO) (11/14/2023) FREE THROW PERCENTAGE 1.000 (2-2) at Clemson (12/19/2023) .933 (14-15) at Boise St. (03/02/2024) REBOUNDS 44 Colorado St. (01/31/2024) ASSISTS 22 at Colorado St. (01/17/2024) at Utah St. (02/10/2024) UC-Colo. Springs (12/05/2023) at San Jose St. (02/03/2024) Utah St. (02/28/2024) BLOCKED SHOTS 6 Utah St. (02/28/2024) Nevada (02/07/2024) Denver (11/06/2023) TURNOVERS 27 at Houston (11/10/2023) Northern Colo. (12/09/2023) Northern Colo. (12/09/2023) FOULS 26 at Boise St. (03/02/2024) at San Diego St. (02/21/2024)		15		Army West Point (11/17/2023)
Regis (CO) (11/14/2023) Regis (CO) (11/14/2023) At Clemson (12/19/2023) at Boise St. (03/02/2024) REBOUNDS		15		Regis (CO) (11/14/2023)
The first	FREE THROW ATTEMPTS	30		at Houston (11/10/2023)
1933 (14-15) at Boise St. (03/02/2024)		22		Regis (CO) (11/14/2023)
REBOUNDS 44 Colorado St. (01/31/2024)	FREE THROW PERCENTAGE	1.000	(2-2)	at Clemson (12/19/2023)
ASSISTS 22 at Colorado St. (01/17/2024) at Utah St. (02/10/2024)		.933	(14-15)	at Boise St. (03/02/2024)
ASSISTS 22 at Colorado St. (01/17/2024) at Utah St. (02/10/2024) STEALS 22 UC-Colo. Springs (12/05/2023) at San Jose St. (02/03/2024) BLOCKED SHOTS 6 Utah St. (02/28/2024) Nevada (02/07/2024) Denver (11/06/2023) TURNOVERS 27 at Houston (11/10/2023) Northern Colo. (12/09/2023) FOULS 6 at Boise St. (03/02/2024) at San Diego St. (03/02/2024) at San Diego St. (02/21/2024)	REBOUNDS	44		Colorado St. (01/31/2024)
19		44		at Houston (11/10/2023)
DC-Colo. Springs (12/05/2023) at San Jose St. (02/03/2024)	ASSISTS	22		at Colorado St. (01/17/2024)
19 at San Jose St. (02/03/2024) BLOCKED SHOTS		19		at Utah St. (02/10/2024)
BLOCKED SHOTS 6 Utah St. (02/28/2024) 5 Nevada (02/07/2024) Denver (11/06/2023) Denver (11/10/2023) TURNOVERS 27 at Houston (11/10/2023) Northern Colo. (12/09/2023) Northern Colo. (12/09/2023) FOULS 26 at Boise St. (03/02/2024) at San Diego St. (02/21/2024) at San Diego St. (02/21/2024)	STEALS	22		UC-Colo. Springs (12/05/2023)
S		19		at San Jose St. (02/03/2024)
TURNOVERS 5 Denver (11/06/2023) 27 at Houston (11/10/2023) Northern Colo. (12/09/2023) FOULS 26 at Boise St. (03/02/2024) 24 at San Diego St. (02/21/2024)	BLOCKED SHOTS	6		Utah St. (02/28/2024)
TURNOVERS 27 at Houston (11/10/2023) 24 Northern Colo. (12/09/2023) FOULS 26 at Boise St. (03/02/2024) 24 at San Diego St. (02/21/2024)		5		Nevada (02/07/2024)
FOULS Northern Colo. (12/09/2023) at Boise St. (03/02/2024) at San Diego St. (02/21/2024)		5		Denver (11/06/2023)
FOULS 26 at Boise St. (03/02/2024) 24 at San Diego St. (02/21/2024)	TURNOVERS	27		at Houston (11/10/2023)
24 at San Diego St. (02/21/2024)		24		Northern Colo. (12/09/2023)
	FOULS	26		at Boise St. (03/02/2024)
24 1 1 (01/10/2024)		24		at San Diego St. (02/21/2024)
24 at Nevada (U1/10/2024)		24		at Nevada (01/10/2024)
24 vs Idaho St. (N) (11/26/2023)		24		vs Idaho St. (N) (11/26/2023)
24 at Houston (11/10/2023)				

OPPONENT GAME HIGHS

Opponent - Game Highs

Opponent - Game Highs			
POINTS	99		at Houston (11/10/2023)
	95		at UNLV (02/17/2024)
	81		at Colorado St. (01/17/2024)
	76		UNLV (01/13/2024)
	75		at SMU (12/21/2023)
FIELD GOALS MADE	37		at UNLV (02/17/2024)
	35		at Houston (11/10/2023)
FIELD GOAL ATTEMPTS	71		at Houston (11/10/2023)
	66		Nevada (02/07/2024)
	66		UNLV (01/13/2024)
FIELD GOAL PERCENTAGE	.617	(29-47)	Wyoming (01/06/2024)
	.608	(31-51)	at SMU (12/21/2023)
3 PT FG MADE	10		at Colorado St. (01/17/2024)
	10		at Houston (11/10/2023)
3 PT FG ATTEMPTS	23		at Houston (11/10/2023)
	23		Denver (11/06/2023)
3 PT FG PERCENTAGE	.625	(5-8)	Fresno St. (02/14/2024)
	.556	(5-9)	UC-Colo. Springs (12/05/2023)
FREE THROWS MADE	27		at Boise St. (03/02/2024)
	26		New Mexico (01/27/2024)
FREE THROW ATTEMPTS	35		at Boise St. (03/02/2024)
	32		New Mexico (01/27/2024)
FREE THROW PERCENTAGE	.955	(21-22)	Fresno St. (02/14/2024)
	.938	(15-16)	Utah St. (02/28/2024)
REBOUNDS	52		New Mexico (01/27/2024)
	49		Colorado (12/02/2023)
ASSISTS	19		at SMU (12/21/2023)
	16		at UNLV (02/17/2024)
	16		Colorado (12/02/2023)
STEALS	17		UC-Colo. Springs (12/05/2023)
	17		at Houston (11/10/2023)
BLOCKED SHOTS	8		at Boise St. (03/02/2024)
	7		at Colorado St. (01/17/2024)
	7		Weber St. (12/16/2023)
TURNOVERS	41		at San Jose St. (02/03/2024)
	34		UC-Colo. Springs (12/05/2023)
FOULS	25		at Houston (11/10/2023)
	19		at Utah St. (02/10/2024)
	19		at Nevada (01/10/2024)
	19		San Diego St. (01/03/2024)
	19		vs Idaho St. (N) (11/26/2023)

TEAM GAME LOWS

Air Force - Game Lows

Air Force - Game Lows			
POINTS	44		at SMU (12/21/2023)
	49		at Fresno St. (12/30/2023)
	51		New Mexico (01/27/2024)
	51		Wyoming (01/06/2024)
	52		vs Idaho St. (N) (11/26/2023)
FIELD GOALS MADE	16		vs Idaho St. (N) (11/26/2023)
	17		at SMU (12/21/2023)
	17		at Houston (11/10/2023)
FIELD GOAL ATTEMPTS	47		Wyoming (01/06/2024)
	50		vs Idaho St. (N) (11/26/2023)
FIELD GOAL PERCENTAGE	.250	(17-68)	at SMU (12/21/2023)
	.270	(17-63)	:
	.270	(20-74)	New Mexico (01/27/2024)
3 PT FG MADE	2		Fresno St. (02/14/2024)
	3		at Fresno St. (12/30/2023)
	3		Colorado (12/02/2023)
3 PT FG ATTEMPTS	12		Fresno St. (02/14/2024)
	12		Denver (11/06/2023)
3 PT FG PERCENTAGE	.136	(3-22)	Colorado (12/02/2023)
	.167	` '	at SMU (12/21/2023)
	.167	(3-18)	at Fresno St. (12/30/2023)
	.167	(2-12)	Fresno St. (02/14/2024)
FREE THROWS MADE	2		at Clemson (12/19/2023)
	3		New Mexico (01/27/2024)
FREE THROW ATTEMPTS	2		at Clemson (12/19/2023)
	6		Colorado St. (01/31/2024)
	6		New Mexico (01/27/2024)
	6		UNLV (01/13/2024)
	6	(= = =)	Wyoming (01/06/2024)
FREE THROW PERCENTAGE	.455	(5-11)	UC-Colo. Springs (12/05/2023)
	.500	(3-6)	New Mexico (01/27/2024)
REBOUNDS	10		at San Jose St. (02/03/2024)
ACCICTO	18		Wyoming (01/06/2024)
ASSISTS	6		at Houston (11/10/2023)
	7		at Boise St. (03/02/2024)
	7		at Fresno St. (12/30/2023)
			vs Idaho St. (N) (11/26/2023)
STEALS	7 5		at Hawaii (11/24/2023)
SIEALS	1		at UNLV (02/17/2024)
	5		UNLV (01/13/2024) vs Idaho St. (N) (11/26/2023)
	5		at Houston (11/10/2023)
BLOCKED SHOTS	0		at UNLV (02/17/2024)
DECCRED SHOTS	0		at San Jose St. (02/03/2024)
	0		Colorado St. (01/31/2024)
	0		San Diego St. (01/03/2024)
	0		vs Washington (N) (11/25/2023)
TURNOVERS	6		New Mexico (01/27/2024)
TUNITOVERS	7		Regis (CO) (11/14/2023)
FOULS	13		
TOULS	13		Nevada (02/07/2024) Colorado (12/02/2023)
	13		Colorado (12/02/2023)

OPPONENT LOWS

Opponent - Game Lows

POINTS 46 47 48 48 49 49 40 40 40 40 40 40 40 40	Opponent - dame Lows			
ST	POINTS	46		Utah St. (02/28/2024)
San Jose St. (02/24/2024) Vision St. (0) (11/26/2023)		49		Colorado St. (01/31/2024)
FIELD GOALS MADE		51		at Hawaii (11/24/2023)
Tell Goals Made		53		San Jose St. (02/24/2024)
15		55		vs Idaho St. (N) (11/26/2023)
FIELD GOAL ATTEMPTS	FIELD GOALS MADE	14		Utah St. (02/28/2024)
Fresh St. (02/14/2024) Fresh St. (02/14/20		15		at San Jose St. (02/03/2024)
FIELD GOAL PERCENTAGE .250 .14-56) .346 .18-52) at Boise St. (.03/02/2024) .3 PT FG MADE .1 .5 .5 .5 .5 .5 .5 .5	FIELD GOAL ATTEMPTS	30		at San Jose St. (02/03/2024)
346 (18-52) at Boise St. (03/02/2024) 3 PT FG MADE		40		Fresno St. (02/14/2024)
3 PT FG MADE 1 San Jose St. (02/24/2024) Colorado St. (01/31/2024) 3 PT FG ATTEMPTS 6 at SMU (12/21/2023) 5 an Jose St. (02/24/2024) 7 San Jose St. (02/24/2024) 7 San Jose St. (02/24/2024) 8 an Jose St. (02/24/2024) 9 (1-11) Colorado St. (01/31/2024) 9 (1-12) Colorado St. (01/31/2024) 143 (1-7) San Jose St. (02/24/2024) 9 (1-12) Colorado St. (01/31/2024) 143 (1-7) San Jose St. (02/24/2024) 144 Colorado (12/02/2023) 15 Colorado (12/02/2023) 16 Colorado (12/02/2023) 17 Colorado (12/02/2023) 18 Colorado (12/02/2023) 19 Colorado (12/02/2023) 10 at Clemson (12/19/2023) 10 at Clemson (12/19/2024) 10 at Clemson (12/19/2024) 10 at Soise St. (03/02/2024) 11 Colorado St. (01/31/2024) 12 Colorado St. (01/31/2024) 13 Colorado St. (01/31/2024) 14 Colorado St. (01/31/2024) 15 Colorado St. (01/31/2024) 16 Colorado St. (01/31/2024) 17 Colorado St. (01/31/2024) 18 Colorado St. (01/31/2024) 19 Colorado St. (01/31/2024) 19 Colorado St. (01/31/2024) 10 Colorado St. (01/31/2024) 10 Colorado St. (01/31/2024) 10 Colorado St. (01/31/2024) 11 Colorado St. (01/31/2024) 12 Colorado St. (01/31/2024) 13 Colorado St. (01/31/2024) 14 Colorado St. (01/31/2024) 15 Colorado St. (01/31/2024) 16 Colorado St. (01/31/2024) 17 Colorado St. (01/31/2024) 18 Color	FIELD GOAL PERCENTAGE	.250	(14-56)	Utah St. (02/28/2024)
1 Colorado St. (01/31/2024)		.346	(18-52)	at Boise St. (03/02/2024)
3 PT FG ATTEMPTS	3 PT FG MADE	1		San Jose St. (02/24/2024)
San Jose St. (02/24/2024) Wyoming (01/06/2024) San Jose St. (02/24/2024) Wyoming (01/06/2024) San Jose St. (01/31/2024) San Jose St. (01/31/2024) San Jose St. (02/24/2024) San Jose St. (02/26/2033) San Jose St. (02/20/2033) San Jose St. (02/20/2023) San Jose St. (01/31/2024) San Jose St. (02/28/2024) San Jose St. (02/03/2024) San Jose S		1		Colorado St. (01/31/2024)
7	3 PT FG ATTEMPTS	6		at SMU (12/21/2023)
3 PT FG PERCENTAGE		7		San Jose St. (02/24/2024)
1.43 (1-7) San Jose St. (02/24/2024)		7		Wyoming (01/06/2024)
REE THROWS MADE	3 PT FG PERCENTAGE	.091	(1-11)	Colorado St. (01/31/2024)
Colorado (12/02/2023) FREE THROW ATTEMPTS		.143	(1-7)	San Jose St. (02/24/2024)
Colorado (12/02/2023) at Clemson (12/19/2023) at Clemson (12/19/2024) at Clemson (12/19/2024) at Wyoming (01/24/2024) at Wyoming (01/27/2024) at Unty (02/17/2024) at Unty (02/17/2024) at Unty (02/17/2024) at Hawaii (11/24/2023) at Hawaii (11/24/2023) at Hawaii (11/24/2023) at Hawaii (11/24/2023) at San Jose St. (02/28/2024) at San Jose St. (02/03/2024) at Colorado St. (01/17/2024) unity (02/17/2024) at Colorado St. (01/17/2024) at Colorado St. (01/17/2024) unity (02/17/2024) at Clemson (12/19/2023) unity (02/17/2024) at Clemson (12/19/2023) unity (02/17/2023) unity (02/17/2024) at Clemson (12/19/2023) unity (02/17/2023) unity (02/17/2024) unity (02/17/2023) unity (02/17/2024) unity (02/17/2024) unity (02/17/2024) unity (02/17/2023) unity (02/17/2024) unity (02/17/2	FREE THROWS MADE	6		Nevada (02/07/2024)
10		6		Colorado (12/02/2023)
The transport of transport of the transport of	FREE THROW ATTEMPTS	8		Colorado (12/02/2023)
Denver (11/06/2023) REBOUNDS 23		10		at Clemson (12/19/2023)
Colorado St. (01/31/2024) at Wyoming (01/24/2024) at Boise St. (03/02/2024) Utah St. (02/28/2024) Colorado St. (01/31/2024) New Mexico (01/27/2024) New Mexico (01/27/2024) at UNLV (02/17/2024) Fresno St. (01/03/2024) at UNLV (02/17/2024) at Hawaii (11/24/2023) Regis (CO) (11/14/2023) Regis (CO) (11/14/2023) Regis (CO) (11/14/2023) at San Jose St. (02/03/2024) at San Jose St. (02/03/2024) at San Jose St. (01/03/2024) at Colorado St. (01/17/2024) at Colorado St. (01/17/2024) UNLV (01/13/2024) at Colorado St. (01/17/2024) UNLV (01/13/2024) UNLV (01/13/2024) at Clemson (12/19/2023) TURNOVERS 4 at Clemson (12/19/2023) at Clemson (12/19/2023) at Clemson (12/19/2023) TURNOVERS Colorado St. (01/17/2024) UNLV (01/13/2024) at Clemson (12/19/2023) at Clemson	FREE THROW PERCENTAGE	.500	(6-12)	Nevada (02/07/2024)
ASSISTS 4 at Boise St. (03/02/2024) 4 Utah St. (02/28/2024) 4 Colorado St. (01/31/2024) 8 New Mexico (01/27/2024) 9 At UNLV (02/17/2024) 8 TURNOVERS 5 at Wyoming (01/24/2024) 4 at Boise St. (03/02/2024) 9 Utah St. (02/28/2024) 1 at UNLV (02/17/2024) 1 at UNLV (02/17/2024) 1 at Hawaii (11/24/2023) 1 at Hawaii (11/24/2023) 1 at San Jose St. (02/03/2024) 1 at San Jose St. (02/03/2024) 1 at Colorado St. (01/17/2024) 1 at Colorado St. (01/17/2024) 1 at Colorado St. (01/17/2024) 1 UNLV (01/13/2024) 1 at Clemson (12/19/2023)		.526	(10-19)	Denver (11/06/2023)
ASSISTS 4	REBOUNDS	23		Colorado St. (01/31/2024)
4		26		at Wyoming (01/24/2024)
4	ASSISTS	4		at Boise St. (03/02/2024)
New Mexico (01/27/2024) STEALS		4		Utah St. (02/28/2024)
STEALS 2 New Mexico (01/27/2024) at UNLV (02/17/2024) at UNLV (02/17/2024) 3 Fresno St. (02/14/2024) 3 San Diego St. (01/03/2024) at Hawaii (11/24/2023) Regis (CO) (11/14/2023) Regis (CO) (11/14/2		4		Colorado St. (01/31/2024)
3		4		New Mexico (01/27/2024)
3 Fresno St. (02/14/2024)	STEALS	2		New Mexico (01/27/2024)
3		3		at UNLV (02/17/2024)
3		3		Fresno St. (02/14/2024)
Segis (CO) (11/14/2023) BLOCKED SHOTS		1 :		San Diego St. (01/03/2024)
BLOCKED SHOTS 0 Utah St. (02/28/2024) at San Jose St. (02/03/2024) TURNOVERS 7 at UNLV (02/17/2024) at Colorado St. (01/17/2024) at Colorado St. (01/17/2024) UNLV (01/13/2024) FOULS 4 at Clemson (12/19/2023)		3		i i
TURNOVERS 7 at UNLV (02/17/2024) 9 at Colorado St. (01/17/2024) 9 UNLV (01/13/2024) 9 at Clemson (12/19/2023)		3		Regis (CO) (11/14/2023)
TURNOVERS 7 at UNLV (02/17/2024) 9 at Colorado St. (01/17/2024) 9 UNLV (01/13/2024) FOULS 4 at Clemson (12/19/2023)	BLOCKED SHOTS	0		:
9 at Colorado St. (01/17/2024) 9 UNLV (01/13/2024) FOULS 4 at Clemson (12/19/2023)				at San Jose St. (02/03/2024)
9 UNLV (01/13/2024) FOULS 4 at Clemson (12/19/2023)	TURNOVERS	7		at UNLV (02/17/2024)
FOULS 4 at Clemson (12/19/2023)		9		at Colorado St. (01/17/2024)
		9		UNLV (01/13/2024)
6 UNLV (01/13/2024)	FOULS	4		at Clemson (12/19/2023)
		6		UNLV (01/13/2024)

TEAM INDIVIDUAL GAME HIGHS

Air Force - Individual Game Highs

Air Force - Individual Game Highs			
POINTS	31		Madison Smith at Colorado St. (01/17/2024)
	30		Milahnie Perry vs Nevada (02/07/2024)
	28		Milahnie Perry vs San Diego St. (01/03/2024)
	27		Madison Smith vs San Jose St. (02/24/2024)
	27		Milahnie Perry vs Weber St. (12/16/2023)
FIELD GOALS MADE	14		Madison Smith at Colorado St. (01/17/2024)
	11		Madison Smith vs San Jose St. (02/24/2024)
	11		Milahnie Perry vs San Diego St. (01/03/2024)
	11		Milahnie Perry vs Weber St. (12/16/2023)
FIELD GOAL ATTEMPTS	26		Milahnie Perry vs San Diego St. (01/03/2024)
	22		Milahnie Perry at San Diego St. (02/21/2024)
	22		Milahnie Perry vs Fresno St. (02/14/2024)
FIELD GOAL PERCENTAGE (min 5 made)	.733	(11-15)	Madison Smith vs San Jose St. (02/24/2024)
	.727	(8-11)	Alexis Cortez at UNLV (02/17/2024)
	.727	(8-11)	Madison Smith vs Northern Colo. (12/09/2023)
3 PT FG MADE	6	(==/	Keelie O'Hollaren vs Utah St. (02/28/2024)
511161M52	4		Keelie O'Hollaren at San Diego St. (02/21/2024)
	4		Milahnie Perry at UNLV (02/17/2024)
	4		Milahnie Perry vs Nevada (02/07/2024)
	4		Milahnie Perry at San Jose St. (02/03/2024)
	4		Milahnie Perry vs New Mexico (01/27/2024)
	4		Keelie O'Hollaren at Nevada (01/10/2024)
	4		Keelie O'Hollaren at Clemson (12/19/2023)
	4		Keelie O'Hollaren vs Denver (11/06/2023)
3 PT FG ATTEMPTS	12		Keelie O'Hollaren vs Utah St. (02/28/2024)
STITUALIENTIS	10		Milahnie Perry at UNLV (02/17/2024)
	10		Keelie O'Hollaren vs Army West Point (11/17/2023)
3 PT FG PERCENTAGE (min 2 made)	1.000	(2-2)	Keelie O'Hollaren vs San Jose St. (02/24/2024)
3 FT FG FERCENTAGE (IIIIII 2 IIIaue)	1.000	(2-2)	Jordyn DeVaughn at Wyoming (01/24/2024)
	1.000	(2-2)	Taylor Bevaughii at Wyonining (01/24/2024) Taylor Britt vs Wyoming (01/06/2024)
	1.000	(2-2)	Keelie O'Hollaren vs Wyoming (01/06/2024)
FREE THROWS MADE	8	(2-2)	Milahnie Perry at Nevada (01/10/2024)
FREE THROWS MADE	8		Madison Smith at Houston (11/10/2023)
FREE THROW ATTEMPTS	10		Milahnie Perry at Nevada (01/10/2024)
FREE THROW ATTEMPTS	10		Milahnie Perry vs Washington (N) (11/25/2023)
	10		Madison Smith at Houston (11/10/2023)
FREE THROW PERCENTAGE (min 3 made)	1.000	(7.7)	Madison Smith vs Army West Point (11/17/2023)
FREE THROW PERCENTAGE (IIIIII 3 IIIaue)	1.000	(7-7)	Milahnie Perry at Boise St. (03/02/2024)
	1.000	(6-6) (6-6)	Madison Smith at Hawaii (11/24/2023)
	1.000	(5-5)	Milahnie Perry at UNLV (02/17/2024)
	1.000	(4-4)	Alexis Cortez at Utah St. (02/17/2024)
	1.000	(4-4)	Jordyn DeVaughn at San Jose St. (02/03/2024)
	1.000	(4-4)	Milahnie Perry at Colorado St. (01/17/2024)
	1.000	(4-4)	Keelie O'Hollaren vs Weber St. (12/16/2023)
	1.000	(4-4) (4-4)	Jayda McNabb vs Colorado (12/02/2023)
	1.000	(3-3)	Keelie O'Hollaren at Utah St. (02/10/2024)
			· ·
	1.000	(3-3)	Alexis Cortez at Wyoming (01/24/2024)
	1.000	(3-3)	Madison Smith at Wyoming (01/24/2024)
PEDOLINIC	1.000	(3-3)	Keelie O'Hollaren vs Army West Point (11/17/2023)
REBOUNDS	15		Jayda McNabb at UNLV (02/17/2024)
	14		Jayda McNabb at Colorado St. (01/17/2024)
ASSISTS	7		Milahnie Perry at San Jose St. (02/03/2024)
	7		Milahnie Perry at Colorado St. (01/17/2024)



TEAM INDIVIDUAL GAME HIGHS

Air Force - Individual Game Highs

STEALS	5	Jayda McNabb vs Fresno St. (02/14/2024)
	5	Taylor Britt at SMU (12/21/2023)
	5	Taylor Britt at Clemson (12/19/2023)
	5	Taylor Britt vs UC-Colo. Springs (12/05/2023)
	5	Milahnie Perry vs UC-Colo. Springs (12/05/2023)
	5	Madison Smith at Hawaii (11/24/2023)
BLOCKED SHOTS	3	Jayda McNabb vs Denver (11/06/2023)
	2	Emily Adams at Boise St. (03/02/2024)
	2	Jayda McNabb at Boise St. (03/02/2024)
	2	Alexis Cortez vs Utah St. (02/28/2024)
	2	Milahnie Perry vs Utah St. (02/28/2024)
	2	Jayda McNabb vs San Jose St. (02/24/2024)
	2	Milahnie Perry at San Diego St. (02/21/2024)
	2	Milahnie Perry vs Nevada (02/07/2024)
	2	Alexis Cortez vs Nevada (02/07/2024)
	2	Milahnie Perry vs UNLV (01/13/2024)
	2	Dasha Macmillan at Fresno St. (12/30/2023)
	2	Jayda McNabb vs Weber St. (12/16/2023)
	2	Dasha Macmillan vs Weber St. (12/16/2023)
	2	Jayda McNabb vs UC-Colo. Springs (12/05/2023)
	2	Jayda McNabb vs Colorado (12/02/2023)
TURNOVERS	7	Madison Smith vs Nevada (02/07/2024)
	7	Alexis Cortez at San Jose St. (02/03/2024)
	7	Taylor Britt at Clemson (12/19/2023)
FOULS	5	Jayda McNabb at San Diego St. (02/21/2024)
	5	Jordyn DeVaughn vs Fresno St. (02/14/2024)
	5	Madison Smith vs Fresno St. (02/14/2024)
	5	Madison Smith at Utah St. (02/10/2024)
	5	Alexis Cortez at Wyoming (01/24/2024)
	5	Taylor Britt at Colorado St. (01/17/2024)
	5	Taylor Britt at Nevada (01/10/2024)
	5	Madison Smith vs Northern Colo. (12/09/2023)
	5	Taylor Britt vs Northern Colo. (12/09/2023)
	5	Taylor Britt vs Regis (CO) (11/14/2023)
	5	Madison Smith at Houston (11/10/2023)

TEAM INDIVIDUAL GAME HIGHS

Opponent - Individual Game Highs

Opponent - Individual Game Highs			
POINTS	37		McKenna Hofschild at Colorado St. (01/17/2024)
	26		Mya Hansen at Boise St. (03/02/2024)
	26		Desi-Rae Young vs UNLV (01/13/2024)
	26		Laila Blair at Houston (11/10/2023)
	24		McKenna Hofschild vs Colorado St. (01/31/2024)
	24		Nyah Wilson vs New Mexico (01/27/2024)
FIELD GOALS MADE	12		McKenna Hofschild at Colorado St. (01/17/2024)
	10		Allyson Fertig at Wyoming (01/24/2024)
FIELD GOAL ATTEMPTS	20		McKenna Hofschild vs Colorado St. (01/31/2024)
TIELD GOAL ATTEMPTS	19		McKenna Hofschild at Colorado St. (01/17/2024)
	19		Emma Smith vs Denver (11/06/2023)
FIFE D. COAL DEDCENTAGE ((10.11)	
FIELD GOAL PERCENTAGE (min 5 made)	.909	(10-11)	Allyson Fertig at Wyoming (01/24/2024)
	.875	(7-8)	Kennedy Lee at Nevada (01/10/2024)
3 PT FG MADE	5		Frida Formann vs Colorado (12/02/2023)
	5		Britney Onyeje at Houston (11/10/2023)
3 PT FG ATTEMPTS	10		Jada Lewis at San Diego St. (02/21/2024)
	9		Frida Formann vs Colorado (12/02/2023)
	9		Emma Smith vs Denver (11/06/2023)
3 PT FG PERCENTAGE (min 2 made)	1.000	(2-2)	Victoria Davis vs Nevada (02/07/2024)
	1.000	(2-2)	MaKayla Elmore at Clemson (12/19/2023)
FREE THROWS MADE	11		Malene Pedersen at Wyoming (01/24/2024)
	10		Mya Hansen at Boise St. (03/02/2024)
	10		Nyah Wilson vs New Mexico (01/27/2024)
FREE THROW ATTEMPTS	13		Desi-Rae Young vs UNLV (01/13/2024)
	12		Mya Hansen at Boise St. (03/02/2024)
	12		Jazlen Green at San Diego St. (02/21/2024)
	12		Nyah Wilson vs New Mexico (01/27/2024)
FREE THROW PERCENTAGE (min 3 made)	1.000	(11-11)	Malene Pedersen at Wyoming (01/24/2024)
TREE TIMOW I ERCENTAGE (IIIII 5 IIIdde)	1.000	(7-7)	Jada Lewis at San Diego St. (02/21/2024)
	1.000	(7-7)	Marisa Davis-Jones at San Jose St. (02/03/2024)
	1.000	(6-6)	Hannah Simental vs Northern Colo. (12/09/2023)
	1.000	(6-6)	Imani Perez at Hawaii (11/24/2023)
		(6-6)	:
	1.000		Josey Ryan vs Regis (CO) (11/14/2023) Cheyenne Stubbs vs Utah St. (02/28/2024)
	1.000	(4-4)	: Chevenne Studds vs Olan St. (0/1/8//0/4)
	1	(4.4)	
	1.000	(4-4)	Sydney Dethman vs Fresno St. (02/14/2024)
	1.000 1.000	(4-4)	Sydney Dethman vs Fresno St. (02/14/2024) Taija Sta. Maria vs Fresno St. (02/14/2024)
	1.000 1.000 1.000	(4-4) (4-4)	Sydney Dethman vs Fresno St. (02/14/2024) Taija Sta. Maria vs Fresno St. (02/14/2024) Jadyn Matthews vs Weber St. (12/16/2023)
	1.000 1.000 1.000 1.000	(4-4) (4-4) (4-4)	Sydney Dethman vs Fresno St. (02/14/2024) Taija Sta. Maria vs Fresno St. (02/14/2024) Jadyn Matthews vs Weber St. (12/16/2023) Kaiija Lesane vs Weber St. (12/16/2023)
	1.000 1.000 1.000 1.000 1.000	(4-4) (4-4) (4-4)	Sydney Dethman vs Fresno St. (02/14/2024) Taija Sta. Maria vs Fresno St. (02/14/2024) Jadyn Matthews vs Weber St. (12/16/2023) Kaiija Lesane vs Weber St. (12/16/2023) Trinity Hardy vs Army West Point (11/17/2023)
	1.000 1.000 1.000 1.000 1.000 1.000	(4-4) (4-4) (4-4) (4-4)	Sydney Dethman vs Fresno St. (02/14/2024) Taija Sta. Maria vs Fresno St. (02/14/2024) Jadyn Matthews vs Weber St. (12/16/2023) Kaiija Lesane vs Weber St. (12/16/2023) Trinity Hardy vs Army West Point (11/17/2023) Soleil Montrose vs Army West Point (11/17/2023)
	1.000 1.000 1.000 1.000 1.000 1.000	(4-4) (4-4) (4-4) (4-4) (4-4)	Sydney Dethman vs Fresno St. (02/14/2024) Taija Sta. Maria vs Fresno St. (02/14/2024) Jadyn Matthews vs Weber St. (12/16/2023) Kaiija Lesane vs Weber St. (12/16/2023) Trinity Hardy vs Army West Point (11/17/2023) Soleil Montrose vs Army West Point (11/17/2023) Emma Smith vs Denver (11/06/2023)
	1.000 1.000 1.000 1.000 1.000 1.000 1.000	(4-4) (4-4) (4-4) (4-4) (4-4) (4-4) (3-3)	Sydney Dethman vs Fresno St. (02/14/2024) Taija Sta. Maria vs Fresno St. (02/14/2024) Jadyn Matthews vs Weber St. (12/16/2023) Kaiija Lesane vs Weber St. (12/16/2023) Trinity Hardy vs Army West Point (11/17/2023) Soleil Montrose vs Army West Point (11/17/2023) Emma Smith vs Denver (11/06/2023) Dani Bayes at Boise St. (03/02/2024)
	1.000 1.000 1.000 1.000 1.000 1.000 1.000 1.000	(4-4) (4-4) (4-4) (4-4) (4-4) (4-4) (3-3) (3-3)	Sydney Dethman vs Fresno St. (02/14/2024) Taija Sta. Maria vs Fresno St. (02/14/2024) Jadyn Matthews vs Weber St. (12/16/2023) Kaiija Lesane vs Weber St. (12/16/2023) Trinity Hardy vs Army West Point (11/17/2023) Soleil Montrose vs Army West Point (11/17/2023) Emma Smith vs Denver (11/06/2023) Dani Bayes at Boise St. (03/02/2024) Paula Reus vs New Mexico (01/27/2024)
	1.000 1.000 1.000 1.000 1.000 1.000 1.000	(4-4) (4-4) (4-4) (4-4) (4-4) (4-4) (3-3)	Sydney Dethman vs Fresno St. (02/14/2024) Taija Sta. Maria vs Fresno St. (02/14/2024) Jadyn Matthews vs Weber St. (12/16/2023) Kaiija Lesane vs Weber St. (12/16/2023) Trinity Hardy vs Army West Point (11/17/2023) Soleil Montrose vs Army West Point (11/17/2023) Emma Smith vs Denver (11/06/2023) Dani Bayes at Boise St. (03/02/2024) Paula Reus vs New Mexico (01/27/2024) McKinley Dickerson at Wyoming (01/24/2024)
REBOUNDS	1.000 1.000 1.000 1.000 1.000 1.000 1.000 1.000	(4-4) (4-4) (4-4) (4-4) (4-4) (4-4) (3-3) (3-3)	Sydney Dethman vs Fresno St. (02/14/2024) Taija Sta. Maria vs Fresno St. (02/14/2024) Jadyn Matthews vs Weber St. (12/16/2023) Kaiija Lesane vs Weber St. (12/16/2023) Trinity Hardy vs Army West Point (11/17/2023) Soleil Montrose vs Army West Point (11/17/2023) Emma Smith vs Denver (11/06/2023) Dani Bayes at Boise St. (03/02/2024) Paula Reus vs New Mexico (01/27/2024)
REBOUNDS	1.000 1.000 1.000 1.000 1.000 1.000 1.000 1.000 1.000	(4-4) (4-4) (4-4) (4-4) (4-4) (4-4) (3-3) (3-3)	Sydney Dethman vs Fresno St. (02/14/2024) Taija Sta. Maria vs Fresno St. (02/14/2024) Jadyn Matthews vs Weber St. (12/16/2023) Kaiija Lesane vs Weber St. (12/16/2023) Trinity Hardy vs Army West Point (11/17/2023) Soleil Montrose vs Army West Point (11/17/2023) Emma Smith vs Denver (11/06/2023) Dani Bayes at Boise St. (03/02/2024) Paula Reus vs New Mexico (01/27/2024) McKinley Dickerson at Wyoming (01/24/2024)
REBOUNDS	1.000 1.000 1.000 1.000 1.000 1.000 1.000 1.000 1.000	(4-4) (4-4) (4-4) (4-4) (4-4) (4-4) (3-3) (3-3)	Sydney Dethman vs Fresno St. (02/14/2024) Taija Sta. Maria vs Fresno St. (02/14/2024) Jadyn Matthews vs Weber St. (12/16/2023) Kaiija Lesane vs Weber St. (12/16/2023) Trinity Hardy vs Army West Point (11/17/2023) Soleil Montrose vs Army West Point (11/17/2023) Emma Smith vs Denver (11/06/2023) Dani Bayes at Boise St. (03/02/2024) Paula Reus vs New Mexico (01/27/2024) McKinley Dickerson at Wyoming (01/24/2024) Laura Bello vs Idaho St. (N) (11/26/2023)
REBOUNDS	1.000 1.000 1.000 1.000 1.000 1.000 1.000 1.000 1.000	(4-4) (4-4) (4-4) (4-4) (4-4) (4-4) (3-3) (3-3)	Sydney Dethman vs Fresno St. (02/14/2024) Taija Sta. Maria vs Fresno St. (02/14/2024) Jadyn Matthews vs Weber St. (12/16/2023) Kaiija Lesane vs Weber St. (12/16/2023) Trinity Hardy vs Army West Point (11/17/2023) Soleil Montrose vs Army West Point (11/17/2023) Emma Smith vs Denver (11/06/2023) Dani Bayes at Boise St. (03/02/2024) Paula Reus vs New Mexico (01/27/2024) McKinley Dickerson at Wyoming (01/24/2024) Laura Bello vs Idaho St. (N) (11/26/2023) Kaylen Banwareesingh vs Nevada (02/07/2024)
	1.000 1.000 1.000 1.000 1.000 1.000 1.000 1.000 1.000 1.4 14	(4-4) (4-4) (4-4) (4-4) (4-4) (4-4) (3-3) (3-3)	Sydney Dethman vs Fresno St. (02/14/2024) Taija Sta. Maria vs Fresno St. (02/14/2024) Jadyn Matthews vs Weber St. (12/16/2023) Kaiija Lesane vs Weber St. (12/16/2023) Trinity Hardy vs Army West Point (11/17/2023) Soleil Montrose vs Army West Point (11/17/2023) Emma Smith vs Denver (11/06/2023) Dani Bayes at Boise St. (03/02/2024) Paula Reus vs New Mexico (01/27/2024) McKinley Dickerson at Wyoming (01/24/2024) Laura Bello vs Idaho St. (N) (11/26/2023) Kaylen Banwareesingh vs Nevada (02/07/2024) Kim Villalobos vs San Diego St. (01/03/2024)
	1.000 1.000 1.000 1.000 1.000 1.000 1.000 1.000 1.000 1.4 14	(4-4) (4-4) (4-4) (4-4) (4-4) (4-4) (3-3) (3-3)	Sydney Dethman vs Fresno St. (02/14/2024) Taija Sta. Maria vs Fresno St. (02/14/2024) Jadyn Matthews vs Weber St. (12/16/2023) Kaiija Lesane vs Weber St. (12/16/2023) Trinity Hardy vs Army West Point (11/17/2023) Soleil Montrose vs Army West Point (11/17/2023) Emma Smith vs Denver (11/06/2023) Dani Bayes at Boise St. (03/02/2024) Paula Reus vs New Mexico (01/27/2024) McKinley Dickerson at Wyoming (01/24/2024) Laura Bello vs Idaho St. (N) (11/26/2023) Kaylen Banwareesingh vs Nevada (02/07/2024) Kim Villalobos vs San Diego St. (01/03/2024) Kiara Jackson at UNLV (02/17/2024) McKenna Hofschild at Colorado St. (01/17/2024)
ASSISTS	1.000 1.000 1.000 1.000 1.000 1.000 1.000 1.000 1.000 1.4 14	(4-4) (4-4) (4-4) (4-4) (4-4) (4-4) (3-3) (3-3)	Sydney Dethman vs Fresno St. (02/14/2024) Taija Sta. Maria vs Fresno St. (02/14/2024) Jadyn Matthews vs Weber St. (12/16/2023) Kaiija Lesane vs Weber St. (12/16/2023) Trinity Hardy vs Army West Point (11/17/2023) Soleil Montrose vs Army West Point (11/17/2023) Emma Smith vs Denver (11/06/2023) Dani Bayes at Boise St. (03/02/2024) Paula Reus vs New Mexico (01/27/2024) McKinley Dickerson at Wyoming (01/24/2024) Laura Bello vs Idaho St. (N) (11/26/2023) Kaylen Banwareesingh vs Nevada (02/07/2024) Kim Villalobos vs San Diego St. (01/03/2024) Kiara Jackson at UNLV (02/17/2024) McKenna Hofschild at Colorado St. (01/17/2024) Dymonique Maxie vs Nevada (02/07/2024)
ASSISTS	1.000 1.000 1.000 1.000 1.000 1.000 1.000 1.000 1.000 1.4 14 14	(4-4) (4-4) (4-4) (4-4) (4-4) (4-4) (3-3) (3-3)	Sydney Dethman vs Fresno St. (02/14/2024) Taija Sta. Maria vs Fresno St. (02/14/2024) Jadyn Matthews vs Weber St. (12/16/2023) Kaiija Lesane vs Weber St. (12/16/2023) Trinity Hardy vs Army West Point (11/17/2023) Soleil Montrose vs Army West Point (11/17/2023) Emma Smith vs Denver (11/06/2023) Dani Bayes at Boise St. (03/02/2024) Paula Reus vs New Mexico (01/27/2024) McKinley Dickerson at Wyoming (01/24/2024) Laura Bello vs Idaho St. (N) (11/26/2023) Kaylen Banwareesingh vs Nevada (02/07/2024) Kim Villalobos vs San Diego St. (01/03/2024) Kiara Jackson at UNLV (02/17/2024) McKenna Hofschild at Colorado St. (01/17/2024) Dymonique Maxie vs Nevada (02/07/2024) McKenna Hofschild vs Colorado St. (01/31/2024)
ASSISTS	1.000 1.000 1.000 1.000 1.000 1.000 1.000 1.000 1.4 14 14 8 8 8	(4-4) (4-4) (4-4) (4-4) (4-4) (4-4) (3-3) (3-3)	Sydney Dethman vs Fresno St. (02/14/2024) Taija Sta. Maria vs Fresno St. (02/14/2024) Jadyn Matthews vs Weber St. (12/16/2023) Kaiija Lesane vs Weber St. (12/16/2023) Trinity Hardy vs Army West Point (11/17/2023) Soleil Montrose vs Army West Point (11/17/2023) Emma Smith vs Denver (11/06/2023) Dani Bayes at Boise St. (03/02/2024) Paula Reus vs New Mexico (01/27/2024) McKinley Dickerson at Wyoming (01/24/2024) Laura Bello vs Idaho St. (N) (11/26/2023) Kaylen Banwareesingh vs Nevada (02/07/2024) Kim Villalobos vs San Diego St. (01/03/2024) Kiara Jackson at UNLV (02/17/2024) McKenna Hofschild at Colorado St. (01/17/2024) Dymonique Maxie vs Nevada (02/07/2024) McKenna Hofschild vs Colorado St. (01/31/2024) Emily Mellema at Wyoming (01/24/2024)
ASSISTS	1.000 1.000 1.000 1.000 1.000 1.000 1.000 1.000 1.000 1.4 14 14	(4-4) (4-4) (4-4) (4-4) (4-4) (4-4) (3-3) (3-3)	Sydney Dethman vs Fresno St. (02/14/2024) Taija Sta. Maria vs Fresno St. (02/14/2024) Jadyn Matthews vs Weber St. (12/16/2023) Kaiija Lesane vs Weber St. (12/16/2023) Trinity Hardy vs Army West Point (11/17/2023) Soleil Montrose vs Army West Point (11/17/2023) Emma Smith vs Denver (11/06/2023) Dani Bayes at Boise St. (03/02/2024) Paula Reus vs New Mexico (01/27/2024) McKinley Dickerson at Wyoming (01/24/2024) Laura Bello vs Idaho St. (N) (11/26/2023) Kaylen Banwareesingh vs Nevada (02/07/2024) Kim Villalobos vs San Diego St. (01/03/2024) Kiara Jackson at UNLV (02/17/2024) McKenna Hofschild at Colorado St. (01/17/2024) Dymonique Maxie vs Nevada (02/07/2024) McKenna Hofschild vs Colorado St. (01/31/2024)



TEAM INDIVIDUAL GAME HIGHS

Opponent - Individual Game Highs

opponent marriadar came mgms				
BLOCKED SHOTS	4	Kendyll Kinzer at Colorado St. (01/17/2024)		
	3	Amirah Abdur-Rahim at SMU (12/21/2023)		
	3	Taylor Smith vs Weber St. (12/16/2023)		
	3	Amyah Moore Allen vs UC-Colo. Springs (12/05/2023)		
TURNOVERS	8	Maya Anderson vs San Jose St. (02/24/2024)		
	8	Sofia Kelemeni at San Jose St. (02/03/2024)		
	8	Sydni Summers at San Jose St. (02/03/2024)		
	8	Marisa Davis-Jones at San Jose St. (02/03/2024)		
FOULS	5	Tatum Thompson at Boise St. (03/02/2024)		
	5	Kim Villalobos vs San Diego St. (01/03/2024)		
	5	Paisley Specht vs Northern Colo. (12/09/2023)		
	5	Tatum West vs Northern Colo. (12/09/2023)		
	5	Sophia Covello vs Idaho St. (N) (11/26/2023)		
	5	Fiona Hastick vs Army West Point (11/17/2023)		
	5	Maliyah Johnson at Houston (11/10/2023)		

HEAD COACH



CHRIS GOBRECHT

44th Season as Head Coach Ninth Season at Air Force

Entering her ninth season as the head women's basketball coach at the United States Air Force Academy and 43rd overall, Chris Gobrecht's resume as a Division I head coach and winning standard has left a lasting imprint on the Falcon program, while pulling in its wake the weight of championing a growing sport across decades.

Arriving at USAFA in 2015, Gobrecht undertook the challenge of laying the groundwork necessary to elevate Air Force women's basketball into a Mountain West contender, and in turn has raised the Falcon benchmark of success to a level which has not been experienced since the Air Force program joined the ranks of Division I in 1996.

Gobrecht was announced as the eighth head coach of Air Force women's basketball on April 14, 2015, and was the first hire of former Director of Athletics Jim Knowlton:

"I'm thrilled to bring Chris Gobrecht to the Academy to lead our women's basketball program," Knowlton said. "She is a proven winner and has turned around every program she's led and done it the right way. To get someone of her caliber to the Academy makes me very excited about the future of the program."

"After meeting with Chris during her visit to the Academy, I know our women's basketball program will be in great hands," said USAFA's 19th Superintendent, Lt. Gen. Michelle Johnson. "Chris embodies the values our Academy stands for and her passion for leading young people is unmistakable."

"It is hard to put into words what the opportunity to build the women's basketball program at the Air Force Academy means to me and my family," Gobrecht said. "I am honored to be asked to lead the outstanding young women who make the choice to prepare themselves for service to their country as officers in the Air Force, and I am dedicated to their experience on the court producing success in competition as well as contributing greatly to their accomplishments towards the overall mission of the Academy."

Gobrecht and the Falcons closed their 2022-23 run at 13-18 with an 8-10 mark against the Mountain West and a 9-5 home record. A 5-1 beginning to the season in Clune Arena marked a start to the Falcons' home schedule which had not been achieved since the program's final year as a member of Division II in 1995-96, in which Air Force started 7-1 at home. Gobrecht's 58th career Air Force victory - a 74-66 home win over Adams State on Nov. 16 - reset the program's Division I record for career wins by a head coach. Gobrecht now boasts three all-time win records, having already earned the distinction on two previous stints at Yale (117) and Washington (243).

2021-22 represented the Falcons' most successful Division I season to date and winningest finish in over two decades, as Air Force's 19 overall wins and 11 conference victories were both program-bests. Gobrecht, the eventual Mountain West Coach of the Year, led the Falcons to four season-sweeps of conference opponents, also a program first. Cierra Winters was named Mountain West Defensive Player of the Year, while Riley Snyder was named All-Mountain West en-route to becoming Air Force's all-time leading Division I scorer. The Falcons clinched their first-ever bye in the Mountain West Tournament where Air Force defeated Nevada to advance to the semifinal round for the first time in program history. The Falcons were ultimately awarded an at-large berth in the Women's National Invitational Tournament (WNIT), and subsequent first-ever postseason tournament win in the opening round, defeating San Francisco 64-60.

On April 20, 2022, "Coach G" signed a contract extension through the 2024-25 season as a result of the Falcons unprecedented 2021-22 success.

Through her first two seasons, Gobrecht wasted no time in setting the foundation for the program's eventual upward trajectory. In 2016-17, the change in regime immediately bore fruit, with Air Force doubling its win total from the previous season. Mariah Forde led the Mountain West freshmen class in scoring, averaging 11.0 points per game. In the 2017-18 season, Air Force's signature victory took place in the regular season home finale, posting a 57-47 win over then-first place Wyoming, marking a pivotal moment in the growth in the Falcon program and a sure sign of the potential a Gobrecht-led Air Force roster possesses.

In addition to winning four of its last six games of the season, Air Force smashed five team records in 2017-18 - an effort highlighted by a rigid Falcon defense that allowed just 62.3 ppg in the regular season and 59.7 against Mountain West opponents, setting new benchmarks in both categories. The Falcons held opponents below 60 points 11 times on the season - a testament to the rapid progression of the defense under Gobrecht and her staff. 2017-18 also yielded six new individual school records including the program's first-ever Mountain West Freshman of the Year in Kaelin Immel, who set four program-records highlighted by the most-ever points scored by an Air Force freshman in the Division I era.

The Falcons' positive trajectory continued its rise into uncharted levels leading into the 2018-19 season, as Air Force averaged 60.1 points per game in regular season and Mountain West play alike, on average earning 4.4 points more than the previous season's averages and 12.7 more points per game than in her inaugural season. Gobrecht and a young roster comprised predominantly of freshmen and sophomores checked the box on numerous milestones to include the team's first wins against both Army and Colorado State in over a decade. Under Gobrecht's guidance, freshman standout Riley Snyder, who averaged 10 points per, was added to the Mountain West All-Freshman team, marking the third freshman to earn the honor across the previous two seasons, after earning its first-ever just the year prior.

2019-20, Air Force finished 10-21 (7-11 MW), marking Gobrecht's most single-season wins since arriving at USAFA, the program's winningest single-season against league opponents since joining in 1999 and the Falcons' first double-digit finish since 2008. Air Force's seventh-place league finish tied its best-ever final standing in the Mountain West. Under Gobrecht's guidance, the Falcons averaged a program-best 60.7 points per game in conference play, marking the team's best league scoring average in the program's Mountain West tenure. Air Force also ranked as high as 11th in the nation in offensive rebounds per game and as high as 25th in the nation in steals. Kaelin Immel, was tabbed a Mountain West All-Conference selection, becoming the first Falcon to receive such an honor since 2013. Air Force's historic season was highlighted by a victory over regular-season champion Fresno State at home. The Bulldogs, who were undefeated in conference (15-0) at the time of the loss, had never lost a game against Air Force. Gobrecht also guided the Falcons to their first-ever win at New Mexico, snapping a 22-game losing streak to the Lobos, as well as earning the program's first-ever win against Nevada in Reno.

The 2020-21 season was underscored by Riley Snyder's All-MW Honorable Mention nod and Kassady Huffman's MW All-Defensive team selection. The Falcons finished the COVID-shortened 2020-21 campaign with an 8-18 overall record and a 4-14 mark in the Mountain West, finishing ninth in the league. Air Force made it to the MW quarterfinals for the second-straight season, defeating San Diego State in the first round before falling to top-seeded New Mexico thereafter.

Prior to coming to Air Force, Gobrecht had taken on a ten-year project developing the Yale women's basketball program into an Ivy League contender. Gobrecht coached Yale to 56 wins from 2012-14 which tied for the second-most in a four-year stretch and most since the class of 1980 won 57 games. Under Gobrecht's leadership, Yale also recorded the top two marks for most Ivy League wins in a four-year span with 34 Ivy victories set by the Class of 2013 and 33 set by the Class of 2014.

During her Yale tenure, Gobrecht coached 27 players who earned Ivy League postseason awards, including two Rookies of the Year, five All-Ivy first team honorees, three All-Ivy second team honorees, six All-Ivy honorable mention players, five All-Ivy rookie team players and seven Ivy League academic team honorees. Prior to Gobrecht's arrival, a Bulldog player had not earned All-Ivy League first team accolades since 1997-98. Gobrecht also coached two players who competed internationally.

UNITED STATES AIR FORCE ACADEMY ATHLETICS

HEAD COACH

2014-15, Yale posted its sixth consecutive top-four finish in the Ivy League standings with a 7-7 mark in Ivy play, while posting an overall mark of 13-15. Gobrecht became just the second coach in program history to record 100 victories at Yale with a win at Columbia on Jan. 31, 2014. She was 117-162 (.419) in her 10 seasons at the school

The Bulldogs enjoyed their most successful season under Gobrecht's leadership in 2011-12, finishing with a 16-12 record and an 8-6 mark in Ivy League play in a season that included Yale's first-ever meeting with the nation's top-ranked team (No. 1 Baylor, Nov. 22, 2011). It was their winningest season since a 16-10 finish in 1993-94 and the third-straight season with at least eight Ivy League victories. The season included several milestones, including Gobrecht's 500th career victory which happened on Feb. 10, 2012, against Cornell.

In 2010-11, Gobrecht guided Yale to their first-ever WNIT appearance. The Bulldogs finished with a 14-15 overall record, which, until 2011-12, was Yale's highest win total since the 2001-02 season (14-13). Gobrecht coached the Bulldogs to the biggest win in program historry, a 91-85 win over then-No. 14 Florida State. It was Yale's first win over a nationally-ranked opponent in the program's 38-year history. Yale followed up that historic victory with a 10-4 finish in Ivy League play, which matched the most wins for Yale in League play (10-4, 1988-89). The 2010-11 Ivy League season included Yale's first sweep of Harvard since 1993-94, which helped the Bulldogs finish in second place in the Ivy League standings for the first time since 1988-89, clinching the League's WNIT berth.

Though the 2008-09 team was hampered by a multitude of injuries, Gobrecht led Yale to an 11-17 record and a landmark victory over North Carolina State, Yale's first-ever win over an ACC opponent. In the same season, Gobrecht also surpassed the 450-win milestone for her Division I coaching career.

After posting a 3-24 mark in her first season with the Bulldogs, Gobrecht led the team to 12 wins in 2006-07. The nine-win improvement was one of the best in Division I that season. The 2006-07 season was highlighted by a six-game winning streak and a 15-point victory over a Marist roster that would ultimately reach the Regional Semifinals (Sweet 16) of the NCAA Tournament. Yale was the only Ivy League program that season to defeat eventual league champion Harvard.

Prior to coaching at Yale, Gobrecht was the head coach at her alma mater, Southern California, where her teams earned 93 wins in seven seasons (1997-04). She became the 33rd active coach to reach the 400-win mark during her time with the Women of Troy, reaching the milestone with a last-minute, 64-63 victory over Pepperdine on December 4, 2002.

Before returning to USC, Gobrecht took over a struggling Florida State program in 1996 for one year, in which the Seminoles closed with a 5-22 finish.

The bulk of Gobrecht's early successes occurred in an 11-year stint at the University of Washington (1986-96), in which her teams made nine NCAA Tournament appearances. The Huskies reached the NCAA Regional Semifinals four times during her tenure, and advanced to the Regional Finals (Elite Eight) in 1990. She won at least 16 games every year with the Huskies, including eight 20-win seasons (six consecutive), and is Washington's all-time winningest coach at 243-89. A dominant stretch by all metrics, Washington won three Pac-10 titles and finished second four times during her tenure. A two-time Pac-10 Coach of the Year, Gobrecht led Washington to a school-record 28 wins and a number-three national ranking in 1989-90. The Huskies were the only team to beat eventual NCAA Champion Stanford that season. In lieu of her success with the Huskies, the University of Washington announced Gobrecht as one of seven individuals to be inducted into the Husky Hall of Fame in October of 2018.

Gobrecht's successes with the Huskies created a brand name within the Washington program, turning UW women's basketball into the most attended women's collegiate program in a major city at the time.

Pushing the envelope at Washington, Gobrecht was named to a number of firsts for the program, becoming the first women's basketball coach to lead the Huskies for five consecutive seasons, the first to win 100 games, and the first to reach the 300-win milestone in her career. She became the winningest coach at Washington in her fourth season by defeating Oregon, 71-59, on Jan. 19, 1989 – A record which still stands today by a total of 52 wins.

Gobrecht began her Division I coaching career with a Cal State Fullerton program in 1979-80 in need of revival. Gobrecht coached the Titans for six seasons, posting an 84-92 overall record. She led Cal State Fullerton to an 18-12 finish in her third season on the job and in 1984-85 - Gobrecht's final season with the program – her team posted a 19-11 record and made their first-ever appearance in the WNIT.

Gobrecht's storied and luminous coaching career began in 1978 at Santa Fe Springs (Calif.) High School, where her team went 20-4 and made the CIF AAA playoffs. The following season, Gobrecht led Pasadena City College to a 25-5 finish, a conference championship and second place in the state junior college tournament.

In addition to her prominence in collegiate leagues across the United States, Gobrecht has also made an imprint on the international scene. In the summer of 1990, Gobrecht served as assistant coach for one of the USA Basketball select teams that competed in Czechoslovakia and Italy, and in the summer of 1989, coached the silver medal-winning East Team at the U.S. Olympic Festival. Additionally, six of Gobrecht's former players have played professionally in the WNBA and ABL.

A Toledo, Ohio, native and a graduate of Huntington Beach (Calif.) High School, Gobrecht earned a bachelor's degree in public affairs from USC in 1977. Then known by her maiden name of Chris Geiger, Gobrecht was a three-year starter for the Women of Troy from 1974-76 while also playing two seasons of volleyball at USC. After graduation, Gobrecht spent a year volunteering in the Peace Corps, where she worked as an English teacher at St. Mary's College in Apia, Western Samoa.

Chris and late husband, Bob Gobrecht, have two children, Eric and Madeline (Mady). Major Eric Gobrecht is a graduate of USAFA and Air Force flight school. A former U-2 and C-5M transport pilot, Major Gobrecht is currently studying at the Naval Post Graduate School in Monterey, Calif. In October of 2011, Eric married Catherine Cheney, a 2010 graduate of Yale. Eric and Catherine welcomed their first son, Bennett Gobrecht, in February of 2020, and daughter Grace, who arrived in May of 2022. Mady graduated from Yale in 2011 after four standout seasons on her mother's women's basketball team. She married Greg Moviel, a 2007 graduate of Vanderbilt, in 2015. Grandson, Mack, born to Mady and Greg in May of 2018 was joined by brother Mark, in June of 2020. Mady is currently a registered nurse serving at Memorial Hospital in Colorado Springs.

2023-24 AIR FORCE WOMEN'S BASKETBALL | GAME PRODUCTION NOTES

Chris G	obrecht Coachi	na Ledaer		
Year	School	Overall	Conf. (Pl.)	– Postseason
1979-80	Cal State Fullerton	7-23	2-10 (6th, WCAA)	
1980-81	Cal State Fullerton	10-20	2-10 (6th, WCAA)	
1981-82	Cal State Fullerton	18-12	3-9 (6th; WCAA)	
1982-83	Cal State Fullerton	13-15	3-11 (T6th; WCAA)	
1983-84	Cal State Fullerton	17-11	7-7 (4th; WCAA)	
1984-85	Cal State Fullerton	19-11	8-6 (5th; WCAA)	
Total	Six Years	84-92 (.477)	25-33 (.321)	
1985-86	Washington	24-6	10-2 (1st; Pac-10)	NCAA 2nd Round
1986-87	Washington	23-7	14-4 (2nd; Pac-10)	NCAA 2nd Round
1987-88	Washington	25-5	16-2 (1st; Pac-10)	NCAA Reg. Semifinal
1988-89	Washington	23-10	15-3 (2nd; Pac-10)	NCAA 2nd Round
1989-90	Washington	28-3	17-1 (T1st; Pac-10)	NCAA Reg. Final
1990-91	Washington	24-5	15-3 (2nd; Pac-10)	NCAA Reg. Semifinal
1991-92	Washington	17-11	9-9 (6th; Pac-10)	NOAA O I D
1992-93	Washington	17-12	11-7 (3rd; Pac-10)	NCAA 2nd Round
1993-94	Washington	21-8	12-6 (4th; Pac-10)	NCAA Para Carrifficat
1994-95	Washington	25-9	13-5 (2nd; Pac-10)	NCAA Reg. Semifinal
1995-96	Washington	16-13	10-8 (T3rd; Pac-10)	
Total	11 years	243-89 (.732)	142-50 (.740)	
1996-97	Florida State	5-22	0-16 (9th; ACC)	
Total	One year	5-22 (.185)	0-16 (.000)	
1997-98	USC	12-15	7-11 (6th; Pac-10)	
1998-99	USC	7-20	3-15 (T9th; Pac-10)	
1999-00	USC	16-14	10-8 (5th; Pac-10)	WNIT 2nd Round
2000-01	USC	13-15	8-10 (T6th; Pac-10)	
2011-02	USC	16-14	11-7 (T4th; Pac-10)	WNIT 2nd Round
2002-03	USC	14-17	8-10 (T5th; Pac-10)	
2003-04	USC	15-13	11-7 (T3rd; Pac-10)	
Total	Seven years	93-108 (.463)	58-68 (.460)	
2005-06	Yale	3-24	2-12 (T7th; Ivy)	
2006-07	Yale	12-16	5-9 (6th; Ivy)	
2007-08	Yale	9-18	7-7 (T4th; Ivy)	
2008-09	Yale	11-17	4-10 (7th; Ivy)	
2009-10	Yale Yale	13-15 14-15	8-6 (4th; Ivy)	WNIT 1st Round
2010-11 2011-12	Yale Yale	16-12	10-4 (T2nd; Ivy)	WINIT ISLICUTIO
2011-12	Yale	13-15	8-6 (3rd; Ivy) 8-6 (4th; Ivy)	
2012-13	Yale	13-15	7-7 (4th; Ivy)	
2014-15	Yale	13-15	7-7 (401, 1Vy) 7-7 (T3rd; Ivy)	
Total	10 years	117-162 (.477)	66-74 (.471)	
2015-16	Air Force	1-29	1-18 (11th; MWC)	
2016-17	Air Force	4-25	2-16 (11th; MWC)	
2017-18	Air Force	6-25	5-13 (10th; MWC)	
2018-19	Air Force	8-22	4-14 (10th; MWC)	
2019-20	Air Force	10-21	7-11 (7th; MWC)	
2020-21	Air Force	8-18	4-14 (9th; MWC)	
2021-22	Air Force	19-14	11-7 (5th, MWC)	WNIT 1st Round
2022-23	Air Force	13-18	8-10 (7th, MWC)	
2023-24	Air Force	15-16	8-10	
Total	Nine years	84-188 (.309)	50-113 (.307)	
Career	44 years	626-661 (.486)	347-421 (.452)	

THE GOBRECHT FILE:

Hometown: Toledo, Ohio

High School: Huntington Beach (Calif.)

Education: USC, 1977

Bachelor's Degree in Public Affairs

Playing Career: USC, 1974-76

Family:

Husband, Bob (Deceased)

Son, LTC. Eric Gobrecht (USAFA graduate and U-2 Pilot)

Daughter, Madeline
Played for mother at Yale and is
currently a nurse in Colorado Springs.

Years Coaching: 44 Career Record: 626-661 (.486)

Coaching Career

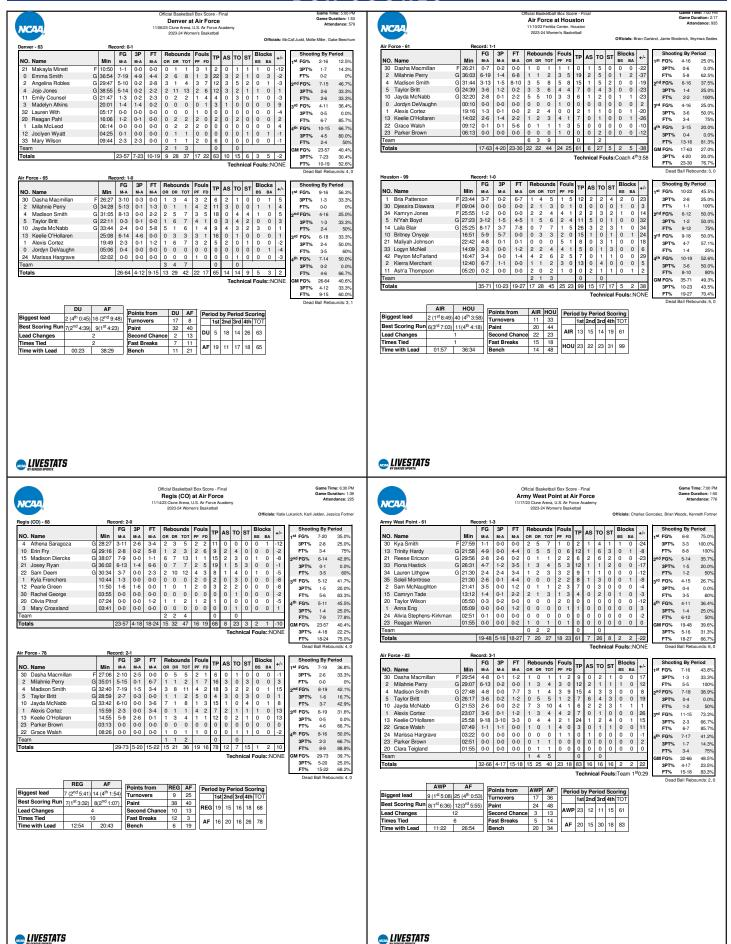
Santa Fe Springs HS (1978) 20-4 Pasadena City College (1979) 25-5 Cal State Fullerton (1979-85) 84-92 Washington (1986-96) 243-89 Florida State (1996-97) 5-22 USC (1997-05) 93-108 Yale (2005-15) 117-162 Air Force (2015-Current) 84-188

Accolades:

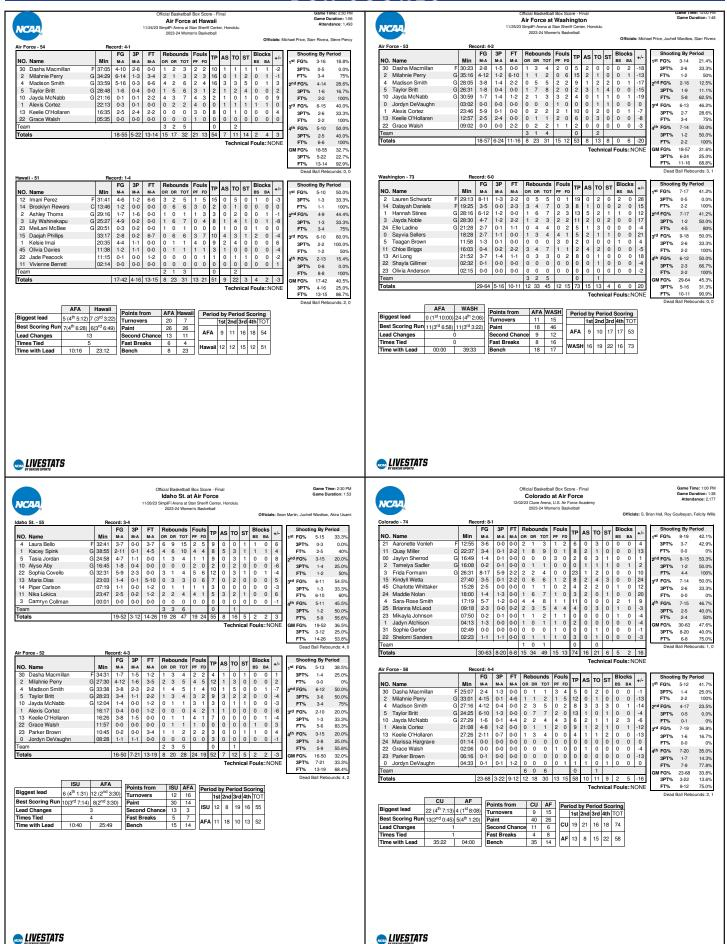
2021-22 Mountain West Coach OTY
Two-time Pac 10 Coach OTY
Winningest coach at Air Force, Yale,
Washington

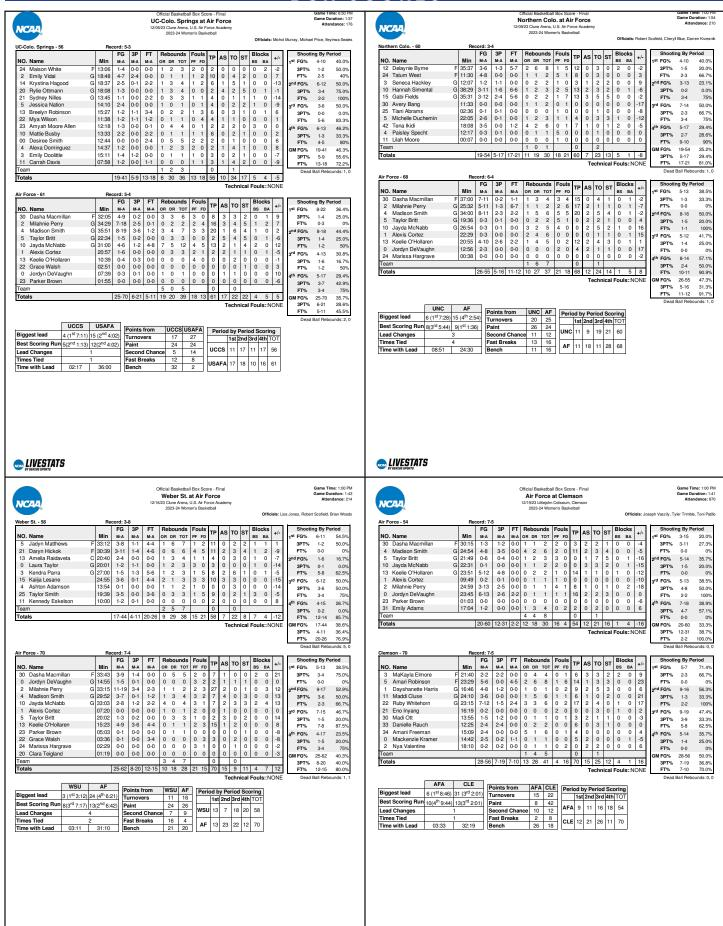
Assistant, USA Basketball, 1990

Pac 10 Titles	3
NCAA Appearances	9
20 win seasons	8
Players coached in WNBA and ABL	6



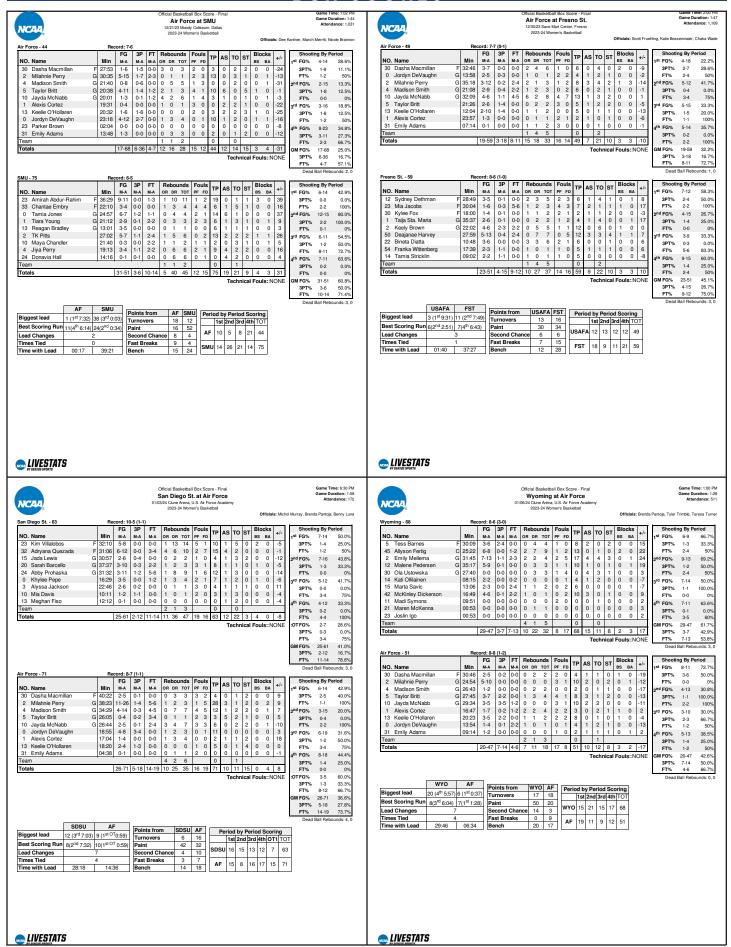
LIVESTATS

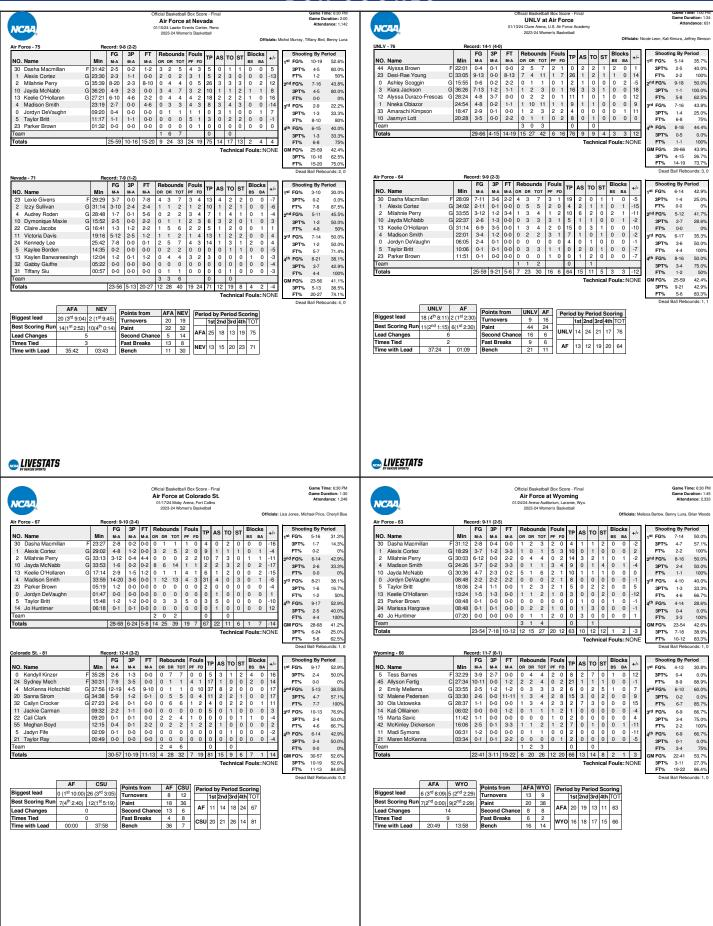




<u>LIVESTATS</u>

<u> LIVESTATS</u>





<u>LIVESTATS</u>

<u> LIVESTATS</u>

