## SUN DEVIL WBB NCAA NOTES



• The Sun Devil women's basketball program will be making its 16th appearance in the NCAA Tournament (13th under the direction of head coach Charli Turner Thorne). ASU's overall NCAA record is 18-15 (16-12 record under Turner Thorne). ASU has advanced past the first two rounds four times during Turner Thorne's tenure ('05, '07, '09, '15). The lite Eight on two according

Sun Devils have advanced as far as the Elite Eight on two occasions (2007 and 2009). ASU has won at least one game in 10 of its last 11 NCAA appearances (2002, '05, '06, '07, '08, '09, '14, '15, '16, '17). • ASU's current run of five consecutive NCAA Tournament appearances (2014-18) ties school record (2005-09).

In 2017, ASU traveled to Columbia, S.C., as the No. 8 seed and defeated Michigan State in the first round before handing eventual national champion South Carolina its biggest scare of the tournament in the second round. The Sun Devils led by as many as 11 in the third quarter and by one in the final minute before falling 71-68.
ASU's No. 2 seed in 2016 represented its highest in program history. Prior to 2016 the highest seed it ever received was No. 3 (2007, 2015). The Sun Devils defeated No. 15 New Mexico State at home before being upset by No. 7 Tennessee in the second round.
Prior to its first Elite Eight berth in 2007, the furthest ASU had reached was the round of 16 (1982, 1983 and 2005). In both 1982 and `83, ASU lost to the eventual national champion in the round of 16 (Louisiana Tech in 1982 and USC in 1983).

• ASU's first NCAA appearance in the Turner Thorne era came in 2001. As the No. 11 seed in the Midwest Region, ASU fell to No. 6 LSU in the first round. Turner Thorne earned her first victory in the NCAA Tournament in 2002 after the Sun Devils (No. 9) defeated Wisconsin (No. 8) in the first round of the Midwest sub-regional, 73-70. ASU would fall to the top seed, Vanderbilt, in the second round, 61-35.

• As the No. 5 seed in the Tempe Region in 2005 ASU advanced to the Sweet 16 for the first time in 22 years after defeating No. 4 seed Notre Dame, 70-61. In that game ASU overcame a 13-point, first-half deficit. In the Sweet 16 against North Carolina, ASU led by as many as 10 points and was within two points, 62-60, with 9:29 remaining before the Tar Heels closed out the game with a 17-12 run. • ASU earned a No. 3 seed in the Greensboro Region in 2007 and advanced to the Elite Eight for the first time in school history on its way to posting a school record 31 wins. ASU denied the upset bids of No. 14 Riverside (first round) and No. 6 Louisville (second round), overcoming double-digit deficits in the final 10 minutes of both games before defeating Bowling Green (67-49) in the Sweet 16. ASU's season ended with a 64-45 loss to Rutgers in the regional final. • As a No. 6 seed in 2008, ASU defeated Temple (61-54) in the first round before bowing out with a 67-59 loss to Duke (No. 3 seed). • In 2009, ASU (a No. 6 seed in the Trenton Region) earned its second Elite Eight berth in three years. ASU defeated No. 11 Georgia and No. 3 Florida State in Duluth, Ga., before knocking off the No. 2 seed, Texas A&M, in the regional semifinal in Trenton, N.J. ASU was defeated by eventual national champion UConn in the Trenton Regional final.

• After a three-year absence, ASU returned to 'The Big Dance,' in 2014. As a No. 9 seed, ASU defeated No. 8 seed Vanderbilt, 69-61 in the first round, before falling to the top seed in the region, Notre Dame, 84-67. Both contests were played in Toledo, Ohio.

• ASU's 13 NCAA Tournament appearances since the 2000-01 season are the second-highest total in the Pac-12 behind Stanford.

			NT HISTORY (18-1	J)
Year	Region/Opponent	Seed/Result	Location	Record
1982	Midwest	No. 4		1-1
	vs. #5 Georgia	W, 97-77	TEMPE	
	at #1 La. Tech	L, 54-92	Ruston, La.	
1983	West	No. 4		1-1
	vs. #5 Utah	W, 78-64	TEMPE	
	vs. #1 USC	L, 59-96	Los Angeles	
1992	Midwest	No. 6		0-1
	at #11 DePaul	L, 65-67	Chicago	
2001	Mideast	No. 11		0-1
	vs. #6 LSU	L, 66-83	West Lafayette, Ind.	
2002	Midwest	No. 9		1-1
	vs. #8 Wisconsin	W, 73-70	Nashville, Tenn.	
	at #1 Vanderbilt	L, 35-61	Nashville, Tenn.	
2005	Tempe	No. 5		2-1
	vs. #12 E. Kentucky	W, 87-65	Fresno, Calif.	
	vs. #4 Notre Dame	W, 70-61	Fresno, Calif.	
VS	s. #1 North Carolina	L, 72-79	TEMPE	
2006	Albuquerque	No. 4		1-1
	3 Stephen F. Austin	W, 80-61	Tucson, Ariz.	
	vs. #5 Utah	L, 65-86	Tucson, Ariz.	
2007	Greensboro	No. 3		3-1
	s. #14 UC Riverside	W, 57-50	Los Angeles	
v	vs. #6 Louisville	W, 67-58	Los Angeles	
VS	s. #7 Bowling Green	W, 67-49	Greensboro, N.C.	
٧J	vs. #4 Rutgers	L, 45-64	Greensboro, N.C.	
2008	Oklahoma City	No. 6	dicensoro, n.c.	1-1
2000	vs. #11 Temple	W, 61-54	College Park, Md.	1-1
	vs. #3 Duke	L, 59-67	College Park, Md.	
2009	Trenton	No. 6	conege rark, wid.	3-1
2005	vs. #11 Georgia	W, 58-47	Duluth, Ga.	3-1
	vs. #3 Florida State	W, 58-47 W, 63-58	Duluth, Ga.	
	vs. #3 Fiorida State			
		W, 84-69	Trenton, N.J.	
2011	vs. #1 UConn	L, 64-83	Trenton, N.J.	0-1
2011	Dayton	No. 7	Salt Laka City	0-1
2014	vs. #10 Temple	L, 45-63	Salt Lake City	
2014	South Bend	No. 9	Tolada Ohia	1-1
	vs. #8 Vanderbilt	W, 69-61	Toledo, Ohio	
2015	vs. #1 Notre Dame	L, 67-84	Toledo, Ohio	
2015	Greensboro	No. 3	TENADE	2-1
	vs. #14 Ohio	W, 74-55	TEMPE	
	vs. #11 UALR	W, 57-54	TEMPE	
	vs. #2 Florida State	L, 65-66	Greensboro, N.C.	
2016	Sioux Falls	No. 2		1-1
vs. #15	5 New Mexico State	W, 74-52	TEMPE	
	vs. #7 Tennessee	L, 64-75	TEMPE	
2017	Stockton	No. 8		1-1
	. #9 Michigan State	W, 73-61	Columbia, S.C.	
	t #1 South Carolina	L, 68-71	Columbia, S.C.	
2018	Kansas City	No. 7		0-0
	vs. #10 Nebraska	Saturday	Austin, Texas	

**ASU'S NCAA TOURNAMENT HISTORY (18-15)** 

## **NCAA TOURNAMENT FINISHES\***

Round	Year(s)
First Round	1992`, 2001, 2011
Second Round	2002, 2006, 2008, 2014, 2016, 2017
Sweet 16	1982~, 1983^, 2005, 2015
Elite Eight	2007, 2009

\* - 64 teams in NCAA Tournament since 1993 ~ - 32 teams in NCAA Tournament ^ - 36 teams in NCAA Tournament ` - 48 teams in NCAA Tournament

SIIN NEVIL

2017-18 S	Schedule/Results (21-12, 10-	8 Pac-12)
SUN, NOV. 12	UTSA	W, 74-42
Wed., Nov. 15	@Fresno State	W, 81-49
SAT., NOV. 18 SUN., NOV. 19	SACRAMENTO STATE COLGATE	W, 106-58 W, 65-54
		,
	Cancun Challenge (Puerto Aventuras, Mexico	
Thurs., Nov. 23 Fri., Nov. 24	No. 7/3 Mississippi State Green Bay	L, 57-65 L, 48-61
Sat., Nov. 25	Columbia	W, 72-48
	LASSIC - DEC. 2-3 (ASU, Buffalo, UC Riverside,	-
SAT., DEC. 2	BUFFALO	W, 76-57
SUN., DEC. 3	UC RIVERSIDE	W, 73-48
Sun., Dec. 10	at No. 13/10 Florida State (ACC Network Ext	tra) L, 66-77
MON., DEC. 18	IDAHO	W, 77-33
THURS., DEC. 21	ARKANSAS (Pac-12 Networks)	W, 89-43
Fri., Dec. 29	at Colorado* (Pac-12 Networks)	W, 72-47
Sun., Dec. 31	at Utah*	W, 83-81
FRI., JAN. 5	No. 23 CALIFORNIA* (Pac-12 Networks)	W, 80-71
SUN., JAN. 7	No. 24 STANFORD* (ESPN2)	W, 73-66
,		
Fri., Jan. 12	at No. 22 Oregon State* (Pac-12 Network	
Sun., Jan. 14	at No. 8 Oregon* (Pac-12 Networks)	L, 64-74
FRI., JAN. 19	UTAH*	L, 56-58
SUN., JAN. 21	COLORADO* (Pac-12 Networks)	W, 73-59
,	. ,	
Fri., Jan. 26	at Stanford* (Pac-12 Networks)	L, 50-74
Sun., Jan. 28	at No. 23 California* (Pac-12 Networks)	W, 57-42
FRI., FEB 2	WASHINGTON* (Pac-12 Networks)	W, 61-41
SUN., FEB 4	WASHINGTON STATE*	W, 77-51
,		, -
Fri., Feb. 9	at USC*	L, 62-77
Sun., Feb. 11	at No. 8 UCLA* (Pac-12 Networks)	L, 63-71
FRI., FEB 16	ARIZONA* (Pac-12 Networks)	W, 75-50
Sun., Feb. 18	at Arizona* (Pac-12 Networks)	W, 69-45
,		,
FRI., FEB 23	No. 8 OREGON* (Pac-12 Networks)	L, 44-57
SUN., FEB 25	No. 12 OREGON STATE* (Pac-12 Networks)	L, 60-64
_	@Pac-12 Tournament (Seattle, Wash.)	
Thurs., Mar. 1		W, 76-47
	vs. No. 10 Oregon State vs. No. 16 Stanford	W, 57-51 L, 46-58
Jul., Iviai. J	vs. no. 10 stanoru	∟, +0-30
<u>NC/</u> Sat., Mar. 17	AA Tournament First Round (Austin, Tex vs. Nebraska (ESPN2) 2:30 p.m. CT/1	

Home games (listed in BOLD CAPS) played at Wells Fargo Arena. \* - Pac-12 Game Game No. 34 2018 NCAA Tournament First Round

Arizona State (No. 7 seed)

(21-12, 10-8 Pac-12)

vs.

## Nebraska (No. 10 seed)

(21-10, 11-5 Big Ten)

Saturday, March 17, 2018 2:30 p.m. CT/12:30 p.m. PT • Frank Erwin Center • Austin, Texas ESPN2 • NBC Sports Radio AM 1060/TuneIn Radio

## UP NEXT

The Arizona State women's basketball team opens play in the 2018 NCAA Tournament on Saturday (2:30 p.m. CT/12:30 p.m. PT) when faces Nebraska at the University of Texas' Frank Erwin Center in Austin, Texas.

The Sun Devils (21-12, 10-8 Pac-12 - No. 7 seed in Kansas City Region) and the Huskers (21-10, 11-5 Big Ten - No. 10 seed) will be meeting in the first of two NCAA First Round games on Saturday. The second game will feature the host school, the No. 8 Texas Longhorns (26-6, 15-3 Big 12 - No. 2 seed) taking on the Maine Black Bears (23-9, 13-3 America East - No. 15 seed). The winners of Saturday's games will reconvene at the Erwin Center on Monday (time TBD) for a second round game that will determine who advances to next week's regional round (March 23 & 25) that will be played at the Sprint Center in Kansas City, Mo.

The Sun Devils went 11-4 in the non-conference portion of their schedule and would go on to finish in sixth place in the Pac-12 (10-8). Along the way they collected five wins over NCAA Tournament teams – Buffalo, Cal (x2), Oregon State and Stanford. Ten of ASU's 12 losses were to teams among the Top 42 in the most recent NCAA RPI. Included in those contests were a pair of losses to Oregon State by a combined seven points and an eight-point loss to Mississippi State, a contest ASU led at the start of the fourth quarter.

Led by Big Ten Coach of the Year Amy Williams, the Huskers (21-10, 11-5 Big Ten) has the best turnaround of any team in the nation this season (+14 wins from last year). Sophomore Hannah Whitish – the team leader in scoring (12.6 ppg), assists (4.8 apg), steals (1.3 spg) and three-pointers (71) – earned second-team All-Big Ten honors. She was the only Husker to start all 31 games this season.



### COVERAGE

Saturday's game vs. Nebraska can be seen on ESPN2 (Pam Ward and Gail Goestenkors). Note: In the home markets of the competing teams, ESPN or ESPN2 will televise the game of local interest. While constant updates from the other games will be provided in the home market, the networks will not switch to another game during live action, thereby establishing home market protection. All games will be available to stream via the ESPN App.

The game can also be heard on NBC Sports Radio AM 1060/TuneIn Radio. Pregame coverage will start at noon in the Valley. Veteran broadcaster and the state of Arizona's 2010 Broadcaster of the Year Jeff Munn is in his 14th season as the voice of ASU women's basketball.

### SUN DEVIL WBB 2017-18 QUICK FACTS

**School Information** 

## Staff

Head Coach	Charli Turner Thorne (21st season)
Record at ASU (seasons)	
Career record (seasons)	
Associate Head Coach	Jackie Moore (6th season)
Assistant Coach	Angie Nelp (1st season)
Assistant Coach	Briann January (1st season
Assistant to the Head Coach	Terri Mitchell (1st season)

### **Team Information**

2016-17 Record	20-13
2016-17 Pac-12 Conference Record (Finish)	9-9 (5th)
2017 Postseason	NCAA Second Round
Letterwinners Returning/Lost	7/5
Starters Returning/Lost	2/3

### **Media Relations**

Associate SID/Women's Basketball Contact.	Steve Rodriguez
Office	
Cell	
E-Mailste	eve.rodriguez@asu.edu
Fax	
Press Row Phone	
Website	www.TheSunDevils.com

### Returning Players (2016-17 stats)

Reili Richardson, 5-11, So., G (8.4 ppg, 3.8\* apg, 1.1 spg) Sabrina Haines, 5-10, Jr., G (6.9 ppg, 2.4 apg, 1.0 spg, 29 3ptrs\*) Robbi Ryan, 5-9, So., G (6.5 ppg, 2.9 rpg, 1.6 apg) Kianna Ibis, 6-1, Jr., F (5.3 ppg, 3.8 rpg, .438\* 3pt FG pct) Kiara Russell, 5-8, So., G (4.4 ppg, 1.8 apg, 0.9 spg) Jamie Ruden, 6-1, So., F (3.9 ppg, 1.4 rpg, 44.9 FG pct) Charnea Johnson-Chapman, 6-3, Jr., C (0.9 ppg, 1.5 rpg, 0.3 bpg) \* - led team

### Key Losses (2016-17 stats)

Sophie Brunner, 6-1, F (13.6\* ppg, 7.4\* rpg, 1.8 apg, 1.2 spg, .514\* FG pct.) Quinn Dornstauder, 6-4, C (10.4 ppg, 6.0 rpg, 1.1\* bpg) Kelsey Moos, 6-0, F (4.7 ppg, 5.9 rpg, 1.8\* spg.) \* - led team

### Newcomers

Courtney Ekmark, 6-0, RJr., G/F
Sophia Elenga, 6-1, Jr., F
Bre'yanna Sanders, 6-0, Fr., G/F
Eva Rubin, 6-5, Fr., C
- Sat out 2016-17 due to NCAA transfer rules

### **Pronunciation Guide**

Charnea Johnson-Chapman – CHAR-nay Sophia Elenga – E-len-ga Kianna Ibis – Key-Awn-uh Eye-bis Kiara Russell – Key-air-uh Bre'yanna Sanders – Bree-yanna

## SERIES HISTORY VERSUS NEBRASKA, MAINE AND TEXAS

• Nebraska has won four of the seven previous meetings against ASU. The Sun Devils have never played Maine and have dropped all four of their previous meetings against Texas.

• The last time ASU played Nebraska and Texas? 2008. What's the probability that the last time ASU faced both teams was in consecutive games? Not quite a Twilight Zone moment here, but in December of 2008 ASU played at Texas on Dec. 18 (81-71 UT), then hosted Xavier on Dec. 21, and then its first game back after the holiday break was at Nebraska on Dec. 28 (62-58 UN).

• Since she's been at ASU Charli Turner Thorne is 1-1 vs. Nebraska and 0-3 vs. Texas. Current Sun Devil assistant coach Briann January was on the teams that defeated Nebraska 87-60 in Tempe in the 2006-07 season opener and lost to the Huskers in 2008 in Lincoln. She was also a member of the squads that lost to Texas in 2007 (62-51 in Tempe) and 2008 (81-71 in Austin).

vs. Nebraska Won 3 Lost 4									
Year	W-L	ASU	UN	Site/Record	Margin				
1979-80	L	69	71	(n) 0-1	-2				
1980-81	W	88	83	(a) 1-1	5				
1981-82	W	107	79	(h) 2-1	28				
1992-93	L	79	86	(a) 2-2	-7				
1993-94	L	60	87	(h) 2-3	-27				
2006-07	W	87	60	(a) 3-3	27				
2008-09	L	58	62	(a) 3-4	-4				
			vs. Texas						
	Won 0 Lost 4								
Year	W-L	ASU	UT	Site/Record	Margin				
1988-89	L	75	77	(h) 0-1	-2				
1999-00	L	63	76	(a) 0-2	-13				
2007-08	L	51	62	(h) 0-3	-9				
2008-09	L	71	81	(a) 0-4	-10				

## WHY THE SUN DEVILS ARE HERE

NOTABLE WINS (RPI AS OF MARCH 11): Buffalo (No. 22 RPI, 76-57 in Tempe), Stanford (No. 13 RPI, 73-66 in Tempe), Oregon State (No. 42 RPI, 57-51 in Seattle/Pac-12 Tournament quarterfinal), Cal x2 (No. 43 RPI, 80-71 in Tempe and 57-42 in Berkeley).

TOUGH COMPETITION: Eight of ASU's 12 losses were to teams who ended the regular season ranked in the AP Top 25 <u>AND</u> were among the top 25 teams in the NCAA RPI: vs. No. 4 AP/RPI 3 Mississippi State (65-57 in Cancun), No. 6/RPI 7 Oregon (74-64 in Eugene and 57-44 in Tempe), No. 9/RPI 10 UCLA (71-63 in Los Angeles), No. 11/RPI 8 Florida State (77-66 in Tallahassee), No. 15/ RPI 13 Stanford (74-50 in Palo Alto and 58-46 in Seattle/Pac-12 Tournament Semifinal) and No. 22/RPI 23 Green Bay (61-48 in Cancun).

Seven of the eight games were away from home (0-3 neutral/0-4 road/0-1 home). ASU's games against Mississippi State and Green Bay came on consecutive days when it was at the Cancun Challenge (Nov. 23-25) over Thanksgiving Weekend. Against Mississippi State the Sun Devils rallied from a 13-point deficit to lead the Bulldogs by one point at the half and two points after three quarters. Prior to MSU losing against South Carolina, ASU was one of only three schools (Oklahoma State and Missouri) that had been within single digits of the previously unbeaten Bulldogs. ASU held Oregon to its lowest point total of the season (57) on Feb. 23.

<u>NO 'BAD' LOSSES</u>: ASU's other losses came against No. 13 Oregon State 57-54 in Corvallis (ASU led for more than 26 minutes of game time) and 64-60 in Tempe (ASU led by as many as 13), vs. Utah 58-56 (ASU led by 11 at start of the fourth quarter), and at USC 77-62 (ASU was within four points in the middle of the fourth quarter).

## **BALANCED OFFENSE**

ASU has had nine players lead or tie for the team lead in scoring this season. Kianna Ibis leads the way (11x). Sabrina Haines led/tied for the team lead 3x before her season-ending injury vs. UC Riverside on Dec. 3. Others who have led/tied for team lead in scoring include Robbi Ryan (8x), Courtney Ekmark (7x), Jamie Ruden (2x), Charnea Johnson-Chapman (2x), Sophia Elenga (2x), Reili Richardson (1x) and Kiara Russell (1x).

## DOMINANT DEVIL DEFENSE

• ASU concluded the regular season first in the Pac-12 and is currently 30th in the nation in scoring defense (56.8 ppg). It has limited the opposition to 12 or fewer points in a quarter 51x this season, including a season low of two points scored by Arizona (Mar. 1). On Feb. 23 ASU held Oregon to 57 points - nearly 27 points below its scoring average at the time and its lowest point total of the season. In its 57-51 Pac-12 Tournament quarterfinal win over Oregon State (Mar. 2) the Sun Devils limited the Beavers to seven points in the first quarter and five in the final quarter, including a single point in the last five minutes. During that stretch ASU outscored the Beavers 13-1 to overcome a six-point deficit

• ASU has allowed an average of only 56.3 points per game since the start of the 2014-15 season (134 games). ASU has held the opposition to 50 or fewer points 44 times during that stretch. They are 43-1 in those contests. The only loss came at home to Cal (50-49) on Feb. 8, 2015.

• ASU has made the most of its takeaways as it is averaging 16.7 ppg off the opposition's turnovers. It has scored 20 or more points off TOs 10 times, including a season-high 32 points vs. Arizona on Feb. 16.

• Over the last three-plus seasons (134 games) ASU has allowed the opposition to make only 28.5 percent of its attempts from long range.

## IT'S ALL ABOUT POSSESSIONS - THANK YOU REILI RICHARDSON AND KIARA RUSSELL

• ASU is currently 11th in the nation and first in the Pac-12 in fewest turnovers per game (11.8) and 16th in the nation and second in the Pac-12 in assist-to-turnover ratio (1.37). The Sun Devils who have had 10 or fewer turnovers 13 times this season,

## are on pace to shatter the school record for fewest turnovers per game (14.3) set by the 2014-15 team. • Reili Richardson (3.38) is currently No. 6 in the nation and No. 1 in the Pac-12 in assist-to-turnover ratio. Richardson has had 40 assists and only 12 turnovers in her last eight games. Earlier this season she had a 10-game stretch in which she had 59 assists and only 8 turnovers. Richardson is currently in 7th place on ASU's all-time single-season list with 159 assists — needs five assists to move into a tie for fifth place (164 by Elisha Davis in 2016 and by Patti Peppler in 1987), eight to

move into a tie for fourth place (167 by Briann January in 2009) and 15 to move into a tie for thirrd place (174 by Tamika Matlock in 1994). ASU Hall of Famer Ryneldi Becenti owns the top two single-season totals: 201 assists in 1992 and 195 in 1993. • Richardson's backcourt mate Kiara Russell is second in the Pac-12 and 18th in the nation in assist-to-turnover ration (2.72). Russell, who had a career-high nine assists in ASU's win over Arizona on Mar. 1, is shooting 54.8 percent (17-31) in her last eight games (more than 13 percentage points above season percentage/40.8).

• ASU is averaging only 14.0 turnovers per game the last three-plus seasons (134 games).

## INDIVIDUAL RANKINGS OF NOTE

• Reili Richardson, who leads ASU in assists (5.0 assists per game/t-6th in the Pac-12), is currently No. 6 in the nation in assist-to-turnover ratio (3.38). Richardson dished out a career-best 11 assists vs. Cal (Jan. 5). Fellow guard Kiara Russell is second in the Pac-12 and 18th in the nation in assist-to-turnover ration (2.72). • The team leader in rebounds (6.5 rpg/16th in the Pac-12), Charnea Johnson-Chapman has grabbed 7 or more rebounds 17x, including a career-high 14 boards vs. Oregon (Feb. 23).

• The team leader in scoring (12.4 ppg), Kianna Ibis is 20th in the Pac-12 in scoring and is sixth in field goal percentage (49.6). Ibis has scored in double figures 21x, including a career-high 30 points at Utah on Dec. 31, the most points scored by a Sun Devil since 2004.

• In Pac-12 games, Courtney Ekmark finished tied for fifth place in the league in 3-pointers (36) and ninth in 3-point FG pct (41.4). Overall, Ekmark is seventh in the Pac-12 in 3-pointers (58).

## HOME SWEET HOME

The Sun Devils have made Wells Fargo Arena one of the toughest places to play in recent years as they have won 84.0 percent of their home games (68-13) going back to the 2013-14 season, including a 13-3 mark this season. On average the Sun Devils outscored the opposition 72.4-53.2 at home this season.

## ASU PACES THE PAC-12 IN NON-CONFERENCE WINS SINCE 2013

Including this season's 9-3 record, ASU's 49 regular season, non-conference wins are more than any other team in the Pac-12 since 2013. Last year's win over Holy Cross was ASU's 40th regular-season, non-conference win between 2013-16. Going back to the 1986-87 season – the first season of Pac-10/Pac-12 play – the 40 regular-season, non-conference wins were by far the most in a four-season stretch in program history (the next highest total was 33 games done three times: 2003-06/2004-07/2005-08).

### SCORING HIGHS AND LOWS BY ASU Most points (Quarter)

34 - at Utah (1st) - 12.31.17\*\*\* 29 - vs. Sacramento St. (4th) - 11.18.17 28 - (4x) last vs. WSU (4th) - 2.4.18

## Most points (1st half)

52 - vs. Arkansas - 12.21.17 48 - vs. Sacramento St. - 11.18.17 43 - at Utah - 12.31.17

## Most points (2nd half)

58 - vs. Sacramento St. - 11.18.17 49 - vs. WSU - 2.4.18 48 - vs. Arizona 1.16.18

## Fewest points (Quarter)

3 - vs. Stanford (1st) - 3.3.18 5 - at Oregon (3rd) - 1.14.18 8 - (2x) last vs. Oregon (3rd) - 2.23.18

## Fewest points (1st half)

18 - vs. Stanford - 3.3.18 23 - vs. Green Bay - 11.24.17 25 - (2x) last vs. Oregon - 2.23.18

## Fewest points (2nd half)

19 - vs. Oregon - 2.23.18 22 - vs. Washington 2.2.18 23 - at Oregon State 1.12.18 \*\*\* - school record

### SCORING HIGHS AND LOWS BY OPPONENT Most points (Quarter)

27 - at Florida St. (1st) - 12.10.17 26 - vs. Utah (4th) - 1.19.18 25 - vs. Cal (3rd) - 1.5.18

## Most points (1st half)

46 - at Florida St. - 12.10.17 41 - (2x) last at UCLA - 2.11.18 38 - at Oregon - 1.14.18

## Most points (2nd half)

47 - at USC 2.9.18 46 - vs. Cal 1.5.18 45 - at Utah 12.31.17

## Fewest points (Quarter)

2 - vs. Arizona (1st) - 3.1.18 3 - vs. Idaho (4th) - 12.18.17 5 (3x) - last vs. Arizona (4th) - 3.2.18

## Fewest points (1st half)

14 - (2x) last at Colorado - 12.29.17 16 - vs. Washington 2.2.18 20 - (4x) last vs. Arizona - 3.1.18

## Fewest points (2nd half)

13 - vs. Idaho - 12.18.17 20 - at Cal - 1.28.18 21 - at Arizona - 2.18.18



### **IBIS LEADS THE WAY**

In ASU's 83-81 win at Utah on Dec. 31 Kianna Ibis had one of the best offensive days turned in by a Sun Devil in recent memory as the junior forward scored a career-high 30 points, eclipsing her previous career high of 20 by 10 points. Included in that flurry of offense were a career-high three 3-pointers. Ibis became the first Sun Devils to score 30 or more points since Kylan Loney accomplished the feat vs. Arizona on January 31, 2004. She followed that extraordinary performance with a game-high 26 points in ASU's win over No. 23 Cal (Jan. 5). She added her third game of scoring 20 or more points in Pac-12 play (fourth of the season) after scoring 22 at Oregon (Jan. 14). Ibis, who earned 2018 All-Pac-12 honors, poured in 24 points in ASU's win over Colorado (Jan. 21). With one more 20-point game Ibis, who had her first career double-double (13 points, career-high 11 rebounds) at UCLA (Feb. 11), will equal Sophie Brunner's 2016-17 single-season high of six 20-point games. Most recently, Ibis recorded her second career double-double (14 points, 14 rebounds) in ASU's upset of No. 10 Oregon State in Pac-12 Tournament quarterfinal (Mar. 2). She helped lead ASU's comeback with six points in the final 3:38 and seven of her 14 rebounds in the 4th quarter.

### RYAN'S STEADY PLAY IMPORTANT PART OF ASU'S SUCCESS IN PAC-12 PLAY

One of three Sun Devils who averaged double figures in scoring in Pac-12 play (10.9), Robbi Ryan (2018 All Pac-12 honorable mention and All-Defensive honorable mention) has been a key contributor to ASU's success on both ends of the floor. Ryan, who had 10 double-digit scoring efforts in conference games, had two of her best outings in close losses at Oregon State (57-54) and vs. Utah (58-56). In both games the Sun Devils struggled to find their offensive rhythm, shooting below 35 percent. Helping them stay within striking distance in both games was Ryan as the sophomore guard tied her (then) career high with 19 points at Oregon State (Jan. 12) and then added 16 against Utah (Jan. 19). In both games Ryan, who has scored in double figures 18 times this season, connected on 52 percent of her shots (14-27). In ASU's two regular season wins over Arizona, Ryan averaged 16.5 ppg and 7.5 rpg. She had a career-high 24 points in the first meeting and then came up one point short of her first career doubledouble (nine points, career-high 10 rebounds) in the second meeting. Ryan (14.7 ppg) was the only Sun Devil to average double figures in scoring in ASU's three contests vs. Oregon State.

### **EK-MARKS THE SPOT**

Courtney Ekmark's excellent marksmanship from long range has provided the Sun Devils with a dangerous weapon on the offensive end. Ekmark, who currently leads ASU in 3-point FGs (58), is tied with Kianna Ibis for the team lead in scoring over the last 14 games (11.3 ppg). She has connected on 48 percent (32-67) of her attempts from long range during that stretch. In ASU's two regular-season wins over Arizona, Ekmark hit 67 percent of her 3-pointers (6-9) on her way to averaging 14.0 ppg to go with 6.0 rpg, 5.0 apg and 3.5 spg. Ekmark has hit 49 of her 58 triples in the last 22 games. She is shooting 44.5 percent (49-110) from long range during that stretch. Earlier this season she connected on seven 3-pointers to tie ASU's single-game school record for 3-pointers in ASU's 80-43 win over Arkansas on Dec. 21. Ekmark, who scored a career-high 23 points against the Razorbacks, tied the mark previously accomplished by current ASU assistant coach Briann January (at UC Davis, Dec. 3, 2008), Crystal Cobb (vs. Oregon, Feb. 2, 1991) and Ryneldi Becenti (vs. Washington State, Feb. 13, 1993). Ekmark's 58 3-pointers this season currently have her tied for fifth on ASU's all-time single-season list with Kylan Loney (58 in 2005). She needs two more triples to tie Amanda Levens for fourth place (60 in 2001) and seven more to move into a tie for second (Briann January 65 in 2009 and Katie Hempen 65 in 2016). The single-season record is held by Katie Hempen who hit 76 in 2015. Most recently, Ekmark led the team with 18 points (5-7 3ptrs) in ASU's upset of No. 10 Oregon State in Pac-12 Tournament quarterfinal (Mar. 2).

## JOHNSON-CHAPMAN STEPS UP IN THE POST

One of the biggest factors in ASU's success throughout the season has been the play of junior center Charnea Johnson-Chapman, who currently leads ASU in field goal percentage (55.7) and rebounding (6.5 rpg/16th in Pac-12). Johnson-Chapman tied her career high with 16 points (6-6 FGs) against Stanford (Jan. 7) and added 12 more against Oregon (6-8 FGs) on Jan. 14. She scored in double figures 10 times and has grabbed seven or more rebounds 17 times, including 10 in wins over Sacramento State (Nov. 18) and vs. Cal (Jan. 5), 12 in wins over Idaho (Dec. 18) and Colorado (Jan. 21) and a career-high 14 boards vs. Oregon (Feb. 23).

### RUDEN PROVIDES SUN DEVILS WITH INSTANT OFFENSE

Heading into the Pac-12 portion of the schedule last season Charli Turner Thorne was very excited about what Jamie Ruden would be bringing to the team after the flashes of brilliance she displayed during the preseason. Unfortunately Ruden would end up missing all 18 Pac-12 regular season games after a foot injury occurred the week of the conference opener. She would end up returning to in time for the Pac-12 Tournament and, despite having almost no practice in nine weeks, made an immediate impact as she scored 12 points in ASU's Pac-12 quarterfinal contest vs. UCLA. Fast forward to this season. After injury kept her sidelined for a portion of the offseason Ruden made her debut in the season's second game at Fresno State and scored 10 points in 10 minutes. It has been no different since as she has scored in double figures 13 times this season and is currently third on the team in 3-point FG percentage (38.5), is second in 3-point FGs (25) and fourth in scoring (8.5 ppg). She scored a career-high 19 points in ASU's win vs. Idaho (Dec. 18) and was responsible for the game-winning basket in ASU's 83-81 win at Utah on Dec. 31.

### DEVILS WILL BE WITHOUT SABRINA HAINES FOR REMAINDER OF THE SEASON

Junior Sabrina Haines, who entered the season as one of ASU's starting guards, was lost for the season after suffering a knee injury against UC Riverside on Dec. 3. A starter in 38 of 75 career games, Haines came on towards the end of last season as she posted eight of her nine double-digit scoring efforts in the final 11 games of the season. She tied for the team lead in scoring (13.3 ppg) in ASU's four post season contests (two in the Pac-12 Tournament and two in the NCAA Tournament).

Haines had played in all nine of ASU's games (six starts) and had scored in double figures five times, including a career-high-tying 19 points in ASU's win vs. Sacramento State (Nov. 18). At the time of her injury Haines led the team in free throw percentage (86.7/1st in Pac-12), was second in scoring (10.2 ppg) and tied for second in steals (1.2 spg).

### SUN DEVIL WBB'S REILI RICHARDSON EARNS SILVER MEDAL AT FIBA 19 WORLD CUP

Sophomore guard Reili Richardson became the fourth Sun Devil women's basketball player to earn a medal since 2015 as the USA Women's U19 World Cup Team claimed silver at the 2017 FIBA U19 World Cup in Udine, Italy. Richardson became the most recent Sun Devil to earn a medal in international competition as former Sun Devils Katie Hempen (gold/USA/World University Games), Quinn Dornstauder (silver/Canada/World University Games) and Sophie Brunner (silver/USA/ Pan American Games) claimed medals in 2015. Richardson averaged 10.8 minutes per game and was a steady contributor in helping the USA to wins in each of its first six games at the FIBA World Cup. Richardson, a 5-11 guard, is coming off an outstanding freshman campaign in which she set ASU's single-season freshman record for assists (126). A Pac-12 All-Freshman honorable mention honoree, Richardson played in every game (25 starts) last season and led the team in assists (3.8 apg/12th in the Pac-12) and tied for the team lead in free throws made (79), was second in 3-pointers (20) and free throw percentage (82.3/12th in the Pac-12) and third in scoring (8.4 ppg) and steals (1.1 spg). She also finished fifth in the Pac-12 in assist-to-turnover ratio. Richardson, whose 277 points ranked seventh in program history for most points scored by a freshman, scored in double figures 13 times, including a career-high 16 points at eventual national champion South Carolina in the second round of the NCAA Tournament, a game the Sun Devils led going into the final minute.

### FORMER VALLEY STANDOUT/UCONN TRANSFER/FIRST-YEAR LAW SCHOOL STUDENT COURTNEY EKMARK MAKES HER SUN DEVIL DEBUT IN 2017-18

In June 2016 Charli Turner Thorne announced that former UConn guard Courtney Ekmark would be transferring into the Sun Devil women's basketball program. Ekmark, who completed her sophomore season for the Huskies in 2015-16, sat out the 2016-17 season per NCAA transfer rules. She has two years of eligibility remaining. Ekmark, who earned her degree in Liberal Studies (May 2017) in only three years, is currently a first-year law student in ASU's Sandra Day O'Connor College of Law. Ekmark returned to the Valley where she helped lead St. Mary's High School to an 87-3 record (included a 49-game winning streak), three straight Division I State Titles, a No. 1 ranking in the USA Today Super 25 in 2012 and a No. 2 ranking in 2013. Ekmark was named the state of Arizona's Gatorade Player of the Year following a junior season in which she averaged 19.6 points, 5.0 rebounds and 4.0 steals. In the 2013 state tournament, she averaged 21.5 points in help-ing lead the Knights to the title. In the 49-37 championship game win over Pinnacle, Ekmark had a game-high 14 points, becoming the first Arizona player to be the top scorer in three consecutive championship games. In addition to her outstanding play on the hardwood, Ekmark also excelled on the tennis court for St. Mary's, earning the top singles spot on the team. As a member of UConn's two most recent NCAA championship teams (2015 and 2016), Ekmark played in 61 games, including 10 of the Huskies' 12 NCAA Tournament games. She averaged 9.3 minutes per game during those two seasons and connected on 38 percent of her field goal attempts.

### **BENCH PRODUCTION**

Although ASU's roster may be small in numbers (10 student-athletes on current active roster), it has not kept the Sun Devils from having an extremely productive bench. On average, ASU's reserves are outscoring the opposition's bench 22.5-11.2. Leading the way is Jamie Ruden, who is currently fourth on the team in scoring (8.5 ppg). Ruden has scored in double figures 13 times, including a career-high 19 points vs. Idaho (Dec. 18). Also consistently contributing strong outings of late has been Sophia Elenga, who has been ASU's fourth-leading scorer in its last six games, averaging 7.2 ppg. Elenga has connected on 60 percent of her shots during that stretch.

### POLLS

Both the coaches and media picked the Sun Devils to finish sixth in the Pac-12.... The Sun Devils received votes in both the AP and USA Today Coaches preseason polls... In other preseason polls of note, ASU came in at No. 23 in Lindy's Sports and No. 25 in ESPN.com... ASU cracked the AP Top 25 on Nov. 20 coming in at No. 24. However after going 1-2 at the Cancun Challenge ASU fell out of the poll. ASU returned to the AP Top 25 on Jan. 1 (No. 25). The Sun Devils moved up to No. 18 (Jan. 8) after back-to-back Top 25 wins over No. 23 Cal and No. 24 Stanford. They fell to No. 22 (Jan. 15) after losses at OSU/UO and No. 25 (Jan. 22) after splitting with Utah and Colorado at home. After second straight split at Stanford and at Cal ASU was the first team receiving votes outside the Top 25... They returned to the AP Top 25 (25th) on Feb. 5, but fell out on Feb. 12 after dropping both of its games in Los Angeles. The Sun Devils were picked to earn a No. 5 seed in the NCAA Tournament in ESPN.com Charlie Creme's first Bracketology post of the season (Nov. 7). They were a No. 7 seed in his most recent bracket (Mar. 3), the same seed where ASU ended up in the NCAA Tournament.

#### SUN DEVIL WBB TIES SCHOOL RECORD WITH EIGHT STUDENT-ATHLETES ON PAC-12 ALL-ACADEMIC TEAMS

A league-high and school-record-tying eight Arizona State University women's basketball players were named to the Pac-12 Women's Basketball All-Academic teams, announced by Pac-12 Commissioner Larry Scott on Wednesday.

The Sun Devils had one player earn first-team recognition (sophomore forward Jamie Ruden/4.00 GPA/Psychology), two players earn second-team honors (junior guard Sabrina Haines/3.75/Sports Journalism and sophomore guard Robbi Ryan/3.78/Psychology) and five players named honorable mention recognition (redshirt junior guard/forward Courtney Ekmark/3.24/Doctor of Law, junior forward Kianna Ibis/3.42/Interdisciplinary Studies, junior center Charnea Johnson-Chapman/3.42/ Family and Human Development and sophomore guards Reili Richardson/3.32/Finance and Kiara Russell/3.48/Sociology). ASU tied for the conference lead with three combined first- and second-team honorees.

The eight awards ties the school record for most student-athletes on the Pac-12's All-Academic Team. The 2006-07 team also had eight (two on first team, one on second team and five honorable mention).

### SUN DEVIL WBB EARNS NO. 5 RANKING IN WBCA ACADEMIC TOP 25

For the second time in three years the Arizona State women's basketball program finished among the nation's best in combined team GPA. With a final team GPA of 3.672 for the 2016-17 academic year the Sun Devils finished fifth in the nation (the highest ranking in program history) among Division I institutions in the WBCA's annual Academic Top 25. The WBCA Academic Top 25 recognizes NCAA Division I, II and III; NAIA and junior/community college women's basketball teams across the nation that carry the highest combined GPAs inclusive of all student-athletes on their rosters for the entire season. The 2016-17 season is the 22nd in which the WBCA has compiled the honor rolls.

ASU's No. 5 finish represents the second time in three seasons the Sun Devils have been among the top 10 programs in the country after placing seventh (3.558) for the 2014-15 academic year. In 2016-17 ASU was one of only eight teams around the country to be included in the WBCA's Top 25 and qualify for the NCAA Tournament. Of those eight, ASU and DePaul were the only two schools to advance past the first round.



## CHARLI TURNER THORNE HAS SUN DEVIL WBB AMONG NATION'S ELITE

The all-time winningest coach in program history and No. 2 in the Pac-12 in career wins (421), Charli Turner Thorne has turned Sun Devil women's basketball into one of the nation's premiere programs since taking over in 1996-97. Included in ASU's earlier run of 13 consecutive postseason appearances (2000-12) were a school record five-consecutive NCAA Tournament bids from 2005-09. During that time ASU qualified for the Elite Eight on a pair of occasions, making it one of only 15 programs in the country to have qualified for the Elite Eight at least two times between 2007-12. This season ASU matched the school record for consecutive years (five) making the NCAA Tournament and consecutive seasons (five) with 20 or more wins

Last season the Sun Devils qualified for the NCAA Tournament for the fourth consecu-

 MOST WINS AS PAC-12 HEAD COACH\*

 Coach
 Record

 Tara VanDerveer, Stanford
 882

 Charli Turner Thorne, Arizona State
 421

 June Daugherty, UW/WSU
 321

312

Chris Gobrecht, Washington/USC

\*As of March 10, 2018

tive season and the 12th time under Turner Throne's guidance. ASU gave eventual national champion South Carolina its toughest game of the NCAA Tournament as it led the Gamecocks by as many as 11 in the second half and took a one-point lead into the final minute of the game before falling, 71-68.

In 2016 Turner Thorne was named the Pac-12 Coach of the Year (coaches and media), the second time she has been recognized with the honor (2001), after leading the Sun Devils to their second regular season Pac-12 championship. ASU would go on to earn its highest NCAA Tournament seed (No. 2) in program history. In 2016 ASU has also tied the program records for most conference wins (16) and consecutive wins (15) and set the program record for most road wins (11). Turner Thorne would go on to also be named the WBCA Region 5 Co-Coach of the Year. In 2014-15 Turner Thorne was named one of 10 semifinalists for the Naismith Women's College Coach of the Year for a season in which she led the Sun Devils to their best start in school history (18-1), their best conference start in school history (7-0), a second-place finish in the Pac-12 and 29 wins, the second-highest number of wins in school history. In 2013-14 Turner Thorne raised the curtain on the team's current era of success as she helped the Sun Devils post one of the best turnarounds in the country as they went from a 13-18 record and a ninth-place Pac-12 finish (5-13) in 2012-13 to a 23-10 record and fourth-place Pac-12 finish (11-7). Included among ASU's 23 wins in 2013-14 were three triumphs over Top 25 teams. The outstanding success Sun Devil women's basketball has enjoyed under Turner Thorne is a 180-degree difference from the program that had an aggregate record of 20-60 in the three years prior to her arrival and only two NCAA Tournament wins in its history.

## ALL-TIME SUN DEVIL GREAT, CURRENT PHOENIX MERCURY GUARD BRIANN JANUARY JOINS SUN DEVIL WBB COACHING STAFF

All-time Sun Devil great and current Phoenix Mercury guard Briann January returned to ASU as an assistant coach this past April. January, who helped lead ASU to 104 wins – the most in program history in a four-year span – while playing for the Sun Devils, will continue her professional playing career with Phoenix where she is currently preparing to start her 10th season (spent first nine seasons with the Indiana Fever).

January, who last year was named to the Pac-12 Women's Basketball All-Century Team, concluded her Sun Devil playing career at or near the top of several ASU career statistical categories including assists (first), free throw percentage (first), steals (second), free throws (second), 3-point field goal percentage (fourth), 3-point field goals (fifth) and points (seventh). A two-time Pac-10 Defensive Player of the Year, January earned hon-orable mention All-America recognition from the Associated Press and WBCA in 2009. During her four-year career the Sun Devils won 77 percent of their games (104-32), including 82 percent of their Pac-10 games (59-13), and qualified for the NCAA Tournament all four years, including two Elite Eight appearances (2007, '09).

January was selected by the Fever with the sixth overall pick in the 2009 WNBA Draft. In that time she has played a major role in helping Indiana qualify for the playoffs each of the last eight seasons, including three trips to the WNBA Finals and a WNBA championship in 2012. January is coming off a 2016 campaign in which she averaged 9.7 points, 1.8 rebounds and a career-best 4.7 assists per game while being named to the WNBA's All-Defensive Team for the fifth straight season. In 2014, January was named to the East All-Star Team for the WNBA's annual All-Star Game that was played in Phoenix. In 2012, January averaged 10.0 ppg in the WNBA Finals to help lead the Fever over the Minnesota Lynx for the WNBA title. As a rookie in 2009, January had an immediate impact as Indiana made its first WNBA finals appearance.

### ANGIE NELP JOINS SUN DEVIL WBB COACHING STAFF; JACKIE MOORE PROMOTED TO ASSOCIATE HEAD COACH

This past May Charli Turner Thorne announced the appointment of Angie Nelp as assistant coach and that Jackie Moore had been promoted to associate head coach. Nelp joined ASU from Rice University where most recently she helped guide the Owls to a WBI Championship (the school's first postseason title) and 22 victories in 2016-17, the second-most wins in a single season. The Owls improved by 13 wins from her first to second season, one of the top increments in the nation. Players who Nelp has mentored in her time as an assistant coach have combined for 17 All-Conference awards. In addition she has helped develop three players who went on to play in the WNBA and eight players who signed to play profession-ally overseas.

Rice led all of Conference USA in total assists (558) and total rebounds (1,308) while setting a single-season program record in 3-pointers (242). In addition the Owls ranked second in the league in assists per game (15.9), field goal percentage (.444), made three-pointers (242) and free throw attempts (626). The Owls set a school record with 13 home victories in the 2016-17 season and the team's 9-2 start was the best by a Rice squad since the 1988-89 season.

Nelp joined the Owls after spending four seasons as an assistant coach and recruiting coordinator at Mercer where she was responsible for coaching the guards, as well as scout and film preparation. Nelp helped lead Mercer to two 20-win seasons, setting school records for most conference and non-conference wins while orchestrating one of the nation's quickest program turnarounds in one year as the Bears went from six to 20 wins.

Moore, who has more than 20 years of coaching experience, joined the Sun Devil coaching staff in 2012. In addition to serving as the program's recruiting coordinator, Moore's on-court contributions have been vital to ASU's recent success, which includes 98 wins and four consecutive NCAA Tournament appearances since 2014.



## **HEAD COACH CHARLI TURNER THORNE**



• The winningest coach in ASU women's basketball history and No. 2 in the Pac-12 in most career wins (421), Charli Turner Thorne is at the helm of an Arizona State program that has made it to the postseason 18 of the last 19 years, including a school record five consecutive NCAA Tournament appearances two times (2005-09, 2014-18), two Elite Eight appearances and a pair of Sweet 16 finishes. ASU's 13 NCAA Tournament appearances under Turner Thorne are 10 more than what ASU had in the 15 years prior to her arrival in Tempe. Has also earned a pair of gold medals with USA Basketball.

• The 2017-18 season is the 21st at ASU for Turner Thorne who recorded the 450th victory of her career (includes 40 wins at Northern Arizona) on December 29, 2017 at Colorado. She posted her 400th win at ASU on March 17, 2017 (defeated Michigan State in the first round of the NCAA Tournament).

• Despite injuries to key personnel and a young backcourt, Turner Thorne led ASU to its fourth-consecutive NCAA Tournament appearance (12th during ASU tenure) and fourth-consecutive 20-win season (12th during ASU tenure) in 2017. The Sun Devils made it to the second round of NCAAs where they came up just short of upsetting eventual national champion South Carolina as the Sun Devils took a lead going into the final minute of the game.

• ASU's No. 5 finish (3.672) on the WBCA's 2017 Academic Honor Roll represented the second time in three seasons the Sun Devils have been among the top 10 programs in the country after placing seventh (3.558) for the 2014-15 academic year. Since the 1996-97 season, Turner Thorne's first season at ASU, the Sun Devils lead the Pac-12 in the number of first-team All-Academic conference awards (21) and the combined number of first- and second-team All-Academic conference awards (43).

• Was named the 2016 Pac-12 Coach of the Year (coaches and media), the second time she has been recognized with the honor (2001), after leading the Sun Devils to their second regular season Pac-12 championship. ASU would go on to earn its highest NCAA Tournament seed (No. 2) in program history. In 2016 ASU has also tied the program records for most conference wins (16) and consecutive wins (15) and set the program record for most road wins (11).

• In 2014-15 Turner Thorne led ASU to 29 wins (second-highest total in school history), a second-place finish in the Pac-12 and a berth in the Sweet 16 of the NCAA Tournament. The 2014-15 Sun Devils posted the best overall start (18-1) and conference start (7-0) in school history and reached 20 wins faster than any other squad (22 games).


• In 2013-14, ASU recorded its 10th 20-win season (23) and its ninth NCAA Tournament berth since 2000-01. The Sun Devils advanced to the second round of the Tournament, the seventh time under Turner Thorne the Sun Devils have been among the final 32 teams or better.

• In 2011 led ASU to its sixth NCAA Tournament appearance in seven years and a third-place finish in the Pac-10, ASU's ninth top-3 conference finish in 11 seasons.

• In 2009 guided ASU to the Elite Eight of the NCAA Tournament for the second time in three seasons. ASU's final 26-9 record in 2008-09 included a school record 15-game winning streak (tied by 2016-17 team).

• In 2006-07 guided the Sun Devils to a school record 31 wins, including a school record 16 Pac-10 wins, and led them to the Elite Eight of the NCAA Tournament for the first time in school history. ASU concluded the 2006-07 season ranked No. 8 in the final USA Today/ESPN coaches poll and No. 10 in the final Associated Press poll, their highest FINAL rankings in each of the respective polls in school history.

• In 2005-06 led ASU to a 25-7 record. During the season led ASU to its first Top 10 ranking in 22 years.



SUN DEVIL NOMEN'S BASKETBALL

## **HEAD COACH CHARLI TURNER THORNE**

• In 2004-05 directed ASU to a 24-10 overall record and its first NCAA Sweet Sixteen appearance in 22 years.

• Led her 2001-02 team to a 25-9 record, which at the time had tied the single-season school record for most wins.

• Guided ASU to a share of the Pac-10 title in 2001 and the inaugural Pac-10 Tournament title in 2002, the first league championships in school history.

• Started her head coaching career at Northern Arizona where she spent three seasons (40-40 record from 1992/93 - 1995/96) and led NAU to consecutive winning seasons in 1994-95 and 1995-96, the first coach in school history to accomplish that feat.

• As a player, lettered four years at Stanford where she played under Tara VanDerveer (for three years).

• During the summer of 2009 Turner Thorne served as the head coach of the USA Women's World University Games Team which went undefeated (7-0) and captured the gold medal at the 2009 World University Games in Belgrade, Serbia. It was Turner Thorne's second time working with USA Basketball. In the summer of 2007 Turner Thorne served as an assistant coach on USA Basketball's U21 World Championship Team which won the gold medal at the FIBA U21 World Championship in Moscow, Russia.

• Is a past president of the Women's Basketball Coaches Association's (WBCA) Executive Committee.

• Graduated from Stanford in 1988 with a bachelor's degree in psychology and later earned her master's degree in education from Washington in 1990.

• Turner Thorne and her husband, Will, have three sons – Conor (19), Liam (17) and Quinn (14).



## **TURNER THORNE'S COACHING CAREER**

		Overall	Conf.	
Year	School	Record	Record	Highlights
2017-18	Arizona State	21-12	10-8	Tied school record for consecutive NCAA appearances (5) and 20-win seasons (5)
2016-17	Arizona State	20-13	9-9	Led ASU to fourth consecutive NCAA Tourney berth and won her 400th game as ASU's coach
2015-16	Arizona State	26-7	16-2	Tied for share of Pac-12 title/Pac-12 Coach of the Year/Led ASU to highest ever NCAA seed (#2)
2014-15	Arizona State	29-6	15-3	Best start (18-1) and fastest to 20 wins in school history (22 games). Advanced to Sweet 16
2013-14	Arizona State	23-10	11-7	Advanced to second round of the NCAA Tournament Team ranked as high as No. 11
2012-13	Arizona State	13-18	5-13	Became third coach in Pac-12 history to record 300 career wins
2010-11	Arizona State	20-11	11-7	Sixth NCAA Tournament appearance in seven years
2009-10	Arizona State	18-12	9-9	11th consecutive postseason appearance (WNIT)
2008-09	Arizona State	26-9	15-3	Second Elite Eight appearance in three seasons School record 15-game winning streak
2007-08	Arizona State	22-11	14-4	School record fourth consecutive NCAA Tournament appearance
2006-07	Arizona State	31-5	16-2	School record 31 wins and ASU's first ever Elite Eight appearance
2005-06	Arizona State	25-7	14-4	Fourth NCAA appearance, (then) school record 10-game win streak
2004-05	Arizona State	24-10	12-6	Advanced to the Sweet 16 of the NCAA Tournament for first time since 1982-83
2003-04	Arizona State	17-12	11-7	WNIT, ASU's school-record fifth postseason bid
2002-03	Arizona State	16-14	7-11	Advanced to the second round of the WNIT
2001-02	Arizona State	25-9	12-6	Pac-10 Tournament Title; NCAA Second Round; Tied school record for wins in a season
2000-01	Arizona State	20-11	12-6	First ever Pac-10 title, NCAA Tournament bid
1999-00	Arizona State	14-15	7-11	WNIT bid, ASU's first postseason invite since 1992
1998-99	Arizona State	12-15	6-12	Tied for 6th Pac-10; Best league finish since 1993
1997-98	Arizona State	10-17	6-12	1st double-digit wins since 1992-93
1996-97	Arizona State	9-19	3-15	Most wins in four years
ASU Totals (2	1 seasons)	421-245	221-157	
1995-96	Northern Arizona	14-13	6-8	4th Big Sky; Second straight winning season
1994-95	Northern Arizona	14-12	6-8	5th Big Sky; 1st NAU winning season in seven years
1993-94	Northern Arizona	12-15	6-8	4th Big Sky
NAU Totals (3	seasons)	40-40	18-24	
Career Totals	(24 seasons)	461-285	239-181	

## **2017-18 SUN DEVIL WBB ROSTERS**

### Numerical

No.	Name	Pos.	Ht.	Yr./Exp.	Hometown/High School/Last School
1	Reili Richardson	G	5-11	So./1V	Brea, Calif./Brea Olinda
3	Sabrina Haines	G	5-10	Jr./2V	Phoenix, Ariz./Desert Vista
4	Kiara Russell	G	5-8	So./1V	Minneapolis, Minn./Osseo
11	Robbi Ryan	G	5-9	So./1V	Sheridan, Wyo./Sheridan
21	Sophia Elenga	F	6-1	Jr./TR	Nogent Sur Oise, France/Lycee Alain Fournier/Cochise College
22	Courtney Ekmark	G/F	6-0	RJr./TR	Arcadia, Ariz./St. Mary's/UConn
24	Bre'yanna Sanders	G/F	6-0	Fr/HS	Fresno, Calif./Clovis West
33	Charnea Johnson-Chapman	С	6-3	Jr./2V	Moreno Valley, Calif./Canyon Springs
42	Kianna Ibis	F	6-1	Jr./2V	Omaha, Neb./Benson
44	Eva Rubin	С	6-5	Fr./HS	Flossmoor, Ill./Homewood Flossmoor
52	Jamie Ruden	F	6-1	So./1V	Rochester, Minn./John Marshall

## ^ – Has used redshirt year

## Alphabetical

No.	Name	Pos.	Ht.	Yr./Exp.	Hometown/High School/Last School
22	Courtney Ekmark	G/F	6-0	RJr./TR	Arcadia, Ariz./St. Mary's/UConn
21	Sophia Elenga	F	6-1	Jr./TR	Nogent Sur Oise, France/Lycee Alain Fournier/Cochise College
3	Sabrina Haines	G	5-10	Jr./2V	Phoenix, Ariz./Desert Vista
42	Kianna Ibis	F	6-1	Jr./2V	Omaha, Neb./Benson
33	Charnea Johnson-Chapman	С	6-3	Jr./2V	Moreno Valley, Calif./Canyon Springs
1	Reili Richardson	G	5-11	So./1V	Brea, Calif./Brea Olinda
44	Eva Rubin	С	6-5	Fr./HS	Flossmoor, Ill./Homewood Flossmoor
52	Jamie Ruden	F	6-1	So./1V	Rochester, Minn./John Marshall
4	Kiara Russell	G	5-8	So./1V	Minneapolis, Minn./Osseo
11	Robbi Ryan	G	5-9	So./1V	Sheridan, Wyo./Sheridan
24	Bre'yanna Sanders	G/F	6-0	Fr/HS	Fresno, Calif./Clovis West

^ – Has used redshirt year

Head Coach: Charli Turner Thorne (21st season)Associate Head Coach: Jackie Moore (6th season)Assistant Coaches: Angie Nelp (1st season), Briann January (1st season)

## Pronunciation Guide

Charnea Johnson-Chapman – CHAR-nay Sophia Elenga – E-len-ga Kianna Ibis – Key-Awn-uh Eye-bis Kiara Russell – Key-air-uh Bre'yanna Sanders – Bree-yanna



## **RADIO/TV ROSTER**























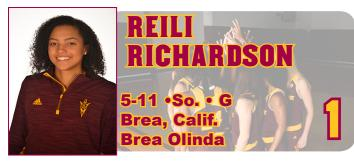








SUN DEVIL women's basketball



## Career Notes

• Has played in 66 games (54 starts)

• Started 25 games as a freshman and earned Pac-12 All-Freshman honorable mention honors following a season in which she led the team in assists and was third in scoring.

• Set program record for most assists by a freshman (126), surpassing the previous mark of 104 set by Kylan Loney in 2002. Also posted seventh-highest point total by a freshman in program history (277 points).

• Has made 77.8 percent (119-153) of her career free throw attempts.

• Earned a silver medal playing for the USA Basketball Women's U19 Team at the 2017 FIBA U19 World Cup in Italy.

## <u>2017-18</u>

• Has played in every game (27 starts) and currently leads team in assists (4.8 apg) and assist-to-turnover ratio (3.38/No. 6 in nation/No. 1 in Pac-12 as of Mar. 9), is 3rd in steals (1.0 spg) and 4th in 3-point FGs (18).

Has had 40 assists and only 12 turnovers in her last 8 games. Had 10-game stretch earlier this season in which she had 59 assists and only 8 turnovers.
Is currently in 7th place on ASU's all-time single-season list with 159 as-

sists — needs 5 assists to move into a tie for 5th place (164 by Elisha Davis in 2016 and by Patti Peppler in 1987), 8 to move into a tie for 4th place (167 by Briann January in 2009) and 15 to move into a tie for 3rd place (174 by Tamika Matlock in 1994). ASU Hall of Famer Ryneldi Becenti owns the top 2 single-season totals: 201 assists in 1992 and 195 in 1993.

• Has had 10 or more assists 3x, including career-high 11 vs. Cal (Jan. 5).

• Has had zero (8x) or one turnover (9x) 17x this season.

• Dished out 10 assists in wins over Sacramento State (Nov. 18) and Buffalo (Dec. 2) and set new career high with 11 assists vs. Cal (Jan. 5). In those 3 games had a combined total of 31 assists/3 turnovers.

• Was named to ASU Classic All-Tournament Team after averaging 7.5 ppg, 7.0 apg and 5.0 ppg in wins over Buffalo/UC Riverside.

• Scored a career-high 18 points (included a career high 4 triples) at Florida State (Dec. 17).

• Just missed another double-digit assist game (9) to go with 2 points, 2 steals and 4 rebounds vs. Arkansas (Dec. 21).

• Dished out 6 assists/tied career high with 7 rebs at Colorado (Dec. 29).

• Spectacular outing vs. Cal (Jan. 5) included career-high 11 assists (0 turnovers) to go with 6 points and 4 rebounds.

• Scored 9 of her 11 points in 2nd half of ASU's win over Stanford (Jan. 7).

- Scored 11 points to go w/4 assists/career-high 5 steals vs. Utah (Jan. 19).
- Scored 10 points to go with 4 assists/3 steals in win vs. Wash (Feb. 4).
- Dished out team-high 8 assists at UCLA (Feb. 11).

• Had 14 assists and only 2 turnovers in ASU's two wins over Arizona.

- Scored 11 points to go with 3 assists vs. Oregon State (Feb. 25).
- Had 6 assists/1 turnover in upset of No. 10 Oregon State (Mar. 2).



## Career Notes

- Has played in 75 games (38 starts).
- Entered the 2017-18 season as the team's active career leader in points (401), 3-pointers (44) and steals (55).
- Has made 86.6 percent (123-142) of her career free throw attempts.
- Has scored in double figures 18x in her career with eight of those efforts coming in the last 11 games of 2016-17.
- Earned Pac-12 All-Freshman honorable mention honors in 2016.
- Earned Pac-12 All-Academic honorable mention recognition in 2017.

## <u>2017-18</u>

• Is out for the remainder of the season after suffering a knee injury in the second half of ASU's contest vs. UC Riverside (Dec. 3). Haines had played in all 9 of ASU's games (6 starts) and had scored in double figures 5x, including career-high-tying 19 points in win vs. Sacramento State (Nov. 18).

• At the time of her injury Haines led the team in FT percentage (86.7/1st in Pac-12), was 2nd in scoring (10.2 ppg) & tied for 2nd in steals (1.2 spg).

• Grabbed career-high 9 rebounds in win at Fresno State (Nov. 15).

•Tied for the team lead in scoring (16 points) in season opening win vs. UTSA (Nov. 12).

• Hit a trio of 3s, was 6-6 FTs and scored 17 points vs. Buffalo (Dec. 2).

• Named to ASU Classic All-Tourney Team after averaging 14.5 ppg while shooting 56 pct in wins vs. Buffalo/UC Riverside.





## Career Notes

• Has played in 59 games (13 starts).

• Started the first seven games as ASU's point guard in 2016-17 before a

quad injury at the start of December forced her to miss six straight games.Would go on to finish her freshman campaign tied for third on the team in assists per game (1.8) and fifth in steals (0.9 spg).

## <u>2017-18</u>

• Has played in all but one game (4 starts) and leads the team in steals (1.2 spg), is 2nd in assists (3.1 apg) and assist-to-turnover ratio (2.72/2nd in Pac-12/18th in the nation).

- Is shooting 54.8 percent (17-31) in her last 8 games (more than 13 percentage points above season percentage/40.8).
- Has had zero (13x) or one turnover (8x) 21x this season.
- Led team with 7 assists in season opening win over UTSA (Nov. 12).
- Scored 9 points and tied (then) career-high with 4 steals in win over Sacramento State (Nov. 18).
- Grabbed a season-high 5 rebounds to go with 5 points and 5 assists at Florida State (Dec. 10).
- Produced second straight 5-point, 5-rebound effort to go with 4 assists (0 turnovers) vs. Idaho (Dec. 18).
- Scored 9 points to go with 6 assists (zero TOs) and 4 rebounds vs. Arkansas (Dec. 21).
- Scored 8 points and had 4 assists in win vs. Cal (Jan. 5).

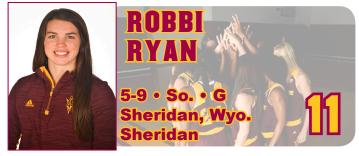
• Had a career-high 5 steals to go with 7 points and 3 assists in win over Stanford (Jan. 7).

- Scored 8 points in win over Colorado (Jan. 21).
- Scored 8 points (4-6 FGs) to go with 4 assists at USC (Feb. 9).
- Played only 4 minutes at UCLA (Feb. 11) due to ankle injury that forced

her to leave the game. Would go on to miss following game vs. Arizona (Feb. 16).

• Had outstanding performance in ASU's Pac-12 Tourney first round win over Arizona (Mar. 1) as she matched her then-career-high in scoring (9 points) to go with a career-high 9 assists and 0 turnovers.

• Led ASU with career-high 12 points (3-5 FGs/5-5 FTs) to go with 3 assists in Pac-12 Tournament semifinal vs. Stanford (Mar. 3).



## Career Notes

• Has played in 66 games (39 starts).

• Played in every game as a freshman (12 starts) and finished third on the team in 3-pointers (15) and fifth in scoring (6.5 ppg), rebounds (2.9 rpg) and assists (1.6 apg).

• Two-time Gatorade Player of the Year for the State of Wyoming in basketball and once in soccer.

• Is a member of ASU's Barrett, The Honors College.

## <u>2017-18</u>

• Earned All-Pac-12 honorable mention and Pac-12 All-Defensive honorable mention recognition from the league's coaches.

• Has played in every game (27 starts) and leads the team in FTs made (54) and attempted (72), is 2nd in scoring (10.0 ppg/tied with Courtney Ekmark), 3rd in assists (2.6 apg) and 3-point FGs (21), 4th in O-rebs (1.4 rpg) and FG pct. (44.8) and 5th in rebounds (3.8 rpg), steals (0.9 spg) and FT pct. (75.0).

• Has scored in double figures 18x, including a career-high 24 points vs. Arizona (Feb. 16).

• Has grabbed 7 or more rebounds 5x and has recorded a season-best 2 steals 9x.

• Was named to Cancun Challenge All-Tournament Team after averaging 9.7 ppg and making 56 pct of FGs (14-25) in ASU's 3 games.

- Had 14 points and 6 assists in win over Sacramento State (Nov. 18).
- Scored 12 points and had 8 rebounds in win over Colgate (Nov. 19).
- Scored 15 points (6-12 FGs) at Florida State (Dec. 10).
- Added 12 points (6-8 FGs) vs. Idaho (Dec. 18).
- Posted 14 points, 7 rebounds and 2 steals in win at Utah (Dec. 31).

• Was a difference maker in ASU's win over Cal (Jan. 5) after scoring all 13 of her points in the 2nd half (5-7 FGs/2-3 3FGs).

- Scored 9 points and had 8 rebounds in win vs. Stanford (Jan. 7).
- Led ASU with 19 points (8-16 FGs) at Oregon State (Jan. 12).
- Scored a team-high 16 points (6-12 FGs) vs. Utah (Jan. 19).
- Had a career-high 8 assists, 4 points and 4 rebs vs. Colorado (Jan. 21).
- Led team with 11 points at Stanford (Jan. 26).

ETBALI

• Made 67 pct of her shots (6-9) and scored 14 points in win vs. Washington (Feb. 2).

- Scored 10 points grabbed 8 rebs in win vs. Washington State (Feb. 4).
- Led team with 14 points to go with 4 assists at UCLA (Feb. 11).
- Scored 14 of her career-high 24 points in the second half of win vs. Arizona (Feb. 16).
- Came up one point short of her first career double-double (nine points, career-high 10 rebounds) at Arizona (Feb. 18).
- Tied for team lead with 13 points vs. Oregon State (Feb. 25).
- Scored 12 points (4-8 FGs, 4-4 FTs) and had 5 rebounds in upset of No. 10 Oregon State in Pac-12 Tournament (Mar. 2).





## Career Notes

Transferred to ASU from Cochise College (Douglas, Ariz.) where she earned Arizona Community College Athletic Conference (ACCAC) First-Team honors and First-Team All-Region I (Div. I) recognition in 2016 and 2017.
Helped lead the Apaches to their best record in program history (28-4) in 2017 as they captured their first Region 1 Division 1 championship in more than 30 years.

## <u>2017-18</u>

• Has played in every game and is currently 2nd on the team in FG pct (51.7) and O-rebounds (1.9 rpg) and 4th in rebounds (4.0 rpg).

- Connected on 60.6 percent (43-71) of her shots in Pac-12 play.
- Had five-game stretch during non-conference play in which she averaged 8.4 ppg and shot 75 percent (15-20) from the floor.
- Made all 6 of her field goals and scored 16 points to go with 6 rebounds in win vs. Sacramento State (Nov. 18).
- Scored 11 points (3-3 FGs/5-7 FTs) vs. Columbia (Nov. 25).
- Scored 8 points and grabbed 7 rebs vs. UCR (Dec. 3).
- Pulled down a career-high 9 rebounds vs. Arkansas (Dec. 21).

• Averaged 13.0 ppg, 4.5 rpg and connected on 73 percent of her FGs (11-15) in ASU's wins at Colorado (Dec. 29) and at Utah (Dec. 31)...Scored 11 of her game- and career-high 17 points in the 3rd quarter at Colorado. Made 7-8 FGs/3-4 FTs and grabbed 7 rebs... Added 9 points at Utah and had 2 steals, including one on inbounds pass with 12 seconds left as Utah (down by one) was looking for go-ahead basket.

- Was 2nd on team in scoring with 8 points at Stanford (Jan. 26).
- Tied for the team lead with 13 points (5-7 FGs) vs. Oregon State (Feb. 25).
- Scored 11 points (5-8 FGs) in ASU's Pac-12 Tourney first round win over Arizona (Mar. 1).



## Career Notes

• Valley native who transferred to ASU in June 2016 after playing two seasons for UConn where she was part of two national championship teams.

• In her three years playing for St. Mary's, helped lead the Knights to an 87-3 record that included a 49-game winning streak, three straight Division I State Titles, a No. 1 ranking in the USA Today Super 25 in 2012 and a No. 2 ranking in 2013.

• Tied the ASU single-game school record for 3-pointers (7) in win over Arkansas (Dec. 21, 2017).

• Is currently in her first year of law school at ASU's Sandra Day O'Connor College of Law.

## <u>2017-18</u>

• Has started every game and currently leads ASU in 3-point FGs (58), is 2nd in scoring (10.0 ppg/tied with Robbi Ryan), steals (1.1 spg), 3-point FG pct. (38.7) and FT pct. (79.0), 3rd in rebounding (4.5 rpg), 4th in assists (2.2 apg) and 5th in O-rebs (1.2 rpg).

• Is tied with Kianna Ibis for the team lead in scoring over the last 14 games (11.3 ppg). She has connected on 48 percent (32-67) of her attempts from long range during that stretch.

• Has scored in double figures 16x (8x in last 12 games), including a careerhigh 23 points in ASU's win over Arkansas (Dec. 21).

- Has hit 49 of her 58 triples in last the last 22 games. She is shooting 44.5 percent (49-110) from long range in that span.
- In Pac-12 games, finished tied for 5th place in the league with 36 3-pointers and 9th in 3-point FG pct (41.4).
- Is currently tied for 5th place on ASU's single-season list for 3-pointers (58). She needs two more triples to tie Amanda Levens for fourth place (60 in 2001) and seven more to move into a tie for second (Briann January 65 in 2009 and Katie Hempen 65 in 2016). The single-season record is held by Katie Hempen who hit 76 in 2015.
- Has grabbed 5 or more rebounds 19x, including a career-high 10 rebounds vs. Sacramento State (Nov. 18).
- Posted first double-double of her career (10 points, career-high 10 rebounds in win over Sacramento State (Nov. 18).
- Scored a career-high 23 points and tied the single-game school record for 3-pointers (7) in ASU's win over Arkansas (Dec. 21).
- Had 13 points to go with 6 rebs in win at Colorado (Dec. 29).
- Was 4-8 from long range and scored 15 points at Oregon (Jan. 18).
- Scored 5 points to go with 9 rebounds vs. Utah (Jan. 19).
- Had 16 points to go with 5 rebs and 4 assists in win vs. Colorado (Jan. 21).
- Led team in scoring and rebounds in consecutive wins at Cal (Jan. 28 12
- points/8 rebs) and vs. Washington (Feb. 2 15 points/8 rebs).
- Knocked down four 3-pointers and scored team-high 18 points in win over Washington State (Feb. 4).
- Scored 14 of her team-high 17 points in the second half at USC (Feb. 9) and then added 13 points at UCLA (Feb. 11).
- Scored 17 points and had career highs in assists (6) and steals (5) vs. Arizona (Feb. 16). Added 11 points and 7 rebs in rematch (Feb. 18).
- Led team with 18 points (5-7 3ptrs) in upset of No. 10 Oregon State in Pac-12 Tournament quarterfinal (Mar. 2).



## Career Notes

• Accounted for 1,258 career points and nearly 1,000 rebounds in her HS career and was named the Fresno Bee Co-Player of the Year in 2017 after helping lead her Clovis West squad to a 34-2 record and the CIF State Open Division title.

• Helped Clovis West to a record of 117-15 and four Central Section crowns in her four years.

## <u>2017-18</u>

- Has played in 28 games.
- Five of her 9 FGs this season have been 3-pointers.
- Connected from long distance in first career game vs. UTSA (Nov. 12).
- Has grabbed a season-high 4 rebounds 2x: vs. Sacramento State (Nov. 18) and vs. UC Riverside (Dec. 3).
- Scored season-high 7 points in win over Arkansas (Dec. 21).
- Added 5 points in win at Colorado (Dec. 29).
- Had a career-high 4 assists vs. Arizona (Feb. 16).
- Has played a career-high 18 minutes 4x, most recently in Pac-12 Tournament win over Arizona (Mar. 1).



## Career Notes

- Has played in 87 games (33 starts all in 2017-18).
- Played in 29 games (6.8 minutes per game) as a sophomore and made 48 percent of her FG attempts (13-27) and was fourth on the team in shot blocks (9).
- Appeared in 25 games as a freshman and scored a season-high 8 points at Hawaii (11/28/15) and grabbed season-high five rebounds in win over CSUN (12/28/15).
- Has connected on 53.1 percent of her career FG attempts.

## <u>2017-18</u>

• Has started every game and currently leads the team in FG pct. (55.7), rebounds (6.5 rpg/16th in Pac-12), O-Rebs (2.2 rpg/t-14th in Pac-12) and blocks (19).

• Has grabbed 7 or more rebounds 17x, including 10 in wins over Sacramento State (Nov. 18) and vs. Cal (Jan. 5), 12 in wins over Idaho (Dec. 18) and Colorado (Jan. 21) and a career-high 14 boards vs. Oregon (Feb. 23).

- Has scored in double figures 10x.
- Scored career-high 16 points (7-9 FGs) in win at Fresno State (Nov. 15).
  Just missed first career double-double (9 points, 10 rebounds) in win over Sacramento State (Nov. 18).
- Turned in solid outing with 8 points, 7 rebounds vs. Miss. St. (Nov. 23).
- Scored 10 points and grabbed 8 rebounds vs. Columbia (Nov. 25) and added 10 more points with 7 rebs in win over Buffalo (Dec. 2).
- Poured in 13 points (6-8 FGs) & grabbed 6 rebs vs. Arkansas (Dec. 21).
- Grabbed team-high 10 rebounds in win vs. Cal (Jan. 5).
- Was perfect from the floor (6-6 FGs) against Stanford (Jan. 7) as she scored 12 of her career-high-tying 16 points in the second half while also grabbing nine rebounds.
- Scored 12 points (6-8 FGs) at Oregon (Jan. 14).
- Tied then-career high with 12 rebounds in win vs. Colorado (Jan. 21).
- Scored 12 points (4-7 FGs) and grabbed 6 rebounds at USC (Feb. 9).

• Grabbed a career-high 14 rebounds to go with 7 points vs. Oregon (Feb. 23).

• Scored 10 points (3-4 FGs, 4-5 FTs) and had a career-high 3 blocks in Pac-12 Tourney first round win over Arizona (Mar. 1).

• Was 2nd in scoring with 10 points (4-6 FGs), to go with 7 rebs and careerhigh-tying 3 blocks vs. Stanford in Pac-12 Tournament semifinal (Mar. 3).





## Career Notes

• Has played in 97 games (33 starts - all in 2017-18).

• Is ASU's active career leader in points (672), rebounds (340) and blocks (34).

• Played in 33 games as a sophomore and more than doubled minutes per game as a freshman (17.6/7.9).

• Played in 31 games as a freshman and connected on 59 percent (17-29) of her shots in the final nine games of the season.

## <u>2017-18</u>

• Earned All-Pac-12 honors (coaches and media).

• Has started every game and leads ASU in scoring (12.4 ppg/20th in Pac-12) and 3-point FG pct. (41.0), is 2nd in rebounds (4.9 rpg) and blocks (12), 3rd in FG pct. (49.6/6th in Pac-12), FT pct. (76.9), O-rebs (1.8 rpg), and steals (1.0 spg) and 5th in assists (1.0 apg).

- Shot 44.4 percent from 3-point range (12-27) in Pac-12 play.
- Has scored in double figures 21x, including a career-high 30 points in
- ASU's win at Utah (Dec. 31), the most points by a Sun Devil since 2004.

• Currently has five 20-point games this season. Needs 1 more to equal former Sun Devil Sophie Brunner's 2016-17 team high of 6.

Has grabbed 5 or more rebs 18x, including career-high 14 vs. OSU (Mar. 2).
Games at Utah (Dec. 31)/vs. Cal (Jan. 5) saw her come through with one of the best 2-game performances in recent memory: averaged 28.0 ppg while knocking down 57 pct of FGs (24-42) and 3-point FGs (4-7).

- Just missed first career double-double (16 points/9 rebounds) vs. UTSA (Nov. 12) and again (11 points 9 rebounds) at Florida State (Dec. 10).
- Scored team-high 14 points (6-8 FGs) vs. Miss. St. (Nov. 23).
- Scored team-right 14 points (6-8 FGS) vs. Miss. St. (Nov. 25).
  Was named MVP of the ASU Classic after averaging 13.0 ppg vs. Buffalo
- (Dec. 2)/UC Riverside (Dec. 3). Led team with 18 points in win over Buffalo.

• Scored career-high 30 points – the first Sun Devil to score 30 or more points since 2004 – on 13-20 shooting (included career-high 3 triples) in ASU's win at Utah (Dec. 31).

• Poured in 16 of her game-high 26 points in the 2nd half and also grabbed 6 rebounds in ASU's win over Cal (Jan. 5).

• Led team with 22 points (9-14 FGs, 3-3 FTs) at Oregon (Jan. 14).

• Scored 17 of her 24 points in the 2nd half of ASU's win over Colorado (Jan. 21). Also added 6 rebounds and career-high-tying 3 assists.

- Had 11 points & tied for team lead with 8 rebs in win at Cal (Jan. 28).
- Had first career double-double (13 pts/11 rebs) at UCLA (Feb. 11).

• Scored 10 points and had a career-high 4 steals vs. Arizona (Feb. 16) and added team-high 14 points in the rematch (Feb. 18).

• Second career double-double (14 points, 14 rebounds) came in ASU's upset of No. 10 Oregon State in Pac-12 Tournament quarterfinal (Mar. 2). Helped lead ASU's comeback with 6 points in final 3:38 and 7 of her 14 rebounds in the 4th quarter.



## Career Notes

• A 2017 graduate of Homewood-Flossmoor High School in Flossmoor, Ill.

• Earned Class 3A/4A All-State recognition from the Illinois Basketball Coaches Association and was named to the All-Area and All-Conference teams as a senior in 2017. Also earned second-team recognition on the News-Gazette All-State Girls' Basketball Team.

• Was one of nine girls players from the state of Illinois nominated for the 2017 McDonald's All-American Game.

## <u>2017-18</u>

- Has played in 12 games (4.6 mpg).
- Is shooting 47.8 (11-23) from the floor.
- Has gotten into the scoring column in 9 of her 12 appearances, including a season-high 5 points in win over Sacramento State (Nov. 18).



## Career Notes

• Has played in 45 games.

Outstanding shooter who missed all 18 Pac-12 regular season games after suffering a foot injury in the days leading up to ASU's conference opener.
Despite limited playing time with the injury last season, was projected to be one of ASU's top returning offensive players in 2017-18.

• Is a member of ASU's Barrett, The Honors College.

## 2017-18

• Has played in 31 games and has scored in double figures 13x.

Was named to the CoSIDA Academic All-District<sup>®</sup> VIII Second Team.
Is currently 2nd on the team in 3-point FGs (25), 3rd in 3-point FG pct.

(38.5) and 4th in FT pct. (75.9) and scoring (8.5 ppg).

• Had back-to-back, 10-point games while shooting a combined 69 pct (9-13) in wins at Fresno State (Nov. 15)/vs. Sacramento State (Nov. 18).

• Tied her then-career-high in scoring (12 points) in consecutive outings vs. Green Bay (Nov. 24) and vs. Columbia (Nov. 25).

Established a then-career high (13 points) in win over Buffalo (Dec. 2).
Knocked down 3 triples and scored 11 points in win over UC Riverside (Dec. 3).

• Poured in a career-high 19 points (8-14 FGs) and grabbed a career-best 6 rebounds in win over Idaho (Dec. 18).

• Connected on career-high four 3-pointers (4-4) and scored 14 points in win over Arkansas (Dec. 21).

• Came back with 16-point effort to go with 5 rebounds in win at Colorado (Dec. 29).

• Scored 5 of her 9 points, including the game-winning basket with 12 seconds left in ASU's 83-81 win at Utah (Dec. 31).

• Hit 6-10 FGs & scored 9 of 14 points in the 2nd half of win vs. Cal (Jan. 5).

• Did not play due to injury in ASU's loss at Oregon (Jan. 14) and missed most of 2nd half of ASU's loss at Oregon State (Jan. 12).

• Connected on 58 percent of FGs (7-12) on road trip at Stanford (Jan. 26) and at Cal (Jan. 28).

• Scored 8 points to go with 4 rebounds in win vs. Washington (Feb. 2).

• Had 12 points and 5 rebounds in win over Washington State (Feb. 4).

• Added 8 points at UCLA (Feb. 11).

• Scored 12 points in each of ASU's wins over Arizona (Feb 16 & 18/combined 10-19 FGs).

OMEN'S

ETBALL

## NCAA Statistics

## Arizona St. - 2017-18 Women's Basketball Ranking Summary thru games 03/09/2018

	National	Conference		Value National Leader		Conference	Value
Statistic	Rank	Rank	Value			Leader	
Assist Turnover Ratio (349 ranked)	16	2	1.37	UConn	1.83	Oregon	1.45
Assists (349 ranked)	22	3	530	UConn	724	Oregon	647
Assists Per Game (349 ranked)	39	4	16.1	Drake	23.0	Oregon St.	19.3
Blocked Shots (349 ranked)	323	11	57	South Ala.	229	Oregon St.	185
Blocked Shots Per Game (349 ranked)	331	11	1.7	South Ala.	7.4	Oregon St.	6.2
Defensive Rebounds per Game (30 ranked)				Baylor	34	Oregon St.	31
Fewest Fouls (345 ranked)	50	3	463	Chattanooga	356	Oregon St.	367
Fewest Turnovers (349 ranked)	26	2	388	Villanova	291	Southern California	365
Field-Goal Percentage (349 ranked)	38	4	44.4	UConn	52.9	Oregon	49.8
Field-Goal Percentage Defense (349 ranked)	262	9	41.5	Green Bay	32.1	Oregon St.	34.6
Free Throw Attempts (349 ranked)	214	6	490	Prairie View	788	Southern California	ı 571
Free Throws Made (349 ranked)	205	6	348	Prairie View	572	Southern California	430
Free-Throw Percentage (349 ranked)	143	6	71.0	Evansville	82.0	Arizona	76.3
Offensive Rebounds per Game (30 ranked)				Troy	21	UCLA	17
Personal Fouls Per Game (349 ranked)	19	2	14.0	UConn	12.2	Oregon St.	12.2
Rebound Margin (349 ranked)	34	4	6.8	Baylor	18.7	Oregon St.	10.2
Rebounds (349 ranked)	92	6	1,213	Baylor	1,560	Stanford	1,310
Rebounds Per Game (349 ranked)	200	8	36.76	Troy	49.77	Oregon St.	42.43
Scoring Defense (349 ranked)	30	1	56.8	Green Bay	46.1	Arizona St.	56.8
Scoring Margin (349 ranked)	48	4	10.9	UConn	36.9	Oregon	18.8
Scoring Offense (349 ranked)	114	8	67.8	UConn	88.8	Oregon	81.9
Steals (349 ranked)	171	8	232	Lamar University	491	Southern California	309
Steals Per Game (349 ranked)	221	8	7.0	Lamar University	17.5	Southern California	10.0
Three Pt FG Defense (349 ranked)	70	3	29.9	Texas St.	24.8	Stanford	28.3
Three-Point Field Goals Attempted (149 ranked)				FGCU	1,111	Washington	791
Three-Point Field Goals Made (349 ranked)	219	12	158	FGCU	402	Oregon	305
Three-Point Field Goals Per Game (349 ranked)	266	12	4.8	FGCU	12.2	Oregon	9.0
Three-Point Field-Goal Percentage (349 ranked)	99	5	33.5	Oregon St.	40.6	Oregon St.	40.6
Turnover Margin (349 ranked)	59	3	3.18	Lamar University	13.14	Southern California	4.77
Turnovers Forced (349 ranked)	222	6	14.94	Lamar University	28.07	Washington	17.80
Turnovers Per Game (349 ranked)	11	1	11.8	Mercer	9.2	Arizona St.	11.8
Won-Lost Percentage (349 ranked)	96	7	63.6	UConn	100.0	Oregon	88.2

		National	Conference		National Leader		Conference	
Statistic	Player	Rank	Rank	value	National Leader	Value	Leader	Value
Assist Turnover Ratio (250 ranked)	Reili Richardson	6	1	3.38	Sydni Means, Mercer	4.67	Reili Richardson, Arizona St.	3.38
	Kiara Russell	18	2	2.72				
Assists (143 ranked)	Reili Richardson	41	6	159	Tiana Mangakahia, Syracuse	297	Sabrina Ionescu, Oregon	264
Assists Per Game (248 ranked)	Reili Richardson	68	8	4.8	Tiana Mangakahia, Syracuse	9.9	Sabrina Ionescu, Oregon	7.8
Blocked Shots (140 ranked)		1			Abby Rendle, William & Mary	128	Marie Gülich, Oregon St.	89
Blocked Shots Per Game (249 ranked)					Sara Hamson, BYU	4.31	Marie Gülich, Oregon St.	2.97
Defensive Rebounds per Game (30 ranked)					Natalie Butler, George Mason	11		
Double Doubles (40 ranked)		1			Natalie Butler, George Mason	31	Monique Billings, UCLA	16
Field Goal Attempts (150 ranked)					Jessica Kovatch, Saint Francis (PA)	606	Sabrina Ionescu, Oregon	481
Field Goals Made (146 ranked)		1			Megan Gustafson, Iowa	308	Ruthy Hebard, Oregon	236
Field-Goal Percentage (250 ranked)	Kianna Ibis	81	6	49.6	Megan Gustafson, Iowa	66.8	Ruthy Hebard, Oregon	65.9
Final Points (199 ranked)					Kelsey Mitchell, Ohio St.	810	Sabrina Ionescu, Oregon	658
Free Throw Attempts (149 ranked)		1			Shala Dobbins, Prairie View	362	Minyon Moore, Southern California	178
Free Throws Made (145 ranked)					Shala Dobbins, Prairie View	291	Minyon Moore, Southern California	136
Free-Throw Percentage (249 ranked)		1			Kitija Laksa, South Fla.	96.5	Asha Thomas, California	87.5
Minutes Played (148 ranked)		1			Tyra Buss, Indiana	1247:00	Sabrina Ionescu, Oregon	1216:00
Minutes Played Per Game (150 ranked)		1			Tyra Buss, Indiana	40.23	Minyon Moore, Southern California	38.71
Offensive Rebounds per Game (30 ranked)		1			Teaira McCowan, Mississippi St.	6		
Points Per Game (248 ranked)		1			Megan Gustafson, Iowa	25.6	Sabrina Ionescu, Oregon	19.4
Rebounds (148 ranked)					Natalie Butler, George Mason	521	Monique Billings, UCLA	300
Rebounds Per Game (250 ranked)		1			Natalie Butler, George Mason	16.3	Monique Billings, UCLA	9.7
Steals (150 ranked)					Chastadie Barrs, Lamar University	186	Jordin Canada, UCLA	98
Steals Per Game (250 ranked)					Chastadie Barrs, Lamar University	6.64	Jordin Canada, UCLA	3.16
Three-Point Field Goals Attempted (149 ranked)					Jessica Kovatch, Saint Francis (PA)	358	Aliyah Mazyck, Southern California	265
Three-Point Field Goals Made (144 ranked)					Jessica Kovatch, Saint Francis (PA)	138	Sabrina Ionescu, Oregon	94
Three-Point Field Goals Per Game (247 ranked)					Toshua Leavitt, Texas St.	4.57	Aliyah Mazyck, Southern California	2.77
Three-Point Field-Goal Percentage (208 ranked					Maci Morris, Kentucky	47.5	Lexi Bando, Oregon	47.3
Triple Doubles (5 ranked)					Sabrina Ionescu, Oregon	5	Sabrina Ionescu, Oregon	5

## 2017-18 Sun Devil Women's Basketball Arizona State Combined Team Statistics (as of Mar 04, 2018) All games

	RECO					'ERAI			IOME		A	WAY			NEU		L	_				
	ALL G/ CONFE		Ē			21-12 10-8			13-3 6-3			5-6 4-5				-3 -0						
	NON-C			F		10-6			6-3 7-0			4-5 1-1				-0 -3						
				-											0	U						
					Total		3-Poir		F-Thro			Rebou	Inds									
##	Player	gp-gs	min		fg-fga		3fg-fga	3fg%	ft-fta	ft%	off	def	tot	avg		dq	а		blk		pts	avg
42	Ibis, Kianna	33-33	839		177-357	.496		.410		.769	59	104	163	4.9	48	0	34	31			410	12.4
03	Haines, Sabrina	9-6			29-72	.403	8-28	.286		.867	9	25	34	3.8	20	1	8	17	0	11	92	10.2
11	Ryan, Robbi	33-27			128-286	.448		.344		.750	46	79	125	3.8	78	2	86	72	4	31	331	10.0
22	Ekmark, Courtney	33-33			112-282	.397		.387		.790	38	111	149	4.5	47	0	72	44	4	37	331	10.0
52	Ruden, Jamie	31-0			109-244	.447		.385	22-29	.759	19	52	71	2.3	25	0	13	24	7	8	265	8.5
33	Johnson-Chapman, Ch	33-33	710	21.5	97-174	.557	0-0	.000		.522	72	144	216	6.5	87	2	19	47	19	17	229	6.9
01	Richardson, Reili	33-29	948	28.7	64-201	.318	18-77	.234	40-57	.702	20	88	108	3.3	24	0	159	47	3	33	186	5.6
21	Elenga, Sophia	33-0	598	18.1	75-145	.517	1-4	.250	33-53	.623	63	70	133	4.0	55	0	22	43	5	16	184	5.6
04	Russell, Kiara	32-4	705	22.0	54-131	.412	6-23	.261	41-57	.719	20	47	67	2.1	57	0	98	36	1	37	155	4.8
44	Rubin, Eva	12-0	55	4.6	11-23	.478	0-0	.000	6-8	.750	2	4	6	0.5	6	0	1	4	2	1	28	2.3
24	Sanders, Bre'yanna	28-0	240	8.6	9-33	.273	5-25	.200	2-3	.667	5	19	24	0.9	16	0	18	8	0	9	25	0.9
	Team										60	57	117					15				
-	Total	33	6600		865-1948	.444	158-472	.335	348-490	.710	413	800	1213	36.8	463	5	530	388	57	232	2236	67.8
	Opponents	33	6600		731-1761	.415	158-529	.299	256-371	.690	271	716	987	29.9	530	-	375	493	97	188	1876	56.8
ΤE	AM STATISTICS		A	<b>A</b> SU	OP	P			Date	0	ppon	ent						í.	Scor	re		Att.
	ORING		2	236	187	76			11/12/17	U	TSA						W		74-4		4	639
	oints per game			57.8	56	.8			11/15/17	at	Fresr	no Sta	te				W		81-4		2	209
	coring margin			10.9		-			11/18/17	S	ACRA	MENT	O ST	ATE			W	1	106-!	58	1	788
	ELD GOALS-ATT		865-1		731-176				11/19/17		OLGA						W		65-5			394
	ield goal pct POINT FG-ATT		158-	444	.41 158-52			#	11/23/17				PPI ST	ATE			L		57-6			982
	-point FG pct			472 335	.29			#	11/24/17 11/25/17			EN BA					L		48-6			400 982
	-pt FG made per game			4.8		.8		#	12/2/17		UFFA		4				W W		72-4 76-5			233
	EE THROWS-ATT		348-		256-37				12/3/17			ERSI	)F				W		73-4			523
	ree throw pct			710	.69				12/10/17			la Sta					L		66-7			671
F	-Throws made per game	<u></u>	1	10.5		.8			12/18/17		OHA						W		77-3			723
	BOUNDS			213	98				12/21/17	A	RKAN	SAS					W		89-4	3	1	988
	ebounds per game			36.8	29	.9		*	12/29/17		Color						W		72-4			860
	ebounding margin			+6.8	0-	-		*	12/31/17		UTA						W		83-8			463
	SISTS			530 16.1	37 11			*	1/5/18			RNIA					W		80-7			239
	ssists per game IRNOVERS			388	49			*	1/7/18		TANF	ORD on Sta	to				W		73-6			096
	urnovers per game			11.8	14			*	1/12/18 01/14/18		Oreg		lie				L		54-5 64-7			954 416
	urnover margin			+3.2		-		*	1/19/18		TAH	011					L		56-5			787
	ssist/turnover ratio			1.4	0	.8		*	1/21/18		OLOR	ADO					w		73-5			008
	EALS			232	18	38		*	1/26/18		Stanf						L		50-7			905
	teals per game			7.0		.7		*	1/28/18	at	Califo	ornia					W		57-4	2	2	521
	OCKS			57		97		*	2/2/18			NGTO					W		61-4			078
	locks per game		45	1.7		.9		*	2/4/18			NGTO	N ST	ATE			W		77-5			588
				813 962	4664 11-268			*	2/9/18		USC						L		62-7			647
	ome games-Avg/Game eutral site-Avg/Game		16-2	- 000	6-285			*	02/11/18								L		63-7			690
IN				-	0-200			*	2/16/18 2/18/18		RIZON Arizo						W W		75-5 69-4			025 154
Sco	ore by Periods 1	lst 2n	d 3ro	d 4t	h Totals	5		*	2/18/18		REGO						W L		09-4 44-5			446
		33 57						*	2/25/18			)N ST	ATE				L		60-6			258
		27 44							03/01/18		S Arizo						Ŵ		76-4			157
									03/02/18	VS	s Oreg	on Sta	ate				W		57-5		4	741
									03/03/18	VS	s Stan	ford					L		46-5	8	6	889

\* = Conference game # = Cancun Challenge

## 2017-18 Sun Devil Women's Basketball Arizona State Extended Season Box Score (as of Mar 06, 2018) All games

RECORD:	OVERALL	HOME	AWAY	NEUTRAL
ALL GAMES	21-12	13-3	5-6	3-3
CONFERENCE	10-8	6-3	4-5	0-0
NON-CONFERENCE	11-4	7-0	1-1	3-3

					Total		3-Poin	t	F-Throw	N		Rebo	unds													
##	Player	gp-gs	min	avg	fg-fga	fg%	3fg-fga	3fg%	ft-fta	ft%	off	def	tot	avg	pf	dq	а	a/g	to	to/g	a/to	blk	blk/g	stl stl/g	pts	avg
42	Ibis, Kianna	33-33	839	25.4	177-357	.496	16-39	.410	40-52	.769	59	104	163	4.9	48	0	34	1.03	31	0.94	1.10	12	0.36	32 0.97	410	12.4
03	Haines, Sabrina	9-6	220	24.4	29-72	.403	8-28	.286	26-30	.867	9	25	34	3.8	20	1	8	0.89	17	1.89	0.47	0	0.00	11 1.22	92	10.2
11	Ryan, Robbi	33-27	921	27.9	128-286	.448	21-61	.344	54-72	.750	46	79	125	3.8	78	2	86	2.61	72	2.18	1.19	4	0.12	31 0.94	331	10.0
22	Ekmark, Courtney	33-33	937	28.4	112-282	.397	58-150	.387	49-62	.790	38	111	149	4.5	47	0	72	2.18	44	1.33	1.64	4	0.12	37 1.12	331	10.0
52	Ruden, Jamie	31-0	427	13.8	109-244	.447	25-65	.385	22-29	.759	19	52	71	2.3	25	0	13	0.42	24	0.77	0.54	7	0.23	8 0.26	265	8.5
33	Johnson-Chapman, Cha	33-33	710	21.5	97-174	.557	0-0	.000	35-67	.522	72	144	216	6.5	87	2	19	0.58	47	1.42	0.40	19	0.58	17 0.52	229	6.9
01	Richardson, Reili	33-29	948	28.7	64-201	.318	18-77	.234	40-57	.702	20	88	108	3.3	24	0	159	4.82	47	1.42	3.38	3	0.09	33 1.00	186	5.6
21	Elenga, Sophia	33-0	598	18.1	75-145	.517	1-4	.250	33-53	.623	63	70	133	4.0	55	0	22	0.67	43	1.30	0.51	5	0.15	16 0.48	184	5.6
04	Russell, Kiara	32-4	705	22.0	54-131	.412	6-23	.261	41-57	.719	20	47	67	2.1	57	0	98	3.06	36	1.13	2.72	1	0.03	37 1.16	155	4.8
44	Rubin, Eva	12-0	55	4.6	11-23	.478	0-0	.000	6-8	.750	2	4	6	0.5	6	0	1	0.08	4	0.33	0.25	2	0.17	1 0.08	28	2.3
24	Sanders, Bre'yanna	28-0	240	8.6	9-33	.273	5-25	.200	2-3	.667	5	19	24	0.9	16	0	18	0.64	8	0.29	2.25	0	0.00	9 0.32	25	0.9
	Total	33	6600		865-1948	.444	158-472	.335	348-490	.710	413	800	1213	36.8	463	5	530	16.06	388	11.76	1.37	57	1.73	232 7.03	2236	67.8
	Opponents	33	6600		731-1761	.415	158-529	.299	256-371	.690	271	716	987	29.9	530	-	375	11.36	493	14.94	0.76	97	2.94	188 5.70	1876	56.8

Score by Periods	1st	2nd	3rd	4th	Totals
Arizona State	533	573	558	572	2236
Opponents	427	445	499	505	1876

## 2017-18 Sun Devil Women's Basketball Arizona State Combined Team Statistics (as of Feb 25, 2018) Conference games only

	RECOR				٥١	/ERAL	.L		OME		Α	WAY			NEUT		L	_				
	ALL GA					10-8			6-3			4-5				-0						
	CONFE			_		10-8			6-3			4-5				-0						
	NON-C	ONFER	RENC	E		0-0			0-0			0-0			0-	-0						
					Tota	I	3-Poi	nt	F-Thro	w		Rebou	inds									
##	Player	gp-gs	min	avg	fg-fga	fg%	3fg-fga	3fg%	ft-fta	ft%	off	def	tot	avg	pf	dq	а	to	blk	stl	pts	avg
42	Ibis, Kianna	18-18	481	26.7	98-208	.471	12-27	.444	24-30	.800	32	63	95	5.3	27	0	17	21	4	16	232	12.9
11	Ryan, Robbi	18-18	537	29.8	72-175	.411	15-44	.341	37-50	.740	27	45	72	4.0	51	2	47	44	1	18	196	10.9
22	Ekmark, Courtney	18-18	565	31.4	67-157	.427	36-87	.414	25-30	.833	17	67	84	4.7	26	0	42	21	1	22	195	10.8
52	Ruden, Jamie	17-0			56-130	.431	9-33	.273	13-16	.813	8	28	36	2.1	13	0	10	19	5	3	134	7.9
01	Richardson, Reili	18-18			36-115	.313	9-42	.214	28-38	.737	11	49	60	3.3	17	0	86	30		21	109	6.1
33	Johnson-Chapman, Ch			21.4	46-85	.541	0-0	.000	11-27	.407	39	76	115	6.4	52	1	9	22	4	6	103	5.7
	Elenga, Sophia	18-0		17.6	40-03	.606	0-0	.000	17-28	.407	29	42	71	3.9	27	0	14	22	4	6	103	5.7
21	<b>0</b> .			21.8	31-72	.431	5-14			.593	12	42	33		26			18	0		83	4.9
04	Russell, Kiara	17-0						.357	16-27					1.9		0	46			19		
44	Rubin, Eva	5-0	11	2.2	2-4	.500	0-0	.000	2-2	1.000	1	0	1	0.2	1	0	0	1	1	0	6	1.2
24	Sanders, Bre'yanna	18-0	138	7.7	4-16	.250	2-11	.182	2-3	.667	0	7	7	0.4	10	0	11	5	0	5	12	0.7
_	Team										38	25	63					9				
	Total	18	3600		455-1033		88-258		175-251	.697	214	423	637		250	3	282				1173	65.2
	Opponents	18	3600		432-965	.448	85-290	.293	136-196	.694	137	390	527	29.3	270	-	231	240	61	111	1085	60.3
тс	AM STATISTICS		^	SU	OF	חר			Data	0	opop	nt							Scor			Λ++
	ORING			173	10				Date 12/29/17		opon∉ Color								72-4			<u>Att.</u> 860
	pints per game			5.2	60				12/29/17		UTA						W		72-4 83-8			860 463
	coring margin			-4.9	00	-			1/5/18			RNIA					W W		80-7			403 239
	LD GOALS-ATT		455-1		432-9	65			1/7/18		TANF(						W		73-6			237 096
Fi	eld goal pct			440	.4	48			1/12/18			on Sta	te				L		54-5			954
3 P	OINT FĠ-ATT		88-	258	85-29				01/14/18		Oreg						L		64-7			416
3-	point FG pct			341		93		*	1/19/18		ТАН						L		56-5			787
	pt FG made per game			4.9		.7		*	1/21/18	С	OLOR	ADO					W		73-5	9	2	800
	EE THROWS-ATT		175-		136-1				1/26/18	at	Stanf	ord					L		50-7			905
	ee throw pct			697		94			1/28/18		Califo						W		57-4			521
	Throws made per game			9.7		'.6 27			2/2/18			VGTO					W		61-4			078
	BOUNDS			637 35.4	5. 29	27			2/4/18			NGTO	N ST/	41E			W		77-5			588
	ebounds per game ebounding margin			-6.1	27	-			2/9/18		USC						L		62-7 63-7			647 690
	SISTS			282	2	31			02/11/18 2/16/18		#8/7   Rizon						L W		03-7 75-5			090 025
	ssists per game			5.7	12				2/18/18		Arizo						W		69-4			154
	RNOVERS			218		40			2/23/18		REGC						L		44-5			446
Τι	urnovers per game		1	2.1	13	8.3			2/25/18			N ST	ATE				L		60-6			258
Τι	urnover margin			-1.2		-																
	ssist/turnover ratio			1.3		.0		* =	Conferen	ce gan	ne											
	EALS			116		11		# =	Cancun	Challer	ige											
	eals per game			6.4		.2																
	OCKS			19		61																
	ocks per game TENDANCE			1.1 525	3 236	8.4 10																
	ome games-Avg/Game			947	9-26																	
	eutral site-Avg/Game		7-Z	ידי -		-0																
Sec	pre by Periods 1	st 2no	d 3ro	d 4t	h Total	ç																
	cona State 29					_																
		37 247																				
- 1-1			_,																			

## Individual Career History

						E	Ekmark, C	ourtne	ey.										
<b>C</b>			Total		3-Point		F-Throw		- 66	Rebo			f	£.			L. II.	- 41	Scoring
Season 2017-18	<u>gp-gs</u> 33-33	min/avg 937/28.4	fg-fga 112-282	.397	fg-fga 58-150	pct .387	ft-fta 49-62	pct .790	<u>off</u> 38	def 111	<u>tot</u> 149	avg 4.5	pf 47	<u>fo</u> 0	ast 72	<u>to</u> 44	blk 4	stl 37	pts avg 331 10.0
TOTAL	33-33	937/28.4	112-282	.397	58-150	.387	49-62	.790	38	111	149	4.5	47	0	72	44	4	37	331 10.0
				1			Elenga, S					1						I	
Season	gp-gs	min/avg	Total fg-fga	pct	3-Point fg-fga	pct	F-Throw ft-fta	rs pct	off	Rebo def	unds tot	avg	pf	fo	ast	to	blk	stl	Scoring pts avg
2017-18 TOTAL	33-0 33-0	598/18.1 598/18.1	75-145 75-145	.517 .517	1-4 1-4	.250 .250	33-53 33-53	.623 .623	63 63	70 70	133 133	4.0 4.0	55 55	0 0	22 22	43 43	5 5	16 16	184 5.6 184 5.6
·							Haines, S	abrina	1			•							
			Total		3-Point		F-Throw	s		Rebo	unds								Scoring
Season 2015-16	<u>gp-gs</u> 33-0	min/avg 574/17.4	fg-fga 60-144	pct .417	fg-fga 15-47	pct .319	ft-fta 39-45	pct .867	off 25	def 47	tot 72	avg 2.2	pf 53	fo 0	ast 27	to 24	blk 4	stl 23	pts avg 174 5.3
2016-17 2017-18	33-32 9-6	896/27.2 220/24.4	70-195 29-72	.359 .403	29-75 8-28	.387 .286	58-67 26-30	.866 .867	18 9	66 25	84 34	2.5 3.8	73 20	1 1	79 8	55 17	1 0	32 11	227 6.9 92 10.2
TOTAL		1690/22.5	159-411	.387	52-150	.347	123-142	.866	, 52	138	190	2.5	146	2	114	96	5	66	493 6.6
							lbis, Kia	anna											
Cassan			Total		3-Point		F-Throw		- "	Rebo				60		4.0	h II.		Scoring
Season 2015-16	<u>gp-gs</u> 31-0	min/avg 244/7.9	fg-fga 37-89	pct .416	fg-fga 1-12	 .083	ft-fta 11-18	pct .611	off 17	def 33	tot 50	avg 1.6	pf 19	fo 0	ast 5	to 19	blk 8	stl 10	pts avg 86 2.8
2016-17 2017-18	33-0 33-33	582/17.6 839/25.4	76-191 177-357	.398 .496	7-16 16-39	.438 .410	17-29 40-52	.586 .769	48 59	79 104	127 163	3.8 4.9	35 48	0 0	22 34	47 31	14 12	23 32	176 5.3 410 12.4
TOTAL	97-33	1665/17.2	290-637	.455	24-67	.358	68-99	.687	124	216	340	3.5	102	0	61	97	34	65	672 6.9
						Joh	nson-Cha	pman,	Cha										
Sassan	an ac	min/ava	Total	nct	3-Point		F-Throw	'S		Rebo		2)/(2)	nf	fo	act	to	blk	ctl	Scoring
<u>Season</u> 2015-16	<u>gp-gs</u> 25-0	min/avg 152/6.1	fg-fga 17-38	pct .447	3-Point fg-fga 0-0	pct .000	F-Throw ft-fta 4-11	rs pct .364	off 19	def 22	tot 41	avg 1.6	pf 23	fo 1	ast 2	to 9	blk 3	stl 6	pts avg 38 1.5
			fg-fga	.447 .481	fg-fga	pct	F-Throw ft-fta	rs pct .364 .000	off	def	tot	1.6 1.5					3 9		pts avg
2015-16 2016-17	25-0 29-0 33-33	152/6.1 197/6.8	fg-fga 17-38 13-27	.447	fg-fga 0-0 0-0	pct .000 .000	F-Throw <u>ft-fta</u> 4-11 0-5	rs pct .364	off 19 18	def 22 25	tot 41 43	1.6	23 34	1 0	2 5	9 14	3	6 8	pts avg 38 1.5 26 0.9
2015-16 2016-17 2017-18	25-0 29-0 33-33	152/6.1 197/6.8 710/21.5	fg-fga 17-38 13-27 97-174	.447 .481 .557	fg-fga 0-0 0-0 0-0	pct .000 .000 .000 .000	F-Throw <u>ft-fta</u> 4-11 0-5 35-67	rs 	off 19 18 72 109	def 22 25 144	tot 41 43 216	1.6 1.5 6.5	23 34 87	1 0 2	2 5 19	9 14 47	3 9 19	6 8 17	pts         avg           38         1.5           26         0.9           229         6.9
2015-16 2016-17 2017-18 TOTAL	25-0 29-0 33-33 87-33	152/6.1 197/6.8 710/21.5 1059/12.2	fg-fga 17-38 13-27 97-174 127-239 Total	.447 .481 .557 .531	fg-fga 0-0 0-0 0-0 0-0	pct .000 .000 .000	F-Throw <u>ft-fta</u> 4-11 0-5 35-67 39-83 <u>Richardso</u> F-Throw	rs <u>pct</u> .364 .000 .522 .470 m, Rei	off 19 18 72 109	def 22 25 144 191 Rebo	tot 41 43 216 300	1.6 1.5 6.5 3.4	23 34 87 144	1 0 2 3	2 5 19 26	9 14 47 70	3 9 19 31	6 8 17 31	pts         avg           38         1.5           26         0.9           229         6.9           293         3.4
2015-16 2016-17 2017-18 TOTAL Season 2016-17	25-0 29-0 33-33 87-33 gp-gs 33-25	152/6.1 197/6.8 710/21.5 1059/12.2 min/avg 935/28.3	fg-fga 17-38 13-27 97-174 127-239 Total fg-fga 88-258	.447 .481 .557 .531 pct .341	fg-fga 0-0 0-0 0-0 0-0 0-0 3-Point fg-fga 22-92	pct .000 .000 .000 .000	F-Throw <u>ft-fta</u> 4-11 0-5 35-67 39-83 <u>Richardso</u> F-Throw <u>ft-fta</u> 79-96	rs pct .364 .000 .522 .470 m, Rei rs pct .823	off 19 18 72 109 Ii 0ff 22	def 22 25 144 191 Rebo def 53	tot 41 43 216 300 unds tot 75	1.6 1.5 6.5 3.4 avg 2.3	23 34 87 144 pf 39	1 0 2	2 5 19 26 ast 126	9 14 47 70 to 67	3 9 19 31 blk 7	6 8 17 31 <u>stl</u> 35	pts         avg           38         1.5           26         0.9           229         6.9           293         3.4           Scoring           pts         avg           277         8.4
2015-16 2016-17 2017-18 TOTAL	25-0 29-0 33-33 87-33 gp-gs 33-25 33-29	152/6.1 197/6.8 710/21.5 1059/12.2 min/avg	fg-fga 17-38 13-27 97-174 127-239 Total fg-fga	.447 .481 .557 .531	fg-fga 0-0 0-0 0-0 0-0 0-0 3-Point fg-fga	pct .000 .000 .000 .000	F-Throw <u>ft-fta</u> 4-11 0-5 35-67 39-83 Richardso F-Throw ft-fta	rs <u>pct</u> .364 .000 .522 .470 m, Rei	off 19 18 72 109 Ii	def 22 25 144 191 Rebo def 53 88	tot 41 43 216 300 unds tot	1.6 1.5 6.5 3.4	23 34 87 144 pf	1 0 2 3	2 5 19 26 ast	9 14 47 70 to	3 9 19 31 blk	6 8 17 31 stl	pts         avg           38         1.5           26         0.9           229         6.9           293         3.4   Scoring pts avg
2015-16 2016-17 2017-18 TOTAL Season 2016-17 2017-18	25-0 29-0 33-33 87-33 gp-gs 33-25 33-29	152/6.1 197/6.8 710/21.5 1059/12.2 <u>min/avg</u> 935/28.3 948/28.7	fg-fga 17-38 13-27 97-174 127-239 Total fg-fga 88-258 64-201	.447 .481 .557 .531 .531	fg-fga 0-0 0-0 0-0 0-0 0-0 3-Point fg-fga 22-92 18-77	pct .000 .000 .000 .000 .000	F-Throw <u>ft-fta</u> 4-11 0-5 35-67 39-83 Richardso F-Throw <u>ft-fta</u> 79-96 40-57	rs pct .364 .000 .522 .470 m, Rei rs pct .823 .702 .778	off 19 18 72 109 Ii 0ff 22 20	def 22 25 144 191 Rebo def 53 88	tot 41 43 216 300 unds tot 75 108	1.6 1.5 6.5 3.4 avg 2.3 3.3	23 34 87 144 <u>pf</u> 39 24	1 0 2 3 fo 0 0	2 5 19 26 <u>ast</u> 126 159	9 14 47 70 to 67 47	3 9 19 31 blk 7 3	6 8 17 31 31 <u>stl</u> 35 33	pts         avg           38         1.5           26         0.9           229         6.9           293         3.4           Scoring           pts         avg           277         8.4           186         5.6
2015-16 2016-17 2017-18 TOTAL Season 2016-17 2017-18	25-0 29-0 33-33 87-33 gp-gs 33-25 33-29	152/6.1 197/6.8 710/21.5 1059/12.2 <u>min/avg</u> 935/28.3 948/28.7	fg-fga 17-38 13-27 97-174 127-239 Total fg-fga 88-258 64-201	.447 .481 .557 .531 .531	fg-fga 0-0 0-0 0-0 0-0 0-0 3-Point fg-fga 22-92 18-77	pct .000 .000 .000 .000 .000	F-Throw <u>ft-fta</u> 4-11 0-5 35-67 39-83 Richardso F-Throw <u>ft-fta</u> 79-96 40-57 119-153	rs pct .364 .000 .522 .470 m, Rei rs pct .823 .702 .778 Eva	off 19 18 72 109 Ii 0ff 22 20	def 22 25 144 191 Rebo def 53 88	tot 41 43 216 300 unds tot 75 108 183	1.6 1.5 6.5 3.4 avg 2.3 3.3	23 34 87 144 <u>pf</u> 39 24	1 0 2 3 fo 0 0	2 5 19 26 <u>ast</u> 126 159	9 14 47 70 to 67 47	3 9 19 31 blk 7 3	6 8 17 31 31 <u>stl</u> 35 33	pts         avg           38         1.5           26         0.9           229         6.9           293         3.4           Scoring           pts         avg           277         8.4           186         5.6
2015-16           2016-17           2017-18           TOTAL             Season           2016-17           2017-18           TOTAL             Season             Season	25-0 29-0 33-33 87-33 97-33 33-25 33-29 66-54 gp-gs	152/6.1 197/6.8 710/21.5 1059/12.2 935/28.3 948/28.7 1883/28.5	fg-fga 17-38 13-27 97-174 127-239 Total fg-fga 88-258 64-201 152-459 Total fg-fga	.447 .481 .557 .531 .341 .318 .331	fg-fga 0-0 0-0 0-0 0-0 3-Point fg-fga 22-92 18-77 40-169 3-Point fg-fga	pct .000 .000 .000 .000 .000 .239 .234 .237	F-Throw <u>ft-fta</u> 4-11 0-5 35-67 39-83 <b>Richardso</b> F-Throw <u>ft-fta</u> 79-96 40-57 119-153 <b>Rubin</b> , F-Throw ft-fta	rs pct .364 .000 .522 .470 m, Rei rs pct .823 .702 .778 Eva	off 19 18 72 109 11 09 11 22 20 42 42	def 22 25 144 191 Rebo def 53 88 141 Rebo def	tot 41 43 216 300 unds tot 75 108 183 unds tot	1.6 1.5 6.5 3.4 2.3 3.3 2.8 avg	23 34 87 144 9f 39 24 63	1 0 2 3 60 0 0 0 0 0	2 5 19 26 126 126 159 285 ast	9 14 47 70 67 47 114	3 9 19 31 blk 7 3 10 blk	6 8 17 31 35 33 68 stt	pts         avg           38         1.5           26         0.9           229         6.9           293         3.4           Scoring         -           pts         avg           277         8.4           186         5.6           463         7.0           Scoring         -           pts         avg
2015-16 2016-17 2017-18 TOTAL <u>Season</u> 2016-17 2017-18 TOTAL	25-0 29-0 33-33 87-33 gp-gs 33-25 33-29 66-54	152/6.1 197/6.8 710/21.5 1059/12.2 <u>min/avg</u> 935/28.3 948/28.7 1883/28.5	fg-fga 17-38 13-27 97-174 127-239 Total fg-fga 88-258 64-201 152-459 Total	.447 .481 .557 .531 .341 .318 .331	fg-fga 0-0 0-0 0-0 0-0 3-Point fg-fga 22-92 18-77 40-169 3-Point	pct .000 .000 .000 .000	F-Throw <u>ft-fta</u> 4-11 0-5 35-67 39-83 <b>Richardso</b> F-Throw <u>ft-fta</u> 79-96 40-57 119-153 <b>Rubin</b> , F-Throw	rs pct .364 .000 .522 .470 m, Rei rs pct .823 .702 .778 Eva	off 19 18 72 109 <b>I</b> <b>i</b> 22 20 42	def 22 25 144 191 Rebo def 53 88 141 Rebo	tot 41 43 216 300 unds tot 75 108 183 unds	1.6 1.5 6.5 3.4 avg 2.3 3.3 2.8	23 34 87 144 <u>pf</u> 39 24 63	1 0 2 3 3 <u>fo</u> 0 0 0	2 5 19 26 26 126 159 285	9 14 47 70 <u>to</u> 67 47 114	3 9 19 31 <u>blk</u> 7 3 10	6 8 17 31 35 33 68	pts         avg           38         1.5           26         0.9           229         6.9           293         3.4           Scoring         -           pts         avg           277         8.4           186         5.6           463         7.0           Scoring         -
2015-16           2016-17           2017-18           TOTAL             Season           2016-17           2017-18           TOTAL             Season           2017-18           TOTAL	25-0 29-0 33-33 87-33 33-25 33-29 66-54 gp-gs 12-0	152/6.1 197/6.8 710/21.5 1059/12.2 935/28.3 948/28.7 1883/28.5 min/avg 55/4.6	fg-fga 17-38 13-27 97-174 127-239 Total fg-fga 88-258 64-201 152-459 Total fg-fga 11-23	.447 .481 .557 .531 .341 .318 .331 .331	fg-fga           0-0           0-0           0-0           0-0           0-0           3-Point           fg-fga           22-92           18-77           40-169           3-Point           fg-fga           3-Point           fg-fga           0-0	pct .000 .000 .000 .000 .000 .239 .234 .237	F-Throw <u>ft-fta</u> 4-11 0-5 35-67 39-83 Richardso F-Throw <u>ft-fta</u> 79-96 40-57 119-153 Rubin, F-Throw <u>ft-fta</u> 6-8	rs pct .364 .000 .522 .470 m, Rei rs pct .823 .702 .778 Eva rs pct .750 .750	off 19 18 72 109 11 109 11 22 20 42 20 42 20 42	def 22 25 144 191 Rebo def 53 88 141 Rebo def 4	tot 41 43 216 300 unds tot 75 108 183 unds tot 6	1.6 1.5 6.5 3.4 2.3 3.3 2.8 avg 0.5	23 34 87 144 97 39 24 63 9 6	1 0 2 3 6 0 0 0 0 0 0	2 5 19 26 126 159 285 ast 1	9 14 47 70 67 47 114 to 4	3 9 19 31 blk 7 3 10 blk 2	6 8 17 31 35 33 68 stt 1	pts         avg           38         1.5           26         0.9           229         6.9           293         3.4           Scoring
2015-16           2016-17           2017-18           TOTAL             Season           2016-17           2017-18           TOTAL             Season           2017-18           TOTAL	25-0 29-0 33-33 87-33 37-33 33-25 33-29 66-54 96-54 9p-gs 12-0 12-0	152/6.1 197/6.8 710/21.5 1059/12.2 935/28.3 948/28.7 1883/28.5 min/avg 55/4.6 55/4.6	fg-fga 17-38 13-27 97-174 127-239 Total fg-fga 88-258 64-201 152-459 Total fg-fga 11-23 11-23 11-23	.447 .481 .557 .531 .341 .318 .331 <u>pct</u> .478 .478	fg-fga           0-0           0-0           0-0           0-0           0-0           3-Point           fg-fga           22-92           18-77           40-169           3-Point           fg-fga           0-0           0-0           0-0           0-0           0-0           3-Point	pct .000 .000 .000 .000 .000 .239 .234 .237 .237 .237	F-Throw <u>ft-fta</u> 0-5 35-67 39-83 Richardso F-Throw <u>ft-fta</u> 79-96 40-57 119-153 Rubin, F-Throw <u>ft-fta</u> 6-8 6-8 8 Ruden,	rs pct .364 .000 .522 .470 m, Rei rs pct .823 .702 .778 Eva rs pct .778 Eva rs pct .750 .750 .750 Jamie	off 19 18 72 109 11 109 11 22 20 42 20 42 20 42 20 42	def 22 25 144 191 Rebo def 53 88 141 Rebo def 4 4 4	tot 41 43 216 300 unds tot 75 108 183 unds tot 6 6 6	1.6 1.5 6.5 3.4 2.3 3.3 2.8 0.5 0.5	23 34 87 144 97 24 63 63 6	1 0 2 3 6 0 0 0 0 0 0	2 5 19 26 126 159 285 ast 1 1	9 14 47 70 67 47 114 to 4 4 4	3 9 19 31 <i>blk</i> 10 <i>blk</i> 2 2	6 8 17 31 35 33 68 stl 1 1	pts         avg           38         1.5           26         0.9           229         6.9           293         3.4           Scoring         -           pts         avg           277         8.4           186         5.6           463         7.0           Scoring         -           pts         avg           28         2.3           28         2.3           Scoring         -
2015-16           2016-17           2017-18           TOTAL             Season           2016-17           2017-18           TOTAL             Season           2017-18           TOTAL             Season           2017-18           TOTAL             Season           2017-18           TOTAL	25-0 29-0 33-33 87-33 33-25 33-29 66-54 gp-gs 12-0	152/6.1 197/6.8 710/21.5 1059/12.2 935/28.3 948/28.7 1883/28.5 min/avg 55/4.6 55/4.6 55/4.6	fg-fga 17-38 13-27 97-174 127-239 Total fg-fga 88-258 64-201 152-459 Total fg-fga 11-23 11-23 11-23 11-23	.447 .481 .557 .531 .341 .318 .331 .331	fg-fga           0-0           0-0           0-0           0-0           0-0           3-Point           fg-fga           22-92           18-77           40-169           3-Point           fg-fga           0-0           0-0           0-0           0-0           0-0           3-Point           fg-fga           3-Point           fg-fga           3-Point           fg-fga           3-Point	pct .000 .000 .000 .000 .000 .239 .234 .237 .234 .237	F-Throw <u>ft-fta</u> 0-5 35-67 39-83 Richardso F-Throw <u>ft-fta</u> 79-96 40-57 119-153 Rubin, F-Throw <u>ft-fta</u> 6-8 6-8 Ruden, <u>-</u> F-Throw <u>ft-fta</u> 8-9	rs pct .364 .000 .522 .470 n, Rei rs pct .823 .702 .778 Eva rs pct .750 .750 Jamie	off 19 18 72 109 10 109 11 22 20 42 20 42 20 42 20 42 20 42 0 6 6	def 22 25 144 191 Rebo def 53 88 141 Rebo def 4 4 4 Rebo def 13	tot 41 43 216 300 unds tot 75 108 183 unds tot 6 6 6 0 unds tot 19	1.6 1.5 6.5 3.4 2.3 3.3 2.8 0.5 0.5 0.5 0.5	23 34 87 144 97 39 24 63 63 6 6 6 7 13	1 0 2 3 6 0 0 0 0 0 0	2 5 19 26 126 159 285 ast 1 1 1 1 4	9 14 47 70 67 47 114 to 4 4 4 11	3 9 19 31 blk 7 3 10 blk 2	6 8 17 31 35 33 68 stt 1	pts         avg           38         1.5           26         0.9           229         6.9           293         3.4           Scoring         -           pts         avg           277         8.4           186         5.6           463         7.0           Scoring         -           pts         avq           28         2.3           28         2.3           28         2.3           Scoring         -           pts         avq           55         3.9
2015-16           2016-17           2017-18           TOTAL             Season           2016-17           2017-18           TOTAL             Season           2017-18           TOTAL             Season           2017-18           TOTAL             Season	25-0 29-0 33-33 87-33 87-33 33-25 33-29 66-54 90-54 12-0 12-0 12-0	152/6.1 197/6.8 710/21.5 1059/12.2 935/28.3 948/28.7 1883/28.5 min/avg 55/4.6 55/4.6	fg-fga 17-38 13-27 97-174 127-239 Total fg-fga 88-258 64-201 152-459 Total fg-fga 11-23 11-23 11-23 Total fg-fga	.447 .481 .557 .531 .341 .318 .331 .331 .478 .478	fg-fga           0-0           0-0           0-0           0-0           0-0           3-Point           fg-fga           22-92           18-77           40-169           3-Point           fg-fga           0-0           0-0           0-0           0-0           0-0           3-Point           fg-fga           3-Point           fg-fga	pct .000 .000 .000 .000 .000 .239 .234 .237 .237 .237 .234 .237	F-Throw <u>ft-fta</u> 0-5 35-67 39-83 Richardso F-Throw <u>ft-fta</u> 79-96 40-57 119-153 Rubin, F-Throw <u>ft-fta</u> 6-8 6-8 Ruden, F-Throw <u>ft-fta</u>	rs pct .364 .000 .522 .470 m, Rei rs pct .823 .702 .778 Eva rs pct .750 .750 .750 Jamie	off 19 18 72 109 11 09 11 22 20 42 20 42 20 42 20 42 20 42	def 22 25 144 191 Rebo def 53 88 141 Rebo def 4 4 4	tot 41 43 216 300 unds tot 75 108 183 unds tot 6 6 6	1.6 1.5 6.5 3.4 2.3 3.3 2.8 0.5 0.5	23 34 87 144 97 24 63 63 6 6 6	1 0 2 3 6 0 0 0 0 0 0 0 0 0 0	2 5 19 26 126 159 285 ast 1 1 1 1	9 14 47 70 67 47 114 to 4 4 4	3 9 19 31 blk 7 3 10 blk 2 2 2 blk	6 8 17 31 35 33 68 stl 1 1 1 1	pts         avg           38         1.5           26         0.9           229         6.9           293         3.4           Scoring         -           pts         avg           277         8.4           186         5.6           463         7.0           Scoring         -           pts         avg           28         2.3           28         2.3           Scoring         -           pts         avg

## Individual Career History

							Russell,	Kiara												
		1	Total		3-Point		F-Throw	s		Rebo	unds								Scorii	ng
Season	gp-gs	min/avg	fg-fga	pct	fg-fga	pct	ft-fta	pct	off	def	tot	avg	pf	fo	ast	to	blk	stl	pts	avg
2016-17	27-9	543/20.1	40-115	.348	5-23	.217	34-55	.618	13	33	46	1.7	64	2	48	46	1	25	119	4.4
2017-18	32-4	705/22.0	54-131	.412	6-23	.261	41-57	.719	20	47	67	2.1	57	0	98	36	1	37	155	4.8
TOTAL	59-13	1248/21.2	94-246	.382	11-46	.239	75-112	.670	33	80	113	1.9	121	2	146	82	2	62	274	4.6
·		•		•		•		•				•						•		
							Ryan, R	obbi												
			Total		3-Point		F-Throw	s		Rebo	unds								Scori	ng
Season	gp-gs	min/avg	fg-fga	pct	fg-fga	pct	ft-fta	pct	off	def	tot	avg	pf	fo	ast	to	blk	stl	pts	avg
2016-17	33-12	758/23.0	82-212	.387	15-54	.278	37-61	.607	40	57	97	2.9	69	2	52	39	7	25	216	6.5
2017-18	33-27	921/27.9	128-286	.448	21-61	.344	54-72	.750	46	79	125	3.8	78	2	86	72	4	31		10.0
TOTAL	66-39	1679/25.4	210-498	.422	36-115	.313	91-133	.684	86	136	222	3.4	147	4	138	111	11	56	547	8.3
						1														
						Sa	anders, Bi	re'yanı	าล											
			Total		3-Point		F-Throw	s		Rebo	unds								Scori	ng
Season	gp-gs	min/avg	fg-fga	pct	fg-fga	pct	ft-fta	pct	off	def	tot	avg	pf	fo	ast	to	blk	stl	pts	avg
2017-18	28-0	240/8.6	9-33	.273	5-25	.200	2-3	.667	5	19	24	0.9	16	0	18	8	0	9	25	0.9
TOTAL	28-0	240/8.6	9-33	.273	5-25	.200	2-3	.667	5	19	24	0.9	16	0	18	8	0	9	25	0.9
-				- 1																

## 2017-18 Sun Devil Women's Basketball Arizona State Points-Rebounds-Assists (as of Mar 06, 2018) All games

				01	03	04	11	21	22	24
Opponent	Date	Score	RIC	CHARDSON	HAINES,SAB	RUSSELL,KI	RYAN,ROBBI	ELENGA,SOP		SANDERS,BR
UTSA	11/12/17	74-42	W	4-2-4	16-3-3	4-1-7	5-4-2	2-4-1	12-6-1	3-2-1
at Fresno State	11/15/17	81-49	W	5-3-4	5-9-1	7-4-3	10-2-3	1-4-0	14-5-2	0-1-0
SACRAMENTO STATE COLGATE	11/18/17 11/19/17	106-58 65-54	W	2-3-10 3-4-7	19-1-2 0-4-0	9-1-1 5-2-4	14-6-6 12-8-4	16-6-0 6-2-0	10-10-5 2-5-4	0-4-2 DNP
vs MISSISSIPPI STATE	11/23/17	57-65	L	5-3-2	10-3-0	1-2-2	4-2-2	9-5-1	2-2-2	DNP
vs GREEN BAY	11/24/17	48-61	L	1-2-2	5-4-0	2-0-2	13-2-1	0-1-0	8-0-2	DNP
VS COLUMBIA	11/25/17	72-48	W	2-3-3	8-4-1	4-1-1	12-1-4	11-3-0	5-2-1	DNP
BUFFALO UC RIVERSIDE	12/2/17 12/3/17	76-57 73-48	W	5-5-10 10-5-4	17-3-1 12-3-0	0-2-1 0-1-5	4-6-1 5-2-1	2-5-1 8-7-1	7-2-3 12-7-3	0-0-0 0-4-1
at Florida State	12/10/17	66-77	L	18-3-2	DNP	5-5-5	15-1-0	2-1-0	9-2-2	DNP
IDAHO	12/18/17	77-33	W	6-2-6	DNP	5-5-4	12-6-1	2-4-1	8-7-3	3-3-1
ARKANSAS at Colorado	12/21/17 12/29/17	89-43 72-47	W	2-4-9 4-7-6	DNP DNP	9-4-6 0-4-5	4-2-5 7-4-2	2-9-3 17-7-2	23-3-0 13-6-1	7-2-0 5-1-1
at UTAH	12/31/17	83-81	W	9-5-6	DNP	3-1-1	14-7-1	9-2-0	9-6-3	0-0-1
CALIFORNIA	1/5/18	80-71	W	6-4-11	DNP	8-1-4	13-2-2	4-2-1	7-1-3	0-0-0
STANFORD	1/7/18	73-66	W	11-5-2	DNP	7-2-3	9-8-4	4-5-1	6-5-2	3-1-0
at Oregon State at Oregon	1/12/18 01/14/18	54-57 64-74	L	6-2-4 4-0-2	DNP DNP	2-4-2 7-2-4	19-2-2 2-0-3	6-3-1 2-6-0	6-6-3 15-2-0	0-0-0 0-1-1
UTAH	1/19/18	56-58	L	11-5-4	DNP	5-1-4	16-2-2	1-6-0	5-9-1	0-0-0
COLORADO	1/21/18	73-59	W	9-3-4	DNP	8-3-1	4-4-8	2-4-1	16-5-4	0-0-0
at Stanford	1/26/18	50-74	L	6-3-3	DNP	6-0-2	11-2-1	8-2-0	5-2-0	2-0-0
at California WASHINGTON	1/28/18 2/2/18	57-42 61-41	W	2-1-7 4-6-3	DNP DNP	7-4-1 2-3-5	9-5-0 14-0-3	5-1-0 4-3-0	12-8-1 15-8-3	0-1-0 2-0-2
WASHINGTON STATE	2/4/18	77-51	W	10-2-4	DNP	4-0-2	10-8-4	2-7-1	18-6-4	0-1-1
at USC	2/9/18	62-77	L	6-2-0	DNP	8-2-4	3-3-4	6-3-1	17-1-1	0-1-1
at #8/7 UCLA ARIZONA	02/11/18 2/16/18	63-71 75-50	L	2-2-8 2-4-9	DNP DNP	4-0-0 DNP	14-2-4 24-5-1	6-5-1 4-3-0	13-2-1 17-5-6	0-1-0 0-0-4
at Arizona	2/18/18	69-45	W	2-4-9 0-1-5	DNP	5-2-3	9-10-4	4-3-0 6-6-2	11-7-4	0-0-4
OREGON	2/23/18	44-57	L	6-5-5	DNP	2-1-1	5-6-0	4-2-1	7-2-2	0-0-0
OREGON STATE	2/25/18	60-64	L	11-3-3	DNP	5-3-4	13-2-2	13-4-2	3-3-3	0-0-0
vs Arizona vs Oregon State	03/01/18 03/02/18	76-47 57-51	W	9-4-4 3-2-6	DNP DNP	9-3-9 0-2-1	8-4-4 12-5-2	11-2-0 4-4-0	6-7-0 18-5-1	0-0-2 0-0-0
vs Stanford	03/03/18	46-58	L	2-3-0	DNP	12-1-1	5-2-3	5-5-0	0-2-1	0-1-0
					40	44	50			
Opponent	Date			33	42 IBIS KIANN	44 DUBIN EVA	52 Ruden iami			
Opponent	Date 11/12/17	Score	JO	33 HNSON-CH	IBIS, KIANN	RUBIN, EVA	RUDEN, JAMI			
Opponent UTSA at Fresno State	Date 11/12/17 11/15/17	Score 74-42		33	IBIS,KIANN 16-9-3 10-5-1		RUDEN,JAMI DNP 10-1-0			
UTSA at Fresno State SACRAMENTO STATE	11/12/17 11/15/17 11/18/17	Score 74-42 81-49 106-58	JO W W W	33 HNSON-CH 8-7-1 16-3-0 9-10-2	IBIS,KIANN 16-9-3 10-5-1 12-2-2	RUBIN,EVA 4-0-0 3-1-0 5-0-1	RUDEN,JAMI DNP 10-1-0 10-2-0			
UTSA at Fresno State SACRAMENTO STATE COLGATE	11/12/17 11/15/17 11/18/17 11/19/17	Score 74-42 81-49 106-58 65-54	JO W W W W	33 HNSON-CH 8-7-1 16-3-0 9-10-2 10-8-3	IBIS,KIANN 16-9-3 10-5-1 12-2-2 20-3-0	RUBIN,EVA 4-0-0 3-1-0 5-0-1 DNP	RUDEN,JAMI DNP 10-1-0 10-2-0 7-2-0			
UTSA at Fresno State SACRAMENTO STATE COLGATE vs MISSISSIPPI STATE	11/12/17 11/15/17 11/18/17 11/19/17 11/23/17	Score 74-42 81-49 106-58 65-54 57-65	JO W W W W L	33 HNSON-CH 8-7-1 16-3-0 9-10-2 10-8-3 8-7-0	IBIS,KIANN 16-9-3 10-5-1 12-2-2 20-3-0 13-2-1	RUBIN,EVA 4-0-0 3-1-0 5-0-1 DNP DNP	RUDEN,JAMI DNP 10-1-0 10-2-0 7-2-0 5-3-0			
UTSA at Fresno State SACRAMENTO STATE COLGATE vs MISSISSIPPI STATE vs GREEN BAY vs COLUMBIA	11/12/17 11/15/17 11/18/17 11/19/17 11/23/17 11/24/17 11/25/17	Score 74-42 81-49 106-58 65-54 57-65 48-61 72-48	JO W W W W	33 <u>HNSON-CH</u> 8-7-1 16-3-0 9-10-2 10-8-3 8-7-0 7-4-0 10-8-0	IBIS,KIANN 16-9-3 10-5-1 12-2-2 20-3-0 13-2-1 0-4-0 8-3-0	RUBIN,EVA 4-0-0 3-1-0 5-0-1 DNP DNP DNP DNP	RUDEN, JAMI DNP 10-1-0 10-2-0 7-2-0 5-3-0 12-5-0 12-4-1			
UTSA at Fresno State SACRAMENTO STATE COLGATE vs MISSISSIPPI STATE vs GREEN BAY vs COLUMBIA BUFFALO	11/12/17 11/15/17 11/18/17 11/19/17 11/23/17 11/24/17 11/25/17 12/2/17	Score 74-42 81-49 106-58 65-54 57-65 48-61 72-48 76-57	M M M M C C C C M W W W	33 <u>HNSON-CH</u> 8-7-1 16-3-0 9-10-2 10-8-3 8-7-0 7-4-0 10-8-0 10-7-1	IBIS,KIANN 16-9-3 10-5-1 12-2-2 20-3-0 13-2-1 0-4-0 8-3-0 18-6-1	RUBIN,EVA 4-0-0 3-1-0 5-0-1 DNP DNP DNP DNP DNP DNP	RUDEN,JAMI DNP 10-1-0 7-2-0 7-2-0 5-3-0 12-5-0 12-4-1 13-2-0			
UTSA at Fresno State SACRAMENTO STATE COLGATE vs MISSISSIPPI STATE vs GREEN BAY vs COLUMBIA BUFFALO UC RIVERSIDE	11/12/17 11/15/17 11/18/17 11/19/17 11/23/17 11/24/17 11/25/17 12/2/17 12/2/17	Score 74-42 81-49 106-58 65-54 57-65 48-61 72-48 76-57 73-48	JO W W W L U W W W W W W	33 HNSON-CH 8-7-1 16-3-0 9-10-2 10-8-3 8-7-0 7-4-0 10-8-0 10-8-0 10-7-1 5-8-2	IBIS,KIANN 16-9-3 10-5-1 12-2-2 20-3-0 13-2-1 0-4-0 8-3-0 18-6-1 8-2-2	RUBIN,EVA 4-0-0 3-1-0 5-0-1 DNP DNP DNP DNP DNP 2-1-0	RUDEN,JAMI DNP 10-1-0 7-2-0 5-3-0 12-5-0 12-4-1 13-2-0 11-1-0			
UTSA at Fresno State SACRAMENTO STATE COLGATE vs MISSISSIPPI STATE vs GREEN BAY vs COLUMBIA BUFFALO UC RIVERSIDE at Florida State	11/12/17 11/15/17 11/18/17 11/19/17 11/23/17 11/24/17 11/25/17 12/2/17 12/3/17 12/10/17	Score 74-42 81-49 106-58 65-54 57-65 48-61 72-48 76-57 73-48 66-77	M M M M C C C C M W W W	33 HNSON-CH 8-7-1 16-3-0 9-10-2 10-8-3 8-7-0 7-4-0 10-8-0 10-7-1 5-8-2 4-8-0	IBIS,KIANN 16-9-3 10-5-1 12-2-2 20-3-0 13-2-1 0-4-0 8-3-0 18-6-1 8-2-2 11-9-0	RUBIN,EVA 4-0-0 3-1-0 5-0-1 DNP DNP DNP DNP DNP 2-1-0 DNP	RUDEN, JAMI DNP 10-1-0 10-2-0 7-2-0 5-3-0 12-5-0 12-5-0 12-4-1 13-2-0 11-1-0 2-0-1			
UTSA at Fresno State SACRAMENTO STATE COLGATE vs MISSISSIPPI STATE vs GREEN BAY vs COLUMBIA BUFFALO UC RIVERSIDE at Florida State IDAHO ARKANSAS	11/12/17 11/15/17 11/18/17 11/19/17 11/23/17 11/24/17 11/25/17 12/2/17 12/2/17 12/3/17 12/10/17 12/18/17 12/12/17	Score 74-42 81-49 106-58 65-54 57-65 48-61 72-48 76-57 73-48 66-77 77-33 89-43	JO W W W L L L W W U U W W W	33 HNSON-CH 8-7-1 16-3-0 9-10-2 10-8-3 8-7-0 7-4-0 10-8-0 10-8-0 10-7-1 5-8-2 4-8-0 4-12-1 13-6-0	IBIS,KIANN 16-9-3 10-5-1 12-2-2 20-3-0 13-2-1 0-4-0 8-3-0 18-6-1 8-2-2 11-9-0 16-4-2 13-1-3	RUBIN,EVA 4-0-0 3-1-0 5-0-1 DNP DNP DNP DNP 2-1-0 DNP 2-1-0 DNP 2-1-0 2-1-0	RUDEN, JAMI DNP 10-1-0 10-2-0 7-2-0 5-3-0 12-5-0 12-4-1 13-2-0 11-1-0 2-0-1 19-6-0 14-3-1			
UTSA at Fresno State SACRAMENTO STATE COLGATE vs MISSISSIPPI STATE vs GREEN BAY vs COLUMBIA BUFFALO UC RIVERSIDE at Florida State IDAHO ARKANSAS at Colorado	11/12/17 11/15/17 11/18/17 11/19/17 11/23/17 11/24/17 11/25/17 12/2/17 12/2/17 12/10/17 12/10/17 12/18/17 12/21/17 12/29/17	Score 74-42 81-49 106-58 65-54 57-65 48-61 72-48 76-57 73-48 66-77 77-33 89-43 72-47	JO W W W L L L W W W U U W W W W	33 HNSON-CH 8-7-1 16-3-0 9-10-2 10-8-3 8-7-0 7-4-0 10-8-0 10-7-1 5-8-2 4-8-0 4-12-1 13-6-0 4-3-2	IBIS,KIANN 16-9-3 10-5-1 12-2-2 20-3-0 13-2-1 0-4-0 8-3-0 18-6-1 8-2-2 11-9-0 16-4-2 13-1-3 6-6-0	RUBIN,EVA 4-0-0 3-1-0 5-0-1 DNP DNP DNP DNP 2-1-0 2-1-0 2-1-0 2-1-0 2-1-0 0-0-0	RUDEN, JAMI DNP 10-1-0 10-2-0 7-2-0 5-3-0 12-5-0 12-4-1 13-2-0 11-1-0 2-0-1 19-6-0 14-3-1 16-5-0			
UTSA at Fresno State SACRAMENTO STATE COLGATE vs MISSISSIPPI STATE vs GREEN BAY vs COLUMBIA BUFFALO UC RIVERSIDE at Florida State IDAHO ARKANSAS at Colorado at UTAH	11/12/17 11/15/17 11/18/17 11/19/17 11/23/17 11/25/17 12/2/17 12/2/17 12/10/17 12/18/17 12/18/17 12/29/17 12/29/17 12/23/17	Score 74-42 81-49 106-58 65-54 57-65 48-61 72-48 76-57 73-48 66-77 73-48 66-77 77-33 89-43 72-47 83-81	JO W W U L U W W U U U U U U U U U U U U U	33 HNSON-CH 8-7-1 16-3-0 9-10-2 10-8-3 8-7-0 7-4-0 10-8-0 10-7-1 5-8-2 4-8-0 4-12-1 13-6-0 4-3-2 0-6-3	IBIS,KIANN 16-9-3 10-5-1 12-2-2 20-3-0 13-2-1 0-4-0 8-3-0 18-6-1 8-2-2 11-9-0 16-4-2 13-1-3 6-6-0 30-3-0	RUBIN,EVA 4-0-0 3-1-0 5-0-1 DNP DNP DNP DNP 2-1-0 2-1-0 2-1-0 2-1-0 0-0-0 DNP	RUDEN, JAMI DNP 10-1-0 7-2-0 5-3-0 12-5-0 12-4-1 13-2-0 11-1-0 2-0-1 19-6-0 14-3-1 16-5-0 9-3-1			
UTSA at Fresno State SACRAMENTO STATE COLGATE vs MISSISSIPPI STATE vs GREEN BAY vs COLUMBIA BUFFALO UC RIVERSIDE at Florida State IDAHO ARKANSAS at Colorado	11/12/17 11/15/17 11/18/17 11/19/17 11/23/17 11/25/17 12/2/17 12/3/17 12/10/17 12/10/17 12/11/17 12/29/17 12/29/17 12/31/17 1/5/18 1/7/18	Score 74-42 81-49 106-58 65-54 57-65 48-61 72-48 76-57 73-48 66-77 77-33 89-43 72-47	JO W W W L L L W W W U U W W W W	33 HNSON-CH 8-7-1 16-3-0 9-10-2 10-8-3 8-7-0 7-4-0 10-8-0 10-7-1 5-8-2 4-8-0 4-12-1 13-6-0 4-3-2 0-6-3 2-10-0 16-9-0	IBIS,KIANN 16-9-3 10-5-1 12-2-2 20-3-0 13-2-1 0-4-0 8-3-0 18-6-1 8-2-2 11-9-0 16-4-2 13-1-3 6-6-0 30-3-0 26-6-1 9-5-1	RUBIN,EVA 4-0-0 3-1-0 5-0-1 DNP DNP DNP DNP 2-1-0 DNP 2-1-0 2-1-0 2-1-0 0-0-0 DNP DNP DNP DNP	RUDEN, JAMI DNP 10-1-0 7-2-0 5-3-0 12-5-0 12-4-1 13-2-0 11-1-0 2-0-1 19-6-0 14-3-1 16-5-0 9-3-1 14-1-1 8-2-1			
UTSA at Fresno State SACRAMENTO STATE COLGATE vs MISSISSIPPI STATE vs GREEN BAY vs COLUMBIA BUFFALO UC RIVERSIDE at Florida State IDAHO ARKANSAS at Colorado at UTAH CALIFORNIA STANFORD at Oregon State	11/12/17 11/15/17 11/18/17 11/19/17 11/23/17 11/24/17 11/25/17 12/2/17 12/3/17 12/10/17 12/18/17 12/19/17 12/29/17 12/29/17 12/31/17 1/5/18 1/7/18 1/12/18	Score 74-42 81-49 106-58 65-54 57-65 48-61 72-48 66-77 73-48 66-77 77-33 89-43 72-47 83-81 80-71 80-71 73-66 54-57	JO W W W U U U W W U U U U W W W W W W W	33 HNSON-CH 8-7-1 16-3-0 9-10-2 10-8-3 8-7-0 7-4-0 10-8-0 10-8-0 10-7-1 5-8-2 4-8-0 4-12-1 13-6-0 4-3-2 0-6-3 2-10-0 16-9-0 6-4-0	IBIS,KIANN 16-9-3 10-5-1 12-2-2 20-3-0 13-2-1 0-4-0 8-3-0 18-6-1 8-2-2 11-9-0 16-4-2 13-1-3 6-6-0 30-3-0 26-6-1 9-5-1 7-0-0	RUBIN,EVA 4-0-0 3-1-0 5-0-1 DNP DNP DNP DNP 2-1-0 2-1-0 2-1-0 2-1-0 0-0-0 DNP DNP DNP DNP DNP	RUDEN, JAMI DNP 10-1-0 7-2-0 5-3-0 12-5-0 12-4-1 13-2-0 11-1-0 2-0-1 19-6-0 14-3-1 16-5-0 9-3-1 14-1-1 8-2-1 2-1-1			
UTSA at Fresno State SACRAMENTO STATE COLGATE vs MISSISSIPPI STATE vs GREEN BAY vs COLUMBIA BUFFALO UC RIVERSIDE at Florida State IDAHO ARKANSAS at Colorado at UTAH CALIFORNIA STANFORD at Oregon State at Oregon	11/12/17 11/15/17 11/18/17 11/19/17 11/23/17 11/24/17 11/25/17 12/2/17 12/3/17 12/10/17 12/18/17 12/21/17 12/29/17 12/31/17 12/31/17 12/31/17 1/5/18 1/7/18 1/12/18 01/14/18	Score 74-42 81-49 106-58 65-54 57-65 48-61 72-48 66-77 73-48 66-77 77-33 89-43 72-47 83-81 80-71 83-81 80-74	JO W W W U U W W U U U U W W W W W U	33 HNSON-CH 8-7-1 16-3-0 9-10-2 10-8-3 8-7-0 7-4-0 10-8-0 10-7-1 5-8-2 4-8-0 4-12-1 13-6-0 4-3-2 0-6-3 2-10-0 16-9-0 6-4-0 12-3-1	IBIS,KIANN 16-9-3 10-5-1 12-2-2 20-3-0 13-2-1 0-4-0 8-3-0 18-6-1 8-2-2 11-9-0 16-4-2 13-1-3 6-6-0 30-3-0 26-6-1 9-5-1 7-0-0 22-5-1	RUBIN,EVA 4-0-0 3-1-0 5-0-1 DNP DNP DNP DNP 2-1-0 DNP 2-1-0 0-0-0 DNP DNP DNP DNP DNP DNP	RUDEN, JAMI DNP 10-1-0 10-2-0 7-2-0 5-3-0 12-5-0 12-4-1 13-2-0 11-1-0 2-0-1 19-6-0 14-3-1 16-5-0 9-3-1 14-1-1 8-2-1 2-1-1 DNP			
UTSA at Fresno State SACRAMENTO STATE COLGATE vs MISSISSIPPI STATE vs GREEN BAY vs COLUMBIA BUFFALO UC RIVERSIDE at Florida State IDAHO ARKANSAS at Colorado at UTAH CALIFORNIA STANFORD at Oregon State	11/12/17 11/15/17 11/18/17 11/19/17 11/23/17 11/24/17 11/25/17 12/2/17 12/3/17 12/10/17 12/18/17 12/29/17 12/29/17 12/29/17 12/31/17 1/5/18 1/7/18 1/12/18 01/14/18 1/19/18	Score 74-42 81-49 106-58 65-54 57-65 48-61 72-48 66-77 73-48 66-77 77-33 89-43 72-47 83-81 80-71 80-71 73-66 54-57	JO W W W U U U W W U U U U W W W W W W W	33 HNSON-CH 8-7-1 16-3-0 9-10-2 10-8-3 8-7-0 7-4-0 10-8-0 10-8-0 10-7-1 5-8-2 4-8-0 4-12-1 13-6-0 4-3-2 0-6-3 2-10-0 16-9-0 6-4-0	IBIS,KIANN 16-9-3 10-5-1 12-2-2 20-3-0 13-2-1 0-4-0 8-3-0 18-6-1 8-2-2 11-9-0 16-4-2 13-1-3 6-6-0 30-3-0 26-6-1 9-5-1 7-0-0 22-5-1 7-7-0	RUBIN,EVA 4-0-0 3-1-0 5-0-1 DNP DNP DNP DNP 2-1-0 DNP 2-1-0 2-1-0 0-0-0 DNP DNP DNP DNP DNP DNP DNP DNP	RUDEN, JAMI DNP 10-1-0 10-2-0 7-2-0 5-3-0 12-5-0 12-4-1 13-2-0 11-1-0 2-0-1 19-6-0 14-3-1 16-5-0 9-3-1 14-1-1 8-2-1 2-1-1 DNP 5-1-0			
UTSA at Fresno State SACRAMENTO STATE COLGATE vs MISSISSIPPI STATE vs GREEN BAY vs COLUMBIA BUFFALO UC RIVERSIDE at Florida State IDAHO ARKANSAS at Colorado at UTAH CALIFORNIA STANFORD at Oregon State at Oregon UTAH COLORADO at Stanford	11/12/17 11/15/17 11/18/17 11/12/17 11/23/17 11/24/17 11/25/17 12/2/17 12/2/17 12/10/17 12/10/17 12/117 12/29/17 12/21/17 12/21/17 1/5/18 1/7/18 1/12/18 01/14/18 1/19/18 1/21/18 1/22/18	Score 74-42 81-49 106-58 65-54 57-65 48-61 72-48 76-57 73-48 66-77 77-33 89-43 72-47 83-81 80-71 73-66 54-57 64-74 56-58 73-59 50-74	JO W W U U U U W W U U U U U U U U U U U	33 HNSON-CH 8-7-1 16-3-0 9-10-2 10-8-3 8-7-0 7-4-0 10-8-0 10-7-1 5-8-2 4-8-0 4-12-1 13-6-0 4-3-2 0-6-3 2-10-0 16-9-0 6-4-0 12-3-1 6-7-0 2-12-0 4-7-0	IBIS,KIANN           16-9-3           10-5-1           12-2-2           20-3-0           13-2-1           0-4-0           8-3-0           18-6-1           8-2-2           11-9-0           16-4-2           13-1-3           6-6-0           30-3-0           26-6-1           9-5-1           7-0-0           22-5-1           7-7-0           24-6-3           2-0-1	RUBIN,EVA 4-0-0 3-1-0 5-0-1 DNP DNP DNP DNP 2-1-0 2-1-0 2-1-0 2-1-0 2-1-0 0-0-0 DNP DNP DNP DNP DNP DNP DNP DNP DNP DNP	RUDEN, JAMI DNP 10-1-0 10-2-0 7-2-0 5-3-0 12-5-0 12-4-1 13-2-0 11-1-0 2-0-1 19-6-0 14-3-1 16-5-0 9-3-1 14-1-1 8-2-1 2-1-1 DNP 5-1-0 8-0-0 6-4-1			
UTSA at Fresno State SACRAMENTO STATE COLGATE vs MISSISSIPPI STATE vs GREEN BAY vs COLUMBIA BUFFALO UC RIVERSIDE at Florida State IDAHO ARKANSAS at Colorado at UTAH CALIFORNIA STANFORD at Oregon UTAH COLORADO at Stanford at Stanford at California	11/12/17 11/15/17 11/18/17 11/19/17 11/23/17 11/24/17 11/25/17 12/2/17 12/2/17 12/10/17 12/18/17 12/18/17 12/29/17 12/21/17 12/21/17 1/5/18 1/7/18 1/12/18 1/12/18 1/19/18 1/12/18 1/21/18 1/26/18 1/28/18	Score 74-42 81-49 106-58 65-54 57-65 48-61 72-48 76-57 73-48 66-77 77-33 89-43 72-47 83-81 80-71 73-66 54-57 64-74 55-59 50-74 57-42	JO W W U U U U U U U U U U U U U U U U U	33 HNSON-CH 8-7-1 16-3-0 9-10-2 10-8-3 8-7-0 7-4-0 10-8-0 10-7-1 5-8-2 4-8-0 4-12-1 13-6-0 4-3-2 0-6-3 2-10-0 16-9-0 6-4-0 12-3-1 6-7-0 2-12-0 4-7-0 2-5-0	IBIS,KIANN 16-9-3 10-5-1 12-2-2 20-3-0 13-2-1 0-4-0 8-3-0 18-6-1 8-2-2 11-9-0 16-4-2 13-1-3 6-6-0 30-3-0 26-6-1 9-5-1 7-0-0 22-5-1 7-7-0 24-6-3 2-0-1 11-8-3	RUBIN,EVA 4-0-0 3-1-0 5-0-1 DNP DNP DNP DNP 2-1-0 2-1-0 2-1-0 0-0-0 DNP DNP DNP DNP DNP DNP DNP DNP DNP DNP	RUDEN, JAMI DNP 10-1-0 10-2-0 7-2-0 5-3-0 12-5-0 12-4-1 13-2-0 11-1-0 2-0-1 19-6-0 14-3-1 16-5-0 9-3-1 14-1-1 8-2-1 2-1-1 DNP 5-1-0 8-0-0 6-4-1 9-1-0			
UTSA at Fresno State SACRAMENTO STATE COLGATE vs MISSISSIPPI STATE vs GREEN BAY vs COLUMBIA BUFFALO UC RIVERSIDE at Florida State IDAHO ARKANSAS at Colorado at UTAH CALIFORNIA STANFORD at Oregon UTAH COLORADO at Stanford at Stanford at California WASHINGTON	11/12/17 11/15/17 11/18/17 11/19/17 11/23/17 11/24/17 11/25/17 12/21/17 12/17 12/17 12/17 12/17 12/17 12/17 12/17 12/17 12/29/17 12/29/17 12/31/17 12/29/17 12/31/17 12/29/18 1/12/18 1/12/18 1/20/18 1/28/18 2/2/18	Score           74-42           81-49           106-58           65-54           57-65           48-61           72-48           66-77           73-48           66-77           73-33           89-43           72-47           83-81           80-71           73-66           54-57           64-74           56-58           73-74           50-74           50-74           57-42           61-41	JO W W U U U U U U U U U U U U U U U U U	33 HNSON-CH 8-7-1 16-3-0 9-10-2 10-8-3 8-7-0 7-4-0 10-8-0 10-7-1 5-8-2 4-8-0 4-12-1 13-6-0 4-3-2 0-6-3 2-10-0 16-9-0 6-4-0 12-3-1 6-7-0 2-12-0 4-7-0 2-5-0 6-6-0	IBIS,KIANN 16-9-3 10-5-1 12-2-2 20-3-0 13-2-1 0-4-0 8-3-0 18-6-1 8-2-2 11-9-0 16-4-2 13-1-3 6-6-0 30-3-0 26-6-1 9-5-1 7-7-0 24-6-3 2-0-1 11-8-3 6-5-2	RUBIN,EVA 4-0-0 3-1-0 5-0-1 DNP DNP DNP 2-1-0 2-1-0 2-1-0 0-0-0 DNP DNP DNP DNP DNP DNP DNP DNP DNP DNP	RUDEN, JAMI DNP 10-1-0 10-2-0 7-2-0 5-3-0 12-5-0 12-4-1 13-2-0 11-1-0 2-0-1 19-6-0 14-3-1 16-5-0 9-3-1 14-1-1 8-2-1 2-1-1 DNP 5-1-0 8-0-0 6-4-1 9-1-0 8-4-0			
UTSA at Fresno State SACRAMENTO STATE COLGATE vs MISSISSIPPI STATE vs GREEN BAY vs COLUMBIA BUFFALO UC RIVERSIDE at Florida State IDAHO ARKANSAS at Colorado at UTAH CALIFORNIA STANFORD at Oregon State at Oregon UTAH COLORADO at Stanford at California WASHINGTON WASHINGTON STATE at USC	11/12/17 11/15/17 11/18/17 11/19/17 11/23/17 11/24/17 11/25/17 12/2/17 12/31/17 12/10/17 12/18/17 12/18/17 12/29/17 12/31/17 1/5/18 1/7/18 1/12/18 01/14/18 1/19/18 1/21/18 1/26/18 1/28/18 2/2/18 2/4/18 2/9/18	Score           74-42           81-49           106-58           65-54           57-65           48-61           72-48           66-77           73-48           66-77           73-33           89-43           72-47           83-811           80-71           73-66           54-57           64-74           56-58           73-59           50-74           57-42           61-41           77-51           62-77	JO W W U U U U U U U U U U U U U U U U U	33 HNSON-CH 8-7-1 16-3-0 9-10-2 10-8-3 8-7-0 7-4-0 10-8-3 10-7-1 5-8-2 4-8-0 4-12-1 13-6-0 4-3-2 0-6-3 2-10-0 16-9-0 6-4-0 12-3-1 6-7-0 2-12-0 4-7-0 2-5-0 6-6-0 5-9-1 12-6-0	IBIS, KIANN           16-9-3           10-5-1           12-2-2           20-3-0           13-2-1           0-4-0           8-3-0           18-6-1           8-2-2           11-9-0           16-4-2           13-1-3           6-6-0           30-3-0           26-6-1           9-5-1           7-0-0           22-5-1           7-7-0           24-6-3           2-0-1           11-8-3           6-5-2           16-7-0           8-8-1	RUBIN,EVA           4-0-0           3-1-0           5-0-1           DNP           DNP           DNP           DNP           2-1-0           2-1-0           2-1-0           DNP           DNP           DNP           0-0-0           DNP           DNP	RUDEN, JAMI DNP 10-1-0 10-2-0 7-2-0 5-3-0 12-5-0 12-4-1 13-2-0 11-1-0 2-0-1 19-6-0 14-3-1 16-5-0 9-3-1 14-1-1 8-2-1 2-1-1 DNP 5-1-0 8-0-0 6-4-1 9-1-0 8-4-0 12-5-0 2-2-0			
UTSA at Fresno State SACRAMENTO STATE COLGATE vs MISSISSIPPI STATE vs GREEN BAY vs COLUMBIA BUFFALO UC RIVERSIDE at Florida State IDAHO ARKANSAS at Colorado at UTAH CALIFORNIA STANFORD at Oregon State at Oregon UTAH COLORADO at Stanford at Stanford at California WASHINGTON WASHINGTON STATE at USC at #8/7 UCLA	11/12/17 11/15/17 11/18/17 11/19/17 11/23/17 11/24/17 11/25/17 12/2/17 12/31/17 12/10/17 12/18/17 12/21/17 12/21/17 12/21/17 12/21/17 12/31/17 12/21/18 1/12/18 1/12/18 1/12/18 1/21/18 1/21/18 1/21/18 1/21/18 1/21/18 1/21/18 1/21/18 1/21/18 2/2/18 2/9/18 02/11/18	Score           74-42           81-49           106-58           65-54           57-65           48-61           72-48           66-77           73-48           66-77           73-33           89-43           72-47           83-81           80-71           73-66           54-57           64-74           56-58           73-59           50-74           57-42           61-411           77-51           62-77           63-71	JO W W W U U U W W U U W W U U U U U U U	33 HNSON-CH 8-7-1 16-3-0 9-10-2 10-8-3 8-7-0 7-4-0 10-8-0 10-7-1 5-8-2 4-8-0 4-12-1 13-6-0 4-3-2 0-6-3 2-10-0 16-9-0 6-4-0 12-3-1 6-7-0 2-12-0 4-7-0 2-5-0 6-6-0 5-9-1 12-6-0 3-2-0	IBIS, KIANN           16-9-3           10-5-1           12-2-2           20-3-0           13-2-1           0-4-0           8-3-0           18-6-1           8-2-2           11-9-0           16-4-2           13-1-3           6-6-0           30-3-0           26-6-1           9-5-1           7-0-0           22-5-1           7-7-0           24-6-3           2-0-1           11-8-3           6-5-2           16-7-0           8-8-1           13-11-0	RUBIN,EVA           4-0-0           3-1-0           5-0-1           DNP           DNP           DNP           DNP           2-1-0           2-1-0           2-1-0           0-0-0           DNP           DNP           DNP           0-1-0           DNP           D	RUDEN, JAMI DNP 10-1-0 10-2-0 7-2-0 5-3-0 12-5-0 12-4-1 13-2-0 11-1-0 2-0-1 19-6-0 14-3-1 16-5-0 9-3-1 14-1-1 8-2-1 2-1-1 DNP 5-1-0 8-0-0 6-4-1 9-1-0 8-4-0 12-5-0 2-2-0 8-1-0			
UTSA at Fresno State SACRAMENTO STATE COLGATE vs MISSISSIPPI STATE vs GREEN BAY vs COLUMBIA BUFFALO UC RIVERSIDE at Florida State IDAHO ARKANSAS at Colorado at UTAH CALIFORNIA STANFORD at Oregon State at Oregon UTAH COLORADO at Stanford at California WASHINGTON WASHINGTON WASHINGTON STATE at USC at #8/7 UCLA ARIZONA	11/12/17 11/15/17 11/18/17 11/19/17 11/23/17 11/24/17 11/25/17 12/2/17 12/21/17 12/18/17 12/10/17 12/18/17 12/29/17 12/29/17 12/29/17 12/29/17 12/29/17 12/29/17 12/21/18 1/12/18 01/14/18 1/12/18 1/21/18	Score           74-42           81-49           106-58           65-54           57-65           48-61           72-48           76-57           89-43           72-47           83-81           80-71           73-38           64-74           54-57           64-74           56-58           73-59           50-74           57-42           61-411           77-50	JO W W U U U U W W U U W W U U U U U U U	33 HNSON-CH 8-7-1 16-3-0 9-10-2 10-8-3 8-7-0 7-4-0 10-8-0 10-7-1 5-8-2 4-8-0 4-12-1 13-6-0 4-3-2 0-6-3 2-10-0 16-9-0 6-4-0 12-3-1 6-7-0 2-12-0 4-7-0 2-5-0 6-6-0 5-9-1 12-6-0 3-2-0 4-2-0	IBIS,KIANN           16-9-3           10-5-1           12-2-2           20-3-0           13-2-1           0-4-0           8-3-0           18-6-1           8-2-2           11-9-0           16-4-2           13-1-3           6-6-0           30-3-0           26-6-1           9-5-1           7-0-0           22-5-1           7-7-0           24-6-3           2-0-1           11-8-3           6-5-2           16-7-0           8-8-1           13-11-0           10-4-0	RUBIN,EVA           4-0-0           3-1-0           5-0-1           DNP           DNP           DNP           DNP           2-1-0           2-1-0           2-1-0           0-0-0           DNP           DNP           DNP           DNP           0-0-0           DNP           D	RUDEN, JAMI DNP 10-1-0 10-2-0 7-2-0 5-3-0 12-5-0 12-4-1 13-2-0 11-1-0 2-0-1 19-6-0 14-3-1 16-5-0 9-3-1 14-1-1 8-2-1 2-1-1 DNP 5-1-0 8-0-0 6-4-1 9-1-0 8-4-0 12-5-0 2-2-0 8-1-0 12-2-2			
UTSA at Fresno State SACRAMENTO STATE COLGATE vs MISSISSIPPI STATE vs GREEN BAY vs COLUMBIA BUFFALO UC RIVERSIDE at Florida State IDAHO ARKANSAS at Colorado at UTAH CALIFORNIA STANFORD at Oregon State at Oregon UTAH COLORADO at Stanford at Stanford at California WASHINGTON WASHINGTON STATE at USC at #8/7 UCLA	11/12/17 11/15/17 11/18/17 11/12/17 11/23/17 11/24/17 11/25/17 12/2/17 12/2/17 12/10/17 12/18/17 12/10/17 12/29/17 12/21/17 12/29/17 12/21/17 1/5/18 1/12/18 1/12/18 1/12/18 1/21/18 1/21/18 1/22/18 2/2/18 2/2/18 2/4/18 2/9/18 02/11/18 2/16/18 2/18/18 2/18/18 2/23/18	Score           74-42           81-49           106-58           65-54           57-65           48-61           72-48           66-77           73-48           66-77           73-33           89-43           72-47           83-81           80-71           73-66           54-57           64-74           56-58           73-59           50-74           57-42           61-411           77-51           62-77           63-71	JO W W W U U U W W U U W W U U U U U U U	33 HNSON-CH 8-7-1 16-3-0 9-10-2 10-8-3 8-7-0 7-4-0 10-8-0 10-7-1 5-8-2 4-8-0 4-12-1 13-6-0 4-3-2 0-6-3 2-10-0 16-9-0 6-4-0 12-3-1 6-7-0 2-12-0 4-7-0 2-5-0 6-6-0 5-9-1 12-6-0 3-2-0	IBIS, KIANN           16-9-3           10-5-1           12-2-2           20-3-0           13-2-1           0-4-0           8-3-0           18-6-1           8-2-2           11-9-0           16-4-2           13-1-3           6-6-0           30-3-0           26-6-1           9-5-1           7-0-0           22-5-1           7-7-0           24-6-3           2-0-1           11-8-3           6-5-2           16-7-0           8-8-1           13-11-0	RUBIN,EVA           4-0-0           3-1-0           5-0-1           DNP           DNP           DNP           DNP           2-1-0           2-1-0           2-1-0           0-0-0           DNP           DNP           DNP           0-1-0           DNP           D	RUDEN, JAMI DNP 10-1-0 10-2-0 7-2-0 5-3-0 12-5-0 12-4-1 13-2-0 11-1-0 2-0-1 19-6-0 14-3-1 19-6-0 14-3-1 16-5-0 9-3-1 14-1-1 8-2-1 2-1-1 DNP 5-1-0 8-2-1 2-1-1 9-1-0 8-4-0 12-5-0 2-2-0 8-1-0 12-2-2 12-1-1 0-2-2			
UTSA at Fresno State SACRAMENTO STATE COLGATE vs MISSISSIPPI STATE vs GREEN BAY vs COLUMBIA BUFFALO UC RIVERSIDE at Florida State IDAHO ARKANSAS at Colorado at UTAH CALIFORNIA STANFORD at Oregon State at Oregon UTAH COLORADO at Stanford at California WASHINGTON WASHINGTON WASHINGTON STATE at USC at #8/7 UCLA ARIZONA at Arizona OREGON OREGON STATE	11/12/17 11/15/17 11/18/17 11/12/17 11/23/17 11/24/17 11/25/17 12/2/17 12/2/17 12/21/17 12/18/17 12/11/17 12/29/17 12/21/17 12/21/17 12/21/17 12/21/17 12/21/18 1/12/18 1/12/18 1/21/18 1/21/18 1/22/18 2/2/18 2/2/18 2/2/18 2/11/18 2/16/18 2/18/18 2/23/18 2/23/18	Score           74-42           81-49           106-58           65-54           57-65           48-61           72-48           66-77           73-48           66-77           73-48           66-77           73-48           66-77           73-48           66-77           73-8           89-43           72-47           83-81           80-71           73-66           54-57           64-74           56-58           73-59           50-74           61-41           77-51           62-77           63-71           75-50           44-57           60-64	JO W W U U U U U U U U U U U U U U U U U	33 HNSON-CH 8-7-1 16-3-0 9-10-2 10-8-3 8-7-0 7-4-0 10-8-0 10-8-0 10-7-1 5-8-2 4-8-0 4-12-1 13-6-0 4-3-2 0-6-3 2-10-0 16-9-0 6-4-0 12-3-1 6-7-0 2-12-0 4-7-0 2-5-0 6-6-0 5-9-1 12-6-0 3-2-0 4-2-0 8-6-0 7-14-2 4-4-0	IBIS,KIANN           16-9-3           10-5-1           12-2-2           20-3-0           13-2-1           0-4-0           8-3-0           18-6-1           8-2-2           11-9-0           16-4-2           13-1-3           6-6-0           30-3-0           26-6-1           9-5-1           7-0-0           22-5-1           7-7-0           24-6-3           2-0-1           11-8-3           6-5-2           16-7-0           8-8-1           13-11-0           10-4-0           14-4-3           13-5-0	RUBIN,EVA           4-0-0           3-1-0           5-0-1           DNP           DNP           DNP           2-1-0           2-1-0           2-1-0           2-1-0           DNP           DNP	RUDEN, JAMI DNP 10-1-0 10-2-0 7-2-0 5-3-0 12-5-0 12-4-1 13-2-0 11-1-0 2-0-1 19-6-0 14-3-1 16-5-0 9-3-1 14-1-1 8-2-1 2-1-1 DNP 5-1-0 8-2-1 2-1-1 DNP 5-1-0 8-4-0 12-5-0 2-2-0 8-1-0 12-2-2 12-1-1 0-2-2 3-1-0			
UTSA at Fresno State SACRAMENTO STATE COLGATE vs MISSISSIPPI STATE vs GREEN BAY vs COLUMBIA BUFFALO UC RIVERSIDE at Florida State IDAHO ARKANSAS at Colorado at UTAH CALIFORNIA STANFORD at Oregon State at Oregon UTAH COLORADO at Stanford at California WASHINGTON WASHINGTON WASHINGTON STATE at USC at #8/7 UCLA ARIZONA at Arizona OREGON OREGON OREGON STATE vs Arizona	11/12/17 11/15/17 11/15/17 11/12/17 11/23/17 11/24/17 11/25/17 12/21/17 12/10/17 12/10/17 12/18/17 12/29/17 12/29/17 1/5/18 1/12/18 1/12/18 1/12/18 1/21/18 1/22/18 2/21/18 2/18/18 2/18/18 2/18/18 2/23/18 2/25/18 03/01/18	Score           74-42           81-49           106-58           65-54           57-65           48-61           72-48           66-77           73-48           66-77           73-48           66-77           73-33           89-43           72-47           83-81           80-71           73-66           54-57           64-74           56-58           73-59           50-742           61-41           77-51           62-77           63-71           75-50           64-57           60-64           76-47	JO W W W U U W W W U U U W W W U U U U U	33 HNSON-CH 8-7-1 16-3-0 9-10-2 10-8-3 8-7-0 7-4-0 10-8-0 10-7-1 5-8-2 4-8-0 4-12-1 13-6-0 4-3-2 0-6-3 2-10-0 16-9-0 6-4-0 12-3-1 6-7-0 2-12-0 4-7-0 2-5-0 6-6-0 5-9-1 12-6-0 3-2-0 4-2-0 8-6-0 7-14-2 4-4-0 10-4-0	IBIS,KIANN           16-9-3           10-5-1           12-22           20-3-0           13-2-1           0-4-0           8-3-0           18-6-1           8-2-2           11-9-0           16-4-2           13-1-3           6-6-0           30-3-0           26-6-1           9-5-1           7-0-0           22-5-1           7-7-0           24-6-3           2-0-1           11-8-3           6-5-2           16-7-0           8-8-1           13-11-0           10-4-0           14-4-3           13-5-0           8-5-1           13-2-0	RUBIN,EVA           4-0-0           3-1-0           5-0-1           DNP           DNP	RUDEN, JAMI DNP 10-1-0 10-2-0 7-2-0 5-3-0 12-5-0 12-4-1 13-2-0 11-1-0 2-0-1 19-6-0 14-3-1 16-5-0 9-3-1 14-1-1 8-2-1 2-1-1 DNP 5-1-0 8-0-0 6-4-1 9-1-0 8-0-0 6-4-1 9-1-0 8-4-0 12-5-0 2-2-0 8-1-0 12-2-2 12-1-1 0-2-2 3-1-0 6-3-0			
UTSA at Fresno State SACRAMENTO STATE COLGATE vs MISSISSIPPI STATE vs GREEN BAY vs COLUMBIA BUFFALO UC RIVERSIDE at Florida State IDAHO ARKANSAS at Colorado at UTAH CALIFORNIA STANFORD at Oregon State at Oregon UTAH COLORADO at Stanford at California WASHINGTON WASHINGTON WASHINGTON STATE at USC at #8/7 UCLA ARIZONA at Arizona OREGON OREGON STATE	11/12/17 11/15/17 11/18/17 11/12/17 11/23/17 11/24/17 11/25/17 12/2/17 12/2/17 12/21/17 12/18/17 12/11/17 12/29/17 12/21/17 12/21/17 12/21/17 12/21/17 12/21/18 1/12/18 1/12/18 1/21/18 1/21/18 1/22/18 2/2/18 2/2/18 2/2/18 2/11/18 2/16/18 2/18/18 2/23/18 2/23/18	Score           74-42           81-49           106-58           65-54           57-65           48-61           72-48           66-77           73-48           66-77           73-48           66-77           73-48           66-77           73-48           66-77           73-8           89-43           72-47           83-81           80-71           73-66           54-57           64-74           56-58           73-59           50-74           61-41           77-51           62-77           63-71           75-50           44-57           60-64	JO W W U U U U W W U U U U U U U U U U U	33 HNSON-CH 8-7-1 16-3-0 9-10-2 10-8-3 8-7-0 7-4-0 10-8-0 10-8-0 10-7-1 5-8-2 4-8-0 4-12-1 13-6-0 4-3-2 0-6-3 2-10-0 16-9-0 6-4-0 12-3-1 6-7-0 2-12-0 4-7-0 2-5-0 6-6-0 5-9-1 12-6-0 3-2-0 4-2-0 8-6-0 7-14-2 4-4-0	IBIS,KIANN           16-9-3           10-5-1           12-2-2           20-3-0           13-2-1           0-4-0           8-3-0           18-6-1           8-2-2           11-9-0           16-4-2           13-1-3           6-6-0           30-3-0           26-6-1           9-5-1           7-0-0           22-5-1           7-7-0           24-6-3           2-0-1           11-8-3           6-5-2           16-7-0           8-8-1           13-11-0           10-4-0           14-4-3           13-5-0	RUBIN,EVA           4-0-0           3-1-0           5-0-1           DNP           DNP           DNP           2-1-0           2-1-0           2-1-0           2-1-0           DNP           DNP	RUDEN, JAMI DNP 10-1-0 10-2-0 7-2-0 5-3-0 12-5-0 12-4-1 13-2-0 11-1-0 2-0-1 19-6-0 14-3-1 16-5-0 9-3-1 14-1-1 8-2-1 2-1-1 DNP 5-1-0 8-2-1 2-1-1 DNP 5-1-0 8-4-0 12-5-0 2-2-0 8-1-0 12-2-2 12-1-1 0-2-2 3-1-0			

## 2017-18 Sun Devil Women's Basketball Arizona State Team Game-by-Game Comparison (as of Mar 06, 2018) All games

Opponent	1st	2nd	Score	Mar	Total FG	FG Pct	3-Pointers	3FG Pct	Free Throws	FT Pct	Rebo	unds	Assist	T/Over	Block	Steal	Fouls
UTSA	37/20	37/22	74-42	+32	32-68/17-52	.471/.327	3-15/4-16	.200/.250	7-9/4-8	.778/.500	42/31	+11	23/12	14/22	2/2	14/6	11/10
Fresno State	39/23	42/26	81-49	+32	32-58/16-57	.552/.281	1-5/7-18	.200/.389	16-20/10-14	.800/.714	43/26	+17	14/5	12/15	4/0	7/3	14/16
SACRAMENTO STATE	48/27	58/31	106-58	+48	35-64/22-63	.547/.349	8-19/6-26	.421/.231	28-37/8-14	.757/.571	48/27	+21	31/10	15/21	2/1	16/6	13/30
COLGATE	33/30	32/24	65-54	+11	29-72/20-45	.403/.444	3-13/9-16	.231/.563	4-9/5-8	.444/.625	41/31	+10	22/14	7/19	5/5	7/0	12/15
MISSISSIPPI STATE	29/28	28/37	57-65	(8)	22-58/25-61	.379/.410	3-16/3-10	.188/.300	10-12/12-18	.833/.667	33/40	(7)	10/11	18/19	4/4	8/8	21/16
GREEN BAY	23/29	25/32	48-61	(13)	18-51/23-45	.353/.511	4-22/1-9	.182/.111	8-16/14-19	.500/.737	23/39	(16)	7/11	10/16	3/1	4/4	23/18
COLUMBIA	35/26	37/22	72-48	+24	25-57/18-44	.439/.409	2-9/3-12	.222/.250	20-25/9-11	.800/.818	30/27	+3	11/6	3/19	2/0	8/0	13/22
BUFFALO	42/32	34/25	76-57	+19	25-60/20-52	.417/.385	4-8/3-10	.500/.300	22-30/14-22	.733/.636	47/25	+22	19/7	22/22	1/4	7/14	21/28
UC RIVERSIDE	38/20	35/28	73-48	+25	30-63/16-58	.476/.276	7-15/3-13	.467/.231	6-8/13-18	.750/.722	45/36	+9	19/11	11/11	1/4	4/8	14/18
Florida State	37/46	29/31	66-77	(11)	25-63/31-63	.397/.492	9-22/5-14	.409/.357	7-8/10-13	.875/.769	29/37	(8)	10/16	10/10	0/1	4/7	11/14
IDAHO	41/20	36/13	77-33	+44	33-72/12-49	.458/.245	4-13/6-27	.308/.222	7-12/3-8	.583/.375	52/29	+23	19/7	9/18	2/4	9/2	13/11
ARKANSAS	52/14	37/29	89-43	+46	37-73/17-57	.507/.298	12-20/4-18	.600/.222	3-6/5-6	.500/.833	41/35	+6	27/7	8/23	4/4	11/1	13/12
Colorado	37/14	35/33	72-47	+25	27-64/20-60	.422/.333	4-15/4-17	.267/.235	14-18/3-6	.778/.500	45/35	+10	19/10	15/19	0/2	10/8	12/15
UTAH	43/36	40/45	83-81	+2	32-67/26-54	.478/.481	6-13/6-18	.462/.333	13-17/23-29	.765/.793	35/34	+1	16/13	9/14	2/3	6/4	24/17
CALIFORNIA	33/25	47/46	80-71	+9	33-64/30-56	.516/.536	5-16/4-14	.313/.286	9-12/7-11	.750/.636	31/29	+2	23/16	4/11	1/3	6/4	11/17
STANFORD	35/27	38/39	73-66	+7	23-48/27-65	.479/.415	3-9/7-24	.333/.292	24-39/5-9	.615/.556	47/24	+23	14/15	20/12	0/3	7/12	11/27
Oregon State	31/29	23/28	54-57	(3)	22-63/26-48	.349/.542	6-21/1-7	.286/.143	4-7/4-5	.571/.800	28/36	(8)	13/11	4/15	0/8	7/0	15/8
Oregon	34/38	30/36	64-74	(10)	24-55/31-47	.436/.660	6-18/5-12	.333/.417	10-11/7-11	.909/.636	23/25	(2)	12/15	14/15	0/3	8/8	16/14
UTAH	29/25	27/33	56-58	(2)	22-66/22-58	.333/.379	5-17/4-14	.294/.286	7-11/10-15	.636/.667	41/44	(3)	11/12	10/16	3/7	8/4	17/17
COLORADO	33/26	40/33	73-59	+14	27-60/23-51	.450/.451	7-21/5-18	.333/.278	12-18/8-10	.667/.800	40/25	+15	21/10	10/10	0/1	2/3	10/18
Stanford	26/41	24/33	50-74	(24)	19-51/29-59	.373/.492	1-12/5-15	.083/.333	11-16/11-17	.688/.647	27/33	(6)	8/12	14/9	0/4	2/11	17/19
California	33/22	24/20	57-42	+15	25-54/15-53	.463/.283	4-12/2-19	.333/.105	3-6/10-14	.500/.714	35/34	+1	12/12	13/14	1/3	9/2	13/9
WASHINGTON	39/16	22/25	61-41	+20	25-46/16-52	.543/.308	4-11/5-18	.364/.278	7-8/4-7	.875/.571	36/24	+12	18/6	19/14	4/0	3/10	13/14
WASHINGTON STATE	28/21	49/30	77-51	+26	30-60/19-56	.500/.339	6-13/8-26	.462/.308	11-13/5-10	.846/.500	49/23	+26	17/13	18/15	1/2	10/9	15/17
USC	25/30	37/47	62-77	(15)	26-53/28-55	.491/.509	5-14/9-18	.357/.500	5-11/12-16	.455/.750	33/23	+10	12/21	16/9	3/6	5/9	14/10
#8/7 UCLA	29/41	34/30	63-71	(8)	22-47/30-60	.468/.500	6-10/5-15	.600/.333	13-20/6-8	.650/.750	30/28	+2	14/21	13/8	0/4	4/9	11/16
ARIZONA	27/23	48/27	75-50	+25	30-54/20-45	.556/.444	5-15/3-14	.333/.214	10-13/7-8	.769/.875	28/24	+4	22/8	13/23	1/3	13/7	13/14
Arizona	35/24	34/21	69-45	+24	27-60/18-47	.450/.383	8-20/5-15	.400/.333	7-7/4-6	1000/.667	40/22	+18	22/9	8/13	2/2	7/4	12/12
OREGON	25/24	19/33	44-57	(13)	18-59/25-55	.305/.455	3-10/4-15	.300/.267	5-11/3-4	.455/.750	41/33	+8	13/12	11/8	1/4	3/4	9/15
OREGON STATE	32/22	28/42	60-64	(4)	23-62/27-44	.371/.614	4-11/3-11	.364/.273	10-13/7-10	.769/.700	28/31	(3)	15/15	7/15	0/3	6/3	17/11
Arizona	34/20	42/27	76-47	+29	33-58/19-47	.569/.404	3-11/4-11	.273/.364	7-10/5-7	.700/.714	33/19	+14	19/7	13/17	4/2	7/4	15/16
Oregon State	26/21	31/30	57-51	+6	21-56/20-50	.375/.400	5-13/7-18	.385/.389	10-14/4-5	.714/.800	39/30	+9	11/10	6/10	1/2	5/4	9/13
Stanford	18/32	28/26	46-58	(12)	13-42/23-53	.310/.434	2-13/8-21	.154/.381	18-23/4-4	.783/1000	30/28	+2	6/10	12/11	3/2	5/10	10/21

Note: Game totals are displayed in the format TEAM/OPPONENT for each category

## 2017-18 Sun Devil Women's Basketball Arizona State Game-by-Game Highs (as of Mar 06, 2018) All games

Opponent	Date	Score	Points	Rebounds	Assists	Steals	Blocked shots
UTSA	11/12/17	74-42	16-Ibis, Kianna Haines, Sabrina	9-Ibis, Kianna	7-Russell, Kiara	3-Richardson, Reili	1-Ekmark, Courtney Elenga, Sophia
at Fresno State	11/15/17	81-49	16-Johnson-Chapman	9-Haines, Sabrina	4-Richardson, Reili	2-Johnson-Chapman,	1-Elenga, Sophia Rubin, Eva Ibis, Kianna Ryan, Robbi
SACRAMENTO STATE	11/18/17	106-58	19-Haines, Sabrina	10-Johnson-Chapman Ekmark, Courtney	10-Richardson, Reili	4-Russell, Kiara	1-Ibis, Kianna Johnson-Chapman,
COLGATE	11/19/17	65-54	20-Ibis, Kianna	8-Johnson-Chapman, Ryan, Robbi	7-Richardson, Reili	2-Haines, Sabrina Richardson, Reili	3-Ibis, Kianna
vs MISSISSIPPI STATE	11/23/17	57-65	13-Ibis, Kianna	7-Johnson-Chapman,	2-Ekmark, Courtney Russell, Kiara Richardson, Reili Ryan, Robbi	2-Johnson-Chapman,	2-Elenga, Sophia
vs GREEN BAY	11/24/17	48-61	13-Ryan, Robbi	5-Ruden, Jamie	2-Russell, Kiara Ekmark, Courtney Richardson, Reili	1-Haines, Sabrina Russell, Kiara Ibis, Kianna Ryan, Robbi	2-Johnson-Chapman,
vs COLUMBIA	11/25/17	72-48	12-Ruden, Jamie Ryan, Robbi	8-Johnson-Chapman,	4-Ryan, Robbi	3-Russell, Kiara	1-Ruden, Jamie Johnson-Chapman,
BUFFALO UC RIVERSIDE	12/2/17 12/3/17	76-57 73-48	18-Ibis, Kianna 12-Ekmark, Courtney Haines, Sabrina	7-Johnson-Chapman, 8-Johnson-Chapman,		3-Haines, Sabrina 1-Sanders, Bre'yanna Johnson-Chapman, Ibis, Kianna Ekmark, Courtney	1-Ryan, Robbi 1-Johnson-Chapman,
at Florida State	12/10/17	66-77	18-Richardson, Reili	9-Ibis, Kianna	5-Russell, Kiara	2-Ekmark, Courtney	None
IDAHO	12/18/17	77-33	19-Ruden, Jamie	12-Johnson-Chapman		2-Russell, Kiara Ibis, Kianna	1-Johnson-Chapman, Richardson, Reili
ARKANSAS	12/21/17	89-43	23-Ekmark, Courtney	9-Elenga, Sophia	9-Richardson, Reili	2-Richardson, Reili Ryan, Robbi Elenga, Sophia	1-Johnson-Chapman, Ruden, Jamie Ibis, Kianna Ekmark, Courtney
at Colorado	12/29/17	72-47	17-Elenga, Sophia	7-Elenga, Sophia Richardson, Reili	6-Richardson, Reili	3-Sanders, Bre'yanna	None
at UTAH	12/31/17	83-81	30-Ibis, Kianna	7-Ryan, Robbi	6-Richardson, Reili	2-Elenga, Sophia Ryan, Robbi	1-Johnson-Chapman, Ekmark, Courtney
CALIFORNIA	1/5/18	80-71	26-Ibis, Kianna	10-Johnson-Chapman		3-Ekmark, Courtney	1-Richardson, Reili
STANFORD at Oregon State	1/7/18 1/12/18	73-66 54-57	16-Johnson-Chapman 19-Ryan, Robbi	9-Johnson-Chapman, 6-Ekmark, Courtney	4-Ryan, Robbi 4-Richardson, Reili	5-Russell, Kiara 2-Ibis, Kianna	None None
at Oregon	01/14/18	64-74	22-Ibis, Kianna	6-Elenga, Sophia	4-Russell, Kiara	2-Russell, Kiara Ekmark, Courtney Ibis, Kianna	None
UTAH	1/19/18	56-58	16-Ryan, Robbi	9-Ekmark, Courtney	4-Russell, Kiara Richardson, Reili	5-Richardson, Reili	1-Johnson-Chapman, Ibis, Kianna Ryan, Robbi
COLORADO	1/21/18	73-59	24-Ibis, Kianna	12-Johnson-Chapman	8-Ryan, Robbi	1-Richardson, Reili Russell, Kiara	None
at Stanford	1/26/18	50-74	11-Ryan, Robbi	7-Johnson-Chapman,	3-Richardson, Reili	1-Ryan, Robbi Richardson, Reili	None
at California	1/28/18		12-Ekmark, Courtney	8-Ekmark, Courtney Ibis, Kianna	7-Richardson, Reili	2-Russell, Kiara Johnson-Chapman,	1-Johnson-Chapman,
WASHINGTON	2/2/18	61-41	15-Ekmark, Courtney	8-Ekmark, Courtney	5-Russell, Kiara	1-Richardson, Reili Elenga, Sophia	3-Ibis, Kianna

## 2017-18 Sun Devil Women's Basketball Arizona State Game-by-Game Highs (as of Mar 06, 2018) All games

Opponent	Date	Score	Points	Rebounds	Assists	Steals	Blocked shots
WASHINGTON STATE	2/4/18	77-51	18-Ekmark, Courtney	9-Johnson-Chapman,	4-Ekmark, Courtney Ryan, Robbi	Ekmark, Courtney 3-Richardson, Reili	1-Ruden, Jamie
at USC	2/9/18	62-77	17-Ekmark, Courtney	8-Ibis, Kianna	Richardson, Reili 4-Ryan, Robbi Russell, Kiara	2-Ryan, Robbi	2-Ruden, Jamie
at #8/7 UCLA	02/11/18	63-71	14-Ryan, Robbi	11-Ibis, Kianna	8-Richardson, Reili	2-Ibis, Kianna	None
ARIZONA	2/16/18	75-50	24-Ryan, Robbi	5-Ekmark, Courtney Ryan, Robbi	9-Richardson, Reili	5-Ekmark, Courtney	1-Elenga, Sophia
at Arizona	2/18/18	69-45	14-Ibis, Kianna	10-Ryan, Robbi	5-Richardson, Reili	2-Russell, Kiara Ekmark, Courtney	1-Rubin, Eva Johnson-Chapman,
OREGON	2/23/18	44-57	13-Ibis, Kianna	14-Johnson-Chapman	5-Richardson, Reili	1-Richardson, Reili Russell, Kiara Ryan, Robbi	1-Ruden, Jamie
OREGON STATE	2/25/18	60-64	13-Elenga, Sophia Ryan, Robbi	5-Ibis, Kianna	4-Russell, Kiara	2-Ryan, Robbi Johnson-Chapman,	None
vs Arizona	03/01/18	76-47	13-Ibis, Kianna	7-Ekmark, Courtney	9-Russell, Kiara	2-Russell, Kiara	3-Johnson-Chapman,
vs Oregon State	03/02/18	57-51	18-Ekmark, Courtney	14-Ibis, Kianna	6-Richardson, Reili	2-Ibis, Kianna	1-Russell, Kiara
vs Stanford	03/03/18	46-58	12-Russell, Kiara	7-Johnson-Chapman,	3-Ryan, Robbi	2-Ryan, Robbi	3-Johnson-Chapman,

## 2017-18 Sun Devil Women's Basketball Arizona State Category Leaders (as of Mar 06, 2018) All games

Points	G	Pts	Pts/G
Ibis, Kianna	33	410	12.4
Ekmark, Courtney	33	331	10.0
Ryan, Robbi	33	331	10.0
Ruden, Jamie	31	265	8.5
Johnson-Chapman, Cha	33	229	6.9
Richardson, Reili	33	186	5.6
Elenga, Sophia	33	184	5.6
Russell, Kiara	32	155	4.8
Haines, Sabrina	9	92	10.2
Rubin, Eva	12	28	2.3
Sanders, Bre'yanna	28	25	0.9
	50	• • •	<b>D</b> .(
FG Percentage	FG	Att	Pct
Johnson-Chapman, Cha	97	174	.557
Elenga, Sophia	75	145	.517
Ibis, Kianna	177	357	.496
Rubin, Eva	11	23	.478
Ryan, Robbi	128	286	.448
Ruden, Jamie	109	244	.447
Russell, Kiara	54	131	.412
Haines, Sabrina	29	72	.403
Ekmark, Courtney	112	282	.397
Richardson, Reili	64	201	.318
Sanders, Bre'yanna	9	33	.273
3-Point Percentage	3FG	Att	Pct
<b>3-Point Percentage</b> Ibis, Kianna	<b>3FG</b> 16	<b>Att</b> 39	<b>Pct</b> .410
Ibis, Kianna			.410
Ibis, Kianna Ekmark, Courtney	16	39	
Ibis, Kianna Ekmark, Courtney Ruden, Jamie	16 58 25	39 150 65	.410 .387 .385
Ibis, Kianna Ekmark, Courtney Ruden, Jamie Ryan, Robbi	16 58 25 21	39 150 65 61	.410 .387 .385 .344
Ibis, Kianna Ekmark, Courtney Ruden, Jamie Ryan, Robbi Haines, Sabrina	16 58 25 21 8	39 150 65 61 28	.410 .387 .385 .344 .286
Ibis, Kianna Ekmark, Courtney Ruden, Jamie Ryan, Robbi Haines, Sabrina Russell, Kiara	16 58 25 21 8 6	39 150 65 61 28 23	.410 .387 .385 .344 .286 .261
Ibis, Kianna Ekmark, Courtney Ruden, Jamie Ryan, Robbi Haines, Sabrina Russell, Kiara Elenga, Sophia	16 58 25 21 8 6 1	39 150 65 61 28 23 4	.410 .387 .385 .344 .286 .261 .250
Ibis, Kianna Ekmark, Courtney Ruden, Jamie Ryan, Robbi Haines, Sabrina Russell, Kiara Elenga, Sophia Richardson, Reili	16 58 25 21 8 6 1 18	39 150 65 61 28 23 4 77	.410 .387 .385 .344 .286 .261 .250 .234
Ibis, Kianna Ekmark, Courtney Ruden, Jamie Ryan, Robbi Haines, Sabrina Russell, Kiara Elenga, Sophia	16 58 25 21 8 6 1	39 150 65 61 28 23 4	.410 .387 .385 .344 .286 .261 .250
Ibis, Kianna Ekmark, Courtney Ruden, Jamie Ryan, Robbi Haines, Sabrina Russell, Kiara Elenga, Sophia Richardson, Reili	16 58 25 21 8 6 1 18	39 150 65 61 28 23 4 77	.410 .387 .385 .344 .286 .261 .250 .234
Ibis, Kianna Ekmark, Courtney Ruden, Jamie Ryan, Robbi Haines, Sabrina Russell, Kiara Elenga, Sophia Richardson, Reili Sanders, Bre'yanna	16 58 25 21 8 6 1 18	39 150 65 61 28 23 4 77	.410 .387 .385 .344 .286 .261 .250 .234
Ibis, Kianna Ekmark, Courtney Ruden, Jamie Ryan, Robbi Haines, Sabrina Russell, Kiara Elenga, Sophia Richardson, Reili Sanders, Bre'yanna	16 58 25 21 8 6 1 18 5	39 150 65 61 28 23 4 77 25	.410 .387 .385 .344 .286 .261 .250 .234 .200
Ibis, Kianna Ekmark, Courtney Ruden, Jamie Ryan, Robbi Haines, Sabrina Russell, Kiara Elenga, Sophia Richardson, Reili Sanders, Bre'yanna	16 58 25 21 8 6 1 18 5	39 150 65 61 28 23 4 77 25	.410 .387 .385 .344 .286 .261 .250 .234 .200
Ibis, Kianna Ekmark, Courtney Ruden, Jamie Ryan, Robbi Haines, Sabrina Russell, Kiara Elenga, Sophia Richardson, Reili Sanders, Bre'yanna <b>Free Throw Percent</b> Haines, Sabrina	16 58 25 21 8 6 1 18 5 <b>FG</b> 26	39 150 65 61 28 23 4 77 25 <b>Att</b> 30	.410 .387 .385 .344 .286 .261 .250 .234 .200 Pct .867
Ibis, Kianna Ekmark, Courtney Ruden, Jamie Ryan, Robbi Haines, Sabrina Russell, Kiara Elenga, Sophia Richardson, Reili Sanders, Bre'yanna <b>Free Throw Percent</b> Haines, Sabrina Ekmark, Courtney	16 58 25 21 8 6 1 18 5 <b>FG</b> 26 49	39 150 65 61 28 23 4 77 25 <b>Att</b> 30 62	.410 .387 .385 .344 .286 .261 .250 .234 .200 Pct .867 .790
Ibis, Kianna Ekmark, Courtney Ruden, Jamie Ryan, Robbi Haines, Sabrina Russell, Kiara Elenga, Sophia Richardson, Reili Sanders, Bre'yanna <b>Free Throw Percent</b> Haines, Sabrina Ekmark, Courtney Ibis, Kianna	16 58 25 21 8 6 1 18 5 <b>FG</b> 26 49 40	39 150 65 61 28 23 4 77 25 <b>Att</b> 30 62 52	.410 .387 .385 .344 .286 .261 .250 .234 .200 Pct .867 .790 .769
Ibis, Kianna Ekmark, Courtney Ruden, Jamie Ryan, Robbi Haines, Sabrina Russell, Kiara Elenga, Sophia Richardson, Reili Sanders, Bre'yanna Free Throw Percent Haines, Sabrina Ekmark, Courtney Ibis, Kianna Ruden, Jamie	16 58 25 21 8 6 1 18 5 <b>FG</b> 26 49 40 22	39 150 65 61 28 23 4 77 25 25 <b>Att</b> 30 62 52 29	.410 .387 .385 .344 .286 .261 .250 .234 .200 .201 .200 .234 .200 .234 .200 .201 .200 .234 .200 .201 .201
Ibis, Kianna Ekmark, Courtney Ruden, Jamie Ryan, Robbi Haines, Sabrina Russell, Kiara Elenga, Sophia Richardson, Reili Sanders, Bre'yanna <u>Free Throw Percent</u> Haines, Sabrina Ekmark, Courtney Ibis, Kianna Ruden, Jamie Ryan, Robbi	16 58 25 21 8 6 1 18 5 <b>FG</b> 26 49 40 22 54	39 150 65 61 28 23 4 77 25 25 <b>Att</b> 30 62 52 29 72	.410 .387 .385 .344 .286 .261 .250 .234 .200 .234 .200 .234 .200 .759 .759 .759 .750
Ibis, Kianna Ekmark, Courtney Ruden, Jamie Ryan, Robbi Haines, Sabrina Russell, Kiara Elenga, Sophia Richardson, Reili Sanders, Bre'yanna <b>Free Throw Percent</b> Haines, Sabrina Ekmark, Courtney Ibis, Kianna Ruden, Jamie Ryan, Robbi Rubin, Eva	16 58 25 21 8 6 1 18 5 <b>FG</b> 26 49 40 22 54 6	39 150 65 61 28 23 4 77 25 <b>Att</b> 30 62 52 29 72 8	.410 .387 .385 .344 .286 .261 .250 .234 .200 .234 .200 .234 .200 .759 .759 .750 .750 .750
Ibis, Kianna Ekmark, Courtney Ruden, Jamie Ryan, Robbi Haines, Sabrina Russell, Kiara Elenga, Sophia Richardson, Reili Sanders, Bre'yanna <b>Free Throw Percent</b> Haines, Sabrina Ekmark, Courtney Ibis, Kianna Ruden, Jamie Ryan, Robbi Rubin, Eva Russell, Kiara	16 58 25 21 8 6 1 18 5 <b>FG</b> 26 49 40 22 54 6 41	39 150 65 61 28 23 4 77 25 <b>Att</b> 30 62 52 29 72 8 57	.410 .387 .385 .344 .286 .261 .250 .234 .200 .234 .200 .234 .200 .750 .750 .750 .750 .750 .719
Ibis, Kianna Ekmark, Courtney Ruden, Jamie Ryan, Robbi Haines, Sabrina Russell, Kiara Elenga, Sophia Richardson, Reili Sanders, Bre'yanna Free Throw Percent Haines, Sabrina Ekmark, Courtney Ibis, Kianna Ruden, Jamie Ryan, Robbi Rubin, Eva Russell, Kiara Richardson, Reili	16 58 25 21 8 6 1 18 5 <b>FG</b> 26 49 40 22 54 6 41 40	39 150 65 61 28 23 4 77 25 <b>Att</b> 30 62 52 29 72 8 57 57	.410 .387 .385 .344 .286 .261 .250 .234 .200 .234 .200 .234 .200 .750 .759 .750 .750 .750 .750 .719 .702
Ibis, Kianna Ekmark, Courtney Ruden, Jamie Ryan, Robbi Haines, Sabrina Russell, Kiara Elenga, Sophia Richardson, Reili Sanders, Bre'yanna Ekmark, Courtney Ibis, Kianna Ruden, Jamie Ryan, Robbi Rubin, Eva Russell, Kiara Richardson, Reili Sanders, Bre'yanna	16 58 25 21 8 6 1 18 5 <b>FG</b> 26 49 40 22 54 6 41 40 2 2	39 150 65 61 28 23 4 77 25 25 <b>Att</b> 30 62 52 29 72 8 57 57 3	.410 .387 .385 .344 .286 .261 .250 .234 .200 .234 .200 .234 .200 .750 .750 .750 .750 .750 .750 .750 .7

Scoring Average	G	Pts	Avg/G
Ibis, Kianna	33	410	12.4
Haines, Sabrina	9	92	10.2
Ryan, Robbi	33	331	10.0
Ekmark, Courtney	33	331	10.0
Ruden, Jamie	31	265	8.5
Johnson-Chapman, Cha	33	229	6.9
Richardson, Reili	33	186	5.6
Elenga, Sophia	33	184	5.6
Russell, Kiara	32	155	4.8
Rubin, Eva	12	28	2.3
Sanders, Bre'yanna	28	25	0.9
	_		
Field Goal Attempts	G	Att	Att/G
Ibis, Kianna	33	357	10.8
Ryan, Robbi	33	286	8.7
Ekmark, Courtney	33	282	8.5
Ruden, Jamie	31	244	7.9
Richardson, Reili	33	201	6.1
Field Goals Made	G	Made	Made/G
Ibis, Kianna	33	177	5.4
Ryan, Robbi	33	128	3.9
Ekmark, Courtney	33	112	3.4
Ruden, Jamie	31	109	3.5
Johnson-Chapman, Cha	33	97	2.9
3-Point FG Attempts	G	Att	Att/G
Ekmark, Courtney	33	150	4.5
Richardson, Reili	33	77	2.3
Ruden, Jamie	31	65	2.1
Ryan, Robbi	33	61	1.8
Ibis, Kianna	33	39	1.2
	-		
3-Point FG Made	G	Made	Made/G
Ekmark, Courtney	33	58	1.8
Ruden, Jamie	31	25	0.8
Ryan, Robbi	33	21	0.6
Richardson, Reili	33	18	0.5
lbis, Kianna	33	16	0.5
Free Throw Attempts	G	Att	Att/G
Ryan, Robbi	33	72	2.2
Johnson-Chapman, Cha	33	67	2.0
Ekmark, Courtney	33	62	1.9
Russell, Kiara	32	57	1.8
Richardson, Reili	33	57	1.7
Free Throws Made	G	Made	Made/G
Ryan, Robbi	33	54	1.6
Ekmark, Courtney	33	49	1.5
Russell, Kiara	-		
	32	41	1.3
	32 33	41 40	1.3 1.2
Richardson, Reili Ibis, Kianna	32 33 33		1.3 1.2 1.2

## 2017-18 Sun Devil Women's Basketball Arizona State Category Leaders (as of Mar 06, 2018) All games

Rebounds	G	Reb	Reb/G
Johnson-Chapman, Cha	33	216	6.5
Ibis, Kianna	33	163	4.9
Ekmark, Courtney	33	149	4.5
Elenga, Sophia	33	133	4.0
Ryan, Robbi	33	125	3.8
Rebound Average	G	Reb	Avg/G
Johnson-Chapman, Cha	33	216	6.5
Ibis, Kianna	33	163	4.9
Ekmark, Courtney	33	149	4.5
Elenga, Sophia	33	133	4.0
Ryan, Robbi	33	125	3.8
Offensive Rebounds	G	No.	Avg/G
Johnson-Chapman, Cha	33	72	2.2
Elenga, Sophia	33	63	1.9
Ibis, Kianna	33	59	1.8
Ryan, Robbi	33	46	1.4
Ekmark, Courtney	33	38	1.2
Defensive Deheunde	0	Na	A
Defensive Rebounds	<u> </u>	<u>No.</u> 144	Avg/G
Johnson-Chapman, Cha	33		4.4
Ekmark, Courtney	33 33	111	3.4
Ibis, Kianna Bishardaan, Baili	33 33	104	3.2
Richardson, Reili	33 33	88 79	2.7 2.4
Ryan, Robbi	33	79	2.4
Fouls	G	No.	Per/G
Johnson-Chapman, Cha	33	87	2.6
Ryan, Robbi	33	78	2.4
	32	57	1.8
Russell, Kiara		57	1.0
Russell, Kiara Elenga, Sophia	33	55	1.7
	-	-	-
Elenga, Sophia	33	55	1.7
Elenga, Sophia	33	55	1.7
Elenga, Sophia Ibis, Kianna <b>Foulouts</b> Ryan, Robbi	33 33	55 48 <u>No.</u> 2	1.7
Elenga, Sophia Ibis, Kianna <b>Foulouts</b>	33 33 G	55 48 <b>No.</b>	1.7

Assists	G	No.	Ast/G
Richardson, Reili	33	159	4.8
Russell, Kiara	32	98	3.1
Ryan, Robbi	33	86	2.6
Ekmark, Courtney	33	72	2.2
Ibis, Kianna	33	34	1.0
Steals	G	No.	Stl/G
Russell, Kiara	32	37	1.2
Ekmark, Courtney	33	37	1.1
Richardson, Reili	33	33	1.0
Ibis, Kianna	33	32	1.0
Ryan, Robbi	33	31	0.9
Blocked Shots	G	No.	Blk/G
Johnson-Chapman, Cha	33	19	0.6
Ibis, Kianna	33	12	0.4
Ruden, Jamie	31	7	0.2
Elenga, Sophia	33	5	0.2
Ryan, Robbi	33	4	0.1
Ekmark, Courtney	33	4	0.1
Minutes	G	No.	Min/G
Richardson, Reili	33	948	28.7
Ekmark, Courtney	33	937	28.4
Ryan, Robbi	33	921	27.9
Ibis, Kianna	33	839	25.4
Johnson-Chapman, Cha	33	710	21.5
Turnovers	G	No.	TO/G
Ryan, Robbi	33	72	2.2
Johnson-Chapman, Cha	33	47	1.4
Richardson, Reili	33	47	1.4
Ekmark, Courtney	33	44	1.3
Elenga, Sophia	33	43	1.3

## 2017-18 Sun Devil Women's Basketball Arizona State Team High/Low Analysis (as of Mar 12, 2018) All games

## Arizona State - TEAM GAME HIGHS

POINTS	106		SACRAMENTO STATE (11/18/17)
	89		ARKANSAS (12/21/17)
	83		at UTAH (12/31/17)
	81		at Fresno State (11/15/17)
	80		CALIFORNIA (1/5/18)
FIELD GOALS MADE	37		ARKANSAS (12/21/17)
	35		SACRAMENTO STATE (11/18/17)
FIELD GOAL ATTEMPTS	73		ARKANSAS (12/21/17)
	72		IDAHO (12/18/17)
	72		COLGATE (11/19/17)
FIELD GOAL PERCENTAGE	.569	(33-58)	vs Arizona (03/01/18)
	.556	(30-54)	ARIZONA (2/16/18)
3 PT FIELD GOALS MADE	12	(000)	ARKANSAS (12/21/17)
	9		at Florida State (12/10/17)
3 PT FG ATTEMPTS	22		at Florida State (12/10/17)
	22		vs GREEN BAY (11/24/17)
3 PT FG PERCENTAGE	.600	(12-20)	ARKANSAS (12/21/17)
	.600	(6-10)	at #8/7 UCLA (02/11/18)
FREE THROWS MADE	28	( )	SACRAMENTO STATE (11/18/17)
	24		STANFORD (1/7/18)
FREE THROW ATTEMPTS	39		STANFORD (1/7/18)
	37		SACRAMENTO STATE (11/18/17)
FREE THROW PERCENTAGE	1.000	(7-7)	at Arizona (2/18/18)
	.909	(10-11)	at Oregon (01/14/18)
REBOUNDS	52	( )	IDAHO (12/18/17)
	49		WASHINGTON STATE (2/4/18)
ASSISTS	31		SACRAMENTO STATE (11/18/17)
	27		ARKANSAS (12/21/17)
STEALS	16		SACRAMENTO STATE (11/18/17)
	14		UTSA (11/12/17)
BLOCKED SHOTS	5		COLGATE (11/19/17)
	4		vs Arizona (03/01/18)
	4		WASHINGTON (2/2/18)
	4		ARKANSAS (12/21/17)
	4		vs MISSISSIPPI STATE (11/23/17)
	4		at Fresno State (11/15/17)
TURNOVERS	22		BUFFALO (12/2/17)
	20		STANFORD (1/7/18)
FOULS	24		at UTAH (12/31/17)
	23		vs GREEN BAY (11/24/17)

## 2017-18 Sun Devil Women's Basketball Arizona State High/Low Analysis (as of Mar 12, 2018) All games

## Opponent - GAME HIGHS

POINTS	81		at UTAH (12/31/17)
	77		at USC (2/9/18)
	77		at Florida State (12/10/17)
	74		at Stanford (1/26/18)
	74		at Oregon (01/14/18)
FIELD GOALS MADE	31		at Oregon (01/14/18)
	31		at Florida State (12/10/17)
FIELD GOAL ATTEMPTS	65		STANFORD (1/7/18)
	63		at Florida State (12/10/17)
	63		SACRAMENTO STATE (11/18/17)
FIELD GOAL PERCENTAGE	.660	(31-47)	at Oregon (01/14/18)
	.614	(27-44)	OREGON STATE (2/25/18)
3 PT FIELD GOALS MADE	9	· · · ·	at USC (2/9/18)
	9		COLGATE (11/19/17)
3 PT FG ATTEMPTS	27		IDAHO (12/18/17)
	26		WASHINGTON STATE (2/4/18)
	26		SACRAMENTO STATE (11/18/17)
3 PT FG PERCENTAGE	.563	(9-16)	COLGATE (11/19/17)
	.500	(9-18)	at USC (2/9/18)
FREE THROWS MADE	23	. ,	at UTAH (12/31/17)
	14		BUFFALO (12/2/17)
	14		vs GREEN BAY (11/24/17)
FREE THROW ATTEMPTS	29		at UTAH (12/31/17)
	22		BUFFALO (12/2/17)
FREE THROW PERCENTAGE	1.000	(4-4)	vs Stanford (03/03/18)
	.875	(7-8)	ARIZONA (2/16/18)
REBOUNDS	44		UTAH (1/19/18)
	40		vs MISSISSIPPI STATE (11/23/17)
ASSISTS	21		at #8/7 UCLA (02/11/18)
	21		at USC (2/9/18)
STEALS	14		BUFFALO (12/2/17)
	12		STANFORD (1/7/18)
BLOCKED SHOTS	8		at Oregon State (1/12/18)
	7		UTAH (1/19/18)
TURNOVERS	23		ARIZONA (2/16/18)
	23		ARKANSAS (12/21/17)
FOULS	30		SACRAMENTO STATE (11/18/17)
	28		BUFFALO (12/2/17)

## 2017-18 Sun Devil Women's Basketball Arizona State High/Low Analysis (as of Mar 12, 2018) All games

## Arizona State - GAME LOWS

POINTS	44		OREGON (2/23/18)
	46		vs Stanford (03/03/18)
	48		vs GREEN BAY (11/24/17)
	50		at Stanford (1/26/18)
	54		at Oregon State (1/12/18)
FIELD GOALS MADE	13		vs Stanford (03/03/18)
	18		vs GREEN BAY (11/24/17)
	18		OREGON (2/23/18)
FIELD GOAL ATTEMPTS	42		vs Stanford (03/03/18)
	46		WASHINGTON (2/2/18)
FIELD GOAL PERCENTAGE	.305	(18-59)	OREGON (2/23/18)
	.310	(13-42)	vs Stanford (03/03/18)
3 PT FIELD GOALS MADE	.010	(10 42)	at Fresno State (11/15/17)
	1		at Stanford (1/26/18)
3 PT FG ATTEMPTS	5		at Fresno State (11/15/17)
STITEATIEMITE	8		BUFFALO (12/2/17)
3 PT FG PERCENTAGE	.083	(1-12)	at Stanford (1/26/18)
STITUTERCENTAGE	.154	(2-13)	vs Stanford (03/03/18)
FREE THROWS MADE	3	(2-13)	ARKANSAS (12/21/17)
	3		at California (1/28/18)
FREE THROW ATTEMPTS	6		ARKANSAS (12/21/17)
TREE THROW ATTEMPTS	6		at California (1/28/18)
FREE THROW PERCENTAGE	.444	(4-9)	COLGATE (11/19/17)
TREE THROW FERGENTAGE	.455	(5-11)	at USC (2/9/18)
	.455	(5-11)	OREGON (2/23/18)
REBOUNDS	23	(3-11)	vs GREEN BAY (11/24/17)
REBOUND3	23		at Oregon (01/14/18)
ASSISTS	6		vs Stanford (03/03/18)
A331313	7		vs GREEN BAY (11/24/17)
STEALS	2		COLORADO (1/21/18)
STEALS	2		
BLOCKED SHOTS	2		at Stanford (1/26/18) at Elorida State (12/10/17)
BLOCKED SHOTS			at Florida State (12/10/17)
	0		at Colorado (12/29/17)
	0		STANFORD (1/7/18)
	0		at Oregon State (1/12/18)
	0		at Oregon (01/14/18)
	0		COLORADO (1/21/18)
	0		at Stanford (1/26/18)
	0		at #8/7 UCLA (02/11/18)
	0		OREGON STATE (2/25/18)
TURNOVERS	3		vs COLUMBIA (11/25/17)
	4		CALIFORNIA (1/5/18)
	4		at Oregon State (1/12/18)
FOULS	9		OREGON (2/23/18)
	9		vs Oregon State (03/02/18)

## 2017-18 Sun Devil Women's Basketball Arizona State High/Low Analysis (as of Mar 12, 2018) All games

## Opponent - GAME LOWS

POINTS	33		IDAHO (12/18/17)
	41		WASHINGTON (2/2/18)
	42		UTSA (11/12/17)
	42		at California (1/28/18)
	43		ARKANSAS (12/21/17)
FIELD GOALS MADE	12		IDAHO (12/18/17)
	15		at California (1/28/18)
FIELD GOAL ATTEMPTS	44		vs COLUMBIA (11/25/17)
	44		OREGON STATE (2/25/18)
FIELD GOAL PERCENTAGE	.245	(12-49)	IDAHO (12/18/17)
	.276	(16-58)	UC RIVERSIDE (12/3/17)
3 PT FIELD GOALS MADE	1	. ,	vs GREEN BAY (11/24/17)
	1		at Oregon State (1/12/18)
3 PT FG ATTEMPTS	7		at Oregon State (1/12/18)
	9		vs GREEN BAY (11/24/17)
3 PT FG PERCENTAGE	.105	(2-19)	at California (1/28/18)
	.111	(1-9)	vs GREEN BAY (11/24/17)
FREE THROWS MADE	3		IDAHO (12/18/17)
	3		at Colorado (12/29/17)
	3		OREGON (2/23/18)
FREE THROW ATTEMPTS	4		OREGON (2/23/18)
	4		vs Stanford (03/03/18)
FREE THROW PERCENTAGE	.375	(3-8)	IDAHO (12/18/17)
	.500	(3-6)	at Colorado (12/29/17)
	.500	(4-8)	UTSA (11/12/17)
	.500	(5-10)	WASHINGTON STATE (2/4/18)
REBOUNDS	19		vs Arizona (03/01/18)
	22		at Arizona (2/18/18)
ASSISTS	5		at Fresno State (11/15/17)
	6		vs COLUMBIA (11/25/17)
	6		WASHINGTON (2/2/18)
STEALS	0		COLGATE (11/19/17)
	0		vs COLUMBIA (11/25/17)
	0		at Oregon State (1/12/18)
BLOCKED SHOTS	0		at Fresno State (11/15/17)
	0		vs COLUMBIA (11/25/17)
	0		WASHINGTON (2/2/18)
TURNOVERS	8		at #8/7 UCLA (02/11/18)
	8		OREGON (2/23/18)
FOULS	8		at Oregon State (1/12/18)
	9		at California (1/28/18)

## 2017-18 Sun Devil Women's Basketball Arizona State Player High/Low Analysis (as of Mar 12, 2018) All games

## Arizona State - INDIVIDUAL GAME HIGHS

Points	30		Ibis, Kianna at UTAH (12/31/17)
	26		Ibis, Kianna vs California (1/5/18)
	24		Ryan, Robbi vs Arizona (2/16/18)
	24		Ibis, Kianna vs Colorado (1/21/18)
	23		Ekmark, Courtney vs Arkansas (12/21/17)
Field Goals Made	13		Ibis, Kianna at UTAH (12/31/17)
	11		Ibis, Kianna vs California (1/5/18)
Field Goal Att.	22		Ibis, Kianna vs California (1/5/18)
	20		Ibis, Kianna at UTAH (12/31/17)
FG Pct (min 5 made)	1.000	(6-6)	Johnson-Chapman, Cha vs Stanford (1/7/18)
	1.000	(6-6)	Elenga, Sophia vs Sacramento State (11/18/17)
3-Point FG Made	7	(0 0)	Ekmark, Courtney vs Arkansas (12/21/17)
5-1 ont 1 G Made	5		Ekmark, Courtney vs Oregon State (03/02/18)
	5		Ekmark, Courtney at USC (2/9/18)
3-Point FG Att.	10		Ekmark, Courtney vs Arkansas (12/21/17)
S-FOILTFG All.	9		Ekmark, Courtney at Oregon State (1/12/18)
	9		Ekmark, Courtney vs GREEN BAY (11/24/17)
2 Dt FC Dat (min 2 made)	1.000	(A A)	· · · ·
3-Pt FG Pct (min 2 made)		(4-4)	Ruden, Jamie vs Arkansas (12/21/17)
	1.000	(2-2)	Ruden, Jamie at #8/7 UCLA (02/11/18)
Free Throws Made	1.000	(2-2)	Ryan, Robbi at #8/7 UCLA (02/11/18)
Free Throws Made	8		Ekmark, Courtney vs Sacramento State (11/18/17)
	6		Ryan, Robbi vs Arizona (2/16/18)
	6		Richardson, Reili at Stanford (1/26/18)
	6		Johnson-Chapman, Cha vs Buffalo (12/2/17)
	6		Haines, Sabrina vs Buffalo (12/2/17)
	6		Haines, Sabrina vs Sacramento State (11/18/17)
Free Throw Att.	9		Johnson-Chapman, Cha vs Buffalo (12/2/17)
	9	<i>i</i>	Ekmark, Courtney vs Sacramento State (11/18/17)
FT Pct (min 3 made)	1.000	(6-6)	Ryan, Robbi vs Arizona (2/16/18)
	1.000	(6-6)	Richardson, Reili at Stanford (1/26/18)
	1.000	(6-6)	Haines, Sabrina vs Buffalo (12/2/17)
	1.000	(5-5)	Russell, Kiara vs Stanford (03/03/18)
	1.000	(5-5)	Richardson, Reili at UTAH (12/31/17)
	1.000	(4-4)	Ryan, Robbi vs Oregon State (03/02/18)
	1.000	(4-4)	Ryan, Robbi at Arizona (2/18/18)
	1.000	(4-4)	Ekmark, Courtney vs Washington State (2/4/18)
	1.000	(4-4)	Ekmark, Courtney vs Stanford (1/7/18)
	1.000	(4-4)	Ibis, Kianna at Colorado (12/29/17)
	1.000	(4-4)	Russell, Kiara vs COLUMBIA (11/25/17)
	1.000	(4-4)	Haines, Sabrina vs MISSISSIPPI STATE (11/23/17)
	1.000	(3-3)	Ruden, Jamie vs Oregon State (2/25/18)
	1.000	(3-3)	Elenga, Sophia vs Oregon State (2/25/18)
	1.000	(3-3)	Ibis, Kianna at Oregon (01/14/18)
	1.000	(3-3)	Ibis, Kianna vs California (1/5/18)
	1.000	(3-3)	Elenga, Sophia vs Sacramento State (11/18/17)
	1.000	(3-3)	Russell, Kiara at Fresno State (11/15/17)
	1.000	(3-3)	Ryan, Robbi vs UTSA (11/12/17)
Rebounds	14		Ibis, Kianna vs Oregon State (03/02/18)
	14		Johnson-Chapman, Cha vs Oregon (2/23/18)
Assists	11		Richardson, Reili vs California (1/5/18)
	10		Richardson, Reili vs Buffalo (12/2/17)
	10		Richardson, Reili vs Sacramento State (11/18/17)
Steals	5		Ekmark, Courtney vs Arizona (2/16/18)

	5	Richardson, Reili vs UTAH (1/19/18)
	5	Russell, Kiara vs Stanford (1/7/18)
Blocked Shots	3	Johnson-Chapman, Cha vs Stanford (03/03/18)
	3	Johnson-Chapman, Cha vs Arizona (03/01/18)
	3	Ibis, Kianna vs Washington (2/2/18)
	3	Ibis, Kianna vs Colgate (11/19/17)
Turnovers	7	Ryan, Robbi vs Washington (2/2/18)
	6	Ryan, Robbi vs Stanford (1/7/18)
Fouls	5	Ryan, Robbi vs Oregon State (2/25/18)
	5	Ryan, Robbi at Oregon State (1/12/18)
	5	Johnson-Chapman, Cha at UTAH (12/31/17)
	5	Johnson-Chapman, Cha vs GREEN BAY (11/24/17)
	5	Haines, Sabrina vs GREEN BAY (11/24/17)
Minutes	39	Richardson, Reili at #8/7 UCLA (02/11/18)
	36	Richardson, Reili vs Arizona (2/16/18)
	36	Ekmark, Courtney at #8/7 UCLA (02/11/18)
	36	Richardson, Reili at Oregon State (1/12/18)
	35	Ekmark, Courtney vs Oregon State (03/02/18)
	35	Ekmark, Courtney at Arizona (2/18/18)
	35	Ryan, Robbi vs Stanford (1/7/18)
	35	Richardson, Reili at Florida State (12/10/17)

## 2017-18 Sun Devil Women's Basketball Arizona State Opponent High/Low Analysis (as of Mar 12, 2018) All games

## **OPPONENT INDIVIDUAL GAME HIGHS**

Points	36		Gulich, Marie vs Oregon State (2/25/18)
	26		Ionescu, Sabrina at Oregon (01/14/18)
	25		Thomas, Asha vs California (1/5/18)
	24		Williams, Kiana vs Stanford (03/03/18)
	24		Mazyck, Aliyah at USC (2/9/18)
	24		McPhee, Brittany at Stanford (1/26/18)
	24		Anigwe, Kristine vs California (1/5/18)
Field Goals Made	16		Gulich, Marie vs Oregon State (2/25/18)
	11		Ionescu, Sabrina at Oregon (01/14/18)
Field Goal Att.	20		Thomas, Asha vs California (1/5/18)
	19		Leonard, Kennedy vs Colorado (1/21/18)
	19		MONK, Malica vs Arkansas (12/21/17)
	19		FRIEND, Hannah vs Sacramento State (11/18/17)
FG Pct (min 5 made)	1.000	(9-9)	Hebard, Ruthy at Oregon (01/14/18)
	1.000	(7-7)	Drummer, Lajahna at #8/7 UCLA (02/11/18)
3-Point FG Made	6	( )	Williams, Kiana vs Stanford (03/03/18)
	4		McWilliams, Katie vs Oregon State (03/02/18)
	4		Mazyck, Aliyah at USC (2/9/18)
	4		Swedlund, Alexys vs Washington State (2/4/18)
3-Point FG Att.	10		Mazyck, Aliyah at USC (2/9/18)
	10		Thomas, Asha vs California (1/5/18)
3-Pt FG Pct (min 2 made)	1.000	(3-3)	Sniezek, Marta vs Stanford (1/7/18)
	1.000	(2-2)	Adams, Jordan at USC (2/9/18)
Free Throws Made	7	()	Zimmerman, Camille vs COLUMBIA (11/25/17)
	6		Simon, Kristen at USC (2/9/18)
	6		Leonard, Kennedy vs Colorado (1/21/18)
	6		BoClair, Tanaeya at UTAH (12/31/17)
	6		Curry, Michelle vs UC Riverside (12/3/17)
	6		DILLARD, Cierra vs Buffalo (12/2/17)
Free Throw Att.	9		Clark, Tilar at UTAH (12/31/17)
	8		Leonard, Kennedy vs Colorado (1/21/18)
	8		BoClair, Tanaeya at UTAH (12/31/17)
	8		Curry, Michelle vs UC Riverside (12/3/17)
	8		DILLARD, Cierra vs Buffalo (12/2/17)
FT Pct (min 3 made)	1.000	(7-7)	Zimmerman, Camille vs COLUMBIA (11/25/17)
r r r et (min 5 made)	1.000	(5-5)	Huff, Megan at UTAH (12/31/17)
	1.000	(5-5)	UPS, Katherine vs Buffalo (12/2/17)
	1.000	(4-4)	Gulich, Marie vs Oregon State (2/25/18)
	1.000	(4-4)	Williams, Tori vs UTAH (1/19/18)
	1.000	(4-4)	Huff, Megan vs UTAH (1/19/18)
	1.000	(4-4)	WOLF, Madison vs GREEN BAY (11/24/17)
	1.000	(3-3)	Kyles, Marlee vs Arizona (03/01/18)
	1.000	(3-3)	Provo, Daneesha at UTAH (12/31/17)
	1.000	(3-3)	Alix, AJ at Florida State (12/10/17)
Rebounds	1.000	(0-0)	Huff, Megan vs UTAH (1/19/18)
Kobouriuo	14		Teaira McCowan vs MISSISSIPPI STATE (11/23/17)
Assists	14		Alix, AJ at Florida State (12/10/17)
	10		Canada, Jordin at #8/7 UCLA (02/11/18)
	10		Moore, Minyon at USC (2/9/18)
Steals	4		Wright, Kat vs Arizona (2/16/18)
	4		Hailey,Caila vs Washington State (2/4/18)
	4		Johnson, Kaylee at Stanford (1/26/18)
	4		McPhee, Brittany vs Stanford (1/2/18)
	4		

	4	Roshunda Johnson vs MISSISSIPPI STATE (11/23/17)
Blocked Shots	3	Burke, Kennedy at #8/7 UCLA (02/11/18)
	3	Potter, Emily vs UTAH (1/19/18)
	3	Gulich, Marie at Oregon State (1/12/18)
Turnovers	7	Bennett, JaLea vs Arizona (03/01/18)
	6	Bennett, JaLea vs Arizona (2/16/18)
	6	SCOTT, Tiara vs Sacramento State (11/18/17)
Fouls	5	Fingall, Nadia vs Stanford (03/03/18)
	5	Corosdale, Taya vs Oregon State (2/25/18)
	5	Washington, Kayla vs Washington State (2/4/18)
	5	Johnson, Kaylee at Stanford (1/26/18)
	5	Huff, Megan vs UTAH (1/19/18)
	5	Smith, Alanna vs Stanford (1/7/18)
	5	Otto, Jannon vs UC Riverside (12/3/17)
	5	SUCHAN, Mariah vs Buffalo (12/2/17)
	5	HEMPHILL, Summer vs Buffalo (12/2/17)
	5	OURSLER, Cassie vs Buffalo (12/2/17)
	5	Tippet, Paige vs COLUMBIA (11/25/17)
	5	NICHOLAS, Kennedy vs Sacramento State (11/18/17)
	5	JOHNSON, Maranne vs Sacramento State (11/18/17)
	5	DEGRAFFENREID, Dana vs Sacramento State (11/18/17)

## **2017-18 SUN DEVIL WBB CAREER BESTS**

COURTNEY EKMARK'S CAREER BESTS	
Category	Career Best
Points	23 vs. Arkansas 12.21.17
FGs	8 vs. Arkansas 12.21.17
FG Att	13 (2x) last vs. Arkansas 12.21.17
3ptrs	^7 vs. Arkansas 12.21.17
3 pt Att	10 vs. Arkansas 12.21.17
Rebs	10 vs. Sacramento St. 11.18.17
Assists	6 vs. Arizona 2.16.18
Steals	5 vs. Arizona 2.16.18
Blocks	1 (5x) last at Utah 12.31.17
Minutes	36 at UCLA 2.11.18
^ – Tied school record	

SOPHIA ELENGA'S CAREER BESTS	
Category	Career Best
Points	17 at Colorado 12.29.17
FGs	7 at Colorado 12.29.17
FG Att	9 vs. UC Riverside 12.3.17
3ptrs	1 vs. Sacramento St. 11.18.17
3 pt Att	1 (4x) last vs. Arkansas 12.21.17
Rebs	9 vs. Arkansas 12.21.17
Assists	3 vs. Arkansas 12.21.17
Steals	3 vs. Sacramento St. 11.18.17
Blocks	2 vs. Mississippi State 11.23.17
Minutes	24 (3x) last at UCLA 2.11.18

SABRINA HAINES' CAREER BESTS		
Category	Career Best	
Points	19 (2x) last vs. Sacramento St. 11.18.17	
FGs	6 vs. Sacramento St. 11.18.17	
FG Att	11 vs. Mississippi State 11.23.17	
3ptrs	4 vs. Oregon 2.5.17	
3 pt Att	7 vs. UCLA 3.3.17	
Rebs	9 at Fresno State 11.15.17	
Assists	6 (2x) last at USC 1.29.17	
Steals	4 (2x) last vs. USC 2.24.17	
Blocks	1 (5x) last vs. Illinois State 11.11.16	
Minutes	35 vs. Washington 1.15.17	

**KIANNA IBIS' CAREER BESTS** Category **Career Best** Points 30 at Utah 12.31.17 13 at Utah 12.31.17 FGs FG Att 22 vs. Cal 1.5.18 3 at Utah 12.31.17 3ptrs 3 pt Att 4 (3x) last vs. Colorado 1.21.18 14 vs. Oregon State 3.2.18 Rebs Assists 3 (8x) last at Arizona 2.18.18 Steals 4 vs. Arizona 2.16.18 Blocks 3 (2x) last vs. Washington 2.2.18 Minutes 34 (2x) last at UCLA 2.11.18

CHARNEA JOHNSON-CHAPMAN'S CAREER BESTS	
Category	Career Best
Points	16 (2x) last vs. Stanford 1.7.18
FGs	7 at Fresno State 11.15.17
FG Att	10 vs. Colgate 11.19.17
3ptrs	
3 pt Att	
Rebs	14 vs. Oregon 2.23.18
Assists	3 (2x) last at Utah 12.31.17
Steals	3 vs. San Jose State 11.13.16
Blocks	3 (2x) last vs. Stanford 3.3.18
Minutes	30 vs. Colgate 11.19.17

REILI RICHARDSON'S CAREER BESTS	
Category	Career Best
Points	18 at Florida State 12.10.17
FGs	7 at Florida State 12.10.17
FG Att	15 at Kentucky 12.11.16
3ptrs	4 at Florida State 12.10.17
3 pt Att	7 at Florida State 12.10.17
Rebs	7 (2x) last at Colorado 12.29.17
Assists	11 vs. Cal 1.5.18
Steals	5 vs. Utah 1.19.18
Blocks	2 vs. Stanford 12.30.16
Minutes	41 vs. Cal 1.1.17

EVA RUBIN'S CAREER BESTS	
Category	Career Best
Points	5 vs. Sacramento St. 11.18.17
FGs	2 (3x) last vs. Arizona 3.1.18
FG Att	6 vs. Sacramento St. 11.18.17
3ptrs	
3 pt Att	
Rebs	1 (6x) last vs. Arizona 3.1.18
Assists	1 vs. Sacramento St. 11.18.17
Steals	1 vs. UTSA 11.12.17
Blocks	1 (2x) last at Arizona 2.18.18
Minutes	11 (2x) last vs. Sacramento St. 11.18.17

JAMIE RUDEN'S CAREER BESTS	
Category	Career Best
Points	19 vs. Idaho 12.18.17
FGs	8 vs. Idaho 12.18.17
FG Att	14 vs. Idaho 12.18.17
3ptrs	4 vs. Arkansas 12.21.17
3 pt Att	5 (2x) last at Arizona 2.18.18
Rebs	6 vs. Idaho 12.18.17
Assists	2 (3x) last vs. Oregon 2.23.18
Steals	1 (8x) last vs. Stanford 3.3.18
Blocks	2 at USC 2.9.18
Minutes	19 (2x) last vs. Washington 2.2.18

KIARA RUSSELL'S CAREER BESTS	
Category	Career Best
Points	12 vs. Stanford 3.3.18
FGs	4 (3x) last vs. Arizona 3.1.18
FG Att	8 (2x) last at Arizona 2.17.17
3ptrs	1 (10x) last vs. Oregon St. 2.25.18
3 pt Att	4 vs. Colorado 1.21.18
Rebs	7 vs. Utah 3.2.17
Assists	9 vs. Arizona 3.1.18
Steals	5 vs. Stanford 1.7.18
Blocks	1 (2x) last vs. Oregon State 3.2.18
Minutes	31 at Florida State 12.10.17

## **2017-18 SUN DEVIL WBB CAREER BESTS**

ROBBI RYAN'S CAREER BESTS	
Category	Career Best
Points	24 vs. Arizona 2.16.18
FGs	8 (3x) last vs. Arizona 2.16.18
FG Att	15 at Oregon St 1.12.18
3ptrs	3 vs. Sacramento St. 11.18.17
3 pt Att	5 (2x) last vs. Utah 1.19.18
Rebs	10 at Arizona 2.18.18
Assists	8 vs. Colorado 1.21.18
Steals	3 vs. Cal 1.1.17
Blocks	2 at Utah 1.6.17
Minutes	35 vs. Stanford 1.7.18

BRE'YANNA SANDERS' CAREER BESTS	
Category	Career Best
Points	7 vs. Arkansas 12.21.17
FGs	3 vs. Arkansas 12.21.17
FG Att	5 vs. Arkansas 12.21.17
3ptrs	1 (5x) last vs. Stanford 1.7.18
3 pt Att	3 (3x) vs. Arizona 2.16.18
Rebs	4 (2x) last vs. UC Riverside 12.3.17
Assists	4 vs. Arizona 2.16.18
Steals	3 at Colorado 12.29.17
Blocks	
Minutes	18 (4x) last vs. Arizona 3.1.18



## **TEAM SINGLE-SEASON/SINGLE-GAME RECORDS**

#### TEAM SINGLE-SEASON RECORDS

## Most Points Scored

2606 2006-07 team

### Scoring Average

80.7 ppg 1981-82 team

#### Scoring Defense

53.2 ppg	2011-12 team
54.7 ppg	2004-05 team
55.9 ppg	2014-15 team
56.4 ppg	2008-09 team
58.6 ppg	2006-07 team

#### Most Field Goals Made

1067 1981-82 team

Most Field Goals Attempted 2285 1981-82 team

#### **Best Field Goal Percentage**

.481 1985-86 team (758-1575)

#### Most Three-Point Field Goals Made

180	2008-09 team
167	2014-15 team
135	2000-01 team
134	2004-05 team

#### Most Three-Point Field Goals Attempted

463	2014-15 team
458	2008-09 team
402	2004-05 team

#### **Best Three-Point Field Goal Percentage** .414 1987-88 team (24-58)

#### Three-Point Field Goal Defense

.254	2004-05 team	(77-303)
.254	2014-15 team	(99-389)

#### Most Free Throws Made

577 2006-07 team

## Most Free Throws Attempted

816 1991-92 team

#### Best Free Throw Percentage .751 2006-07 team (577-768)

Most Rebounds

- 1430 1981-82 team
- Rebounding Average

44.7 rpg 1981-82 team (1430 rebounds)

### **Rebounding Defense**

30.5 rpg	2016-17 team (1008 rebounds)
31.3 rpg	2005-06 team (1003 rebounds)
31.3 rpg	2014-15 team (1096 rebounds)

#### Most Assists

652	2006-07 team
588	2005-06 team
584	2008-09 team

#### **Most Steals**

420	1991-92 team

#### Most Blocked Shots

187	2011-12 team
134	2008-09 team
102	2007-08 team

### Most Fouls

703 2006-07 team

#### Turnovers Most: Fewest:

762 1995-96 team 471 1986-87 team

#### **TEAM SINGLE-GAME RECORDS**

### Most Points Scored

ASU: 119 vs. Marquette, Dec. 5, 1992 118 vs. Long Island, Dec. 20, 1997 118 vs. Utah State, Jan. 28, 1984 Opp: 107 by BYU, Feb. 24, 1979

### **Fewest Points Scored**

ASU: 27 vs. Utah, Feb. 27, 1976 Opp: 23 by UC Irvine, Dec. 6, 2008 30 by Washington State, Feb. 21, 2008 30 by Grand Canyon, Dec. 4, 1992 31 by Stanford Jan. 4, 2016

#### Most Points Scored in a Half

ASU: 66 vs. Eastern Washington 12/10/82 Opp: 64 by Alabama, 11/28/97

## Fewest Points Scored in a Half

ASU: 12 vs. Utah, Feb. 27, 1976

- Opp: 6 by Hartford, Dec. 14, 2015 8 by Washington, Feb. 26, 2009 (first)
  - 9 by Colorado, Jan,. 19, 2012 (first)
  - 9 by Alabama State, Dec. 3, 2004 (first)
  - 9 by Chicago State, Dec. 13, 2001 (first) 9 by Northern Arizona, Nov. 18, 1980 (second)

#### Most Field Goals Made

54 vs. Utah State, Jan. 28, 1994

#### Most Field Goals Attempted

98 vs. Loyola Marymount, Nov. 26, 1990 (Pac-10 record)

## Best Field Goal Percentage

.687 vs. Central Arizona, Feb. 12, 1980 (46-67)

## Most Free Throws Made

- 39 vs. New Orleans, Dec. 4, 1985
- 39 vs. California, Jan. 8, 2000

### Most Free Throws Attempted

- 52 vs. New Orleans, Dec. 4, 1985
- 52 vs. California, Jan. 8, 2000

#### Best Free Throw Percentage (Minimum 10 made)

- 100.0 vs. Colorado, Jan. 19, 2012 (10-10)
- 100.0 at California, Feb. 3, 2005 (11-11)
- 100.0 at Washington State, Feb. 28, 2004 (11-11)
- 100.0 vs. UCLA, Mar. 4, 1999 (13-13)
- 100.0 vs. New Mexico, Jan. 1, 1994 (10-10)
- .963 at USC, Feb. 19, 2000 (26-27)

#### Most 3-Point Field Goals Made

- 14 at UC Davis, December 3, 2008
- 11 at Washington, January 5, 2014
- 11 at Cal State Fullerton, December 14, 2013
- 10 2 times, last at Stanford, Jan. 21, 2006

#### Most 3-Point Field Goal Attempts

- 30 vs. Florida State, Nov. 27, 2010
- 28 vs. Auburn, Dec. 21, 1997

#### Best 3-Point Field Goal Percentage

.833 vs. Arizona, Jan. 19, 1991 (5-6)

## Most Rebounds

71 vs. Loyola Marymount, Jan. 5, 1985

#### Most Assists

37 vs. Marquette, Dec. 5, 1992 (Pac-10 record)

### Most Steals

27 vs. Long Island, Dec. 20, 1997 (Pac-10 record)

## Most Blocked Shots

- 16 vs. Washington, Feb. 16, 2012
- 12 vs. Cal State Fullerton, Dec. 6, 2011
- vs. Grand Canyon, 12/4/92
   vs. Arizona, Jan. 24, 2009
- , , ,

## **SINGLE-GAME/NCAA RECORDS**

## SINGLE-GAME RECORDS

## Most Points Scored

Most Poi	nts Scored	Most 3-	Point Field
44	Kym Hampton vs. Arizona, Mar. 9, 1984	7	Brian
Most Doi	nts Scored (Opponent)	7	Crysta
42	LaTaunya Pollard, Cal St. Long Beach, Jan. 6, 1983	7	Rynel
	d Coole Mada	Most 3-	Point Field
19	d Goals Made	13	Crysta
19 19	Kym Hampton vs. Arizona, Mar. 9, 1984 Melani Francis vs. New Mexico, Jan. 1, 1994	13	Molly
Most Fiel	d Cools Attomated	Most Re	bounds
29	d Goals Attempted Kym Hampton vs. Arizona, March 9, 1984	28	Kym I
Post Field	Cool Deveortage	Most As	sists
100.0	I Goal Percentage Kristen Kovesdy (6-6) vs. UConn, Dec. 18, 2004	17	Rynel
100.0	Jill Noe (7-7) at Washington State, Feb. 3, 2007	17	Tamik
100.0	Kristen Kovesdy (7-7) vs. Washington, Feb. 24, 2005	Most St	eals
100.0	Melody Johnson (10-10) vs. UCLA, Feb. 17, 2001	10	Rynel
Free Thro	ws Made	Most Bl	ocked Shot
15	Karen O'Connor vs. Washington St., Mar. 12, 1988	9	Kali B
Most Fro	a Throws Attomated	7	Kali B
19	e Throws Attempted Julie Gledhill vs. Washington, Feb. 3, 1996	7	Kym I

## Most 3-Point Field Goals Made

7	Briann	January	at UC	Davis	Dec	3	2008
/	DHailli	January	at UC	Davis,	Dec.	э,	2008

- stal Cobb vs. Oregon, Feb. 2, 1991
- eldi Becenti vs. Washington State, Feb. 13, 1993

## **Goal Attempts**

13 Crystal Cobb vs. St. Mary's, Jan. 4, 199	2
---	---

- ly Tuter vs. Southern Utah, Jan. 8, 1997
- Hampton vs. Washington, Jan. 19, 1981
- eldi Becenti vs. Marquette, Dec. 5, 1992
- ika Matlock vs. New Mexico, Jan. 1, 1994
- eldi Becenti vs. Iona, Dec. 6, 1991

#### ts

- Bennett vs. Washington, Feb. 16, 2012
- Bennett vs. Utah, Jan. 21, 2012 Hampton vs. Washington, Jan. 19, 1981

## SINGLE-GAME NCAA TOURNAMENT RECORDS

		SCOKING
1.	31	Kym Hampton - vs. Georgia (3-12-82)
2.	28	Olivia Jones - vs. Utah (3-20-83)
3.	25	Melody Johnson - vs. LSU (3-16-01)
4.	24	Cian Carvalho - vs. Wisconsin (3-16-02)
5.	23	Katie Hempen vs. Ohio (3-21-15)
		REBOUNDS
1.	11	Sophie Brunner vs. UALR (3-23-15)
	11	Kayli Murphy - vs. Georgia (3-21-09)
	11	Kristen Kovesdy - vs. Stephen F. Austin (3-18-06)
	11	Kym Hampton - vs. USC (3-24-83)
	11	Kym Hampton - vs. Utah (3-20-83)
	11	Cassandra Lander - vs. Georgia (3-12-82)
2.	10	Kelsey Moos vs. UALR (3-23-15)
	10	Sophie Brunner - vs. Notre Dame (3-24-14)
	10	Aubree Johnson - vs. UC Riverside (3-17-07)
	10	Amy Denson - vs. Stephen F. Austin (3-18-06)
	10	Emily Westerberg - vs. North Carolina (3-26-05)
	10	Olivia Jones - vs. Utah (3-20-83)
		FIELD GOALS
1.	14	Kym Hampton - vs. Georgia (3-12-82)
2.	9	Kristen Kovesdy - vs. Stephen F. Austin (3-18-06)
	9	Kristen Kovesdy - vs. Eastern Kentucky (3-19-05)
	9	Cian Carvalho - vs. Wisconsin (3-16-02)
	9	Olivia Jones - vs. Utah (3-20-83)
	9	Olivia Jones - vs. Georgia (3-12-82)
		3-POINT FIELD GOALS
1.	6	Katie Hempen vs. New Mexico State (3-18-16)
2.	5	Katie Hempen vs. Ohio (3-21-15)
3.	4	Katie Hempen - vs. Vanderbilt (3.22-14)

SCORING

Briann January - vs. Louisville (3-19-07) 4

		FREE THROWS MADE
1.	10	Olivia Jones - vs. Utah (3-20-83)
2.	9	Katie Hempen vs. Florida State (3-7-16)
	9	Melody Johnson - vs. LSU (3-16-01)
	9	Olivia Jones - vs. Louisiana Tech (3-18-82)
3.	8	Adrianne Thomas - vs. Notre Dame (3-24-14)
	8	Briann January - vs. Duke (3-25-08)
	8	Ryneldi Becenti - vs. DePaul (3-18-92)
		ASSISTS
1.	10	Cassandra Lander - vs. Georgia (3-12-82)
2.	9	Briann January - vs. Georgia (3-21-09)
	9	Kylan Loney - vs. Eastern Kentucky (3-19-05)
		STEALS
1.	5	Carrie Buckner - vs. Notre Dame (3-21-05)
	5	Olivia Jones - vs. Utah (3-20-83)
2.		Data Mana and Nature Damas (2,24,42)
۷.	4	Deja Mann - vs. Notre Dame (3.24.12)
۷.	4 4	Briann January - vs. Louisville (3-24-12)
۷.		
۷.	4	Briann January - vs. Louisville (3-19-07)
۷.	4 4	Briann January - vs. Louisville (3-19-07) Amy Denson - vs. Eastern Kentucky (3-19-05)
Ζ.	4 4 4	Briann January - vs. Louisville (3-19-07) Amy Denson - vs. Eastern Kentucky (3-19-05) Cassandra Lander - vs. Utah (3-20-83)
1.	4 4 4	Briann January - vs. Louisville (3-19-07) Amy Denson - vs. Eastern Kentucky (3-19-05) Cassandra Lander - vs. Utah (3-20-83) Sandra Hamilton - vs. Louisiana Tech (3-18-82)
	4 4 4 4	Briann January - vs. Louisville (3-19-07) Amy Denson - vs. Eastern Kentucky (3-19-05) Cassandra Lander - vs. Utah (3-20-83) Sandra Hamilton - vs. Louisiana Tech (3-18-82) BLOCKED SHOTS
	4 4 4 5	Briann January - vs. Louisville (3-19-07) Amy Denson - vs. Eastern Kentucky (3-19-05) Cassandra Lander - vs. Utah (3-20-83) Sandra Hamilton - vs. Louisiana Tech (3-18-82) BLOCKED SHOTS Eliza Normen - vs. Ohio (3-21-15)

3 Betsy Boardman - vs. Vanderbilt (3-18-02)



## **NCAA TOURNAMENT RECORDS**

## **ASU'S CARFER NCAA RECORDS**

		CORDS			
		POINTS			FREE THROWS MADE
1.	137	Briann January (2006-09)	1.	37	Briann January (2006-09)
2.	112	Sophie Brunner (2014-17)	2.	31	Emily Westerberg (2004-07)
3.	100	Danielle Orsillo (2006-10)	3.	27	Sophie Brunner (2014-17)
4.	95	Emily Westerberg (2004-07)	4.	22	Aubree Johnson (2004-07)
5.	94	Katie Hempen (2014-16)		22	Olivia Jones (1982-83)
		REBOUNDS			ASSISTS
1.	70	Sophie Brunner (2014-17)	1.	45	Briann January (2006-09)
2.	59	Aubree Johnson (2004-07)	2.	34	Elisha Davis (2014-16)
3.	48	Kelsey Moos (2014-17)	3.	31	Reagan Pariseau (2005-08)
4.	45	Kayli Murphy (2007-10)	4.	20	Sophie Brunner (2014-17)
5.	43	Emily Westerberg (2004-07)	5.	19	Danielle Orsillo (2006-10)
		FIELD G <b>OALS</b>		19	Aubree Johnson (2004-07)
1.	44	Briann January (2006-09)			STEALS
2.	42	Sophie Brunner (2014-17)	1.	14	Briann January (2006-09)
3.	34	Danielle Orsillo (2006-10)	2.	11	Cassandra Lander (1980-83)
4.	30	Emily Westerberg (2004-07)	3.	10	Promise Amukamara (2014-15)
	30	Olivia Jones (1982-83)	4.	9	Sophie Brunner (2014-17)
		3-POINT FIELD GOALS		9	Kelsey Moos (2014-17)
1.	19	Katie Hempen (2014-16)			
2.	16	Danielle Orsillo (2006-10)			
3.	12	Briann January (2006-09)			
4.	7	Kylan Loney (2002-05)			

### BLOCKED SHOTS

	1. 2. 3.	14 11 10	Briann January (2006-09) Cassandra Lander (1980-83) Promise Amukamara (2014-15) Sophie Brunner (2014-17)
	4.	9 9	Kelsey Moos (2014-17)

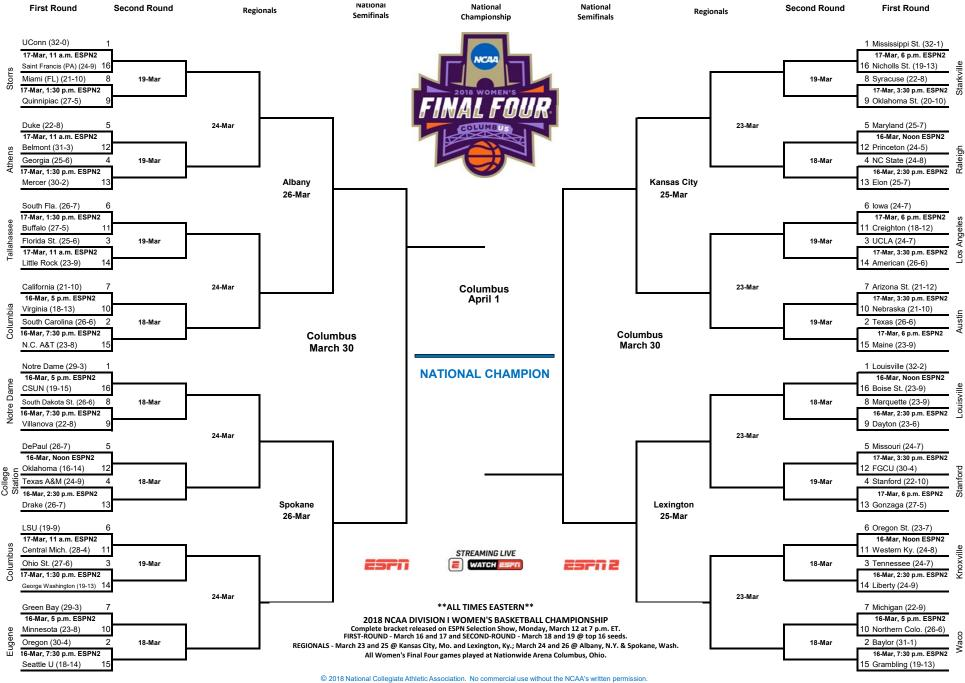
#### Sybil Dosty (2008-09) 1. 10 Aubree Johnson (2004-07) 8

2. 3. 7 Eliza Normen (2012-16)

## **ASU'S NCAA TOURNAMENT HISTORY (18-15)**

Year	Region/Opponent	Seed/Result	Location	Record	Year	Region/Opponent	Seed/Result	Location	Record	
1982	Midwest	No. 4		1-1	2009	Trenton	No. 6		3-1	
	vs. #5 Georgia	W, 97-77	TEMPE			vs. #11 Georgia	W, 58-47	Duluth, Ga.		
	at #1 La. Tech	L, 54-92	Ruston, La.			vs. #3 Florida State	W, 63-58	Duluth, Ga.		
1983	West	No. 4		1-1		vs. #2 Texas A&M	W, 84-69	Trenton, N.J.		
	vs. #5 Utah	W, 78-64	TEMPE			vs. #1 UConn	L, 64-83	Trenton, N.J.		
	vs. #1 USC	L, 59-96	Los Angeles		2011	Dayton	No. 7		0-1	
1992	Midwest	No. 6		0-1		vs. #10 Temple	L, 45-63	Salt Lake City		
	at #11 DePaul	L, 65-67	Chicago		2014	South Bend	No. 9		1-1	
2001	Mideast	No. 11		0-1		vs. #8 Vanderbilt	W, 69-61	Toledo, Ohio		
	vs. #6 LSU	L, 66-83	West Lafayette, Ind.			vs. #1 Notre Dame	L, 67-84	Toledo, Ohio		
2002	Midwest	No. 9		1-1	2015	Greensboro	No. 3		2-1	
	vs. #8 Wisconsin	W, 73-70	Nashville, Tenn.			vs. #14 Ohio	W, 74-55	TEMPE		
	at #1 Vanderbilt	L, 35-61	Nashville, Tenn.			vs. #11 UALR	W, 57-54	TEMPE		
2005	Tempe	No. 5		2-1		vs. #2 Florida State	L, 65-66	Greensboro, N.C.		
	vs. #12 E. Kentucky	W, 87-65	Fresno, Calif.		2016	Sioux Falls	No. 2		1-1	
	vs. #4 Notre Dame	W, 70-61	Fresno, Calif.			vs. #15 NMSU	W, 74-52	TEMPE		
	vs. #1 North Carolina	L, 72-79	TEMPE			vs. #7 Tennessee	L, 64-75	TEMPE		
2006	Albuquerque	No. 4		1-1	2017	Stockton	No. 8		1-1	
	vs. #13 Stephen F. Austin	W, 80-61	Tucson, Ariz.			vs. #9 Michigan State	W, 73-61	Columbia, S.C.		
	vs. #5 Utah	L, 65-86	Tucson, Ariz.			vs. #1 South Carolina	L, 68-71	Columbia, S.C.		
2007	Greensboro	No. 3		3-1						
	vs. #14 UC Riverside	W, 57-50 Los Angeles				NCAA TOURNAMENT FIN		FINISHES*		
	vs. #6 Louisville	W, 67-58	Los Angeles			Year(s)				
	vs. #7 Bowling Green	W, 67-49	Greensboro, N.C.		First Round Second Round		1992`, 2001, 2011 2002, 2006, 2008, 2014, 2016, 2017			
	vs. #4 Rutgers	L, 45-64	Greensboro, N.C.							
2008	Oklahoma City	No. 6	1-1		Sweet 16		1982~, 1983^, 2005, 2015			
	vs. #11 Temple	W, 61-54	College Park, Md.		Elite Ei	ght	2007, 2009			
	vs. #3 Duke	L, 59-67	College Park, Md.							
					* - 64 teams in NCAA Tournament since 1993 ~ - 32 teams in NCAA Tournament ^ - 36 teams in NCAA Tournament `` - 48 teams in NCAA Tournament					

# 2018 NCAA Division I Women's BASKETBALL CHAMPIONSHIP



Us National Collegiate Anneuc Association. No commercial use winout the NCAA's written permission. The NCAA opposes all sports wagering. This bracket should not be used for sweepstakes, contests, office pools or other gambling activities. NCAA and Women's Final Four are trademarks of the National Collegiate Athletic Association.