

SUN DEVIL

MEN'S BASKETBALL







ASU BASKETBALL GAME NOTES

TIPPING OFF...

12-3 START

Sun Devil Men's Basketball is off to an 12-3 start, the best record through 14 games since the 2017-18 season. ASU has won 12 of it's first 15 games for the second time in the Bobby Hurley era and only the sixth time since 2000.

PAC-12 PLAY

The Maroon & Gold have claimed home victories over Stanford and Washington State after traveling on the road to defeat Colorado, starting 3-1 in Pac-12 Conference action for the first time since 2012-13. With a win against Washington on Sunday, ASU would be 4-1 in the Pac-12 for the first time since 2007-08.

LOCKING IT DOWN

Arizona State has been one of the best defensive teams in the country through 14 games, making it difficult on opponents to score. The Sun Devils rank 9th in the nation holding opponents to just 37.2% shooting from the field.

HOME COOKING

Arizona State has now won 11 of its last 12 games at Desert Financial Arena. It is the best 12-game mark since ASU won 14 straight, meshed between the last eight home games of the 2013-14 season and the first six of the 2014-15 season.

SHOT MAKING

The Sun Devils shot 55.4% from the floor against Washington State. It is the seventh best shooting percentage under Bobby Hurley in Pac-12 play. Arizona State shot 59.4% from the floor in the first half and scored 42 points. Both were conference-play bests.

WILL-GUARD U

Through 15 games this season, opposing guards are shooting 38% against ASU in conference play and 34% for the season against the Sun Devil defense. Guards are averaging 9.5 turnovers per game against the Sun Devils in conference play.

MATCHUPS BY THE NUMBERS (2022-23 TOTALS AS OF 1/6)

CATEGORY	NCAA RANK	AVERAGE	NCAA RANK	AVERAGE
Points/Game	256	68.7	270	68.2
Points Allowed/Game	e 138	67.6	89	65.3
Rebounds/Game	266	33.9	99	37.3
Assists/Game	320	11.1	243	12.6
Steals/Game	119	7.4	276	5.7
Blocks/Game	4	6.0	20	5.3
Field Goal %	258	42,9%	201	44.1%
Three Point %	309	30.6%	326	29.3%
Turnovers/Game	247	13.6	202	13.1

DESERT FINANCIAL ARENA

9-7 1-4 **OVERALL** PAC-12

3 P.M. **JAN. 8**

MATTHEW KNIGHT ARENA

7 P.M.

2-2 8-7 PAC-12 **OVERALL**

JAN. 12



HOW TO FOLLOW...

The Sun Devils will take their turn as the national broadcast on ESPN when they play Washington at 3 PM on Jan. 8 with Dave Fleming (pxp) and Corey Williams (analyst) on the call. ASU is back on FS1 on Jan. 12 when they make the trip to Eugene for a 7 PM matchup with Oregon.



Live Stats for both contests will be provided by Stat Broadcast with links available at asu. statbroadcast.com

2022-23 SCHEDULE / RESULTS

OVERALL: 12-3 | PAC-12: 3-1 | H: 7-1 | A: 2-2 | N: 3-0

NOVEMBER (6-1)
NOV.7 5 PM vs. Tarleton State	W, 62-59
NOV.10 7 PM vs. NAU	W, 84-68
NOV.13 1 PM at Texas Southern	L, 66-67
NOV.16 6:30 PM VCU (Legends (Classic)W, 63-59
NOV.17 7PM #20 Michigan (Legend	ls Classic)W,87-62
NOV.22 7 PM vs. Grambling St.	W, 80-49
NOV.27 3 PM vs. Alcorn State	W, 76-54
DECEMBER (5-2)
DEC.1 6:30 PM at Colorado	W, 60-59
DEC. 4 5 PM vs. Stanford	W, 68-64
DEC.7 7PM at SMU	W.75-57
DEC. 12 7 PM Creighton (Las Veg	gas) W.73-71
DEC. 18 5 PM vs. San Diego	W 91-67
DEC. 21 8 PM at San Francisco.	L,60-97
DEC.31 12 PM vs.#5 Arizona	L,60-69
JANUARY (1-0)	
JAN.5 6 PM vs. Washington St.	W, 77-71
JAN.8 3 PM vs. Washington	ESPN
JAN.12 7 PM at Oregon	FS1
JAN.14 2 PM at Oregon State	
JAN. 19 8:30 PM vs. UCLA	FS1
JAN. 21 8 PM vs. USC	ESPNU
JAN. 26 9 PM at Washington	<u>ESPNU</u>
JAN. 28 6 PM at Washington Sta	te ESPNU
FEBRUARY	
FEB.2 6 PM vs. Oregon State	Pac-12 Network
FEB.4 TBD vs. Oregon	ESPN2/ESPNU
FEB.9 8PM at Stanford	FS1
FEB. 11 6 PM at California	Pac-12 Network
FEB. 16 6 PM vs. Colorado	Pac-12 Network
•	Pac-12 Network
FEB. 25 12 PM at Arizona	CBS
MARCH	
MAR.2 TBD at UCLA	
MAR.4 9 PM at USC	FS1
MAR. 8-11 PAC-12 Tournament	
MAR.14-APR.3 NCAA Tourname	nt CBS

2022 OUICK FACTS

GENERAL INFORMATIC	
	INI
Cabaal	Avi=ava Ctata I laivavaitu
School Location Founded Enrollment	Arizona State University
Location	Tempe, Ariz.
Founded	1885
Enrollmont	140.750 (2022)
Nickname Colors Official Mascot Facility Affiliation Conference	140,739 (2022)
Nickname	Sun Devils
Colors	Maroon and Gold
Official Magazit	Narounala ada
Official iviascol	Sparky
Facility	Desert Financial Arena
Affiliation	NCAA Division I
7 (IIIIation	110/1/10/11
Conterence	PAC-12
President Athletics Director Assistant AD Associate AD/Complianc	Michael M. Crow
Athletics Director	Pay Anderson
All lielles Director	nay Allueisuli
Assistant AD	Ken Landphere
Associate AD/Compliano	e Steve Webb
Athletica Website	vananthoor indexile eem
Athletics Website	www.ti iesui ideviis.com
Department Main Numbe	r(480) 965-6592
HISTORY	
Season of Basketball	111th
Eirot Cooon	1011
FIISL SEASON	1911
All-Time Record	1428-1279
First Season All-Time Record NCAA Tournament Appe	arances 16
Our -t-10	arar 1000 4070 4075 4075
Sweet 1619	61, 1963, 1973, 1975, 1995
Elite 8	1961, 1963, 1975
FACILITY INFORMATION	J
Stadium	Dosort Financial Arona
Stadiui II	
Stadium_ Opened_ Capacity	April 29, 1974
Capacity	14198
2000 00 Ava Attandance	7,007
2022-23 Avg. Attendence	1,091
COACHING STAFF	
Head Coach	Bobby Hurley
Caaaan	Oth Concon
Season	8th Season
Season Alma Mater	8th Season Duke, 1993
Season Alma Mater Record at ASI I	8th Season 8th Season Duke, 1993
SeasonAlma MaterRecord at ASU	8th Season Duke, 1993 130-103
Season	8th Season Duke, 1993 130-103 172-123 (10 Seasons)
Season	8th Season Duke, 1993 130-103 172-123 (10 Seasons)
Season	8th Season Duke, 1993 130-103 172-123 (10 Seasons)
Season Alma Mater Record at ASU Career Record Pac-12 Record Associate Head Coach	8th Season
Season	
Season	
Season	
Season	8th Season Duke, 1993 130-103 172-123 (10 Seasons) 63-68
Season	8th Season Duke, 1993 130-103 172-123 (10 Seasons) 63-68
Season	8th Season Duke, 1993 130-103 172-123 (10 Seasons) 63-68
Season Alma Mater Record at ASU Career Record Pac-12 Record Associate Head Coach Season Alma Mater Assistant Coach Season Alma Mater Thompson	8th Season
Season Alma Mater Record at ASU Career Record Pac-12 Record Associate Head Coach Season Alma Mater Assistant Coach Season Alma Mater Thompson	8th Season
Season Alma Mater Record at ASU Career Record Pac-12 Record Associate Head Coach Season Alma Mater Assistant Coach Season Alma Mater Thompson Assistant Coach	8th Season
Season Alma Mater Record at ASU Career Record Pac-12 Record Associate Head Coach Season Alma Mater Assistant Coach Season Alma Mater Thompson Assistant Coach	8th Season
Season Alma Mater Record at ASU Career Record Pac-12 Record Associate Head Coach Season Alma Mater Assistant Coach Season Alma Mater Thompson Assistant Coach	8th Season
Season Alma Mater Record at ASU Career Record Pac-12 Record Associate Head Coach Season Alma Mater Assistant Coach Season Alma Mater Thompson Assistant Coach	8th Season
Season Alma Mater Record at ASU Career Record Pac-12 Record Associate Head Coach Season Alma Mater Season Alma Mater Thompson Assistant Coach Season Alma Mater Thompson Assistant Coach Season Alma Mater Season Season Alma Mater Season Alma Mater St. Jo	8th Season
Season Alma Mater Record at ASU Career Record Pac-12 Record Associate Head Coach Season Alma Mater Season Alma Mater Thompson Assistant Coach Season Alma Mater Season Alma Mater Season Alma Mater Season Season Alma Mater Season Alma Mater St. Jo	8th Season Duke, 1993 130-103 172-123 (10 Seasons) 63-68 Jermaine Kimbrough 2nd Season Virginia Tech, 2000 George Aramide 2nd Season Rivers University, 2009 Brandon Rosenthal 1st Season
Season Alma Mater Record at ASU Career Record Pac-12 Record Associate Head Coach Season Alma Mater Season Alma Mater Thompson Assistant Coach Season Alma Mater Season Alma Mater Season Alma Mater Season Season Alma Mater Season Alma Mater St. Jo	8th Season Duke, 1993 130-103 172-123 (10 Seasons) 63-68 Jermaine Kimbrough 2nd Season Virginia Tech, 2000 George Aramide 2nd Season Rivers University, 2009 Brandon Rosenthal 1st Season
Season Alma Mater Record at ASU Career Record Pac-12 Record Associate Head Coach Season Alma Mater Season Alma Mater Thompson Assistant Coach Season Alma Mater Season Alma Mater Season Alma Mater Season Season Alma Mater Season Alma Mater St. Jo	8th Season Duke, 1993 130-103 172-123 (10 Seasons) 63-68 Jermaine Kimbrough 2nd Season Virginia Tech, 2000 George Aramide 2nd Season Rivers University, 2009 Brandon Rosenthal 1st Season
Season Alma Mater Record at ASU Career Record Pac-12 Record Associate Head Coach Season Alma Mater Season Alma Mater Thompson Assistant Coach Season Alma Mater Season Alma Mater Season Alma Mater Season Season Alma Mater Season Alma Mater St. Jo	8th Season Duke, 1993 130-103 172-123 (10 Seasons) 63-68 Jermaine Kimbrough 2nd Season Virginia Tech, 2000 George Aramide 2nd Season Rivers University, 2009 Brandon Rosenthal 1st Season
Season Alma Mater Record at ASU Career Record Pac-12 Record Associate Head Coach Season Alma Mater Assistant Coach Season Alma Mater Thompson Assistant Coach Season Alma Mater Season TEAM INFORMATION 2022-23 Record Pac-12 Record Current Pac-12 Standing	8th Season Duke, 1993 130-103 172-123 (10 Seasons) 63-68 Jermaine Kimbrough 2nd Season Virginia Tech, 2000 George Aramide 2nd Season Rivers University, 2009 Brandon Rosenthal 1st Season ohn Fisher College, 2010
Season Alma Mater Record at ASU Career Record Pac-12 Record Associate Head Coach Season Alma Mater Assistant Coach Season Alma Mater Thompson Assistant Coach Season Alma Mater Season TEAM INFORMATION 2022-23 Record Pac-12 Record Current Pac-12 Standing	8th Season Duke, 1993 130-103 172-123 (10 Seasons) 63-68 Jermaine Kimbrough 2nd Season Virginia Tech, 2000 George Aramide 2nd Season Rivers University, 2009 Brandon Rosenthal 1st Season ohn Fisher College, 2010
Season Alma Mater Record at ASU Career Record Pac-12 Record Associate Head Coach Season Alma Mater Assistant Coach Season Alma Mater Thompson Assistant Coach Season Alma Mater St. Jo TEAM INFORMATION 2022-23 Record Pac-12 Record Current Pac-12 Standing Home Record	8th Season Duke, 1993 130-103 172-123 (10 Seasons) 63-68 Jermaine Kimbrough 2nd Season Virginia Tech, 2000 George Aramide 2nd Season Rivers University, 2009 Brandon Rosenthal 1st Season ohn Fisher College, 2010 12-3 3-1 T-3rd 7-1
Season Alma Mater Record at ASU Career Record Pac-12 Record Associate Head Coach Season Alma Mater Assistant Coach Season Alma Mater Thompson Assistant Coach Season Alma Mater St. Jo TEAM INFORMATION 2022-23 Record Pac-12 Record Current Pac-12 Standing Home Record	8th Season Duke, 1993 130-103 172-123 (10 Seasons) 63-68 Jermaine Kimbrough 2nd Season Virginia Tech, 2000 George Aramide 2nd Season Rivers University, 2009 Brandon Rosenthal 1st Season ohn Fisher College, 2010 12-3 3-1 T-3rd 7-1
Season Alma Mater Record at ASU Career Record Pac-12 Record Associate Head Coach Season Alma Mater Assistant Coach Season Alma Mater Thompson Assistant Coach Season Alma Mater St. Jo TEAM INFORMATION 2022-23 Record Pac-12 Record Current Pac-12 Standing Home Record	8th Season Duke, 1993 130-103 172-123 (10 Seasons) 63-68 Jermaine Kimbrough 2nd Season Virginia Tech, 2000 George Aramide 2nd Season Rivers University, 2009 Brandon Rosenthal 1st Season ohn Fisher College, 2010 12-3 3-1 T-3rd 7-1
Season Alma Mater Record at ASU Career Record Pac-12 Record Associate Head Coach Season Alma Mater Assistant Coach Season Alma Mater Thompson Assistant Coach Season Alma Mater St. Jo TEAM INFORMATION 2022-23 Record Pac-12 Record Current Pac-12 Standing Home Record Away Record Neutral Site Record	8th Season
Season Alma Mater Record at ASU Career Record Pac-12 Record Associate Head Coach Season Alma Mater Assistant Coach Season Alma Mater Thompson Assistant Coach Season Alma Mater St. Jo TEAM INFORMATION 2022-23 Record Pac-12 Record Current Pac-12 Standing Home Record Away Record Neutral Site Record	8th Season
Season Alma Mater Record at ASU Career Record Pac-12 Record Associate Head Coach Season Alma Mater Assistant Coach Season Alma Mater Thompson Assistant Coach Season Alma Mater St. Jo TEAM INFORMATION 2022-23 Record Pac-12 Record Current Pac-12 Standing Home Record Away Record Neutral Site Record	8th Season
Season Alma Mater Record at ASU Career Record Pac-12 Record Associate Head Coach Season Alma Mater Assistant Coach Season Alma Mater Thompson Assistant Coach Season Alma Mater St. Jo TEAM INFORMATION 2022-23 Record Pac-12 Record Current Pac-12 Standing Home Record Away Record Neutral Site Record	8th Season
Season Alma Mater Record at ASU Career Record Pac-12 Record Associate Head Coach Season Alma Mater Assistant Coach Season Alma Mater Thompson Assistant Coach Season Alma Mater St. Jo TEAM INFORMATION 2022-23 Record Pac-12 Record Current Pac-12 Standing Home Record Away Record Neutral Site Record Current Streak Largest Crowd 12,5	8th Season
Season Alma Mater Record at ASU Career Record Pac-12 Record Associate Head Coach Season Alma Mater Assistant Coach Season Alma Mater Thompson Assistant Coach Season Alma Mater St. Jo TEAM INFORMATION 2022-23 Record Pac-12 Record Current Pac-12 Standing Home Record Away Record Neutral Site Record Current Streak Largest Crowd 12,5	8th Season
Season Alma Mater Record at ASU Career Record Pac-12 Record Associate Head Coach Season Alma Mater Assistant Coach Season Alma Mater Thompsor Assistant Coach Season Alma Mater Thompsor Assistant Coach Season Alma Mater St. Jo TEAM INFORMATION 2022-23 Record Pac-12 Record Current Pac-12 Standing Home Record Away Record Neutral Site Record Current Streak Largest Crowd 12,5 ATHLETICS COMMUNIC	8th Season Duke, 1993 130-103 172-123 (10 Seasons) 63-68 Jermaine Kimbrough 2nd Season Virginia Tech, 2000 George Aramide 2nd Season Rivers University, 2009 Brandon Rosenthal 1st Season ohn Fisher College, 2010 12-3 3-1 T-3rd 7-1 2-2 3-0 W1 82 vs. Arizona (12/31/22)
Season Alma Mater Record at ASU Career Record Pac-12 Record Associate Head Coach Season Alma Mater Assistant Coach Season Alma Mater Thompsor Assistant Coach Season Alma Mater Thompsor Assistant Coach Season Alma Mater St. Jo TEAM INFORMATION 2022-23 Record Pac-12 Record Current Pac-12 Standing Home Record Away Record Neutral Site Record Current Streak Largest Crowd 12,5 ATHLETICS COMMUNIC	8th Season Duke, 1993 130-103 172-123 (10 Seasons) 63-68 Jermaine Kimbrough 2nd Season Virginia Tech, 2000 George Aramide 2nd Season Rivers University, 2009 Brandon Rosenthal 1st Season ohn Fisher College, 2010 12-3 3-1 T-3rd 7-1 2-2 3-0 W1 82 vs. Arizona (12/31/22)
Season Alma Mater Record at ASU Career Record Pac-12 Record Associate Head Coach Season Alma Mater Assistant Coach Season Alma Mater Thompsor Assistant Coach Season Alma Mater Thompsor Assistant Coach Season Alma Mater St. Jo TEAM INFORMATION 2022-23 Record Pac-12 Record Current Pac-12 Standing Home Record Away Record Neutral Site Record Current Streak Largest Crowd 12,5 ATHLETICS COMMUNIC	8th Season Duke, 1993 130-103 172-123 (10 Seasons) 63-68 Jermaine Kimbrough 2nd Season Virginia Tech, 2000 George Aramide 2nd Season Rivers University, 2009 Brandon Rosenthal 1st Season ohn Fisher College, 2010 12-3 3-1 T-3rd 7-1 2-2 3-0 W1 82 vs. Arizona (12/31/22)
Season Alma Mater Record at ASU Career Record Pac-12 Record Associate Head Coach Season Alma Mater Assistant Coach Season Alma Mater Thompsor Assistant Coach Season Alma Mater Thompsor Assistant Coach Season Alma Mater St. Jo TEAM INFORMATION 2022-23 Record Pac-12 Record Current Pac-12 Standing Home Record Away Record Neutral Site Record Current Streak Largest Crowd 12,5 ATHLETICS COMMUNIC	8th Season Duke, 1993 130-103 172-123 (10 Seasons) 63-68 Jermaine Kimbrough 2nd Season Virginia Tech, 2000 George Aramide 2nd Season Rivers University, 2009 Brandon Rosenthal 1st Season ohn Fisher College, 2010 12-3 3-1 T-3rd 7-1 2-2 3-0 W1 82 vs. Arizona (12/31/22)
Season Alma Mater Record at ASU Career Record Pac-12 Record Associate Head Coach Season Alma Mater Assistant Coach Season Alma Mater Thompsor Assistant Coach Season Alma Mater Thompsor Assistant Coach Season Alma Mater St. Jo TEAM INFORMATION 2022-23 Record Pac-12 Record Current Pac-12 Standing Home Record Away Record Neutral Site Record Current Streak Largest Crowd 12,5 ATHLETICS COMMUNIC	8th Season Duke, 1993 130-103 172-123 (10 Seasons) 63-68 Jermaine Kimbrough 2nd Season Virginia Tech, 2000 George Aramide 2nd Season Rivers University, 2009 Brandon Rosenthal 1st Season ohn Fisher College, 2010 12-3 3-1 T-3rd 7-1 2-2 3-0 W1 82 vs. Arizona (12/31/22)
Season Alma Mater Record at ASU Career Record Pac-12 Record Associate Head Coach Season Alma Mater Assistant Coach Season Alma Mater Thompsor Assistant Coach Season Alma Mater Thompsor Assistant Coach Season Alma Mater St. Jo TEAM INFORMATION 2022-23 Record Pac-12 Record Current Pac-12 Standing Home Record Away Record Neutral Site Record Current Streak Largest Crowd 12,5 ATHLETICS COMMUNIC	8th Season Duke, 1993 130-103 172-123 (10 Seasons) 63-68 Jermaine Kimbrough 2nd Season Virginia Tech, 2000 George Aramide 2nd Season Rivers University, 2009 Brandon Rosenthal 1st Season ohn Fisher College, 2010 12-3 3-1 T-3rd 7-1 2-2 3-0 W1 82 vs. Arizona (12/31/22)
Season Alma Mater Record at ASU Career Record Pac-12 Record Associate Head Coach Season Alma Mater Assistant Coach Season Alma Mater Thompson Assistant Coach Season Alma Mater Thompson Assistant Coach Season Alma Mater St. Jo TEAM INFORMATION 2022-23 Record Pac-12 Record Current Pac-12 Standing Home Record Away Record Neutral Site Record Current Streak Largest Crowd 12,5 ATHLETICS COMMUNIO Media Relations Asst. Smith Cell E-mail CWebsite Athletics Twitter	8th Season Duke, 1993 130-103 130-103 172-123 (10 Seasons) 63-68 Jermaine Kimbrough 2nd Season Virginia Tech, 2000 George Aramide 2nd Season Rivers University, 2009 Brandon Rosenthal 1st Season ohn Fisher College, 2010 12-3 3-1 T-3rd 7-1 2-2 3-0 W1 82 vs. Arizona (12/31/22) CATIONS Connor Smith 602-527-5128 ConnorT.Smith@asu.edu www.thesundevils.com @TheSunDevils
Season Alma Mater Record at ASU Career Record Pac-12 Record Associate Head Coach Season Alma Mater Assistant Coach Season Alma Mater Thompson Assistant Coach Season Alma Mater Thompson Assistant Coach Season Alma Mater St. Jo TEAM INFORMATION 2022-23 Record Pac-12 Record Current Pac-12 Standing Home Record Away Record Neutral Site Record Current Streak Largest Crowd 12,5 ATHLETICS COMMUNIO Media Relations Asst. Smith Cell E-mail CWebsite Athletics Twitter	8th Season Duke, 1993 130-103 130-103 172-123 (10 Seasons) 63-68 Jermaine Kimbrough 2nd Season Virginia Tech, 2000 George Aramide 2nd Season Rivers University, 2009 Brandon Rosenthal 1st Season ohn Fisher College, 2010 12-3 3-1 T-3rd 7-1 2-2 3-0 W1 82 vs. Arizona (12/31/22) CATIONS Connor Smith 602-527-5128 ConnorT.Smith@asu.edu www.thesundevils.com @TheSunDevils
Season Alma Mater Record at ASU Career Record Pac-12 Record Associate Head Coach Season Alma Mater Assistant Coach Season Alma Mater Thompsor Assistant Coach Season Alma Mater Thompsor Assistant Coach Season Alma Mater St. Jo TEAM INFORMATION 2022-23 Record Pac-12 Record Current Pac-12 Standing Home Record Away Record Neutral Site Record Current Streak Largest Crowd 12,5 ATHLETICS COMMUNIO	8th Season Duke, 1993 130-103 130-103 172-123 (10 Seasons) 63-68 Jermaine Kimbrough 2nd Season Virginia Tech, 2000 George Aramide 2nd Season Rivers University, 2009 Brandon Rosenthal 1st Season ohn Fisher College, 2010 12-3 3-1 T-3rd 7-1 2-2 3-0 W1 82 vs. Arizona (12/31/22) CATIONS Connor Smith 602-527-5128 ConnorT.Smith@asu.edu www.thesundevils.com @TheSunDevils
Season Alma Mater Record at ASU Career Record Pac-12 Record Associate Head Coach Season Alma Mater Assistant Coach Season Alma Mater Thompson Assistant Coach Season Alma Mater Thompson Assistant Coach Season Alma Mater St. Jo TEAM INFORMATION 2022-23 Record Pac-12 Record Current Pac-12 Standing Home Record Away Record Neutral Site Record Current Streak Largest Crowd 12,5 ATHLETICS COMMUNIO Media Relations Asst. Smith Cell E-mail CWebsite Athletics Twitter	8th Season Duke, 1993 130-103 130-103 172-123 (10 Seasons) 63-68 Jermaine Kimbrough 2nd Season Virginia Tech, 2000 George Aramide 2nd Season Rivers University, 2009 Brandon Rosenthal 1st Season ohn Fisher College, 2010 12-3 3-1 T-3rd 7-1 2-2 3-0 W1 82 vs. Arizona (12/31/22) CATIONS Connor Smith 602-527-5128 ConnorT.Smith@asu.edu www.thesundevils.com @TheSunDevils

COLLINS IS BALLIN'

Transfer point guard Frankie Collins has added a different dimension to the Sun Devils offense. He has led or tied ASU for the assists lead in 13 of the 14 games he's played this season. His 5.3 assists per game on the season are third in the Pac-12 and 29th nationally. Collins is one of three players in the conference averaging over 10 points, 5 assists, and 4 rebounds.

BALANCED SCORING

A signature of the Arizona State offense has been the different individuals stepping up at the offensive end. The Maroon & Gold are averaging 72,1 points per game and four different Sun Devils are averaging at least 10.1 points per game or more (D.J. Horne, Frankie Collins, Desmond Cambridge Jr., Devan Cambridge). No one on the team averages over 30 minutes, with 11 players averaging at least 10.0 minutes per game. Arizona State has had three players Desmond Cambridge Jr., Frankie Collins and DJ Horne - score at least 20 points twice. Arizona State is one of only three schools in the Pac-12 to have three guys score at least 20 points in a game this season (Arizona, Washington). 11 different Sun Devils have scored 10 or more points in at least one game this season.

PROTECTING THE PAINT

Arizona State continues to find themsleves near the top of the national rankings in blocks and rebounds per game. 11 players have recorded at least one block this season, led by Warren Washington's 30. Washington 2.0 blocks per game put him at 30th in the country. ASU ranks 29th nationally in blocks per game as a team. Arizona State also ranks 31st nationally in rebounds, averaging just under than 40 per game. ASU has scored 42% of their points this season from inside the paint (450/1,082) and has outscored their opponent in the paint 13 times in 15 games this season. ASU is outscoring opponents by 29 points in the paint in league play.

WARREN WAS SOARIN'

Warren Washington notched a Sun Devil career high with 18 points vs. the Cougars, his sixth time in double digit scoring on the year. He made his first eight shots and finished 9-10 from the floor. He ranks third in the Pac-12 with a 66.7% field goal percentage. Washington has raised his game when it matters most, averaging 9.3 points per game in league play. Washington also led the Sun Devils with four assists on the night, his first-time pacing ASU's assist effort.

INSIDE THE BOX SCORE

Arizona State has...

- Scored more fast-break points than opponents in 11 out of 15 games, and the last seven. The Sun Devils are outscoring opponents by a +41 margin on the fast break this season.
- Won the turnover battle in three out of four conference games this season and four straight contests. ASU +19 in turnovers compared to its opponents this season.

BY THE NUMBERS

- ASU's four league games have been separated by an average of five points.
- Warren Washington is 7-1 in the opening tip at Desert Financial Arena this season. He has won the tip off in all Sun Devil wins.
- ASU is +16 in steals in conference games this season including the lead in all four games.
- Arizona State is 8-0 this season when scoring at least 70 points.

ARIZONA STATE'S 2022-23 SEASON BY THE NUMBERS (AS OF 1/6)

CATEGORY	NCAA RANK	PAC-12 RANK	AVERAGE
Points/Game	169	5	72.1
Points Allowed/Game	e 74	3	64.9
Rebounds/Game	31	3	39.6
Assists/Game	91	9/4	14.9
Steals/Game	141	4	7.1
Blocks/Game	29	5	4.9
Field Goal %	266	<u> </u>	42.6
Three Point %	313	11	30.5
Turnovers/Game	99	2	12.1
Field Goal % Defens	e 9	2	37.2
Three Point % Defens	e 78	5	30.5

BOBBY HURLEY YEAR-BY-YEAR

10TH SEASON: 172-123 (.582)

ASU: 130-103 (.556)

(8TH SEASON)

2022-23:12-3 2021-22:14-17

2020-21:11-14

2019-20: 20-11/COVID

2018-19: 23-11/NCAA

2017-18: 20-12/NCAA

2016-17:15-18

2015-16: 15-17

BUFFALO (42-20/.677)

BRACKETOLOGY

Bracket experts nationwide have Arizona State firmly projected in the NCAA tournament. Take a look at where the most prominent national names have the Sun Devils ranked at their latest projections.

Jerry Palm (CBS): 10 seed

Michel DeCoury (Fox Sports): 11 seed

Andy Katz (NCAA): 6 seed

Joe Lunardi (ESPN): First Four Out

Bracket Matrix: 10 seed

NAVIGATING THE NON-CONFERENCE

Arizona State was extremely successful in the non-conference portion of their schedule, finishing with an 8-2 record. That included several marquee victories away from home. The Sun Devils won the Legends Classic in Brooklyn with wins over VCU and No. 20 Michigan. The Maroon & Gold also travelled to SMU and defeated the Mustangs at Moody Coliseum. Arguably the biggest win came in Las Vegas, when Coach Hurley's team withstood a big second half run to edge Creighton at the Jack Jones Hoopfest.

COMFORTABLE WHEN IT'S CLOSE

Coach Hurley's team has played in a two-possession game in seven of its first 15 contests, boasting a 6-1 record. The Sun Devils are 30-14 in two possession games over the last four seasons, tied with Wisconsin for the most wins in the Division I during that span.

1. Arizona State	30
Wisconsin	.30
3. Providence	.28
4. Kansas	27
Miami (FL)	27
Western Kentucky	27

LEARNING FROM THE PROS

Arizona State is one of three schools to have its head men's basketball coach play in the NBA and its head baseball coach play MLB

MEN'S BASKETBALL COACH, SCHOOL (BASEBALL COACH)

Bobby Hurley, Arizona State (Willie Bloomquist)

Speedy Claxton, Hofstra (Frank Catalanotto) Kim English, George Mason (Shawn Camp)

THIS WEEK IN SUN DEVIL MEN'S BASKETBALL

	O WIIIN IN O	ON PEVIL MEN O	DAGKITDALL				
	MONDAY	TUESDAY	WEDNESDAY	THURSDAY	FRIDAY	SATURDAY	SUNDAY
2		3	4	5	6	7	8
				vs. Washington St. W, 77-71			vs. Washington 3 pm MST ESPN

2022-23 PAC-12 STANDINGS

TEAM	PAC-12	OVERALL
#10 UCLA	5-0	14-2
UTAH	5-0	12-4
#5 ARIZONA	3-1	14-1
ARIZONA STATE	3-1	12-3
USC	3-2	11-5
OREGON	2-2	8-7
COLORADO	2-3	10-6
CALIFORNIA	2-3	3-13
OREGON STATE	1-3	7-8
WASHINGTON	1-4	9-7
WASHINGTON STATE	1-4	6-10
STANFORD	0-5	5-10

SEASON SNAPSHOT (AS OF 1/6)

RECORD: 12-3 (best start since 2017-18)

CONFERENCE RECORD: 3-1 (T3 - first 3-1 start in

league play since 2012-13)

BEST WINS: #20 Michigan (neutral site), VCU (neutral site), at Colorado, Creighton (neutral site)

ROAD WINS (2): at Colorado (12/1), at SMU (12/7)

DOUBLE-DIGIT WINS (5): vs. NAU, #20 Michigan (neutral site), vs. Grambling State, vs. Alcorn State, at

NET: 55

REAL-TIME RPI: 52

SMU, vs. San Diego

KEN-POM: 60

UPCOMING GAMES TO WATCH:

vs. Washington (Jan. 8), at Oregon (Jan. 12)

Arizona State has boasted a NET ranking as high as 22nd in the nation the season.

The Sun Devils have a higher NET than...

Michigan State (57)

Northwestern (58)

lowa (59)

Memphis (62)

ASU'S RECORD WHEN...

More Assists than opponent	9-1
More Rebounds than opponent	8-0
Leading at the Half	9-1
Trailing at the Half	3-2
More Points in Paint than opponent	9-2
More Fast Break points than opponent	8-3
Less Turnovers than opponent	6-3
Hold opponents to 60 or less	6-0
Score 80+	4-0
Hold opponent under 40% shooting	9-2
Shooting over 50%	3-0



2022-23 Arizona St. Men's Basketball Combined Team Statistics All games

Page 1/1 as of Jan 06, 2023

Game Records

Record	Overall	Home	Away	Neutral
ALL GAMES	12-3	7-1	2-2	3-0
CONFERENCE	3-1	2-1	1-0	0-0
NON-CONFERENCE	9-2	5-0	1-2	3-0

_	Score by Periods				
4	Team	1st	2nd	ОТ	тот
l	Arizona St.	499	574	9	1082
١	Opponents	464	499	10	973

Team Box Score

ı ea	m Box Score																					
NI.	Blaves				Tota	I	3-Poi	nt	F-Thre	ow		Rebo	ounds	i								
NO.	Player	GP-GS	MIN	AVG	FG-FGA	FG%	3FG-3FGA	3FG%	FT-FTA	FT%	OFF	DEF	TOT	AVG	PF	DQ	Α	то	BLK	STL	PTS	AVG
23	BAGLEY, Marcus	2-2	56:46	28.4	7-22	.318	3-9	.333	8-13	.615	2	6	8	4.0	0	0	3	5	1	0	25	12.5
0	HORNE, DJ	15-14	437:51	29.2	63-173	.364	24-85	.282	32-42	.762	6	60	66	4.4	27	0	39	16	2	20	182	12.1
4	CAMBRIDGE JR., Desmond	13-12	313:22	24.1	52-129	.403	26-80	.325	16-21	.762	7	37	44	3.4	32	1	23	13	7	20	146	11.2
10	COLLINS, Frankie	14-14	405:44	29.0	52-140	.371	11-37	.297	40-63	.635	10	57	67	4.8	32	0	74	41	3	20	155	11.1
35	CAMBRIDGE, Devan	15-15	395:29	26.4	51-101	.505	16-39	.410	33-47	.702	29	52	81	5.4	33	1	13	24	12	6	151	10.1
22	WASHINGTON, Warren	15-15	358:09	23.9	52-78	.667	0-0	.000	24-41	.585	34	67	101	6.7	35	2	25	17	30	8	128	8.5
5	NEAL, Jamiya	10-1	165:04	16.5	17-42	.405	4-18	.222	9-14	.643	1	23	24	2.4	14	0	17	10	1	7	47	4.7
2	NUNEZ, Austin	15-1	237:47	15.9	26-62	.419	11-32	.344	5-7	.714	6	12	18	1.2	30	1	12	20	0	7	68	4.5
1	MUHAMMAD, Luther	15-0	176:45	11.8	22-62	.355	2-17	.118	20-23	.870	5	15	20	1.3	11	0	7	5	0	6	66	4.4
32	GAFFNEY, Alonzo	15-1	266:03	17.7	19-51	.373	8-29	.276	7-9	.778	11	36	47	3.1	36	1	8	13	8	8	53	3.5
24	BRENNAN, Duke	15-0	155:11	10.3	17-26	.654	0-0	.000	15-24	.625	21	17	38	2.5	26	0	0	7	8	4	49	3.3
11	HURLEY, Bobby	2-0	05:55	3.0	1-4	.250	1-2	.500	0-1	.000	1	0	1	0.5	0	0	0	1	0	0	3	1.5
20	RONZONE, Cade	1-0	01:24	1.4	0-0	.000	0-0	.000	1-2	.500	0	0	0	0.0	0	0	0	0	0	0	1	1.0
14	BOAKYE, Enoch	9-0	28:19	3.1	2-4	.500	0-0	.000	2-4	.500	2	5	7	0.8	7	0	0	2	1	1	6	0.7
12	BURNO, Micah	3-0	07:29	2.5	0-0	.000	0-0	.000	1-2	.500	1	1	2	0.7	1	0	1	2	0	0	1	0.3
15	OLMSTED, John	5-0	08:49	1.8	0-0	.000	0-0	.000	1-2	.500	0	2	2	0.4	2	0	0	0	1	0	1	0.2
25	WILLIAMS, Jordan	1-0	03:29	3.5	0-0	.000	0-0	.000	0-0	.000	0	0	0	0.0	0	0	1	0	0	0	0	0.0
43	RONZONE, Austin	1-0	01:24	1.4	0-0	.000	0-0	.000	0-0	.000	0	0	0	0.0	0	0	0	1	0	0	0	0.0
Tea	im										36	32	68					5				
Tot	al	15	3025		381-894	.426	106-348	.305	214-315	.679	172	422	594	39.6	286	6	223	182	74	107	1082	72.1
Op	ponents	15	3025		334-898	.372	108-354	.305	197-292	.675	189	391	580	38.7	293	8	189	207	49	95	973	64.9

Team Statistics

	ASU	OPI
Scoring	1082	973
Points per game	72.1	64.9
Scoring margin	+7.3	-
Field goals-att	381-894	334-898
Field goal pct	.426	.372
3 point fg-att	106-348	108-354
3-point FG pct	.305	.305
3-pt FG made per game	7.1	7.2
Free throws-att	214-315	197-292
Free throw pct	.679	.675
F-Throws made per game	14.3	13.1
Rebounds	594	580
Rebounds per game	39.6	38.7
Rebounding margin	+0.9	-
Assists	223	189
Assists per game	14.9	12.6
Turnovers	182	207
Turnovers per game	12.1	13.8
Turnover margin	+1.7	-
Assist/turnover ratio	1.2	0.9
Steals	107	95
Steals per game	7.1	6.3
Blocks	74	49
Blocks per game	4.9	3.3
Winning streak	1	-
Home win streak	1	-
Attendance	56776	17413
Home games-Avg/Game	8-7097	4-4353
Neutral site-Avg/Game	-	3-3818

Team Results

Date	Opponent		Score	Att.
11/07/2022	Tarleton St.	W	62-59	6304
11/10/2022	Northern Ariz.	W	84-68	6925
11/13/2022	at Texas Southern	Lot	66-67	3184
11/16/2022	vs VCU	W	63-59	5778
11/17/2022	vs Michigan	w	87-62	5677
11/22/2022	Grambling	W	80-49	6263
11/27/2022	Alcorn	w	76-54	5263
12/01/2022	at Colorado	W	60-59	6917
12/04/2022	Stanford	w	68-64	7243
12/07/2022	at SMU	W	75-57	4556
12/12/2022	vs Creighton	w	73-71	0
12/18/2022	San Diego	W	91-67	6336
12/21/2022	at San Francisco	L	60-97	2756
12/31/2022	Arizona	L	60-69	12582
01/05/2023	Washington St.	W	77-71	5860





2022-23 Arizona St. Men's Basketball Combined Team Statistics In Conference games

Page 1/1 as of Jan 06, 2023

Game Records Record Neutral Overall Home Away ALL GAMES
CONFERENCE
NON-CONFERENCE 1-0 1-0 0-0 0-0 3-1 2-1 3-1 2-1 0-0 0-0 0-0 0-0

Score by Periods				
Team	1st	2nd	ОТ	тот
Arizona St.	125	140	0	265
Opponents	140	123	0	263

Team Box Score

N ₀	Player				Tota	ıl	3-Poir	nt	F-Thi	ow		Rebo	ounds	5								
NO.	riayer	GP-GS	MIN	AVG	FG-FGA	FG%	3FG-3FGA	3FG%	FT-FTA	FT%	OFF	DEF	TOT	AVG	PF	DQ	Α	то	BLK	STL	PTS	AVG
4	CAMBRIDGE JR., Desmond	4-4	105:55	26.5	17-42	.405	8-26	.308	8-10	.800	1	14	15	3.8	13	1	11	7	0	10	50	12.5
35	CAMBRIDGE, Devan	4-4	106:13	26.6	16-32	.500	2-12	.167	12-14	.857	2	13	15	3.8	10	1	3	6	2	2	46	11.5
10	COLLINS, Frankie	3-3	76:55	25.6	13-28	.464	1-7	.143	2-5	.400	0	16	16	5.3	11	0	13	8	0	3	29	9.7
22	WASHINGTON, Warren	4-4	113:26	28.4	18-24	.750	0-0	.000	1-4	.250	5	20	25	6.3	6	0	15	4	7	3	37	9.3
0	HORNE, DJ	4-4	119:25	29.9	15-45	.333	1-18	.056	3-5	.600	0	14	14	3.5	6	0	11	4	2	8	34	8.5
1	MUHAMMAD, Luther	4-0	48:59	12.2	8-20	.400	1-5	.200	3-4	.750	3	4	7	1.8	2	0	0	1	0	3	20	5.0
5	NEAL, Jamiya	4-0	67:28	16.9	5-13	.385	2-7	.286	4-7	.571	0	5	5	1.3	7	0	5	5	0	4	16	4.0
32	GAFFNEY, Alonzo	4-0	53:14	13.3	6-18	.333	2-11	.182	0-0	.000	4	3	7	1.8	7	0	1	3	0	2	14	3.5
2	NUNEZ, Austin	4-1	65:35	16.4	4-14	.286	0-7	.000	2-3	.667	1	0	1	0.3	7	0	3	4	0	4	10	2.5
24	BRENNAN, Duke	4-0	38:43	9.7	3-6	.500	0-0	.000	3-6	.500	6	6	12	3.0	6	0	0	2	3	1	9	2.3
14	BOAKYE, Enoch	2-0	04:07	2.1	0-1	.000	0-0	.000	0-0	.000	1	1	2	1.0	0	0	0	0	0	0	0	0.0
Tea	am										13	11	24					2				
Tot	tal	4	800		105-243	.432	17-93	.183	38-58	.655	36	107	143	35.8	75	2	62	46	14	40	265	66.3
Op	ponents	4	800		90-233	.386	32-107	.299	51-68	.750	49	114	163	40.8	63	2	59	60	16	24	263	65.8

Team Statistics

	ASU	OPF
Scoring	265	263
Points per game	66.3	65.8
Scoring margin	+0.5	-
Field goals-att	105-243	90-233
Field goal pct	.432	.386
3 point fg-att	17-93	32-107
3-point FG pct	.183	.299
3-pt FG made per game	4.3	8.0
Free throws-att	38-58	51-68
Free throw pct	.655	.750
F-Throws made per game	9.5	12.8
Rebounds	143	163
Rebounds per game	35.8	40.8
Rebounding margin	-5.0	-
Assists	62	59
Assists per game	15.5	14.8
Turnovers	46	60
Turnovers per game	11.5	15.0
Turnover margin	+3.5	-
Assist/turnover ratio	1.3	1.0
Steals	40	24
Steals per game	10.0	6.0
Blocks	14	16
Blocks per game	3.5	4.0
Winning streak	1	
Home win streak	1	-
Attendance	25685	6917
Home games-Avg/Game	3-8562	1-6917
Neutral site-Avg/Game	-	0-0

Team Results

Date	Opponent		Score	Att.
12/01/2022	at Colorado	W	60-59	6917
12/04/2022	Stanford	W	68-64	7243
12/31/2022	Arizona	L	60-69	12582
01/05/2023	Washington St.	W	77-71	5860



Official Box Score Washington St. vs Arizona St. Game Totals -- Final Statistics January 06, 2023 at Desert Financial Arena



Washington St. 71

	TEAM TOTALS		71	27-63	11-32	6-9	13	0 22	35	0 15	12	12	4	5	200	
51	·	G	_	1-4	0-2	0-0	1	0		,	U	J 4	'	'	12	-9
31	HOUINSOU, KYMANY	G	2	1-4	0-2	0-0	1	1	2	1	0	3	1	1	12	-9
22	DARLING, DYLAN	G	5	2-4	0-1	1-1	2	1	3	0	0	0	0	1	9	4
21	WILSON, JACK	С	0	0-0	0-0	0-1	0	0	0	1	0	1	0	0	2	-4
15	DIONGUE, ADRAME	С	0	0-0	0-0	0-0	0	0	0	0	0	0	0	0	1	0
13	ROSARIO, CARLOS	F	0	0-0	0-0	0-0	0	0	0	1	1	0	0	1	11	-6
03	MULLINS, JABE	G	19	7-12	5-9	0-0	0	1	1	1	0	2	0	1	24	-4
35	GUEYE, MOUHAMED	F	8	3-8	0-1	2-3	2	5	7	3	5	1	0	0	33	-2
24	POWELL, JUSTIN	G	10	3-6	2-4	2-2	0	3	3	2	0	0	0	0	29	-3
23	JAKIMOVSKI, ANDREJ	F	2	1-7	0-3	0-0	0	2	2	0	1	1	0	0	15	-4
11	RODMAN, DJ	F	16	6-12	4-8	0-1	4	8	12	1	1	0	0	0	35	-1
05	BAMBA, TJ	G	9	4-10	0-4	1-1	0	1	1	5	4	3	0	1	29	-1
No.	Player	S	Pts	FG	3FG	FT	OR	DR	TR	PF	Α	TO	Blk	Stl	Min	+/-

Game	27-63	42.9%	11-32	34.4%	6-9	66.7%
2nd Half	14-35	40%	6-18	33%	1-3	33%
1st Half	13-28	46%	5-14	36%	5-6	83%
Shooting By Period Period	FG	FG%	3FG	3FG%	FT	FT%

Last FG: 2nd-00:04 Largest lead: By 0 at Technical Fouls: None.

^ "		-	St.	77
_	1/1		.71	,,,
,			•••	

No.	Player	S	Pts	FG	3FG	FT	OR	DR	TR	PF	Α	TO	Blk	Stl	Min	+/-
00	HORNE, DJ	G	12	6-14	0-6	0-0	0	2	2	2	2	1	0	1	31	2
04	CAMBRIDGE JR., DESMOND	G	13	4-6	2-4	3-4	0	5	5	2	3	2	0	1	31	2
10	COLLINS, FRANKIE	G	6	2-5	0-0	2-3	0	7	7	4	2	2	0	0	28	0
22	WASHINGTON, WARREN	F	18	9-10	0-0	0-1	0	2	2	3	4	2	1	1	28	-3
35	CAMBRIDGE, DEVAN	G	7	2-5	1-2	2-3	1	5	6	1	2	1	0	1	29	1
01	MUHAMMAD, LUTHER	G	9	3-4	1-1	2-2	1	0	1	0	0	0	0	0	9	4
02	NUNEZ, AUSTIN	G	2	1-1	0-0	0-0	1	0	1	2	2	1	0	1	12	6
05	NEAL, JAMIYA	F	3	1-5	1-3	0-0	0	0	0	1	3	0	0	2	11	4
24	BRENNAN, DUKE	F	3	1-2	0-0	1-2	0	1	1	0	0	0	0	0	10	8
32	GAFFNEY, ALONZO	F	4	2-4	0-1	0-0	2	0	2	2	0	0	0	1	11	6
	TEAM						1	4	5	0		1				
	TOTALS		77	31-56	5-17	10-15	6	26	32	17	18	10	1	8	200	

Game	31-56	55.4%	5-17	29.4%	10-15	66.7%
2nd Half	12-24	50%	3-9	33%	8-12	67%
1st Half	19-32	59%	2-8	25%	2-3	67%
Shooting By Period Period	FG	FG%	3FG	3FG%	FT	FT%

Last FG: 2nd-01:32 Largest lead: By 12 at Technical Fouls: None.

<u>Game Notes:</u>
Officials: **Kevin Brill, Kelly Pfeifer, Deron White**Attendance: **5860**

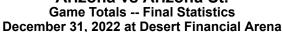
Start Time: 01:00 AM	
Conference Game;	

Score	1st	2nd	TOT
WSU	36	35	71
ASU	42	35	77

WSU led for 0:00. ASU led for 38:46. Game was tied for 0:0. Times tied: 3 Lead Changes: 0

Points	WSU	ASU
In the Paint	28	36
Off Turns	12	16
2nd Chance	15	7
Fast Break	17	20
Bench	26	21
Per Poss	1.076 30/66	1.167 36/66

Official Box Score Arizona vs Arizona St. Game Totals -- Final Statistics





Arizona 69

No.	Player	S	Pts	FG	3FG	FT	OR	DR	TR	PF	Α	TO	Blk	Stl	Min	+/-
00	RAMEY, COURTNEY	G	5	2-7	1-5	0-0	0	7	7	1	6	1	0	1	34	2
03	LARSSON, PELLE	G	7	1-6	1-4	4-4	1	3	4	2	0	1	0	0	24	-5
10	TUBELIS, AZUOLAS	F	21	7-14	1-2	6-8	2	7	9	4	0	3	0	1	35	5
11	BALLO, OUMAR	С	12	3-8	0-0	6-7	2	10	12	3	0	1	0	0	27	2
25	KRIISA, KERR	G	12	2-8	2-7	6-7	0	0	0	1	5	6	0	2	35	10
02	BAL, ADAMA	G	0	0-1	0-1	0-0	0	0	0	0	1	0	0	0	3	4
04	BOSWELL, KYLAN	G	0	0-0	0-0	0-0	0	0	0	1	1	0	0	0	7	2
13	VEESAAR, HENRI	F	4	2-3	0-1	0-0	1	2	3	1	2	0	2	0	15	11
45	HENDERSON JR., CEDRIC	F	8	3-6	0-2	2-2	0	3	3	1	1	1	1	0	20	14
	TEAM						4	2	6	0		0				
	TOTALS		69	20-53	5-22	24-28	10	34	44	14	16	13	3	4	200	

Game	20-53	37.7%	5-22	22.7%	24-28	85.7%
2nd Half	7-26	27%	0-10	00%	10-13	77%
1st Half	13-27	48%	5-12	42%	14-15	93%
Shooting By Period Period	FG	FG%	3FG	3FG%	FT	FT%

Last FG: 2nd-04:59 Largest lead: By 18 at Technical Fouls: None.

Arizona St. 60

No.	Player	S	Pts	FG	3FG	FT	OR	DR	TR	PF	Α	TO	Blk	Stl	Min	+/-
00	HORNE, DJ	G	7	3-11	1-5	0-0	0	5	5	0	1	1	1	4	35	-6
04	CAMBRIDGE JR., DESMOND	G	7	3-12	1-7	0-0	1	1	2	5	0	1	0	0	22	-1
10	COLLINS, FRANKIE	G	12	6-12	0-3	0-2	0	5	5	4	6	1	0	1	22	0
22	WASHINGTON, WARREN	F	6	3-4	0-0	0-0	1	6	7	2	4	0	3	0	26	-1
35	CAMBRIDGE, DEVAN	G	9	2-8	0-4	5-6	0	2	2	5	0	2	1	0	19	11
01	MUHAMMAD, LUTHER	G	4	2-6	0-1	0-0	0	1	1	1	0	0	0	1	12	-2
02	NUNEZ, AUSTIN	G	2	1-2	0-0	0-0	0	0	0	1	1	1	0	0	17	-9
05	NEAL, JAMIYA	F	0	0-2	0-2	0-0	0	0	0	0	0	0	0	1	12	-9
24	BRENNAN, DUKE	F	6	2-3	0-0	2-2	4	2	6	2	0	0	1	0	15	-11
32	GAFFNEY, ALONZO	F	7	3-9	1-5	0-0	1	2	3	2	1	3	0	0	20	-17
	TEAM						4	1	5	0		0				
	TOTALS		60	25-69	3-27	7-10	11	25	36	22	13	9	6	7	200	

Shooting By Period Period	FG	FG%	3FG	3FG%	FT	FT%
1st Half	11-38	29%	2-16	13%	4-4	100%
2nd Half	14-31	45%	1-11	09%	3-6	50%
Game	25-69	36.2%	3-27	11.1%	7-10	70.0%

Last FG: 2nd-00:19 Largest lead: By 0 at Technical Fouls: #22 WASHINGTON,W @ 1st - 18:50;

<u>Game Notes:</u>
Officials: Randy McCall, Mike Reed, Mike Scyphers Attendance: 12582

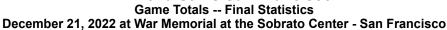
Start Time: 07:00 PM Conference Game;

Score	1st	2nd	TOT
ARIZ	45	24	69
ASU	28	32	60

ARIZ led for 38:59. ASU led for 0:00. Game was tied for 0:0. Times tied: 1 Lead Changes: 0

Points	ARIZ	ASU
In the Paint	24	36
Off Turns	14	9
2nd Chance	9	13
Fast Break	9	11
Bench	12	19
Per Poss	1.030 32/67	0.845 29/71

Official Box Score Arizona St. vs San Francisco





Arizona St. 60

No.	Player	S	Pts	FG	3FG	FT	OR	DR	TR	PF	Α	TO	Blk	Stl	Min	+/-
00	HORNE, DJ	G	12	4-15	2-7	2-2	0	2	2	4	1	0	0	3	29	-43
05	NEAL, JAMIYA	F	11	4-8	1-3	2-2	1	4	5	2	0	1	0	0	23	-11
10	COLLINS, FRANKIE	G	8	3-16	0-3	2-7	4	2	6	2	3	2	0	0	31	-36
22	WASHINGTON, WARREN	F	2	1-2	0-0	0-2	2	4	6	0	0	2	1	0	20	-35
35	CAMBRIDGE, DEVAN	G	6	1-5	1-3	3-5	1	2	3	3	1	2	0	1	20	-29
01	MUHAMMAD, LUTHER	G	3	1-8	0-2	1-2	0	2	2	0	0	0	0	0	15	-8
02	NUNEZ, AUSTIN	G	2	1-5	0-3	0-0	1	0	1	5	2	1	0	1	19	-14
12	BURNO, MICAH	G	0	0-0	0-0	0-0	1	0	1	0	1	0	0	0	1	6
14	BOAKYE, ENOCH	С	1	0-0	0-0	1-2	1	0	1	0	0	0	0	0	6	9
24	BRENNAN, DUKE	F	12	3-3	0-0	6-8	5	1	6	1	0	0	0	1	19	3
32	GAFFNEY, ALONZO	F	3	1-6	1-5	0-0	0	2	2	4	0	1	0	0	15	-27
	TEAM						4	1	5	2		0				
	TOTALS		60	19-68	5-26	17-30	20	20	40	23	8	9	1	6	198	

Game	19-68	27.9%	5-26	19.2%	17-30	56.7%
2nd Half	12-41	29%	3-17	18%	10-15	67%
1st Half	7-27	26%	2-9	22%	7-15	47%
Period Period	FG	FG%	3FG	3FG%	FT	FT%

Deadball Rebounds: 5,0 Last FG: 2nd-00:21 Biggest Run: 7-0 Largest lead: By 0 at -

Technical Fouls: #0 TEAM, (Coach Technical) @ 2nd - 09:22; #0 TEAM, (Coach Technical) @ 2nd - 04:15;

San Francisco 97

	TOTALS		97	32-56	15-29	18-27	8	37	45	23	22	13	3	8	198	
	TEAM						3	3	6	0		2				
55	WILLIAMS, MARCUS	G	11	4-4	2-2	1-2	0	1	1	3	6	1	0	0	24	33
45	CIOE, JAKE	G	0	0-0	0-0	0-0	0	0	0	0	0	0	0	0	2	-8
33	MARKOVETSKYY, VOLODYMYR	С	4	1-1	0-0	2-2	1	0	1	1	1	0	0	0	5	2
30	WHITAKER, BRYCE	G	0	0-0	0-0	0-0	0	0	0	0	0	1	0	0	2	-8
15	MEEKS, ZANE	F	9	3-4	3-4	0-0	1	5	6	2	0	0	0	0	15	18
12	BIEKER, JUSTIN	G	3	1-1	0-0	1-3	0	1	1	2	1	1	0	0	7	-12
02	RISHWAIN, JULIAN	G	5	2-5	0-1	1-1	0	4	4	0	1	1	0	2	15	12
11	KUNEN, JOSH	F	3	1-3	1-2	0-0	1	5	6	3	2	1	0	1	24	28
05	GIGIBERIA, SABA	С	3	1-2	0-0	1-4	0	3	3	4	3	2	2	1	18	11
03	HAWTHORNE, ISAIAH	F	19	7-12	2-5	3-4	2	2	4	4	0	2	1	2	30	32
01	ROBERTS, TYRELL	G	14	4-8	2-4	4-6	0	6	6	3	2	2	0	1	25	38
00	SHABAZZ, KHALIL	G	26	8-16	5-11	5-5	0	7	7	1	6	0	0	1	31	39
No.	Player	S	Pts	FG	3FG	FT	OR	DR	TR	PF	Α	TO	Blk	Stl	Min	+/-

Game	32-56	57.1%	15-29	51.7%	18-27	66.7%
2nd Half	14-21	67%	6-11	55%	13-20	65%
1st Half	18-35	51%	9-18	50%	5-7	71%
Shooting By Period Period	FG	FG%	3FG	3FG%	FT	FT%

Deadball Rebounds: 5,0 Last FG: 2nd-01:51 Biggest Run: 15-0 Largest lead: By 47 at 2nd-03:50 Technical Fouls: None.

<u>Game Notes:</u>
Officials: **David Hall, Gregory Nixon, Mike Scyphers**

Attendance: 2756

Start Time: 10:06 PM ET End Time: 12:28 AM ET Game Duration: 2:22

Score	1st	2nd	TOT
ASU	23	37	60
USF	50	47	97

ASU led for 0:00. USF led for 37:24. Game was tied for 2:17.
Times tied: 0 Lead Changes: 0

Points	ASU	USF
In the Paint	26	32
Off Turns	15	12
2nd Chance	15	15
Fast Break	20	14
Bench	21	32
Per Poss	0.845	1.329

Official Box Score San Diego vs Arizona St. Game Totals -- Final Statistics December 19, 2022 at Desert Financial Arena



San Diego 67

No.	Player	S	Pts	FG	3FG	FT	OR	DR	TR	PF	Α	TO	Blk	Stl	Min	+/-
03	MCKINNEY III, WAYNE	G	5	2-5	1-3	0-0	2	1	3	4	2	2	1	1	26	-24
10	EARLINGTON, MARCELLUS	F	12	5-14	1-4	1-2	3	6	9	4	0	2	0	0	27	-23
12	SISOHO JAWARA, SIGU	G	15	6-11	3-7	0-1	0	3	3	1	1	4	0	1	32	-30
20	NYARKO, JEREMIAH	F	0	0-0	0-0	0-0	0	1	1	2	0	0	0	0	9	-15
50	WILLIAMS JR., ERIC	F	17	7-16	1-2	2-2	6	6	12	4	1	4	0	1	33	-15
04	TURNER, DEUCE	G	6	2-6	1-2	1-1	0	0	0	0	0	0	0	1	11	-5
05	PIERRE, BENDJI	F	7	2-9	2-7	1-1	1	1	2	3	2	2	0	1	32	-1
15	BENIWAL, NEEL	G	3	1-1	1-1	0-1	2	2	4	2	2	0	0	0	16	1
33	DAHLKE, DEVEN	G	2	1-2	0-1	0-2	0	0	0	1	0	0	0	1	7	-1
44	LYNCH, NIC	С	0	0-1	0-0	0-0	1	2	3	0	0	1	0	0	7	6
	TEAM						0	1	1	0		0				
	TOTALS		67	26-65	10-27	5-10	15	23	38	21	8	15	1	6	200	

Game	26-65	40.0%	10-27	37.0%	5-10	50.0%
2nd Half	13-31	42%	4-11	36%	3-8	38%
1st Half	13-34	38%	6-16	38%	2-2	100%
Shooting By Period Period	f FG	FG%	3FG	3FG%	FT	FT%

Last FG: 2nd-00:58 Largest lead: By 2 at Technical Fouls: #10 EARLINGTON,M @ 1st - 05:36;

Arizona St. 91

	TOTALS		91	31-66	14-30	15-22	15	28	43	17	21	11	7	8	200	
	TEAM						3	1	4	0		1				
32	GAFFNEY, ALONZO	F	0	0-2	0-2	0-0	0	0	0	4	1	0	0	0	11	-12
24	BRENNAN, DUKE	F	0	0-0	0-0	0-2	0	1	1	3	0	0	0	0	7	-3
15	OLMSTED, JOHN	F	0	0-0	0-0	0-0	0	0	0	0	0	0	0	0	1	-1
14	BOAKYE, ENOCH	С	0	0-0	0-0	0-0	0	0	0	0	0	0	0	0	1	-1
05	NEAL, JAMIYA	F	7	3-7	1-3	0-0	0	4	4	1	0	0	0	0	10	-6
02	NUNEZ, AUSTIN	G	3	1-4	1-2	0-0	1	3	4	1	1	4	0	0	18	-11
01	MUHAMMAD, LUTHER	G	5	2-4	1-1	0-0	0	0	0	1	1	1	0	0	11	2
35	CAMBRIDGE, DEVAN	G	13	4-8	1-1	4-6	7	4	11	2	3	1	1	0	30	32
22	WASHINGTON, WARREN	F	18	5-7	0-0	8-8	2	4	6	2	2	1	5	1	29	35
10	COLLINS, FRANKIE	G	12	5-9	2-2	0-0	2	3	5	2	11	2	0	4	29	34
04	CAMBRIDGE JR., DESMOND	G	23	8-14	5-11	2-3	0	5	5	0	1	0	1	2	28	33
00	HORNE, DJ	G	10	3-11	3-8	1-3	0	3	3	1	1	1	0	1	25	18
No.	Player	S	Pts	FG	3FG	FT	OR	DR	TR	PF	Α	TO	Blk	Stl	Min	+/-

Gamo	31_66	47 N%	1/1_30	46 7%	15_22	68 2%
2nd Half	17-34	50%	8-16	50%	8-9	89%
1st Half	14-32	44%	6-14	43%	7-13	54%
Shooting By Period Period	FG	FG%	3FG	3FG%	FT	FT%

Last FG: 2nd-01:20 Largest lead: By 27 at Technical Fouls: None.

<u>Game Notes:</u>
Officials: Michael Irving, Eric Curry, D.G. Nelson Attendance: 6336

Start Time: 12:00 AM

Score	1st	2nd	TOT
USD	34	33	67
ASU	41	50	91

USD led for 0:04. ASU led for 36:52. Game was tied for 0:0.
Times tied: 2 Lead Changes: 2

Points	USD	ASU
In the Paint	24	28
Off Turns	15	24
2nd Chance	16	11
Fast Break	17	21
Bench	18	15
Per Poss	0.971 29/69	1.282 39/71

Official Box Score

Arizona St. vs Creighton Game Totals -- Final Statistics



December 12, 2022 at Michelob Ultra Arena - Las Vegas

Δ	riz	ΛI	าล	St.	73
$\boldsymbol{-}$	112	v	ıa	UL.	10

No.	Player	S	Pts	FG	3FG	FT	OR	DR	TR	PF	Α	TO	Blk	Stl	Min	+/-
00	HORNE, DJ	G	12	5-14	1-5	1-2	0	3	3	3	2	0	0	1	29	6
04	CAMBRIDGE JR., DESMOND	G	19	7-11	5-7	0-0	1	4	5	4	1	1	0	0	18	14
10	COLLINS, FRANKIE	G	5	1-12	1-3	2-5	2	3	5	1	6	2	0	1	28	4
22	WASHINGTON, WARREN	F	7	2-4	0-0	3-5	4	6	10	4	0	3	2	0	19	2
35	CAMBRIDGE, DEVAN	G	7	2-4	1-2	2-3	5	5	10	3	1	1	1	0	31	8
02	NUNEZ, AUSTIN	G	10	4-7	2-2	0-0	0	1	1	3	0	0	0	0	21	-6
05	NEAL, JAMIYA	F	6	3-7	0-2	0-0	0	3	3	1	2	1	0	1	21	-10
24	BRENNAN, DUKE	F	0	0-0	0-0	0-0	0	0	0	0	0	0	0	0	5	-1
30	MUHAMMAD, LUTHER	G	4	2-3	0-1	0-0	0	1	1	1	0	0	0	0	4	-2
32	GAFFNEY, ALONZO	F	3	1-2	1-2	0-0	0	4	4	1	1	1	0	0	25	-5
	TEAM						0	0	0	1		1				
	TOTALS		73	27-64	11-24	8-15	12	30	42	22	13	10	3	3	200	

Game	27-64	42.2%	11-24	45.8%	8-15	53.3%
2nd Half	12-28	43%	7-11	64%	7-13	54%
1st Half	15-36	42%	4-13	31%	1-2	50%
Shooting By Period Period	FG	FG%	3FG	3FG%	FT	FT%

Deadball Rebounds: 4,2 Last FG: 2nd-01:42 Biggest Run: 11-0 Largest lead: By 11 at 1st-01:45 Technical Fouls: #0 TEAM, (Coach Technical) @ 2nd -

Creighton 71

	TOTALS		71	23-62	11-27	14-19	10	25	35	17	16	8	6	4	200	
	TEAM						0	0	0	0		1				
13	MILLER, MASON	F	3	1-2	1-1	0-0	0	0	0	0	0	0	0	0	9	2
05	FARABELLO, FRANCISCO	G	0	0-5	0-4	0-0	1	0	1	1	0	1	0	1	13	-9
04	MITCHELL, SHEREEF	G	4	1-3	1-2	1-2	0	1	1	2	0	0	0	1	12	-9
01	SHTOLZBERG, BEN	G	0	0-1	0-1	0-0	0	2	2	0	0	0	0	0	4	-1
55	SCHEIERMAN, BAYLOR	G	18	6-10	3-5	3-5	1	7	8	1	3	1	0	0	39	-2
33	KING, FREDRICK	С	16	8-11	0-0	0-0	5	6	11	4	1	0	5	0	25	10
24	KALUMA, ARTHUR	F	15	3-13	3-6	6-8	2	5	7	4	0	2	0	1	33	-1
23	ALEXANDER, TREY	G	12	3-8	2-3	4-4	1	1	2	2	3	0	1	1	29	1
02	NEMBHARD, RYAN	G	3	1-9	1-5	0-0	0	3	3	3	9	3	0	0	37	-1
No.	Player	S	Pts	FG	3FG	FT	OR	DR	TR	PF	Α	TO	Blk	Stl	Min	+/-

Game	23-62	37.1%	11-27	40.7%	14-19	73.7%
2nd Half	15-31	48%	6-13	46%	6-9	67%
1st Half	8-31	26%	5-14	36%	8-10	80%
Shooting By Period	od FG	FG%	3FG	3FG%	FT	FT%

Deadball Rebounds: 2,3 Last FG: 2nd-00:23 Biggest Run: 16-0 Largest lead: By 10 at 2nd-12:50 Technical Fouls: None.

<u>Game Notes:</u>
Officials: **Kipp Kissinger**, **Keith Kimball**, **John Gaffney**

Start Time: **09:02 PM ET** End Time: **11:14 PM ET** Game Duration: **2:12** Neutral Court;

Score	1st	2nd	TOT
ASU	35	38	73
CRU	29	42	71

ASU led for 22:40. CRU led for 13:36. Game was tied for 3:44. Lead Changes: 3 Times tied: 5

Points	ASU	CRU
In the Paint	16	22
Off Turns	9	10
2nd Chance	10	11
Fast Break	3	14
Bench	23	7
Per Poss	1.106	1.076

Official Box Score

Arizona St. vs SMU Game Totals -- Final Statistics



December 07, 2022 at Moody Coliseum (David B. Miller Court) - Dallas, Texas

Δ	riz	٥r	าล	St.	75

No.	Player	S	Pts	FG	3FG	FT	OR	DR	TR	PF	Α	TO	Blk	Stl	Min	+/-
00	HORNE, DJ	G	22	6-10	4-6	6-6	1	6	7	1	4	2	0	3	30	10
04	CAMBRIDGE JR., DESMOND	G	6	2-11	2-7	0-0	2	2	4	2	2	0	1	2	27	19
10	COLLINS, FRANKIE	G	11	3-9	0-2	5-6	0	1	1	2	5	2	1	1	31	19
22	WASHINGTON, WARREN	F	6	3-9	0-0	0-2	4	3	7	3	1	1	1	1	25	9
35	CAMBRIDGE, DEVAN	G	13	5-6	3-4	0-0	0	2	2	0	1	0	0	0	22	6
01	MUHAMMAD, LUTHER	G	0	0-3	0-2	0-0	1	0	1	0	2	0	0	0	9	2
02	NUNEZ, AUSTIN	G	0	0-1	0-1	0-0	0	1	1	2	0	2	0	0	7	2
05	NEAL, JAMIYA	F	2	1-2	0-1	0-0	0	2	2	1	3	0	0	0	16	2
14	BOAKYE, ENOCH	С	0	0-0	0-0	0-0	0	1	1	0	0	0	0	0	0	0
24	BRENNAN, DUKE	F	6	3-6	0-0	0-0	3	1	4	2	0	1	0	0	11	7
32	GAFFNEY, ALONZO	F	9	4-5	1-1	0-0	2	2	4	4	0	0	1	1	21	14
	TEAM						1	6	7	0		1				
	TOTALS		75	27-62	10-24	11-14	14	27	41	17	18	9	4	8	198	

Shooting By Period Period 3FG% FT% FG FG% 3FG FT 0% 1st Half 12-35 34% 4-16 25% 0-0 56% 75% 79% 2nd Half 15-27 6-8 11-14 Game 27-62 43.5% 10-24 41.7% 11-14 78.6%

Deadball Rebounds: 2,1

Last FG: 2nd-00:42
Biggest Run: 15-0
Largest lead: By 18 at 2nd-00:42
Technical Fouls: #24 BRENNAN,D (Class A) @ 2nd -12:35;

SMU 57

No.	Player	S	Pts	FG	3FG	FT	OR	DR	TR	PF	Α	TO	Blk	Stl	Min	+/-
01	PHELPS, ZHURIC	G	19	7-18	3-8	2-3	0	1	1	4	2	4	0	2	34	-15
03	TODOROVIC, STEFAN	G	12	4-9	3-6	1-2	1	1	2	2	2	1	0	1	27	-7
10	NUTALL, ZACH	G	9	2-8	2-6	3-4	1	4	5	2	1	2	1	1	28	-10
11	WILLIAMSON, SAMUELL	F	4	1-9	0-1	2-3	4	8	12	1	2	1	2	1	31	-9
23	ODIGIE, EFE	F	8	3-6	0-0	2-2	1	3	4	1	2	1	1	1	27	-8
00	KOULIBALY, JEFFERSON	G	1	0-2	0-1	1-2	0	0	0	0	0	0	0	0	1	-4
02	SMITH, JALEN	G	4	1-2	1-2	1-2	0	0	0	1	1	1	2	0	23	-15
05	WRIGHT, RICARDO	G	0	0-0	0-0	0-0	0	0	0	0	0	0	0	0	3	-5
13	NJIE, MO	С	0	0-0	0-0	0-0	1	2	3	1	0	1	0	0	9	-9
22	AMBROSE-HYLTON, KEON	F	0	0-1	0-0	0-0	0	1	1	0	1	0	0	0	11	-8
24	LANIER, EMORY	G	0	0-0	0-0	0-0	0	0	0	2	0	1	0	0	4	0
	TEAM						4	2	6	0		0				
	TOTALS		57	18-55	9-24	12-18	12	22	34	14	11	12	6	6	198	

Game	18-55	32.7%	9-24	37.5%	12-18	66.7%
2nd Half	6-24	25%	2-10	20%	10-15	67%
1st Half	12-31	39%	7-14	50%	2-3	67%
Shooting By Period Period	FG	FG%	3FG	3FG%	FT	FT%

Deadball Rebounds: 3,0 Last FG: 2nd-01:56
Biggest Run: 8-0
Largest lead: By 11 at 1st-03:37
Technical Fouls: #10 NUTALL,Z (Class A) @ 2nd - 16:36; #01 PHELPS,Z (Class A) @ 2nd - 12:35;

<u>Game Notes:</u>
Officials: Tony Greene, Owen Shortt, John Higgins
Attendance: 4556

Start Time: 09:05 PM ET End Time: 11:15 PM ET Game Duration: 2:10

Score	1st	2nd	TOT
ASU	28	47	75
SMU	33	24	57

ASU led for 17:57. SMU led for 20:55. Game was tied for 0:48.
Times tied: 2 Lead Changes: 4

Points	ASU	SMU
In the Paint	30	16
Off Turns	14	8
2nd Chance	23	10
Fast Break	11	10
Bench	17	5
Per Poss	1.210 32/62	0.891 24/64

Official Box Score Stanford vs Arizona St. **Game Totals -- Final Statistics** December 05, 2022 at Desert Financial Arena



Stanford 64

No.	Player	S	Pts	FG	3FG	FT	OR	DR	TR	PF	Α	TO	Blk	Stl	Min	+/-
05	O'CONNELL, MICHAEL	G	7	2-8	1-3	2-2	1	0	1	0	3	1	0	1	29	-3
14	JONES, SPENCER	F	13	3-13	1-6	6-7	6	0	6	5	0	1	1	0	27	-9
23	ANGEL, BRANDON	F	0	0-1	0-0	0-0	1	4	5	0	4	2	0	0	16	-1
42	RAYNAUD, MAXIME	F	10	5-7	0-2	0-0	0	5	5	0	0	2	1	1	19	6
55	INGRAM, HARRISON	F	12	5-14	0-3	2-3	3	2	5	1	5	3	1	3	29	-7
01	SILVA, ISA	G	0	0-1	0-0	0-0	0	0	0	4	1	3	0	0	11	-1
10	MURRELL, MAX	F	5	2-7	1-6	0-0	0	4	4	2	1	0	3	1	18	6
11	AGARWAL, RYAN	G	3	1-1	1-1	0-0	0	0	0	0	0	2	0	0	5	-1
13	JONES, MICHAEL	G	12	4-10	2-6	2-2	1	2	3	4	1	1	0	3	25	0
22	KEEFE, JAMES	F	2	1-2	0-0	0-0	0	6	6	3	1	0	0	1	21	-10
	TEAM						1	1	2	0		0				
	TOTALS		64	23-64	6-27	12-14	13	24	37	19	16	15	6	10	200	

Game	23-64	35.9%	6-27	22 2%	12-14	85 7%
2nd Half	16-36	44%	4-14	29%	7-8	88%
1st Half	7-28	25%	2-13	15%	5-6	83%
Shooting By Period Period	FG	FG%	3FG	3FG%	FT	FT%

Last FG: 2nd-00:02 Largest lead: By 2 at Technical Fouls: None.

Arizona St. 68

No.	Player	S	Pts	FG	3FG	FT	OR	DR	TR	PF	Α	TO	Blk	Stl	Min	+/-
00	HORNE, DJ	G	7	2-8	0-2	3-4	0	2	2	0	2	2	1	0	28	5
04	CAMBRIDGE JR., DESMOND	G	19	6-12	2-7	5-6	0	5	5	4	3	1	0	5	23	16
10	COLLINS, FRANKIE	G	11	5-11	1-4	0-0	0	4	4	3	5	5	0	2	27	3
22	WASHINGTON, WARREN	F	7	3-4	0-0	1-2	3	7	10	0	3	0	2	1	31	8
35	CAMBRIDGE, DEVAN	G	12	5-7	0-2	2-2	0	3	3	3	1	3	0	1	30	2
01	MUHAMMAD, LUTHER	G	3	1-5	0-2	1-2	0	2	2	0	0	0	0	0	12	-1
02	NUNEZ, AUSTIN	G	2	1-4	0-3	0-0	0	0	0	1	0	1	0	0	11	0
05	NEAL, JAMIYA	F	7	2-3	1-1	2-4	0	2	2	3	1	2	0	1	22	-5
14	BOAKYE, ENOCH	С	0	0-0	0-0	0-0	0	0	0	0	0	0	0	0	2	-2
24	BRENNAN, DUKE	F	0	0-1	0-0	0-0	2	2	4	1	0	2	1	1	7	-4
32	GAFFNEY, ALONZO	F	0	0-2	0-2	0-0	1	0	1	1	0	0	0	0	7	-2
	TEAM						5	3	8	0		1				
	TOTALS		68	25-57	4-23	14-20	11	30	41	16	15	17	4	11	200	

Game	25-57	43.9%	4-23	17.4%	14-20	70.0%
2nd Half	13-28	46%	2-11	18%	8-12	67%
1st Half	12-29	41%	2-12	17%	6-8	75%
Shooting By Period Period	FG	FG%	3FG	3FG%	FT	FT%

Last FG: 2nd-00:50 Largest lead: By 13 at Technical Fouls: None.

Game Notes: Officials: Randy McCall, Michael Irving, Michael Greenstein Attendance: 7243

Start Time: 12:00 AM Conference Game;

Score	1st	2nd	TOT
STAN	21	43	64
ASU	32	36	68

STAN led for 1:03. ASU led for 37:46. Game was tied for 0:0. Times tied: 3 Lead Changes: 3

Points	STAN	ASU
In the Paint	28	36
Off Turns	17	17
2nd Chance	9	7
Fast Break	26	13
Bench	22	12
Per Poss	0.889 29/72	0.958 32/71

Official Box Score Arizona St. vs Colorado Game Totals -- Final Statistics December 01, 2022 at CU Events Center - Boulder



Arizona St. 60

No.	Player	S	Pts	FG	3FG	FT	OR	DR	TR	PF	Α	TO	Blk	Stl	Min	+/-
00	HORNE, DJ	G	8	4-12	0-5	0-1	0	5	5	4	6	0	0	3	26	13
02	NUNEZ, AUSTIN	G	4	1-7	0-4	2-3	0	0	0	3	0	1	0	3	25	-9
04	CAMBRIDGE JR., DESMOND	G	11	4-12	3-8	0-0	0	3	3	2	5	3	0	4	29	7
22	WASHINGTON, WARREN	F	6	3-6	0-0	0-1	1	5	6	1	4	2	1	1	28	5
35	CAMBRIDGE, DEVAN	G	18	7-12	1-4	3-3	1	3	4	1	0	0	1	0	29	-3
01	MUHAMMAD, LUTHER	G	4	2-5	0-1	0-0	2	1	3	1	0	1	0	2	16	-4
05	NEAL, JAMIYA	F	6	2-3	0-1	2-3	0	3	3	3	1	3	0	0	23	-1
14	BOAKYE, ENOCH	С	0	0-1	0-0	0-0	1	1	2	0	0	0	0	0	3	1
24	BRENNAN, DUKE	F	0	0-0	0-0	0-2	0	1	1	3	0	0	1	0	7	-3
32	GAFFNEY, ALONZO	F	3	1-3	1-3	0-0	0	1	1	2	0	0	0	1	15	-1
	TEAM						3	3	6	0		0				
	TOTALS		60	24-61	5-26	7-13	8	26	34	20	16	10	3	14	200	

Game	24-61	39.3%	5-26	19.2%	7-13	53.8%
2nd Half	15-30	50%	5-13	38%	2-5	40%
1st Half	9-31	29%	0-13	00%	5-8	63%
Shooting By Period Period	FG	FG%	3FG	3FG%	FT	FT%

Deadball Rebounds: 1,0 Last FG: 2nd-00:04 Biggest Run: 13-0 Largest lead: By 3 at 1st-16:50 Technical Fouls: None.

Colorado 59

	TOTALS		59	20-53	10-26	9-17	13	34	47	15	15	20	6	5	200	
	TEAM						3	4	7	0		2				
14	WRIGHT, ETHAN	G	6	2-7	2-4	0-0	1	3	4	2	0	1	0	1	22	14
13	HADLEY, J'VONNE	G	6	3-4	0-0	0-1	3	4	7	0	2	2	0	1	24	13
11	RUFFIN, JAVON	G	3	1-2	1-2	0-0	0	1	1	0	0	1	0	0	6	1
01	HAMMOND III, JULIAN	G	5	2-5	1-2	0-0	1	2	3	2	3	4	0	1	14	4
00	O'BRIEN, LUKE	G	6	2-2	1-1	1-2	1	3	4	1	0	1	2	0	8	4
34	LOVERING, LAWSON	С	2	0-1	0-0	2-2	1	2	3	2	1	1	0	0	24	-6
32	CLIFFORD, NIQUE	G	2	0-5	0-1	2-4	1	3	4	1	2	0	1	1	22	-12
23	DA SILVA, TRISTAN	F	10	4-9	1-4	1-3	2	6	8	4	3	3	2	1	30	-7
03	GABBIDON, JALEN	G	6	1-2	1-2	3-3	0	0	0	2	2	0	1	0	21	-12
02	SIMPSON, KJ	G	13	5-16	3-10	0-2	0	6	6	1	2	5	0	0	29	-4
No.	Player	S	Pts	FG	3FG	FT	OR	DR	TR	PF	Α	TO	Blk	Stl	Min	+/-

Game	20-53	37.7%	10-26	38 5%	9-17	52.9%
2nd Half	6-21	29%	4-13	31%	5-9	56%
1st Half	14-32	44%	6-13	46%	4-8	50%
Shooting By Per Period	riod FG	FG%	3FG	3FG%	FT	FT%

Deadball Rebounds: 2,0 Last FG: 2nd-06:40 Biggest Run: 8-0 Largest lead: By 15 at 2nd-14:13 Technical Fouls: None.

Game Notes: Officials: Mike Reed, Gerry Pollard, Jim Schipper Attendance: 6917

Start Time: 08:41 PM ET End Time: 10:51 PM ET Game Duration: 2:09 Conference Game;

Score	1st	2nd	TOT
ASU	23	37	60
COL	38	21	59

ASU led for 3:50. COL led for 35:24. Game was tied for 0:47. Times tied: 2 Lead Changes: 6

Politis	ASU	COL
In the Paint	26	20
Off Turns	22	7
2nd Chance	4	10
Fast Break	10	5
Bench	13	26
Per Poss	0.870 28/69	0.868 25/68

Official Box Score Alcorn vs Arizona St. Game Totals -- Final Statistics November 27, 2022 at Desert Financial Arena



Alcorn 54

No.	Player	S	Pts	FG	3FG	FT	OR	DR	TR	PF	Α	TO	Blk	Stl	Min	+/-
02	JOSHUA, BYRON	G	6	2-10	0-3	2-5	2	3	5	4	4	1	0	2	36	-18
03	WADE, TREVIN	G	7	3-11	0-3	1-2	3	2	5	2	2	1	0	3	31	-27
10	PAJEAUD, MIKE	G	0	0-1	0-0	0-0	0	1	1	4	1	1	0	0	16	-5
13	KENDALL, JEREMIAH	F	7	1-14	0-1	5-6	6	4	10	4	2	2	1	1	31	-24
22	BUTLER, CAMERON	G	0	0-0	0-0	0-0	0	2	2	0	0	0	0	0	7	-4
05	MONTGOMERY, KEONDRE	С	0	0-0	0-0	0-0	0	0	0	0	0	0	0	0	1	-1
12	THORN, DEKEDRAN	F	19	7-11	5-8	0-0	0	5	5	1	2	1	0	1	29	-1
15	ANDERSON, WILLIE	G	2	1-4	0-2	0-0	0	0	0	3	0	0	0	0	11	-16
20	JORDAN, DARRYL	F	0	0-1	0-1	0-0	0	0	0	0	0	0	0	0	6	-5
23	BREWTON, DOMINIC	G	13	5-17	0-5	3-4	1	4	5	1	2	0	0	0	27	-17
42	WALKER, SHAUN	F	0	0-1	0-0	0-0	2	1	3	5	0	1	0	0	5	8
	TEAM						5	3	8	1		3				
	TOTALS		54	19-70	5-23	11-17	19	25	44	25	13	10	1	7	200	

Game	19-70	27.1%	5-23	21.7%	11-17	64.7%
2nd Half	12-38	32%	3-11	27%	4-8	50%
1st Half	7-32	22%	2-12	17%	7-9	78%
Shooting By Period Period	FG	FG%	3FG	3FG%	FT	FT%

Last FG: 2nd-00:30 Largest lead: By 3 at Technical Fouls: #42 WALKER,S @ 2nd - 11:45; #0 TEAM, @ 2nd - 01:07;

Arizona St. 76

No.	Player	S	Pts	FG	3FG	FT	OR	DR	TR	PF	Α	TO	Blk	Stl	Min	+/-
00	HORNE, DJ	G	4	1-8	0-6	2-2	0	1	1	1	5	2	0	0	30	10
04	CAMBRIDGE JR., DESMOND	G	9	4-11	1-6	0-1	0	3	3	2	3	3	2	0	25	11
10	COLLINS, FRANKIE	G	11	3-6	1-2	4-5	0	5	5	3	5	1	0	0	31	16
22	WASHINGTON, WARREN	F	14	5-5	0-0	4-6	2	5	7	1	1	0	2	0	21	16
35	CAMBRIDGE, DEVAN	G	14	5-8	2-3	2-2	2	5	7	1	0	2	0	0	22	7
01	MUHAMMAD, LUTHER	G	1	0-3	0-2	1-2	0	0	0	2	1	0	0	0	8	2
02	NUNEZ, AUSTIN	G	3	0-1	0-1	3-4	0	1	1	1	0	2	0	0	10	10
05	NEAL, JAMIYA	F	2	0-2	0-2	2-3	0	3	3	0	4	2	1	1	16	11
14	BOAKYE, ENOCH	С	2	1-1	0-0	0-0	0	1	1	1	0	0	1	0	2	4
15	OLMSTED, JOHN	F	0	0-0	0-0	0-0	0	1	1	0	0	0	0	0	0	2
24	BRENNAN, DUKE	F	6	2-3	0-0	2-2	0	4	4	1	0	0	1	0	13	7
32	GAFFNEY, ALONZO	F	10	3-4	2-3	2-2	1	2	3	1	1	0	2	1	22	14
	TEAM						3	2	5	0		0				
	TOTALS		76	24-52	6-25	22-29	8	33	41	14	20	12	9	2	200	

Game	24-52	46 2%	6-25	24 0%	22-29	75.9%
2nd Half	11-22	50%	5-13	38%	17-20	85%
1st Half	13-30	43%	1-12	08%	5-9	56%
Shooting By Period Period	FG	FG%	3FG	3FG%	FT	FT%

Last FG: 2nd-01:27 Largest lead: By 24 at Technical Fouls: #35 CAMBRIDGE,D @ 1st - 03:51;

<u>Game Notes:</u>
Officials: **Mike Scyphers, Kevin Brill, James Ford**Attendance: **5263**

Start Time: 10:00 PM

Score	1st	2nd	TOT
ALCORN	23	31	54
ASU	32	44	76

ALCORN led for 6:40. ASU led for 32:22. Game was tied for 0:0. Times tied: 2 Lead Changes: 8

Points	ALCORN	ASU
In the Paint	24	36
Off Turns	12	15
2nd Chance	8	11
Fast Break	16	15
Bench	34	24
Per Poss	0.794 25/68	1.118 35/68

Official Box Score Grambling vs Arizona St. Game Totals -- Final Statistics November 23, 2022 at Desert Financial Arena



Grambling 49

No.	Player	S	Pts	FG	3FG	FT	OR	DR	TR	PF	Α	TO	Blk	Stl	Min	+/-
00	COTTON, VIRSHON	G	2	0-5	0-1	2-2	0	1	1	2	0	2	1	1	17	
01	CHRISTON, CAMERON	G	9	2-12	0-3	5-6	4	3	7	4	1	2	0	0	23	
10	COWART, SHAWNDARIUS	G	5	2-13	0-2	1-2	2	4	6	1	2	1	1	0	32	
11	SMITH, JOURDAN	F	8	3-8	0-1	2-2	2	1	3	4	1	2	2	1	26	
32	LAMIN, MALIK	F	3	1-1	0-0	1-4	2	2	4	3	1	3	0	0	22	
02	MUNFORD, ZAHAD	G	7	3-9	1-3	0-0	4	3	7	0	1	1	0	1	21	
03	WARREN, JUSTIN	G	0	0-0	0-0	0-0	0	0	0	0	1	0	0	1	1	
05	MOTON, TRA'MICHAEL	G	4	1-6	0-1	2-4	2	1	3	3	0	3	0	1	15	
12	AKU, JONATHAN	F	2	1-3	0-0	0-0	3	4	7	5	0	2	0	0	10	
22	PHILLIPS, JOSHUA	F	0	0-0	0-0	0-0	0	0	0	4	0	2	1	1	10	
23	MURRELL, QUINTIN	G	5	2-5	0-2	1-2	0	0	0	1	0	0	0	0	17	
25	REYNOLDS, WILLIAM	F	4	2-2	0-0	0-0	1	0	1	0	1	0	0	0	6	
	TEAM						3	1	4	0		0				
	TOTALS		49	17-64	1-13	14-22	23	20	43	27	8	18	5	6	200	

Game	17-64	26.6%	1-13	07.7%	14-22	63.6%
2nd Half	10-30	33%	0-5	00%	12-18	67%
1st Half	7-34	21%	1-8	13%	2-4	50%
Shooting By Period Period	FG	FG%	3FG	3FG%	FT	FT%

Last FG: 2nd-00:01 Largest lead: By 0 at Technical Fouls: None.

Arizona St. 80

No.	Player	S	Pts	FG	3FG	FT	OR	DR	TR	PF	Α	TO	Blk	Stl	Min	+/-
00	HORNE, DJ	G	15	6-11	3-7	0-0	1	3	4	3	3	1	0	0	25	
04	CAMBRIDGE JR., DESMOND	G	3	1-6	1-5	0-0	0	2	2	2	1	0	2	0	26	
10	COLLINS, FRANKIE	G	11	1-4	1-2	8-10	0	6	6	0	7	2	0	0	26	
22	WASHINGTON, WARREN	F	11	4-4	0-0	3-5	2	5	7	3	3	1	2	1	19	
35	CAMBRIDGE, DEVAN	G	16	7-8	0-1	2-4	1	2	3	1	1	1	1	0	26	
01	MUHAMMAD, LUTHER	G	8	1-3	0-1	6-6	0	1	1	0	1	0	0	0	11	
02	NUNEZ, AUSTIN	G	0	0-2	0-2	0-0	0	0	0	1	1	1	0	1	14	
05	NEAL, JAMIYA	F	3	1-3	0-0	1-2	0	2	2	2	3	1	0	1	11	
11	HURLEY, BOBBY	G	3	1-4	1-2	0-0	1	0	1	0	0	1	0	0	4	
12	BURNO, MICAH	G	0	0-0	0-0	0-0	0	0	0	1	0	0	0	0	3	
15	OLMSTED, JOHN	F	0	0-0	0-0	0-0	0	1	1	2	0	0	0	0	2	
20	RONZONE, CADE	G	1	0-0	0-0	1-2	0	0	0	0	0	0	0	0	1	
24	BRENNAN, DUKE	F	2	1-1	0-0	0-0	1	1	2	2	0	0	1	0	10	
25	WILLIAMS, JORDAN	G	0	0-0	0-0	0-0	0	0	0	0	1	0	0	0	3	
32	GAFFNEY, ALONZO	F	7	2-5	1-2	2-2	2	4	6	1	0	2	0	1	18	
43	RONZONE, AUSTIN	G	0	0-0	0-0	0-0	0	0	0	0	0	1	0	0	1	
	TEAM						1	1	2	0		0				
	TOTALS		80	25-51	7-22	23-31	9	28	37	18	21	11	6	4	200	

Game	25-51	49.0%	7-22	31.8%	23-31	74.2%
2nd Half	14-25	56%	4-8	50%	14-18	78%
1st Half	11-26	42%	3-14	21%	9-13	69%
Shooting By Period Period	FG	FG%	3FG	3FG%	FT	FT%

Last FG: 2nd-00:51 Largest lead: By 41 at Technical Fouls: None.

Official Box Score #20 Michigan vs Arizona St. Game Totals -- Final Statistics

Game Totals -- Final Statistics November 17, 2022 at Barclays Center - Brooklyn, NY



#20 Michigan 62

No.	Player	S	Pts	FG	3FG	FT	OR	DR	TR	PF	Α	TO	Blk	Stl	Min	+/-
01	DICKINSON, HUNTER	С	14	6-14	0-2	2-3	3	2	5	2	0	3	0	1	29	-16
02	BUFKIN, KOBE	G	5	1-9	0-3	3-3	2	1	3	0	3	1	0	2	25	-25
03	LLEWELLYN, JAELIN	G	5	2-6	0-3	1-3	1	3	4	1	2	2	0	1	21	-14
05	WILLIAMS II, TERRANCE	F	4	2-5	0-1	0-0	1	3	4	1	0	0	0	0	27	-28
13	HOWARD, JETT	G	12	3-10	2-7	4-4	1	0	1	2	1	0	0	0	29	-21
00	MCDANIEL, DUG	G	7	3-9	1-3	0-0	0	2	2	0	2	2	0	1	19	-11
11	BARNES, ISAIAH	G	0	0-0	0-0	0-0	0	1	1	0	0	0	0	0	6	4
15	BAKER, JOEY	F	2	0-2	0-1	2-3	0	3	3	0	1	0	0	0	14	-16
23	GLENN III, GREGG	F	2	1-2	0-0	0-0	1	1	2	2	1	0	0	1	4	7
24	KHAYAT, YOUSSEF	F	3	1-1	1-1	0-0	0	0	0	0	0	0	0	0	4	7
25	HOWARD, JACE	G	1	0-0	0-0	1-2	1	0	1	2	0	0	0	0	6	-10
32	REED JR., TARRIS	F	5	1-2	0-0	3-6	3	1	4	2	0	0	0	0	11	-9
42	TSCHETTER, WILL	F	2	1-2	0-1	0-0	0	0	0	1	0	0	0	0	4	7
	TEAM						1	0	1	0		0				
	TOTALS		62	21-62	4-22	16-24	14	17	31	13	10	8	0	6	200	

Game	21-62	33.9%	4-22	18.2%	16-24	66.7%
2nd Half	12-32	38%	2-13	15%	8-9	89%
1st Half	9-30	30%	2-9	22%	8-15	53%
Shooting By Period Period	FG	FG%	3FG	3FG%	FT	FT%

Deadball Rebounds: 6,0 Last FG: 2nd-00:06 Biggest Run: 6-0 Largest lead: By 0 at -Technical Fouls: None.

Arizona St. 87

No.	Player	S	Pts	FG	3FG	FT	OR	DR	TR	PF	Α	TO	Blk	Stl	Min	+/-
00	HORNE, DJ	G	19	8-14	3-5	0-0	0	4	4	0	2	0	0	1	27	18
04	CAMBRIDGE JR., DESMOND	G	20	6-12	4-8	4-4	0	1	1	2	0	2	0	1	27	24
10	COLLINS, FRANKIE	G	4	2-5	0-0	0-0	1	2	3	4	5	4	0	2	18	6
22	WASHINGTON, WARREN	F	4	2-3	0-0	0-0	3	5	8	2	1	0	2	1	22	11
35	CAMBRIDGE, DEVAN	G	7	2-2	1-1	2-2	1	5	6	2	0	3	1	0	26	15
01	MUHAMMAD, LUTHER	G	13	4-5	0-0	5-5	0	2	2	0	0	0	0	0	22	15
02	NUNEZ, AUSTIN	G	15	6-10	3-5	0-0	0	1	1	1	2	0	0	1	22	22
11	HURLEY, BOBBY	G	0	0-0	0-0	0-1	0	0	0	0	0	0	0	0	2	-5
12	BURNO, MICAH	G	1	0-0	0-0	1-2	0	1	1	0	0	2	0	0	2	-5
15	OLMSTED, JOHN	F	0	0-0	0-0	0-0	0	0	0	0	0	0	1	0	3	-6
24	BRENNAN, DUKE	F	4	2-2	0-0	0-0	0	0	0	4	0	1	1	0	16	18
32	GAFFNEY, ALONZO	F	0	0-0	0-0	0-0	0	5	5	4	1	0	1	0	13	12
	TEAM						1	3	4	0		0				
	TOTALS		87	32-53	11-19	12-14	6	29	35	19	11	12	6	6	200	

Game	32-53	60.4%	11-19	57.9%	12-14	85.7%
2nd Half	14-21	67%	3-5	60%	10-12	83%
1st Half	18-32	56%	8-14	57%	2-2	100%
Period Period	FG	FG%	3FG	3FG%	FT	FT%

Deadball Rebounds: 0,0 Last FG: 2nd-01:02 Biggest Run: 11-0 Largest lead: By 32 at 2nd-04:26 Technical Fouls: None.

Game Notes: Officials: Michael Irving, Chris Beaver, Tony Henderson Attendance: 5677

Start Time: 09:40 PM ET End Time: 11:36 PM ET Game Duration: 1:56 Neutral Court;

Score	1st	2nd	TOT
UM	28	34	62
ASU	46	41	87

UM led for 0:00. ASU led for 38:20. Game was tied for 1:40. Times tied: 0 Lead Changes: 0

Points	UM	ASU
In the Paint	32	32
Off Turns	15	7
2nd Chance	16	4
Fast Break	4	5
Bench	22	33
Per Poss	0.954 30/65	1.359 37/64

Official Box Score VCU vs Arizona St.

Game Totals -- Final Statistics

November 16, 2022 at Barclays Center - Brooklyn, NY

VCU :	59
-------	----

No.	Player	S	Pts	FG	3FG	FT	OR	DR	TR	PF	Α	TO	Blk	Stl	Min	+/-
00	WATKINS, JAMIR	F	10	4-8	2-2	0-0	0	4	4	5	1	2	0	1	24	-2
02	JACKSON, ZEB	G	4	1-7	0-4	2-2	0	1	1	4	1	0	0	0	21	-10
04	DELOACH, JALEN	F	9	2-4	0-0	5-6	5	3	8	3	2	5	1	1	24	6
23	NUNN, JAYDEN	G	13	5-10	1-4	2-2	0	4	4	4	5	3	0	2	36	-7
30	JOHNS JR., BRANDON	F	10	2-5	0-2	6-6	1	5	6	3	0	2	1	0	29	-11
05	BILLUPS III, ALPHONZO	G	0	0-1	0-1	0-0	0	0	0	0	0	1	0	0	4	-3
24	KERN, NICK	G	0	0-3	0-0	0-0	0	1	1	2	0	1	0	0	13	0
33	BANKS, JOSH	G	5	1-4	1-3	2-2	1	2	3	1	0	0	0	0	24	10
35	SHRIVER, DAVID	G	8	3-9	2-7	0-0	0	4	4	1	0	1	0	0	25	-3
	TEAM						1	3	4	0		1				
	TOTALS		59	18-51	6-23	17-18	8	27	35	23	9	16	2	4	200	

Game	18-51	35.3%	6-23	26.1%	17-18	94.4%
2nd Half	4-23	17%	1-9	11%	15-16	94%
1st Half	14-28	50%	5-14	36%	2-2	100%
Shooting By Period Period	FG	FG%	3FG	3FG%	FT	FT%

Deadball Rebounds: 0,2 Last FG: 2nd-08:58 Biggest Run: 9-0 Largest lead: By 11 at 2nd-08:58 Technical Fouls: #04 DELOACH,J (Class A) @ 2nd -17:51; #00 WATKINS,J (Class A) @ 2nd - 16:54;

Arizona St. 63

No.	Player	S	Pts	FG	3FG	FT	OR	DR	TR	PF	Α	TO	Blk	Stl	Min	+/-
00	HORNE, DJ	G	12	3-15	2-9	4-4	1	6	7	3	2	3	0	0	36	10
04	CAMBRIDGE JR., DESMOND	G	10	5-10	0-3	0-1	1	2	3	4	1	0	0	2	19	4
10	COLLINS, FRANKIE	G	15	4-9	0-2	7-10	0	6	6	3	4	3	0	3	32	12
22	WASHINGTON, WARREN	F	6	3-4	0-0	0-0	1	3	4	5	2	1	1	1	22	-1
35	CAMBRIDGE, DEVAN	G	5	1-6	1-3	2-2	4	3	7	2	0	1	0	0	30	-2
01	MUHAMMAD, LUTHER	G	0	0-3	0-1	0-0	0	1	1	1	0	0	0	0	7	-4
02	NUNEZ, AUSTIN	G	10	4-7	2-2	0-0	0	0	0	1	0	2	0	0	24	-4
24	BRENNAN, DUKE	F	5	1-2	0-0	3-4	2	1	3	1	0	2	1	0	10	6
32	GAFFNEY, ALONZO	F	0	0-2	0-1	0-0	1	3	4	0	1	0	0	1	19	-1
	TEAM						1	1	2	0		0				
	TOTALS		63	21-58	5-21	16-21	11	26	37	20	10	12	2	7	200	

Shooting By Period Period	FG	FG%	3FG	3FG%	FT	FT%
1st Half	11-28	39%	3-11	27%	3-5	60%
2nd Half	10-30	33%	2-10	20%	13-16	81%
Game	21-58	36.2%	5-21	23.8%	16-21	76.2%

Deadball Rebounds: 2,0 Last FG: 2nd-01:08 Biggest Run: 8-0 Largest lead: By 4 at 2nd-00:21 Technical Fouls: #00 HORNE,D (Class A) @ 2nd -16:36:

<u>Game Notes:</u>
Officials: Michael Irving, William Covington, Tony Henderson

Start Time: **08:30 PM ET** Neutral Court;

Score	1st	2nd	TOT
VCU	35	24	59
ASU	28	35	63

VCU led for 32:54. ASU led for 3:50. Game was tied for 3:16. Times tied: 5 Lead Changes: 5

Points	vcu	ASU
In the Paint	22	28
Off Turns	14	17
2nd Chance	5	10
Fast Break	7	14
Bench	13	15
Per Poss	0.908 25/65	0.955 29/66



Official Basketball Box Score – Game Totals – Final Statistics Arizona State vs Texas Southern 11/13/22 2:00 p.m. at Houston, Texas (H&PE Arena)



Arizona State 66 • 2-1

			Total	3-Ptr		Rel	boun	ds							
##	Player		FG-FGA	FG-FGA	FT-FTA	Off	Def	Tot	PF	ΤP	Α	TO	Blk	StI	Min
22	Washington, Warren	f	4-10	0-0	2-2	5	9	14	2	10	0	1	4	0	29
32	Gaffney, Alonzo	f	0-2	0-1	0-0	0	2	2	1	0	1	1	2	0	20
04	Cambridge, Desmond	g	1-7	0-4	0-0	1	0	1	0	2	3	0	0	1	23
10	Collins, Frankie	g	7-14	1-3	8-9	1	7	8	0	23	3	5	1	1	36
35	Cambridge, Devan	g	2-7	1-4	0-0	0	1	1	3	5	1	2	1	1	29
00	Horne, DJ		3-12	1-5	2-2	1	6	7	2	9	2	0	0	0	29
01	Muhammad, Luther		3-8	0-2	2-2	0	2	2	0	8	0	1	0	2	20
02	Nunez, Austin		3-6	2-4	0-0	1	3	4	4	8	1	2	0	0	20
14	Boayke, Enoch		0-1	0-0	0-0	0	0	0	3	0	0	1	0	1	7
24	Brennan, Duke		0-0	0-0	1-2	1	1	2	2	1	0	0	0	1	12
	Team					0	0	0							
	Totals		23-67	5-23	15-17	10	31	41	17	66	11	13	8	7	225
	FG %1st Half: 9-27 33.3%	2r	nd half: 11	-33 33.	3% OT:	3-7		42.99	%	Game:	23-6	67	34.3%	6	Deadball
	3FG % 1st Half: 2-10 20.0%			-11 27.		0-2		0.09		Game:	5-2		21.79	•	Rebounds
	FT % 1st Half: 8-8 100.0%	2r	nd half: 4	-6 66.	7% OT:	3-3	1	00.09	%	Game:	15-1	17	88.2%	6	1

Texas Southern 67 • 1-2

			Total	3-Ptr		Re	boun	ds							
##	Player		FG-FGA	FG-FGA	FT-FTA	Off	Def	Tot	PF	ΤP	Α	TO	Blk	StI	Min
02	Barnes, Davon	f	2-9	0-0	1-2	0	5	5	2	5	1	4	0	1	25
05	Nicholas, Joirdon	f	3-8	0-0	3-7	6	3	9	2	9	0	4	1	0	23
24	Walker III, John	f	7-14	1-3	1-2	2	5	7	0	16	1	2	2	2	43
03	Henry, P.J.	g	8-16	4-7	2-5	0	4	4	4	22	4	2	0	2	31
11	Gilliam, Jordan	g	1-4	1-3	0-2	1	3	4	1	3	3	0	0	0	41
00	Martin, Isaiah		0-0	0-0	0-0	0	2	2	1	0	1	3	0	1	9
12	Mortle, Zytarious		5-9	0-1	0-1	2	4	6	3	10	0	0	0	0	24
14	Granger, Kolby		0-1	0-1	0-0	1	0	1	0	0	0	0	0	0	4
25	Carter, Grayson		1-7	0-2	0-0	3	3	6	3	2	0	2	0	0	25
	Team					1	5	6				1			
	Totals		27-68	6-17	7-19	16	34	50	16	67	10	18	3	6	225
	FG %1st Half: 10-28 35.7% 3FG %1st Half: 1-5 20.0%			2-28 42. -11 45.		5-1: 0-1	_	41.79		Game: Game:	27-6 6-1	-	39.79 35.39	-	Deadball Rebounds
	20.0% ISL Hall. 1-0 20.0%	۷۱	iu iiaii. 3	-ii 45.	5 /0 OI.	0-1		0.07	/0	Gairie.	0-1	1	33.37	0 1	Cooding

33.3%

0-0

OT:

0.0%

Officials: Chuck Jones, Keith Kimble, Bharat Ramnanan Technical fouls: Arizona State-None. Texas Southern-None.

42.9%

Attendance: 3184

FT%1st Half: 3-7

Score by periods	1st	2nd	OT	Total
Arizona State	28	29	9	66
Texas Southern	24	33	10	67

2nd half: 4-12

	111	Oil	ZIIU	i asi	
Points	Paint	T/O	Chance	Break	Bench
AZST	32	24	8	10	26
TSU	28	16	15	6	12

Game: 7-19

36.8%

6,1

Official Box Score Northern Ariz. vs Arizona St.

Game Totals -- Final Statistics November 11, 2022 at Desert Financial Arena



Northern Ariz. 68

No.	Player	s	Pts	FG	3FG	FT	OR	DR	TR	PF	Α	TO	Blk	Stil	Min	+/-
02	FULLER, XAVIER	G	6	3-8	0-1	0-0	0	0	0	4	1	2	0	0	18	-23
15	CONE, JALEN	G	17	6-12	3-8	2-4	1	5	6	1	2	1	0	1	37	-13
20	MAINS, NIK	F	6	2-6	0-3	2-2	1	4	5	1	1	2	0	2	29	-20
21	LLOYD, LIAM	G	11	4-10	2-7	1-3	2	0	2	5	2	2	0	0	38	-13
33	TOWT, CARSON	F	5	2-5	0-0	1-2	1	2	3	4	3	1	1	0	24	-12
04	FORT, OAKLAND	G	2	1-2	0-1	0-0	0	0	0	1	1	2	0	0	9	-1
10	WISTRCILL, JACK	F	0	0-2	0-1	0-0	0	0	0	0	1	1	1	2	10	-2
12	CAMPISANO, DIEGO	F	3	1-1	1-1	0-0	0	0	0	1	0	0	0	0	1	-3
13	HAYMON, KEITH	F	7	2-7	1-5	2-2	0	1	1	2	2	0	0	0	13	2
23	RICHARDS, EZEKIEL	С	11	3-3	0-0	5-5	0	2	2	5	0	1	0	1	15	5
24	MCLAUGHLIN, TRENTON	G	0	0-1	0-1	0-0	0	0	0	1	0	0	0	0	5	0
	TEAM						1	3	4	0		0				
	TOTALS		68	24-57	7-28	13-18	6	17	23	25	13	12	2	6	199	

Shooting By Period Period	FG	FG%	3FG	3FG%	FT	FT%
1st Half	9-29	31%	1-13	08%	3-7	43%
2nd Half	15-28	54%	6-15	40%	10-11	91%
Game	24-57	42.1%	7-28	25.0%	13-18	72.2%

Last FG: 2nd-00:08 Largest lead: By 0 at Technical Fouls: #21 LLOYD,L @ 2nd - 11:54;

Arizona St. 84

No.	Player	S	Pts	FG	3FG	FT	OR	DR	TR	PF	Α	TO	Blk	Stl	Min	+/-
00	HORNE, DJ	G	25	7-11	4-6	7-9	0	6	6	1	3	0	0	2	29	20
10	COLLINS, FRANKIE	G	5	2-4	0-0	1-2	0	3	3	0	8	4	0	2	30	12
22	WASHINGTON, WARREN	F	12	5-6	0-0	2-5	2	2	4	2	0	1	1	0	25	18
23	BAGLEY, MARCUS	F	12	3-11	1-5	5-7	0	4	4	0	1	1	0	0	27	6
35	CAMBRIDGE, DEVAN	G	16	5-8	3-3	3-6	2	4	6	3	2	2	1	1	28	15
01	MUHAMMAD, LUTHER	G	4	1-2	0-0	2-2	1	1	2	3	1	2	0	1	15	3
02	NUNEZ, AUSTIN	G	5	2-4	1-3	0-0	2	2	4	3	2	1	0	0	14	1
14	BOAKYE, ENOCH	С	3	1-1	0-0	1-2	0	0	0	3	0	1	0	0	6	-4
24	BRENNAN, DUKE	F	0	0-0	0-0	0-0	0	1	1	0	0	0	1	0	5	4
32	GAFFNEY, ALONZO	F	2	0-1	0-0	2-2	1	3	4	5	1	4	0	2	20	5
	TEAM						3	3	6	0		0				
	TOTALS		84	26-48	9-17	23-35	11	29	40	20	18	16	3	8	199	

Game	26-48	54.2%	9-17	52.9%	23-35	65.7%
2nd Half	11-23	48%	4-8	50%	11-20	55%
1st Half	15-25	60%	5-9	56%	12-15	80%
Shooting By Period Period	FG	FG%	3FG	3FG%	FT	FT%

Last FG: 2nd-00:44 Largest lead: By 35 at Technical Fouls: #14 BOAKYE,E @ 2nd - 11:54;

Game Notes: Officials: Michael Irving, Eric Curry, Kelly Pfelfer Attendance: 8826

Start Time: 02:00 AM

Score	18t	2nd	TOT
NAU	22	46	68
ASU	47	37	84

NAU led for 0:00. A8U led for 38:68. Game was tied for 0:0. Times tied: 1 Lead Changes: 0

Points	NAU	ASU
In the Paint	22	30
Off Turns	19	14
2nd Chance	4	17
Fast Break	8	22
Bench	23	14
Per Poss	0.971	1.254
	31/70	38/67

Official Box Score **Tarleton St. vs Arizona St.**

Game Totals -- Final Statistics November 08, 2022 at Desert Financial Arena



Tarleton St. 59

No.	Player	S	Pts	FG	3FG	FT	OR	DR	TR	PF	Α	TO	Blk	Stl	Min	+/-
01	MCDAVID, NOAH	G	4	2-5	0-1	0-0	0	1	1	4	2	3	0	4	22	9
03	BOGUES, SHAMIR	G	8	2-6	0-0	4-7	1	6	7	4	2	5	0	2	39	1
04	GATKUOTH, MARENG	G	0	0-3	0-3	0-0	0	1	1	1	0	0	0	0	6	
13	DANIEL, SHAKUR	G	10	3-6	0-1	4-5	0	3	3	2	2	3	1	2	38	-12
23	SMITH, JAKORIE	F	16	4-10	1-3	7-10	2	5	7	4	2	3	1	1	27	-1
00	BROWN, ROD	F	0	0-0	0-0	0-0	0	1	1	1	0	1	0	0	3	-6
05	WILLIAMS, LUE	G	9	3-11	1-4	2-4	1	2	3	5	1	2	0	1	26	
14	HOPKINS, JAVONTAE	G	8	3-9	0-0	2-2	0	4	4	1	0	0	1	1	20	-4
25	RUSHIN, COREYOUN	F	4	2-3	0-0	0-4	1	3	4	1	0	0	1	0	10	4
44	ARCHIBALD , TYDAN	G	0	0-2	0-2	0-0	0	2	2	4	1	0	0	1	9	0
	TEAM						4	2	6	1		0				
	TOTALS		59	19-55	2-14	19-32	9	30	39	28	10	17	4	12	200	

Game	19-55	34.5%	2-14	14.3%	19-32	59.4%
2nd Half	8-26	31%	2-7	29%	12-20	60%
1st Half	11-29	38%	0-7	00%	7-12	58%
Shooting By Period Period	FG	FG%	3FG	3FG%	FT	FT%

Last FG: 2nd-03:17 Largest lead: By 12 at Technical Fouls: #0 TEAM, @ 1st - 04:43; #23 SMITH,J @ 2nd - 10:46; #03 BOGUES,S @ 2nd -03:51;

Arizona St. 62

No.	Player	S	Pts	FG	3FG	FT	OR	DR	TR	PF	Α	TO	Blk	Stl	Min	+/-
00	HORNE, DJ	G	8	2-7	0-3	4-7	2	6	8	2	3	3	0	1	30	11
10	COLLINS, FRANKIE	G	21	8-24	4-11	1-4	0	3	3	4	4	6	1	3	37	7
22	WASHINGTON, WARREN	F	1	0-0	0-0	1-2	2	1	3	5	0	2	2	0	13	-8
23	BAGLEY, MARCUS	F	13	4-11	2-4	3-6	2	2	4	0	2	4	1	0	30	2
35	CAMBRIDGE, DEVAN	G	3	1-7	0-2	1-3	4	6	10	3	0	3	4	1	24	-7
01	MUHAMMAD, LUTHER	G	0	0-0	0-0	0-0	0	1	1	1	1	0	0	0	6	-1
02	NUNEZ, AUSTIN	G	2	1-1	0-0	0-0	0	0	0	1	0	1	0	0	3	-4
04	CAMBRIDGE JR., DESMOND	G	4	1-5	0-3	2-2	1	4	5	3	0	0	1	2	15	1
14	BOAKYE, ENOCH	С	0	0-0	0-0	0-0	0	2	2	0	0	0	0	0	2	5
15	OLMSTED, JOHN	F	1	0-0	0-0	1-2	0	0	0	0	0	0	0	0	2	-1
24	BRENNAN, DUKE	F	4	2-3	0-0	0-0	3	0	3	4	0	1	0	1	9	-1
32	GAFFNEY, ALONZO	F	5	2-4	0-1	1-3	0	6	6	4	0	1	2	0	29	11
	TEAM						6	3	9	0		0				
	TOTALS		62	21-62	6-24	14-29	20	34	54	27	10	21	11	8	200	

Shooting By Period Period	FG	FG%	3FG	3FG%	FT	FT%
1st Half	9-27	33%	4-12	33%	10-18	56%
2nd Half	12-35	34%	2-12	17%	4-11	36%
Game	21-62	33.9%	6-24	25.0%	14-29	48.3%

Last FG: 2nd-00:07 Largest lead: By 4 at Technical Fouls: #32 GAFFNEY,A @ 2nd - 03:51;

<u>Game Notes:</u>
Officials: **David Hall, Deldre Carr, Chad Shepherd**Attendance: **6304**

Start Time: 12:00 AM

Score	1st	2nd	TOT
TSU	29	30	59
ASU	32	30	62

TSU led for 28:57. ASU led for 4:11. Game was tied for 0:0.
Times tied: 6 Lead Changes: 7

Points	TSU	ASU
In the Paint	32	28
Off Turns	22	11
2nd Chance	8	12
Fast Break	10	20
Bench	21	16
Per Poss	0.776 29/76	0.827 28/75

YEAR-BY-YEAR RESULTS

2022-23: 12-3/3-1 2021-22: 14-17/10-10 (8) 2020-21: 11-14/7-10 (9) 2019-20: 20-11/11-7 (T-3)* 2018-19: 23-11/12-6 (2)/NCAA 2017-18: 20-12/8-10 (T-8)/NCAA 2016-17: 15-18/7-11 (8) 2015-16: 15-17/5-13 (11) 2014-15: 18-16/9-9 (T-5)/NIT 2013-14: 21-12/10-8 (T-5)/NCAA 2012-13: 22-13/9-9 (T-6)/NIT 2011-12: 10-21/6-12 (10) 2010-11: 12-19/4-14 (10) 2009-10: 22-11/12-6 (2)/NIT 2008-09: 25-10/11-7 (T-3)/NCAA 2007-08: 21-13/9-9 (T-5)/NIT
2005-06: 11-17/5-13 (T-8)
2004-05: 18-14/7-11 (T-6)/NIT
2003-04: 10-17/4-14 (10)
2002-03: 20-12/11-7 (4)/NCAA
2001-02: 14-15/7-11 (7)/NIT
2000-01: 13-16/5-13 (T-6)
1999-00: 19-13/10-8 (T-4)/NIT
1998-99: 14-16/6-12 (9)
1997-98: 18-14/8-10 (T-5)/NIT
1996-97: 10-20/2-16 (10)
1995-96: 11-16/6-12 (8)
1994-95: 24-9/12-6 (3)/NCAA!
1993-94: 15-13/10-8 (T-4)/NIT
1992-93: 18-10/11-7 (T-3)/NIT
1991-92: 19-14/9-9 (T-5)/NIT
1990-91: 20-10/10-8 (T-3)/NCAA
1989-90: 15-16/6-12 (T-7)/NIT
1988-89: 12-16/5-13 (7)
1987-88: 13-16/6-12 (7)
1986-87: 11-17/6-12 (T-8)
1985-86: 14-14/8-10 (T-5)
1984-85: 12-16/7-11 (7)
1983-84: 13-15/8-10 (T-5)
1982-83: 19-14/12-6 (T-3)/NIT
1981-82: 13-14/8-10 (T-6)
1980-81: 24-4/16-2 (2)/NCAA
1000 01.21 7/10 2 (2)/110/17

1979-80: 22-7/15-3 (2)/NCAA
1978-79: 16-14/7-11 (T-6)
1977-78: 13-14/6-8 (T-4)
1976-77: 15-13/6-8 (5)
1975-76: 17-10/ 5-9 (T-6)
1974-75: 25-4/12-2 (T-1) NCAA
1973-74: 18-9/9-5 (T-2)
1972-73: 19-9/10-4 (1) NCAA
1971-72: 18-8/9-5 (T-2)
1970-71: 16-10/8-6 (4)
1969-70: 4-22/2-12 (8)
1968-69: 11-15/4-6 (T-5)
1967-68: 11-17/4-6 (T-4)
1966-67: 5-21/1-9 (6)
1965-66: 12-14/3-7 (6)
1964-65: 13-14/4-6 (5)
1963-64: 16-11/7-3 (T-1) NCAA
1962-63: 26-3/9-1 (1) NCAA
1961-62: 23-4/10-0 (1) NCAA
1960-61: 23-6/9-1 (T-1) NCAA
1959-60: 16-7/7-3 (T-2)
1958-59: 17-9/7-3 (T-1)
1957-58:13-13/8-2 (1) NCAA
1956-57: 10-15/4-6 (4)
1955-56: 10-16/5-7 (6)
1954-55: 10-14/8-4 (T-3)
1953-54: 5-18/3-9 (T-6)
1952-53: 13-12/10-4 (T-2)
1951-52: 8-16/6-8 (T-4)
1950-51: 9-16/6-10 (7)
1949-50: 12-14/10-6 (4)
1948-49: 12-17/4-12 (9)
1947-48: 13-11/8-7 (3)
1946-47: 7-13/6-11 (7)
1945-46: 12-16/6-8 (5)
1944-45: 5-9/3-5 (4)
1943-44: 12-2/12-2 (1)
1942-43: 10-9/6-6 (5)
1941-42:10-10/10-6 (3)
1940-41: 8-11/6-9 (5)
1939-40: 8-13/7-11 (5)
1938-39: 13-13/11-11 (3)
1937-38: 11-12/9-9 (3)
1001 00.11 1210-3 (0)

1936-37: 8-12/7-11 (6) 1935-36: 12-14/11-7 (2) 1934-35: 8-11/3-9 (6) 1933-34: 9-11/8-10 (4) 1932-33: 13-12/7-9 (5) 1931-32: 7-12/4-8 (5) 1930-31: 12-6/8-4 (1) 1929-30: 6-11/3-10 (5) 1928-29:5-12 1927-28: 10-5/7-1 (1) 1926-27:4-8 1925-26: 9-3/4-1 (1) 1924-25: 11-6/9-5 (1) 1923-24: 3-9/1-4 (4) 1922-23: 8-4/4-0 (1) 1921-22:10-1/9-1 1920-21:11-3/8-2 1919-20: 5-3/4-2 1918-19: 3-4/3-3 1917-18: 14-4/12-4 1916-17: 0-1/0-1 1915-16: (No Team) 1914-15: 2-2/1-1 1913-14: 6-5/5-3 1912-13: 3-3/2-2 1911-12: 8-2/7-1

^{*2019-20} Season shortened due to COVID-19

2022-23 SUN DEVIL MEN'S BASKETBALL ROSTER

#	NAME	POS.	HT.	YR.	HOMETOWN/HIGH SCHOOL
0	DJ Horne	G	6-1	Jr.	Raleigh, NC / Cary
1	Luther Muhammad	G	6-3	R-Sr	. Newark, NJ / Hudson Catholic
2	Austin Nunez	G	6-2	Fr.	Garden Ridge, TX / Wagner
4	Desmond Cambridge J	r. G	6-4	5th	Nashville, TN / Hun School of Princeton
5	Jamiya Neal	F-G	6-6	So.	Toledo, OH / Hillcrest Prep (PHX)
10	Frankie Collins	G	6-1	So.	Sacramento, CA / Coronado (NV)
11	Bobby Hurley	G	6-0	So.	Scottsdale, AZ / Notre Dame Prep
12	Micah Burno	G	6-0	Sr.	Scottsdale, AZ / Chaparral
14	Enoch Boakye	C	6-10	So.	Brampton, ON (Canada) / George Harris Prep
15	John Olmsted	F	6-10	Sr.	Morenci, AZ / Morenci
20	Cade Ronzone	G	6-2	Jr.	Oakland, CA / Bishop O'Dowd
22	Warren Washington	F	7-0	Sr.	Escondido, CA / Mission Hills (San Marcos, CA)
23	Marcus Bagley	F	6-8	So.	Phoenix, AZ / Sheldon (CA)
24	Duke Brennan	F	6-10	Fr.	Gilbert, AZ / Hillcrest Prep (PHX)
25	Jordan Williams	G	5-10	So.	Los Angeles, CA / Arizona Compass
32	Alonzo Gaffney	F-C	6-9	Sr.	Cleveland, OH / Brewster Academy
33	Malcolm Flaggs	G	6-6	Fr.	Chandler, AZ / Hillcrest Prep (PHX)
35	Devan Cambridge	G	6-6	Sr.	Nashville, TN / Hillcrest Prep
43	Austin Ronzone	G	6-1	Jr.	Oakland, CA / Bishop O'Dowd

SUN DEVIL MEN'S BASKETBALL COACHING STAFF

Bobby Hurley, Head Coach - 8th Season Jermaine Kimbrough, Associate Head Coach - 2nd Season George Aramide, Assistant Coach - 2nd Season Brandon Rosenthal, Assistant Coach - First Season Nick Irvin, Special Assistant to Head Coach - First Season

PRONUNCIATIONS

DJ Horne - horn

Jamiya Neal - Juh-MY-uh

Enoch Boakye - EEE-knock BEAU-ah-chee

Devan Cambridge - Devin

2022-23 SUN DEVIL AND OPPONENT HIGHS AND LOWS

SUN DEVIL SEASON HIGHS

POINTS: 91 vs. San Diego (12/18/22)

FG MADE: 32 vs. #20 Michigan at Las Vegas (11/17/22)

FG ATTEMPT: 69 vs. #5 Arizona (12/31/22)

FG PERCENTAGE: .604 vs. #20 Michigan (11/17/22)

3PT MADE: 14 vs. San Diego (12/18/22)

3PT ATT: 30 vs. San Diego (12/18/22)

3PT PCT: .579/11-19 vs. #20 Michigan (11/17/22)

FREE THROWS MADE: 23 vs. Grambling (11/22/22)/NAU (11/10/22)

FREE THROW ATTEMPTS: 35 vs. NAU (11/10/22)

FREE THROW PCT: .882 (15-17) at Texas Southern (11/13/22)

REBOUNDS: 54 vs. Tarleton State (11/7/22)

ASSISTS: 21 vs. San Diego (12/18/22) and Grambling (11/22/22)

STEALS: 14 at Colorado (12/1/22)

BLOCKS: 11 vs. Tarleton State (11/7/22)

TURNOVERS: 21 vs. Tarleton State (11/7/22)

FOULS: 27 vs. Tarleton State (11/7/22)

SUN DEVIL SEASON LOWS

POINTS: 60 (three times, vs. #5 Arizona, at USF, at Colorado)

FG MADE: 19 at San Francisco (12/21/22)

FG ATTEMPTS: 48 vs. Northern Arizona (11/10/22)

FG PERCENTAGE: .279 at San Francisco (12/21/22)

3PT MADE: 3 vs. #5 Arizona (12/31/22)

3PT ATT: 17 vs. Wazzu (1/5/23) and NAU (11/10/22)

3PT PCT: .111/3-27 vs. #5 Arizona (12/31/22)

FREE THROWS MADE: 7 vs. #5 Arizona (12/31/22); at CU (12/1/22)

FREE THROW ATTEMPTS: 10 vs. #5 Arizona (12/31/22)

FREE THROW PCT: .483/14-29 vs. Tarleton State (11/7/22)

REBOUNDS: 32 vs. Washington State (1/5/23)

ASSISTS: 8 at San Francisco (12/21/22) STEALS: 2 vs. Alcorn State (11/27/22)

BLOCKS: 1 (twice

TURNOVERS: three times (#5 UA, at USF, at SMU)

FOULS: 14 vs. Alcorn State (11/21/22)

SUN DEVIL INDIVIDUAL HIGHS

POINTS: 25 by DJ Horne vs. Northern Arizona (11/10/22)

FG MADE: 9, Warren Washington vs. Washington State (1/6/23)

FG ATTEMPTS: 24., Frankie Collins vs. Tarleton State (11/17/22)

FG % (7 MADE): .875/7-8 Devan Cambridge vs. Grambling (11/22/22)

3 PT FG: 5 by Des Cambridge (twice)

3 PT ATT: 11 (twice)

3 PT FG % (3 MADE): 3-3 by Devan Cambridge vs. NAU

FREE THROWS: 8 (three times)

FT ATT: 10 twice by Frankie Collins (Grambling/VCU)

FT% (8 MADE): 8-8 by Warren Washington vs. San Diego (11/18/22)

REBOUNDS: 14, Warren Washington at Texas Southern (11/13/22)

ASSISTS: 11, Frankie Collins vs. San Diego (12/18/22)

STEALS: 5, Desmond Cambridge vs. Stanford (12/4/22)

BLOCKS: 5, Warren Washington vs. San Diego (12/18/22)

TURNOVERS: 6, Frankie Collins vs. Tarleton (11/7/22)

FOULED OUT: 5 times

OPPONENT SEASON HIGHS

POINTS: 97 at San Francisco (12/21/22)

FG MADE: 32 at San Francisco (12/21/22)

FG ATTEMPTS: 70 by Alcorn State (11/27/22)

FG PERCENTAGE: .571 (32-of-56) at San Francisco (12/21/22)

3PT MADE: 15 at San Francisco (12/21/22)

3PT ATT: 32 by Washington State (1/5/23)

3PT PCT: .517 (15-of-29) at San Francisco (12/21/22)

FREE THROWS MADE: 24 by #5 Arizona (12/31/22)

FREE THROW ATTEMPTS: 32 by Tarleton State (11/7/22)

FREE THROW PCT: .944 (17-of-18) by VCU (11/16/22)

REBOUNDS: 50 at Texas Southern (11/13/22)

ASSISTS: 22 at San Francisco (12/21/22)

STEALS: 12 by Tarleton State (11/7/22)

BLOCKS: 6 by four teams

TURNOVERS: 20 at Colorado (12/1/22)

FOULS: 28 by Tarleton State (11/7/22)

OPPONENT SEASON LOWS

POINTS: 49 by Grambling (11/22/22)

FG MADE: 17 by Grambling (11/22/22)

FG ATTEMPTS: 51 by VCU at Brooklyn (11/16/22)

FG PERCENTAGE: .266/17-64 by Grambling (11/22/22)

3PT MADE: 1 by Grambling (11/22/22)

3PT ATT: 13 by Grambling (11/22/22)

3PT PCT: .077/1-13 by Grambling (11/22/22)

FREE THROWS MADE: 5 by San Diego (12/18/22)

FREE THROW ATTEMPTS: 9 by Washington State (1/5/23)

FREE THROW PCT: .368/7-19 at Texas Southern (11/13/22)

REBOUNDS: 23 by Northern Arizona (11/10/22)

ASSISTS: 8 by San Diego/Grambling

STEALS: 4 by #5 Arizona/Creighton/VCU

BLOCKS: 0 by Michigan

TURNOVERS: 8 by Creighton/Michigan

FOULS: 13 by Michigan

OPPONENT INDIVIDUAL HIGHS

POINTS: 26, Khalil Shabazz at San Francisco (12/21/22)

FG MADE: 8, three players

FG ATTEMPTS: 18, Zhuric Phelps at SMU (12/7/22)

FG % (7 MADE): 8-11/.727 by Fredrick King of Creighton

3 PT FG: 5 (three times)

3 PT ATT: 11, Khalil Shabazz at San Francisco (12/21/22)

3 PT FG % (3 MADE): 2-2 (twice)

FREE THROWS: 7, Jakorie Smith of Tarleton State (11/7/22)

FT ATT: 7, Jakorie Smith of Tarleton State (11/7/22)

FT% (6 MADE): Brandon Johns of VCU (11/16/22)

REBOUNDS: 12 (four times)

ASSISTS: 9, Ryan Nembhard of Creighton (12/12/22)

STEALS: 4, Noah McDavid of Tarleton State (11/7/22)

BLOCKS: 5 by Frederick King of Creighton (12/12/22)

TURNOVERS: 6, Kerr Kriisa of #5 Arizona (12/31/22)

FOULED OUT: 8 times

#0 HORNE, DJ

				Tota	al	3-Point	ers	Free tl	hrows	F	Rebo	und	5							
Opponent	Date	GS	MIN	FG-FGA	PCT	3FG-3FGA	PCT	FT-FTA	PCT	OFF	DEF	TOT	AVG	PF	Α	то	BLK	STL	PTS	AVG
Tarleton St.	11/07/2022	*	30:31	2-7	.286	0-3	.000	4-7	.571	2	6	8	8.0	2	3	3	0	1	8	8.0
Northern Ariz.	11/10/2022	*	28:49	7-11	.636	4-6	.667	7-9	.778	0	6	6	7.0	1	3	0	0	2	25	16.5
at Texas Southern	11/13/2022		29:00	3-12	.250	1-5	.200	2-2	1.000	1	6	7	7.0	2	2	0	0	0	9	14.0
vs VCU	11/16/2022	*	35:55	3-15	.200	2-9	.222	4-4	1.000	1	6	7	7.0	3	2	3	0	0	12	13.5
vs Michigan	11/17/2022	*	26:31	8-14	.571	3-5	.600	0-0	.000	0	4	4	6.4	0	2	0	0	1	19	14.6
Grambling	11/22/2022	*	25:07	6-11	.545	3-7	.429	0-0	.000	1	3	4	6.0	3	3	1	0	0	15	14.7
Alcorn	11/27/2022	*	30:16	1-8	.125	0-6	.000	2-2	1.000	0	1	1	5.3	1	5	2	0	0	4	13.1
at Colorado	12/01/2022	*	26:03	4-12	.333	0-5	.000	0-1	.000	0	5	5	5.3	4	6	0	0	3	8	12.5
Stanford	12/04/2022	*	27:41	2-8	.250	0-2	.000	3-4	.750	0	2	2	4.9	0	2	2	1	0	7	11.9
at SMU	12/07/2022	*	30:02	6-10	.600	4-6	.667	6-6	1.000	1	6	7	5.1	1	4	2	0	3	22	12.9
vs Creighton	12/12/2022	*	28:38	5-14	.357	1-5	.200	1-2	.500	0	3	3	4.9	3	2	0	0	1	12	12.8
San Diego	12/18/2022	*	24:49	3-11	.273	3-8	.375	1-3	.333	0	3	3	4.8	1	1	1	0	1	10	12.6
at San Francisco	12/21/2022	*	28:48	4-15	.267	2-7	.286	2-2	1.000	0	2	2	4.5	4	1	0	0	3	12	12.5
Arizona	12/31/2022	*	34:38	3-11	.273	1-5	.200	0-0	.000	0	5	5	4.6	0	1	1	1	4	7	12.1
Washington St.	01/05/2023	*	31:03	6-14	.429	0-6	.000	0-0	.000	0	2	2	4.4	2	2	1	0	1	12	12.1
Totals		14	437:51	63-173	.364	24-85	.282	32-42	.762	6	60	66	4.4	27	39	16	2	20	182	12.1

Player Averages

Games Played	Minutes/ game	Points/ game	FG Pct	3FG Pct	FT Pct	Rebounds/ game	Assists/ game	Turnovers/ game	Assist/Turnover ratio	Steals/ game	Blocks/ game
15	29.2	12.1	36.4	28.2	76.2	4.4	2.6	1.1	2.4	1.3	0.1

#1 MUHAMMAD, Luther

				Tota	al	3-Point	ers	Free ti	hrows		Rebo	unds	5							
Opponent	Date	GS	MIN	FG-FGA	PCT	3FG-3FGA	PCT	FT-FTA	PCT	OFF	DEF	тот	AVG	PF	Α	то	BLK	STL	PTS	AVG
Tarleton St.	11/07/2022		06:04	0-0	.000	0-0	.000	0-0	.000	0	1	1	1.0	1	1	0	0	0	0	0.0
Northern Ariz.	11/10/2022		14:42	1-2	.500	0-0	.000	2-2	1.000	1	1	2	1.5	3	1	2	0	1	4	2.0
at Texas Southern	11/13/2022		20:00	3-8	.375	0-2	.000	2-2	1.000	0	2	2	1.7	0	0	1	0	2	8	4.0
vs VCU	11/16/2022		07:13	0-3	.000	0-1	.000	0-0	.000	0	1	1	1.5	1	0	0	0	0	0	3.0
vs Michigan	11/17/2022		21:49	4-5	.800	0-0	.000	5-5	1.000	0	2	2	1.6	0	0	0	0	0	13	5.0
Grambling	11/22/2022		10:34	1-3	.333	0-1	.000	6-6	1.000	0	1	1	1.5	0	1	0	0	0	8	5.5
Alcorn	11/27/2022		07:54	0-3	.000	0-2	.000	1-2	.500	0	0	0	1.3	2	1	0	0	0	1	4.9
at Colorado	12/01/2022		15:53	2-5	.400	0-1	.000	0-0	.000	2	1	3	1.5	1	0	1	0	2	4	4.8
Stanford	12/04/2022		11:50	1-5	.200	0-2	.000	1-2	.500	0	2	2	1.6	0	0	0	0	0	3	4.6
at SMU	12/07/2022		09:20	0-3	.000	0-2	.000	0-0	.000	1	0	1	1.5	0	2	0	0	0	0	4.1
vs Creighton	12/12/2022		03:51	2-3	.667	0-1	.000	0-0	.000	0	1	1	1.5	1	0	0	0	0	4	4.1
San Diego	12/18/2022		11:26	2-4	.500	1-1	1.000	0-0	.000	0	0	0	1.3	1	1	1	0	0	5	4.2
at San Francisco	12/21/2022		14:53	1-8	.125	0-2	.000	1-2	.500	0	2	2	1.4	0	0	0	0	0	3	4.1
Arizona	12/31/2022		12:19	2-6	.333	0-1	.000	0-0	.000	0	1	1	1.4	1	0	0	0	1	4	4.1
Washington St.	01/05/2023		08:57	3-4	.750	1-1	1.000	2-2	1.000	1	0	1	1.3	0	0	0	0	0	9	4.4
Totals		0	176:45	22-62	.355	2-17	.118	20-23	.870	5	15	20	1.3	11	7	5	0	6	66	4.4

Games Played	Minutes/ game	Points/ game	FG Pct	3FG Pct	FT Pct	Rebounds/ game	Assists/ game	Turnovers/ game	Assist/Turnover ratio	Steals/ game	Blocks/ game
15	11.8	4.4	35.5	11.8	87.0	1.3	0.5	0.3	1.4	0.4	0.0

#2 NUNEZ, Austin

				Tot	al	3-Point	ers	Free th	rows		Rebo	und	5							
Opponent	Date	GS	MIN	FG-FGA	PCT	3FG-3FGA	PCT	FT-FTA	PCT	OFF	DEF	тот	AVG	PF	Α	то	BLK	STL	PTS	AVG
Tarleton St.	11/07/2022		02:58	1-1	1.000	0-0	.000	0-0	.000	0	0	0	0.0	1	0	1	0	0	2	2.0
Northern Ariz.	11/10/2022		14:12	2-4	.500	1-3	.333	0-0	.000	2	2	4	2.0	3	2	1	0	0	5	3.5
at Texas Southern	11/13/2022		20:00	3-6	.500	2-4	.500	0-0	.000	1	3	4	2.7	4	1	2	0	0	8	5.0
vs VCU	11/16/2022		24:26	4-7	.571	2-2	1.000	0-0	.000	0	0	0	2.0	1	0	2	0	0	10	6.3
vs Michigan	11/17/2022		22:02	6-10	.600	3-5	.600	0-0	.000	0	1	1	1.8	1	2	0	0	1	15	8.0
Grambling	11/22/2022		13:53	0-2	.000	0-2	.000	0-0	.000	0	0	0	1.5	1	1	1	0	1	0	6.7
Alcorn	11/27/2022		09:54	0-1	.000	0-1	.000	3-4	.750	0	1	1	1.4	1	0	2	0	0	3	6.1
at Colorado	12/01/2022	*	24:45	1-7	.143	0-4	.000	2-3	.667	0	0	0	1.3	3	0	1	0	3	4	5.9
Stanford	12/04/2022		11:12	1-4	.250	0-3	.000	0-0	.000	0	0	0	1.1	1	0	1	0	0	2	5.4
at SMU	12/07/2022		07:01	0-1	.000	0-1	.000	0-0	.000	0	1	1	1.1	2	0	2	0	0	0	4.9
vs Creighton	12/12/2022		20:46	4-7	.571	2-2	1.000	0-0	.000	0	1	1	1.1	3	0	0	0	0	10	5.4
San Diego	12/18/2022		17:35	1-4	.250	1-2	.500	0-0	.000	1	3	4	1.3	1	1	4	0	0	3	5.2
at San Francisco	12/21/2022		19:25	1-5	.200	0-3	.000	0-0	.000	1	0	1	1.3	5	2	1	0	1	2	4.9
Arizona	12/31/2022		17:16	1-2	.500	0-0	.000	0-0	.000	0	0	0	1.2	1	1	1	0	0	2	4.7
Washington St.	01/05/2023		12:22	1-1	1.000	0-0	.000	0-0	.000	1	0	1	1.2	2	2	1	0	1	2	4.5
Totals		1	237:47	26-62	.419	11-32	.344	5-7	.714	6	12	18	1.2	30	12	20	0	7	68	4.5

Player Averages

Games Played	Minutes/ game	Points/ game	FG Pct	3FG Pct	FT Pct	Rebounds/ game	Assists/ game	Turnovers/ game	Assist/Turnover ratio	Steals/ game	Blocks/ game
15	15.9	4.5	41.9	34.4	71.4	1.2	0.8	1.3	0.6	0.5	0.0

#4 CAMBRIDGE JR., Desmond

" + CAPIDICIDE	· - , · · · ·				_			I =		1 .				1						
				Tota	al	3-Pointe	ers	Free th	nrows		Rebo	und	5							
Opponent	Date	GS	MIN	FG-FGA	PCT	3FG-3FGA	PCT	FT-FTA	PCT	OFF	DEF	тот	AVG	PF	Α	то	BLK	STL	PTS	AVG
Tarleton St.	11/07/2022		15:09	1-5	.200	0-3	.000	2-2	1.000	1	4	5	5.0	3	0	0	1	2	4	4.0
at Texas Southern	11/13/2022	*	23:00	1-7	.143	0-4	.000	0-0	.000	1	0	1	3.0	0	3	0	0	1	2	3.0
vs VCU	11/16/2022	*	19:23	5-10	.500	0-3	.000	0-1	.000	1	2	3	3.0	4	1	0	0	2	10	5.3
vs Michigan	11/17/2022	*	26:51	6-12	.500	4-8	.500	4-4	1.000	0	1	1	2.5	2	0	2	0	1	20	9.0
Grambling	11/22/2022	*	25:28	1-6	.167	1-5	.200	0-0	.000	0	2	2	2.4	2	1	0	2	0	3	7.8
Alcorn	11/27/2022	*	24:50	4-11	.364	1-6	.167	0-1	.000	0	3	3	2.5	2	3	3	2	0	9	8.0
at Colorado	12/01/2022	*	29:15	4-12	.333	3-8	.375	0-0	.000	0	3	3	2.6	2	5	3	0	4	11	8.4
Stanford	12/04/2022	*	23:21	6-12	.500	2-7	.286	5-6	.833	0	5	5	2.9	4	3	1	0	5	19	9.8
at SMU	12/07/2022	*	26:40	2-11	.182	2-7	.286	0-0	.000	2	2	4	3.0	2	2	0	1	2	6	9.3
vs Creighton	12/12/2022	*	18:00	7-11	.636	5-7	.714	0-0	.000	1	4	5	3.2	4	1	1	0	0	19	10.3
San Diego	12/18/2022	*	28:06	8-14	.571	5-11	.455	2-3	.667	0	5	5	3.4	0	1	0	1	2	23	11.5
Arizona	12/31/2022	*	22:16	3-12	.250	1-7	.143	0-0	.000	1	1	2	3.3	5	0	1	0	0	7	11.1
Washington St.	01/05/2023	*	31:03	4-6	.667	2-4	.500	3-4	.750	0	5	5	3.4	2	3	2	0	1	13	11.2
Totals		12	313:22	52-129	.403	26-80	.325	16-21	.762	7	37	44	3.4	32	23	13	7	20	146	11.2

Games Played	Minutes/ game	Points/ game	FG Pct	3FG Pct	FT Pct	Rebounds/ game	Assists/ game	Turnovers/ game	Assist/Turnover ratio	Steals/ game	Blocks/ game
13	24.1	11.2	40.3	32.5	76.2	3.4	1.8	1.0	1.8	1.5	0.5

#5 NEAL, Jamiya

				Tota	al	3-Point	ers	Free t	hrows		Rebo	und	5							
Opponent	Date	GS	MIN	FG-FGA	PCT	3FG-3FGA	PCT	FT-FTA	PCT	OFF	DEF	тот	AVG	PF	Α	то	BLK	STL	PTS	AVG
Grambling	11/22/2022		11:03	1-3	.333	0-0	.000	1-2	.500	0	2	2	2.0	2	3	1	0	1	3	3.0
Alcorn	11/27/2022		16:15	0-2	.000	0-2	.000	2-3	.667	0	3	3	2.5	0	4	2	1	1	2	2.5
at Colorado	12/01/2022		22:32	2-3	.667	0-1	.000	2-3	.667	0	3	3	2.7	3	1	3	0	0	6	3.7
Stanford	12/04/2022		21:56	2-3	.667	1-1	1.000	2-4	.500	0	2	2	2.5	3	1	2	0	1	7	4.5
at SMU	12/07/2022		16:23	1-2	.500	0-1	.000	0-0	.000	0	2	2	2.4	1	3	0	0	0	2	4.0
vs Creighton	12/12/2022		20:30	3-7	.429	0-2	.000	0-0	.000	0	3	3	2.5	1	2	1	0	1	6	4.3
San Diego	12/18/2022		10:29	3-7	.429	1-3	.333	0-0	.000	0	4	4	2.7	1	0	0	0	0	7	4.7
at San Francisco	12/21/2022	*	22:56	4-8	.500	1-3	.333	2-2	1.000	1	4	5	3.0	2	0	1	0	0	11	5.5
Arizona	12/31/2022		11:44	0-2	.000	0-2	.000	0-0	.000	0	0	0	2.7	0	0	0	0	1	0	4.9
Washington St.	01/05/2023		11:16	1-5	.200	1-3	.333	0-0	.000	0	0	0	2.4	1	3	0	0	2	3	4.7
Totals		1	165:04	17-42	.405	4-18	.222	9-14	.643	1	23	24	2.4	14	17	10	1	7	47	4.7

Player Averages

Games Played	Minutes/ game	Points/ game	FG Pct	3FG Pct	FT Pct	Rebounds/ game	Assists/ game	Turnovers/ game	Assist/Turnover ratio	Steals/ game	Blocks/ game
10	16.5	4.7	40.5	22.2	64.3	2.4	1.7	1.0	1.7	0.7	0.1

#10 COLLINS, Frankie

				Tota	al	3-Point	ers	Free th	rows	ı	Rebo	unds	5							
Opponent	Date	GS	MIN	FG-FGA	PCT	3FG-3FGA	PCT	FT-FTA	PCT	OFF	DEF	тот	AVG	PF	Α	то	BLK	STL	PTS	AVG
Tarleton St.	11/07/2022	*	37:02	8-24	.333	4-11	.364	1-4	.250	0	3	3	3.0	4	4	6	1	3	21	21.0
Northern Ariz.	11/10/2022	*	30:34	2-4	.500	0-0	.000	1-2	.500	0	3	3	3.0	0	8	4	0	2	5	13.0
at Texas Southern	11/13/2022	*	36:00	7-14	.500	1-3	.333	8-9	.889	1	7	8	4.7	0	3	5	1	1	23	16.3
vs VCU	11/16/2022	*	31:38	4-9	.444	0-2	.000	7-10	.700	0	6	6	5.0	3	4	3	0	3	15	16.0
vs Michigan	11/17/2022	*	17:55	2-5	.400	0-0	.000	0-0	.000	1	2	3	4.6	4	5	4	0	2	4	13.6
Grambling	11/22/2022	*	25:33	1-4	.250	1-2	.500	8-10	.800	0	6	6	4.8	0	7	2	0	0	11	13.2
Alcorn	11/27/2022	*	30:48	3-6	.500	1-2	.500	4-5	.800	0	5	5	4.9	3	5	1	0	0	11	12.9
Stanford	12/04/2022	*	27:30	5-11	.455	1-4	.250	0-0	.000	0	4	4	4.8	3	5	5	0	2	11	12.6
at SMU	12/07/2022	*	30:34	3-9	.333	0-2	.000	5-6	.833	0	1	1	4.3	2	5	2	1	1	11	12.4
vs Creighton	12/12/2022	*	28:24	1-12	.083	1-3	.333	2-5	.400	2	3	5	4.4	1	6	2	0	1	5	11.7
San Diego	12/18/2022	*	28:57	5-9	.556	2-2	1.000	0-0	.000	2	3	5	4.5	2	11	2	0	4	12	11.7
at San Francisco	12/21/2022	*	31:24	3-16	.188	0-3	.000	2-7	.286	4	2	6	4.6	2	3	2	0	0	8	11.4
Arizona	12/31/2022	*	21:47	6-12	.500	0-3	.000	0-2	.000	0	5	5	4.6	4	6	1	0	1	12	11.5
Washington St.	01/05/2023	*	27:38	2-5	.400	0-0	.000	2-3	.667	0	7	7	4.8	4	2	2	0	0	6	11.1
Totals		14	405:44	52-140	.371	11-37	.297	40-63	.635	10	57	67	4.8	32	74	41	3	20	155	11.1

Games Played	Minutes/ game	Points/ game	FG Pct	3FG Pct	FT Pct	Rebounds/ game	Assists/ game	Turnovers/ game	Assist/Turnover ratio	Steals/ game	Blocks/ game
14	29.0	11.1	37.1	29.7	63.5	4.8	5.3	2.9	1.8	1.4	0.2

#11 HURLEY, Bobby

				Tota	al	3-Pointe	ers	Free th	rows	R	ebou	ınds						
Opponent	Date	GS	MIN	FG-FGA	PCT	3FG-3FGA	PCT	FT-FTA	PCT	OFF D	EF T	OT A	VG	PF .	A TC	BLK	STL P	TS AVG
vs Michigan	11/17/2022		02:26	0-0	.000	0-0	.000	0-1	.000	0	0	0	0.0	0	0 0	0	0	0.0
Grambling	11/22/2022		03:29	1-4	.250	1-2	.500	0-0	.000	1	0	1 (0.5	0	0 1	0	0	3 1.5
Totals		0	05:55	1-4	.250	1-2	.500	0-1	.000	1	0	1 (0.5	0	0 1	0	0	3 1.5

Player Averages

Games Played	Minutes/ game	Points/ game	FG Pct	3FG Pct	FT Pct	Rebounds/ game	Assists/ game	Turnovers/ game	Assist/Turnover ratio	Steals/ game	Blocks/ game
2	3.0	1.5	25.0	50.0	0.0	0.5	0.0	0.5	0.0	0.0	0.0

#12 BURNO, Micah

				Tota	al	3-Point	ers	Free th	rows	R	Rebo	unds					
Opponent	Date	GS	MIN	FG-FGA	PCT	3FG-3FGA	PCT	FT-FTA	PCT	OFF I	DEF	TOT AVG	PF A	\ TO	BLK	STL I	PTS AVG
vs Michigan	11/17/2022		02:26	0-0	.000	0-0	.000	1-2	.500	0	1	1 1.0	0 () 2	0	0	1 1.0
Grambling	11/22/2022		03:29	0-0	.000	0-0	.000	0-0	.000	0	0	0 0.5	1 (0	0	0	0 0.5
at San Francisco	12/21/2022		01:34	0-0	.000	0-0	.000	0-0	.000	1	0	1 0.7	0 1	L 0	0	0	0 0.3
Totals		0	07:29	0-0	.000	0-0	.000	1-2	.500	1	1	2 0.7	1 1	L 2	0	0	1 0.3

Games Played	Minutes/ game	Points/ game	FG Pct	3FG Pct	FT Pct	Rebounds/ game	Assists/ game	Turnovers/ game	Assist/Turnover ratio	Steals/ game	Blocks/ game
3	2.5	0.3	0.0	0.0	50.0	0.7	0.3	0.7	0.5	0.0	0.0

#14 BOAKYE, Enoch

				Tot	al	3-Pointe	ers	Free th	rows	ı	Rebo	unds	5							
Opponent	Date	GS	MIN	FG-FGA	PCT	3FG-3FGA	PCT	FT-FTA	PCT	OFF	DEF	тот	AVG	PF	Α	то	BLK	STL I	PTS	AVG
Tarleton St.	11/07/2022		01:36	0-0	.000	0-0	.000	0-0	.000	0	2	2	2.0	0	0	0	0	0	0	0.0
Northern Ariz.	11/10/2022		05:34	1-1	1.000	0-0	.000	1-2	.500	0	0	0	1.0	3	0	1	0	0	3	1.5
at Texas Southern	11/13/2022		07:00	0-1	.000	0-0	.000	0-0	.000	0	0	0	0.7	3	0	1	0	1	0	1.0
Alcorn	11/27/2022		01:52	1-1	1.000	0-0	.000	0-0	.000	0	1	1	0.8	1	0	0	1	0	2	1.3
at Colorado	12/01/2022		02:30	0-1	.000	0-0	.000	0-0	.000	1	1	2	1.0	0	0	0	0	0	0	1.0
Stanford	12/04/2022		01:37	0-0	.000	0-0	.000	0-0	.000	0	0	0	0.8	0	0	0	0	0	0	0.8
at SMU	12/07/2022		00:28	0-0	.000	0-0	.000	0-0	.000	0	1	1	0.9	0	0	0	0	0	0	0.7
San Diego	12/18/2022		00:59	0-0	.000	0-0	.000	0-0	.000	0	0	0	0.8	0	0	0	0	0	0	0.6
at San Francisco	12/21/2022		06:43	0-0	.000	0-0	.000	1-2	.500	1	0	1	0.8	0	0	0	0	0	1	0.7
Totals		0	28:19	2-4	.500	0-0	.000	2-4	.500	2	5	7	0.8	7	0	2	1	1	6	0.7

Player Averages

Games Played	Minutes/ game	Points/ game	FG Pct	3FG Pct	FT Pct	Rebounds/ game	Assists/ game	Turnovers/ game	Assist/Turnover ratio	Steals/ game	Blocks/ game
9	3.1	0.7	50.0	0.0	50.0	0.8	0.0	0.2	0.0	0.1	0.1

#15 OLMSTED, John

<i>"</i>	, ,																		
				Tota	al	3-Pointe	ers	Free th	rows		Rebo	unds	5						
Opponent	Date	GS	MIN	FG-FGA	PCT	3FG-3FGA	PCT	FT-FTA	PCT	OFF	DEF	TOT	AVG	PF .	A TO) BLK	STL	PTS	AVC
Tarleton St.	11/07/2022		02:29	0-0	.000	0-0	.000	1-2	.500	0	0	0	0.0	0	0 (0	0	1	1.0
vs Michigan	11/17/2022		02:53	0-0	.000	0-0	.000	0-0	.000	0	0	0	0.0	0	0 () 1	0	0	0.5
Grambling	11/22/2022		02:05	0-0	.000	0-0	.000	0-0	.000	0	1	1	0.3	2	0 (0	0	0	0.3
Alcorn	11/27/2022		00:24	0-0	.000	0-0	.000	0-0	.000	0	1	1	0.5	0	0 (0	0	0	0.3
San Diego	12/18/2022		00:59	0-0	.000	0-0	.000	0-0	.000	0	0	0	0.4	0	0 (0	0	0	0.2
Totals		0	08:49	0-0	.000	0-0	.000	1-2	.500	0	2	2	0.4	2	0 () 1	0	1	0.2

Player Averages

Games Played	Minutes/ game	Points/ game	FG Pct	3FG Pct	FT Pct	Rebounds/ game	Assists/ game	Turnovers/ game	Assist/Turnover ratio	Steals/ game	Blocks/ game
5	1.8	0.2	0.0	0.0	50.0	0.4	0.0	0.0	0.0	0.0	0.2

#20 RONZONE, Cade

				Tot	al	3-Pointe	ers	Free th	rows	Reb	ounds						
Opponent	Date	GS	MIN	FG-FGA	PCT	3FG-3FGA	PCT	FT-FTA	PCT	OFF DEF	TOT	AVG	PF A	TO	BLK	STL	PTS AVG
Grambling	11/22/2022		01:24	0-0	.000	0-0	.000	1-2	.500	0 0	0	0.0	0 0	0	0	0	1 1.0
Totals		0	01:24	0-0	.000	0-0	.000	1-2	.500	0 0	0	0.0	0 0	0	0	0	1 1.0

Games Played	Minutes/ game	Points/ game	FG Pct	3FG Pct	FT Pct	Rebounds/ game	Assists/ game	Turnovers/ game	Assist/Turnover ratio	Steals/ game	Blocks/ game
1	1.4	1.0	0.0	0.0	50.0	0.0	0.0	0.0	0.0	0.0	0.0

#22 WASHINGTON, Warren

				Tot	al	3-Point	ers	Free tl	nrows		Rebo	unds	5							
Opponent	Date	GS	MIN	FG-FGA	PCT	3FG-3FGA	PCT	FT-FTA	PCT	OFF	DEF	тот	AVG	PF	Α	то	BLK	STL	PTS	AVG
Tarleton St.	11/07/2022	*	12:30	0-0	.000	0-0	.000	1-2	.500	2	1	3	3.0	5	0	2	2	0	1	1.0
Northern Ariz.	11/10/2022	*	25:32	5-6	.833	0-0	.000	2-5	.400	2	2	4	3.5	2	0	1	1	0	12	6.5
at Texas Southern	11/13/2022	*	29:00	4-10	.400	0-0	.000	2-2	1.000	5	9	14	7.0	2	0	1	4	0	10	7.7
vs VCU	11/16/2022	*	22:27	3-4	.750	0-0	.000	0-0	.000	1	3	4	6.3	5	2	1	1	1	6	7.3
vs Michigan	11/17/2022	*	21:54	2-3	.667	0-0	.000	0-0	.000	3	5	8	6.6	2	1	0	2	1	4	6.6
Grambling	11/22/2022	*	18:56	4-4	1.000	0-0	.000	3-5	.600	2	5	7	6.7	3	3	1	2	1	11	7.3
Alcorn	11/27/2022	*	20:53	5-5	1.000	0-0	.000	4-6	.667	2	5	7	6.7	1	1	0	2	0	14	8.3
at Colorado	12/01/2022	*	28:03	3-6	.500	0-0	.000	0-1	.000	1	5	6	6.6	1	4	2	1	1	6	8.0
Stanford	12/04/2022	*	31:12	3-4	.750	0-0	.000	1-2	.500	3	7	10	7.0	0	3	0	2	1	7	7.9
at SMU	12/07/2022	*	24:58	3-9	.333	0-0	.000	0-2	.000	4	3	7	7.0	3	1	1	1	1	6	7.7
vs Creighton	12/12/2022	*	19:04	2-4	.500	0-0	.000	3-5	.600	4	6	10	7.3	4	0	3	2	0	7	7.6
San Diego	12/18/2022	*	29:31	5-7	.714	0-0	.000	8-8	1.000	2	4	6	7.2	2	2	1	5	1	18	8.5
at San Francisco	12/21/2022	*	19:58	1-2	.500	0-0	.000	0-2	.000	2	4	6	7.1	0	0	2	1	0	2	8.0
Arizona	12/31/2022	*	26:15	3-4	.750	0-0	.000	0-0	.000	1	6	7	7.1	2	4	0	3	0	6	7.9
Washington St.	01/05/2023	*	27:57	9-10	.900	0-0	.000	0-1	.000	0	2	2	6.7	3	4	2	1	1	18	8.5
Totals		15	358:09	52-78	.667	0-0	.000	24-41	.585	34	67	101	6.7	35	25	17	30	8	128	8.5

Player Averages

Games Played	Minutes/ game	Points/ game	FG Pct	3FG Pct	FT Pct	Rebounds/ game	Assists/ game	Turnovers/ game	Assist/Turnover ratio	Steals/ game	Blocks/ game
15	23.9	8.5	66.7	0.0	58.5	6.7	1.7	1.1	1.5	0.5	2.0

#24 BRENNAN, Duke

				Tot	al	3-Pointe	ers	Free th	nrows	F	Rebo	unds	;							
Opponent	Date	GS	MIN	FG-FGA	PCT	3FG-3FGA	PCT	FT-FTA	PCT	OFF	DEF	тот	AVG	PF	Α	то	BLK	STL	PTS	AVG
Tarleton St.	11/07/2022		08:52	2-3	.667	0-0	.000	0-0	.000	3	0	3	3.0	4	0	1	0	1	4	4.0
Northern Ariz.	11/10/2022		05:25	0-0	.000	0-0	.000	0-0	.000	0	1	1	2.0	0	0	0	1	0	0	2.0
at Texas Southern	11/13/2022		12:00	0-0	.000	0-0	.000	1-2	.500	1	1	2	2.0	2	0	0	0	1	1	1.7
vs VCU	11/16/2022		09:54	1-2	.500	0-0	.000	3-4	.750	2	1	3	2.3	1	0	2	1	0	5	2.5
vs Michigan	11/17/2022		15:44	2-2	1.000	0-0	.000	0-0	.000	0	0	0	1.8	4	0	1	1	0	4	2.8
Grambling	11/22/2022		09:51	1-1	1.000	0-0	.000	0-0	.000	1	1	2	1.8	2	0	0	1	0	2	2.7
Alcorn	11/27/2022		13:15	2-3	.667	0-0	.000	2-2	1.000	0	4	4	2.1	1	0	0	1	0	6	3.1
at Colorado	12/01/2022		06:48	0-0	.000	0-0	.000	0-2	.000	0	1	1	2.0	3	0	0	1	0	0	2.8
Stanford	12/04/2022		07:03	0-1	.000	0-0	.000	0-0	.000	2	2	4	2.2	1	0	2	1	1	0	2.4
at SMU	12/07/2022		11:16	3-6	.500	0-0	.000	0-0	.000	3	1	4	2.4	2	0	1	0	0	6	2.8
vs Creighton	12/12/2022		04:39	0-0	.000	0-0	.000	0-0	.000	0	0	0	2.2	0	0	0	0	0	0	2.5
San Diego	12/18/2022		06:36	0-0	.000	0-0	.000	0-2	.000	0	1	1	2.1	3	0	0	0	0	0	2.3
at San Francisco	12/21/2022		18:55	3-3	1.000	0-0	.000	6-8	.750	5	1	6	2.4	1	0	0	0	1	12	3.1
Arizona	12/31/2022		14:45	2-3	.667	0-0	.000	2-2	1.000	4	2	6	2.6	2	0	0	1	0	6	3.3
Washington St.	01/05/2023		10:07	1-2	.500	0-0	.000	1-2	.500	0	1	1	2.5	0	0	0	0	0	3	3.3
Totals		0	155:11	17-26	.654	0-0	.000	15-24	.625	21	17	38	2.5	26	0	7	8	4	49	3.3

Player Averages

Games Played	Minutes/ game	Points/ game	FG Pct	3FG Pct	FT Pct	Rebounds/ game	Assists/ game	Turnovers/ game	Assist/Turnover ratio	Steals/ game	Blocks/ game
15	10.3	3.3	65.4	0.0	62.5	2.5	0.0	0.5	0.0	0.3	0.5

#25 WILLIAMS, Jordan

				Tot	al	3-Pointe	ers	Free th	rows	Rel	ound	S					
Opponent	Date	GS	MIN	FG-FGA	PCT	3FG-3FGA	PCT	FT-FTA	PCT	OFF DE	F TOT	AVG	PF A	TO E	3LK S	TL P	TS AVG
Grambling	11/22/2022		03:29	0-0	.000	0-0	.000	0-0	.000	0	0 0	0.0	0 1	0	0	0	0.0
Totals		0	03:29	0-0	.000	0-0	.000	0-0	.000	0	0 0	0.0	0 1	0	0	0	0.0

Games Played	Minutes/ game	Points/ game	FG Pct	3FG Pct	FT Pct	Rebounds/ game	Assists/ game	Turnovers/ game	Assist/Turnover ratio	Steals/ game	Blocks/ game
1	3.5	0.0	0.0	0.0	0.0	0.0	1.0	0.0	1.0	0.0	0.0

#32 GAFFNEY, Alonzo

				Tota	al	3-Point	ers	Free tl	hrows		Rebo	unds	5							
Opponent	Date	GS	MIN	FG-FGA	PCT	3FG-3FGA	PCT	FT-FTA	PCT	OFF	DEF	тот	AVG	PF	Α	то	BLK	STL	PTS	AVG
Tarleton St.	11/07/2022		29:25	2-4	.500	0-1	.000	1-3	.333	0	6	6	6.0	4	0	1	2	0	5	5.0
Northern Ariz.	11/10/2022		20:01	0-1	.000	0-0	.000	2-2	1.000	1	3	4	5.0	5	1	4	0	2	2	3.5
at Texas Southern	11/13/2022	*	20:00	0-2	.000	0-1	.000	0-0	.000	0	2	2	4.0	1	1	1	2	0	0	2.3
vs VCU	11/16/2022		18:56	0-2	.000	0-1	.000	0-0	.000	1	3	4	4.0	0	1	0	0	1	0	1.8
vs Michigan	11/17/2022		13:03	0-0	.000	0-0	.000	0-0	.000	0	5	5	4.2	4	1	0	1	0	0	1.4
Grambling	11/22/2022		18:13	2-5	.400	1-2	.500	2-2	1.000	2	4	6	4.5	1	0	2	0	1	7	2.3
Alcorn	11/27/2022		21:39	3-4	.750	2-3	.667	2-2	1.000	1	2	3	4.3	1	1	0	2	1	10	3.4
at Colorado	12/01/2022		15:18	1-3	.333	1-3	.333	0-0	.000	0	1	1	3.9	2	0	0	0	1	3	3.4
Stanford	12/04/2022		06:59	0-2	.000	0-2	.000	0-0	.000	1	0	1	3.6	1	0	0	0	0	0	3.0
at SMU	12/07/2022		20:48	4-5	.800	1-1	1.000	0-0	.000	2	2	4	3.6	4	0	0	1	1	9	3.6
vs Creighton	12/12/2022		24:44	1-2	.500	1-2	.500	0-0	.000	0	4	4	3.6	1	1	1	0	0	3	3.5
San Diego	12/18/2022		10:57	0-2	.000	0-2	.000	0-0	.000	0	0	0	3.3	4	1	0	0	0	0	3.3
at San Francisco	12/21/2022		15:04	1-6	.167	1-5	.200	0-0	.000	0	2	2	3.2	4	0	1	0	0	3	3.2
Arizona	12/31/2022		20:05	3-9	.333	1-5	.200	0-0	.000	1	2	3	3.2	2	1	3	0	0	7	3.5
Washington St.	01/05/2023		10:52	2-4	.500	0-1	.000	0-0	.000	2	0	2	3.1	2	0	0	0	1	4	3.5
Totals		1	266:03	19-51	.373	8-29	.276	7-9	.778	11	36	47	3.1	36	8	13	8	8	53	3.5

Player Averages

Games Played	Minutes/ game	Points/ game	FG Pct	3FG Pct	FT Pct	Rebounds/ game	Assists/ game	Turnovers/ game	Assist/Turnover ratio	Steals/ game	Blocks/ game
15	17.7	3.5	37.3	27.6	77.8	3.1	0.5	0.9	0.6	0.5	0.5

#35 CAMBRIDGE, Devan

				Tot	al	3-Point	ers	Free th	irows		Rebo	und	s							
Opponent	Date	GS	MIN	FG-FGA	PCT	3FG-3FGA	PCT	FT-FTA	PCT	OFF	DEF	тот	AVG	PF	Α	то	BLK	STL	PTS	AVG
Tarleton St.	11/07/2022	*	23:43	1-7	.143	0-2	.000	1-3	.333	4	6	10	10.0	3	0	3	4	1	3	3.0
Northern Ariz.	11/10/2022	*	28:06	5-8	.625	3-3	1.000	3-6	.500	2	4	6	8.0	3	2	2	1	1	16	9.5
at Texas Southern	11/13/2022	*	29:00	2-7	.286	1-4	.250	0-0	.000	0	1	1	5.7	3	1	2	1	1	5	8.0
vs VCU	11/16/2022	*	30:08	1-6	.167	1-3	.333	2-2	1.000	4	3	7	6.0	2	0	1	0	0	5	7.3
vs Michigan	11/17/2022	*	26:26	2-2	1.000	1-1	1.000	2-2	1.000	1	5	6	6.0	2	0	3	1	0	7	7.2
Grambling	11/22/2022	*	26:02	7-8	.875	0-1	.000	2-4	.500	1	2	3	5.5	1	1	1	1	0	16	8.7
Alcorn	11/27/2022	*	22:01	5-8	.625	2-3	.667	2-2	1.000	2	5	7	5.7	1	0	2	0	0	14	9.4
at Colorado	12/01/2022	*	28:53	7-12	.583	1-4	.250	3-3	1.000	1	3	4	5.5	1	0	0	1	0	18	10.5
Stanford	12/04/2022	*	29:40	5-7	.714	0-2	.000	2-2	1.000	0	3	3	5.2	3	1	3	0	1	12	10.7
at SMU	12/07/2022	*	22:30	5-6	.833	3-4	.750	0-0	.000	0	2	2	4.9	0	1	0	0	0	13	10.9
vs Creighton	12/12/2022	*	31:24	2-4	.500	1-2	.500	2-3	.667	5	5	10	5.4	3	1	1	1	0	7	10.5
San Diego	12/18/2022	*	29:36	4-8	.500	1-1	1.000	4-6	.667	7	4	11	5.8	2	3	1	1	0	13	10.8
at San Francisco	12/21/2022	*	20:20	1-5	.200	1-3	.333	3-5	.600	1	2	3	5.6	3	1	2	0	1	6	10.4
Arizona	12/31/2022	*	18:55	2-8	.250	0-4	.000	5-6	.833	0	2	2	5.4	5	0	2	1	0	9	10.3
Washington St.	01/05/2023	*	28:45	2-5	.400	1-2	.500	2-3	.667	1	5	6	5.4	1	2	1	0	1	7	10.1
Totals		15	395:29	51-101	.505	16-39	.410	33-47	.702	29	52	81	5.4	33	13	24	12	6	151	10.1

Player Averages

Games Played	Minutes/ game	Points/ game	FG Pct	3FG Pct	FT Pct	Rebounds/ game	Assists/ game	Turnovers/ game	Assist/Turnover ratio	Steals/ game	Blocks/ game
15	26.4	10.1	50.5	41.0	70.2	5.4	0.9	1.6	0.5	0.4	0.8

#43 RONZONE, Austin

	Total			al	3-Pointe	ers	Free th	rows	Re	ebo	unds						
Opponent	Date	GS	MIN	FG-FGA	PCT	3FG-3FGA	PCT	FT-FTA	PCT	OFF D	EF	TOT AVG	PF /	\ T(BLK	STL	PTS AVG
Grambling	11/22/2022		01:24	0-0	.000	0-0	.000	0-0	.000	0	0	0.0	0 () 1	L 0	0	0 0.0
Totals		0	01:24	0-0	.000	0-0	.000	0-0	.000	0	0	0.0	0 () 1	L 0	0	0.0

Games	Minutes/	Points/	FG	3FG	FT	Rebounds/	Assists/	Turnovers/	Assist/Turnover ratio	Steals/	Blocks/
Played	game	game	Pct	Pct	Pct	game	game	game		game	game
	1.4	0.0	0.0	0.0	0.0	0.0	0.0	1.0	0.0	0.0	0.0



Page 1/10 **as of Dec 17, 2022**

BOAKYE, Enoch

				Field G	oals	3-Poir	F-Thr	ows		Rebo	unds	5						Sco	ring	
SEASON	TEAM	GP-GS	MIN/AVG	FG-FGA	FG%	3FG-3FGA	3FG%	FT-FTA	FT%	OFF	DEF	тот	AVG	PF-FO	Α	то	BLK	STL	PTS	AVG
2021-22	ASU	31-3	382/12.3	28-53	.528	0-0	.000	7-23	.304	36	72	108	3.5	58-1	7	24	29	1	63	2.0
2022-23	ASU	9-0	28/3.1	2-4	.500	0-0	.000	2-4	.500	2	5	7	0.8	7-0	0	2	1	1	6	0.7
TOTA	AL	40-3	410/10.3	30-57	.526	0-0	.000	9-27	.333	38	77	115	2.9	65-1	7	26	30	2	69	1.7

Single Game in		
Statistic	Value	
Points	9	vs Loyola Chicago 11/26/21, at California 01/02/22
Rebounds	9	at California 01/02/22
Assists	1	7 times
Steals	1	at Creighton 12/14/21, at Texas Southern 11/13/22
Blocks	3	vs Washington St. 12/01/21, vs Southern California 02/03/22, vs Stanford 03/09/22
FG Made	4	at California 01/02/22
FG Attempts	6	at California 01/02/22
FT Made	3	vs Loyola Chicago 11/26/21
FT Attempts	3	vs Utah 01/17/22, vs Loyola Chicago 11/26/21



BRENNAN, Duke

		Field Goals	3-Point	F-Throws	Rebounds		Scoring
SEASON TEAM	GP-GS MIN/AV	FG-FGA FG%	3FG-3FGA 3FG%	FT-FTA FT%	OFF DEF TOT AVG	PF-FO A TO BLK STL	PTS AVG
2022-23 ASU	15-0 155/10.	3 17-26 .654	0-0 .000	15-24 .625	21 17 38 2.5	26-0 0 7 8 4	49 3.3
TOTAL	15-0 155/10.	3 17-26 .654	0-0 .000	15-24 .625	21 17 38 2.5	26-0 0 7 8 4	49 3.3

Single Game Highs

Statistic	Value	
Points	12	at San Francisco 12/21/22
Rebounds	6	at San Francisco 12/21/22, vs Arizona 12/31/22
Steals	1	4 times
Blocks	1	8 times
FG Made	3	at SMU 12/07/22, at San Francisco 12/21/22
FG Attempts	6	at SMU 12/07/22
FT Made	6	at San Francisco 12/21/22
FT Attempts	8	at San Francisco 12/21/22

BURNO, Micah

	Field Goals				Goals	3-Poi	F-Thr		Rebo	5			Scoring							
SEASON	TEAM	GP-GS	MIN/AVG	FG-FGA	FG%	3FG-3FGA	3FG%	FT-FTA	FT%	OFF	DEF	тот	AVG	PF-FO	Α	то	BLK	STL	PTS	AVG
2019-20	ASU	5-0	6/1.2	0-0	.000	0-0	.000	0-0	.000	0	0	0	0.0	1-0	0	1	0	1	0	0.0
2020-21	ASU	6-0	12/2.1	0-2	.000	0-0	.000	0-0	.000	0	0	0	0.0	2-0	0	0	0	0	0	0.0
2021-22	ASU	7-0	7/1.0	1-1	1.000	0-0	.000	0-0	.000	0	2	2	0.3	1-0	0	1	0	0	2	0.3
2022-23	ASU	3-0	7/2.5	0-0	.000	0-0	.000	1-2	.500	1	1	2	0.7	1-0	1	2	0	0	1	0.3
ТОТ	AL	21-0	33/1.6	1-3	.333	0-0	.000	1-2	.500	1	3	4	0.2	5-0	1	4	0	1	3	0.1

Statistic	Value	
Points	2	vs California 03/03/22
Rebounds	2	vs Oregon St. 02/19/22
Assists	1	at San Francisco 12/21/22
Steals	1	vs Rider 11/17/19
FG Made	1	vs California 03/03/22
FG Attempts	1	at Southern California 02/17/21, vs Oregon 03/11/21, vs California 03/03/22
FT Made	1	vs Michigan 11/17/22
FT Attempts	2	vs Michigan 11/17/22



CAMBRIDGE, Devan

				Field G	oals	3-Point		F-Throws			Rebo	unds							Sco	ring
SEASON	TEAM	GP-GS	MIN/AVG	FG-FGA	FG%	3FG-3FGA	3FG%	FT-FTA	FT%	OFF	DEF	TOT	AVG	PF-FO	Α	то	BLK	STL	PTS	AVG
2019-20	AUB	31-0	408/13.2	49-115	.426	27-79	.342	5-18	.278	20	51	71	2.3	34-0	4	22	11	12	130	4.2
2020-21	AUB	27-19	683/25.3	86-229	.376	41-143	.287	28-48	.583	28	69	97	3.6	46-0	20	37	15	24	241	8.9
2021-22	AUB	33-14	646/19.6	66-164	.402	19-86	.221	24-36	.667	56	62	118	3.6	55-0	21	23	10	18	175	5.3
2022-23	ASU	15-15	395/26.4	51-101	.505	16-39	.410	33-47	.702	29	52	81	5.4	33-1	13	24	12	6	151	10.1
TOTAL FO	R ASU	15-15	395/26.4	51-101	.505	16-39	.410	33-47	.702	29	52	81	5.4	33-1	13	24	12	6	151	10.1
TOTA	AL.	106-48	2133/20.1	252-609	.414	103-347	.297	90-149	.604	133	234	367	3.5	168-1	58	106	48	60	697	6.6

Single Game Highs

Siligle Gaille Highs		
Statistic	Value	
Points	26	vs South Carolina 01/22/20
Rebounds	11	vs San Diego 12/18/22
Assists	3	at Baylor 01/30/21, at South Fla. 11/19/21, vs San Diego 12/18/22
Steals	3	vs Gonzaga 11/27/20, at Georgia 01/13/21, vs Georgia 02/02/21
Blocks	5	at Georgia 01/13/21
FG Made	10	vs South Carolina 01/22/20
FG Attempts	17	vs Tennessee 02/27/21
3FG Made	7	vs LSU 02/08/20
3FG Attempts	11	vs South Alabama 12/04/20
FT Made	5	vs Arizona 12/31/22
FT Attempts	8	vs Saint Joseph's 11/26/20

CAMBRIDGE JR., Desmond

				Field Go	als	3-Poi	nt	F-Thro	ws		Rebo	unds	,						Scor	ring
SEASON	TEAM	GP-GS	MIN/AVG	FG-FGA	FG%	3FG-3FGA	3FG%	FT-FTA	FT%	OFF	DEF	TOT	AVG	PF-FO	Α	то	BLK	STL	PTS	AVG
2017-18	BRN	27-27	809/30.0	160-399	.401	68-203	.335	80-104	.769	25	97	122	4.5	77-6	33	39	27	29	468	17.3
2018-19	BRN	30-30	860/28.7	162-436	.372	76-239	.318	71-92	.772	15	100	115	3.8	71-2	28	52	52	30	471	15.7
2020-21	Nevada	26-26	813/31.3	147-359	.409	69-198	.348	62-69	.899	10	106	116	4.5	68-2	63	53	14	26	425	16.3
2021-22	Nevada	30-29	978/32.6	178-409	.435	87-235	.370	42-59	.712	25	129	154	5.1	55-2	55	56	34	51	485	16.2
2022-23	ASU	13-12	313/24.1	52-129	.403	26-80	.325	16-21	.762	7	37	44	3.4	32-1	23	13	7	20	146	11.2
TOTAL F	OR ASU	13-12	313/24.1	52-129	.403	26-80	.325	16-21	.762	7	37	44	3.4	32-1	23	13	7	20	146	11.2
тот	ΓAL	126-124	3774/30.0	699-1732	.404	326-955	.341	271-345	.786	82	469	551	4.4	303-13	202	213	134	156	1995	15.8

Statistic	Value	
Points	36	vs Colorado St. 02/08/22
Rebounds	11	vs Fresno St. 01/17/21
Assists	5	5 times
Steals	5	vs Stanford 12/04/22
Blocks	5	vs Stony Brook 12/08/18
FG Made	13	vs Colorado St. 02/08/22
FG Attempts	24	vs Cornell 02/09/18
3FG Made	7	6 times
3FG Attempts	13	7 times
FT Made	13	at Columbia 02/23/18
FT Attempts	17	at Columbia 02/23/18



COLLINS, Frankie

				Field G	oals	3-Point		F-Throws			Rebo	unds							Scoring		
SEASON	TEAM	GP-GS	MIN/AVG	FG-FGA	FG%	3FG-3FGA	3FG%	FT-FTA	FT%	OFF	DEF	TOT	AVG	PF-FO	Α	то	BLK	STL	PTS	AVG	
2021-22	Mich	31-1	338/10.9	35-82	.427	3-18	.167	15-34	.441	7	46	53	1.7	35-0	43	35	2	12	88	2.8	
2022-23	ASU	14-14	406/29.0	52-140	.371	11-37	.297	40-63	.635	10	57	67	4.8	32-0	74	41	3	20	155	11.1	
TOTAL FO	R ASU	14-14	406/29.0	52-140	.371	11-37	.297	40-63	.635	10	57	67	4.8	32-0	74	41	3	20	155	11.1	
TOTA	۱L	45-15	744/16.5	87-222	.392	14-55	.255	55-97	.567	17	103	120	2.7	67-0	117	76	5	32	243	5.4	

Single Game Highs

Statistic	Value	
Points	23	at Texas Southern 11/13/22
Rebounds	8	at Texas Southern 11/13/22
Assists	11	vs San Diego 12/18/22
Steals	4	vs San Diego 12/18/22
Blocks	1	5 times
FG Made	8	vs Tarleton St. 11/07/22
FG Attempts	24	vs Tarleton St. 11/07/22
3FG Made	4	vs Tarleton St. 11/07/22
3FG Attempts	11	vs Tarleton St. 11/07/22
FT Made	8	at Texas Southern 11/13/22, vs Grambling 11/22/22
FT Attempts	10	vs VCU 11/16/22, vs Grambling 11/22/22

GAFFNEY, Alonzo

				-																
				Field G	ioals	3-Point		F-Throws		Rebounds					Scoring					
SEASON	TEAM	GP-GS	MIN/AVG	FG-FGA	FG%	3FG-3FGA	3FG%	FT-FTA	FT%	OFF	DEF	TOT	AVG	PF-FO	Α	то	BLK	STL	PTS	AVG
2019-20	OSU	17-0	118/6.9	13-23	.565	1-6	.167	3-8	.375	5	19	24	1.4	21-1	2	12	4	1	30	1.8
2021-22	ASU	30-24	647/21.6	53-122	.434	15-49	.306	4-11	.364	37	70	107	3.6	98-5	26	14	38	13	125	4.2
2022-23	ASU	15-1	266/17.7	19-51	.373	8-29	.276	7-9	.778	11	36	47	3.1	36-1	8	13	8	8	53	3.5
TOTAL FO	R ASU	45-25	913/20.3	72-173	.416	23-78	.295	11-20	.550	48	106	154	3.4	134-6	34	27	46	21	178	4.0
TOTA	\L	62-25	1031/16.6	85-196	.434	24-84	.286	14-28	.500	53	125	178	2.9	155-7	36	39	50	22	208	3.4

Statistic	Value	
Points	15	vs Portland 11/09/21
Rebounds	9	vs North Florida 11/15/21
Assists	5	vs North Florida 11/15/21
Steals	2	5 times
Blocks	5	at Stanford 01/22/22
FG Made	7	vs Portland 11/09/21
FG Attempts	9	vs Portland 11/09/21, vs Arizona 12/31/22
3FG Made	3	vs Arizona 02/07/22
3FG Attempts	6	vs Arizona 02/07/22
FT Made	2	4 times
FT Attempts	4	vs UMass Lowell 11/10/19



HORNE, Dj

					als	3-Poir	nt	F-Throws			Rebo	unds							Scoring		
SEASON	TEAM	GP-GS	MIN/AVG	FG-FGA	FG%	3FG-3FGA	3FG%	FT-FTA	FT%	OFF	DEF	TOT	AVG	PF-FO	Α	TO	BLK	STL	PTS	AVG	
2019-20	ILS	31-24	758/24.4	101-226	.447	47-117	.402	22-29	.759	7	90	97	3.1	43-1	44	47	0	21	271	8.7	
2020-21	ILS	24-21	716/29.8	133-298	.446	61-144	.424	35-41	.854	6	83	89	3.7	56-0	65	56	4	35	362	15.1	
2021-22	ASU	30-28	898/29.9	134-341	.393	73-203	.360	35-39	.897	12	75	87	2.9	74-1	58	47	1	19	376	12.5	
2022-23	ASU	15-14	438/29.2	63-173	.364	24-85	.282	32-42	.762	6	60	66	4.4	27-0	39	16	2	20	182	12.1	
TOTAL FO	R ASU	45-42	1336/29.7	197-514	.383	97-288	.337	67-81	.827	18	135	153	3.4	101-1	97	63	3	39	558	12.4	
TOTA	AL.	100-87	2809/28.1	431-1038	.415	205-549	.373	124-151	.821	31	308	339	3.4	200-2	206	166	7	95	1191	11.9	

Single Game Highs

Single dame mgils		
Statistic	Value	
Points	34	vs UNI 02/27/21
Rebounds	8	vs UCLA 02/05/22, vs Tarleton St. 11/07/22
Assists	10	vs Greenville 12/02/20
Steals	5	vs UNI 12/31/19, vs UMass Lowell 11/28/20, vs Valparaiso 01/24/21
Blocks	1	7 times
FG Made	13	vs UNI 02/27/21
FG Attempts	23	vs UNI 02/27/21
3FG Made	6	vs Baylor 11/24/21
3FG Attempts	12	at Arizona 01/29/22, vs Stanford 03/09/22
FT Made	8	at Evansville 02/29/20
FT Attempts	9	vs Northern Ariz. 11/10/22

HURLEY, Bobby

	:			Field G	ioals	3-Point		F-Throws		Rebounds									Scoring		
SEASON	TEAM	GP-GS	MIN/AVG	FG-FGA	FG%	3FG-3FGA	3FG%	FT-FTA	FT%	OFF	DEF	тот	AVG	PF-FO	Α	то	BLK	STL	PTS	AVG	
2021-22	ASU	6-0	6/1.0	0-0	.000	0-0	.000	0-0	.000	0	0	0	0.0	0-0	0	0	0	0	0	0.0	
2022-23	ASU	2-0	6/3.0	1-4	.250	1-2	.500	0-1	.000	1	0	1	0.5	0-0	0	1	0	0	3	1.5	
TOT	4L	8-0	12/1.5	1-4	.250	1-2	.500	0-1	.000	1	0	1	0.1	0-0	0	1	0	0	3	0.4	

Single Came ingilis		
Statistic	Value	
Points	3	vs Grambling 11/22/22
Rebounds	1	vs Grambling 11/22/22
FG Made	1	vs Grambling 11/22/22
FG Attempts	4	vs Grambling 11/22/22
3FG Made	1	vs Grambling 11/22/22
3FG Attempts	2	vs Grambling 11/22/22
FT Attempts	1	vs Michigan 11/17/22



MUHAMMAD, Luther

					oals	3-Poii	nt	F-Thro	ws		Rebo	unds							Sco	ring
SEASON	TEAM	GP-GS	MIN/AVG	FG-FGA	FG%	3FG-3FGA	3FG%	FT-FTA	FT%	OFF	DEF	TOT	AVG	PF-FO	Α	то	BLK	STL	PTS	AVG
2018-19	OSU	34-28	904/26.6	83-222	.374	36-96	.375	56-74	.757	16	76	92	2.7	67-0	59	49	2	32	258	7.6
2019-20	OSU	30-28	748/24.9	62-162	.383	34-98	.347	51-60	.850	14	54	68	2.3	54-1	39	32	2	30	209	7.0
2021-22	ASU	30-11	579/19.3	58-186	.312	16-83	.193	24-29	.828	6	62	68	2.3	34-0	34	25	1	26	156	5.2
2022-23	ASU	15-0	177/11.8	22-62	.355	2-17	.118	20-23	.870	5	15	20	1.3	11-0	7	5	0	6	66	4.4
TOTAL FO	R ASU	45-11	756/16.8	80-248	.323	18-100	.180	44-52	.846	11	77	88	2.0	45-0	41	30	1	32	222	4.9
TOTA	AL	109-67	2408/22.1	225-632	.356	88-294	.299	151-186	.812	41	207	248	2.3	166-1	139	111	5	94	689	6.3

Single Game Highs

Single Game riigns		
Statistic	Value	
Points	24	at Nebraska 01/26/19
Rebounds	8	at Washington St. 02/12/22
Assists	6	vs Syracuse 11/28/18
Steals	4	at Northwestern 01/26/20
Blocks	1	5 times
FG Made	7	at Nebraska 01/26/19
FG Attempts	14	vs Portland 11/09/21
3FG Made	4	4 times
3FG Attempts	13	vs Syracuse 11/25/21
FT Made	8	vs Penn St. 02/07/19, vs Maryland 02/23/20
FT Attempts	8	4 times

NEAL, Jamiya

				Field G	oals	3-Poir	nt	F-Thr	ows		Rebo	unds	5						Sco	ring
SEASON	TEAM	GP-GS	MIN/AVG	FG-FGA	FG%	3FG-3FGA	3FG%	FT-FTA	FT%	OFF	DEF	тот	AVG	PF-FO	Α	то	BLK	STL	PTS	AVG
2021-22	ASU	30-0	438/14.6	20-84	.238	10-46	.217	11-16	.688	5	50	55	1.8	26-0	17	23	5	25	61	2.0
2022-23	ASU	10-1	165/16.5	17-42	.405	4-18	.222	9-14	.643	1	23	24	2.4	14-0	17	10	1	7	47	4.7
TOT	AL	40-1	603/15.1	37-126	.294	14-64	.219	20-30	.667	6	73	79	2.0	40-0	34	33	6	32	108	2.7

Single Gaine riight		
Statistic	Value	
Points	11	at San Francisco 12/21/22
Rebounds	6	at Utah 02/26/22
Assists	4	vs Alcorn 11/27/22
Steals	5	vs Arizona 02/07/22
Blocks	2	vs Southern California 02/03/22
FG Made	4	at San Francisco 12/21/22
FG Attempts	8	vs Washington St. 12/01/21, at San Francisco 12/21/22
3FG Made	2	vs North Florida 11/15/21, vs Baylor 11/24/21
3FG Attempts	5	vs Oregon St. 02/19/22
FT Made	4	vs Grand Canyon 12/09/21
FT Attempts	4	vs Grand Canyon 12/09/21, at Arizona 01/29/22, vs Stanford 12/04/22



Arizona St. Men's Basketball Individual Career Summaries All games

NUNEZ, Austin

				Field G	ioals	3-Poir	nt	F-Thr	ows	I	Rebo	unds	5						Sco	ring
SEASON	TEAM	GP-GS	MIN/AVG	FG-FGA	FG%	3FG-3FGA	3FG%	FT-FTA	FT%	OFF	DEF	тот	AVG	PF-FO	Α	то	BLK	STL	PTS	AVG
2022-23	ASU	15-1	238/15.9	26-62	.419	11-32	.344	5-7	.714	6	12	18	1.2	30-1	12	20	0	7	68	4.5
TOTA	\L	15-1	238/15.9	26-62	.419	11-32	.344	5-7	.714	6	12	18	1.2	30-1	12	20	0	7	68	4.5

Single Game Highs

Single Gaine Ingl		
Statistic	Value	
Points	15	vs Michigan 11/17/22
Rebounds	4	vs Northern Ariz. 11/10/22, at Texas Southern 11/13/22, vs San Diego 12/18/22
Assists	2	4 times
Steals	3	at Colorado 12/01/22
FG Made	6	vs Michigan 11/17/22
FG Attempts	10	vs Michigan 11/17/22
3FG Made	3	vs Michigan 11/17/22
3FG Attempts	5	vs Michigan 11/17/22
FT Made	3	vs Alcorn 11/27/22
FT Attempts	4	vs Alcorn 11/27/22

OLMSTED, John

				Field G	ioals	3-Poir	nt	F-Thr	ows		Rebo	unds	5				Scoring			
SEASON	TEAM	GP-GS	MIN/AVG	FG-FGA	FG%	3FG-3FGA	3FG%	FT-FTA	FT%	OFF	DEF	тот	AVG	PF-FO	Α	то	BLK	STL	PTS	AVG
2019-20	ASU	4-0	5/1.3	0-1	.000	0-0	.000	0-0	.000	1	2	3	0.8	0-0	1	0	0	0	0	0.0
2020-21	ASU	12-0	89/7.4	2-4	.500	0-0	.000	2-4	.500	4	12	16	1.3	13-0	2	1	1	0	6	0.5
2021-22	ASU	13-0	36/2.8	2-7	.286	0-3	.000	0-0	.000	1	7	8	0.6	5-0	2	1	1	0	4	0.3
2022-23	ASU	5-0	9/1.8	0-0	.000	0-0	.000	1-2	.500	0	2	2	0.4	2-0	0	0	1	0	1	0.2
тот	AL	34-0	139/4.1	4-12	.333	0-3	.000	3-6	.500	6	23	29	0.9	20-0	5	2	3	0	11	0.3

Single Game Highs

Statistic	Value	
Points	4	vs Arizona 02/07/22
Rebounds	5	vs Oregon St. 02/14/21
Assists	2	vs Washington 02/23/21
Blocks	1	vs Oregon 02/11/21, vs Oregon St. 02/19/22, vs Michigan 11/17/22
FG Made	2	vs Arizona 02/07/22
FG Attempts	3	at California 01/02/22
3FG Attempts	2	at California 01/02/22
FT Made	2	vs Oregon St. 02/14/21
FT Attempts	4	vs Oregon St. 02/14/21





Arizona St. Men's Basketball Individual Career Summaries All games

RONZONE, Austin

				Field G	ioals	3-Poir	nt	F-Thr	ows	ı	Rebo	unds							Scoring		
SEASON	TEAM	GP-GS	MIN/AVG	FG-FGA	FG%	3FG-3FGA	3FG%	FT-FTA	FT%	OFF	DEF	TOT.	AVG	PF-FO	A	то	BLK	STL	PTS A	٩VG	
2021-22	ASU	3-0	3/1.1	0-2	.000	0-1	.000	0-0	.000	0	1	1	0.3	0-0	0	0	0	0	0	0.0	
2022-23	ASU	1-0	1/1.4	0-0	.000	0-0	.000	0-0	.000	0	0	0	0.0	0-0	0	1	0	0	0	0.0	
TOT	٩L	4-0	5/1.2	0-2	.000	0-1	.000	0-0	.000	0	1	1	0.3	0-0	0	1	0	0	0	0.0	

Single Game Highs

Statistic	Value	
Rebounds	1	vs California 03/03/22
FG Attempts	2	vs Oregon St. 02/19/22
3FG Attempts	1	vs Oregon St. 02/19/22

RONZONE, Cade

				Field (Goals	3-Poir	nt	F-Thr	ows	F	Rebo	unds							Sco	ring
SEASON	TEAM	GP-GS	MIN/AVG	FG-FGA	FG%	3FG-3FGA	3FG%	FT-FTA	FT%	OFF	DEF	TOT	AVG	PF-FO	A	то	BLK	STL	PTS	AVG
2021-22	ASU	3-0	3/1.1	1-1	1.000	0-0	.000	0-0	.000	0	0	0	0.0	0-0	0	0	0	0	2	0.7
2022-23	ASU	1-0	1/1.4	0-0	.000	0-0	.000	1-2	.500	0	0	0	0.0	0-0	0	0	0	0	1	1.0
TOT	AL	4-0	5/1.2	1-1	1.000	0-0	.000	1-2	.500	0	0	0	0.0	0-0	0	0	0	0	3	0.8

Single Game Highs

Statistic	Value	
Points	2	vs California 03/03/22
FG Made	1	vs California 03/03/22
FG Attempts	1	vs California 03/03/22
FT Made	1	vs Grambling 11/22/22
FT Attempts	2	vs Grambling 11/22/22



Arizona St. Men's Basketball Individual Career Summaries All games

WASHINGTON, Warren

					Field G	oals	3-Poi	nt	F-Thro	ws		Rebo	unds							Sco	ring
SE	ASON	TEAM	GP-GS	MIN/AVG	FG-FGA	FG%	3FG-3FGA	3FG%	FT-FTA	FT%	OFF	DEF	TOT	AVG	PF-FO	Α	то	BLK	STL	PTS	AVG
20	20-21	Nevada	26-26	566/21.8	91-157	.580	0-1	.000	77-118	.653	45	108	153	5.9	78-5	19	38	17	10	259	10.0
20	21-22	Nevada	22-20	525/23.9	90-148	.608	0-0	.000	52-71	.732	51	94	145	6.6	57-1	19	29	27	8	232	10.5
20	22-23	ASU	15-15	358/23.9	52-78	.667	0-0	.000	24-41	.585	34	67	101	6.7	35-2	25	17	30	8	128	8.5
то	TAL F	OR ASU	15-15	358/23.9	52-78	.667	0-0	.000	24-41	.585	34	67	101	6.7	35-2	25	17	30	8	128	8.5
	TOT	AL	63-61	1449/23.0	233-383	.608	0-1	.000	153-230	.665	130	269	399	6.3	170-8	63	84	74	26	619	9.8

Single Game Highs

Statistic	Value	
Points	21	at Wyoming 01/22/21
Rebounds	14	at Texas Southern 11/13/22
Assists	4	at Colorado 12/01/22, vs Arizona 12/31/22, vs Washington St. 01/05/23
Steals	3	at Utah St. 02/26/21
Blocks	5	vs San Diego 12/18/22
FG Made	9	vs San Diego 11/12/21, vs Washington St. 01/05/23
FG Attempts	14	vs San Diego 11/12/21
3FG Attempts	1	at Grand Canyon 12/11/20
FT Made	9	vs Washington 11/24/21
FT Attempts	11	vs San Diego St. 03/12/21, vs Washington 11/24/21

WILLIAMS, Jordan

			Field G	oals	3-Poi	nt	F-Thr	ows	Rel	ounds	5					Scoring
SEASON TEA	M GP-GS	MIN/AVG	FG-FGA	FG%	3FG-3FGA	3FG%	FT-FTA	FT%	OFF DE	F TOT	AVG	PF-FO A	۲C) BLK	STL	PTS AVG
2022-23 AS	U 1-0	3/3.5	0-0	.000	0-0	.000	0-0	.000	0	0 0	0.0	0-0 1	. 0	0	0	0.0
TOTAL	1-0	3/3.5	0-0	.000	0-0	.000	0-0	.000	0	0	0.0	0-0 1	L O	0	0	0.0

Single Game Highs

Statistic	Value	
Assists	1	vs Grambling 11/22/22



HEAD COACH BOBBY HURLEY EIGHTH SEASON | DUKE '93

One of the most recognizable names in college basketball history became the 14th men's head coach of the Sun Devil program, as Vice President of Athletics Ray Anderson named 1992 NCAA Final Four Most Outstanding Player Bobby Hurley as the Sun Devil head coach on April 9, 2015. What has followed is aggressive scheduling, lots of fast-paced hoops, playing hard, several bigtime wins both home and away and back-to-back NCAA Tournaments for Arizona State for the first time since Byron Scott, Fat Lever and Alton Lister were

wearing Sparky on their short shorts (1980-81 to be exact). The 2020 NCAA Tournament was canceled but the Sun Devils were in position to notch their third straight appearance, a first for program in nearly 60 years.

In his seven seasons as head coach, Sun Devil Men's Basketball has matched its highest ranking in school history (third in the Associated Press Poll in December of 2017), notched its best two average attendances in history (10,603 in 2017-18 is the ASU record), reached the NCAA Tournament for just fourth time in 23 seasons in 2018 and then followed it with back-to-back appearances for the first time since 1980-81, notched its best two non-conference wins in school history (vs. No. 1 Kansas on Dec. 22, 2018 and at No. 2 Kansas on Dec. 10, 2017) and defeated two eventual 2018 No. 1 seeds in a span of a few weeks (Kansas and Xavier).

Following a three-year drought without a First or Second Team Pac-12 All-Conference selection, ASU has had at least one in each of the past five seasons under Hurley. Hurley has coached two Pac-12 Sixth Man of the Year winners in addition to the 2019 Pac-12 Freshman of the Year (Lu Dort). A pair of Sun Devils have been selected to the Pac-12 All-Tournament team and one was an All-Defensive Team selection during Hurley's tenure.

Coach Hurley's team continued to improve as the 2021-22 season progressed, as the Sun Devils ended the season winning seven of their final eight regular season games. Arizona State relied on their defense, allowing opponents to shoot only 40% from the field. This was the lowest mark since the 1971-72 season and third-best defensive effort in program history. Hurley added another signature win to his resume when the Sun Devils defeated No. 3 UCLA in triple overtime. It was the third time ASU had defeated a Top-3 team under Hurley. In the non-conference, the Maroon & Gold went on the road and defeated eventual NCAA Tournament participant Creighton. Rare Season sweeps of Oregon and Utah highlighted the Pac-12 Conference schedule.

The 2019-20 season saw ASU (20-11) post its first seven-game Pac-12 win streak since the 1980-81 team won 11 straight. The Sun Devils came back from 22 down (37-15) to beat Arizona, and took down eventual Pac-12 Champion and No. 14 Oregon at Desert Financial Arena in late February. ASU notched its third straight 20-win season for just the third time in program history. Not bad for a team picked to finish sixth in the annual preseason media poll.

Hurley in 2018-19 led ASU to a 23-11 overall mark and 12-6 in the Pac-12, good enough for second in the league for just fourth time in 41 years of Pac-10/12 play after being picked sixth in the preseason media poll. ASU defeated No. 1 Kansas on Dec. 22, the first win over No. 1 at home in program history and just the second all-time. ASU notched its first NCAA Tournament win since 2009 and posted 23 wins for just the eighth time in school history. Prior to its two straight appearances, ASU had made the NCAA Tournament three times in the previous 22 seasons (1996-2017). ASU averaged 80.04 points per game in 2017-18 and 2018-19, tops in the Pac-12. It had not made March Madness in back-to-back years since 1980-81, yet ASU was the only Pac-12 school to make the NCAAs in 2018 and 2019.

ASU had two-game sweeps of Arizona (first since 2008-09), Oregon State (first since 2009-10) and Cal (second straight). ASU beat No. 15 Mississippi State on Nov. 19 and Utah State on Nov. 21 to win the 2018

MGM Resorts Main Event at T-Mobile Arena, its second straight exempt tourney title after not winning one since November of 1994.

In 2017-18 ASU averaged a school-record 10,603 fans, as the 4,103 extra bodies from 2016-17 to 2017-18 was the second-best increase in all of college hoops. In the 2018-19 season 168,602 fans entered Wells Fargo Arena -- an average of 10,538, second-best in school history. ASU raced out to a 12-0 record and was the last undefeated team in the nation, topping eventual No. 1 seeds Xavier and Kansas that had the Sun Devils dribbling out the clock in in double-digit wins that they trailed at the half in both. The Sun Devils led the Pac-12 in scoring, as the senior trio of Tra Holder, Shannon Evans and Kodi Justice made Sun Devil hoops fun and fast.

His first season at ASU saw the Sun Devils notch eight top-100 RPI wins, including wins over SEC co-champion Texas A&M, Ohio Valley top seed Belmont and two Pac-12 NCAA Tournament teams (Oregon State and USC). ASU's strength of schedule was 23rd and its non-conference schedule was 13th. ASU earned comefrom-behind road wins against Creighton (79-77 on Dec. 2) and UNLV (66-56 on Dec. 16).

Hurley, an NCAA champion with Duke in 1991 and 1992, led Buffalo to a school record-matching 23 wins in 2014-15, its first Mid-American Conference title and a trip to the 2015 NCAA Tournament for the first time in school history. The Bulls fell to West Virginia in the second round, snapping an eight-game win streak that was Buffalo's longest in a decade. After going to Division I status in 1991-92, Buffalo averaged 12.9 wins in its 22 seasons prior to Hurley, but was 42-20 in his two years, which included playing 29 games on the road.

He coached the MAC Players of the Year in back-to-back seasons and led Buffalo to its first outright MAC East Division title in 2013-14. Buffalo went 10-7 on the road in 2014-15, including games at Kentucky and Wisconsin when it led at the half in both contests.

In 2013-14 Hurley was named a finalist for the Joe B. Hall Award, which is given to the nation's top first-year head coach. Javon McCrea was named the MAC Player of the Year and became UB's all-time leading scorer during his senior season as the Bulls won 19 games in Hurley's first year at the helm.

Hurley joined UB from the University of Rhode Island where he served as associate head coach under his brother Dan.

A first-team All-American in 1993, he is best remembered for arguably being the best point guard in NCAA history. Hurley led the Blue Devils to three Final Four appearances and consecutive national championships in 1991 and 1992, and set the NCAA record for career assists with 1,076.

He was selected seventh in 1993 by the Sacramento Kings and played five years in the NBA with the Kings and Vancouver Grizzles.

Hurley joined the Philadelphia 76ers as a scout in 2003 before venturing into private business. He was hired as an assistant coach at Wagner College in 2010 and spent two seasons with the Seahawks, playing a critical role in rebuilding the program. He helped lead Wagner to a 25-6 record during the 2011-12 season – its best record in school history – before joining Rhode Island, where he was associate head coach.

His father, Bob, Sr., is a legendary coach in the high school ranks, leading perennial power St. Anthony's to 26 state championships and more than 1,000 wins in 39 years of coaching. He was inducted into the Naismith Memorial Basketball Hall of Fame in 2010. Hurley's brother, Dan, is the head men's basketball coach at UCO-NN, after successful tenures at UCONN and Wagner College and an outstanding prep school coaching career.

Hurley and his wife, Leslie, have two daughters, Cameron and Sydney, and a son, Bobby.



ASSOCIATE HEAD COACH JERMAINE KIMBROUGH SECOND SEASON

Sun Devil Men's Basketball Assistant Coach Jermaine Kimbrough has been promoted to Associate Head Coach by Bobby Hurley. Kimbrough joined the staff in the Spring of 2021 and hit the ground running, establishing himself as a force on the recruiting trail and an excellent developer of players.

Kimbrough was a main reason for the midseason turnaround during the 2021-22 campaign, as the Sun Devils won seven of their final eight games of the regular season. This included completing a sweep of Oregon and Utah. It was sparked by a huge win over No. 3 UCLA, knocking off the Top-5 Bruins at a packed Desert Financial Arena. Kimbrough helped the team get prepared on the road, with ASU pulling off several impressive wins in tough environments. Arizona State defeated Creighton, Washington State, Colorado, in addition to the Ducks and Utes on the road.

The impact of Kimbrough's defensive mindset was apparent right away, with the Sun Devils holding 18 opponents under 40 percent shooting. ASU finished third in field goal percentage defense (692-of-1736/.399) -- behind only Arizona (.382) and USC (.389) -- and second in three-point defense (222-of-713/.311).

Arizona State finished with ten wins in conference play in Kimbrough's first season in Tempe, only the eight time the program has reached double digit conference wins since the 1994-95 season. The Sun Devils had a Pac-12 All-Conference selection for the fifth consecutive year, with Kimbrough's expertise in player development helping keep the streak alive.

A native of northeast, Ohio, Kimbrough spent the previous two seasons at Loyola-Chicago and the three prior seasons at the University of Wyoming.

Kimbrough played a key role in helping the Ramblers to a 21-win season in 2019-20 and then the success of 2020-21 team that reached the Sweet Sixteen and went 26-5. Over the last four years, Loyola has compiled 99 wins. Center Cameron Krutwig finished second in the voting for Larry Bird trophy as the 2019-20 MVC Player of the Year, earning first team all-league accolades, while freshman guard Marquise Kenney was chosen as the MVC Sixth Man of the Year. Tate Hall was hailed as a Third Team All-MVC pick and Lucas Williamson picked up MVC All-Defensive Team recognition.

During his three-year stint at Wyoming, Kimbrough helped lead the Cowboys to a pair of 20-win seasons, including an appearance in the College Basketball Invitational (CBI) in 2016-17, and developed two All-Mountain West Conference selections, Justin James and Hayden Dalton, who were honored on multiple occasions.

Before heading to Wyoming, Kimbrough, a 2001 graduate of Virginia Tech, spent one season at the University of Nevada, where he helped the Wolf Pack to a 24-win campaign in 2015-16. That season, Nevada captured the CBI title and also delivered four All-Mountain West Conference individual honors.

Kimbrough spent the bulk of his career at Cleveland State University, where he served nine seasons as an assistant coach under Gary Waters. During his tenure with the Vikings, Kimbrough was a key part of four postseason appearances, including a NCAA tournament and three trips to the National Invitation Tournament (NIT), and CSU racked up five 20-win campaigns. He helped recruit an abundance of talent to Cleveland State, including Norris Cole, who was a 2011 NBA Draft pick, as well as NBA players Bryn Forbes, Trey Lewis and Ike Nwamu.

Upon graduation, Kimbrough moved right into the coaching ranks, first serving as an assistant at Howard College from 2001-03 before moving on to Cleveland State as director of operations. After a season at CSU, he spent one year (2004-05) as the director of operations at Massachusetts and then one season at Purdue Fort Wayne (then IPFW) as an assistant coach before returning to Cleveland State.

Kimbrough began his playing career at St. Catherine College before transferring to Virginia Tech, where he played two seasons (1998-2000) before graduating with a degree in psychology. He was a prep standout at Shaker Heights High School in Cleveland, earning all-league honors on four occasions and all-city accolades three times. As a senior, he was a second team all-state designee after pouring in 26 points per game.



ASSISTANT COACH GEORGE ARAMIDE SECOND SEASON


George Aramide enters his second season as an assistant coach after officially joining the Sun Devil staff back in the fall of 2021.

Aramide worked with the Sun Devil front line, helping develop the big man on the Under his tutelage, major improvement was evident in Enoch Boakye, Alonzo Kimani Lawrence, and John Olmsted. One of the two Pac-12 All-Conference honorees was a big man coached by Aramide. Arizona State finished with 131

blocks, compared to just 97 for their opponent. The presence provided by the front line was a big reason why the Sun Devils held opponents to the lowest shooting percentage since the 1972-73 season.

Originally from London, he played professionally in Spain and attended Thompson Rivers University in Kamloops, Canada. He started the Runndunk Basketball AAU Club in 2011 and helped more than 60 players find full scholarships in his first seven years as the squad won the Canadian National Invitational Tournament in 2018 and was crowned the Best AAU team in the country.

He coached current college players Enoch Boakye and DePaul's Nick Ongenda as he helped open George Harris Preparatory High School in 2017, which has placed more than 30 players on full scholarships to universities in Canada and the United States. In 2020, George Harris Prep ranked among the top teams in Canada.



and professional level.

ASSISTANT COACH BRANDON ROSENTHAL FIRST SEASON

Rising coaching star Brandon Rosenthal was been promoted to Assistant Coach by Bobby Hurley, filling out the final spot on the Sun Devil Men's Bas ketball coaching staff for the 2022-23 season. Rosenthal has served as the Di rector of Scouting and Player Development for the past three seasons. He has over a decade of experience thriving in a variety of roles at both the collegiate

"This is a natural progression for a guy who has NBA experience as a coach," Hurley mentioned. "He's worked here with me for several years and I really trust his knowledge of the game. He adds a lot of value in practice helping us be prepared on Gameday."

As the Director of Scouting and Player Development, Rosenthal was essential to the success of the program, providing support in a variety of areas. In his scouting role, Rosenthal was in charge of breaking down opposing personnel and assisting with creating gameplans. On the player development side, Rosenthal worked closely with several players who have made a considerable jump since arriving in Tempe.

A signature of Head Coach Bobby Hurley's teams has been their performances in close games. This hasn't changed since Rosenthal joined the staff in 2019, with Arizona State consistently proving to be one of the most prepared teams in late-game situations. In Rosenthal's three seasons, ASU is an incredible 24-13 in games decided by two possessions or less (six points).

The impact of Rosenthal and the coaching staff was no more apparent than at the end of last season, when the Sun Devils won seven of their last eight games in the regular season. Rosenthal also had a big hand in preparing Arizona State for their matchup with No. 3 UCLA at Desert Financial Arena, a game the Sun Devils won 87-84 in triple overtime.

The 2020-21 season was heavily affected by COVID-19, but this did not stop Sun Devil Men's Basketball from accomplishing some impressive feats. Rosenthal's second season in Tempe saw ASU win a Pac-12 Tournament game for only the sixth time in program history and the first instance in which they did it in back-to-back tournaments.

In his first season with Sun Devil Men's Basketball, Rosenthal contributed to an impressive regular season effort. Arizona State went 20-11, including an 11-7 conference record, clinching the No. 3 seed in the Pac-12 Tournament. Sparked by a midseason seven-game winning streak, the 2019-20 team was a lock for a NCAA Tournament bid before it was canceled due to COVID-19.

A Sun Devil has been named to one of the Pac-12 All-Conference Teams (two First Team) in each of the past three seasons, a testament to Rosenthal's work with player development. In 2021, guard Josh Christopher became the first Sun Devil to be selected in the NBA Draft since 2013. Christopher had a standout freshman season with Rosenthal's help, leading to him being taken by the Houston Rockets with the 24th overall pick in the 2021 NBA Draft. He was the Sun Devil taken in the first round since James Harden in 2009. Christopher came out of Arizona State ready for the next level, immediately making an impact in Houston as a Rookie.

Prior to his time with Arizona State, Rosenthal spent three seasons with the Phoenix Suns organization where he served in various roles including video scouting and player development. He spent his first season in the organization as an assistant coach with the Phoenix Suns' G-League affiliate the Northern Arizona Suns.

During the 2018-2019 season, he was responsible for opponent scouting, helping organize and initiating the scouting process and creating self-scouts to evaluate the team's schemes and player development.

At the start of the 2017-2018 season Rosenthal was promoted to the Suns' staff, where he worked closely with other members of the staff on the programming, design, and implementations of the Suns' player development program. He also was responsible for scouting all 29 of the Suns' opponents' personnel and assisting with game planning. He created a defensive accountability system designed to help assist with improving the team's defensive system and evaluation of their individual and team performance.

During the 2016-2017 season, Rosenthal coached with Ty Ellis and the Northern Arizona Suns during their inaugural season. The team was highly regarded as one of the best defensive teams in the G-League and recognized for their development of several NBA's players.

Known for his attention to detail and tireless work ethic, Rosenthal earned a strong reputation for helping develop players. He oversaw the development of the team's young trio of point guards, Askia Booker, Josh Gray, and Shaq Harrison. All three players were invited to participate in the 2017 NBA Summer League, with Gray and Harrison earning their first NBA call ups the following season.

Before joining the Phoenix Suns organization, Rosenthal spent the 2015-16 season with the Houston Rockets as a basketball operations video assistant under Head Coach Kevin McHale and Interim Head Coach JB Bickerstaff. While with the Rockets and Sun Devil alum James Harden, the Rockets advanced to the 2016 NBA playoffs. Rosenthal helped initiate the first shooting analytics database in the NBA. The data collected

helped assist the staff and players with developing specific shooting routines for each player. He also worked closely with the staff on opponent scouts and skill development.

Before joining the Rockets, Rosenthal spent three years at Santa Clara University with Head Coach Kerry Keating. He began as the team's video-coordinator, transitioning into Director of Basketball Operations and serving as the team's interim assistant coach.

Santa Clara would go onto win the College Basketball Invitational in 2013. During that span Rosenthal worked with Kevin Foster and Jared Brownridge, two of the West Coast Conference's all-time great scorers and currently first and second respectively in three pointers made in conference history.

Rosenthal has also served as a graduate assistant with Andre Cook at St. Edwards University (2010-12), and assisted with Rod Baker and the Rochester RazorSharks of the Premier Basketball League. In his lone season with the team, the RazorSharks would advance to the league finals.

Rosenthal played and served as an undergraduate assistant at St. John Fisher College for one of the all-time winningest Division III coaches Rob Kornaker. The team compiled an 82-34 record (2006-10), winning multiple Empire 8 league titles and earning four postseason trips, including two appearances in the NCAA Division III tournament.

Rosenthal earned his Bachelor's Degree in Sport Management from St. John Fisher College in 2010 and a Masters of Arts in Teaching Degree from St. Edwards University in 2012.

The Tucson, Ariz. native and Catalina Foothills graduate is also the co-owner of Rising Coaches, an organization created for coaches by coaches which offers collaborative assistance, networking and avenues for career growth. The organization's online platform, conferences and clinics are attended by thousands of coaches each year.

CAREER RECORDS

POINTS

1. 2,044 - Eddie House, '96-2000

2. 1,984 - Jeremy Veal, '94-98

3. 1,946 – Ike Diogu, '02-05

4. 1,834 - Ron Riley, '92-96

5. 1,797 – Tra Holder, '14-18

6. 1,754- Remy Martin, '17-21

7. 1,673 - Stevin Smith, '90-94

8. 1,588 - Jeff Pendergraph, '05-09

9. 1,572 – Byron Scott, '79-83

10. 1,549 - Steve Beck, '83-87

SCORING AVERAGE (COMPLETED CAREERS)

21.4 - Ike Diogu, '02-05

19.2 - Seabern Hill, '67-70

19.0 - James Harden, '07-09

18.6 – Jahii Carson, '12-14

18.2 - Joe Caldwell, '61-64

17.5 - Byron Scott, '79-83

17.4 - Al Nealey, '57-60

FIELD GOALS

763 – Eddie House, '96-2000

711 - Jeremy Veal, '94-98

651 - Ron Riley, '92-96

646 - Byron Scott, '79-83

637 - Seabern Hill, '67-70

617 – Ike Diogu, '02-05

611 - Jeff Pendergraph, '05-09

611 - Joe Caldwell, '61-64

603 – Steve Beck, '84-87

FIELD GOAL PERCENTAGE (COMPLETED CAREER)

.720, De'Quon Lake (150-205), '17-19

.644, Eric Boateng (197-306), '07-10

.605, Romello White (345-570, '17-20

.587, Mario Bennett (540-920), '91-95

.580, Jeff Pendergraph (611-1054), '05-09

.586, Kurt Nimphius (398-640), '76-80

.576, Eric Jacobsen (239-415), '12-16

.571, Ike Diogu (617-1080), '02-05

FREE THROWS MADE

1. 671 – Ike Diogu, '02-05

2. 533 – Tra Holder, '14-18

3. 396 - Remy Martin, '17-20

3. 373 - James Harden, '07-09

4. 366 – Jeff Pendergraph, '05-09

6. 362 - Royce Youree, '55-58

7. 341 – Tom Futch, '53-56

8. 338 - Jeremy Veal, '94-98

9. 327 - Arthur Thomas, '85-88

10. 316 - Stevin Smith, '90-94

FREE THROW PERCENTAGE (COMPLETED CAREER)

1. 84.4 – Shannon Evans II, '16-18

2. 83.8 - Derek Glasser, '06-10

3. 81.5 - Alex Austin, '86-90

4. 81.4 - Rick Taylor, '74-78

5. 81.3 - Dennis Hamilton, '63-66

6.81.2 - Kevin Kruger, '03-06

7. 81.0 - Steve Beck, '84-87

8. 80.9 - Isaac Burton, '93-95

9. 79.9 - Rob Edwards '18-20

10. 79.8 - Eddie House, '96-2000

THREE-POINT FIELD GOALS

323 - Stevin Smith, '90-94

280 - Rihards Kuksiks, '07-11

273 - Ty Abbott, '07-11

263 - Ron Riley, '92-96

258 - Jon Gilling, '11-15

250 - Eddie House, '96-2000

224 - Jeremy Veal, '94-98

217 - Kodi Justice, '14-18

THREE-POINT PERCENTAGE (COMPLETED

1. .435 - Matt Anderson, '88-91

2. .413 - Tarence Wheeler, '87-91

3. .409 - Steve Beck, '84-87

4. .404 – Jon Gilling, '11-15

5. .402 - Kodi Justice, '14-18

5. .402 - Rihards Kuksiks, '07-11

7. .397 – Jeremy Veal, '94-98

8. .385 - Jamal Hill, '02-04

9. .384 - Alex Austin, '86-90

10. .376 - James Harden, '07-09

10. .376 – Kevin Kruger, '03-06

REBOUNDS

1. 1,022 - Tony Cerkvenik, '60-63

2. 942 - Jeff Pendergraph, '05-09

3. 929 - Joe Caldwell, '61-64

4. 836 - Tony Zeno, '76-79

5. 802 – Ike Diogu, '02-05

6. 780 - Al Nealey, '57-60

7. 776 - Alton Lister, '78-81

8. 724 - Art Becker, '61-64

9. 700 - Gerhard Schreur, '67-70

10. 675 - Mario Bennett, '91-95

REBOUND AVERAGE

1. 12.3 – Tony Cerkvenik, '60-63

2. 10.3 - Al Nealey, '57-60

3. 10.2 - Joe Caldwell, '61-64

4. 9.1 - Gerhard Schreur, '67-70

5. 9.0 - Art Becker, '61-64

6. 8.8 – Ike Diogu, '02-05

7. 8.3 - Bobby Lazor, '97-99 8. 8.2 - Alton Lister, '78-81

9. 8.2 - Lester Neal, '91-93

10. 7.9 - Bob Edwards, '66-69

ASSISTS

551 – Derek Glasser, '06-10 (4.2 avg/131 games)

466 - Remy Martin, '17-20 (3.9 avg/118 games)

454 – Bobby Thompson, '83-87 (4.1 avg/112 games)

448 - Tra Holder, 14-18 (3.5 avg/129 games)

444 - Lafayette Lever, '78-82 (3.9 avg/113 games)

437 - Marcell Capers, '92-95 (7.0 avg/62 games)

416 - Stevin Smith, '90-94 (3.6 avg/115 games)

413 – Jeremy Veal, '94-98 (4.6 avg/122 games)

405 - Eddie House, '96-2000 (3.3 avg/124 games)

STEALS

258 - Eddie House, '96-2000

246 - Stevin Smith, '90-94

236 - Lafayette Lever, '79-82

202 - Ron Riley, '92-96

166 - Jason Braxton, '01-05

158 – Jeremy Veal, '94-98

152 - Alton Mason, '98-2001

151 - Remy Martin, '17-20

150 - Byron Scott, '79-83

BLOCKED SHOTS

1. 314 – Jordan Bachynski, '10-14

2. 191 - Mario Bennett, '91-95

3. 167 - Tommy Smith, '99-2003

4. 160 - Rodger Farrington, '95-97

5. 153 - Ike Diogu, '02-05

6. 148 - Alton Lister, '78-82

7. 131 - Jeff Pendergraph, '05-09

8. 93 - Kurt Nimphius, '76-80

9. 88 - Eric Jacobsen, '12-16

10. 83 - Sam Williams, '78-81 10.83 - Mike Batiste, '96-99

STARTS

1. 120 - Tra Holder, '14-18

1. 120 - Jeff Pendergraph, '05-09

3. 119 - Ty Abbott, '07-11

4. 114 – Eddie House, '96-2000

5. 109 - Ron Riley, '92-96

6. 104 - Derek Glasser, '06-10

7. 102 - Jason Braxton, '01-05

8. 100 - Alex Austin, '86-90

9. 98 - Rihards Kuksiks, '07-11 10. 96 - Steve Beck, '83-87

GAMES

1. 136 - Kimani Lawrence, '17-22

2. 132 - Jon Gilling, '11-15

3. 131 - Derek Glasser, '06-10

4. 130 - Eric Jacobsen, '12-16 4. 130 - Ty Abbott, '07-11

6. 129 - Tra Holder, '14-18

6. 129 - Jerren Shipp, '06-10

8. 126 – Jeff Pendergraph, '05-09

9. 124 - Eddie House, '96-2000

MINUTES

1. 4,180 - Tra Holder, '14-18

2. 4,164 - Eddie House, '96-00

3. 4,019 - Ty Abbott, '07-11

4. 3,980 - Jeremy Veal, '07-11

5. 3,955 - Derek Glasser, '06-10

TEAM SEASON RECORDS

MOST WINS	49.4 – 1973	1,555 – 1950	249 – 2020
26 – 1963	48.8 – 1975	1,704 – 1951	249 – 1999
25 – 2009	48.7 – 1974	1,733 – 1982	245 – 1991
25 – 1975	48.2 – 2003	1,745 – 1960	245 – 1981
24 – 1995	48.2 – 1988	1,825 – 1954	240 – 1983
24 – 1981	48.2 – 1979	1,826 – 1984	
23 – 2019		1,826 – 1958	TURNOVERS
23 – 1962	FREE THROWS MADE	1,853 – 2007	630 – 1979
23 – 1961	642 – 1956		
22 – 2013	627 – 1955	LOWEST DEFENSIVE	
22 – 2010	602 – 1961	46.5 – 1948	542 – 1995
22 – 1980	600 – 2019	47.6 – 1949	537 – 1998
21 – 2008	587 – 1957	58.7 – 2010	519 – 1983
	581 – 2018	59.8 – 1950	518 – 1989
LONGEST WINNING STREAKS	561 – 2003	60.5 – 2009	505 – 2012
18 – 1962	551 – 2005	61.8 – 2007	494 – 1992
12 – 2018	547 – 2004	61.9 – 2008	486 – 2000
11 – 1981	546 – 2014	64.2 – 1982	470 – 1988
11 – 1963		65.2 – 1984	470 1900
10 – 2008	FREE THROW ATTEMPTS	66.3 – 2012	
10 – 1963	908 – 1956		
10 – 1961	882 – 2019	MOST REBOUNDS	
	875 – 1961	1,653 – 1961	
MOST SUN DEVIL POINTS	832 – 2003	1,615 – 1962	
2,703 – 1998	793 – 2018	1,477 – 1971	
2,645 – 2018	787 – 2014	1,476 – 1963	
2,638 – 2019	770 – 2005	1,451 – 1968	
2,593 – 2017	768 – 1968	1,347 – 2019	
2,585 – 1995	751 – 1969	1,290 – 1979	
2,539 – 2000	750 – 1995	1,264 – 1975	
2,519 – 1975		1,261 – 2013	
2,512 – 2013	FREE THROW PERCENTAGE	1,248 – 1983	
2,486 – 2014	75.6 – 1978		
2,464 – 2003	75.4 – 1955	REBOUND AVERAGE	
2,434 – 1962	74.9 – 2017	59.8 – 1962	
	74.6 – 1998	56.9 – 1961	
HIGHEST SUN DEVIL POINT AVERAGE	74.6 – 1987	56.8 – 1971	
90.2 – 1971	73.9 – 2008	54.7 – 1972	
90.1 – 1962	73.7 – 2009	51.8 – 1968	
86.9 – 1975	73.5 – 2004	50.9 – 1963	
85.2 – 1965	73.3 – 2018	50.4 – 1964	
84.6 – 1972	73.0 – 1957	49.9 – 1970	
84.5 – 1998		49.3 – 1965	
84.5 – 1993	THREE-POINT FIELD GOALS	48.4 – 1966	
83.9 – 1960	328 – 2017	48.4 – 1963	
83.1 – 1961	288 – 2018		
83.1 – 1969	288 – 2009	BLOCKED SHOTS	
	271 – 2010	211 – 2013	
MOST FIELD GOALS	268 – 2014	182 – 2014	
1,026 – 1975	263 – 1993	172 – 1997	
1,019 – 1998	254 – 2016	165 – 1995	
979 – 1962	250 – 2013	165 – 1979	
954 – 1995	244 – 2008	157 – 1980	
950 – 1973	240 – 2008	144 – 1981	
948 – 1979	240 – 2011	139 – 2003	
932 – 1971		131 – 2022	
926 – 1977	THREE-POINT FIELD GOAL PERCENTAGE	123 – 2012	
924 – 2000	43.0 – 1989		
919 – 1963	41.8 – 1987	STEALS	
	38.1 – 1988	345 – 1995	
HIGHEST FIELD GOAL PERCENTAGE	37.8 – 2006	337 – 1993	
51.7 – 1980		299 – 1997	
50.9 – 1989	FEWEST POINTS ALLOWED	290 – 1998	
49.9 – 1981	1,177 – 1948	274 – 2000	
49.4 – 1976	1,284 – 1949		

TEAM GAME RECORDS

MOST SUN DEVIL POINTS

130 vs. Pasadena, Feb. 17, 1962

127 vs. Citadel, Nov. 23, 2016

127 vs. Oklahoma, Dec. 20, 1963

124 vs. DePauw, Jan. 2, 1971

123 vs. Delaware State, Dec. 1, 1997

122 vs. Houston Baptist, Dec. 10, 1996

121 vs. Washington, Dec. 22, 1988 (most in Pac-12 game)

121 vs. Western New Mexico, Dec. 3, 1963

MOST SUN DEVIL FIELD GOALS

57 vs. Pasadena, Feb. 17, 1962

56 vs. Western New Mexico, Dec. 3, 1963

53 vs. DePauw, Jan. 2, 1971

50 vs. Tulane. Dec. 22. 1973

48 vs. Portland St., Jan. 4, 1977

48 vs. San Diego St., Dec. 3, 1970

48 vs. New Mexico Highlands, Jan. 4, 1958

MOST ASSISTS (SINCE 1996-97)

39 vs. Delaware State (Dec. 1, 1997)

34 vs. Jacksonville (Nov. 22, 1996)

34 vs. Houston Baptist (Dec. 10, 1996)

29 vs. San Francisco (Nov. 20, 2009)

29 vs. Long Island (Dec. 28, 2004)

29 vs. UCLA (Feb. 17, 2000)

29 vs. LaSalle (Dec. 27, 1997)

29 vs. Wagner (Nov. 19, 1997)

28 vs. Alaska-Anchorage (Dec. 29, 1998)

MOST SUN DEVIL FIELD GOAL ATTEMPTS

118 vs. Western New Mexico, Dec. 3, 1963

100 vs. Pasadena, Feb. 17, 1962

100 vs. Northern Arizona, Feb. 27, 1961

99 vs. Northern Arizona, Jan. 23, 1971

99 vs. DePauw, Jan. 2, 1971

MOST SUN DEVIL THREE-POINTERS MADE

18 vs. Central Arkansas, Dec. 22, 2016

18 vs. UNLV. Dec. 3, 2016

18 vs. San Francisco, Nov. 20, 2009

17 vs. Oregon State, Mar. 5, 2011

17 vs. Idaho State, Dec. 23, 2008

16 vs. Miami (Ohio). Nov. 12, 2013

16 vs. Oregon, Mar. 3, 2011

16 vs. California, Feb. 16, 2008

16 at Brigham Young, Dec. 1, 1992

MOST SUN DEVIL THREE-POINT ATTEMPTS

51 at Brigham Young, Dec. 1, 1992

45 vs. Central Arkansas, Dec. 22, 2016

40 vs. Oregon State, Mar. 5, 2011

40 vs. California, Feb. 16, 2008

40 vs. San Diego St., Dec. 8, 1992

39 vs. Syracuse, Nov. 25, 2021

MOST SUN DEVIL FREE THROWS MADE

46 vs. Arizona, Jan. 29, 1955

39 vs. Boston College, Dec. 29, 1977

38 vs. BYU, Nov. 27, 1993

37 vs. Prairie View A&M, Dec. 11, 2019

35 vs. Arkansas-Little Rock, Nov. 22, 2003

35 vs. San Diego St., Dec. 4, 1987

35 vs. Oklahoma, Dec. 20, 1963

34 vs. Pepperdine, Dec. 13, 2014

34 vs. USC, Mar. 1, 2008

MOST SUN DEVIL FREE THROW ATTEMPTS

57 vs. Utah, Nov. 27, 2002

56 vs. Arizona, Jan. 29, 1955

51 vs. Prairie View A&M, Dec. 11, 2019

51 vs. New Mexico St., Jan. 16, 1953

50 vs. Arizona, Jan. 31, 1953

49 vs. BYU, Nov. 27, 1993

48 vs. Pepperdine, Dec. 13, 2014

48 vs. San Diego St., Dec. 4, 1987

48 vs. Oklahoma, Dec. 20, 1963

MOST SUN DEVIL REBOUNDS

70 vs. Cal. St. (L.A.), Jan. 29, 1962

69 vs. Northern Arizona, Jan. 23, 1971

69 vs. DePauw, Jan. 2, 1971

68 vs. California. Mar. 3. 1979

68 vs. Oklahoma, Dec. 20, 1963

SUN DEVIL BEST FIELD GOAL PERCENTAGE

.756 (34-of-45) vs. Oregon St., Feb. 10, 1979

.721 (31-of-43) vs. Saint Francis (Pa.), Dec. 29, 2007

.714 (40-of-56) vs. Santa Clara at Knoxville, Dec. 14, 1979

.679 (36-of-55) vs. Stanford, Feb. 9, 1985

.673 (35-of-52) at California, Feb. 3, 1979

.667 (30-of-45) vs. Oregon St., Mar. 9, 1990

.654 (34-of-52) at Washington St., Feb. 6, 2003

.653 (32-of-49) vs. Central Connecticut State, Dec. 28, 2008

.652 (30-of-46) vs. Delaware St., Dec. 5, 2007

TEAM GAME RECORDS

SUN DEVIL BEST THREE-POINT PERCENTAGE (MIN. 10 ATTEMPTS)

.733 (11-of-15) vs. Saint Francis (Pa.), Dec. 29, 2007

.727 (8-of-11) vs. North Texas. Nov. 30, 2005

.727 (8-of-11) at Washington State, Feb. 6, 2003

.727 (8-of-11) vs. UCLA, Feb. 17, 2000

.727 (8-of-11) vs. Washington, Feb. 7, 1998

.714 (10-of-14) at USC, Jan. 17, 2004

.667 (8-of-12) vs. Vanderbilt, Nov. 27, 2004

.667 (8-of-12) vs. Baylor, Nov. 26, 1988

SUN DEVIL BEST FREE THROW PERCENTAGE (MIN. 15 ATTEMPTS)

1.000 (19-of-19) vs. Arizona, Feb. 4, 1978

.950 (19-of-20) vs. UCLA, Feb. 12, 2004

.941 (16-of-17) at Oregon, Feb. 5, 2009

.938 (15-of-16) vs. Southern Illinois, Mar. 20, 2008

.938 (15-of-16) at Oregon, Jan. 24, 1998

.938 (15-of-16) vs. New Mexico, Jan. 5, 1973

.933 (14-of-15) at California, Jan. 6, 1996

.929 (26-of-28) vs. Grand Canyon, Dec. 9, 2021

.923 (24-of-26) vs. CS-L.A., Dec 19, 1981

.917 (22-of-24) vs. Arizona, Mar. 4, 2012

.916 (17-of-18) vs. Illinois, Dec. 14, 1974

MOST FIRST HALF POINTS SINCE 1996-97

65 vs. Houston Baptist (Nov. 29, 2020)

61 vs. La Salle (Dec. 27, 1997)

58 vs. San Francisco (Nov. 20, 2009)

58 vs. USC (Feb. 13, 2003)

58 vs. Prairie View A&M (Dec. 1, 2001)

57 vs. Houston Baptist (Dec. 10, 1996)

MOST POINTS IN ANY HALF SINCE 1996-97

72 (second) vs. Citadel (Nov. 23, 2016)

67 (second) vs. Delaware State (Dec. 1, 1997)

65 (first) vs. Houston Baptist (Nov. 29, 2020)

65 (second) vs. Houston Baptist (Dec. 10, 1996)

63 (second) vs. Wagner (Nov. 19, 1997)

63 (second) vs. Jacksonville (Nov. 22, 1996)

MOST OPPONENT FOULS

37 by Utah, Nov. 27, 2002

36 by Cal State Fullerton, Nov. 24, 2003

36 by Washington St., Feb. 27, 1986

36 by New Mexico St., Jan. 16, 1953

36 by Nebraska Wesleyan, Jan. 11, 1953

35 by BYU, Nov. 27, 1993

35 by Wichita St., Jan. 11, 1967

FRESHMAN RECORDS

POINTS PER GAME

19.0, Ike Diogu, 2002-03

18.5, Jahii Carson, 2012-13

17.8, James Harden, 2007-08

16.1, Luguentz Dort, 2018-19

15.4, Jamal Faulkner, 1990-91

14.3, Josh Christopher, 2020-21

REBOUNDS PER GAME

7.8, lke Diogu, 2002-03

7.1, Romello White, 2017-18

6.8. Mario Bennett, 1991-92

6.2, Marcus Bagley, 2020-21

6.2. Jamal Faulkner, 1990-91

BLOCKS (1978-79 TO PRESENT)

55, Mario Bennett, 1991-92

33. Jamal Faulkner, 1990-91

31, lke Diogu, 2002-03

29. Jalen Graham. 2019-20

24, Shawn Redhage, 1999-2000

SUN DEVIL FRESHMAN GAMES STARTED

35, Jahii Carson, 2012-13

34, Ty Abbott, 2007-08

33, Luquentz Dort, 2018-19

33, James Harden, 2007-08

32, lke Diogu, 2002-03

SUN DEVIL FRESHMAN MINUTES PER GAME

37.2. Jahii Carson, 2012-13

34.1, James Harden, 2007-08

32.7, Ty Abbott, 2007-08

32.3, Byron Scott, 1979-80

32.2, lke Diogu, 2002-03

FREE THROWS MADE

180, Ike Diogu, 2003

ASSISTS

177, Jahii Carson, 2013

115, Tra Holder, 2015

114, Bobby Thompson, 1984

110. James Harden. 2008

108, Eddie House, 1997

STEALS

73, James Harden, 2008

59. Eddie House, 1997