DAY & DATE	Schedule/Results (13-4 OPPONENT	TIME/RESULT
SUN, NOV. 12	UTSA	W, 74-42
Wed., Nov. 15	@Fresno State	W, 81-49
SAT., NOV. 18	SACRAMENTO STATE	W, 106-58
SUN., NOV. 19	COLGATE	W, 65-54
(e	Cancun Challenge (Puerto Aventuras,	Mexico)
Thurs., Nov. 23	No. 7/3 Mississippi State	L, 57-65
Fri., Nov. 24	Green Bay	L, 48-61
Sat., Nov. 25	Columbia	W, 72-48
ASU CI	.ASSIC - DEC. 2-3 (ASU, Buffalo, UC Riv	erside. UNLV)
SAT., DEC. 2	BUFFALO	W, 76-57
SUN., DEC. 3	UC RIVERSIDE	W, 73-48
		·
Sun., Dec. 10	at No. 13/10 Florida State (ACC Netw	ork Extra) L, 66-77
MON., DEC. 18	IDAHO	W, 77-33
THURS., DEC. 21	ARKANSAS (Pac-12 Networks)	W, 89-43
Fri., Dec. 29	at Colorado* (Pac-12 Networks)	W, 72-47
Sun., Dec. 31	at Utah*	W, 83-81
FRI., JAN. 5	No. 23 CALIFORNIA* (Pac-12 Netwo	rks) W, 80-71
SUN., JAN. 7	No. 24 STANFORD* (ESPN2)	W, 73-66
Fri., Jan. 12	at No. 22 Oregon State* (Pac-12 Ne	etworks) L, 54-57
Sun., Jan. 14	at No. 8 Oregon* (Pac-12 Networks)	
FRI., JAN. 19	UTAH*	11 a.m. MT
SUN., JAN. 21	COLORADO* (Pac-12 Networks)	2 p.m. MT
,,	,	,
Fri., Jan. 26	at Stanford* (Pac-12 Networks)	7 p.m. PT/8 p.m. MT
Sun., Jan. 28	at California* (Pac-12 Networks)	3 p.m. PT/4 p.m. MT
FRI., FEB 2	WASHINGTON* (Pac-12 Networks)	8 p.m. MT
SUN., FEB 4	WASHINGTON (Fac-12 Networks) WASHINGTON STATE*	2 p.m. MT
30111,1254	Wildian Colonia	2 p
Fri., Feb. 9	at USC*	7 p.m. PT/8 p.m. MT
Sun., Feb. 11	at UCLA* (Pac-12 Networks)	1 p.m. PT/2 p.m. MT
FRI., FEB 16	ARIZONA* (Pac-12 Networks)	7 p.m. MT
Sun., Feb. 18	at Arizona* (Pac-12 Networks)	4 p.m. M
FRI., FEB 23	OREGON* (Pac-12 Networks)	6 p.m. MT
SUN., FEB 25	OREGON STATE* (Pac-12 Networks)	2 p.m. PT
•	(
Thurs., Mar. 1 -	Pac-12 Tournament	TBD

Home games (listed in BOLD CAPS) played at Wells Fargo Arena.

* - Pac-12 Game

Game No. 18

No. 18 Arizona State

(13-4, 4-1 Pac-12)

at

No. 8 Oregon

(16-2, 5-0 Pac-12)

Sunday January 14, 2018

5 p.m. PT/6 p.m. MT • Matthew Knight Arena • Eugene, Ore. Pac-12 Network/Arizona/Oregon • NBC Sports Radio AM 1060

UP NEXT

Coming off its first loss since Dec. 10, the No. 18 Arizona State women's basketball team closes out its road trip to the state of Oregon on Sunday (5 p.m. PT/6 p.m. MT) when it plays at eighth-ranked Oregon.

The Sun Devils (13-4, 4-1 Pac-12) had their six-game winning streak snapped on Friday night as No. 22 Oregon State used an 8-2 run in the final four minutes to come out on top, 57-54.

Robbi Ryan led ASU with a career-high-tying 19 points. Kianna Ibis had seven points while Courtney Ekmark, Charnea Johnson-Chapman and Sophia Elenga had six points each for the Sun Devils, who led the game for more than 26 minutes. Ryan (8-15) and Elenga (3-6) were the only Sun Devils to shoot 50 percent or better as the rest of the team managed to connect on only 26 percent of its attempts.

Oregon (16-2, 5-0) is the lone unbeaten team remaining in Pac-12 play after defeating Arizona 62-44 on Friday for its eighth straight win.

After their loss at Oregon State the Sun Devils dropped into a tie for second place with Stanford (10-7, 4-1). Right behind them are a quartet of teams tied for fourth place: No. 14 UCLA (12-4, 3-2), No. 24 Cal (12-4, 3-2), Oregon State (12-4, 3-2) and Utah (12-4, 3-2).

The next two weeks will see the Sun Devils play the same four teams they played the first two weekends of conference play. ASU will host Utah on Friday (11 a.m. MT) in the annual Sparky's Kids to College Field Trip Game and Colorado on Sunday (2 p.m. MT). ASU will then spend the last weekend of January in the Bay Area for rematches at Stanford (Jan. 26) and at Cal (Jan. 28).

COVERAGE

Sunday's game can be seen on Pac-12 Network/Arizona/Oregon (Cindy Brunson/Elise Woodward). It can also be heard on NBC Sports Radio AM 1060/Sun Devils Athletics Tune-In Channel. Pregame coverage will start at 5:30 p.m. MT Veteran broadcaster and the state of Arizona's 2010 Broadcaster of the Year Jeff Munn is in his 14th season as the voice of ASU women's basketball.

WHAT TO LOOK FOR

- In its last seven games (6-1 record), ASU is... outscoring the opposition 75.4-56.9... shooting 45.9 percent (37.4 percent 3FGs)... +8.2 on the boards (39.9-31.7)... averaged 18.7 assists and only 9.8 turnovers.
- ASU is currently among the nation's top 25 teams in turnovers per game (3rd/11.2), assist-to-turnover ratio (6th), scoring margin (20th/+17.0) and turnover margin (23rd/+5.59).
- Oregon is among the nation's top 25 teams in field goal percentage (6th/49.6), assists per game (7th/20.4), 3-point FGs (9th/9.7 per game), scoring offense (11th/85.6 ppg) and rebound margin (20th/+9.1).
- Sophomore guard Reili Richardson is No. 1 in the nation in assist-to-turnover ratio. In ASU's win vs. Cal on Jan. 12, Richardson, who has 65 assists and only 12 turnovers in ASU's last 12 games, dished out a career-high 11 assists (with zero turnovers), her third double-digit assist performance of the season.



SUN DEVIL WBB 2017-18 QUICK FACTS

School Information

Location	Tempe, Ariz.
Founded	1885
Enrollment	73,000
Nickname	Sun Devils
Colors	Maroon and Gold
Conference	Pac-12
Arena (Capacity)	Wells Fargo Arena (10,734)
President	Dr. Michael Crow
Vice President for University Athletics/Ath	letics Director Ray Anderson
Sr. Associate AD (SWA)	Deana Garner-Smith
Sr. Associate AD (WBB Administrator)	Ken Landphere

Staff

Head Coach	Charli Turner Thorne (21st season)
Record at ASU (seasons)	413-237 (21)
Career record (seasons)	453-277 (24)
Associate Head Coach	Jackie Moore (6th season)
Assistant Coach	Angie Nelp (1st season)
Assistant Coach	Briann January (1st season
Assistant to the Head Coach	Terri Mitchell (1st season)

Team Information

2016-17 Record	20-13
2016-17 Pac-12 Conference Record (Finish)	9-9 (5th)
2017 Postseason	NCAA Second Round
Letterwinners Returning/Lost	7/5
Starters Returning/Lost	2/3

Media Relations

Associate SID/Women's Basketball Cor	tactSteve Rodriguez
Office	480-965-9780
Cell	480-254-2489
E-Mail	steve.rodriguez@asu.edu
Fax	480-965-5408
Press Row Phone	480-965-7274
Website.	www.TheSunDevils.com

Returning Players (2016-17 stats)

Reili Richardson, 5-11, So., G (8.4 ppg, 3.8* apg, 1.1 spg)
Sabrina Haines, 5-10, Jr., G (6.9 ppg, 2.4 apg, 1.0 spg, 29 3ptrs*)
Robbi Ryan, 5-9, So., G (6.5 ppg, 2.9 rpg, 1.6 apg)
Kianna Ibis, 6-1, Jr., F (5.3 ppg, 3.8 rpg, .438* 3pt FG pct)
Kiara Russell, 5-8, So., G (4.4 ppg, 1.8 apg, 0.9 spg)
Jamie Ruden, 6-1, So., F (3.9 ppg, 1.4 rpg, 44.9 FG pct)
Charnea Johnson-Chapman, 6-3, Jr., C (0.9 ppg, 1.5 rpg, 0.3 bpg)

* - led team

Key Losses (2016-17 stats)

Sophie Brunner, 6-1, F (13.6* ppg, 7.4* rpg, 1.8 apg, 1.2 spg, .514* FG pct.) Quinn Dornstauder, 6-4, C (10.4 ppg, 6.0 rpg, 1.1* bpg) Kelsey Moos, 6-0, F (4.7 ppg, 5.9 rpg, 1.8* spg.)

* - led team

Newcomers

^Courtney Ekmark, 6-0, RJr., G/F Sophia Elenga, 6-1, Jr., F Bre'yanna Sanders, 6-0, Fr., G/F Eva Rubin, 6-5, Fr., C ^ - Sat out 2016-17 due to NCAA transfer rules

Pronunciation Guide

Charnea Johnson-Chapman – CHAR-nay Sophia Elenga – E-len-ga Kianna Ibis – Key-Awn-uh Eye-bis Kiara Russell – Key-air-uh Bre'yanna Sanders – Bree-yanna

SERIES NOTES VERSUS OREGON

ASU has dominated the series of late having won 27 of the 32 meetings since the 2000-01 season. Most recently they have won nine of the last 10 meetings, including a series sweep in 2015 – 70-58 in Tempe and 72-52 in Eugene – a 63-58 Eugene in 2016 and a 68-63 win in Tempe last season. Three Sun Devils scored in double figures as Sophie Brunner's 17 points tied for the game high. Sabrina Haines finished with 14 points (included a career-high four 3-pointers) and Kianna lbis added 11. ASU shot 44 percent, tied a season high with seven 3-pointers and had a plus-six advantage on the boards (35-29). The Sun Devils scored 21 points off turnovers to help offset a 51-percent shooting performance by Oregon.

BALANCED OFFENSE

ASU has had eight players lead or tie for the team lead in scoring this season. Kianna Ibis leads the way (6x). Sabrina Haines led/tied for the team lead 3x before her season-ending injury vs. UC Riverside on Dec. 3. Others who have led/tied for team lead in scoring include Robbi Ryan (3x), Jamie Ruden (2x), Courtney Ekmark (2x), Charnea Johnson-Chapman (2x), Reili Richardson (1x) and Sophia Elenga (1x). In ASU's contest at Utah (Dec. 31), Ibis scored a career-high 30 points, the most points scored by a Sun Devil this season. Most recently, Johnson-Chapman scored 12 of her game-high 16 points in the second half of ASU's win over Stanford.

IBIS LEADS THE WAY

In ASU's 83-81 win at Utah on Dec. 31 Kianna Ibis had one of the best offensive days turned in by a Sun Devil in recent memory as the junior forward scored a career-high 30 points, eclipsing her previous career high of 20 by 10 points. Included in that flurry of offense were a career-high three 3-pointers. Ibis became the first Sun Devils to score 30 or more points since Kylan Loney accomplished the feat vs. Arizona on January 31, 2004. She followed that extraordinary performance with a game-high 26 points in ASU's win over No. 23 Cal (Jan. 5).

DOMINANT DEVIL DEFENSE

- ASU enters Sunday's contest first in the Pac-12 and is 26th in the nation in scoring defense, allowing only 56.3 ppg. The Sun Devils have limited the opposition to 12 or fewer points in a quarter 29 times this season, including a season low of three points scored by Idaho in the fourth quarter on Dec. 18.
- ASU has allowed an average of only 56.2 points per game since the start of the 2014-15 season (118 games). ASU has held the opposition to 50 or fewer points 39 times during that stretch. They are 38-1 in those contests. The only loss came at home to Cal (50-49) on Feb. 8, 2015.
- ASU has made the most of its takeaways as it is averaging 18.9 ppg off the opposition's turnovers. It has scored 20 or more points off TOs eight times, including a season-high 31 points vs. Arkansas on Dec. 21.
- Over the last three-plus seasons (118 games) ASU has allowed the opposition to make only 28.0 percent of its attempts from long range.
- Arkansas entered its game at ASU No. 2 in the nation in fewest turnovers per game (10.4). The Sun Devils forced 12 in the first quarter alone as Arkansas would go on to commit 23 turnovers in the game.

IT'S ALL ABOUT POSSESSIONS

- ASU currently leads the Pac-12 and is third in the nation in fewest turnovers per game (11.2). It also leads the Pac-12 in assist-to-turnover ratio (sixth in the nation) and turnover margin (+5.59/23rd in the nation).
- Reili Richardson (No. 1 in the nation/No. 1 in the Pac-12) and Kiara Russell (21st in the nation/No. 4 in the Pac-12) are among the top 25 in the nation in assist-to-turnover ratio.
- ASU has had 10 or fewer turnovers nine times this season, including six times in its last eight games. Since committing a season-high 22 turnovers at Florida State (Dec. 10), ASU has averaged only 9.9 turnovers in its last seven games.
- ASU is averaging only 14.3 turnovers the last three plus seasons (118 games).

HOME SWEET HOME

The Sun Devils have made Wells Fargo Arena one of the toughest places to play in recent years as they have won 86.4 percent of their home games (64-10) going back to the 2013-14 season, including a 9-0 mark this season.



TOUGH COMPETITION

Three of ASU's four losses have come to teams who are currently ranked in the AP Top 25 and currently among the top 15 teams in the NCAA RPI (as of Jan. 13): vs. No. 4-AP/RPI 3 Mississippi State (65-57), vs. No. 25/RPI 14 Green Bay (61-48) and at No. 11/RPI 6 Florida State (77-66). ASU's games against Mississippi State and Green Bay came on consecutive days when it was at the Cancun Challenge (Nov. 23-25) over Thanksgiving Weekend.

Against Mississippi State the Sun Devils rallied from a 13-point deficit to lead the Bulldogs by one point at the half and two points after three quarters. The game's major turning point came at the outset of the fourth quarter when Mississippi State went on an 8-0 run to turn a two-point deficit into a six-point lead. The Sun Devils trailed the rest of the way as they could get no closer than three points.

After falling behind by 16 after one quarter at Florida State, the Sun Devils got back within single digits several times in the second half and actually outscored the Seminoles 55-50 over the last three quarters of the game.

ASU's only other loss came at No. 22 Oregon State, 57-54, a contest ASU led for more than 26 minutes of game time.

HOW IS THIS FOR IMPROVEMENT?

After experiencing some rough patches the first month of the season the Sun Devils would eventually discover their shooting touch from long range. How much have they improved? In the first seven games of the season ASU's shots from downtown found their intended mark only 24.2 percent of the time. Since then (a span of 10 games) the Sun Devils are shooting 39.5 percent from downtown. ASU has also struck with greater frequency since its early season cold spell as it has averaged nearly three more triples (6.0) than it did the first seven games (3.4). The Sun Devils hit a then-season-high nine 3-pointers at Florida State on Dec. 10. On Dec. 21 against Arkansas, ASU hit 12 from beyond the arc, the second-highest, single-game total in school history. Courtney Ekmark hit seven 3-pointers to tie ASU's single-game school record in the Sun Devils' 80-43 win over Arkansas. In that same game, Jamie Ruden,

SCORING HIGHS AND LOWS BY ASU Most points (Quarter)

34 - at Utah (1st) - 12.31.17*** 29 - vs. Sacramento St. (4th) - 11.18.17

28 - (3x) last vs. Buffalo (2nd) - 12.2.17

Most points (1st half)

52 - vs. Arkansas - 12.21.17 48 - vs. Sacramento St. - 11.18.17 43 - at Utah - 12.31.17

Most points (2nd half)

58 - vs. Sacramento St. - 11.18.17 47 - vs. Cal 1.5.18

42 - at Fresno St. - 11.15.17

Fewest points (Quarter)

8 - at Oregon State (4th) - 1.12.18 9 (2x) - last at Utah (2nd) - 12.31.17 10 - (4x) last at Colorado (4th) - 12.29.17

Fewest points (1st half)

23 - vs. Green Bay - 11.24.17 29 - vs. Miss. St. - 11.23.17 31 - at Oregon State - 1.12.18

Fewest points (2nd half)

23 - at Oregon State 1.12.18 25 - vs. Green Bay 11.24.17 28 - vs. Mississippi State 11.23.18 *** – school record

SCORING HIGHS AND LOWS BY OPPONENT

Most points (Quarter)

27 - at Florida St. (1st) - 12.10.17 25 - vs. Cal (3rd) - 1.5.18 21 - (2x) last vs. Buffalo - (2nd) 12.2.17

Most points (1st half)

46 - at Florida St. - 12.10.17 36 - at Utah - 12.31.17 32 - vs. Buffalo - 12.2.17

Most points (2nd half)

46 - vs. Cal 1.5.18 45 - at Utah 12.31.17 39 - vs. Stanford 1.7.18

Fewest points (Quarter)

3 - vs. Idaho (4th) - 12.18.17 6 - vs. Arkansas (2nd) - 12.21.17 7 - (4x) last vs. Stanford - 1.7.18

Fewest points (1st half)

14 - (2x) last at Colorado - 12.29.17 20 - (3x) last vs. Idaho - 12.18.17 23 - at Fresno St. - 11.15.17

Fewest points (2nd half)

13 - vs. Idaho - 12.18.17 22 - (2x) last vs. Columbia - 11.25.17 24 - vs. Colgate - 11.24.17

who currently leads the Pac-12 in 3-point FG percentage (52.6 percent), buried a career-high four triples.

INDIVIDUAL RANKINGS OF NOTE

- Reili Richardson, who leads the Sun Devils in assists (5.4 apg/fifth in the Pac-12/39th in the nation), is currently No. 1 in the nation in assist-to-turnover ratio. Richardson, who has 65 assists and only 12 turnovers in ASU's last 12 games, dished out a career-best 11 assists vs. Cal (Jan. 5).
- Fellow guard Kiara Russell is fourth in the Pac-12 and 21st in the nation in assist-to-turnover ratio. Russell has 35 assists and only eight turnovers in ASU's last nine games.
- Jamie Ruden leads the Pac-12 in 3-point FG percentage (51.3/20-39). Ruden, who knocked down a career-high four triples in ASU's win over Arkansas on Dec. 21, scored a career-high 19 points in ASU's win over Idaho (Dec. 18). She also scored the game-winning basket with 12 seconds remaining in ASU's 83-81 win at Utah on Dec. 31.
- Charnea Johnson-Chapman is currently fourth in the Pac-12 in FG pct. (57.9). Also the team leader in rebounds (7.1 rpg/14th in the Pac-12), Johnson-Chapman has grabbed 7 or more rebounds 11x, including a career-high 12 in ASU's win over Idaho (Dec. 18).
- Currently leading the team in scoring (13.1 ppg), Kianna Ibis is 18th in the Pac-12 in scoring and is seventh in field goal percentage (52.3). Ibis has scored in double figures 11x, including a career-high 30 points at Utah on Dec. 31, the most points scored by a Sun Devil since 2004.

EKMARK TIES SINGLE-GAME SCHOOL RECORD FOR 3-POINTERS

Redshirt junior guard Courtney Ekmark connected on seven 3-pointers to tie ASU's single-game school record for 3-pointers in ASU's 80-43 win over Arkansas on Dec. 21. Ekmark, who scored a career-high 23 points against the Razorbacks, tied the mark previously accomplished by current ASU assistant coach Briann January (at UC Davis, Dec. 3, 2008), Crystal Cobb (vs. Oregon, Feb. 2, 1991) and Ryneldi Becenti (vs. Washington State, Feb. 13, 1993).

RUDEN PROVIDES SUN DEVILS WITH INSTANT OFFENSE

Heading into the Pac-12 portion of the schedule last season Charli Turner Thorne was very excited about what Jamie Ruden would be bringing to the team after the flashes of brilliance she displayed during the preseason. Unfortunately Ruden would end up missing all 18 Pac-12 regular season games after a foot injury occurred the week of the conference opener. She would end up returning to in time for the Pac-12 Tournament and, despite having almost no practice in nine weeks, made an immediate impact as she scored 12 points in ASU's Pac-12 quarterfinal contest vs. UCLA.

Fast forward to this season. After injury kept her sidelined for a portion of the offseason Ruden made her debut in the season's second game at Fresno State and scored 10 points in 10 minutes. It has been no different since as she has scored in double figures 10 times this season and is currently second on the team in scoring (10.3 ppg) in addition to leading the Pac-12 in 3-point FG percentage (51.3). She scored a career-high 19 points in ASU's win vs. Idaho (Dec. 18) and was responsible for the game-winning basket in ASU's 83-81 win at Utah on Dec. 31.



DEVILS WILL BE WITHOUT SABRINA HAINES FOR REMAINDER OF THE SEASON

Junior Sabrina Haines, who entered the season as one of ASU's starting guards, was lost for the season after suffering a knee injury against UC Riverside on Dec. 3. A starter in 38 of 75 career games, Haines came on towards the end of last season as she posted eight of her nine double-digit scoring efforts in the final 11 games of the season. She tied for the team lead in scoring (13.3 ppg) in ASU's four post season contests (two in the Pac-12 Tournament and two in the NCAA Tournament).

Haines had played in all nine of ASU's games (six starts) and had scored in double figures five times, including a career-high-tying 19 points in ASU's win vs. Sacramento State (Nov. 18). At the time of her injury Haines led the team in free throw percentage (86.7/1st in Pac-12), was second in scoring (10.2 ppg) and tied for second in steals (1.2 spg).

BENCH PRODUCTION

Although ASU's roster may be small in numbers (10 student-athletes on current active roster), it has not kept the Sun Devils from having an extremely productive bench. On average, ASU's reserves are outscoring the opposition's bench 27.0-12.2. Leading the way is Jamie Ruden, who is currently second on the team in scoring (10.3 ppg). Ruden has scored in double figures in eight of ASU's last 12 games, including a career-high 19 points vs. Idaho (Dec. 18).

ASU PACES THE PAC-12 IN NON-CONFERENCE WINS SINCE 2013

Including this season's 9-3 record, ASU's 49 regular season, non-conference wins are more than any other team in the Pac-12 since 2013. Last year's win over Holy Cross was ASU's 40th regular-season, non-conference win between 2013-16. Going back to the 1986-87 season – the first season of Pac-10/Pac-12 play – the 40 regular-season, non-conference wins were by far the most in a four-season stretch in program history (the next highest total was 33 games done three times: 2003-06/2004-07/2005-08).

POLLS

Both the coaches and media picked the Sun Devils to finish sixth in the Pac-12.... The Sun Devils received votes in both the AP and USA Today Coaches preseason polls... In other preseason polls of note, ASU came in at No. 23 in Lindy's Sports and No. 25 in ESPN.com. The Sun Devils were picked to earn a No. 5 seed in the NCAA Tournament in ESPN.com Charlie Creme's first Bracketology post of the season (Nov. 7). ASU cracked the AP Top 25 on Nov. 20 coming in at No. 24. However after going 1-2 at the Cancun Challenge ASU fell out of the poll. ASU returned to the AP Top 25 on Jan. 1 (No. 25). The Sun Devils moved up to No. 18 (Jan. 8) after back-to-back Top 25 wins over No. 23 Cal and No. 24 Stanford.

SUN DEVIL WBB EARNS NO. 5 RANKING IN WBCA ACADEMIC TOP 25

For the second time in three years the Arizona State women's basketball program finished among the nation's best in combined team GPA. With a final team GPA of 3.672 for the 2016-17 academic year the Sun Devils finished fifth in the nation (the highest ranking in program history) among Division I institutions in the WBCA's annual Academic Top 25. The WBCA Academic Top 25 recognizes NCAA Division I, II and III; NAIA and junior/community college women's basketball teams across the nation that carry the highest combined GPAs inclusive of all student-athletes on their rosters for the entire season. The 2016-17 season is the 22nd in which the WBCA has compiled the honor rolls.

ASU's No. 5 finish represents the second time in three seasons the Sun Devils have been among the top 10 programs in the country after placing seventh (3.558) for the 2014-15 academic year. In 2016-17 ASU was one of only eight teams around the country to be included in the WBCA's Top 25 and qualify for the NCAA Tournament. Of those eight, ASU and DePaul were the only two schools to advance past the first round.

In March the Sun Devils had two players earn Pac-12 First-Team All-Academic recognition (2017 senior Kelsey Moos and Quinn Dornstauder), one player earn second-team honors (2017 senior Sophie Brunner) and three players named honorable mention (current Sun Devils Sabrina Haines, Kianna Ibis and Charnea Johnson-Chapman). ASU was the only Pac-12 school with two first-team honorees and led all Pac-12 schools with three combined first- and second-team honorees. Moos became only the 11th player in Pac-10/12 history (going back to 1986-87) to earn conference first-team recognition three straight years. Brunner was also eligible for CoSIDA Academic All-American honors after being one of five players named to the CoSIDA Academic All-District® VIII Team in February.

Since the 1996-97 season, Turner Thorne's first season at ASU, the Sun Devils lead the Pac-12 in the number of first-team All-Academic conference awards (21) and the combined number of first- and second-team All-Academic conference awards (43).

SUN DEVIL WBB'S REILI RICHARDSON EARNS SILVER MEDAL AT FIBA 19 WORLD CUP

Sophomore guard Reili Richardson became the fourth Sun Devil women's basketball player to earn a medal since 2015 as the USA Women's U19 World Cup Team claimed silver at the 2017 FIBA U19 World Cup in Udine, Italy.

Richardson became the most recent Sun Devil to earn a medal in international competition as former Sun Devils Katie Hempen (gold/USA/World University Games), Quinn Dornstauder (silver/Canada/World University Games) and Sophie Brunner (silver/USA/Pan American Games) claimed medals in 2015. Richardson averaged 10.8 minutes per game and was a steady contributor in helping the USA to wins in each of its first six games at the FIBA World Cup.

Richardson, a 5-11 guard, is coming off an outstanding freshman campaign in which she set ASU's single-season freshman record for assists (126). A Pac-12 All-Freshman honorable mention honoree, Richardson played in every game (25 starts) last season and led the team in assists (3.8 apg/12th in the Pac-12) and tied for the team lead in free throws made (79), was second in 3-pointers (20) and free throw percentage (82.3/12th in the Pac-12) and third in scoring (8.4 ppg) and steals (1.1 spg). She also finished fifth in the Pac-12 in assist-to-turnover ratio. Richardson, whose 277 points ranked seventh in program history for most points scored by a freshman, scored in double figures 13 times, including a career-high 16 points at eventual national champion South Carolina in the second round of the NCAA Tournament, a game the Sun Devils led going into the final minute.



CHARLI TURNER THORNE HAS SUN DEVIL WBB AMONG NATION'S ELITE

The all-time winningest coach in program history and No. 2 in the Pac-12 in career wins (413), Charli Turner Thorne has turned Sun Devil women's basketball into one of the nation's premiere programs since taking over in 1996-97. Included in ASU's earlier run of 13 consecutive postseason appearances (2000-12) were a school record five-consecutive NCAA Tournament bids from 2005-09. During that time ASU qualified for the Elite Eight on a pair of occasions, making it one of only 15 programs in the country to have qualified for the Elite Eight at least two times between 2007-12.

Last season the Sun Devils qualified for the NCAA Tournament for the fourth consecutive season and the 12th time under Turner Throne's guidance. ASU gave eventual national champion South Carolina its toughest game of the NCAA Tournament as it led the Gamecocks by as many as 11 in the second half and took a one-point lead into the final minute of the game before falling, 71-68.

MOST WINS AS PAC-12 HEAD COACH*								
Coach	Record							
Tara VanDerveer, Stanford	870							
Charli Turner Thorne, Arizona State	413							
June Daugherty, UW/WSU	322							
Chris Gobrecht, Washington/USC	312							
*As of January 13, 2018								

In 2016 Turner Thorne was named the Pac-12 Coach of the Year (coaches and media), the second time she has been recognized with the honor (2001), after leading the Sun Devils to their second regular season Pac-12 championship. ASU would go on to earn its highest NCAA Tournament seed (No. 2) in program history. In 2016 ASU has also tied the program records for most conference wins (16) and consecutive wins (15) and set the program record for most road wins (11). Turner Thorne would go on to also be named the WBCA Region 5 Co-Coach of the Year. In 2014-15 Turner Thorne was named one of 10 semifinalists for the Naismith Women's College Coach of the Year for a season in which she led the Sun Devils to their best start in school history (18-1), their best conference start in school history (7-0), a second-place finish in the Pac-12 and 29 wins, the second-highest number of wins in school history. In 2013-14 Turner Thorne raised the curtain on the team's current era of success as she helped the Sun Devils post one of the best turnarounds in the country as they went from a 13-18 record and a ninth-place Pac-12 finish (5-13) in 2012-13 to a 23-10 record and fourth-place Pac-12 finish (11-7). Included among ASU's 23 wins in 2013-14 were three triumphs over Top 25 teams. The outstanding success Sun Devil women's basketball has enjoyed under Turner Thorne is a 180-degree difference from the program that had an aggregate record of 20-60 in the three years prior to her arrival and only two NCAA Tournament wins in its history.

FORMER VALLEY STANDOUT/UCONN TRANSFER/FIRST-YEAR LAW SCHOOL STUDENT COURTNEY EKMARK MAKES HER SUN DEVIL DEBUT IN 2017-18

In June 2016 Charli Turner Thorne announced that former UConn guard Courtney Ekmark would be transferring into the Sun Devil women's basketball program. Ekmark, who completed her sophomore season for the Huskies in 2015-16, sat out the 2016-17 season per NCAA transfer rules. She has two years of eligibility remaining. Ekmark, who earned her degree in Liberal Studies (May 2017) in only three years, is currently a first-year law student in ASU's Sandra Day O'Connor College of Law. Ekmark returned to the Valley where she helped lead St. Mary's High School to an 87-3 record (included a 49-game winning streak), three straight Division I State Titles, a No. 1 ranking in the USA Today Super 25 in 2012 and a No. 2 ranking in 2013. Ekmark was named the state of Arizona's Gatorade Player of the Year following a junior season in which she averaged 19.6 points, 5.0 rebounds and 4.0 steals. In the 2013 state tournament, she averaged 21.5 points in helping lead the Knights to the title. In the 49-37 championship game win over Pinnacle, Ekmark had a game-high 14 points, becoming the first Arizona player to be the top scorer in three consecutive championship games. In addition to her outstanding play on the hardwood, Ekmark also excelled on the tennis court for St. Mary's, earning the top singles spot on the team. As a member of UConn's two most recent NCAA championship teams (2015 and 2016), Ekmark played in 61 games, including 10 of the Huskies' 12 NCAA Tournament games. She averaged 9.3 minutes per game during those two seasons and connected on 38 percent of her field goal attempts.

ALL-TIME SUN DEVIL GREAT, CURRENT INDIANA FEVER GUARD BRIANN JANUARY JOINS SUN DEVIL WBB COACHING STAFF

All-time Sun Devil great and current Indiana Fever guard Briann January returned to ASU as an assistant coach this past April. January, who helped lead ASU to 104 wins – the most in program history in a four-year span – while playing for the Sun Devils, will continue her professional playing career with Indiana where she is currently preparing to start her ninth season.

January, who last year was named to the Pac-12 Women's Basketball All-Century Team, concluded her Sun Devil playing career at or near the top of several ASU career statistical categories including assists (first), free throw percentage (first), steals (second), free throws (second), 3-point field goal percentage (fourth), 3-point field goals (fifth) and points (seventh). A two-time Pac-10 Defensive Player of the Year, January earned honorable mention All-America recognition from the Associated Press and WBCA in 2009. During her four-year career the Sun Devils won 77 percent of their games (104-32), including 82 percent of their Pac-10 games (59-13), and qualified for the NCAA Tournament all four years, including two Elite Eight appearances (2007, '09).

January was selected by the Fever with the sixth overall pick in the 2009 WNBA Draft. In that time she has played a major role in helping Indiana qualify for the playoffs each of the last eight seasons, including three trips to the WNBA Finals and a WNBA championship in 2012. January is coming off a 2016 campaign in which she averaged 9.7 points, 1.8 rebounds and a career-best 4.7 assists per game while being named to the WNBA's All-Defensive Team for the fifth straight season. In 2014, January was named to the East All-Star Team for the WNBA's annual All-Star Game that was played in Phoenix. In 2012, January averaged 10.0 ppg in the WNBA Finals to help lead the Fever over the Minnesota Lynx for the WNBA title. As a rookie in 2009, January had an immediate impact as Indiana made its first WNBA finals appearance.

ANGIE NELP JOINS SUN DEVIL WBB COACHING STAFF; JACKIE MOORE PROMOTED TO ASSOCIATE HEAD COACH

This past May Charli Turner Thorne announced the appointment of Angie Nelp as assistant coach and that Jackie Moore had been promoted to associate head coach. Nelp joined ASU from Rice University where most recently she helped guide the Owls to a WBI Championship (the school's first postseason title) and 22 victories in 2016-17, the second-most wins in a single season. The Owls improved by 13 wins from her first to second season, one of the top increments in the nation. Players who Nelp has mentored in her time as an assistant coach have combined for 17 All-Conference awards. In addition she has helped develop three players who went on to play in the WNBA and eight players who signed to play professionally overseas.



HEAD COACH CHARLI TURNER THORNE



- The winningest coach in Sun Devil women's basketball history and No. 2 in the Pac12 in most career wins (413), Charli Turner Thorne is at the helm of an Arizona State
 program that has made it to the postseason 17 of the last 18 years, including a school
 record five consecutive NCAA Tournament appearances (2005-09), two Elite Eight
 appearances and a pair of Sweet 16 finishes. ASU's 12 NCAA Tournament appearances
 under Turner Thorne are nine more than what ASU had in the 15 years prior to her
 arrival in Tempe. Has also earned a pair of gold medals with USA Basketball.
- The 2017-18 season is the 21st for Turner Thorne who recorded the 450th victory of her career (includes 40 wins at Northern Arizona) on December 29, 2017 at Colorado. She posted her 400th win at ASU on March 17, 2017 (defeated Michigan State in the first round of the NCAA Tournament).
- Despite injuries to key personnel and a young backcourt, Turner Thorne led ASU to its fourth-consecutive NCAA Tournament appearance (12th during ASU tenure) and fourth-consecutive 20-win season (12th during ASU tenure) in 2017. The Sun Devils made it to the second round of NCAAs where they came up just short of upsetting eventual national champion South Carolina as the Sun Devils took a lead going into the final minute of the game.
- Was named the 2016 Pac-12 Coach of the Year (coaches and media), the second time she has been recognized with the honor (2001), after leading the Sun Devils to their second regular season Pac-12 championship. ASU would go on to earn its highest NCAA Tournament seed (No. 2) in program history. In 2016 ASU has also tied the program records for most conference wins (16) and consecutive wins (15) and set the program record for most road wins (11).
- In 2014-15 Turner Thorne led ASU to 29 wins (second-highest total in school history), a second-place finish in the Pac-12 and a berth in the Sweet 16 of the NCAA Tournament. The 2014-15 Sun Devils posted the best overall start (18-1) and confer-

ence start (7-0) in school history and reached 20 wins faster than any other squad (22 games).

- Since the 1996-97 season, Turner Thorne's first season at ASU, the Sun Devils lead the Pac-12 in the number of first-team All-Academic conference awards (19) and the combined number of first- and second-team All-Academic conference awards (40). In 2014-15 ASU's team GPA (3.558) was No. 7 on the Women's Basketball Coaches Association's 2015 Academic Honor Roll.
- In 2013-14, ASU recorded its 10th 20-win season (23) and its ninth NCAA Tournament berth since 2000-01. The Sun Devils advanced to the second round of the Tournament, the seventh time under Turner Thorne the Sun Devils have been among the final 32 teams or better.
- Earned her 300th win as ASU's head coach on Jan. 25, 2013. Turner Thorne joined current Stanford coach Tara Vanderveer and former Washington/USC head coach Chris Gobrecht as the only other coaches to earn at least 300 wins while coaching in the Pac-10/12. ASU's 63-60 triumph over No. 20 Syracuse on Dec. 30, 2013 was the 313th win at ASU for Turner Thorne, moving her into the No. 2 spot on the Pac-12's all-time wins list.
- In 2011 led ASU to its sixth NCAA Tournament appearance in seven years and a third-place finish in the Pac-10, ASU's ninth top-3 conference finish in 11 seasons.
- In 2009 guided the Sun Devils to the Elite Eight of the NCAA Tournament for the second time in three seasons. ASU's final 26-9 record in 2008-09 included a school record 15-game winning streak.
- Is one of three coaches (former Washington head coach Chris Gobrecht and current Stanford head coach Tara VanDerveer) in Pac-10/12 history (since the 1986-87 season) to have led their respective schools to five (or more) consecutive 20-win seasons.



HEAD COACH CHARLI TURNER THORNE

- In 2006-07 guided the Sun Devils to a school record 31 wins, including a school record 16 Pac-10 wins, and led them to the Elite Eight of the NCAA Tournament for the first time in school history. ASU concluded the 2006-07 season ranked No. 8 in the final USA Today/ESPN coaches poll and No. 10 in the final Associated Press poll, their highest FINAL rankings in each of the respective polls in school history.
- In 2005-06 led ASU to a 25-7 record. During the season led ASU to its first Top 10 ranking in 22 years.
- In 2004-05 directed ASU to a 24-10 overall record and its first NCAA Sweet Sixteen appearance in 22 years.
- Led her 2001-02 team to a 25-9 record, which at the time had tied the single-season school record for most wins.
- Guided ASU to a share of the Pac-10 title in 2001 and the inaugural Pac-10 Tournament title in 2002, the first league championships in school history.
- Started her head coaching career at Northern Arizona where she spent three seasons (40-40 record from 1992/93 1995/96) and led NAU to consecutive winning seasons in 1994-95 and 1995-96, the first coach in school history to accomplish that feat.
- As a player, lettered four years at Stanford where she played under Tara VanDerveer (for three years).
- During the summer of 2009 Turner Thorne served as the head coach of the USA Women's World University Games Team which went undefeated (7-0) and captured the gold medal at the 2009 World University Games in Belgrade, Serbia. It was Turner Thorne's second time working with USA Basketball. In the summer of 2007 Turner Thorne served as an assistant coach on USA Basketball's U21 World Championship Team which won the gold medal at the FIBA U21 World Championship in Moscow, Russia.
- Is a past president of the Women's Basketball Coaches Association's (WBCA) Executive Committee.
- Graduated from Stanford in 1988 with a bachelor's degree in psychology and later earned her master's degree in education from Washington in 1990.
- Turner Thorne and her husband, Will, have three sons Conor (18), Liam (16) and Quinn (14).



		Overall	Conf.	
/ear	School	Record	Record	Highlights
2017-18	Arizona State	13-4	4-1	Posted 450th win of her coaching career in December
016-17	Arizona State	20-13	9-9	Led ASU to fourth consecutive NCAA Tourney berth and won her 400th game as ASU's coacl
015-16	Arizona State	26-7	16-2	Tied for share of Pac-12 title/Pac-12 Coach of the Year/Led ASU to highest ever NCAA seed (#2)
014-15	Arizona State	29-6	15-3	Best start (18-1) and fastest to 20 wins in school history (22 games). Advanced to Sweet 16
013-14	Arizona State	23-10	11-7	Advanced to second round of the NCAA Tournament Team ranked as high as No. 11
012-13	Arizona State	13-18	5-13	Became third coach in Pac-12 history to record 300 career wins
010-11	Arizona State	20-11	11-7	Sixth NCAA Tournament appearance in seven years
009-10	Arizona State	18-12	9-9	11th consecutive postseason appearance (WNIT)
2008-09	Arizona State	26-9	15-3	Second Elite Eight appearance in three seasons School record 15-game winning streak
2007-08	Arizona State	22-11	14-4	School record fourth consecutive NCAA Tournament appearance
2006-07	Arizona State	31-5	16-2	School record 31 wins and ASU's first ever Elite Eight appearance
2005-06	Arizona State	25-7	14-4	Fourth NCAA appearance, (then) school record 10-game win streak
2004-05	Arizona State	24-10	12-6	Advanced to the Sweet 16 of the NCAA Tournament for first time since 1982-83
2003-04	Arizona State	17-12	11-7	WNIT, ASU's school-record fifth postseason bid
2002-03	Arizona State	16-14	7-11	Advanced to the second round of the WNIT
2001-02	Arizona State	25-9	12-6	Pac-10 Tournament Title; NCAA Second Round; Tied school record for wins in a season
2000-01	Arizona State	20-11	12-6	First ever Pac-10 title, NCAA Tournament bid
1999-00	Arizona State	14-15	7-11	WNIT bid, ASU's first postseason invite since 1992
1998-99	Arizona State	12-15	6-12	Tied for 6th Pac-10; Best league finish since 1993
L997-98	Arizona State	10-17	6-12	1st double-digit wins since 1992-93
1996-97	Arizona State	9-19	3-15	Most wins in four years
ASU Totals (2	1 seasons)	413-237	215-150	
1995-96	Northern Arizona	14-13	6-8	4th Big Sky; Second straight winning season
L994-95	Northern Arizona	14-12	6-8	5th Big Sky; 1st NAU winning season in seven years
L993-94	Northern Arizona	12-15	6-8	4th Big Sky
NAU Totals (seasons)	40-40	18-24	
Career Totals	(24 seasons)	453-277	233-174	

2017-18 SUN DEVIL WBB ROSTERS

Numerical

No.	Name	Pos.	Ht.	Yr./Exp.	Hometown/High School/Last School
1	Reili Richardson	G	5-11	So./1V	Brea, Calif./Brea Olinda
3	Sabrina Haines	G	5-10	Jr./2V	Phoenix, Ariz./Desert Vista
4	Kiara Russell	G	5-8	So./1V	Minneapolis, Minn./Osseo
11	Robbi Ryan	G	5-9	So./1V	Sheridan, Wyo./Sheridan
21	Sophia Elenga	F	6-1	Jr./TR	Nogent Sur Oise, France/Lycee Alain Fournier/Cochise College
22	Courtney Ekmark	G/F	6-0	RJr./TR	Arcadia, Ariz./St. Mary's/UConn
24	Bre'yanna Sanders	G/F	6-0	Fr/HS	Fresno, Calif./Clovis West
33	Charnea Johnson-Chapman	С	6-3	Jr./2V	Moreno Valley, Calif./Canyon Springs
42	Kianna Ibis	F	6-1	Jr./2V	Omaha, Neb./Benson
44	Eva Rubin	С	6-5	Fr./HS	Flossmoor, Ill./Homewood Flossmoor
52	Jamie Ruden	F	6-1	So./1V	Rochester, Minn./John Marshall

^{^ –} Has used redshirt year

Alphabetical

No.	Name	Pos.	Ht.	Yr./Exp.	Hometown/High School/Last School
22	Courtney Ekmark	G/F	6-0	RJr./TR	Arcadia, Ariz./St. Mary's/UConn
21	Sophia Elenga	F	6-1	Jr./TR	Nogent Sur Oise, France/Lycee Alain Fournier/Cochise College
3	Sabrina Haines	G	5-10	Jr./2V	Phoenix, Ariz./Desert Vista
42	Kianna Ibis	F	6-1	Jr./2V	Omaha, Neb./Benson
33	Charnea Johnson-Chapman	С	6-3	Jr./2V	Moreno Valley, Calif./Canyon Springs
1	Reili Richardson	G	5-11	So./1V	Brea, Calif./Brea Olinda
44	Eva Rubin	С	6-5	Fr./HS	Flossmoor, Ill./Homewood Flossmoor
52	Jamie Ruden	F	6-1	So./1V	Rochester, Minn./John Marshall
4	Kiara Russell	G	5-8	So./1V	Minneapolis, Minn./Osseo
11	Robbi Ryan	G	5-9	So./1V	Sheridan, Wyo./Sheridan
24	Bre'yanna Sanders	G/F	6-0	Fr/HS	Fresno, Calif./Clovis West

^{^ -} Has used redshirt year

Head Coach: Charli Turner Thorne (21st season) **Associate Head Coach:** Jackie Moore (6th season)

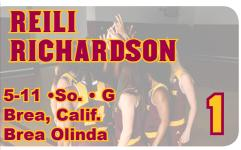
Assistant Coaches: Angie Nelp (1st season), Briann January (1st season)

Pronunciation Guide

Charnea Johnson-Chapman – CHAR-nay Sophia Elenga – E-len-ga Kianna Ibis – Key-Awn-uh Eye-bis Kiara Russell – Key-air-uh Bre'yanna Sanders – Bree-yanna







Career Notes

- Has played in 50 games (38 starts)
- Started 25 games as a freshman and earned Pac-12 All-Freshman honorable mention honors following a season in which she led the team in assists and was third in scoring.
- Set program record for most assists by a freshman (126), surpassing the previous mark of 104 set by Kylan Loney in 2002. Also posted seventh-highest point total by a freshman in program history (277 points).
- Has made 79.4 percent (100-126) of her career free throw attempts.
- Earned a silver medal playing for the USA Basketball Women's U19 Team at the 2017 FIBA U19 World Cup in Italy.

2017-18

- Has played in every game (13 starts) and currently leads team in assists (5.4 apg) and assist-to-turnover ratio (No. 1 in nation as of Jan. 13), is 4th in 3-point FGs (10) and FT pct. (.700) and 5th in steals (0.8 spg).
- Has 65 assists and only 12 turnovers in ASU's last 12 games.
- Has had zero (5x) or one turnover (5x) 10x this season.
- Dished out 10 assists in wins over Sacramento State (Nov. 18) and Buffalo (Dec. 2) and set new career high with 11 assists vs. Cal (Jan. 5). In those 3 games had a combined total of 31 assists/only 3 turnovers.
- Was named to ASU Classic All-Tournament Team after averaging 7.5 ppg, 7.0 apg and 5.0 ppg in wins over Buffalo/UC Riverside.
- Scored a career-high 18 points (included a career high 4 triples) at Florida State (Dec. 17).
- Just missed another double-digit assist game (9) to go with 2 points, 2 steals and 4 rebounds vs. Arkansas (Dec. 21).
- Dished out 6 assists/tied career high with 7 rebs at Colorado (Dec. 29).
- Averaged 6.5 points, 6.0 assists and 6.0 rebounds in wins at Colorado (Dec. 29) and at Utah (Dec. 31).
- Spectacular outing vs. Cal (Jan. 5) included career-high 11 assists (0 turnovers) to go with 6 points and 4 rebounds.
- Scored 9 of her 11 points in the 2nd half of ASU's win over Stanford (Jan. 7).



Career Notes

- Has played in 75 games (38 starts).
- Entered the 2017-18 season as the team's active career leader in points (401), 3-pointers (44) and steals (55).
- Has made 86.6 percent (123-142) of her career free throw attempts.
- Has scored in double figures 18x in her career with eight of those efforts coming in the last 11 games of 2016-17.
- Earned Pac-12 All-Freshman honorable mention honors in 2016.
- Earned Pac-12 All-Academic honorable mention recognition in 2017.

- Is out for the remainder of the season after suffering a knee injury in the second half of ASU's contest vs. UC Riverside (Dec. 3). Haines had played in all 9 of ASU's games (6 starts) and had scored in double figures 5x, including career-high-tying 19 points in win vs. Sacramento State (Nov. 18).
- At the time of her injury Haines led the team in FT percentage (86.7/1st in Pac-12), was 2nd in scoring (10.2 ppg) & tied for 2nd in steals (1.2 spg).
- Grabbed career-high 9 rebounds in win at Fresno State (Nov. 15).
- •Tied for the team lead in scoring (16 points) in season opening win vs. UTSA (Nov. 12).
- Hit a trio of 3s, was 6-6 FTs and scored 17 points vs. Buffalo (Dec. 2).
- Named to ASU Classic All-Tourney Team after averaging 14.5 ppg while shooting 56 pct in wins vs. Buffalo/UC Riverside.

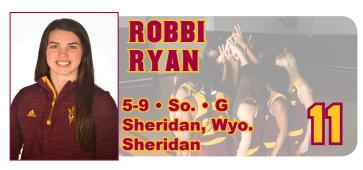


Career Notes

- Has played in 43 games (14 starts).
- Started the first seven games as ASU's point guard in 2016-17 before a quad injury at the start of December forced her to miss six straight games.
- Would go on to finish her freshman campaign tied for third on the team in assists per game (1.8) and fifth in steals (0.9 spg).

2017-18

- Has played in every game (4 starts) and is currently tied for the team lead in steals (1.2 spg) and is 2nd in assists (3.3 apg) and assist-to-turnover ratio.
- Has 35 assists and only 8 turnovers in ASU's last 9 games.
- Has had zero (7x) or one turnover (4x) 11x this season.
- Led team with career-high 7 assists in season opening win over UTSA (Nov. 12).
- Scored career-high 9 points and tied (then) career-high with 4 steals in win over Sacramento State (Nov. 18).
- Grabbed a season-high 5 rebounds to go with 5 points and 5 assists at Florida State (Dec. 10).
- Produced second straight 5-point, 5-rebound effort to go with 4 assists (0 turnovers) vs. Idaho (Dec. 18).
- Tied career high with 9 points to go with 6 assists (zero TOs) and 4 rebounds vs. Arkansas (Dec. 21).
- Scored 8 points and had 4 assists in win vs. Cal (Jan. 5).
- Had a career-high 5 assists to go with 7 points and 3 assists in win over Stanford (Jan. 7).



Career Notes

- Has played in 50 games (23 starts).
- Played in every game as a freshman (12 starts) and finished third on the team in 3-pointers (15) and fifth in scoring (6.5 ppg), rebounds (2.9 rpg) and assists (1.6 apg).
- Two-time Gatorade Player of the Year for the State of Wyoming in basketball and once in soccer.
- Is a member of ASU's Barrett, The Honors College.

- Has played in every game (11 starts) and is 3rd on the team in 3-point FGs (11) and 3-point FG percentage (36.7), 4th in scoring (10.1 ppg), FG percentage (47.9), O-rebs (1.5 rpg) and steals (0.9 spg) and 5th in rebounds (3.8 rpg).
- Has scored in double figures 10x, including a career-high-tying 19 points at Oregon State (Jan. 12).
- Has averaged 13.8 points and 5.7 rebounds in last 4 games.
- Has recorded a season-best 2 steals 5x this season.
- Was named to Cancun Challenge All-Tournament Team after averaging 9.7 ppg and making 56 pct of FGs (14-25) in ASU's 3 games.
- Had 14 points to go with a career-high 6 assists in win over Sacramento State (Nov. 18).
- Scored 12 points (10 in the 2nd half) and tied career high with 8 rebounds in win over Colgate (Nov. 19).
- Scored a season-high 15 points (6-12 FGs) at Florida State (Dec. 10).
- Added 12 points (6-8 FGs) vs. Idaho (Dec. 18).
- Scored 14 points to go with 7 rebounds and 2 steals in win at Utah (Dec. 31).
- Was a difference maker in ASU's win over Cal (Jan. 5) after scoring all 13 of her points in the 2nd half (5-7 FGs/2-3 3FGs).
- Scored 9 points and tied career high with 8 rebounds in win vs. Stanford (Jan. 7).
- Led ASU with a career-high-typing 19 points (8-16 FGs) at Oregon State (Jan. 12).



Career Notes

- Transferred to ASU from Cochise College (Douglas, Ariz.) where she earned Arizona Community College Athletic Conference (ACCAC) First-Team honors and First-Team All-Region I (Div. I) recognition in 2016 and 2017.
- Helped lead the Apaches to their best record in program history (28-4) in 2017 as they captured their first Region 1 Division 1 championship in more than 30 years.

2017-18

- Has played in every game and is currently 2nd on the team lead in O-rebounds (2.1 rpg), is tied for 3rd in rebounds (4.1 rpg) and 5th in FG pct. (47.1).
- Is shooting 60.7 percent (17-28) from the floor in Pac-12 play.
- Had five-game stretch during non-conference play in which she averaged 8.4 ppg and shot 75 percent (15-20) from the floor.
- Made all six of her field goals and scored 16 points to go with 6 rebounds in win vs. Sacramento State (Nov. 18).
- Scored 11 points (3-3 FGs/5-7 FTs) vs. Columbia (Nov. 25).
- Scored 8 points and grabbed 7 rebs vs. UCR (Dec. 3).
- Pulled down a career-high 9 rebounds vs. Arkansas (Dec. 21).
- Averaged 13.0 ppg, 4.5 rpg and connected on 73 percent of her FGs (11-15) in ASU's wins at Colorado (Dec. 29) and at Utah (Dec. 31)... Scored 11 of her game- and career-high 17 points in the 3rd quarter at Colorado. Made 7-8 FGs/3-4 FTs and grabbed 7 rebs... Added 9 points at Utah and had 2 steals, including one on inbounds pass with 12 seconds left as Utah (down by one) was looking for go-ahead basket.



Career Notes

- Valley native who transferred to ASU in June 2016 after playing two seasons for UConn where she was part of two national championship teams
- In her three years playing for St. Mary's, helped lead the Knights to an 87-3 record that included a 49-game winning streak, three straight Division I State Titles, a No. 1 ranking in the USA Today Super 25 in 2012 and a No. 2 ranking in 2013.
- Tied the ASU single-game school record for 3-pointers (7) in win over Arkansas (Dec. 21, 2017).
- Is currently in her first year of law school at ASU's Sandra Day O'Connor College of Law.

<u> 2017-18</u>

- Has started every game this season and currently leads the team in 3-point FGs (21), is tied for the team lead in steals (1.2 spg), is 2nd in FT pct. (82.4), is 2nd in rebounding (4.4 rpg), tied for 3rd in assists (2.4 apg) and 5th in scoring (9.0 ppg) and O-rebs (1.1 rpg).
- Is averaging 10.7 ppg and shooting 39 percent (12-31) from 3-point range and is 8-8 FTs in last 6 games.
- Has grabbed 5 or more rebounds 9x, including a career-high 10 rebounds vs. Sacramento State (Nov. 18).
- Has scored in double figures 6x, including a career-high 23 points in ASU's win over Arkansas (Dec. 21).
- Posted first double-double of her career (10 points, career-high 10 rebounds in win over Sacramento State (Nov. 18).
- Scored 12 points and grabbed 7 rebounds in win over UC Riverside (Dec. 3).
- Knocked down 3 triples at Florida State (Dec. 10).
- Solid effort produced 8 points, 7 rebounds vs. Idaho (Dec. 18).
- Scored a career-high 23 points and tied the single-game school record for 3-pointers (7) in ASU's win over Arkansas (Dec. 21).
- Had 13 points to go with 6 rebs in win at Colorado (Dec. 29).
- Added 9 points, 6 rebounds and 3 assists in win at Utah (Dec. 31).



Career Notes

- Accounted for 1,258 career points and nearly 1,000 rebounds in her HS career and was named the Fresno Bee Co-Player of the Year in 2017 after helping lead her Clovis West squad to a 34-2 record and the CIF State Open Division title.
- Helped Clovis West to a record of 117-15 and four Central Section crowns in her four years.

2017-18

- Has played in 12 games and is currently 4th on the team in 3-point FG percentage (35.7).
- Is shooting 58 percent (7-12) in last 7 games, including 44 percent (4-9) from long range
- Five of her 8 FGs this season have been 3-pointers.
- Connected from long distance in first career game vs. UTSA (Nov. 12).
- Has grabbed a season-high 4 rebounds 2x: vs. Sacramento State (Nov. 18) and vs. UC Riverside (Dec. 3).
- Scored season-high 7 points in win over Arkansas (Dec. 21).
- Added 5 points in win at Colorado (Dec. 29).

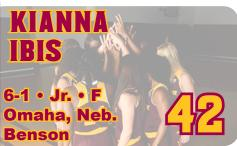


Career Notes

- Has played in 71 games (17 starts all in 2017-18).
- Played in 29 games (6.8 minutes per game) as a sophomore and made 48 percent of her FG attempts (13-27) and was fourth on the team in shot blocks (9).
- Appeared in 25 games as a freshman and scored a season-high 8 points at Hawaii (11/28/15) and grabbed season-high five rebounds in win over CSUN (12/28/15).
- Has connected on 53.1 percent of her career FG attempts (85-160).

- Has started every game and currently leads the team in FG pct. (57.9), rebounds (7.1 rpg), O-Rebs (2.4 rpg) and blocks (0.6 bpg).
- Has made 60 percent of her shots in Pac-12 play (12-20).
- Is shooting 64.7 percent (33-51) in the second half of games.
- Has grabbed 7 or more rebounds 11x, including 10 in wins over Sacramento State (Nov. 18) and vs. Cal (Jan. 5) and a career-high 12 in win over Idaho (Dec. 18).
- Scored career-high 16 points (7-9 FGs) in win at Fresno State (Nov. 15).
- Just missed first career double-double (9 points, 10 rebounds) in win over Sacramento State (Nov. 18).
- Turned in solid outing with 8 points, 7 rebounds vs. Miss. St. (Nov. 23).
- Scored 10 points and grabbed 8 rebounds vs. Columbia (Nov. 25) and added 10 more points with 7 rebs in win over Buffalo (Dec. 2).
- Poured in 13 points (6-8 FGs) & grabbed 6 rebs vs. Arkansas (Dec. 21).
- Grabbed team-high 10 rebounds in win vs. Cal (Jan. 5).
- Was perfect from the floor (6-6 FGs) against Stanford (Jan. 7) as she scored 12 of her career-high-tying 16 points in the second half while also grabbing nine rebounds.





Career Notes

- Has played in 81 career games (17 starts all in 2017-18).
- Is ASU's active career leader in rebounds (247)/blocks (29).
- Played in 33 games as a sophomore and more than doubled minutes per game as a freshman (17.6/7.9).
- Played in 31 games as a freshman and connected on 59 percent (17-29) of her shots in the final nine games of the season.

2017-18

- Has started every game and currently leads ASU in scoring (13.1 ppg), is 2nd in FG percentage (50.8) and 3-point FG pct (41.2) is tied for 3rd in rebounds (4.1), is 3rd in FT pct. (78.4), steals (1.1 spg) and O-rebs (1.6 rpg) and 5th in assists (1.0 apg).
- Games at Utah (Dec. 31) and vs. Cal (Jan. 5) saw her come through with one of the best two-game performances in recent memory as she has averaged 28.0 ppg while knocking down 57 percent of her FGs (24-42) and 3-point FGs (4-7).
- Has scored in double figures 12x, including a career-high 30 points in ASU's win at Utah (Dec. 31), the most points scored by a Sun Devil since 2004.
- Has grabbed 5 or more rebounds 7x, including career-high 9 vs. UTSA (Nov. 12) and at Florida State (Dec. 10).
- Just missed first career double-double with 16 points/career-high 9 rebounds in season opening win vs. UTSA (Nov. 12) and again with 11 points 9 rebounds at Florida State (Dec. 10).
- Scored team-high 14 points (6-8 FGs) vs. Miss. St. (Nov. 23).
- Was named MVP of the ASU Classic after averaging 13.0 ppg) in wins over Buffalo (Dec. 2) and UC Riverside (Dec. 3). Led team with 18 points in win over Buffalo (Dec. 2).
- Scored 14 of her 16 points in the 1st half of win vs. Idaho (Dec. 18).
- Added 13 points on 6-10 shooting in win over Arkansas (Dec. 21).
- Scored career-high 30 points the first Sun Devil to score 30 or more points since 2004 on 13-20 shooting (included career-high 3 triples) in ASU's win at Utah (Dec. 31).
- Poured in 16 of her game-high 26 points in the 2nd half and also grabbed 6 rebounds in ASU's win over Cal (Jan. 5).



Career Notes

- A 2017 graduate of Homewood-Flossmoor High School in Flossmoor, III.
- Earned Class 3A/4A All-State recognition from the Illinois Basketball Coaches Association and was named to the All-Area and All-Conference teams as a senior in 2017. Also earned second-team recognition on the News-Gazette All-State Girls' Basketball Team.
- Was one of nine girls players from the state of Illinois nominated for the 2017 McDonald's All-American Game.

- Has played in 7 games (6.3 mpg).
- Has gotten into the scoring column in 6 of her 7 appearances, including a season-high 5 points in win over Sacramento State (Nov. 18).



Career Notes

- Has played in 31 games.
- Outstanding shooter who missed all 18 Pac-12 regular season games after suffering a foot injury in the days leading up to ASU's conference opener.
- Despite limited playing time with the injury last season, was projected to be one of ASU's top returning offensive players in 2017-18.
- Is a member of ASU's Barrett, The Honors College.

- Has played in 16 games and has scored in double figures 10x, including an earlier streak of 4 straight and 8x in last 12 games.
- Currently leads the Pac-12 in 3-point FG percentage (51.3/20-39). Is 2nd on the team in 3-point FGs (20) and scoring (10.1 ppg) and 3rd in FG percentage (48.6.
- Had back-to-back, 10-point games while shooting a combined 69 pct (9-13) in wins at Fresno State (Nov. 15)/vs. Sacramento State (Nov. 18).
- Tied her then-career-high in scoring (12 points) in consecutive outings vs. Green Bay (Nov. 24) and vs. Columbia (Nov. 25).
- Established a then-career high (13 points) in win over Buffalo (Dec. 2).
- Knocked down 3 triples and scored 11 points in win over UC Riverside (Dec. 3).
- Poured in a career-high 19 points (8-14 FGs) and grabbed a career-best 6 rebounds in win over Idaho (Dec. 18).
- Connected on career-high four 3-pointers (4-4) and scored 14 points in win over Arkansas (Dec. 21).
- Came back with 16-point effort to go with 5 rebounds in win at Colorado (Dec. 29).
- Scored 5 of her 9 points, including the game-winning basket with 12 seconds left in ASU's 83-81 win at Utah (Dec. 31).
- Hit 6-10 FGs and scored 9 of 14 points in the 2nd half in win over Cal (Jan. 5).

2017-18 Sun Devil Women's Basketball Arizona State Combined Team Statistics (as of Jan 12, 2018) All games

RECORD:	OVERALL	HOME	AWAY	NEUTRAL
ALL GAMES	13-4	9-0	3-2	1-2
CONFERENCE	4-1	2-0	2-1	0-0
NON-CONFERENCE	9-3	7-0	1-1	1-2

					Total		3-Poi	nt	F-Thro	W		Rebou	ınds									
##	Player	gp-gs	min	avg	fg-fga	fg%	3fg-fga	3fg%	ft-fta	ft%	off	def	tot	avg	pf	dq	a	to	blk	stl	pts	avg
42	Ibis, Kianna	17-17	404	23.8	93-183	.508	8-19	.421	29-37	.784	27	43	70	4.1	27	0	17	14	7	19	223	13.1
52	Ruden, Jamie	16-0	216	13.5	68-140	.486	20-39	.513	8-12	.667	11	30	41	2.6	13	0	7	12	2	3	164	10.3
03	Haines, Sabrina	9-6	220	24.4	29-72	.403	8-28	.286	26-30	.867	9	25	34	3.8	20	1	8	17	0	11	92	10.2
11	Ryan, Robbi	17-11	460	27.1	70-146	.479	11-30	.367	21-33	.636	26	39	65	3.8	35	1	41	32	3	16	172	10.1
22	Ekmark, Courtney	17-17	430	25.3	52-141	.369	21-71	.296	28-34	.824	20	55	75	4.4	26	0	40	24	4	20	153	9.0
33	Johnson-Chapman, Ch	17-17	376	22.1	55-95	.579	0-0	.000	22-39	.564	41	79	120	7.1	49	2	15	25	10	10	132	7.8
21	Elenga, Sophia	17-0	310	18.2	41-87	.471	1-4	.250	18-28	.643	36	34	70	4.1	30	0	13	17	4	13	101	5.9
01	Richardson, Reili	17-13	464	27.3	34-98	.347	10-40	.250	21-30	.700	12	50	62	3.6	10	0	92	20	2	14	99	5.8
04	Russell, Kiara	17-4	371	21.8	23-67	.343	0-6	.000	25-36	.694	11	29	40	2.4	29	0	56	20	0	21	71	4.2
44	Rubin, Eva	7-0	44	6.3	7-18	.389	0-0	.000	4-6	.667	1	3	4	0.6	6	0	1	2	1	1	18	2.6
24	Sanders, Bre'yanna	12-0	105	8.8	8-18	.444	5-14	.357	0-0	.000	5	13	18	1.5	7	0	7	3	0	7	21	1.8
	Team										28	33	61					5				
	Total	17	3400		480-1065	.451	84-251	.335	202-285	.709	227	433	660	38.8	252	4	297	191	33	135	1246	73.3
	Opponents	17	3400		366-929	.394	76-269	.283	149-219	.680	151	390	541	31.8	294	-	182	286	49	87	957	56.3

TEAM STATISTICS	ASU	OPP
SCORING	1246	957
Points per game	73.3	56.3
Scoring margin	+17.0	-
FIELD GOALS-ATT	480-1065	366-929
Field goal pct	.451	.394
3 POINT FG-ATT	84-251	76-269
3-point FG pct	.335	.283
3-pt FG made per game	4.9	4.5
FREE THROWS-ATT	202-285	149-219
Free throw pct	.709	.680
F-Throws made per game	11.9	8.8
REBOUNDS	660	541
Rebounds per game	38.8	31.8
Rebounding margin	+7.0	-
ASSISTS	297	182
Assists per game	17.5	10.7
TURNOVERŠ	191	286
Turnovers per game	11.2	16.8
Turnover margin	+5.6	-
Assist/turnover ratio	1.6	0.6
STEALS	135	87
Steals per game	7.9	5.1
BLOCKS	33	49
Blocks per game	1.9	2.9
ATTENDANČE	24623	15521
Home games-Avg/Game	9-2736	5-2631
Neutral site-Avg/Game	-	3-788

Score by Periods	1st	2nd	3rd	4th	Totals
Arizona State	306	327	316	297	1246
Opponents	238	208	253	258	957

	Date	Opponent		Score	Att.
	11/12/17	UTSA	W	74-42	4639
	11/15/17	at Fresno State	W	81-49	2209
	11/18/17	SACRAMENTO STATE	W	106-58	1788
	11/19/17	COLGATE	W	65-54	5394
#	11/23/17	vs MISSISSIPPI STATE	L	57-65	982
#	11/24/17	vs GREEN BAY	L	48-61	400
#	11/25/17	vs COLUMBIA	W	72-48	982
	12/2/17	BUFFALO	W	76-57	2233
	12/3/17	UC RIVERSIDE	W	73-48	1523
	12/10/17	at Florida State	L	66-77	3671
	12/18/17	IDAHO	W	77-33	1723
	12/21/17	ARKANSAS	W	89-43	1988
*	12/29/17	at Colorado	W	72-47	1860
*	12/31/17	at UTAH	W	83-81	1463
*	1/5/18	CALIFORNIA	W	80-71	2239
*	1/7/18	STANFORD	W	73-66	3096
*	1/12/18	at Oregon State	L	54-57	3954

^{* =} Conference game # = Cancun Challenge

2017-18 Sun Devil Women's Basketball Arizona State Combined Team Statistics (as of Jan 12, 2018) Conference games only

RECORD:	OVERALL	HOME	AWAY	NEUTRAL
ALL GAMES	4-1	2-0	2-1	0-0
CONFERENCE	4-1	2-0	2-1	0-0
NON-CONFERENCE	0-0	0-0	0-0	0-0

					Total		3-Poi	nt	F-Thre	OW		Rebou	ınds									
##	Player	gp-gs	min	avg	fg-fga	fg%	3fg-fga	3fg%	ft-fta	ft%	off	def	tot	avg	pf	dq	а	to	blk	stl	pts	avg
42	Ibis, Kianna	5-5	122	24.4	29-64	.453	5-9	.556	15-17	.882	8	12	20	4.0	9	0	2	7	0	5	78	15.6
11	Ryan, Robbi	5-5	158	31.6	23-54	.426	5-14	.357	11-19	.579	9	14	23	4.6	13	1	11	7	0	6	62	12.4
52	Ruden, Jamie	5-0	74	14.8	21-43	.488	5-13	.385	2-3	.667	2	10	12	2.4	5	0	4	8	0	0	49	9.8
22	Ekmark, Courtney	5-5	149	29.8	14-38	.368	5-21	.238	8-8	1.000	4	20	24	4.8	8	0	12	6	1	6	41	8.2
21	Elenga, Sophia	5-0	87	17.4	17-28	.607	0-0	.000	6-9	.667	9	10	19	3.8	6	0	5	6	0	4	40	8.0
01	Richardson, Reili	5-5	154	30.8	11-33	.333	2-11	.182	12-17	.706	5	18	23	4.6	6	0	29	8	1	4	36	7.2
33	Johnson-Chapman, Ch	5-5	112	22.4	12-20	.600	0-0	.000	4-8	.500	11	21	32	6.4	18	1	5	2	1	1	28	5.6
04	Russell, Kiara	5-0	109	21.8	7-20	.350	0-2	.000	6-12	.500	4	8	12	2.4	4	0	15	6	0	7	20	4.0
24	Sanders, Bre'yanna	5-0	32	6.4	3-5	.600	2-4	.500	0-0	.000	0	2	2	0.4	3	0	2	1	0	3	8	1.6
44	Rubin, Eva	1-0	3	3.0	0-1	.000	0-0	.000	0-0	.000	0	0	0	0.0	1	0	0	0	0	0	0	0.0
_	Team										11	8	19					1				
	Total	5	1000		137-306	.448	24-74	.324	64-93	.688	63	123	186	37.2	73	2	85	52	3	36	362	72.4
	Opponents	5	1000		129-283	.456	22-80	.275	42-60	.700	38	120	158	31.6	84	-	65	71	19	28	322	64.4

TEAM STATISTICS	ASU	OPP
SCORING	362	322
Points per game	72.4	64.4
Scoring margin	+8.0	-
FIELD ĞOALŠ-ATT	137-306	129-283
Field goal pct	.448	.456
3 POINT FĠ-ATT	24-74	22-80
3-point FG pct	.324	.275
3-pt FG made per game	4.8	4.4
FREE THROWS-ATT	64-93	42-60
Free throw pct	.688	.700
F-Throws made per game	12.8	8.4
REBOUNDS	186	158
Rebounds per game	37.2	31.6
Rebounding margin	+5.6	-
ASSISTS	85	65
Assists per game	17.0	13.0
TURNOVERŠ	52	71
Turnovers per game	10.4	14.2
Turnover margin	+3.8	-
Assist/turnover ratio	1.6	0.9
STEALS	36	28
Steals per game	7.2	5.6
BLOCKS	3	19
Blocks per game	0.6	3.8
ATTENDANCE	5335	7277
Home games-Avg/Game	2-2668	3-2426
Neutral site-Avg/Game	-	0-0

Score by Periods	1st	2nd	3rd	4th	Totals
Arizona State	99	80	97	86	362
Opponents	70	61	92	99	322

	Date	Opponent		Score	Att.
*	12/29/17	at Colorado	W	72-47	1860
*	12/31/17	at UTAH	W	83-81	1463
*	1/5/18	CALIFORNIA	W	80-71	2239
*	1/7/18	STANFORD	W	73-66	3096
*	1/12/18	at Oregon State	L	54-57	3954

^{* =} Conference game # = Cancun Challenge

Individual Career History

						[Ekmark, C	ourtne	ey .										
			Total		3-Point		F-Throw			Rebo									Scoring
Season 2017-18	gp-gs 17-17	min/avg 430/25.3	fg-fga 52-141	.369	fg-fga 21-71	.296	ft-fta 28-34	.824	off 20	def 55	tot 75	avg 4.4	pf 26	<u>fo</u> 0	ast 40	to	blk 4	stl 20	pts avg 153 9.0
TOTAL	17-17	430/25.3	52-141	.369	21-71	.296	28-34	.824	20	55	75	4.4	26	0	40	24	4	20	153 9.0
							Elenga, S	Sophia											
Season	an ac	min/aya	Total	net	3-Point	net	F-Throw ft-fta		off	Rebo		2) (2)	nf	fo	act	to	hlk	ctl	Scoring
2017-18	gp-gs 17-0	min/avg 310/18.2	fg-fga 41-87	.471	fg-fga 1-4	.250	18-28	.643	36	def 34	70	4.1	9f 30	<u>fo</u>	13	17	blk 4	stl 13	pts avg 101 5.9
TOTAL	17-0	310/18.2	41-87	.471	1-4	.250	18-28	.643	36	34	70	4.1	30	0	13	17	4	13	101 5.9
		1		ı			Haines, S	<u>abrina</u>	<u> </u>			1							
Season	qp-qs	min/avg	Total fg-fga	pct	3-Point fg-fga	pct	F-Throw ft-fta	s pct	off	Rebo def	unds tot	avg	pf	fo	ast	to	blk	stl	Scoring pts avg
2015-16 2016-17	33-0 33-32	574/17.4 896/27.2	60-144	.417 .359	15-47 29-75	.319 .387	39-45 58-67	.867 .866	25 18	47 66	72 84	2.2	53 73	0	27 79	24 55	4	23 32	174 5.3 227 6.9
2017-18	9-6	220/24.4	70-195 29-72	.403	8-28	.286	26-30	.867	9	25	34	3.8	20	1	8	17	0	11	92 10.2
TOTAL	75-38	1690/22.5	159-411	.387	52-150	.347	123-142	.866	52	138	190	2.5	146	2	114	96	5	66	493 6.6
		ı		İ		i	lbis, Kia	1				Í						ĺ	
Season	qp-qs	min/avg	Total fg-fga	pct	3-Point fg-fga	pct	F-Throw ft-fta	s pct	off	Reboi def	unds tot	avg	pf	fo	ast	to	blk	stl	Scoring pts avg
2015-16 2016-17	31-0 33-0	244/7.9 582/17.6	37-89 76-191	.416 .398	1-12 7-16	.083 .438	11-18 17-29	.611 .586	17 48	33 79	50 127	1.6 3.8	19 35	0	5 22	19 47	8 14	10 23	86 2.8 176 5.3
2017-18	17-17	404/23.8	93-183	.508	8-19	.421	29-37	.784	27	43	70	4.1	27	0	17	14	7	19	223 13.1
TOTAL	81-17	1230/15.2	206-463	.445	16-47	.340	57-84	.679	92	155	247	3.0	81	0	44	80	29	52	485 6.0
						l a la	Cl		Ch a										
		ı		ı		Joh	nson-Cha	1	Cha			1						1	
Season	gp-gs	min/avg	Total fg-fga	pct	3-Point fg-fga	Joh pct	nson-Cha F-Throw ft-fta	1	Cha	Rebo	unds tot	avg	pf	fo	ast	to	blk	stl	Scoring pts avg
2015-16	25-0	152/6.1	fg-fga 17-38	.447	fg-fga 0-0	pct .000	F-Throw ft-fta 4-11	s pct	off 19	def 22	tot 41	1.6	23	1	2	9	3	6	pts avg 38 1.5
2015-16 2016-17 2017-18	25-0 29-0 17-17	152/6.1 197/6.8 376/22.1	fg-fga 17-38 13-27 55-95	.447 .481 .579	fg-fga 0-0 0-0 0-0	pct .000 .000	F-Throw ft-fta 4-11 0-5 22-39	pct .364 .000 .564	off 19 18 41	def 22 25 79	tot 41 43 120	1.6 1.5 7.1	23 34 49	1 0 2	2 5 15	9 14 25	3 9 10	6 8 10	pts avg 38 1.5 26 0.9 132 7.8
2015-16 2016-17	25-0 29-0	152/6.1 197/6.8	fg-fga 17-38 13-27	.447 .481	fg-fga 0-0 0-0	pct .000 .000 .000	F-Throw ft-fta 4-11 0-5 22-39 26-55	s pct .364 .000 .564 .473	off 19 18 41 78	def 22 25	41 43	1.6 1.5	23 34	1 0	2 5	9 14	3 9	6 8	pts avg 38 1.5 26 0.9
2015-16 2016-17 2017-18	25-0 29-0 17-17	152/6.1 197/6.8 376/22.1	fg-fga 17-38 13-27 55-95 85-160	.447 .481 .579	fg-fga 0-0 0-0 0-0 0-0	pct .000 .000 .000	F-Throw ft-fta 4-11 0-5 22-39 26-55 Richardso	s pct .364 .000 .564 .473 n, Rei	off 19 18 41 78	def 22 25 79 126	41 43 120 204	1.6 1.5 7.1	23 34 49	1 0 2	2 5 15	9 14 25	3 9 10	6 8 10	pts avg 38 1.5 26 0.9 132 7.8 196 2.8
2015-16 2016-17 2017-18	25-0 29-0 17-17	152/6.1 197/6.8 376/22.1	fg-fga 17-38 13-27 55-95	.447 .481 .579	fg-fga 0-0 0-0 0-0	pct .000 .000 .000	F-Throw ft-fta 4-11 0-5 22-39 26-55	s pct .364 .000 .564 .473 n, Rei	off 19 18 41 78	def 22 25 79	41 43 120 204	1.6 1.5 7.1	23 34 49	1 0 2	2 5 15	9 14 25	3 9 10	6 8 10	pts avg 38 1.5 26 0.9 132 7.8
2015-16 2016-17 2017-18 TOTAL	25-0 29-0 17-17 71-17 gp-gs 33-25	152/6.1 197/6.8 376/22.1 725/10.2 min/avg	fg-fga 17-38 13-27 55-95 85-160 Total fg-fga 88-258	.447 .481 .579 .531	fg-fga 0-0 0-0 0-0 0-0 3-Point fg-fga 22-92	pct .000 .000 .000 .000 .000 .000 .000	F-Throw ft-fta 4-11 0-5 22-39 26-55 Richardso F-Throw ft-fta 79-96	s pct .364 .000 .564 .473 n, Rei s pct .823	off 19 18 41 78 Ii	def 22 25 79 126 Reboo def 53	tot 41 43 120 204 unds tot 75	1.6 1.5 7.1 2.9 avg 2.3	23 34 49 106 pf 39	1 0 2 3	2 5 15 22 ast 126	9 14 25 48 to	3 9 10 22 blk 7	6 8 10 24 stl	pts avg 38 1.5 26 0.9 132 7.8 196 2.8 Scoring pts avg 277 8.4
2015-16 2016-17 2017-18 TOTAL Season	25-0 29-0 17-17 71-17	152/6.1 197/6.8 376/22.1 725/10.2	fg-fga 17-38 13-27 55-95 85-160 Total fg-fga	.447 .481 .579 .531	fg-fga 0-0 0-0 0-0 0-0 3-Point fg-fga	pct .000 .000 .000 .000	F-Throw ft-fta 4-11 0-5 22-39 26-55 Richardso F-Throw ft-fta	s pct .364 .000 .564 .473 n, Rei	off 19 18 41 78 li	def 22 25 79 126	tot 41 43 120 204 unds tot	1.6 1.5 7.1 2.9	23 34 49 106	1 0 2 3	2 5 15 22 ast	9 14 25 48 to	3 9 10 22 blk	6 8 10 24 stl	pts avg 38 1.5 26 0.9 132 7.8 196 2.8 Scoring pts avg
2015-16 2016-17 2017-18 TOTAL Season 2016-17 2017-18	25-0 29-0 17-17 71-17 gp-gs 33-25 17-13	152/6.1 197/6.8 376/22.1 725/10.2 min/avg 935/28.3 464/27.3	fg-fga 17-38 13-27 55-95 85-160 Total fg-fga 88-258 34-98	.447 .481 .579 .531 pct .341 .347	fg-fga 0-0 0-0 0-0 0-0 3-Point fg-fga 22-92 10-40	pct .000 .000 .000 .000 .000 .000 .000 .0	F-Throw ft-fta 4-11 0-5 22-39 26-55 Richardso F-Throw ft-fta 79-96 21-30	s pct .364 .000 .564 .473 n, Rei s pct .823 .700 .794	off 19 18 41 78 li	def 22 25 79 126 Reboo def 53 50	tot 41 43 120 204 unds tot 75 62	1.6 1.5 7.1 2.9 avg 2.3 3.6	23 34 49 106 pf 39 10	1 0 2 3 fo 0 0	2 5 15 22 ast 126 92	9 14 25 48 to 67 20	3 9 10 22 blk 7 2	6 8 10 24 stl 35 14	pts avg 38 1.5 26 0.9 132 7.8 196 2.8 Scoring pts avg 277 8.4 99 5.8
2015-16 2016-17 2017-18 TOTAL Season 2016-17 2017-18	25-0 29-0 17-17 71-17 gp-gs 33-25 17-13	152/6.1 197/6.8 376/22.1 725/10.2 min/avg 935/28.3 464/27.3	fg-fga 17-38 13-27 55-95 85-160 Total fg-fga 88-258 34-98 122-356	.447 .481 .579 .531 pct .341 .347	fg-fga 0-0 0-0 0-0 3-Point fg-fga 22-92 10-40 32-132	pct .000 .000 .000 .000 .000 .000 .000 .0	F-Throw ft-fta 4-11 0-5 22-39 26-55 Richardso F-Throw ft-fta 79-96 21-30 100-126 Rubin,	s pct .364 .000 .564 .473 n, Rei s pct .823 .700 .794	off 19 18 41 78 Ii	def 22 25 79 126 Reboo def 53 50 103	tot 41 43 120 204 unds tot 75 62 137	1.6 1.5 7.1 2.9 avg 2.3 3.6	23 34 49 106 pf 39 10	1 0 2 3 fo 0 0	2 5 15 22 ast 126 92	9 14 25 48 to 67 20	3 9 10 22 blk 7 2 9	6 8 10 24 stl 35 14 49	pts avg 38 1.5 26 0.9 132 7.8 196 2.8 Scoring pts avg 277 8.4 99 5.8 376 7.5 Scoring
2015-16 2016-17 2017-18 TOTAL Season 2016-17 2017-18 TOTAL Season	25-0 29-0 17-17 71-17 gp-gs 33-25 17-13 50-38	152/6.1 197/6.8 376/22.1 725/10.2 min/avg 935/28.3 464/27.3 1399/28.0	fg-fga 17-38 13-27 55-95 85-160 Total fg-fga 88-258 34-98 122-356	.447 .481 .579 .531 pct .341 .347 .343	fg-fga 0-0 0-0 0-0 3-Point fg-fga 22-92 10-40 32-132 3-Point fg-fga	pct .000 .000 .000 .000 .000 .000 .000 .0	F-Throw ft-fta 4-11 0-5 22-39 26-55 Richardso F-Throw ft-fta 79-96 21-30 100-126 Rubin, F-Throw ft-fta	s pct .364 .000 .564 .473 n, Rei s pct .823 .700 .794 Eva	off 19 18 41 78 li	def 22 25 79 126 Reboo def 53 50 103 Reboo def	tot 41 43 120 204 unds tot 75 62 137	1.6 1.5 7.1 2.9 avg 2.3 3.6 2.7	23 34 49 106 pf 39 10 49	1 0 2 3 3	2 5 15 22 ast 126 92	9 14 25 48 to 67 20 87	3 9 10 22 blk 7 2	6 8 10 24 stl 35 14	pts avg 38 1.5 26 0.9 132 7.8 196 2.8 Scoring pts avg 277 8.4 99 5.8 376 7.5 Scoring pts avg
2015-16 2016-17 2017-18 TOTAL Season 2016-17 2017-18 TOTAL	25-0 29-0 17-17 71-17 gp-gs 33-25 17-13 50-38	152/6.1 197/6.8 376/22.1 725/10.2 min/avg 935/28.3 464/27.3 1399/28.0	fg-fga 17-38 13-27 55-95 85-160 Total fg-fga 88-258 34-98 122-356	.447 .481 .579 .531 pct .341 .347 .343	fg-fga 0-0 0-0 0-0 3-Point fg-fga 22-92 10-40 32-132	pct .000 .000 .000 .000 .000 .000 .000 .0	F-Throw ft-fta 4-11 0-5 22-39 26-55 Richardso F-Throw ft-fta 79-96 21-30 100-126 Rubin,	s pct .364 .000 .564 .473 n, Rei s pct .823 .700 .794	off 19 18 41 78 11 11 0ff 22 12 34	def 22 25 79 126 Reboo def 53 50 103	tot 41 43 120 204 unds tot 75 62 137	1.6 1.5 7.1 2.9 avg 2.3 3.6 2.7	23 34 49 106 pf 39 10 49	1 0 2 3 3	2 5 15 22 ast 126 92 218	9 14 25 48 to 67 20 87	3 9 10 22 blk 7 2 9 blk	stll 35 14 49 stl	pts avg 38 1.5 26 0.9 132 7.8 196 2.8 Scoring pts avg 277 8.4 99 5.8 376 7.5 Scoring
2015-16 2016-17 2017-18 TOTAL Season 2016-17 2017-18 TOTAL Season 2017-18 Season 2017-18	25-0 29-0 17-17 71-17 gp-gs 33-25 17-13 50-38 gp-gs 7-0	152/6.1 197/6.8 376/22.1 725/10.2 min/avg 935/28.3 464/27.3 1399/28.0	fg-fga 17-38 13-27 55-95 85-160 Total fg-fga 88-258 34-98 122-356 Total fg-fga 7-18	.447 .481 .579 .531 pct .341 .347 .343	fg-fga 0-0 0-0 0-0 3-Point fg-fga 22-92 10-40 32-132 3-Point fg-fga 0-0	pct .000 .000 .000 .000 .000 .000 .000 .0	F-Throw ft-fta 4-11 0-5 22-39 26-55 Richardso F-Throw ft-fta 79-96 21-30 100-126 Rubin, F-Throw ft-fta 4-6	s pct .364 .000 .564 .473 n, Rei s pct .823 .700 .794 Eva s pct .667 .667	off 19 18 41 78 11 0ff 22 12 34	def 22 25 79 126 Reboo def 53 50 103 Reboo def 3	tot 41 43 120 204 unds tot 75 62 137 unds tot 4	1.6 1.5 7.1 2.9 avg 2.3 3.6 2.7	23 34 49 106 pf 39 10 49	1 0 2 3 3 fo 0 0 0	2 5 15 22 ast 126 92 218	9 14 25 48 to 67 20 87	3 9 10 22 blk 7 2 9	6 8 10 24 stll 35 14 49 stll 1	pts avg 38 1.5 26 0.9 132 7.8 196 2.8 Scoring pts avg 277 8.4 99 5.8 376 7.5 Scoring pts avg 18 2.6
2015-16 2016-17 2017-18 TOTAL Season 2016-17 2017-18 TOTAL Season 2017-18 TOTAL	25-0 29-0 17-17 71-17 gp-gs 33-25 17-13 50-38 gp-gs 7-0 7-0	152/6.1 197/6.8 376/22.1 725/10.2 min/avg 935/28.3 464/27.3 1399/28.0 min/avg 44/6.3 44/6.3	fg-fga 17-38 13-27 55-95 85-160 Total fg-fga 88-258 34-98 122-356 Total fg-fga 7-18 7-18	.447 .481 .579 .531 .531 .341 .347 .343 .343	fg-fga 0-0 0-0 0-0 3-Point fg-fga 22-92 10-40 32-132 3-Point fg-fga 0-0 0-0	pct .000 .000 .000 .000 .000 .000 .000 .0	F-Throw ft-fta 4-11 0-5 22-39 26-55 Richardso F-Throw ft-fta 79-96 21-30 100-126 Rubin, F-Throw ft-fta 4-6 4-6 Ruden, F-Throw	s pct .364 .000 .564 .473 n, Rei s pct .823 .700 .794 Eva s pct .667 .667 Jamie	off 19 18 41 78 Ii off 22 12 34	Reborder 3 3 Reborder	tot 41 43 120 204 unds tot 75 62 137 unds tot 4 4	1.6 1.5 7.1 2.9 avg 2.3 3.6 2.7	23 34 49 106 pf 39 10 49	1 0 2 3 3 fo 0 0 0 0 0 0 0 0 0 0 0 0 0 0 0 0 0 0	2 5 15 22 126 92 218	9 14 25 48 to 67 20 87	3 9 10 22 blk 7 2 9	stl stl stl 1	pts avg 38 1.5 26 0.9 132 7.8 196 2.8 Scoring pts avg 376 7.5 Scoring pts avg 18 2.6 18 2.6 Scoring Scoring
2015-16 2016-17 2017-18 TOTAL Season 2017-18 TOTAL Season 2017-18 TOTAL Season 2016-17 2017-18 TOTAL	25-0 29-0 17-17 71-17 gp-gs 33-25 17-13 50-38 gp-gs 7-0 7-0	152/6.1 197/6.8 376/22.1 725/10.2 min/avg 935/28.3 464/27.3 1399/28.0 min/avg 44/6.3 44/6.3	fg-fga 17-38 13-27 55-95 85-160 Total fg-fga 88-258 34-98 122-356 Total fg-fga 7-18 7-18 Total fg-fga 22-49	.447 .481 .579 .531 .531 .341 .347 .343 .389 .389	fg-fga 0-0 0-0 0-0 3-Point fg-fga 22-92 10-40 32-132 3-Point fg-fga 0-0 0-0 3-Point fg-fga 3-14	pct .000 .000 .000 .000 .000 .000 .000 .0	F-Throw ft-fta 4-11 0-5 22-39 26-55 Richardso F-Throw ft-fta 4-6 4-6 Ruden, F-Throw ft-fta 4-6 8-9	s pct .364 .000 .564 .473 n, Rei s pct .823 .700 .794 Eva s pct .667 .667 Jamie s pct .889	off 19 18 41 78 1i off 22 12 34 off 1 1	Reborder 3 3 8 Reborder 13	tot 41 43 120 204 unds tot 75 62 137 unds tot 4 4 4 unds tot 19	1.6 1.5 7.1 2.9 avg 2.3 3.6 2.7	23 34 49 106 pf 39 10 49 pf 6 6	1 0 2 3 3 fo 0 0 0 0 fo 0 0 0	2 5 15 22 126 92 218 ast 1 1 1	9 14 25 48 to 67 20 87 to 2 2	3 9 10 22 blk 7 2 9 blk 1 1 1 blk 6	stl stl stl stl o	pts avg 38 1.5 26 0.9 132 7.8 196 2.8 Scoring pts avg 55 3.9
2015-16 2016-17 2017-18 TOTAL Season 2017-18 TOTAL Season 2017-18 TOTAL Season 2017-18 TOTAL	25-0 29-0 17-17 71-17 gp-gs 33-25 17-13 50-38 gp-gs 7-0 7-0	152/6.1 197/6.8 376/22.1 725/10.2 min/avg 935/28.3 464/27.3 1399/28.0 min/avg 44/6.3 44/6.3	fg-fga 17-38 13-27 55-95 85-160 Total fg-fga 88-258 34-98 122-356 Total fg-fga 7-18 7-18 Total fg-fga	.447 .481 .579 .531 .531 .341 .347 .343 .389 .389	fg-fga 0-0 0-0 0-0 3-Point fg-fga 22-92 10-40 32-132 3-Point fg-fga 0-0 0-0	pct .000 .000 .000 .000 .000 .000 .000 .0	F-Throw ft-fta 4-11 0-5 22-39 26-55 Richardso F-Throw ft-fta 4-6 4-6 Ruden, F-Throw ft-fta	s pct .364 .000 .564 .473 n, Rei s pct .823 .700 .794 Eva s pct .667 .667 Jamie s pct	off 19 18 41 78 Ii off 22 12 34 off 1	Reborder 3 3 Reborder 4 Reborder 4 Reborder 5 Reborder 5 Reborder 6 Reborder 6 Reborder 6 Reborder 7 Reborder	tot 41 43 120 204 unds tot 75 62 137 unds tot 4 4 4 unds tot	1.6 1.5 7.1 2.9 avg 2.3 3.6 2.7	23 34 49 106 pf 39 10 49	1 0 2 3 3 fo 0 0 0 0 fo fo fo	2 5 15 22 ast 126 92 218 ast 1 1	9 14 25 48 to 67 20 87	3 9 10 22 blk 7 2 9 blk 1 1	stl stl stl stl	pts avg 38 1.5 26 0.9 132 7.8 196 2.8 Scoring pts avg 277 8.4 99 5.8 376 7.5 Scoring pts avg 18 2.6 18 2.6 Scoring pts avg

Individual Career History

							Russell,	Kiara												
			Total	-	3-Point		F-Throw	s		Rebo	unds								Scorir	ng
Season	gp-gs	min/avg	fg-fga	pct	fg-fga	pct	ft-fta	pct	off	def	tot	avg	pf	fo	ast	to	blk	stl	pts	avg
2016-17	27-9	543/20.1	40-115	.348	5-23	.217	34-55	.618	13	33	46	1.7	64	2	48	46	1	25	119	4.4
2017-18	17-4	371/21.8	23-67	.343	0-6	.000	25-36	.694	11	29	40	2.4	29	0	56	20	0	21	71	4.2
TOTAL	44-13	914/20.8	63-182	.346	5-29	.172	59-91	.648	24	62	86	2.0	93	2	104	66	1	46	190	4.3
							Ryan, R	obbi												
			Total	-	3-Point		F-Throw	s		Rebo	unds								Scorir	ng
Season	gp-gs	min/avg	fg-fga	pct	fg-fga	pct	ft-fta	pct	off	def	tot	avg	pf	fo	ast	to	blk	stl	pts	avg
2016-17	33-12	758/23.0	82-212	.387	15-54	.278	37-61	.607	40	57	97	2.9	69	2	52	39	7	25	216	6.5
2017-18	17-11	460/27.1	70-146	.479	11-30	.367	21-33	.636	26	39	65	3.8	35	1	41	32	3	16	172	10.1
TOTAL	50-23	1218/24.4	152-358	.425	26-84	.310	58-94	.617	66	96	162	3.2	104	3	93	71	10	41	388	7.8
-						-														
						S	anders, Br	e'yanr	na											
			Total	-	3-Point		F-Throw	s		Rebo	unds								Scorin	ng
Season	gp-gs	min/avg	fg-fga	pct	fg-fga	pct	ft-fta	pct	off	def	tot	avg	pf	fo	ast	to	blk	stl	pts	avg
2017-18	12-0	105/8.8	8-18	.444	5-14	.357	0-0	.000	5	13	18	1.5	7	0	7	3	0	7	21	1.8
TOTAL	12-0	105/8.8	8-18	.444	5-14	.357	0-0	.000	5	13	18	1.5	7	0	7	3	0	7	21	1.8

2017-18 Sun Devil Women's Basketball Arizona State Points-Rebounds-Assists (as of Jan 12, 2018) All games

				01	03	04	11	21	22	24
Opponent	Date	Score		RICHARDSON	HAINES,SAB	RUSSELL,KI	RYAN,ROBBI	ELENGA,SOP	EKMARK,COU	SANDERS,BR
UTSA	11/12/17	74-42	W	4-2-4	16-3-3	4-1-7	5-4-2	2-4-1	12-6-1	3-2-1
at Fresno State	11/15/17	81-49	W	5-3-4	5-9-1	7-4-3	10-2-3	1-4-0	14-5-2	0-1-0
SACRAMENTO STATE	11/18/17	106-58	W	2-3-10	19-1-2	9-1-1	14-6-6	16-6-0	10-10-5	0-4-2
COLGATE	11/19/17	65-54	W	3-4-7	0-4-0	5-2-4	12-8-4	6-2-0	2-5-4	DNP
vs MISSISSIPPI STATE	11/23/17	57-65	L	5-3-2	10-3-0	1-2-2	4-2-2	9-5-1	2-2-2	DNP
vs GREEN BAY	11/24/17	48-61	L	1-2-2	5-4-0	2-0-2	13-2-1	0-1-0	8-0-2	DNP
vs COLUMBIA	11/25/17	72-48	W	2-3-3	8-4-1	4-1-1	12-1-4	11-3-0	5-2-1	DNP
BUFFALO	12/2/17	76-57	W	5-5-10	17-3-1	0-2-1	4-6-1	2-5-1	7-2-3	0-0-0
UC RIVERSIDE	12/3/17	73-48	W	10-5-4	12-3-0	0-1-5	5-2-1	8-7-1	12-7-3	0-4-1
at Florida State	12/10/17	66-77	L	18-3-2	DNP	5-5-5	15-1-0	2-1-0	9-2-2	DNP
IDAHO	12/18/17	77-33	W	6-2-6	DNP	5-5-4	12-6-1	2-4-1	8-7-3	3-3-1
ARKANSAS	12/21/17	89-43	W	2-4-9	DNP	9-4-6	4-2-5	2-9-3	23-3-0	7-2-0
at Colorado	12/29/17	72-47	W	4-7-6	DNP	0-4-5	7-4-2	17-7-2	13-6-1	5-1-1
at UTAH	12/31/17	83-81	W	9-5-6	DNP	3-1-1	14-7-1	9-2-0	9-6-3	0-0-1
CALIFORNIA	1/5/18	80-71	W	6-4-11	DNP	8-1-4	13-2-2	4-2-1	7-1-3	0-0-0
STANFORD	1/7/18	73-66	W	11-5-2	DNP	7-2-3	9-8-4	4-5-1	6-5-2	3-1-0
at Oregon State	1/12/18	54-57	L	6-2-4	DNP	2-4-2	19-2-2	6-3-1	6-6-3	0-0-0
•										
				33	42	44	52			
Opponent	Date	Score		JOHNSON-CH	IBIS,KIANN	RUBIN,EVA	RUDEN,JAMI	_		
UTSA	11/12/17	74-42	W	8-7-1	16-9-3	4-0-0	DNP			
at Fresno State	11/15/17	81-49	W	16-3-0	10-5-1	3-1-0	10-1-0			
SACRAMENTO STATE	11/18/17	106-58	W	9-10-2	12-2-2	5-0-1	10-2-0			
COLGATE	11/19/17	65-54	W	10-8-3	20-3-0	DNP	7-2-0			
vs MISSISSIPPI STATE	11/23/17	57-65	L	8-7-0	13-2-1	DNP	5-3-0			
vs GREEN BAY	11/24/17	48-61	L	7-4-0	0-4-0	DNP	12-5-0			
vs COLUMBIA	11/25/17	72-48	W	10-8-0	8-3-0	DNP	12-4-1			
BUFFALO	12/2/17	76-57	W	10-7-1	18-6-1	DNP	13-2-0			
UC RIVERSIDE	12/3/17	73-48	W	5-8-2	8-2-2	2-1-0	11-1-0			
at Florida State	12/10/17	66-77	L	4-8-0	11-9-0	DNP	2-0-1			
IDAHO	12/18/17	77-33	W	4-12-1	16-4-2	2-1-0	19-6-0			
ARKANSAS	12/21/17	89-43	W	13-6-0	13-1-3	2-1-0	14-3-1			
at Colorado	12/29/17	72-47	W	4-3-2	6-6-0	0-0-0	16-5-0			
			•••							

12/31/17

1/5/18

1/7/18

1/12/18

at UTAH

CALIFORNIA

STANFORD

at Oregon State

0-6-3

2-10-0

16-9-0

6-4-0

83-81 w

80-71 w

73-66 W

54-57 L

30-3-0

26-6-1

9-5-1

7-0-0

DNP

DNP

DNP

DNP

14-1-1

8-2-1

2-1-1

9-3-1

2017-18 Sun Devil Women's Basketball Arizona State Team Game-by-Game Comparison (as of Jan 12, 2018) All games

Opponent	1st	2nd	Score	Mar	Total FG	FG Pct	3-Pointers	3FG Pct	Free Throws	FT Pct	Rebo	unds	Assist	T/Over	Block	Steal	Fouls
UTSA	37/20	37/22	74-42	+32	32-68/17-52	.471/.327	3-15/4-16	.200/.250	7-9/4-8	.778/.500	42/31	+11	23/12	14/22	2/2	14/6	11/10
Fresno State	39/23	42/26	81-49	+32	32-58/16-57	.552/.281	1-5/7-18	.200/.389	16-20/10-14	.800/.714	43/26	+17	14/5	12/15	4/0	7/3	14/16
SACRAMENTO STATE	48/27	58/31	106-58	+48	35-64/22-63	.547/.349	8-19/6-26	.421/.231	28-37/8-14	.757/.571	48/27	+21	31/10	15/21	2/1	16/6	13/30
COLGATE	33/30	32/24	65-54	+11	29-72/20-45	.403/.444	3-13/9-16	.231/.563	4-9/5-8	.444/.625	41/31	+10	22/14	7/19	5/5	7/0	12/15
MISSISSIPPI STATE	29/28	28/37	57-65	(8)	22-58/25-61	.379/.410	3-16/3-10	.188/.300	10-12/12-18	.833/.667	33/40	(7)	10/11	18/19	4/4	8/8	21/16
GREEN BAY	23/29	25/32	48-61	(13)	18-51/23-45	.353/.511	4-22/1-9	.182/.111	8-16/14-19	.500/.737	23/39	(16)	7/11	10/16	3/1	4/4	23/18
COLUMBIA	35/26	37/22	72-48	+24	25-57/18-44	.439/.409	2-9/3-12	.222/.250	20-25/9-11	.800/.818	30/27	+3	11/6	3/19	2/0	8/0	13/22
BUFFALO	42/32	34/25	76-57	+19	25-60/20-52	.417/.385	4-8/3-10	.500/.300	22-30/14-22	.733/.636	47/25	+22	19/7	22/22	1/4	7/14	21/28
UC RIVERSIDE	38/20	35/28	73-48	+25	30-63/16-58	.476/.276	7-15/3-13	.467/.231	6-8/13-18	.750/.722	45/36	+9	19/11	11/11	1/4	4/8	14/18
Florida State	37/46	29/31	66-77	(11)	25-63/31-63	.397/.492	9-22/5-14	.409/.357	7-8/10-13	.875/.769	29/37	(8)	10/16	10/10	0/1	4/7	11/14
IDAHO	41/20	36/13	77-33	+44	33-72/12-49	.458/.245	4-13/6-27	.308/.222	7-12/3-8	.583/.375	52/29	+23	19/7	9/18	2/4	9/2	13/11
ARKANSAS	52/14	37/29	89-43	+46	37-73/17-57	.507/.298	12-20/4-18	.600/.222	3-6/5-6	.500/.833	41/35	+6	27/7	8/23	4/4	11/1	13/12
Colorado	37/14	35/33	72-47	+25	27-64/20-60	.422/.333	4-15/4-17	.267/.235	14-18/3-6	.778/.500	45/35	+10	19/10	15/19	0/2	10/8	12/15
UTAH	43/36	40/45	83-81	+2	32-67/26-54	.478/.481	6-13/6-18	.462/.333	13-17/23-29	.765/.793	35/34	+1	16/13	9/14	2/3	6/4	24/17
CALIFORNIA	33/25	47/46	80-71	+9	33-64/30-56	.516/.536	5-16/4-14	.313/.286	9-12/7-11	.750/.636	31/29	+2	23/16	4/11	1/3	6/4	11/17
STANFORD	35/27	38/39	73-66	+7	23-48/27-65	.479/.415	3-9/7-24	.333/.292	24-39/5-9	.615/.556	47/24	+23	14/15	20/12	0/3	7/12	11/27
Oregon State	31/29	23/28	54-57	(3)	22-63/26-48	.349/.542	6-21/1-7	.286/.143	4-7/4-5	.571/.800	28/36	(8)	13/11	4/15	0/8	7/0	15/8

Note: Game totals are displayed in the format TEAM/OPPONENT for each category

2017-18 Sun Devil Women's Basketball Arizona State Team High/Low Analysis (as of Jan 12, 2018) All games

Arizona State - TEAM GAME HIGHS

POINTS	106		SACRAMENTO STATE (11/18/17)
	89		ARKANSAS (12/21/17)
	83		at UTAH (12/31/17)
	81		at Fresno State (11/15/17)
	80		CALIFORNIA (1/5/18)
FIELD GOALS MADE	37		ARKANSAS (12/21/17)
	35		SACRAMENTO STATE (11/18/17)
FIELD GOAL ATTEMPTS	73		ARKANSAS (12/21/17)
	72		IDAHO (12/18/17)
	72		COLGATE (11/19/17)
FIELD GOAL PERCENTAGE	.552	(32-58)	at Fresno State (11/15/17)
	.547	(35-64)	SACRAMENTO STATE (11/18/17)
3 PT FIELD GOALS MADE	12	,	ARKANSAS (12/21/17)
	9		at Florida State (12/10/17)
3 PT FG ATTEMPTS	22		at Florida State (12/10/17)
	22		vs GREEN BAY (11/24/17)
3 PT FG PERCENTAGE	.600	(12-20)	ARKANSAS (12/21/17)
	.500	(4-8)	BUFFALO (12/2/17)
FREE THROWS MADE	28	(- /	SACRAMENTO STATE (11/18/17)
	24		STANFORD (1/7/18)
FREE THROW ATTEMPTS	39		STANFORD (1/7/18)
	37		SACRAMENTO STATE (11/18/17)
FREE THROW PERCENTAGE	.875	(7-8)	at Florida State (12/10/17)
	.833	(10-12)	vs MISSISSIPPI STATE (11/23/17)
REBOUNDS	52	,	IDAHO (12/18/17)
	48		SACRAMENTO ŚTATE (11/18/17)
ASSISTS	31		SACRAMENTO STATE (11/18/17)
	27		ARKANSAS (12/21/17)
STEALS	16		SACRAMENTO STATE (11/18/17)
	14		UTSA (11/12/17)
BLOCKED SHOTS	5		COLGATE (11/19/17)
	4		ARKANSAS (12/21/17)
	4		vs MISSISSIPPI STATE (11/23/17)
	4		at Fresno State (11/15/17)
TURNOVERS	22		BUFFALO (12/2/17)
	20		STANFORD (1/7/18)
FOULS	24		at UTAH (12/31/17)
	23		vs GREEN BAY (11/24/17)
			,

2017-18 Sun Devil Women's Basketball Arizona State High/Low Analysis (as of Jan 12, 2018) All games

Opponent - GAME HIGHS

POINTS	81		at UTAH (12/31/17)
	77		at Florida State (12/10/17)
	71		CALIFORNIA (1/5/18)
	66		STANFORD (1/7/18)
	65		vs MISSISSIPPI STATE (11/23/17)
FIELD GOALS MADE	31		at Florida State (12/10/17)
	30		CALIFORNIA (1/5/18)
FIELD GOAL ATTEMPTS	65		STANFORD (1/7/18)
	63		at Florida State (12/10/17)
	63		SACRAMENTO STATE (11/18/17)
FIELD GOAL PERCENTAGE	.542	(26-48)	at Oregon State (1/12/18)
	.536	(30-56)	CALIFORNIA (1/5/18)
3 PT FIELD GOALS MADE	9	,	COLGATE (11/19/17)
	7		STANFORD (1/7/18)
	7		at Fresno State (11/15/17)
3 PT FG ATTEMPTS	27		IDAHO (12/18/17)
	26		SACRAMENTO STATE (11/18/17)
3 PT FG PERCENTAGE	.563	(9-16)	COLGATE (11/19/17)
	.389	(7-18)	at Fresno State (11/15/17)
FREE THROWS MADE	23		at UTAH (12/31/17)
	14		BUFFALO (12/2/17)
	14		vs GREEN BAY (11/24/17)
FREE THROW ATTEMPTS	29		at UTAH (12/31/17)
	22		BUFFALO (12/2/17)
FREE THROW PERCENTAGE	.833	(5-6)	ARKANSAS (12/21/17)
	.818	(9-11)	vs COLUMBIA (11/25/17)
REBOUNDS	40		vs MISSISSIPPI STATE (11/23/17)
	39		vs GREEN BAY (11/24/17)
ASSISTS	16		CALIFORNIA (1/5/18)
	16		at Florida State (12/10/17)
STEALS	14		BUFFALO (12/2/17)
	12		STANFORD (1/7/18)
BLOCKED SHOTS	8		at Oregon State (1/12/18)
	5		COLGATE (11/19/17)
TURNOVERS	23		ARKANSAS (12/21/17)
	22		BUFFALO (12/2/17)
	22		UTSA (11/12/17)
FOULS	30		SACRAMENTO STATE (11/18/17)
	28		BUFFALO (12/2/17)

2017-18 Sun Devil Women's Basketball Arizona State High/Low Analysis (as of Jan 12, 2018) All games

Arizona State - GAME LOWS

POINTS	48		vs GREEN BAY (11/24/17)
1 311113	54		at Oregon State (1/12/18)
	57		vs MISSISSIPPI STATE (11/23/17)
	65		COLGATE (11/19/17)
	66		at Florida State (12/10/17)
FIELD GOALS MADE	18		vs GREEN BAY (11/24/17)
TIELD CONCONNICE	22		vs MISSISSIPPI STATE (11/23/17)
	22		at Oregon State (1/12/18)
FIELD GOAL ATTEMPTS	48		STANFORD (1/7/18)
TIELD GONE / TITEWITTO	51		vs GREEN BAY (11/24/17)
FIELD GOAL PERCENTAGE	.349	(22-63)	at Oregon State (1/12/18)
TIELD CONET ENGLISTING	.353	(18-51)	vs GREEN BAY (11/24/17)
3 PT FIELD GOALS MADE	.000	(10 01)	at Fresno State (11/15/17)
OT THEED COMES WINDE	2		vs COLUMBIA (11/25/17)
3 PT FG ATTEMPTS	5		at Fresno State (11/15/17)
31 11 3 ATTEMI 10	8		BUFFALO (12/2/17)
3 PT FG PERCENTAGE	.182	(4-22)	vs GREEN BAY (11/24/17)
311101 ERCENTAGE	.188	(3-16)	vs MISSISSIPPI STATE (11/23/17)
FREE THROWS MADE	3	(3-10)	ARKANSAS (12/21/17)
TREE THROWS MADE	4		COLGATE (11/19/17)
	4		at Oregon State (1/12/18)
FREE THROW ATTEMPTS	6		ARKANSAS (12/21/17)
TREE THROW ATTEMPTS	7		at Oregon State (1/12/18)
FREE THROW PERCENTAGE	.444	(4-9)	COLGATE (1/12/17)
TREE THROW FERGENTAGE	.500	(3-6)	ARKANSAS (12/21/17)
	.500	(8-16)	vs GREEN BAY (11/24/17)
REBOUNDS	.300	(0-10)	vs GREEN BAY (11/24/17)
REBOUNDS	28		at Oregon State (1/12/18)
ASSISTS	7		vs GREEN BAY (11/24/17)
A331313	10		vs MISSISSIPPI STATE (11/23/17)
	10		
CTEALC			at Florida State (12/10/17)
STEALS	4		vs GREEN BAY (11/24/17)
	4		UC RIVERSIDE (12/3/17)
DI OCKED CHOTO			at Florida State (12/10/17)
BLOCKED SHOTS	0		at Florida State (12/10/17)
	0		at Colorado (12/29/17)
	0		STANFORD (1/7/18)
TUDNOVEDO	0		at Oregon State (1/12/18)
TURNOVERS	3		vs COLUMBIA (11/25/17)
	4		CALIFORNIA (1/5/18)
FOLU C	4		at Oregon State (1/12/18)
FOULS	11		UTSA (11/12/17)
	11		at Florida State (12/10/17)
	11		CALIFORNIA (1/5/18)
	11		STANFORD (1/7/18)

2017-18 Sun Devil Women's Basketball Arizona State High/Low Analysis (as of Jan 12, 2018) All games

Opponent - GAME LOWS

POINTS	33		IDAHO (12/18/17)
	42		UTSA (11/12/17)
	43		ARKANSAS (12/21/17)
	47		at Colorado (12/29/17)
	48		vs COLUMBIA (11/25/17)
	48		UC RIVERSIDÈ (12/3/17)
FIELD GOALS MADE	12		IDAHO (12/18/17)
	16		at Fresno State (11/15/17)
	16		UC RIVERSIDE (12/3/17)
FIELD GOAL ATTEMPTS	44		vs COLUMBIA (11/25/17)
	45		COLGATE (11/19/17)
	45		vs GREEN BAY (11/24/17)
FIELD GOAL PERCENTAGE	.245	(12-49)	IDAHO (12/18/17)
	.276	(16-58)	UC RIVERSIDE (12/3/17)
3 PT FIELD GOALS MADE	1		vs GREEN BAY (11/24/17)
	1		at Oregon State (1/12/18)
3 PT FG ATTEMPTS	7		at Oregon State (1/12/18)
	9		vs GREEN BAY (11/24/17)
3 PT FG PERCENTAGE	.111	(1-9)	vs GREEN BAY (11/24/17)
	.143	(1-7)	at Oregon State (1/12/18)
FREE THROWS MADE	3		IDAHO (12/18/17)
	3		at Colorado (12/29/17)
FREE THROW ATTEMPTS	5		at Oregon State (1/12/18)
	6		ARKANSAS (12/21/17)
	6		at Colorado (12/29/17)
FREE THROW PERCENTAGE	.375	(3-8)	IDAHO (12/18/17)
	.500	(3-6)	at Colorado (12/29/17)
	.500	(4-8)	UTSA (11/12/17)
REBOUNDS	24		STANFORD (1/7/18)
	25		BUFFALO (12/2/17)
ASSISTS	5		at Fresno State (11/15/17)
	6		vs COLUMBIA (11/25/17)
STEALS	0		COLGATE (11/19/17)
	0		vs COLUMBIA (11/25/17)
	0		at Oregon State (1/12/18)
BLOCKED SHOTS	0		at Fresno State (11/15/17)
	0		vs COLUMBIA (11/25/17)
TURNOVERS	10		at Florida State (12/10/17)
	11		UC RIVERSIDE (12/3/17)
	11		CALIFORNIA (1/5/18)
FOULS	8		at Oregon State (1/12/18)
	10		UTSA (11/12/17)

2017-18 Sun Devil Women's Basketball Arizona State Player High/Low Analysis (as of Jan 13, 2018) All games

Arizona State - INDIVIDUAL GAME HIGHS

Points	30		Ibis, Kianna at UTAH (12/31/17)
· ciiile	26		Ibis, Kianna vs California (1/5/18)
	23		Ekmark, Courtney vs Arkansas (12/21/17)
	20		Ibis, Kianna vs Colgate (11/19/17)
	19		Ryan, Robbi at Oregon State (1/12/18)
	19		Ruden, Jamie vs Idaho (12/18/17)
	19		Haines, Sabrina vs Sacramento State (11/18/17)
Field Goals Made	13		Ibis, Kianna at UTAH (12/31/17)
riola Coalo Mado	11		Ibis, Kianna vs California (1/5/18)
Field Goal Att.	22		Ibis, Kianna vs California (1/5/18)
riola Coai / ttt.	20		Ibis, Kianna at UTAH (12/31/17)
FG Pct (min 5 made)	1.000	(6-6)	Johnson-Chapman, Cha vs Stanford (1/7/18)
1 C 1 of (Illin o Illiado)	1.000	(6-6)	Elenga, Sophia vs Sacramento State (11/18/17)
3-Point FG Made	7	(0 0)	Ekmark, Courtney vs Arkansas (12/21/17)
o i onit i o made	4		Ruden, Jamie vs Arkansas (12/21/17)
	4		Richardson, Reili at Florida State (12/10/17)
3-Point FG Att.	10		Ekmark, Courtney vs Arkansas (12/21/17)
5-1 OIIIL I G Att.	9		Ekmark, Courtney at Oregon State (1/12/18)
			•
2 Dt FC Det (min 2 made)	1 000	(4.4)	Ekmark, Courtney vs GREEN BAY (11/24/17)
3-Pt FG Pct (min 2 made)	1.000	(4-4)	Ruden, Jamie vs Arkansas (12/21/17)
	.750	(3-4)	Ibis, Kianna at UTAH (12/31/17)
	.750	(3-4)	Haines, Sabrina vs Buffalo (12/2/17)
	.750	(3-4)	Ryan, Robbi vs Sacramento State (11/18/17)
Free Throws Made	8		Ekmark, Courtney vs Sacramento State (11/18/17)
	6		Johnson-Chapman, Cha vs Buffalo (12/2/17)
	6		Haines, Sabrina vs Buffalo (12/2/17)
	6		Haines, Sabrina vs Sacramento State (11/18/17)
Free Throw Att.	9		Johnson-Chapman, Cha vs Buffalo (12/2/17)
	9		Ekmark, Courtney vs Sacramento State (11/18/17)
FT Pct (min 3 made)	1.000	(6-6)	Haines, Sabrina vs Buffalo (12/2/17)
	1.000	(5-5)	Richardson, Reili at UTAH (12/31/17)
	1.000	(4-4)	Ekmark, Courtney vs Stanford (1/7/18)
	1.000	(4-4)	Ibis, Kianna at Colorado (12/29/17)
	1.000	(4-4)	Russell, Kiara vs COLUMBIA (11/25/17)
	1.000	(4-4)	Haines, Sabrina vs MISSISSIPPI STATE (11/23/17)
	1.000	(3-3)	Ibis, Kianna vs California (1/5/18)
	1.000	(3-3)	Elenga, Sophia vs Sacramento State (11/18/17)
	1.000	(3-3)	Russell, Kiara at Fresno State (11/15/17)
	1.000	(3-3)	Ryan, Robbi vs UTSA (11/12/17)
Rebounds	12		Johnson-Chapman, Cha vs Idaho (12/18/17)
	10		Johnson-Chapman, Cha vs California (1/5/18)
	10		Ekmark, Courtney vs Sacramento State (11/18/17)
	10		Johnson-Chapman, Cha vs Sacramento State (11/18/17)
Assists	11		Richardson, Reili vs California (1/5/18)
	10		Richardson, Reili vs Buffalo (12/2/17)
	10		Richardson, Reili vs Sacramento State (11/18/17)
Steals	5		Russell, Kiara vs Stanford (1/7/18)
	4		Russell, Kiara vs Sacramento State (11/18/17)
Blocked Shots	3		Ibis, Kianna vs Colgate (11/19/17)
	2		Johnson-Chapman, Cha vs GREEN BAY (11/24/17)
	2		Elenga, Sophia vs MISSISSIPPI STATE (11/23/17)
Turnovers	6		Ryan, Robbi vs Stanford (1/7/18)
	5		Ruden, Jamie at Colorado (12/29/17)
	-		,

	5	Johnson-Chapman, Cha vs Buffalo (12/2/17)
	5	Ryan, Robbi vs UTSA (11/12/17)
Fouls	5	Ryan, Robbi at Oregon State (1/12/18)
	5	Johnson-Chapman, Cha at UTAH (12/31/17)
	5	Haines, Sabrina vs GREEN BAY (11/24/17)
	5	Johnson-Chapman, Cha vs GREEN BAY (11/24/17)
Minutes	36	Richardson, Reili at Oregon State (1/12/18)
	35	Ryan, Robbi vs Stanford (1/7/18)
	35	Richardson, Reili at Florida State (12/10/17)
	34	Ryan, Robbi vs California (1/5/18)
	34	Richardson, Reili vs California (1/5/18)

2017-18 Sun Devil Women's Basketball Arizona State Opponent High/Low Analysis (as of Jan 13, 2018) All games

OPPONENT INDIVIDUAL GAME HIGHS

Points	25		Thomas, Asha vs California (1/5/18)
	24		Anigwe, Kristine vs California (1/5/18)
	23		Zimmerman, Camille vs COLUMBIA (11/25/17)
	22		Huff, Megan at UTAH (12/31/17)
	22		Wright, Imani at Florida State (12/10/17)
Field Goals Made	10		Thomas, Asha vs California (1/5/18)
	10		Anigwe, Kristine vs California (1/5/18)
Field Goal Att.	20		Thomas, Asha vs California (1/5/18)
	19		MONK, Malica vs Arkansas (12/21/17)
	19		FRIEND, Hannah vs Sacramento State (11/18/17)
FG Pct (min 5 made)	.750	(9-12)	Gulich, Marie at Oregon State (1/12/18)
	.727	(8-11)	LeCLAIRE, Allie vs GREEN BAY (11/24/17)
3-Point FG Made	3		Sniezek, Marta vs Stanford (1/7/18)
	3		Thomas, Asha vs California (1/5/18)
	3		Provo, Daneesha at UTAH (12/31/17)
	3		Wright, Imani at Florida State (12/10/17)
3-Point FG Att.	10		Thomas, Asha vs California (1/5/18)
	9		Pierce, Taylor vs Idaho (12/18/17)
3-Pt FG Pct (min 2 made)	1.000	(3-3)	Sniezek, Marta vs Stanford (1/7/18)
	.667	(2-3)	Roshunda Johnson vs MISSISSIPPI STATE (11/23/17)
	.667	(2-3)	Thompson, Rachel vs Colgate (11/19/17)
	.667	(2-3)	CAVEY, Kristina at Fresno State (11/15/17)
	.667	(2-3)	WHITE, Candice at Fresno State (11/15/17)
Free Throws Made	7		Zimmerman, Camille vs COLUMBIA (11/25/17)
	6		BoClair, Tanaeya at UTAH (12/31/17)
	6		Curry, Michelle vs UC Riverside (12/3/17)
	6		DILLARD, Cierra vs Buffalo (12/2/17)
Free Throw Att.	9		Clark, Tilar at UTAH (12/31/17)
	8		BoClair, Tanaeya at UTAH (12/31/17)
	8		Curry, Michelle vs UC Riverside (12/3/17)
	8		DILLARD, Cierra vs Buffalo (12/2/17)
FT Pct (min 3 made)	1.000	(7-7)	Zimmerman, Camille vs COLUMBIA (11/25/17)
	1.000	(5-5)	Huff, Megan at UTAH (12/31/17)
	1.000	(5-5)	UPS, Katherine vs Buffalo (12/2/17)
	1.000	(4-4)	WOLF, Madison vs GREEN BAY (11/24/17)
	1.000	(3-3)	Provo, Daneesha at UTAH (12/31/17)
	1.000	(3-3)	Alix, AJ at Florida State (12/10/17)
Rebounds	14		Teaira McCowan vs MISSISSIPPI STATE (11/23/17)
	11		Jank, Annika at Colorado (12/29/17)
	11		BENSON, Marie vs UTSA (11/12/17)
Assists	11		Alix, AJ at Florida State (12/10/17)
	6		Curry, Michelle vs UC Riverside (12/3/17)
Steals	4		McPhee, Brittany vs Stanford (1/7/18)
	4		Roshunda Johnson vs MISSISSIPPI STATE (11/23/17)
Blocked Shots	3		Gulich, Marie at Oregon State (1/12/18)
	2		Pivec, Mikayla at Oregon State (1/12/18)
	2		Corosdale, Taya at Oregon State (1/12/18)
	2		Smith, Alanna vs Stanford (1/7/18)
	2		McCorkell, Geraldine vs Idaho (12/18/17)
	2		Hadden,Isabelle vs Idaho (12/18/17)
	2		Lefebvre, Clemence vs UC Riverside (12/3/17)
	2		Lewis, Skyler vs UC Riverside (12/3/17)
	2		King, Summer vs Colgate (11/19/17)

	2	BENSON, Marie vs UTSA (11/12/17)
Turnovers	6	SCOTT, Tiara vs Sacramento State (11/18/17)
	5	Tudor, Kat at Oregon State (1/12/18)
	5	MASON, Jailyn vs Arkansas (12/21/17)
	5	Curry, Michelle vs UC Riverside (12/3/17)
	5	DILLARD, Cierra vs Buffalo (12/2/17)
	5	Tippet, Paige vs COLUMBIA (11/25/17)
	5	Thompson, Rachel vs Colgate (11/19/17)
	5	ROBINSON, Tasharian vs UTSA (11/12/17)
Fouls	5	Smith, Alanna vs Stanford (1/7/18)
	5	Otto, Jannon vs UC Riverside (12/3/17)
	5	HEMPHILL, Summer vs Buffalo (12/2/17)
	5	SUCHAN, Mariah vs Buffalo (12/2/17)
	5	OURSLER, Cassie vs Buffalo (12/2/17)
	5	Tippet, Paige vs COLUMBIA (11/25/17)
	5	DEGRAFFENREID, Dana vs Sacramento State (11/18/17)
	5	JOHNSON, Maranne vs Sacramento State (11/18/17)
	5	NICHOLAS, Kennedy vs Sacramento State (11/18/17)

2017-18 SUN DEVIL WBB CAREER BESTS

COURTNEY EKMARK'S CAREER BESTS		
Category	Career Best	
Points	23 vs. Arkansas 12.21.17	
FGs	8 vs. Arkansas 12.21.17	
FG Att	13 (2x) last vs. Arkansas 12.21.17	
3ptrs	^7 vs. Arkansas 12.21.17	
3 pt Att	10 vs. Arkansas 12.21.17	
Rebs	10 vs. Sacramento St. 11.18.17	
Assists	5 vs. Sacramento St. 11.18.17	
Steals	3 (3x) last vs. Cal 1.5.18	
Blocks	1 (5x) last at Utah 12.31.17	
Minutes	33 at Utah 12.31.17	
^ – Tied school record		

SOPHIA ELENGA'S CAREER BESTS		
Category	Career Best	
Points	17 at Colorado 12.29.17	
FGs	7 at Colorado 12.29.17	
FG Att	8 at Colorado 12.29.17	
3ptrs	1 vs. Sacramento St. 11.18.17	
3 pt Att	1 (4x) last vs. Arkansas 12.21.17	
Rebs	9 vs. Arkansas 12.21.17	
Assists	3 vs. Arkansas 12.21.17	
Steals	3 vs. Sacramento St. 11.18.17	
Blocks	2 vs. Mississippi State 11.23.17	
Minutes	24 at Colorado 12.29.17	

SABRINA HAINES' CAREER BESTS		
Category	Career Best	
Points	19 (2x) last vs. Sacramento St. 11.18.17	
FGs	6 vs. Sacramento St. 11.18.17	
FG Att	11 vs. Mississippi State 11.23.17	
3ptrs	4 vs. Oregon 2.5.17	
3 pt Att	7 vs. UCLA 3.3.17	
Rebs	9 at Fresno State 11.15.17	
Assists	6 (2x) last at USC 1.29.17	
Steals	4 (2x) last vs. USC 2.24.17	
Blocks	1 (5x) last vs. Illinois State 11.11.16	
Minutes	35 vs. Washington 1.15.17	

KIAN	KIANNA IBIS' CAREER BESTS		
Category	Career Best		
Points	30 at Utah 12.31.17		
FGs	13 at Utah 12.31.17		
FG Att	22 vs. Cal 1.5.18		
3ptrs	3 at Utah 12.31.17		
3 pt Att	4 (2x) last at Utah 12.31.17		
Rebs	9 (2x) last at Florida State 12.10.17		
Assists	3 (5x) last vs. Arkansas 12.21.17		
Steals	3 vs. CSUN 12.28.15		
Blocks	3 vs. Colgate 11.19.17		
Minutes	28 (4x) last at Utah 12.31.17		

CHARNEA JOHNSON-CHAPMAN'S CAREER BESTS		
Category	Career Best	
Points	16 at Fresno State 11.15.17	
FGs	7 at Fresno State 11.15.17	
FG Att	10 vs. Colgate 11.19.17	
3ptrs		
3 pt Att		
Rebs	12 vs. Idaho 12.18.17	
Assists	3 (2x) last at Utah 12.31.17	
Steals	3 vs. San Jose State 11.13.16	
Blocks	2 (3x) last vs. Green Bay 11.24.17	
Minutes	30 vs. Colgate 11.19.17	

REILI RICHARDSON'S CAREER BESTS		
Category	Career Best	
Points	18 at Florida State 12.10.17	
FGs	7 at Florida State 12.10.17	
FG Att	15 at Kentucky 12.11.16	
3ptrs	4 at Florida State 12.10.17	
3 pt Att	7 at Florida State 12.10.17	
Rebs	7 (2x) last at Colorado 12.29.17	
Assists	11 vs. Cal 1.5.18	
Steals	4 vs. St. John's 11.26.16	
Blocks	2 vs. Stanford 12.30.16	
Minutes	41 vs. Cal 1.1.17	

EVA RUBIN'S CAREER BESTS	
Category	Career Best
Points	5 vs. Sacramento St. 11.18.17
FGs	2 (2x) last vs. Sacramento St. 11.18.17
FG Att	6 vs. Sacramento St. 11.18.17
3ptrs	
3 pt Att	
Rebs	1 (3x) last vs. Arkansas 12.21.17
Assists	1 vs. Sacramento St. 11.18.17
Steals	1 vs. UTSA 11.12.17
Blocks	1 vs. Fresno State 11.15.17
Minutes	11 (2x) last vs. Sacramento St. 11.18.17

JAMIE RUDEN'S CAREER BESTS	
Category	Career Best
Points	19 vs. Idaho 12.18.17
FGs	8 vs. Idaho 12.18.17
FG Att	14 vs. Idaho 12.18.17
3ptrs	4 vs. Arkansas 12.21.17
3 pt Att	5 vs. UC Riverside 12.3.17
Rebs	6 vs. Idaho 12.18.17
Assists	2 vs. Holy Cross 12.21.16
Steals	1 (3x) last vs. Arkansas 12.21.17
Blocks	1 (8x) last vs. Arkansas 12.21.17
Minutes	19 at Colorado 12.29.17

KIARA RUSSELL'S CAREER BESTS	
Category	Career Best
Points	9 (2x) last vs. Arkansas 12.21.17
FGs	4 vs. Arkansas 12.21.17
FG Att	8 (2x) last at Arizona 2.17.17
3ptrs	1 (5x) last vs. Michigan St. 3.17.17
3 pt Att	3 (2x) last at Arizona 2.17.17
Rebs	7 vs. Utah 3.2.17
Assists	7 vs. UTSA 11.12.17
Steals	5 vs. Stanford 1.7.18
Blocks	1 vs. San Jose State 11.13.16
Minutes	31 at Florida State 12.10.17



2017-18 SUN DEVIL WBB CAREER BESTS

ROBBI RYAN'S CAREER BESTS	
Category	Career Best
Points	19 (2x) last at Oregon St 1.12.18
FGs	8 (2x) last at Oregon St 1.12.18
FG Att	15 at Oregon St 1.12.18
3ptrs	3 vs. Sacramento St. 11.18.17
3 pt Att	4 (5x) last at Florida State 12.10.17
Rebs	8 (2x) last vs. Stanford 1.7.18
Assists	6 vs. Sacramento St. 11.18.17
Steals	3 vs. Cal 1.1.17
Blocks	2 at Utah 1.6.17
Minutes	35 vs. Stanford 1.7.18

BRE'YANNA SANDERS' CAREER BESTS	
Category	Career Best
Points	7 vs. Arkansas 12.21.17
FGs	3 vs. Arkansas 12.21.17
FG Att	5 vs. Arkansas 12.21.17
3ptrs	1 (4x) last at Colorado 12.29.17
3 pt Att	3 vs. Arkansas 12.21.17
Rebs	4 (2x) last vs. UC Riverside 12.3.17
Assists	2 (2x) last at Colorado 12.29.17
Steals	3 at Colorado 12.29.17
Blocks	
Minutes	18 (2x) last at Colorado 12.29.17