









CONTENTS

LIGHTING	11	FAMILY SUMMARY	150	Bone
				Bash
FAMILY SUMMARY	12	CHAIRS & STOOLS	155	Beat
		Fan		Cloud
PENDANT LIGHTS	21	Pylon		Etch
Beat		Slab		Spin
Copper				Swirl
Etch		TABLES	167	
Globe		Fan		4 DDEN D 13/
Melt		Flash		APPENDIX
Mirror Ball		Screw		Discover Tom Dixon
Press		Slab		Order to Delivery Service Offers
Puff		Stone		Care and Maintenance
Spring		Swirl		Sustainability
Stone		Tube		Enquiries
Void				Liiquiiles
		UPHOLSTERY	199	
SURFACE & WALL LIGHTS	73	Fat		
Beat		Wingback		
Globe		S Chair		
Melt		Bird		
Press				
Spring		FURNITURE ADDENDUM	213	
Stone		Bird		
Void		Fat		
		S Chair		
FLOOR & TABLE LIGHTS	89	Wingback		
Beat				
Bell		ACCESSORIES	231	
Globe				
Melt		SCENT	232	
Mirror Ball		Elements		
Press		Eclectic		
Stone				
PENDANT SYSTEMS	125	TABLETOP	240	
	125	Tank		
		Puck		
LIGHTING ADDENDUM	135	Bump		
Lighting Matrix		Brew		
Pendant Systems Information		Form		
Technical Information		Stone		
		Bump		
FURNITURE	149	Press		

NAVIGATION

263

To navigate between the Contents Page and Product Pages, please click the category headers to take you to your desire page.


To navigate back to the Contents, please click the number at the bottom of the page.



LIGHTING BY FAMILY

Beat Floor Black

Beat Floor Brass



Bell Portable Black LED

Etch Web Brass

Beat Wall Black LED

Globe Pendant 25cm Copper LED

Globe Pendant 25cm Opal LED

Globe Pendant 25cm Silver LED



Globe Pendant 50cm Silver LED



Globe Pendant 50cm Copper LED



Globe Pendant 50cm Opal LED



Globe Chandelier Mini Silver LED



Globe Surface Opal LED



Melt Pendant Mini Silver LED



Melt Pendant Mini Gold LED



Melt Pendant Mini Copper LED



Globe Chandelier Mini Copper LED



Globe Chandelier Mini Opal LED



Globe Chandelier Small Silver LED



Globe Chandelier Small Copper LED



Melt Pendant Mini Smoke LED



Melt Pendant Mini Opal LED



Melt Pendant Silver LED



Melt Pendant Gold LED



Globe Chandelier Small Opal LED



Globe Chandelier Large Silver LED



Globe Chandelier Large Copper LED



Globe Chandelier Large Opal LED



Melt Pendant Copper LED



Melt Pendant Smoke LED



Melt Pendant Opal LED



Melt Chandelier Mini Silver LED



Globe Burst Chandelier Silver LED



Globe Burst Chandelier Copper LED



Globe Burst Chandelier Opal LED



Globe Cone Slim Floor Silver LED



Melt Chandelier Mini Gold LED



Melt Chandelier Mini Copper LED



Melt Chandelier Mini Smoke LED



Melt Chandelier Mini Opal LED



Globe Cone Slim Floor Copper LED



Globe Cone Slim Floor Opal LED



Globe Cone Fat Floor Silver LED



Globe Cone Fat Floor Opal LED



Melt Chandelier Small Gold LED



Melt Chandelier Small Copper LED





Globe Cone Fat Floor Silver LED



Globe Cone Fat Floor Opal LED



Globe Surface Silver LED



Globe Surface Copper LED



Melt Chandelier Small Opal LED

Melt Chandelier Small Silver LED



Melt Chandelier Large Silver LED



Melt Chandelier Large Gold LED



Melt Chandelier Large Copper LED



Melt Chandelier Large Smoke LED



Melt Burst Chandelier Smoke LED



Melt Burst Chandelier Silver LED



Melt Burst Chandelier Opal LED



Melt Portable Black LED







Melt Cone Fat Floor Silver LED

Melt Cone Fat Floor Opal LED



Melt Cone Fat Floor Gold LED

Melt Cone Fat Floor Silver LED



Melt Cone Fat Floor Copper LED

Melt Cone Fat Floor Opal LED



Melt Cone Fat Floor Smoke LED



Melt Floor Copper



Melt Burst Chandelier Copper LED

Melt Portable Silver LED



Melt Portable Gold LED



Melt Portable Copper LED



Melt Cone Fat Table Silver LED



Melt Floor Chandelier Gold Melt Floor Chandelier Opal



Melt Surface Mini Silver LED



Melt Surface Mini Gold LED



Melt Cone Fat Table Gold LED




Melt Cone Fat Table Copper LED



Melt Cone Fat Table Smoke LED



Melt Cone Fat Table Opal LED



Melt Surface Mini Copper LED



Melt Surface Mini Smoke LED



Melt Surface Mini Opal LED



Melt Surface Silver LED



Melt Cone Fat Table Silver LED



Melt Cone Fat Table Silver Opal LED



16

Melt Table Copper



Melt Cone Slim Floor Silver LED



Melt Surface Gold LED



Melt Surface Copper LED



Melt Surface Smoke LED



Mirror Ball Pendant 40cm Silver LED





Mirror Ball Pendant 40cm Gold LED



Melt Cone Slim Floor Gold LED



Melt Cone Slim Floor Copper LED



Melt Cone Slim Floor Smoke LED



Melt Cone Slim Floor Opal LED



Mirror Ball Pendant 25cm Gold LED



















Mirror Ball Pendant 50cm Silver LED

Mirror Ball Pendant 50cm Gold LED

Mirror Ball Floor Chandelier Gold

Press Pendant Sphere Mini LED

Void Pendant Copper LED

Void Surface Silver LED

Void Surface Gold LED

Void Surface Copper LED





Press Pendant Sphere LED

Press Pendant Cone LED

Press Surface Mini LED

Press Surface Large LED









Press Table Light LED

Puff Pendant Stainless Steel

Puff Pendant Brass

Spring Pendant Small Brass LED









Spring Pendant Medium Brass LED

Spring Pendant Large Brass LED

Spring Surface Gold LED

Stone Pendant LED







Stone Wall LED





Void Pendant Mini Stainless Steel LED

Stone Portable Gold LED

Stone Portable Silver LED



Void Pendant Steel LED



Void Pendant Mini Brass LED

Void Pendant Mini Copper LED

Void Pendant Brass LED



BEAT FAT PENDANT LED







Bearing the mark of its maker, Beat is a celebration of the handmade. Inspired by the sculptural simplicity of traditional Indian water vessels, Beat is a family of handspun, welded and beaten lights with shades that retain hammer marks from their forming. Crafted by artisans in Northern India, the creation of Beat is part of an ancient process that takes four days to complete.

Year of Design 2005 **Product Weight** 1.68kg

Finishing Process Hand Beaten, Painted, Lacquered

Surface Mount Shape/Diameter Cone, 12.4cm **Power Method** Mains

Cable Spec H03VV-F 2 x 0,75 mm2 Cable Type/Length Black Fabric, 250cm 6W LED **Light Source**

9W Max Wattage 800 Lumens CRI >90 **Colour Temperature** 3000K

Dimmability Mains Dimmable, Leading & Trailing Edge

Voltage 220-240V **Environment** Indoor

Certification/Electrical Class Certified for NZ/AUS











Code BLS02-PEUM3 Shade Code BLS02 **Shade Material** Brass

Shade Colour/Finish Black, Brass, Matte

Fitting Code LEDP05BKEU **Fitting Material** Fitting Colour/Finish Black, Matte

Service Offer Quick Ship

BRASS

Code BLS02B-PEUM3 **Shade Code** BLS02B **Shade Material** Brass Shade Colour/Finish Brass, Brushed Fitting Code LEDP05BKEU **Fitting Material** Steel Fitting Colour/Finish Black, Matte

WHITE

Service Offer

Code BLS02WH-PEUM4 **Shade Code** BLS02WH **Shade Material** Brass Shade Colour/Finish White, Brass, Gloss Fitting Code LEDP05BKEU

Quick Ship

Fitting Material Steel Fitting Colour/Finish Black, Matte Service Offer Quick Ship

BEAT WIDE PENDANT LED







Bearing the mark of its maker, Beat is a celebration of the handmade. Inspired by the sculptural simplicity of traditional Indian water vessels, Beat is a family of handspun, welded and beaten lights with shades that retain hammer marks from their forming. Crafted by artisans in Northern India, the creation of Beat is part of an ancient process that takes four days to complete.

Year of Design 2005 **Product Weight** 2.29kg

Finishing Process Hand Beaten, Painted, Lacquered

Surface Mount Shape/Diameter Cone, 12.4cm **Power Method** Mains

Cable Spec H03VV-F 2 x 0,75 mm2 Cable Type/Length Black Fabric, 250cm 6W LED

Light Source Max Wattage 9W 800 Lumens CRI >90 **Colour Temperature** 3000K

Dimmability Mains Dimmable, Leading & Trailing Edge

220-240V Voltage **Environment** Indoor

Certified for NZ/AUS Certification/Electrical Class









Code BLS01-PEUM3 **Shade Code** BLS01

Shade Material Brass Shade Colour/Finish Black, Brass, Matte

Fitting Code LEDP05BKEU **Fitting Material** Steel

Fitting Colour/Finish Black, Matte Service Offer Quick Ship

BRASS

Code BLS01B-PEUM3 BLS01B **Shade Code Shade Material** Brass Shade Colour/Finish Brass, Brushed Fitting Code LEDP05BKEU **Fitting Material** Steel Fitting Colour/Finish Black, Matte

Quick Ship

WHITE

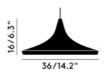
Service Offer

BLS01WH-PEUM4 Code BLS01WH **Shade Code Shade Material** Brass

Shade Colour/Finish White, Brass, Gloss Fitting Code LEDP05BKEU **Fitting Material** Steel Fitting Colour/Finish Black, Matte

Service Offer Quick Ship





BEAT TALL PENDANT LED



Bearing the mark of its maker, Beat is a celebration of the handmade. Inspired by the sculptural simplicity of traditional Indian water vessels, Beat is a family of handspun, welded and beaten lights with shades that retain hammer marks from their forming. Crafted by artisans in Northern India, the creation of Beat is part of an ancient process that takes four days to complete.

Year of Design 2005 **Product Weight** 1.34kg

Finishing Process Hand Beaten, Painted, Lacquered

Surface Mount Shape/Diameter Cone, 12.4cm **Power Method** Mains

Cable Spec H03VV-F 2 x 0,75 mm2 Cable Type/Length Black Fabric, 250cm 6W LED **Light Source**

9W Max Wattage 800 Lumens >90 **Colour Temperature** 3000K

Dimmability Mains Dimmable, Leading & Trailing Edge

Voltage 220-240V **Environment** Indoor

Certified for NZ/AUS Certification/Electrical Class









24

BLACK

Code BLS03-PEUM3 Shade Code BLS03 **Shade Material** Brass Shade Colour/Finish Black, Brass, Matte

Fitting Code LEDP05BKEU Fitting Material

Fitting Colour/Finish Black, Matte Service Offer Quick Ship

BRASS

Code BLS03B-PEUM3 **Shade Code** BLS03B **Shade Material** Brass Shade Colour/Finish Brass, Brushed Fitting Code LEDP05BKEU **Fitting Material** Steel Fitting Colour/Finish Black, Matte Service Offer Quick Ship

WHITE

Code BLS03WH-PEUM4 **Shade Code** BLS03WH **Shade Material** Brass Shade Colour/Finish White, Brass, Gloss Fitting Code LEDP05BKEU **Fitting Material** Steel Fitting Colour/Finish Black, Matte

BEAT STOUT PENDANT LED



Bearing the mark of its maker, Beat is a celebration of the handmade. Inspired by the sculptural simplicity of traditional Indian water vessels, Beat is a family of handspun, welded and beaten lights with shades that retain hammer marks from their forming. Crafted by artisans in Northern India, the creation of Beat is part of an ancient process that takes four days to complete.

Year of Design 2005 **Product Weight** 5.97kg

Finishing Process Hand Beaten, Painted, Lacquered

Surface Mount Shape/Diameter Cone, 12.4cm **Power Method** Mains

Cable Spec H03VV-F 2 x 0,75 mm2 Cable Type/Length Black Fabric, 250cm 6W LED

Light Source Max Wattage 9W 800 Lumens CRI >90 **Colour Temperature** 3000K

Dimmability Mains Dimmable, Leading & Trailing Edge

220-240V Voltage **Environment** Indoor

Certified for NZ/AUS Certification/Electrical Class









Code BLS04-PEUM3 **Shade Code** BLS04 **Shade Material** Brass

Shade Colour/Finish Black, Brass, Matte Fitting Code LEDP06BKEU **Fitting Material** Steel

Fitting Colour/Finish Black, Matte Service Offer Quick Ship

BRASS

Code BLS04B-PEUM3 BLS04B **Shade Code Shade Material** Brass Shade Colour/Finish Brass, Brushed Fitting Code LEDP06BKEU **Fitting Material** Steel Fitting Colour/Finish Black, Matte Service Offer Quick Ship

WHITE

BLS04WH-PEUM4 Code BLS04WH **Shade Code Shade Material** Brass Shade Colour/Finish White, Brass, Gloss

Fitting Code LEDP06BKEU **Fitting Material** Steel Fitting Colour/Finish Black, Matte

Service Offer Quick Ship





BEAT WAIST PENDANT LED



Bearing the mark of its maker, Beat is a celebration of the handmade. Inspired by the sculptural simplicity of traditional Indian water vessels, Beat is a family of handspun, welded and beaten lights with shades that retain hammer marks from their forming. Crafted by artisans in Northern India, the creation of Beat is part of an ancient process that takes four days to complete.

Year of Design 2016 **Product Weight** 3.47kg

Finishing Process Hand Beaten, Painted, Lacquered

Surface Mount Shape/Diameter Cone, 12.4cm **Power Method** Mains

Cable Spec H03VV-F 2 x 0,75 mm2 Black Fabric, 250cm Cable Type/Length

6W LED **Light Source** 9W Max Wattage 800 Lumens >90 **Colour Temperature** 3000K

Dimmability Mains Dimmable, Leading & Trailing Edge

Voltage 220-240V **Environment** Indoor

Certified for NZ/AUS Certification/Electrical Class









26

BLACK

BLS05-PEUM2 Code Shade Code BLS05 Shade Material Brass Shade Colour/Finish Black, Brass, Matte

Fitting Code LEDP06BKEU **Fitting Material** Steel

Service Offer Quick Ship

Fitting Colour/Finish Black, Matte

BEAT FLAT PENDANT LED



BLACK

Shade Code

Shade Material

Fitting Code

Service Offer

Fitting Material

Shade Colour/Finish

BLS06-PEUM2

LEDP06BKEU

Quick Ship

Black, Brass, Matte

BLS06

Brass

Steel

Fitting Colour/Finish Black, Matte

Code

Bearing the mark of its maker, Beat is a celebration of the handmade. Inspired by the sculptural simplicity of traditional Indian water vessels, Beat is a family of handspun, welded and beaten lights with shades that retain hammer marks from their forming. Crafted by artisans in Northern India, the creation of Beat is part of an ancient process that takes four days to complete.

Year of Design 2016 **Product Weight** 4.06kg

Finishing Process Hand Beaten, Painted, Lacquered

Surface Mount Shape/Diameter Cone, 12.4cm **Power Method** Mains

Cable Spec H03VV-F 2 x 0,75 mm2 Cable Type/Length Black Fabric, 250cm

6W LED **Light Source** Max Wattage 9W 800 Lumens >90 **Colour Temperature** 3000K

Dimmability Mains Dimmable, Leading & Trailing Edge

220-240V Voltage **Environment** Indoor

Certified for NZ/AUS Certification/Electrical Class









33/12.9"

COPPER PENDANT ROUND 25CM LED



Copper is created by exploding a thin layer of pure metal onto the surface of a polycarbonate shade. This technologically advanced process of vacuum metallisation gives Copper an instantly recognisable and highly reflective surface with a warm metallic glow. Round and oval shades are created in the trademark mirrored copper, allowing clusters to be formed.

Year of Design 2015 **Product Weight** 1.03kg

Metallised, Plated Finishing Process Surface Mount Shape/Diameter Dome, 11.5cm **Power Method** Mains

H03VV-F 2 x 0,75 mm2 Cable Spec

Cable Type/Length Clear, 250cm **Light Source** 6W LED 9W Max Wattage

800 Lumens >90 3000K **Colour Temperature**

Dimmability Mains Dimmable, Leading & Trailing Edge

220-240V Voltage **Environment**

LEDRING01Y, LEDDRIVER01EU Certification/Electrical Class Certified for NZ/AUS







28

COPPER

COS01CO-PEUM2 Code **Shade Code** COS01CO Shade Material Polycarbonate Shade Colour/Finish Copper, Mirrored Fitting Code LEDP07COEU Fitting Material Steel Fitting Colour/Finish Copper, Polished Service Offer Quick Ship

COPPER PENDANT ROUND 45CM LED



Copper is created by exploding a thin layer of pure metal onto the surface of a polycarbonate shade. This technologically advanced process of vacuum metallisation gives Copper an instantly recognisable and highly reflective surface with a warm metallic glow. Round and oval shades are created in the trademark mirrored copper, allowing clusters to be formed.

Year of Design 2015 **Product Weight** 2.84kg

Finishing Process Metallised, Plated Surface Mount Shape/Diameter Dome, 11.5cm Mains Power Method

Cable Spec H03VV-F 2 x 0,75 mm2 Clear, 250cm Cable Type/Length 6W LED **Light Source** Max Wattage 9W

800 Lumens CRI >90 **Colour Temperature**

Dimmability Mains Dimmable, Leading & Trailing Edge

Voltage 220-240V **Environment**

LEDRING01Y, LEDDRIVER01EU Certification/Electrical Class Certified for NZ/AUS



COPPER

Code COS02CO-PEUM2 Shade Code COS02CO Shade Material Polycarbonate Shade Colour/Finish Copper, Mirrored Fitting Code LEDP08COEU **Fitting Material** Steel Fitting Colour/Finish Copper, Polished

Quick Ship Service Offer







COPPER PENDANT WIDE LED



Copper is created by exploding a thin layer of pure metal onto the surface of a polycarbonate shade. This technologically advanced process of vacuum metallisation gives Copper an instantly recognisable and highly reflective surface with a warm metallic glow. Round and oval shades are created in the trademark mirrored copper, allowing clusters to be formed.

Year of Design 2015 2.34kg **Product Weight**

Finishing Process Metallised, Plated Surface Mount Shape/Diameter Dome, 11.5cm

Power Method Mains

H03VV-F 2 x 0,75 mm2 Cable Spec

Clear, 250cm Cable Type/Length 6W LED **Light Source** 9W Max Wattage 800 Lumens >90 **Colour Temperature** 3000K

Dimmability Mains Dimmable, Leading & Trailing Edge

Voltage 220-240V **Environment** Indoor

LEDRING01Y, LEDDRIVER01EU Spares Certified for NZ/AUS Certification/Electrical Class









30



COPPER

Code COS03CO-PEUM2 Shade Code COS03CO **Shade Material** Polycarbonate Shade Colour/Finish Copper, Mirrored Fitting Code LEDP08COEU **Fitting Material** Fitting Colour/Finish Copper, Polished

Service Offer Quick Ship

ETCH PENDANT



Inspired by the logic of pure mathematics, Etch features geodesic structures made of razor-thin, etched metal sheets, tabbed together like Victorian tin toys. Using digital acid etching methods – similar to making electronic products such as circuit boards - the detailed perforated pattern of the sheets allows for light to escape and cast a mass of intricate, tangled shadows when lit.

Year of Design 2009 **Product Weight** 1.53kg

Finishing Process Digital Photo-Acid Etched, Polished,

Lacquered

Surface Mount Shape/Diameter Cone, 12.5cm **Power Method** Mains

Cable Spec H03VV-F 2 x 0,75 mm2 Cable Type/Length Black Fabric, 250cm

Light Source E27, Light Source Not Included

Max Wattage

Dimmability Mains Dimmable Voltage 220-240V **Environment** Indoor

Certified for NZ/AUS Certification/Electrical Class







BRASS

Code ETS03B-PEUM1 Shade Code ETS03B **Shade Material** Brass Shade Colour/Finish Brass, Matte Fitting Code SPA04EU Fitting Material Steel Fitting Colour/Finish Brass, Brushed

Service Offer Collection



ETCH PENDANT 50CM



Inspired by the logic of pure mathematics, Etch features geodesic structures made of razor-thin, etched metal sheets, tabbed together like Victorian tin toys. Using digital acid etching methods – similar to making electronic products such as circuit boards – the detailed perforated pattern of the sheets allows for light to escape and cast a mass of intricate, tangled shadows when lit.

Year of Design 2012 2.43kg **Product Weight**

Finishing Process Digital Photo-Acid Etched, Polished,

Lacquered

Surface Mount Shape/Diameter Cone, 12.5cm

Power Method Mains

Cable Spec H03VV-F 2 x 0,75 mm2 Cable Type/Length Black Fabric, 250cm

E27, Light Source Not Included **Light Source**

Max Wattage 15W

Dimmability Mains Dimmable 220-240V Voltage **Environment** Indoor

Certified for NZ/AUS Certification/Electrical Class







32

BRASS

Code ETS03B50-PEUM1 Shade Code ETS03B50 **Shade Material** Brass Shade Colour/Finish Brass, Matte Fitting Code SPA04EU **Fitting Material** Steel Fitting Colour/Finish Brass, Brushed Service Offer

Collection

ETCH PENDANT WEB



Etch Web are statement pendants made from acid-etched sheets of metal to create an intricate pattern. A bulb is suspended within the centre of Etch Web to make it the ultimate shadow play pendant. The unusual open structure of Etch Web is designed to cast atmospheric angular shadows when lit.

Year of Design **Product Weight** 2.45kg

Finishing Process Digital Photo-Acid Etched, Matte,

Lacquered

Surface Mount Shape/Diameter Cone, 12.5cm **Power Method** Mains

H03VV-F 2 x 0,75 mm2 Cable Spec Cable Type/Length Black Fabric, 250cm E27, Light Source Not Included **Light Source**

Max Wattage 15W

Dimmability Mains Dimmable Voltage 220-240V **Environment** Indoor

Certification/Electrical Class Certified for NZ/AUS







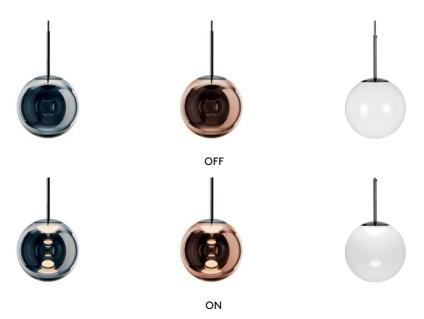
BRASS

ETW01B-PEUM1 Code Shade Code ETW01B **Shade Material** Brass Shade Colour/Finish Brass, Matte Fitting Code SPA04EU Fitting Material Steel Fitting Colour/Finish Brass, Brushed

Service Offer Collection



GLOBE PENDANT 25CM LED



In our perpetual quest for the purest forms, Globe stands out as the most minimal of the lot. The spherical orb shade, highly mirrored and perfectly reflective, reveals a multiplicity of internal reflections from the integral LED when switched on. The archetypical silhouette allows for use in any space.

Year of Design 2019 Product Weight 1.09kg

Finishing Process Semi-Metallised, Powder Coated

Surface Mount Shape/Diameter Cone, 11.5cm

Power Method Mains

ower metriod

Cable SpecH03VV-F 2 x 0,75 mm2Cable Type/LengthBlack Fabric, 250cmLight Source6W LED

 Light Source
 ow LED

 Max Wattage
 9W

 Lumens
 800

 CRI
 >90

 Colour Temperature
 3000K

Dimmability Mains Dimmable, Leading & Trailing Edge
Voltage 220-240V

Voltage 220-24 Environment Indoor

Spares LEDRING01Y, LEDDRIVER01EU
Certification/Electrical Class Certified for NZ/AUS







SILVER

Code GLS01CH-PEUM2
Shade Code GLS01CH
Shade Material Polycarbonate
Shade Colour/Finish Silver, Mirrored
Fitting Code LEDP09BKEU
Fitting Material Steel
Fitting Colour/Finish Black, Gloss
Service Offer Quick Ship


COPPER

Code GLS01CO-PEUM2
Shade Code GLS01CO
Shade Material Polycarbonate
Shade Colour/Finish Copper, Mirrored
Fitting Code LEDP09BKEU
Fitting Material Steel
Fitting Colour/Finish Black, Gloss
Service Offer Quick Ship

OPAL

Code OPP0101-PEUM2
Shade Code OPS0101
Shade Material Polycarbonate
Shade Colour/Finish Opalescent, Tinted
Fitting Code LEDP09BKEU
Fitting Material Steel
Fitting Colour/Finish Black, Gloss
Service Offer Quick Ship

GLOBE PENDANT 50CM LED



In our perpetual quest for the purest forms, Globe stands out as the most minimal of the lot. The spherical orb shade, highly mirrored and perfectly reflective, reveals a multiplicity of internal reflections from the integral LED when switched on. The archetypical silhouette allows for use in any space.

Year of Design 2019 Product Weight 2.64kg

Finishing Process Semi-Metallised, Powder Coated

Surface Mount Shape/Diameter Cone, 11.5cm Power Method Mains

Cable Spec H03VV-F 2 x 0,75 mm2
Cable Type/Length Black Fabric, 250cm
Light Source 6W LED

 Light Source
 6W LED

 Max Wattage
 9W

 Lumens
 800

 CRI
 >90

 Colour Temperature
 3000K

Dimmability Mains Dimmable, Leading & Trailing Edge

Voltage 220-240V Environment Indoor

Spares LEDRING01Y, LEDDRIVER01EU
Certification/Electrical Class Certified for NZ/AUS







35



SILVER

Code GLC02CH-CEUM4
Shade Code GLS02CH
Shade Material Polycarbonate
Shade Colour/Finish Silver, Mirrored
Fitting Code LEDC02CHEU (CHINA: LEDC02CHCCC)

Fitting Material Steel
Fitting Colour/Finish Silver, Polished
Service Offer Quick Ship

COPPER

Code GLC02CO-CEUM4
Shade Code GLS02CO
Shade Material Polycarbonate
Shade Colour/Finish Copper, Mirrored
Fitting Code LEDC02CHEU (CHINA:

LEDC02CHCCC)

Fitting Material Steel

Fitting Colour/Finish Gold, Polished

Service Offer Quick Ship

OPAL


Code GLC02OP-CEUM4
Shade Code OPS0102
Shade Material Polycarbonate
Shade Colour/Finish Opalescent, Tinted
Fitting Code LEDC02GOEU (CHINA: LEDC02GOCCC)

Fitting Material Steel
Fitting Colour/Finish Gold, Polished

Service Offer Quick Ship



GLOBE MINI CHANDELIER OPAL LED



In our perpetual quest for the purest forms, Globe stands out as the most minimal of the lot. A spherical orb made from a custom recipe of tinted white opalescent polycarbonate. We've noticed that not everyone can fit huge chandeliers in their interiors, so we've created a mini chandelier that will work in more compact interiors with lower ceilings. Globe Mini Chandelier includes 4 x 25cm Globe shades in an opalescent finish.

2022

4.15kg

Mains

30W

2300

>90

Tinted, Plated

Dome, 25.4cm

Clear, 500cm

3000K (Standard),

Mains Dimmable,

1 x LEDCDRIVER01EU

Certified for NZ/AUS

220-240V

2700K Accessory Available

Leading and Trailing Edge

4 x LEDRING02A; 4 x LEDRING12A

36

4 x 6W LED

H03VVH2-F 2 x 0,75 mm² FEP/PVC

Year of Design **Product Weight Finishing Process** Surface Mount Shade/Diameter **Power Method** Cable Spec


Cable Type Length **Light Source** Max Wattage Lumens

Colour Temperature

Dimmability

Voltage **Environment** Spares

Certification/Electrical Class



OPAL WITH SILVER FITTING

GLC04OP-CEUM4 Code Shade Code 4 x OPS0101 Shade Material Polycarbonate Shade Colour/Finish Opalescent, tinted Fitting Code LEDC04CHEU (China: LEDC04CHCCC)

New

Fitting Material Fitting Colour/Finish Silver, Polished

Service Offer

OPAL WITH GOLD FITTING

Code GLC04OPG-CEUM4 **Shade Code** 4 x OPS0101 Shade Material **Polycarbonate** Shade Colour/Finish Opalescent, tinted LEDC04GOEU Fitting Code (China: LEDC04GOCCC) **Fitting Material** Steel

New

Gold, Polished Fitting Colour/Finish

Service Offer

GLOBE MINI CHANDELIER LED





OFF





ON

In our perpetual quest for the purest forms, Globe stands out as the most minimal of the lot. A spherical orb made from a custom recipe of tinted white opalescent polycarbonate. We've noticed that not everyone can fit huge chandeliers in their interiors, so we've created a mini chandelier that will work in more compact interiors with lower ceilings. Globe Mini Chandelier includes 4 x 25cm

Product Weight Finishing Process Surface Mount Shade/Diameter

Power Method Cable Spec Cable Type Length **Light Source** Max Wattage Lumens CRI

Colour Temperature Dimmability

Voltage **Environment** Spares

Certification/Electrical Class

Shade Code Shade Material Shade Colour/Finish Fitting Code

COPPER

Code

Fitting Material Fitting Colour/Finish Gold, Polished

Service Offer New

SILVER

Code GLC04CH-CEUM4 **Shade Code** 4 x GLS01CH Shade Material **Polycarbonate** Shade Colour/Finish Opalescent, tinted Fitting Code LEDC04CHEU (China: LEDC04CHCCC)

Fitting Material Steel Fitting Colour/Finish Silver, Polished

Service Offer

New

GLC04CO-CEUM4

Opalescent, tinted

(China: LEDC04GOCCC)

4 x GLS01CO

Polycarbonate

LEDC04GOEU

Dome, 25.4cm Mains

H03VVH2-F 2 x 0,75 mm2 FEP/PVC Clear, 500cm

4 x 6W LED 30W 2300 >90 3000K

Mains Dimmable, Leading and Trailing Edge

220-240V

4 x LEDRING02A: 1 x LEDCDRIVER01EU



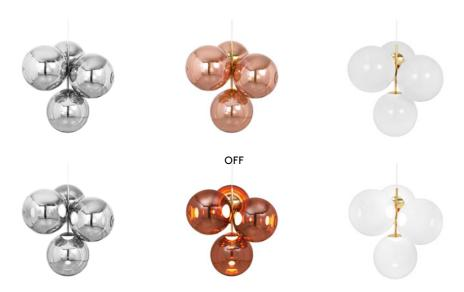






Globe shades. 2022 Year of Design 4.15kg Tinted, Plated

GLOBE CHANDELIER SMALL LED



In our perpetual quest for the purest forms, Globe stands out as the most minimal of the lot. The spherical orb shade, highly mirrored and perfectly reflective, reveals a multiplicity of internal reflections from the integral LED when switched on. The archetypical silhouette allows for use in any space. Globe Chandelier Small features four orbs protruding from steel tubes.

Year of Design 2019 9.25kg **Product Weight**

Finishing Process Semi-Metallised, Plated

Surface Mount Shape/Diameter Dome, 25.4cm

Power Method Mains

H03VV-F 2 x 0,75 mm2 Cable Spec

Clear, 500cm Cable Type/Length **Light Source** 4 x 6W LED 30W Max Wattage 2300 Lumens >90 **Colour Temperature** 3000K

Dimmability Mains Dimmable, Leading & Trailing Edge

™ (€ □

38

Voltage 220-240V **Environment** Indoor

LEDRING02A, LEDCDRIVER01EU **Spares**

Certification/Electrical Class Certified for NZ/AUS COPPER

SILVER

Shade Code 4 X GLS02CO **Shade Material** Polycarbonate Shade Colour/Finish Copper, Mirrored Fitting Code LEDC01GOEU (CHINA: LEDC01GOCCC)

Fitting Colour/Finish Gold, Polished

Code GLC01OP-CEUM4 **Shade Code** 4 X OPS0102 **Shade Material** Polycarbonate Shade Colour/Finish Opalescent, Tinted LEDC01GOEU (CHINA: Fitting Code LEDC01GOCCC)

Steel **Fitting Material** Fitting Colour/Finish Gold, Polished

Service Offer Collection

Code GLC01CH-CEUM4 **Shade Code** 4 X GLS02CH **Shade Material** Polycarbonate Silver, Mirrored Shade Colour/Finish Fitting Code LEDC01CHEU (CHINA:

LEDC01CHCCC) Steel

Fitting Material

Fitting Colour/Finish Silver, Polished

Service Offer Collection

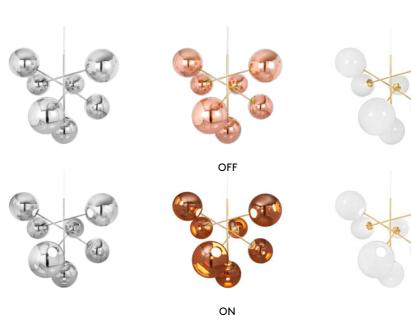
Code GLC01CO-CEUM4

Fitting Material Steel

Service Offer Collection

OPAL

GLOBE CHANDELIER LARGE LED



In our perpetual quest for the purest forms, Globe stands out as the most minimal of the lot. The spherical orb shade, highly mirrored and perfectly reflective, reveals a multiplicity of internal reflections from the integral LED when switched on. The archetypical silhouette allows for use in any space. Globe Chandelier Large features seven orbs protruding from steel tubes.

Year of Design 2019 **Product Weight** 20.20kg

Finishing Process Semi-Metallised, Plated Surface Mount Shape/Diameter Dome, 25.4cm

Power Method Mains

Cable Spec H03VV-F 2 x 0,75 mm2

Cable Type/Length Clear, 500cm 7 x 6W LED **Light Source** Max Wattage 51W 3700 Lumens CRI >90 **Colour Temperature** 3000K

Dimmability Mains Dimmable, Leading & Trailing Edge

Voltage 220-240V **Environment** Indoor

LEDRING02A, LEDCDRIVER02EU Spares

Certification/Electrical Class Certified for NZ/AUS

™ (€ □







Code GLC02CH-CEUM4 **Shade Code** 7 X GLS02CH **Shade Material** Polycarbonate Shade Colour/Finish Silver, Mirrored LEDC02CHEU (CHINA: Fitting Code LEDC02CHCCC)

Fitting Material Fitting Colour/Finish Silver, Polished

Service Offer Collection

COPPER

Code GLC02CO-CEUM4 7 X GLS02CO **Shade Code Shade Material** Polycarbonate Shade Colour/Finish Copper, Mirrored Fitting Code LEDC02GOEU (CHINA:

LEDC02GOCCC) **Fitting Material** Steel

Fitting Colour/Finish Gold, Polished

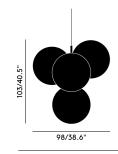
Service Offer Collection

OPAL

Code GLC02OP-CEUM4 **Shade Code** 7 X OPS0102 **Shade Material** Polycarbonate Shade Colour/Finish Opalescent, Tinted LEDC02GOEU (CHINA: Fitting Code LEDC02GOCCC)

Fitting Material Steel Fitting Colour/Finish Gold, Polished

Service Offer Collection



GLOBE BURST CHANDELIER LED



In our perpetual quest for the purest forms, Globe stands out as the most minimal of the lot. The spherical orb shade, highly mirrored and perfectly reflective, reveals a multiplicity of internal reflections from the integral LED when switched on. The archetypical silhouette allows for use in any space. Globe Burst Chandelier features 12 orbs protruding from steel tubes.

Year of Design 2019 **Product Weight** 30.46kg

Finishing Process Semi-Metallised, Powder Coated

Surface Mount Shape/Diameter Dome, 25.4cm

Power Method Mains

H03VV-F 2 x 0,75 mm2 Cable Spec Black Fabric, 500cm Cable Type/Length

12 x 6W LED **Light Source**

85W Max Wattage 7100 Lumens >90 **Colour Temperature** 3000K

162/63.7

Dimmability Mains Dimmable, Leading & Trailing Edge

Voltage 220-240V **Environment** Indoor

LEDRING02A, LEDCDRIVER02EU **Spares**

Certification/Electrical Class Certified for NZ/AUS











SILVER

GLC03CHBK-CEUM4 Code **Shade Code** 12 X GLS02CH **Shade Material** Polycarbonate Silver, Mirrored Shade Colour/Finish Fitting Code LEDC03BKEU (CHINA: LEDC03BKCCC)

Fitting Material Steel Fitting Colour/Finish Black, Gloss

Service Offer Collection

COPPER

Code GLC03COBK-CEUM4 **Shade Code** 12 X GLS02CO **Shade Material** Polycarbonate Copper, Mirrored Shade Colour/Finish LEDC03BKEU (CHINA: Fitting Code LEDC03BKCCC) **Fitting Material** Steel Fitting Colour/Finish Black, Gloss

Collection

OPAL

Service Offer

Code OPC03BK-CEUM4 **Shade Code** 12 X OPS0102 **Shade Material** Polycarbonate Shade Colour/Finish Opalescent, Tinted LEDC03BKEU (CHINA: Fitting Code LEDC03BKCCC) **Fitting Material** Steel Fitting Colour/Finish Black, Gloss

Service Offer Collection

MELT PENDANT MINI LED



Melt is evocative of molten glass, the interior of a melting glacier or images of deep space. An imperfect, organic and naturalistic light that produces a mesmerizing hot-blown glass effect. Melt is created through a process of blow moulding and vacuum metallisation to achieve melted orbs with abundant and unusual luminosity that reflects and enhances its environment.

Year of Design 2014 **Product Weight** 1.08kg

Finishing Process Semi-Metallised, Plated

Surface Mount Shape/Diameter Dome, 11.5cm **Power Method** Mains

Cable Spec H03VV-F 2 x 0,75 mm2 Clear, 250cm

Cable Type/Length 6W LED **Light Source** Max Wattage 9W 800 Lumens CRI >90 3000K **Colour Temperature**

Dimmability Mains Dimmable, Leading & Trailing Edge

220-240V Voltage **Environment** Indoor

LEDRING01Y, LEDDRIVER01EU Spares Certification/Electrical Class Certified for NZ/AUS









Code MES04CH-PEUM2 Shade Code MES02CH **Shade Material** Polycarbonate Silver, Mirrored Shade Colour/Finish Fitting Code LEDP07CHEU **Fitting Material** Steel Fitting Colour/Finish Silver, Polished Service Offer **Quick Ship**

GOLD

MES04GO-PEUM2 Code **Shade Code** MES02G **Shade Material** Polycarbonate Shade Colour/Finish Gold, Mirrored Fitting Code LEDP07GOEU Fitting Material Steel Fitting Colour/Finish Gold, Polished

Service Offer Quick Ship



MELT PENDANT MINI LED



Melt is evocative of molten glass, the interior of a melting glacier or images of deep space. An imperfect, organic and naturalistic light that produces a mesmerizing hot-blown glass effect. Melt is created through a process of blow moulding and vacuum metallisation to achieve melted orbs with abundant and unusual luminosity that reflects and enhances its environment.

Year of Design 2014 **Product Weight** 1.08kg

Finishing Process Semi-Metallised, Plated

Surface Mount Shape/Diameter Dome, 11.5cm

Power Method Mains

Cable Spec H03VV-F 2 x 0,75 mm2 Cable Type/Length Clear, 250cm 6W LED

Light Source Max Wattage 9W 800 Lumens >90 CRI **Colour Temperature** 3000K

Dimmability Mains Dimmable, Leading & Trailing Edge

Voltage 220-240V **Environment**

LEDRING01Y, LEDDRIVER01EU Spares **Certification/Electrical Class**









COPPER

Code MES04CO-PEUM2 **Shade Code** MES02CO Shade Material Polycarbonate Shade Colour/Finish Copper, Mirrored Fitting Code LEDP07COEU Fitting Material Steel Fitting Colour/Finish Copper, Polished Service Offer Quick Ship

SMOKE

Code MES04SM-PEUM2 **Shade Code** MES02SM **Shade Material** Polycarbonate Shade Colour/Finish Smoke, Mirrored Fitting Code LEDP07CHEU **Fitting Material** Steel Fitting Colour/Finish Silver, Polished Service Offer Quick Ship

MELT PENDANT MINI OPAL LED



Melt is a beautifully distorted pendant light now available in a new tinted white opalescent finish. By retaining Melt's organic form, we have created an opal version, which boosts its luminosity. To complement our range of metallic shades, we've introduced Opal as an alternative finish for interiors that have a more monochromatic style. Semi translucent, it maintains an ethereal ghostliness in the daylight and at night forms a

perfectly illuminated orb. 2014 Year of Design

Tinted, Plated **Finishing Process** Surface Mount Shape/Diameter Dome, 11.5cm Power Method Mains

Cable Spec H03VV-F2 x 0,75 mm² PVC-PVC Cable Type/Length Clear, 250cm

Light Source 6W LED Max Wattage 9W Lumens 800 >90

Product Weight

CRI

Colour Temperature 3000K (Standard) 2700K accessory available

Dimmability Mains Dimmable, Leading & Trailing Edge

1.08kg

220-240V Voltage **Environment** Indoor

LEDRING01Y, LEDDRIVER01EU Spares Certification/Electrical Class Certified for NZ/AUS







OPAL WITH SILVER FITTING

MES04OP-PEUM2 Code MES04OP **Shade Code Shade Material** Polycarbonate Shade Colour/Finish Opalescent, tinted LEDP07CHEU Fitting Code Fitting Material Steel Silver, Polished Fitting Colour/Finish

Service Offer New

OPAL WITH GOLD FITTING

Code MES04OPG-PEUM2 **Shade Code** MES04OP **Shade Material** Polycarbonate Shade Colour/Finish Opalescent, tinted Fitting Code LEDP07GOEU Fitting Material Fitting Colour/Finish Gold, Polished

Service Offer New



42

MELT PENDANT LED



Melt is evocative of molten glass, the interior of a melting glacier or images of deep space. An imperfect, organic and naturalistic light that produces a mesmerizing hot-blown glass effect. Melt is created through a process of blow moulding and vacuum metallisation to achieve melted orbs with abundant and unusual luminosity that reflects and enhances its environment.

Year of Design 2014 2.44kg **Product Weight**

Finishing Process Semi-Metallised, Plated

Surface Mount Shape/Diameter Dome, 11.5cm **Power Method** Mains

H03VV-F 2 x 0,75 mm2 Cable Spec

Clear, 250cm Cable Type/Length 6W LED **Light Source** 9W Max Wattage 800 Lumens >90 **Colour Temperature** 3000K

Dimmability Mains Dimmable, Leading & Trailing Edge

220-240V Voltage **Environment** Indoor

LEDRING01Y, LEDDRIVER01EU Spares

Certified for NZ/AUS Certification/Electrical Class









44

SILVER

Code MES03CH-PEUM2 **Shade Code** MES01CH **Shade Material** Polycarbonate Silver, Mirrored Shade Colour/Finish Fitting Code LEDP08CHEU **Fitting Material** Steel Fitting Colour/Finish Silver, Polished Service Offer Quick Ship

GOLD

Service Offer

MES03GO-PEUM2 Code **Shade Code** MES01G **Shade Material** Polycarbonate Shade Colour/Finish Gold, Mirrored Fitting Code LEDP08GOEU Fitting Material Steel Fitting Colour/Finish Gold, Polished

Quick Ship

MELT PENDANT LED



Melt is evocative of molten glass, the interior of a melting glacier or images of deep space. An imperfect, organic and naturalistic light that produces a mesmerizing hot-blown glass effect. Melt is created through a process of blow moulding and vacuum metallisation to achieve melted orbs with abundant and unusual luminosity that reflects and enhances its environment.

Year of Design 2014 **Product Weight** 2.44kg

Finishing Process Semi-Metallised, Plated

Surface Mount Shape/Diameter Dome, 11.5cm **Power Method** Mains

Cable Spec H03VV-F 2 x 0,75 mm2 Cable Type/Length Clear, 250cm

6W LED **Light Source** Max Wattage 9W 800 Lumens CRI >90 3000K **Colour Temperature**

Dimmability Mains Dimmable, Leading & Trailing Edge

220-240V Voltage **Environment** Indoor

LEDRING01Y, LEDDRIVER01EU Spares Certification/Electrical Class Certified for NZ/AUS






COPPER

MES03CO-PEUM2 Code **Shade Code** MES01CO **Shade Material** Polycarbonate Shade Colour/Finish Copper, Mirrored Fitting Code LEDP08COEU Fitting Material Fitting Colour/Finish Copper, Polished

Service Offer Quick Ship

SMOKE

MES03SM-PEUM2 Code Shade Code MES01SM **Shade Material** Polycarbonate Shade Colour/Finish Smoke, Mirrored Fitting Code LEDP08CHEU Fitting Material Steel Fitting Colour/Finish Silver, Polished Service Offer Quick Ship



MELT PENDANT OPAL LED



Melt is a beautifully distorted pendant light now available in a new tinted white opalescent finish. By retaining Melt's organic form, we have created an opal version, which boosts its luminosity. To complement our range of metallic shades, we've introduced Opal as an alternative finish for interiors that have a more monochromatic style. Semi translucent, it maintains an ethereal ghostliness in the daylight and at night forms a perfectly illuminated orb.

2.44kg

Mains

6W LED

220-240V

9W

800

>90

Tinted, Plated

Dome, 11.5cm

Clear, 250cm

3000K (Standard)

2700K accessory available

LEDRING01Y, LEDDRIVER01EU

Certified for NZ/AUS

(W) (E 🔲

Mains Dimmable, Leading & Trailing Edge

46

H03VV-F2 x 0,75 mm² PVC-PVC

Year of Design **Product Weight Finishing Process**

Surface Mount Shape/Diameter **Power Method**

Cable Spec Cable Type/Length **Light Source** Max Wattage Lumens CRI

Colour Temperature

Dimmability

Voltage **Environment**

Certification/Electrical Class



OPAL WITH SILVER FITTING

MES03OP-PEUM2 Code Shade Code MES03OP **Shade Material** Polycarbonate Shade Colour/Finish Opalescent, tinted LEDP08CHEU Fitting Code **Fitting Material** Steel Silver, Polished Fitting Colour/Finish

Service Offer New

Shade Code MES03OP **Shade Material** Polycarbonate Shade Colour/Finish LEDP08GOEU Fitting Code Fitting Material

Service Offer


OPAL WITH GOLD FITTING

MES03OPG-PEUM2 Opalescent, tinted Fitting Colour/Finish Gold, Polished

Code

New

MELT MINI CHANDELIER OPAL LED



A decade on and the magical qualities of Melt have not dissipated. We have created something timeless, but we've noticed that not everyone can fit huge chandeliers in their interiors, so we've made a mini version – a contemporary and more compact light suitable for the new modern city context. Melt Mini Chandelier includes 4 x Melt Mini shades in a new tinted white opalescent finish. By retaining Melt's organic form, we have created an opal version, which boosts its luminosity.

Year of Design **Product Weight Finishing Process**

Surface Mount Shade/Diameter

Power Method Cable Spec Cable Type Length **Light Source** Max Wattage Lumens CRI

Colour Temperature

Voltage

Dimmability

Environment Spares

Certification/Electrical Class

2022

Tinted, Plated Dome, 25.4cm

Mains

4kg

H03VVH2-F 2 x 0,75 mm² FEP/PVC

Clear, 500cm 4 x 6W LED 30W 2300 >90

> 3000K (Standard), 2700K Accessory Available Mains Dimmable,

Leading and Trailing Edge

220-240V

4 x LEDRING02A; 4 x LEDRING12A; 1 x LEDCDRIVER01EU

Certified for NZ/AUS









OPAL WITH SILVER FITTING

MEC04OP-CEUM4 Code Shade Code 4 x MES02OP **Shade Material** Polycarbonate Shade Colour/Finish Opalescent, tinted LEDC04CHEU Fitting Code

(China: LEDC04CHCCC) Steel

Fitting Material Fitting Colour/Finish Silver, Polished

Service Offer New

OPAL WITH GOLD FITTING

Code MEC04OPG-CEUM4 Shade Code 4 x MES02OP Shade Material **Polycarbonate** Shade Colour/Finish Opalescent, tinted LEDC04GOEU Fitting Code (China: LEDC04GOCCC)

Fitting Material Steel Fitting Colour/Finish Gold, Polished

Service Offer

New

MELT MINI CHANDELIER LED





OFF





ON

A decade on and the magical qualities of Melt have not dissipated. We have created something timeless, but we've noticed that not everyone can fit huge chandeliers in their interiors, so we've made a mini version – a contemporary and more compact light suitable for the new modern city context. Melt Mini Chandelier includes 4 x Melt Mini shades.

Year of Design **Product Weight Finishing Process**

Surface Mount Shade/Diameter

Power Method Cable Spec Cable Type Length **Light Source** Max Wattage Lumens **Colour Temperature**

Dimmability

Voltage Environment

Spares

2022

Semi-Metalised, Plated

Dome, 25.4cm Mains

H03VVH2-F 2 x 0,75 mm² FEP/PVC

Clear, 500cm 4 x 6W LED 30W 2300 >90 3000K

Mains Dimmable, Leading and Trailing Edge

220-240V

Indoor 4 x LEDRING02A: 1 x LEDCDRIVER01EU

Certified for NZ/AUS









SILVER

MEC04CH-CEUM4 Code Shade Code 4 x MES02CH Shade Material Polycarbonate Shade Colour/Finish Silver, Mirrored Fitting Code LEDC04CHEU (China: LEDC04CHCCC) Fitting Material

Fitting Colour/Finish

Silver, Polished

New

Service Offer

GOLD

Code MEC04GO-CEUM4 **Shade Code** 4 x MES02G Shade Material **Polycarbonate** Shade Colour/Finish Gold, Mirrored LEDC04GOEU Fitting Code (China: LEDC04GOCCC) **Fitting Material** Steel Gold, Polished Fitting Colour/Finish

New

Service Offer

MELT MINI CHANDELIER LED





OFF





ON

A decade on and the magical qualities of Melt have not dissipated. We have created something timeless, but we've noticed that not everyone can fit huge chandeliers in their interiors, so we've made a mini version – a contemporary and more compact light suitable for the new modern city context. Melt Mini Chandelier includes 4 x Melt Mini shades.

Year of Design **Product Weight Finishing Process**

Surface Mount Shade/Diameter

Power Method Cable Spec Cable Type Length **Light Source** Max Wattage Lumens

Colour Temperature Dimmability

Voltage **Environment** Certification/Electrical Class

Semi-Metalised, Plated

Dome, 25.4cm

Mains

2022

H03VVH2-F 2 x 0,75 mm² FEP/PVC

Clear, 500cm 4 x 6W LED 30W 2300 >90

3000K Mains Dimmable,

Leading and Trailing Edge 220-240V

4 x LEDRING02A; 1 x LEDCDRIVER01EU Certified for NZ/AUS



COPPER

MEC04CO-CEUM4 Code Shade Code 4 x MES02CO Shade Material Polycarbonate Shade Colour/Finish Copper, Mirrored Fitting Code LEDC04GOEU (China: LEDC04GOCCC)

Fitting Material Fitting Colour/Finish Gold, Polished

Service Offer New

SMOKE

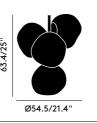
Service Offer

Code MEC04SM-CEUM4 **Shade Code** 4 x MES02SM **Shade Material** Polycarbonate Shade Colour/Finish Smoke, Mirrored LEDC04CHEU Fitting Code (China: LEDC04CHCCC) **Fitting Material** Steel

Fitting Colour/Finish Silver, Polished

New

Certification/Electrical Class



MELT CHANDELIER SMALL LED



Melt is evocative of molten glass, the interior of a melting glacier or images of deep space. An imperfect, organic and naturalistic light that produces a mesmerizing hot-blown glass effect. Melt is created through a process of blow moulding and vacuum metallisation to achieve melted orbs with abundant and unusual luminosity. Melt Chandelier Small features four orbs protruding from steel tubes.

Year of Design 9.25kg **Product Weight**

Finishing Process Semi Metallised, Plated

Surface Mount Shape/Diameter Dome, 25.4cm

Power Method Mains

H03VV-F 2 x 0,75 mm2 Cable Spec

Clear, 500cm Cable Type/Length **Light Source** 4 x 6W LED 30W Max Wattage 2300 Lumens >90 **Colour Temperature** 3000K

Dimmability Mains Dimmable, Leading & Trailing Edge

Voltage 220-240V **Environment** Indoor

LEDRING02A, LEDCDRIVER01EU Spares

Certification/Electrical Class Certified for NZ/AUS







50



Code MEC01CH-CEUM4 **Shade Code** 4 X MES01CH **Shade Material** Polycarbonate Shade Colour/Finish Silver, Mirrored Fitting Code LEDC01CHEU (CHINA: LEDC01CHCCC)

Collection

Fitting Material Steel Fitting Colour/Finish Silver, Polished

Service Offer

GOLD

Code MEC01GO-CEUM4 **Shade Code** 4 X MES01G **Shade Material** Polycarbonate Shade Colour/Finish Gold, Mirrored LEDC01GOEU (CHINA: Fitting Code

LEDC01GOCCC) **Fitting Material** Steel

Fitting Colour/Finish Gold, Polished

Service Offer Collection

MELT CHANDELIER SMALL LED



Melt is evocative of molten glass, the interior of a melting glacier or images of deep space. An imperfect, organic and naturalistic light that produces a mesmerizing hot-blown glass effect. Melt is created through a process of blow moulding and vacuum metallisation to achieve melted orbs with abundant and unusual luminosity. Melt Chandelier Small features four orbs protruding from steel tubes.

Year of Design 2020 **Product Weight** 9.25kg

Finishing Process Semi Metallised, Plated

Surface Mount Shape/Diameter Dome, 25.4cm Mains

Power Method

Cable Spec H03VV-F 2 x 0,75 mm2 Cable Type/Length Clear, 500cm

4 x 6W LED **Light Source** Max Wattage 30W 2300 Lumens CRI >90 3000K **Colour Temperature**

Dimmability Mains Dimmable, Leading & Trailing Edge

220-240V Voltage **Environment** Indoor

LEDRING02A, LEDCDRIVER01EU Spares

Certification/Electrical Class Certified for NZ/AUS









COPPER

MEC01CO-CEUM4 Code **Shade Code** 4 X MES01CO **Shade Material** Polycarbonate Shade Colour/Finish Copper, Mirrored LEDC01GOEU (CHINA: Fitting Code LEDC01GOCCC)

Fitting Material Fitting Colour/Finish Gold, Polished

Service Offer Collection

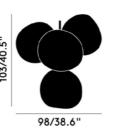
SMOKE

Code MEC01SM-CEUM4 Shade Code 4 X MES01SM Shade Material Polycarbonate Shade Colour/Finish Smoke, Mirrored LEDC01CHEU (CHINA: Fitting Code


LEDC01CHCCC) **Fitting Material** Steel

Fitting Colour/Finish Silver, Polished

Service Offer Collection



MELT SMALL CHANDELIER OPAL LED



Melt Small Chandelier features four opalescent shades protruding from steel tubes and measuring one metre high. By retaining Melt's organic form, we have created an opal version, which boosts its luminosity. To complement our range of metallic shades, we've introduced Opal as an alternative finish for interiors that have a more monochromatic style. Semi translucent, it maintains an ethereal ghostliness in the daylight and at night forms perfectly illuminated orbs.

2020

9.25kg

Mains

30W

2300

>90

Tinted, Plated

Dome, 25.4cm

Clear, 500cm

3000K (Standard),

Mains Dimmable,

1 x LEDCDRIVER01EU

Certified for NZ/AUS

220-240V

2700K Accessory Available

Leading and Trailing Edge

4 x LEDRING02A; 4 x LEDRING12A;

52

4 x 6W LED

H03VVH2-F 2 x 0,75 mm² FEP/PVC

Year of Design **Product Weight Finishing Process**

Surface Mount Shade/Diameter

Power Method Cable Spec Cable Type Length **Light Source** Max Wattage Lumens

Colour Temperature

Dimmability

Voltage Environment Spares

Certification/Electrical Class



OPAL WITH SILVER FITTING

MEC01OP-CEUM4 Code 4 x MES01OP Shade Code Shade Material Polycarbonate Shade Colour/Finish Opalescent, tinted Fitting Code LEDC02CHEU (China: LEDC01CHCCC)

Fitting Material Fitting Colour/Finish Silver, Polished

Service Offer New

OPAL WITH GOLD FITTING

Code MEC01OPG-CEUM4 Shade Code 4 x MES01OP Shade Material **Polycarbonate** Shade Colour/Finish Opalescent, tinted LEDC01GOEU Fitting Code (China: LEDC01GOCCC) **Fitting Material** Steel

Gold, Polished Fitting Colour/Finish

Service Offer New

MELT CHANDELIER LARGE LED



Melt is evocative of molten glass, the interior of a melting glacier or images of deep space. An imperfect, organic and naturalistic light that produces a mesmerizing hot-blown glass effect. Melt is created through a process of blow

Shade Material Polycarbonate Shade Colour/Finish Silver, Mirrored LEDC02CHEU (CHINA: Fitting Code

Fitting Material Steel Fitting Colour/Finish Silver, Polished

Collection

Year of Design 2020 **Product Weight** 20.20kg

moulding and vacuum metallisation to achieve melted orbs

with abundant and unusual luminosity. Melt Chandelier

Large features seven orbs protruding from steel tubes.

Finishing Process Semi Metallised, Plated Surface Mount Shape/Diameter Dome, 25.4cm

Power Method Mains

Cable Spec H03VV-F 2 x 0,75 mm2 Cable Type/Length Clear, 500cm 7 x 6W LED **Light Source** Max Wattage 51W

3700 Lumens CRI >90 **Colour Temperature** 3000K Dimmability

Mains Dimmable, Leading & Trailing Edge Voltage 220-240V

Environment Indoor LEDRING02A, LEDCDRIVER02EU Spares

Certification/Electrical Class Certified for NZ/AUS







SILVER Code Shade Code

7 X MES01CH LEDC02CHCCC

MEC02CH-CEUM4

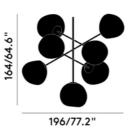
Service Offer

GOLD

Code MEC02GO-CEUM4 **Shade Code** 7 X MES01G Shade Material Polycarbonate Gold, Mirrored Shade Colour/Finish LEDC02GOEU(CHINA: Fitting Code

LEDC02GOCCC) **Fitting Material** Steel Fitting Colour/Finish Gold, Polished

Service Offer Collection



MELT CHANDELIER LARGE LED



ON

Melt is evocative of molten glass, the interior of a melting glacier or images of deep space. An imperfect, organic and naturalistic light that produces a mesmerizing hot-blown glass effect. Melt is created through a process of blow moulding and vacuum metallisation to achieve melted orbs with abundant and unusual luminosity. Melt Chandelier Large features seven orbs protruding from steel tubes.

Year of Design 2020 20.20kg **Product Weight**

Finishing Process Semi Metallised, Plated

Surface Mount Shape/Diameter Dome, 25.4cm

Power Method Mains

H03VV-F 2 x 0,75 mm2 Cable Spec

Clear, 500cm Cable Type/Length 7 x 6W LED **Light Source** 51W Max Wattage 3700 Lumens >90

3000K Dimmability Mains Dimmable, Leading & Trailing Edge

Voltage 220-240V **Environment**

LEDRING02A, LEDCDRIVER02EU Spares

Certification/Electrical Class







54

COPPER

Code MEC02CO-CEUM4 Shade Code 7 X MES01CO **Shade Material** Polycarbonate Shade Colour/Finish Copper, Mirrored Fitting Code LEDC02GOEU (CHINA: LEDC02GOCCC)

Fitting Material Steel Fitting Colour/Finish Gold, Polished

Service Offer Collection

SMOKE


Service Offer

Code MEC02SM-CEUM4 Shade Code 7 X MES01SM Shade Material Polycarbonate Shade Colour/Finish Smoke, Mirrored LEDC02CHEU (CHINA: Fitting Code LEDC02CHCCC) Fittina Material Steel Fitting Colour/Finish Silver, Polished

Collection

Colour Temperature

MELT LARGE CHANDELIER OPAL LED



Melt Large Chandelier is a configuration of seven organic and imperfect orbs which explode from a central hub to create a dynamic lighting sculpture of infinite reflections. By retaining Melt's organic form, we have created an opal version, which boosts its luminosity. To complement our range of metallic shades, we've introduced Opal as an alternative finish for interiors that have a more monochromatic style. Semi translucent, it maintains an ethereal ghostliness in the daylight and at night forms perfectly illuminated orbs.

2020

20.2kg

Year of Design **Product Weight Finishing Process** Surface Mount Shade/Diameter

Tinted, Plated Dome, 25.4cm **Power Method** Mains

Cable Spec H03VVH2-F 2 x 0,75 mm² FEP/PVC Cable Type Length Clear, 500cm **Light Source** 7 x 6W LED Max Wattage 51W 3700

Colour Temperature 3000K (Standard), 2700K Accessory Available

Dimmability Mains Dimmable Leading and Trailing Edge

Voltage 220-240V **Environment** Indoor **Spares**

1 x LEDCDRIVER02EU

Certification/Electrical Class









7 x LEDRING02A; 7 x LEDRING12A;

Certified for NZ/AUS

OPAL WITH SILVER FITTING

MEC02OP-CEUM4 Code Shade Code 7x MES01OP Shade Material **Polycarbonate** Shade Colour/Finish Opalescent, tinted LEDC01CHEU Fitting Code

(China: LEDC01CHCCC) Steel

Fitting Material Fitting Colour/Finish Silver, Polished

Service Offer New

OPAL WITH GOLD FITTING

MEC02OPG-CEUM4 Code **Shade Code** 7x MES01OP Polycarbonate Shade Material Shade Colour/Finish Opalescent, tinted LEDC01GOEU Fitting Code (China: LEDC01GOCCC)

Steel Fitting Material Fitting Colour/Finish Gold, Polished

Service Offer

MELT BURST CHANDELIER LED



Melt is evocative of molten glass, the interior of a melting glacier or images of deep space. An imperfect, organic and naturalistic light that produces a mesmerizing hot-blown glass effect. Melt is created through a process of blow moulding and vacuum metallisation to achieve melted orbs with abundant and unusual luminosity. Melt Burst Chandelier features twelve orbs protruding from steel tubes.

Year of Design 2019 **Product Weight** 28.00kg

Finishing Process Semi Metallised, Powder Coated

Surface Mount Shape/Diameter Dome, 25.4cm

Power Method Mains

Cable Spec H03VV-F 2 x 0,75 mm2 Cable Type/Length Black Fabric, 500cm

Light Source 12 x 6W LED Max Wattage 85W 7100 Lumens CRI >90 **Colour Temperature** 3000K

Dimmability Mains Dimmable, Leading & Trailing Edge

220-240V Voltage **Environment**

LEDRING02A, LEDCDRIVER02EU **Spares** Certified for NZ/AUS

Certification/Electrical Class



SILVER

Code MEC03SI-CEUM4 Shade Code 12 X MES01CH **Shade Material** Polycarbonate Silver, Mirrored Shade Colour/Finish LEDC03BKEU (CHINA: Fitting Code LEDC03BKCCC)

Fitting Material Fitting Colour/Finish Black, Gloss

Service Offer

Collection


GOLD

Code MEC03GO-CEUM4 Shade Code 12 X MES01G Shade Material Polycarbonate Shade Colour/Finish Gold, Mirrored Fitting Code LEDC03BKEU (CHINA: LEDC03BKCCC)

Fitting Material Steel Fitting Colour/Finish Black, Gloss

Service Offer Collection

MELT BURST CHANDELIER LED



Melt is evocative of molten glass, the interior of a melting glacier or images of deep space. An imperfect, organic and naturalistic light that produces a mesmerizing hot-blown glass effect. Melt is created through a process of blow moulding and vacuum metallisation to achieve melted orbs with abundant and unusual luminosity. Melt Burst Chandelier features twelve orbs protruding from steel tubes.

Year of Design 2019 **Product Weight** 28.00kg

Finishing Process Semi Metallised, Powder Coated

Surface Mount Shape/Diameter Dome, 25.4cm

Power Method Mains

Cable Spec H03VV-F 2 x 0,75 mm2 Cable Type/Length Black Fabric, 500cm **Light Source** 12 x 6W LED

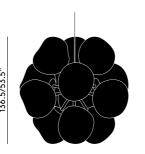
85W Max Wattage Lumens 7100 >90 **Colour Temperature**

Dimmability Mains Dimmable, Leading & Trailing Edge

220-240V Voltage **Environment**

LEDRING02A, LEDCDRIVER02EU Spares Certification/Electrical Class

Certified for NZ/AUS





COPPER Code MEC03CO-CEUM4 **Shade Code** 12 X MES01CO **Shade Material** Polycarbonate Copper, Mirrored Shade Colour/Finish LEDC03BKEU (CHINA: Fitting Code LEDC03BKCCC)

Fitting Material Steel Fitting Colour/Finish Black, Gloss

Collection Service Offer

SMOKE

Code MEC03SM-CEUM4 **Shade Code** 12 X MES01SM **Shade Material** Polycarbonate Shade Colour/Finish Smoke, Mirrored Fitting Code LEDC03BKEU (CHINA: LEDC03BKCCC)

Fitting Material Steel Fitting Colour/Finish Black, Gloss Service Offer

Collection

MELT BURST CHANDELIER OPAL LED



Melt Burst is a beautifully distorted chandelier now available in a new tinted white opalescent finish. By retaining Melt's organic form, we have created an opal version, which boosts its luminosity. To complement our range of metallic shades, we've introduced Opal as an alternative finish for interiors that have a more monochromatic style. Semi translucent, the 12 shades emit an ethereal ghostliness in the daylight and at night form perfectly illuminated orbs.

28kg

Tinted, Powder Coated

Black Fabric, 500cm

3000K (Standard),

Mains Dimmable, Leading and Trailing Edge

1 x LEDCDRIVER02EU

Certified for NZ/AUS

220-240V

2700K Accessory Available

H03VVH2-F 2 x 0,75 mm2 PVC/PVC

12 x LEDRING02A; 12 x LEDRING12A

58

Dome, 25.4cm

12 x 6W LED

30W

2300

>90

Year of Design **Product Weight Finishing Process** Surface Mount Shade/Diameter **Power Method** Cable Spec Cable Type Length

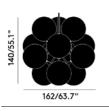
Light Source Max Wattage Lumens CRI

Colour Temperature

Dimmability

Voltage **Environment** Spares

Certification/Electrical Class



OPAL WITH SILVER FITTING

MEC03OP-CEUM4 Code Shade Code 12x MES01OP Shade Material Polycarbonate Shade Colour/Finish Opalescent, tinted Fitting Code LEDC03BKEU (China: LEDC03BKCCC)

Fitting Colour/Finish Black, Gloss

Service Offer

Fitting Material

New

MIRROR BALL PENDANT 25CM LED





Mirror Ball is a an ultra-visible, highly reflective object made of a lightweight transparent plastic sphere, coated with a thin layer of aluminium. Inspired by the pioneers of space travel, Mirror Ball is created through hi-tech processes similar to those used in sunglasses manufacture - of blow moulding and vacuum metallisation to achieve perfect spheres with an unusual luminosity.

Year of Design 2002 **Product Weight** 1.08kg

Finishing Process Metallised, Plated Dome, 11.5cm Surface Mount Shape/Diameter **Power Method** Mains

Cable Spec H03VV-F 2 x 0,75 mm2 Clear, 250cm Cable Type/Length

Light Source 6W LED Max Wattage 9W 800 Lumens >90 **Colour Temperature** 3000K

Dimmability Mains Dimmable, Leading & Trailing Edge

Voltage 220-240V **Environment** Indoor

LEDRING01Y, LEDDRIVER01EU Certification/Electrical Class







SILVER

Code MBB25A-PEUM3 MRR25A Shade Code Shade Material Polycarbonate Silver, Mirrored Shade Colour/Finish Fitting Code LEDP07CHEU Fitting Material Steel Fitting Colour/Finish Silver, Polished Service Offer Quick Ship

GOLD

Code MBB25G-PEUM3 **Shade Code** MBB25G Shade Material Polycarbonate Shade Colour/Finish Gold, Mirrored LEDP07GOEU Fitting Code Fitting Material Steel Fitting Colour/Finish Gold, Polished Service Offer Quick Ship



MIRROR BALL PENDANT 40CM LED



Mirror Ball is a an ultra-visible, highly reflective object made of a lightweight transparent plastic sphere, coated with a thin layer of aluminium. Inspired by the pioneers of space travel, Mirror Ball is created through hi-tech processes similar to those used in sunglasses manufacture - of blow moulding and vacuum metallisation to achieve perfect spheres with an unusual luminosity.

Year of Design 2002 **Product Weight** 2.34kg

Metallised, Plated **Finishing Process** Surface Mount Shape/Diameter Dome, 11.5cm

Power Method Mains

Cable Spec H03VV-F 2 x 0,75 mm2

Cable Type/Length Clear, 250cm 6W LED **Light Source** Max Wattage 9W 800 Lumens CRI >90 3000K **Colour Temperature**

Dimmability Mains Dimmable, Leading & Trailing Edge

220-240V Voltage **Environment**

LEDRING01Y, LEDDRIVER01EU

Certification/Electrical Class Certified for NZ/AUS





SILVER

Code MBB40A-PEUM3 MBB40A Shade Code **Shade Material** Polycarbonate Shade Colour/Finish Silver, Mirrored Fitting Code LEDP08CHEU Fitting Material Steel Fitting Colour/Finish Silver, Polished Service Offer Quick Ship

GOLD

Service Offer

Code MRR40G-PFLIM3 Shade Code MBB40G Shade Material **Polycarbonate** Shade Colour/Finish Gold, Mirrored LEDP08GOEU Fitting Code Fitting Material Steel Fitting Colour/Finish Gold, Polished

Quick Ship

MIRROR BALL PENDANT 50CM LED





Mirror Ball is a an ultra-visible, highly reflective object made of a lightweight transparent plastic sphere, coated with a thin layer of aluminium. Inspired by the pioneers of space travel, Mirror Ball is created through hi-tech processes similar to those used in sunglasses manufacture - of blow moulding and vacuum metallisation to achieve perfect spheres with an unusual luminosity.

Year of Design 2002 **Product Weight** 2.64kg

Finishing Process Metallised, Plated Surface Mount Shape/Diameter Dome, 11.5cm **Power Method** Mains

Cable Spec H03VV-F 2 x 0,75 mm2 Clear, 250cm

Cable Type/Length 6W LED **Light Source** Max Wattage Lumens 800 CRI **>**90 Colour Temperature

Dimmability Mains Dimmable, Leading & Trailing Edge

220-240V Voltage **Environment**

LEDRING01Y, LEDDRIVER01EU Spares Certification/Electrical Class Certified for NZ/AUS

(() () ()




SILVER

Code MBB50A-PEUM3 Shade Code MBB50A **Shade Material** Polycarbonate Shade Colour/Finish Silver, Mirrored Fitting Code LEDP08CHEU Fitting Material Steel Fitting Colour/Finish Silver, Polished Service Offer Quick Ship

GOLD

Code MBB50G-PEUM3 Shade Code MBB50G **Shade Material Polycarbonate** Shade Colour/Finish Gold, Mirrored LEDP08GOEU Fitting Code Fitting Material Steel Fitting Colour/Finish Gold, Polished Service Offer Quick Ship





PRESS PENDANT MINI SPHERE LED





ON

OFF

Press is a series of lights made from the thickest and most transparent glass with a satisfyingly rounded linear surface detail. Aptly named Sphere, the shape is reminiscent of shipping buoys and children's toys. The ribbed glass creates diffusion of the light source and projects linear and stripy patterns. Press Sphere Mini is a new pendant which is more compact in size, lighter in weight and designed to be clustered and hung in multiples.

CLEAR

PRP14CLEU Code **Shade Material** Glass Shade Colour/Finish Clear, Gloss **Fitting Material** Glass Fitting Colour/Finish Clear, Glass

Service Offer

New

Year of Design **Product Weight Finishing Process**

Surface Mount Shape/Diameter **Power Method**

Cable Spec Cable Type/Length **Light Source** Max Wattage Lumens

Colour Temperature

Dimmability Voltage

Environment

Spares Certification/Electrical Class

Ø14.5/5.7

2022 2.45kg Pressed Dome, 14.5cm

Mains

UL E207696 2x18AWG, 300 V, 200°C VW-1

Clear, 250cm 6W LED 7.5W 680 >90

2700K (Standard)

3000K accessory available Mains Dimmable, Leading & Trailing Edge

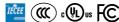
220-240V

Indoor

LEDRING11T; LEDDRIVER01EU Certified for NZ/AUS









62

PRESS PENDANT SPHERE LED





OFF

ON

Press is a series of lights made from the thickest and most transparent glass with a satisfyingly rounded linear surface detail. Aptly named Sphere, the shape is reminiscent of shipping buoys and children's toys. The ribbed glass creates diffusion of the light source and projects linear and stripy patterns. Bold in silhouette and simple in function, Press is manufactured by dropping massive globs of molten glass at 1,200 degrees centigrade, pressed in iron moulds under tons of pressure to create immensely durable lights.

CLEAR

PRP11CLEU Code **Shade Material** Glass Clear, Gloss Shade Colour/Finish Fitting Material Glass Fitting Colour/Finish Clear, Glass

Service Offer

New

2020 Year of Design 8.35kg **Product Weight Finishing Process** Pressed Surface Mount Shape/Diameter Dome, 14.5cm Power Method Mains

UL E207696 2x18AWG, 300 V, 200°C VW-1 Cable Spec Cable Type/Length Clear, 250cm

Light Source 6W LED Max Wattage 7.5W Lumens 680 >90

2700K (Standard) **Colour Temperature** 3000K accessory available

Dimmability Mains Dimmable, Leading & Trailing Edge 220-240V Voltage

Indoor

LEDRING11T; LEDDRIVER01EU Certification/Electrical Class Certified for NZ/AUS



Environment

Spares


CRI







PRESS PENDANT CONE LED



Press is a series of lights made from the thickest and most transparent glass with a satisfyingly rounded linear surface detail. Aptly named Sphere, the shape is reminiscent of shipping buoys and children's toys. The ribbed glass creates diffusion of the light source and projects linear and stripy patterns. Bold in silhouette and simple in function, Press is manufactured by dropping massive globs of molten glass at 1,200 degrees centigrade, pressed in iron moulds under tons of pressure to create immensely durable lights.

CLEAR

PRP12CLEU Code **Shade Material** Glass Shade Colour/Finish Clear, Gloss **Fitting Material** Glass Fitting Colour/Finish Clear, Glass

Service Offer

New

Product Weight Finishing Process Surface Mount Shape/Diameter **Power Method** Cable Spec Cable Type/Length **Light Source** Max Wattage Lumens

Year of Design

CRI **Colour Temperature**

Dimmability Voltage **Environment** Spares

Certification/Electrical Class

2020 6.9kg Pressed

Dome, 14.5cm

Mains

UL E207696 2x18AWG, 300 V, 200°C VW-1

Clear, 250cm 6W LED 7.5W 680 >90

2700K (Standard)

3000K accessory available

Mains Dimmable, Leading & Trailing Edge

220-240V

LEDRING11T; LEDDRIVER01EU

Certified for NZ/AUS



PUFF PENDANT





Inspired by inflatable geometry, Puff is an intricate polyhedral object made of flat diamond-shaped metal panels, expanded and ballooned as though they have been inflated thanks to their cunning incised pattern. The etched and perforated panels of Puff create small but highly reflective facets that disperse myriad internal reflections, making the inside akin to a shimmering inverted disco ball.

Year of Design 2021 **Product Weight** 1.80kg

Finishing Process Digital Photo-Acid Etched, Polished,

Lacquered Surface Mount Shape/Diameter Cone, 12.5cm

Power Method Mains

Cable Spec H03VV-F 2 x 0,75 mm2 Cable Type/Length Black Fabric, 250cm **Light Source** E27, Light Source Not Included

Max Wattage

Dimmability Mains Dimmable Voltage 220-240V **Environment** Indoor

Certification/Electrical Class Certified for NZ/AUS







STAINLESS STEEL

Code PUP01SS-PEUM1 **Shade Code** PUP01SS **Shade Material** Stainless Steel Shade Colour/Finish Stainless Steel, Polished

Fitting Code SPA04BKEU **Fitting Material** Steel Fitting Colour/Finish Black, Matte

Service Offer New

BRASS

Code PUP01BR-PEUM1 **Shade Code** PUP01BR **Shade Material Brass** Shade Colour/Finish Brass, Polished Fitting Code SPA04EU Fitting Material Steel Fitting Colour/Finish Brass, Brushed

Service Offer New



SPRING PENDANT SMALL LED



Spring features pliant ribbons of stainless steel, arranged like a whisk around a custom-made dimmable Tom Dixon LED module. Like a spring, the semi-transparent shape can be adjusted to a variety of silhouettes - from a flat spirograph, to a flying saucer, and on to a fuller pumpkin shape. The nature of the spiral design allows the voluminous shades to be easily flat packed for transportation.

Year of Design 2018 **Product Weight** 1.49kg **Finishing Process** PVD, Anodised Surface Mount Shape/Diameter Dome, 13cm **Power Method** Mains

Cable Spec H03VV-F 2 x 0,75 mm2 Black Fabric, 250cm Cable Type/Length

6W LED **Light Source** 9W Max Wattage 800 Lumens CRI >90 **Colour Temperature** 3000K

Dimmability Mains Dimmable, Leading & Trailing Edge

Voltage 220-240V **Environment**

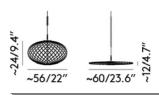
LEDRING01T, LEDDRIVER01EU Spares Certification/Electrical Class Certified for NZ/AUS











BRASS

Code SPP04BEU Shade Material Stainless Steel Shade Colour/Finish Brass, Brushed Fitting Material Steel Fitting Colour/Finish Black, Matte Service Offer **Quick Ship**

SPRING PENDANT MEDIUM LED



Spring features pliant ribbons of stainless steel, arranged like a whisk around a custom-made dimmable Tom Dixon LED module. Like a spring, the semi-transparent shape can be adjusted to a variety of silhouettes - from a flat spirograph, to a flying saucer, and on to a fuller pumpkin shape. The nature of the spiral design allows the voluminous shades to be easily flat packed for transportation.

BRASS

Code SPP05BEU **Shade Material** Stainless Steel Shade Colour/Finish Brass, Brushed Fitting Material Steel Fitting Colour/Finish Black, Matte Service Offer **Quick Ship**

Year of Design 2018 **Product Weight** 2.48kg **Finishing Process** PVD, Anodised Surface Mount Shape/Diameter Dome, 16cm **Power Method** Mains

Cable Spec H03VV-F 2 x 0,75 mm2 Cable Type/Length Black Fabric, 250cm 6W LED

Light Source Max Wattage 9W 800 Lumens >90 **Colour Temperature** 3000K

Dimmability Mains Dimmable, Leading & Trailing Edge

Voltage 220-240V **Environment** Indoor


LEDRING01T, LEDDRIVER01EU Spares Certification/Electrical Class Certified for NZ/AUS











SPRING PENDANT LARGE LED



Spring features pliant ribbons of stainless steel, arranged like a whisk around a custom-made dimmable Tom Dixon LED module. Like a spring, the semi-transparent shape can be adjusted to a variety of silhouettes - from a flat spirograph, to a flying saucer, and on to a fuller pumpkin shape. The nature of the spiral design allows the voluminous shades to be easily flat packed for transportation.

Year of Design 2018 **Product Weight** 3.85kg **Finishing Process** PVD, Anodised Surface Mount Shape/Diameter Dome, 19cm

Power Method Mains Cable Spec H03VV-F 2 x 0,75 mm2 Black Fabric, 250cm Cable Type/Length

6W LED **Light Source** 9W Max Wattage 800 Lumens >90 **Colour Temperature** 3000K

Dimmability Mains Dimmable, Leading & Trailing Edge

Voltage 220-240V **Environment**

LEDRING01T, LEDDRIVER01EU Spares Certified for NZ/AUS Certification/Electrical Class

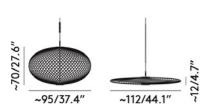








68



BRASS

Code SPP06BEU Shade Material Stainless Steel Shade Colour/Finish Brass, Brushed Fitting Material Steel Fitting Colour/Finish Black, Matte Service Offer **Quick Ship**

STONE PENDANT LED





STP03WEU

Collection

Steel

Fitting Colour/Finish Gold, Polished

Marble, Steel

White, Gold, Polished

WHITE

Code

Shade Material

Fitting Material

Service Offer

Shade Colour/Finish

Stone is inspired by the materiality of the same marble used to build the Taj Mahal. The hard, semi-precious stone bears a unique fingerprint - tactile, heavy and long-lasting. Stone lighting features a solid outer marble ring that appears to be floating around the light source to give out a soft halo

effect.

Year of Design 2020 **Product Weight** 1.98kg **Finishing Process** Polished, Plated Surface Mount Shape/Diameter Dome, 11.5cm **Power Method** Mains

Cable Spec H03VV-F 2 x 0,75 mm2 Cable Type/Length Black Fabric, 250cm

6W LED Light Source 9W Max Wattage 360 Lumens >90 **Colour Temperature** 3000K

Dimmability Mains Dimmable, Leading & Trailing Edge

220-240V Voltage **Environment** Indoor

LEDRING01Y, LEDDRIVER01EU Certified for NZ/AUS Certification/Electrical Class









LIGHTING **Pendants** LIGHTING **Pendants**

VOID PENDANT MINI LED



Inspired by vacuum flasks, Void is made from pure metals pressed, spun and brazed into a complex double-walled shade. Void is the result of a challenge to create a luminous pendant that mysteriously conceals its light source. A small but powerful upgraded LED module deep inside the lamp creates a soft but directional light beam, while the exterior is polished to a highly reflective finish.

Year of Design 2010 1.13kg **Product Weight**

Finishing Process Spun, Polished, Lacquered

Surface Mount Shape/Diameter Cone, 12.4cm **Power Method** Mains

H03VV-F 2 x 0,75 mm2 Cable Spec Black Fabric, 250cm Cable Type/Length 6W LED

Light Source 9W Max Wattage 800 Lumens >90 **Colour Temperature** 3000K

Dimmability Mains Dimmable, Leading & Trailing Edge

220-240V Voltage **Environment** Indoor

Certified for NZ/AUS Certification/Electrical Class









70

STAINLESS STEEL

Code VOS02S-PEUM3 Shade Code VOS02S **Shade Material** Stainless Steel Shade Colour/Finish Steel, Polished LEDP05BKEU Fitting Code **Fitting Material** Steel Fitting Colour/Finish Black, Matte Service Offer Collection

BRASS

Code VOS02B-PEUM3 **Shade Code** VOS02B **Shade Material** Brass Shade Colour/Finish Brass, Polished Fitting Code LEDP05BKEU **Fitting Material** Steel Fitting Colour/Finish Black, Matte Service Offer Collection

COPPER

Code VOS02C-PEUM3 **Shade Code** VOS02C **Shade Material** Copper Shade Colour/Finish Copper, Polished Fitting Code LEDP05BKEU **Fitting Material** Steel Fitting Colour/Finish Black, Matte Service Offer Collection

VOID PENDANT LED







Inspired by vacuum flasks, Void is made from pure metals pressed, spun and brazed into a complex double-walled shade. Void is the result of a challenge to create a luminous pendant that mysteriously conceals its light source. A small but powerful upgraded LED module deep inside the lamp creates a soft but directional light beam, while the exterior is polished to a highly reflective finish.

Year of Design 2009 **Product Weight** 2.33kg

Finishing Process Spun, Polished, Lacquered

Surface Mount Shape/Diameter Cone, 12.4cm **Power Method** Mains

Cable Spec H03VV-F 2 x 0,75 mm2 Cable Type/Length Black Fabric, 250cm 6W LED

Light Source Max Wattage 9W 800 Lumens CRI >90 **Colour Temperature** 3000K

Dimmability Mains Dimmable, Leading & Trailing Edge

220-240V Voltage **Environment** Indoor

Certification/Electrical Class Certified for NZ/AUS









Code VOS01S-PEUM3 Shade Code VOS01S **Shade Material** Stainless Steel Shade Colour/Finish Steel, Polished Fitting Code LEDP05BKEU Fitting Material Steel Fitting Colour/Finish Black, Matte Service Offer Collection

BRASS

Code VOS01B-PEUM3 Shade Code VOS01B Shade Material Brass Shade Colour/Finish Brass, Polished Fitting Code LEDP05BKEU Fitting Material Steel Fitting Colour/Finish Black, Matte Service Offer Collection

COPPER

Code VOS01C-PEUM3 **Shade Code** VOS01C **Shade Material** Copper Shade Colour/Finish Copper, Polished Fitting Code LEDP05BKEU Fitting Material Steel Fitting Colour/Finish Black, Matte Service Offer Collection



71

30/11.8"



BEAT WALL



74

Bearing the mark of its maker, Beat is a celebration of the handmade. Inspired by the sculptural simplicity of traditional Indian water vessels, Beat is a family of handspun, welded and beaten lights with shades that retain hammer marks from their forming. Crafted by artisan in Northern India, the creation of Beat is part of an ancient process that takes four days to complete.

Year of Design 2013 Product Weight 1.50k

Finishing Process Hand Beaten, Painted, Lacquered

Surface Mount Shape/Diameter Cylinder, 11.5cm
Power Method Mains
Light Source E14 42W Max
Dimmability Inline Dimmable
Voltage 220-240V
Environment Indoor

Certification/Electrical Class

BLACK

 Code
 BLW01EU

 Shade Material
 Brass

 Shade Colour/Finish
 Black, Brass, Matte

Fitting Material Steel
Fitting Colour/Finish Black, Matte

Service Offer Quick Ship

CE 🗆

GLOBE SURFACE LED







OFF







NC

In our perpetual quest for the purest forms, Globe stands out as the most minimal of the lot. The spherical orb shade, highly mirrored and perfectly reflective, reveals a multiplicity of internal reflections from the integral LED when switched on. The archetypical silhouette allows for use in any space.

Year of Design 2019 Product Weight 0.97kg

Finishing Process Semi-Metallised, Powder Coated

Surface Mount Shape/Diameter Cylinder, 12.1cm

Power Method Mains
Light Source 6W LED
Max Wattage 9W
Lumens 800
CRI >80
Colour Temperature 3000K

Dimmability Mains Dimmable, Leading & Trailing Edge

Voltage 220-240V Environment Indoor

Spares LEDRING01Y, LEDDRIVER01EU
Certification/Electrical Class Certified for NZ/AUS

IECEE





Service Offer

COPPER

SILVER

Code

Shade Code

Fitting Code

Shade Material

Fitting Material

Shade Colour/Finish

Code GLS01CO-WEUM1
Shade Code GLS01CO
Shade Material Polycarbonate
Shade Colour/Finish Copper, Mirrored
Fitting Code LEDS01BKEU
Fitting Material Steel
Fitting Colour/Finish Black, Gloss

Fitting Colour/Finish Black, Gloss

GLS01CH-WEUM1

Polycarbonate

Silver, Mirrored

LEDS01BKEU

Quick Ship

GLS01CH

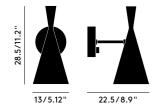
Steel

Service Offer Quick Ship

OPAL

Code OPS0101-WEUM1
Shade Code OPS0101
Shade Material Polycarbonate
Shade Colour/Finish Opalescent, Tinted
Fitting Code LEDS01BKEU
Fitting Material Steel
Fitting Colour/Finish Black, Gloss
Service Offer Quick Ship





MELT SURFACE MINI LED





OFF





ON

Melt is evocative of molten glass, the interior of a melting glacier or images of deep space. An imperfect, organic and naturalistic light that produces a mesmerizing hot-blown glass effect. Melt is created through a process of blow moulding and vacuum metallisation to achieve melted orbs with abundant and unusual luminosity that reflects and enhances its environment.

Year of Design 2018 **Product Weight** 0.82kg

Finishing Process Semi-Metallised, Plated

Surface Mount Shape/Diameter Cylinder, 12.1cm

Power Method Mains 6W LED **Light Source** 9W Max Wattage 800 Lumens CRI >90 **Colour Temperature** 3000K

Dimmability Mains Dimmable, Leading & Trailing Edge

Voltage **Environment**

LEDRING01Y, LEDDRIVER01EU Certified for NZ/AUS Certification/Electrical Class









76

SILVER

Code MESS04CH-WEUM2 Shade Code MES04CH **Shade Material** Polycarbonate Shade Colour/Finish Silver, Mirrored Fitting Code LEDS04CHEU Fitting Material Steel Fitting Colour/Finish Silver, Polished Quick Ship Service Offer

GOLD

Code MESS04GO-WEUM2 **Shade Code** MES04GO **Shade Material** Polycarbonate Shade Colour/Finish Gold, Mirrored LEDS04GOEU Fitting Code Fitting Material Steel Fitting Colour/Finish Gold, Polished Service Offer Quick Ship

MELT SURFACE MINI LED





OFF





ON

Melt is evocative of molten glass, the interior of a melting glacier or images of deep space. An imperfect, organic and naturalistic light that produces a mesmerizing hot-blown glass effect. Melt is created through a process of blow moulding and vacuum metallisation to achieve melted orbs with abundant and unusual luminosity that reflects and enhances its environment.

Year of Design 2018 **Product Weight** 0.82kg

Finishing Process Semi-Metallised, Plated Surface Mount Shape/Diameter Cylinder, 12.1cm

Power Method Mains 6W LED **Light Source** Max Wattage 9W 800 Lumens >90 **Colour Temperature** 3000K

Dimmability Mains Dimmable, Leading & Trailing Edge

220-240V Voltage **Environment**

LEDRING01Y, LEDDRIVER01EU Certification/Electrical Class Certified for NZ/AUS









COPPER

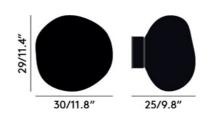
Code MESS04CO-WEUM2 **Shade Code** MES04CO **Polycarbonate** Shade Material Shade Colour/Finish Copper, Mirrored Fitting Code LEDS04COEU Fitting Material Steel Fitting Colour/Finish Copper, Polished

Quick Ship Service Offer


SMOKE

Code MESS04SM-WEUM2 **Shade Code** MES04SM Shade Material **Polycarbonate** Shade Colour/Finish Smoke, Mirrored LEDS04CHEU Fitting Code Steel Fitting Material Fitting Colour/Finish Silver, Polished Quick Ship Service Offer

30/11.8" 25/9.8"



MELT SURFACE MINI OPAL LED



Melt is a beautifully distorted surface light now available in a new tinted white opalescent finish. By retaining Melt's organic form, we have created an opal version, which boosts its luminosity. To complement our range of metallic shades, we've introduced Opal as an alternative finish for interiors that have a more monochromatic style. Semi translucent, it maintains an ethereal ghostliness in the daylight and at night forms a perfectly illuminated orb.

Year of Design **Product Weight Finishing Process**

Surface Mount Shape/Diameter **Power Method**

Light Source Max Wattage Lumens

CRI

Colour Temperature

Dimmability Voltage **Environment**

Certification/Electrical Class

2018 0.98kg Tinted, Plated Cylinder, 12.1cm Mains 6W LED 9W 800

>90

3000K (Standard) 2700K accessory available

Mains Dimmable, Leading & Trailing Edge 220-240V

LEDRING01Y, LEDDRIVER01EU Certified for NZ/AUS





78

OPAL WITH SILVER FITTING

MES04OP-WEUM2 Code Shade Code MES04OP **Shade Material** Polycarbonate Shade Colour/Finish Opalescent, tinted LEDS04CHEU Fitting Code **Fitting Material** Steel Silver, Polished Fitting Colour/Finish

Service Offer New

OPAL WITH GOLD FITTING

Code MES04OPG-WEUM2 **Shade Code** MES04OP **Shade Material** Polycarbonate Shade Colour/Finish Opalescent, tinted LEDS04GOEU Fitting Code **Fitting Material** Fitting Colour/Finish Gold, Polished

Service Offer

MELT SURFACE LED







ON

Melt is evocative of molten glass, the interior of a melting glacier or images of deep space. An imperfect, organic and naturalistic light that produces a mesmerizing hot-blown glass effect. Melt is created through a process of blow moulding and vacuum metallisation to achieve melted orbs with abundant and unusual luminosity that reflects and enhances its environment.

Year of Design 2016 **Product Weight** 1.78kg

Finishing Process Semi-Metallised, Plated Surface Mount Shape/Diameter Cylinder, 19.7cm

Power Method Mains 6W LED **Light Source** Max Wattage 9W 800 Lumens CRI >90 **Colour Temperature** 3000K

Dimmability Mains Dimmable, Leading & Trailing Edge

Voltage **Environment**

LEDRING01Y, LEDDRIVER01EU Certification/Electrical Class Certified for NZ/AUS







79

SILVER

Code MESS03CH-WEUM2 **Shade Code** MES03CH **Shade Material** Polycarbonate Shade Colour/Finish Silver, Mirrored Fitting Code LEDS05CHEU Fitting Material Steel Fitting Colour/Finish Silver, Polished

Quick Ship

GOLD

Service Offer

Code MESS03GO-WEUM2 **Shade Code** MES03GO **Shade Material** Polycarbonate Gold, Mirrored Shade Colour/Finish LEDS05GOEU Fitting Code Fitting Material Steel Fitting Colour/Finish Gold, Polished Service Offer Quick Ship

50/19.6" 28/11"

MELT SURFACE LED









ON

Melt is evocative of molten glass, the interior of a melting glacier or images of deep space. An imperfect, organic and naturalistic light that produces a mesmerizing hot-blown glass effect. Melt is created through a process of blow moulding and vacuum metallisation to achieve melted orbs with abundant and unusual luminosity that reflects and enhances its environment.

Year of Design 2016 **Product Weight**

Finishing Process Semi-Metallised, Plated

Surface Mount Shape/Diameter Cylinder, 19.7cm

Power Method Mains 6W LED **Light Source** 9W Max Wattage 800 Lumens CRI >90 **Colour Temperature** 3000K

Dimmability Mains Dimmable, Leading & Trailing Edge

Voltage

LEDRING01Y, LEDDRIVER01EU

Certification/Electrical Class Certified for NZ/AUS









80

COPPER

Code MESS03CO-WEUM2 **Shade Code** MES03CO Shade Material **Polycarbonate** Shade Colour/Finish Copper, Mirrored Fitting Code LEDS05COEU Fitting Material Fitting Colour/Finish Copper, Polished

SMOKE

Service Offer

Service Offer

Code MESS03SM-WEUM2 **Shade Code** MES03SM Shade Material **Polycarbonate** Shade Colour/Finish Smoke, Mirrored LEDS05CHEU Fitting Code Steel Fitting Material Fitting Colour/Finish Silver, Polished

Quick Ship

Quick Ship

50/19.6"

MELT SURFACE OPAL LED



Melt is a beautifully distorted surface light now available in a new tinted white opalescent finish. By retaining Melt's organic form, we have created an opal version, which boosts its luminosity. To complement our range of

metallic shades, we've introduced Opal as an alternative finish for interiors that have a more monochromatic style. Semi translucent, it maintains an ethereal ghostliness in the daylight and at night forms a perfectly illuminated orb.

Year of Design **Product Weight Finishing Process** Surface Mount Shape/Diameter **Power Method**

Light Source Max Wattage Lumens CRI

Colour Temperature

Dimmability Voltage **Environment** Spares

Certification/Electrical Class

2016 2.01kg Tinted, Plated

Cylinder, 19.7cm Mains 6W LED 9W 800

3000K (Standard) 2700K accessory available

Mains Dimmable, Leading & Trailing Edge

81

220-240V

>90

LEDRING01Y, LEDDRIVER01EU Certified for NZ/AUS



OPAL WITH SILVER FITTING

MES03OP-WEUM2 Code MES03OP **Shade Code Shade Material** Polycarbonate Shade Colour/Finish Opalescent, tinted LEDS05CHEU Fitting Code Fitting Material Steel Silver, Polished Fitting Colour/Finish

Service Offer New

OPAL WITH GOLD FITTING

Code MES03OPG-WEUM2 Shade Code MES03OP **Shade Material** Polycarbonate Shade Colour/Finish Opalescent, tinted Fitting Code LEDS05GOEU **Fitting Material** Fitting Colour/Finish Gold, Polished

Service Offer New

28/11" 50/19.6"

PRESS SURFACE MINI LED







OFF







Press is a series of lights made from the thickest and most transparent glass with a satisfyingly rounded linear surface detail. The ribbed glass creates diffusion of the light source and projects linear and stripy patterns. Press Mini is a new surface light which is more compact in size, lighter in weight and designed to be clustered in multiples and paired with the larger surface light. The metal dome cap can be interchanged depending on the customer's colour preference - silver, gold and black caps are sold with the surface lights.

CLEAR

Code **Shade Material** Shade Colour/Finish **Fitting Material** Fitting Colour/Finish

Service Offer

New

PRS11CLEU

Clear, Gloss

Silver, Glass

Glass

Glass

Year of Design **Product Weight Finishing Process** Surface Mount Shape/Diameter Power Method **Light Source** Max Wattage Lumens

Colour Temperature

Dimmability Voltage Environment Spares

Certification/Electrical Class

2022 2.8kg Pressed Cylinder, 12cm Mains 6W LED 7.5W 500 >90

2700K (Standard) 3000K accessory available

Mains Dimmable, Leading & Trailing Edge

220-240V

Indoor, Outdoor, IP55 LEDRING11T, LEDDRIVER01EU Certified for NZ/AUS







82

PRESS SURFACE LARGE LED











Press is a series of lights made from the thickest and most transparent glass with a satisfyingly rounded linear surface detail. The ribbed glass creates diffusion of the light source and projects linear and stripy patterns. Press Mini is a new surface light which is more compact in size, lighter in weight and designed to be clustered in multiples and paired with the larger surface light. The metal dome cap can be interchanged depending on the customer's colour preference - silver, gold and black caps are sold with the surface lights.

CLEAR

Code **Shade Material** Shade Colour/Finish Fitting Material Fitting Colour/Finish

PRS12CLEU Glass Clear, Gloss Glass Silver, Glass

Service Offer

New

Year of Design Year of Re-Design **Product Weight** Finishing Process Surface Mount Shape/Diameter Power Method **Light Source**

Max Wattage Lumens **Colour Temperature**

Dimmability

Voltage **Environment** Spares

Certification/Electrical Class

2022 4.6kg Pressed Cylinder, 12cm Mains

6W LED 7.5W 500 >90

2020

2700K (Standard) 3000K accessory available

Mains Dimmable, Leading & Trailing Edge

220-240V

Indoor, Outdoor, IP55 LEDRING11T, LEDDRIVER01EU Certified for NZ/AUS











SPRING SURFACE LED



Spring features pliant ribbons of stainless steel, arranged like a whisk around a custom-made dimmable Tom Dixon LED module. Like a spring, the semi-transparent shape can be adjusted to a variety of silhouettes - from a flat spirograph, to a flying saucer, and on to a fuller pumpkin shape.

2019 Year of Design **Product Weight** 1.30kg **Finishing Process** PVD, Anodised Surface Mount Shape/Diameter Cylinder, 10.6cm **Power Method** Mains

Light Source 6W LED Max Wattage 9W 800 >90 3000K Colour Temperature

Dimmability Mains Dimmable, Leading & Trailing Edge

220-240V Voltage **Environment** Indoor

LEDRING01T, LEDDRIVER01EU Spares Certification/Electrical Class Certified for NZ/AUS







GOLD

Code SPS01BEU **Shade Material** Stainless Steel Shade Colour/Finish Brass, Brushed Fitting Material Aluminium Fitting Colour/Finish Brass, Matte Collection Service Offer

STONE WALL LED







WHITE

Code

Shade Material

Fitting Material

Service Offer

Shade Colour/Finish

STW03EU

Polished

Collection

Marble

Fitting Colour/Finish White, Matte

Marble, Glass, Steel

White, Gold, Clear,

Stone is inspired by the materiality of the same marble used to build the Taj Mahal. The hard, semi-precious stone bears a unique fingerprint - tactile, heavy and long-lasting. Stone lighting features a solid outer marble ring that appears to be floating around the light source to give out a soft halo effect.

Year of Design 2020 **Product Weight** 1.93kg

Finishing Process Polished, Plated Surface Mount Shape/Diameter Cylinder, 10cm **Power Method** Mains Light Source 6W LED Max Wattage 9W 360 >90 3000K Colour Temperature

Dimmability Mains Dimmable, Leading & Trailing Edge

220-240V Voltage **Environment** Indoor







LEDRING01Y, LEDDRIVER01EU Certification/Electrical Class Certified for NZ/AUS



24/9.3" 58/22.8"

84



13.1/5.2"

LIGHTING Surface & Wall

VOID SURFACE LED















ON

Inspired by vacuum flasks, Void is made from pure metals pressed, spun and brazed into a complex double-walled shade. Void is the result of a challenge to create a luminous pendant that mysteriously conceals its light source. A small but powerful upgraded LED module deep inside the lamp creates a soft but directional light beam, while the exterior is polished to a highly reflective finish.

Year of Design **Product Weight**

Finishing Process Spun, Lacquered, Plated, Powder Coated

Surface Mount Shape/Diameter Cylinder, 13.2cm

Power Method Mains 6W LED **Light Source** Max Wattage 9W 800 Lumens CRI >90 **Colour Temperature** 3000K

Dimmability Mains Dimmable, Leading & Trailing Edge

Voltage

Environment Indoor

LEDRING01Y, LEDDRIVER01EU

Certified for NZ/AUS **Certification/Electrical Class**













STAINLESS STEEL

Code VOS01S-SMEU2 Shade Code VOS01S Shade Material Stainless Steel Shade Colour/Finish Steel, Polished Fitting Code LEDS03SEU Fitting Material Steel Fitting Colour/Finish Silver, Gloss

Collection

BRASS

Service Offer

Code VOS01B-SMEU2 Shade Code VOS01B Shade Material Brass Brass, Polished Shade Colour/Finish LEDS03BEU Fitting Code Fitting Material Steel Fitting Colour/Finish Brass, Gloss Service Offer Collection

COPPER

Code VOS01C-SMEU2 Shade Code VOS01C Shade Material Copper Shade Colour/Finish Copper, Polished LEDS03CEU Fitting Code Fitting Material Fitting Colour/Finish Copper, Gloss Service Offer Collection









BEAT TABLE





Bearing the mark of its maker, Beat is a celebration of the handmade. Inspired by the sculptural simplicity of traditional Indian water vessels, Beat is a family of handspun, welded and beaten lights with shades that retain hammer marks from their forming. Crafted by artisans in Northern India, the creation of Beat is part of an ancient process that takes four days to complete.

Year of Design **Product Weight Finishing Process Power Method** Cable Spec Cable Type/Length **Light Source** Dimmability Voltage **Environment** Certification/Electrical Class 3.80kg

Hand Beaten, Painted, Lacquered

H03VVH2-F 2 x 0,75 mm2 Black Fabric, 200cm

E14 42W (max), Light Source Not Included

Inline Dimmable 220-240V Indoor

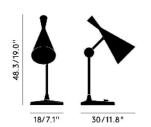
BLACK

Code BLT01EU **Shade Material** Brass Shade Colour/Finish Black, Matte **Base Material** Cast Iron Base Colour/Finish Black, Matte Service Offer Quick Ship

BRASS

BLT01BEU Code **Shade Material** Brass Shade Colour/Finish Brass, Brushed **Base Material** Cast Iron Base Colour/Finish Black, Matte Service Offer Quick Ship





BEAT FLOOR



Bearing the mark of its maker, Beat is a celebration of the handmade. Inspired by the sculptural simplicity of traditional Indian water vessels, Beat is a family of handspun, welded and beaten lights with shades that retain hammer marks from their forming. Crafted by artisans in Northern India, the creation of Beat is part of an ancient process that takes four days to complete.

Product Weight Finishing Process Power Method Cable Spec Cable Type/Length **Light Source** Dimmability Voltage **Environment** Certification/Electrical Class

Year of Design

12.30kg

Hand Beaten, Painted, Lacquered

H03VVH2-F 2 x 0,75 mm2 Black Fabric, 200cm

E14 42W (max), Light Source Not Included Non-Dimmable 220-240V

Indoor





Code	BLF01EU
Shade Material	Brass
Shade Colour/Finish	Black, Matte
Base Material	Cast Iron
Base Colour/Finish	Black, Matte
Service Offer	Quick Ship

BLACK

BRASS	
Code	BLF01BEU
Shade Material	Brass
Shade Colour/Finish	Brass, Brushed
Base Material	Cast Iron
Base Colour/Finish	Black, Matte
Service Offer	Quick Ship



BELL PORTABLE LED





Taking its name from a classic dome shape, Bell is an exercise in reductionism. We're known for our metallics, so this season we're broadening our palette to include neutral colours, such as taupe, grey and white which work well in any environment. Bell Portable has a battery life of up to 9 hours.

Year of Design **Product Weight Finishing Process Power Method Battery Operating Time Battery Charging Time**

Cable Type/Length **Light Source** Max Wattage Lumens **Colour Temperature**

Cable Spec

Dimmability Voltage **Environment**

19/7.5"

Spares

Certification/Electrical Class

2021

White, Grey (Gloss Painted) Rechargeable Approx 6-9 hours Approx 5 hours

AWM 2464 22AWG VW-1 1A 80 °C 300V

USB-A to Magnetic, 200cm **3W LED**

3W 160 >90 3000K

Touch Dimmable

5V Indoor, IP44

LEDPB02; POBAT01; POMC01 Certified for NZ/AUS





92

WHITE

BEPO01WHUN Code Acrylonitrile Butadiene **Shade Material** Styrene (ABS) Shade Colour/Finish White, Gloss **Base Material** Acrylonitrile Butadiene Styrene (ABS) Base Colour/Finish White, Gloss

Service Offer

GREY

BEPO01GRUN Code Shade Material Acrylonitrile Butadiene Styrene (ABS) Grey, Gloss Shade Colour/Finish

Acrylonitrile Butadiene **Base Material** Styrene (ABS)

Grey, Gloss Base Colour/Finish

Service Offer New

BELL PORTABLE LED





Taking its name from a classic dome shape, Bell is an exercise in reductionism. We're known for our metallics, so this season we're broadening our palette to include neutral colours, such as taupe, grey and white which work well in any environment. Standing out from the lot and injecting a pop of colour is the new fluoro finish. Bell

Year of Design **Product Weight Finishing Process Power Method**

Battery Operating Time Battery Charging Time Cable Spec

Cable Type/Length **Light Source** Max Wattage Lumens CRI

Colour Temperature Dimmability

Voltage **Environment** Spares

Certification/Electrical Class

2021 1.36kg

Taupe, Fluoro (Gloss Painted)

Rechargeable Approx 6-9 hours Approx 5 hours AWM 2464 22AWG VW-1 1A 80 °C 300V

USB-A to Magnetic, 200cm 3W LED 3W

160 >90 3000K

Touch Dimmable

Indoor, IP44

LEDPB02: POBAT01: POMC01 Certified for NZ/AUS



Portable has a battery life of up to 9 hours.

TAUPE

BEPO01MUUN Code **Shade Material** Acrylonitrile Butadiene

Styrene (ABS) Taupe, Gloss

Shade Colour/Finish **Base Material** Acrylonitrile Butadiene

Styrene (ABS) Base Colour/Finish Taupe, Gloss

Service Offer

FLUORO

Base Material

Code BEPO01FLUN Acrylonitrile Butadiene Shade Material

Styrene (ABS) Shade Colour/Finish Fluoro, Gloss

> Acrylonitrile Butadiene Styrene (ABS)

Base Colour/Finish Fluoro, Gloss

Service Offer New



19/7.5"



BELL PORTABLE LED





Taking its name from a classic dome shape, Bell is an exercise in reductionism. The hyper-polished surface allows Bell to take on the tone and characteristics of its surroundings while a concealed diffuser produces its soft lighting. Bell Portable LED offers up to 9 hours of battery life.

Year of Design 2021 1.40kg **Product Weight** Gloss Painted Finishing Process **Power Method** Rechargeable **Battery Operating Time** Approx 6-9 hours Approx 5 hours **Battery Charging Time**

AWM 2464 22AWG VW-1 1A 80 °C 300V Cable Spec USB-A to Magnetic, 200 cm

Cable Type/Length **Light Source** 3W LED Max Wattage 3W Lumens 160 >90 **Colour Temperature** 3000K

Dimmability Touch Dimmable

Voltage 5V

Indoor, IP44 **Environment**

LEDPB02, POBAT01, POMC01

Certification/Electrical Class Certified for NZ/AUS







94

BLACK BEPO01BLUN Code Shade Material Acrylonitrile Butadiene Styrene (ABS) Shade Colour/Finish Black, Gloss **Base Material** Acrylonitrile Butadiene Styrene (ABS) Base Colour/Finish Black, Gloss New Service Offer

SILVER

Code BEPO01SSUN **Shade Material** Acrylonitrile Butadiene Styrene (ABS) Shade Colour/Finish Silver, Mirrored **Base Material** Acrylonitrile Butadiene Styrene (ABS) Silver, Polished Base Colour/Finish Service Offer New

BELL PORTABLE LED





Taking its name from a classic dome shape, Bell is an exercise in reductionism. The hyper-polished surface allows Bell to take on the tone and characteristics of its surroundings while a concealed diffuser produces its soft lighting. Bell Portable LED offers up to 9 hours of battery life.

Year of Design 2021 1.40kg **Product Weight Finishing Process** Plated Power Method Rechargeable **Battery Operating Time** Approx 6-9 hours **Battery Charging Time** Approx 5 hours

AWM 2464 22AWG VW-1 1A 80 °C 300V Cable Spec Cable Type/Length USB-A to Magnetic, 200 cm

Light Source 3W LED Max Wattage 3W Lumens 160 >90 **Colour Temperature** 3000K

Dimmability Touch Dimmable

Voltage 5V

Indoor, IP44 **Environment**

LEDPB02, POBAT01, POMC01 Certification/Electrical Class Certified for NZ/AUS







GOLD

Code BEPO01GOUN **Shade Material** Acrylonitrile Butadiene

Styrene (ABS) Gold, Mirrored Shade Colour/Finish **Base Material** Acrylonitrile Butadiene

Styrene (ABS) Gold, Polished Base Colour/Finish

Service Offer New

COPPER

BEPO01COUN Code Shade Material Acrylonitrile Butadiene Styrene (ABS)

Shade Colour/Finish Copper, Mirrored Acrylonitrile Butadiene **Base Material** Styrene (ABS)

Base Colour/Finish Copper, Polished

Service Offer New

19/7.5"

19/7.5"

BELL TABLE LED



Taking its name from a classic dome shape, Bell is an exercise in reductionism. We're known for our metallics, so this season we're broadening our palette to include neutral colours, such as taupe, grey and white, which work well in any environment.

Year of Design **Product Weight Finishing Process Power Method** Cable Spec Cable Type/Length **Light Source** Max Wattage Lumens CRI **Colour Temperature**

Dimmability Voltage Environment Spares

Certification/Electrical Class

2021 3kg

Powder Coated

Mains

UL E348531 2x0,75mm2, 300V, 80°C

Black Fabric, 200cm 2x 6W LED

15W 800 >90 3000K

Inline Dimmable 100-240V Indoor

LEDRING02A; LEDTC01UN Certified for NZ/AUS

WHITE

BET11WH-TUN01M1 Code Shade/Base Code BET11WH Shade Material Steel Shade Colour/Finish White, Gloss Fitting Code LEDTC01UN **Base Material** Base Colour/Finish White, Gloss

Service Offer

New

GREY

Code BET11GR-TUN01M1 Shade/Base Code BET11GR Shade Material Grey, Gloss Shade Colour/Finish LEDTC01UN Fitting Code Steel **Base Material** Base Colour/Finish Grey, Gloss

Service Offer





We're known for our metallics, so this season we're broadening our palette to include some more neutral colours. Bell White Portable is a sophisticated colour option which will work well in any environment. Bell's painted surface is high-gloss, which mirrors its surroundings. Standing out from the lot and injecting a pop of colour is the new Bell Portable in fluoro. Bell fluoro acts as a real exclamation mark in any interior.

Year of Design **Product Weight Finishing Process**

Power Method Cable Spec Cable Type/Length **Light Source** Max Wattage Lumens

CRI **Colour Temperature** Dimmability Voltage **Environment** Spares

Certification/Electrical Class

2021

3kg Taupe (Powder Coated)

Fluoro (Painted)

UL E348531 2x0,75mm2, 300V, 80°C

Black Fabric, 200cm

2x 6W LED 15W 800 >90 3000K

Inline Dimmable 100-240V

LEDRING02A; LEDTC01UN Certified for NZ/AUS

TAUPE

BET11MU-TUN01M1 Code Shade/Base Code BET11MU **Shade Material** Steel Shade Colour/Finish Taupe, Gloss Fitting Code LEDTC01UN Base Material Base Colour/Finish Taupe, Gloss

Service Offer

FLUORO

BET11FL-TUN01M1 Code BET11FL Shade/Base Code **Shade Material** Steel Fluoro, Gloss Shade Colour/Finish LEDTC01UN Fitting Code Steel **Base Material** Base Colour/Finish Fluoro, Gloss

Service Offer New



BELL TABLE LED



Taking its name from a classic dome shape, Bell is is an exercise in reductionism. The hyper-polished surface allows Bell to take on the tone and characteristics of its surroundings while a concealed diffuser produces its soft lighting.

Year of Design 2012
Year of Re-Design 2022
Product Weight 3kg
Finishing Process PVD
Power Method Mains

Cable Spec UL E348531 2x0,75mm2, 300V, 80°C

Cable Type/LengthBlack Fabric, 250cmLight Source2 x 6W LEDMax Wattage15WLumens800

CRI >90

Colour Temperature 3000K

Dimmability Inline Dimmable

Voltage 100-240V

Environment Indoor

Spares LEDRING02A,LEDTC01UN
Certification/Electrical Class Certified for NZ/AUS



BLACK

Code BET11BL-TUN01M1 Shade/Base Code BET11BL Shade Material Steel Shade Colour/Finish Black, Gloss Fitting Code LEDTC01UN **Base Material** Steel Base Colour/Finish Black, Gloss Service Offer New

SILVER

Code BET11SS-TUN01M1
Shade/Base Code BET11SS
Shade Material Stainless Steel
Shade Colour/Finish Silver, Polished
Fitting Code LEDTC01UN
Base Material Stainless Steel
Base Colour/Finish Silver, Polished
Service Offer New

BELL TABLE LED



Taking its name from a classic dome shape, Bell is is an exercise in reductionism. The hyper-polished surface allows Bell to take on the tone and characteristics of its surroundings while a concealed diffuser produces its soft lighting.

Year of Design 2012
Year of Re-Design 2022
Product Weight 3kg
Finishing Process PVD
Power Method Mains

Cable Spec UL E348531 2x0,75mm2, 300V, 80°C
Cable Type/Length Black Fabric, 250cm

Cable Type/Length **Light Source** 2 x 6W LED Max Wattage 15W Lumens 800 >90 **Colour Temperature** 3000K Dimmability Inline Dimmable Voltage 100-240V **Environment** Indoor

Spares LEDRING02A,LEDTC01UN
Certification/Electrical Class Certified for NZ/AUS



GOLD

Code BET11GO-TUN01M1 Shade/Base Code BET11GO **Shade Material** Stainless Steel Gold, Mirrored Shade Colour/Finish Fitting Code LEDTC01UN **Base Material** Stainless Steel Base Colour/Finish Gold, Polished Service Offer New

COPPER

Code BET11CO-TUN01M1
Shade/Base Code BET11CO
Shade Material Stainless Steel
Shade Colour/Finish Copper, Mirrored
Fitting Code LEDTC01UN
Base Material Stainless Steel
Base Colour/Finish Copper, Polished

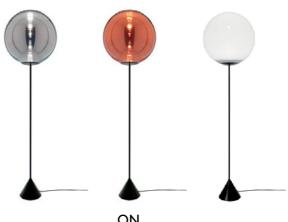
Service Offer New





GLOBE CONE SLIM FLOOR LED



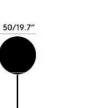


In our perpetual quest for the purest forms, Globe stands out as the most minimal of the lot. A spherical orb shade, highly mirrored and perfectly reflective during the day, Globe reveals a multiplicity of internal reflections when switched on. The archetypical silhouette allows for use in any settings.

Year of Design **Product Weight Finishing Process Power Method** Cable Spec Cable Type/Length **Light Source** Max Wattage Lumens CRI

Colour Temperature Dimmability Voltage **Environment Spares** Certification

2019 7.00kg Semi-Metallised, Powder Coated Mains UL E348531 2x0,75mm², 300V, 80°C Black Fabric, 250cm 6W LED 7.5W 800 >90 3000K Inline Dimmable 100-240V Indoor LEDRING02A, LEDFC01UN Certified for NZ/AUS



22/8.7"



100

ON

SILVER

Code Shade Code Shade Material Shade Colour/Finish **Base Code Base Material**

Base Colour/Finish

GLS02CH Polycarbonate Silver, Mirrored CONF04BKUN LEDFC01UN Carbon Fibre, Steel Black, Gloss

GLS02CO-FUN04M1

GLS02CH-FUN04M1

Service Offer

Collection

GLS02CO

COPPER

Code **Shade Code Shade Material** Shade Colour/Finish **Base Code**

Polycarbonate Copper, Mirrored CONF04BKUN LEDFC01UN Carbon Fibre, Steel **Base Material** Black, Gloss Base Colour/Finish

Service Offer

Collection

OPAL

Code **Shade Code Shade Material** Shade Colour/Finish **Base Code Base Material**

Base Colour/Finish

OPS0102-FUN04M1 OPS0102 Polycarbonate Opalescent, Tinted CONF04BKUN LEDFC01UN Carbon Fibre, Steel Black, Gloss

Service Offer Collection

GLOBE CONE FAT FLOOR SILVER LED



cone pedestal, which is hyper-polished and reflects its



You can probably tell that we are obsessed with spherical objects. In our perpetual quest for the purest forms, Globe stands out as the most minimal of the lot. Supporting the opalescent Globe shade is the new silver

environment.

Year of Design **Product Weight Finishing Process Power Method** Cable Spec Cable Type Length **Light Source** Max Wattage Lumens **Colour Temperature**

Dimmability Voltage **Environment**

Certification/Electrical Class

2021 12.45kg Tinted, Plated Mains

UL E348531 2x0,75mm², 300V, 80°C Black Fabric, 250cm

6W LED 7.5W 800 >90

> 3000K (Standard) 2700K accessory available Inline-Dimmable

100-240V Indoor

Certified for NZ/AUS



OPAL WITH SILVER CONE

OPS0102-FUN05M1 Code Shade Code OPS0102 Shade Material Polycarbonate Shade Colour/Finish Opalescent, tinted CONF03SSUN **Base Code** LEDFC01UN Steel **Base Material**

Silver, Polished

Silver, Polished

Service Offer New

SILVER WITH SILVER CONE

Base Colour/Finish

GLS01CH-FUN05M1 Code GLS02CH Shade Code Shade Material **Polycarbonate** Shade Colour/Finish Silver, Mirrored **Base Code** CONF03SSUN LEDFC01UN **Base Material** Steel

New Service Offer

Base Colour/Finish



MELT PORTABLE LED



Melt Portable LED expands the collection, offering the same mesmerizing hot-blown glass effect within a portable design. Melt is evocative of molten glass, the interior of a melting glacier or images of deep space. Melt Portable LED is available in a wide range of finishes and offers up to 10 hours of battery life.

Year of Design **Product Weight** 0.45kg

Finishing Process Semi Metallised, Painted Power Method Rechargeable

Battery Operating Time Approx 8-10 hours **Battery Charging Time** Approx 5 hours

AWM 2464 22AWG VW-1 1A 80 °C 300V Cable Spec

5V

Cable Type/Length USB-A to Magnetic, 200 cm 2.5W LED **Light Source**

Max Wattage 2.5W 100 Lumens >90 CRI 3000K **Colour Temperature**

Dimmability Touch Dimmable

Voltage

Spares

Environment Indoor, IP44

LEDPB01, POBAT01, POMC01

Certification/Electrical Class

BLACK

Code MEPO01BKUN

Shade Material Polyethylene Terephthalate (PET)

Shade Colour/Finish Silver, Mirrored Acrylonitrile Butadiene **Base Material** Styrene (ABS) Base Colour/Finish Black, Gloss

New

Service Offer

SILVER

MEPO01SSUN

Shade Material Polyethylene Terephthalate

(PET)

Shade Colour/Finish Silver, Mirrored Acrylonitrile Butadiene **Base Material** Styrene (ABS)

Base Colour/Finish Silver, Polished

Service Offer

MELT PORTABLE LED



Melt Portable LED expands the collection, offering the same mesmerizing hot-blown glass effect within a portable design. Melt is evocative of molten glass, the interior of a melting glacier or images of deep space. Melt Portable LED is available in a wide range of finishes and offers up to 10 hours of battery life.

Year of Design 2021

Product Weight 0.45kg **Finishing Process** Semi-Metallised, Plated **Power Method** Rechargeable

Approx 8-10 hours **Battery Operating Time Battery Charging Time** Approx 5 hours

Cable Spec AWM 2464 22AWG VW-1 1A 80 °C 300V Cable Type/Length USB-A to Magnetic, 200 cm

2.5W LED **Light Source** Max Wattage 2.5W 100 Lumens >90 CRI 3000K

Colour Temperature Dimmability Touch Dimmable

5V Voltage

Environment Indoor, IP44 Spares

LEDPB01, POBAT01, POMC01 Certification/Electrical Class Certified for NZ/AUS

GOLD

Code MEPO01GOUN

Shade Material Polyethylene Terephthalate (PET)

Shade Colour/Finish Gold, Mirrored Acrylonitrile Butadiene **Base Material**

Styrene (ABS) Gold, Polished Base Colour/Finish

Service Offer New

COPPER

Code MEPO01COUN

Shade Material Polyethylene Terephthalate

Shade Colour/Finish Copper, Mirrored Acrylonitrile Butadiene **Base Material**

Styrene (ABS) Base Colour/Finish Copper, Polished

Service Offer New





MELT CONE FAT TABLE BLACK LED





ON

Melt is evocative of molten glass, the interior of a melting glacier or images of deep space. An imperfect, organic and naturalistic light that produces a mesmerizing hot-blown glass effect. Melt is created through a process of blow moulding and vacuum metallisation to achieve melted orbs with abundant and unusual luminosity. Here the orb sits on a cone shaped base creating a striking silhouette.

Year of Design **Product Weight** 1.70kg

Finishing Process Semi-Metallised, Powder Coated

Power Method

Cable Spec UL E348531 2x0,75mm2, 300V, 80°C

Cable Type/Length Black Fabric, 250cm

6W LED **Light Source** Max Wattage 9W 800 Lumens >90 CRI 3000K **Colour Temperature**

Dimmability Inline Dimmable 100-240V Voltage **Environment**

LEDRING02A, LEDTC01UN Certification/Electrical Class Certified for NZ/AUS









104





SILVER

Code **Shade Code Shade Material** Shade Colour/Finish Silver, Mirrored **Base Code**

MES02CH **Polycarbonate** CONT01-TUN01M1 (1 X CONT01BKUN; 1 X LEDTC01UN)

MES02CH-TUN01M1

Base Material Base Colour/Finish

Steel Black, Gloss

MES02GO

Black, Gloss

Polycarbonate

Service Offer New

GOLD

Code Shade Code **Shade Material** Shade Colour/Finish **Base Code**

Gold, Mirrored CONT01-TUN01M1 (1 X CONT01BKUN; 1 X LEDTC01UN) Steel

MES02GO-TUN01M1

Base Material Base Colour/Finish

Service Offer New

MELT CONE FAT TABLE BLACK LED



OFF





ON



Melt is evocative of molten glass, the interior of a melting glacier or images of deep space. An imperfect, organic and naturalistic light that produces a mesmerizing hot-blown glass effect. Melt is created through a process of blow moulding and vacuum metallisation to achieve melted orbs with abundant and unusual luminosity. Here the orb sits on a cone shaped base creating a striking silhouette.

Year of Design 2021 **Product Weight** 1.70kg

Cable Spec

Certification

Finishing Process Semi-Metallised, Powder Coated

Power Method UL E348531 2x0,75mm2, 300V, 80°C

Cable Type/Length Black Fabric, 250cm **Light Source** 6W LED Max Wattage 9W

800 Lumens >90 3000K **Colour Temperature** Dimmability Inline Dimmable

100-240V Voltage **Environment** Indoor LEDRING02A, LEDTC01UN Spares



Certified for NZ/AUS



105

COPPER

Base Code

Code MES02CO-TUN01M1 Shade Code MES02CO **Shade Material** Polycarbonate Copper, Mirrored Shade Colour/Finish

CONT01-TUN01M1 (1 X CONT01BKUN; 1 X LEDTC01UN)

Base Material Steel Base Colour/Finish Black, Gloss

Service Offer New

SMOKE

MES02SM-TUN01M1 Code **Shade Code** MES02SM **Shade Material Polycarbonate** Shade Colour/Finish Silver, Mirrored **Base Code** CONT01-TUN01M1 (1 X CONT01BKUN;

1 X LEDTC01UN) **Base Material** Base Colour/Finish Black, Gloss

Service Offer New

MELT CONE FAT TABLE BLACK LED



OFF



Melt is evocative of molten glass, the interior of a melting glacier or images of deep space. An imperfect, organic and naturalistic light that produces a mesmerizing hot-blown glass effect. A perfectly executed metal cone becomes the most appropriate and elegant platform to support and enhance a multitude of different possibilities from our range of metallic polycarbonate shades, including a new tinted white opalescent finish, boosting its luminosity.

OPAL WITH BLACK CONE

Code Shade Code **Shade Material** Shade Colour/Finish **Base Code**

Base Material

Base Colour/Finish

MES02OP-TUN01M1 MES02OP Polycarbonate Opalescent, tinted CONT01BKUN LEDTC01UN Steel Black, Gloss

Service Offer

New

Year of Design **Product Weight** Finishing Process Power Method Cable Spec Cable Type Length **Light Source** Max Wattage Lumens

Colour Temperature

Dimmability Voltage Environment Spares

Certification/Electrical Class

2021 1.7kg

Tinted, Powder Coated

Mains

UL E348531 2x0,75mm², 300V, 80°C

Black Fabric, 250cm

6W LED 7.5W 800 >90

3000K (Standard) 2700K accessory available

Inline Dimmable 100-240V

LEDRING02A, LEDTC01UN Certified for NZ/AUS









106



MELT CONE FAT TABLE SILVER LED



OFF





ON



Melt is evocative of molten glass, the interior of a melting glacier or images of deep space. An imperfect, organic and naturalistic light that produces a mesmerizing hot-blown glass effect. A perfectly executed metal cone becomes the most appropriate and elegant platform to support and enhance a multitude of different possibilities from our range of metallic polycarbonate shades, including a new tinted white opalescent finish, boosting its luminosity. Melt Cone Fat is available in a new hyper-polished and reflective silver finish.

Year of Design **Product Weight Finishing Process**

Power Method Cable Spec Cable Type Length **Light Source** Max Wattage Colour Temperature

Dimmability Voltage **Environment**

Certification/Electrical Class

2021

1.7kg Opal Silver (Tinted, Plated)

Silver Silver (Semi Metallised, Plated)

UL E348531 2x0,75mm2, 300V, 80°C Black Fabric, 250cm

6W LED 7.5W 800

3000K (Standard) 2700K accessory available Inline Dimmable

100-240V Indoor

LEDRING02A, LEDTC01UN Certified for NZ/AUS







107

OPAL WITH SILVER CONE

Code **Shade Code Shade Material** Shade Colour/Finish **Base Code**

Base Material Base Colour/Finish

MES02OP Polycarbonate Opalescent, tinted CONT01SSUN LEDTC01UN Steel Silver, Polished

MES02OP-TUN02M1

Service Offer

SILVER WITH SILVER CONE

Code **Shade Code Shade Material** Shade Colour/Finish Base Code

Base Material

Service Offer

CONT01SSUN LEDTC01UN Steel

Polycarbonate

MES02CH

MES02CH-TUN02M1

Opalescent, tinted

Base Colour/Finish Silver, Polished

New

New

GLOBE CONE FAT TABLE SILVER LED









You can probably tell that we are obsessed with spherical objects. In our perpetual quest for the purest forms, Globe stands out as the most minimal of the lot. A perfectly executed metal cone becomes the most appropriate and elegant platform to support and enhance a multitude of different possibilities from our range of metallic polycarbonate shades, including a tinted white opalescent finish, boosting its luminosity. Globe Cone Fat is available in a black base as well as a new hyper-polished and reflective silver finish.

Code Shade Code **Shade Material** Shade Colour/Finish **Base Code Base Material** Silver, Polished

Service Offer

New

Year of Design **Product Weight**

Finishing Process Power Method

Cable Spec Cable Type Length **Light Source**

Max Wattage Lumens

Colour Temperature

Dimmability Voltage **Environment Spares** Certification/Electrical Class 2021

Opal Silver (Tinted, Plated) Silver Silver (Semi Metallised, Plated)

UL E348531 2x0,75mm2, 300V, 80°C Black Fabric, 250cm

6W LED 7.5W 800

>90

3000K (Standard) 2700K accessory available

Inline Dimmable 100-240V

LEDRING02A, LEDTC01UN Certified for NZ/AUS







108



OPAL WITH SILVER CONE

OPS0101-TUN02M1 OPS0101 Polycarbonate Opalescent, tinted CONT01SSUN LEDTC01UN Steel

Base Colour/Finish

SILVER WITH SILVER CONE

Code **Shade Code Shade Material** Shade Colour/Finish **Base Code**

GLS01CH-TUN02M1 GLS01CH Polycarbonate Opalescent, tinted CONT01SSUN LEDTC01UN

Base Material Base Colour/Finish

Steel Silver, Polished

New

Service Offer

MELT TABLE





Melt is evocative of molten glass, the interior of a melting glacier or images of deep space. An imperfect, organic and naturalistic light that produces a mesmerizing hot-blown glass effect. Melt is created through a process of blow moulding and vacuum metallisation to achieve melted orbs with abundant and unusual luminosity. Here the orb sits on a tube-shaped base.

Year of Design 2015 **Product Weight** 2.86kg **Finishing Process** Semi-Metallised, Plated

Power Method Mains Cable Spec SPT-2, 2x18AWG, 300 V

Light Source E14 25W (max) Light Source Not Included

Black Fabric, 250cm

Dimmability Inline Dimmable 220-240V Voltage **Environment** Indoor

Certification/Electrical Class

Cable Type/Length

COPPER

MET01COEU Code MES02CO **Shade Code Shade Material** Polycarbonate Shade Colour/Finish Copper, Mirrored **Base Material** Steel Base Colour/Finish Copper, Polished

Service Offer Quick Ship

(€ □





MELT CONE SLIM FLOOR LED





Melt is evocative of molten glass, the interior of a melting glacier or images of deep space. An imperfect, organic and naturalistic light that produces a mesmerizing hot-blown glass effect. Melt is created through a process of blow moulding and vacuum metallisation to achieve melted orbs with abundant and unusual luminosity. Here the orb elegantly rests on a slim base.

Year of Design **Product Weight Finishing Process Power Method** Cable Spec Cable Type Length **Light Source** Max Wattage Lumens **Colour Temperature** Dimmability

Voltage **Environment** Spares

50/19.5

Certification/Electrical Class

2019 6.45kg

Semi-Metalised, Roll Wrapped

Mains

UL E348531 2x0,75mm², 300V, 80°C Black Fabric, 250cm

6W LED

7.5W 800 >90

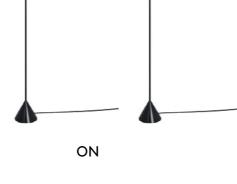
3000K Inline Dimmable 100-240V Indoor

LEDRING02A, LEDTC01UN Certified for NZ/AUS





110



SILVER

Code **Shade Code** Shade Material Shade Colour/Finish **Base Code**

Silver, Mirrored CONF04BKUN LEDFC01UN **Base Material** Carbon Fibre, Steel Base Colour/Finish Black, Gloss

Service Offer

Collection

MES01CH

Polycarbonate

GOLD

Code **Shade Code** Shade Material Shade Colour/Finish **Base Code Base Material**

Service Offer

Base Colour/Finish

MES01GO-FUN04M1 MES01G

MES01CH-FUN04M1

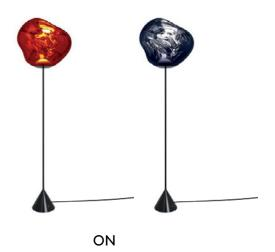
Polycarbonate Gold, Mirrored CONF04BKUN LEDFC01UN Carbon Fibre, Steel

Collection

Black, Gloss

MELT CONE SLIM FLOOR LED





MES01CO-FUN04M1

MES01CO

Polycarbonate

CONF04BKUN

Copper, Mirrored

MES01SM-FUN04M1

MES01SM

Polycarbonate

CONF04BKUN

LEDEC01UN

Black, Gloss

Collection

Smoke, Mirrored

Carbon Fibre, Steel

Melt is evocative of molten glass, the interior of a melting glacier or images of deep space. An imperfect, organic and naturalistic light that produces a mesmerizing hot-blown glass effect. Melt is created through a process of blow moulding and vacuum metallisation to achieve melted orbs with abundant and unusual luminosity. Here the orb elegantly rests on a slim base.

Year of Design **Product Weight**

Lumens

CRI

Finishing Process Semi-Metallised, Powder Coated **Power Method**

Cable Spec UL E348531 2x0,75mm2, 300V, 80°C Black Fabric, 250cm Cable Type/Length

2019

6.45kg

6W LED Light Source Max Wattage 7.5W 800 >90

Colour Temperature 3000K Dimmability Inline Dimmable 100-240V Voltage **Environment** Indoor

LEDRING02A, LEDFC01UN Spares Certification/Electrical Class Certified for NZ/AUS







Code **Shade Code Shade Material** Shade Colour/Finish **Base Code**

LEDFC01UN **Base Material** Carbon Fibre, Steel Base Colour/Finish Black, Gloss

Collection Service Offer


SMOKE

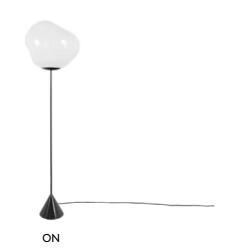
Code **Shade Code Shade Material** Shade Colour/Finish **Base Code**

Base Material Base Colour/Finish

Service Offer

MELT CONE SLIM FLOOR LED





MES01OP-FUN04M1

Opalescent, tinted

Carbon Fibre, Steel

MES01OP

Polycarbonate

CONF04BKUN

LEDFC01UN

Black, Gloss

New

OPAL

Code

Shade Code

Base Code

Shade Material

Base Material

Service Offer

Shade Colour/Finish

Base Colour/Finish

Melt is evocative of molten glass, the interior of a melting glacier or images of deep space. An imperfect, organic and naturalistic light that produces a mesmerizing hot-blown glass effect. An elegant and skinny typography with a cone base provides stability to a range of metallic polycarbonate shades, as well as a new tinted white opalescent finish.

Year of Design **Product Weight Finishing Process Power Method** Cable Spec Cable Type Length **Light Source** Max Wattage Lumens

Colour Temperature

Voltage Environment Spares

50/19.5

Dimmability

Certification/Electrical Class

2019 6.45kg

Tinted, Roll Wrapped

UL E348531 2x0,75mm2, 300V, 80°C

Black Fabric, 250cm

6W LED 7.5W

800 >90

3000K (Standard) 2700K accessory available

Inline Dimmable 100-240V

Indoor

LEDRING02A, LEDFC01UN Certified for NZ/AUS










112

MELT CONE FAT FLOOR BLACK LED





Melt is evocative of molten glass, the interior of a melting glacier or images of deep space. An imperfect, organic and naturalistic light that produces a mesmerizing hot-blown glass effect. Melt is created through a process of blow moulding and vacuum metallisation to achieve melted orbs with abundant and unusual luminosity. Here the orb sits on a cone-shaped base creating a striking silhouette.

Year of Design 2021 **Product Weight** 12.00kg

Finishing Process Semi-Metallised, Powder Coated **Power Method**

Cable Spec UL E348531 2x0,75mm2, 300V, 80°C

Cable Type/Length Black Fabric, 250cm

6W LED **Light Source** Max Wattage 7.5W 800 Lumens >90 3000K **Colour Temperature**

Dimmability Inline Dimmable Voltage 100-240V **Environment** Indoor

LEDRING02A, LEDFC01UN Spares Certification/Electrical Class Certified for NZ/AUS









SILVER

MES01CH-FUN03M1 Code MES01CH **Shade Code Shade Material** Polycarbonate Shade Colour/Finish Silver, Mirrored **Base Code** CONF03-FUN01M1

(1 X CONF03BKUN; 1 X LEDFC01UN)

Base Material Steel Base Colour/Finish Black, Gloss Service Offer Collection

GOLD

Base Code

MES01GO-FUN03M1 Code Shade Code MES01G **Shade Material Polycarbonate** Shade Colour/Finish Gold, Mirrored

CONF03-FUN01M1 (1 X CONF03BKUN:

1 X LEDFC01UN) **Base Material**

Base Colour/Finish Black, Gloss Service Offer Collection



MELT CONE FAT FLOOR BLACK LED

OFF



ON

Melt is evocative of molten glass, the interior of a melting glacier or images of deep space. An imperfect, organic and naturalistic light that produces a mesmerizing hot-blown glass effect. Melt is created through a process of blow moulding and vacuum metallisation to achieve melted orbs with abundant and unusual luminosity. Here the orb sits on a cone-shaped base creating a striking silhouette.

Year of Design 2021 **Product Weight** 12.00kg

Semi-Metallised, Powder Coated **Finishing Process**

Power Method Mains

UL E348531 2x0,75mm2, 300V, 80°C Cable Spec

Black Fabric, 250cm Cable Type/Length

6W LED Light Source Max Wattage 7.5W 800 Lumens >90 3000K **Colour Temperature**

Dimmability Inline Dimmable Voltage 100-240V **Environment**

LEDRING02A, LEDFC01UN **Spares** Certification/Electrical Class Certified for NZ/AUS







114

COPPER

Code **Shade Code Shade Material** Shade Colour/Finish Copper, Mirrored Base Code

MES01CO Polycarbonate CONF03-FUN01M1 (1 X CONF03BKUN; 1 X LEDFC01UN)

MES01CO-FUN03M1

Base Material Base Colour/Finish

Steel Black, Gloss

Steel

Black, Gloss

Service Offer New

SMOKE

Code **Shade Code Shade Material** Shade Colour/Finish **Base Code**

MES01SM Polycarbonate Smoke, Mirrored CONF03-FUN01M1 (1 X CONF03BKUN: 1 X LEDFC01UN)

MES01SM-FUN03M1

Base Material Base Colour/Finish

Service Offer

MELT CONE FAT FLOOR BLACK LED





Melt is evocative of molten glass, the interior of a melting glacier or images of deep space. A perfectly executed metal cone becomes the most appropriate and elegant platform to support and enhance a multitude of different possibilities from our range of metallic polycarbonate shades, including a tinted white opalescent finish, boosting its luminosity. Melt Cone Fat is available in a black base as well as a new hyper-

2021 Year of Design **Product Weight** 12kg **Finishing Process** Opal Black (Tinted, Powder Coated)

Power Method Mains UL E348531 2x0,75mm2, 300V, 80°C Cable Spec

Cable Type Length Black Fabric, 250cm 6W LED

Light Source Max Wattage 7.5W 800 >90

Colour Temperature 3000K (Standard) 2700K accessory available Dimmability Inline Dimmable

Voltage 100-240V **Environment**

LEDRING02A, LEDFC01UN, LEDRING12A Spares Certification/Electrical Class Certified for NZ/AUS

Lumens







polished and reflective silver finish.

Shade Material Shade Colour/Finish Base Code

Shade Code

Code

Base Material Base Colour/Finish

Polycarbonate Opalescent, tinted CONF03BKUN LEDFC01UN

MES01OP-FUN03M1

Steel Black, Gloss

MES01OP

Service Offer

OPAL WITH BLACK CONE

New

MELT CONE FAT FLOOR SILVER LED



Melt is evocative of molten glass, the interior of a melting glacier or images of deep space. A perfectly executed metal cone becomes the most appropriate and elegant platform to support and enhance a multitude of different possibilities from our range of metallic polycarbonate shades, including a tinted white opalescent finish, boosting its luminosity. Melt Cone Fat is available in a black base as well as a new hyperpolished and reflective silver finish.

2021

12kg

Mains

6W LED

7.5W

800

>90

Opal Silver (Tinted, Plated)

Black Fabric, 250cm

3000K (Standard)

Inline Dimmable

Certified for NZ/AUS

100-240V

2700K accessory available

Silver Silver (Semi Metallised, Plated)

UL E348531 2x0,75mm2, 300V, 80°C

LEDRING02A, LEDFC01UN, LEDRING12A

116

Year of Design **Product Weight Finishing Process Power Method** Cable Spec Cable Type Length **Light Source** Max Wattage Lumens CRI **Colour Temperature**

Dimmability Voltage **Environment**

Certification/Electrical Class



OPAL WITH SILVER CONE

MES01OP-FUN05M1 Code Shade Code MES01OP **Shade Material** Polycarbonate Shade Colour/Finish Opalescent, tinted CONF03SSUN **Base Code** LEDFC01UN Steel **Base Material** Silver, Polished Base Colour/Finish New

Service Offer

SILVER WITH SILVER CONE

MES01CH-FUN05M1 Code MES01CH Shade Code **Polycarbonate Shade Material** Shade Colour/Finish Opalescent, tinted CONF03SSUN **Base Code** LEDFC01UN **Base Material** Steel Base Colour/Finish Silver, Polished

New

Service Offer

MELT FLOOR



Melt is evocative of molten glass, the interior of a melting glacier or images of deep space. An imperfect, organic and naturalistic light that produces a mesmerizing hot-blown glass effect. Melt is created through a process of blow moulding and vacuum metallisation to achieve melted orbs with abundant and unusual luminosity. Here the orb sits on a tube-shaped base.

Year of Design 2015 **Product Weight** 10.71kg

Finishing Process Semi-Metallised, Plated **Power Method** Mains

Cable Spec H03VVH2-F 2 x 0.75 mm2 Cable Type/Length Black Fabric, 250cm **Light Source** E2728W (max), Light Source Not Included

Dimmability Inline Dimmable

Voltage 220-240V **Environment** Indoor Certification/Electrical Class

(€ □



COPPER

MEF01COEU Code **Shade Material** Polycarbonate Shade Colour/Finish Copper, Mirrored **Base Material** Base Colour/Finish Copper, Polished

Service Offer Quick Ship



MELT FLOOR CHANDELIER



Melt is evocative of molten glass, the interior of a melting glacier or images of deep space. An imperfect, organic and naturalistic light that produces a mesmerizing hot-blown glass effect. Melt is created through a process of blow moulding and vacuum metallisation to achieve melted orbs with abundant and unusual luminosity. Melt Floor Chandelier features a mix of mini and regular Melt shades.

GOLD

Code MESC01G-FEUM1
Shade Code 4 X MES01G; 3 X MES02G
Shade Material Polycarbonate
Shade Colour/Finish Gold, Mirrored
Base Material Steel
Base Colour/Finish Gold, Polished
Service Offer Collection

Year of Design 2016 Product Weight 13.35kg

Finishing Process Semi-Metallised, Plated

Power Method Mains

Cable SpecH03VVH2-F 2 x 0,75 mm2Cable Type/LengthBlack Fabric, 250cm

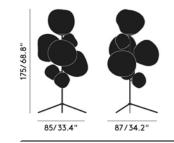
Light Source 4 x E27 28W (max), 3 x E14 25W (max), Light Source Not Included

Dimmability Non-Dimmable
Voltage 220-240V
Environment Indoor

Certification/Electrical Class



118



MELT FLOOR CHANDELIER OPAL



An extraordinary floor chandelier, featuring three Melt Mini shades and four Melt shades in a modern gold finish, as well as a new tinted white opalescent finish. Emitting an attractive, mildly hallucinogenic light, this floor light creates a mesmerising melting hot-blown glass effect when on and a mirror-finish effect when off.

floor light creates a mesmerising melting hot-blown glass effect when on and a mirror-finish effect when off.

Year of Design 2016

Product Weight
Finishing Process
Power Method
Cable Spec
Cable Type Length
Light Source

Dimmability
Voltage
Environment
Certification/Electrical Class

2016 13.35kg Tinted, Plated Mains H03VVH2-F 2 x 0,75 mm² Black Fabric, 250cm

4 x E27 28W (max), 3 x E14 25W (max),

Light Source Not Included Non-Dimmable

220-240V Indoor OPAL

Code Shade Code

Shade Material Shade Colour/Finish Fitting Code Base Material

Fitting Code SC01GEU

Base Material Steel

Base Colour/Finish Gold, Polish

MESC01O-FEUM1

4 x MES01OP

3 x MES02OP

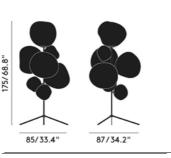
New

Polycarbonate

Opalescent, tinted

Service Offer

C€ □



MIRROR BALL FLOOR **CHANDELIER**



GOLD

Code

Shade Code

Base Code

Base Material

Shade Material

Shade Colour/Finish

Base Colour/Finish

MBBSC01G-FEUM1

2 X MBB50G; 2 X

Polycarbonate

Gold, Mirrored

Gold, Polished

SC01GEU

Collection

Steel

MBB40G; 3 X MBB25G

Mirror Ball is an ultra-visible, highly reflective object made of a lightweight transparent plastic sphere, coated with a thin layer of aluminium. Inspired by space travel, Mirror Ball is created through hi-tech processes of blow moulding and vacuum metallisation to achieve perfect spheres with an unusual luminosity. Mirror Ball Floor Chandelier features a mix of mini and regular shades.

Year of Design **Product Weight Finishing Process Power Method** Cable Spec Cable Type/Length **Light Source** Dimmability Voltage

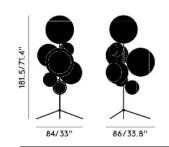
Non-Dimmable

120


220-240V Indoor **Environment** Certification

2016 Service Offer 14.80kg Metallised, Plated Mains H03VVH2-F 2 x 0,75 mm2 Black Fabric, 250cm 4 x E27 28W (max), 3 x E14 25W (max), Light Source Not Included





PRESS TABLE LIGHT LED



Press is a series of lights made from the thickest and most transparent glass with a satisfyingly rounded linear surface detail. This year, the table light joins the Press collection, a solid weight and timeless design which includes a metal dome cap that can be interchanged depending on the customer's colour preference - silver, gold and black colour options. The metal dome cap can be interchanged depending on the customer's colour preference - silver, gold and black caps are available.

CLEAR

Code Shade/Base Code **Shade Material** Shade Colour/Finish Fitting Code Fitting Material Fitting Colour/Finish

Clear, Gloss LEDTC01UN Glass Silver, Glass

PRT11CL

Glass

PRT11CL-TUN01M1

Service Offer

New

Year of Design 2022 **Product Weight** 2.8kg **Finishing Process** Pressed **Power Method**

UL E348531 2x0,75mm2, 300V, 80°C Cable Spec Cable Type/Length Black Fabric, 250cm

Light Source 6W LED Max Wattage 7.5W 720 Lumens >90

Colour Temperature 2700K (Standard) 3000K accessory available

Dimmability Inline Dimmable Voltage 100-240V **Environment** Indoor

LEDRING12A; LEDTC01UN Spares Certification/Electrical Class Certified for NZ/AUS





CRI

STONE PORTABLE LED





ON

OFF

The hard, semi-precious material which bears a unique fingerprint has transfixed architects, sculptors and designers for millennia, and for us too this is the dream material - tough yet tactile, heavy and long-lasting. A stainless-steel silver finish joins the Stone Portable collection, which was driven by demand from the market for a more neutral finish.

2021

2.30kg

WHITE

STPO01SSUN Code Shade Material Marble Shade Colour/Finish White, Polished **Base Material** Base Colour/Finish White, Polished

Service Offer

Year of Design **Product Weight Finishing Process Power Method Battery Operating Time Battery Charging Time**

Polished Rechargeable Approx 6-9 hours Approx 5 hours AWM 2464 22AWG Cable Spec VW-1 1A 80 °C 300V Cable Type/Length USB-A to Magnetic, 200cm

3W LED Light Source 3W Max Wattage 160 Lumens >90

3000K **Colour Temperature** Dimmability Touch Dimmable Voltage **Environment** Indoor, IP20 LEDPB02: POBAT01: POMC01

Spares Certification/Electrical Class

122

Certified for NZ/AUS



CRI

STONE PORTABLE LED





Stone is inspired by the materiality of the same marble used to build the Taj Mahal. The hard, semi-precious stone bears a unique fingerprint - tactile, heavy and long-lasting. Stone is characterised by a solid outer marble ring that appears to be floating around the light source giving out a soft halo effect. Stone Portable LED has an integrated touch dimmer and offers up to 9 hours of battery life.

WHITE

Code STPO01UN **Shade Material** Marble Shade Colour/Finish White, Polished **Base Material** Marble Base Colour/Finish White, Polished Service Offer New

Year of Design 2021 **Product Weight** 2.30kg **Finishing Process** Polished, Plated **Power Method** Rechargeable **Battery Operating Time** Approx 6-9 hours **Battery Charging Time** Approx 5 hours

AWM 2464 22AWG VW-1 1A 80 °C 300V Cable Spec Cable Type/Length USB-A to Magnetic, 200 cm

3W LED **Light Source** Max Wattage 3W 160 Lumens >90 **Colour Temperature** 3000K

Dimmability Touch Dimmable

Voltage

Environment Indoor, IP20

LEDPB02, POBAT01, POMC01 Certification/Electrical Class Certified for NZ/AUS















MELT TRIO ROUND LED

Gold MLPS04G-PEUM4
Silver MLPS04CH-PEUM4
Copper MLPS04C-PEUM4
Smoke MLPS04SM-PEUM4

Cluster Dimensions 81cm
Surface Mount Dimensions 58cm
Weight (Inc Canopy) 10.6kg
No. of Boxes 7
Drop from Ceiling 200cm



MELT LARGE ROUND LED

Gold MLPS06G-PEUM4
Silver MLPS06CH-PEUM4
Copper MLPS06C-PEUM4
Smoke MLPS06SM-PEUM4

Cluster Dimensions 95cm
Surface Mount Dimensions 58cm
Weight (Inc Canopy) 14.6kg
No. of Boxes 11
Drop from Ceiling 200cm



MELT MINI ROUND LED

Gold MLPS05G-PEUM4
Silver MLPS05CH-PEUM4
Copper MLPS05C-PEUM4
Smoke MLPS05SM-PEUM4

Cluster Dimensions 73cm
Surface Mount Dimensions 58cm
Weight (Inc Canopy) 12kg
No. of Boxes 11
Drop from Ceiling 200cm



MELT MEGA ROUND LED

Gold MLMS02G-PEUM4
Silver MLMS02CH-PEUM4
Copper MLMS02C-PEUM4
Smoke MLMS02SM-PEUM4

Cluster Dimensions 154cm
Surface Mount Dimensions 148cm
Weight (Inc Canopy) 43.2kg
No. of Boxes 23
Drop from Ceiling 200cm



MELT TRIO ROUND LED

Opal with Silver Fitting MLPS04OP-PEUM4
Opal with Gold Fitting MLPS04OPG-PEUM4

Cluster Dimensions 81cm
Surface Mount Dimensions 58cm
Weight (Inc Canopy) 10.6kg
No. of Boxes 7
Drop from Ceiling 200cm



MELT MINI ROUND LED

Opal with Silver Fitting MLPS05OP-PEUM4
Opal with Gold Fitting MLPS05OPG-PEUM4

Cluster Dimensions 73cm
Surface Mount Dimensions 58cm
Weight (Inc Canopy) 12kg
No. of Boxes 11
Drop from Ceiling 200cm



MELT LARGE ROUND LED

Opal with Silver Fitting MLPS06OP-PEUM4
Opal with Gold Fitting MLPS06OPG-PEUM4

Cluster Dimensions 95cm
Surface Mount Dimensions 58cm
Weight (Inc Canopy) 14.6kg
No. of Boxes 11
Drop from Ceiling 200cm



MELT MEGA ROUND LED

Opal with Silver Fitting MLMS02OP-PEUM4
Opal with Gold Fitting MLMS02OPG-PEUM4

Cluster Dimensions 154cm
Surface Mount Dimensions 148cm
Weight (Inc Canopy) 43.2kg
No. of Boxes 23
Drop from Ceiling 200cm



GLOBE TRIO ROUND LED

SilverGLPS03CH-PEUM4CopperGLPS03CO-PEUM4OpalGLPS03OP-PEUM4

Cluster Dimensions 58cm
Surface Mount Dimensions 58cm
Weight (Inc Canopy) 10.6kg
No. of Boxes 7
Drop from Ceiling 200cm



GLOBE MINI ROUND LED

Silver GLPS02CH-PEUM4
Copper GLPS02CO-PEUM4
Opal OLPS0101-PEUM4

Cluster Dimensions 73cm
Surface Mount Dimensions 58cm
Weight (Inc Canopy) 12kg
No. of Boxes 11
Drop from Ceiling 200cm



GLOBE MINI LINEAR LED

Silver GLPS04CH-PEUM4
Copper GLPS04CO-PEUM4
Opal GLPS04OP-PEUM4

Cluster Dimensions 159cm
Surface Mount Dimensions 159cm
Weight (Inc Canopy) 14.5kg
No. of Boxes 11
Drop from Ceiling 100cm



MIRROR BALL RANGE ROUND LED

Silver MBPS02-PEUM4
Gold MBPS02G-PEUM4

Cluster Dimensions 95cm
Surface Mount Dimensions 58cm
Weight (Inc Canopy) 12kg
No. of Boxes 7
Drop from Ceiling 200cm



MIRROR BALL 40CM/16IN ROUND LED

Silver MBPS01-PEUM4
Gold MBPS01G-PEUM4

Cluster Dimensions 58cm
Surface Mount Dimensions 58cm
Weight (Inc Canopy) 14.5kg
No. of Boxes 7
Drop from Ceiling 200cm



MIRROR BALL 25CM/10IN LINEAR LED

Silver MBPS03-PEUM4
Gold MBPS03G-PEUM4

Cluster Dimensions 159cm
Surface Mount Dimensions 159cm
Weight (Inc Canopy) 14.5kg
No. of Boxes 11
Drop from Ceiling 100cm



COPPER 25CM/10IN ROUND LED

Copper CLPS02-PEUM4

Cluster Dimensions 70cm
Surface Mount Dimensions 58cm
Weight (Inc Canopy) 11.7kg
No. of Boxes 11
Drop from Ceiling 200cm



COPPER RANGE ROUND LED

Copper CLPS04-PEUM4

Cluster Dimensions 95cm
Surface Mount Dimensions 58cm
Weight (Inc Canopy) 13.5kg
No. of Boxes 9
Drop from Ceiling 200cm



BEAT TRIO ROUND LED

Black BLPS01-PEUM4
Brass BLPS01B-PEUM4
White BLPS01WH-PEUM4


Cluster Dimensions 68cm
Surface Mount Dimensions 58cm
Weight (Inc Canopy) 13kg
No. of Boxes 7
Drop from Ceiling 200cm



BEAT RANGE ROUND LED

Black BLPS02-PEUM4
Brass BLPS02B-PEUM4
White BLPS02WH-PEUM4

Cluster Dimensions 85cm
Surface Mount Dimensions 58cm
Weight (Inc Canopy) 19kg
No. of Boxes 9
Drop from Ceiling 200cm



COPPER RANGE ROUND LED

Copper CLPS04-PEUM4


Cluster Dimensions 78cm
Surface Mount Dimensions 58cm
Weight (Inc Canopy) 10.9kg
No. of Boxes 7
Drop from Ceiling 200cm



BEAT TRIO LINEAR LED

Black BLPS04-PEUM4

Cluster Dimensions 170cm
Surface Mount Dimensions 159cm
Weight (Inc Canopy) 20.8kg
No. of Boxes 7
Drop from Ceiling 100cm



BEAT RANGE LINEAR LED

Black BLPS03-PEUM4
Brass BLPS03B-PEUM4
White BLPS03WH-PEUM4

Cluster Dimensions 156cm
Surface Mount Dimensions 159cm
Weight (Inc Canopy) 23.2kg
No. of Boxes 13
Drop from Ceiling 100cm

130

LIGHTING Pendant Systems



PUFF TRIO ROUND LED

Brass PULPS01BR-PEUM4
Stainless Steel PULPS01SS-PEUM4

Cluster Dimensions 88cm
Surface Mount Dimensions 58cm
Weight (Inc Canopy) 18kg
No. of Boxes 7
Drop from Ceiling 200cm



PUFF MEGA ROUND LED

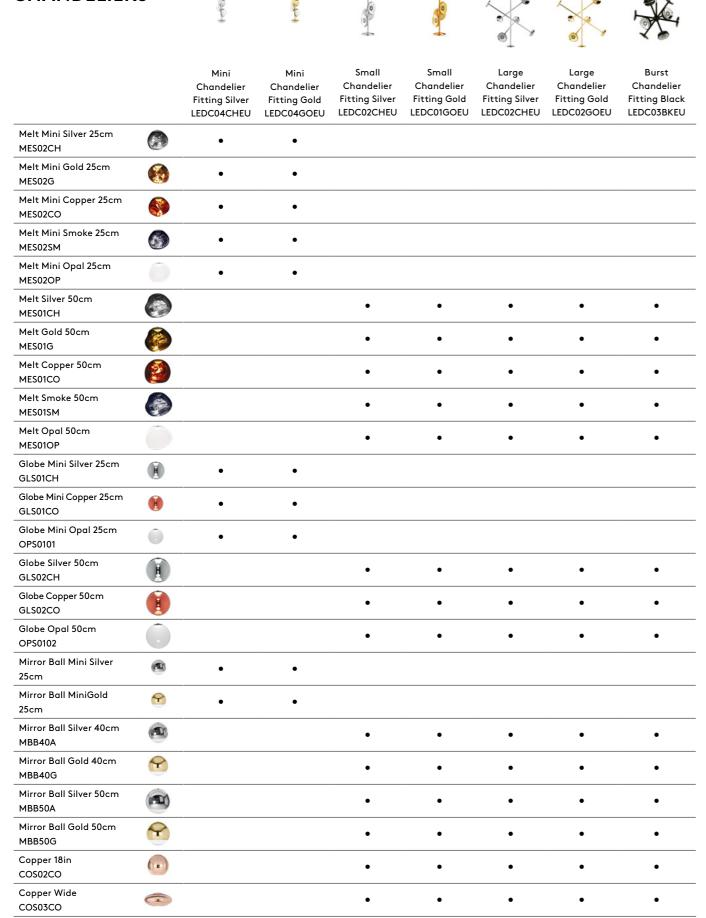
Brass PULMS01BR-PEUM4
Stainless Steel PULMS01SS-PEUM4

Cluster Dimensions 175cm
Surface Mount Dimensions 148cm
Weight (Inc Canopy) 43.5kg
No. of Boxes 21
Drop from Ceiling 200cm



LIGHTING Lighting Matrix LIGHTING Lighting Matrix

CHANDELIERS



136

7

7

12

For ordering process please contact Customer Services for more information

Shade Quantity

TABLE & FLOOR











		-					
		Small Cone Fat Table Fitting Black	Small Cone Fat Table Fitting Silver	Cone Slim Floor Fitting Black	Cone Fat Floor Fitting Black	Cone Fat Floor Fitting Silver	Standing Chandelier Gold
Base		CONT01BKUN	CONT01SSUN	CONF04BKUN	CONF03BKUN	CONF03SSUN	SC01GEU
Cable Set		LEDTC01UN	LEDTC01UN	LEDFC01UN	LEDFC01UN	LEDFC01UN	
BOM Header		CONT01-TUN01M1	CONT01SS-	CONF04BK-FUN01M1	CONF03-FUN01M1	CONF03SS-FUN01M1	
Melt Silver Mini 25cm MES02CH		•	•				•
Melt Gold Mini 25cm MES02G		•	•				•
Melt Copper Mini 25cm		•	•				•
Melt Smoke Mini 25cm MES02SM		•	•				•
Melt Mini Opal 25cm	0	•	•				•
Globe Silver 25cm GLS01CH	(B)	•	•				•
Globe Copper 25cm GLS01CO	(1)	•	•				•
Globe Opal 25cm OPS0101		•	•				•
Mirror Ball Silver 25cm MBB25A		•	•				•
Mirror Ball Gold 25cm MBB25G	8	•	•				•
Copper 25cm COS01CO		•	•				•
Melt Silver 50cm MES01CH				•	•	•	•
Melt Gold 50cm MES01G				•	•	•	•
Melt Copper 50cm MES01CO				•	•	•	•
Melt Smoke 50cm MES01SM				•	•	•	•
Melt Opal 50cm				•	•	•	•
Globe Silver 50cm	H			•	•	•	•
Globe Copper 50cm				•	•	•	•
Globe Opal 50cm				•	•	•	•
Mirror Ball Silver 40cm				•	•	•	•
Mirror Ball Gold 40cm	9			•	•	•	•
Mirror Ball Silver 50cm	1			•	•	•	•
Mirror Ball Gold 50cm	9			•	•	•	•
Copper 45cm				•	•	•	
Copper Wide				•	•	•	
Shade Quantity		1	1	1	1	1	3 x 25cm

LIGHTING Pendant Systems LIGHTING Pendant Systems

PENDANT SYSTEM INFORMATION

Bespoke Pendant Systems

You can order a bespoke pendant system as long as your order abides by the following constraints:

Round surface mount 20kgs (44.09lbs) Linear surface mount 20kgs (44.09lbs) Mega surface mount 52kgs (115lbs)

Round and Linear Surface Mount

Made from laser cut steel and vacuum formed plastic, the Pendant System is a mechanically engineered complete lighting solution for suspending multiple Tom Dixon lighting configurations and conceals unsightly wiring.

Maximum quantity of pendants per ceiling surface mount: 5

Mega

The Mega ceiling surface mount is made from an aluminium plate with a raw, industrial style finish, offering up to 215 hole positions. Each style can be customised by simply drilling a hole in the desired position.

Maximum quantity of pendants per ceiling surface mount: 19

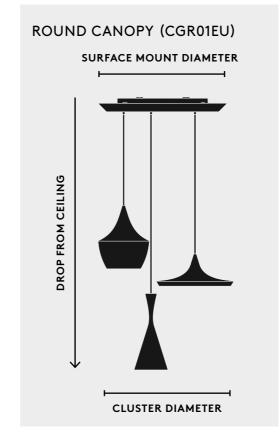
Installation

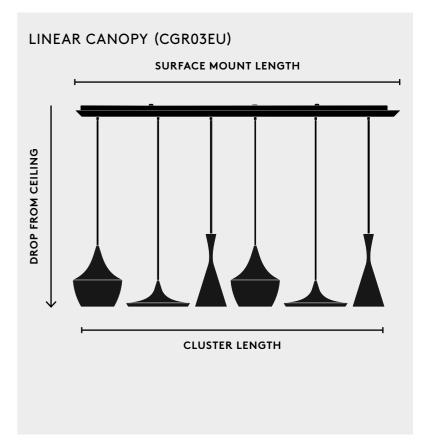
To assist with installation, the surface mounts have etched hole markings with easy to follow co-ordinates, allowing for a flexible positioning of pendants within a cluster.

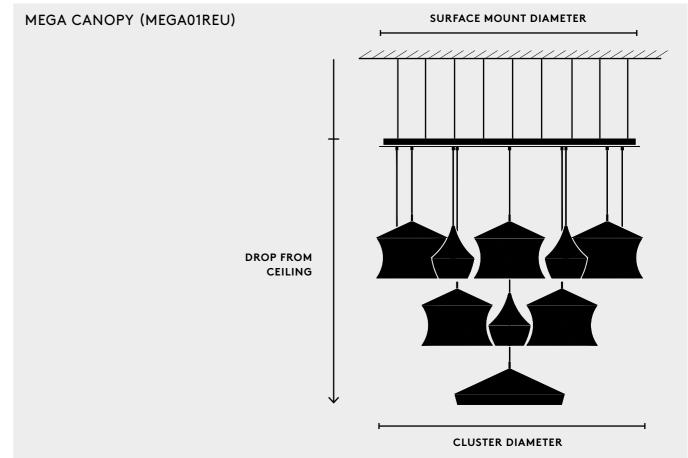
Detailed plans of the configurations and co-ordinates for multiple product clusters are available to download directly from the Tom Dixon website. In addition, all of our surface mounts can be primed and painted to compliment any interior environment.

138

MEASUREMENT GUIDE







FITTINGS

	Ceiling Rose Finish	Shape	Celing Rose Diameter	Cable Type	Cable Length	Light Ranges	Tailor Made Cable Length *
•	Matt Black Steel	Cone	12.5cm	Black Fabric	250cm	Beat Fat, Beat Tall, Beat Wide; Void, Void Mini	No
7	Matt Black Steel	Cone	12.5cm	Black Fabric & Tensile Wire	250cm	Beat Stout, Beat Flat, Beat Waist	No
	Matt Black Steel	Dome	13cm, 16cm, 19cm	Black Fabric & Tensile Wire	250cm	Spring Small, Spring Medium, Spring Large	No
V	Polished Black Steel	Cone	11.5cm	Black Fabric	250cm	Globe 25cm, 50cm; Puff Stainless Steel	No
•	Polished Black Steel	Dome	25.4cm	Black Fabric & Tensile Wire	250cm	Melt Burst; Globe Burst	No
	Polished Silver Steel	Dome	11.5cm	Clear	250cm	Melt Silver, Melt Mini Silver, Melt Smoke, Melt Mini Smoke, Melt Opal, Melt Mini Opal; Mirror Ball Silver 25cm, 40cm, 50cm	Yes
	Polished Silver Steel	Dome	25.4cm	Clear with Intergrated Cable Wire	250cm	Melt Silver and Opal Mini, Small & Large Chandelier, Melt Smoke Mini, Small & Large Chandelier; Globe Silver Mini, Small and Large Chandelier	No
	Polished Gold Steel	Dome	11.5cm	Clear	250cm	Melt Gold, Melt Mini Gold Melt Smoke, Melt Mini Smoke, Melt Opal, Melt Mini Opal; Mirror Ball Gold 25cm, 40cm, 50cm	Yes
O	Polished Gold Steel	Dome	25.4cm	Clear with Intergrated Cable Wire	250cm	Melt Gold and Opal Mini, Small & Large Chandelier, Melt Copper Mini, Small & Large Chandelier; Globe Mini Copper Mini, Small and Large Chandelier	No
	Polished Gold Steel	Dome	11.5cm	Black Fabric	250cm	Stone Pendant	No
V	Brushed Gold Steel	Cone	12.5cm	Black Fabric	250cm	Etch 32cm, 50cm, Etch Web; Puff Brass	No
U	Polished Copper Steel	Dome	11.5cm	Clear	250cm	Melt Copper, Melt Mini Copper; Copper Round 25cm, 45cm, Copper Wide	Yes
	Polished Clear Glass	Dome	14.5cm	Clear with Integrated Tensile Wire	250cm	Press Sphere, Press Cone, Press Mini Sphere	No

^{*} For contract orders the fitting may be modified by purchasing additional cable to a tailored length. Please contact Customer Services for more information. Please note any changes made to your Tom Dixon light will void any warranties.

CERTIFICATION

LIGHTING

	EN 60598-1 +2	Manufacturer's declaration that the product meets EU standards for health, safety, and
		environmental protection.
ϵ		Indicates conformity in: European Union
	UK Conformity	Post Brexit UK product marking that is used for goods being placed on the market in
UK	Assessed	Great Britain. Required from 1 January 2022.
CA	BS 60598-1 +2	Indicates conformity in: England, Scotland and Wales
IECEE	IECEE CB Scheme IEC 60598-1 +2 EN 55015	International Electrotechnical Commission conformity system, for mutual acceptance of test reports and certificates dealing with the safety of electrical and electronic products.
170	EN 61547 ENIEC61000-3-2 EN 61000-3-3	Indicates conformity in: All member countries of CENELEC (Austria, Belgium, Bulgaria, Croatia, Cyprus, the Czech Republic, Denmark, Estonia, Finland, Former Yugoslav Republic of Macedonia, France, Germany, Greece, Hungary, Iceland, Ireland, Italy, Latvia, Lithuania, Luxembourg, Malta, the Netherlands, Norway, Poland, Portugal, Romania, Slovakia, Slovenia, Spain, Sweden, Switzerland, Turkey and the United Kingdom)
NZ/AUS	CB + Australia &	The product has undergone additional CB certification and testing.
	New Zealand	Indicates conformity in: Australia & New Zealand
	3C / CCC	Products covered by the China Compulsory Certification scope must comply with national
(\mathbf{m})	GB7000.1 +2	standards and technical regulations.
	GB/T17743	Indicates conformity in: China
	GB17625.1	
	cULus	The product has met UL's safety requirements for both the United States of America
c(VL)us	UL 1598	and Canada
	UL 153	Indicates conformity in: US & Canada
	UL 8750 Federal	
	Communications	Indicates that the electromagnetic radiation from the device is below the limits specified by the Federal Communications Commission
	Commission	Indicates conformity in: US & Canada
′ •	CFR, Title 47,	malcates comorninty in. 03 a canada
	Part15B	
	ICES-005	
T20	California	The product has been conformity assessed according to the requirements set by the
	Title 20	California Energy Commission. (IES LM79-08)
		Indicates conformity in: California
T24	California	The product has been conformity assessed according to the requirements set by the
	Title 24	California Energy Commission. (JA8 & JA10)
		Indicates conformity in: California

ELECTRICAL CLASS (NON-UL PRODUCTS ONLY)

Class I (Earthed)	Protection against electric shock is provided by an (Earthing) conductor. This prevents accessible conductive parts from becoming become live in the event of a failure of the basic insulation.
Class II (Double Insulated)	Double or reinforced insulation is provided as protection against electric shock. No provision for protective earthing or reliance upon installation conditions is required.
Class III (SELV)	Protection against electric shock relies on supply at safety extra-low voltage (SELV). Voltages higher than those of SELV are not generated.

LIGHTING Technical

IP RATING

EU / CB / CCC Version	UL Version		
IP20 - Solid-object proof	Dry Location		
The minimum standard of ingress protection for lighting products. Protection against solid objects only	A location not normally subject to dampness		
IP44 - Splash-Proof	Damp Location		
Suitable for bathroom Zone 2 and covered outdoor areas	Interior or Exterior location that is periodically subject to		
	condensation or moisture		
IP55 – Jet-proof	Wet Location		
Suitable for bathroom Zone 2 and uncovered outdoor areas	A location in which water or other liquid can drip, splash or flow		
	on or against the product		

Tom Dixon lighting is not suitable for extreme conditions such as particularly dusty environments, acid rain or continuous direct sunlight

DIMMER COMPATIBILITY

Туре	Description	Compatible with Tom Dixon Light
Leading Edge Forward Phase, TRIAC	AC Mains voltage. Original and most common household dimming method. Commonly used on incandescent lighting	Yes
Trailing Edge Reverse Phase, ELV	AC Mains voltage. Electronic dimming designed for LED lighting	Yes
0-10v	Uses a signal of 0-10V to control dimming function. Common in commercial applications.	No
DALI	Digital addressable lighting interface. Uses an additional pair of wires to digitally control each light fitting independently.	No

To make Tom Dixon Lights compatible with other dimming systems, the product may be modified, it is recommended customers consult with a Lighting Engineer. Please note any changes made to your Tom Dixon light will void any warranties.





LIGHTING Technical

LIGHTING SPARES

RANGE	LED RING ACCESSORY (3000K)	LED RING ACCESSORY (2700K)	DRIVER SPARE	CABLE SPARE	BATTERY SPARE
PENDANTS					
Melt, Globe, Mirror Ball, Copper, Stone	LEDRING01Y	LEDRING11Y	LEDDRIVER01EU		
Spring	LEDRING01T	LEDRING11T	LEDDRIVER01EU		
Press	LEDRING01T	LEDRING11T	LEDDRIVER01EU		
SURFACE					
Melt, Globe, Mirror Ball, Copper, Stone	LEDRING01Y	LEDRING11Y	LEDDRIVER01EU		
Spring	LEDRING01T	LEDRING11T	LEDDRIVER01EU		
Press	LEDRING01T	LEDRING11T	LEDDRIVER01EU		
Void	LEDRING01Y	LEDRING11Y	LEDDRIVER01EU		
TABLE					
Melt, Globe, Mirror Ball, Copper, Cone Base, Bell	LEDRING02A	LEDRING12A		LEDTC01UN	
Press	LEDRING02A	LEDRING12A		LEDTC01UN	
FLOOR					
Melt, Globe, Mirror Ball, Copper, Cone Base	LEDRING02A	LEDRING12A		LEDFC01UN	
FIXED CHANDELIERS					
Melt, Globe, Mirror Ball, Copper (Mini)	LEDRING02A	LEDRING12A	LEDCDRIVER01EU		
Melt, Globe, Mirror Ball, Copper (Small)	LEDRING02A	LEDRING12A	LEDCDRIVER01EU		
Melt, Globe, Mirror Ball, Copper (Large)	LEDRING02A	LEDRING12A	LEDCDRIVER02EU		
Melt, Globe, Mirror Ball, Copper (Burst)	LEDRING02A	LEDRING12A	LEDCDRIVER02EU		
PORTABLES					
Melt	LEDPB01			POMC01	POBAT01
Bell, Stone	LEDPB02			POMC01	POBAT01
	PENDANTS Melt, Globe, Mirror Ball, Copper, Stone Spring Press SURFACE Melt, Globe, Mirror Ball, Copper, Stone Spring Press Void TABLE Melt, Globe, Mirror Ball, Copper, Cone Base, Bell Press FLOOR Melt, Globe, Mirror Ball, Copper, Cone Base FIXED CHANDELIERS Melt, Globe, Mirror Ball, Copper (Mini) Melt, Globe, Mirror Ball, Copper (Small) Melt, Globe, Mirror Ball, Copper (Small) Melt, Globe, Mirror Ball, Copper (Small) Melt, Globe, Mirror Ball, Copper (Large) Melt, Globe, Mirror Ball, Copper (Burst)	PENDANTS Melt, Globe, Mirror Ball, Copper, Stone Spring LEDRINGOIT Press LEDRINGOIT SURFACE Melt, Globe, Mirror Ball, Copper, Stone Spring LEDRINGOIT Press LEDRINGOIT Press LEDRINGOIT TABLE Melt, Globe, Mirror Ball, Copper, Cone Base, Bell Press LEDRINGO2A FLOOR Melt, Globe, Mirror Ball, Copper, Cone Base Melt, Globe, Mirror Ball, Copper (Mini) Melt, Globe, Mirror Ball, Copper (Mini) Melt, Globe, Mirror Ball, Copper (Small) Copper (Small) Melt, Globe, Mirror Ball, Copper (Burst) LEDRINGO2A PORTABLES Melt LEDPB01	PENDANTS Melt, Globe, Mirror Ball, Copper, Stone Spring LEDRING01T LEDRING11T Press LEDRING01T LEDRING11T SURFACE Melt, Globe, Mirror Ball, Copper, Stone Spring LEDRING01T LEDRING11T SURFACE Melt, Globe, Mirror Ball, Copper, Stone Spring LEDRING01T LEDRING11T Press LEDRING01T LEDRING11T Press LEDRING01T LEDRING11T Void LEDRING01Y LEDRING11T TABLE Melt, Globe, Mirror Ball, Copper, Cone Base, Bell Press LEDRING02A LEDRING12A FLOOR Melt, Globe, Mirror Ball, Copper, Cone Base Melt, Globe, Mirror Ball, Copper (Mini) Melt, Globe, Mirror Ball, Copper (Mini) Melt, Globe, Mirror Ball, Copper (Mini) Melt, Globe, Mirror Ball, Copper (Small) Copper (Small) Melt, Globe, Mirror Ball, Copper (Mini) Melt, Globe, Mirror Ball, Copper (Small) Copper (Large) Melt, Globe, Mirror Ball, Copper (Burst) LEDRING02A LEDRING12A LEDRING12A	PENDANTS Melt, Globe, Mirror Ball, Copper, Stone Spring LEDRINGOIT LEDRINGIT LEDRIN	PENDANTS Melt, Globe, Mirror Ball, Copper, Stone LEDRINGOIT LED

LIGHTING Technical

LIGHTING SPARES

SKU	DESCRIPTION
LEDRING01T	Tom Dixon CC LED Ring (T) 3000K
LEDRING01Y	Tom Dixon CC LED Ring (Y) 3000K
LEDRING02A	Tom Dixon CV LED Ring 3000K
LEDRING11T	Tom Dixon CC LED Ring (T) 2700K
LEDRING11Y	Tom Dixon CC LED Ring (Y) 2700K
LEDRING12A	Tom Dixon CV LED Ring 2700K
LEDPB01	Tom Dixon Portable LED G4 Bulb 3000K
LEDPB02	Tom Dixon Portable LED Ring 3000K
POBAT01	Tom Dixon Portable Battery
POMC01	Tom Dixon Portable Magnetic Cable 2m
LEDDRIVER01EU	Tom Dixon CC Driver 100-120V EU
LEDCDRIVER01EU	Mini & Small Chandelier Driver 30W EU
LEDCDRIVER02EU	Large Chandelier Driver 75W EU




FURNITURE BY FAMILY

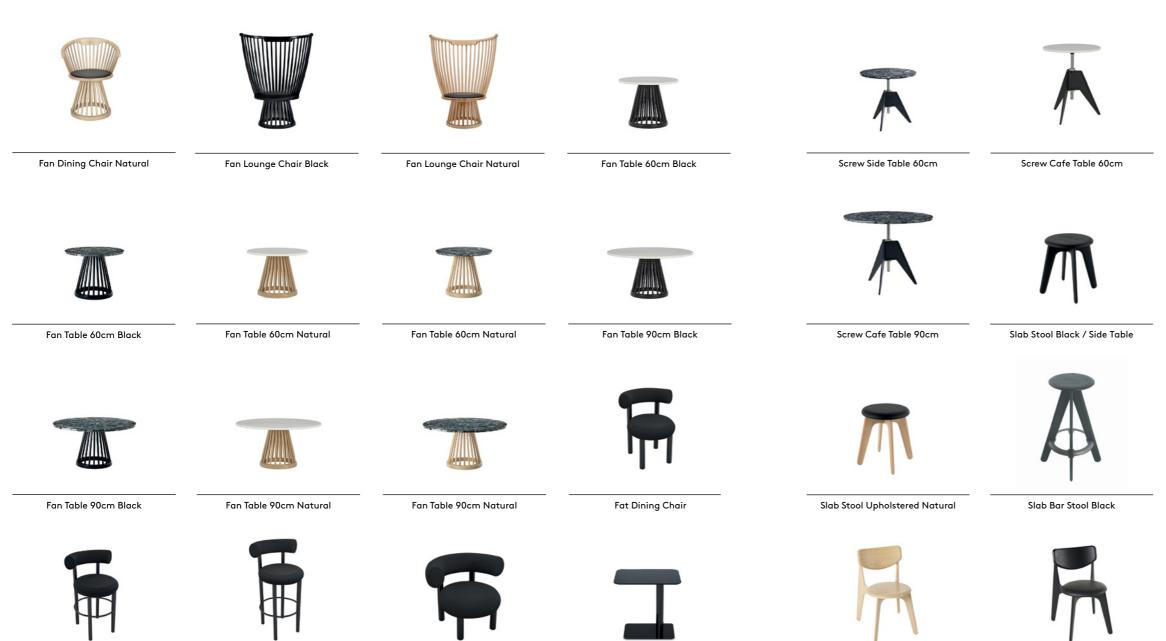
Fat Stool 65cm

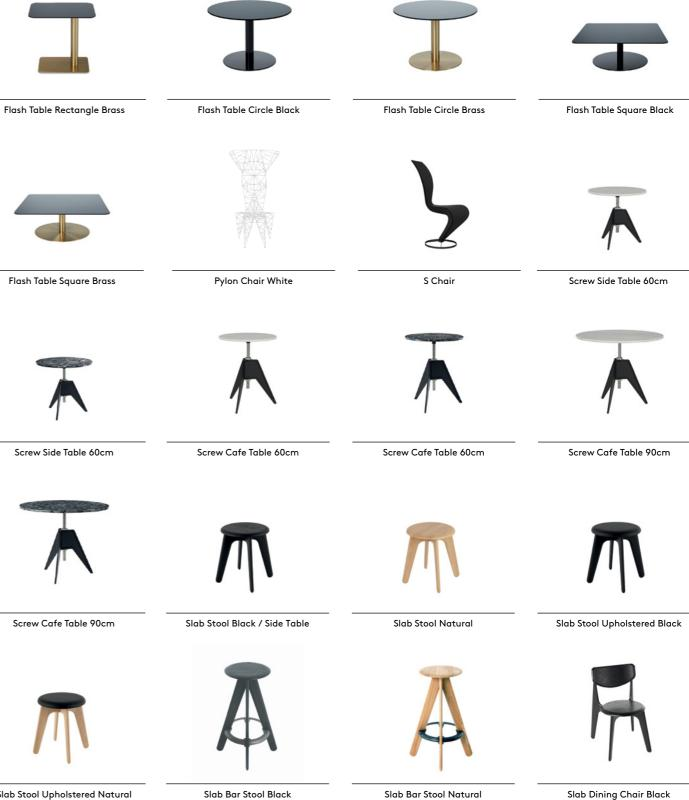
Fat Stool 75cm

Fat Lounge Chair

150







Slab Dining Chair Upholstered Black

151

Slab Dining Chair Upholstered

Slab Desk 120cm Black

Slab Dining Chair Natural

Flash Table Rectangle Black



Slab Desk 120cm Natural



Slab Desk 120cm Fumed



Slab Round Table 90cm Black



Slab Round Table 90cm Natural



Tube High Table 60cm Black



Tube High Table 60cm Black



Tube High Table 60cm Brass



Tube High Table 60cm Brass



Slab Round Table 120cm Black



Slab Round Table 120cm Natural



Slab Table 200cm Black



Slab Table 200cm Natural



Tube High Table 90cm Black



Tube High Table 90cm Black



Tube High Table 90cm Brass



Tube High Table 90cm Brass



Slab Table 240cm Black



Slab Table 240cm Natural



Stone Table Rectangle Pebble



Stone Table Circle Pebble



Tube Wide Table 120cm Black



Tube Wide Table 120cm Black



Wingback Micro Chair



Wingback Chair



Stone Table Square Pebble



Swirl Table Small



Swirl Table Medium



Swirl Table Large



Wingback Ottoman



Tube Dining Table 60cm Black



Tube Dining Table 60cm Black



Tube Dining Table 60cm Brass



Tube Dining Table 60cm Brass



Tube Dining Table 90cm Black



Tube Dining Table 90cm Black



Tube Dining Table 90cm Brass



Tube Dining Table 90cm Brass



FURNITURE Chairs & Stools **FURNITURE** Chairs & Stools

FAN STOOL





Fan is a modern take on the classical Windsor design. A British archetype converted to a contemporary silhouette, creating an exclamation mark in any space with a semitransparent structure that takes up minimal visual mass. Crafted in oak or birch wood and formed from a series of machined wooden spindles, Fan seating features a tapering, conical base and comes with an upholstered leather seat.

Year of Design **Product Weight** 3.80kg

BS 5852 Part 2: 1982 ignition source 5 (UK Sch 1 Part 1) Foam Certification

BLACK

Top Code FAP01BL Top Material Leather, Plywood Top Colour/Finish Black Base Code FAB01BL **Base Material** Solid Birch Base Colour/Finish Black, Matte Lacquered

Service Offer Collection

NATURAL

FAP01BL Top Code **Top Material** Leather, Plywood Top Colour/Finish Black FAB02NA **Base Code** Solid Oak **Base Material** Base Colour/Finish Natural, Matte Lacquered

Service Offer Collection

FAN DINING CHAIR





Fan is a modern take on the classical Windsor design. A British archetype converted to a contemporary silhouette, creating an exclamation mark in any space with a semitransparent structure that takes up minimal visual mass. Crafted in oak or birch wood and formed from a series of machined wooden spindles, Fan seating features a tapering, conical base and comes with an upholstered leather seat.

Year of Design **Product Weight** 8.00kg

BS 5852 Part 2: 1982 ignition source 5 (UK Sch 1 Part 1) Foam Certification

BLACK

FAD01BL Code Solid Birch, Leather, Material

Plywood Colour/Finish Black, Matte Lacquered

Service Offer Collection

NATURAL

Code FAD02NA Material Solid Oak, Leather,

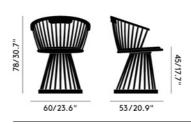
Plywood

Colour/Finish Black, Natural, Matte

Lacquered

Service Offer Collection





FURNITURE Chairs & Stools **FURNITURE** Chairs & Stools

FAN LOUNGE CHAIR





Fan is a modern take on the classical Windsor design. A British archetype converted to a contemporary silhouette, creating an exclamation mark in any space with a semitransparent structure that takes up minimal visual mass. Crafted in ash wood and formed from a series of machined wooden spindles, Fan seating features a tapering, conical base and comes with an upholstered leather seat.

Year of Design

BS 5852 Part 2: 1982 ignition source 5 (UK Sch 1 Part 1) Foam Certification

Product Weight 14.00kg BLACK

Code Material FAC01BL Solid Ash, Leather,

Colour/Finish

Plywood Black, Matte Lacquered

Service Offer

Collection

NATURAL

Code Material FAC01NA Solid Ash, Leather,

Plywood


Colour/Finish

Black, Natural, Matte

Lacquered

Service Offer Collection

PYLON CHAIR



Created on a self-propelled mission to design the world's lightest metal chair, Pylon was made in a small series in Dixon's metal workshop in the early 90's. A celebration of the triangle's simple symmetrical shape, Pylon is lightweight, occasional furniture with lattice work of 3mm diameter steel rod, which is triangulated for maximum strength, an

exercise in pure unadorned structure.

3.20kg

WHITE

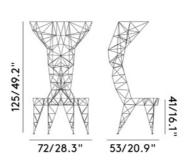
Code Material Colour/Finish PYC01W Steel

White, Gloss Powder Coat

Service Offer Collection

Year of Design **Product Weight**





FURNITURE Chairs & Stools FURNITURE Chairs & Stools

SLAB STOOL / SIDE TABLE







Celebrating the natural beauty of oak, Slab is constructed in angular forms of inviting simplicity. Each piece has generous proportions, solid materiality and is softened with a gentle radius edge. Slab is made from solid oak, sourced from sustainably-managed forests. The surface of the wood is deeply brushed to expose its natural grain. Slab Stool comes with leather seat or unupholstered.

Year of Design 2022 Product Weight 4.00kg

Certification BS EN 16139: 2013 Level 1, BS EN 15372: 2016 Level 2

BLACK

Code Material Colour/Finish SLS01BL Solid Oak, Plywood Black, Brushed, Matte

Lacquered

New

Service Offer

=1

NATURAL

Code Material Colour/Finish SLS01NA Solid Oak, Plywood Natural, Brushed, Matte

Lacquered

Service Offer New





Celebrating the natural beauty of oak, Slab is constructed in angular forms of inviting simplicity. Each piece has generous proportions, solid materiality and is softened with a gentle radius edge. Slab is made from solid oak, sourced from sustainably-managed forests. The surface of the wood is deeply brushed to expose its natural grain. Slab Stool comes with leather seat or unupholstered.

Year of Design 2022 Product Weight 3.60kg

Foam Certification BS 5852 Part 2: 1982 ignition source 5 (UK Sch 1 Part 1)
Certification BS EN 16139: 2013 Level 1

BLACK

Code Material SLSU01BL Solid Oak, Plywood, Leather, Foam Black, Brushed, Matte

Colour/Finish Black, Brushed, Lacquered

Service Offer New

NATURAL

Code Material

SLSU01NA Solid Oak, Plywood, Leather, Foam

Colour/Finish Natural, Brushed, Matte

Lacquered

Service Offer New

44/14.3





FURNITURE Chairs & Stools **FURNITURE** Chairs & Stools

SLAB BAR STOOL





Celebrating the natural beauty of oak, Slab is constructed in angular forms of inviting simplicity. Each piece has generous proportions, solid materiality and is softened with a gentle radius edge. Slab is made from solid oak, sourced from sustainably-managed forests. The surface of the wood is deeply brushed to expose its natural grain.

Year of Design **Product Weight** 8.40kg

Certification BS EN 16139: 2013 Level 1 **BLACK**

Code Material Colour/Finish WOS01BL Solid Oak Black, Brushed, Matte

Lacquered Collection

Service Offer

NATURAL

Code Material Colour/Finish WOS03NA Solid Oak Natural, Matte Lacquered

Service Offer Collection

SLAB DINING CHAIR





Celebrating the natural beauty of oak, Slab is constructed in angular forms of inviting simplicity. Each piece has generous proportions, solid materiality and is softened with a gentle radius edge. Slab is made from solid oak, sourced from sustainably-managed forests. The surface of the wood is deeply brushed to expose its natural grain. Slab Dining Chair comes with leather seat or unupholstered.

Year of Design **Product Weight** 7.00kg

BS EN 16139: 2013 Level 1 Certification

BLACK

Code SLC01BL Solid Oak Material Colour/Finish

Black, Brushed, Matte

Lacquered

Service Offer Collection

NATURAL

Code SLC01NA Material Solid Oak

Colour/Finish Natural, Brushed, Matte

Lacquered

Collection Service Offer





FURNITURE Chairs & Stools

SLAB DINING CHAIR UPHOLSTERED





Celebrating the natural beauty of oak, Slab is constructed in angular forms of inviting simplicity. Each piece has generous proportions, solid materiality and is softened with a gentle radius edge. Slab is made from solid oak, sourced from sustainably-managed forests. The surface of the wood is deeply brushed to expose its natural grain. Slab Dining Chair comes with leather seat or unupholstered.

Year of Design **Product Weight**

Foam Certification Certification

7.00kg

BS 5852 Part 2: 1982 ignition source 5 (UK Sch 1 Part 1)

BS EN 16139: 2013 Level 1

BLACK

Code SLU01BL

Solid Oak, Leather, Material

Foam

Colour/Finish Black, Brushed, Matte

Lacquered

Service Offer Collection

NATURAL

Code

SLU01NA Material Solid Oak, Leather,

Colour/Finish Natural, Black, Brushed,

Matte Lacquered

Service Offer Collection







FURNITURE Tables

FURNITURE Tables

FAN TABLE 60CM

FAN TABLE 60CM





Fan is a modern take on the classical Windsor design. A British archetype converted to a contemporary silhouette, creating an exclamation mark in any space with a semi-transparent structure that takes up minimal visual mass. Crafted in oak or birch wood and formed from a series of machined wooden spindles, Fan tables feature a tapering, conical base and come with a marble table top.

Year of Design Product Weight 2012 18.80kg

Certification BS EN 15372: 2016 Level 2

BLACK BASE, WHITE MARBLE

Top Code
Top Material
Top Colour/Finish
Base Code
Base Material

Marble, Plywood White, Polished FAB01BL Solid Birch Black, Matte Lacquered

TOPT01W

Base Colour/Finish

Service Offer Collection

BLACK BASE, PEBBLE MARBLE

Top Code Top Material Top Colour/Finish Base Code TOPT02PE Marble, Plywood Natural, Polished FAB01BL

Base Material Solid Birch
Base Colour/Finish Black, Matte Lacquered

Service Offer Collection





Fan is a modern take on the classical Windsor design. A British archetype converted to a contemporary silhouette, creating an exclamation mark in any space with a semi-transparent structure that takes up minimal visual mass. Crafted in oak or birch wood and formed from a series of machined wooden spindles, Fan tables feature a tapering, conical base and come with a marble table top.

Year of Design 2012 Product Weight 18.80kg

Certification BS EN 15372: 2016 Level 2

NATURAL BASE, WHITE MARBLE

Top Code
Top Material
Top Colour/Finish
Base Code
Base Material
Base Colour/Finish

TOPT01W
Marble, Plywood
White, Polished
FAB02NA
Solid Oak
Natural, Matte

Lacquered

Service Offer Collection

NATURAL BASE, PEBBLE MARBLE

Top Code Top Material Top Colour/Finish Base Code

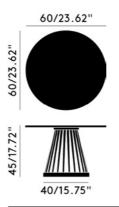
TOPT02PE
Marble, Plywood
sh Natural, Polished
FAB02NA

Base Material Solid Oak
Base Colour/Finish Natural, Matte
Lacquered

Service Offer Collection



40/15.75



FURNITURE Tables

FAN TABLE 90CM

FAN TABLE 90CM





Fan is a modern take on the classical Windsor design. A British archetype converted to a contemporary silhouette, creating an exclamation mark in any space with a semitransparent structure that takes up minimal visual mass. Crafted in oak or birch wood and formed from a series of machined wooden spindles, Fan tables feature a tapering, conical base and come with a marble table top.

Year of Design **Product Weight** 35.80kg

BS EN 15372: 2016 Level 2 Certification

BLACK BASE, WHITE MARBLE

Top Code Top Material Top Colour/Finish **Base Code Base Material**

FAB01BL Solid Birch

Base Colour/Finish

Black, Matte Lacquered

Service Offer

BLACK BASE, PEBBLE MARBLE

Top Code **Top Material** Top Colour/Finish

Base Material Base Colour/Finish

TOPT04W Marble, Plywood White, Polished

Collection

Year of Design **Product Weight** 35.80kg

BS EN 15372: 2016 Level 2 Certification





Fan is a modern take on the classical Windsor design. A British archetype converted to a contemporary silhouette, creating an exclamation mark in any space with a semitransparent structure that takes up minimal visual mass. Crafted in oak or birch wood and formed from a series of machined wooden spindles, Fan tables feature a tapering, conical base and come with a marble table top.

NATURAL BASE, WHITE MARBLE

Top Code **Top Material** Top Colour/Finish **Base Code Base Material** Base Colour/Finish

TOPT04W Marble, Plywood White, Polished FAB02NA Solid Oak Natural, Matte

Lacquered

Service Offer Collection

NATURAL BASE, PEBBLE MARBLE

TOPT03PE Top Code Top Material Marble, Plywood Top Colour/Finish Natural, Polished FAB02NA **Base Code Base Material** Solid Oak Base Colour/Finish

Natural, Matte Lacquered


Collection Service Offer

TOPT03PE Marble, Plywood Natural, Polished FAB01BL **Base Code** Solid Birch

Black, Matte Lacquered

Service Offer Collection

90/35.43" 40/15.75



FLASH TABLE RECTANGLE





In true glam-rock fashion, Flash is part of our continued quest to create an ultra-reflective, theatrical surface which mirrors its surroundings. The tables in the family come in different finishes with a mirrored glass surface. Flash are moody singular statements that can be nested together as a three-tiered multi-level coffee table. Flash Table Rectangle is the tallest table in the family.

Year of Design Product Weight 2009 11.20kg

Certification BS EN 15372: 2016 Level 2

BLACK

Code FLT04BL

Top Material Glass

Top Colour/Finish Base Material Steel

Base Colour/Finish Black, Gloss Powder Coat

Quick Ship

Service Offer

BRASS

172

Code FLT04BR

Top Material Glass
Top Colour/Finish Black, Polished
Base Material Steel
Base Colour/Finish Brass, Brushed, Plated

Service Offer Quick Ship

FLASH TABLE CIRCLE





In true glam-rock fashion, Flash is part of our continued quest to create an ultra-reflective, theatrical surface which mirrors its surroundings. The tables in the family come in different finishes with a mirrored glass surface. Flash are moody singular statements that can be nested together as a three-tiered multi-level coffee table. Flash Table Circle is the mid-height table in the family.

Year of Design 2009 Product Weight 14.70kg

Certification BS EN 15372: 2016 Level 2

BLACK

Code FLT05BL

Top Material Glass

Top Colour/Finish Black, Polished

Base Material Steel

Base Colour/Finish Black, Gloss Powder Coat

Service Offer Quick Ship

BRASS

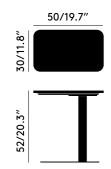
Code FLT05BR

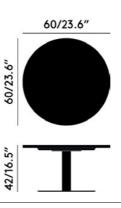
Top Material Glass
Top Colour/Finish Black, Polished

Base Material Steel

Base Colour/Finish Brass, Brushed, Plated

Service Offer Quick Ship





FURNITURE FURNITURE Tables

FLASH TABLE SQUARE



In true glam-rock fashion, Flash is part of our continued quest to create an ultra-reflective, theatrical surface which mirrors its surroundings. The tables in the family come in different finishes with a mirrored glass surface. Flash are moody singular statements that can be nested together as a three-tiered multi-level coffee table. Flash Table Square is the lowest table in the family.

Year of Design **Product Weight** 27.00kg

BS EN 15372: 2016 Level 2 Certification

BLACK

FLT06BL Code Top Material Glass Top Colour/Finish Black, Polished

Base Material Steel Base Colour/Finish Black, Gloss Powder

Coat

Service Offer Quick Ship

BRASS

Code FLT06BR **Top Material** Glass Top Colour/Finish Black, Polished **Base Material**

Steel Base Colour/Finish Brass, Brushed, Plated

Service Offer Quick Ship

SCREW SIDE TABLE 60CM





Inspired by a rotating sculptor's table, Screw uses typical reinforcement details, like a piece of traditional workshop equipment. In a nod to London's industrial past, Screw is also made with materials and processes associated with the Industrial Revolution. Its rotating top on a threaded steel pole allows for adjustable height, while being sturdy and durable.

Year of Design **Product Weight** 28.00kg

BS EN 15372: 2016 Level 2 Certification

BLACK BASE, WHITE MARBLE

Top Code TOPT01W **Top Material** Marble, Plywood White, Polished Top Colour/Finish SCB04

Base Code Base Material

Cast Iron, Steel Base Colour/Finish Black, Chrome, Matte

Powder Coated

Tables

Service Offer Collection

BLACK BASE, PEBBLE MARBLE

Top Code Top Material Top Colour/Finish

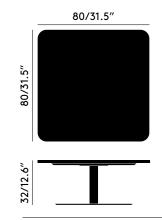
TOPT02PE Marble, Plywood Natural, Polished

SCB04 **Base Code Base Material**

Cast Iron, Steel Base Colour/Finish Black, Chrome, Matte

Powder Coated

Collection Service Offer





FURNITURE FURNITURE Tables

SCREW CAFE TABLE 60CM



Inspired by a rotating sculptor's table, Screw uses typical reinforcement details, like a piece of traditional workshop equipment. In a nod to London's industrial past, Screw is also made with materials and processes associated with the Industrial Revolution. Its rotating top on a threaded steel pole allows for adjustable height, while being sturdy and durable.

Year of Design **Product Weight** 33.00kg

Certification BS EN 15372: 2016 Level 2

BLACK BASE, WHITE MARBLE

Top Code TOPT01W Top Material Marble, Plywood Top Colour/Finish White, Polished SCB03 **Base Code Base Material** Cast Iron, Steel Base Colour/Finish Black, Chrome, Matte **Powder Coated**

Collection

BLACK BASE, PEBBLE MARBLE

Service Offer

176

Top Code TOPT02PE Top Material Marble, Plywood Top Colour/Finish Natural, Polished SCB03 **Base Code Base Material** Cast Iron, Steel Base Colour/Finish Black, Chrome, Matte **Powder Coated** Service Offer Collection

SCREW CAFE TABLE 90CM





Inspired by a rotating sculptor's table, Screw uses typical reinforcement details, like a piece of traditional workshop equipment. In a nod to London's industrial past, Screw is also made with materials and processes associated with the Industrial Revolution. Its rotating top on a threaded steel pole allows for adjustable height, while being sturdy and durable.

Year of Design 2007 **Product Weight** 50.00kg

BS EN 15372: 2016 Level 2 Certification

BLACK BASE, WHITE MARBLE

Top Code TOPT04W **Top Material** Marble, Plywood White, Polished Top Colour/Finish SCB03 **Base Code Base Material** Cast Iron, Steel Base Colour/Finish Black, Chrome, Matte

Powder Coated

Tables

Service Offer Collection


BLACK BASE, PEBBLE MARBLE


TOPT03PE Top Code Top Material Marble, Plywood Top Colour/Finish Natural, Polished SCB03 **Base Code**

Cast Iron, Steel **Base Material** Base Colour/Finish Black, Chrome, Matte

Powder Coated

Collection Service Offer





FURNITURE FURNITURE Tables Tables

SLAB DESK 120CM



Celebrating the natural beauty of oak, Slab is constructed in angular forms of inviting simplicity. Each piece has generous proportions, solid materiality and is softened with a gently radius edge. Slab is made from solid oak, left unbrushed for a smooth writing surface. For Slab Desk the traditional inkwell is turned into a cable management hole and a groove for stationery.

Year of Design **Product Weight**

10.00kg

BLACK

Code SLD01BL Top Material Solid Oak Top Colour/Finish Black, Matte Lacquered

Base Material

Solid Oak Base Colour/Finish Black, Matte Lacquered

Collection

Service Offer

NATURAL

Code SLD01NA Top Material Solid Oak Top Colour/Finish Natural, Matte Lacquered

Solid Oak **Base Material** Base Colour/Finish Natural, Matte Lacquered

Service Offer Collection

FUMED

Code Top Material Top Colour/Finish

Lacquered Solid Oak

SLD01FU

Solid Oak

Brown, Matte

Base Colour/Finish Brown, Matte Lacquered

Service Offer Collection

SLAB ROUND TABLE 90CM





Celebrating the natural beauty of oak, Slab is constructed in angular forms of inviting simplicity. Each piece has generous proportions, solid materiality and is softened with a gentle radius edge. Slab is made from solid oak, sourced from sustainably managed forests. The surface of the wood is deeply brushed to expose its natural grain. Slab tables come in different shapes and sizes.

Year of Design Year of Re-Design **Product Weight**

BS EN 15372: 2016 Level 2 Certification

2010

2022

16.40kg

BLACK

Code **Top Material** Top Colour/Finish

SLRT01BL Solid Oak Black, Brushed, Matte

Lacquered **Base Material**

Solid Oak Base Colour/Finish Black, Brushed, Matte

Lacquered

Service Offer New

NATURAL

Code Top Material Top Colour/Finish SLRT01NA Solid Oak Natural, Brushed, Matte Lacquered


Base Material Base Colour/Finish

Solid Oak Natural, Brushed,

Matte Lacquered

Service Offer New

120/47.2"



FURNITURE Tables

SLAB ROUND TABLE 120CM



Celebrating the natural beauty of oak, Slab is constructed in angular forms of inviting simplicity. Each piece has generous proportions, solid materiality and is softened with a gentle radius edge. Slab is made from solid oak, sourced from sustainably managed forests. The surface of the wood is deeply brushed to expose its natural grain. Slab tables come in different shapes and sizes.

Year of Design Year of Re-Design **Product Weight** Certification

2010 2022 28.20kg BS EN 15372: 2016 Level 2 **BLACK**

Code Top Material Top Colour/Finish

Black, Brushed, Matte Lacquered

Base Material Base Colour/Finish Solid Oak Black, Brushed, Matte

Lacquered

SLRT02BL

Solid Oak

Service Offer

NATURAL

Code **Top Material** Top Colour/Finish SLRT02NA Solid Oak Natural, Brushed, Matte Lacquered

Base Material Base Colour/Finish

Service Offer

Solid Oak Natural, Brushed,

New

Matte Lacquered

SLAB TABLE 200CM





Celebrating the natural beauty of oak, Slab is constructed in angular forms of inviting simplicity. Each piece has generous proportions, solid materiality and is softened with a gentle radius edge. Slab is made from solid oak, sourced from sustainably managed forests. The surface of the wood is deeply brushed to expose its natural grain. Slab tables come in different shapes and sizes.

Year of Design 2006 **Product Weight** 55.00kg

BS EN 15372: 2016 Level 2 Certification

BLACK

Code **Top Material** Top Colour/Finish

WOT10BL-M1 Solid Oak Black, Brushed, Matte

Lacquered **Base Material** Solid Oak Base Colour/Finish

Black, Brushed, Matte

Lacquered

Service Offer Collection

NATURAL

Code Top Material Top Colour/Finish

WOT10NA-M1 Solid Oak Natural, Brushed, Matte Lacquered

Base Material Base Colour/Finish

Solid Oak Natural, Brushed, Matte Lacquered

Service Offer Collection

120/47.2"





SLAB TABLE 240CM





Celebrating the natural beauty of oak, Slab is constructed in angular forms of inviting simplicity. Each piece has generous proportions, solid materiality and is softened with a gentle radius edge. Slab is made from solid oak, sourced from sustainably managed forests. The surface of the wood is deeply brushed to expose its natural grain. Slab tables come in different shapes and sizes.

Year of Design **Product Weight** 70.00kg BS EN 15372: 2016 Level 2

Certification

BLACK

Code Top Material Top Colour/Finish

WOT11BL-M1 Solid Oak Black, Brushed, Matte Lacquered

Base Material Base Colour/Finish

Solid Oak Black, Brushed, Matte

Lacquered

Service Offer

Collection

NATURAL

Code **Top Material** Top Colour/Finish

Base Material

WOT11NA-M1 Solid Oak Natural, Brushed, Matte Lacquered Solid Oak

Natural, Brushed, Matte Lacquered

Base Colour/Finish

Service Offer Collection STONE TABLE RECTANGLE



A set of three crisp and smartly detailed side tables available in square, circle and rectangle designs. Stone Tables are available with a glossy black base and a stone top made of colourful marble mined from the Shandong and Fujian provinces of China. The pattern of the natural marble is due to the crustal movement changes in the process of lava extrusion, developed over millions of years.

Year of Design 2019 15.10kg **Product Weight**

BLACK BASE, PEBBLE MARBLE

STPE01BL Code

Top Material Top Colour/Finish **Base Material**

Marble, Plywood Black Pebble, Polished

Base Colour/Finish Black, Gloss Powder

Coat

Service Offer Collection

240/94.5"

50/19.7"

STONE TABLE CIRCLE



A set of three crisp and smartly detailed side tables available in square, circle and rectangle designs. Stone Tables are available with a glossy black base and a stone top made of colourful marble mined from the Shandong and Fujian provinces of China. The pattern of the natural marble is due to the crustal movement changes in the process of lava extrusion, developed over millions of years.

Year of Design 21.80kg **Product Weight**

BLACK BASE, PEBBLE MARBLE

STPE02BL Code

Top Material Top Colour/Finish **Base Material**

Marble, Plywood Black Pebble, Polished Steel

Base Colour/Finish Black, Gloss Powder

Coat

Service Offer Collection

STONE TABLE SQUARE



A set of three crisp and smartly detailed side tables available in square, circle and rectangle designs. Stone Tables are available with a glossy black base and a stone top made of colourful marble mined from the Shandong and Fujian provinces of China. The pattern of the natural marble is due to the crustal movement changes in the process of lava extrusion, developed over millions of years.

Year of Design 2019 45.20kg **Product Weight**

BLACK BASE, PEBBLE MARBLE

Code

STPE03BL

Top Material Top Colour/Finish **Base Material**

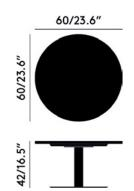
Marble, Plywood Black Pebble, Polished

Base Colour/Finish

Black, Gloss Powder

Coat

Service Offer Collection



80/31.5"

SWIRL TABLE SMALL



Made from powdered residue from the marble industry, mixed with pigment and resin, Swirl is a series of stacked, geometric blocks that create functional sculptures. Due to the nature of the pigmentation and pouring process, each piece features a unique swirled pattern. Substantial in weight, smooth in texture and bold in pattern, Swirl will inject a fresh pop sensibility into any setting.

Year of Design

25.26kg **Product Weight**

MULTI

Code SWST01

Top Material Top Colour/Finish **Base Material** Base Colour/Finish

Blue, Polished Marble Powder, Resin Black, White, Polished

Marble Powder, Resin

Service Offer Collection





Made from powdered residue from the marble industry, mixed with pigment and resin, Swirl is a series of stacked, geometric blocks that create functional sculptures. Due to the nature of the pigmentation and pouring process, each piece features a unique swirled pattern. Substantial in weight, smooth in texture and bold in pattern, Swirl will inject a fresh pop sensibility into any setting.

2019 Year of Design **Product Weight** 26.00kg MULTI

SWST02-M1 Code

Top Material Top Colour/Finish **Base Material** Base Colour/Finish Marble Powder, Resin Multi, Polished Marble Powder, Resin White, Black, Polished

Service Offer Collection

27/10.6"



SWIRL TABLE LARGE



Made from powdered residue from the marble industry, mixed with pigment and resin, Swirl is a series of stacked, geometric blocks that create functional sculptures. Due to the nature of the pigmentation and pouring process, each piece features a unique swirled pattern. Substantial in weight, smooth in texture and bold in pattern, Swirl will inject a fresh pop sensibility into any setting.

Year of Design Product Weight

ign 2019 eight 30.60kg MULTI

Code

Top Material
Top Colour/Finish
Base Material
Base Colour/Finish

Marble Powder, Resin White, Black, Polished Marble Powder, Resin White, Black, Polished

SWST03-M1

Service Offer Collection

TUBE DINING TABLE 60CM





Reductionist in form, Tube features a striking table base made from brass plated or gloss black powder coated tubing that supports a round table top to create a simple, sleek table for all occasions. The collection includes varying tube sizes and table tops in white or pebble marble.

Year of Design Product Weight 2017 33.40kg

Certification BS EN 15372: 2016 Level 2

BLACK BASE, WHITE MARBLE

Top CodeTOPT01WTop MaterialMarble, PlywoodTop Colour/FinishWhite, PolishedBase CodeTUB03BL

Base Material Steel
Base Colour/Finish Black, Gloss Powder

Coat

Service Offer Collection

BLACK BASE, PEBBLE MARBLE

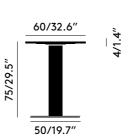
Top CodeTOPT02PETop MaterialMarble, PlywoodTop Colour/FinishNatural, PolishedBase CodeTUB03BLBase MaterialSteel

Base Colour/Finish Black, Gloss Powder

Coat

Service Offer Collection





TUBE DINING TABLE 60CM





Reductionist in form, Tube features a striking table base made from brass plated or gloss black powder coated tubing that supports a round table top to create a simple, sleek table for all occasions. The collection includes varying tube sizes and table tops in white or pebble marble.

Year of Design Product Weight 2017 33.40ka

Certification

33.40kg BS EN 15372: 2016 Level 2 BRASS BASE, WHITE MARBLE

Top Code Top Material Top Colour/Finish Base Code

Marble, Plywood White, Polished TUB03BR Steel Brass, Brushed,

Lacquered

TOPT01W

Base Material Base Colour/Finish

Service Offer Collection

BRASS BASE, PEBBLE MARBLE

Top Code
Top Material
Top Colour/Finish

190

TOPT02PE Marble, Plywood Natural, Polished TUB03BR

Base CodeTUB03BRBase MaterialSteelBase Colour/FinishBrass, Brushed,

Lacquered

Service Offer Collection

TUBE DINING TABLE 90CM





Reductionist in form, Tube features a striking table base made from brass plated or gloss black powder coated tubing that supports a round table top to create a simple, sleek table for all occasions. The collection includes varying tube sizes and table tops in white or pebble marble.

Year of Design Product Weight 2017 50.40kg

Certification BS EN 15372: 2016 Level 2

BLACK BASE, WHITE MARBLE

Top CodeTOPT04WTop MaterialMarble, PlywoodTop Colour/FinishWhite, PolishedBase CodeTUB03BL

Base Material Steel
Base Colour/Finish Black, Gloss Powder

Coat

Service Offer Collection

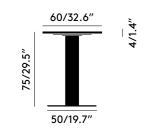
BLACK BASE, PEBBLE MARBLE

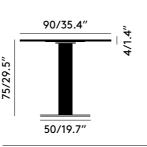
Top Code TOPT03PE
Top Material Marble, Plywood
Top Colour/Finish Natural, Polished
Base Code TUB03BL
Base Material Steel

Base Colour/Finish Black, Gloss Powder

Coat

Service Offer Collection





TUBE DINING TABLE 90CM



Reductionist in form, Tube features a striking table base made from brass plated or gloss black powder coated tubing that supports a round table top to create a simple, sleek table for all occasions. The collection includes varying tube sizes and table tops in white or pebble marble.

Year of Design Product Weight 2017 50.40kg

Certification BS EN 15372: 2016 Level 2

BRASS BASE, WHITE MARBLE

Top Code TOPT04W
Top Material Marble, Plywood
Top Colour/Finish White, Polished
Base Code TUB03BR
Base Material Steel
Base Colour/Finish Brass, Brushed,
Lacquered

Service Offer Collection

BRASS BASE, PEBBLE MARBLE

Service Offer

Top Code TOPT03PE
Top Material Marble, Plywood
Top Colour/Finish Natural, Polished
Base Code TUB03BR
Base Material Steel
Base Colour/Finish Brass, Brushed,
Lacquered

Collection

TUBE HIGH TABLE 60CM



Reductionist in form, Tube features a striking table base made from brass plated or gloss black powder coated tubing that supports a round table top to create a simple, sleek table for all occasions. The collection includes varying tube sizes and table tops in white or pebble marble.

Year of Design 2019 Product Weight 35.50kg

Certification BS EN 15372: 2016 Level 2

BLACK BASE, WHITE MARBLE

Top Code TOPT01W
Top Material Marble, Plywood
Top Colour/Finish White, Polished
Base Code TUB04BL
Base Material Steel

Base Colour/Finish Black, Gloss Powder

Coat

Service Offer Collection

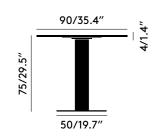
BLACK BASE, PEBBLE MARBLE

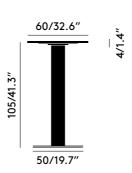
Top Code TOPT02PE
Top Material Marble, Plywood
Top Colour/Finish Natural, Polished
Base Code TUB04BL
Base Material Steel

Base Colour/Finish Black, Gloss Powder

Coat

Service Offer Collection





TUBE HIGH TABLE 60CM



Reductionist in form, Tube features a striking table base made from brass plated or gloss black powder coated tubing that supports a round table top to create a simple, sleek table for all occasions. The collection includes varying tube sizes and table tops in white or pebble marble.

Year of Design Product Weight 2019 35.50kg

Certification BS EN 15372: 2016 Level 2



BRASS BASE, WHITE MARBLE

Top Code TOPT01W
Top Material Marble, Plywood
Top Colour/Finish White, Polished
Base Code TUB04BR
Base Material Steel
Base Colour/Finish Brass, Brushed,
Lacquered

Collection

Collection

BRASS BASE, PEBBLE MARBLE

Service Offer

Service Offer

Top Code TOPT02PE
Top Material Marble, Plywood
Top Colour/Finish Natural, Polished
Base Code TUB04BR
Base Material Steel
Base Colour/Finish Brass, Brushed,
Lacquered

TUBE HIGH TABLE 90CM





Reductionist in form, Tube features a striking table base made from brass plated or gloss black powder coated tubing that supports a round table top to create a simple, sleek table for all occasions. The collection includes varying tube sizes and table tops in white or pebble marble.

Year of Design 2019 Product Weight 52.30kg

Certification BS EN 15372: 2016 Level 2

BLACK BASE, WHITE MARBLE

Top Code TOPT04W

Top Material Marble, Plywood

Top Colour/Finish White, Polished

Base Code TUB04BL

Base Material Steel

Base Colour/Finish Black, Gloss Powder

Coat

Service Offer Collection

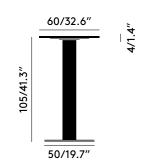
BLACK BASE, PEBBLE MARBLE

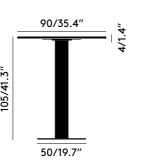
Top Code TOPT03PE
Top Material Marble, Plywood
Top Colour/Finish Natural, Polished
Base Code TUB04BL
Base Material Steel

Base Colour/Finish Black, Gloss Powder

Coat

Service Offer Collection





TUBE HIGH TABLE 90CM





Reductionist in form, Tube features a striking table base made from brass plated or gloss black powder coated tubing that supports a round table top to create a simple, sleek table for all occasions. The collection includes varying tube sizes and table tops in white or pebble marble.

Year of Design Product Weight 2019

Certification

52.30kg BS EN 15372: 2016 Level 2

BRASS BASE, WHITE MARBLE

Top Code TOPT04W
Top Material Marble, Plywood
Top Colour/Finish White, Polished
Base Code TUB04BR
Base Material Steel
Base Colour/Finish Brass, Brushed,

Lacquered
Service Offer Collection

BRASS BASE, PEBBLE MARBLE

Top Code TOPT03PE
Top Material Marble, Plywood
Top Colour/Finish Natural, Polished
Base Code TUB04BR
Base Material Steel
Base Colour/Finish Brass, Brushed,
Lacquered

Service Offer Collection

196

TUBE WIDE TABLE 120CM





Reductionist in form, Tube features a striking table base made from brass plated or gloss black powder coated tubing that supports a round table top to create a simple, sleek table for all occasions. The collection includes varying tube sizes and table tops in white or pebble marble.

Year of Design 2019 Product Weight 118.00kg

Certification BS EN 15372: 2016 Level 2

BLACK BASE, WHITE MARBLE

Top Code TOPT05W

Top Material Marble, Plywood

Top Colour/Finish White, Polished

Base Code TUB02BL

Base Material Steel

Base Colour/Finish Black, Gloss Powder

Coat

Service Offer Collection

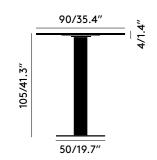
BLACK BASE, PEBBLE MARBLE

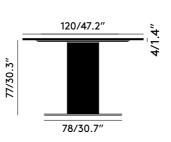
Top Code TOPT01PE
Top Material Marble, Plywood
Top Colour/Finish Natural, Polished
Base Code TUB02BL
Base Material Steel

Base Colour/Finish Black, Gloss Powder

Coat

Service Offer Collection







FURNITURE Upholstery **FURNITURE** Upholstery

BIRD CHAISE



The rare and unusual furniture typology of the rocking chaise-longue is explored here in a monolithic form, carefully balanced to encourage a gentle rocking motion with its soft curves and reduced silhouette. The Bird Chaise is a bold sculptural statement that is destined to bring unexpected colour and shape, movement and comfort into any space.

1990 Year of Design 40kg **Product Weight**

Fabric, Foam, Plywood, Steel Material Foam Certification BS 5852 Part 2: 1982 ignition source

5 (UK Sch 1 Part 1) BS EN 16139: 2013 Level 1

Certification Fabric Consumption 3.6m Leather Consumption 7.31sqm

COLLECTION FABRICS

How to order

Item code + Fabric code + Fabric colour code + Leg colour code eg: WBC04HE0130BL

Item Code BIRDCH01

Fabric Code

Kvadrat Hero 2 - HE

Kadrat Melange Nap - MN Kvadrat Divina Melange 3 - DI Kvadrat Hallingdal 65 - HA Febrik Gentle 2 - GE

Sahco Elle - EL

Fabric Colour Code

For colour codes see Upholstery Guide

Service Offer Tailor Made

TAILOR MADE FABRIC AND LEATHER

How to order

Please see Upholstery Guide

Tailor Made Fabric Code

BIRDCH01TMF

Tailor Made Leather Code

BIRDCH01TML

Service Offer Tailor Made

50/19.7" 166/65.4"

FAT QUICKSHIP







The Fat Dining, Fat Lounge Chair and Fat Stool 75cm are part of the Quickship program, which are upholstered in Kvadrat Hallingdal 65 (0190) and available for immediate delivery.

Year of Design 2018

Material Fabric, Foam, Plywood, MDF, Steel

Foam Certification BS 5852 Part 2: 1982 ignition source 5 (UK Sch 1 Part 1)

Fabric Certification BS 5852: Clause 11: 2006 (2011) source 5 Certification

BS EN 16139: 2013 Level 1

DINING CHAIR

Code FATDC01HA0190BL

Fabric Colour Black (0190) Fabric Type Hallingdal 65 **Leg Colour** Black Leg Finish Gloss

Service Offer Quick Ship

LOUNGE CHAIR

FATLC01HA0190BL

Fabric Colour Black (0190) Fabric Type Hallingdal 65 Black Leg Colour

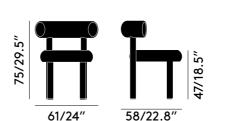
Leg Finish Gloss Service Offer Quick Ship

STOOL 75CM

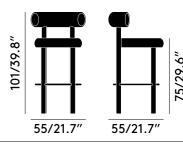
Code FATS01HA0190BL

Fabric Colour Black (0190) Fabric Type Hallingdal 65 Leg Colour Black

Leg Finish Gloss Service Offer Quick Ship







FAT DINING CHAIR



Fat is designed to hug the body and allow for multiple sitting positions. The extreme simplicity of the components is a testament to form following function, whilst maintaining a humorous silhouette. Quite a balancing act! Fat is made from moulded foam, wrapped in upholstery by experienced craftsmen, and comes with metal legs in high gloss black lacquer.

Year of Design 2018 **Product Weight**

Glide - Ackurat part no SF458M816S Spares Material Fabric, Foam, Plywood, MDF, Steel Foam Certification BS 5852 Part 2: 1982 ignition source

5 (UK Sch 1 Part 1) Certification BS EN 16139: 2013 Level 1

Fabric Consumption 1.2m Leather Consumption 2sqm



COLLECTION FABRICS

How to order

Item code + Fabric code + Fabric colour code + Leg colour code eg: WBC04HE0130BL

Item Code FATDC01

Fabric Code

Kvadrat Hero 2 - HE Kvadrat Melange Nap - MN Kvadrat Divina Melange 3 - DI Kvadrat Hallingdal 65 - HA Febrik Gentle 2 - GE Sahco Elle - EL

Fabric Colour Code

For colour codes see Upholstery Guide

Leg Colour Code Black - BL

Service Offer Collection

TAILOR MADE FABRIC AND LEATHER

Please see Upholstery Guide

Tailor Made Fabric Code

FATDC01BLTMF

Tailor Made Leather Code

FATDC01BLTML

Leg Colour Code Black - BL

Service Offer

Tailor Made

FAT STOOL 65CM

FURNITURE



Fat is designed to hug the body and allow for multiple sitting positions. The extreme simplicity of the components is a testament to form following function, whilst maintaining a humorous silhouette. Quite a balancing act! Fat is made from moulded foam, wrapped in upholstery by experienced craftsmen, and comes with metal legs in high gloss black lacquer.

Year of Design 2019 **Product Weight** 13kg

Glide - Ackurat part no SF357M816S Spares Material Fabric, Foam, Plywood, MDF, Steel Foam Certification BS 5852 Part 2: 1982 ignition source 5 (UK Sch 1 Part 1)

BS EN 16139: 2013 Level 1 Certification

Fabric Consumption Leather Consumption 1.8sqm

COLLECTION FABRICS

How to order

Item code + Fabric code + Fabric colour code + Leg colour code eg: WBC04HE0130BL

Item Code FATS02

Fabric Code

Kvadrat Hero 2 - HE

Kvadrat Melange Nap - MN Kvadrat Divina Melange 3 - DI Kvadrat Hallingdal 65 - HA Febrik Gentle 2 - GE

Sahco Elle - EL

Fabric Colour Code

For colour codes see Upholstery Guide

Leg Colour Code Black - BL

Service Offer Collection

TAILOR MADE FABRIC AND LEATHER

How to order

Please see Upholstery Guide

Tailor Made Fabric Code

FATS02BLTMF

Tailor Made Leather Code FATS02BLTML

Leg Colour Code

Black - BL

Service Offer Tailor Made

FAT STOOL 75CM



Fat is designed to hug the body and allow for multiple sitting positions. The extreme simplicity of the components is a testament to form following function, whilst maintaining a humorous silhouette. Quite a balancing act! Fat is made from moulded foam, wrapped in upholstery by experienced craftsmen, and comes with metal legs in high gloss black lacquer.

2019 Year of Design **Product Weight**

Glide - Ackurat part no SF357M816S Spares Material Fabric, Foam, Plywood, MDF, Steel Foam Certification BS 5852 Part 2: 1982 ignition source

5 (UK Sch 1 Part 1) BS EN 16139: 2013 Level 1 Certification

Fabric Consumption 1m Leather Consumption 1.8sqm



COLLECTION FABRICS

How to order

Item code + Fabric code + Fabric colour code + Leg colour code eg: WBC04HE0130BL

Item Code FATS01

Fabric Code

Kvadrat Hero 2 - HE Kvadrat Melange Nap - MN Kvadrat Divina Melange 3 - DI Kvadrat Hallingdal 65 - HA Febrik Gentle 2 - GE Sahco Elle - EL

Fabric Colour Code

For colour codes see Upholstery Guide

Leg Colour Code Black - BL

Service Offer Collection

TAILOR MADE FABRIC AND LEATHER

Please see Upholstery Guide

Tailor Made Fabric Code

FATS01BLTMF

Tailor Made Leather Code FATS01BLTML

Leg Colour Code Black - BL

Service Offer Tailor Made

FAT LOUNGE CHAIR



Fat is designed to hug the body and allow for multiple sitting positions. The extreme simplicity of the components is a testament to form following function, whilst maintaining a humorous silhouette. Quite a balancing act! Fat is made from moulded foam, wrapped in upholstery by experienced craftsmen, and comes with metal legs in high gloss black lacquer.

Year of Design 2018 **Product Weight** 19kg

Glide - Ackurat part no SF458M816S Spares Material Fabric, Foam, Plywood, MDF, Steel Foam Certification BS 5852 Part 2: 1982 ignition source 5 (UK Sch 1 Part 1)

BS EN 16139: 2013 Level 1 Certification

Fabric Consumption Leather Consumption 2.65sqm

COLLECTION FABRICS

How to order

Item code + Fabric code + Fabric colour code + Leg colour code eg: WBC04HE0130BL

Item Code FATLC01

Fabric Code

Kvadrat Hero 2 - HE

Kvadrat Melange Nap - MN Kvadrat Divina Melange 3 - DI Kvadrat Hallingdal 65 - HA

Febrik Gentle 2 - GE Sahco Elle - EL

Fabric Colour Code

For colour codes see Upholstery Guide

Leg Colour Code

Black - BL

Service Offer Collection

TAILOR MADE FABRIC AND LEATHER

How to order

Please see Upholstery Guide

Tailor Made Fabric Code

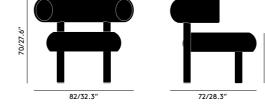
FATLC01BLTMF

Tailor Made Leather Code FATLC01BLTML

Leg Colour Code

Black - BL

Service Offer Tailor Made



FURNITURE Upholstery **FURNITURE** Upholstery

S CHAIR



Born in Dixon's 80's London workshop, the S Chair has been re-engineered with the form now moulded in an industrial hard/soft foam with a pure wool cover. The instantly recognisable serpentine curves are more comfortable and ergonomically active than ever. It sits proudly on its steering-wheel inspired cast iron base, presenting itself with an overall striking pop-art silhouette.

Year of Design 2017 7.5kg **Product Weight**

Fabric, Foam, Cast Iron Material

BS 5852 Part 2: 1982 ignition source Foam Certification

5 (UK Sch 1 Part 1)

Fabric Consumption 1.7m Leather Consumption 2.61sqm

COLLECTION FABRICS

How to order

Item code + Fabric code + Fabric colour code + Leg colour code eg: WBC04HE0130BL

Item Code

S-CHAI01

Fabric Code

Kvadrat Hero 2 - HE

Kvadrat Melange Nap - MN Kvadrat Divina Melange 3 - DI Kvadrat Hallingdal 65 - HA Febrik Gentle 2 - GE

Sahco Elle - EL

Fabric Colour Code

For colour codes see Upholstery Guide

Service Offer Tailor Made

TAILOR MADE FABRIC AND LEATHER

How to order

Please see Upholstery Guide

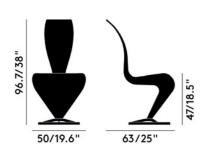
Tailor Made Fabric Code

S-CHAI01TMF

Tailor Made Leather Code

S-CHAI01TML

Service Offer Tailor Made



WINGBACK QUICKSHIP





The Wingback Chair and Wingback Micro Chair are part of the Quickship program, which are upholstered in Kvadrat Febrik Gentle 2 (0193) and available for immediate delivery.

Year of Design 2007

Material Fabric, Foam, Oak, Steel

Foam Certification BS 5852 Part 2: 1982 ignition source 5 (UK Sch 1 Part 1) **Fabric Certification** BS 5852: Part 1 1979 (UK Sch 4 Part 1, Sch 5 Part 1)

BS EN 16139: 2013 Level 1/2 Certification

CHAIR

Code WBC04GE0193BL

Fabric Colour Black (0193) Fabric Type Gentle 2 Leg Colour Black Leg Finish Matt

Service Offer Quick Ship

MICRO CHAIR

WBC05GE0193BL

Fabric Colour Black (0193) Fabric Type Gentle 2 Leg Colour Black Leg Finish Matt

Service Offer Quick Ship



FURNITURE Upholstery FURNITURE Upholstery

WINGBACK MICRO CHAIR



Wingback is a nod to 17th century English wingback and balloon back archetypes, rethought and updated for the 21st century. Its recognisable silhouette with expressive sweeping curves is formed through a hard sculptural foam shell, concealing a steel frame with a modelled plywood base. It is then covered with cut foam and given a pocket-sprung seat cushion for maximum comfort.

Year of Design 2007 Product Weight 29kg

Material Fabric, Foam, Oak, Steel

Foam Certification BS 5852 Part 2: 1982 ignition source

5 (UK Sch 1 Part 1)

Certification BS EN 16139: 2013 Level 1

Fabric Consumption 2.8m Leather Consumption 5.5sqm

73/28.7"

COLLECTION FABRICS

How to order

Item code + Fabric code + Fabric colour code + Leg colour code eg: WBC04HE0130BL

Item Code WBC05

Fabric Code

Kvadrat Hero 2 - HE

Kvadrat Diving Melange 3 - 1

Kvadrat Divina Melange 3 - DI Kvadrat Hallingdal 65 - HA

Febrik Gentle 2 - GE

Sahco Elle - EL

Fabric Colour Code

For colour codes see Upholstery Guide

Leg Colour Code Black - BL

Service Offer Collection

TAILOR MADE FABRIC AND LEATHER

How to order

Please see Upholstery Guide

Tailor Made Fabric Code

WBC05BLTMF

Tailor Made Leather Code

WBC05BLTML

Leg Colour Code

Service Offer Tailor Made

WINGBACK CHAIR



Wingback is a nod to 17th century English wingback and balloon back archetypes, rethought and updated for the 21st century. Its recognisable silhouette with expressive sweeping curves is formed through a hard sculptural foam shell, concealing a steel frame with a modelled plywood base. It is then covered with cut foam and given a pocket-sprung seat cushion for maximum comfort.

Year of Design 2007 Product Weight 34kg

MaterialFabric, Foam, Oak, SteelFoam CertificationBS 5852 Part 2: 1982 ignition source

5 (UK Sch 1 Part 1) BS EN 16139: 2013 Level 2

Certification BS EN 16139: 2013 Level 2 Fabric Consumption 4.2m

Fabric Consumption 4.2m

Leather Consumption 10sqm

COLLECTION FABRICS

How to order

Item code + Fabric code + Fabric colour code + Leg colour code eg: WBC04HE0130BL

Item Code WBC04

Fabric Code

Kvadrat Hero 2 - HE

Kvadrat Melange Nap - MN Kvadrat Divina Melange 3 - DI Kvadrat Hallingdal 65 - HA

Febrik Gentle 2 - GE

Sahco Elle - EL

Fabric Colour Code

For colour codes see Upholstery Guide

Leg Colour Code Black - BL

Service Offer Collection

TAILOR MADE FABRIC AND LEATHER

How to order

Please see Upholstery Guide

Tailor Made Fabric Code

WBC04BLTMF

Tailor Made Leather Code

WBC04BLTML

Leg Colour Code

Black - BL

Service Offer Tailor Made



FURNITURE Upholstery

WINGBACK OTTOMAN



Wingback is a nod to 17th century English wingback and balloon back archetypes, rethought and updated for the 21st century. Fully upholstered and a functional sculpture on its own, Wingback Ottoman is the perfect companion to the Wingback chairs.

Year of Design 2007 Product Weight 9kg

Material Fabric, Foam, Oak, Steel

Foam Certification BS 5852 Part 2: 1982 ignition source

5 (UK Sch 1 Part 1)

Certification BS EN 16139: 2013 Level 1

Fabric Consumption 1m Leather Consumption 2.5sqm

COLLECTION FABRICS

How to order

Item code + Fabric code + Fabric colour code + Leg colour code eg: WBC04HE0130BL

Fabric Code

Kvadrat Hero 2 - HE

Kvadrat Melange Nap - MN Kvadrat Divina Melange 3 - DI Kvadrat Hallingdal 65 - HA Febrik Gentle 2 - GE

Sahco Elle - EL

Fabric Colour Code

For colour codes see Upholstery Guide

Leg Colour Code

Black - BL

Service Offer Collection

TAILOR MADE FABRIC AND LEATHER

How to order

Please see Upholstery Guide

Tailor Made Fabric Code

WBO01BLTMF

Tailor Made Leather Code

WBO01BLTML

Leg Colour Code

Black - BL

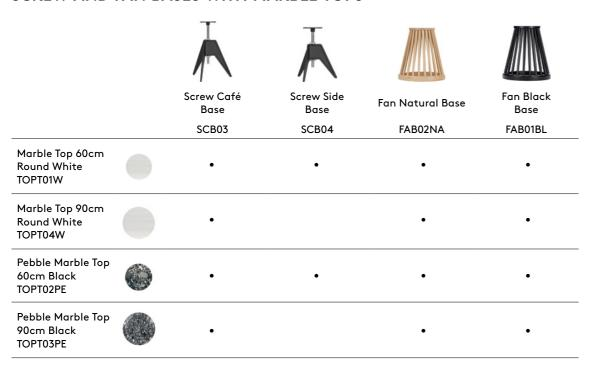
Service Offer Tailor Made





FURNITURE Table Matrix **FURNITURE** Slab Finishes Guide

SCREW AND FAN BASES WITH MARBLE TOPS



TUBE BASES WITH MARBLE TOPS

	I				
	Tube Base Black	Tube Base Brass	Tube Base High Black	Tube Base High Brass	Tube Base Wide Black
	TUB03BL	TUB03BR	TUB04BL	TUB04BR	TUB02BL
Marble Top 60cm Round White TOPT01W	•	•	•	•	
Marble Top 90cm Round White TOPT04W	•	•	•	•	
Marble Top 120cm Round White TOPT05W					•
Pebble Marble Top 60cm Black TOPT02PE	•	•	•	•	
Pebble Marble Top 90cm Black TOPT03PE	•	•	•	•	
Pebble Marble Top 120cm Black TOPT01PE					•

SLAB FINISHES GUIDE

Celebrating the natural beauty of oak, the Slab collection is a robust piece constructed in angular forms of inviting simplicity. Each piece has generous proportions, solid materiality and is softened with a gently radiused edge. The Slab family is made from solid oak, sourced from sustainably managed forests. The surface of the wood is deeply brushed to expose the grain, available in a natural finish, a black lacquer or fumed oak.

Due to the nature of wood, each piece is unique and grain variations can be seen within the surface of the same product. This is a natural property of wood and is to be expected.

Our Slab Tables, Chair & Stool have a brushed surface and can appear slightly different when sideto-side.

Our Slab Desks have a non-brushed surfaces to allow use as a writing desk, but can still have a slight texture and will vary from product to product.

All Slab products are finished with a clear, matte lacquer to help protect the surface finish. Due to wear and tear or misuse, scratches or marks can appear in the black paint. A black touch-up can be ordered from customerservices@tomdixon.net

TABLES, CHAIRS & STOOLS

NATURAL





BLACK



Oak, wire brushed

DESKS

NATURAL



BLACK



FUMED



Finger jointed oak, non-brushed

HERO 2 (CATEGORY A)



216

HERO 2 (CATEGORY A)

PATRICIA URQUIOLA

Unicoloured Hero 2 is a full-bodied upholstery textile designed by Patricia Urquiola. A new iteration of Hero, it is characterised by its soft texture and exceptional colour richness, and comes in a sporty new palette comprising over 30 nuances.

Hero 2 exemplifies Kvadrat's commitment to Conscious Design Principles. It is primarily woven from wool, a renewable resource, and is re-engineered to contain recycled nylon instead of virgin nylon. Consequently, it is suitable for recycling.

The expansive new palette for Hero 2 showcases Patricia Urquiola's singular approach to colour design. It comprises a dynamic scale of subtle yet vibrant hues inspired by nature that explore tonal associations, including a series of non-traditional interpretations of red.

Upholstery

Composition 97% new wool, 3% recycled nylon

Yarn Type Worsted

Binding

Approx. 140 cm (Approx. 55") Width Weight 580 g/m² (18.71 oz/sq ft)

Repeat

Cleaning Vacuum clean frequently, ideally every week.

Remove stains as soon as they occur, with clean warm water or sparkling water. Extraction clean when necessary.

Extraction cleaning might dissolve water-based glue. Pay attention to temperature and amount of cleaning fluid.

Abrasion Approx. 60.000 Martindale rubs, EN ISO 12947

Note 3-4, EN ISO 12945 Pilling Note 6-7 ISO 105-B02 Lightfastness Fastness to Rubbing Dry note 4-5 ISO 105-X12 Wet note 4-5 ISO 105-X12 AS/NZS 3837 class 2 Flame resistance

ASTM E84 Class A Unadhered ASTM E84 Class B Adhered BS 5852 crib 5 with treatment BS 5852 ignition source 3

BS 5852 part 1

EN 1021-1/2 EN 13501 B-s2, d0 wrapped, with treatment

217

IMO FTP Code 2010 Part 8

NF D 60 013

SN 198 898 5.3 with treatment

UNI 9175 1IM

US Cal. Bull. 117-2013

Colour difference may occur

HALLINGDAL 65 (CATEGORY A)



HALLINGDAL 65 (CATEGORY A)

NANNA DITZEL

Kvadrat's first textile Hallingdal has become the archetype of woollen textiles. The very durable upholstery fabric was originally designed in 1965 by Nanna Ditzel who is known as one of Denmark's great designers. Hallingdal 65 is made of wool and viscose: the wool provides excellent durability and flexibility, whilst the viscose adds brilliance and depth to the colour. Both materials are dyed before they are spun, which highlights the rich texture of the fabric. The versatile palette includes neutral and strong, primary colours. Some colourways are unicoloured, others are constructed from 2 different unicoloured yarns, and the rest are created using unicoloured yarns in combination with melange yarns. Hallingdalhas been continually produced by Kvadrat since the company was established and it remains one of the best selling textiles of the Kvadrat collection.

De Upholstery

Composition 70% new wool, 30% viscose

Yarn Type Woolen Binding Plain

Width Approx. 130 cm (Approx. 51")
Weight 795 g/m² (25.64 oz/sq ft)

Repeat No.

Cleaning Vacuum clean frequently, ideally every

week. Remove stains as soon as they occur, with clean warm water or sparkling water. Extraction clean when necessary. Extraction cleaning might dissolve water-based glue. Pay attention to temperature and amount of

cleaning fluid.

Abrasion Approx. 100.000 Martindale rubs, EN ISO 12947

 Pilling
 Note 3-4, EN ISO 12945

 Lightfastness
 Note 5-7 ISO 105-B02

 Fastness to Rubbing
 Dry note 4-5 ISO 105-X12 Wet note 3-5 ISO 105-X12

 Flame resistance
 AS/NZS 1530.3 AS/NZS 3837 class 2

AS/NZS 3837 class 2 ASTM E84 Class A Adhered ASTM E84 Class B Unadhered

BS 5852 Crib 5 BS 5852 part 1 EN 1021-1/2

GB 50222 B1 with treatment (Chinese)

IMO FTP Code 2010 Part 8

NF D 60 013 NFPA 260 ÖNORM B1/Q1

SN 198 898 5.3 with treatment

UNI 9175 1IM US Cal. Bull. 117-2013

Other fibers may occur in light colours Colour difference may occur

DIVINA MELANGE 3 (CATEGORY B)



DIVINA MELANGE 3 (CATEGORY B)

FINN SKÖDT

Divina Melange 3 is a vibrant piece-dyed woollen upholstery textile reminiscent of felt. Cheerfully simple, it comes in a fresh, versatile palette by artist and designer Finn Sködt.

Upholstery Guide

Compact, comfortable and extremely smooth, Divina Melange 3 expresses colours and the shape of furniture particularly well. It is constructed by weaving the yarn in a simple binding after which it is subjected to pressure and high temperatures. This milling process, which is often associated with fine tailoring, transforms the material from coarse to a soft and uniform, felt-like surface.

Produced by piece-dyeing a dark or light grey melange, the textile's colour palette perfectly reflects Finn Sködt's pure aesthetic. The new colour scale combines signature nuances, such as hot pink, forest green and Finn Sködt's favourite ultramarine, together with chalky notes and neutral shades. These are meticulously picked from the designer's extensive colour library of hand-painted samples, documenting the colours that he has used in his paintings for decades.

Unlike previous editions of Divina Melange, the new colourways go beyond pairs of light and dark versions of the same colour. Instead, they combine pairs of complimentary yet different tones to deliver a greater degree of diversity.

Divina Melange 3 is versatile and hard-wearing. Consequently, it is suitable for both public and private spaces alike.

Type Upholstery
Composition 100% new wool
Yarn Type Woolen yarn
Binding Broken Twill

 Width
 Approx. 150 cm (Approx. 59")

 Weight
 840 g/m² (27.09 oz/sq ft)

Repeat No.

Cleaning Do not bleach. Tumble drying possible.

Professional dry cleaning with

tetrachloroethylene, normal process. Iron at medium temperature (max. 150°C). Do not

A

Abrasion Approx. 45,000 Martindale rubs, EN ISO 12947

Pilling Note 3, EN ISO 12945
Lightfastness Note 6-7 ISO 105-B02
Fastness to Rubbing Dry note 5 ISO 105-X12
Wet note 3-5 ISO 105-X12

Flame resistance AS/NZS 1530.3 BS 5852 part 1

BS 5867 part 2 type B IMO FTP Code 2010 Part 8

NF D 60 013 NFPA 260

SN 198 898 5.3 with treatment

UNI 9175 1IM US Cal. Bull. 117-2013

EN 1021-1/2

Chinese GB 50222B1 with treatment

ÖNORM B1/Q1
ASTM E84 Class B Unadhered
ASTM E84 Class A Adhered
CANUL C S100 with treatment

CAN ULC S109 with treatment EN 13501 B-s2, d0 with treatment BS 5852 crib 5 with treatment

Other fibers may occur in light colours Colour difference may occur

DI 0967

DI 0977

MELANGE NAP (CATEGORY B)

MN 0951

MN 0991



MELANGE NAP (CATEGORY B)

AKIRA MINAGAWA

Melange Nap is a woollen upholstery textile characterised by exceptional depth of colour and surprising details. Designed by Akira Minagawa, it offers a distinctively unique melange expression.

Extremely soft yet durable, Melange Nap appears to be brushed. It is constructed with a unicoloured and a melange yarn, which creates a graphic pattern of tiny dots that play across its surface.

The volume of details that emerges from the surface of Melange Nap depends on the contrast between the yarns. Some of the darker colourways almost appear unicoloured whereas others have an intriguing multi-coloured look.

Akira Minagawa: 'Melange Nap transforms an interior into 'scenery' within its space. The colour compositions are inspired by six elements from the natural world: Forest, Sun, Ocean, Minerals, Earth, and Dune. Each expression of the textile harmonises with its surroundings in an individual way, while creating a sense of the peace that comes from nature.'

Suitable for public and private spaces, Melange Nap comes in a number of colours derived from upholstery textile Forest Nap, also designed by Akira Minagawa. Consequently, they combine particularly well.

Upholstery

Composition 97% new wool, 3% nylon Yarn Type Worsted spun

Binding Plain

Width Approx. 140 cm (Approx. 55") Weight 440 g/m² (14.19 oz/sq ft)

Repeat

Cleaning Vacuum clean frequently, ideally every week.

Remove stains as soon as they occur, with clean warm water or sparkling water. Extraction

clean when necessary.

Extraction cleaning might dissolve water-based glue. Pay attention to temperature and amount

of cleaning fluid.

Approx. 60.000 Martindale rubs, EN ISO 12947 **Abrasion**

Pillina Note 3-4, EN ISO 12945 Lightfastness Note 6-7 ISO 105-B02 Dry note 4-5 ISO 105-X12 Fastness to Rubbing Wet note 4-5 ISO 105-X12 Flame resistance AS/NZS 3837 class 2

ASTM E84 Class A Unadhered ASTM E84 Class B Adhered BS 5852 crib 5 with treatment

BS 5852 ignition source 3 BS 5852 part 1

EN 1021-1/2

EN 13501 B-s2, d0 wrapped, with treatment

IMO FTP Code 2010 Part 8

NF D 60 013

SN 198 898 5.3 with treatment

UNI 9175 1IM US Cal. Bull. 117-2013

Colour difference may occur

ELLE (CATEGORY C)

EL 0950

EL 0750



ELLE (CATEGORY C)

SAHCO

A curled bouclé fabric, Elle drapes and curves around furniture like an elegant designer coat. The spun bouclé yarn created by blending wool, viscose and acrylic gives the surface a soft tactility. During the subsequent dying the yarns take the colour differently, creating captivating shifts within the same tones. This effect and a slight sheen from the acrylic blend bring life to the voluminous textured bouclé surface. Elegant neutrals range from oyster, coffee, pearl white, light ivory and caramel to cactus green, concrete grey, nutmeg, mud brown and ink. Taking cues from fashion, brighter contrast colours are sunset orange, rust, plum and aqua.

Type Upholstery

Composition 20% polyacrylic, 15% polyamide, 20% viscose,

20% ່

wool, 25% cotton

Yarn Type Staple / Filament

Binding Jacquard

 Width
 Approx. 140 cm (Approx. 55")

 Weight
 900 g/m² (29.03 oz/sq ft)

Repeat None

Cleaning Vacuum clean frequently, ideally every week.

Remove stains as soon as they occur, with clean warm water or sparkling water.
Extraction clean when necessary. Extraction cleaning might dissolve water based glue.
Pay attention to temperature and amount of

cleaning fluid.

Abrasion Approx. 70.000 Martindale rubs, EN ISO 12947

 Pilling
 Note 4-5, EN ISO 12945

 Lightfastness
 Note 6-7 ISO 105-B02

 Fastness to Rubbing
 Dry note 4-5 ISO 105-X12

 Wet note 4 ISO 105-X12

Flame resistance BS 5852 Crib 5 with treatment *

BS 5852 Part 1 EN 1021-1/2

US Cal. Bull. 117-2013

Colour difference may occur

^{*} To pass this test flame retardant treatment is necessary. We are looking into more environmentally friendly alternatives but for now, the external finisher may use a treatment containing halogen-based flame retardants.

GENTLE 2 (CATEGORY D)

GE 0963

GE 0973



GENTLE 2 (CATEGORY D)

FEBRIK

Gentle 2 is the only knitted stretch velvet upholstery textile on the market. Designed by Febrik, it comes in a refreshed colour scale and combines an inviting presence with a sumptuous, soft pile.

The textile is constructed by knitting loops through a base layer and subsequently shearing the surface. Thanks to a subtly striated surface which derives from the naturally irregular thicknesses of the woollen yarns, Gentle 2 features a rich surface with an elegant shine.

Gentle 2 has a particularly opulent feel as it is laminated onto a 2mm thick base foam. This ensures the textile stands out with a voluminous expression that sets it apart from traditional woven velvets.

The updated colour palette neatly compliments Gentle 2's soft, comfortable expression. It comprises light pastels and clear bright hues, such as lavender, cream, tangerine and electric blue.

Suitable for public and private spaces, Gentle 2 offers excellent stretchability due to its knitted construction. Consequently, it clings to curves in a particularly elegant way and is ideal for upholstering organic shapes, as well as any other form.

Type Knitted upholstery

Composition 60% wool, 20% polyamide, 20% polyester,

Yarn Type 2 mm foam Worsted Binding Knitted

Width Approx. 167 cm (Approx. 65 ½")

Weight 970 g/m² (31.29 oz/sq ft)

Repeat None

Cleaning Vacuuming and dry cleaning

Abrasion Approx. 90.000 Martindale rubs EN ISO 12947

Pilling Note 4-5 EN ISO 12945
Lightfastness Note 6-7 ISO 105-B02
Fastness to Rubbing Dry note 4-5 ISO 105-X12
Wet note 4-5 ISO 105-X12
Flame resistance BS 5852 Crib 5 with treatment

BS 5852 Part 1 DIN 4102 B2

EN 1021-1/2 IMO FTP Code 2010:Part 8 US Cal. Bull. 117-2013

Velvet may occasionally require steaming to restore the fabric pile. Please refer to our Care and Maintenance guide for more information.

TAILOR MADE FABRIC (TMF) AND LEATHER (TML)

In addition to our Collection fabrics, we have over 100 pre-approved Tailor Made Fabrics (TMF) and Leathers (TML) to choose from.

For all non-approved fabrics and leathers, a full chair will need to be produced to approve the fabric in advance of order placement and confirmation. This will be charged at full price, regardless of fabric suitability and will increase the Tailor Made lead time by at least 2 weeks. This is subject to a minimum order quantity.

Please contact customerservices@tomdixon.net for a full list of pre-approved fabrics and leathers and the Tailor Made ordering process.

Fabric/Leather Suitability

It is the responsibility of the Customer to ensure the selected material is suitable for the intended environment. Tom Dixon cannot take any responsibility for the performance of the material or any improper use. It is the responsibility of the Customer to ensure they follow the Care & Maintenance guidelines provided by the manufacturer. Seek further advice from the fabric supplier where required.

Guidelines for Domestic Use

Fabrics must be match resistant. It is the responsibility of the Customer to advise if the TMF or TML fabric supplied is inherently match resistant or will need chemical flame retardant treatment. The upholstery composite (lay up of fabric cover, any interlines and the filling assembly) must be cigarette resistant. It is the responsibility of the Customer to advise if the TMF or TML material supplied is inherently cigarette resistant or will need chemical flame retardant treatment.

Guidelines for Contract Use

The fabric cover and upholstery composite must be match resistant and cigarette resistant. In addition, the upholstery composite must be larger flame source resistant, depending upon the environment the upholstery is placed into. It is the responsibility of the Customer to advise the specific non domestic usage requirements and to advise that the TMF or TML fabric supplied meets the requirements. Any other regional requirements will need to be agreed in advance of order placement. All test certificates must be sent to Tom Dixon for approval in advance of order placement and confirmation.

	FABRIC CONSUMPTION		LEATHER COMSUMPTION	
	Metres	Yards	Square Metres	Square Feet
Fat Stool 65	1	1.1	1.8	19.4
Fat Stool 75	1	1.1	1.8	19.4
Fat Dining Chair	1.2	1.3	2	21.5
Fat Lounge Chair	1.7	1.9	2.65	28.5
Wingback Ottoman	1	1.1	2.5	26.9
Wingback Micro	2.8	3.1	5.5	59.2
Wingback Lounge	4.2	4.6	10	107.6
Bird	3.6	3.9	7.31	78.7
S Chair	1.7	1.9	2.61	28.1

Collection Fabrics

Collection fabrics are categorised into four price categories, A-D

CATEGORY A Kvadrat Hero - HE Kvadrat Hallingdal 65 - HA

CATEGORY B Kadrat Melange Nap - MN Kvadrat Divina Melange 3 - DI

CATEGORY C Sahco Elle - EL

CATEGORY D Febrik Gentle 2 - GE



Scent **ACCESSORIES** Scent **ACCESSORIES**

ELEMENTS CANDLE MEDIUM AIR



Material Natural and Paraffin Mix Wax.

Glass White

Colour/Finish **Item Dimensions** 15x10.2x10cm/

5.8x4.00x4.0in

Item Weight 1.16kg/2.60lb Candle Weight 280gr/9.9oz

Candle Burn Time Approximately 40 hrs Code

ELEC01A

Carton Qty Sold per carton

Service Offer Quick Ship

ELEMENTS CANDLE LARGE AIR



Natural and Paraffin Mix Wax, Material Glass

White

Colour/Finish

Item Dimensions

23x16.4x16cm/ 9.1x6.50x6.5in

Item Weight 3.17kg/7.00lb Candle Weight 1400gr/49.4oz

Candle Burn Time Approximately 60-70 hrs

ELEC02A Code

Carton Qty 2 Sold per carton

Service Offer Quick Ship

ELEMENTS CANDLE MEDIUM EARTH



Material Natural and Paraffin Mix Wax,

Glass

Colour/Finish Smoke **Item Dimensions** 15x10.2x10cm/

5.8x4.00x4.0in

Item Weight 1.16kg/2.60lb

Candle Weight 280gr/9.9oz **Candle Burn Time** Approximately 40 hrs

Code ELEC01E Carton Qty 6 Sold per carton

> Service Offer Quick Ship





Material Natural and Paraffin Mix Wax,

Glass

Colour/Finish Black **Item Dimensions** 15x10.2x10cm/

5.8x4.00x4.0in

1.16kg/2.60lb Item Weight

Candle Weight 280qr/9.9oz

Candle Burn Time

Approximately 40 hrs

Code

Carton Qty

Sold per carton

Service Offer

6

Quick Ship

ELEC01F

ELEMENTS CANDLE LARGE EARTH



Material Natural and Paraffin Mix Wax,

Glass Colour/Finish Smoke

Item Dimensions 23x16.4x16cm/

9.1x6.50x6.5in

Item Weight 3.17kg/7.00lb **Candle Weight** 1400gr/49.4oz

Candle Burn Time Approximately 60-70 hrs Code ELEC02E

Carton Qty 2 Sold per carton

Service Offer Quick Ship

ELEMENTS CANDLE LARGE FIRE



Material Natural and Paraffin Mix Wax,

> Glass Black

Colour/Finish **Item Dimensions** 23x16.4x16cm/

9.1x6.50x6.5in

3.17kg/7.00lb Item Weight

1400gr/49.4oz Candle Weight **Candle Burn Time** Approximately 60-70 hrs Carton Qty 2

Code

Sold per carton

Service Offer Quick Ship

ELEC02F

ELEMENTS CANDLE MEDIUM WATER



Material Natural and Paraffin Mix Wax,

Glass

Colour/Finish Blue **Item Dimensions** 15x10.2x10cm/

> 5.8x4.00x4.0in 1.16kg/2.60lb

Item Weight Candle Weight 280qr/9.9oz

Candle Burn Time Approximately 40 hrs

232

Code ELEC01W Carton Qty

Sold per carton

Service Offer Quick Ship **ELEMENTS CANDLE LARGE WATER**



Material Natural and Paraffin Mix Wax, Glass

Colour/Finish Blue

Item Dimensions 23x16.4x16cm/

9.1x6.50x6.5in Item Weight 3.17kg/7.00lb Candle Weight 1400gr/49.4oz

Candle Burn Time Approximately 60-70 hrs

233

Code ELEC02W **Carton Qty** 2

Sold per carton

Service Offer Quick Ship

ACCESSORIES Scent **ACCESSORIES** Scent

ELEMENTS CANDLE GIFT SET

Material

Natural and Paraffin Mix Wax,

Colour/Finish

7x8x8cm/ 2.6x3.10x3.1in

Item Weight 1.64kg/3.60lb Candle Weight 120gr/4.2oz **Candle Burn Time** Approximately 25 hrs

Service Offer



ELEMENTS DIFFUSER 0.2L WATER



Material Colour/Finish **Item Dimensions**

Item Weight

Capacity **Diffusing Time** Charcoal, Glass

Approximately 8-12 weeks

Blue

10x12x12cm/

3.9x4.70x4.7in

0.58kg/1.30lb

200ml/6.8oz

Code **Carton Qty**

Sold per carton Service Offer

ELED04W

Quick Ship

ELEMENTS DIFFUSER 0.2L AIR



Material Colour/Finish **Item Dimensions**

Item Weight Capacity **Diffusing Time**

Charcoal, Glass White 10x12x12cm/ 3.9x4.70x4.7in 0.58kg/1.30lb 200ml/6.8oz Approximately 8-12 weeks

Code ELED04A Carton Qty 6 Sold per carton

Service Offer Quick Ship

ECLECTIC CANDLE MEDIUM ROYALTY



Material Soy Wax, Nickel Plated Brass, White Marble

Colour/Finish Silver, Polished **Item Dimensions** 8x8.8x9cm/

3.0x3.50x3.4in Item Weight 0.60kg/1.30lb **Candle Weight** 225gr/7.9oz

Candle Burn Time Approximately 48 hrs Code ECLC01R 6

Carton Qty Sold per carton

Service Offer Quick Ship

ELEMENTS DIFFUSER 0.2L EARTH



Material Colour/Finish **Item Dimensions**

Item Weight Capacity **Diffusing Time** Charcoal, Glass Smoke 10x12x12cm/ 3.9x4.70x4.7in 0.58kg/1.30lb 200ml/6.8oz

Approximately 8-12 weeks

Code ELED04E **Carton Qty** 6 Sold per carton

Service Offer Quick Ship

ECLECTIC CANDLE MEDIUM ROOT



Material Colour/Finish **Item Dimensions**

Item Weight Candle Weight **Candle Burn Time**

Soy Wax, Brass, White Marble Gold, Polished 8x8.8x9cm/

3.0x3.50x3.4in 0.60kg/1.30lb 225gr/7.9oz

Approximately 48 hrs

ECLC01T Code

Carton Qty 6 Sold per carton

Service Offer Quick Ship

ELEMENTS DIFFUSER 0.2L FIRE



Material Colour/Finish **Item Dimensions**

Item Weight Capacity **Diffusing Time**

Charcoal, Glass Black 10x12x12cm/ 3.9x4.70x4.7in 0.58kg/1.30lb 200ml/6.8oz

Approximately 8-12 weeks

Code Carton Qty Sold per carton

ELED04F

Service Offer Quick Ship

ECLECTIC CANDLE MEDIUM LONDON



Material Colour/Finish **Item Dimensions**

Item Weight Candle Weight **Candle Burn Time** 8x8.8x9cm/ 3.0x3.50x3.4in 0.60kg/1.30lb 225qr/7.9oz

Copper, Polished

Soy Wax, Copper, White Marble

Approximately 48 hrs

Code ECLC01L **Carton Qty** Sold per carton

Service Offer Quick Ship

ACCESSORIES Scent **ACCESSORIES** Scent

ECLECTIC CANDLE MEDIUM ALCHEMY



Material Colour/Finish **Item Dimensions**

Item Weight Candle Weight **Candle Burn Time**

Soy Wax, Brass, Black Marble Black, Matte 8x8.8x9cm/ 3.0x3.50x3.4in

0.60kg/1.30lb 225gr/7.9oz Approximately 48 hrs

Code ECLC01A **Carton Qty** Sold per carton

Service Offer Quick Ship

ECLECTIC CANDLE GIFT SET

Material

Soy Wax, Copper, Brass, Nickel **Plated Brass**

Colour/Finish Copper, Silver, Gold, Polished 5x5.4x6cm/ **Item Dimensions**

2.1x2.10x2.3in 0.60kg/1.30lb Item Weight Candle Weight 107gr/3.8oz

Candle Burn Time Approximately 28 hrs

ECLC03GS Code

Sold per carton

Carton Qty 6

Service Offer Quick Ship

ECLECTIC CANDLE LARGE ROYALTY



Material

Colour/Finish

Item Dimensions

Soy Wax, Nickel Plated Brass,

Silver, Polished 9x10.7x11cm/ 3.5x4.20x4.3in

Item Weight **Candle Weight Candle Burn Time**

White Marble

1.00kg/2.20lb 425gr/15oz

Approximately 70 hrs

Code **Carton Qty** ECLC02R 2

Sold per carton

Service Offer Quick Ship

ECLECTIC CANDLE LARGE ROOT



Material Colour/Finish

Item Dimensions

Item Weight **Candle Weight Candle Burn Time**

Soy Wax, Brass, White Marble Gold, Polished 9x10.7x11cm/ 3.5x4.20x4.3in

1.00kg/2.20lb 425gr/15oz Approximately 70 hrs Code Carton Qty

Sold per carton

Service Offer Quick Ship

ECLC02T

2

ECLECTIC DIFFUSER 0.2L ROYALTY



Material

Colour/Finish **Item Dimensions**

Item Weight Capacity **Diffusing Time** Nickel Plated Brass, Glass, Natural Reeds Silver, Polished

10x8x8cm/ 3.7x3.10x3.1in 1.00kg/2.20lb 200ml/6.8oz

Approximately 8-12 weeks

ECLD04R Code 6

Carton Qty Sold per carton

Service Offer Quick Ship

ECLECTIC DIFFUSER 0.2L ROOT



Material Colour/Finish **Item Dimensions**

Item Weight Capacity **Diffusing Time**

Brass, Glass, Natural Reeds Gold, Polished

10x8x8cm/ 3.7x3.10x3.1in 1.00kg/2.20lb 200ml/6.8oz Approximately 8-12 weeks

ECLD04T Code Carton Qty 6

Sold per carton Service Offer Quick Ship

ECLECTIC CANDLE LARGE LONDON



Material Colour/Finish **Item Dimensions**

Item Weight Candle Weight Candle Burn Time Soy Wax, Copper, White Marble Copper, Polished 9x10.7x11cm/ 3.5x4.20x4.3in 1.00kg/2.20lb

425gr/15oz Approximately 70 hrs Code ECLC02L Carton Qty 2 Sold per carton

Service Offer Quick Ship

ECLECTIC DIFFUSER 0.2L LONDON



Material Colour/Finish **Item Dimensions**

Item Weight Capacity **Diffusing Time**

3.7x3.10x3.1in 1.00kg/2.20lb 200ml/6.8oz

Approximately 8-12 weeks

Copper, Glass, Natural Reeds

Copper, Polished

10x8x8cm/

Code ECLD04L **Carton Qty** 6

Sold per carton Service Offer Quick Ship

ACCESSORIES Scent **ACCESSORIES** Scent

ECLECTIC DIFFUSER 0.2L ALCHEMY



Material Colour/Finish **Item Dimensions**

Item Weight Capacity Diffusing Time

Brass, Glass, Natural Reeds Black, Matte 10x8x8cm/ 3.7x3.10x3.1in 1.00kg/2.20lb

Approximately 8-12 weeks

ECLD04A Code Carton Qty Sold per carton

Service Offer

Quick Ship

ECLECTIC FOG INCENSE CONES ROYALTY



Material Colour/Finish **Item Dimensions**

Item Weight

Raw Bhatti Black 3x1.2x1cm/

200ml/6.8oz

Candle Burn Time

1.2x0.50x0.5in 0.01kg/0.00lb Approximately 10 minutes Code SCEC01R Carton Qty 20 Sold per carton

Service Offer Quick Ship

ECLECTIC FOG INCENSE CONES ROOT



Material Colour/Finish

Item Dimensions

Item Weight Candle Burn Time Raw Bhatti Black 3x1.2x1cm/

1.2x0.50x0.5in

0.01kg/0.00lb

Approximately 10 minutes

Code SCEC01T 20 Carton Qty Sold per carton

Service Offer

Quick Ship

ECLECTIC FOG INCENSE CONES LONDON



Material Colour/Finish **Item Dimensions**

Item Weight **Candle Burn Time** Raw Bhatti Black 3x1.2x1cm/ 1.2x0.50x0.5in 0.01kg/0.00lb Approximately 10 minutes

Code Carton Qty Service Offer

SCEC01L 20 Sold per carton

Quick Ship

ECLECTIC FOG GIFT SET ROYALTY



Material Colour/Finish **Item Dimensions**

Item Weight **Candle Burn Time** Stainless Steel Silver, Polished 5x4.2x4cm/ 2.1x1.70x1.7in 0.17kg/0.40lb

Approximately 10 minutes

SCEF01R Code **Carton Qty** 10 Sold per carton

Service Offer Quick Ship

ECLECTIC FOG GIFT SET ROOT



Material Colour/Finish **Item Dimensions**

Item Weight Candle Burn Time Brass Gold, Polished 5x4.2x4cm/ 2.1x1.70x1.7in 0.17kg/0.40lb Approximately 10 minutes

Sold per carton Service Offer

Code

Carton Qty

10

SCEF01T

Quick Ship

ECLECTIC FOG GIFT SET LONDON



Material Colour/Finish **Item Dimensions**

Item Weight Candle Burn Time

Copper Copper, Polished 5x4.2x4cm/ 2.1x1.70x1.7in

239

0.17kg/0.40lb Approximately 10 minutes

SCEF01L Code **Carton Qty** 10 Sold per carton

Service Offer Quick Ship

TANK WHISKEY GLASSES BLACK X 2

Material Colour/Finish **Item Dimensions**

Item Weight

Glass Clear, Black 8x8.5x9cm/ 3.2x3.30x3.3in 0.15kg/0.30lb 300ml/10.1oz

Glass

Capacity Dishwasher Safe Food Safe Yes Code TKT06B **Carton Qty** Sold per carton

Service Offer Quick Ship



TANK WHISKEY GLASSES COPPER X 2

Material Colour/Finish

Item Dimensions

3.2x3.30x3.3in Item Weight 0.15kg/0.30lb Capacity 300ml/10.1oz Dishwasher Safe Food Safe Yes

TKT06 Code Clear, Copper **Carton Qty** 8x8.5x9cm/ Sold per carton

> Service Offer Quick Ship





Colour/Finish

Item Weight Capacity Dishwasher Safe Glass

Code Carton Qty 6 Sold per carton

Service Offer

TANK HIGH BALL GLASSES BLACK X 2



Material Colour/Finish **Item Dimensions**

Item Weight Capacity Dishwasher Safe Food Safe

Glass Clear, Black 17x8x8cm/ 6.5x3.10x3.1in 0.35kg/0.80lb 380ml/12.8oz Nο

Yes

Yes

Code TKT02B **Carton Qty** Sold per carton

Service Offer Quick Ship

TANK HIGH BALL GLASSES COPPER X 2



Material Colour/Finish **Item Dimensions**

Item Weight Capacity Dishwasher Safe Food Safe

Glass Clear, Copper 17x8x8cm/ 6.5x3.10x3.1in 0.35kg/0.80lb 380ml/12.8oz Νo

TKT02 Code Carton Qty 6 Sold per carton Service Offer Quick Ship

TANK LOW BALL GLASSES BLACK X 2



Material **Item Dimensions**

Food Safe

Clear, Black 11x8x8cm/ 4.3x3.10x3.1in 0.25kg/0.60lb 240ml/8.1oz Nο

Yes

Glass

Clear, Copper

TKT01B

Quick Ship

TANK CHAMPAGNE GLASSES BLACK X 2



Material Colour/Finish **Item Dimensions**

Item Weight Capacity Dishwasher Safe Food Safe

Glass Clear, Black 23x6x6cm/ 8.9x2.40x2.4in 0.30kg/0.70lb 180ml/6.1oz Nο Yes

Code TKT03B **Carton Qty** 6 Sold per carton

Service Offer Quick Ship

TANK LOW BALL GLASSES COPPER X 2



Material Colour/Finish **Item Dimensions**

11x8x8cm/ 4.3x3.10x3.1in Item Weight 0.25kg/0.60lb Capacity 240ml/8.1oz Dishwasher Safe Food Safe Yes

Code TKT01 **Carton Qty** Sold per carton Service Offer Quick Ship

TANK CHAMPAGNE GLASSES COPPER X 2



Material Colour/Finish **Item Dimensions**

Item Weight Capacity Dishwasher Safe Food Safe

Glass Clear, Copper 23x6x6cm/ 8.9x2.40x2.4in 0.30kg/0.70lb 180ml/6.1oz Νo Yes

Code TKT03 **Carton Qty** Sold per carton

Service Offer Quick Ship

TANK WINE GLASSES BLACK X 2



Material Colour/Finish **Item Dimensions**

Item Weight Capacity Dishwasher Safe Food Safe

Glass Clear, Black 19x9x9cm/ 7.3x3.50x3.5in 0.26kg/0.60lb 420ml/14.2oz Νo

Yes

Code TKT04B **Carton Qty** Sold per carton

Service Offer Quick Ship

TANK WHISKEY DECANTER BLACK

TANK WHISKEY DECANTER COPPER

Material

Colour/Finish

Item Weight

Capacity

Food Safe

Item Dimensions

Dishwasher Safe



Material Colour/Finish **Item Dimensions**

Item Weight Capacity Dishwasher Safe Food Safe

Glass Clear, Black 23x13x13cm/ 9.1x5.10x5.1in 0.90kg/2.00lb 1000ml/33.8oz

Nο

Yes

Glass

Νo

Yes

Clear, Copper

23x13x13cm/

9.1x5.10x5.1in

0.90kg/2.00lb

1000ml/33.8oz

Service Offer Quick Ship

TKWD01B

Code

Carton Qty

Sold per carton

TANK WINE GLASSES COPPER X 2



Material Colour/Finish **Item Dimensions**

Item Weight Capacity Dishwasher Safe Food Safe

Glass Clear, Copper 19x9x9cm/ 7.3x3.50x3.5in 0.26kg/0.60lb 420ml/14.2oz Yes

Code TKT04 **Carton Qty** Sold per carton

Service Offer Quick Ship

TANK JUG BLACK



Material Colour/Finish **Item Dimensions**

Item Weight Capacity Dishwasher Safe Food Safe

Glass Clear, Black 36x14.5x15cm/ 14.0x5.70x5.7in 1.30kg/2.90lb 1500ml/50.7oz Nο Yes

Code TKJ01B Carton Qty 2 Sold per carton

Service Offer Quick Ship

TANK DECANTER BLACK



Material Colour/Finish **Item Dimensions**

Item Weight Capacity Dishwasher Safe Food Safe

Glass Clear, Black 30x17x17cm/ 11.8x6.70x6.7in 1.20kg/2.60lb 1000ml/33.8oz

Nο Yes

TKWD01

Carton Qty 2 Sold per carton

Code

Service Offer Quick Ship



Code TKC01B Carton Qty 2 Sold per carton

Service Offer Quick Ship

TANK JUG COPPER



Material Colour/Finish **Item Dimensions**

Item Weight Capacity Dishwasher Safe Food Safe

Glass Clear, Copper 36x14.5x15cm/ 14.0x5.70x5.7in 1.30kg/2.90lb 1500ml/50.7oz

Yes

Code TKJ01 Carton Qty 2 Sold per carton

Service Offer Quick Ship

TANK DECANTER COPPER



Material Colour/Finish **Item Dimensions**

Item Weight Capacity Dishwasher Safe Food Safe

Glass Clear, Copper 30x17x17cm/ 11.8x6.70x6.7in 1.20kg/2.60lb 1000ml/33.8oz

No Yes

Code TKC01 Carton Qty Sold per carton

Service Offer

Quick Ship

Tabletop

PUCK SHOT GLASSES X 4



Glass

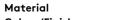
Yes

Yes

Clear, Smoke 6x6.5x7cm/ 2.4x2.60x2.6in 0.10kg/0.20lb 50ml/1.7oz

Carton Qty

Service Offer



Item Weight Capacity Dishwasher Safe Food Safe

Code

PUKSG01

Sold per carton

Quick Ship

PUCK COCKTAIL GLASSES X 2

Material Colour/Finish **Item Dimensions**

Item Weight Capacity Dishwasher Safe Food Safe

Material

Colour/Finish

Item Weight

Capacity

Food Safe

Item Dimensions

Dishwasher Safe

Glass Clear, Smoke 10x10x10cm/ 3.9x3.90x3.9in 0.18kg/0.40lb 260ml/8.8oz Yes

Yes

Glass

Yes

Yes

Clear, Smoke

4.3x3.10x3.1in

0.20kg/0.40lb

330ml/11.2oz

11x8x8cm/

Code PUKCG01 **Carton Qty**

Sold per carton

Code

Carton Qty

Sold per carton

Service Offer

Service Offer Quick Ship

PUKWT01

Quick Ship

PUCK NOSING GLASSES X 2



Colour/Finish **Item Dimensions**

Item Weight Capacity Dishwasher Safe Food Safe

Glass Clear, Smoke 10x6.5x7cm/ 4.1x2.60x2.6in 0.20kg/0.40lb 175ml/5.9oz Yes

Code Carton Qty

Sold per carton Service Offer

PUKWG01

Quick Ship

PUCK FLUTE GLASSES X 2



Material Colour/Finish **Item Dimensions**

Item Weight Capacity Dishwasher Safe Food Safe

Glass Clear, Smoke 17x6.5x7cm/ 6.8x2.60x2.6in 0.16kg/0.40lb 125ml/4.2oz Yes Yes

Glass

Clear, Smoke

Code Carton Qty 6 Sold per carton

Service Offer

PUKFL01 Quick Ship

PUCK BALLOON GLASSES X 2

PUCK WATER TUMBLERS X 2



Material Colour/Finish **Item Dimensions**

Item Weight Capacity Dishwasher Safe Food Safe

Glass Clear, Smoke 15x9.6x10cm/ 5.9x3.80x3.8in 0.25kg/0.60lb 450ml/15.2oz Yes

Yes

Code PUKBG01 Carton Qty 6 Sold per carton

Service Offer Quick Ship

PUCK HIGHBALL GLASSES X 2



Material Colour/Finish **Item Dimensions**

18x6.5x7cm/ 7.1x2.60x2.6in Item Weight 0.16kg/0.40lb 335ml/11.3oz Capacity Dishwasher Safe Yes Food Safe Yes

Code PUKHB01 Carton Qty Sold per carton Service Offer Quick Ship

PUCK COUPE GLASSES X 2



Material Colour/Finish **Item Dimensions**

Item Weight Capacity Dishwasher Safe Food Safe

Glass Clear, Smoke 12x11.3x11cm/ 4.8x4.40x4.4in 0.25kg/0.60lb 175ml/5.9oz Yes Yes

Code PUKCO01 Carton Qty Sold per carton Service Offer Quick Ship

PUCK DECANTER



Material Colour/Finish

Item Weight

Capacity

Food Safe

25x9x9cm/ 10.0x3.50x3.5in 1.00kg/2.20lb 900ml/30.4oz

Code **Carton Qty**

Quick Ship

Glass Clear, Smoke **Item Dimensions**

Dishwasher Safe Yes Yes

PUKDC01 Sold per carton

Service Offer

PUCK ICE BUCKET



Material Colour/Finish

Item Dimensions 6.4x7.70x7.7in Item Weight

Capacity Dishwasher Safe Food Safe

Glass Clear, Smoke 16x19.5x20cm/

1.50kg/3.30lb 2200ml/74.4oz

Yes

PUKIB01 Code **Carton Qty** 2 Sold per carton

Service Offer Quick Ship

BUMP SHORT GLASSES GREEN X 2



Material Colour/Finish **Item Dimensions**

Item Weight Capacity Dishwasher Safe Food Safe

Glass Clear, Green 9x8.4x8cm/ 3.5x3.30x3.3in 0.17kg/0.40lb 270ml/9.1oz Yes

Yes

Glass

Yes

Yes

Clear, Green

14x8.4x8cm/

5.5x3.30x3.3in

0.25kg/0.60lb

350ml/11.8oz

Code BPSG02 Carton Qty Sold per carton Service Offer New

BUMP TALL GLASSES GREEN X 2



Material Colour/Finish **Item Dimensions**

Item Weight Capacity Dishwasher Safe Food Safe

Code BPTG02 Carton Qty Sold per carton Service Offer New

BUMP JUG GREEN



Material Colour/Finish **Item Dimensions**

Item Weight Capacity Dishwasher Safe Food Safe

Glass Clear, Green 22x13x13cm/ 8.7x5.10x5.1in 0.33kg/0.70lb 750ml/25.4oz Yes

Yes

Glass

Yes

Yes

Clear, Black

7x11.25x11cm/

2.8x4.40x4.4in

0.20kg/0.40lb

150ml/5.1oz

Code BPJ02 **Carton Qty** Sold per carton Service Offer New

Tabletop

BUMP TEA CUPS BLACK X 2



Material Colour/Finish **Item Dimensions**

Item Weight Capacity Dishwasher Safe Food Safe

BPTC02 Code **Carton Qty** Sold per carton Service Offer New

BUMP TEA POT GREEN



Material Colour/Finish **Item Dimensions**

Item Weight Capacity Dishwasher Safe Food Safe

Glass Clear, Green 14x23.9x16cm/ 5.5x9.40x6.3in 0.58kg/1.30lb 1000ml/33.8oz Yes

Yes

Code BPTP02 Carton Qty 2 Sold per carton Service Offer

BREW MILL SMALL



Material Colour/Finish **Item Dimensions**

Item Weight Capacity Dishwasher Safe Food Safe

Stainless Steel Silver, Polished 25x8.2x8cm/ 9.8x3.20x3.2in 0.41kg/0.90lb 37ml/1.3oz No Yes

Code MIL01 Carton Qty Sold per carton Service Offer Collection

Tabletop

BREW MILL TALL



Material Colour/Finish Item Dimensions

Item Weight Capacity Dishwasher Safe Food Safe Stainless Steel Silver, Polished 33x7.2x7cm/ 13.0x2.80x2.8in 0.48kg/1.10lb 50ml/1.7oz

Νo

Yes

Code MIL02 Carton Qty 6 Sold per carton

Service Offer Collection

FORM CADDY



Material Colour/Finish Item Dimensions

Item Weight Capacity Dishwasher Safe Food Safe Stainless Steel Silver, Polished 12x8.2x8cm/ 4.7x3.20x3.2in 0.27kg/0.60lb 430ml/14.5oz No

Stainless Steel

Silver, Polished

3.5x3.00x3.0in

0.20kg/0.40lb

270ml/9.1oz

No

Yes

9x7.5x8cm/

Yes

Code

FORC01SS

Carton Qty Sold per carton

Service Offer Quick Ship

BREW ESPRESSO CUPS X 4



Material Colour/Finish Item Dimensions

Item Weight Dishwasher Safe Food Safe Stainless Steel Silver, Polished 7x16x16cm/ 2.6x6.30x6.3in 0.10kg/0.20lb No Yes

Code Carton Qty

Sold per carton

Service Offer Collection

FORM MILK JUG



Material Colour/Finish Item Dimensions

Item Weight Capacity Dishwasher Safe Food Safe Code FORMJ01SS Carton Qty 4

Sold per carton Service Offer

rice Offer Quick Ship

BREW STOVE TOP



Material Colour/Finish Item Dimensions

Item Weight Capacity Dishwasher Safe Food Safe Stainless Steel, Bakelite Silver, Polished 23x15x13cm/ 9.1x5.90x5.1in 0.74kg/1.60lb 200ml/6.8oz No

Yes

Yes

Code Carton Qty BRWST02SS 4

Sold per carton

Service Offer

Collection

BRWES02SS

FORM SUGAR DISH AND SPOON



Material Colour/Finish Item Dimensions

Item Weight Dishwasher Safe Food Safe Stainless Steel Silver, Polished 7x10x10cm/ 2.8x3.90x3.9in 0.24kg/0.50lb No

Yes

Code FORS01SS

Carton Qty Sold per carton

Service Offer Quick Ship

BREW CAFETIERE



Material Colour/Finish Item Dimensions

Item Weight Capacity Dishwasher Safe Food Safe Stainless Steel, Bakelite Silver, Polished 25x14.5x15cm/ 9.8x5.70x5.7in 0.93kg/2.10lb 750ml/25.4oz

Code Carton Qty Sold per carton

BRWCF02SSV2 4

Service Offer

Collection

FORM JUG



Material Colour/Finish Item Dimensions

Item Weight Capacity Dishwasher Safe Food Safe Stainless Steel, Bakelite Silver, Polished 24x8.9x9cm/ 9.4x3.50x3.5in 0.59kg/1.30lb 1100ml/37.2oz

No Yes Code FORJ01SS Carton Qty 4

Sold per carton
Service Offer Quick Ship

FORM TEA



Material Colour/Finish **Item Dimensions**

Item Weight Capacity Dishwasher Safe Food Safe

Stainless Steel, Bakelite Silver, Polished 12x15x27cm/

4.7x5.90x10.4in

0.79kg/1.70lb

750ml/25.4oz

Νo

Yes

Carton Qty Sold per carton Service Offer

Code

Quick Ship

FORTR01SS

FORTP01SS

STONE SPICE GRINDER



Material

Food Safe

Material

Colour/Finish

Item Weight

Food Safe

Item Dimensions

Dishwasher Safe

White, Polished 8x12x12cm/ 3.1x4.70x4.7in 1.78kg/3.90lb Νo

Yes

Marble

Νo

Yes

Glass

1.10kg/2.40lb

White, Polished

11x20x20cm/

4.3x7.90x7.9in

5.70kg/12.60lb

Marble

STSG11W Code **Carton Qty** Sold per carton

Service Offer Collection

STPM11W

Collection

TKST01

4

FORM TRAY



Material Colour/Finish **Item Dimensions**

Item Weight Dishwasher Safe Food Safe

Stainless Steel Silver, Polished 3x44x49cm/ 1.1x17.30x19.3in 1.26kg/2.80lb Yes

Code

Carton Qty Sold per carton

Service Offer Quick Ship

STONE SERVING BOARD



Material Colour/Finish **Item Dimensions**

Item Weight Dishwasher Safe **Food Safe**

Marble, Stainless Steel White, Silver, Polished 3x22x22cm/ 1.0x8.70x8.7in 1.90kg/4.20lb Yes

Code STSB11W Carton Qty 4 Sold per carton Service Offer Collection

TANK VASE STEM COPPER

STONE PESTLE AND MORTAR



Material Colour/Finish **Item Dimensions**

Item Weight Dishwasher Safe

Code Clear, Copper Carton Qty 29x11x11cm/ Sold per carton 11.4x4.30x4.3in

Service Offer Quick Ship

Code

Service Offer

TANK VASE MEDIUM COPPER



STONE CHOPPING BOARD

Material Colour/Finish **Item Dimensions**

Item Weight Dishwasher Safe **Food Safe**

Marble, Stainless Steel White, Silver, Polished 2x27x42cm/ 0.6x10.60x16.5in 3.56kg/7.80lb Nο Yes

Code STCB11W Carton Qty Sold per carton Service Offer Collection

Material Colour/Finish **Item Dimensions**

Item Weight Dishwasher Safe Clear, Copper 19x14x14cm/ 7.5x5.50x5.5in 1.30kg/2.90lb

Glass

Code TKSP01 **Carton Qty** Sold per carton Service Offer Quick Ship

Νo

TANK VASE LARGE COPPER



Material Colour/Finish **Item Dimensions**

Item Weight Dishwasher Safe Glass Clear, Copper 36x30x30cm/ 14.2x11.80x11.8in 3.00kg/6.60lb

TKBQ02 Code Carton Qty 2 Sold per carton

Service Offer Quick Ship

PRESS TEALIGHT VERTICAL

ACCESSORIES



Material Colour/Finish **Item Dimensions**

Item Weight Dishwasher Safe Glass Clear 7x9.5x10cm/

2.8x3.70x3.7in 0.70kg/1.50lb Νo

Glass

Clear

Nο

18x8.5x9cm/

6.9x3.30x3.3in

1.14kg/2.50lb

PRT01 Code **Carton Qty** Sold per carton

Service Offer Quick Ship

BUMP VASE SHORT BLACK



Material Colour/Finish **Item Dimensions**

Item Weight Dishwasher Safe Glass Black 13x11x11cm/ 4.9x4.30x4.3in 0.24kg/0.50lb Nο

Code BPVS02 Carton Qty Sold per carton Service Offer New



PRESS VASE STEM

Material Colour/Finish **Item Dimensions**

Item Weight Dishwasher Safe

Code PRVA01 **Carton Qty** Sold per carton

Service Offer Quick Ship

BUMP VASE CONE BLACK



Material Colour/Finish **Item Dimensions**

Item Weight Dishwasher Safe Glass Black 22x15x15cm/

8.7x5.90x5.9in 0.45kg/1.00lb

BPVCF02 Code Carton Qty 2 Sold per carton Service Offer New

PRESS VASE MEDIUM



Material Colour/Finish **Item Dimensions**

Item Weight Dishwasher Safe Glass Clear 22x11x11cm/ 8.5x4.30x4.3in

2.50kg/5.50lb

Sold per carton Service Offer Quick Ship

Code

Code

Carton Qty

Carton Qty

PRVA02

PRVA03

2

2

PRESS VASE LARGE



Material Colour/Finish **Item Dimensions**

Item Weight Dishwasher Safe

Clear 31x17.5x18cm/ 12.2x6.90x6.9in

5.40kg/11.90lb

Glass

Sold per carton Service Offer Quick Ship

BUMP VASE TALL GREEN

Material Colour/Finish **Item Dimensions**

Item Weight Dishwasher Safe Glass Green 27x13x13cm/

10.6x5.10x5.1in 0.59kg/1.30lb

Code BPVT02 Carton Qty 2 Sold per carton Service Offer

ACCESSORIES ACCESSORIES Tabletop **Tabletop**

PRESS BOWL SMALL



Material Colour/Finish

Food Safe

Item Dimensions 8x18x18cm/ 3.3x7.10x7.1in 2.10kg/4.60lb Item Weight Dishwasher Safe Nο

Glass

Clear

Yes

PRB01 Code Carton Qty Sold per carton

Service Offer Collection

PRESS BOWL MEDIUM

Material Colour/Finish

Item Dimensions

Item Weight Dishwasher Safe **Food Safe**

Glass Clear 6x30x30cm/ 2.4x11.80x11.8in

2.78kg/6.10lb Nο Yes

Glass

Clear

Νo

Yes

Code PRB02 **Carton Qty** 2 Sold per carton

Service Offer Collection

PRESS BOWL LARGE



Item Dimensions

8x40.5x30cm/ 3.3x15.90x11.6in 5.00kg/11.00lb

Item Weight Dishwasher Safe Food Safe

Code PRB03 Carton Qty 2 Sold per carton

Service Offer

Quick Ship

BONE BOWL SMALL BRASS



Item Weight **Food Safe**

Code BOB02B **Carton Qty** Sold per carton

BONE BOWL LARGE BRASS

Material Colour/Finish **Item Dimensions**

Gold, Matte 12x39x39cm/

Brass

Item Weight Food Safe

4.7x15.40x15.4in 1.50kg/3.30lb Dry food only

BOB01B Code **Carton Qty** 2 Sold per carton

Service Offer Quick Ship

BONE BOWL EXTRA LARGE BRASS

Material Colour/Finish **Item Dimensions**

Item Weight Food Safe

22x60x60cm/ 8.7x23.60x23.6in 5.00kg/11.00lb Dry food only

Gold, Matte

Brass

Code BOB03B

Service Offer Quick Ship

BASH VESSEL SMALL



Item Weight Food Safe

Brass Gold, Matte 15x23x32cm/

6.0x9.10x12.4in 0.87kg/1.90lb Dry food only

Code BAV12B **Carton Qty** Sold per carton

Service Offer Collection



Gold, Matte 6x22x22cm/ 2.4x8.70x8.7in 0.50kg/1.10lb Dry food only

Brass

Service Offer Quick Ship

BASH VESSEL LARGE



Material Colour/Finish **Item Dimensions**

Item Weight Food Safe

Gold, Matte 13x34x41cm/

Brass

4.9x13.40x16.1in 1.45kg/3.20lb Dry food only

Code BAV13B **Carton Qty** 2 Sold per carton Service Offer Collection

BASH VESSEL WIDE



Material Colour/Finish **Item Dimensions**

Item Weight Food Safe

Brass Gold, Matte 41x38x23cm/ 16.1x15.00x9.1in 2.30kg/5.10lb Dry food only

Code Carton Qty

Sold per carton

Service Offer Collection

BAV16B

2

BEAT VESSEL TOP



Material Colour/Finish **Item Dimensions**

Item Weight

Brass Gold, Brushed 78x45.5x46cm/ 30.5x17.90x17.9in 5.76kg/12.70lb

Code

BRV03B

Service Offer Collection

BASH VESSEL TALL



Material Colour/Finish **Item Dimensions**

Item Weight Food Safe

Brass Gold, Matte 53x20x32cm/ 20.9x7.90x12.6in 4.25kg/9.40lb Dry food only

Code BAV14B Carton Qty 2 Sold per carton

Service Offer

Collection

BEAT VESSEL DROP



Material Colour/Finish **Item Dimensions**

Item Weight

Gold, Brushed 93x55x55cm/

36.7x21.70x21.7in 6.16kg/13.60lb

Brass

BRV02B Code

Service Offer Collection

BASH TRAY



Material Colour/Finish **Item Dimensions**

Item Weight Food Safe

Brass Gold, Matte 6x37.5x47cm/ 2.4x14.80x18.5in

1.15kg/2.50lb Dry food only

BAT12B Code Carton Qty Sold per carton

Service Offer

Collection

CLOUD VESSEL SHORT



Material Colour/Finish **Item Dimensions**

Item Weight **Food Safe**

Aluminum Silver, Polished 24x23x21cm/ 9.4x9.10x8.3in

0.96kg/2.10lb Dry food only

CLOV01 Code **Carton Qty**

Sold per carton

Service Offer Collection

BEAT VESSEL TALL



Material Colour/Finish **Item Dimensions**

Item Weight

Brass Gold, Brushed 110x25.5x26cm/ 43.3x10.00x10.0in 7.14kg/15.70lb

Code

BRV01B

Service Offer Collection

CLOUD VESSEL TALL



Material Colour/Finish **Item Dimensions**

Item Weight Food Safe

Aluminum Silver, Polished 44x21.5x22cm/ 17.1x8.50x8.5in 1.50kg/3.30lb Dry food only

Code CLOV02 **Carton Qty** 2 Sold per carton

Service Offer Collection

CLOUD BOWL LARGE



Material Colour/Finish **Item Dimensions**

Item Weight **Food Safe**

Aluminum Silver, Polished 19x45.5x44cm/ 7.5x17.90x17.1in 1.22kg/2.70lb

Dry food only

Code CLOBO01 2

Carton Qty Sold per carton

Service Offer Collection

SPIN CANDELABRA



Material

Cast Iron Black, Matte 55x105x105cm/ 21.7x41.30x41.3in 8.00kg/17.60lb

Code

SPT02

Tabletop

Service Offer Collection

ETCH TEALIGHT HOLDER STAINLESS STEEL



Material Colour/Finish **Item Dimensions**

Item Weight

Stainless Steel Silver, Polished 11x12x12cm/ 4.1x4.70x4.7in 0.20kg/0.40lb

Code Carton Qty

Sold per carton

ETT02S

Collection

10

Service Offer

Item Weight

Colour/Finish

Item Dimensions

Material

STONE STACKING CANDLEHOLDER WHITE

Marble White, Polished 36x13x13cm/ 14.2x5.10x5.1in 5.20kg/11.50lb

Code

STCH11W

Service Offer New

ETCH TEALIGHT HOLDER BRASS



Item Weight

Brass

Gold, Matte 11x12x12cm/ 4.1x4.70x4.7in 0.20kg/0.40lb

Code Carton Qty Sold per carton ETT02B 10

Collection

Service Offer

Material Colour/Finish **Item Dimensions**

STONE STACKING CANDLEHOLDER GREEN

Item Weight

Marble Forest Green, Polished 36x13x13cm/

14.3x5.10x5.1in 5.20kg/11.50lb Code

ROCH03GR

Service Offer

Collection

SPIN CANDELABRA MINI



Material Colour/Finish **Item Dimensions**

Item Weight

Cast Iron Black, Matte 38x12x39cm/ 15.0x4.70x15.2in

258

3.69kg/8.10lb

Code SPT03 **Carton Qty** 2 Sold per carton

Service Offer

Collection

STONE BOOKENDS WHITE X 2



Item Weight

Marble 10x10x14cm/

White, Polished 3.9x3.90x5.5in 2.30kg/5.10lb

259

Code STBE11W **Carton Qty** 2 Sold per carton Service Offer New

ACCESSORIES Tabletop

SWIRL MULTI CANDELABRA



Material Colour/Finish **Item Dimensions**

Item Weight

Marble Powder Multi, Polished 24x19x16cm/ 9.4x7.50x6.3in 4.70kg/10.40lb

Code

SWCA02

Service Offer

Collection

SWIRL VASE STEM



Material Colour/Finish **Item Dimensions**

Item Weight

Marble Powder Multi, Polished 23x9.1x9cm/ 9.1x3.60x3.5in 1.60kg/3.50lb

Code

Carton Qty Sold per carton

Service Offer Collection

SWVA02

SWIRL VASE SMALL



Material Colour/Finish **Item Dimensions**

Item Weight

Marble Powder Multi, Polished 26x12.9x13cm/ 10.2x5.10x5.1in 3.70kg/8.20lb

Code Carton Qty SWVA03

Sold per carton

Service Offer

Collection

SWIRL VASE MEDIUM



Material Colour/Finish **Item Dimensions**

Item Weight

Marble Powder Multi, Polished 25x14.5x15cm/ 9.6x5.70x5.7in

5.10kg/11.20lb

Code Carton Qty Sold per carton

Service Offer

Collection

SWVA04

2

ACCESSORIES Tabletop

SWIRL BOOKENDS X 2

Material Colour/Finish **Item Dimensions**

Item Weight

Marble Powder Multi, Polished 15x5x15cm/ 5.9x2.00x5.9in 3.30kg/7.30lb

Code

SWBE01 Carton Qty 2 Sold per carton

Service Offer Collection



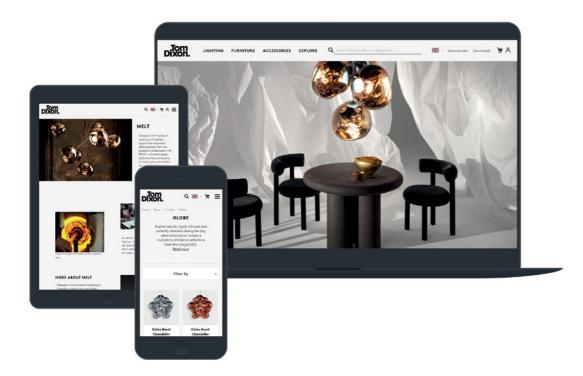
DISCOVER TOM DIXON

TOMDIXON.NET

The Tom Dixon website is the fastest, easiest way to see our full collection and all professional product information you need, including silhouettes, CAD files and BIM files. The website also has a host of tools and features. See our upholstered furniture in different coloured fabrics. Choose from our collection of pre-configured pendant systems. You can also be inspired and see our products in-situ by browsing our library of extraordinary spaces. The company account area provides all members with access to B2B features like quoting, quick ship order, and more.

TOMDIXON.PRESSCLOUD.COM

Our new Tom Dixon portal is an online platform from which trade and press can access our sales and marketing collateral. From lookbooks, price lists and catalogues to latest press releases and brand assets, the portal offers a wealth of information and thousands of products and spaces images.



TOM DIXON ON BIMOBJECTS

Tom Dixon's range of lighting and furniture is now available to users of BIM software, such as Revit and Archicad, via BIMobject. Our high-quality BIM files give architects and designers around the world new scope and ease to incorporate our extraordinary products in their projects. Please visit bimobject.com for more info.

FOLLOW US ♂ @ in f

Discover extraordinary Tom Dixon campaigns, events, competitions, and collaborations through our social channels.

CONTACT US

United Kingdom, Europe, Middle East & Africa Sales Office

Telephone: 0330 3630 036
Email: sales@tomdixon.net

Americas Sales Office

Telephone: +1 886 446 3140

Email: sales-us@tomdixon.net

Asia Pacific Sales Office
Telephone: 0330 3630 036

Email: apac@tomdixon.net

ORDER TO DELIVERY SERVICE OFFERS

Tom Dixon has introduced a new program to drive a faster order to delivery service. The full range is now clearly structured into three service offers; Quick Ship, Collection and Tailor Made. Please inquire about stock availability for new products.

QUICK SHIP

Furniture, Lighting & Accessories

- Best sellers
- Always available in our warehouse
- Immediate delivery
- Never out of stock

COLLECTION

Furniture, Lighting & Accessories

- Made-to-stock
- Upholstery Furniture

Made-to-order

6 fabrics in all colours, typically delivered in 10 weeks

TAILOR MADE

Furniture

- Upholstery Furniture
 - Made-to-order

Larger choice on fabrics and finishes

- Estimated delivery lead time: four months
- Contract projects

NEW

Furniture, Lighting & Accessories

• Please enquire for stock availability

GENERAL INFORMATION

These maintenance tips are purely recommendations and cannot guarantee 100% stain removal. Please consider the properties of the high quality natural material and ensure that appropriate care is taken to maintain the long lasting beauty of your product. For further details please contact your Sales Representative.

LIGHTING

Metallised Polycarbonate

Metallised polycarbonate products are only guaranteed against non-aggressive atmospheric conditions and therefore must only be stored and installed in temperature controlled environments to preserve the quality of the product. Clean with a soft dry cloth only. Do not use polishing agents, water or abrasive materials. Always switch off the electricity supply before cleaning.

We adhere to specific European Directives (such as "The Restriction of Hazardous Substances Directive"(RoHS) 2002/95/EC) and certain safety standards required by the international marketplace (British and European IEC standard, UL rating).

LED Care

When cleaning/servicing LED products, avoid touching LED chips and other exposed electrical components with bare hands. Direct contact can lead to increased wear and a shorter product lifespan.

Dimmabilit

Lighting stating the term dimmable, means it has compatibility tested and verified to work with a variety of common, mains voltage, off the shelf, LED (Trailing edge) and/or non-LED (Leading edge) dimmer switches.

Correct installation with other dimming and building management systems such as Dali, KNX, 1-10V, 0-10V will require separate advice from the specific systems expert.

FURNITURE & UPHOLSTERY

General Care Advice

Avoid exposing products to excessive heat e.g. by placing in front of a radiator, as this can cause cracking. A minimum 30cm clearance from heat source is advised.

FURNITURE

Cork

Cork is a natural material, and although the surface of our products has been treated with an oil, great care should be taken to ensure it's longevity. Spills should be wiped and cleaned immediately, especially oils and wine as these will leave marks if left. Regular wiping with a damp cloth and occasionally with a mild detergent will keep the table in good condition. As the material is made from granules of cork, heavy useor mistreating the surfaces can lead to cork coming loose and leaving visible dents or gaps. Colour variation in the granules is normal and to be expected. Some lighter granules will be visible and some components may appear slightly lighter or darker than others due to this. Avoid placing hot items directly onto the surface; always use a trivet.

Marbl

Marble is an exceptionally porous natural material and greater care must be taken with it. Avoid wine, oil based products and foods, vegetable and fruit dyes or acids coming into direct contact with the surface. Please be aware that Marble will have some natural occurring variations in colour and veins and fissures which will display the natural inherent behaviours of the material and are not covered by our returns policy. As a natural product, no two pieces will be exactly alike.

Wood

Please be aware that colour and grain variations will occur naturally. All timber will display movement from season to season due to changes in atmospheric pressure and humidity. We do not recommend leaving products in excessively high or low temperatures. Direct sunlight will cause the colour of solid or painted wood to change. This will be more readily apparent when placed directly under a window.

UPHOLSTER

Please see www.kvadrat.dk for care and cleaning instructions.

Velvet

Velvet will acquire its unique appearance after some time due to usage and the natural humidity of the surroundings. Pressure marks, rolling stripes and smaller irregularities, which are inherent for the product, will disappear in a ventilated and relatively humid environment. Pressure marks/creases/dents are difficult to avoid, even if the textile is handled carefully & correctly. This is a typical property of velours/velvets and it is not considered a defect nor a sign of low quality. Velours/velvets are generally more sensitive to incorrect handling than woven textiles. Please contact Customer Services for more information on how to care for velour/velvet fabrics.

Nool

Daily care and immediate stain removal will ensure that your wool upholstery will keep looking good for many years to come. It is normally sufficient to regularly vacuum and air furniture upholstered in wool fabric. However, it is a good idea to clean the wool fabric occasionally. Use an approved wool shampoo and follow the instructions carefully. Take care never to saturate the wool fabric. Never use undiluted cleaning agents, bleaching agents, ammonia or soap intended for hard surfaces.

ACCESSORIES

FOOD SAFE

Where appropriate accessories products are food safe tested to BS and EN standards, therefore generally suitable for worldwide use barring some country specific deviations. For all our items that are used with food, rinse with warm soapy water before use.

Metal

Where suitable we leave the metals un-lacquered allowing the material to develop a unique and rich patina through the natural process of oxidisation, which we believe enhances the beauty of the product. The rate at which a patina develops will vary according to how it is handled and the environmental factors such as humidity in the atmosphere. For all our items that are used with food, do not let the brass or copper form verdigris, which is formed when brass or copper undergoes long-term natural oxidisation or is exposed to acidic conditions over time. Verdigris is bright green in colour, and must be completely cleaned off before the item is used.

- Hand wash with warm soapy water. Do not use in a dishwasher or microwave.
- After use, rinse in warm water. Do not leave submerged in water.
- Never use abrasive cleaners or brushes that damage the surface.
- Dry with a soft cloth, inside and out.

Brass

Brass, similar to silver, will oxidise naturally in air over time. Humid conditions and moisture will accelerate the process of oxidisation. We believe the patina and ageing process adds beauty and richness to the product. Brass is a soft, malleable alloy metal and should always be treated with care. As the product is used, it will display marks such as scratches, tarnishing and dents; this is normal and to be expected. Salts and oils from skin may also mark the metal surface. The product has been polished and treated with a wax coat to protect from marks and moisture during the transit and installation process. This treatment will over some protection against fingerprints and certain liquid spills in the first few weeks of use. Any spills or marks should be immediately cleaned, as per the instructions supplied with the product. The wax coat will disappear over time, allowing the brass to patina naturally with use, as is the intention. Please contact Customer Services for more information on how to care for your Mass product.

Coppe

Copper will develop a natural patina as it oxidises, we believe that this enhances the beauty of the product as it is the nature of the material. If you do not want your product to have a patina finish, you may wish to use a metal polish. However, please be aware that this will alter the original finish of the product.

Stone and Marble

As a natural material, each piece will be unique and may have a small degree of colour variation and pitting. Grey is the most common variation for white marble but there may also be yellow, brown and green tones. Green marble varies from light to dark tones, with brown, black and various other coloured streaks visible. Black marble commonly has grey and white tones within it. All our marble items are handmade and variations will occur from piece to piece. Commercially available stone cleaners or baking soda may be used to remove stains from the

CARE AND MAINTENANCE

marble. If using stone cleaner, follow the manufacturer's instructions carefully.

All stone has a degree of porosity therefore strong colours will stain such as beetroot, turmeric and red wine etc. High acidity fruits such as lemon and lime should not be left for any length of time on any stone surface as the acid will eat into the surface of the marble and may leave an indentation.

Hand-wash in warm soapy water.

Never use abrasive cleaners or brushes as this will damage the surface. Do not leave submerged in water for extended periods of time.

Wood

Our oversize vessels, Stack should be used for decorative purposes only.

- Avoid leaving in direct sunlight.
- Wipe with a damp cloth and dry with a soft cloth.
- Not watertight. If chipped, the natural colour will be exposed.

Glass

Many of our glass products are mouth blown into our specifically designed moulds, and finished by hand.

- Wipe with a soft, damp cloth.
- Do not use abrasive cleaners, as these will damage the surface.

SCENTED CANDLES AND DIFFUSERS

Your candle will burn clean and evenly down to the bottom of the vessel if you take the following steps:

- After extinguishing the flame, if necessary, centre the wick in the liquid wax.
- To enjoy best diffusion and burning, you need to burn the candle for a maximum of 2 or 3 hours at a time, or until the whole top of the candle turns to liquid. It is essential to cut the wick short (1/4 inch) before relighting the candle to avoid unnecessary smoke.
- Do not place the candle in a wind draught or directly on a glass, wooden or marble surface. Never leave a burning candle unattended.
- Never move or tip a burning candle. Always burn on a flat and stable surface. Keep out of reach of children and pets.
- The scented candle vessels are designed to be used after the candle
 has finished burning. To remove any remaining wax, simply submerge
 the vessels in hot, soapy water and apply a soft sponge or brush
 lightly to clean.
- Candles should be stored at room temperature
- Transported where possible in a controlled temperature
- Must be transported the right way up
- The Scented Diffusers will remain fragrant for approximately 12 weeks depending on location and temperature.

SUSTAINABILITY

Tom Dixon is working to create a better future for people and planet. Sustainability to us means our entire approach to our business and to the earth. Our spaces, the materials we use, how we move products around the globe, and the craftspeople we work with all determine our commitment to responsible business and minimising impact.

THE EARTH

We have set environmental and social policies in line with the UN sustainable developments goals (SDGs), a global framework to achieve a better and more sustainable future for all. There are 17 goals addressing global challenges such as poverty, climate change, peace and justice.

LONGEVITY

Our dedication to delivering products that stand the test of time means longevity is woven into our foundations. The products in our range today are intended to be enjoyed by generations to come.

CRAFTSMANSHIP

It is important to us that we celebrate the local traditions of the communities where our products are manufactured. We want our community to enjoy the beauty of craft, engineering and storytelling which underpins all our products – it's why we do what we do.

DESIGN

Sustainability is a key part of all design briefs for new products, to make sure they are not only engineered to be robust and suitable for every-day use, but also to transcend trends and stand as the antithesis of throwaway culture.

MATERIAL

We evaluate the source and impact of the materials used to make our products and packaging and we seek opportunities to operate circularity before our products reach the consumer. At present, our polycarbonate lighting uses pre-consumer waste captured in the manufacturing process. We are continuously working to reduce and eliminate harmful substances in the products we sell.

PACKAGING

Since 2019 we have been upgrading and removing unnecessary packaging from all our product and have transitioned from coated packaging to a kraft packaging solution which is 100% recyclable. By 2025 we aim to remove excess plastic from our packaging.

SUPPLY CHAIN

Tom Dixon has long-lasting partnerships with suppliers who align with our brand values. We have clear policies laid out in our supplier manual, demanding the highest level of integrity and transparency from all our suppliers. Social and ethical responsibility throughout our entire supply chain is important to us. As a SEDEX member, we commit to ensuring our key suppliers are SEDEX or equivalent audited and compliant.

Transportation is a key challenge to reducing the carbon footprint in a product business, but we continuously seek ways to reduce carbon emissions and seek greener alternatives to fuel our global business.

SERVICABLE

We design our products to be serviceable with replaceable parts and are working on upgrading products to incorporate serviceability across the range.

CERTIFICATION

It's important to us that our products meet industry recognised environmental standards. Initiatives we are working towards on selected products include:

FSC (trademark licence in 2024)
VOC (low-emitting materials qualification for BREEAM,
WELL and LEED by 2025)
Environmental Product Declarations (by 2025)

ENQUIRIES

UK, EUROPE, MIDDLE EAST & AFRICA

sales@tomdixon.net T: 0330 3630 036

AMERICAS

sales-us@tomdixon.net T: +1 886 446 3140

ASIA PACIFIC

apac@tomdixon.net T: 0330 3630 036

TOM DIXON SHOPS

Tomdixon.net/storelocator

PRESS ENQUIRIES

press@tomdixon.net

PHOTOGRAPHY

Pete Navey

tomdixon.net

@tomdixonstudio

Copyright 2024
Design Research Studio



