Director, Strategic Communications: Daniel Forcella | Cell: (207) 650-6790 | Email: dforcella@athletics.ucf.edu **Assistant Director, Strategic Communications:** Kelly Cartner | Cell: (248) 978-5201 | Email: kcartner@athletics.ucf.edu

GAME INFORMATION

Date	Wednesday, Feb. 13
Time	7 p.m.
Site	Orlando, Fla.
Stadium	CFE Arena
Capacity	10,000
TV	ESPNews
Play-by-Play	John Brickley
Analyst	Mark Adams
Radio	FM96.9/AM740 The Game
Play-by-Play	Marc Daniels
Analyst	Taylor Young
Twitter	@UCF_MBB
Hashtag	#ChargeOn

SCHEDULE/RESULTS

029	Flagler&		W, 86-69
N6	Rider	ESPN3	W, 84-70
N11	FAU	ESPN3	L, 80-79
N15	vs. Cal State Fullerton#	ESPN3	W, 68-52
N16	vs. Saint Joseph's#	ESPN2	W, 77-57
N18	vs. Western Kentucky#	ESPN2	W, 78-62
N24	Northern Kentucky	ESPN3	W, 66-53
N29	Alabama	ESPNU	W, 70-64
D2	at Missouri	ESPNU L,	64-62 (ot)
D8	Grambling	ESPN3	W, 70-45
D11	Georgia Southern	ESPN3	W, 95-88
D16	Stetson	ESPN3	W, 90-65
D21	Illinois State	ESPN3	W, 77-56
J2	Temple*	ESPNews	W, 78-73
J5	at UConn*	ESPNews	W, 65-53
J13	ECU*	ESPNU	W, 76-65
J16	at Wichita State*	CBSSN	L, 75-67
J19	Tulsa*	ESPNU	W, 64-62
J23	at Tulane*	ESPN3	W, 75-50
J27	at Memphis*	CBSSN	L, 77-57
J31	UConn*	ESPNU	W, 73-67
F7	#12/12 Houston*	CBSSN	L, 77-68
F10	at SMU*	ESPNews	W, 71-65
F13	S. Florida*	ESPNews	7 p.m.
F16	Memphis*	ESPN2	6 p.m.
F21	at Cincinnati*	ESPN/2	7 p.m.
F24	SMU*	CBSSN	12 p.m.
F27	at S. Florida*	ESPN3	7 p.m.
M2	at Houston*	ESPN/2/U	4 p.m.
M7	Cincinnati*	ESPN/2	7 p.m.
M9	at Temple*	ESPN2/Ne	ws 4 p.m.
M14	AAC First Round%	TBD	TBD
M15	AAC Quarterfinals%	TBD	TBD
M16	AAC Semifinals%	TBD	TBD
M17	AAC Finals%	TBD	TBD
* Ame	rican Athletic Conference con	test	

American Athletic Conference contes



UCF KNIGHTS (17-5, 7-3)

Head Coach: Johnny Dawkins (Duke, 1986) Record at UCF: 60-30 (3rd Season) Overall Record: 216-145 (11th Season)



SOUTH FLORIDA BULLS (17-6, 7-4)

Head Coach: Brian Gregory (Oakland, 1990) Record at South Florida: 27-28 (2nd Season) Overall Record: 275-208 (15th Season)

UCFACTS

SETTING THE SCENE

- Fresh off a road win, the Knights return home for a war, the War on I-4 to be exact.
- UCF remains in third place in the American Athletic Conference standings and will look to stay there against rising South Florida, which sits in a tie for fourth in the standings.
- At 17-5, it is UCF's best 22-game start since the 2003-04 campaign and at 7-3 in league play, it's the Knights' best ever 10-game start to AAC action.

THE WAR ON I-4

- UCF and South Florida square off on Wednesday in one of two games this season as part of the annual War On I-4 Rivalry Series.
- The Knights have defeated the Bulls each of the last six times out, but South Florida owns a 22-15 advantage in the all-time series.
- Last season, UCF won 71-69 in Tampa and 72-57 in Orlando.
- UCF, which has won the department-wide War On I-4 series each of the last two seasons, currently leads the third annual series by a score of 30-6 with three more points on the line Wednesday.

HOLDING THE LEAD

- The veteran group for UCF has been solid in holding a lead in 2018-19.
- UCF is a perfect 17-0 when leading with two minutes remaining in the game.
- Conversely, the Knights are 0-5 when tied or trailing with two minutes left on the clock.

AWESOME AUBREY

- Aubrey Dawkins has been named the American Athletic Conference Player of the Week twice, and earned American Weekly Honor Roll accolades once this season.
- He is currently second on the team and 11th in The American with 15.5 points per game.
- Dawkins is also second on the team 5.3 rebounds per game.
- His 78.9 percent mark from the free throw line leads the Knights and ranks seventh in the AAC.
- Dawkins scored in double figures in his first 18 games as a Knight, the first player to do so in UCF's Division I era, and has scored in double figures in 20 of 22 games this season.
- He went for a season-high 26 points on 9-of-12 shooting in Sunday's win at SMU.

OFFENSIVE EFFICIENCY

- Known for their defense the last few years under Johnny Dawkins, the Knights have been extremely efficient offensively in 2018-19.
- UCF leads The American in field goal percentage, shooting 46.8 percent from the floor.
- The Knights have shot over 50 percent seven times and under 40 percent just twice this season.
- In the win over Temple on Jan. 2, the Knights shot a season-high 60.4 percent from the field.

A UCF WIN WOULD RECORD BREAKDOWN

- Be better than a loss
- Mark seven straight wins over South Florida
- Give the Knights a 9-8 advantage over the Bulls in games played in Orlando
- Be the program's best 23-game start since going 19-4 to start the 2003-04 season
- Give the Knights an 8-3 record in the AAC, their best since joining the league

Overall17-5
The American 7-3
Non-Conference10-2
Home11-2
Away3-3
Neutral3-0

Twitter: @UCF_MBB | Instagram: UCF.MBB | Facebook: /UCFMensBasketball

[&]amp; Exhibition contest

[#] Myrtle Beach Invitational

[%] American Athletic Conference Tournament All times Eastern



BY THE NUMBERS

KNIGHTS				BULLS
73.2		POINTS		73.2
64.5	*	DEFENSE		65.6
+8.6	**	MARGIN		+7.6
46.8	**	FG%		43.8
39.5	*	FG% DEFENSE		40.7
6.8		THREES		6.8
34.7	*	3FG%		34.1
31.8		3FG% DEFENSE	>>	31.4
63.2		FT%	>>	64.1
+1.3		REB MARGIN	>>	+6.9
13.4		ASSISTS	>>	13.8
11.5	*	TO s		17.0
1.2	*	AST-TO		0.8
6.2		STEALS	**	8.8
4.7	**	BLOCKS		3.5

SERIES INFORMATION

Overall:	South Florida, 22-15
in Tampa:	South Florida, 12-7
in Orlando:	Tied, 8-8
at Neutral location:	South Florida, 2-0
Streak:	UCF won 6
Last meeting:	UCF 72, South Florida 57
	Feb. 14, 2018
Last South Florida win:	South Florida 74, UCF 45
	March 4, 2015

The War On I-4 dates back to 1972 when UCF and South Florida first met on the hardwood. On Feb. 22, 1972 the Bulls won 115-96 in Tampa.

South Florida dominated the series for a while, winning 18 of the first 22 matchups between the two teams. The Knights' first win in the series was on Nov. 30, 1974.

UCF began to get back in it, winning three out of four between 2008 and 2012, and have dominated since both teams joined the American Athletic Conference.

The Knights have won eight out of 10 games played since the 2013-14 season, including each of the last six. The Bulls' last victory was near the end of the 2014-15 season in Tampa.

Last year, the Knights won 71-69 in Tampa and 72-57 in Orlando to sweep the season series.

The UCF Athletics Department as a whole has won the War On I-4 Rivalry Series each of the first two years of its official existence.

This year, the Knights currently lead the series 30-6 with three more points up for grabs on Wednesday.

KNIGHT NOTES

DOMINATING DEFENSE

- It's the defense that has dominated under Dawkins though, holding opponents to a combined 38.10 percent from the floor the previous two seasons, which led the nation during that time.
- Only two teams in the nation were ranked in the top six in scoring defense in both 2016-17 and 2017-18, UCF and Virginia.
- The Knights led the nation in defensive field goal percentage in 2016-17, holding opponents to 36.5 percent, and in 2017-18 they ranked ranked third in the nation in scoring defense at 61.7.
- UCF ranks second in The American in field goal percentage defense (39.5) and third in scoring defense (64.5), having held seven opponents to less than 60 points.
- The Knights are 9-0 when allowing 63 points or less and 7-0 when holding opponents to less than 36 percent shooting from the field.

TAKING CARE OF THE BALL

- A veteran group, UCF is one of the best in the nation at not turning the ball over, ranking 20th in all of NCAA Division I with just 257 turnovers.
- With 11.7 turnovers per game, the Knights would destroy the program record for fewest turnovers per game in a season if it ended today (13.0).
- UCF has had five games this season with single digit turnovers, including a season-best of six against Stetson.

BIG SHOT BARRY

- BJ Taylor has led UCF in scoring each of his three seasons on the court, and now his 16.7 points per game leads the Knights and ranks seventh in The American in 2018-19.
- The Orlando native was named the Preseason Player of the Year and Preseason First Team All-Conference in The American.
- If he continues pace, Taylor could become the first player in UCF's D1 era to average 15+ points per game in three consecutive seasons.
- With a knack of getting to the line, Taylor ranks fifth all-time at UCF with 397 free throws and is 22nd in the nation this season with 128 free throws made.
- He also ranks ninth all-time with 288 assists and ninth with 160 three-pointers.
- Over the last two games, Taylor has totaled 14 assists and just two turnovers.

TAYLOR ALREADY IN THE CLUB

- Taylor became the 19th player in UCF history to join the 1,000-Point Club when he achieved the feat Feb. 21, 2018 at Tulsa.
- Taylor scored 1,000 points in just 66 games, believed to be the third fastest in UCF's Division I history behind Ken Leeks (1988-92) and Darryl Davis (1991-95).
- He now has 1,459 in his career, passing former teammate Matt Williams, Marcus Jordan and most recently D'Quarius Stewart for ninth place in program history.
- Taylor is one of just four players in UCF history to rank in the top 10 in program history in both points and assists.

TACKO TIME

- Tacko Fall leads The American and ranks 10th in the nation with 2.64 blocks per game.
- He also leads the league with a 76.2 field goal percentage and would lead the nation if he
 made enough field goals per game to qualify.
- Accumulating 253 blocks in his career, Fall has taken over the all-time lead in career blocks at UCF, passing Keith Clanton (227).
- The 7-foot-6 center was named to the Myrtle Beach Invitational's All-Tournament Team and was on the Kareem Abdul-Jabbar Award Preseason Watch List for the nation's best center.
- The Knights are 12-1 this season when Fall scores in double figures.
- Fall became the 20th member of UCF's 1,000-Point Club with 13 points against Houston.

FALL FACTS

- Among the 40 tallest living human beings in the world.
- At 7-foot-6, he is the tallest player in NCAA Division I basketball and taller than any NBA player.
- Hand Length: 10.5 inches | Wingspan: 8 feet, 4 inches | Shoe Size: 22
- Successfully won all 22 tipoffs this season and each of the last 26 dating back to last season.

BATTLING ON THE BOARDS

- The Knights hold a slight +1.3 advantage in rebounds over their opponents, but when they're
 doing it well it leads to wins.
- UCF is 13-0 on the season when outrebounding its opponent, and 15-0 when matching or bettering its opponent's rebound total.
- The Knights rank fifth in the league with 36.8 rebounds per game, but are just eighth in rebounding defense, allowing 35.5 per contest.

QUICK FACTS

UCF	INFOR	MAT	ION
-----	-------	-----	-----

Location	Orlando, Fla.
Founded	1963
Enrollment	67,000+
Nickname	Knights
Colors	Black and Gold
Conference	American Athletic
President	Dr. Dale Whittaker
Director of Athletics	Dr. Daniel J. White
Athletics Phone	(407) 823-2261
Ticket Office Phone	(407) 823-1000

CFE ARENA

Capacity	10,000
Year Opened	2007
Press Row Phone	(407) 823-2477

BASKETBALL HISTORY

First Year of Basketball	1969-70
First Year in Division I	1984-85
First Year in AAC	2013-14
All-Time Record	756-618/809-618*
NCAA Tournaments/Last	Four/2005

^{*2008-09 (17-14), 2009-10 (15-17), 2010-11 (21-12)} victories were vacated due to NCAA sanctions

TEAM INFORMATION

2017-18 Record	19-13
Conference Record/Finish	9-9/6th
Home Record	12-4
Road Record	5-7
Neutral Record	2-2
Conference Tournament	Quarterfinals
Postseason	
Starters Returning/Lost	4/1
Letterwinners Returning/Lost	9/2
Newcomers	6

STRATEGIC COMMUNICATIONS

Director (MBB, Primary)	Daniel Forcella
Office Phone	(407) 823-2142
Cell Phone	(207) 650-6790
Email	dforcella@athletics.ucf.edu
Assistant Director (MBB, Seco	ndary) Kelly Cartner
Office Phone	(407) 823-6489
Email	kcartner@athletics.ucf.edu
Mailing Address	Spectrum Stadium

4465 Knights Victory Way

Orlando, FL 32816 www.UCFKnights.com

Website www.UCFKnights.com
Twitter @UCF_MBB
Instagram UCF.MBB
Facebook /UCFMensBasketball

KNIGHT NOTES

MR. SMITH GOES TO THE HOLE

- Collin Smith has been a key contributor in his first season on the court for the Knights, starting all but one game.
- The 6-foot-11 versatile forward is fourth on the team with 8.3 points per game and third with 5.2 rebounds per contest.
- After starting the year 13-of-30, has shot 34-of-44 (77.3%) from the free throw line since Dec. 2
- Scored a season-high 18 points, dished out a career-high five assists and grabbed 10 boards for his third double-double of the season in the win at SMU.

TERRELL TERRIFIC

- Terrell Allen has had a stellar 2018-19 campaign, averaging 6.8 points and ranking seventh in The American with 4.0 assists per game.
- Allen also ranks fourth in the league and 20th in the nation with a 2.9 assist-to-turnover ratio.
- He has had at least four assists in all but seven games this season.
- Allen is shooting lights out beyond the arc, converting 19 of his 42 attempts on the year.
- The point guard had a career day in the win over Saint Joseph's in the semifinal of the Myrtle Beach Invitational, scoring a career-high 22 points on a career-best four three-pointers.

BEATEN BY BUZZER

- The Knights are 17-5 on the season, but two of their five losses came from buzzer-beaters.
- The Black and Gold's first loss was to FAU as an Owl airball led to a buzzer-beating putback with no time on the clock.
- The team's second non-conference defeat was on the road at Missouri, which needed a threepointer with no time left on the clock to send the game into overtime.

FASTEST TO FIFTY

- With the win over Grambling State, Johnny Dawkins eclipsed 50 victories as the head coach at the University of Central Florida.
- He is the fastest head coach to 50 wins in UCF's Division I era.
- Dawkins has won 216 games in his career overall.

LIVING IN THE 90S

- UCF scored 90 or more points in back-to-back wins over Georgia Southern and Stetson, putting up 95 against Georgia Southern and 90 in the victory over Stetson.
- It marked the first time the Knights had put up 90 points in back-to-back games since the 2013-14 season.
- The 95 points against Georgia Southern were the most ever for a Johnny Dawkins coached UCF team and the most by any Knights team since putting up 101 against Bethune-Cookman on Dec. 22, 2015.

DAWKINS DOUBLE

- This season there is double the Dawkins for UCF, as Coach Dawkins' son Aubrey is healthy and available to play for the 2018-19 campaign.
- A transfer from Michigan, where he started 22 games over two years, averaging 6.7 points per game, Dawkins sat out 2016-17 and then missed all of 2017-18 due to injury.
- Dawkins has been named among the best players in the American Athletic Conference heading into this season and one of the best transfer players in the nation.

TALKIN' DAWKINS

- After the win on opening night, Johnny Dawkins now has over 200 wins in his career, having spent eight seasons at the helm of the Stanford Cardinal before arriving in Orlando.
- The former Naismith Player of the Year at Duke also coached under his former Coach, Mike Krzyzewski, from 1998 to 2008.
- After his first season at UCF, Dawkins was named a finalist for both the Ben Jobe and Jim Phelan National Coach of the Year awards.

RECORD BY LINEUP

GUARD	GUARD	GUARD	FORWARD	CENTER	RECORD
Terrell Allen	B.J. Taylor	Aubrey Dawkins	Collin Smith	Tacko Fall	16-5
Terrell Allen	B.J. Taylor	Aubrey Dawkins	Chad Brown	Tacko Fall	1-0



NUMERICAL ROSTER

No.	Name	Pos.	Ht.	Wt.	Pos.	Hometown/High School/Last College
0	Yuat Alok*	С	6-11	225	Jr.	Auckland, New Zealand/Impact Academy [Fla.]/Chipola CC/TCU
1	BJ Taylor	G	6-2	195	r-Sr.	Orlando, Fla. (Boone)
2	Terrell Allen	G	6-3	185	r-Jr.	Upper Marlboro, Md. (DeMatha Catholic/Drexel)
3	Dre Fuller Jr.	G	6-5	210	Fr.	Fayetteville, N.C. (Admiral Farragut [Fla.])
4	Ceasar DeJesus	G	6-2	190	r-So.	West New York, N.J. (Mt. Zion Prep [Md.])
5	Myles Douglas	F	6-8	215	So.	Edgewood, Md. (Aberdeen)
10	Dayon Griffin	G	6-4	210	r-Sr.	St. Petersburg, Fla. (St. Petersburg/Louisiana Tech)
12	Xavier Grant	G	6-3	180	Fr.	Fort Lauderdale, Fla. (American Heritage)
13	Levy Renaud	G	6-2	180	Fr.	Fort Lauderdale, Fla. (NSU University School)
14	Ibrahim Famouke Doumbia*	F	6-7	205	So.	Bamako, Mali (Miami Country Day/South Carolina)
15	Aubrey Dawkins	G	6-6	205	r-Jr.	Durham, N.C. (New Hampton Prep [N.H.]/Michigan)
20	Frank Bertz	G	6-5	180	Jr.	Hesperia, Calif. (Sultana/East Los Angeles College)
21	Chad Brown	F	6-9	245	Sr.	Deltona, Fla. (Deltona)
22	Chance McSpadden	G	6-4	185	r-Jr.	Winter Haven, Fla. (Winter Haven)
24	Tacko Fall	С	7-6	310	Sr.	Dakar, Senegal (Liberty Christian Prep [Fla.])
25	Ryan Anders	F	6-6	220	Fr.	Tampa, Fla. (Wharton)
31	Anthony Catotti	G	6-4	200	r-Sr.	Oviedo, Fla. (Seminole)
35	Collin Smith	F	6-11	240	r-So.	Jacksonville, Fla. (Bolles School/George Washington)

^{*}ineligible for 2018-19 due to NCAA transfer rules


Head Coach: Johnny Dawkins (Duke, 1986), Third Year Assistant Coach: Kevin Norris (Miami, 1998), Third Year Assistant Coach: Vince Taylor (Duke, 1982), Second Year Assistant Coach: Robbie Laing (Troy, 1982), Third Year

Director of Operations: Jimmy Drew (DePaul, 2011), Third Year


Director of Player Development: Kelvin Johnson (Richmond, 1985), Second Year

Video Coordinator: Jaycob Ammerman (Flagler, 2013), Third Year Director of Sports Performance: Alex Parr (Maryland, 2006), Third Year


Athletic Trainer: Jarrett Schweim (Florida, 2006), Fifth Year Equipment Manager: John Whitford (Manchester, 1995), 16th Year



B.J. TAYLOR Orlando, Fla.




TERRELL ALLEN Upper Marlboro, Md.




DRE FULLER JR. Fayetteville, N.C.



CEASAR DEJESUS West New York, N.J.



MYLES DOUGLAS Edgewood, Md.



DAYON GRIFFIN St. Petersburg, Fla.



CHANCE MCSPADDEN #22 • G • r-Jr. • 6-4 Winter Haven, Fla.



Durham, N.C.



TACKO FALL #24 • C • Sr. • 7-6 Dakar, Senegal



Hesperia, Calif.



COLLIN SMITH #35 • F • r-So. • 6-11 Jacksonville, Fla.





JOHNNY DAWKINS Head Coach Third Season

ALPHABETICAL

No.	Name	Yr.
2	Terrell Allen	r-Jr.
0	Yuat Alok	Jr.
25	Ryan Anders	Fr.
20	Frank Bertz	Jr.
21	Chad Brown	Sr.
31	Anthony Catotti	r-Sr.
15	Aubrey Dawkins	r-Jr.
4	Ceasar DeJesus	r-So.
5	Myles Douglas	So.
14	Ibrahim Famouke Doumbia	So.
24	Tacko Fall	Sr.
3	Dre Fuller Jr.	Fr.
12	Xavier Grant	Fr.
10	Dayon Griffin	r-Sr.
22	Chance McSpadden	r-Jr.
13	Levy Renaud	Fr.
35	Collin Smith	r-So.
1	B.J. Taylor	r-Sr.

PRONUNCIATIONS

tuh - RELL, Allen YOO - at, A - lock Anthony, cuh - tah - dee SEE - zurr, duh - HAY - zeus TACO, Fall

EE - bruh - heem, fuh - MOO - kay, DOOM - bee - uh DAY - on, Griffin

LEV - ee, ray - NO

BY LOCATION

Califo	rnia	
20	Frank Bertz	Jr.
Florida	a	
25	Ryan Anders	Fr.
21	Chad Brown	Sr.
30	Anthony Catotti	r-Sr.
12	Xavier Grant	Fr.
10	Dayon Griffin	r-Sr.
22	Chance McSpadden	r-Jr.
13	Levy Renaud	Fr.
35	Collin Smith	r-So.
1	B.J. Taylor	r-Sr.
Intern	ational	
0	Yuat Alok	Jr.
14	Ibrahim Famouke Doumbia	So.
24	Tacko Fall	Sr.
Maryl		
2	Terrell Allen	r-Jr.
5	Myles Douglas	So.
New J	ersey	
4	Ceasar DeJesus	r-So.
North	Carolina	
15	Aubrey Dawkins	r-Jr.
3	Dre Fuller Jr.	Fr.

BY CLASS

Freshr	man (4)	
25	Ryan Anders	Fr.
3	Dre Fuller Jr.	Fr.
12	Xavier Grant	Fr.
13	Levy Renaud	Fr.
Sopho	mores (4)	
4	Ceasar DeJesus	r-So.
5	Myles Douglas	So.
14	Ibrahim Famouke Doumbia	So.
35	Collin Smith	r-So.
Junior	s (5)	
2	Terrell Allen	r-Jr.
0	Yuat Alok	Jr.
15	Aubrey Dawkins	r-Jr.
22	Chance McSpadden	r-Jr.
20	Frank Bertz	Jr.
Senior	rs (5)	
21	Chad Brown	Sr.
30	Anthony Catotti	r-Sr.
24	Tacko Fall	Sr.
10	Dayon Griffin	r-Sr.
1	B.J. Taylor	r-Sr.



THE AMERICAN

STANDINGS			
School	AAC	Overall	Streak
Houston	10-1	23-1	W8
Cincinnati	9-2	20-4	L1
UCF	7-3	17-5	W1
South Florida	7-4	17-6	W5
Temple	7-4	17-7	L1
Memphis	6-5	14-10	W1
Wichita State	5-6	12-11	W4
Tulsa	4-7	14-10	W1
UConn	4-7	13-11	L2
SMU	4-7	12-11	L4
ECU	2-9	9-14	L3
Tulane	0-10	4-18	L12
*through games pl	ayed 2/10/19	9	

STATISTICAL LEADERS		
Scoring	Team	PPG
1. Jarron Cumberland	Cincinnati	19.0
2. Markis McDuffie	Wichita	18.9
3. Shizz Alston Jr.	Temple	18.1
4. Jayden Gardner	ECU	17.7
Jahmal McMurray	SMU	17.5
6. Jalen Adams	UConn	17.0
7. BJ Taylor	UCF	16.7
8. Quinton Rose	Temple	16.6
9. Jeremiah Martin	Memphis	16.5
10. Caleb Daniels	Tulane	15.7
Rebounding	Team	RPG
 Alexis Yetna 	USF	9.8
Jayden Gardner	ECU	8.8
3. Samir Sehic	Tulane	7.6
4. Kyvon Davenport	Memphis	7.3
Ernest Aflakpui	Temple	7.0
6. Tacko Fall	UCF	6.9
Field Goal Percentage	Team	Per.
1. Tacko Fall	UCF	76.2
2. Josh Carlton	UConn	61.6
Martins Igbanu	Tulsa	57.7
Alexis Yetna	USF	56.2
5. Jaime Echenique	Wichita	53.3
Blocked Shots	Team	BPG
1. Tacko Fall	UCF	2.6
2. Brison Gresham	Houston	1.5
Josh Carlton	UConn	1.5
4. Nysier Brooks	Cincinnati	1.5
5. Jaime Echenique	Wichita	1.5
Assist-to-Turnover	Team	Ratio
1. Justin Jenifer	Cincinnati	4.6
2. Jimmy Whitt Jr.	SMU	3.3
Galen Robinson Terrell Allen	Houston	3.0 2.9

PRESEASON HONORS

FIRST TEAM			
Jalen Adams	Sr.	Guard	UConn
Jarron Cumberland	Jr.	Guard	Cincinnati
Jeremiah Martin	Sr.	Guard	Memphis
Quinton Rose	Jr.	Guard	Temple
B.J. Taylor	r-Sr.	Guard	UCF
SECOND TEAM			
Corey Davis Jr.	Sr.	Guard	Houston
Tacko Fall	Sr.	Center	UCF
Jarrey Foster	Sr.	Guard	SMU
Markis McDuffie	Sr.	Forward	Wichita State
Jahmal McMurray	Sr.	Guard	SMU
Sterling Taplin	Sr.	Guard	Tulsa
PLAYER OF THE YEA	R		
B.J. Taylor	r-Sr.	Guard	UCF
FRESHMAN OF THE	YEAR		
Nate Hinton	Fr.	Guard	Houston
Rank Team (First Pla	ace Vot	tes) Points	
1. UCF (6)		114	
2. Cincinnati (3)		107	
3. Houston (2)		103	
4. Memphis (1)		85	
5. UConn		75	
6. Temple		74	
7. SMU		63	
8. Wichita State		60	
9. Tulsa		48	
10. Tulane		23	
11 FCU		22	

WEEKLY HONORS

11. ECU12. S. Florida

Player of the Week			
Nov. 12 - Shizz Alston Jr.	Senior	Guard	Temple
Nov. 12 - Markis McDuffie	Senior	Forward	Wichita State
Nov. 19 - Aubrey Dawkins	Junior	Guard	UCF
Nov. 26 - Jarron Cumberland	Junior	Guard	Cincinnati
Dec. 3 - Armoni Brooks	Junior	Guard	Houston
Dec. 10 - DaQuan Jeffries	Senior	Guard	Tulsa
Dec. 17 - Shizz Alston Jr.	Junior	Guard	Temple
Dec. 17 - Galen Robinson Jr.	Junior	Guard	Houston
Dec. 24 - Jarron Cumberland	Junior	Guard	Cincinnati
Jan. 7 - Aubrey Dawkins	Junior	Guard	UCF
Jan. 14 - Nate Pierre-Louis	Sophomore	Guard	Temple
Jan. 21 - Jarron Cumberland	Junior	Guard	Cincinnati
Jan. 28 - Jarron Cumberland	Junior	Guard	Cincinnati
Feb. 4 - Markis McDuffie	Senior	Forward	Wichita State
Feb. 11 - Corey Davis Jr.	Senior	Guard	Houston
Rookie of the Week			
Nov. 12 - Jayden Gardner	Freshman	Forward	ECU
Nov. 19 - Tyler Harris	Freshman	Guard	Memphis
Nov. 26 - Cedrick Alley Jr.	Freshman	Forward	Houston
Dec. 3 - Jayden Gardner	Freshman	Forward	ECU
Dec. 10 - Tyler Harris	Freshman	Guard	Memphis
Dec. 17 - Alexis Yetna	Freshman	Forward	South Florida
Dec. 24 - Alexis Yetna	Freshman	Forward	South Florida
Jan. 7 - Nate Hinton	Freshman	Forward	Houston
Jan. 14 - Jayden Gardner	Freshman	Forward	ECU
Jan. 14 - Alexis Yetna	Freshman	Forward	South Florida
Jan. 21 - Jayden Gardner	Freshman	Forward	ECU
Jan. 28 - Alexis Yetna	Freshman	Forward	South Florida
Feb. 4 - Jamarius Burton	Freshman	Guard	Wichita State
Feb. 11 - Cedrick Alley Jr.	Freshman	Forward	Houston
UCF on the Honor Roll			
B.J. Taylor	Senior	Guard	Nov. 12
B.J. Taylor	Senior	Guard	Dec. 3
B.J. Taylor	Senior	Guard	Dec. 10
Aubrey Dawkins	Junior	Guard	Feb. 11

5. Shizz Alston Jr.

through games played 2/10/19

Temple



TRENDS

Win the tip
Lose the tip0-0
Home games
Away games
Neutral site games
vs. Top 25 teams0-1 Lead at Halftime
Trail at Halftime
Tied at Halftime
In Overtime 0-1
Lead with 10:00 remaining17-2
Trail with 10:00 remaining0-3
Tied with 10:00 remaining1-0
Lead with 5:00 remaining
Trail with 5:00 remaining
Tied with 5:00 remaining
Trail with 2:00 remaining
Tied with 2:00 remaining
Score Fewer than 50 Points
Score 50-59 Points 0-1
Score 60-69 Points 4-3
Score 70-79 Points10-1
Score 80-89 Points 1-0
Score 90+ Points2-0
Opponent Scores Fewer than 50 Points 1-0
Opponent Scores 50-59 Points
Opponent Scores 60-69 Points 7-1 Opponent Scores 70-79 Points 2-3
Opponent Scores 80-89 Points
Opponent Scores 90+ Points
Shoot Under 30 Percent0-0
Shoot 30-39 Percent
Shoot 40-49 Percent
Shoot 50+ Percent7-1
Opponent Shoots Under 30 Percent1-0
Opponent Shoots 30-39 Percent
Opponent Shoots 40-49 Percent4-3
Opponent Shoots 50+ Percent
Outrebounded by Opponent2-5
Rebounds equal
Commit fewer turnovers
Commit more turnovers 6-3
Turnovers equal0-0
Outscore opponents bench9-1
Outscore opponents bench 9-1 Games Decided by 1-5 Points 2-2
Outscore opponents bench 9-1 Games Decided by 1-5 Points 2-2 Games Decided by 6-10 Points 4-2
Outscore opponents bench 9-1 Games Decided by 1-5 Points 2-2 Games Decided by 6-10 Points 4-2 Games Decided by 11-19 Points 6-0
Outscore opponents bench 9-1 Games Decided by 1-5 Points 2-2 Games Decided by 6-10 Points 4-2 Games Decided by 11-19 Points 6-0 Games Decided by 20+ Points 5-1
Outscore opponents bench 9-1 Games Decided by 1-5 Points 2-2 Games Decided by 6-10 Points 4-2 Games Decided by 11-19 Points 6-0 Games Decided by 20+ Points 5-1 Wearing white 12-2
Outscore opponents bench 9-1 Games Decided by 1-5 Points 2-2 Games Decided by 6-10 Points 4-2 Games Decided by 11-19 Points 6-0 Games Decided by 20+ Points 5-1
Outscore opponents bench 9-1 Games Decided by 1-5 Points 2-2 Games Decided by 6-10 Points 4-2 Games Decided by 11-19 Points 6-0 Games Decided by 20+ Points 5-1 Wearing white 12-2 Wearing black 4-3
Outscore opponents bench 9-1 Games Decided by 1-5 Points 2-2 Games Decided by 6-10 Points 4-2 Games Decided by 11-19 Points 6-0 Games Decided by 20+ Points 5-1 Wearing white 12-2 Wearing black 4-3 Wearing anthracite 1-0
Outscore opponents bench 9-1 Games Decided by 1-5 Points 2-2 Games Decided by 6-10 Points 4-2 Games Decided by 11-19 Points 6-0 Games Decided by 20+ Points 5-1 Wearing white 12-2 Wearing black 4-3 Wearing anthracite 1-0 November 6-1 December 4-1 January 6-2
Outscore opponents bench 9-1 Games Decided by 1-5 Points 2-2 Games Decided by 6-10 Points 4-2 Games Decided by 11-19 Points 6-0 Games Decided by 20+ Points 5-1 Wearing white 12-2 Wearing black 4-3 Wearing anthracite 1-0 November 6-1 December 4-1 January 6-2 February 1-1
Outscore opponents bench 9-1 Games Decided by 1-5 Points 2-2 Games Decided by 6-10 Points 4-2 Games Decided by 11-19 Points 6-0 Games Decided by 20+ Points 5-1 Wearing white 12-2 Wearing black 4-3 Wearing anthracite 1-0 November 6-1 December 4-1 January 6-2 February 1-1 March 0-0
Outscore opponents bench 9-1 Games Decided by 1-5 Points 2-2 Games Decided by 6-10 Points 4-2 Games Decided by 11-19 Points 6-0 Games Decided by 20+ Points 5-1 Wearing white 12-2 Wearing black 4-3 Wearing anthracite 1-0 November 6-1 December 4-1 January 6-2 February 1-1 March 0-0 Monday 0-0
Outscore opponents bench 9-1 Games Decided by 1-5 Points 2-2 Games Decided by 6-10 Points 4-2 Games Decided by 11-19 Points 6-0 Games Decided by 20+ Points 5-1 Wearing white 12-2 Wearing black 4-3 Wearing anthracite 1-0 November 6-1 December 4-1 January 6-2 February 1-1 March 0-0 Monday 0-0 Tuesday 2-0
Outscore opponents bench 9-1 Games Decided by 1-5 Points 2-2 Games Decided by 6-10 Points 4-2 Games Decided by 11-19 Points 6-0 Games Decided by 20+ Points 5-1 Wearing white 12-2 Wearing black 4-3 Wearing anthracite 1-0 November 6-1 December 4-1 January 6-2 February 1-1 March 0-0 Monday 0-0 Tuesday 2-0 Wednesday 2-1
Outscore opponents bench 9-1 Games Decided by 1-5 Points 2-2 Games Decided by 6-10 Points 4-2 Games Decided by 11-19 Points 6-0 Games Decided by 20+ Points 5-1 Wearing white 12-2 Wearing black 4-3 Wearing anthracite 1-0 November 6-1 December 4-1 January 6-2 February 1-1 March 0-0 Monday 0-0 Tuesday 2-0 Wednesday 2-1 Thursday 3-1
Outscore opponents bench 9-1 Games Decided by 1-5 Points 2-2 Games Decided by 6-10 Points 4-2 Games Decided by 11-19 Points 6-0 Games Decided by 20+ Points 5-1 Wearing white 12-2 Wearing black 4-3 Wearing anthracite 1-0 November 6-1 December 4-1 January 6-2 February 1-1 March 0-0 Monday 0-0 Tuesday 2-0 Wednesday 2-1 Thursday 3-1 Friday 2-0
Outscore opponents bench 9-1 Games Decided by 1-5 Points 2-2 Games Decided by 6-10 Points 4-2 Games Decided by 11-19 Points 6-0 Games Decided by 20+ Points 5-1 Wearing white 12-2 Wearing black 4-3 Wearing anthracite 1-0 November 6-1 December 4-1 January 6-2 February 1-1 March 0-0 Monday 0-0 Tuesday 2-0 Wednesday 2-1 Thursday 3-1

THE LAST TIME

Category	UCF	Opponent
Scored 100	101 vs. Bethune (12/22/15)	100 vs. Tulane (1/14/15)
Scored 110	115 vs. West Florida (11/12/10)	127 vs. Southern (2/24/93)
Scored 120	130 vs. Florida Tech (1/23/80)	127 vs. Southern (2/24/93)
Scored under 40	38 vs. #11 Cincinnati (1/16/18)	37 vs. SMU (2/17/18)
Scored under 50	40 at #6 Cincinnati (2/6/18)	45 vs. Grambling (12/8/18)
Non by 30	30 vs. Memphis (3/10/17)	37 at #6 Cincinnati (2/6/18)
Non by 40	40 vs. Jacksonville (12/17/13)	42 at Coll. of Charles. (2/1/96)
Won by 50 Made 40 FG	54 vs. West Florida (11/12/10) 40 at Marshall (2/27/10)	50 at North Carolina (12/2/89) 41 at Florida State (12/6/14)
Attempted 80 FG	88 at Marshall (2/27/10)	80 vs. Tulane (1/14/15)
Made 12 3-pt FG	12 vs. Georgia Southern (12/11/18)	13 vs. Temple (1/2/19)
Made 15 3-pt FG	15 vs. East Carolina (2/20/08)	16 vs. Tulane (1/14/15)
Attempted 30 3-pt FG	32 at Houston (2/1/17)	37 at SMU (2/10/19)
Made 30 FT	30 at Tulane (12/28/16)	43 at Marshall (2/27/10)
Made 35 FT	36 vs. Bethune (12/22/15)	43 at Marshall (2/27/10)
Attempted 40 FT	41 vs. ECU (1/13/19)	67 at Marshall (2/27/10)
Attempted 50 FT	56 vs. FAU (12/15/93)	67 at Marshall (2/27/10)
Had 50 rebounds	51 vs. NKU (11/24/18)	50 vs. Memphis (2/22/15)
Had 60 rebounds	69 vs. West Florida (12/17/93)	61 at Georgia (12/19/95)
Had 25 assists	27 vs. Florida A&M (1/5/13)	28 vs. Louisville (12/31/13)
Had 30 assists	30 vs. Campbell (2/28/04)	43 at Dayton (12/3/88)
Had 15 steals	15 vs. Marshall (2/20/13)	15 at UMass (12/3/16)
Had 20 steals	22 vs. Navy (12/6/03)	22 at Centenary (1/11/93)
Had 10 blocks	10 vs. Rider (11/6/18)	15 vs. St. John's (11/26/17)
Had 14 blocks	14 vs. Temple (3/12/14)	15 vs. St. John's (11/26/17)
Didn't hit a 3-pt FG	0-14 at #6 Cincinnati (2/6/18)	0-23 vs. UAB (1/9/13)
Non an OT game	80-73 vs. Miami Ohio (12/18/16)	64-62 at Missouri (12/2/18)
ost an OT game	64-62 at Missouri (12/2/18)	80-73 vs. Miami Oh (12/18/16)
Multiple OT game	103-100 vs. Tulane (1/14/15)	100-103 vs. Tulane (1/14/15)
Category	UCF Player	
Scored 25 pts	26, Aubrey Dawkins at SMU (2	·
Scored 30 pts	35, BJ Taylor vs. Georgia Sout	
Scored 35 pts	35, BJ Taylor vs. Georgia Sout	• • • •
Scored 40 pts	45, Jermaine Taylor vs. Rice (2,	/25/09)
Two players score 20 pts	vs. #11 Wichita State (3/1/18)	
	A.J. Davis (31), B.J. Taylor (23)	
Five players score 10 pts	vs. Temple (1/2/19)	Calling and Lagar
	BJ Taylor (24), Tacko Fall (16),	
Thron rosoruos sooro 10 nto	Terrell Allen (11), Aubrey Daw vs. South Carolina State (12/2)	
Three reserves score 10 pts	, ,	n (10), Chance McSpadden (10)
Made 20 FG		1 11
Made 20 FG Attempted 20 FG	23, Bo Clark vs. Florida Tech (2 21, B.J. Taylor vs. #11 Wichita	
Attempted 30 FG	31, Jermaine Taylor vs. ECU (3,	
Made 5 3-point FG	5, Aubrey Dawkins vs. Illinois	
Made 6 3-point FG	6, BJ Taylor vs. Georgia South	
Made 7 3-point FG	11, Matt Williams vs. USF (1/1	· · · ·
Made 10 3-point FG	11, Matt Williams vs. USF (1/1	
Attempted 15 3-pt FG	21, Matt Williams vs. USF (1/1	
Attempted 20 3-pt FG	21, Matt Williams vs. USF (1/1	· ·
Made 10 FT	10, BJ Taylor vs. ECU (1/13/19	
Made 15 FT	15, Bennie Shaw vs. Medgar E	
Attempted 15 FT	15, Tacko Fall vs. NKU (11/24/	
Attempted 17 FT	17, Isaiah Sykes at Rutgers (1/2	•
Had 15 rebounds	15, A.J. Davis vs. Mercer (11/1	
Had 20 rebounds	20, Paul Reed at Marist (12/22	
Had 10 assists	10, B.J. Taylor vs. Mississippi S	
Had 12 assists	13, Brandon Goodwin at Tulan	
Had 6 blocks	6, Tacko Fall at Missouri (12/2	/18)
	8, Tom Herzog vs. Bethune-Co	okman (12/11/10)
Had 8 blocks Had 7 steals	8, Tom Herzog vs. Bethune-Co 9, Isaiah Sykes vs. Georgia Sou Isaiah Sykes vs. East Carolina -	thwestern (2/26/13)

RECORDS WATCH

1.	in. 200 attempts) Tacko Fall (2015-present)	.741 (436-588
1. 2.	Willie Edison (1980-82)	.617 (246-399
3.	Tyrone Sparrow (1975-77)	.598 (158-264
4.	Jerry Prather (1974-78)	.584 (757-1,297
5.	Staphon Blair (2012-16)	.583 (215-369
Caı	reer Rebound Average	
1.	Ed Fluitt (1971-73)	12.0
2.	Ed Smith (1972-74)	9.9
3.	Ruben Cotton (1979-81)	9.6
4.	Ken Leeks (1988-92)	8.8
5.	Jerry Prather (1974-78)	8.2
6.	Keith Clanton (2009-13)	7.8
7	Lee Riley (1974-77)	7.7
8.	Tacko Fall (2015-present)	7.6
9.	Dan Faison (1983-85)	7.5
	Don Mathis (1970-72)	7.5
Caı 1.	reer Blocks Tacko Fall (2015-present)	253
2.	Keith Clanton (2009-13)	227
<u>2.</u> 3.	Ken Leeks (1988-92)	141
3. 4.	Paul Reed (2001-02)	127
5.	Issac McKinnon (1979-83)	106
6.	Staphon Blair (2012-16)	99
7.	John Friday (1984-85, 86-87)	94
8.	Josh Bodden (2000-04)	88
9.	Chad Brown (2015-present)	87
10.	Anthony Williams (2004-06)	86
Caı	reer Rebounds	
1.	Keith Clanton (2009-13)	1,000
2.	Ken Leeks (1988-92)	942
3.	Jerry Prather (1974-78)	849
4.	Tacko Fall (2015-present)	787
5.	Isaiah Sykes (2010-14)	764
6.	Willy Belotte (1972-76)	698
7.	Paul Reed (1999-02)	685
8. 9.	A.J. Davis (2015-18)	633
9. 10.	Dan Faison (1982-85) Mario Lovett (1996-01)	608
<u></u>	F Th	
Cai 1.	reer Free Throws Bo Clark (1975-77, 78-80)	456
2.	Ken Leeks (1988-92)	413
3.	Mike Clark (1969-73)	410
4.	Keith Clanton (2009-13)	399
5.	BJ Taylor (2014-present)	397
6.	Marcus Jordan (2009-12)	350
7.	Isaiah Sykes (2010-14)	335
8.	A.J. Davis (2015-18)	319
9.	Jermaine Taylor (2005-09)	308
10.	Paul Reed (1999-02)	279
	reer Points	2
1.	Bo Clark (1975-77, 78-80)	2,866
2.	Mike Clark (1969-73)	2,085
3.	Jermaine Taylor (2005-09)	1,979
4. 5.	Jerry Prather (1974-78)	1,778 1,763
5. 6.	Ken Leeks (1988-92) Keith Clanton (2009-13)	
ъ. 7.	Isaiah Sykes (2010-14)	1,718 1,545
7. 8.	Darryl Davis (1991-95)	1,543
o. 9.	BJ Taylor (2014-present)	1,540 1,459
<u>10</u> .		1,387
-0.	Tacko Fall (2015-present)	1,011

Cai	reer 3-Point Field Goals	
1.	Matt Williams (2012-17)	274
2.	Jermaine Taylor (2005-09)	251
3.	Jason Thornton (1998-02)	220
4.	Mike O'Donnell (2005-08)	195
5.	Isaac Sosa (2008-11)	190
6.	Josh Peppers (2003-07)	180
7.	D'Quarius Stewart (1996-00)	175
_	Harry Kennedy (1995-97)	175
9. 10.	Ray Abellard (2001-03) BJ Taylor (2014-present)	168 160
10.	by laylor (2014-present)	100
	reer Assists	
1.	Sinua Phillips (1990-94)	531
<u>2.</u> 3.	Cory Perry (1996-00) Al Miller (1999-03)	512 397
4.	Mike Clark (1969-73)	361
5.	Isaiah Sykes (2010-14)	336
6.	Mike O'Donnell (2005-08)	319
7.	Bo Clark (1975-77, 78-80)	302
	Darryl Davis (1991-95)	302
9.	BJ Taylor (2014-present)	288
10.	Daiquan Walker (2012-16)	268
Sin	gle-Season Field Goal Percentage	
	in. 100 attempts)	
1.	Tacko Fall (2017-18)	.767 (79-103)
2.	Tacko Fall (2018-19)	.762 (93-122)
3.	Tacko Fall (2015-16)	.750 (96-128)
4.	Tacko Fall (2016-17)	.715 (168-235)
5.	Davin Granberry (1997-98)	.672 (88-131)
Sin	gle-Season Free Throws	
1.	Marcus Jordan (2010-11)	165
2.	Mike Clark (1970-71)	158
3.	Bo Clark (1976-77)	144
4.	Jermaine Taylor (2008-09)	138
5.	Mike Clark (1971-72)	134
6.	Ray Abellard (2002-03)	130
7.	Bo Clark (1979-80)	129
8. 9.	BJ Taylor (2018-19) BJ Taylor (2016-17)	128 126
<i>3</i> .	Cleveland Jackson (1978-79)	120
		126
	, , , , , , , , , , , , , , , , , , , ,	126
	gle-Season Free Throw Attempts	
1.	gle-Season Free Throw Attempts Mike Clark (1970-71)	225
<u>1.</u> 2.	gle-Season Free Throw Attempts Mike Clark (1970-71) Marcus Jordan (2010-11)	225 213
1. 2. 3.	gle-Season Free Throw Attempts Mike Clark (1970-71) Marcus Jordan (2010-11) Isaiah Sykes (2013-14)	225 213 198
1. 2. 3. 4.	gle-Season Free Throw Attempts Mike Clark (1970-71) Marcus Jordan (2010-11) Isaiah Sykes (2013-14) Isaiah Sykes (2012-13)	225 213 198 188
1. 2. 3. 4. 5.	gle-Season Free Throw Attempts Mike Clark (1970-71) Marcus Jordan (2010-11) Isaiah Sykes (2013-14) Isaiah Sykes (2012-13) Ken Leeks (1991-92)	225 213 198 188 186
1. 2. 3. 4.	gle-Season Free Throw Attempts Mike Clark (1970-71) Marcus Jordan (2010-11) Isaiah Sykes (2013-14) Isaiah Sykes (2012-13) Ken Leeks (1991-92) Mike Clark (1971-72)	225 213 198 188
1. 2. 3. 4. 5. 6.	gle-Season Free Throw Attempts Mike Clark (1970-71) Marcus Jordan (2010-11) Isaiah Sykes (2013-14) Isaiah Sykes (2012-13) Ken Leeks (1991-92) Mike Clark (1971-72) Keith Clanton (2012-13)	225 213 198 188 186 186
1. 2. 3. 4. 5. 6. 7.	gle-Season Free Throw Attempts Mike Clark (1970-71) Marcus Jordan (2010-11) Isaiah Sykes (2013-14) Isaiah Sykes (2012-13) Ken Leeks (1991-92) Mike Clark (1971-72) Keith Clanton (2012-13) Keith Clanton (2010-11) BJ Taylor (2016-17)	225 213 198 188 186 185
1. 2. 3. 4. 5. 6. 7. 8.	gle-Season Free Throw Attempts Mike Clark (1970-71) Marcus Jordan (2010-11) Isaiah Sykes (2013-14) Isaiah Sykes (2012-13) Ken Leeks (1991-92) Mike Clark (1971-72) Keith Clanton (2012-13) Keith Clanton (2010-11) BJ Taylor (2016-17) Bo Clark (1976-77)	225 213 198 188 186 185 177 176 175
1. 2. 3. 4. 5. 6. 7. 8.	gle-Season Free Throw Attempts Mike Clark (1970-71) Marcus Jordan (2010-11) Isaiah Sykes (2013-14) Isaiah Sykes (2012-13) Ken Leeks (1991-92) Mike Clark (1971-72) Keith Clanton (2012-13) Keith Clanton (2010-11) BJ Taylor (2016-17)	225 213 198 188 186 185 177 176
1. 2. 3. 4. 5. 6. 7. 8. 9. 10.	gle-Season Free Throw Attempts Mike Clark (1970-71) Marcus Jordan (2010-11) Isaiah Sykes (2013-14) Isaiah Sykes (2012-13) Ken Leeks (1991-92) Mike Clark (1971-72) Keith Clanton (2012-13) Keith Clanton (2010-11) BJ Taylor (2016-17) BJ Clark (1976-77) BJ Taylor (2018-19)	225 213 198 188 186 185 177 176 175
1. 2. 3. 4. 5. 6. 7. 8. 9. 10.	gle-Season Free Throw Attempts Mike Clark (1970-71) Marcus Jordan (2010-11) Isaiah Sykes (2013-14) Isaiah Sykes (2012-13) Ken Leeks (1991-92) Mike Clark (1971-72) Keith Clanton (2012-13) Keith Clanton (2010-11) BJ Taylor (2016-17) Bo Clark (1976-77) BJ Taylor (2018-19) gle-Season Rebounds	225 213 198 188 186 185 177 176 175
1. 2. 3. 4. 5. 6. 7. 8. 9. 10.	gle-Season Free Throw Attempts Mike Clark (1970-71) Marcus Jordan (2010-11) Isaiah Sykes (2013-14) Isaiah Sykes (2012-13) Ken Leeks (1991-92) Mike Clark (1971-72) Keith Clanton (2012-13) Keith Clanton (2010-11) BJ Taylor (2016-17) BJ Clark (1976-77) BJ Taylor (2018-19)	225 213 198 188 186 185 177 176 175 172
1. 2. 3. 4. 5. 6. 7. 8. 9. 10.	gle-Season Free Throw Attempts Mike Clark (1970-71) Marcus Jordan (2010-11) Isaiah Sykes (2013-14) Isaiah Sykes (2012-13) Ken Leeks (1991-92) Mike Clark (1971-72) Keith Clanton (2012-13) Keith Clanton (2010-11) BJ Taylor (2016-17) BO Clark (1976-77) BJ Taylor (2018-19) gle-Season Rebounds Ed Fluitt (1971-72)	225 213 198 188 186 185 177 176 175 172 167
1. 2. 3. 4. 5. 6. 7. 8. 9. 10. 2.	gle-Season Free Throw Attempts Mike Clark (1970-71) Marcus Jordan (2010-11) Isaiah Sykes (2013-14) Isaiah Sykes (2012-13) Ken Leeks (1991-92) Mike Clark (1971-72) Keith Clanton (2012-13) Keith Clanton (2010-11) BJ Taylor (2016-17) Bo Clark (1976-77) BJ Taylor (2018-19) gle-Season Rebounds Ed Fluitt (1971-72) Tacko Fall (2016-17) Ruben Cotton (1979-80) Dean Rossin (1980-81)	225 213 198 188 186 185 177 176 175 172 167
1. 2. 3. 4. 5. 6. 7. 8. 9. 10. 2. 3.	gle-Season Free Throw Attempts Mike Clark (1970-71) Marcus Jordan (2010-11) Isaiah Sykes (2013-14) Isaiah Sykes (2012-13) Ken Leeks (1991-92) Mike Clark (1971-72) Keith Clanton (2012-13) Keith Clanton (2010-11) BJ Taylor (2016-17) Bo Clark (1976-77) BJ Taylor (2018-19) gle-Season Rebounds Ed Fluitt (1971-72) Tacko Fall (2016-17) Ruben Cotton (1979-80)	225 213 198 188 186 185 177 176 175 172 167
1. 2. 3. 4. 5. 6. 7. 8. 9. 10. 2. 3. 4. 5. 5.	gle-Season Free Throw Attempts Mike Clark (1970-71) Isaiah Sykes (2013-14) Isaiah Sykes (2012-13) Ken Leeks (1991-92) Mike Clark (1971-72) Keith Clanton (2010-11) BJ Taylor (2016-17) BO Clark (1976-77) BJ Taylor (2018-19) gle-Season Rebounds Ed Fluitt (1971-72) Tacko Fall (2016-17) Ruben Cotton (1979-80) Dean Rossin (1980-81) Ken Leeks (1990-91)	225 213 198 188 186 185 177 176 175 172 167
3. 4. 5. 6. 7. 8. 9. 10. 2. 3. 4. 5. 5. 6. 7. 8. 9. 10. 5. 5. 5. 5. 5. 5. 6. 7. 5. 5. 5. 5. 5. 5. 5. 5. 5. 5. 5. 5. 5.	gle-Season Free Throw Attempts Mike Clark (1970-71) Isaiah Sykes (2010-11) Isaiah Sykes (2012-13) Ken Leeks (1991-92) Mike Clark (1971-72) Keith Clanton (2010-11) BJ Taylor (2016-17) BO Clark (1976-77) BJ Taylor (2018-19) gle-Season Rebounds Ed Fluitt (1971-72) Tacko Fall (2016-17) Ruben Cotton (1979-80) Dean Rossin (1980-81) Ken Leeks (1990-91) gle-Season Rebound Average	225 213 198 188 186 185 177 176 175 172 167 364 343 320 299 268
1. 2. 3. 4. 5. 6. 7. 8. 9. 10. 5.	gle-Season Free Throw Attempts Mike Clark (1970-71) Isaiah Sykes (2013-14) Isaiah Sykes (2012-13) Ken Leeks (1991-92) Mike Clark (1971-72) Keith Clanton (2012-13) Keith Clanton (2012-13) Keith Clanton (2010-11) BJ Taylor (2016-17) Bo Clark (1976-77) BJ Taylor (2018-19) gle-Season Rebounds Ed Fluitt (1971-72) Tacko Fall (2016-17) Ruben Cotton (1979-80) Dean Rossin (1980-81) Ken Leeks (1990-91) gle-Season Rebound Average Ed Fluitt (1971-72)	225 213 198 188 186 185 177 176 175 172 167
3. 4. 5. 6. 7. 8. 9. 10. 2. 3. 4. 5. 5. 6. 7. 8. 9. 10. 5. 5. 5. 5. 5. 5. 6. 7. 5. 5. 5. 5. 5. 5. 5. 5. 5. 5. 5. 5. 5.	gle-Season Free Throw Attempts Mike Clark (1970-71) Isaiah Sykes (2010-11) Isaiah Sykes (2012-13) Ken Leeks (1991-92) Mike Clark (1971-72) Keith Clanton (2010-11) BJ Taylor (2016-17) BO Clark (1976-77) BJ Taylor (2018-19) gle-Season Rebounds Ed Fluitt (1971-72) Tacko Fall (2016-17) Ruben Cotton (1979-80) Dean Rossin (1980-81) Ken Leeks (1990-91) gle-Season Rebound Average	225 213 198 188 186 185 177 176 175 172 167 364 343 320 299 268
1. 2. 3. 4. 5. 6. 7. 8. 9. 10. 5. Sin 1. 2. 2. 2.	gle-Season Free Throw Attempts Mike Clark (1970-71) Marcus Jordan (2010-11) Isaiah Sykes (2013-14) Isaiah Sykes (2012-13) Ken Leeks (1991-92) Mike Clark (1971-72) Keith Clanton (2012-13) Keith Clanton (2010-11) BJ Taylor (2016-17) Bo Clark (1976-77) BJ Taylor (2018-19) gle-Season Rebounds Ed Fluitt (1971-72) Tacko Fall (2016-17) Ruben Cotton (1979-80) Dean Rossin (1980-81) Ken Leeks (1990-91) gle-Season Rebound Average Ed Fluitt (1971-72) Ruben Cotton (1979-80)	225 213 198 188 186 185 177 176 175 172 167 364 343 320 299 268
1. 2. 3. 4. 5. 6. 7. 8. 9. 10. 5. Sin 1. 2. 3. 3. 3. 3. 3. 3. 3. 3. 3. 3. 3. 3. 3.	gle-Season Free Throw Attempts Mike Clark (1970-71) Marcus Jordan (2010-11) Isaiah Sykes (2013-14) Isaiah Sykes (2012-13) Ken Leeks (1991-92) Mike Clark (1971-72) Keith Clanton (2012-13) Keith Clanton (2010-11) BJ Taylor (2016-17) Bo Clark (1976-77) BJ Taylor (2018-19) gle-Season Rebounds Ed Fluitt (1971-72) Tacko Fall (2016-17) Ruben Cotton (1979-80) Dean Rossin (1980-81) Ken Leeks (1990-91) gle-Season Rebound Average Ed Fluitt (1971-72) Ruben Cotton (1979-80) Dean Rossin (1980-81)	225 213 198 188 186 185 177 176 175 172 167 364 343 320 299 268
1. 2. 3. 4. 5. 6. 7. 8. 9. 10. 5. Sin 1. 2. 3. 4. 5. 4. 6.	gle-Season Free Throw Attempts Mike Clark (1970-71) Marcus Jordan (2010-11) Isaiah Sykes (2013-14) Isaiah Sykes (2012-13) Ken Leeks (1991-92) Mike Clark (1971-72) Keith Clanton (2012-13) Keith Clanton (2010-11) BJ Taylor (2016-17) Bo Clark (1976-77) BJ Taylor (2018-19) gle-Season Rebounds Ed Fluitt (1971-72) Tacko Fall (2016-17) Ruben Cotton (1979-80) Dean Rossin (1980-81) Ken Leeks (1990-91) gle-Season Rebound Average Ed Fluitt (1971-72) Ruben Cotton (1979-80) Dean Rossin (1980-81) Ken Leeks (1990-91) Wil Nix (1978-79) Tacko Fall (2016-17)	225 213 198 188 186 185 177 176 175 172 167 364 343 320 299 268 14.0 11.0 10.7 9.9 9.9 9.5
1. 2. 3. 4. 5. 5. 5. Sin 1. 2. 3. 4. 5. 6. 7. 6. 7. 7. 7. 7.	gle-Season Free Throw Attempts Mike Clark (1970-71) Marcus Jordan (2010-11) Isaiah Sykes (2013-14) Isaiah Sykes (2012-13) Ken Leeks (1991-92) Mike Clark (1971-72) Keith Clanton (2012-13) Keith Clanton (2010-11) BJ Taylor (2016-17) Bo Clark (1976-77) BJ Taylor (2018-19) gle-Season Rebounds Ed Fluitt (1971-72) Tacko Fall (2016-17) Ruben Cotton (1979-80) Dean Rossin (1980-81) Ken Leeks (1990-91) gle-Season Rebound Average Ed Fluitt (1971-72) Ruben Cotton (1979-80) Dean Rossin (1980-81) Ken Leeks (1990-91) Wil Nix (1978-79) Tacko Fall (2016-17) Ed Smith (1973-74)	225 213 198 188 186 185 177 176 175 172 167 364 343 320 299 268 14.0 11.0 10.7 9.9 9.9 9.5 9.3
1. 2. 3. 4. 5. 6. 7. 8. 9. 10. 5. Sin 1. 2. 3. 4. 5. 6. 7. 8. 9. 6. 7. 8. 8. 9. 9. 9. 9. 9. 9. 9. 9. 9. 9. 9. 9. 9.	gle-Season Free Throw Attempts Mike Clark (1970-71) Marcus Jordan (2010-11) Isaiah Sykes (2013-14) Isaiah Sykes (2012-13) Ken Leeks (1991-92) Mike Clark (1971-72) Keith Clanton (2012-13) Keith Clanton (2010-11) BJ Taylor (2016-17) Bo Clark (1976-77) BJ Taylor (2018-19) gle-Season Rebounds Ed Fluitt (1971-72) Tacko Fall (2016-17) Ruben Cotton (1979-80) Dean Rossin (1980-81) Ken Leeks (1990-91) gle-Season Rebound Average Ed Fluitt (1971-72) Ruben Cotton (1979-80) Dean Rossin (1980-81) Ken Leeks (1990-91) Wil Nix (1978-79) Tacko Fall (2016-17) Ed Smith (1973-74) Ken Leeks (1989-90)	225 213 198 188 186 185 177 176 175 172 167 364 343 320 299 268 14.0 11.0 10.7 9.9 9.9 9.5 9.3
1. 2. 3. 4. 5. 5. 5. Sin 1. 2. 3. 4. 5. 6. 7. 6. 7. 7. 7. 7.	gle-Season Free Throw Attempts Mike Clark (1970-71) Marcus Jordan (2010-11) Isaiah Sykes (2013-14) Isaiah Sykes (2012-13) Ken Leeks (1991-92) Mike Clark (1971-72) Keith Clanton (2012-13) Keith Clanton (2010-11) BJ Taylor (2016-17) Bo Clark (1976-77) BJ Taylor (2018-19) gle-Season Rebounds Ed Fluitt (1971-72) Tacko Fall (2016-17) Ruben Cotton (1979-80) Dean Rossin (1980-81) Ken Leeks (1990-91) gle-Season Rebound Average Ed Fluitt (1971-72) Ruben Cotton (1979-80) Dean Rossin (1980-81) Ken Leeks (1990-91) Wil Nix (1978-79) Tacko Fall (2016-17) Ed Smith (1973-74)	225 213 198 188 186 185 177 176 175 172 167 364 343 320 299 268 14.0 11.0 10.7 9.9 9.9 9.5 9.3

Sin	Single-Season Blocks					
1.	Tacko Fall (2016-17)	94				
2.	John Friday (1986-87)	74				
3.	Tacko Fall (2015-16)	70				
4.	Keith Clanton (2012-13)	63				
5.	Keith Clanton (2010-11)	60				
6.	Keith Clanton (2011-12)	59				
	Tom Herzog (2010-11)	59				
	Isaac McKinnon (1983-84)	59				
9.	Tacko Fall (2018-19)	58				
	Paul Reed (2000-01)	56				

Single-Game Field Goal Percentage

min	10	attem	nts
1111111.	10	ulleiii	$\mu\iota s \iota$

1.	Tacko Fall	1.000 (10-10)
		vs. Villanova (11/20/16)
	Eddie Rhodes	1.000 (10-10)
		vs. Florida International (12/4/80)
	Jerry Prather	1.000 (10-10)
		vs. Dickinson (1/10/76)
4.	Keith Clanton	.933 (14-15)
		vs. Bethune-Cookman (12/12/12)
5.	Tacko Fall	.917 (11-12)
		vs. Miami-Ohio (12/18/16)
6.	Tacko Fall	.917 (11-12)
		at Stetson (12/2/15)
7.	Tacko Fall	.909 (10-11)
_		vs. Bethune-Cookman (12/21/16)
_	Pat Crocklin	vs. Bethune-Cookman (12/21/16) .909 (10-11)
_	Pat Crocklin	· · · · · ·
9.	Pat Crocklin A.J. Davis	.909 (10-11) vs. Mercer (2/22/86) .900 (9-10)
9.	A.J. Davis	.909 (10-11) vs. Mercer (2/22/86) .900 (9-10) at Memphis (2/11/18)
9.		.909 (10-11) vs. Mercer (2/22/86) .900 (9-10) at Memphis (2/11/18) .900 (9-10)
9.	A.J. Davis	.909 (10-11) vs. Mercer (2/22/86) .900 (9-10) at Memphis (2/11/18)
9.	A.J. Davis	.909 (10-11) vs. Mercer (2/22/86) .900 (9-10) at Memphis (2/11/18) .900 (9-10) vs. Alabama State (11/13/12) .900 (9-10)
9.	A.J. Davis Keith Clanton Josh Peppers	.909 (10-11) vs. Mercer (2/22/86) .900 (9-10) at Memphis (2/11/18) .900 (9-10) vs. Alabama State (11/13/12) .900 (9-10) at East Carolina (2/7/07)
9.	A.J. Davis Keith Clanton	.909 (10-11) vs. Mercer (2/22/86) .900 (9-10) at Memphis (2/11/18) .900 (9-10) vs. Alabama State (11/13/12) .900 (9-10) at East Carolina (2/7/07) .900 (9-10)
9.	A.J. Davis Keith Clanton Josh Peppers Anthony Williams	.909 (10-11) vs. Mercer (2/22/86) .900 (9-10) at Memphis (2/11/18) .900 (9-10) vs. Alabama State (11/13/12) .900 (9-10) at East Carolina (2/7/07) .900 (9-10) vs. Campbell (12/16/04)
9.	A.J. Davis Keith Clanton Josh Peppers	.909 (10-11) vs. Mercer (2/22/86) .900 (9-10) at Memphis (2/11/18) .900 (9-10) vs. Alabama State (11/13/12) .900 (9-10) at East Carolina (2/7/07) .900 (9-10)

Single-Game Free Throws

1.	Bennie Shaw vs. Medger Evers (12/18/75)	15
2.	Jermaine Taylor vs. Sam Houston St. (1/3/09)	14
	Stacey Castle vs. Georgia State (1/20/96)	14
	Victor Saxton vs. Mercer (2/15/93)	14
	Mike Clark vs. Greensboro (12/19/70)	14
6.	BJ Taylor at Memphis (1/17/15)	13
	Lavell Payne at Houston (1/24/07)	13
	Brad Traina vs. Stetson (2/14/98)	13
	Fred Crawford vs. FIU (2/12/88)	13

Single-Game Blocks

1.	Tom Herzog vs. Bethune-Cookman (12/11/10)	8
	Keith Clanton vs. SE Louisiana (12/4/10)	8
	Tony Davis at USF (12/1/07)	8
4.	Staphon Blair vs. USC Upstate (11/23/14)	7
	Keith Clanton vs. Southern Miss (2/6/13)	7
	John Friday vs. Delaware State (1/10/87)	7
	John Friday vs. Western Illinois (1/5/87)	7
8.	Tacko Fall at Missouri (12/2/18)	6
8.	Tacko Fall at Missouri (12/2/18) Tacko Fall vs. TCU (3/28/17)	6
8.	. , , ,	
8.	Tacko Fall vs. TCU (3/28/17)	6
8.	Tacko Fall vs. TCU (3/28/17) Tacko Fall vs. Florida Atlantic (12/12/15)	6
8.	Tacko Fall vs. TCU (3/28/17) Tacko Fall vs. Florida Atlantic (12/12/15) Keith Clanton vs. Saint Thomas (11/12/11)	6 6

NATIONAL POLLS

Associated Press Poll

USA Today Coaches Poll

WEEK-BY-WEEK

Rk	Team	Record	Points
1	Tennessee (40)	22-1	1573
2	Duke (24)	21-2	1554
3	Gonzaga	23-2	1457
4	Virginia	20-2	1406
5	Kentucky	20-3	1330
6	Michigan	22-2	1253
7	Nevada	23-1	1230
8	North Carolina	19-4	1178
9	Houston	23-1	1022
10	Marquette	20-4	953
11	Michigan State	19-5	948
12	Purdue	17-6	900
13	Villanova	19-5	753
14	Kansas	18-6	699
15	Texas Tech	19-5	660
16	Louisville	17-7	542
17	Florida State	18-5	455
18	Kansas State	18-5	444
19	LSU	19-4	437
20	Wisconsin	17-7	403
21	Iowa	19-5	399
22	Virginia Tech	18-5	393
23	Iowa State	18-6	280
24	Maryland	18-6	196
25	Buffalo	20-3	170

Rk	Team	Record	Points
1	Tennessee (30)	22-1	798
2	Duke (2)	21-2	768
3	Gonzaga	23-2	734
4	Virginia	20-2	689
5	Kentucky	20-3	667
6	Nevada	23-1	609
7	Michigan	22-2	607
8	North Carolina	19-4	583
9	Houston	23-1	517
10	Marquette	20-4	488
11	Purdue	17-6	430
12	Michigan State	19-5	420
13	Villanova	19-5	411
14	Kansas	18-6	320
15	Texas Tech	19-5	305
16	Virginia Tech	18-5	266
17	Iowa	19-5	250
18	Kansas State	18-5	233
19	Florida State	18-5	211
20	Louisville	17-7	207
21	LSU	19-4	200
22	Iowa State	18-6	194
23	Wisconsin	17-7	174
24	Buffalo	20-3	86
25	Maryland	18-6	65

Week	AP	Coaches	NET
Preseason	RV (15)	RV (5)	
Week 2		RV (5)	
Week 3		RV (2)	
Week 4	RV (3)	RV (9)	49
Week 5		RV (5)	71
Week 6		RV (7)	61
Week 7		RV (7)	56
Week 8		RV (8)	46
Week 9		RV (9)	34
Week 10	RV (6)	RV (14)	31
Week 11	RV (17)	RV (26)	33
Week 12		RV (3)	37
Week 13			41
Week 14			43
Week 15			46
Week 16			
Week 17			
Week 18			

Others receiving votes: Cincinnati 76, Auburn 35, Wofford 22, Washington 17, Lipscomb 6, TCU 5, Texas 3, Clemson 1

Others receiving votes: Cincinnati 45, Mississippi State 22, Auburn 20, Washington 16, Furman 13, Wofford 13, Arizona State 8, North Texas 7, Texas 6, Hofstra 6, NC State 5, Ole Miss 4, Syracuse 2, Toledo 1

MISCELLANEOUS STATS

			Point	s in Pa	int	Pts C	ff TOs		2nd (Chance	Pts	Fast	Break I	Pts
Date	Орр.	W/L	UCF	Орр	Diff	UCF	Орр	Diff	UCF	Орр	Diff	UCF	Орр	Diff
N6	Rider	W	42	30	+12	21	12	+9	9	22	-13	17	6	+11
N11	FAU	L	40	24	+16	17	13	+4	15	12	+3	11	12	-1
N15	vs. Fullerton	W	34	28	+6	15	11	+4	19	8	+11	8	13	-5
N16	vs. Saint Joe's	W	38	18	+20	19	11	+8	14	6	+8	14	12	+2
N18	vs. WKU	W	30	24	+6	23	12	+11	11	10	+1	11	14	-3
N24	NKU	W	30	18	+12	2	3	-1	14	5	+9	8	1	+7
N29	Alabama	W	28	34	-6	8	8		7	18	-11	13	6	+7
D2	at Missouri	L	18	20	-2	9	22	-13	7	16	-9	4	0	+4
D8	Grambling	W	20	24	-4	10	11	-1	13	14	-1	11	4	+7
D11	Ga. Southern	W	32	48	-16	8	18	-10	13	7	+6	7	20	-13
D16	Stetson	W	36	28	+8	15	8	+7	15	12	+3	26	10	+16
D21	Illinois State	W	38	18	+20	22	8	+14	14	7	+7	9	14	-5
J2	Temple	W	44	16	+28	19	9	+10	12	13	-1	14	15	-1
J5	at UConn	W	22	18	+4	20	19	+1	0	6	-6	14	7	+7
J13	ECU	W	24	22	+2	12	12		17	9	+8	24	12	+12
J16	at Wichita State	L	18	18		12	7	+5	9	8	+1	5	4	+1
J19	Tulsa	W	24	18	+6	12	9	+3	5	2	+3	12	23	-11
J23	at Tulane	W	40	20	+20	21	7	+14	17	14	+3	17	4	+13
J27	at Memphis	L	30	38	-8	12	13	-1	11	14	-3	11	5	+6
J31	UConn	W	32	22	+10	10	10		10	15	-5	16	17	-1
F7	Houston	L	22	20	+2	9	15	-6	4	9	-5	22	18	+4
F10	at SMU	W	32	24	+8	10	13	-3	6	15	-9	9	12	-3
F13	S. Florida													
F16	Memphis													
F21	at Cincinnati													
F24	SMU													
F27	at S. Florida													
M2	at Houston													
M7	Cincinnati													
M9	at Temple													

DUNK COUNTER

Player	Dunks	
Terrell Allen		
Frank Bertz	2	
Chad Brown	18	
Aubrey Dawkins	13	
Ceasar DeJesus		
Tacko Fall	52	
Dayon Griffin	1	
Chance McSpadden		
Collin Smith	4	
BJ Taylor		

JOHNNY **DAWKINS**





Johnny Dawkins was named UCF's seventh head men's basketball coach on Mar. 23, 2016 and has had immediate success in his first two seasons with the Knights.

Dawkins took over a 12-18 squad that hadn't finished above .500 since 2012-13 and led the Knights to a 24-12 record in his first season at the helm, the sixth best turnaround in the nation. With just seven scholarship players due to transfers and injuries, the Knights earned the fourth seed – their highest ever – in the American Athletic Conference Tournament, eventually falling to league champion

SMU in the semifinals.

A season full of firsts, UCF hosted its first NIT game in 2016-17, defeating Colorado for the program's first ever win in an NIT or NCAA Tournament game. The Knights went on to defeat top seeded Illinois State on the road, before coming home to the first ever sell-out crowd at CFE Arena and winning 68-58 over Illinois to earn a spot in the NIT Final Four.

Under Dawkins' leadership, UCF led all of NCAA Division I in defensive field goal percentage in 2016-17, holding opponents to just 36.5 percent from the floor. The Knights were also sixth in the nation, allowing only 61.2 points per game, and gave up 45 or less points in four games over the course of the year.

Dawkins was named a finalist for both the Jim Phelan and Ben Jobe National Coach of the Year awards his first season at UCF, but he also guided a number of his players to accomplishments along the way.

2016-17 Individual Honors

- Tacko Fall was named The American Defensive Player of the Year, Lefty
 Driesell Defensive All-America, and finalist for Kareem Abdul-Jabbar Award
- B.J. Taylor earned Second Team All-Conference honors from The American after leading UCF with 17.4 points per game
- Matt Williams set new UCF records for three-pointers in a career, in a season and in a game, before signing a professional contract with the Miami Heat

In year two at the helm, Dawkins had to deal with significant injuries to his three best players. His son, Aubrey Dawkins, missed the entire season with a shoulder injury, B.J. Taylor missed the first half of the season, and Tacko Fall missed the second half of the year. Taylor and Fall only played one game together.

Through the injuries, Dawkins led the Knights to a 19-13 record, second only to his first season record in the last five years of UCF Basketball.

The team also had a number of firsts in year two under Dawkins.

Firsts in 2017-18

- First win over UConn at home and first since joining The American
- First win over SMU since joining The American
- First win over Memphis on the road
- First win over a ranked opponent in a true road game, defeating No. 24 Alabama

And the defense was as good as ever in Dawkins' second year coaching the Black and Gold.

Defensive Accomplishments in 2017-18

- Held three opponents under 40 points

 Before the season, UCF had only held two opponents to less than 40 points in 33-year Division I history
- Set new school record, holding SMU to 37 points
- Ranked third in the nation, holding opponents to 61.7 points per game
- Ranked 10th in the nation, holding opponents to 40.1 percent from the field

COACHING EXPERIENCE

2016-present	UCF	Head Coach
2008-16	Stanford	Head Coach
2000-08	Duke	Associate Head Coach
2006-08	USA Basketball	Player Personnel
1998-99	Duke	Assistant Coach

NBA EXPERIENCE

1994-95	Detroit Pistons
1989-94	Philadelphia 76ers
1986-89	San Antonio Spurs
1986	Drafted, Spurs - 10th Overall

In two years, Johnny Dawkins has led UCF to new heights on the basketball court, but he has done an even better job with his players in the classroom. With Dawkins at the helm, the Knights men's basketball program recorded an average semester team GPA over 3.0 for the first time in recorded history. They then did it again, setting a new program record with an average semester GPA of 3.03 this spring.

STANFORD STINT

Stanford put together four 20-win seasons in Dawkins' tenure as head coach. He is only the second coach in Stanford history with at least four 20-win seasons. Stanford's success on the court came against some of the toughest schedules in the nation. During the 2015-16 season, the Cardinal faced the sixth-most difficult slate in the country. A nation-leading 17 of Stanford's 30 games came against RPI Top 50 squads. Stanford's strength of schedule was rated in the top 50 each of the past four seasons, including two in the top 20, with an average rank of 27.75.

The Cardinal basketball program also excelled in the classroom during Dawkins' tenure, earning at least three Pac-12 All-Academic selections for five consecutive seasons and producing back-to-back Pac-12 Scholar-Athlete of the Year recipients (2014, 2015). Stanford also received annual national academic recognition, with three players earning National Association of Basketball Coaches (NABC) Honors Court status in 2015. The Cardinal was one of 20 NCAA Division I teams to earn an NABC Team Academic Excellence Award last season.

In 2012, Dawkins mentored Chasson Randle to become the consummate student-athlete. Randle finished that season as Stanford's all-time leading scorer and earned the program's first Academic All-America First Team selection since 2006. Under Dawkins, Stanford recorded back-to-back perfect Academic Progress Rate scores of 1000 in both the 2012-13 and 2013-14 reports, the two most recent to be released by the NCAA.

Player development was also markedly improved at Stanford under Dawkins' tutelage. Four Cardinal players were selected in the NBA Draft following their collegiate careers.

LEARNING FROM A LEGEND

The Washington, D.C. native coached for 10 years under the legendary Mike Krzyzewski at Duke. During Dawkins' decade as a coach at Duke, the Blue Devils won a national championship (2001), tallied six ACC regular season championships, recorded seven ACC Tournament titles and posted a 330-60 record. In four consecutive seasons from 1999-2002, Duke finished the regular season ranked No. 1 in both national polls, a first in college basketball history. Duke reached a No. 1 national ranking in seven of the 10 seasons with Dawkins on the coaching staff.

While at Duke, he also served as the Player Personnel Director for the USA Basketball Senior National Team from 2006-08.





DECORATED DUKIE

Following a prolific high school career at Mackin Catholic in Washington, D.C., Dawkins made his way to Duke, where he would become one of the most decorated players to step foot in Durham, North Carolina.

He played for the Blue Devils from 1983-86, earning Consensus All-America honors twice (1985, 1986). Dawkins was also voted as the 1986 Naismith National Player of the Year and named a Freshman All-American in 1983. During his collegiate career, he helped lead Duke to three NCAA Tournament berths, including an NCAA National Championship Game appearance in 1986. He was listed as an All-ACC honoree in all four seasons as a Blue Devil.

Dawkins finished his career as the school's all-time leading scorer and held that honor until 2006 when J.J. Redick surpassed his mark of 2,556 points. He recorded double-figure point totals in 129-of-133 collegiate games. Dawkins led the Blue Devils in scoring all four years, recording the fourth-highest season point total in school history with 809 in 1986. Dawkins remains Duke's career record-holder in field goals (1,026) and field goals attempted (2,019) while also owning the school's best single-season mark for field goals (331) during the 1986 campaign.

Dawkins was inducted into the Duke Sports Hall of Fame in September 1996. His jersey number 24 was retired by the school.

PROFESSIONAL EXPERIENCE

A 1986 first-round draft pick (10th overall) by San Antonio, Dawkins saw action in nine NBA seasons with the Spurs, Philadelphia 76ers and Detroit Pistons. He averaged 11.1 points and 5.5 assists over 541 career NBA games.

GIVING BACK TO THE GAME

Dawkins has served as a member of the National Association of Basketball Coaches Board of Directors since 2012. He also currently serves on the NCAA Division I Men's Basketball Ethics Coalition, an independent committee of current and former coaches, charged with promoting ethical conduct through leadership, education and mentoring opportunities, while identifying key issues challenging the coaching community.

COACHING RECORD

Year	School	Record	Pct
2008-09	Stanford	20-14	.588
2009-10	Stanford	14-18	.438
2010-11	Stanford	15-16	.484
2011-12	Stanford	26-11	.703
2012-13	Stanford	19-15	.559
2013-14	Stanford	23-13	.639
2014-15	Stanford	24-13	.649
2015-16	Stanford	15-15	.500
2016-17	UCF	24-12	.667
2017-18	UCF	19-13	.594
2018-19	UCF	17-5	.773
Total	11th Season	216-145	.598

COACHING HIGHLIGHTS

2008-09	CBI Semifinals
2011-12	NIT Champions
2012-13	NIT Second Round
2013-14	NCAA Sweet 16
2014-15	NIT Champions
2015-16	NIT Semifinals
	Finalist for Jim Phelan National Coach of the Year
	Finalist for Ben Jobe National Coach of the Year

COLLEGIATE CAREER

1982-86	Duke University
1985-86	Naismith National Player of the Year
	Consensus First Team All-America
	First Team All-ACC
	NCAA East Regional MVP
	ACC Tournament MVP
	Duke Team MVP
	Duke Co-Captain
1984-85	Consensus First Team All-America
	First Team All-ACC
	Duke Team MVP
1983-84	Second Team All-ACC
	Duke Team MVP
1982-83	Freshman All-America
	Second Team All-ACC
	Duke Team MVP

THE DAWKINS FILE

Hometown	Washington, D.C.
High School	Mackin Catholic
College	Duke, 1986



BJTAYLOR

6-2 | 195 | r-senior | quard orlando, fla. | boone hs



2018-19 HIGHS

Points	35	Ga. Southern (12/11/18)
Rebounds	5	2x, last Grambling (12/8/18)
Assists	7	2x, last at SMU (2/10/19)
Steals	3	ECU (1/13/19)
Blocks	1	#12 Houston (2/7/19)
FG made	10	Ga. Southern (12/11/18)
FG attempts	17	Ga. Southern (12/11/18)
3FG made	6	Ga. Southern (12/11/18)
3FG attempts	9	Ga. Southern (12/11/18)
FT made	10	3x, last ECU (1/13/19)
FT attempts	14	Rider (11/6/18)

CAREER HIGHS

Points	35	Ga. Southern (12/11/18)
Rebounds	9	Stetson (11/16/14)
Assists	10	vs. Miss State (11/17/16)
Steals	4	Seattle (11/26/16)
Blocks	1	4x, last #12 Houston (2/7/19)
FG made	11	Tulane (1/14/15)
FG attempts	21	#11 Wichita St. (3/1/18)
3FG made	6	2x, last Ga. Southern (12/11/18)
3FG attempts	10	Memphis (2/22/15)
FT made	13	at Memphis (1/17/15)
FT attempts	15	at Memphis (1/17/15)

MISCELLANEOUS GAME STATS

Led team in scoring	45
Led team in rebounds	1
Led team in assists	44
Double Figure Points	76
Double Figure Rebounds	
Double-Doubles	1
20-Point Games	28
30-Point Games	2
3+ Three Pointers	22
5+ Assists	21
3+ Steals	4
3+ Blocks	

KNIGHT NOTES

2018-19

- Named to The American Weekly Honor Roll three times
- Ninth all-time in program history with 1,459 career points
- With 397 career free throws made, he's now fifth in UCF history
- He's also 10th in three-point field goals made (160) and ninth in assists (288)
- Has led UCF in scoring in 45 of 93 games played in career
- Scored in double figures in 20 out of 22 games on the season
- In last two outings has recorded 14 assists and just two turnovers
- Ranks seventh in The American with 16.7 points per game
- Also ranks 12th in assists per game (3.2), 10th in free throw percentage (76.6), 11th in three-point percentage (36.9), 11th in threes made per game (1.9), and seventh in assist-to-to ratio (1.7).
- Nationally, ranks 26th with 167 free throw attempts and 22nd with 128 free throws made
- Houston 2/7: Had 21 points, seven assists and no turnovers
- UConn 1/31: Scored 21 points and went 9-of-10 from the free throw line
- Temple 1/2: Led Knights with 24 points in conference opener
- Ga. Southern 12/11: Scored a career-high 35 points on six three-pointers
- Grambling 12/8: Led UCF with 21 points on three three-pointers
- Alabama 11/29: Led the Knights with 24 points on 3-of-5 from three and 9-of-11 from the line
- FAU 11/11: Scored 29 points on 9-of-14 from the field
- Rider 11/6: Led the Knights with 22 points and four assists
- Named Preseason Player of the Year in The American
- Also named Preseason First Team All-Conference by the league's coaches
- · Additionally, named Preseason First Team All-Conference by FanRag Sports, NCAA.com, Blue Ribbon Yearbook, NBC Sports
- NCAA.com named Taylor the #5 best senior heading into 2018-19 season

2017-18

- Became the 19th member of UCF's 1,000-Point Club, the third fastest to 1,000 points in UCF's
- Injured during first game of the season and missed 16 straight games with foot injury.
- Had seven 20-point performances in final 14 games of the season.
- Led UCF with 15.9 points per game and would have ranked fifth in The American if qualified
- One of three Knights in the last 20 years to score 15+ ppg in back-to-back seasons.

GAME-BY-GAME

				I Total	1	3-Point	I	Free th	I	,	Rebou	nde	1						
Opponent	Date	a s	m in	fa-faa	pct	3fg-fga	pct	ft-fta	pct	off	def	tot	avo	pf	а	t/o	hlk	c tl	pts avo
RIDER	11/06/	*	33	5-13	.38	2-4	.50	10-14	.71	1	1	2	2.0	1	4	2	0	1	22 22.0
FLA. ATLANTIC	11/11/	*	36	9-14	.64	1-3	.33	10-12	.83	1	1	2	2.0	2	0	0	0	1	29 25.5
vs Cal St. Fullerton	11/15/	*	31	4-12	.33	2-3	.66	4-4	1.00	0	2	2	2.0	2	2	1	0	1	14 21.7
vs Saint Joseph's	11/16/	*	33	2-7	.28	1-4	.25	0-0	.00	0	2	2	2.0	3	2	2	0	0	5 17.5
vs Western Kv.	11/18/	*	37	3-11	.27	2-4	.50	5-7	.71	1	0	1	1.8	0	4	2	0	1	13 16.6
NORTHERN KY.	11/24/	*	34	1-8	.12	1-4	.25	7-11	.63	0	5	5	2.3	1	3	1	0	1	10 15.5
ALABAMA	11/29/	*	37	6-11	.54	3-5	.60	9-11	.81	0	0	0	2.0	2	2	3	0	1	24 16.7
at Mizzou	12/02/	*	32	2-10	.20	1-7	.14	7-7	1.00	0	2	2	2.0	4	4	3	0	0	12 16.1
GRAMBLING	12/08/	*	35	5-13	.38	3-7	.42	8-9	.88	2	3	5	2.3	0	0	2	0	1	21 16.7
GA. SOUTHERN	12/11/	*	38	10-17	.58	6-9	.66	9-11	.81	1	3	4	2.5	0	5	1	0	1	35 18.5
STETSON	12/16/	*	26	3-8	.37	1-5	.20	3-3	1.00	0	2	2	2.5	1	2	0	0	1	10 17.7
ILLINOIS ST.	12/21/	*	32	6-13	.46	1-6	.16	2-2	1.00	0	3	3	2.5	0	5	0	0	2	15 17.5
TEMPLE	01/02/	*	36	7-12	.58	3-7	.42	7-12	.58	0	1	1	2.4	2	2	3	0	0	24 18.0
at UConn	01/05/	*	38	2-7	.28	1-2	.50	7-12	.58	0	2	2	2.4	1	3	5	0	1	12 17.6
EAST CAROLINA	01/13/	*	33	2-12	.16	0-6	.00	10-12	.83	1	1	2	2.3	4	6	2	0	3	14 17.3
at Wichita St.	01/16/	*	33	4-10	.40	2-3	.66	5-9	.55	0	0	0	2.2	3	2	3	0	0	15 17.2
TULSA	01/19/	*	32	3-11	.27	2-8	.25	7-10	.70	0	- 1	1	2.1	2	3	3	0	1	15 17.1
at Tulane	01/23/	*	30	8-15	.53	1-4	.25	0-0	.00	1	2	3	2.2	1	3	1	0	1	17 17.1
at Memphis	01/27/	*	31	3-11	.27	2-6	.33	2-2	1.00	0	- 1	1	2.1	0	2	1	0	1	10 16.7
UCONN	01/31/	*	35	5-12	.41	2-3	.66	9-10	.90	0	0	0	2.0	2	3	4	0	1	21 16.9
HOUSTON	02/07/	*	36	6-12	.50	2-7	.28	7-9	.77	0	2	2	2.0	3	7	0	0	1	21 17.1
at SMU	02/10/	*	37	3-7	.42	2-4	.50	0-0	.00	0	2	2	2.0	0	7	2	0	1	8 16.7
Totals		22	745	99-246	.40	41-111	.36	128-167	.76	8	36	44	2.0	34	71	41	0	21	367 16.7

Games played: 22 Minutes/game: 33.9 Points/game: 16.7 FG Pct: 40.2 3FG Pct: 36.9 FT Pct: 76.6

Rebounds/game: 2.0 Assists/game: 3.2 Turnovers/game: 1.9 Assist/turnover ratio: 1.7 Steals/game: 1.0

TERRELLALLEN

6-3 | 185 | r-junior | guard upper marlboro, md. | dematha catholic



2018-19 HIGHS

Points	22	vs. Saint Joe's (11/16/18)
Rebounds	8	ECU (1/13/19)
Assists	7	2x, last Temple (1/2/19)
Steals	4	2x, last ECU (1/13/19)
Blocks		<u>-</u>
FG made	8	vs. Saint Joe's (11/16/18)
FG attempts	11	vs. Saint Joe's (11/16/18)
3FG made	4	vs. Saint Joe's (11/16/18)
3FG attempts	5	2x, last Ga. Southern (12/11/18)
FT made	6	at UConn (1/5/19)
FT attempts	6	3x, last ECU (1/13/19)

CAREER HIGHS

Points	22	vs. Saint Joe's (11/16/18)
Rebounds	8	2x, last ECU (1/13/19)
Assists	9	at Stetson (12/19/17)
Steals	5	2x, last vs. ECU (3/8/18)
Blocks	1	4x, last vs. Hofstra (3/5/16)
FG made	8	2x, last vs. Saint Joe's (11/16/18)
FG attempts	13	3x, last at JMU (1/21/16)
3FG made	4	vs. Saint Joe's (11/16/18)
3FG attempts	5	4x, last vs. Saint Joe's (11/16/18)
FT made	10	Delaware (2/25/16)
FT attempts	15	High Point (11/18/15)

MISCELLANEOUS GAME STATS

Led team in scoring	9
Led team in rebounds	3
Led team in assists	44
Double Figure Points	22
Double Figure Rebounds	
Double-Doubles	
20-Point Games	2
30-Point Games	
3+ Three Pointers	1
5+ Assists	20
3+ Steals	18
3+ Blocks	

KNIGHT NOTES

2018-19

- Ranks fourth in the league and 26th in the nation with a 2.87 assist-to-turnover ratio
- Has had at least four assists in 14 out of 22 games, ranking seventh in The American with 4.0 apg
- Leads the Knights with 30 steals and ranks 12th in the league with 1.4 steals per game
- Has made 19-of-42 attempts from three-point range (45.2%)
- ECU 1/13: Tied a career-high with eight rebounds to go with nine points and three assists
- Temple 1/2: Scored 11 points and tied a season high with seven assists
- Ga. Southern 12/11: Scored 12 points and had six assists
- WKU 11/18: Had eight points with seven assists and just one turnover
- Saint Joe's 11/16: Led UCF with career-high 22 points on career-high four three-pointers
- FAU 11/11: Had eight points with five assists and just one turnover
- Rider 11/6: Scored 13 points, had five rebounds and dished out four assists with just one turnover
- Played in all 32 games, starting 22 in first season on the court with the Knights.
- Led the Knights with 88 assists and 43 steals.
- Finished 10th in the The American with 1.3 steals per game.
- Recorded multiple assists in 23 of 32 games.
- Averaged 5.5 points and 3.0 rebounds in 30.0 minutes per game.
- Named to American Athletic Conference Honor Roll once.

GAME-BY-GAME

				Tota	1	3-Poin	ters	Free th	rows	F	Rebou	nds								
Opponent	Date	gs	min	fg-fga		3fg-fga	pct	ft-fta	pct	off	def	tot	avg	pf	а	t/o	blk	stl	pts	avg
RIDER	11/06/	*	30	4-6	.66	1-2	.50	4-5	.80	1	4	5	5.0	2	4	1	0	0	13	13.0
FLA. ATLANTIC	11/11/	*	28	3-7	.42	2-4	.50	0-0	.00	0	2	2	3.5	2	5	1	0	0	8	10.5
vs Cal St. Fullerton	11/15/	*	33	3-7	.42	1-2	.50	0-0	.00	0	3	3	3.3	1	4	0	0	2	7	9.3
vs Saint Joseph's	11/16/	*	38	8-11	.72	4-5	.80	2-2	1.00	0	3	3	3.3	3	6	1	0	3	22	12.5
vs Western Ky.	11/18/	*	35	2-5	.40	0-0	.00	4-6	.66	0	2	2	3.0	2	7	1	0	4	8	11.6
NORTHERN KY.	11/24/	*	26	2-6	.33	0-0	.00	1-4	.25	- 1	3	4	3.2	4	5	0	0	0	5	10.5
ALABAMA	11/29/	*	34	2-4	.50	0-0	.00	1-2	.50	0	4	4	3.3	4	4	2	0	0	5	9.7
at Mizzou	12/02/	*	38	2-5	.40	1-3	.33	1-2	.50	- 1	2	3	3.3	3	4	1	0	1	6	9.3
GRAMBLING	12/08/	*	29	1-1	1.00	1-1	1.00	0-0	.00	0	3	3	3.2	1	4	1	0	2	3	8.6
GA. SOUTHERN	12/11/	*	33	5-9	.55	2-5	.40	0-0	.00	0	2	2	3.1	2	6	2	0	0	12	8.9
STETSON	12/16/	*	25	3-6	.50	2-3	.66	0-1	.00	0	5	5	3.3	0	5	3	0	0	8	8.8
ILLINOIS ST.	12/21/	*	23	1-6	.16	0-2	.00	2-2	1.00	0	4	4	3.3	4	2	1	0	1	4	8.4
TEMPLE	01/02/	*	34	3-4	.75	1-1	1.00	4-5	.80	1	4	5	3.5	0	7	4	0	- 1	11	8.6
at UConn	01/05/	*	30	1-5	.20	0-2	.00	6-6	1.00	0	3	3	3.4	1	4	1	0	3	8	8.6
EAST CAROLINA	01/13/	*	30	3-5	.60	1-2	.50	2-6	.33	0	8	8	3.7	2	3	3	0	4	9	8.6
at Wichita St.	01/16/	*	35	1-4	.25	1-1	1.00	0-0	.00	0	2	2	3.6	3	3	1	0	0	3	8.3
TULSA	01/19/	*	29	0-0	.00	0-0	.00	3-4	.75	0	2	2	3.5	3	2	1	0	2	3	7.9
at Tulane	01/23/	*	24	2-2	1.00	1-1	1.00	0-0	.00	0	2	2	3.4	2	4	0	0	2	5	7.8
at Memphis	01/27/	*	24	2-5	.40	1-3	.33	0-0	.00	0	0	0	3.3	3	3	1	0	- 1	5	7.6
UCONN	01/31/	*	18	0-4	.00	0-2	.00	0-0	.00	0	0	0	3.1	2	2	1	0	1	0	7.3
HOUSTON	02/07/	*	31	2-6	.33	0-2	.00	1-1	1.00	1	4	5	3.2	1	3	4	0	2	5	7.1
at SMU	02/10/	*	27	0-6	.00	0-1	.00	0-0	.00	1	1	2	3.1	3	2	1	0	1	0	6.8
Totals		22	654	50-114	.43	19-42	.45	31-46	.67	6	63	69	3.1	48	89	31	0	30	150	6.8

Games played: 22 Minutes/game: 29.7 Points/game: 6.8 FG Pct: 43.9 3FG Pct: 45.2 FT Pct: 67.4

Rebounds/game: 3.1 Assists/game: 4.0 Turnovers/game: 1.4 Assist/turnover ratio: 2.9 Steals/game: 1.4

CEASAR**DEJESUS**

6-2 | 190 | r-sophomore | guard west new york, n.j. | mt. zion prep (md.)



2010-19 HIGHS		
Points	11	UConn (1/31/19)
Rebounds	3	3x, last at Missouri (12/2/18)
Assists	4	FAU (11/11/18)
Steals	2	2x, last at Tulane (1/23/19)
Blocks	1	2x, last at Memphis (1/27/19)
FG made	4	3x, last UConn (1/31/19)
FG attempts	9	Illinois St (12/21/18)
3FG made	1	5x, last at UConn (1/5/19)
3FG attempts	2	5x, last at Tulane (1/23/19)
FT made	5	Stetson (12/16/18)
FT attempts	5	Stetson (12/16/18)

CAREER HIGHS

Points	16	Mercer (11/10/17)
Rebounds	6	at Stetson (12/19/17)
Assists	4	3x, last FAU (11/11/18)
Steals	3	2x, last Temple (1/7/18)
Blocks	1	2x, last at Memphis (1/27/19)
FG made	6	2x, last vs. Nebraska (11/23/17)
FG attempts	13	at ECU (12/31/17)
3FG made	3	at ECU (12/31/17)
3FG attempts	5	at ECU (12/31/17)
FT made	5	5x, last Stetson (12/16/18)
FT attempts	7	Mercer (11/10/17)

MISCELLANEOUS GAME STATS

Led team in scoring	4
Led team in rebounds	1
Led team in assists	6
Double Figure Points	11
Double Figure Rebounds	
Double-Doubles	
20-Point Games	
30-Point Games	
3+ Three Pointers	1
5+ Assists	
3+ Steals	2
3+ Blocks	

KNIGHT NOTES

2018-19

- Has eight of last 11 field goal attempts through last four games
- Shooting 50 percent from the floor on the season
- UConn 1/31: Scored a season-high 11 points on 4-of-4 from the floor
- Memphis 1/27: Had eight points on 4-of-4 shooting from the field
- Tulane 1/23: Scored four points and had two steals in the win
- Illinois St 12/21: Had nine points for third straight game
- Stetson 12/16: Scored nine points with three assists
- Ga. Southern 12/11: Scored a season high nine points with one three-pointer
- Grambling 12/8: Scored eight points off the bench, going 4-for-4 from the free throw line
- Saint Joe's 11/16: Scored seven points with three rebounds
- FAU 11/11: Had five points, four assists and two steals
- Rider 11/6: Scored six points in 15 minutes off the bench

- Played in and started all 32 games as a redshirt freshman, the most games started by a UCF freshman in program history.
- Named The American Rookie of the Week three times.
- Fifth on the team with 8.6 points per game.
- Scored in double figures 10 times, leading the team in scoring in four games.
- Was 12th in The American with a .742 free throw percentage and improved that to second during league play with an .872 mark.

GAME-BY-GAME

				I Tota	a 1	3-Poin	tors I	Free th	rows I		Rebou	nde	- 1							
Opponent	Date	as	m in	fq-fqa		3fq-fqa	pct	ft-fta	pct	off	def	tot	avo	nf	а	t/o	hlk	stl	pts	avo
RIDER	11/06/	3,0	15	3-5	.60	0-1	.00	0-1	.00	1	1	2	2.0	1	1	1	0	1	6	6.0
FLA. ATLANTIC	11/11/		20	2-3	.66	1-2	.50	0-0	.00	0	2	2	2.0	1	4	1	0	2	5	5.5
vs Cal St. Fullerton	11/15/		24	1-4	.25	0-1	.00	0-0	.00	0	3	3	2.3	1	0	1	0	0	2	4.3
vs Saint Joseph's	11/16/		20	3-5	.60	1-2	.50	0-0	.00	2	1	3	2.5	1	1	1	0	0	7	5.0
vs Western Ky.	11/18/		17	2-3	.66	0-0	.00	0-0	.00	0	2	2	2.4	0	2	2	0	1	4	4.8
ALABAMA	11/29/		8	0-0	.00	0-0	.00	0-0	.00	0	0	0	2.0	0	0	0	0	0	0	4.0
at Mizzou	12/02/		6	0-0	.00	0-0	.00	1-2	.50	0	3	3	2.1	0	0	0	0	0	1	3.6
GRAMBLING	12/08/		9	2-3	.66	0-1	.00	4-4	1.00	0	0	0	1.9	1	1	1	0	0	8	4.1
GA. SOUTHERN	12/11/		18	2-5	.40	1-2	.50	4-4	1.00	1	1	2	1.9	1	1	1	0	0	9	4.7
STETSON	12/16/		18	2-5	.40	0-1	.00	5-5	1.00	0	1	1	1.8	3	3	0	1	0	9	5.1
ILLINOIS ST.	12/21/		17	4-9	.44	1-2	.50	0-0	.00	0	0	0	1.6	1	2	1	0	0	9	5.5
TEMPLE	01/02/		14	0-0	.00	0-0	.00	0-0	.00	0	0	0	1.5	1	1	3	0	1	0	5.0
at UConn	01/05/		7	1-1	1.00	1-1	1.00	0-0	.00	0	0	0	1.4	0	0	1	0	0	3	4.8
EAST CAROLINA	01/13/		5	0-1	.00	0-0	.00	0-0	.00	0	0	0	1.3	0	0	1	0	0	0	4.5
at Wichita St.	01/16/		11	1-2	.50	0-1	.00	0-0	.00	0	0	0	1.2	1	1	0	0	0	2	4.3
TULSA	01/19/		3	0-1	.00	0-0	.00	0-0	.00	0	0	0	1.1	0	0	1	0	0	0	4.1
at Tulane	01/23/		16	2-8	.25	0-2	.00	0-0	.00	0	0	0	1.1	3	1	1	0	2	4	4.1
at Memphis	01/27/		12	4-4	1.00	0-0	.00	0-0	.00	0	0	0	1.0	1	0	0	1	0	8	4.3
UCONN	01/31/		22	4-4	1.00	0-0	.00	3-4	.75	0	2	2	1.1	0	1	1	0	0	11	4.6
HOUSTON	02/07/		12	0-3	.00	0-1	.00	2-4	.50	0	1	1	1.1	0	0	0	1	0	2	4.5
at SMU	02/10/		4	0-0	.00	0-0	.00	0-0	.00	0	0	0	1.0	0	0	1	0	0	0	4.3
Totals		0	278	33-66	.50	5-17	.29	19-24	.79	4	17	21	1.0	16	19	18	3	7	90	4.3

Games played: 21 Minutes/game: 13.2 Points/game: 4.3 FG Pct: 50.0 3FG Pct: 29.4 FT Pct: 79.2

Rebounds/game: 1.0 Assists/game: 0.9 Turnovers/game: 0.9 Assist/turnover ratio: 1.1 Steals/game: 0.3 Blocks/game: 0.1



DAYONGRIFFIN

6-4 | 210 | r-senior | quard st. petersburg, fla. | st. petersburg hs



2018-19 HIGHS

Points	10	at Wichita (1/16/19)
Rebounds	7	Tulsa (1/19/19)
Assists	3	Tulsa (1/19/19)
Steals	4	at UConn (1/5/19)
Blocks	1	3x, last at SMU (2/10/19)
FG made	3	3x, last at Tulane (1/23/19)
FG attempts	7	at Tulane (1/23/19)
3FG made	3	at Tulane (1/23/19)
3FG attempts	7	at Tulane (1/23/19)
FT made	2	4x, last UConn (1/31/19)
FT attempts	4	at Memphis (1/27/19)

CAREER HIGHS

Points	29	vs. ETSU (3/28/16)
Rebounds	8	UConn (1/31/18)
Assists	6	Rice (2/27/16)
Steals	4	4x, last at UConn (1/5/19)
Blocks	2	4x, last SC State (12/21/17)
FG made	12	vs. ETSU (3/28/16)
FG attempts	20	vs. ETSU (3/28/16)
3FG made	7	Charlotte (1/9/16)
3FG attempts	10	2x, last at Tulsa (2/21/18)
FT made	6	Mercer (11/10/17)
FT attempts	9	Mercer (11/10/17)

MISCELLANEOUS GAME STATS

Led team in scoring	8
Led team in rebounds	3
Led team in assists	5
Double Figure Points	35
Double Figure Rebounds	
Double-Doubles	
20-Point Games	3
30-Point Games	
3+ Three Pointers	16
5+ Assists	3
3+ Steals	10
3+ Blocks	

KNIGHT NOTES

2018-19

- Tulane 1/23: Scored nine points on a season-high three made three-pointers
- Tulsa 1/19: Grabbed a season-high seven rebounds to go with three assists
- at Wichita 1/16: Scored season-high 10 points on two three-pointers and had three steals
- at UConn 1/5: Scored season-high nine points and tied career high with four steals
- Stetson 12/16: Scored seven points on 2-of-3 from beyond the arc
- NKU 11/24: Scored four points on 2-of-4 from the field after missing four games
- Rider 11/6: Scored five points on 2-of-4 shooting in 20 minutes off the bench
- Played in all 32 games, starting four in first season on the court for the Knights.
- Fourth on the team with 8.7 points per game.
- Also averaged 4.1 rebounds per game, dished out 38 assists and picked up 26 steals.
- Led the Knights with 56 three-pointers.
- Made a three in 26 out of 32 games, recording multiple three-pointers 19 times.
- Scored in double figures in 16 games during the season.
- First UCF player to score in double figures in first three games as a Knight since 2000-01.
- UConn (1/31): Grabbed a career high eight rebounds to go with 12 points and two threes.
- Wichita (1/25): Led UCF with 15 points on three 3-pointers.
- Temple (1/7): Led the Knights with 15 points on 3-of-5 from beyond the arc.
- Mercer (11/10): Led the Knights with 16 points in debut as a Knight.

GAME-BY-GAME

					. 1		. 1		1											
				Tota		3-Poin		Free th			Rebou									
Opponent	Date	gs	min	fg-fga	pct	3fg-fga	pct	ft-fta	pct	off	def	tot	avg	pf	а	t/o	blk	stl	pts	avg
RIDER	11/06/		20	2-4	.50	1-3	.33	0-0	.00	- 1	1	2	2.0	2	1	1	0	1	5	5.0
NORTHERN KY.	11/24/		13	2-4	.50	0-1	.00	0-0	.00	0	1	- 1	1.5	0	2	0	0	0	4	4.5
ALABAMA	11/29/		15	1-4	.25	1-3	.33	0-0	.00	0	- 1	1	1.3	0	2	0	0	0	3	4.0
at Mizzou	12/02/		19	1-3	.33	0-2	.00	0-0	.00	0	2	2	1.5	1	1	1	0	1	2	3.5
GRAMBLING	12/08/		9	0-4	.00	0-3	.00	0-0	.00	0	0	0	1.2	1	1	0	1	0	0	2.8
GA. SOUTHERN	12/11/		4	0-2	.00	0-2	.00	0-0	.00	0	0	0	1.0	0	0	0	0	0	0	2.3
STETSON	12/16/		8	2-3	.66	2-3	.66	1-2	.50	0	- 1	1	1.0	0	0	0	0	0	7	3.0
TEMPLE	01/02/		10	1-1	1.00	0-0	.00	0-0	.00	0	2	2	1.1	1	1	1	0	0	2	2.9
at UConn	01/05/		20	3-3	1.00	1-1	1.00	2-3	.66	0	- 1	- 1	1.1	1	0	1	0	4	9	3.6
EAST CAROLINA	01/13/		16	1-5	.20	1-4	.25	1-2	.50	2	- 1	3	1.3	0	0	0	0	1	4	3.6
at Wichita St.	01/16/		27	3-6	.50	2-5	.40	2-2	1.00	0	- 1	- 1	1.3	2	1	0	0	3	10	4.2
TULSA	01/19/		27	0-5	.00	0-3	.00	2-2	1.00	1	6	7	1.8	4	3	2	0	0	2	4.0
at Tulane	01/23/		19	3-7	.42	3-7	.42	0-0	.00	1	- 1	2	1.8	0	0	2	0	1	9	4.4
at Memphis	01/27/		25	1-6	.16	1-6	.16	1-4	.25	0	- 1	- 1	1.7	1	2	2	1	2	4	4.4
UCONN	01/31/		9	0-4	.00	0-2	.00	2-2	1.00	1	2	3	1.8	0	0	0	0	0	2	4.2
HOUSTON	02/07/		19	1-3	.33	1-3	.33	0-2	.00	0	3	3	1.9	3	1	0	0	0	3	4.1
at SMU	02/10/		19	2-5	.40	1-4	.25	0-0	.00	0	2	2	1.9	2	0	1	1	0	5	4.2
Totals		0	279	23-69	33	14-52	26	11-19	57	6	26	32	1 9	18	15	11	3	13	71	4 2

Games played: 17 Minutes/game: 16.4 Points/game: 4.2 FG Pct: 33.3 Rebounds/game: 1.9 Assists/game: 0.9 Turnovers/game: 0.6 Assist/turnover ratio: 1.4 Steals/game: 0.8 Blocks/game: 0.2



AUBREY DAWKINS

6-6 | 205 | r-junior | guard durham, n.c. | new hampton prep (n.h.)



2018-19 HIGHS

2010-17 1110113		
Points	26	at SMU (2/10/19)
Rebounds	13	Stetson (12/16/18)
Assists	4	vs. WKU (11/18/18)
Steals	2	8x, last UConn (1/31/19)
Blocks	2	#12 Houston (2/7/19)
FG made	9	2x, last at SMU (2/10/19)
FG attempts	16	2x, last at Wichita (1/16/19)
3FG made	5	2x, last Illinois St (12/21/18)
3FG attempts	9	vs. WKU (11/18/18)
FT made	10	Alabama (11/29/18)
FT attempts	10	Alabama (11/29/18)

CAREER HIGHS

31	Rutgers (3/7/15)
13	Stetson (12/16/18)
4	vs. WKU (11/18/18)
2	10x, last at Tulane (1/23/19)
2	3x, last #12 Houston (2/7/19)
10	Rutgers (3/7/15)
16	2x, last at Wichita (1/16/19)
8	Rutgers (3/7/15)
11	Rutgers (3/7/15)
10	Alabama (11/29/18)
10	Alabama (11/29/18)
	13 4 2 2 10 16 8 11

MISCELLANEOUS GAME STATS

Led team in scoring	14
Led team in rebounds	5
Led team in assists	1
Double Figure Points	38
Double Figure Rebounds	2
Double-Doubles	2
20-Point Games	8
30-Point Games	1
3+ Three Pointers	17
5+ Assists	
3+ Steals	
3+ Blocks	

KNIGHT NOTES

2018-19

- Scored in double figures in his first 18 games at UCF, the first Knight to do so in the team's D1 era, and has scored in double figures in 20 out of 22 games this season
- Twice named American Athletic Conference Player of the Week (Nov. 19, Jan. 7) and once on The American Weekly Honor Roll (Feb. 11).
- Ranks 11th in the conference in scoring with 15.5 points per game
- Also seventh in the conference with a 78.9 free throw percentage, 13th with a 36.6 three-point percentage and 10th with 2.0 threes per game
- Earned Myrtle Beach Invitational MVP honors
- SMU 2/10: Scored a season-high 26 points on 9-of-12 shooting and 4-of-6 from three
- Tulane 1/23: Led the Knights with 19 points on three made three-pointers
- Wichita 1/16: Scored 22 points on 3-of-6 from beyond the arc
- ECU 1/13: Led the Knights with 18 points and six rebounds, scoring 15 in the second half
- at UConn 1/5: Scored season-high 23 points on 9-of-13 shooting and 2-of-4 from three
- Stetson 12/16: Scored 19 points and had career-high 13 rebounds for second ever double-double
- Missouri 12/2: Led UCF with 22 points on 6-of-9 from the field and 4-of-7 from three
- WKU 11/18: Led UCF with 21 points on five three-pointers
- Rider 11/6: Recorded first career double-double with 16 points and 10 rebounds

2016-18 at UCF

- Sat out the 2016-17 season due to NCAA transfer rules
- Missed all of the 2017-18 season after suffering shoulder injury during preseason

2014-16 at Michigan

- As a sophomore, played in all 36 games with nine starts, averaging 6.5 points in 2015-16.
- Scored in double figures 10 times with a season-best 19 points against Youngstown State (12/19).
- Named Michigan's "Sixth Man of the Year", producing five double-digit performance off the bench.
- Shot 50 percent from the field and 44 percent from behind the arc.
- As a freshman, played in 30 games with 13 starts, averaging 7.0 points and 20.7 minutes of action.
- Recorded eight double figure scoring games, inlcuding three 20-point performances.
- Scored a career-best 31 points against Rutgers (3/7).
- Shot 47.8 percent from the field and 43.8 percent from three-point range.
- Shot 87.0 percent from the free throw line.

GAME-BY-GAME

				I Total			-	Free th	1				1						
Opponent	Date	as	m in	fq-fqa	pct	3-Point 3fq-fqa	ers pct	ft-fta	rows	off	Rebou def	inas tot	avo	nf	а	t/o	hIk	c+I	pts avq
RIDER	11/06/	y s *	31	5-14	.35	1-8	.12	5-7	.71	1	9		10.0	2	0	3	2	2	16 16.0
FLA. ATLANTIC	11/11/	*	31	6-16	.37	1-6	.16	3-3	1.00	2	3	5	7.5	2	1	1	0	0	16 16.0
vs Cal St. Fullerton	11/15/	*	32	6-12	.50	1-6	.16	0-0	.00	1	3	4	6.3	2	Ö	2	0	2	13 15.0
vs Saint Joseph's	11/16/	*	34	5-11	.45	2-6	.33	1-2	.50	0	6	6	6.3	2	0	1	0	1	13 14.5
vs Western Ky.	11/18/	*	38	8-13	.61	5-9	.55	0-0	.00	0	4	4	5.8	3	4	0	0	0	21 15.8
NORTHERN KY.	11/24/	*	34	5-9	.55	2-5	.40	0-0	.00	0	5	5	5.7	3	1	4	1	0	12 15.2
ALABAMA	11/29/	*	36	3-10	.30	0-4	.00	10-10	1.00	0	2	2	5.1	- 1	3	1	1	2	16 15.3
at Mizzou	12/02/	*	39	6-9	.66	4-7	.57	6-6	1.00	1	3	4	5.0	4	0	3	0	2	22 16.1
GRAMBLING	12/08/	*	29	3-10	.30	1-2	.50	4-4	1.00	2	6	8	5.3	2	1	3	0	2	11 15.6
GA. SOUTHERN	12/11/	*	35	4-13	.30	1-4	.25	1-2	.50	1	5	6	5.4	1	1	3	0	0	10 15.0
STETSON	12/16/	*	27	6-13	.46	2-5	.40	5-6	.83	4	9	13	6.1	2	1	0	0	2	19 15.4
ILLINOIS ST.	12/21/	*	33	6-10	.60	5-7	.71	1-2	.50	1	4	5	6.0	3	3	0	1	0	18 15.6
TEMPLE	01/02/	*	35	5-9	.55	0-2	.00	0-2	.00	0	3	3	5.8	3	3	0	0	0	10 15.2
at UConn	01/05/	*	38	9-13	.69	2-4	.50	3-4	.75	0	4	4	5.6	- 1	1	2	0	0	23 15.7
EAST CAROLINA	01/13/	*	29	6-14	.42	2-8	.25	4-5	.80	1	5	6	5.7	4	3	1	1	1	18 15.9
at Wichita St.	01/16/	*	28	8-16	.50	3-6	.50	3-3	1.00	0	2	2	5.4	4	1	3	0	1	22 16.3
TULSA	01/19/	*	35	5-13	.38	2-6	.33	0-0	.00	2	3	5	5.4	4	2	0	0	1	12 16.0
at Tulane	01/23/	*	28	7-13	.53	3-7	.42	2-2	1.00	1	6	7	5.5	1	1	0	0	2	19 16.2
at Memphis	01/27/	*	29	1-10	.10	0-5	.00	0-0	.00	1	2	3	5.4	4	1	4	0	1	2 15.4
UCONN	01/31/	*	35	2-6	.33	1-3	.33	4-6	.66	2	3	5	5.4	1	1	2	1	2	9 15.1
HOUSTON	02/07/		33	5-15	.33	3-7	.42	0-2	.00	1	4	5	5.3	5	0	2	2	0	13 15.0
at SMU	02/10/	^	38	9-12	.75	4-6	.66	4-5	.80	1	4	5	5.3	1	2	3	1	1	26 15.5
Totals		22	727	120-261	.46	45-123	.36	56-71	.78	22	95	117	5.3	55	30	38	10	22	341 15.5

Games played: 22 Minutes/game: 33.0 Points/game: 15.5 FG Pct: 46.0 3FG Pct: 36.6 FT Pct: 78.9

Rebounds/game: 5.3 Assists/game: 1.4 Turnovers/game: 1.7 Assist/turnover ratio: 0.8 Steals/game: 1.0 Blocks/game: 0.5



FRANK**BERTZ**

6-5 | 180 | junior | guard hesperia, calif. | sultana hs



KNIGHT NOTES

2018-19

- Shooting 50.0 percent from three-point range over the last four games
- Houston 2/7: Hit two threes for six points
- Memphis 1/27: Knocked down 2-of-5 from three-point range for six points
- Tulane 1/23: Scored first points since Dec. 21 with two points and three rebounds
- Stetson 12/16: Had nine points on a trio of three-pointers
- Grambling 12/8: Scored eight points and went 2-of-2 from beyond the arc
- WKU 11/18: Scored 11 points on three three-pointers
- Saint Joe's 11/16: Scored 10 points on two three-pointers
- Rider 11/6: Made UCF debut

Prior to UCF

- A two-year starter at East Los Angeles College
- As a sophomore, shot 79-of-166 (48%) from three-point range
- Also averaged 13.2 points and 3.6 rebounds per game, while shooting 88 percent from the free throw line
- Led ELAC to a 24-6 overall record and a 9-1 league mark
- His squad won the South Coast Conference Championship
- Earned First Team All-Conference honors

2018-19 HIGHS

Points	11	WKU (11/18/18)
Rebounds	5	2x, last Grambling (12/8/18)
Assists	2	2x, last Stetson (12/16/18)
Steals	2	4x, last UConn (1/31/19)
Blocks	1	Tulsa (1/19/19)
FG made	4	Saint Joe's (11/16/18)
FG attempts	9	2x, last Stetson (12/16/18)
3FG made	3	2x, last Stetson (12/16/18)
3FG attempts	7	WKU (11/18/18)
FT made	2	2x, last WKU (11/18/18)
FT attempts	2	2x, last WKU (11/18/18)

CAREER HIGHS

Points	11	WKU (11/18/18)
Rebounds	5	2x, last Grambling (12/8/18)
Assists	2	2x, last Stetson (12/16/18)
Steals	2	4x, last UConn (1/31/19)
Blocks	1	Tulsa (1/19/19)
FG made	4	Saint Joe's (11/16/18)
FG attempts	9	2x, last Stetson (12/16/18)
3FG made	3	2x, last Stetson (12/16/18)
3FG attempts	7	WKU (11/18/18)
FT made	2	2x, last WKU (11/18/18)
FT attempts	2	2x, last WKU (11/18/18)

MISCELLANEOUS GAME STATS

2
2

GAME-BY-GAME

				Tota	al	3-Poin	ters	Free th	rows	F	Rebou	inds	ı							
Opponent	Date	gs	m in	fg-fga	pct	3fg-fga	pct	ft-fta	pct	off	def	tot	avg	pf	а	t/o	blk	stl	pts	avg
RIDER	11/06/		2	0-1	.00	0-1	.00	0-0	.00	0	0	0	0.0	2	1	0	0	0	0	0.0
FLA. ATLANTIC	11/11/		10	0-4	.00	0-3	.00	2-2	1.00	0	3	3	1.5	2	0	2	0	1	2	1.0
vs Cal St. Fullerton	11/15/		11	0-2	.00	0-1	.00	0-0	.00	1	4	5	2.7	1	0	1	0	1	0	0.7
vs Saint Joseph's	11/16/		20	4-6	.66	2-4	.50	0-0	.00	1	3	4	3.0	0	2	0	0	2	10	3.0
vs Western Ky.	11/18/		18	3-9	.33	3-7	.42	2-2	1.00	1	2	3	3.0	1	1	1	0	1	11	4.6
NORTHERN KY.	11/24/		14	1-4	.25	1-3	.33	0-1	.00	2	2	4	3.2	0	0	0	0	0	3	4.3
ALABAMA	11/29/		5	1-2	.50	1-2	.50	0-0	.00	0	1	- 1	2.9	0	0	0	0	0	3	4.1
at Mizzou	12/02/		2	0-0	.00	0-0	.00	0-0	.00	0	0	0	2.5	0	0	0	0	0	0	3.6
GRAMBLING	12/08/		16	3-4	.75	2-2	1.00	0-0	.00	3	2	5	2.8	2	0	1	0	1	8	4.1
GA. SOUTHERN	12/11/		9	1-3	.33	0-1	.00	0-0	.00	0	0	0	2.5	3	1	0	0	0	2	3.9
STETSON	12/16/		23	3-9	.33	3-8	.37	0-0	.00	0	1	- 1	2.4	2	2	0	0	1	9	4.4
ILLINOIS ST.	12/21/		13	1-1	1.00	0-0	.00	0-0	.00	1	0	1	2.3	1	0	0	0	2	2	4.2
TEMPLE	01/02/		3	0-0	.00	0-0	.00	0-0	.00	0	0	0	2.1	1	0	1	0	0	0	3.8
at UConn	01/05/		5	0-0	.00	0-0	.00	0-0	.00	0	0	0	1.9	0	1	0	0	0	0	3.6
EAST CAROLINA	01/13/		11	0-2	.00	0-2	.00	0-0	.00	0	0	0	1.8	1	0	1	0	0	0	3.3
at Wichita St.	01/16/		7	0-1	.00	0-1	.00	0-0	.00	0	0	0	1.7	0	0	0	0	0	0	3.1
TULSA	01/19/		8	0-1	.00	0-1	.00	0-0	.00	0	0	0	1.6	0	0	1	1	0	0	2.9
at Tulane	01/23/		17	1-4	.25	0-3	.00	0-0	.00	1	2	3	1.7	0	0	0	0	2	2	2.9
at Memphis	01/27/		13	2-5	.40	2-5	.40	0-0	.00	0	1	1	1.6	1	1	0	0	1	6	3.1
UCONN	01/31/		12	1-2	.50	1-1	1.00	0-0	.00	1	1	2	1.7	1	1	1	0	2	3	3.1
HOUSTON	02/07/		17	2-5	.40	2-4	.50	0-0	.00	0	1	- 1	1.6	3	1	0	0	0	6	3.2
at SMU	02/10/		6	0-0	.00	0-0	.00	0-0	.00	0	0	0	1.5	1	0	0	0	0	0	3.0
Totals		0	242	23-65	.35	17-49	.34	4-5	.80	11	23	34	1.5	22	11	9	1	14	67	3.0

Games played: 22 Minutes/game: 11.0 Points/game: 3.0 FG Pct: 35.4 3FG Pct: 34.7 FT Pct: 80.0

Rebounds/game: 1.5 Assists/game: 0.5 Turnovers/game: 0.4 Assist/turnover ratio: 1.2 Steals/game: 0.6 Blocks/game: 0.0



CHADBROWN

6-9 | 245 | senior | forward deltona, fla. | deltona hs



2018-19 HIGHS

Points	9	2x, last ECU (1/13/19)
Rebounds	10	Tulsa (1/19/19)
Assists	2	2x, last Illinois St (12/21/18)
Steals	2	3x, last at UConn (1/5/19)
Blocks	3	2x, last at Memphis (1/27/19)
FG made	4	Stetson (12/16/18)
FG attempts	7	2x, last ECU (1/13/19)
3FG made		<u></u>
3FG attempts	1	Stetson (12/16/18)
FT made	3	2x, last ECU (1/13/19)
FT attempts	8	Alabama (11/29/18)

CAREER HIGHS

Points	13	2x, last at USF (1/20/18)
Rebounds	10	4x, last Tulsa (1/19/19)
Assists	2	3x, last Illinois St (12/21/18)
Steals	3	vs. ECU (3/8/18)
Blocks	5	G-WU (11/15/17)
FG made	6	at USF (1/20/18)
FG attempts	8	2x, last at USF (1/20/18)
3FG made	-	
3FG attempts	1	Stetson (12/16/18)
FT made	8 2	k, last vs. St. John's (11/26/17)
FT attempts	13	vs. St. John's (11/26/17)

MISCELLANEOUS GAME STATS

Led team in scoring	1
Led team in rebounds	14
Led team in assists	1
Double Figure Points	9
Double Figure Rebounds	4
Double-Doubles	2
20-Point Games	
30-Point Games	
3+ Three Pointers	
5+ Assists	
3+ Steals	1
3+ Blocks	8

KNIGHT NOTES

2018-19

- Ranks ninth in The American with 1.1 blocked shots per game
- Is ninth all-time at UCF with 87 career blocked shots
- Memphis 1/27: Had a team-high nine rebounds and tied a season-high with three blocks
- Tulsa 1/19: Scored seven points and tied a career-high with 10 rebounds
- ECU 1/13: Tied season-highs with nine points and eight rebounds
- Illinois St 12/21: Made first start of the season, scoring six points with four boards, two steals and two blocked shots
- Stetson 12/16: Had nine points and six rebounds
- Missouri 12/2: Led UCF with eight rebounds and had two blocked shots
- Alabama 11/29: Scored eight points and led the Knights with eight rebounds
- NKU 11/24: Totaled season highs of three blocks and seven rebounds
- WKU 11/18: Had six points on 3-of-3 from the field with five rebounds

• Fullerton 11/15: Scored eight points, with five boards and two blocks 2017-18

- Played in all 32 games, starting 15 times.
- Averaged 5.2 points and was third on the team with 4.6 rebounds per game.
- Led the Knights with 34 blocked shots, ranking eighth in the league with 1.1 blocks per game.
- Was 11th in the league with 1.8 offensive rebounds per game during conference games.

GAME-BY-GAME

				Tota	al [3-Point	ers	Free th	rows	F	Rebou	ınds								
Opponent	Date	gs	m in	fg-fga		3fg-fga	pct	ft-fta	pct	off	def	tot	avg	pf	а	t/o	blk	stl	pts	avg
RIDER	11/06/		14	1-1	1.00	0-0	.00	0-0	.00	0	2	2	2.0	5	0	0	2	0	2	2.0
FLA. ATLANTIC	11/11/		19	1-2	.50	0-0	.00	1-2	.50	3	2	5	3.5	0	0	0	2	1	3	2.5
vs Cal St. Fullerton	11/15/		20	3-5	.60	0-0	.00	2-2	1.00	2	3	5	4.0	2	2	0	2	0	8	4.3
vs Saint Joseph's	11/16/		16	3-7	.42	0-0	.00	0-0	.00	2	2	4	4.0	1	1	1	0	0	6	4.8
vs Western Ky.	11/18/		13	3-3	1.00	0-0	.00	0-0	.00	1	4	5	4.2	4	0	1	1	0	6	5.0
NORTHERN KY.	11/24/		21	2-4	.50	0-0	.00	1-1	1.00	0	7	7	4.7	- 1	0	0	3	0	5	5.0
ALABAMA	11/29/		27	3-4	.75	0-0	.00	2-8	.25	1	7	8	5.1	- 1	0	0	1	2	8	5.4
at Mizzou	12/02/		24	1-3	.33	0-0	.00	0-0	.00	2	6	8	5.5	- 1	0	1	2	0	2	5.0
GRAMBLING	12/08/		16	1-4	.25	0-0	.00	3-6	.50	1	3	4	5.3	2	1	1	1	0	5	5.0
GA. SOUTHERN	12/11/		17	1-2	.50	0-0	.00	0-0	.00	1	4	5	5.3	0	1	1	0	0	2	4.7
STETSON	12/16/		15	4-6	.66	0-1	.00	1-2	.50	2	4	6	5.4	- 1	1	1	1	0	9	5.1
ILLINOIS ST.	12/21/	*	26	2-4	.50	0-0	.00	2-2	1.00	1	3	4	5.3	0	2	2	2	2	6	5.2
TEMPLE	01/02/		13	1-5	.20	0-0	.00	1-1	1.00	0	2	2	5.0	- 1	0	0	0	0	3	5.0
at UConn	01/05/		16	2-3	.66	0-0	.00	0-0	.00	0	3	3	4.9	2	0	0	1	2	4	4.9
EAST CAROLINA	01/13/		25	3-7	.42	0-0	.00	3-6	.50	5	3	8	5.1	- 1	0	0	0	1	9	5.2
at Wichita St.	01/16/		7	0-1	.00	0-0	.00	2-2	1.00	0	2	2	4.9	2	0	0	0	0	2	5.0
TULSA	01/19/		24	3-3	1.00	0-0	.00	1-1	1.00	0	10	10	5.2	2	0	0	1	0	7	5.1
at Tulane	01/23/		13	2-4	.50	0-0	.00	0-0	.00	1	1	2	5.0	2	0	0	0	0	4	5.1
at Memphis	01/27/		17	1-4	.25	0-0	.00	1-2	.50	5	4	9	5.2	1	0	2	3	0	3	4.9
UCONN	01/31/		22	3-4	.75	0-0	.00	1-4	.25	1	3	4	5.2	2	1	0	0	0	7	5.1
HOUSTON	02/07/		22	2-3	.66	0-0	.00	1-2	.50	1	4	5	5.1	2	0	0	2	1	5	5.0
at SMU	02/10/		13	1-4	.25	0-0	.00	2-2	1.00	0	3	3	5.0	- 1	0	1	0	0	4	5.0
Totals		1	400	43-83	.51	0-1	.00	24-43	.55	29	82	111	5.0	34	9	11	24	9	110	5.0

Games played: 22 Minutes/game: 18.2 Points/game: 5.0 FG Pct: 51.8 Rebounds/game: 5.0 Assists/game: 0.4 Turnovers/game: 0.5 Assist/turnover ratio: 0.8 Steals/game: 0.4 Blocks/game: 1.1



TACKOFALL

7-6 | 310 | senior | center dakar, senegal | liberty christian prep



2018-19 HIGHS

Points	20	NKU (11/24/18)
Rebounds	12	Illinois St (12/21/18)
Assists	2	3x, last Temple (1/2/19)
Steals	1	6x, last at SMU (2/10/19)
Blocks	6	at Missouri (12/2/18)
FG made	7	2x, last Temple (1/2/19)
FG attempts	9	Temple (1/2/19)
3FG made		<u>-</u>
3FG attempts		
FT made	6	NKU (11/24/18)
FT attempts	15	NKU (11/24/18)

CAREER HIGHS

Points	31	Miami (OH) (12/18/16)
Rebounds	17	Penn (12/12/16)
Assists	3	Md. ES (12/10/16)
Steals	2	Penn (12/12/16)
Blocks	6	3x, last at Missouri (12/2/18)
FG made	13	vs. Miss State (11/17/16)
FG attempts	17	vs. Miss State (11/17/16)
3FG made	-	
3FG attempts	1	ECU (1/3/17)
FT made	9	Miami (OH) (12/18/16)
FT attempts	15	NKÚ (11/24/18)

MISCELLANEOUS GAME STATS

Led team in scoring Led team in rebounds	18 48
Led team in assists	
Double Figure Points	50
Double Figure Rebounds	28
Double-Doubles	21
20-Point Games	6
30-Point Games	1
3+ Three Pointers	
5+ Assists	
3+ Steals	
3+ Blocks	44

KNIGHT NOTES

2018-19

- With 253 career blocks, he is the all-time leader at UCF in blocked shots.
- Leads The American with a 76.2 field goal percentage and would lead the nation if he qualified due to NCAA minimum field goals made
- Also leads The American and ranks 10th in the nation with 2.64 blocked shots per game
- Now has 787 career rebounds and is fourth all-time in UCF history.
- Ranks sixth in the league with 6.9 rebounds per game
- Has had four or more blocks seven times this season
- Became the 20th member of UCF's 1,000-Point Club with 13 points vs. Houston on Feb. 7, now totaling 1,011 in his four season
- The Knights are 12-1 when Fall scores in double figures this season
- Tulane 1/23: Recorded double figure rebounds for the fourth time with 10 boards and 3 blocks
- Temple 1/2: Second straight double-double and third of the year with 16 points and 11 boards
- Illinois St 12/21: Recorded second double-double of the season with 11 points and 12 boards
- Ga. Southern 12/11: Scored 14 points to with four blocked shots
- NKU 11/24: Had a season high 20 points to go with nine rebounds
- Named to Myrtle Beach Invitational All-Tournament Team
- Saint Joe's 11/16: Scored 12 points on 6-of-8 shooting with nine rebounds and four blocks
- Fullerton 11/15: Scored 12 points and had 10 rebounds for first double-double of the season
- Named Preseason Second Team All-Conference by The American
- Also named to the Kareem Abdul-Jabbar Award Preseason Watch List

2017-18

- Shot .736 from the field (343-466), setting a new UCF single-season record.
- Played in 16 games, starting 15 and missing 16 contests due to injury.
- Was third on the team with 11.3 points per game and second with 7.3 rebounds per outing.
- Also second on the team with 31 blocked shots.
- Twice named to The American's Weekly Honor Roll.

GAME-BY-GAME

				Tota	1	3-Point	ers	Free thr	ows	F	Rebou	ınds								
Opponent	Date	gs	min	fg-fga	pct	3fg-fga	pct	ft-fta	pct	off	def	tot	avg	pf	а	t/o	blk	stl	pts	avg
RIDER	11/06/	*	17	2-2	1.00	0-0	.00	0-2	.00	0	6	6	6.0	4	0	1	5	0	4	4.0
FLA. ATLANTIC	11/11/	*	23	4-4	1.00	0-0	.00	1-4	.25	1	6	7	6.5	3	1	3	0	0	9	6.5
vs Cal St. Fullerton	11/15/	*	20	5-7	.71	0-0	.00	2-4	.50	2	8	10	7.7	4	2	1	3	0	12	8.3
vs Saint Joseph's	11/16/	*	21	6-8	.75	0-0	.00	0-0	.00	3	6	9	8.0	1	1	3	4	1	12	9.3
vs Western Ky.	11/18/	*	25	6-8	.75	0-0	.00	1-9	.11	2	4	6	7.6	3	2	2	2	0	13	10.0
NORTHERN KY.	11/24/	*	23	7-8	.87	0-0	.00	6-15	.40	3	6	9	7.8	3	0	1	1	0	20	11.7
ALABAMA	11/29/	*	19	5-8	.62	0-0	.00	0-3	.00	2	0	2	7.0	4	0	2	4	0	10	11.4
at Mizzou	12/02/	*	37	3-3	1.00	0-0	.00	0-3	.00	2	2	4	6.6	2	0	3	6	0	6	10.8
GRAMBLING	12/08/	*	24	3-5	.60	0-0	.00	1-6	.16	0	8	8	6.8	2	0	2	5	0	7	10.3
GA. SOUTHERN	12/11/	*	27	6-7	.85	0-0	.00	2-3	.66	3	1	4	6.5	3	0	2	4	0		10.7
STETSON	12/16/	*	23	4-5	.80	0-0	.00	2-6	.33	2	4	6	6.5	1	0	0	5	0	10	10.6
ILLINOIS ST.	12/21/	*	27	5-5	1.00	0-0	.00	1-4	.25	5	7	12	6.9	2	0	1	1	1	11	10.7
TEMPLE	01/02/	*	31	7-9	.77	0-0	.00	2-6	.33	6	5	11	7.2	3	2	1	3	0	16	11.1
at UConn	01/05/	*	28	1-1	1.00	0-0	.00	1-3	.33	0	5	5	7.1	4	1	4	2	1	3	10.5
EAST CAROLINA	01/13/	*	30	4-5	.80	0-0	.00	2-10	.20	4	3	7	7.1	2	0	1	2	0	10	10.5
at Wichita St.	01/16/	*	32	2-4	.50	0-0	.00	2-4	.50	2	5	7	7.1	0	0	0	2	1	6	10.2
TULSA	01/19/	*	16	5-8	.62	0-0	.00	2-6	.33	4	2	6	7.0	5	0	1	0	0	12	10.3
at Tulane	01/23/	*	20	2-6	.33	0-0	.00	0-2	.00	3	7	10	7.2	4	0	4	3	1	4	9.9
at Memphis	01/27/	*	19	3-4	.75	0-0	.00	1-4	.25	2	4	6	7.1	3	1	3	2	0	7	9.8
UCONN	01/31/	*	25	4-4	1.00	0-0	.00	1-2	.50	1	6	7	7.1	2	0	1	2	0	9	9.8
HOUSTON	02/07/	*	19	5-6	.83	0-0	.00	3-7	.42	2	4	6	7.0	3	0	2	0	0	13	9.9
at SMU	02/10/	*	26	4-5	.80	0-0	.00	2-2	1.00	0	3	3	6.9	1	0	2	2	1	10	9.9
Totals		22	532	93-122	.76	0-0	.00	32-105	.30	49	102	151	6.9	59	10	40	58	6	218	9.9

Games played: 22 Minutes/game: 24.2 Points/game: 9.9 FG Pct: 76.2 FT Pct: 30.5

Rebounds/game: 6.9 Assists/game: 0.5 Turnovers/game: 1.8 Assist/turnover ratio: 0.3 Steals/game: 0.3 Blocks/game: 2.6



COLLINSMITH

6-11 | 245 | r-sophomore | forward jacksonville, fla. | the bolles school



2018-19 HIGHS

Points	18	at SMU (2/10/19)
Rebounds	13	Rider (11/6/18)
Assists	5	at SMU (2/10/19)
Steals	3	at Memphis (1/27/19)
Blocks	1	5x, last at Tulane (1/23/19)
FG made	7	at SMU (2/10/19)
FG attempts	11	2x, last at SMU (2/10/19)
3FG made	2	2x, last ECU (1/13/19)
3FG attempts	4	Ga. Southern (12/11/18)
FT made	7	Tulsa (1/19/19)
FT attempts	15	Rider (11/6/18)

CAREER HIGHS

Points	22	USF (12/3/16)
Rebounds	13	Rider (11/6/18)
Assists	5	at SMU (2/10/19)
Steals	4	USF (12/3/16)
Blocks	4	Penn State (11/26/16)
FG made	8	USF (12/3/16)
FG attempts	13	USF (12/3/16)
3FG made	2	4x, last ECU (1/13/19)
3FG attempts	4	Ga. Southern (12/11/18)
FT made	7	Tulsa (1/19/19)
FT attempts	15	Rider (11/6/18)

MISCELLANEOUS GAME STATS

Led team in scoring	1
Led team in rebounds	9
Led team in assists	
Double Figure Points	17
Double Figure Rebounds	5
Double-Doubles	4
20-Point Games	1
30-Point Games	
3+ Three Pointers	
5+ Assists	1
3+ Steals	2
3+ Blocks	4

KNIGHT NOTES

2018-19

- Fourth on the team with 8.3 points per game
- Has scored in double figures in seven of the last 11 games
- Shooting 56 percent from the floor in last four games
- Is third on the team with 5.2 rebounds per game
- After starting the year 13-of-30, has shot 34-of-44 (77.3%) from the free throw line since Dec. 2
- SMU 2/10: Scored a season-high 18 points, dished out a career-high five assists and grabbed 10 boards for his third double-double of the season
- UConn 1/31: Had 11 points, three rebounds and two assists
- Tulane 1/23: Totaled 11 points with four boards, one block and a steal
- Tulsa 1/19: Scored 13 points and went 7-of-8 from the free throw line with three assists
- ECU 1/13: Finished with 12 points and tied for the team-lead with eight rebounds
- Temple 1/2: Scored 12 points with four rebounds and two steals in conference opener
- Ga. Southern 12/11: Had second double-double of the season with 11 points and 10 boards
- NKU 11/24: Had seven points and tied for the team lead with nine rebounds
- Rider 11/6: Recorded second career double-double with 14 points and a career high 13 rebounds 2017-18
- Sat out due to NCAA transfer rules

2016-17 at GW

- Started 17 of 34 games as a freshman at George Washington
- Ranked third on the team in rebounds with 4.4 per game
- Was second on the team in blocked shots with 29
- Scored in double figures in six games
- Recorded first career double-double with 12 points and a career-high 11 rebounds against Saint Joseph's (12/30)
- Scored career-high of 22 points on 8-of-13 shooting against South Florida (12/3)
- Also hit the game-winning three-pointer with 3.5 seconds left against the Bulls

GAME-BY-GAME

				Total	- 1	3-Poin	ters	Free th	rows	F	Rebou	ınds	j							
Opponent	Date	gs	min	fg-fga	pct	3fg-fga	pct	ft-fta	pct	off	def	tot	avg			t/o	blk	stl	pts	
RIDER	11/06/	*	30	4-10	.40	0-1	.00	6-15	.40	6	7	13	13.0	3	3	1	1	0	14	14.0
FLA. ATLANTIC	11/11/	*	21	2-5	.40	0-1	.00	0-2	.00	1	1	2	7.5	5	3	3	0	0	4	9.0
vs Cal St. Fullerton	11/15/	*	27	4-11	.36	0-2	.00	4-7	.57	2	3	5	6.7	4	1	4	0	0		10.0
vs Saint Joseph's	11/16/	*	15	1-3	.33	0-0	.00	0-0	.00	1	2	3	5.8	2	1	2	0	1	2	8.0
vs Western Ky.	11/18/	*	17	1-3	.33	0-0	.00	0-0	.00	2	6	8	6.2	4	0	2	0	0	2	6.8
NORTHERN KY.	11/24/	*	23	2-6	.33	1-1	1.00	2-4	.50	2	7	9	6.7	3	2	2	0	0	7	6.8
ALABAMA	11/29/	*	19	0-2	.00	0-1	.00	1-2	.50	0	6	6	6.6	2	1	1	0	0	1	6.0
at Mizzou	12/02/	*	28	4-7	.57	0-1	.00	3-3	1.00	1	3	4	6.3	3	0	1	0	1	11	6.6
GRAMBLING	12/08/	*	23	1-3	.33	0-0	.00	2-2	1.00	0	4	4	6.0	3	3	1	0	0	4	6.3
GA. SOUTHERN	12/11/	*	19	4-8	.50	2-4	.50	1-3	.33	2	8	10	6.4	4	3	1	1	0	11	6.8
STETSON	12/16/	*	19	2-3	.66	0-0	.00	4-4	1.00	0	3	3	6.1	3	3	2	0	0	8	6.9
ILLINOIS ST.	12/21/		23	5-10	.50	0-1	.00	2-3	.66	2	2	4	5.9	3	0	3	1	1	12	7.3
TEMPLE	01/02/	*	24	5-8	.62	0-1	.00	2-2	1.00	0	4	4	5.8	3	1	1	0	2	12	7.7
at UConn	01/05/	*	18	1-2	.50	0-1	.00	1-1	1.00	0	2	2	5.5	2	1	2	0	1	3	7.4
EAST CAROLINA	01/13/	*	21	5-7	.71	2-3	.66	0-0	.00	1	7	8	5.7	5	1	2	0	1	12	7.7
at Wichita St.	01/16/	*	20	3-8	.37	1-3	.33	0-0	.00	2	3	5	5.6	4	2	1	1	0	7	7.6
TULSA	01/19/	*	26	3-9	.33	0-2	.00	7-8	.87	1	3	4	5.5	1	3	3	0	1	13	7.9
at Tulane	01/23/	*	27	4-9	.44	0-2	.00	3-6	.50	1	3	4	5.4	3	0	0	1	1	11	8.1
at Memphis	01/27/	*	25	4-8	.50	0-1	.00	0-0	.00	2	1	3	5.3	3	2	2	0	3	8	8.1
UCONN	01/31/	*	22	3-5	.60	0-0	.00	5-8	.62	0	3	3	5.2	5	2	2	0	1	11	8.3
HOUSTON	02/07/	*	11	0-1	.00	0-0	.00	0-0	.00	1	0	1	5.0	3	0	3	0	0	0	7.9
at SMU	02/10/	*	30	7-11	.63	0-1	.00	4-4	1.00	3	7	10	5.2	3	5	1	0	1	18	8.3
Totals		21	488	65-139	.46	6-26	.23	47-74	.63	30	85	115	5.2	71	37	40	5	14	183	8.3

Games played: 22 Minutes/game: 22.2 Points/game: 8.3 FG Pct: 46.8 3FG Pct: 23.1 FT Pct: 63.5

Rebounds/game: 5.2 Assists/game: 1.7 Turnovers/game: 1.8 Assist/turnover ratio: 0.9 Steals/game: 0.6 Blocks/game: 0.2

OVERALL STATISTICS

Orlando's Hometown Team Statistics UCF Combined Team Statistics (as of Feb 10, 2019) All games

RECORD:	OVERALL	HOME	AWAY	NEUTRAL
ALL GAMES	17-5	11-2	3-3	3-0
CONFERENCE	7-3	4-1	3-2	0-0
NON-CONFERENCE	10-2	7-1	0-1	3-0

					Tota		3-Poir	nt	F-Thr	WC	F	Reboi	unds									
##	Player	gp-gs	min	avg	fg-fga	fg%	3fg-fga 3	3fg%	ft-fta	ft%	off	def	tot	avg	pf	dq	а	to	blk	stl	pts	avg
01	Taylor,B.J.	22-22	745	33.9	99-246	.40	41-111	.36	128-167	.76	8	36	44	2.0	34	0	71	41	0	21	367	16.7
15	Dawkins, Aubrey	22-22	727	33.0	120-261	.46	45-123	.36	56-71	.78	22	95	117	5.3	55	1	30	38	10	22	341	15.5
24	Fall,Tacko	22-22	532	24.2	93-122	.76	0-0	.00	32-105	.30	49	102	151	6.9	59	1	10	40	58	6	218	9.9
35	Smith,Collin	22-21	488	22.2	65-139	.46	6-26	.23	47-74	.63	30	85	115	5.2	71	3	37	40	5	14	183	8.3
02	Allen,Terrell	22-22	654	29.7	50-114	.43	19-42	.45	31-46	.67	6	63	69	3.1	48	0	89	31	0	30	150	6.8
21	Brown,Chad	22-1	400	18.2	43-83	.51	0-1	.00	24-43	.55	29	82	111	5.0	34	1	9	11	24	9	110	5.0
04	DeJesus,Ceasar	21-0	278	13.2	33-66	.50	5-17	.29	19-24	.79	4	17	21	1.0	16	0	19	18	3	7	90	4.3
10	Griffin,Dayon	17-0	279	16.4	23-69	.33	14-52	.26	11-19	.57	6	26	32	1.9	18	0	15	11	3	13	71	4.2
20	Bertz,Frank	22-0	242	11.0	23-65	.35	17-49	.34	4-5	.80	11	23	34	1.5	22	0	11	9	1	14	67	3.0
12	Grant,Xavier	5-0	10	2.0	1-2	.50	1-2	.50	2-2	1.000	0	2	2	0.4	0	0	0	2	0	0	5	1.0
22	McSpadden,Chanc	7-0	49	7.0	2-7	.28	1-4	.25	1-6	.16	3	10	13	1.9	5	0	3	3	0	1	6	0.9
25	Anders,Ryan	5-0	10	2.0	1-4	.25	0-2	.00	0-0	.00	0	2	2	0.4	1	0	0	0	0	0	2	0.4
13	Renaud,Levy	5-0	10	2.0	0-3	.00	0-0	.00	0-0	.00	0	0	0	0.0	2	0	0	1	0	0	0	0.0
	Team										46	53	99					9				
	Total	22	4424		553-118	.46	149-429	.34	355-562	.63	214	596	810	36.8	365	6	294	254	1041	37	161	73.2
	Opponents	22	4421		513-129	.39	158-497	.31	236-367	.64	255	526	781	35.5	485	-	282	281	651	24	142	64.5

Date

11/06/18

11/11/18

11/15/18

11/16/18

11/18/18

11/24/18

12/02/18

12/08/18

12/11/18

12/16/18

12/21/18

* 01/02/19

* 01/05/19

* 01/13/19

* 01/16/19

* 01/19/19

* 01/23/19

01/27/19

01/31/19

02/07/19

02/10/19

11/29/18 ALABAMA

Opponent

FLA. ATLANTIC

vs Cal St. Fullerton

vs Saint Joseph's

vs Western Ky.

NORTHERN KY.

GA. SOUTHERN

EAST CAROLINA

at Mizzou

STETSON

TEMPLE

at UConn

TULSA

at Tulane

UCONN

at SMU

at Memphis

HOUSTON

GRAMBLING

ILLINOIS ST.

at Wichita St.

RIDER

Score

84-70

79-80

68-52

77-57

78-62

66-53

70-64

62-64

70-45

95-88

90-65

77-56

78-73

65-53

76-65

67-75

64-62

75-50

57-77

73-67

68-77

71-65

L

W

W

W

Lot

W

W

W

W

W

W

L

W

L

W

L

Att.

4870

4304

1317

1050

3018

3374

4449

3798

3632

3660

3885

3884

4692

4155

1308

17046

5016

6292

5989

0

10541

10067

TEAM STATISTICS	UCF	OPP	
SCORING	1610	1420	
Points per game	73.2	64.5	
Scoring margin	+8.6	-	
FIELD GOALS-ATT	553-1181	513-1299	
Field goal pct	.468	.395	
3 POINT FG-ATT	149-429	158-497	
3-point FG pct	.347	.318	
3-pt FG made per gam	6.8	7.2	
FREE THROWS-ATT	355-562	236-367	
Free throw pct	.632	.643	
F-Throws made per ga	16.1	10.7	
REBOUNDS	810	781	
Rebounds per game	36.8	35.5	
Rebounding margin	+1.3	-	
ASSISTS	294	282	
Assists per game	13.4	12.8	
TURNOVERS	254	281	
Turnovers per game	11.5	12.8	
Turnover margin	+1.2	-	
Assist/turnover ratio	1.2	1.0	
STEALS	137	124	
Steals per game	6.2	5.6	
BLOCKS	104	65	
Blocks per game	4.7	3.0	
ATTENDANČE	56011	50336	
Home games-Avg/Gam	13-4309	6-7492	
Neutral site-Avg/Game	-	3-1795	

* = Conference game

CONFERENCE STATISTICS

Orlando's Hometown Team Statistics UCF Combined Team Statistics (as of Feb 10, 2019) **Conference games**

RECORD:	OVERALL	HOME	AWAY	NEUTRAL
ALL GAMES	7-3	4-1	3-2	0-0
CONFERENCE	7-3	4-1	3-2	0-0
NON-CONFERENCE	0-0	0-0	0-0	0-0

					Total		3-Poi	n t	F-Thr	WC	F	Rebou	unds									
##	Player	gp-gs	min	avg	fg-fga	fg%	3fg-fga	3fg%	ft-fta	ft%	off	def	tot	avg	pf	dq	а	to	blk	stl	pts	avg
01	Taylor,B.J.	10-10	341	34.1	43-109	.39	17-50	.34	54-76	.71	2	12	14	1.4	18	0	38	24	0	10	157	15.7
15	Dawkins, Aubrey	10-10	328	32.8	57-121	.47	20-54	.37	20-29	.69	9	36	45	4.5	28	1	15	17	5	9	154	15.4
35	Smith,Collin	10-10	224	22.4	35-68	.51	3-14	.21	22-29	.75	11	33	44	4.4	32	2	17	17	2	11	95	9.5
24	Fall,Tacko	10-10	246	24.6	37-52	.71	0-0	.00	16-46	.34	24	44	68	6.8	27	1	4	19	18	4	90	9.0
10	Griffin,Dayon	10-0	191	19.1	15-45	.33	10-35	.28	10-17	.58	5	20	25	2.5	14	0	8	9	2	11	50	5.0
02	Allen,Terrell	10-10	282	28.2	14-41	.34	5-15	.33	16-22	.72	3	26	29	2.9	20	0	33	17	0	17	49	4.9
21	Brown,Chad	10-0	172	17.2	18-38	.47	0-0	.00	12-20	.60	13	35	48	4.8	16	0	1	3	7	4	48	4.8
04	DeJesus,Ceasar	10-0	106	10.6	12-24	.50	1-5	.20	5-8	.62	0	3	3	0.3	6	0	4	9	2	3	30	3.0
20	Bertz,Frank	10-0	99	9.9	6-20	.30	5-17	.29	0-0	.00	2	5	7	0.7	8	0	4	4	1	5	17	1.7
25	Anders,Ryan	2-0	4	2.0	1-2	.50	0-1	.00	0-0	.00	0	1	1	0.5	1	0	0	0	0	0	2	1.0
12	Grant,Xavier	2-0	4	2.0	0-1	.00	0-1	.00	2-2	1.000	0	1	1	0.5	0	0	0	2	0	0	2	1.0
13	Renaud,Levy	2-0	3	1.5	0-1	.00	0-0	.00	0-0	.00	0	0	0	0.0	0	0	0	0	0	0	0	0.0
	Team										18	21	39					2				
	Total	10	2000		238-522	.45	61-192	.31	157-249	.63	87	237	324	32.4	170	4	124	123	37	74	694	69.4
	Onnonents	10	2000		233-562	41	72-222	32	126-172	73	109	246	355	35.5	211	_	132	138	36	64	664	66 4

TEAM STATISTICS	UCF	OPP
SCORING	694	664
Points per game	69.4	66.4
Scoring margin	+3.0	-
FIELD GOALS-ATT	238-522	233-562
Field goal pct	.456	.415
3 POINT FG-ATT	61-192	72-222
3-point FG pct	.318	.324
3-pt FG made per gam	6.1	7.2
FREE THROWS-ATT	157-249	126-172
Free throw pct	.631	.733
F-Throws made per ga	15.7	12.6
REBOUNDS	324	355
Rebounds per game	32.4	35.5
Rebounding margin	-3.1	-
ASSISTS	124	132
Assists per game	12.4	13.2
TURNOVERS	123	138
Turnovers per game	12.3	13.8
Turnover margin	+1.5	-
Assist/turnover ratio	1.0	1.0
STEALS	74	64
Steals per game	7.4	6.4
BLOCKS	37	36
Blocks per game	3.7	3.6
ATTENDANCE	24039	34884
Home games-Avg/Gam	5-4808	5-6977
Neutral site-Avg/Game	-	0-0

Score by Periods	1st	2nd	Totals
UCF	324	370	694
Opponents	300	364	664

_	Date	Opponent		Score	Att.
*	01/02/19	TEMPLE	W	78-73	3884
*	01/05/19	at UConn	W	65-53	10541
*	01/13/19	EAST CAROLINA	W	76-65	4692
*	01/16/19	at Wichita St.	L	67-75	0
*	01/19/19	TULSA	W	64-62	4155
*	01/23/19	at Tulane	W	75-50	1308
*	01/27/19	at Memphis	L	57-77	17046
*	01/31/19	UCONN	W	73-67	5016
*	02/07/19	HOUSTON	L	68-77	6292
*	02/10/19	at SMU	W	71-65	5989

^{* =} Conference game

GAME-BY-GAME STATISTICS

Orlando's Hometown Team Statistics UCF Team Game-by-Game (as of Feb 10, 2019) All games

TEAM STATISTICS

				Total		3-Point	ers	Free thr	ows		Rebou	unds						
Opponent	Date	Score		fg-fga	pct	3fg-fga	pct	ft-fta	pct	off	def	tot avg	pf	а	t/o	blk	stl	pts avg
RIDER	11/06/	84-70	W	27-59	.45	5-22	.22	25-45	.55	12	35	47 47.0	22	14	11	10	5	84 84.0
FLA. ATLANTIC	11/11/	79-80	L	28-56	.50	6-20	.30	17-26	.65	12	26	38 42.5	19	14	13	2	5	79 81.5
vs Cal St. Fullerton	11/15/	68-52	W	26-60	.43	4-15	.26	12-19	.63	13	32	45 43.3	17	12	11	5	7	68 77.0
vs Saint Joseph's	11/16/	77-57	W	32-58	.55	10-21	.47	3-4	.75	11	29	40 42.5	13	14	13	4	8	77 77.0
vs Western Ky.	11/18/	78-62	W	28-55	.50	10-20	.50	12-24	.50	11	25	36 41.2	17	20	11	3	7	78 77.2
NORTHERN KY.	11/24/	66-53	W	22-50	.44	5-14	.35	17-36	.47	10	41	51 42.8	17	14	9	5	1	66 75.3
ALABAMA	11/29/	70-64	W	21-45	.46	5-15	.33	23-36	.63	4	25	29 40.9	14	12	9	6	5	70 74.6
at Mizzou	12/02/	62-64	Lot	19-40	.47	6-20	.30	18-23	.78	7	25	32 39.8	18	9	15	8	5	62 73.0
GRAMBLING	12/08/	70-45	W	20-49	.40	8-17	.47	22-31	.71	13	34	47 40.6	15	11	14	7	6	70 72.7
GA. SOUTHERN	12/11/	95-88	W	33-66	.50	12-27	.44	17-23	.73	12	27	39 40.4	14	18	11	5	1	95 74.9
STETSON	12/16/	90-65	W	29-62	.46	10-28	.35	22-31	.71	11	36	47 41.0	15	18	6	7	4	90 76.3
ILLINOIS ST.	12/21/	77-56	W	30-59	.50	7-18	.38	10-15	.66	11	24	35 40.5	14	14	8	5	9	77 76.3
TEMPLE	01/02/	78-73	W	29-48	.60	4-11	.36	16-28	.57	8	23	31 39.8	15	17	14	3	4	78 76.5
at UConn	01/05/	65-53	W	20-35	.57	5-11	.45	20-29	.69	0	23	23 38.6	12	11	16	3	12	65 75.6
EAST CAROLINA	01/13/	76-65	W	24-58	.41	6-25	.24	22-41	.53	16	29	45 39.0	19	13	11	3	11	76 75.7
at Wichita St.	01/16/	67-75	L	22-52	.42	9-20	.45	14-20	.70	6	16	22 37.9	19	10	8	3	5	67 75.1
TULSA	01/19/	64-62	W	19-51	.37	4-20	.20	22-31	.71	9	28	37 37.9	21	13	12	2	5	64 74.5
at Tulane	01/23/	75-50	W	31-71	.43	8-28	.28	5-10	.50	15	27	42 38.1	17	9	11	4	12	75 74.5
at Memphis	01/27/	57-77	L	22-58	.37	6-26	.23	7-14	.50	12	16	28 37.6	17	12	15	7	9	57 73.6
UCONN	01/31/	73-67	W	22-45	.48	4-11	.36	25-36	.69	8	22	30 37.2	15	11	12	3	7	73 73.6
HOUSTON	02/07/	68-77	L	23-54	.42	8-24	.33	14-27	.51	8	26	34 37.0	23	12	11	5	4	68 73.3
at SMU	02/10/	71-65	W	26-50	.52	7-16	.43	12-13	.92	5	27	32 36.8	12	16	13	4	5	71 73.2
UCF		1610		553-1181	.468	149-429	.347	355-562	.632	214	596	810 36.8	365	294	254 <i>′</i>	104	137 ′	1610 73.2
Opponents		1420		513-1299	.395	158-497	.318	236-367	.643	255	526	781 35.5	485	282	281	65	124 ′	1420 64.5

Games played: 22 Points/game: 73.2 FG Pct: 46.8 3FG Pct: 34.7 FT Pct: 63.2

Rebounds/game: 36.8 Assists/game: 13.4 Turnovers/game: 11.5 Assist/turnover ratio: 1.2 Steals/game: 6.2

Blocks/game: 4.7

OPPONENT GAME-BY-GAME STATISTICS

Orlando's Hometown Team Statistics UCF Opponent Game-by-Game (as of Feb 10, 2019) All games

OPPONENT STATISTICS

				Total		3-Point	ers	Free thr	ows		Rebou	unds						
Opponent	Date	Score		fg-fga	pct	3fg-fga	pct	ft-fta	pct	off	def	tot avg	pf	а	t/o	blk	stl	pts avg
RIDER	11/06/	84-70	W	27-69	.39	7-17	.41	9-24	.37	16	31	47 47.0	32	15	17	1	6	70 70.0
FLA. ATLANTIC	11/11/	79-80	L	28-67	.41	12-34	.35	12-18	.66	17	23	40 43.5	27	14	13	1	6	80 75.0
vs Cal St. Fullerton	11/15/	68-52	W	19-55	.34	4-17	.23	10-18	.55	8	25	33 40.0	20	12	12	4	6	52 67.3
vs Saint Joseph's	11/16/	77-57	W	21-55	.38	9-25	.36	6-13	.46	10	15	25 36.2	9	12	11	3	6	57 64.8
vs Western Ky.	11/18/	78-62	W	22-55	.40	4-12	.33	14-21	.66	11	23	34 35.8	24	15	15	4	7	62 64.2
NORTHERN KY.	11/24/	66-53	W	19-59	.32	8-31	.25	7-17	.41	7	28	35 35.7	28	14	6	3	2	53 62.3
ALABAMA	11/29/	70-64	W	25-66	.37	5-24	.20	9-14	.64	19	27	46 37.1	24	14	14	5	3	64 62.6
at Mizzou	12/02/	62-64	Lot	23-63	.36	12-29	.41	6-11	.54	17	16	33 36.6	21	7	10	0	6	64 62.8
GRAMBLING	12/08/	70-45	W	17-58	.29	3-16	.18	8-18	.44	12	21	33 36.2	27	6	12	3	5	45 60.8
GA. SOUTHERN	12/11/	95-88	W	37-68	.54	7-16	.43	7-12	.58	6	24	30 35.6	19	17	9	3	7	88 63.5
STETSON	12/16/	90-65	W	23-69	.33	7-26	.26	12-16	.75	12	25	37 35.7	24	10	8	1	6	65 63.6
ILLINOIS ST.	12/21/	77-56	W	19-53	.35	8-28	.28	10-13	.76	11	22	33 35.5	19	14	16	1	0	56 63.0
TEMPLE	01/02/	78-73	W	24-53	.45	13-27	.48	12-15	.80	7	16	23 34.5	21	19	14	3	12	73 63.8
at UConn	01/05/	65-53	W	19-59	.32	6-20	.30	9-11	.81	17	20	37 34.7	24	9	18	0	5	53 63.0
EAST CAROLINA	01/13/	76-65	W	23-58	.39	5-19	.26	14-24	.58	10	28	38 34.9	31	12	14	0	5	65 63.1
at Wichita St.	01/16/	67-75	L	27-52	.51	4-15	.26	17-18	.94	8	27	35 34.9	20	13	11	5	2	75 63.9
TULSA	01/19/	64-62	W	19-47	.40	7-19	.36	17-23	.73	4	30	34 34.9	29	13	13	3	8	62 63.8
at Tulane	01/23/	75-50	W	18-54	.33	3-12	.25	11-16	.68	10	28	38 35.1	10	9	19	7	7	50 63.0
at Memphis	01/27/	57-77	L	29-65	.44	8-24	.33	11-14	.78	21	25	46 35.6	15	16	17	6	7	77 63.7
UCONN	01/31/	73-67	W	24-54	.44	9-22	.40	10-13	.76	9	21	30 35.3	24	12	14	3	4	67 63.9
HOUSTON	02/07/	68-77	L	25-57	.43	7-27	.25	20-28	.71	11	32	43 35.7	23	13	10	3	7	77 64.5
at SMU	02/10/	71-65	W	25-63	.39	10-37	.27	5-10	.50	12	19	31 35.5	14	16	8	6	7	65 64.5
Opponents		1420		513-1299	.395	158-497	.318	236-367	.643	255	526	781 35.5	485	282	281	65	124 1	1420 64.5
UCF		1610		553-1181	.468	149-429	.347	355-562	.632	214	596	810 36.8	365	294	254	104	137 1	1610 73.2

Games played: 22 Points/game: 64.5 FG Pct: 39.5 3FG Pct: 31.8 FT Pct: 64.3

Rebounds/game: 35.5 Assists/game: 12.8 Turnovers/game: 12.8 Assist/turnover ratio: 1.0 Steals/game: 5.6 Blocks/game: 3.0



CATEGORY LEADERS

Orlando's Hometown Team Statistics UCF Category Leaders (as of Feb 10, 2019) All games

Points	G	Pts	Pts/G	Scoring Average	G	Pts	Avg/G
Taylor,B.J.	22	367	16.7	Taylor,B.J.	22	367	16.7
Dawkins, Aubrey	22	341	15.5	Dawkins, Aubrey	22	341	15.5
Fall,Tacko	22	218	9.9	Fall,Tacko	22	218	9.9
Smith,Collin	22	183	8.3	Smith,Collin	22	183	8.3
Allen,Terrell	22	150	6.8	Allen,Terrell	22	150	6.8
Brown,Chad	22	110	5.0	Brown,Chad	22	110	5.0
DeJesus,Ceasar	21	90	4.3	DeJesus,Ceasar	21	90	4.3
Griffin,Dayon	17	71	4.2	Griffin,Dayon	17	71	4.2
Bertz,Frank	22	67	3.0	Bertz,Frank	22	67	3.0
McSpadden,Chance	7	6	0.9	Grant, Xavier	5	5	1.0
Grant, Xavier	5	5	1.0	McSpadden,Chance	7	6	0.9
Anders,Ryan	5	2	0.4	Anders,Ryan	5	2	0.4
FG Percentage	FG	Att	Pct	Field Goal Attempts	G	Att	Att/G
Fall,Tacko	93	122	.762	Dawkins, Aubrey	22	261	11.9
Brown,Chad	43	83	.518	Taylor,B.J.	22	246	11.2
Grant, Xavier	1	2	.500	Smith, Collin	22	139	6.3
DeJesus,Ceasar	33	66	.500	Fall,Tacko	22	122	5.5
Smith,Collin	65	139	.468	Allen, Terrell	22	114	5.2
Dawkins, Aubrey	120	261	.460	,			
Allen,Terrell	50	114	.439	Field Goals Made	G	Made	Made/G
Taylor,B.J.	99	246	.402	Dawkins, Aubrey	22	120	5.5
Bertz,Frank	23	65	.354	Taylor,B.J.	22	99	4.5
Griffin,Dayon	23	69	.333	Fall,Tacko	22	93	4.2
McSpadden,Chance	2	7	.286	Smith,Collin	22	65	3.0
Anders,Ryan	1	4	.250	Allen,Terrell	22	50	2.3
3-Point Percentage	3FG	Att	Pct	3-Point FG Attempts	G	Att	Att/G
Grant,Xavier	1	2	.500	Dawkins, Aubrey	22	123	5.6
Allen,Terrell	19	42	.452	Taylor,B.J.	22	111	5.0
Taylor,B.J.	41	111	.369	Griffin,Dayon	17	52	3.1
Dawkins, Aubrey	45	123	.366	Bertz,Frank	22	49	2.2
Bertz,Frank	17	49	.347	Allen,Terrell	22	42	1.9
DeJesus,Ceasar	5	17	.294	·			
Griffin,Dayon	14	52	.269	3-Point FG Made	G	Made	Made/G
McSpadden,Chance	1	4	.250	Dawkins, Aubrey	22	45	2.0
Smith,Collin	6	26	.231	Taylor,B.J.	22	41	1.9
Brown,Chad	0	1	.000	Allen, Terrell	22	19	0.9
Anders,Ryan	0	2	.000	Bertz,Frank	22	17	0.8
. ,				Griffin,Dayon	17	14	0.8
Free Throw Percent	FG	Att	Pct	Free Throw Attempts	G	Att	Att/G
Grant,Xavier	2	2	1.000	Taylor,B.J.	22	167	7.6
Bertz,Frank	4	5	.800	Fall, Tacko	22	105	4.8
DeJesus,Ceasar	19	24	.792	Smith,Collin	22	74	3.4
Dawkins, Aubrey	56	71	.789	Dawkins, Aubrey	22	71	3.2
Taylor,B.J.	128	167	.766	Allen,Terrell	22	46	2.1
Allen,Terrell	31	46	.674	,			
Smith,Collin	47	74	.635	Free Throws Made	G	Made	Made/G
Griffin,Dayon	11	19	.579	Taylor,B.J.	22	128	5.8
Brown,Chad	24	43	.558	Dawkins, Aubrey	22	56	2.5
Fall,Tacko	32	105	.305	Smith,Collin	22	47	2.1
McSpadden,Chance	1	6	.167	Fall,Tacko	22	32	1.5
copadacii, ciidiicc	1	J	.107	Allen,Terrell	22	31	1.4
				,		91	±T



CATEGORY LEADERS

Orlando's Hometown Team Statistics UCF Category Leaders (as of Feb 10, 2019) All games

Rebounds	G	Reb	Reb/G
Fall,Tacko	22	151	6.9
Dawkins,Aubrey	22	117	5.3
Smith,Collin	22	115	5.2
Brown,Chad	22	111	5.0
Allen,Terrell	22	69	3.1
Rebound Average	G	Reb	Avg/G
Fall,Tacko	22	151	6.9
Dawkins,Aubrey	22	117	5.3
Smith,Collin	22	115	5.2
Brown,Chad	22	111	5.0
Allen,Terrell	22	69	3.1
Offensive Rebounds	G	No.	Avg/G
Fall,Tacko	22	49	2.2
Smith,Collin	22	30	1.4
Brown,Chad	22	29	1.3
Dawkins,Aubrey	22	22	1.0
Bertz,Frank	22	11	0.5
Defensive Rebounds	G	No.	Avg/G
Fall,Tacko	22	102	4.6
Dawkins,Aubrey	22	95	4.3
Smith,Collin	22	85	3.9
Brown,Chad	22	82	3.7
Allen,Terrell	22	63	2.9
Foule	6	N.a	Dow/C
Fouls Smith,Collin	<u> </u>	No. 71	Per/G 3.2
Fall,Tacko	22	59	2.7
Dawkins, Aubrey	22	55	2.5
Allen,Terrell	22	48	2.2
Brown,Chad	22	34	1.5
Taylor,B.J.	22	34	1.5
Foulouts	G	No.	
Smith,Collin	22	3	
Brown,Chad	22	1	
Fall Lacko		1	
Fall,Tacko Dawkins,Aubrey	22 22	1 1	

	_		
Assists	G	No.	Ast/G
Allen,Terrell	22	89	4.0
Taylor,B.J.	22	71	3.2
Smith,Collin	22	37	1.7
Dawkins,Aubrey	22	30	1.4
DeJesus,Ceasar	21	19	0.9
Steals	G	No.	StI/G
Allen,Terrell	22	30	1.4
Dawkins,Aubrey	22	22	1.0
Taylor,B.J.	22	21	1.0
Smith,Collin	22	14	0.6
Bertz,Frank	22	14	0.6
Blocked Shots	G	No.	Blk/G
Fall,Tacko	22	58	2.6
Brown,Chad	22	24	1.1
Dawkins,Aubrey	22	10	0.5
Smith,Collin	22	5	0.3
DeJesus,Ceasar	22	3	0.2
Griffin,Dayon	17	3	0.1
Gillilli,Dayoli	17	3	0.2
Minutes	G	No.	Min/G
Taylor,B.J.	22	745	33.9
Dawkins,Aubrey	22	727	33.0
Allen,Terrell	22	654	29.7
Fall,Tacko	22	532	24.2
Smith,Collin	22	488	22.2
Turnovers	G	No.	TO/G
Taylor,B.J.	22	41	1.9
Smith,Collin	22	40	1.8
Fall,Tacko	22	40	1.8
Dawkins,Aubrey	22	38	1.7
Allen,Terrell	22	31	1.4

UCF TEAM HIGHS

Orlando's Hometown Team Statistics UCF Team High/Low Analysis (as of Feb 10, 2019) All games

UCF - TEAM GAME HIGHS

POINTS	95		GA. SOUTHERN (12/11/18)
	90		STETSON (12/16/18)
	84		RIDER (11/06/18)
	79		FLA. ATLANTIC (11/11/18)
	78		TEMPLE (01/02/19)
	78		vs Western Ky. (11/18/18)
FIELD GOALS MADE	33		GA. SOUTHERN (12/11/18)
	32		vs Saint Joseph's (11/16/18)
FIELD GOAL ATTEMPTS	71		at Tulane (01/23/19)
	66		GA. SOUTHERN (12/11/18)
FIELD GOAL PERCENTAGE	.604	(29-48)	TEMPLE (01/02/19)
	.571	(20-35)	at UConn (01/05/19)
3 PT FIELD GOALS MADE	12		GA. SOUTHERN (12/11/18)
	10		STETSON (12/16/18)
	10		vs Western Ky. (11/18/18)
	10		vs Saint Joseph's (11/16/18)
3 PT FG ATTEMPTS	28		at Tulane (01/23/19)
	28		STETSON (12/16/18)
3 PT FG PERCENTAGE	.500	(10-20)	vs Western Ky. (11/18/18)
	.476	(10-21)	vs Saint Joseph's (11/16/18)
FREE THROWS MADE	25		UCONN (01/31/19)
	25		RIDER (11/06/18)
FREE THROW ATTEMPTS	45		RIDER (11/06/18)
	41		EAST CAROLINA (01/13/19)
FREE THROW PERCENTAGE	.923	(12-13)	at SMU (02/10/19)
	.783	(18-23)	at Mizzou (12/02/18)
REBOUNDS	51		NORTHERN KY. (11/24/18)
	47		STETSON (12/16/18)
	47		GRAMBLING (12/08/18)
	47		RIDER (11/06/18)
ASSISTS	20		vs Western Ky. (11/18/18)
	18		STETSON (12/16/18)
	18		GA. SOUTHERN (12/11/18)
STEALS	12		at Tulane (01/23/19)
	12		at UConn (01/05/19)
BLOCKED SHOTS	10		RIDER (11/06/18)
	8		at Mizzou (12/02/18)
TURNOVERS	16		at UConn (01/05/19)
	15		at Memphis (01/27/19)
	15		at Mizzou (12/02/18)
FOULS	23		HOUSTON (02/07/19)
	22		RIDER (11/06/18)

OPPONENT TEAM HIGHS

Orlando's Hometown Team Statistics UCF High/Low Analysis (as of Feb 10, 2019) All games

Opponent - GAME HIGHS

POINTS	88		GA. SOUTHERN (12/11/18)
	80		FLA. ATLANTIC (11/11/18)
	77		HOUSTON (02/07/19)
	77		at Memphis (01/27/19)
	75		at Wichita St. (01/16/19)
FIELD GOALS MADE	37		GA. SOUTHERN (12/11/18)
	29		at Memphis (01/27/19)
FIELD GOAL ATTEMPTS	69		STETSON (12/16/18)
	69		RIDER (11/06/18)
FIELD GOAL PERCENTAGE	.544	(37-68)	GA. SOUTHERN (12/11/18)
	.519	(27-52)	at Wichita St. (01/16/19)
3 PT FIELD GOALS MADE	13	(TEMPLE (01/02/19)
	12		at Mizzou (12/02/18)
	12		FLA. ATLANTIC (11/11/18)
3 PT FG ATTEMPTS	37		at SMU (02/10/19)
	34		FLA. ATLANTIC (11/11/18)
3 PT FG PERCENTAGE	.481	(13-27)	TEMPLE (01/02/19)
	.438	(7-16)	GA. SOUTHERN (12/11/18)
FREE THROWS MADE	20	(-)	HOUSTON (02/07/19)
	17		TULSA (01/19/19)
	17		at Wichita St. (01/16/19)
FREE THROW ATTEMPTS	28		HOUSTON (02/07/19)
	24		EAST CAROLINA (01/13/19)
	24		RIDER (11/06/18)
FREE THROW PERCENTAGE	.944	(17-18)	at Wichita St. (01/16/19)
	.818	(9-11)	at UConn (01/05/19)
REBOUNDS	47	,	RIDER (11/06/18)
	46		at Memphis (01/27/19)
	46		ALABAMA (11/29/18)
ASSISTS	19		TEMPLE (01/02/19)
	17		GA. SOUTHERN (12/11/18)
STEALS	12		TEMPLE (01/02/19)
	8		TULSA (01/19/19)
BLOCKED SHOTS	7		at Tulane (01/23/19)
	6		at SMU (02/10/19)
	6		at Memphis (01/27/19)
TURNOVERS	19		at Tulane (01/23/19)
	18		at UConn (01/05/19)
FOULS	32		RIDER (11/06/18)
	31		EAST CAROLINA (01/13/19)

UCF TEAM LOWS

Orlando's Hometown Team Statistics UCF High/Low Analysis (as of Feb 10, 2019) All games

UCF - GAME LOWS

POINTS	57		at Memphis (01/27/19)
	62		at Mizzou (12/02/18)
	64		TULSA (01/19/19)
	65		at UConn (01/05/19)
	66		NORTHERN KY. (11/24/18)
FIELD GOALS MADE	19		at Mizzou (12/02/18)
	19		TULSA (01/19/19)
FIELD GOAL ATTEMPTS	35		at UConn (01/05/19)
	40		at Mizzou (12/02/18)
FIELD GOAL PERCENTAGE		(19-51)	TULSA (01/19/19)
,	.379	(22-58)	at Memphis (01/27/19)
3 PT FIELD GOALS MADE	4	(== 55)	vs Cal St. Fullerton (11/15/18)
31111223 337123117132	4		TEMPLE (01/02/19)
	4		TULSA (01/19/19)
	4		UCONN (01/31/19)
3 PT FG ATTEMPTS	11		TEMPLE (01/02/19)
511167111211113	11		at UConn (01/05/19)
	11		UCONN (01/31/19)
3 PT FG PERCENTAGE	.200	(4-20)	TULSA (01/19/19)
5 1 1 1 6 1 2 K 6 2 K 1 7 K 6 2	.227	(5-22)	RIDER (11/06/18)
FREE THROWS MADE	3	(3)	vs Saint Joseph's (11/16/18)
THE THROWS THE	5		at Tulane (01/23/19)
FREE THROW ATTEMPTS	4		vs Saint Joseph's (11/16/18)
	10		at Tulane (01/23/19)
FREE THROW PERCENTAGE	.472	(17-36)	NORTHERN KY. (11/24/18)
THE THROW I ENGENTIAGE	.500	(5-10)	at Tulane (01/23/19)
	.500	(7-14)	at Memphis (01/27/19)
	.500	(12-24)	vs Western Ky. (11/18/18)
REBOUNDS	22	(at Wichita St. (01/16/19)
112501150	23		at UConn (01/05/19)
ASSISTS	9		at Mizzou (12/02/18)
, 18818 18	9		at Tulane (01/23/19)
STEALS	1		NORTHERN KY. (11/24/18)
312,123	1		GA. SOUTHERN (12/11/18)
BLOCKED SHOTS	2		FLA. ATLANTIC (11/11/18)
DEGCINED STICTS	2		TULSA (01/19/19)
TURNOVERS	6		STETSON (12/16/18)
10141012140	8		ILLINOIS ST. (12/21/18)
	8		at Wichita St. (01/16/19)
FOULS	12		at UConn (01/05/19)
	12		at SMU (02/10/19)
	12		ac 5. 15 (02/15/15)

OPPONENT TEAM LOWS

Orlando's Hometown Team Statistics UCF High/Low Analysis (as of Feb 10, 2019) All games

Opponent - GAME LOWS

POINTS	45		GRAMBLING (12/08/18)
	50		at Tulane (01/23/19)
	52		vs Cal St. Fullerton (11/15/18)
	53		NORTHERN KY. (11/24/18)
	53		at UConn (01/05/19)
FIELD GOALS MADE	17		GRAMBLING (12/08/18)
	18		at Tulane (01/23/19)
FIELD GOAL ATTEMPTS	47		TULSA (01/19/19)
	52		at Wichita St. (01/16/19)
FIELD GOAL PERCENTAGE		(17-58)	GRAMBLING (12/08/18)
	.322	(19-59)	NORTHERN KY. (11/24/18)
	.322	(19-59)	at UConn (01/05/19)
3 PT FIELD GOALS MADE	3		GRAMBLING (12/08/18)
	3		at Tulane (01/23/19)
3 PT FG ATTEMPTS	12		vs Western Ky. (11/18/18)
	12		at Tulane (01/23/19)
3 PT FG PERCENTAGE	.188	(3-16)	GRAMBLING (12/08/18)
	.208	(5-24)	ALABAMA (11/29/18)
FREE THROWS MADE	5		at SMU (02/10/19)
	6		vs Saint Joseph's (11/16/18)
	6		at Mizzou (12/02/18)
FREE THROW ATTEMPTS	10		at SMU (02/10/19)
	11		at Mizzou (12/02/18)
	11		at UConn (01/05/19)
FREE THROW PERCENTAGE	.375	(9-24)	RIDER (11/06/18)
	.412	(7-17)	NORTHERN KY. (11/24/18)
REBOUNDS	23		TEMPLE (01/02/19)
	25		vs Saint Joseph's (11/16/18)
ASSISTS	6		GRAMBLING (12/08/18)
	7		at Mizzou (12/02/18)
STEALS	0		ILLINOIS ST. (12/21/18)
	2		NORTHERN KY. (11/24/18)
	2		at Wichita St. (01/16/19)
BLOCKED SHOTS	0		at Mizzou (12/02/18)
	0		at UConn (01/05/19)
	0		EAST CAROLINA (01/13/19)
TURNOVERS	6		NORTHERN KY. (11/24/18)
	8		STETSON (12/16/18)
	8		at SMU (02/10/19)
FOULS	9		vs Saint Joseph's (11/16/18)
	10		at Tulane (01/23/19)

Official Basketball Box Score -- Game Totals -- Final Statistics Rider vs UCF 11/06/18 6:30 pm at Orlando, Fla. (CFE Arena)

Rider 70 • 0-1

			Total	3-Ptr		Rel	ooun	nds							
##	Player		FG-FGA	FG-FGA	FT-FTA	Off	Def	Tot	PF	TP	Α	TO	Blk	StI	Min
14	Dimencio Vaughn	f	6-9	1-2	1-4	2	3	5	5	14	0	1	0	0	17
20	Tyere Marshall	f	4-11	0-0	3-5	3	2	5	3	11	2	3	0	1	21
02	Jordan Allen	g	2-6	1-5	0-0	0	4	4	2	5	1	2	0	0	26
12	Anthony Durham	g	2-5	0-0	1-1	0	2	2	4	5	2	0	0	0	24
23	Stevie Jordan	g	3-8	1-2	1-2	0	3	3	2	8	4	6	0	1	32
10	Ajiri Ogemuno-Johnso		0-2	0-0	1-2	1	0	1	0	1	0	0	0	0	7
11	Devine Eke		1-1	0-0	0-2	1	0	1	5	2	1	0	0	1	8
13	Frederick Scott		4-9	2-2	1-5	1	5	6	2	11	0	2	0	1	20
15	Karamoko Cisse		0-1	0-0	0-0	1	1	2	4	0	1	0	0	0	4
22	Kimar Williams		2-8	0-0	0-0	0	3	3	4	4	4	0	0	2	23
32	Ahmad Gilbert		3-9	2-6	1-3	1	2	3	1	9	0	3	1	0	17
	Team					6	6	12							
	Totals		27-69	7-17	9-24	16	31	47	32	70	15	17	1	6	199

FG % 1st Half: 12-30 40.0% 2nd half: 15-39 38.5% Game: 27-69 39.1% 3FG % 1st Half: 5-9 55.6% 2nd half: 2-8 25.0% Game: 7-17 41.2% FT % 1st Half: 5-11 45.5% 2nd half: 4-13 30.8% Game: 9-24 37.5%

UCF 84 • 1-0

			Total	3-Ptr		Rel	ooun	ıds .							
##	Player		FG-FGA	FG-FGA	FT-FTA	Off	Def	Tot	PF	TP	Α	TO	Blk	StI	Min
35	Smith,Collin	f	4-10	0-1	6-15	6	7	13	3	14	3	1	1	0	30
24	Fall,Tacko	С	2-2	0-0	0-2	0	6	6	4	4	0	1	5	0	17
01	Taylor,B.J.	g	5-13	2-4	10-14	1	1	2	1	22	4	2	0	1	33
02	Allen,Terrell	g	4-6	1-2	4-5	1	4	5	2	13	4	1	0	0	30
15	Dawkins, Aubrey	g	5-14	1-8	5-7	1	9	10	2	16	0	3	2	2	31
04	DeJesus,Ceasar		3-5	0-1	0-1	1	1	2	1	6	1	1	0	1	15
10	Griffin,Dayon		2-4	1-3	0-0	1	1	2	2	5	1	1	0	1	20
20	Bertz,Frank		0-1	0-1	0-0	0	0	0	2	0	1	0	0	0	2
21	Brown,Chad		1-1	0-0	0-0	0	2	2	5	2	0	0	2	0	14
22	McSpadden,Chance		1-3	0-2	0-1	0	2	2	0	2	0	1	0	0	8
	Team					1	2	3							
	Totals		27-59	5-22	25-45	12	35	47	22	84	14	11	10	5	200

FG % 1st Half: 17-36 47.2% 2nd half: 10-23 43.5% Game: 27-59 45.8% 3F6 % 1st Half: 4-13 30.8% 2nd half: 1-9 11.1% Game: 5-22 22.7% FT % 1st Half: 5-15 33.3% 2nd half: 20-30 66.7% Game: 25-45 55.4%

Officials: Sean Casady, Bill Jacobson, Josue Nieves Technical fouls: Rider-None. UCF-None. Attendance: 4870

Score by periods	1st	2nd	Total
Rider	34	36	70
UCF	43	41	84

Last FG - RIDER 2nd-00:36, UCF 2nd-02:18. Largest lead - RIDER by 7 1st-15:33, UCF by 24 2nd-11:02. RIDER led for 17:07. UCF led for 21:53. Game was tied for 01:00.

	In	Off	2nd	Fast	
Points	Paint	T/O	Chance	Break	Bench
RIDER	30	15	21	6	27
UCF	42	22	9	17	15

Official Basketball Box Score -- Game Totals -- Final Statistics UCF vs Cal St. Fullerton 11/15/18 1:30 pm at HTC Center (Conway, SC)

UCF 68 • 2-1

			Total	3-Ptr		Re	boun	ds							
##	Player		FG-FGA	FG-FGA	FT-FTA	Off	Def	Tot	PF	TP	Α	TO	Blk	StI	Min
35	Smith,Collin	f	4-11	0-2	4-7	2	3	5	4	12	1	4	0	0	27
24	Fall,Tacko	С	5-7	0-0	2-4	2	8	10	4	12	2	1	3	0	20
01	Taylor,B.J.	g	4-12	2-3	4-4	0	2	2	2	14	2	1	0	1	31
02	Allen,Terrell	g	3-7	1-2	0-0	0	3	3	1	7	4	0	0	2	33
15	Dawkins, Aubrey	g	6-12	1-6	0-0	1	3	4	2	13	0	2	0	2	32
04	DeJesus,Ceasar		1-4	0-1	0-0	0	3	3	1	2	0	1	0	0	24
20	Bertz,Frank		0-2	0-1	0-0	1	4	5	1	0	0	1	0	1	11
21	Brown,Chad		3-5	0-0	2-2	2	3	5	2	8	2	0	2	0	20
22	McSpadden,Chance		0-0	0-0	0-2	1	1	2	0	0	1	0	0	1	2
	Team					4	2	6				1			
	Totals		26-60	4-15	12-19	13	32	45	17	68	12	11	5	7	200
	FG % 1st Half: 13-32 40.6% FG % 1st Half: 3-9 33.3% FT % 1st Half: 3-6 50.0%	2r	d half: 1	3-28 46.4 1-6 16.1 -13 69.1	7% Gai	me:	26-60 4-15 12-19	2	3.3% 5.7% 3.2%						Deadball Rebounds 3

Cal St. Fullerton 52 • 1-2

		Total	3-Ptr		Re	boun	ds							
##	Player	FG-FGA	FG-FGA	FT-FTA	Off	Def	Tot	PF	TP	Α	TO	Blk	StI	Min
05	Clare, Davon	1-4	0-2	0-0	1	2	3	3	2	2	1	1	1	28
24	Pitts, Josh	0-0	0-0	0-0	1	0	1	2	0	0	1	0	0	7
00	Allman, Kyle	3-12	1-3	4-5	0	1	1	2	11	1	2	0	0	34
10	Awosika, Austen	0-3	0-1	3-6	0	4	4	1	3	4	1	0	0	27
14	Ahmad, Khalil	6-18	2-7	1-1	2	2	4	1	15	1	3	0	4	30
01	Smith, Jamal	0-3	0-1	0-0	0	3	3	5	0	3	2	1	0	23
11	Arnold, Wayne	2-4	1-3	0-0	1	1	2	0	5	0	0	0	0	6
21	Heinzl, Dominik	0-0	0-0	0-0	0	1	1	0	0	0	1	1	0	11
22	Kuljuhovic, Amel	0-3	0-0	0-2	0	0	0	0	0	0	0	0	0	5
33	Wang, Johnny	2-2	0-0	2-4	0	4	4	2	6	0	0	1	0	18
34	Rowe, Jackson	5-6	0-0	0-0	0	2	2	4	10	1	1	0	- 1	11
	Team				3	5	8							
	Totals	19-55	4-17	10-18	8	25	33	20	52	12	12	4	6	200

FG % 1st Half: 7-28 25.0% 2nd half: 12-27 44.4% 3FG % 1st Half: 2-9 22.2% 2nd half: 2-8 25.0% FT % 1st Half: 6-12 50.0% 2nd half: 4-6 66.7%

Officials: Mike Eades, Bret Smith, Kevin Mathis Technical fouls: UCF-None. Cal St. Fullerton-None. Attendance: 1317 2018-19 Men's Basketball. Round: 0. Cal St. Fullerton vs UCF. Played at

Score by periods	1st	2nd	Total	
UCF	32	36	68	Points UCF
Cal St. Fullerton	22	30	52	CSF

Last FG - UCF 2nd-01:37, CSF 2nd-01:31. Largest lead - UCF by 26 2nd-08:17, CSF by 3 1st-06:15. UCF led for 35:31. CSF led for 02:02. Game was tied for 02:27.

Official Basketball Box Score -- Game Totals -- Final Statistics 11/11/18 3:00 pm at Orlando, Fla. (CFE ARENA)

Fla. Atlantic 80 ● 2-0

			Total	3-Ptr		Ret	oun	ıds							
##	Player		FG-FGA	FG-FGA	FT-FTA	Off	Def	Tot	PF	TP	Α	TO	Blk	Stl	Min
04	Xavian Stapleton	f	6-13	2-7	0-0	6	4	10	2	14	2	4	0	2	29
15	Jailyn Ingram	f	5-6	2-3	0-0	1	0	1	5	12	2	1	1	1	22
25	Karlis Silins	f	3-4	1-2	4-5	0	1	1	4	11	2	0	0	0	10
03	Anthony Adger	ا و	7-12	4-6	1-2	1	1	2	3	19	0	0	0	1	30
11	Michael Forrest	ا و	2-11	1-5	1-2	1	1	2	3	6	4	3	0	2	25
00	Jaylen Sebree		2-5	1-3	2-3	0	7	7	2	7	1	1	0	0	24
01	Madiaw Niang		0-4	0-3	2-2	3	0	3	3	2	0	0	0	0	9
10	Kevaughn Ellis		0-0	0-0	0-0	0	0	0	0	0	0	0	0	0	0+
12	Aleksandar Zecevic		0-1	0-0	0-0	1	3	4	2	0	0	1	0	0	10
21	Simeon Lepichev		2-5	0-3	0-2	2	2	4	1	4	0	1	0	0	19
23	Richardson Maitre		1-6	1-2	2-2	0	2	2	2	5	3	2	0	0	17
24	Cedric Jackson		0-0	0-0	0-0	0	0	0	0	0	0	0	0	0	2
	Team					2	2	4							
	Totals	П	28-67	12-34	12-18	17	23	40	27	80	14	13	1	6	197

FG % 1st Half: 9-30 30.0% 2nd half: 19-37 51.4% Game: 28-67 41.8% 3FG % 1st Half: 5-18 27.8% 2nd half: 7-16 43.8% Game: 12-34 35.3% FT% 1st Half: 8-11 7.27% 2nd half: 4-7 57.1% Game: 12-18 65.2%

UCF 79 • 1-1

			Total	3-Ptr		Reb	ooun	ds .							
##	Player		FG-FGA	FG-FGA	FT-FTA	Off	Def	Tot	PF	TP	Α	TO	Blk	StI	Min
35	Smith,Collin	f	2-5	0-1	0-2	1	1	2	5	4	3	3	0	0	21
24	Fall,Tacko	С	4-4	0-0	1-4	1	6	7	3	9	1	3	0	0	23
01	Taylor,B.J.	g	9-14	1-3	10-12	1	1	2	2	29	0	0	0	1	36
02	Allen,Terrell	g	3-7	2-4	0-0	0	2	2	2	8	5	1	0	0	28
15	Dawkins, Aubrey	g	6-16	1-6	3-3	2	3	5	2	16	1	1	0	0	31
04	DeJesus,Ceasar		2-3	1-2	0-0	0	2	2	1	5	4	1	0	2	20
20	Bertz,Frank		0-4	0-3	2-2	0	3	3	2	2	0	2	0	1	10
21	Brown,Chad		1-2	0-0	1-2	3	2	5	0	3	0	0	2	1	19
22	McSpadden,Chance		1-1	1-1	0-1	1	0	1	2	3	0	1	0	0	11
	Team					3	6	9				1			
	Totals		28-56	6-20	17-26	12	26	38	19	79	14	13	2	5	199

FG % 1st Half: 12-26 46.2% 2nd half: 16-30 53.3% Game: 28-56 50.0% 3FG % 1st Half: 2-10 20.0% 2nd half: 4-10 40.0% Game: 6-20 30.0% FT % 1st Half: 11-16 68.8% 2nd half: 6-10 60.0% Game: 17-26 55.4%

Officials: Ron Groover, R.B. Clyburn, Rodrick Dixon Technical fouls: Fla. Atlantic-None. UCF-None. Attendance: 4304

Score by periods
 Score by periods
 1st
 2nd
 Total

 Fla. Atlantic
 31
 49
 80

 UCF
 37
 42
 79
 Off 2nd Fast T/O Chance Break Bench 14 12 12 18 18 15 11 13

Last FG - FAU 2nd-00:01, UCF 2nd-00:07. Largest lead - FAU by 2 2nd-12:25, UCF by 20 1st-08:38. FAU led for 01:12. UCF led for 36:56. Game was tied for 01:52.

Total 3-Ptr

Official Basketball Box Score -- Game Totals -- Final Statistics Saint Joseph's vs UCF 11/16/18 1:30 pm at HTC Center (Conway, SC)

Saint Joseph's 57 • 3-0

##	Player		FG-FGA	FG-FGA	FT-FTA	Off	Def	Tot	PF	TP	Α	TO	Blk	StI	Min
02	Brown, Charlie	f	10-17	4-8	4-7	4	2	6	2	28	2	3	0	0	37
12	Longpre, Anthony	f	2-6	1-3	1-2	0	2	2	0	6	1	1	0	0	24
33	Funk, Taylor	f	6-11	4-5	0-0	2	4	6	2	16	1	0	1	4	30
00	Kimble,Lamarr	g	0-5	0-1	0-0	0	0	0	2	0	3	5	0	0	29
03	Bynum, Jared	g	3-8	0-2	0-0	0	2	2	0	6	4	0	0	1	34
10	Holston, Troy		0-1	0-1	0-0	0	0	0	0	0	0	1	0	0	5
15	Clover,Chris		0-4	0-3	0-0	0	0	0	0	0	0	0	0	0	10
21	Edwards,Lorenzo		0-1	0-1	0-0	1	1	2	0	0	0	0	1	0	10
23	Lodge,Markell		0-1	0-0	0-2	0	0	0	1	0	0	0	0	1	3
24	Oliva,Pierfrancesco		0-1	0-1	1-2	1	4	5	2	1	1	1	1	0	18
	Team					2	0	2							
	Totals		21-55	9-25	6-13	10	15	25	9	57	12	11	3	6	200

Rebounds

2nd half: 10-25 40.0% 2nd half: 1-8 12.5% 2nd half: 1-8 2nd half: 6-11 54.5%

UCF 77 • 2-1

			i otai	3-Ptr		. ĸe	boun	as							
##	Player		FG-FGA	FG-FGA	FT-FTA	Off	Def	Tot	PF	TP	Α	TO	Blk	Stl	Min
35	Smith,Collin	f	1-3	0-0	0-0	1	2	3	2	2	1	2	0	1	15
24	Fall,Tacko	С	6-8	0-0	0-0	3	6	9	1	12	1	3	4	1	21
01	Taylor,B.J.	g	2-7	1-4	0-0	0	2	2	3	5	2	2	0	0	33
02	Allen,Terrell	g	8-11	4-5	2-2	0	3	3	3	22	6	1	0	3	38
15	Dawkins, Aubrey	g	5-11	2-6	1-2	0	6	6	2	13	0	1	0	1	34
04	DeJesus,Ceasar		3-5	1-2	0-0	2	1	3	1	7	1	1	0	0	20
20	Bertz,Frank		4-6	2-4	0-0	1	3	4	0	10	2	0	0	2	20
21	Brown,Chad		3-7	0-0	0-0	2	2	4	1	6	1	1	0	0	16
22	McSpadden,Chance		0-0	0-0	0-0	0	1	1	0	0	0	0	0	0	3
	Team					2	3	5				2			
	Totala	Т	22 50	10 21	2 /	11	20	40	12	77	11	12	- 1	0	200

FG % 1st Half: 17-33 51.5% 2nd half: 15-25 60.0% Game: 32-58 55.2% 3FG % 1st Half: 6-13 46.2% 2nd half: 4-8 50.0% Game: 10-21 47.6% FT% 1st Half: 0-0 0.0% 2nd half: 3-4 75.0% Game: 3-4 75.0%

Officials: Lee Cassell, Kelly Self, Mike Roberts Technical fouls: Saint Joseph's-None. UCF-None. Attendance: 1050 Myrtle Beach Invitational Game 6.

Score by periods	1st	2nd	Total
Saint Joseph's	30	27	57
UCF	40	37	77

Last FG - SJU 2nd-02:34, UCF 2nd-00:34. Largest lead - SJU by 3 1st-17:44, UCF by 23 2nd-09:14. SJU led for 01:52. UCF led for 34:18. Game was tied for 03:50.

Score tied - 4 times. Lead changed - 4 times



Official Basketball Box Score -- Game Totals -- Final Statistics UCF vs Western Ky. 11/18/18 6:30 pm at HTC Center (Conway, SC)

UCF 78 • 4-1

			Total	3-Ptr		Re	boun	ds							
##	Player		FG-FGA	FG-FGA	FT-FTA	Off	Def	Tot	PF	TP	Α	TO	Blk	StI	Min
35	Smith,Collin	f	1-3	0-0	0-0	2	6	8	4	2	0	2	0	0	17
24	Fall,Tacko	С	6-8	0-0	1-9	2	4	6	3	13	2	2	2	0	25
01	Taylor,B.J.	g	3-11	2-4	5-7	1	0	1	0	13	4	2	0	- 1	37
02	Allen, Terrell	g	2-5	0-0	4-6	0	2	2	2	8	7	1	0	4	35
15	Dawkins, Aubrey	g	8-13	5-9	0-0	0	4	4	3	21	4	0	0	0	38
04	DeJesus,Ceasar		2-3	0-0	0-0	0	2	2	0	4	2	2	0	- 1	17
20	Bertz,Frank		3-9	3-7	2-2	1	2	3	1	11	1	1	0	- 1	18
21	Brown,Chad		3-3	0-0	0-0	1	4	5	4	6	0	1	1	0	13
	Team					4	1	5							
	Totals		28-55	10-20	12-24	11	25	36	17	78	20	11	3	7	200
3	FG % 1st Half: 12-27 FG % 1st Half: 3-9 FT % 1st Half: 1-6	33.3% 2r	nd half: 7-	6-28 57. -11 63.6 I-18 61.	6% Gai	me:	28-55 10-20 12-24	5	0.9% 0.0% 0.0%						Deadball debounds 5

Western Kv. 62 • 2-1

	-		Total	3-Ptr		Re	boun	ds							
##	Player		FG-FGA	FG-FGA	FT-FTA	Off	Def	Tot	PF	TP	Α	TO	Blk	StI	Min
02	SAVAGE, Jared	f	5-11	2-6	0-0	0	1	1	5	12	2	1	0	0	36
13	MURRAY, Desean	f	0-1	0-0	4-4	2	1	3	3	4	1	2	0	1	16
23	BASSEY, Charles	С	10-18	1-1	4-9	5	5	10	3	25	1	3	1	2	33
04	ANDERSON, Josh	g	0-5	0-1	0-0	0	2	2	4	0	5	2	1	2	26
11	HOLLINGSWORTH, T.	g	4-13	1-3	5-6	0	2	2	2	14	1	1	0	1	38
00	SMITH, Tolu		0-0	0-0	0-0	0	2	2	3	0	0	0	0	0	7
14	NELSON, Marek		1-3	0-0	1-2	1	0	1	1	3	0	1	1	1	15
20	BANTON, Dalano		2-4	0-1	0-0	0	7	7	3	4	4	3	1	0	23
21	OHMER, Jake		0-0	0-0	0-0	0	0	0	0	0	1	2	0	0	6
	Team					3	3	6							
	Totals		22-55	4-12	14-21	11	23	34	24	62	15	15	4	7	200
	FG % 1st Half: 13-34 38.2%	2r	nd half: 9-	-21 42.9	9% Gar	ne:	22-55	4	0.0%					Γ	Deadball
3	FG % 1st Half: 3-7 42.9%			-5 20.0			4-12		3.3%					R	ebounds
	FT % 1st Half: 3-6 50.0%	2r	nd half: 11	-15 73.3	3% Gar	ne:	14-21	6	6.7%						4

Officials: Mike Eades,Mike Roberts,Gerry Pollard Technical fouls: UCF-Smith,Collin. Western Ky.-ANDERSON, Josh. Attendance: 3018 Myrtle Beach Invitational Championship Game

Score by periods	1st	2nd	Total
UCF	28	50	78
Western Ky.	32	30	62

Official Basketball Box Score -- Game Totals -- Final Statistics Alabama vs UCF 11/29/18 7:00 pm at Orlando, Fla. (CFE Arena)

Alabama 64 ● 5-2

			lotai	3-Ptr		. Kei	boun	ıas į							
##	Player		FG-FGA	FG-FGA	FT-FTA	Off	Def	Tot	PF	TP	Α	TO	Blk	Stl	Min
00	Donta Hall	f	5-10	0-0	1-2	6	3	9	4	11	0	3	2	0	27
30	Galin Smith	f	0-1	0-0	1-2	0	1	1	3	1	0	1	1	0	10
02	Kira Lewis Jr.	g	6-11	2-5	0-0	0	2	2	4	14	2	2	0	0	32
10	Herbert Jones	g	3-9	0-1	1-2	2	4	6	3	7	1	3	0	0	28
23	John Petty	g	2-10	1-7	0-0	4	4	8	1	5	1	3	0	1	31
03	Alex Reese		5-14	2-7	2-2	2	1	3	2	14	2	1	0	0	28
04	Daniel Giddens		0-3	0-0	1-2	1	0	1	1	1	1	0	0	0	4
05	Avery Johnson Jr.		1-1	0-0	0-0	0	0	0	0	2	1	0	0	0	8
12	Dazon Ingram		1-1	0-0	3-4	0	6	6	5	5	4	1	1	2	18
34	Tevin Mack		2-6	0-4	0-0	1	2	3	1	4	2	0	1	0	14
	Team					3	4	7							
	Totals		25-66	5-24	9-14	19	27	46	24	64	14	14	5	3	200
3F	G % 1st Half: 9-29 31.0% G % 1st Half: 1-8 12.5% T % 1st Half: 6-10 60.0%	2nd		-37 43.2 -16 25.0 -4 75.0)% Gan		25-66 5-24 9-14	20	.9% .8% .3%						Deadball ebounds 2

UCF 70 • 6-1

			Total	3-Ptr		Rel	bour	ds .							
##	Player		FG-FGA	FG-FGA	FT-FTA	Off	Def	Tot	PF	TP	Α	TO	Blk	Stl	Min
35	Smith,Collin	f	0-2	0-1	1-2	0	6	6	2	1	1	1	0	0	19
24	Fall,Tacko	2	5-8	0-0	0-3	2	0	2	4	10	0	2	4	0	19
01	Taylor,B.J.	9	6-11	3-5	9-11	0	0	0	2	24	2	3	0	1	37
02	Allen,Terrell	9	2-4	0-0	1-2	0	4	4	4	5	4	2	0	0	34
15	Dawkins, Aubrey	9	3-10	0-4	10-10	0	2	2	1	16	3	1	1	2	36
04	DeJesus,Ceasar		0-0	0-0	0-0	0	0	0	0	0	0	0	0	0	8
10	Griffin,Dayon		1-4	1-3	0-0	0	1	1	0	3	2	0	0	0	15
20	Bertz,Frank		1-2	1-2	0-0	0	1	1	0	3	0	0	0	0	5
21	Brown,Chad		3-4	0-0	2-8	1	7	8	1	8	0	0	1	2	27
	Team					1	4	5							
	Totals		21-45	5-15	23-36	4	25	29	14	70	12	9	6	5	200

FG % 1st Half: 8-20 40.0% 2nd half: 13-25 52.0% Game: 21-45 46.7% 3FG % 1st Half: 2-7 28.6% 2nd half: 3-8 37.5% Game: 5-15 33.3% FT % 1st Half: 11-15 73.3% 2nd half: 12-21 57.1% Game: 23-36 6.33.8% Officials: Garrick Shanno,Ron Groover,Michael Stephens Technical fouls: Alabama-None. UCF-None. Attendance: 4449

Score by periods	1	lst	2nd	Total
Alabama	- 2	25	39	64
UCF	- 2	29	41	70

Last FG - ALA 2nd-00:14, UCF 2nd-02:14. Largest lead - ALA by 2 2nd-16:57, UCF by 12 1st-10:32. ALA led for 00:29. UCF led for 37:29. Game was tied for 02:02.

Official Basketball Box Score -- Game Totals -- Final Statistics Northern Ky. vs UCF 11/24/18 6:00 pm at Orlando, Fla. (CFE Arena)

Northern Ky. 53 ● 6-1

	-		Total	3-Ptr		Rel	oun	ds							
##	Player		FG-FGA	FG-FGA	FT-FTA	Off	Def	Tot	PF	TP	Α	TO	Blk	Stl	Min
32	Dantez Walton	f	4-7	2-4	1-2	1	4	5	5	11	1	2	0	0	28
34	Drew McDonald	f	8-16	3-7	3-6	1	7	8	2	22	2	1	1	0	36
02	Paul Djoko	9	0-3	0-2	0-0	0	1	1	1	0	2	0	1	1	28
05	Zaynah Robinson	9	1-12	0-4	0-0	0	3	3	4	2	4	1	0	1	36
15	Tyler Sharpe	9	4-12	3-8	2-4	0	5	5	4	13	3	0	0	0	30
00	Silas Adheke		0-0	0-0	0-0	0	0	0	3	0	1	1	0	0	4
04	Adrian Nelson		0-0	0-0	0-0	1	0	1	0	0	1	0	0	0	3
12	Trevon Faulkner		1-5	0-3	1-3	3	2	5	3	3	0	0	0	0	18
25	Bryant Mocaby		0-3	0-3	0-0	0	0	0	1	0	0	0	0	0	9
33	Chris Vogt		1-1	0-0	0-2	0	2	2	5	2	0	0	1	0	8
	Team					1	4	5				1			
	Totals	T	19-59	8-31	7-17	7	28	35	28	53	14	6	3	2	200

FG % 1st Half: 11-29 37.9% 2nd half: 8-30 26.7% Game: 19-59 32.2% 3FG % 1st Half: 6-16 37.5% 2nd half: 2-15 13.3% Game: 8-31 25.8% FT% 1st Half: 4-10 40.0% 2nd half: 3-7 42.9% Game: 7-17 41.2%

UCF 66 • 5-1

			lotal	3-Ptr		Rei	ooun	ıds							
##	Player		FG-FGA	FG-FGA	FT-FTA	Off	Def	Tot	PF	TP	Α	TO	Blk	Stl	Min
35	Smith,Collin	f	2-6	1-1	2-4	2	7	9	3	7	2	2	0	0	23
24	Fall,Tacko	С	7-8	0-0	6-15	3	6	9	3	20	0	1	1	0	23
01	Taylor,B.J.	g	1-8	1-4	7-11	0	5	5	1	10	3	1	0	1	34
02	Allen,Terrell	g	2-6	0-0	1-4	1	3	4	4	5	5	0	0	0	26
15	Dawkins, Aubrey	g	5-9	2-5	0-0	0	5	5	3	12	1	4	1	0	34
10	Griffin,Dayon		2-4	0-1	0-0	0	1	1	0	4	2	0	0	0	13
20	Bertz,Frank		1-4	1-3	0-1	2	2	4	0	3	0	0	0	0	14
21	Brown,Chad		2-4	0-0	1-1	0	7	7	1	5	0	0	3	0	21
22	McSpadden,Chance		0-1	0-0	0-0	1	3	4	2	0	1	0	0	0	12
	Team					1	2	3				1			
	Totals		22-50	5-14	17-36	10	41	51	17	66	14	9	5	1	200

FG % 1st Half: 9-24 37.5% 2nd half: 13-26 50.0% Game: 22-50 44.0% 3F6 % 1st Half: 3-8 37.5% 2nd half: 2-6 33.3% Game: 5-14 35.7% FW % 1st Half: 13-22 91.9% 2nd half: 4-14 28.6% Game: 17-36 47.2%

Deadball Rebounds

Officials: Wesley Ford,Bill Jacobson,Doug Simmons Technical fouls: Northern Ky.-None. UCF-None. Attendance: 3374

Score by periods	1st	2nd	Total
Northern Ky.	32	21	53
UCF	34	32	66

Last FG - NKU 2nd-02:21, UCF 2nd-02:45. Largest lead - NKU by 1 1st-17:05, UCF by 19 2nd-10:16. NKU led for 00:59. UCF led for 36:28. Game was tied for 02:33.

Official Basketball Box Score -- Game Totals -- Final Statistics UCF vs Mizzou 12/02/18 2 PM at Mizzou Arena

UCF 62 • 6-2

			Total	3-Ptr		Rel	boun	ds							
##	Player		FG-FGA	FG-FGA	FT-FTA	Off	Def	Tot	PF	TP	Α	TO	Blk	Stl	Min
01	Taylor,B.J.	*	2-10	1-7	7-7	0	2	2	4	12	4	3	0	0	32
02	Allen,Terrell	*	2-5	1-3	1-2	1	2	3	3	6	4	1	0	1	38
15	Dawkins, Aubrey	*	6-9	4-7	6-6	1	3	4	4	22	0	3	0	2	39
24	Fall,Tacko	*	3-3	0-0	0-3	2	2	4	2	6	0	3	6	0	37
35	Smith,Collin	*	4-7	0-1	3-3	1	3	4	3	11	0	1	0	1	28
04	DeJesus,Ceasar		0-0	0-0	1-2	0	3	3	0	1	0	0	0	0	6
10	Griffin,Dayon		1-3	0-2	0-0	0	2	2	1	2	1	1	0	1	19
20	Bertz,Frank		0-0	0-0	0-0	0	0	0	0	0	0	0	0	0	2
21	Brown,Chad		1-3	0-0	0-0	2	6	8	1	2	0	1	2	0	24
	Team					0	2	2				2			
	Totals		19-40	6-20	18-23	7	25	32	18	62	9	15	8	5	225

FG % 1st Half: 7-15 46.7% 2nd half: 11-20 55.0% OT: 1-5 20.0% 3FG % 1st Half: 0-5 0.0% 2nd half: 5-10 50.0% OT: 1-5 20.0% 0T: 1-5 20.0% OT: 1-Game: 19-40 47.5% Deadball Game: 6-20 30.0% Rebounds Game: 18-23 78.3% 3

Rebounds

Total 3-Ptr

Mizzou 64 • 4-3

##	Player	F	G-FGA	FG-FGA	FT-FTA	Off	Def	Tot	PF	TP	Α	TO	Blk	Stl	Min
04	PICKETT, Javon	k	6-15	1-5	0-1	3	1	4	2	13	3	2	0	2	39
13	SMITH, Mark	k	2-8	2-7	2-4	2	1	3	3	8	1	3	0	0	40-
15	GEIST, Jordan	k	6-12	5-8	1-2	2	3	5	2	18	1	0	0	3	40-
23	TILMON, Jeremiah	k	4-6	0-0	2-2	0	1	1	2	10	1	1	0	0	29
24	PURYEAR, Kevin	k	0-6	0-2	0-0	1	3	4	1	0	1	0	0	0	26
00	WATSON, Torrence		0-0	0-0	0-0	1	0	1	1	0	0	1	0	0	2
01	PINSON, Xavier		2-3	2-3	0-0	2	2	4	3	6	0	0	0	0	6
03	SUGGS, Ronnie		0-4	0-2	0-0	0	0	0	1	0	0	0	0	0	8
05	SMITH, Mitchell		3-8	2-2	1-2	4	3	7	5	9	0	1	0	1	23
14	NIKKO, Reed		0-1	0-0	0-0	0	1	1	1	0	0	2	0	0	12
	Team					2	1	3							
	Totals		23-63	12-29	6-11	17	16	33	21	64	7	10	0	6	225

FG % 1st Half: 7-30 23.3% 2nd half: 14-26 53.8% OT: 2-7 28.6% Game: 23-63 36.5% Deadball 3FG % 1st Half: 4-13 30.8% 2nd half: 7-12 58.3% OT: 1-4 25.0% Game: 12-29 41.4% Rebounds FT% 1st Half: 3-6 50.0% 2nd half: 1-2 50.0% OT: 2-3 66.7% Game: 6-11 54.5% 3

Officials: Doug Shows, Pat Adams, Lee Cassell Technical fouls: UCF-None. Mizzou-None. Attendance:

Score by periods	1st	2nd	OT	Total
UCF	27	30	5	62
Mizzou	21	36	7	64

Last FG - UCF OT-03:32, MIZ OT-01:35. Largest lead - UCF by 8 1st-00:18, MIZ by 8 1st-12:01. UCF led for 18:32, MIZ led for 18:01, Game was tied for 08:20.

Score tied - 8 times. Lead changed - 10 times

Official Basketball Box Score -- Game Totals -- Final Statistics Grambling vs UCF 12/08/18 1:00 pm at Orlando, Fla. (CFE Arena)

Grambling 45 • 4-5

		Total	3-Ptr		Rel	bour	ıds							
##	Player	FG-FGA	FG-FGA	FT-FTA	Off	Def	Tot	PF	TP	Α	TO	Blk	Stl	Min
11	Axel Mpoyo f	2-6	0-2	1-2	3	3	6	4	5	0	1	0	1	23
00	Shaq Athie	0-1	0-0	0-0	0	1	1	2	0	1	2	0	0	13
03	Dallas Polk-Hillard	4-12	1-6	2-3	1	2	3	3	11	1	1	0	1	36
05	Lasani Johnson g	2-16	0-5	3-3	1	5	6	2	7	0	0	0	0	36
24	Travon BUNCH *	1-1	0-0	0-2	1	2	3	5	2	1	0	2	0	10
02	Nigel Riberio	3-6	1-1	0-2	0	2	2	1	7	1	1	0	2	32
21	Zavier Peart	0-4	0-0	0-0	1	2	3	4	0	1	2	1	0	13
22	Prince Moss	2-4	1-2	0-0	0	1	1	2	5	0	3	0	1	14
25	Devante Jackson	3-8	0-0	2-6	4	0	4	4	8	1	2	0	0	23
	Team				1	3	4							
	Totals	17-58	3-16	8-18	12	21	33	27	45	6	12	3	5	200

FG % 1st Half: 9-23 39.1% 2nd half: 8-35 22.9% Game: 17-58 29.3% 3FG % 1st Half: 3-8 37.5% 2nd half: 0-8 0.0% Game: 3-16 18.8% FT% 1st Half: 2-4 6.00% 2nd half: 6-14 42.9% Game: 8-18 44.4%

UCF 70 ● 7-2

							JO 41								
##	Player		FG-FGA	FG-FGA	FT-FTA	Off	Def	Tot	PF	TP	Α	TO	Blk	Stl	Min
35	Smith,Collin	f	1-3	0-0	2-2	0	4	4	3	4	3	1	0	0	23
24	Fall,Tacko	С	3-5	0-0	1-6	0	8	8	2	7	0	2	5	0	24
01	Taylor,B.J.	g	5-13	3-7	8-9	2	3	5	0	21	0	2	0	1	35
02	Allen,Terrell	g	1-1	1-1	0-0	0	3	3	1	3	4	1	0	2	29
15	Dawkins, Aubrey	g	3-10	1-2	4-4	2	6	8	2	11	1	3	0	2	29
04	DeJesus,Ceasar		2-3	0-1	4-4	0	0	0	1	8	1	1	0	0	9
10	Griffin,Dayon		0-4	0-3	0-0	0	0	0	1	0	1	0	1	0	9
12	Grant,Xavier		1-1	1-1	0-0	0	0	0	0	3	0	0	0	0	2
13	Renaud,Levy		0-1	0-0	0-0	0	0	0	0	0	0	1	0	0	2
20	Bertz,Frank		3-4	2-2	0-0	3	2	5	2	8	0	1	0	1	16
21	Brown,Chad		1-4	0-0	3-6	1	3	4	2	5	1	1	1	0	16
22	McSpadden,Chance		0-0	0-0	0-0	0	1	1	1	0	0	1	0	0	5
25	Anders,Ryan		0-0	0-0	0-0	0	1	1	0	0	0	0	0	0	1
	Team					5	3	8							
	Totals		20-49	8-17	22-31	13	34	47	15	70	11	14	7	6	200

FG % 1st Half: 8-21 38.1% 2nd half: 12-28 42.9% Game: 20-49 40.8% 3FG % 1st Half: 4-7 57.1% 2nd half: 4-10 40.0% Game: 8-17 47.1% FT % 1st Half: 10-16 62.5% 2nd half: 12-15 80.0% Game: 22-31 71.0% Deadball Rebounds

Officials: Sean Casady, Jason Baker, Zelton Steed Technical fouls: Grambling-None. UCF-None Attendance: 3798

Score by periods	1st	2nd	Total
Grambling	23	22	45
UCF	30	40	70

Last FG - GRAMMBB 1st-05:32, UCF 1st-07:36. Largest lead - GRAMMBB by 1 1st-12:04, UCF by 8 1st-05:40. GRAMMBB led for 00:23. UCF led for 18:38. Game was tied for 00:59.

Points GRAMMB	In Paint 8	Off T/O 4	2nd Chance 2	Fast Break 2	Bench 7
UCF	6	7	2	3	3

Official Basketball Box Score -- Game Totals -- Final Statistics Stetson vs UCF 12/16/18 1:00 pm at Orlando, Fla. (CFE Arena)

Stetson 65 • 2-10

		Total	3-Ptr											
##	Player	FG-FGA	FG-FGA	FT-FTA	Off	Def	Tot	PF	TP	Α	TO	Blk	Stl	Min
23	Abayomi Iyiola f	2-6	0-2	0-0	0	0	0	2	4	0	0	0	0	12
00	Christiaan Jones g	0-6	0-5	0-0	0	3	3	0	0	1	1	0	0	20
05	Marques Sumner g	0-3	0-2	0-0	0	2	2	1	0	0	1	0	0	11
10	Kenny Aninye g	3-9	1-3	3-4	0	2	2	1	10	5	0	0	1	26
35	Leo Goodman g	3-7	2-4	0-0	2	2	4	2	8	0	0	0	0	13
01	Keith Matthews	1-7	0-1	0-0	0	2	2	2	2	1	1	0	0	13
02	Raine McKeython	3-4	1-2	4-4	2	4	6	2	11	0	0	0	0	14
04	Jahlil Rawley	3-6	0-0	0-1	0	2	2	5	6	1	2	0	1	17
12	Jalen Crutchfield	0-4	0-2	0-0	0	4	4	1	0	0	0	0	0	18
13	Ricardo Lynch	4-10	2-4	3-5	2	4	6	3	13	1	0	0	1	27
15	Clay Verk	1-2	1-1	0-0	0	0	0	2	3	1	0	0	2	12
21	Ricky Gouety	3-5	0-0	0-0	2	0	2	3	6	0	1	0	1	11
32	Adam Webb	0-0	0-0	2-2	2	0	2	0	2	0	1	1	0	6
	Team				2	0	2				1			
	Totals	23-69	7-26	12-16	12	25	37	24	65	10	8	1	6	200

UCF 90 • 9-2

			Total	3-Ptr											
##	Player	- 1	FG-FGA	FG-FGA	FT-FTA	Off	Def	Tot	PF	TP	Α	TO	Blk	Stl	Min
35	Smith,Collin	f	2-3	0-0	4-4	0	3	3	3	8	3	2	0	0	19
24	Fall,Tacko	c	4-5	0-0	2-6	2	4	6	1	10	0	0	5	0	23
01	Taylor,B.J.	9	3-8	1-5	3-3	0	2	2	1	10	2	0	0	1	26
02	Allen,Terrell	9	3-6	2-3	0-1	0	5	5	0	8	5	3	0	0	25
15	Dawkins, Aubrey	9	6-13	2-5	5-6	4	9	13	2	19	1	0	0	2	27
04	DeJesus,Ceasar		2-5	0-1	5-5	0	1	1	3	9	3	0	1	0	18
10	Griffin,Dayon		2-3	2-3	1-2	0	1	1	0	7	0	0	0	0	8
12	Grant,Xavier		0-0	0-0	0-0	0	0	0	0	0	0	0	0	0	2
13	Renaud,Levy		0-1	0-0	0-0	0	0	0	2	0	0	0	0	0	3
20	Bertz,Frank		3-9	3-8	0-0	0	1	1	2	9	2	0	0	1	23
21	Brown,Chad		4-6	0-1	1-2	2	4	6	1	9	1	1	1	0	15
22	McSpadden,Chance		0-2	0-1	1-2	0	2	2	0	1	1	0	0	0	8
25	Anders,Ryan		0-1	0-1	0-0	0	0	0	0	0	0	0	0	0	3
	Team					3	4	7							
	Totals	Т	29-62	10-28	22-31	11	36	47	15	٩n	18	- 6	7	4	200

FG % 1st Half: 13-27 48.1% 2nd half: 16-35 45.7% Game: 29-62 46.8% 3FG % 1st Half: 4-11 36.4% 2nd half: 6-17 35.3% Game: 10-28 35.7% FT % 1st Half: 44-16 87.5% 2nd half: 8-15 35.3% Game: 22-31 71.0%

Officials: Nathan Bemis, Jason Baker, Byron Jarrett Technical fouls: Stetson-None. UCF-None. Attendance: 3660

1st	2nd	Total
26	39	65
44	46	90
	26 44	26 39 44 46

Last FG - STET 2nd-00:32, UCF 2nd-02:56. Largest lead - STET None, UCF by 32 2nd-02:56. STET led for 00:00. UCF led for 39:41. Game was tied for 00:19.

In Off 2nd Fast Paint T/O Chance Break Bench 28 8 12 10 43 36 15 15 26 35

Score tied - 0 times. Lead changed - 0 times.

Official Basketball Box Score -- Game Totals -- Final Statistics Ga. Southern vs UCF 12/11/18 7:00 pm at Orlando, Fla. (CFE Arena)

Ga. Southern 88 • 6-3

			Total	3-Ptr		Rel	boun	ıds							
##	Player		FG-FGA	FG-FGA	FT-FTA	Off	Def	Tot	PF	TP	Α	TO	Blk	Stl	Min
00	Montae Glenn	f	1-3	0-0	2-2	1	3	4	4	4	1	0	0	0	22
53	Isaiah Crawley	f	8-12	0-1	2-5	0	2	2	3	18	1	1	1	2	23
03	Ike Smith	g	7-14	2-4	0-0	0	2	2	2	16	0	1	0	0	33
04	Tookie Brown	g	8-16	3-6	1-3	0	6	6	3	20	7	1	0	1	35
13	Quan Jackson	g	6-9	0-1	0-0	0	2	2	2	12	3	0	1	4	32
02	Elijah McCadden		1-3	0-0	0-0	0	2	2	0	2	1	2	0	0	18
23	Simeon Carter		4-8	0-1	0-0	3	3	6	3	8	1	1	1	0	18
24	David-Lee Jones Jr.		2-3	2-3	2-2	0	1	1	2	8	3	3	0	0	19
	Team					2	3	5							
	Totals		37-68	7-16	7-12	6	24	30	19	88	17	9	3	7	200

UCF 95 • 8-2

			Total	3-Ptr		Rel	ooun	ids							
##	Player		FG-FGA	FG-FGA	FT-FTA	Off	Def	Tot	PF	TP	Α	TO	Blk	Stl	Min
35	Smith,Collin	f	4-8	2-4	1-3	2	8	10	4	11	3	1	1	0	19
24	Fall,Tacko	с	6-7	0-0	2-3	3	1	4	3	14	0	2	4	0	27
01	Taylor,B.J.	g	10-17	6-9	9-11	1	3	4	0	35	5	1	0	1	38
02	Allen,Terrell	g	5-9	2-5	0-0	0	2	2	2	12	6	2	0	0	33
15	Dawkins, Aubrey	g	4-13	1-4	1-2	1	5	6	1	10	1	3	0	0	35
04	DeJesus,Ceasar		2-5	1-2	4-4	1	1	2	1	9	1	1	0	0	18
10	Griffin, Dayon		0-2	0-2	0-0	0	0	0	0	0	0	0	0	0	4
20	Bertz,Frank		1-3	0-1	0-0	0	0	0	3	2	1	0	0	0	9
21	Brown,Chad		1-2	0-0	0-0	1	4	5	0	2	1	1	0	0	17
	Team					3	3	6							
	Totals		33-66	12-27	17-23	12	27	39	14	95	18	11	5	1	200

FG % 1st Half: 16-37 43.2% 2nd half: 17-29 58.6% Game: 33-66 50.0% 3F6 % 1st Half: 5-17 29.4% 2nd half: 17-10 70.0% Game: 12-27 44.4% FT % 1st Half: 5-7 71.4% 2nd half: 12-16 75.0% Game: 17-23 73.9%

Officials: Josue Nieves,Brian Shey,Patrick Evans Technical fouls: Ga. Southern-None. UCF-None. Attendance: 3632

ore by periods	1st	2nd	Total		In	Off	2nd
Southern	31	57	88	Points	Paint	T/O	Chance
=	42	53	95	GS UCF	48 32	18 8	13

Last FG - GS 2nd-00:18, UCF 2nd-01:31. Largest lead - GS by 5 2nd-08:36, UCF by 17 1st-02:09. GS led for 06:11. UCF led for 30:41. Game was tied for 03:08.

12/21/18 7:00 pm at Orlando, Fla. (CFE Arena)

Fast Break Bench 20 18

Official Basketball Box Score -- Game Totals -- Final Statistics

Illinois St. 56 ● 7-6

			Total	3-Ptr		Rel	boun	ıds							
##	Player		FG-FGA	FG-FGA	FT-FTA	Off	Def	Tot	PF	TP	Α	TO	Blk	Stl	Min
10	Phil Fayne	f	4-7	0-0	2-4	4	2	6	4	10	1	2	0	0	31
52	Milik Yarbrough	f	0-3	0-1	2-2	1	2	3	2	2	2	6	1	0	11
02	Zach Copeland	g	3-11	1-8	1-1	0	3	3	4	8	3	5	0	0	31
03	Keyshawn Evans	g	3-8	3-6	1-2	0	1	1	0	10	2	0	0	0	27
23	William Tinsley	g	1-5	1-4	0-0	0	4	4	1	3	1	0	0	0	22
00	Isaac Gassman		1-2	1-1	2-2	0	4	4	1	5	0	0	0	0	15
05	Matt Hein		3-6	1-2	0-0	0	0	0	0	7	2	1	0	0	19
11	Josh Jefferson		1-5	1-5	0-0	0	0	0	1	3	1	1	0	0	17
13	Rey Idowu		3-4	0-0	0-0	1	0	1	3	6	1	0	0	0	13
22	Matt Chastain		0-2	0-1	2-2	3	2	5	3	2	1	1	0	0	14
	Team					2	4	6							
	Totals		19-53	8-28	10-13	11	22	33	19	56	14	16	1	0	200

FG % 1st Half: 7-24 29.2% 2nd half: 12-29 41.4% Game: 19-53 35.8% 3FG % 1st Half: 2-12 16.7% 2nd half: 6-16 37.5% Game: 8-28 28.6% FT % 1st Half: 2-2 10.00. 2nd half: 8-11 72.7% Game: 10-13 76.9%

			Total	3-Ptr		Rel	boun	ıds							
##	Player	F	G-FGA	FG-FGA	FT-FTA	Off	Def	Tot	PF	TP	Α	то	Blk	Stl	Min
21	Brown,Chad	f	2-4	0-0	2-2	1	3	4	0	6	2	2	2	2	26
24	Fall,Tacko	c	5-5	0-0	1-4	5	7	12	2	11	0	1	1	1	27
01	Taylor,B.J.	9	6-13	1-6	2-2	0	3	3	0	15	5	0	0	2	32
02	Allen,Terrell	g	1-6	0-2	2-2	0	4	4	4	4	2	1	0	1	23
15	Dawkins, Aubrey	9	6-10	5-7	1-2	1	4	5	3	18	3	0	1	0	33
04	DeJesus,Ceasar		4-9	1-2	0-0	0	0	0	1	9	2	1	0	0	17
12	Grant,Xavier		0-0	0-0	0-0	0	1	1	0	0	0	0	0	0	2
13	Renaud,Levy		0-0	0-0	0-0	0	0	0	0	0	0	0	0	0	2
20	Bertz,Frank		1-1	0-0	0-0	1	0	1	1	2	0	0	0	2	13
25	Anders,Ryan		0-1	0-0	0-0	0	0	0	0	0	0	0	0	0	2
35	Smith,Collin		5-10	0-1	2-3	2	2	4	3	12	0	3	1	1	23
	Team					1	0	1							
	Totals	_ [30-59	7-18	10-15	11	24	35	14	77	14	R	- 5	9	200

FG % 1st Half: 16-34 47.1% 2nd half: 14-25 56.0% Game: 30-59 50.8% 3FG % 1st Half: 3-11 27.3% 2nd half: 4-7 57.1% Game: 7-18 38.9% FT % 1st Half: 8-10 80.0% 2nd half: 2-5 40.0% Game: 10-15 66.7%

Officials: Robert Felder,K.B. Burdett Jr.,Kelly Self Technical fouls: Illinois St.-None. UCF-None. Attendance: 3885

Score by periods	1st	2nd	Total
Illinois St.	18	38	56
UCF	43	34	77

Last FG - ILS 2nd-00:46, UCF 2nd-00:27. Largest lead - ILS None, UCF by 29 2nd-14:40. ILS led for 00:00. UCF led for 37:33. Game was tied for 01:59.

In Off 2nd Fast Paint T/O Chance Break Bench 18 8 7 14 23 38 22 14 9 23



Official Basketball Box Score -- Game Totals -- Final Statistics 01/02/19 7:00 pm at Orlando, Fla. (CFE Arena)

Temple 73 • 10-3

			Total	3-Ptr		Rel	bour	ıds							
##	Player		FG-FGA	FG-FGA	FT-FTA	Off	Def	Tot	PF	TP	Α	TO	Blk	Stl	Min
01	Quinton Rose	f	7-13	3-5	0-0	0	4	4	2	17	4	4	0	4	38
22	De'Vondre Perry	f	2-2	1-1	0-0	0	0	0	4	5	2	3	1	2	27
24	Ernest Aflakpui	С	1-3	0-0	0-0	1	3	4	2	2	0	2	1	4	32
10	Shizz Alston, Jr.	g	4-15	4-12	6-6	1	2	3	4	18	3	2	0	1	37
15	Nate Pierre-Louis	g	7-11	3-4	4-7	0	1	1	3	21	4	0	0	0	28
00	Alani Moore II		1-4	1-2	0-0	1	0	1	3	3	4	1	0	1	16
04	J.P. Moorman II		1-3	1-3	2-2	0	3	3	3	5	2	0	0	0	13
21	Justyn Hamilton		1-2	0-0	0-0	1	2	3	0	2	0	0	1	0	9
	Team					3	1	4				2			
	Totals		24-53	13-27	12-15	7	16	23	21	73	19	14	3	12	200

FG % 1st Half: 10-28 55.7% 2nd half: 14-25 56.0% Game: 24-53 45.3% 3FG % 1st Half: 6-13 46.2% 2nd half: 7-14 50.0% Game: 13-27 48.1% FT % 1st Half: 2-2 100.0 2nd half: 10-13 76.9% Game: 12-15 80.0%

UCF 78 • 11-2

		· I Ocui				Jour	ius .							
##	Player	FG-FGA	FG-FGA	FT-FTA	Off	Def	Tot	PF	TP	Α	TO	Blk	Stl	Min
35	Smith,Collin f	5-8	0-1	2-2	0	4	4	3	12	1	1	0	2	24
24	Fall,Tacko c	7-9	0-0	2-6	6	5	11	3	16	2	1	3	0	31
01	Taylor,B.J. g	7-12	3-7	7-12	0	1	1	2	24	2	3	0	0	36
02	Allen,Terrell g	3-4	1-1	4-5	1	4	5	0	11	7	4	0	1	34
15	Dawkins, Aubrey g	5-9	0-2	0-2	0	3	3	3	10	3	0	0	0	35
04	DeJesus,Ceasar	0-0	0-0	0-0	0	0	0	1	0	1	3	0	1	14
10	Griffin,Dayon	1-1	0-0	0-0	0	2	2	1	2	1	1	0	0	10
20	Bertz,Frank	0-0	0-0	0-0	0	0	0	1	0	0	1	0	0	3
21	Brown,Chad	1-5	0-0	1-1	0	2	2	1	3	0	0	0	0	13
	Team				1	2	3							
	Totals	29-48	4-11	16-28	8	23	31	15	78	17	14	3	4	200

FG % 1st Half: 16-26 15.5% 2nd half: 13-22 59.1% Game: 29-48 60.4% 3FG % 1st Half: 2-6 33.3% 2nd half: 2-5 40.0% Game: 4-11 36.4% FT % 1st Half: 3-6 50.0% 2nd half: 13-22 59.1% Game: 16-28 57.1%

Officials: Chuck Jones,Clarence Armstrong,Anthony Jordan Technical fouls: Temple-None. UCF-None. Attendance: 3884

Score by periods	1st	2nd	Total
Temple	28	45	73
UCF	37	41	78

Last FG - TEM 2nd-00:09, UCF 2nd-02:21. Largest lead - TEM by 3 1st-07:16, UCF by 13 2nd-08:41. TEM led for 04:32. UCF led for 34:30. Game was tied for 00:26.

Official Basketball Box Score -- Game Totals -- Final Statistics 01/05/19 12:00 pm at Storrs, Conn.

UCF 65 • 12-2

			Total	3-Ptr		Ret	oun	ds							
##	Player		FG-FGA	FG-FGA	FT-FTA	Off	Def	Tot	PF	TP	Α	TO	Blk	Stl	Min
35	Smith,Collin	f	1-2	0-1	1-1	0	2	2	2	3	1	2	0	1	18
24	Fall,Tacko	С	1-1	0-0	1-3	0	5	5	4	3	1	4	2	1	28
01	Taylor,B.J.	g	2-7	1-2	7-12	0	2	2	1	12	3	5	0	1	38
02	Allen,Terrell	g	1-5	0-2	6-6	0	3	3	1	8	4	1	0	3	30
15	Dawkins, Aubrey	g	9-13	2-4	3-4	0	4	4	1	23	1	2	0	0	38
04	DeJesus,Ceasar		1-1	1-1	0-0	0	0	0	0	3	0	1	0	0	7
10	Griffin, Dayon		3-3	1-1	2-3	0	1	1	1	9	0	1	0	4	20
20	Bertz,Frank		0-0	0-0	0-0	0	0	0	0	0	1	0	0	0	5
21	Brown,Chad		2-3	0-0	0-0	0	3	3	2	4	0	0	1	2	16
	Team					0	3	3							
	Totals		20-35	5-11	20-29	0	23	23	12	65	11	16	3	12	200

FG % 1st Half: 11-18 61.1% 2nd half: 9-17 52.9% Game: 20-35 57.1% 3FG % 1st Half: 3-7 42.9% 2nd half: 2-4 50.0% Game: 5-11 45.5% FT % 1st Half: 8-11 72.7% 2nd half: 12-18 66.7% Game: 20-29 69.0%

UConn 53 ● 9-6

		Total	3-Ptr		Rel	ooun	ıds							
##	Player	FG-FGA	FG-FGA	FT-FTA	Off	Def	Tot	PF	TP	Α	TO	Blk	Stl	Min
12	Tyler Polley f	1-5	0-3	0-2	2	3	5	2	2	2	0	0	1	22
25	Josh Carlton f	1-2	0-0	0-0	2	0	2	3	2	0	1	0	1	16
01	Christian Vital g	7-13	1-5	0-0	2	3	5	3	15	0	5	0	2	34
03	Alterique Gilbert g	6-19	4-8	2-2	1	3	4	4	18	1	3	0	0	33
04	Jalen Adams g	2-10	1-1	3-3	3	0	3	3	8	4	3	0	1	37
00	Eric Cobb	1-3	0-0	2-2	2	6	8	4	4	2	4	0	0	22
02	Tarin Smith	1-5	0-2	0-0	0	0	0	3	2	0	0	0	0	21
10	Brendan Adams	0-1	0-1	0-0	0	0	0	0	0	0	0	0	0	1
15	Sidney Wilson	0-1	0-0	2-2	1	1	2	2	2	0	1	0	0	14
	Team				4	4	8				1			
	Totals	19-59	6-20	9-11	17	20	37	24	53	9	18	0	5	200

FG % 1st Half: 11-26 42.3% 2nd half: 8-33 24.2% Game: 19-59 32.2% 3FG % 1st Half: 4-9 44.4% 2nd half: 2-11 18.2% Game: 6-20 30.0% FT % 1st Half: 4-4 10.0.0 2nd half: 5-7 71.4% Game: 9-11 81.8%

Officials: Peter Juzenas,Byron Jarrett,Terry Wymer Technical fouls: UCF-None. UConn-None. Attendance: 10541

Score	by periods	1st	2nd	Total
UCF		33	32	65
UConr	1	30	23	53

Last FG - UCF 2nd-05:11, UCONN 2nd-00:45. Largest lead - UCF by 14 2nd-02:40, UCONN by 7 1st-16:17. UCF led for 30:46. UCONN led for 06:22. Game was tied for 02:38.

Points Paint UCF 22 UCONN 18

Score tied - 4 times. Lead changed - 7 times.

Official Basketball Box Score -- Game Totals -- Final Statistics East Carolina vs UCF 01/13/19 4:00 pm at Orlando, Fla. (CFE Arena)

East Carolina 65 • 8-8; 1-3 Total 3-Ptr

			Total	3-PIF		Rei	oour	ias .							
##	Player		FG-FGA	FG-FGA	FT-FTA	Off	Def	Tot	PF	TP	Α	TO	Blk	Stl	Min
01	Jayden Gardner	f	12-21	1-2	10-16	7	13	20	3	35	1	2	0	1	38
03	Seth LeDay	f	0-3	0-1	3-6	1	3	4	3	3	1	2	0	0	24
00	Isaac Fleming	g	2-4	0-1	0-0	0	1	1	5	4	4	4	0	2	25
02	K.J. Davis	g	1-8	1-5	0-0	0	4	4	4	3	1	1	0	0	25
55	Shawn Williams	g	4-12	3-8	1-1	0	1	1	5	12	2	2	0	1	31
05	Tyler Foster		2-5	0-1	0-1	0	2	2	4	4	1	0	0	1	32
10	Tae Hardy		0-0	0-0	0-0	0	0	0	1	0	1	0	0	0	5
32	Dimitri Spasojevic		2-4	0-0	0-0	0	3	3	3	4	0	2	0	0	13
41	Addison Hill		0-0	0-0	0-0	0	0	0	1	0	1	1	0	0	2
52	Justice Obasohan		0-1	0-1	0-0	0	0	0	2	0	0	0	0	0	5
	Team					2	1	3							
	Totals		23-58	5-19	14-24	10	28	38	31	65	12	14	0	5	200

FG % 1st Half: 10-28 35.7% 2nd half: 13-30 43.3% Game: 23-58 39.7% 3FG % 1st Half: 2-10 20.0% 2nd half: 3-9 33.3% Game: 5-19 26.3% FT% 1st Half: 4-6 66.7% 2nd half: 10-18 55.6% Game: 14-24 S5.4%

UCF 76 • 13-2; 3-0

		Total	3-Ptr		Rel	ooun	ıds							
##	Player	FG-FGA	FG-FGA	FT-FTA	Off	Def	Tot	PF	TP	Α	TO	Blk	Stl	Min
35	Smith,Collin f	5-7	2-3	0-0	1	7	8	5	12	1	2	0	1	21
24	Fall,Tacko c	4-5	0-0	2-10	4	3	7	2	10	0	1	2	0	30
01	Taylor,B.J.	2-12	0-6	10-12	1	1	2	4	14	6	2	0	3	33
02	Allen,Terrell g	3-5	1-2	2-6	0	8	8	2	9	3	3	0	4	30
15	Dawkins, Aubrey g	6-14	2-8	4-5	1	5	6	4	18	3	1	1	1	29
04	DeJesus,Ceasar	0-1	0-0	0-0	0	0	0	0	0	0	1	0	0	5
10	Griffin,Dayon	1-5	1-4	1-2	2	1	3	0	4	0	0	0	1	16
20	Bertz,Frank	0-2	0-2	0-0	0	0	0	1	0	0	1	0	0	11
21	Brown,Chad	3-7	0-0	3-6	5	3	8	1	9	0	0	0	1	25
	Team				2	1	3							
	Totals	24-58	6-25	22-41	16	29	45	19	76	13	11	3	11	200

FG % 1st Half: 14-29 48.3% 2nd half: 10-29 34.5% Game: 24-58 41.4% 3FG % 1st Half: 3-13 23.1% 2nd half: 3-12 25.0% Game: 6-25 24.0% FT % 1st Half: 7-15 46.7% 2nd half: 15-26 57.7% Game: 22-41 53.7%

Officials: Keith Kimble Michael Roberts Ted Valentine Technical fouls: East Carolina-None. UCF-None. Attendance: 4692
 Score by periods
 1st
 2nd
 Total

 East Carolina
 26
 39
 65

 UCF
 38
 38
 76

Last FG - ECU 2nd-00:14, UCF 2nd-01:06. Largest lead - ECU None, UCF by 21 2nd-16:26. ECU led for 00:00. UCF led for 38:53. Game was tied for 00:44.

Off 2nd Fast T/O Chance Break Bench 14 9 12 8 12 17 24 13

Official Basketball Box Score -- Game Totals -- Final Statistics UCF vs Wichita St. 01/16/19 9:00 pm at Wichita, Kan. (Koch Arena)

UCF 67 • 13-3

		lotal	3-Ptr		Rei	oour	ıds							
##	Player	FG-FGA	FG-FGA	FT-FTA	Off	Def	Tot	PF	TP	Α	TO	Blk	Stl	Min
35	Smith,Collin f	3-8	1-3	0-0	2	3	5	4	7	2	1	1	0	20
24	Fall,Tacko c	2-4	0-0	2-4	2	5	7	0	6	0	0	2	1	32
01	Taylor,B.J. g	4-10	2-3	5-9	0	0	0	3	15	2	3	0	0	33
02	Allen,Terrell g	1-4	1-1	0-0	0	2	2	3	3	3	1	0	0	35
15	Dawkins, Aubrey g	8-16	3-6	3-3	0	2	2	4	22	1	3	0	1	28
04	DeJesus,Ceasar	1-2	0-1	0-0	0	0	0	1	2	1	0	0	0	11
10	Griffin,Dayon	3-6	2-5	2-2	0	1	1	2	10	1	0	0	3	27
20	Bertz,Frank	0-1	0-1	0-0	0	0	0	0	0	0	0	0	0	7
21	Brown,Chad	0-1	0-0	2-2	0	2	2	2	2	0	0	0	0	7
	Team				2	1	3							
	Totals	22-52	9-20	14-20	6	16	22	19	67	10	8	3	5	200

FG % 1st Half: 9-26 34.6% 2nd half: 13-26 50.0% Game: 22-52 42.3% 3FG % 1st Half: 3-11 27.3% 2nd half: 6-9 66.7% Game: 9-20 45.0% FT % 1st Half: 4-8 50.0% 2nd half: 10-12 83.3% Game: 14-20 70.0%

Wichita St. 75 • 8-8

			1000			IXCL	Journ	us.							
##	Player		FG-FGA	FG-FGA	FT-FTA	Off	Def	Tot	PF	TP	Α	TO	Blk	Stl	Min
01	Markis McDuffie	f	9-15	2-4	3-3	2	3	5	2	23	0	1	0	1	36
21	Jaime Echenique	С	2-5	0-2	1-2	0	4	4	5	5	1	1	4	0	27
00	Dexter Dennis	g	2-6	0-1	4-4	3	6	9	3	8	1	2	0	0	31
02	Jamarius Burton	g	3-4	1-1	5-5	0	4	4	2	12	1	3	0	0	28
04	Samajae Haynes-Jones	g	6-13	0-5	2-2	0	3	3	1	14	2	2	0	1	35
03	Ricky Torres		0-2	0-1	0-0	0	1	1	0	0	2	0	0	0	5
05	Rod Brown		0-1	0-0	2-2	0	1	1	2	2	1	0	0	0	7
10	Erik Stevenson		2-2	1-1	0-0	0	0	0	2	5	4	1	0	0	12
33	Asbjorn Midtgaard		3-4	0-0	0-0	1	3	4	3	6	1	1	1	0	17
44	Isaiah Poor Bear-Cha		0-0	0-0	0-0	0	0	0	0	0	0	0	0	0	2
	Team					2	2	4							
	Totals		27-52	4-15	17-18	8	27	35	20	75	13	11	5	2	200

FG % 1st Half: 12-25 48.0% 2nd half: 15-27 55.6% Game: 27-52 51.9% 3FG % 1st Half: 3-10 30.0% 2nd half: 1-5 20.0% Game: 4-15 26.7% FT % 1st Half: 6-7 85.7% 2nd half: 11-11 100.0 Game: 17-18 94.4% Deadball Rebounds 1.1

Officials: Jerry Heater,Byron Jarrett,Joe Lindsay Technical fouls: UCF-None. Wichita St.-None. Attendance:

Score by periods	1st	2nd	lotai
UCF	25	42	67
Wichita St.	33	42	75

Last FG - UCF 2nd-00:04, WSU 2nd-00:27. Largest lead - UCF by 3 1st-15:31, WSU by 12 2nd-18:40. UCF led for 03:50. WSU led for 32:02. Game was tied for 03:44.

Official Basketball Box Score -- Game Totals -- Final Statistics 01/19/19 12:00 pm at Orlando, Fla (CFE Arena)

		rotar	3-Ptr		Rei	oour	us							
##	Player	FG-FGA	FG-FGA	FT-FTA	Off	Def	Tot	PF	TP	Α	TO	Blk	Stl	Min
01	Martins Igbanu f	1-4	0-1	6-8	0	2	2	5	8	1	3	0	1	18
02	Daquan Jeffries f	5-10	1-4	4-6	2	7	9	3	15	3	0	3	1	36
04	Sterling Taplin g	4-9	3-5	3-4	0	2	2	3	14	2	5	0	0	29
05	Lawson Korita g	0-4	0-1	2-2	0	2	2	1	2	0	0	0	0	22
10	Curran Scott g	2-2	2-2	0-0	0	1	1	2	6	0	1	0	0	16
00	Chris Barnes	1-4	0-1	0-0	0	2	2	1	2	0	0	0	0	10
03	Elijah Joiner	2-6	1-3	0-0	1	5	6	4	5	4	0	0	2	24
11	Darien Jackson	2-3	0-1	0-1	0	3	3	4	4	2	1	0	2	22
32	Peter Hewitt	0-0	0-0	0-0	0	1	1	2	0	0	1	0	0	5
41	Jeriah Horne	2-5	0-1	2-2	1	4	5	4	6	1	2	0	2	18
	Team				0	1	1							
	Totals	19-47	7-19	17-23	4	30	34	29	62	13	13	3	8	200

FG % 1st Half: 12-27 44.4% 2nd half: 7-20 35.0% Game: 19-47 40.4% 3FG % 1st Half: 5-11 45.5% 2nd half: 2-8 25.0% Game: 7-19 36.8% FT % 1st Half: 3-5 6.0% 2nd half: 14-18 77.8% Game: 17-23 73.9%

		TOLAI	3-PU		Rei	Jour	us .							
##	Player	FG-FGA	FG-FGA	FT-FTA	Off	Def	Tot	PF	TP	Α	TO	Blk	Stl	Min
35	Smith,Collin f	3-9	0-2	7-8	1	3	4	1	13	3	3	0	1	26
24	Fall,Tacko c	5-8	0-0	2-6	4	2	6	5	12	0	1	0	0	16
01	Taylor,B.J. g	3-11	2-8	7-10	0	1	1	2	15	3	3	0	1	32
02	Allen,Terrell g	0-0	0-0	3-4	0	2	2	3	3	2	1	0	2	29
15	Dawkins, Aubrey g	5-13	2-6	0-0	2	3	5	4	12	2	0	0	1	35
04	DeJesus,Ceasar	0-1	0-0	0-0	0	0	0	0	0	0	1	0	0	3
10	Griffin,Dayon	0-5	0-3	2-2	1	6	7	4	2	3	2	0	0	27
20	Bertz,Frank	0-1	0-1	0-0	0	0	0	0	0	0	1	1	0	8
21	Brown,Chad	3-3	0-0	1-1	0	10	10	2	7	0	0	1	0	24
	Team				1	1	2							
	Totals	19-51	4-20	22-31	9	28	37	21	64	13	12	2	- 5	200

FG % 1st Half: 8-29 27.6% 2nd half: 11-22 50.0% Game: 19-51 37.3% 3FG % 1st Half: 2-11 18.2% 2nd half: 2-9 22.2% Game: 4-20 20.0% FT % 1st Half: 5-8 62.5% 2nd half: 17-23 73.9% Game: 22-31 71.0%

Officials: Rodrick Dixon,Kelly Self,Mike Nance Technical fouls: Tulsa-Elijah Joiner. UCF-Fall,Tacko. Attendance: 4155

Score by periods	1st	2nd	Total
Tulsa	32	30	62
UCF	23	41	64

Last FG - TUL 2nd-00:12, UCF 2nd-06:36. Largest lead - TUL by 15 1st-05:11, UCF by 7 2nd-06:36. TUL led for 24:32. UCF led for 14:05. Game was tied for 01:23.

Points	In Paint	Off T/O	2nd Chance	Fast Break	Bench
TUL	18	9	2	23	17
UCF	24	12	7	12	9

Official Basketball Box Score -- Game Totals -- Final Statistics UCF vs Memphis 01/27/19 3:00 pm at Memphis, Tenn.

UCF 57 • 15-4; (5-2)

		Total	. 3-Ptr		Rel	oour	ıds							
##	Player	FG-FGA	FG-FGA	FT-FTA	Off	Def	Tot	PF	TP	Α	TO	Blk	Stl	Min
35	Smith,Collin	4-8	0-1	0-0	2	1	3	3	8	2	2	0	3	25
24	Fall,Tacko d	3-4	0-0	1-4	2	4	6	3	7	1	3	2	0	19
01	Taylor,B.J.	3-11	2-6	2-2	0	1	1	0	10	2	1	0	1	31
02	Allen,Terrell	2-5	1-3	0-0	0	0	0	3	5	3	1	0	1	24
15	Dawkins, Aubrey	1-10	0-5	0-0	1	2	3	4	2	1	4	0	1	29
04	DeJesus,Ceasar	4-4	0-0	0-0	0	0	0	1	8	0	0	1	0	12
10	Griffin,Dayon	1-6	1-6	1-4	0	1	1	1	4	2	2	1	2	25
12	Grant,Xavier	0-0	0-0	2-2	0	0	0	0	2	0	0	0	0	2
13	Renaud,Levy	0-0	0-0	0-0	0	0	0	0	0	0	0	0	0	1
20	Bertz,Frank	2-5	2-5	0-0	0	1	1	1	6	1	0	0	1	13
21	Brown,Chad	1-4	0-0	1-2	5	4	9	1	3	0	2	3	0	17
25	Anders,Ryan	1-1	0-0	0-0	0	0	0	0	2	0	0	0	0	2
	Team				2	2	4							
	Totals	22-58	6-26	7-14	12	16	28	17	57	12	15	7	9	200

FG % 1st Half: 12-26 46.2% 2nd half: 10-32 31.3% Game: 22-58 37.9% 3FG % 1st Half: 3-10 30.0% 2nd half: 3-16 18.8% Game: 6-26 23.1% FT % 1st Half: 1-3 33.3% 2nd half: 6-11 54.5% Game: 7-14 50.05

Memphis 77 • 13-7; (5-2)

		TOLAI	. 3-PU		Rei	Journ	ius							
##	Player	FG-FGA	FG-FGA	FT-FTA	Off	Def	Tot	PF	TP	Α	TO	Blk	Stl	Min
00	Kyvon Davenport f	4-6	1-1	2-2	2	3	5	2	11	1	3	0	0	24
04	Raynere Thornton f	4-7	1-1	2-2	4	7	11	2	11	1	1	0	1	34
14	Isaiah Maurice f	2-6	1-4	2-2	1	4	5	5	7	0	0	2	0	16
03	Jeremiah Martin g	4-13	1-5	1-2	1	2	3	3	10	7	0	1	2	34
05	Kareem Brewton g	1-4	0-2	1-2	2	2	4	0	3	2	4	0	1	13
01	Tyler Harris	5-10	4-9	0-0	0	2	2	0	14	0	1	0	0	23
02	Alex Lomax	4-8	0-0	0-0	1	1	2	2	8	3	4	0	2	22
10	Mike Parks	5-9	0-1	3-4	5	3	8	0	13	0	1	0	1	19
11	Antwann Jones	0-2	0-1	0-0	0	1	1	1	0	2	2	3	0	14
30	Evin Olds	0-0	0-0	0-0	0	0	0	0	0	0	0	0	0	1
	Team				5	0	5				1			
	Totals	29-65	8-24	11-14	21	25	46	15	77	16	17	6	7	200

FG % 1st Half: 13-32 40.6% 2nd half: 16-33 48.5% Game: 29-65 44.6% 3FG % 1st Half: 3-12 25.0% 2nd half: 5-12 41.7% Game: 8-24 33.3% FT % 1st Half: 9-11 81.8% 2nd half: 2-3 66.7% Game: 11-14 78.6%

Officials: Keith Kimble,Gerry Pollard,Doug Sirmons Technical fouls: UCF-None. Memphis-None. Attendance: 17046

Score by periods	1st	2nd	Total
UCF	28	29	57
Memphis	38	39	77

Last FG - UCF 2nd-01:33, MEM 2nd-00:51. Largest lead - UCF None, MEM by 23 2nd-04:45. UCF led for 00:00. MEM led for 38:21. Game was tied for 01:32.

Score tied - 1 time. Lead changed - 0 times.

Official Basketball Box Score -- Game Totals -- Final Statistics 01/23/19 7:02 p.m. at Devlin Fieldhouse, New Orleans, LA

UCF 75 • 15-3, 5-1

		Total	3-Ptr		Rel	bour	ıds							
##	Player	FG-FGA	FG-FGA	FT-FTA	Off	Def	Tot	PF	TP	Α	TO	Blk	Stl	Min
15	Dawkins, Aubrey f	7-13	3-7	2-2	1	6	7	1	19	1	0	0	2	28
35	Smith,Collin f	4-9	0-2	3-6	1	3	4	3	11	0	0	1	1	27
24	Fall,Tacko c	2-6	0-0	0-2	3	7	10	4	4	0	4	3	1	20
01	Taylor,B.J. g	8-15	1-4	0-0	1	2	3	1	17	3	1	0	1	30
02	Allen,Terrell g	2-2	1-1	0-0	0	2	2	2	5	4	0	0	2	24
04	DeJesus,Ceasar	2-8	0-2	0-0	0	0	0	3	4	1	1	0	2	16
10	Griffin, Dayon	3-7	3-7	0-0	1	1	2	0	9	0	2	0	1	19
12	Grant,Xavier	0-1	0-1	0-0	0	1	1	0	0	0	2	0	0	2
13	Renaud,Levy	0-1	0-0	0-0	0	0	0	0	0	0	0	0	0	2
20	Bertz,Frank	1-4	0-3	0-0	1	2	3	0	2	0	0	0	2	17
21	Brown,Chad	2-4	0-0	0-0	1	1	2	2	4	0	0	0	0	13
25	Anders,Ryan	0-1	0-1	0-0	0	1	1	1	0	0	0	0	0	2
	Team				6	1	7				1			
	Totals	31-71	8-28	5-10	15	27	42	17	75	9	11	4	12	200

FG % 1st Half: 19-36 52.8% 2nd half: 12-35 34.3% Game: 31-71 43.7% 3FG % 1st Half: 4-11 36.4% 2nd half: 4-17 23.5% Game: 8-28 28.6% FT% 1st Half: 3-4 75.0% 2nd half: 2-6 33.3% Game: 5-10 50.0% Can be seen to see the seen t Deadball Rebounds

Tulane 50 • 4-14, 0-6

			Total	3-Ptr		Reb	ooun	ıds							
##	Player		FG-FGA	FG-FGA	FT-FTA	Off	Def	Tot	PF	TP	Α	TO	Blk	Stl	Min
21	SEHIC, Samir	f	4-11	1-3	2-2	1	7	8	3	11	2	2	0	0	32
23	PAUL, Blake	f	4-10	0-0	0-0	4	8	12	1	8	0	3	1	0	25
00	CORNISH, Jordan	g	1-3	0-0	2-2	1	4	5	1	4	4	4	1	0	30
10	DANIELS, Caleb	g	3-12	0-3	3-6	1	1	2	1	9	2	4	1	0	32
12	ZHANG, Kevin	g	3-10	2-5	2-2	0	3	3	3	10	0	2	1	0	28
04	WOOD, Moses		1-2	0-0	0-0	1	3	4	0	2	0	1	1	3	19
05	CRABTREE, Connor		2-5	0-1	1-2	0	1	1	1	5	1	1	2	2	18
15	QUINN, Grant		0-0	0-0	1-2	0	0	0	0	1	0	0	0	1	1
24	BARRETT, Shakwon		0-1	0-0	0-0	0	0	0	0	0	0	1	0	0	13
32	GALIC, Cameron		0-0	0-0	0-0	0	0	0	0	0	0	0	0	1	2
	Team					2	1	3				1			
	Totals		18-54	3-12	11-16	10	28	38	10	50	9	19	7	7	200

FG % 1st Half: 9-27 33.3% 2nd half: 9-27 33.3% Game: 18-54 33.3% 3FG % 1st Half: 0-3 0.0% 2nd half: 3-9 33.3% Game: 3-12 25.0% FT % 1st Half: 5-6 83.3% 2nd half: 6-10 60.0% Game: 11-16 68.8%

Officials: Doug Shows, Todd Austin, KB Burdett Jr. Technical fouls: UCF-None. Tulane-None. Attendance: 1308

 1st
 2nd
 Total

 45
 30
 75

 23
 27
 50
 Score by periods UCF

Last FG - UCF 2nd-02:05, TLN 2nd-00:33. Largest lead - UCF by 34 2nd-06:37, TLN None. UCF led for 38:27. TLN led for 00:00. Game was tied for 01:32.

Score tied - 3 times. Lead changed - 0 times.

Official Basketball Box Score -- Game Totals -- Final Statistics UConn vs UCF 01/31/19 9:00 pm at Orlando, Fla. (CFE Arena)

UConn 67 • 12-9; 3-5

		Total	3-Ptr		Rel	oour	ds							
##	Player	FG-FGA	FG-FGA	FT-FTA	Off	Def	Tot	PF	TP	Α	TO	Blk	Stl	Min
12	Tyler Polley	2-6	2-5	2-2	0	1	1	4	8	0	2	0	0	27
25	Josh Carlton	2-5	0-0	0-2	4	7	11	5	4	2	1	2	1	33
01	Christian Vital	5-9	1-5	2-3	2	4	6	2	13	3	3	0	2	34
02	Tarin Smith	4-8	1-1	2-2	0	1	1	3	11	4	0	0	0	37
04	Jalen Adams	9-22	5-10	4-4	0	2	2	2	27	1	7	0	1	37
00	Eric Cobb	1-1	0-0	0-0	1	2	3	2	2	0	0	0	0	8
05	Isaiah Whaley	0-0	0-0	0-0	0	0	0	0	0	0	0	0	0	0+
10	Brendan Adams	0-0	0-0	0-0	0	0	0	1	0	1	1	0	0	10
15	Sidney Wilson	1-3	0-1	0-0	0	1	1	5	2	1	0	1	0	14
	Team				2	3	5							
	Totals	24-54	9-22	10-13	9	21	30	24	67	12	14	3	4	200

FG % 1st Half: 8-24 33.3% 2nd half: 16-30 53.3% Game: 24-54 44.4% 3FG % 1st Half: 3-10 30.0% 2nd half: 6-12 50.0% Game: 9-22 40.9% FT % 1st Half: 3-6 50.0% 2nd half: 7-7 100.0 Game: 10-13 76.9%

UCF 73 • 16-4; 6-2

		Total	. 3-Ptr		Rel	oour	ıds							
##	Player	FG-FGA	FG-FGA	FT-FTA	Off	Def	Tot	PF	TP	Α	TO	Blk	Stl	Min
35	Smith,Collin	3-5	0-0	5-8	0	3	3	5	11	2	2	0	1	22
24	Fall,Tacko o	4-4	0-0	1-2	1	6	7	2	9	0	1	2	0	25
01	Taylor,B.J.	5-12	2-3	9-10	0	0	0	2	21	3	4	0	1	35
02	Allen,Terrell	0-4	0-2	0-0	0	0	0	2	0	2	1	0	1	18
15	Dawkins, Aubrey	2-6	1-3	4-6	2	3	5	1	9	1	2	1	2	35
04	DeJesus,Ceasar	4-4	0-0	3-4	0	2	2	0	11	1	1	0	0	22
10	Griffin,Dayon	0-4	0-2	2-2	1	2	3	0	2	0	0	0	0	9
20	Bertz,Frank	1-2	1-1	0-0	1	1	2	1	3	1	1	0	2	12
21	Brown,Chad	3-4	0-0	1-4	1	3	4	2	7	1	0	0	0	22
	Team				2	2	4							i
	Totals	22-45	4-11	25-36	8	22	30	15	73	11	12	3	7	200

FG % 1st Half: 11-26 42.3% 2nd half: 11-19 57.9% Game: 22-45 48.9% 3FG % 1st Half: 1-5 20.0% 2nd half: 3-6 50.0% Game: 4-11 36.4% FT % 1st Half: 11-16 68.8% 2nd half: 14-20 70.0% Game: 25-36 69.4%

Officials: Joe Lindsay, Anthony Jordan, Ted Valentine Technical fouls: UConn-Christian Vital; TEAM. UCF-TEAM. Attendance: 5016

Score by periods	1st	2nd	Total
UConn	22	45	67
UCF	34	39	73

Last FG - CONN 2nd-00:20, UCF 2nd-01:46. Largest lead - CONN None, UCF by 15 1st-07:25. CONN led for 00:00. UCF led for 39:43. Game was tied for 00:17.

Off 2nd Fast T/O Chance Break Bench 10 15 17 4 12 12 16 23



Official Basketball Box Score -- Game Totals -- Final Statistics Houston vs UCF 02/07/19 7:00 pm at Orlando, Fla. (CFE Arena)

Houston 77 • 22-1;9-1

		lotal	3-Ptr		Rei	ooun	ıds							
##	Player	FG-FGA	FG-FGA	FT-FTA	Off	Def	Tot	PF	TP	Α	TO	Blk	Stl	Min
24	Breaon Brady f	0-1	0-0	0-0	0	0	0	4	0	0	0	0	0	3
35	Fabian White Jr f	0-3	0-0	0-0	0	2	2	3	0	1	0	0	1	16
03	Armoni Brooks g	3-10	3-10	5-6	1	6	7	2	14	0	0	0	0	38
05	Corey Davis Jr. g	8-13	1-6	9-12	0	3	3	1	26	5	4	0	1	39
25	Galen Robinson, Jr. g	6-12	0-3	0-2	0	5	5	1	12	7	1	0	1	36
01	Chris Harris Jr.	2-3	0-0	0-0	3	1	4	2	4	0	1	1	1	18
11	Nate Hinton	2-6	0-1	2-4	1	5	6	4	6	0	0	0	0	17
13	DeJon Jarreau	0-1	0-0	4-4	0	2	2	3	4	0	3	0	1	6
23	Cedrick Alley Jr.	3-7	3-7	0-0	0	4	4	1	9	0	0	0	1	13
55	Brison Gresham	1-1	0-0	0-0	3	0	3	2	2	0	1	2	1	14
	Team				3	4	7							
	Totals	25-57	7-27	20-28	11	32	43	23	77	13	10	3	7	200

FG % 1st Half: 13-27 48.1% 2nd half: 12-30 40.0% Game: 25-57 43.9% 3FG % 1st Half: 5-13 38.5% 2nd half: 2-14 14.3% Game: 7-27 25.9% FT % 1st Half: 9-10 90.0% 2nd half: 11-18 61.1% Game: 20-28 71.4%

UCF 68 • 16-5;6-3

-	00 - 10 5,0 5														
			Total	3-Ptr		Ret	oour	ıds							
##	Player		FG-FGA	FG-FGA	FT-FTA	Off	Def	Tot	PF	TP	Α	TO	Blk	Stl	Min
35	Smith,Collin	f	0-1	0-0	0-0	1	0	1	3	0	0	3	0	0	11
24	Fall,Tacko	c	5-6	0-0	3-7	2	4	6	3	13	0	2	0	0	19
01	Taylor,B.J.	g	6-12	2-7	7-9	0	2	2	3	21	7	0	0	1	36
02	Allen,Terrell	g	2-6	0-2	1-1	1	4	5	1	5	3	4	0	2	31
15	Dawkins, Aubrey	ا و	5-15	3-7	0-2	1	4	5	5	13	0	2	2	0	33
04	DeJesus,Ceasar		0-3	0-1	2-4	0	1	1	0	2	0	0	1	0	12
10	Griffin,Dayon		1-3	1-3	0-2	0	3	3	3	3	1	0	0	0	19
20	Bertz,Frank		2-5	2-4	0-0	0	1	1	3	6	1	0	0	0	17
21	Brown,Chad		2-3	0-0	1-2	1	4	5	2	5	0	0	2	1	22
	Team					2	3	5							
	Totals	T	23-54	8-24	14-27	8	26	34	23	68	12	11	5	4	200

FG % 1st Half: 7-25 28.0% 2nd half: 16-29 55.2% Game: 23-54 42.6% 3FG % 1st Half: 3-12 25.0% 2nd half: 5-12 41.7% Game: 8-24 33.3% FT % 1st Half: 8-17 47.1% 2nd half: 6-10 60.0% Game: 14-27 51.9% Deadball Rebounds 4

Officials: Chuck Jones, Michael Roberts, Michael Stephens Technical fouls: Houston-None. UCF-None. Attendance: 6292

1st 2nd Total Score by periods

Houston	40	37	77
UCF	25	43	68
loci	23	73	- 00

Last FG - HOU 2nd-00:35, UCF 2nd-00:11. Largest lead - HOU by 20 2nd-07:12, UCF by 1 1st-18:42. HOU led for 36:28. UCF led for 01:28. Game was tied for 01:49.

Score tied - 1 time. Lead changed - 1 time.

Official Basketball Box Score -- Game Totals -- Final Statistics UCF vs SMU 02/10/19 1:00 pm at Dallas, Texas (Moody Coliseum)

UCF 71 • 17-5; 7-3

		Total	3-Ptr		Rel	bour	ıds							
##	Player	FG-FGA	FG-FGA	FT-FTA	Off	Def	Tot	PF	TP	Α	TO	Blk	Stl	Min
35	Smith,Collin	7-11	0-1	4-4	3	7	10	3	18	5	1	0	1	30
24	Fall,Tacko	4-5	0-0	2-2	0	3	3	1	10	0	2	2	1	26
01	Taylor,B.J.	3-7	2-4	0-0	0	2	2	0	8	7	2	0	1	37
02	Allen,Terrell	0-6	0-1	0-0	1	1	2	3	0	2	1	0	1	27
15	Dawkins, Aubrey	9-12	4-6	4-5	1	4	5	1	26	2	3	1	1	38
04	DeJesus,Ceasar	0-0	0-0	0-0	0	0	0	0	0	0	1	0	0	4
10	Griffin,Dayon	2-5	1-4	0-0	0	2	2	2	5	0	1	1	0	19
20	Bertz,Frank	0-0	0-0	0-0	0	0	0	1	0	0	0	0	0	6
21	Brown,Chad	1-4	0-0	2-2	0	3	3	1	4	0	1	0	0	13
	Team				0	5	5				1			
	Totals	26-50	7-16	12-13	5	27	32	12	71	16	13	4	5	200

FG % 1st Half: 14-26 53.8% 2nd half: 12-24 50.0% Game: 26-50 52.0% 3FG % 1st Half: 2-6 33.3% 2nd half: 5-10 50.0% Game: 7-16 43.8% FT% 1st Half: 6-7 85.7% 2nd half: 6-6 100.0 Game: 12-13 92.3%

SMU 65 • 12-11; 4-7

		Total	3-Ptr		Reb	oour	ıds							
##	Player	FG-FGA	FG-FGA	FT-FTA	Off	Def	Tot	PF	TP	Α	TO	Blk	Stl	Min
01	Feron Hunt f	3-8	1-5	0-0	1	3	4	2	7	0	1	1	0	20
15	Isiaha Mike f	7-16	4-11	0-3	1	9	10	3	18	4	1	3	0	39
25	Ethan Chargois f	2-7	2-6	5-5	3	0	3	3	11	4	2	0	1	35
05	Nat Dixon g	0-4	0-3	0-0	2	3	5	2	0	2	0	0	2	27
33	Jimmy Whitt Jr. g	11-19	1-3	0-2	2	1	3	2	23	4	3	1	2	40
00	Jahmal McMurray	0-3	0-3	0-0	0	0	0	1	0	1	0	0	0	5
03	William Douglas	0-1	0-1	0-0	1	0	1	0	0	1	0	0	1	4
13	CJ White	2-5	2-5	0-0	0	1	1	1	6	0	1	1	0	26
21	Jahmar Young Jr.	0-0	0-0	0-0	0	1	1	0	0	0	0	0	1	4
	Team				2	1	3							
	Totals	25-63	10-37	5-10	12	19	31	14	65	16	8	6	7	200

FG % 1st Half: 11-36 30.6% 2nd half: 14-27 51.9% Game: 25-63 39.7% 3FG % 1st Half: 6-25 24.0% 2nd half: 4-12 33.3% Game: 10-37 27.0% FT% 1st Half: 0-2 0.0% 2nd half: 5-8 62.5% Game: 5-10 50.0%

Officials: Bill Ek,Kelly Self,Randy Heimernan Technical fouls: UCF-None. SMU-None. Attendance: 5989

Score by periods	1st	2nd	Total
UCF	36	35	71
SMU	28	37	65

Last FG - UCF 2nd-02:01, SMU 2nd-00:25. Largest lead - UCF by 12 2nd-17:55, SMU by 2 1st-10:39. UCF led for 36:59. SMU led for 00:54. Game was tied for 02:03.

Off 2nd Fast T/O Chance Break Bench 10 6 9 9 13 15 12 6