Ğ GAME 8 • UCF AT MISSOURI

Director, Strategic Communications: Daniel Forcella | Cell: (207) 650-6790 | Email: dforcella@athletics.ucf.edu **Assistant Director, Strategic Communications:** Kelly Cartner | Cell: (248) 978-5201 | Email: kcartner@athletics.ucf.edu

GAME INFORMATION

•	
Date	Sunday, Dec. 2
Time	3 p.m. ET
Site	Columbia, Mo.
Stadium	Mizzou Arena
Capacity	15,061
TV	ESPNU
Play-by-Play	Dave Neal
Analyst	Sean Harrington
Radio	.FM96.9/AM740 The Game
Play-by-Play	Marc Daniels
Twitter	@UCF_MBB
Hashtag	#ChargeOn

SCHEDULE/RESULTS

30	HEDULE/RESULTS		
029	Flagler&		W, 86-69
N6	Rider	ESPN3	W, 84-70
N11	FAU	ESPN3	L, 80-79
N15	vs. Cal State Fullerton#	ESPN3	W, 68-52
N16	vs. Saint Joseph's#	ESPN2	W, 77-57
N18	vs. Western Kentucky#	ESPN2	W, 78-62
N24	Northern Kentucky	ESPN3	W, 66-53
N29	Alabama	ESPNU	W, 70-64
D2	at Missouri	ESPNU	3 p.m.
D8	Grambling	ESPN3	1 p.m.
D11	Georgia Southern	ESPN3	7 p.m.
D16	Stetson	ESPN3	3 p.m.
D21	Illinois State	ESPN3	7 p.m.
J2	Temple*	ESPNews	7 p.m.
J5	at UConn*	ESPNews	12 p.m.
J13	ECU*	ESPNU	4 p.m.
J16	at Wichita State*	CBSSN	10 p.m.
J19	Tulsa*	ESPNU	12 p.m.
J23	at Tulane*	ESPN3	8 p.m.
J27	at Memphis*	CBSSN	4 p.m.
J31	UConn*	ESPN2/U	9 p.m.
F7	Houston*	CBSSN	7 p.m.
F10	at SMU*	ESPNews	2 p.m.
F13	S. Florida*	ESPNews	7 p.m.
F16	Memphis*	ESPN2/U	6 p.m.
F21	at Cincinnati*	ESPN/2	7 p.m.
F24	SMU*	CBSSN	12 p.m.
F27	at S. Florida*	ESPN3	7 p.m.
M2	at Houston*	ESPN/2/U	4 p.m.
M7	Cincinnati*	ESPN/2	7 p.m.
M9	at Temple*	ESPN2/Ne	ws 4 p.m.
M14	AAC First Round%	TBD	TBD
M15	AAC Quarterfinals%	TBD	TBD
M16	AAC Semifinals%	TBD	TBD
M17	AAC Finals%	TBD	TBD
* Ame	rican Athletic Conference con	test	

^{*} American Athletic Conference contest



(rv/rv) UCF KNIGHTS (6-1)

Head Coach: Johnny Dawkins (Duke, 1986) Record at UCF: 49-26 (3rd Season) Overall Record: 205-141 (11th Season)



MISSOURI TIGERS (3-3)

Head Coach: Cuonzo Martin (Purdue, 2000) Record at Missouri: 23-16 (2nd Season) Overall Record: 209-137 (11th Season)

UCFACTS

SETTING THE SCENE

- Coming off of their fifth straight win, a 70-64 victory over Alabama, the Knights get back in action against their second SEC opponent in as many games.
- UCF looks to avenge its loss to Missouri last season, a 62-59 Tiger victory in Orlando.
- The Knights are on a five-game win streak and receiving votes in both national polls at 6-1.
- UCF aims for its second 7-1 start to the season in the last three seasons.

RAKING IN EARLY RECOGNITION

- Winners of five in a row, the Knights are now receiving votes in both national polls for the first time since the preseason.
- UCF has also climbed up to 25th in Andy Katz' Power 36 for NCAA.com
- The most recent RPI rankings has the Knights at 19th and the NET rankings from the NCAA have them listed at 47th overall

WE'RE GOING STREAKING!

- The Knights have won five in a row after taking home the Myrtle Beach Invitational and defeating Northern Kentucky and Alabama at home, marking the longest UCF win streak since Dec. 3-21 of last season
- In the five victories, UCF has had four different leading scorers (Cal State Fullerton, B.J. Taylor
 14; Saint Joseph's, Terrell Allen 22; Western Kentucky, Aubrey Dawkins 21; Northern
 Kentucky, Tacko Fall 20; Alabama, B.J. Taylor 24)
- During the stretch, the Knights have held their opponents to just 57.6 points per game

BIG SHOT BARRY

- BJ Taylor has led UCF in scoring each of his three seasons on the court, including his 15.9 points per game during an injury-riddled 2017-18 campaign.
- Taylor missed 16 games and played 16 games as a junior, suffering a broken foot.
- The Orlando native was named the Preseason Player of the Year and Preseason First Team All-Conference in The American.
- With a knack of getting to the line, Taylor ranks eighth all-time at UCF with 314 free throws.
- Taylor leads UCF again in 2018-19, currently averaging 16.7 points per game, ranking ninth in The American.
- On Thursday, Taylor led UCF to victory over Alabama with 24 points on 3-of-5 shooting from three-point range and 9-of-11 from the free throw line

A UCF WIN WOULD RECORD BREAKDOWN

- Be better than a loss.
- Give the Knights six straight wins, longer than any wins streak they had last season
- Avenge last year's loss to the Tigers
- Mark the Knights' second 7-1 start in the last three seasons.
- Be the program's sixth over a team from the SEC.
- Give the Knights their first true road victory.

Overall	. 6-1
The American	. 0-0
Non-Conference	. 6-1
Home	. 3-1
Away	. 0-0
Neutral	. 3-0

Twitter: @UCF_MBB | Instagram: UCF.MBB | Facebook: /UCFMensBasketball

[&]amp; Exhibition contest

[#] Myrtle Beach Invitational

[%] American Athletic Conference Tournament All times Eastern

BY THE NUMBERS

KNIGHTS		TIGERS
74.6	« POINTS	65.8
62.6	« DEFENSE	67.8
+12.0	« MARGIN	-2.0
48.0		43.0
37.8	← FG% DEFENSE	43.3
6.4	THREES »	7.5
35.4	3FG% →	37.5
30.6	≪ 3FG% DEFENSE	36.6
57.4	FT% →	68.4
+3.7	REB MARGIN »	+4.3
14.3	« ASSISTS	11.3
11.0	« TO s	14.5
1.3	« AST-TO	0.8
5.4	« STEALS	4.7
5.0	« BLOCKS	1.5

SERIES INFORMATION

Overall:	Missouri, 1-0
in Columbia:	
in Orlando:	Missouri, 1-0
at Neutral location:	
Streak:	Missouri won 1
Last meeting:	Missouri 62, UCF 59
	Nov. 30, 2017
Last UCF win:	

UCF and Missouri met for the first time on the hardwood last season when the Tigers traveled to Orlando and defeated the Knights 62-59 at CFE Arena.

Kassius Robertson led the Tigers with 19 points in that victory, while A.J. Davis had 14 in defeat for the Knights.

KNIGHT NOTES

BEATING BAMA

- Last year's win over Alabama was the Knights' first ever true road victory over a ranked opponent and just the fifth ever win over a ranked team in program history
- On Thursday, UCF won the back half of the home-and-home series against the Crimson Tide, earning a 70-64 victory in Orlando
- It was Terrell Allen leading the way for UCF in the win back on Dec. 3, 2017, scoring 16 points and dishing out six assists in the victory
- This year it was Taylor, scoring 24 points to lead the way

TACKO TIME

- Tacko Fall has scored in double figures in all five games of the Knights' winning streak, including a season high 20 in the win over Northern Kentucky
- The 7-foot-6 center was named to the Myrtle Beach Invitational's All-Tournament Team
- Fall ranks second in the nation with an 77.8 field goal percentage, leads the conference with
 2.7 blocked shots per game, and leads the Knights with 7.0 rebounds per game
- A member of the Kareem Abdul-Jabbar Award Preseason Watch List, Fall needs just 14 blocked shots to become UCF's all-time leader in the category, passing current record holder Keith Clanton (227).

TERRELL TERRIFIC

- Allen has had a stellar start to the 2018-19 campaign, averaging 9.7 points and ranking fifth in The American with 5.0 assists per game
- With 35 assists and just six turnovers, Allen also ranks sixth in the nation with a 5.83 assist-toturnover ratio
- He had a career day in the win over Saint Joseph's in the semifinal of the Myrtle Beach Invitational, scoring a career-high 22 points on a career-best four three-pointers

AWESOME AUBREY

- Aubrey Dawkins was named the MVP of the Myrtle Beach Invitational and the American Athletic Conference Player of the Week after scoring 21 points on five three-pointers in the championship victory over Western Kentucky
- After missing two seasons due to transfer rules and injury, Dawkins is averaging 15.3 points and 5.1 rebounds per game in 2018-19
- Dawkins has scored in double figures in each of his first seven games as a Knight, the first player to do so in UCF's Division I era

TAYLOR ALREADY IN THE CLUB

- Taylor became the 19th player in UCF history to join the 1,000-Point Club when he achieved the feat Feb. 21, 2018 at Tulsa.
- Taylor scored 1,000 points in just 66 games, believed to be the third fastest in UCF's Division I history behind Ken Leeks (1988-92) and Darryl Davis (1991-95).
- He now has 1,209 in his career, passing former teammate Matt Williams and most recently Marcus Jordan for 15th place in program history.

SEASON NUMBER THREE

- The UCF men's basketball team is in year three under head coach Johnny Dawkins.
- The Knights went 43-25 in their first two seasons with Dawkins, the most wins in consecutive seasons for the program since winning back-to-back ASUN Championships in 2003-04 and 2004-05.
- Before Dawkins got to UCF, the Knights endured three straight losing seasons.

TALKIN' DAWKINS

- After the win on opening night, Johnny Dawkins now has over 200 wins in his career, having spent eight seasons at the helm of the Stanford Cardinal before arriving in Orlando.
- The former Naismith Player of the Year at Duke also coached under his former Coach, Mike Krzyzewski, from 1998 to 2008.
- After his first season at UCF, Dawkins was named a finalist for both the Ben Jobe and Jim Phelan National Coach of the Year awards.

QUICK FACTS

UCF INFORMATION	
Location	Orlando, Fla.
Founded	1963
Enrollment	67,000+
Nickname	Knights
Colors	Black and Gold
Conference	American Athletic
President	Dr. Dale Whittaker
Director of Athletics	Dr. Daniel J. White
Athletics Phone	(407) 823-2261
Ticket Office Phone	(407) 823-1000

CFE ARENA

Capacity	10,000
Year Opened	2007
Press Row Phone	(407) 823-2477

BASKETBALL HISTORY

First Year of Basketball	1969-70
First Year in Division I	1984-85
First Year in AAC	2013-14
All-Time Record	745-614/798-614*
NCAA Tournaments/Last	Four/2005

^{*2008-09 (17-14), 2009-10 (15-17), 2010-11 (21-12)} victories were vacated due to NCAA sanctions

TEAM INFORMATION

2017-18 Record	19-13
Conference Record/Finish	9-9/6th
Home Record	12-4
Road Record	5-7
Neutral Record	2-2
Conference Tournament	Quarterfinals
Postseason	
Starters Returning/Lost	4/1
Letterwinners Returning/Lost	9/2
Newcomers	6

STRATEGIC COMMUNICATIONS

Director (MBB, Primary)	Daniel Forcella
Office Phone	(407) 823-2142
Cell Phone	(207) 650-6790
Email	d forcella@athletics.ucf.edu
Assistant Director (MBB, Seco	ondary) Kelly Cartner
Office Phone	(407) 823-6489
Email	kcartner@athletics.ucf.edu
Mailing Address	Spectrum Stadium

4465 Knights Victory Way

Orlando, FL 32816 www.UCFKnights.com

Twitter @UCF_MBB
Instagram UCF.MBB
Facebook /UCFMensBasketball

KNIGHT NOTES

DOMINATING DEFENSE

- The Knights have been dominant on defense the last two seasons under Johnny Dawkins, holding opponents to a combined 38.10 percent from the floor, which led the nation during that period.
- Only two teams in the nation were ranked in the top six in scoring defense in both 2016-17 and 2017-18, UCF and Virginia.
- The Knights led the nation in defensive field goal percentage in 2016-17, holding opponents to 36.5 percent, and in 2017-18 they ranked ranked third in the nation in scoring defense at 61.7.
- The Knights have had similar success recently and now are averaging just 62.6 points per game against.

HIGH EXPECTATIONS

- With B.J. Taylor and Tacko Fall sidelined for half the season each (playing one total game together), and Aubrey Dawkins missing the entire season in 2017-18, the Knights fought their way to a 19-13 record in 2017-18.
- With those three back and healthy, and every integral piece aside from A.J. Davis returning, the
 expectations for UCF were extremely high in the preseason.
- The Knights were picked to win The American by the league's coaches, a first for the program in its Division I history. Even after four ASUN Championships, UCF had never before been picked to win the league by the coaches.

NATIONAL RECOGNITION

- For the first time in program history, UCF was receiving votes in both national polls heading into the season, garnering 15 votes in the AP Top 25 Poll and five votes in the USA Today Coaches Poll
- Last season was the first time the Knights had been receiving votes in any national poll during the preseason, collecting one vote in the AP Poll.
- NCAA.com ranked UCF 23rd in its preseason power rankings, while CBS Sports has ranked the Knights 31st overall heading into the 2018-19 season.

CENTER OF ATTENTION

- Fall, the Knights' 7-foot-6 center, averaged a career-best 11.3 points per game, while grabbing
 7.3 boards per contest as a junior.
- Fall owns the program record for career field goal percentage at 74.0, recording the three best single season marks ever at UCF, 76.7 (2017-18), 75.0 (2015-6), and 71.5 (2016-17).
- Fall now has 214 in his career, and is just 14 shy of breaking Keith Clanton's program record.
- His 685 career rebounds are tied for the sixth most in program history.

FALL FACTS

- Among the 40 tallest living human beings in the world.
- At 7-foot-6, he is the tallest player in NCAA Division I basketball and taller than any NBA player.
- Hand Length: 10.5 inches | Wingspan: 8 feet, 4 inches | Shoe Size: 22

DAWKINS DOUBLE

- This season there is double the Dawkins for UCF, as Coach Dawkins' son Aubrey is healthy and available to play for the 2018-19 campaign.
- A transfer from Michigan, where he started 22 games over two years, averaging 6.7 points per game, Dawkins sat out 2016-17 and then missed all of 2017-18 due to injury.
- Dawkins has been named among the best players in the American Athletic Conference heading into this season and one of the best transfer players in the nation.

RECORD BY LINEUP

GUARD	GUARD	GUARD	FORWARD	CENTER	RECORD	
Terrell Allen	B.J. Taylor	Aubrey Dawkins	Collin Smith	Tacko Fall	6-1	

Website



NUMERICAL ROSTER

No	. Name	CI.	Pos.	Ht.	Wt.	Hometown/High School/Last College
1	BJ Taylor	G	6-2	195	r-Sr.	Orlando, Fla. (Boone)
2	Terrell Allen	G	6-3	185	r-Jr.	Upper Marlboro, Md. (DeMatha Catholic/Drexel)
3	Dre Fuller Jr.	G	6-5	210	Fr.	Fayetteville, N.C. (Admiral Farragut [Fla.])
4	Ceasar DeJesus	G	6-2	190	r-So.	West New York, N.J. (Mt. Zion Prep [Md.])
5	Myles Douglas	F	6-8	215	So.	Edgewood, Md. (Aberdeen)
10	Dayon Griffin	G	6-4	210	r-Sr.	St. Petersburg, Fla. (St. Petersburg/Louisiana Tech)
11	Rokas Ulvydas	F	6-11	245	r-Jr.	Kaunas, Lithuania (Mt. Zion Prep [Md.]/Texas Tech)
12	Xavier Grant	G	6-3	180	Fr.	Fort Lauderdale, Fla. (American Heritage)
13	Levy Renaud	G	6-2	180	Fr.	Fort Lauderdale, Fla. (NSU University School)
14	Ibrahim Famouke Doumbia*	۶ F	6-7	205	So.	Bamako, Mali (Miami Country Day/South Carolina)
15	Aubrey Dawkins	G	6-6	205	r-Jr.	Durham, N.C. (New Hampton Prep [N.H.]/Michigan)
20	Frank Bertz	G	6-5	180	Jr.	Hesperia, Calif. (Sultana/East Los Angeles College)
21	Chad Brown	F	6-9	245	Sr.	Deltona, Fla. (Deltona)
22	Chance McSpadden	G	6-4	185	r-Jr.	Winter Haven, Fla. (Winter Haven)
24	Tacko Fall	С	7-6	310	Sr.	Dakar, Senegal (Liberty Christian Prep [Fla.])
25	Ryan Anders	F	6-6	220	Fr.	Tampa, Fla. (Wharton)
31	Anthony Catotti	G	6-4	200	r-Sr.	Oviedo, Fla. (Seminole)
35	Collin Smith	F	6-11	240	r-So.	Jacksonville, Fla. (Bolles School/George Washington)

^{*}ineligible for 2018-19 due to NCAA transfer rules

Head Coach: Johnny Dawkins (Duke, 1986), Third Year Assistant Coach: Kevin Norris (Miami, 1998), Third Year Assistant Coach: Vince Taylor (Duke, 1982), Second Year Assistant Coach: Robbie Laing (Troy, 1982), Third Year

Director of Operations: Jimmy Drew (DePaul, 2011), Third Year

Director of Player Development: Kelvin Johnson (Richmond, 1985), Second Year


Video Coordinator: Jaycob Ammerman (Flagler, 2013), Third Year Director of Sports Performance: Alex Parr (Maryland, 2006), Third Year

Athletic Trainer: Jarrett Schweim (Florida, 2006), Fifth Year Equipment Manager: John Whitford (Manchester, 1995), 16th Year

B.J. TAYLOR #1 • G • r-Sr. • 6-2 Orlando, Fla.



TERRELL ALLEN #2 • G • r-Jr. • 6-3 Upper Marlboro, Md.




DRE FULLER JR. #3 • G • Fr. • 6-5 Fayetteville, N.C.



CEASAR DEJESUS #4 • G • r-So. • 6-2 West New York, N.J.



MYLES DOUGLAS #5 • F • So. • 6-8 Edgewood, Md.



#10 • G • r-Sr. • 6-4 St. Petersburg, Fla.



CHANCE MCSPADDEN
#22 • G • r-Jr. • 6-4
Winter Haven, Fla.

TACKO FALL
#24 • C • Sr. • 7-6
Dakar, Senegal



#15 • G • r-Jr. • 6-6 Durham, N.C.



FRANK BERTZ

#20 • G • Jr. • 6-5

Hesperia, Calif.

#35 • F • r-So. • 6-11 Jacksonville, Fla.



CHAD BROWN

JOHNNY DAWKINS Head Coach Third Season

ALPHABETICAL

No.	Name	Yr.
2	Terrell Allen	r-Jr.
25	Ryan Anders	Fr.
20	Frank Bertz	Jr.
21	Chad Brown	Sr.
31	Anthony Catotti	r-Sr.
15	Aubrey Dawkins	r-Jr.
4	Ceasar DeJesus	r-So.
5	Myles Douglas	So.
24	Tacko Fall	Sr.
14	Ibrahim Famouke Doumbia	So.
3	Dre Fuller Jr.	Fr.
12	Xavier Grant	Fr.
10	Dayon Griffin	r-Sr.
22	Chance McSpadden	r-Jr.
13	Levy Renaud	Fr.
35	Collin Smith	r-So.
1	B.J. Taylor	r-Sr.
11	Rokas Ulvydas	r-Jr.

PRONUNCIATIONS

tuh - RELL, Allen Anthony, cuh - tah - dee SEE - zurr, duh - HAY - zeus TACO, Fall

EE - bruh - heem, fuh - MOO - kay, DOOM - bee - uh DAY - on, Griffin

LEV - ee, RAY - no ROH - kiss, ULL - vee - dahs

BY LOCATION

Califo	rnia	
20	Frank Bertz	Jr.
Florida	a	
25	Ryan Anders	Fr.
21	Chad Brown	Sr.
30	Anthony Catotti	r-Sr.
12	Xavier Grant	Fr.
10	Dayon Griffin	r-Sr.
22	Chance McSpadden	r-Jr.
13	Levy Renaud	Fr.
35	Collin Smith	r-So.
1	B.J. Taylor	r-Sr.
Intern	ational	
24	Tacko Fall	Sr.
14	Ibrahim Famouke Doumbia	So.
11	Rokas Ulvydas	r-Jr.
Maryl		
2	Terrell Allen	r-Jr.
5	Myles Douglas	So.
New J	ersey	
4	Ceasar DeJesus	r-So.
North	Carolina	
15	Aubrey Dawkins	r-Jr.
3	Dre Fuller Jr.	Fr.

BY CLASS

Fresh	man (4)	
25	Ryan Anders	Fr.
3	Dre Fuller Jr.	Fr.
12	Xavier Grant	Fr.
13	Levy Renaud	Fr.
Sopho	mores (4)	
4	Ceasar DeJesus	r-So.
5	Myles Douglas	So.
14	Ibrahim Famouke Doumbia	So.
35	Collin Smith	r-So.
Junior		
2	Terrell Allen	r-Jr.
15	Aubrey Dawkins	r-Jr.
22	Chance McSpadden	r-Jr.
20	Frank Bertz	Jr.
11	Rokas Ulvydas	r-Jr.
Senio	rs (5)	
21	Chad Brown	Sr.
30	Anthony Catotti	r-Sr.
24	Tacko Fall	Sr.
10	Dayon Griffin	r-Sr.
1	B.J. Taylor	r-Sr.

THE AMERICAN

STANDINGS			
School	AAC	Overall	Streak
Houston	0-0	5-0	W5
UCF	0-0	6-1	W5
Temple	0-0	6-1	W2
UConn	0-0	6-1	W3
Cincinnati	0-0	6-1	W6
Tulsa	0-0	5-2	W1
USF	0-0	5-2	W1
SMU	0-0	4-3	W2
ECU	0-0	4-4	L2
Memphis	0-0	3-3	L1
Wichita State	0-0	3-3	W1
Tulane	0-0	2-4	L3

STATISTICAL LEADERS

*through games played 11/26/18

Scoring	Team	PPG
1. Markis McDuffie	Wichita	20.3
Corey Davis Jr.	Houston	20.0
3. Jahmal McMurray	SMU	19.0
4. Jalen Adams	UConn	18.4
Jayden Gardner	ECU	18.3
6. Shizz Alston Jr.	Temple	17.8
Quinton Rose	Temple	17.3
8. Jarron Cumberland	Cincinnati	17.0
9. BJ Taylor	UCF	16.7
10. David Collins	USF	16.3

Field Goal Percentage	Team	Per.
1. Tacko Fall	UCF	77.8
2. Breaon Brady	Houston	73.1
3. Martins Igbanu	Tulsa	63.5
4. Josh Carlton	UConn	63.2
DaQuan Jeffries	Tulsa	60.7
Rebounding	Team	RPG
 Alexis Yetna 	USF	9.7
Jayden Gardner	ECU	8.4
Ernest Aflakpui	Temple	7.9
4. Samir Sehic	Tulane	7.8
5. Seth Leday	ECU	7.5
Kyvon Davenport	Memphis	7.3
7. Tacko Fall	UCF	7.0
8. Ethan Chargois	SMU	6.9
9. Feron Hunt	SMU	6.8
10. Jimmy Whitt	SMU	6.6

Assists	leam	APG	
 Laquincy Rideau 	USF	6.4	
Galen Robinson Jr.	Houston	6.0	
Sterling Taplin	Tulsa	5.9	
4. Shizz Alston Jr.	Temple	5.7	
5. Terrell Allen	UCF	5.0	
Steals	Team	SPG	
Steals 1. David Collins	Team USF	SPG 2.7	
1. David Collins	USF	2.7	

Christian Vital	UConn	2.0
Blocked Shots	Team	BPG
1. Tacko Fall	UCF	2.7
2. Chad Brown	UCF	1.6
3. Josh Carlton	UConn	1.4
4. Brison Gresham	Houston	1.4
5. Jaime Echenique	Wichita	1.3

PRESEASON HONORS

FIRST TEAM				
Jalen Adams	Sr.	Guard	UConn	
Jarron Cumberland	Jr.	Guard	Cincinnati	
Jeremiah Martin	Sr.	Guard	Memphis	
Quinton Rose	Jr.	Guard	Temple	
B.J. Taylor	r-Sr.	Guard	UCF	
SECOND TEAM				
Corey Davis Jr.	Sr.	Guard	Houston	
Tacko Fall	Sr.	Center	UCF	
Jarrey Foster	Sr.	Guard	SMU	
Markis McDuffie	Sr.	Forward	Wichita State	
Jahmal McMurray	Sr.	Guard	SMU	
Sterling Taplin	Sr.	Guard	Tulsa	
PLAYER OF THE YEA	R			
B.J. Taylor	r-Sr.	Guard	UCF	
FRESHMAN OF THE	YEAR			
Nate Hinton	Fr.	Guard	Houston	

Ran	k Team (First Place Votes)	Points
1.	UCF (6)	114
2.	Cincinnati (3)	107
3.	Houston (2)	103
4.	Memphis (1)	85
5.	UConn	75
6.	Temple	74
7.	sмú	63
8.	Wichita State	60
9.	Tulsa	48
10.	Tulane	23
11.	ECU	22
12.	S. Florida	18

WEEKLY HONORS

Player of the Week			
Nov. 12 - Shizz Alston Jr.	Senior	Guard	Temple
Nov. 12 - Markis McDuffie	Senior	Forward	Wichita State
Nov. 19 - Aubrey Dawkins	Junior	Guard	UCF
Nov. 26 - Jarron Cumberland	Junior	Guard	Cincinnati
Rookie of the Week			
Nov. 12 - Jayden Gardner	Freshman	Forward	ECU
Nov. 19 - Tyler Harris	Freshman	Guard	Memphis
Nov. 26 - Cedrick Alley Jr.	Freshman	Forward	Houston
UCF on the Honor Roll			
B.J. Taylor	Senior	Guard	Nov. 12

*through games played 11/29/18

4. Laquincy Rideau

5. Isaac Fleming

USF

ECU

2.3

2.0



TRENDS

Win the tip6-1
Lose the tip0-0
Home games 3-1
Away games 0-0
Neutral site games 3-0
vs. Top 25 teams 0-0
Lead at Halftime5-1
Trail at Halftime1-0
Tied at Halftime0-0
In Overtime
Lead with 10:00 remaining
Trail with 10:00 remaining
Tied with 10:00 remaining
Lead with 5:00 remaining
Tied with 5:00 remaining
Lead with 2:00 remaining
Trail with 2:00 remaining
Tied with 2:00 remaining
Score Fewer than 50 Points
Score 50-59 Points0-0
Score 60-69 Points2-0
Score 70-79 Points 3-1
Score 80-89 Points1-0
Score 90+ Points0-0
Opponent Scores Fewer than 50 Points 0-0
Opponent Scores 50-59 Points3-0
Opponent Scores 60-69 Points2-0
Opponent Scores 70-79 Points1-0
Opponent Scores 80-89 Points0-1
Opponent Scores 90+ Points0-0
Shoot Under 30 Percent
Shoot 30-39 Percent 0-0 Shoot 40-49 Percent 4-0
Shoot 50+ Percent
Opponent Shoots Under 30 Percent0-0
Opponent Shoots 30-39 Percent5-0
Opponent Shoots 40-49 Percent1-1
Opponent Shoots 50+ Percent0-0
Outrebound Opponent4-0
Outrebounded by Opponent1-1
Rebounds equal1-0
Rebounds equal
Rebounds equal 1-0 Commit fewer turnovers 4-1 Commit more turnovers 2-0
Rebounds equal 1-0 Commit fewer turnovers 4-1 Commit more turnovers 2-0 Turnovers equal 0-0
Rebounds equal 1-0 Commit fewer turnovers 4-1 Commit more turnovers 2-0 Turnovers equal 0-0 Outscore opponents bench 3-0
Rebounds equal 1-0 Commit fewer turnovers 4-1 Commit more turnovers 2-0 Turnovers equal 0-0 Outscore opponents bench 3-0 Games Decided by 1-5 Points 0-1
Rebounds equal 1-0 Commit fewer turnovers 4-1 Commit more turnovers 2-0 Turnovers equal 0-0 Outscore opponents bench 3-0 Games Decided by 1-5 Points 0-1 Games Decided by 6-10 Points 1-0
Rebounds equal 1-0 Commit fewer turnovers 4-1 Commit more turnovers 2-0 Turnovers equal 0-0 Outscore opponents bench 3-0 Games Decided by 1-5 Points 0-1 Games Decided by 6-10 Points 1-0 Games Decided by 11-19 Points 4-0
Rebounds equal 1-0 Commit fewer turnovers 4-1 Commit more turnovers 2-0 Turnovers equal 0-0 Outscore opponents bench 3-0 Games Decided by 1-5 Points 0-1 Games Decided by 6-10 Points 1-0 Games Decided by 11-19 Points 4-0 Games Decided by 20+ Points 1-0
Rebounds equal 1-0 Commit fewer turnovers 4-1 Commit more turnovers 2-0 Turnovers equal 0-0 Outscore opponents bench 3-0 Games Decided by 1-5 Points 0-1 Games Decided by 6-10 Points 1-0 Games Decided by 11-19 Points 4-0
Rebounds equal 1-0 Commit fewer turnovers 4-1 Commit more turnovers 2-0 Turnovers equal 0-0 Outscore opponents bench 3-0 Games Decided by 1-5 Points 0-1 Games Decided by 6-10 Points 1-0 Games Decided by 11-19 Points 4-0 Games Decided by 20+ Points 1-0 Wearing white 4-1
Rebounds equal 1-0 Commit fewer turnovers 4-1 Commit more turnovers 2-0 Turnovers equal 0-0 Outscore opponents bench 3-0 Games Decided by 1-5 Points 0-1 Games Decided by 6-10 Points 1-0 Games Decided by 11-19 Points 4-0 Games Decided by 20+ Points 1-0 Wearing white 4-1 Wearing black 2-0
Rebounds equal 1-0 Commit fewer turnovers 4-1 Commit more turnovers 2-0 Turnovers equal 0-0 Outscore opponents bench 3-0 Games Decided by 1-5 Points 0-1 Games Decided by 6-10 Points 1-0 Games Decided by 11-19 Points 4-0 Games Decided by 20+ Points 1-0 Wearing white 4-1 Wearing black 2-0 November 6-1 December 0-0 January 0-0
Rebounds equal 1-0 Commit fewer turnovers 4-1 Commit more turnovers 2-0 Turnovers equal 0-0 Outscore opponents bench 3-0 Games Decided by 1-5 Points 0-1 Games Decided by 6-10 Points 1-0 Games Decided by 11-19 Points 4-0 Games Decided by 20+ Points 1-0 Wearing white 4-1 Wearing black 2-0 November 6-1 December 0-0
Rebounds equal 1-0 Commit fewer turnovers 4-1 Commit more turnovers 2-0 Turnovers equal 0-0 Outscore opponents bench 3-0 Games Decided by 1-5 Points 0-1 Games Decided by 6-10 Points 1-0 Games Decided by 11-19 Points 4-0 Games Decided by 20+ Points 1-0 Wearing white 4-1 Wearing black 2-0 November 6-1 December 0-0 January 0-0 February 0-0 March 0-0
Rebounds equal 1-0 Commit fewer turnovers 4-1 Commit more turnovers 2-0 Turnovers equal 0-0 Outscore opponents bench 3-0 Games Decided by 1-5 Points 0-1 Games Decided by 6-10 Points 1-0 Games Decided by 11-19 Points 4-0 Games Decided by 20+ Points 1-0 Wearing white 4-1 Wearing black 2-0 November 6-1 December 0-0 January 0-0 February 0-0 March 0-0 Monday 0-0
Rebounds equal 1-0 Commit fewer turnovers 4-1 Commit more turnovers 2-0 Turnovers equal 0-0 Outscore opponents bench 3-0 Games Decided by 1-5 Points 0-1 Games Decided by 6-10 Points 1-0 Games Decided by 11-19 Points 4-0 Games Decided by 20+ Points 1-0 Wearing white 4-1 Wearing black 2-0 November 6-1 December 0-0 January 0-0 February 0-0 March 0-0 Monday 0-0 Tuesday 1-0
Rebounds equal 1-0 Commit fewer turnovers 4-1 Commit more turnovers 2-0 Turnovers equal 0-0 Outscore opponents bench 3-0 Games Decided by 1-5 Points 0-1 Games Decided by 6-10 Points 1-0 Games Decided by 11-19 Points 4-0 Games Decided by 20+ Points 1-0 Wearing white 4-1 Wearing black 2-0 November 6-1 December 0-0 January 0-0 February 0-0 March 0-0 Monday 0-0 Tuesday 1-0 Wednesday 0-0
Rebounds equal 1-0 Commit fewer turnovers 4-1 Commit more turnovers 2-0 Turnovers equal 0-0 Outscore opponents bench 3-0 Games Decided by 1-5 Points 0-1 Games Decided by 6-10 Points 1-0 Games Decided by 11-19 Points 4-0 Games Decided by 20+ Points 1-0 Wearing white 4-1 Wearing black 2-0 November 6-1 December 0-0 January 0-0 February 0-0 Monday 0-0 Tuesday 1-0 Wednesday 0-0 Thursday 2-0
Rebounds equal 1-0 Commit fewer turnovers 4-1 Commit more turnovers 2-0 Turnovers equal 0-0 Outscore opponents bench 3-0 Games Decided by 1-5 Points 0-1 Games Decided by 6-10 Points 1-0 Games Decided by 11-19 Points 4-0 Games Decided by 20+ Points 1-0 Wearing white 4-1 Wearing black 2-0 November 6-1 December 0-0 January 0-0 February 0-0 Monday 0-0 Tuesday 1-0 Wednesday 0-0 Thursday 2-0 Friday 1-0
Rebounds equal 1-0 Commit fewer turnovers 4-1 Commit more turnovers 2-0 Turnovers equal 0-0 Outscore opponents bench 3-0 Games Decided by 1-5 Points 0-1 Games Decided by 6-10 Points 1-0 Games Decided by 11-19 Points 4-0 Games Decided by 20+ Points 1-0 Wearing white 4-1 Wearing black 2-0 November 6-1 December 0-0 January 0-0 February 0-0 Monday 0-0 Tuesday 1-0 Wednesday 0-0 Thursday 2-0

Category	UCF	Opponent
Scored 100	101 vs. Bethune (12/22/15)	100 vs. Tulane (1/14/15)
cored 110	115 vs. West Florida (11/12/10)	127 vs. Southern (2/24/93)
cored 120	130 vs. Florida Tech (1/23/80)	127 vs. Southern (2/24/93)
cored under 40	38 vs. #11 Cincinnati (1/16/18)	37 vs. SMU (2/17/18)
cored under 50	40 at #6 Cincinnati (2/6/18)	37 vs. SMU (2/17/18)
Von by 30	30 vs. Memphis (3/10/17)	37 at #6 Cincinnati (2/6/18)
Von by 40	40 vs. Jacksonville (12/17/13)	42 at Coll. of Charles. (2/1/96)
Von by 50	54 vs. West Florida (11/12/10)	50 at North Carolina (12/2/89)
/lade 40 FG	40 at Marshall (2/27/10)	41 at Florida State (12/6/14)
ttempted 80 FG	88 at Marshall (2/27/10)	80 vs. Tulane (1/14/15)
Nade 12 3-pt FG	12 vs. Colorado (3/15/17)	12 vs. FAU (11/11/18)
Nade 15 3-pt FG	15 vs. East Carolina (2/20/08)	16 vs. Tulane (1/14/15)
ttempted 30 3-pt FG	32 at Houston (2/1/17)	31 vs. NKU (11/24/18)
Nade 30 FT	30 at Tulane (12/28/16)	43 at Marshall (2/27/10)
∕lade 35 FT	36 vs. Bethune (12/22/15)	43 at Marshall (2/27/10)
ttempted 40 FT	45 vs. Rider (11/6/18)	67 at Marshall (2/27/10)
ttempted 50 FT	56 vs. FAU (12/15/93)	67 at Marshall (2/27/10)
lad 50 rebounds	51 vs. NKU (11/24/18)	50 vs. Memphis (2/22/15)
lad 60 rebounds	69 vs. West Florida (12/17/93)	61 at Georgia (12/19/95)
lad 25 assists	27 vs. Florida A&M (1/5/13)	28 vs. Louisville (12/31/13)
ad 30 assists	30 vs. Campbell (2/28/04)	43 at Dayton (12/3/88)
lad 15 steals	15 vs. Marshall (2/20/13)	15 at UMass (12/3/16)
lad 20 steals	22 vs. Navy (12/6/03)	22 at Centenary (1/11/93)
lad 10 blocks	10 vs. Rider (11/6/18)	15 vs. St. John's (11/26/17)
lad 14 blocks	14 vs. Temple (3/12/14)	15 vs. St. John's (11/26/17)
oidn't hit a 3-pt FG	0-14 at #6 Cincinnati (2/6/18)	0-23 vs. UAB (1/9/13)
Von an OT game	80-73 vs. Miami Ohio (12/18/16)	75-71 vs. #11 Wichita St. (3/1/18
ost an OT game	75-71 vs. #11 Wichita St. (3/1/18)	80-73 vs. Miami Oh (12/18/16)
Aultiple OT game	103-100 vs. Tulane (1/14/15)	100-103 vs. Tulane (1/14/15)
Category	UCF Player	
cored 30 pts	31, A.J. Davis vs. #11 Wichita	State (3/1/18)
cored 35 pts	38, Matt Williams vs. USF (1/	
cored 40 pts	45, Jermaine Taylor vs. Rice (2	
wo players score 20 pts	vs. #11 Wichita State (3/1/18	
. ,	A.J. Davis (31), B.J. Taylor (23)	
ive players score 10 pts	vs. South Carolina State (12/2	
	Tacko Fall (18), A.J. Davis (11)	
	Chad Brown (10), Chance Mc	
hree reserves score 10 pts		
cc . coc co oco. c 20 ptc		vn (10), Chance McSpadden (10)
1ade 20 FG	23, Bo Clark vs. Florida Tech	
ttempted 20 FG	21, B.J. Taylor vs. #11 Wichita	
ttempted 30 FG	31, Jermaine Taylor vs. ECU (3	
Made 5 3-point FG	6, A.J. Davis vs. #11 Wichita S	
Nade 3 3-point FG	11, Matt Williams vs. USF (1/	
Made 7 3-point FG	11, Matt Williams vs. USF (1/	
ttempted 15 3-pt FG	21, Matt Williams vs. USF (1/:	• •
Attempted 10 3-pt FG	21 Matt Williams vs. USF (1/	

RECORDS WATCH

	in. 200 attempts) Tacko Fall (2015-present)	740 (270 544
<u>1.</u> 2.	Willie Edison (1980-82)	. 740 (378-511 .617 (246-399
<u>2.</u> 3.	Tyrone Sparrow (1975-77)	.598 (158-264
4.	Jerry Prather (1974-78)	.584 (757-1,297
5.	Staphon Blair (2012-16)	.583 (215-369
6.	Dean Rossin (1979-81)	.575 (202-351
7.	Justin McBride (2013-16)	.565 (170-301
8.	Gerald Jones (1978-80)	.563 (365-648
9.	Ken Leeks (1988-92)	.559 (673-1,204
10	. Isaac McKinnon (1979-83)	.540 (230-426
Ca	reer Rebound Average	
1.	Ed Fluitt (1971-73)	12.
2.	Ed Smith (1972-74)	9.
3.	Ruben Cotton (1979-81)	9.
4.	Ken Leeks (1988-92)	8.
5.	Jerry Prather (1974-78)	8.
6.	Keith Clanton (2009-13)	7.
7.	Tacko Fall (2015-present)	7.
_	Lee Riley (1974-77)	7.
9.	Dan Faison (1983-85)	7.
	Don Mathis (1970-72)	7.
	reer Blocks	22
1. 2.	Keith Clanton (2009-13) Tacko Fall (2015-present)	22
2. 3.	Ken Leeks (1988-92)	14
<u>3.</u> 4.	Paul Reed (2001-02)	12
5 .	Issac McKinnon (1979-83)	10
<u>6.</u>	Staphon Blair (2012-16)	9
7.	John Friday (1984-85, 86-87)	9.
7. 8.	Josh Bodden (2000-04)	8
9.	Anthony Williams (2004-06)	8
10		8
۲-	na an Baltanun da	
Са 1.	reer Rebounds Keith Clanton (2009-13)	1,00
2.	Ken Leeks (1988-92)	94
3.	Jerry Prather (1974-78)	84
4.	Isaiah Sykes (2010-14)	76
5.	Willy Belotte (1972-76)	69
6.	Paul Reed (1999-02)	68
	Tacko Fall (2015-present)	68
8.	A.J. Davis (2015-18)	63
9.	Dan Faison (1982-85)	62
		02
10	. Mario Lovett (1996-01)	60
	reer Free Throws	
C a	reer Free Throws Bo Clark (1975-77, 78-80)	60. 45
Ca 1. 2.	reer Free Throws Bo Clark (1975-77, 78-80) Ken Leeks (1988-92)	45 41
Ca 1. 2.	reer Free Throws Bo Clark (1975-77, 78-80) Ken Leeks (1988-92) Mike Clark (1969-73)	45 41 41
Ca 1. 2. 3.	reer Free Throws Bo Clark (1975-77, 78-80) Ken Leeks (1988-92) Mike Clark (1969-73) Keith Clanton (2009-13)	45 41 41 39
Ca 1. 2. 3. 4.	reer Free Throws Bo Clark (1975-77, 78-80) Ken Leeks (1988-92) Mike Clark (1969-73) Keith Clanton (2009-13) Marcus Jordan (2009-12)	45 41 41 39 35
Ca 1. 2. 3. 4. 5.	reer Free Throws Bo Clark (1975-77, 78-80) Ken Leeks (1988-92) Mike Clark (1969-73) Keith Clanton (2009-13) Marcus Jordan (2009-12) Isaiah Sykes (2010-14)	45 41 41 39 35
Ca 1. 2. 3. 4. 5. 6. 7.	reer Free Throws Bo Clark (1975-77, 78-80) Ken Leeks (1988-92) Mike Clark (1969-73) Keith Clanton (2009-13) Marcus Jordan (2009-12) Isaiah Sykes (2010-14) A.J. Davis (2015-18)	45 41 41 39 35 33
Ca 1. 2. 3. 4. 5. 6. 7.	reer Free Throws Bo Clark (1975-77, 78-80) Ken Leeks (1988-92) Mike Clark (1969-73) Keith Clanton (2009-13) Marcus Jordan (2009-12) Isaiah Sykes (2010-14) A.J. Davis (2015-18) B.J. Taylor (2014-present)	45 41 41 39 35 33 31
Ca 1. 2. 3. 4. 5. 6. 7. 8.	reer Free Throws Bo Clark (1975-77, 78-80) Ken Leeks (1988-92) Mike Clark (1969-73) Keith Clanton (2009-13) Marcus Jordan (2009-12) Isaiah Sykes (2010-14) A.J. Davis (2015-18) B.J. Taylor (2014-present) Jermaine Taylor (2005-09)	45 41 41 39 35 33 31 31
Ca 1. 2. 3. 4. 5. 6. 7. 8.	reer Free Throws Bo Clark (1975-77, 78-80) Ken Leeks (1988-92) Mike Clark (1969-73) Keith Clanton (2009-13) Marcus Jordan (2009-12) Isaiah Sykes (2010-14) A.J. Davis (2015-18) B.J. Taylor (2014-present) Jermaine Taylor (2005-09)	45 41 41 39 35 33 31 31
Ca 1. 2. 3. 4. 5. 6. 7. 8. 9. 10	reer Free Throws Bo Clark (1975-77, 78-80) Ken Leeks (1988-92) Mike Clark (1969-73) Keith Clanton (2009-13) Marcus Jordan (2009-12) Isaiah Sykes (2010-14) A.J. Davis (2015-18) B.J. Taylor (2014-present) Jermaine Taylor (2005-09) Paul Reed (1999-02) reer Points	45 41 41 39 35 33 31 31 27
Ca 1. 2. 3. 4. 5. 6. 7. 8. 9. 10	reer Free Throws Bo Clark (1975-77, 78-80) Ken Leeks (1988-92) Mike Clark (1969-73) Keith Clanton (2009-13) Marcus Jordan (2009-12) Isaiah Sykes (2010-14) A.J. Davis (2015-18) B.J. Taylor (2014-present) Jermaine Taylor (2005-09) Paul Reed (1999-02) reer Points Bo Clark (1975-77, 78-80)	45 41 41 39 35 33 31 31 27
Ca 1. 2. 3. 4. 5. 6. 7. 8. 9. 10 Ca 1. 2.	reer Free Throws Bo Clark (1975-77, 78-80) Ken Leeks (1988-92) Mike Clark (1969-73) Keith Clanton (2009-13) Marcus Jordan (2009-12) Isaiah Sykes (2010-14) A.J. Davis (2015-18) B.J. Taylor (2014-present) Jermaine Taylor (2005-09) Paul Reed (1999-02) reer Points Bo Clark (1975-77, 78-80) Mike Clark (1969-73)	45 41 41 39 35 33 31 31 27
Ca 1. 2. 3. 4. 5. 6. 7. 8. 9. 10 Ca 1. 2.	reer Free Throws Bo Clark (1975-77, 78-80) Ken Leeks (1988-92) Mike Clark (1969-73) Keith Clanton (2009-13) Marcus Jordan (2009-12) Isaiah Sykes (2010-14) A.J. Davis (2010-148) B.J. Taylor (2014-present) Jermaine Taylor (2005-09) Paul Reed (1999-02) reer Points Bo Clark (1975-77, 78-80) Mike Clark (1969-73) Jermaine Taylor (2005-09)	45 41 41 39 35 33 31 31 27 2,86 2,08
Ca 1. 2. 3. 4. 5. 6. 7. 8. 9. 10 Ca 1. 2. 3.	reer Free Throws Bo Clark (1975-77, 78-80) Ken Leeks (1988-92) Mike Clark (1969-73) Keith Clanton (2009-13) Marcus Jordan (2009-12) Isaiah Sykes (2010-14) A.J. Davis (2015-18) B.J. Taylor (2014-present) Jermaine Taylor (2005-09) Paul Reed (1999-02) reer Points Bo Clark (1975-77, 78-80) Mike Clark (1969-73) Jermaine Taylor (2005-09) Jernay Prather (1974-78)	45 41 41 39 35 33 31 31 31 41 2,86 2,08 1,97
Ca 1. 2. 3. 4. 5. 6. 7. 8. 9. 10 Ca 1. 2. 3. 4. 5.	reer Free Throws Bo Clark (1975-77, 78-80) Ken Leeks (1988-92) Mike Clark (1969-73) Keith Clanton (2009-13) Marcus Jordan (2009-12) Isaiah Sykes (2010-14) A.J. Davis (2015-18) B.J. Taylor (2014-present) Jermaine Taylor (2005-09) Paul Reed (1999-02) reer Points Bo Clark (1975-77, 78-80) Mike Clark (1969-73) Jermaine Taylor (2005-09) Jerry Prather (1974-78) Ken Leeks (1988-92)	45 441 41 39 35 33 31 31 31 31 77 1,77
Ca 1. 2. 3. 4. 5. 6. 7. 8. 9. 10 Ca 1. 2. 3. 4. 5. 6.	reer Free Throws Bo Clark (1975-77, 78-80) Ken Leeks (1988-92) Mike Clark (1969-73) Keith Clanton (2009-13) Marcus Jordan (2009-12) Isaiah Sykes (2010-14) A.J. Davis (2015-18) B.J. Taylor (2014-present) Jermaine Taylor (2005-09) Paul Reed (1999-02) reer Points Bo Clark (1975-77, 78-80) Mike Clark (1969-73) Jermaine Taylor (2005-09) Jerry Prather (1974-78) Ken Leeks (1988-92) Keith Clanton (2009-13)	45 41 41 39 35 33 31 31 30 27 2,86 2,08 1,97 1,77
Ca 1. 2. 3. 4. 5. 6. 7. 8. 9. 10 Ca 1. 2. 3. 4. 5. 6. 7.	reer Free Throws Bo Clark (1975-77, 78-80) Ken Leeks (1988-92) Mike Clark (1969-73) Keith Clanton (2009-13) Marcus Jordan (2009-12) Isaiah Sykes (2010-14) A.J. Davis (2015-18) B.J. Taylor (2014-present) Jermaine Taylor (2005-09) Paul Reed (1999-02) reer Points Bo Clark (1975-77, 78-80) Mike Clark (1969-73) Jermaine Taylor (2005-09) Jerry Prather (1974-78) Ken Leeks (1988-92) Keith Clanton (2009-13) Isaiah Sykes (2010-14)	45 41 41 41 39 35 33 31 31 30 27 2,86 2,08 1,97 1,76 1,76
Ca 1. 2. 3. 4. 5. 6. 7. 8. 9. 10 Ca 1. 2. 3. 4. 5. 6. 7. 8. 9. 10 5.	reer Free Throws Bo Clark (1975-77, 78-80) Ken Leeks (1988-92) Mike Clark (1969-73) Keith Clanton (2009-13) Marcus Jordan (2009-12) Isaiah Sykes (2010-14) A.J. Davis (2015-18) B.J. Taylor (2014-present) Jermaine Taylor (2005-09) Paul Reed (1999-02) reer Points Bo Clark (1975-77, 78-80) Mike Clark (1969-73) Jermaine Taylor (2005-09) Jerry Prather (1974-78) Ken Leeks (1988-92) Keith Clanton (2009-13) Isaiah Sykes (2010-14) Darryl Davis (1991-95)	45 41 41 41 39 35 33 31 31 30 27 2,86 2,08 1,97 1,77 1,76 1,71 1,54
Ca 1. 2. 3. 4. 5. 6. 7. 8. 9. 10 Ca 1. 2. 3. 4. 5. 6. 7. 8. 9.	reer Free Throws Bo Clark (1975-77, 78-80) Ken Leeks (1988-92) Mike Clark (1969-73) Keith Clarton (2009-13) Marcus Jordan (2009-12) Isaiah Sykes (2010-14) A.J. Davis (2015-18) B.J. Taylor (2014-present) Jermaine Taylor (2005-09) Paul Reed (1999-02) reer Points Bo Clark (1975-77, 78-80) Mike Clark (1969-73) Jermaine Taylor (2005-09) Jerry Prather (1974-78) Ken Leeks (1988-92) Keith Clanton (2009-13) Isaiah Sykes (2010-14) Darryl Davis (1991-95) D'Quarius Stewart (1996-00)	45 41 41 41 39 35 33 31 31 31 30 27 2,86 2,08 1,97 1,77 1,76 1,71 1,54 1,54 1,38
Ca 1. 2. 3. 4. 5. 6. 7. 8. 9. 10 Ca 1. 2. 3. 4. 5. 6. 7.	reer Free Throws Bo Clark (1975-77, 78-80) Ken Leeks (1988-92) Mike Clark (1969-73) Keith Clanton (2009-13) Marcus Jordan (2009-12) Isaiah Sykes (2010-14) A.J. Davis (2015-18) B.J. Taylor (2014-present) Jermaine Taylor (2005-09) Paul Reed (1999-02) reer Points Bo Clark (1975-77, 78-80) Mike Clark (1969-73) Jermaine Taylor (2005-09) Jerry Prather (1974-78) Ken Leeks (1988-92) Keith Clanton (2009-13) Isaiah Sykes (2010-14) Darryl Davis (1991-95) D'Quarius Stewart (1996-00)	45 41 41 41 39 35 33 31 31 30 27 2,86 2,08 1,97 1,77 1,76 1,71 1,54

•		
(,,,,,,	gle-Season Field Goal Percentage n. 100 attempts)	
1.	Tacko Fall (2017-18)	.767 (79-103)
2.	Tacko Fall (2015-16)	.750 (96-128)
3.	Tacko Fall (2016-17)	.715 (168-235)
4.	Davin Granberry (1997-98)	.672 (88-131)
5.	Willie Edison (1981-82)	.668 (195-292)
6.	Larry Gowins (1982-83)	.618 (94-154)
7.	Staphon Blair (2014-15)	.609 (95-156)
8.	Tyrone Sparrow (1976-77)	.603 (135-224)
9.	Gerald Jones (1979-80)	.597 (225-337)
10.	Justin McBride (2015-16)	.595 (72-121)
•	gle-Season Free Throws	
1.	Marcus Jordan (2010-11)	165
2	Mike Clark (1970-71)	158
3.	Bo Clark (1976-77)	144
4	Jermaine Taylor (2008-09)	138
5.	Mike Clark (1971-72)	134
6.	Ray Abellard (2002-03)	130
7	Bo Clark (1979-80)	129
8.	B.J. Taylor (2016-17)	126
10.	Cleveland Jackson (1978-79)	126 124
IU.	Willie Edison (1981-82)	124
-	gle-Season Free Throw Attempts	225
1	Mike Clark (1970-71)	225
2.	Marcus Jordan (2010-11)	213 198
3. 4.	Isaiah Sykes (2013-14)	
4. 5.	Isaiah Sykes (2012-13) Ken Leeks (1991-92)	188 186
5. 6.	Mike Clark (1971-72)	185
7.	Keith Clanton (2012-13)	177
7 8.	Keith Clanton (2010-11)	176
9.	B.J. Taylor (2016-17)	175
10.	Bo Clark (1976-77)	172
Sins	gle-Season Rebounds	
1.	Ed Fluitt (1971-72)	364
2.	Tacko Fall (2016-17)	343
3.	Ruben Cotton (1979-80)	320
4.	Dean Rossin (1980-81)	299
5.	Ken Leeks (1990-91)	268
6.	Keith Clanton (2011-12)	266
7.	Keith Clanton (2012-13)	263
_	Wil Nix (1978-79)	258
8	Keith Clanton (2010-11)	254
	Loo Bilov (1076 77)	20.
9.	Lee Riley (1976-77)	
9. 10.	gle-Season Rebound Average	
9. 10. Sing 1.	gle-Season Rebound Average Ed Fluitt (1971-72)	251 14.0
9. 10. Sing 1. 2.	gle-Season Rebound Average Ed Fluitt (1971-72) Ruben Cotton (1979-80)	251 14.0 11.0
9. 10. Sing 1. 2.	gle-Season Rebound Average Ed Fluitt (1971-72) Ruben Cotton (1979-80) Dean Rossin (1980-81)	251 14.0 11.0 10.7
9. 10. Sing 1. 2.	gle-Season Rebound Average Ed Fluitt (1971-72) Ruben Cotton (1979-80) Dean Rossin (1980-81) Ken Leeks (1990-91)	251 14.0 11.0 10.7 9.9
9. 10. Sing 1. 2. 3. 4.	gle-Season Rebound Average Ed Fluitt (1971-72) Ruben Cotton (1979-80) Dean Rossin (1980-81) Ken Leeks (1990-91) Wil Nix (1978-79)	251 14.0 11.0 10.7 9.9 9.9
9. 10. Sing 1. 2. 3. 4.	gle-Season Rebound Average Ed Fluitt (1971-72) Ruben Cotton (1979-80) Dean Rossin (1980-81) Ken Leeks (1990-91) Wil Nix (1978-79) Tacko Fall (2016-17)	14.0 11.0 10.7 9.9 9.9
9. 10. Sing 1. 2. 3. 4.	gle-Season Rebound Average Ed Fluitt (1971-72) Ruben Cotton (1979-80) Dean Rossin (1980-81) Ken Leeks (1990-91) Wil Nix (1978-79) Tacko Fall (2016-17) Ed Smith (1973-74)	14.0 11.0 10.7 9.9 9.5 9.3
9. 10. Sing 1. 2. 3. 4.	gle-Season Rebound Average Ed Fluitt (1971-72) Ruben Cotton (1979-80) Dean Rossin (1980-81) Ken Leeks (1990-91) Wil Nix (1978-79) Tacko Fall (2016-17) Ed Smith (1973-74) Ken Leeks (1989-90)	251 14.0 11.0 10.7 9.9 9.9 9.5 9.3
9. 10. Sing 1. 2. 3. 4.	gle-Season Rebound Average Ed Fluitt (1971-72) Ruben Cotton (1979-80) Dean Rossin (1980-81) Ken Leeks (1990-91) Wil Nix (1978-79) Tacko Fall (2016-17) Ed Smith (1973-74)	251 14.0 11.0 10.7 9.9 9.9 9.5 9.3 9.0 8.9
9. 10. Sing 1. 2. 3. 4. 6. 7. 8. 9.	gle-Season Rebound Average Ed Fluitt (1971-72) Ruben Cotton (1979-80) Dean Rossin (1980-81) Ken Leeks (1990-91) Wil Nix (1978-79) Tacko Fall (2016-17) Ed Smith (1973-74) Ken Leeks (1989-90) Paul Reed (2001-02) Willy Belotte (1973-74)	251 14.0 11.0 10.7 9.9 9.9 9.5 9.3 9.0 8.9
9. 10. Sing 1. 2. 3. 4. 6. 7. 8. 9.	gle-Season Rebound Average Ed Fluitt (1971-72) Ruben Cotton (1979-80) Dean Rossin (1980-81) Ken Leeks (1990-91) Wil Nix (1978-79) Tacko Fall (2016-17) Ed Smith (1973-74) Ken Leeks (1989-90) Paul Reed (2001-02) Willy Belotte (1973-74) gle-Season Blocks	251 14.0 11.0 10.7 9.9 9.9 9.5 9.3 9.0 8.9
9. 10. Sing 1. 2. 3. 4. 6. 7. 8. 9.	gle-Season Rebound Average Ed Fluitt (1971-72) Ruben Cotton (1979-80) Dean Rossin (1980-81) Ken Leeks (1990-91) Wil Nix (1978-79) Tacko Fall (2016-17) Ed Smith (1973-74) Ken Leeks (1989-90) Paul Reed (2001-02) Willy Belotte (1973-74) gle-Season Blocks Tacko Fall (2016-17)	14.0 11.0 10.7 9.9 9.9 9.5 9.3 9.0 8.9
9. 10. Singe 1. 2. 3. 4. 6. 7. 8. 9. Singe 1. 2.	gle-Season Rebound Average Ed Fluitt (1971-72) Ruben Cotton (1979-80) Dean Rossin (1980-81) Ken Leeks (1990-91) Wil Nix (1978-79) Tacko Fall (2016-17) Ed Smith (1973-74) Ken Leeks (1989-90) Paul Reed (2001-02) Willy Belotte (1973-74) gle-Season Blocks Tacko Fall (2016-17) John Friday (1986-87)	251 14.0 11.0 10.7 9.9 9.5 9.3 9.0 8.9 8.9
9. 10. Sing 1. 2. 3. 4. 6. 9. Sing 1. 2. 3. 3. 4.	gle-Season Rebound Average Ed Fluitt (1971-72) Ruben Cotton (1979-80) Dean Rossin (1980-81) Ken Leeks (1990-91) Wil Nix (1978-79) Tacko Fall (2016-17) Ed Smith (1973-74) Ken Leeks (1989-90) Paul Reed (2001-02) Willy Belotte (1973-74) gle-Season Blocks Tacko Fall (2016-17) John Friday (1986-87) Tacko Fall (2015-16)	251 14.0 11.0 10.7 9.9 9.9 9.5 9.3 9.0 8.9 8.9 94 74
9. 10. Sing 1. 2. 3. 4. Sing 1. 2. 3. 4. Sing 1. 2. 3. 4. 4. 4. 4.	gle-Season Rebound Average Ed Fluitt (1971-72) Ruben Cotton (1979-80) Dean Rossin (1980-81) Ken Leeks (1990-91) Wil Nix (1978-79) Tacko Fall (2016-17) Ed Smith (1973-74) Ken Leeks (1989-90) Paul Reed (2001-02) Willy Belotte (1973-74) gle-Season Blocks Tacko Fall (2016-17) John Friday (1986-87) Tacko Fall (2015-16) Keith Clanton (2012-13)	251 14.0 11.0 10.7 9.9 9.9 9.5 9.3 9.0 8.9 8.9 94 74 70 63
9. 10. Sing 1. 2. 3. 4. 9. Sing 1. 2. 3. 4. 2. 3. 4. 5.	gle-Season Rebound Average Ed Fluitt (1971-72) Ruben Cotton (1979-80) Dean Rossin (1980-81) Ken Leeks (1990-91) Wil Nix (1978-79) Tacko Fall (2016-17) Ed Smith (1973-74) Ken Leeks (1989-90) Paul Reed (2001-02) Willy Belotte (1973-74) gle-Season Blocks Tacko Fall (2016-17) John Friday (1986-87) Tacko Fall (2015-16) Keith Clanton (2012-13) Keith Clanton (2010-11)	251 14.0 11.0 10.7 9.9 9.9 9.5 9.3 9.0 8.9 94 74 70 63
9. 10. Sing 1. 2. 3. 4. 9. Sing 1. 2. 3. 4. 2. 3. 4. 5.	gle-Season Rebound Average Ed Fluitt (1971-72) Ruben Cotton (1979-80) Dean Rossin (1980-81) Ken Leeks (1990-91) Wil Nix (1978-79) Tacko Fall (2016-17) Ed Smith (1973-74) Ken Leeks (1989-90) Paul Reed (2001-02) Willy Belotte (1973-74) gle-Season Blocks Tacko Fall (2016-17) John Friday (1986-87) Tacko Fall (2015-16) Keith Clanton (2012-13) Keith Clanton (2010-11) Keith Clanton (2011-12)	251 14.0 11.0 10.7 9.9 9.9 9.5 9.3 9.0 8.9 8.9 94 74 70 63 60 59
9. 10. Sing 1. 2. 3. 4. 9. Sing 1. 2. 3. 4. 2. 3. 4. 5.	gle-Season Rebound Average Ed Fluitt (1971-72) Ruben Cotton (1979-80) Dean Rossin (1980-81) Ken Leeks (1990-91) Wil Nix (1978-79) Tacko Fall (2016-17) Ed Smith (1973-74) Ken Leeks (1989-90) Paul Reed (2001-02) Willy Belotte (1973-74) gle-Season Blocks Tacko Fall (2016-17) John Friday (1986-87) Tacko Fall (2015-16) Keith Clanton (2010-11) Keith Clanton (2010-11) Keith Clanton (2011-12) Tom Herzog (2010-11)	251 14.0 11.0 10.7 9.9 9.9 9.5 9.3 9.0 8.9 8.9 94 74 70 63 60 59
1. 2. 3. 4. 6. 7. 8. 9.	gle-Season Rebound Average Ed Fluitt (1971-72) Ruben Cotton (1979-80) Dean Rossin (1980-81) Ken Leeks (1990-91) Wil Nix (1978-79) Tacko Fall (2016-17) Ed Smith (1973-74) Ken Leeks (1989-90) Paul Reed (2001-02) Willy Belotte (1973-74) gle-Season Blocks Tacko Fall (2016-17) John Friday (1986-87) Tacko Fall (2015-16) Keith Clanton (2012-13) Keith Clanton (2010-11) Keith Clanton (2011-12)	14.0 11.0 10.7 9.9 9.9 9.5 9.3 9.0 8.9 8.9

	gle-Game Field Goal	Percentage	
1.	Tacko Fall	1.000 (10-10)
		vs. Villanova (11/2	•
	Eddie Rhodes	1.000 (<u> </u>
		vs. Florida International (12)	,
	Jerry Prather	1.000 (
	,	vs. Dickinson (1/2	10/76)
4.	Keith Clanton	.933 (14-15)
		vs. Bethune-Cookman (12/2	12/12)
5.	Tacko Fall	.917 (:	11-12)
		vs. Miami-Ohio (12/1	18/16)
6.	Tacko Fall	.917 (:	11-12)
		at Stetson (12,	/2/15)
7.	Tacko Fall	.909 (:	10-11)
		vs. Bethune-Cookman (12/2	21/16)
	Pat Crocklin	.909 (10-11)
		vs. Mercer (2/2	22/86)
9.	A.J. Davis	.900	(9-10)
		at Memphis (2/2	11/18)
	Keith Clanton	.900	(9-10)
		vs. Alabama State (11/2	13/12)
	Josh Peppers		(9-10)
		at East Carolina (2,	
	Anthony Williams		(9-10)
		vs. Campbell (12/2	
	Ken Leeks		(9-10)
		vs. UW-Milwaukee (12/2	15/90)
Sin	gle-Game Free Throv	ws	
1.		edger Evers (12/18/75)	15
2.		Sam Houston St. (1/3/09)	14
-		eorgia State (1/20/96)	14
_	Victor Saxton vs. M		14

Single-Game Free Throws	
 Bennie Shaw vs. Medger Evers (12/18/75) 	15
2. Jermaine Taylor vs. Sam Houston St. (1/3/09)	14
Stacey Castle vs. Georgia State (1/20/96)	14
Victor Saxton vs. Mercer (2/15/93)	14
Mike Clark vs. Greensboro (12/19/70)	14
6. B.J. Taylor at Memphis (1/17/15)	13
Lavell Payne at Houston (1/24/07)	13
Brad Traina vs. Stetson (2/14/98)	13
Fred Crawford vs. FIU (2/12/88)	13
10. A.J. Davis at USF (1/20/16)	12
Isaiah Sykes at Rutgers (1/15/14)	12
Jermaine Taylor vs. Rice (2/25/09)	12
Ray Abellard vs. Chicago State (12/18/02)	12
Ochiel Swaby vs. Samford (2/5/94)	12
Ken Leeks vs. Florida A&M (1/11/90)	12
Bennie Shaw vs. Rio Grande (12/16/75)	12

Sin	gle-Game Blocks	
1.	Tom Herzog vs. Bethune-Cookman (12/11/10)	8
	Keith Clanton vs. SE Louisiana (12/4/10)	8
	Tony Davis at USF (12/1/07)	8
4.	Staphon Blair vs. USC Upstate (11/23/14)	7
	Keith Clanton vs. Southern Miss (2/6/13)	7
	John Friday vs. Delaware State (1/10/87)	7
	John Friday vs. Western Illinois (1/5/87)	7
8.	Tacko Fall vs. TCU (3/28/17)	6
	Tacko Fall vs. Florida Atlantic (12/12/15)	6
	Keith Clanton vs. Saint Thomas (11/12/11)	6
	Anthony Williams vs. South Dakota St. (2/21/05)	6
	Paul Reed vs. Stetson (1/2/02)	6
	Dean Rossin vs. Florida Southern (2/9/80)	6

NATIONAL POLLS

Associated Press Poll

USA Today Coaches Poll

WEEK-BY-WEEK

51	_		5	
Rk	Team	Record	Points	
1	Gonzaga (32)	6-0	1,590	
2	Kansas (31)	5-0	1,584	
3	Duke (1)	5-1	1,486	
4	Virginia (1)	6-0	1,396	
5	Nevada	6-0	1,329	
6	Tennessee	4-1	1,284	
7	Michigan	6-0	1,213	
8	Auburn	5-1	1,129	
9	Michigan State	5-1	1,111	
10	Kentucky	5-1	1,022	
11	North Carolina	6-1	943	
12	Kansas State	6-0	936	
13	Virginia Tech	5-0	921	
14	Iowa	5-0	599	
15	Florida State	5-1	581	
16	Ohio State	6-0	511	
17	Texas	5-1	486	
18	Oregon	4-1	439	
19	Purdue	5-1	387	
20	Texas Tech	6-0	380	
21	Buffalo	5-0	351	
22	Wisconsin	5-1	253	
23	Villanova	5-2	217	
24	Maryland	6-0	170	
25	Mississippi State	4-1	161	
	•			

Rk	Team	Record	Points
1	Gonzaga (17)	6-0	784
2	Kansas (15)	5-0	782
3	Duke	5-1	712
4	Virginia	6-0	710
5	Michigan	6-0	638
6	Nevada	6-0	614
7	Tennessee	4-1	612
8	Michigan State	5-1	542
9	Kentucky	5-1	502
10	Auburn	5-1	492
10	Kansas State	6-0	492
12	Virginia Tech	5-0	471
13	North Carolina	6-1	452
14	Florida State	5-1	275
15	Iowa	5-0	264
16	Ohio State	6-0	249
17	Texas	5-1	235
18	Purdue	5-1	209
19	Texas Tech	6-0	173
20	Buffalo	5-0	159
21	Oregon	4-1	157
22	Wisconsin	5-1	139
23	Villanova	5-2	118
24	Clemson	5-1	114
25	Mississippi State	4-1	97

Week	AP	Coaches	NET
Preseason	RV (15)	RV (5)	
Week 2		RV (5)	
Week 3		RV (2)	
Week 4	RV (3)	RV (9)	49
Week 5			
Week 6			
Week 7			
Week 8			
Week 9			
Week 10			
Week 11			
Week 12			
Week 13			
Week 14			
Week 15			
Week 16			
Week 17			
Week 18			

Others receiving votes: Arizona State 156, Clemson 135, Furman 72, Creighton 65, LSU 41, Indiana 35, UCLA 30, Iowa State 22, St. John's 19, Minnesota 17, Miami 10, Syracuse 8, TCU 8, Nebraska 6, Arkansas 6, Notre Dame 4, UConn 4, Florida 3, UCF 3, Davidson 1, Houston 1

Others receiving votes: Maryland 77, Arizona State 51, UCLA 37, LSU 36, Miami 30, Furman 27, Creighton 26, Minnesota 19, NC State 19, Iowa State 16, Butler 12, UCF 9, St. John's 9, Nebraska 8, Syracuse 7, Houston 7, TCU 7, Indiana 5, West Virginia 4, Arkansas 1, North

MISCELLANEOUS STATS

Points in Paint Pts Off TOs 2nd Chance Pts Fast Break Pts Opp. UCF Opp Diff UCF Opp Diff UCF Opp Diff Date W/L UCF Opp Diff N6 Rider W 42 30 +12 21 12 +9 9 22 -13 17 6 +11 N11 FAU 40 24 +16 17 13 +4 15 12 +3 11 12 -1 N15 vs. Fullerton W 34 28 +6 11 +4 19 8 +11 8 13 -5 N16 W +8 14 vs. Saint Joe's 38 18 +20 19 11 14 +8 12 +2 N18 vs. WKU W 30 24 12 +11 11 10 +1 11 14 +6 23 -3 NKU W 18 +12 N24 30 3 -1 14 5 +9 8 +7 N29 Alabama W 28 34 -6 8 18 -11 13 6 +7 D2 at Missouri D8 Grambling D11 Ga. Southern D16 Stetson Illinois State D21 <u>J2</u> Temple at UConn J13 at Wichita State J16 J19 Tulsa J23 at Tulane J27 at Memphis J31 UConn Houston F10 at SMU F13 S. Florida F16 Memphis F21 at Cincinnati F27 at S. Florida M2 at Houston M7 Cincinnati M9 at Temple

DUNK COUNTER

Player	Dunks	
Terrell Allen		
Frank Bertz		
Chad Brown	4	
Aubrey Dawkins	3	
Ceasar DeJesus		
Myles Douglas		
Tacko Fall	23	
Dre Fuller Jr.		
Dayon Griffin		
Chance McSpadden		
Collin Smith	1	
BJ Taylor		

HNNYDAWKINS — head coach | third season





Johnny Dawkins was named UCF's seventh head men's basketball coach on Mar. 23, 2016 and has had immediate success in his first two seasons with the Knights.

Dawkins took over a 12-18 squad that hadn't finished above .500 since 2012-13 and led the Knights to a 24-12 record in his first season at the helm, the sixth best turnaround in the nation. With just seven scholarship players due to transfers and injuries, the Knights earned the fourth seed – their highest ever - in the American Athletic Conference Tournament, eventually falling to league champion

SMU in the semifinals.

A season full of firsts, UCF hosted its first NIT game in 2016-17, defeating Colorado for the program's first ever win in an NIT or NCAA Tournament game. The Knights went on to defeat top seeded Illinois State on the road, before coming home to the first ever sell-out crowd at CFE Arena and winning 68-58 over Illinois to earn a spot in the NIT Final Four.

Under Dawkins' leadership, UCF led all of NCAA Division I in defensive field goal percentage in 2016-17, holding opponents to just 36.5 percent from the floor. The Knights were also sixth in the nation, allowing only 61.2 points per game, and gave up 45 or less points in four games over the course of the year.

Dawkins was named a finalist for both the Jim Phelan and Ben Jobe National Coach of the Year awards his first season at UCF, but he also guided a number of his players to accomplishments along the way.

2016-17 Individual Honors

- Tacko Fall was named The American Defensive Player of the Year, Lefty Driesell Defensive All-America, and finalist for Kareem Abdul-Jabbar Award
- B.J. Taylor earned Second Team All-Conference honors from The American after leading UCF with 17.4 points per game
- Matt Williams set new UCF records for three-pointers in a career, in a season and in a game, before signing a professional contract with the Miami Heat

In year two at the helm, Dawkins had to deal with significant injuries to his three best players. His son, Aubrey Dawkins, missed the entire season with a shoulder injury, B.J. Taylor missed the first half of the season, and Tacko Fall missed the second half of the year. Taylor and Fall only played one game together.

Through the injuries, Dawkins led the Knights to a 19-13 record, second only to his first season record in the last five years of UCF Basketball.

The team also had a number of firsts in year two under Dawkins.

Firsts in 2017-18

- First win over UConn at home and first since joining The American
- First win over SMU since joining The American
- First win over Memphis on the road
- First win over a ranked opponent in a true road game, defeating No. 24 Alabama

And the defense was as good as ever in Dawkins' second year coaching the Black and Gold.

Defensive Accomplishments in 2017-18

- Held three opponents under 40 points o Before the season, UCF had only held two opponents to less than 40 points in 33-year Division I history
- Set new school record, holding SMU to 37 points
- Ranked third in the nation, holding opponents to 61.7 points per game
- Ranked 10th in the nation, holding opponents to 40.1 percent from the field

COACHING EXPERIENCE

2016-present	UCF	Head Coach
2008-16	Stanford	Head Coach
2000-08	Duke	Associate Head Coach
2006-08	USA Basketball	Player Personnel
1998-99	Duke	Assistant Coach

NBA EXPERIENCE

Detroit Pistons
Philadelphia 76ers
San Antonio Spurs
Drafted, Spurs - 10th Overall

In two years, Johnny Dawkins has led UCF to new heights on the basketball court, but he has done an even better job with his players in the classroom. With Dawkins at the helm, the Knights men's basketball program recorded an average semester team GPA over 3.0 for the first time in recorded history. They then did it again, setting a new program record with an average semester GPA of 3.03 this spring.

STANFORD STINT

Stanford put together four 20-win seasons in Dawkins' tenure as head coach. He is only the second coach in Stanford history with at least four 20-win seasons. Stanford's success on the court came against some of the toughest schedules in the nation. During the 2015-16 season, the Cardinal faced the sixth-most difficult slate in the country. A nation-leading 17 of Stanford's 30 games came against RPI Top 50 squads. Stanford's strength of schedule was rated in the top 50 each of the past four seasons, including two in the top 20, with an average rank of 27.75.

The Cardinal basketball program also excelled in the classroom during Dawkins' tenure, earning at least three Pac-12 All-Academic selections for five consecutive seasons and producing back-to-back Pac-12 Scholar-Athlete of the Year recipients (2014, 2015). Stanford also received annual national academic recognition, with three players earning National Association of Basketball Coaches (NABC) Honors Court status in 2015. The Cardinal was one of 20 NCAA Division I teams to earn an NABC Team Academic Excellence Award last season.

In 2012, Dawkins mentored Chasson Randle to become the consummate student-athlete. Randle finished that season as Stanford's all-time leading scorer and earned the program's first Academic All-America First Team selection since 2006. Under Dawkins, Stanford recorded back-to-back perfect Academic Progress Rate scores of 1000 in both the 2012-13 and 2013-14 reports, the two most recent to be released by the NCAA.

Player development was also markedly improved at Stanford under Dawkins' tutelage. Four Cardinal players were selected in the NBA Draft following their collegiate careers.

LEARNING FROM A LEGEND

The Washington, D.C. native coached for 10 years under the legendary Mike Krzyzewski at Duke. During Dawkins' decade as a coach at Duke, the Blue Devils won a national championship (2001), tallied six ACC regular season championships, recorded seven ACC Tournament titles and posted a 330-60 record. In four consecutive seasons from 1999-2002, Duke finished the regular season ranked No. 1 in both national polls, a first in college basketball history. Duke reached a No. 1 national ranking in seven of the 10 seasons with Dawkins on the coaching staff.

While at Duke, he also served as the Player Personnel Director for the USA Basketball Senior National Team from 2006-08.



DECORATED DUKIE

Following a prolific high school career at Mackin Catholic in Washington, D.C., Dawkins made his way to Duke, where he would become one of the most decorated players to step foot in Durham, North Carolina.

He played for the Blue Devils from 1983-86, earning Consensus All-America honors twice (1985, 1986). Dawkins was also voted as the 1986 Naismith National Player of the Year and named a Freshman All-American in 1983. During his collegiate career, he helped lead Duke to three NCAA Tournament berths, including an NCAA National Championship Game appearance in 1986. He was listed as an All-ACC honoree in all four seasons as a Blue Devil.

Dawkins finished his career as the school's all-time leading scorer and held that honor until 2006 when J.J. Redick surpassed his mark of 2,556 points. He recorded double-figure point totals in 129-of-133 collegiate games. Dawkins led the Blue Devils in scoring all four years, recording the fourth-highest season point total in school history with 809 in 1986. Dawkins remains Duke's career record-holder in field goals (1,026) and field goals attempted (2,019) while also owning the school's best single-season mark for field goals (331) during the 1986 campaign.

Dawkins was inducted into the Duke Sports Hall of Fame in September 1996. His jersey number 24 was retired by the school.

PROFESSIONAL EXPERIENCE

A 1986 first-round draft pick (10th overall) by San Antonio, Dawkins saw action in nine NBA seasons with the Spurs, Philadelphia 76ers and Detroit Pistons. He averaged 11.1 points and 5.5 assists over 541 career NBA games.

GIVING BACK TO THE GAME

Dawkins has served as a member of the National Association of Basketball Coaches Board of Directors since 2012. He also currently serves on the NCAA Division I Men's Basketball Ethics Coalition, an independent committee of current and former coaches, charged with promoting ethical conduct through leadership, education and mentoring opportunities, while identifying key issues challenging the coaching community.

COACHING RECORD

Year	School	Record	Pct
2008-09	Stanford	20-14	.588
2009-10	Stanford	14-18	.438
2010-11	Stanford	15-16	.484
2011-12	Stanford	26-11	.703
2012-13	Stanford	19-15	.559
2013-14	Stanford	23-13	.639
2014-15	Stanford	24-13	.649
2015-16	Stanford	15-15	.500
2016-17	UCF	24-12	.667
2017-18	UCF	19-13	.594
2018-19	UCF	6-1	.857
Total	11th Season	205-141	.592

COACHING HIGHLIGHTS

2008-09	CBI Semifinals
2011-12	NIT Champions
2012-13	NIT Second Round
2013-14	NCAA Sweet 16
2014-15	NIT Champions
2015-16	NIT Semifinals
	Finalist for Jim Phelan National Coach of the Year
	Finalist for Ben Jobe National Coach of the Year

COLLEGIATE CAREER

1982-86	Duke University
1985-86	Naismith National Player of the Year
	Consensus First Team All-America
	First Team All-ACC
	NCAA East Regional MVP
	ACC Tournament MVP
	Duke Team MVP
	Duke Co-Captain
1984-85	Consensus First Team All-America
	First Team All-ACC
	Duke Team MVP
1983-84	Second Team All-ACC
	Duke Team MVP
1982-83	Freshman All-America
	Second Team All-ACC
	Duke Team MVP

THE DAWKINS FILE

Hometown	Washington, D.C.
High School	Mackin Catholic
College	Duke, 1986

BJTAYLOR

6-2 | 195 | r-senior | quard orlando, fla. | boone hs



2018-19 HIGHS

Points	29	FAU (11/11/18)
Rebounds	5	NKU (11/24/18)
Assists	4	2x, last vs. WKU (11/18/18)
Steals	1	6x, last Alabama (11/29/18)
Blocks		
FG made	9	FAU (11/11/18)
FG attempts	14	FAU (11/11/18)
3FG made	3	Alabama (11/29/18)
3FG attempts	5	Alabama (11/29/18)
FT made	10	2x, last FAU (11/11/18)
FT attempts	14	Rider (11/6/18)

CAREER HIGHS

Points	33	Tulane (1/14/15)
Rebounds	9	Stetson (11/16/14)
Assists	10	vs. Miss State (11/17/16)
Steals	4	Seattle (11/26/16)
Blocks	1	3x, last USF (1/17/17)
FG made	11	Tulane (1/14/15)
FG attempts	21	#11 Wichita St. (3/1/18)
3FG made	6	USC Upstate (11/23/14)
3FG attempts	10	Memphis (2/22/15)
FT made	13	at Memphis (1/17/15)
FT attempts	15	at Memphis (1/17/15)

MISCELLANEOUS GAME STATS

Led team in scoring	38
Led team in rebounds	1
Led team in assists	37
Double Figure Points	62
Double Figure Rebounds	
Double-Doubles	1
20-Point Games	23
30-Point Games	1
3+ Three Pointers	19
5+ Assists	16
3+ Steals	3
3+ Blocks	

KNIGHT NOTES

2018-19

- Alabama 11/29: Led the Knights with 24 points on 3-of-5 from three and 9-of-11 from the line
- WKU 11/18: Scored 13 points and had four assists with two three-pointers
- Fullerton 11/15: Led UCF with 14 points in first round win at Myrtle Beach Invitational
- Named to The American Weekly Honor Roll after averaging 25.5 ppg vs. Rider and FAU
- FAU 11/11: Scored 29 points on 9-of-14 from the field
- Rider 11/6: Led the Knights with 22 points and four assists
- 15th all-time in program history with 1,209 career points
- With 314 career free throws made, he's now eighth in UCF history.
- Named Preseason Player of the Year in The American
- Also named Preseason First Team All-Conference by the league's coaches
- Additionally, named Preseason First Team All-Conference by FanRag Sports, NCAA.com, Blue Ribbon Yearbook, NBC Sports
- NCAA.com named Taylor the #5 best senior heading into 2018-19 season 2017-18
- Became the 19th member of UCF's 1,000-Point Club, the third fastest to 1,000 points in UCF's Division I era.
- Named Preseason First Team All-Conference by The American.
- Injured during first game of the season and missed 16 straight games with foot injury.
- Had seven 20-point performances in final 14 games of the season.
- Led UCF with 15.9 points per game and would have ranked fifth in The American if qualified due to games played.
- One of three Knights in the last 20 years to score 15+ ppg in back-to-back seasons.
- Also led the Knights with 3.2 assists per game.

GAME-BY-GAME

				Tota	1	3-Point	ters	Free th	rows	1	Rebou	ınds	ı						
Opponent	Date	gs	m in	fg-fga	pct	3fg-fga	pct	ft-fta	pct	off	def	tot	avg	pf	а	t/o	blk	stl	pts avg
RIDER	11/06/	*	33	5-13	.38	2-4	.50	10-14	.71	1	1	2	2.0	1	4	2	0	1	22 22.0
FLA. ATLANTIC	11/11/	*	36	9-14	.64	1-3	.33	10-12	.83	1	1	2	2.0	2	0	0	0	1	29 25.5
vs Cal St. Fullerton	11/15/	*	31	4-12	.33	2-3	.66	4-4	1.00	0	2	2	2.0	2	2	- 1	0	1	14 21.7
vs Saint Joseph's	11/16/	*	33	2-7	.28	1-4	.25	0-0	.00	0	2	2	2.0	3	2	2	0	0	5 17.5
vs Western Ky.	11/18/	*	37	3-11	.27	2-4	.50	5-7	.71	1	0	1	1.8	0	4	2	0	1	13 16.6
NORTHERN KY.	11/24/	*	34	1-8	.12	1-4	.25	7-11	.63	0	5	5	2.3	1	3	1	0	1	10 15.5
ALABAMA	11/29/	*	37	6-11	.54	3-5	.60	9-11	.81	0	0	0	2.0	2	2	3	0	1	24 16.7
Totals		7	241	30-76	.39	12-27	.44	45-59	.76	3	11	14	2.0	11	17	11	0	6	117 16.7

Minutes/game: 34.4 Points/game: 16.7 FG Pct: 39.5 3FG Pct: 44.4 FT Pct: 76.3

Rebounds/game: 2.0 Assists/game: 2.4 Turnovers/game: 2.4
Turnovers/game: 1.6
Assist/turnover ratio: 1.5 Steals/game: 0.9

TERRELLALLEN

6-3 | 185 | r-junior | guard upper marlboro, md. | dematha catholic



2018-19 HIGHS

Points	22	vs. Saint Joe's (11/16/18)
Rebounds	5	Rider (11/6/18)
Assists	7	vs. WKU (11/18/18)
Steals	4	vs. WKU (11/18/18)
Blocks		
FG made	8	vs. Saint Joe's (11/16/18)
FG attempts	11	vs. Saint Joe's (11/16/18)
3FG made	4	vs. Saint Joe's (11/16/18)
3FG attempts	5	vs. Saint Joe's (11/16/18)
FT made	4	2x, last vs. WKU (11/18/18)
FT attempts	6	vs. WKU (11/18/18)

CAREER HIGHS

Points	22	vs. Saint Joe's (11/16/18)
Rebounds	8	at Hofstra (1/14/16)
Assists	9	at Stetson (12/19/17)
Steals	5	2x, last vs. ECU (3/8/18)
Blocks	1	4x, last vs. Hofstra (3/5/16)
FG made	8	2x, last vs. Saint Joe's (11/16/18)
FG attempts	13	3x, last at JMU (1/21/16)
3FG made	4	vs. Saint Joe's (11/16/18)
3FG attempts	5	4x, last vs. Saint Joe's (11/16/18)
FT made	10	Delaware (2/25/16)
FT attempts	15	High Point (11/18/15)

MISCELLANEOUS GAME STATS

Led team in scoring	9
Led team in rebounds	2
Led team in assists	36
Double Figure Points	20
Double Figure Rebounds	
Double-Doubles	
20-Point Games	2
30-Point Games	
3+ Three Pointers	1
5+ Assists	19
3+ Steals	16
3+ Blocks	

KNIGHT NOTES

2018-19

- Ranks sixth in the nation with a 5.83 assist-to-turnover ratio, totaling 35 assists to just six turnovers.
- Has had at least four assists in every game and ranks fifth in The American with 5.0 assts per game.
- WKU 11/18: Had eight points with seven turnovers and just one turnover
- Saint Joe's 11/16: Led UCF with career-high 22 points on career-high four three-pointers
- FAU 11/11: Had eight points with five assists and just one turnover
- Rider 11/6: Scored 13 points, had five rebounds and dished out four assists with just one turnover 2017-18
- Played in all 32 games, starting 22 in first season on the court with the Knights.
- Led the Knights with 88 assists and 43 steals.
- Finished 10th in the The American with 1.3 steals per game.
- Recorded multiple assists in 23 of 32 games.
- Averaged 5.5 points and 3.0 rebounds in 30.0 minutes per game.
- Named to American Athletic Conference Honor Roll once.
- Stetson (12/19): Dished out a career high nine assists.
- Alabama (12/3): Led UCF to win with 16 points, eight assists and four steals.
- Gardner-Webb (11/15): Scored 12 points on perfect 4-for-4 shooting, with three assists and three steals in first start with the Knights.
- Mercer (11/10): Scored six points, had three rebounds and three steals in debut as a Knight.


GAME-BY-GAME

				Tota		3-Point	ers	Free th	rows	F	Rebou	nds	1							
Opponent	Date	gs	min	fg-fga	pct	3fg-fga	pct	ft-fta	pct	off	def	tot	avg	pf	а	t/o	blk	stl	pts	avg
RIDER	11/06/	*	30	4-6	.66	1-2	.50	4-5	.80	1	4	5	5.0	2	4	1	0	0	13 1	13.0
FLA. ATLANTIC	11/11/	*	28	3-7	.42	2-4	.50	0-0	.00	0	2	2	3.5	2	5	1	0	0	8 1	10.5
vs Cal St. Fullerton	11/15/	*	33	3-7	.42	1-2	.50	0-0	.00	0	3	3	3.3	1	4	0	0	2	7	9.3
vs Saint Joseph's	11/16/	*	38	8-11	.72	4-5	.80	2-2	1.00	0	3	3	3.3	3	6	1	0	3	22 1	12.5
vs Western Ky.	11/18/	*	35	2-5	.40	0-0	.00	4-6	.66	0	2	2	3.0	2	7	1	0	4	8 -	11.6
NORTHERN KY.	11/24/	*	26	2-6	.33	0-0	.00	1-4	.25	1	3	4	3.2	4	5	0	0	0	5 1	10.5
ALABAMA	11/29/	*	34	2-4	.50	0-0	.00	1-2	.50	0	4	4	3.3	4	4	2	0	0	5	9.7
Totals		7	224	24-46	.52	8-13	.61	12-19	.63	2	21	23	3.3	18	35	6	0	9	68	9.7

Games played: 7 Minutes/game: 32.0 Points/game: 9.7 FG Pct: 52.2 Rebounds/game: 3.3 Assists/game: 5.0 Turnovers/game: 0.9 Assist/turnover ratio: 5.8 Steals/game: 1.3

CEASAR**DEJESUS**

6-2 | 190 | r-sophomore | guard west new york, n.j. | mt. zion prep (md.)



2018-19 HIGHS

7	vs. Saint Joe's (11/16/18)
3	2x, last vs. Saint Joe's (11/16/18)
4	FAU (11/11/18)
2	FAU (11/11/18)
3	2x, last vs. Saint Joe's (11/16/18)
5	2x, last vs. Saint Joe's (11/16/18)
1	2x, last vs. Saint Joe's (11/16/18)
2	2x, last vs. Saint Joe's (11/16/18)
	<u>-</u>
1	Rider (11/6/18)
	4 2 3 5 1

CAREER HIGHS

Points	16	Mercer (11/10/17)
Rebounds	6	at Stetson (12/19/17)
Assists	4	3x, last FAU (11/11/18)
Steals	3	2x, last Temple (1/7/18)
Blocks		
FG made	6 2x, las	st vs. Nebraska (11/23/17)
FG attempts	13	at ECU (12/31/17)
3FG made	3	at ECU (12/31/17)
3FG attempts	5	at ECU (12/31/17)
FT made	5	4x, last Houston (2/3/18)
FT attempts	7	Mercer (11/10/17)

MISCELLANEOUS GAME STATS

Led team in scoring	4
Led team in rebounds	1
Led team in assists	6
Double Figure Points	10
Double Figure Rebounds	
Double-Doubles	
20-Point Games	
30-Point Games	
3+ Three Pointers	1
5+ Assists	
3+ Steals	2
3+ Blocks	

KNIGHT NOTES

2018-19

- Saint Joe's 11/16: Scored seven points with three rebounds
- FAU 11/11: Had five points, four assists and two steals
- Rider 11/6: Scored six points in 15 minutes off the bench

- Played in and started all 32 games as a redshirt freshman, the most games started by a UCF freshman in program history.
- Named The American Rookie of the Week three times.
- Fifth on the team with 8.6 points per game.
- Also averaged 2.3 rebounds and was fourth on the team with 1.8 assists per game.
- Scored in double figures 10 times, leading the team in scoring in four games.
- Was fourth on the team with 24 steals, recording three steals in a game twice.
- Was 12th in The American with a .742 free throw percentage and improved that to second during league play with an .872 mark.
- UConn (1/10): Led the Knights with 13 points.
- Temple (1/7): Had 13 points and a season high three steals.
- Memphis (1/3): Scored 14 points on 4-of-9 shooting.
- ECU (12/31): Scored 15 points in the road win.
- Nebraska (11/23): Had 15 points on 6-of-10 shoot in win.
- Mercer (11/10): Led UCF with a season high 16 points and three steals in collegiate debut.

GAME-BY-GAME

				Total		3-Point	I	Free th	rows I		Rebou	nde	1							
													- 1							
Opponent	Date	gs	min	fg-fga	pct	3fg-fga	pct	ft-fta	pct	off	def	tot	avg	pf	а	t/o	blk	stl	pts	avg
RIDER	11/06/		15	3-5	.60	0-1	.00	0-1	.00	- 1	- 1	2	2.0	- 1	1	1	0	1	6	6.0
FLA. ATLANTIC	11/11/		20	2-3	.66	1-2	.50	0-0	.00	0	2	2	2.0	- 1	4	1	0	2	5	5.5
vs Cal St. Fullerton	11/15/		24	1-4	.25	0-1	.00	0-0	.00	0	3	3	2.3	- 1	0	1	0	0	2	4.3
vs Saint Joseph's	11/16/		20	3-5	.60	1-2	.50	0-0	.00	2	1	3	2.5	- 1	1	1	0	0	7	5.0
vs Western Ky.	11/18/		17	2-3	.66	0-0	.00	0-0	.00	0	2	2	2.4	0	2	2	0	1	4	4.8
ALABAMA	11/29/		8	0-0	.00	0-0	.00	0-0	.00	0	0	0	2.0	0	0	0	0	0	0	4.0
Totals		0	104	11-20	.55	2-6	.33	0-1	.00	3	9	12	2.0	4	8	6	0	4	24	4.0

Minutes/game: 17.3 Points/game: 4.0 FG Pct: 55.0 3FG Pct: 33.3

Rebounds/game: 2.0 Assists/game: 1.3 Turnovers/game: 1.0 Assist/turnover ratio: 1.3 Steals/game: 0.7

DAYONGRIFFIN

6-4 | 210 | r-senior | guard st. petersburg, fla. | st. petersburg hs



2018-19 HIGHS

5	Rider (11/6/18)
2	Rider (11/6/18)
2	2x, last Alabama (11/29/18)
1	Rider (11/6/18)
2	2x, last NKU (11/24/18)
4	3x, last Alabama (11/29/18)
1	2x, last Alabama (11/29/18)
3	2x, last Alabama (11/29/18)
	2 2 1 2 4 1

CAREER HIGHS

Points	29	vs. ETSU (3/28/16)
Rebounds	8	UConn (1/31/18)
Assists	6	Rice (2/27/16)
Steals	4	3x, last vs. ETSU (3/28/16)
Blocks	2	4x, last SC State (12/21/17)
FG made	12	vs. ETSU (3/28/16)
FG attempts	20	vs. ETSU (3/28/16)
3FG made	7	Charlotte (1/9/16)
3FG attempts	10	2x, last at Tulsa (2/21/18)
FT made	6	Mercer (11/10/17)
FT attempts	9	Mercer (11/10/17)

MISCELLANEOUS GAME STATS

Led team in scoring	8
Led team in rebounds	3
Led team in assists	4
Double Figure Points	34
Double Figure Rebounds	
Double-Doubles	
20-Point Games	3
30-Point Games	
3+ Three Pointers	15
5+ Assists	3
3+ Steals	8
3+ Blocks	

KNIGHT NOTES

2018-19

- NKU 11/24: Scored four points on 2-of-4 from the field after missing four games
- Rider 11/6: Scored five points on 2-of-4 shooting in 20 minutes off the bench

- Played in all 32 games, starting four in first season on the court for the Knights.
- Fourth on the team with 8.7 points per game.
- Also averaged 4.1 rebounds per game, dished out 38 assists and picked up 26 steals.
- Led the Knights with 56 three-pointers.
- Made a three in 26 out of 32 games, recording multiple three-pointers 19 times.
- Scored in double figures in 16 games during the season.
- First UCF player to score in double figures in first three games as a Knight since 2000-01.
- UConn (1/31): Grabbed a career high eight rebounds to go with 12 points and two threes.
- Wichita (1/25): Led UCF with 15 points on three 3-pointers.
- Temple (1/7): Led the Knights with 15 points on 3-of-5 from beyond the arc.
- Mercer (11/10): Led the Knights with 16 points in debut as a Knight.

GAME-BY-GAME

0	D-1-		:_	Total		3-Point		Free th			Rebou			- 6		4/-	L II.	-41		
Opponent	Date	gs	min	fg-fga	pct	3fg-fga	pct	ft-fta	pct	off	def	tot	avg	ρı	d	t/o	blk	stl	pts	avg
RIDER	11/06/		20	2-4	.50	1-3	.33	0-0	.00	1	- 1	2	2.0	2	1	1	0	1	5	5.0
NORTHERN KY.	11/24/		13	2-4	.50	0-1	.00	0-0	.00	0	- 1	1	1.5	0	2	0	0	0	4	4.5
ALABAMA	11/29/		15	1-4	.25	1-3	.33	0-0	.00	0	- 1	1	1.3	0	2	0	0	0	3	4.0
Totals		0	48	5-12	.41	2-7	.28	0-0	.00	1	3	4	1.3	2	5	1	0	1	12	4.0
Games played: 3 Minutes/game: 16.0 Points/game: 4.0 FG Pct: 41.7 3FG Pct: 28.6		Rebounds/game: 1.3 Assists/game: 1.7 Turnovers/game: 0.3 Assist/turnover ratio: 5.0 Steals/game: 0.3																		

AUBREY DAWKINS

6-6 | 205 | r-junior | guard durham, n.c. | new hampton prep (n.h.)



2018-19 HIGHS

Points	21	vs. WKU (11/18/18)
Rebounds	10	Rider (11/6/18)
Assists	4	vs. WKU (11/18/18)
Steals	2	3x, last Alabama (11/29/18)
Blocks	2	Rider (11/6/18)
FG made	8	vs. WKU (11/18/18)
FG attempts	16	FAU (11/11/18)
3FG made	5	vs. WKU (11/18/18)
3FG attempts	9	vs. WKU (11/18/18)
FT made	10	Alabama (11/29/18)
FT attempts	10	Alabama (11/29/18)

CAREER HIGHS

Points	31	Rutgers (3/7/15)
Rebounds	10	Rider (11/6/18)
Assists	4	vs. WKU (11/18/18)
Steals	2	6x, last Alabama (11/29/18)
Blocks	2	2x, last Rider (11/6/18)
FG made	10	Rutgers (3/7/15)
FG attempts	16	FAU (11/11/18)
3FG made	8	Rutgers (3/7/15)
3FG attempts	11	Rutgers (3/7/15)
FT made	10	Alabama (11/29/18)
FT attempts	10	Alabama (11/29/18)

MISCELLANEOUS GAME STATS

Led team in scoring	6
Led team in rebounds	3
Led team in assists	1
Double Figure Points	25
Double Figure Rebounds	1
Double-Doubles	1
20-Point Games	4
30-Point Games	1
3+ Three Pointers	11
5+ Assists	
3+ Steals	
3+ Blocks	

KNIGHT NOTES

2018-19

- Has scored in double figures in all seven games this season, the first Knight to score in double figures in his first seven games at UCF in the program's D1 era.
- Alabama 11/29: Scored 16 points on a career-high 10 free throws made
- NKU 11/24: Scored 12 points on 5-of-9 shooting and had five rebounds
- Named American Athletic Conference Player of the Week (Nov. 19)
- Named Myrtle Beach Invitational MVP
- WKU 11/18: Led UCF with 21 points on five three-pointers
- Saint Joe's 11/16: Had 13 on two threes with six rebounds
- Fullerton 11/15: Scored 13 points
- FAU 11/11: Scored 16 points for second straight game
- Rider 11/6: Recorded first career double-double with 16 points and a career high 10 rebounds

2016-18 at UCF

- Sat out the 2016-17 season due to NCAA transfer rules
- Missed all of the 2017-18 season after suffering shoulder injury during preseason

2014-16 at MICHIGAN

- As a sophomore, played in all 36 games with nine starts, averaging 15.8 minutes per game.
- Averaged 6.5 points and 2.5 rebounds in 2015-16.
- Scored in double figures 10 times with a season-best 19 points against Youngstown State (12/19).
- Named Michigan's "Sixth Man of the Year", producing five double-digit performance off the bench.
- Shot 50 percent from the field and 44 percent from behind the arc.
- As a freshman, played in 30 games with 13 starts, averaging 7.0 points and 20.7 minutes of action.
- Recorded eight double figure scoring games, inlcuding three 20-point performances.
- Scored a career-best 31 points against Rutgers (3/7).

GAME-BY-GAME

				Tota		3-Point	ters	Free th	rows		Rebou	ınds								
Opponent	Date	gs	m in	fg-fga	pct	3fg-fga	pct	ft-fta	pct	off	def	tot	avg	pf	а	t/o	blk	stl	pts	avg
RIDER	11/06/	*	31	5-14	.35	1-8	.12	5-7	.71	1	9	10	10.0	2	0	3	2	2	16	16.0
FLA. ATLANTIC	11/11/	*	31	6-16	.37	1-6	.16	3-3	1.00	2	3	5	7.5	2	1	1	0	0	16	16.0
vs Cal St. Fullerton	11/15/	*	32	6-12	.50	1-6	.16	0-0	.00	1	3	4	6.3	2	0	2	0	2	13	15.0
vs Saint Joseph's	11/16/	*	34	5-11	.45	2-6	.33	1-2	.50	0	6	6	6.3	2	0	1	0	1	13	14.5
vs Western Ky.	11/18/	*	38	8-13	.61	5-9	.55	0-0	.00	0	4	4	5.8	3	4	0	0	0	21	15.8
NORTHERN KY.	11/24/	*	34	5-9	.55	2-5	.40	0-0	.00	0	5	5	5.7	3	1	4	1	0	12	15.2
ALABAMA	11/29/	*	36	3-10	.30	0-4	.00	10-10	1.00	0	2	2	5.1	1	3	1	1	2	16	15.3
Totals		7	236	38-85	.44	12-44	.27	19-22	.86	4	32	36	5.1	15	9	12	4	7	107	15.3

Games played: 7 Minutes/game: 33.7 Points/game: 15.3 FG Pct: 44.7 3FG Pct: 27.3 FT Pct: 86.4

Rebounds/game: 5.1 Assists/game: 1.3 Turnovers/game: 1.7 Assist/turnover ratio: 0.8 Steals/game: 1.0 Blocks/game: 0.6

FRANK**BERTZ**

6-5 | 180 | junior | guard hesperia, calif. | sultana hs



KNIGHT NOTES

2018-19

- WKU 11/18: Scored 11 points on three three-pointers
- Saint Joe's 11/16: Scored 10 points on two three-pointers
- Rider 11/6: Made UCF debut

Prior to UCF

- A two-year starter at East Los Angeles College
- As a sophomore, shot 79-of-166 (48%) from three-point range
- Also averaged 13.2 points and 3.6 rebounds per game, while shooting 88 percent from the free throw line
- Led ELAC to a 24-6 overall record and a 9-1 league mark
- His squad won the South Coast Conference Championship
- Earned First Team All-Conference honors

2018-19 HIGHS

Points	11	WKU (11/18/18)
Rebounds	5	Fullerton (11/15/18)
Assists	2	Saint Joe's (11/16/18)
Steals	2	Saint Joe's (11/16/18)
Blocks		
FG made	4	Saint Joe's (11/16/18)
FG attempts	9	WKU (11/18/18)
3FG made	3	WKU (11/18/18)
3FG attempts	7	WKU (11/18/18)
FT made	2	2x, last WKU (11/18/18)
FT attempts	2	2x, last WKU (11/18/18)

CAREER HIGHS

Points	11	WKU (11/18/18)
Rebounds	5	Fullerton (11/15/18)
Assists	2	Saint Joe's (11/16/18)
Steals	2	Saint Joe's (11/16/18)
Blocks		· · · · · ·
FG made	4	Saint Joe's (11/16/18)
FG attempts	9	WKU (11/18/18)
3FG made	3	WKU (11/18/18)
3FG attempts	7	WKU (11/18/18)
FT made	2	2x, last WKU (11/18/18)
FT attempts	2	2x. last WKU (11/18/18)

MISCELLANEOUS GAME STATS

Led team in scoring	
Led team in rebounds	
Led team in assists	
Double Figure Points	2
Double Figure Rebounds	
Double-Doubles	
20-Point Games	
30-Point Games	
3+ Three Pointers	1
5+ Assists	
3+ Steals	
3+ Blocks	


GAME-BY-GAME

#20 Bertz,Frank Opponent RIDER FLA. ATLANTIC vs Cal St. Fullerton vs Saint Joseph's 0 0.0 2 1 0 0 0 U U.U 3 1.5 2 0 2 0 1 2 1.0 0 0.7 4 3.0 0 2 0 0 2 10 3.0 3 3.0 1 1 1 0 1 1 14.6 4 3.2 0 0 0 0 0 0 0 3 4.3 10 11 20 18 14 .00 0-1 .00 0-3 .00 0-1 .66 2-4 .33 3-7 .25 1-3 .00 0-0 .00 2-2 .00 0-0 .50 0-0 .42 2-2 .33 0-1 1.00 11/11/ 11/15/ 11/16/ 4-6 vs Western Ky. NORTHERN KY. 3-9 1-4 11/18/ 1.00 ALABAMA Totals 11/29/

Games played: 7 Minutes/game: 11.4 Points/game: 4.1 Rebounds/game: 2.9 Assists/game: 0.6 Turnovers/game: 0.6

CHADBROWN

6-9 | 245 | senior | forward deltona, fla. | deltona hs



Points	8	2x, last Alabama (11/29/18)
Rebounds	8	Alabama (11/29/18)
Assists	2	vs. Fullerton (11/15/18)
Steals	2	Alabama (11/29/18)
Blocks	3	NKU (11/24/18)
FG made	3	4x, last Alabama (11/29/18)
FG attempts	7	vs. Saint Joe's (11/16/18)
3FG made		· · · · · · ·
3FG attempts		
FT made	2	2x, last Alabama (11/29/18)
FT attempts	8	Alabama (11/29/18)

CAREER HIGHS

Points Rebounds	13	2x, last at USF (1/20/18) 3x, last vs. ECU (3/8/18)
	10	
Assists		st vs. Fullerton (11/15/18)
Steals	3	vs. ECU (3/8/18)
Blocks	5	G-WU (11/15/17)
FG made	6	at USF (1/20/18)
FG attempts	8	2x, last at USF (1/20/18)
3FG made	-	
3FG attempts	-	
FT made	8 2x, las	st vs. St. John's (11/26/17)
FT attempts	13	vs. St. John's (11/26/17)

MISCELLANEOUS GAME STATS

Led team in scoring	1
Led team in rebounds	10
Led team in assists	1
Double Figure Points	9
Double Figure Rebounds	3
Double-Doubles	2
20-Point Games	
30-Point Games	
3+ Three Pointers	
5+ Assists	
3+ Steals	1
3+ Blocks	7

KNIGHT NOTES

2018-19

- Ranks second in The American with 1.6 blocked shots in just 18.6 minutes per game
- Alabama 11/29: Scored eight points and led the Knights with eight rebounds
- NKU 11/24: Totaled season highs of three blocks and seven rebounds
- WKU 11/18: Had six points on 3-of-3 from the field with five rebounds
- Fullerton 11/15: Scored eight points, with five boards and two blocks

2017-18

- Played in all 32 games, starting 15 times.
- Averaged 5.2 points and was third on the team with 4.6 rebounds per game.
- Led the Knights with 34 blocked shots, ranking eighth in the league with 1.1 blocks per game.
- Was 11th in the league with 1.8 offensive rebounds per game during conference games.
- ECU (3/8): Had eight points and tied a career high with 10 boards.
- Memphis (2/11): Had seven points, eight rebounds and three blocks.
- USF (1/20): Matched career highs with 13 points and 10 rebounds.
- St. John's (11/26): Led the Knights in scoring for the first time with 12 points
- Gardner-Webb (11/15): Scored 10 points, had a career high 10 rebounds and blocked a career best five shots for first career double-double.

GAME-BY-GAME


				Tota	al	3-Point	ers	Free th	rows	F	Rebou	ınds	1							
Opponent	Date	gs	m in	fg-fga	pct	3fg-fga	pct	ft-fta	pct	off	def	tot	avg	pf	а	t/o	blk	stl	pts	avg
RIDER	11/06/		14	1-1	1.00	0-0	.00	0-0	.00	0	2	2	2.0	5	0	0	2	0	2	2.0
FLA. ATLANTIC	11/11/		19	1-2	.50	0-0	.00	1-2	.50	3	2	5	3.5	0	0	0	2	1	3	2.5
vs Cal St. Fullerton	11/15/		20	3-5	.60	0-0	.00	2-2	1.00	2	3	5	4.0	2	2	0	2	0	8	4.3
vs Saint Joseph's	11/16/		16	3-7	.42	0-0	.00	0-0	.00	2	2	4	4.0	1	1	1	0	0	6	4.8
vs Western Ky.	11/18/		13	3-3	1.00	0-0	.00	0-0	.00	1	4	5	4.2	4	0	1	1	0	6	5.0
NORTHERN KY.	11/24/		21	2-4	.50	0-0	.00	1-1	1.00	0	7	7	4.7	1	0	0	3	0	5	5.0
ALABAMA	11/29/		27	3-4	.75	0-0	.00	2-8	.25	1	7	8	5.1	1	0	0	1	2	8	5.4
Totals		0	130	16-26	.61	0-0	.00	6-13	.46	9	27	36	5.1	14	3	2	11	3	38	5.4

Games played: 7 Minutes/game: 18.6 Points/game: 5.4

Rebounds/game: 5.1 Assists/game: 0.4 Turnovers/game: 0.3 Assist/turnover ratio: 1.5 Steals/game: 0.4 Blocks/game: 1.6

CHANCEMCSPADDEN

6-4 | 185 | r-junior | guard winter haven, fla. | winter haven hs



KNIGHT NOTES

2018-19

- NKU 11/24: Played a season high 12 minutes, grabbing four rebounds
- FAU 11/11: Knocked down one three-pointer
- Rider 11/6: Scored two points in eight minutes off the bench

2017-18

- Played in 18 games, starting three, missing 14 contests due to injury.
- Averaged 5.3 points and 2.9 rebounds per game.
- Added 10 assists and 13 steals.
- SC State (12/21): Scored 10 points, with four rebounds, three assists, two blocks and three steals.
- William & Mary (11/18): Led UCF with 18 points, five rebounds and four assists.
- Gardner-Webb (11/15): Grabbed a career high eight rebounds to go with nine points.
- Mercer (11/10): Scored 13 points in first game back after season-long knee injury.

2018-19 HIGHS

Points	3	FAU (11/11/18)
Rebounds	4	NKU (11/24/18)
Assists	1	2x, last NKU (11/24/18)
Steals	1	vs. Fullerton (11/15/18)
Blocks		
FG made	1	2x, last FAU (11/11/18)
FG attempts	3	Rider (11/6/18)
3FG made	1	FAU (11/11/18)
3FG attempts	2	Rider (11/6/18)
FT made		<u>-</u>
FT attempts	2	vs. Fullerton (11/15/18)

CAREER HIGHS

Points	21	at Stetson (12/2/15)
Rebounds	8	G-WU (11/15/17)
Assists	7	Houston (2/24/16)
Steals	5	Illinois-Chicago (12/5/15)
Blocks	2	SC State (12/21/17)
FG made	7	2x, last W&M (11/18/17)
FG attempts	12	Houston (2/24/16)
3FG made	3	at Stetson (12/2/15)
3FG attempts	6	at Stetson (12/2/15)
FT made	7	at USF (1/20/16)
FT attempts	8	2x, last G-WU (11/15/17)

MISCELLANEOUS GAME STATS

Led team in scoring	2
Led team in rebounds	2
Led team in assists	4
Double Figure Points	10
Double Figure Rebounds	
Double-Doubles	
20-Point Games	1
30-Point Games	
3+ Three Pointers	1
5+ Assists	3
3+ Steals	2
3+ Blocks	

GAME-BY-GAME

				Tota	al	3-Poin	ters	Free th	rows	F	Rebou	ınds								
Opponent	Date	gs	min	fg-fga	pct	3fg-fga	pct	ft-fta	pct	off	def	tot	avg	pf	а	t/o	blk	stl	pts	avg
RIDER	11/06/		8	1-3	.33	0-2	.00	0-1	.00	0	2	2	2.0	0	0	1	0	0	2	2.0
FLA. ATLANTIC	11/11/		11	1-1	1.00	1-1	1.00	0-1	.00	1	0	- 1	1.5	2	0	1	0	0	3	2.5
vs Cal St. Fullerton	11/15/		2	0-0	.00	0-0	.00	0-2	.00	1	1	2	1.7	0	1	0	0	1	0	1.7
vs Saint Joseph's	11/16/		3	0-0	.00	0-0	.00	0-0	.00	0	1	1	1.5	0	0	0	0	0	0	1.3
NORTHERN KY.	11/24/		12	0-1	.00	0-0	.00	0-0	.00	1	3	4	2.0	2	1	0	0	0	0	1.0
Totals		0	36	2-5	.40	1-3	.33	0-4	.00	3	7	10	2.0	4	2	2	0	1	5	1.0

Games played: 5 Minutes/game: 7.2 Points/game: 1.0 FG Pct: 40.0 3FG Pct: 33.3 FT Pct: 0.0

Rebounds/game: 2.0 Assists/game: 0.4 Turnovers/game: 0.4 Assist/turnover ratio: 1.0 Steals/game: 0.2

TACKOFALL

7-6 | 310 | senior | center dakar, senegal | liberty christian prep



2018-19 HIGHS

Points	20	NKU (11/24/18)
Rebounds	10	vs. Fullerton (11/15/18)
Assists	2	2x, last vs. WKU (11/18/18)
Steals	1	vs. Saint Joe's (11/16/18)
Blocks	5	Rider (11/6/18)
FG made	7	NKU (11/24/18)
FG attempts	8	4x, last Alabama (11/29/18)
3FG made		<u></u>
3FG attempts		
FT made	6	NKU (11/24/18)
FT attempts	15	NKU (11/24/18)

CAREER HIGHS

Points	31	Miami (OH) (12/18/16)
Rebounds	17	Penn (12/12/16)
Assists	3	Md. ES (12/10/16)
Steals	2	Penn (12/12/16)
Blocks	6	2x, last vs. TCU (3/28/17)
FG made	13	vs. Miss State (11/17/16)
FG attempts	17	vs. Miss State (11/17/16)
3FG made	-	
3FG attempts	1	ECU (1/3/17)
FT made	9	Miami (OH) (12/18/16)
FT attempts	15	NKU (11/24/18)

MISCELLANEOUS GAME STATS

Led team in scoring	18
Led team in rebounds	41
Led team in assists	
Double Figure Points	43
Double Figure Rebounds	25
Double-Doubles	19
20-Point Games	6
30-Point Games	1
3+ Three Pointers	
5+ Assists	
3+ Steals	
3+ Blocks	38

KNIGHT NOTES

2018-19

- Second in the nation with an 77.8 field goal percentage
- Also leads The American with 2.7 blocked shots per game and leads UCF with 7.0 rpg
- Now has 685 career rebounds and is tied for sixth all-time in UCF history.
- His rebound average of 7.7 boards per game is the seventh best in UCF history.
- With 214 career blocks, he is second all-time at UCF and needs 14 to be the all-time leader.
- NKU 11/24: Had a season high 20 points to go with nine rebounds
- Named to Myrtle Beach Invitational All-Tournament Team
- WKU 11/18: Scored 13 points with six rebounds
- Saint Joe's 11/16: Scored 12 points on 6-of-8 shooting with nine rebounds and four blocks
- Fullerton 11/15: Scored 12 points and had 10 rebounds for first double-double of the season
- Named Preseason Second Team All-Conference by The American
- Also named to the Kareem Abdul-Jabbar Award Preseason Watch List

2017-18

- Shot .736 from the field (343-466), setting a new UCF single-season record.
- Played in 16 games, starting 15 and missing 16 contests due to injury.
- Was third on the team with 11.3 points per game and second with 7.3 rebounds per outing.
- Also second on the team with 31 blocked shots.
- Twice named to The American's Weekly Honor Roll.

GAME-BY-GAME

				Tota	al	3-Point	ers	Free th	rows		Rebou	ınds								
Opponent	Date	gs	min	fg-fga	pct	3fg-fga	pct	ft-fta	pct	off	def	tot	avg	pf	а	t/o	blk	stl	pts	avg
RIDER	11/06/	*	17	2-2	1.00	0-0	.00	0-2	.00	0	6	6	6.0	4	0	1	5	0	4	4.0
FLA. ATLANTIC	11/11/	*	23	4-4	1.00	0-0	.00	1-4	.25	1	6	7	6.5	3	1	3	0	0	9	6.5
vs Cal St. Fullerton	11/15/	*	20	5-7	.71	0-0	.00	2-4	.50	2	8	10	7.7	4	2	1	3	0	12	8.3
vs Saint Joseph's	11/16/	*	21	6-8	.75	0-0	.00	0-0	.00	3	6	9	8.0	1	1	3	4	1	12	9.3
vs Western Ky.	11/18/	*	25	6-8	.75	0-0	.00	1-9	.11	2	4	6	7.6	3	2	2	2	0	13	10.0
NORTHERN KY.	11/24/	*	23	7-8	.87	0-0	.00	6-15	.40	3	6	9	7.8	3	0	1	1	0	20	11.7
ALABAMA	11/29/	*	19	5-8	.62	0-0	.00	0-3	.00	2	0	2	7.0	4	0	2	4	0	10	11.4
Totals		7	148	35-45	.77	0-0	.00	10-37	.27	13	36	49	7.0	22	6	13	19	1	80	11.4

Games played: 7 Minutes/game: 21.1 Points/game: 11.4 FG Pct: 77.8 FT Pct: 27.0

Rebounds/game: 7.0 Assists/game: 0.9 Turnovers/game: 1.9 Assist/turnover ratio: 0.5 Steals/game: 0.1

COLLINSMITH

6-11 | 245 | r-sophomore | forward jacksonville, fla. | the bolles school



2018-19 HIGHS

Points	14	Rider (11/6/18)
Rebounds	13	Rider (11/6/18)
Assists	3	2x, last FAU (11/11/18)
Steals	1	vs. Saint Joe's (11/16/18)
Blocks	1	Rider (11/6/18)
FG made	4	2x, last vs. Fullerton (11/15/18)
FG attempts	11	vs. Fullerton (11/15/18)
3FG made	1	NKU (11/24/18)
3FG attempts	2	vs. Fullerton (11/15/18)
FT made	6	Rider (11/6/18)
FT attempts	15	Rider (11/6/18)

CAREER HIGHS

Points	22	USF (12/3/16)
Rebounds	13	Rider (11/6/18)
Assists	3	2x, last (11/11/18)
Steals	4	USF (12/3/16)
Blocks	4	Penn State (11/26/16)
FG made	8	USF (12/3/16)
FG attempts	13	USF (12/3/16)
3FG made	2	2x, last at St. Joe's (12/30/16)
3FG attempts	3	2x, last at UIC (3/20/17)
FT made	6	Rider (11/6/18)
FT attempts	15	Rider (11/6/18)

MISCELLANEOUS GAME STATS

Led team in scoring	1
Led team in rebounds	6
Led team in assists	
Double Figure Points	8
Double Figure Rebounds	3
Double-Doubles	2
20-Point Games	1
30-Point Games	
3+ Three Pointers	
5+ Assists	
3+ Steals	1
3+ Blocks	4

KNIGHT NOTES

2018-19

- Second on the team with 6.6 rebounds per game
- NKU 11/24: Had seven points and tied for the team lead with nine rebounds
- WKU 11/18: Led the Knights with eight rebounds
- FAU 11/11: Struggled through foul trouble
- Rider 11/6: Recorded second career double-double with 14 points and a career high 13 rebounds 2017-18
- Sat out due to NCAA transfer rules

2016-17 at GW

- Started 17 of 34 games as a freshman at George Washington
- Ranked third on the team in rebounds with 4.4 per game
- Was second on the team in blocked shots with 29
- Scored in double figures in six games
- Recorded first career double-double with 12 points and a career-high 11 rebounds against Saint Joseph's (12/30)
- Scored career-high of 22 points on 8-of-13 shooting against South Florida (12/3)
- Also hit the game-winning three-pointer with 3.5 seconds left against the Bulls

GAME-BY-GAME

				Tota		3-Poin	ters	Free thr	OWS	F	Rebou	ınds								
Opponent	Date	gs	m in	fg-fga	pct	3fg-fga	pct	ft-fta	pct	off	def	tot	avg	pf	а	t/o	blk	stl	pts	avg
RIDER	11/06/	*	30	4-10	.40	0-1	.00	6-15	.40	6	7	13	13.0	3	3	1	1	0	14	14.0
FLA. ATLANTIC	11/11/	*	21	2-5	.40	0-1	.00	0-2	.00	1	1	2	7.5	5	3	3	0	0	4	9.0
vs Cal St. Fullerton	11/15/	*	27	4-11	.36	0-2	.00	4-7	.57	2	3	5	6.7	4	1	4	0	0	12	10.0
vs Saint Joseph's	11/16/	*	15	1-3	.33	0-0	.00	0-0	.00	1	2	3	5.8	2	1	2	0	1	2	8.0
vs Western Ky.	11/18/	*	17	1-3	.33	0-0	.00	0-0	.00	2	6	8	6.2	4	0	2	0	0	2	6.8
NORTHERN KY.	11/24/	*	23	2-6	.33	1-1	1.00	2-4	.50	2	7	9	6.7	3	2	2	0	0	7	6.8
ALABAMA	11/29/	*	19	0-2	.00	0-1	.00	1-2	.50	0	6	6	6.6	2	1	1	0	0	1	6.0
Totals		7	152	14-40	.35	1-6	.16	13-30	.43	14	32	46	6.6	23	11	15	1	1	42	6.0

Games played: 7 Minutes/game: 21.7 Points/game: 6.0 3FG Pct: 16.7 FT Pct: 43.3

Rebounds/game: 6.6 Assists/game: 1.6 Turnovers/game: 2.1 Assist/turnover ratio: 0.7 Steals/game: 0.1 Blocks/game: 0.1

OVERALL STATISTICS

Orlando's Hometown Team Statistics UCF Combined Team Statistics (as of Nov 29, 2018) All games

RECORD:	OVERALL	HOME	AWAY	NEUTRAL
ALL GAMES	6-1	3-1	0-0	3-0
CONFERENCE	0-0	0-0	0-0	0-0
NON-CONFERENCE	6-1	3-1	0-0	3-0

				Total		3-Poir	nt	F-Thro	W	F	Rebou	ınds									
##	Player	gp-gs	min avg	fg-fga	fg%	3fg-fga	3fg%	ft-fta	ft%	off	def	tot	avg	pf	dq	а	to	blk	stl	pts	avg
01	Taylor,B.J.	7-7	241 34.4	30-76	.39	12-27	.44	45-59	.76	3	11	14	2.0	11	0	17	11	0	6	117	16.7
15	Dawkins, Aubrey	7-7	236 33.7	38-85	.44	12-44	.27	19-22	.86	4	32	36	5.1	15	0	9	12	4	7	107	15.3
24	Fall,Tacko	7-7	148 21.1	35-45	.77	0-0	.00	10-37	.27	13	36	49	7.0	22	0	6	13	19	1	80	11.4
02	Allen,Terrell	7-7	224 32.0	24-46	.52	8-13	.61	12-19	.63	2	21	23	3.3	18	0	35	6	0	9	68	9.7
35	Smith,Collin	7-7	152 21.7	14-40	.35	1-6	.16	13-30	.43	14	32	46	6.6	23	1	11	15	1	1	42	6.0
21	Brown,Chad	7-0	130 18.6	16-26	.61	0-0	.00	6-13	.46	9	27	36	5.1	14	1	3	2	11	3	38	5.4
20	Bertz,Frank	7-0	80 11.4	9-28	.32	7-21	.33	4-5	.80	5	15	20	2.9	6	0	4	4	0	5	29	4.1
04	DeJesus,Ceasar	6-0	104 17.3	11-20	.55	2-6	.33	0-1	.00	3	9	12	2.0	4	0	8	6	0	4	24	4.0
10	Griffin,Dayon	3-0	48 16.0	5-12	.41	2-7	.28	0-0	.00	1	3	4	1.3	2	0	5	1	0	1	12	4.0
22	McSpadden,Chanc	5-0	36 7.2	2-5	.40	1-3	.33	0-4	.00	3	7	10	2.0	4	0	2	2	0	1	5	1.0
	Team									16	20	36					5				
	Total	7	1399	184-383	.48	45-127	.35	109-190	.57	73	213	286	40.9	119	2	100	77	35	38	522	74.6
	Opponents	7	1396	161-426	.37	49-160	.30	67-125	.53	88	172	260	37.1	164	-	96	88	21	36	438	62.6

Opponents	7	1396	161-426 .37 49-160	.30 67-125	.53	88 172 260 37.1 164	-	96	88 21 36 4	38 62.6
TEAM STATISTICS		UCF	OPP_	Date	0	pponent			Score	Att.

TEAM STATISTICS	UCF	OPP
SCORING	522	438
Points per game	74.6	62.6
Scoring margin	+12.0	-
FIELD GOALS-ATT	184-383	161-426
Field goal pct	.480	.378
3 POINT FG-ATT	45-127	49-160
3-point FG pct	.354	.306
3-pt FG made per gam	6.4	7.0
FREE THROWS-ATT	109-190	67-125
Free throw pct	.574	.536
F-Throws made per ga	15.6	9.6
REBOUNDS	286	260
Rebounds per game	40.9	37.1
Rebounding margin	+3.7	-
ASSISTS	100	96
Assists per game	14.3	13.7
TURNOVERS	77	88
Turnovers per game	11.0	12.6
Turnover margin	+1.6	-
Assist/turnover ratio	1.3	1.1
STEALS	38	36
Steals per game	5.4	5.1
BLOCKS	35	21
Blocks per game	5.0	3.0
ATTENDANCE	16997	5385
Home games-Avg/Gam	4-4249	0-0
Neutral site-Avg/Game	-	3-1795

Score by Periods	1st	2nd	Totals
UCF	243	279	522
Opponents	206	232	438

ponent	Score	<u>Att.</u>
DER w	84-70	4870
A. ATLANTIC L	79-80	4304
Cal St. Fullerton w	68-52	1317
Saint Joseph's w	77-57	1050
Western Ky. w	78-62	3018
ORTHERN KY. w	66-53	3374
ABAMA w	70-64	4449
	DER W A. ATLANTIC L Cal St. Fullerton W Saint Joseph's W Western Ky. W DRTHERN KY. W	DER W 84-70 A. ATLANTIC L 79-80 Cal St. Fullerton W 68-52 Saint Joseph's W 77-57 Western Ky. W 78-62 DRTHERN KY. W 66-53

^{* =} Conference game

GAME-BY-GAME STATISTICS

Orlando's Hometown Team Statistics UCF Team Game-by-Game (as of Nov 29, 2018) All games

TEAM STATISTICS

				Tota		3-Point	ers	Free thr	ows		Reboi	unds						
Opponent	Date	Score		fg-fga	pct	3fg-fga	pct	ft-fta	pct	off	def	tot avg	pf	а	t/o	blk	stl	pts avg
RIDER	11/06/	84-70	W	27-59	.45	5-22	.22	25-45	.55	12	35	47 47.0	22	14	11	10	5	84 84.0
FLA. ATLANTIC	11/11/	79-80	L	28-56	.50	6-20	.30	17-26	.65	12	26	38 42.5	19	14	13	2	5	79 81.5
vs Cal St. Fullerton	11/15/	68-52	W	26-60	.43	4-15	.26	12-19	.63	13	32	45 43.3	17	12	11	5	7	68 77.0
vs Saint Joseph's	11/16/	77-57	W	32-58	.55	10-21	.47	3-4	.75	11	29	40 42.5	13	14	13	4	8	77 77.0
vs Western Ky.	11/18/	78-62	W	28-55	.50	10-20	.50	12-24	.50	11	25	36 41.2	17	20	11	3	7	78 77.2
NORTHERN KY.	11/24/	66-53	W	22-50	.44	5-14	.35	17-36	.47	10	41	51 42.8	17	14	9	5	1	66 75.3
ALABAMA	11/29/	70-64	W	21-45	.46	5-15	.33	23-36	.63	4	25	29 40.9	14	12	9	6	5	70 74.6
UCF		522		184-383	.480	45-127	.354	109-190	.574	73	213	286 40.9	119	100	77	35	38	522 74.6
Opponents		438		161-426	.378	49-160	.306	67-125	.536	88	172	260 37.1	164	96	88	21	36	438 62.6

Games played: 7 Points/game: 74.6 FG Pct: 48.0 3FG Pct: 35.4 FT Pct: 57.4 Rebounds/game: 40.9 Assists/game: 14.3 Turnovers/game: 11.0 Assist/turnover ratio: 1.3 Steals/game: 5.4

Blocks/game: 5.0

OPPONENT GAME-BY-GAME STATISTICS

Orlando's Hometown Team Statistics UCF Opponent Game-by-Game (as of Nov 29, 2018) All games

OPPONENT STATISTICS

				Tota		3-Point	ers	Free thr	ows		Reboi	unds							
Opponent	Date	Score		fg-fga	pct	3fg-fga	pct	ft-fta	pct	off	def	tot	avg	pf	а	t/o	blk	stl	pts avg
RIDER	11/06/	84-70	W	27-69	.39	7-17	.41	9-24	.37	16	31	47 4	17.0	32	15	17	1	6	70 70.0
FLA. ATLANTIC	11/11/	79-80	L	28-67	.41	12-34	.35	12-18	.66	17	23	40 4	43.5	27	14	13	1	6	80 75.0
vs Cal St. Fullerton	11/15/	68-52	W	19-55	.34	4-17	.23	10-18	.55	8	25	33 4	10.0	20	12	12	4	6	52 67.3
vs Saint Joseph's	11/16/	77-57	W	21-55	.38	9-25	.36	6-13	.46	10	15	25 3	36.2	9	12	11	3	6	57 64.8
vs Western Ky.	11/18/	78-62	W	22-55	.40	4-12	.33	14-21	.66	11	23	34 3	35.8	24	15	15	4	7	62 64.2
NORTHERN KY.	11/24/	66-53	W	19-59	.32	8-31	.25	7-17	.41	7	28	35 3	35.7	28	14	6	3	2	53 62.3
ALABAMA	11/29/	70-64	W	25-66	.37	5-24	.20	9-14	.64	19	27	46 3	37.1	24	14	14	5	3	64 62.6
Opponents		438		161-426	.378	49-160	.306	67-125	.536	88	172	260	37.1	164	96	88	21	36	438 62.6
UCF		522		184-383	.480	45-127	.354	109-190	.574	73	213	286	40.9	119	100	77	35	38	522 74.6

Games played: 7 Points/game: 62.6 FG Pct: 37.8 3FG Pct: 30.6 FT Pct: 53.6 Rebounds/game: 37.1 Assists/game: 13.7 Turnovers/game: 12.6 Assist/turnover ratio: 1.1 Steals/game: 5.1

Blocks/game: 3.0

CATEGORY LEADERS

Orlando's Hometown Team Statistics UCF Category Leaders (as of Nov 29, 2018) All games

Points	G	Pts	Pts/G	Scoring Average	G	Pts	Avg/G
Taylor,B.J.	7	117	16.7	Taylor,B.J.	7	117	16.7
Dawkins, Aubrey	7	107	15.3	Dawkins, Aubrey	7	107	15.3
Fall,Tacko	7	80	11.4	Fall,Tacko	7	80	11.4
Allen,Terrell	7	68	9.7	Allen,Terrell	7	68	9.7
Smith,Collin	7	42	6.0	Smith,Collin	7	42	6.0
Brown,Chad	7	38	5.4	Brown,Chad	7	38	5.4
Bertz,Frank	7	29	4.1	Bertz,Frank	7	29	4.1
DeJesus,Ceasar	6	24	4.0	DeJesus,Ceasar	6	24	4.0
Griffin,Dayon	3	12	4.0	Griffin,Dayon	3	12	4.0
McSpadden,Chance	5	5	1.0	McSpadden,Chance	5	5	1.0
FG Percentage	FG	Att	Pct	Field Goal Attempts	G	Att	Att/G
Fall,Tacko	35	45	.778	Dawkins, Aubrey	7	85	12.1
Brown,Chad	16	26	.615	Taylor,B.J.	7	76	10.9
DeJesus,Ceasar	11	20	.550	Allen,Terrell	7	46	6.6
Allen,Terrell	24	46	.522	Fall,Tacko	7	45	6.4
Dawkins, Aubrey	38	85	.447	Smith,Collin	7	40	5.7
Griffin,Dayon	5	12	.417	,			
McSpadden,Chance	2	5	.400	Field Goals Made	G	Made	Made/G
Taylor,B.J.	30	76	.395	Dawkins, Aubrey	7	38	5.4
Smith, Collin	14	40	.350	Fall,Tacko	7	35	5.0
Bertz,Frank	9	28	.321	Taylor,B.J.	7	30	4.3
,				Allen,Terrell	7	24	3.4
				Brown,Chad	7	16	2.3
3-Point Percentage	3FG	Att	Pct	3-Point FG Attempts	G	Att	Att/G
Allen,Terrell	8	13	.615	Dawkins, Aubrey	7	44	6.3
Taylor,B.J.	12	27	.444	Taylor,B.J.	7	27	3.9
DeJesus,Ceasar	2	6	.333	Bertz,Frank	7	21	3.0
McSpadden,Chance	1	3	.333	Allen,Terrell	7	13	1.9
Bertz,Frank	7	21	.333	Griffin,Dayon	3	7	2.3
Griffin,Dayon	2	7	.286				
Dawkins, Aubrey	12	44	.273	3-Point FG Made	G	Made	Made/G
Smith,Collin	1	6	.167	Dawkins, Aubrey	7	12	1.7
				Taylor,B.J.	7	12	1.7
				Allen,Terrell	7	8	1.1
				Bertz,Frank	7	7	1.0
				Griffin,Dayon	3	2	0.7
				DeJesus, Ceasar	6	2	0.3
Free Throw Percent	FG	Att	Pct	Free Throw Attempts	G	Att	Att/G
Dawkins, Aubrey	19	22	.864	Taylor,B.J.	7	59	8.4
Bertz,Frank	4	5	.800	Fall,Tacko	7	37	5.3
Taylor,B.J.	45	59	.763	Smith,Collin	7	30	4.3
Allen,Terrell	12	19	.632	Dawkins, Aubrey	7	22	3.1
Brown,Chad	6	13	.462	Allen,Terrell	7	19	2.7
Smith, Collin	13	30	.433	·			
Fall,Tacko	10	37	.270	Free Throws Made	G	Made	Made/G
McSpadden,Chance	0	4	.000	Taylor,B.J.	7	45	6.4
DeJesus,Ceasar	0	1	.000	Dawkins, Aubrey	7	19	2.7
,				Smith,Collin	7	13	1.9
				Allen,Terrell	7	12	1.7
				Fall,Tacko	7	10	1.4

CATEGORY LEADERS

Orlando's Hometown Team Statistics UCF Category Leaders (as of Nov 29, 2018) All games

Rebounds	G	Reb	Reb/G	Assists	G	No.	Ast/G
Fall,Tacko	7	49	7.0	Allen,Terrell	7	35	5.0
Smith,Collin	7	46	6.6	Taylor,B.J.	7	17	2.4
Dawkins, Aubrey	7	36	5.1	Smith,Collin	7	11	1.6
Brown,Chad	7	36	5.1	Dawkins, Aubrey	7	9	1.3
Allen,Terrell	7	23	3.3	DeJesus,Ceasar	6	8	1.3
Rebound Average	G	Reb	Avg/G	Steals	G	No.	StI/G
Fall,Tacko	7	49	7.0	Allen,Terrell	7	9	1.3
Smith,Collin	7	46	6.6	Dawkins, Aubrey	7	7	1.0
Brown,Chad	7	36	5.1	Taylor,B.J.	7	6	0.9
Dawkins, Aubrey	7	36	5.1	Bertz,Frank	7	5	0.7
Allen,Terrell	7	23	3.3	DeJesus,Ceasar	6	4	0.7
Offensive Rebounds	G	No.	Avg/G	Blocked Shots	G	No.	Blk/G
Smith,Collin	7	14	2.0	Fall,Tacko	7	19	2.7
Fall,Tacko	7	13	1.9	Brown,Chad	7	11	1.6
Brown,Chad	7	9	1.3	Dawkins, Aubrey	7	4	0.6
Bertz,Frank	7	5	0.7	Smith,Collin	7	1	0.1
Dawkins, Aubrey	7	4	0.6				
				Minutes	G	No.	Min/G
Defensive Rebounds	G	No.	Avg/G	Taylor,B.J.	7	241	34.4
Fall,Tacko	7	36	5.1	Dawkins, Aubrey	7	236	33.7
Smith,Collin	7	32	4.6	Allen,Terrell	7	224	32.0
Dawkins,Aubrey	7	32	4.6	Smith,Collin	7	152	21.7
Brown,Chad	7	27	3.9	Fall,Tacko	7	148	21.1
Allen,Terrell	7	21	3.0				
Fouls	G	No.	Per/G	Turnovers	G	No.	TO/G
Smith,Collin	7	23	3.3	Smith,Collin	7	15	2.1
Fall,Tacko	7	22	3.1	Fall,Tacko	7	13	1.9
Allen,Terrell	7	18	2.6	Dawkins, Aubrey	7	12	1.7
Dawkins, Aubrey	7	15	2.1	Taylor,B.J.	7	11	1.6
Brown,Chad	7	14	2.0	DeJesus,Ceasar	6	6	1.0
•				Allen,Terrell	7	6	0.9
<u>Foulouts</u>	G	No.		·			
Brown,Chad	7	1					
Smith,Collin	7	1					

UCF TEAM HIGHS

Orlando's Hometown Team Statistics UCF Team High/Low Analysis (as of Nov 29, 2018) All games

UCF - TEAM GAME HIGHS

79	POINTS	84		RIDER (11/06/18)
78				
FIELD GOALS MADE 70 ALABAMA (11/29/18) 71 FIELD GOALS MADE 28 78 78 79 FIELD GOAL ATTEMPTS 79 FIELD GOAL ATTEMPTS 79 FIELD GOAL PERCENTAGE 70 ALABAMA (11/29/18) FIELD GOAL PERCENTAGE 70 70 70 70 70 70 70 ALABAMA (11/29/18) 70 70 70 70 70 70 70 70 ALABAMA (11/29/18) 70 70 70 70 70 70 70 ALABAMA (11/29/18) 70 70 70 70 70 70 ALABAMA (11/29/18) 71 71 71 72 73 74 75 75 75 76 76 77 77 78 78 78 79 79 79 79 79		_		· , ,
FIELD GOALS MADE 70 ALABAMA (11/29/18) 28 75 75 84 76 76 ALABAMA (11/29/18) 77 85 86 78 FIELD GOAL ATTEMPTS 87 87 87 87 87 87 87 87 87 8				
FIELD GOALS MADE 28				
28	FIELD GOALS MADE			
Section Sect	TIELD GOTTES TIMBLE			
FIELD GOAL ATTEMPTS 59 FIELD GOAL PERCENTAGE 552 (32-58) vs Saint Joseph's (11/16/18) 3 PT FIELD GOALS MADE 10 vs Western Ky. (11/18/18) 3 PT FIELD GOALS MADE 10 vs Western Ky. (11/18/18) 3 PT FG ATTEMPTS 22 RIDER (11/06/18) 3 PT FG PERCENTAGE 500 (10-20) vs Western Ky. (11/16/18) 3 PT FG PERCENTAGE 500 (10-20) vs Western Ky. (11/16/18) 5 PT FG PERCENTAGE 500 (10-21) vs Saint Joseph's (11/16/18) 5 PT FG PERCENTAGE 500 (10-21) vs Western Ky. (11/18/18) 5 PT FG PERCENTAGE 500 (10-20) vs Western Ky. (11/16/18) 5 PT FG PERCENTAGE 500 (10-21) vs Western Ky. (11/16/18) 5 REE THROW ATTEMPTS 45 RIDER (11/06/18) 6 ALABAMA (11/29/18) 6 ALABAMA (11/29/18) FREE THROW PERCENTAGE 750 (3-4) vs Saint Joseph's (11/16/18) 6 FEE THROW PERCENTAGE 750 (3-4) vs Saint Joseph's (11/16/18) 6 FEE THROW PERCENTAGE 750 (3-4) vs Saint Joseph's (11/16/18) 7 RIDER (11/06/18) ASSISTS 20 vs Western Ky. (11/18/18) 14 NORTHERN KY. (11/24/18) 14 Vs Saint Joseph's (11/16/18) 14 FLA. ATLANTIC (11/11/18) STEALS 8 vs Saint Joseph's (11/16/18) 5 TURNOVERS 13 vs Saint Joseph's (11/16/18) FLA. ATLANTIC (11/11/18) FURNOVERS 13 vs Saint Joseph's (11/16/18) FLA. ATLANTIC (11/11/18) FLA. ATLANTIC (11/11/18)				
FIELD GOAL PERCENTAGE	FIFLD GOAL ATTEMPTS			
FIELD GOAL PERCENTAGE	11225 337127111211113			
Sop	FIFLD GOAL PERCENTAGE		(32-58)	
3 PT FIELD GOALS MADE 10 vs Western Ky. (11/18/18) 10 vs Saint Joseph's (11/16/18) 21 vs Saint Joseph's (11/16/18) 3 PT FG ATTEMPTS 22 RIDER (11/06/18) 21 vs Saint Joseph's (11/16/18) 3 PT FG PERCENTAGE .500 (10-20) vs Western Ky. (11/18/18) FREE THROWS MADE .25 RIDER (11/06/18) FREE THROW ATTEMPTS 45 RIDER (11/06/18) ALABAMA (11/29/18) FREE THROW PERCENTAGE .750 (3-4) vs Saint Joseph's (11/16/18) FREE THROW PERCENTAGE .750 (3-4) vs Saint Joseph's (11/16/18) FREE THROW PERCENTAGE .750 (3-4) vs Saint Joseph's (11/16/18) FREE THROW PERCENTAGE .750 (3-4) vs Saint Joseph's (11/16/18) FREE THROW PERCENTAGE .750 (3-4) vs Saint Joseph's (11/16/18) FREE THROW PERCENTAGE .750 (3-4) vs Saint Joseph's (11/16/18) FREE THROW PERCENTAGE .750 (3-4) vs Western Ky. (11/124/18) FILL ANTIC (11/11/18) FILL ANTIC (11/16/18) FILL ANTIC (11/11/18) FOULS FOULS FILL SAINT JOSEPH'S (11/16/18) FILL ANTIC (11/11/18) FOULS FOULS	TEED CONETENCETHINGE			
10	3 PT FIELD GOALS MADE		(20 00)	
3 PT FG ATTEMPTS 21 vs Saint Joseph's (11/16/18) 3 PT FG PERCENTAGE .500 (10-20) vs Western Ky. (11/18/18) .476 (10-21) vs Saint Joseph's (11/16/18) FREE THROWS MADE 25 RIDER (11/06/18) FREE THROW ATTEMPTS 45 RIDER (11/06/18) FREE THROW PERCENTAGE .66 ALABAMA (11/29/18) FREE THROW PERCENTAGE .654 (17-26) FLA. ATLANTIC (11/11/18) REBOUNDS 51 NORTHERN KY. (11/24/18) ASSISTS 20 vs Western Ky. (11/18/18) ASSISTS 20 vs Western Ky. (11/18/18) 14 NORTHERN KY. (11/24/18) 15 NORTHERN KY. (11/24/18) 16 NORTHERN KY. (11/24/18) 17 RIDER (11/06/18) 18 Vs Saint Joseph's (11/16/18) 19 Vs Saint Joseph's (11/16/18) 10 RIDER (11/06/18) 11 FLA. ATLANTIC (11/11/18) 12 FLA. ATLANTIC (11/11/18) 13 FLA. ATLANTIC (11/11/18) 14 RIDER (11/06/18) 15 Vs Saint Joseph's (11/16/18) 16 ALABAMA (11/29/18) TURNOVERS 13 VS Saint Joseph's (11/16/18) 14 RIDER (11/06/18) 15 FLA. ATLANTIC (11/11/18) 16 ALABAMA (11/29/18) 17 VS Cal St. Fullerton (11/15/18) 18 FLA. ATLANTIC (11/11/18) 19 FLA. ATLANTIC (11/11/18) 19 FLA. ATLANTIC (11/11/18) 10 RIDER (11/06/18) 11 FLA. ATLANTIC (11/11/18) 11 FLA. ATLANTIC (11/11/18) 12 FLA. ATLANTIC (11/11/18)	0			
21	3 PT FG ATTEMPTS			
3 PT FG PERCENTAGE				
.476 (10-21) vs Saint Joseph's (11/16/18) FREE THROWS MADE 25 RIDER (11/06/18) 23 ALABAMA (11/29/18) FREE THROW ATTEMPTS 45 RIDER (11/06/18) 36 ALABAMA (11/29/18) FREE THROW PERCENTAGE .750 (3-4) vs Saint Joseph's (11/16/18) .654 (17-26) FLA. ATLANTIC (11/11/18) REBOUNDS 51 NORTHERN KY. (11/24/18) ASSISTS 20 vs Western KY. (11/24/18) 14 NORTHERN KY. (11/24/18) 14 NORTHERN KY. (11/24/18) 14 Vs Saint Joseph's (11/16/18) 14 Vs Saint Joseph's (11/16/18) 15 RIDER (11/06/18) 16 RIDER (11/06/18) STEALS 8 vs Saint Joseph's (11/16/18) TO VS Western KY. (11/18/18) TO VS Western KY. (11/18/18) TO RIDER (11/06/18) TO RIDER (11/06/18) TURNOVERS 13 vs Saint Joseph's (11/16/18) FOULS 22 RIDER (11/06/18)	3 PT FG PERCENTAGE		(10-20)	
FREE THROWS MADE 23 ALABAMA (11/29/18) FREE THROW ATTEMPTS 45 RIDER (11/06/18) 36 ALABAMA (11/29/18) 36 NORTHERN KY. (11/24/18) FREE THROW PERCENTAGE .654 (17-26) FLA. ATLANTIC (11/11/18) REBOUNDS 51 NORTHERN KY. (11/24/18) 47 RIDER (11/06/18) ASSISTS 20 vs Western Ky. (11/18/18) 14 NORTHERN KY. (11/24/18) 14 NORTHERN KY. (11/24/18) 14 NORTHERN KY. (11/24/18) 14 VS Saint Joseph's (11/16/18) 14 RIDER (11/06/18) STEALS 8 vs Saint Joseph's (11/16/18) TV SWestern Ky. (11/18/18) TV SWestern Ky. (11/18/18) TV SCAI St. Fullerton (11/15/18) BLOCKED SHOTS 10 RIDER (11/06/18) TURNOVERS 13 VS Saint Joseph's (11/16/18) FOULS RIDER (11/06/18) FOULS				
23	FREE THROWS MADE		(===)	
FREE THROW ATTEMPTS 45 RIDER (11/06/18) 36 ALABAMA (11/29/18) NORTHERN KY. (11/24/18) FREE THROW PERCENTAGE .750 (3-4) vs Saint Joseph's (11/16/18) .654 (17-26) FLA. ATLANTIC (11/11/18) REBOUNDS 51 NORTHERN KY. (11/24/18) 47 RIDER (11/06/18) ASSISTS 20 vs Western Ky. (11/18/18) 14 NORTHERN KY. (11/24/18) 14 NORTHERN KY. (11/24/18) 14 NORTHERN KY. (11/18/18) 14 Vs Saint Joseph's (11/16/18) 14 FLA. ATLANTIC (11/11/18) STEALS 8 vs Saint Joseph's (11/16/18) TVS Western Ky. (11/18/18) 7 vs Western Ky. (11/18/18) 7 vs Cal St. Fullerton (11/15/18) BLOCKED SHOTS 10 RIDER (11/06/18) TURNOVERS 13 vs Saint Joseph's (11/16/18) FOULS RIDER (11/10/18) FOULS				· , ,
36	FREE THROW ATTEMPTS	_		
36				• • •
FREE THROW PERCENTAGE .750 (3-4) vs Saint Joseph's (11/16/18) .654 (17-26) FLA. ATLANTIC (11/11/18) REBOUNDS 51 NORTHERN KY. (11/24/18) 47 RIDER (11/06/18) ASSISTS 20 vs Western Ky. (11/18/18) 14 NORTHERN KY. (11/24/18) 14 vs Saint Joseph's (11/16/18) 14 FLA. ATLANTIC (11/11/18) STEALS 8 vs Saint Joseph's (11/16/18) STEALS 7 vs Western Ky. (11/18/18) 7 Vs Cal St. Fullerton (11/15/18) BLOCKED SHOTS 10 RIDER (11/06/18) TURNOVERS 13 vs Saint Joseph's (11/16/18) TURNOVERS 13 rs Saint Joseph's (11/16/18) FOULS 22 RIDER (11/06/18)				
.654 (17-26) FLA. ATLANTIC (11/11/18) REBOUNDS 51 NORTHERN KY. (11/24/18) 47 RIDER (11/06/18) ASSISTS 20 vs Western Ky. (11/18/18) 14 NORTHERN KY. (11/24/18) 14 vs Saint Joseph's (11/16/18) 14 RIDER (11/06/18) STEALS 8 vs Saint Joseph's (11/16/18) 57 vs Western Ky. (11/18/18) 7 vs Cal St. Fullerton (11/15/18) BLOCKED SHOTS 10 RIDER (11/06/18) TURNOVERS 13 vs Saint Joseph's (11/16/18) TURNOVERS 13 rs Saint Joseph's (11/16/18) FOULS 22 RIDER (11/06/18)	FREE THROW PERCENTAGE		(3-4)	
REBOUNDS 51 NORTHERN KY. (11/24/18) 47 RIDER (11/06/18) ASSISTS 20 vs Western Ky. (11/18/18) 14 NORTHERN KY. (11/24/18) 14 vs Saint Joseph's (11/16/18) 14 FLA. ATLANTIC (11/11/18) 14 RIDER (11/06/18) STEALS 8 vs Saint Joseph's (11/16/18) 7 vs Western Ky. (11/18/18) 7 vs Cal St. Fullerton (11/15/18) BLOCKED SHOTS 10 RIDER (11/06/18) TURNOVERS 13 vs Saint Joseph's (11/16/18) TURNOVERS 13 rs Saint Joseph's (11/11/18) FOULS 22 RIDER (11/06/18)				
ASSISTS 20 vs Western Ky. (11/18/18) 14 NORTHERN KY. (11/24/18) 14 vs Saint Joseph's (11/16/18) 14 FLA. ATLANTIC (11/11/18) 14 RIDER (11/06/18) STEALS 8 vs Saint Joseph's (11/16/18) 7 vs Western Ky. (11/18/18) 7 vs Cal St. Fullerton (11/15/18) BLOCKED SHOTS 10 RIDER (11/06/18) 6 ALABAMA (11/29/18) TURNOVERS 13 vs Saint Joseph's (11/16/18) FOULS POULS RIDER (11/06/18) FOULS	REBOUNDS			
ASSISTS 20 vs Western Ky. (11/18/18) 14 NORTHERN KY. (11/24/18) 14 vs Saint Joseph's (11/16/18) 14 FLA. ATLANTIC (11/11/18) 14 RIDER (11/06/18) STEALS 8 vs Saint Joseph's (11/16/18) 7 vs Western Ky. (11/18/18) 7 vs Western Ky. (11/18/18) 8 PLOCKED SHOTS 10 RIDER (11/06/18) 6 ALABAMA (11/29/18) TURNOVERS 13 vs Saint Joseph's (11/16/18) TURNOVERS 13 FLA. ATLANTIC (11/11/18) FOULS RIDER (11/06/18)		47		
14 NORTHERN KY. (11/24/18) 14 vs Saint Joseph's (11/16/18) 14 FLA. ATLANTIC (11/11/18) 14 RIDER (11/06/18) STEALS 8 vs Saint Joseph's (11/16/18) 7 vs Western Ky. (11/18/18) 7 vs Cal St. Fullerton (11/15/18) BLOCKED SHOTS 10 RIDER (11/06/18) 6 ALABAMA (11/29/18) TURNOVERS 13 vs Saint Joseph's (11/16/18) FOULS POULS RIDER (11/06/18) FOULS	ASSISTS	20		
14 vs Saint Joseph's (11/16/18) 14 FLA. ATLANTIC (11/11/18) 14 RIDER (11/06/18) STEALS 8 vs Saint Joseph's (11/16/18) 7 vs Western Ky. (11/18/18) 7 vs Cal St. Fullerton (11/15/18) BLOCKED SHOTS 10 RIDER (11/06/18) 6 ALABAMA (11/29/18) TURNOVERS 13 vs Saint Joseph's (11/16/18) FOULS 22 RIDER (11/06/18)		14		
14 FLA. ATLANTIC (11/11/18) 14 RIDER (11/06/18) STEALS 8 vs Saint Joseph's (11/16/18) 7 vs Western Ky. (11/18/18) 7 vs Cal St. Fullerton (11/15/18) BLOCKED SHOTS 10 RIDER (11/06/18) 6 ALABAMA (11/29/18) TURNOVERS 13 vs Saint Joseph's (11/16/18) TURNOVERS 13 FLA. ATLANTIC (11/11/18) FOULS 22 RIDER (11/06/18)		14		vs Saint Joseph's (11/16/18)
14 RIDER (11/06/18) STEALS 8 vs Saint Joseph's (11/16/18) 7 vs Western Ky. (11/18/18) 7 vs Cal St. Fullerton (11/15/18) BLOCKED SHOTS 10 RIDER (11/06/18) 6 ALABAMA (11/29/18) TURNOVERS 13 vs Saint Joseph's (11/16/18) FOULS 22 RIDER (11/06/18)		14		FLA. ATLANTIC (11/11/18)
7 vs Western Ky. (11/18/18) 7 vs Cal St. Fullerton (11/15/18) BLOCKED SHOTS 10 RIDER (11/06/18) 6 ALABAMA (11/29/18) TURNOVERS 13 vs Saint Joseph's (11/16/18) 13 FLA. ATLANTIC (11/11/18) FOULS 22 RIDER (11/06/18)		14		
7 vs Western Ky. (11/18/18) 7 vs Cal St. Fullerton (11/15/18) BLOCKED SHOTS 10 RIDER (11/06/18) 6 ALABAMA (11/29/18) TURNOVERS 13 vs Saint Joseph's (11/16/18) 13 FLA. ATLANTIC (11/11/18) FOULS 22 RIDER (11/06/18)	STEALS	8		vs Saint Joseph's (11/16/18)
BLOCKED SHOTS 10 RIDER (11/06/18) 6 ALABAMA (11/29/18) TURNOVERS 13 Vs Saint Joseph's (11/16/18) 13 FLA. ATLANTIC (11/11/18) FOULS 22 RIDER (11/06/18)		7		
6 ALABAMA (11/29/18) TURNOVERS 13 vs Saint Joseph's (11/16/18) 13 FLA. ATLANTIC (11/11/18) FOULS 22 RIDER (11/06/18)		7		vs Cal St. Fullerton (11/15/18)
TURNOVERS 13 vs Saint Joseph's (11/16/18) 13 FLA. ATLANTIC (11/11/18) FOULS 22 RIDER (11/06/18)	BLOCKED SHOTS	10		RIDER (11/06/18)
13 FLA. ATLANTÍC (1Ì/11/18) É FOULS 22 RIDER (11/06/18)		6		ALABAMA (11/29/18)
FOULS 13 FLA. ATLANTIC (11/11/18) FOULS 22 RIDER (11/06/18)	TURNOVERS	13		
FOULS 22 RIDER (11/06/18)		13		
19 FLA. ATLANTIC (11/11/18)	FOULS	22		RIDER (11/06/18)
		19		FLA. ATLANTIC (11/11/18)

OPPONENT TEAM HIGHS

Orlando's Hometown Team Statistics UCF High/Low Analysis (as of Nov 29, 2018) All games

Opponent - GAME HIGHS

POINTS	80		FLA. ATLANTIC (11/11/18)
	70		RIDER (11/06/18)
	64		ALABAMA (11/29/18)
	62		vs Western Ky. (11/18/18)
	57		vs Saint Joseph's (11/16/18)
FIELD GOALS MADE	28		FLA. ATLANTIC (11/11/18)
	27		RIDER (11/06/18)
FIELD GOAL ATTEMPTS	69		RIDER (11/06/18)
	67		FLA. ATLANTIC (11/11/18)
FIELD GOAL PERCENTAGE	.418	(28-67)	FLA. ATLANTIC (11/11/18)
	.400	(22-55)	vs Western Ky. (11/18/18)
3 PT FIELD GOALS MADE	12	(,	FLA. ATLANTIC (11/11/18)
	9		vs Saint Joseph's (11/16/18)
3 PT FG ATTEMPTS	34		FLA. ATLANTIC (11/11/18)
	31		NORTHERN KY. (11/24/18)
3 PT FG PERCENTAGE	.412	(7-17)	RIDER (11/06/18)
	.360	(9-25)	vs Saint Joseph's (11/16/18)
FREE THROWS MADE	14	,	vs Western Ky. (11/18/18)
	12		FLA. ATLANTIC (11/11/18)
FREE THROW ATTEMPTS	24		RIDER (11/06/18)
	21		vs Western Ky. (11/18/18)
FREE THROW PERCENTAGE	.667	(14-21)	
	.667	(12-18)	FLA. ATLANTIC (11/11/18)
REBOUNDS	47	,	RIDER (11/06/18)
	46		ALABAMA (11/29/18)
ASSISTS	15		vs Western Ky. (11/18/18)
	15		RIDER (11/06/18)
STEALS	7		vs Western Ky. (11/18/18)
	6		vs Saint Joseph's (11/16/18)
	6		vs Cal St. Fullerton (11/15/18)
	6		FLA. ATLANTIC (11/11/18)
	6		RIDER (11/06/18)
BLOCKED SHOTS	5		ALABAMA (11/29/18)
	4		vs Western Ky. (11/18/18)
	4		vs Cal St. Fullerton (11/15/18)
TURNOVERS	17		RIDER (11/06/18)
	15		vs Western Ky. (11/18/18)
FOULS	32		RIDER (11/06/18)
	28		NORTHERN KY. (11/24/18)

UCF TEAM LOWS

Orlando's Hometown Team Statistics UCF High/Low Analysis (as of Nov 29, 2018) All games

UCF - GAME LOWS

POINTS	66		NORTHERN KY. (11/24/18)
	68		vs Cal St. Fullerton (11/15/18)
	70		ALABAMA (11/29/18)
	77		vs Saint Joseph's (11/16/18)
	78		vs Western Ky. (11/18/18)
FIELD GOALS MADE	21		ALABAMA (11/29/18)
	22		NORTHERN KY. (11/24/18)
FIELD GOAL ATTEMPTS	45		ALABAMA (11/29/18)
	50		NORTHERN KY. (11/24/18)
FIELD GOAL PERCENTAGE	.433	(26-60)	vs Cal St. Fullerton (11/15/18)
	.440	(22-50)	NORTHERN KY. (11/24/18)
3 PT FIELD GOALS MADE	4		vs Cal St. Fullerton (11/15/18)
	5		RIDER (11/06/18)
	5		NORTHERN KY. (11/24/18)
	5		ALABAMA (11/29/18)
3 PT FG ATTEMPTS	14		NORTHERN KY. (11/24/18)
	15		vs Cal St. Fullerton (11/15/18)
	15		ALABAMA (11/29/18)
3 PT FG PERCENTAGE	.227	(5-22)	RIDER (11/06/18)
	.267	(4-15)	vs Cal St. Fullerton (11/15/18)
FREE THROWS MADE	3		vs Saint Joseph's (11/16/18)
	12		vs Cal St. Fullerton (11/15/18)
	12		vs Western Ky. (11/18/18)
FREE THROW ATTEMPTS	4		vs Saint Joseph's (11/16/18)
	19		vs Cal St. Fullerton (11/15/18)
FREE THROW PERCENTAGE	.472	(17-36)	NORTHERN KY. (11/24/18)
	.500	(12-24)	vs Western Ky. (11/18/18)
REBOUNDS	29		ALABAMA (11/29/18)
	36		vs Western Ky. (11/18/18)
ASSISTS	12		vs Cal St. Fullerton (11/15/18)
	12		ALABAMA (11/29/18)
STEALS	1		NORTHERN KY. (11/24/18)
	5		RIDER (11/06/18)
	5		FLA. ATLANTIC (11/11/18)
	5		ALABAMA (11/29/18)
BLOCKED SHOTS	2		FLA. ATLANTIC (11/11/18)
TUDNOVED C	3		vs Western Ky. (11/18/18)
TURNOVERS	9		NORTHERN KY. (11/24/18)
FOLU C	9		ALABAMA (11/29/18)
FOULS	13		vs Saint Joseph's (11/16/18)
	14		ALABAMA (11/29/18)

OPPONENT TEAM LOWS

Orlando's Hometown Team Statistics UCF High/Low Analysis (as of Nov 29, 2018) All games

Opponent - GAME LOWS

POINTS	52		vs Cal St. Fullerton (11/15/18)
	53		NORTHERN KY. (11/24/18)
	57		vs Saint Joseph's (11/16/18)
	62		vs Western Ky. (11/18/18)
	64		ALABAMA (11/29/18)
FIELD GOALS MADE	19		vs Cal St. Fullerton (11/15/18)
	19		NORTHERN KY. (11/24/18)
FIELD GOAL ATTEMPTS	55		vs Cal St. Fullerton (11/15/18)
	55		vs Saint Joseph's (11/16/18)
	55		vs Western Ky. (11/18/18)
FIELD GOAL PERCENTAGE	.322	(19-59)	NORTHERN KY. (11/24/18)
	.345	(19-55)	vs Cal St. Fullerton (11/15/18)
3 PT FIELD GOALS MADE	4		vs Cal St. Fullerton (11/15/18)
	4		vs Western Ky. (11/18/18)
3 PT FG ATTEMPTS	12		vs Western Ky. (11/18/18)
	17		RIDER (11/06/18)
	17		vs Cal St. Fullerton (11/15/18)
3 PT FG PERCENTAGE	.208	(5-24)	ALABAMA (11/29/18)
	.235	(4-17)	vs Cal St. Fullerton (11/15/18)
FREE THROWS MADE	6		vs Saint Joseph's (11/16/18)
	7		NORTHERN KY. (11/24/18)
FREE THROW ATTEMPTS	13		vs Saint Joseph's (11/16/18)
	14		ALABAMA (11/29/18)
FREE THROW PERCENTAGE	.375	(9-24)	RIDER (11/06/18)
	.412	(7-17)	NORTHERN KY. (11/24/18)
REBOUNDS	25		vs Saint Joseph's (11/16/18)
	33		vs Cal St. Fullerton (11/15/18)
ASSISTS	12		vs Cal St. Fullerton (11/15/18)
	12		vs Saint Joseph's (11/16/18)
STEALS	2		NORTHERN KY. (11/24/18)
	3		ALABAMA (11/29/18)
BLOCKED SHOTS	1		RIDER (11/06/18)
	1		FLA. ATLANTIC (11/11/18)
TURNOVERS	6		NORTHERN KY. (11/24/18)
	11		vs Saint Joseph's (11/16/18)
FOULS	9		vs Saint Joseph's (11/16/18)
	20		vs Cal St. Fullerton (11/15/18)

Official Basketball Box Score -- Game Totals -- Final Statistics Rider vs UCF 11/06/18 6:30 pm at Orlando, Fla. (CFE Arena)

Rider 70 • 0-1

			Total	3-Ptr		Rel	ooun	ıds ˌ							
##	Player		FG-FGA	FG-FGA	FT-FTA	Off	Def	Tot	PF	TP	Α	TO	Blk	Stl	Min
14	Dimencio Vaughn	f	6-9	1-2	1-4	2	3	5	5	14	0	1	0	0	17
20	Tyere Marshall	f	4-11	0-0	3-5	3	2	5	3	11	2	3	0	1	21
02	Jordan Allen	g	2-6	1-5	0-0	0	4	4	2	5	1	2	0	0	26
12	Anthony Durham	g	2-5	0-0	1-1	0	2	2	4	5	2	0	0	0	24
23	Stevie Jordan	g	3-8	1-2	1-2	0	3	3	2	8	4	6	0	1	32
10	Ajiri Ogemuno-Johnso		0-2	0-0	1-2	1	0	1	0	1	0	0	0	0	7
11	Devine Eke		1-1	0-0	0-2	1	0	1	5	2	1	0	0	1	8
13	Frederick Scott		4-9	2-2	1-5	1	5	6	2	11	0	2	0	1	20
15	Karamoko Cisse		0-1	0-0	0-0	1	1	2	4	0	1	0	0	0	4
22	Kimar Williams		2-8	0-0	0-0	0	3	3	4	4	4	0	0	2	23
32	Ahmad Gilbert		3-9	2-6	1-3	1	2	3	1	9	0	3	1	0	17
	Team					6	6	12							
	Totals		27-69	7-17	9-24	16	31	47	32	70	15	17	1	6	199

FG % 1st Half: 12-30 40.0% 2nd half: 15-39 38.5% Game: 27-69 39.1% 3F6 % 1st Half: 5-9 55.6% 2nd half: 2-8 25.0% Game: 7-17 41.2% FT% 1st Half: 5-11 45.5% 2nd half: 4-13 30.8% Game: 9-24 37.5%

UCF 84 • 1-0

			Total	3-Ptr		Rel	ooun	ıds .							
##	Player		FG-FGA	FG-FGA	FT-FTA	Off	Def	Tot	PF	TP	Α	TO	Blk	Stl	Min
35	Smith,Collin	f	4-10	0-1	6-15	6	7	13	3	14	3	1	1	0	30
24	Fall,Tacko	С	2-2	0-0	0-2	0	6	6	4	4	0	1	5	0	17
01	Taylor,B.J.	g	5-13	2-4	10-14	1	1	2	1	22	4	2	0	1	33
02	Allen,Terrell	g	4-6	1-2	4-5	1	4	5	2	13	4	1	0	0	30
15	Dawkins, Aubrey	g	5-14	1-8	5-7	1	9	10	2	16	0	3	2	2	31
04	DeJesus,Ceasar		3-5	0-1	0-1	1	1	2	1	6	1	1	0	1	15
10	Griffin,Dayon		2-4	1-3	0-0	1	1	2	2	5	1	1	0	1	20
20	Bertz,Frank		0-1	0-1	0-0	0	0	0	2	0	1	0	0	0	2
21	Brown,Chad		1-1	0-0	0-0	0	2	2	5	2	0	0	2	0	14
22	McSpadden,Chance		1-3	0-2	0-1	0	2	2	0	2	0	1	0	0	8
	Team					1	2	3							
	Totals		27-59	5-22	25-45	12	35	47	22	84	14	11	10	5	200

FG % 1st Half: 17-36 47.2% 2nd half: 10-23 43.5% Game: 27-59 45.8% 3FG % 1st Half: 4-13 30.8% 2nd half: 1-9 11.1% Game: 5-22 22.7% FT % 1st Half: 5-15 33.3% 2nd half: 20-30 66.7% Game: 25-45 55.6%

Officials: Sean Casady, Bill Jacobson, Josue Nieves Technical fouls: Rider-None. UCF-None. Attendance: 4870

Score by periods	1st	2nd	Total
Rider	34	36	70
UCF	43	41	84

Last FG - RIDER 2nd-00:36, UCF 2nd-02:18. Largest lead - RIDER by 7 1st-15:33, UCF by 24 2nd-11:02. RIDER led for 17:07. UCF led for 21:53. Game was tied for 01:00.

	In	Off	2nd	Fast	
Points	Paint	T/O	Chance	Break	Bench
RIDER	30	15	21	6	27
UCF	42	22	9	17	15

Official Basketball Box Score -- Game Totals -- Final Statistics UCF vs Cal St. Fullerton 11/15/18 1:30 pm at HTC Center (Conway, SC)

UCF 68 • 2-1

			Total	3-Ptr		Re	boun	ds							
##	Player		FG-FGA	FG-FGA	FT-FTA	Off	Def	Tot	PF	TP	Α	TO	Blk	StI	Min
35	Smith,Collin	f	4-11	0-2	4-7	2	3	5	4	12	1	4	0	0	27
24	Fall,Tacko	С	5-7	0-0	2-4	2	8	10	4	12	2	1	3	0	20
01	Taylor,B.J.	g	4-12	2-3	4-4	0	2	2	2	14	2	1	0	1	31
02	Allen,Terrell	g	3-7	1-2	0-0	0	3	3	1	7	4	0	0	2	33
15	Dawkins, Aubrey	g	6-12	1-6	0-0	1	3	4	2	13	0	2	0	2	32
04	DeJesus,Ceasar		1-4	0-1	0-0	0	3	3	1	2	0	1	0	0	24
20	Bertz,Frank		0-2	0-1	0-0	1	4	5	1	0	0	1	0	1	11
21	Brown,Chad		3-5	0-0	2-2	2	3	5	2	8	2	0	2	0	20
22	McSpadden,Chance		0-0	0-0	0-2	1	1	2	0	0	1	0	0	1	2
	Team					4	2	6				1			
	Totals		26-60	4-15	12-19	13	32	45	17	68	12	11	5	7	200
	FG % 1st Half: 13-32 40.6% 3FG % 1st Half: 3-9 33.3% FT % 1st Half: 3-6 50.0%	2r	d half: 1	3-28 46.4 1-6 16.1	7% Gai	me:	26-60 4-15 12-19	2	3.3% 6.7% 3.2%						Deadbal Rebound 3

Cal St. Fullerton 52 • 1-2

		Total	3-Ptr		Re	boun	ds							
##	Player	FG-FGA	FG-FGA	FT-FTA	Off	Def	Tot	PF	TP	Α	TO	Blk	StI	Min
05	Clare, Davon	1-4	0-2	0-0	1	2	3	3	2	2	1	1	1	28
24	Pitts, Josh	0-0	0-0	0-0	1	0	1	2	0	0	1	0	0	7
00	Allman, Kyle	3-12	1-3	4-5	0	1	1	2	11	1	2	0	0	34
10	Awosika, Austen	0-3	0-1	3-6	0	4	4	1	3	4	1	0	0	27
14	Ahmad, Khalil	6-18	2-7	1-1	2	2	4	1	15	1	3	0	4	30
01	Smith, Jamal	0-3	0-1	0-0	0	3	3	5	0	3	2	1	0	23
11	Arnold, Wayne	2-4	1-3	0-0	1	1	2	0	5	0	0	0	0	6
21	Heinzl, Dominik	0-0	0-0	0-0	0	1	1	0	0	0	1	1	0	11
22	Kuljuhovic, Amel	0-3	0-0	0-2	0	0	0	0	0	0	0	0	0	5
33	Wang, Johnny	2-2	0-0	2-4	0	4	4	2	6	0	0	1	0	18
34	Rowe, Jackson	5-6	0-0	0-0	0	2	2	4	10	1	1	0	- 1	11
	Team				3	5	8							
	Totals	19-55	4-17	10-18	8	25	33	20	52	12	12	4	6	200

FG % 1st Half: 7-28 25.0% 2nd half: 12-27 44.4% 3FG % 1st Half: 2-9 22.2% 2nd half: 2-8 25.0% FT % 1st Half: 6-12 50.0% 2nd half: 4-6 66.7%

Officials: Mike Eades, Bret Smith, Kevin Mathis Technical fouls: UCF-None. Cal St. Fullerton-None. Altendance: 1317 2018-19 Men's Basketball. Round: 0. Cal St. Fullerton vs UCF. Played at .

Score by periods	1st	2nd	Total
UCF	32	36	68
Cal St. Fullerton	22	30	52

Last FG - UCF 2nd-01:37, CSF 2nd-01:31. Largest lead - UCF by 26 2nd-08:17, CSF by 3 1st-06:15. UCF led for 35:31. CSF led for 02:02. Game was tied for 02:27.

Official Basketball Box Score -- Game Totals -- Final Statistics Fla. Atlantic vs UCF 11/11/18 3:00 pm at Orlando, Fla. (CFE ARENA)

Fla. Atlantic 80 • 2-0

			Total	3-Ptr		Reb	ooun	ıds							
##	Player		FG-FGA	FG-FGA	FT-FTA	Off	Def	Tot	PF	TP	Α	TO	Blk	Stl	Min
04	Xavian Stapleton	f	6-13	2-7	0-0	6	4	10	2	14	2	4	0	2	29
15	Jailyn Ingram	f	5-6	2-3	0-0	1	0	1	5	12	2	1	1	1	22
25	Karlis Silins	f	3-4	1-2	4-5	0	1	1	4	11	2	0	0	0	10
03	Anthony Adger	g	7-12	4-6	1-2	1	1	2	3	19	0	0	0	1	30
11	Michael Forrest	g	2-11	1-5	1-2	1	1	2	3	6	4	3	0	2	25
00	Jaylen Sebree		2-5	1-3	2-3	0	7	7	2	7	1	1	0	0	24
01	Madiaw Niang		0-4	0-3	2-2	3	0	3	3	2	0	0	0	0	9
10	Kevaughn Ellis		0-0	0-0	0-0	0	0	0	0	0	0	0	0	0	0+
12	Aleksandar Zecevic		0-1	0-0	0-0	1	3	4	2	0	0	1	0	0	10
21	Simeon Lepichev		2-5	0-3	0-2	2	2	4	1	4	0	1	0	0	19
23	Richardson Maitre		1-6	1-2	2-2	0	2	2	2	5	3	2	0	0	17
24	Cedric Jackson		0-0	0-0	0-0	0	0	0	0	0	0	0	0	0	2
	Team					2	2	4							
	Totals		28-67	12-34	12-18	17	23	40	27	80	14	13	1	6	197

FG % 1st Half: 9-30 30.0% 2nd half: 19-37 51.4% Game: 28-67 41.8% 3FG % 1st Half: 5-18 27.8% 2nd half: 7-16 43.8% Game: 12-34 35.3% FT % 1st Half: 8-11 72.7% 2nd half: 4-7 57.1% Game: 12-18 65.3%

UCF 79 • 1-1

			Total	3-Ptr		Reb	ooun	ds .							
##	Player		FG-FGA	FG-FGA	FT-FTA	Off	Def	Tot	PF	TP	Α	TO	Blk	StI	Min
35	Smith,Collin	f	2-5	0-1	0-2	1	1	2	5	4	3	3	0	0	21
24	Fall,Tacko	С	4-4	0-0	1-4	1	6	7	3	9	1	3	0	0	23
01	Taylor,B.J.	g	9-14	1-3	10-12	1	1	2	2	29	0	0	0	1	36
02	Allen,Terrell	g	3-7	2-4	0-0	0	2	2	2	8	5	1	0	0	28
15	Dawkins, Aubrey	g	6-16	1-6	3-3	2	3	5	2	16	1	1	0	0	31
04	DeJesus,Ceasar		2-3	1-2	0-0	0	2	2	1	5	4	1	0	2	20
20	Bertz,Frank		0-4	0-3	2-2	0	3	3	2	2	0	2	0	1	10
21	Brown,Chad		1-2	0-0	1-2	3	2	5	0	3	0	0	2	1	19
22	McSpadden,Chance		1-1	1-1	0-1	1	0	1	2	3	0	1	0	0	11
	Team					3	6	9				1			
	Totals		28-56	6-20	17-26	12	26	38	19	79	14	13	2	5	199

FG % 1st Half: 12-26 46.2% 2nd half: 16-30 53.3% Game: 28-56 50.0% 3FG % 1st Half: 2-10 20.0% 2nd half: 4-10 40.0% Game: 6-20 30.0% FT % 1st Half: 11-16 68.8% 2nd half: 6-10 60.0% Game: 17-26 55.4%

Officials: Ron Groover, R.B. Clyburn, Rodrick Dixon Technical fouls: Fla. Atlantic-None. UCF-None. Attendance: 4304

 Score by periods
 1st
 2nd
 Total

 Fla. Atlantic
 31
 49
 80

 UCF
 37
 42
 79

Off 2nd Fast T/O Chance Break Bench 14 12 12 18 18 15 11 13

Last FG - FAU 2nd-00:01, UCF 2nd-00:07. Largest lead - FAU by 2 2nd-12:25, UCF by 20 1st-08:38. FAU led for 01:12. UCF led for 36:56. Game was tied for 01:52.

Official Basketball Box Score -- Game Totals -- Final Statistics Saint Joseph's vs UCF 11/16/18 1:30 pm at HTC Center (Conway, SC)

Saint Joseph's 57 • 3-0

			Total	3-Ptr		Re	boun	ds .							
##	Player		FG-FGA	FG-FGA	FT-FTA	Off	Def	Tot	PF	TP	Α	TO	Blk	StI	Min
02	Brown, Charlie	f	10-17	4-8	4-7	4	2	6	2	28	2	3	0	0	37
12	Longpre,Anthony	f	2-6	1-3	1-2	0	2	2	0	6	1	1	0	0	24
33	Funk,Taylor	f	6-11	4-5	0-0	2	4	6	2	16	1	0	1	4	30
00	Kimble,Lamarr	g	0-5	0-1	0-0	0	0	0	2	0	3	5	0	0	29
03	Bynum, Jared	g	3-8	0-2	0-0	0	2	2	0	6	4	0	0	1	34
10	Holston, Troy		0-1	0-1	0-0	0	0	0	0	0	0	1	0	0	5
15	Clover,Chris		0-4	0-3	0-0	0	0	0	0	0	0	0	0	0	10
21	Edwards,Lorenzo		0-1	0-1	0-0	1	1	2	0	0	0	0	1	0	10
23	Lodge,Markell		0-1	0-0	0-2	0	0	0	1	0	0	0	0	1	3
24	Oliva,Pierfrancesco		0-1	0-1	1-2	1	4	5	2	1	1	1	1	0	18
	Team					2	0	2							
	Totals		21-55	9-25	6-13	10	15	25	9	57	12	11	3	6	200

 2nd half:
 10-25
 40.0%
 Game:
 21-55
 38.2%

 2nd half:
 1-8
 12.5%
 Game:
 9-25
 36.0%

 2nd half:
 6-11
 54.5%
 Game:
 6-13
 46.2%

UCF 77 • 2-1

		l otal	3-Ptr		. Re	boun	ds							
##	Player	FG-FGA	FG-FGA	FT-FTA	Off	Def	Tot	PF	TP	Α	TO	Blk	StI	Min
35	Smith,Collin	1-3	0-0	0-0	1	2	3	2	2	1	2	0	1	15
24	Fall,Tacko	6-8	0-0	0-0	3	6	9	1	12	1	3	4	1	21
01	Taylor,B.J.	2-7	1-4	0-0	0	2	2	3	5	2	2	0	0	33
02	Allen,Terrell	8-11	4-5	2-2	0	3	3	3	22	6	1	0	3	38
15	Dawkins, Aubrey	5-11	2-6	1-2	0	6	6	2	13	0	1	0	- 1	34
04	DeJesus,Ceasar	3-5	1-2	0-0	2	1	3	1	7	1	1	0	0	20
20	Bertz,Frank	4-6	2-4	0-0	1	3	4	0	10	2	0	0	2	20
21	Brown,Chad	3-7	0-0	0-0	2	2	4	1	6	1	1	0	0	16
22	McSpadden,Chance	0-0	0-0	0-0	0	1	1	0	0	0	0	0	0	3
	Team				2	3	5				2			
	Totale	32.58	10_21	3.4	11	20	40	13	77	1/1	13	- 1	Ω	200

FG % 1st Half: 17-33 51.5% 2nd half: 15-25 60.0% Game: 32-58 55.2% 3FG % 1st Half: 6-13 46.2% 2nd half: 4-8 50.0% Game: 10-21 47.6% FT% 1st Half: 0-0 0.0% 2nd half: 3-4 75.0% Game: 3-4 75.0%

Officials: Lee Cassell, Kelly Self, Mike Roberts Technical fouls: Saint Joseph's-None. UCF-None. Attendance: 1050 Myrtle Beach Invitational Game 6.

Score by periods	151	2na	Total
Saint Joseph's	30	27	57
UCF	40	37	77

Last FG - SJU 2nd-02:34, UCF 2nd-00:34. Largest lead - SJU by 3 1st-17:44, UCF by 23 2nd-09:14. SJU led for 01:52. UCF led for 34:18. Game was tied for 03:50.

Score tied - 4 times. Lead changed - 4 times



Official Basketball Box Score -- Game Totals -- Final Statistics UCF vs Western Ky. 11/18/18 6:30 pm at HTC Center (Conway, SC)

UCF 78 • 4-1

			Total	3-Ptr		Re	boun	ds							
##	Player		FG-FGA	FG-FGA	FT-FTA	Off	Def	Tot	PF	TP	Α	TO	Blk	StI	Min
35	Smith,Collin	f	1-3	0-0	0-0	2	6	8	4	2	0	2	0	0	17
24	Fall,Tacko	с	6-8	0-0	1-9	2	4	6	3	13	2	2	2	0	25
01	Taylor,B.J.	g	3-11	2-4	5-7	1	0	1	0	13	4	2	0	1	37
02	Allen, Terrell	g	2-5	0-0	4-6	0	2	2	2	8	7	1	0	4	35
15	Dawkins, Aubrey	g	8-13	5-9	0-0	0	4	4	3	21	4	0	0	0	38
04	DeJesus,Ceasar		2-3	0-0	0-0	0	2	2	0	4	2	2	0	1	17
20	Bertz,Frank		3-9	3-7	2-2	1	2	3	1	11	1	1	0	1	18
21	Brown,Chad		3-3	0-0	0-0	1	4	5	4	6	0	1	1	0	13
	Team					4	1	5							
	Totals		28-55	10-20	12-24	11	25	36	17	78	20	11	3	7	200
	FG % 1st Half: 12-27 44.4% 2nd half: 16-28 57.1% Game: 28-55 50.9% Deadball 3FG % 1st Half: 3-9 33.3% 2nd half: 7-11 63.8% Game: 10-20 50.0% Rebounds FT% 1st Half: 1-6 16-7% 2nd half: 11-18 61.1% Game: 12-24 50.0% 5														

Western Ky. 62 • 2-1

			Total	3-Ptr		Re	boun	ds							
##	Player		FG-FGA	FG-FGA	FT-FTA	Off	Def	Tot	PF	TP	Α	TO	Blk	StI	Min
02	SAVAGE, Jared	f	5-11	2-6	0-0	0	1	1	5	12	2	1	0	0	36
13	MURRAY, Desean	f	0-1	0-0	4-4	2	1	3	3	4	1	2	0	1	16
23	BASSEY, Charles	С	10-18	1-1	4-9	5	5	10	3	25	1	3	1	2	33
04	ANDERSON, Josh	g	0-5	0-1	0-0	0	2	2	4	0	5	2	1	2	26
11	HOLLINGSWORTH, T.	g	4-13	1-3	5-6	0	2	2	2	14	1	1	0	1	38
00	SMITH, Tolu		0-0	0-0	0-0	0	2	2	3	0	0	0	0	0	7
14	NELSON, Marek		1-3	0-0	1-2	1	0	1	1	3	0	1	1	1	15
20	BANTON, Dalano		2-4	0-1	0-0	0	7	7	3	4	4	3	1	0	23
21	OHMER, Jake		0-0	0-0	0-0	0	0	0	0	0	1	2	0	0	6
	Team					3	3	6							
_	Totals		22-55	4-12	14-21	11	23	34	24	62	15	15	4	7	200
	FG % 1st Half: 13-34 38.2%	2r	nd half: 9-	-21 42.9	9% Gai	me:	22-55	4	0.0%						Deadball
	3FG % 1st Half: 3-7 42.9%	2r	nd half: 1	1-5 20.0		me:	4-12		3.3%					R	Rebounds
	FT % 1st Half: 3-6 50.0%	2r	nd half: 11	I-15 73.	3% Gai	me:	14-21	6	6.7%						4

Officials: Mike Eades,Mike Roberts,Gerry Pollard Technical fouls: UCF-Smith,Collin. Western Ky.-ANDERSON, Josh. Attendance: 3018 Myrtle Beach Invitational Championship Game

Score by periods	1st	2nd	Total
UCF	28	50	78
Western Kv	32	30	62

Official Basketball Box Score -- Game Totals -- Final Statistics Northern Ky. vs UCF 11/24/18 6:00 pm at Orlando, Fla. (CFE Arena)

Northern Ky. 53 ● 6-1

			Total	3-Ptr		Reb	ooun	ds							
##	Player		FG-FGA	FG-FGA	FT-FTA	Off	Def	Tot	PF	TP	Α	TO	Blk	Stl	Min
32	Dantez Walton	f	4-7	2-4	1-2	1	4	5	5	11	1	2	0	0	28
34	Drew McDonald	f	8-16	3-7	3-6	1	7	8	2	22	2	1	1	0	36
02	Paul Djoko	g	0-3	0-2	0-0	0	1	1	1	0	2	0	1	1	28
05	Zaynah Robinson	g	1-12	0-4	0-0	0	3	3	4	2	4	1	0	1	36
15	Tyler Sharpe	g	4-12	3-8	2-4	0	5	5	4	13	3	0	0	0	30
00	Silas Adheke		0-0	0-0	0-0	0	0	0	3	0	1	1	0	0	4
04	Adrian Nelson		0-0	0-0	0-0	1	0	1	0	0	1	0	0	0	3
12	Trevon Faulkner		1-5	0-3	1-3	3	2	5	3	3	0	0	0	0	18
25	Bryant Mocaby		0-3	0-3	0-0	0	0	0	1	0	0	0	0	0	9
33	Chris Vogt		1-1	0-0	0-2	0	2	2	5	2	0	0	1	0	8
	Team					1	4	5				1			
	Totals		19-59	8-31	7-17	7	28	35	28	53	14	6	3	2	200

FG % 1st Half: 11-29 37.9% 2nd half: 8-30 26.7% Game: 19-59 32.2% 3FG % 1st Half: 6-16 37.5% 2nd half: 2-15 13.3% Game: 8-31 25.8% FT% 1st Half: 4-10 40.0% 2nd half: 3-7 42.9% Game: 7-17 41.2%

UCF 66 • 5-1

			Total	3-Ptr		Rel	ooun	ids _							
##	Player		FG-FGA	FG-FGA	FT-FTA	Off	Def	Tot	PF	TP	Α	TO	Blk	Stl	Min
35	Smith,Collin	f	2-6	1-1	2-4	2	7	9	3	7	2	2	0	0	23
24	Fall,Tacko	С	7-8	0-0	6-15	3	6	9	3	20	0	1	1	0	23
01	Taylor,B.J.	g	1-8	1-4	7-11	0	5	5	1	10	3	1	0	1	34
02	Allen,Terrell	g	2-6	0-0	1-4	1	3	4	4	5	5	0	0	0	26
15	Dawkins, Aubrey	g	5-9	2-5	0-0	0	5	5	3	12	1	4	1	0	34
10	Griffin,Dayon		2-4	0-1	0-0	0	1	1	0	4	2	0	0	0	13
20	Bertz,Frank		1-4	1-3	0-1	2	2	4	0	3	0	0	0	0	14
21	Brown,Chad		2-4	0-0	1-1	0	7	7	1	5	0	0	3	0	21
22	McSpadden,Chance		0-1	0-0	0-0	1	3	4	2	0	1	0	0	0	12
	Team					1	2	3				1			
	Totals		22-50	5-14	17-36	10	41	51	17	66	14	9	5	1	200

FG % 1st Half: 9-24 37.5% 2nd half: 13-26 50.0% Game: 22-50 44.0% 3FG % 1st Half: 3-8 37.5% 2nd half: 2-6 33.3% Game: 5-14 35.7% FT% 1st Half: 13-22 59.1% 2nd half: 4-14 28.6% Game: 17-36 47.2% Deadball Rebounds

Officials: Wesley Ford,Bill Jacobson,Doug Simmons Technical fouls: Northern Ky.-None. UCF-None. Attendance: 3374

Score by periods	1st	2nd	Total
Northern Ky.	32	21	53
LICE	34	32	66

Last FG - NKU 2nd-02:21, UCF 2nd-02:45. Largest lead - NKU by 1 1st-17:05, UCF by 19 2nd-10:16. NKU led for 00:59. UCF led for 36:28. Game was tied for 02:33.

Score tied - 3 times. Lead changed - 4 times.

Official Basketball Box Score -- Game Totals -- Final Statistics Alabama vs UCF 11/29/18 7:00 pm at Orlando, Fla. (CFE Arena)

Alabama 64 ● 5-2

			Total	3-Ptr		Reb	ooun	ds .							
##	Player		FG-FGA	FG-FGA	FT-FTA	Off	Def	Tot	PF	TP	Α	TO	Blk	Stl	Min
00	Donta Hall	f	5-10	0-0	1-2	6	3	9	4	11	0	3	2	0	27
30	Galin Smith	f	0-1	0-0	1-2	0	1	1	3	1	0	1	1	0	10
02	Kira Lewis Jr.	g	6-11	2-5	0-0	0	2	2	4	14	2	2	0	0	32
10	Herbert Jones	g	3-9	0-1	1-2	2	4	6	3	7	1	3	0	0	28
23	John Petty	g	2-10	1-7	0-0	4	4	8	1	5	1	3	0	1	31
03	Alex Reese		5-14	2-7	2-2	2	1	3	2	14	2	1	0	0	28
04	Daniel Giddens		0-3	0-0	1-2	1	0	1	1	1	1	0	0	0	4
05	Avery Johnson Jr.		1-1	0-0	0-0	0	0	0	0	2	1	0	0	0	8
12	Dazon Ingram		1-1	0-0	3-4	0	6	6	5	5	4	1	1	2	18
34	Tevin Mack		2-6	0-4	0-0	1	2	3	1	4	2	0	1	0	14
	Team					3	4	7							
	Totals		25-66	5-24	9-14	19	27	46	24	64	14	14	5	3	200
3F0	6 % 1st Half: 1-8 12	.5% 2nd		-37 43.2 -16 25.0 -4 75.0	% Gan		5-66 5-24 9-14	20	.9% .8% .3%						Deadball ebounds 2

UCF 70 • 6-1

		Total	3-Ptr		. Rel	boun	ids į							
##	Player	FG-FGA	FG-FGA	FT-FTA	Off	Def	Tot	PF	TP	Α	TO	Blk	Stl	Min
35	Smith,Collin f	0-2	0-1	1-2	0	6	6	2	1	1	1	0	0	19
24	Fall,Tacko d	5-8	0-0	0-3	2	0	2	4	10	0	2	4	0	19
01	Taylor,B.J.	6-11	3-5	9-11	0	0	0	2	24	2	3	0	1	37
02	Allen,Terrell g	2-4	0-0	1-2	0	4	4	4	5	4	2	0	0	34
15	Dawkins, Aubrey	3-10	0-4	10-10	0	2	2	1	16	3	1	1	2	36
04	DeJesus,Ceasar	0-0	0-0	0-0	0	0	0	0	0	0	0	0	0	8
10	Griffin,Dayon	1-4	1-3	0-0	0	1	1	0	3	2	0	0	0	15
20	Bertz,Frank	1-2	1-2	0-0	0	1	1	0	3	0	0	0	0	5
21	Brown,Chad	3-4	0-0	2-8	1	7	8	1	8	0	0	1	2	27
	Team				1	4	5							
	Totals	21-45	5-15	23-36	4	25	29	14	70	12	9	6	5	200

FG % 1st Half: 8-20 40.0% 2nd half: 13-25 52.0% Game: 21-45 46.7% 3FG % 1st Half: 2-7 28.6% 2nd half: 3-8 37.5% Game: 5-15 33.3% FT % 1st Half: 11-15 73.3% 2nd half: 12-21 57.1% Game: 23-36 6.32 Officials: Garrick Shanno,Ron Groover,Michael Stephens Technical fouls: Alabama-None. UCF-None. Attendance: 4449

Score by periods	1st	2nd	Total
Alabama	25	39	64
UCF	29	41	70

Last FG - ALA 2nd-00:14, UCF 2nd-02:14. Largest lead - ALA by 2 2nd-16:57, UCF by 12 1st-10:32. ALA led for 00:29. UCF led for 37:29. Game was tied for 02:02.