GHTS 2019 UC

11 Conference Championships | 13 NCAA Regional Appearances | 103 MLB Draft Picks

GAME **INFORMATION**

Date: May 21-26 Times: TBA Site: Clearwater, Fla. Stadium: Spectrum Field
Watch: American Digital Network

Listen: FM96.9/AM740 The Game Live Stats: aac.statbroadcast.com

2019 SCHEDULE

<u> </u>	/ JCHEDULE	
february		6-2
15	, siena	W, 2-1
16	siena	W, 5-1
17	siena	W, 7-1
19	stetson	W, 10-2
22	#15 auburn	L, 4-1
23	#15 auburn	W, 6-1
24	#15 auburn	L, 13-9
27	#3 florida	W, 12-9

march		11-9
1	jacksonville	L, 8-5
2	jacksonville	W, 3-0
3	jacksonville	W, 6-4
6	ball state	W, 9-8 (13)
8	penn state	L, 5-2
9	penn state	W, 5-3
10	penn state	L, 11-5
12	yale	W, 7-5
13	yale	W, 8-1
15	VCU	W, 10-9
16	VCU	L, 4-3
17	VCU	W, 8-2
19	#14 florida state	W, 9-7
22	#14 ecu*	L, 13-8
23	#14 ecu*	L, 7-4
24	#14 ecu*	L, 6-5
27	north florida	W, 5-0
29	uconn*	W, 2-1
30	uconn*	L, 3-1 (11)
31	uconn*	L, 10-0 (7)

<u>april</u>		10-7
2	stetson	W, 13-4
5	south florida*	W, 4-1
6	south florida*	W, 5-0
7	south florida*	L, 6-3
9	jacksonville	W, 8-2
12	cincinnati*	W, 15-0 (8)
13	cincinnati*	L, 8-3
13	cincinnati*	L, 7-6
16	fau	L, 5-3
18	wichita state*	L, 8-6
19	wichita state*	W, 11-2
20	wichita state*	L, 6-4
23	bethune-cookman	W, 5-4 (10)
26	memphis*	W, 12-11
27	memphis*	L, 12-7
28	memphis*	W, 7-6
30	north florida	W, 9-7 (11)

may		7-2
3 ′	tulane*	L, 6-2
4	tulane*	W, 4-2
5	tulane*	W, 5-2
7	bethune-cookman	W, 6-5
8	#18 miami	W, 8-7
14	#29 fau	W, 13-10
16	houston*	W, 8-0
17	houston*	L, 2-0
18	houston*	W, 11-10 (11)
21	tulane^	7 pm

The American Championship 21-26 31-6/3 6/7-6/9 NCAA Regionals NCAA Super Regionals 6/15-6/26 College World Series

Home games in bold

* Denotes games in The American

^ Denotes The American Championship All game times are EST.

THE AMERICAN CHAMPIONSHIP



RECORD: 34-20, 11-13 **CONFERENCE**: The American LAST SEASON: 35-21, 13-10

HEAD COACH: Greg Lovelady, Miami '01

CAREER RECORD: 233-119 SCHOOL RECORD: 109-63



KNIGHT **NOTES**

leading off

• The Knights are the No. 6 seed in the 2019 American Athletic Conference Championship and will be in the bracket of Tulane, Cincinnati and Memphis.

- UCF wrapped up the regular season with a walk-off victory to down Houston in the final series of the year.
- Still in the mix for a postseason bid, the Knights climbed up more than 30 spots in the RPI over the last three weeks.

we made it

- · After an exhausting regular season, UCF enters the week vying for its first tournament title in The American.
- The Knights are 5-9 in The American Championship, including deep runs in 2014 and 2017.
- Due to a bye series for the penultimate weekend of the year, the Black and Gold will have a starting pitching staff that will be relatively well-rested to start the week.
- · Chris Williams made his last start against FAU on May 14. Grant Schuermann went to the mound in the series opener against Houston, Jordan Spicer followed for game two.

- After an exhausting regular season, UCF enters the week vying for its first tournament title in The American.
- The Knights are 5-9 in The American Championship, including deep runs in 2014 and 2017.
- Due to a bye series for the penultimate weekend of the year, the Black and Gold will have a starting pitching staff that will be relatively well-rested to start the week.
- Chris Williams made his last start against FAU on May 14. Grant Schuermann went to the mound in the series opener against Houston, Jordan Spicer followed for game two.

knights are hot

- The Black and Gold won 11 of its final 14 games to finish the regular season.
- The Knights belted 16 home runs during that span, led by six from Dallas Beaver. Matthew Mika also powered the way with nine of UCF's 22 stolen bases.
- · Beaver, Dalton Wingo and Brandon Hernandez combined for exactly half of the Knights' 88 RBI down the stretch.

all-conference nods

UConn ECU Houston

Temple Tulane USF

- UCF saw three players selected to the The American's All-Conference teams.
- Matthew Mika earned his first career First Team nod after leading the league in stolen bases, while hitting .320 with 33 RBI. It was his third postseason selection by The American.
- · Graduate transfer Grant Schuermann made a mark in his Ione year in the league. The southpaw posted seven quality starts to go along with six wins and a 3.57 ERA to earn Second Team honors.
- Redshirt junior Ray Alejo notched his second straight Second Team nod with a .311 batting average, 27 RBI and a teamhigh 44 runs scored.

UCF & THE AMERICAN TOURNAMENT TALE OF THE TAPE

001	X IIIE AIII	<u> ERICAI</u>	1 100	KINAPIENI
Year	Opp.	Score	Result	Location
2014	UConn	7-6	W	Clearwater, Fla.
	Temple	6-2	W	Clearwater, Fla.
	Houston	13-8	L	Clearwater, Fla.
2015	ECU	4-3	L	Clearwater, Fla.
	UConn	4-3	L(11)	Clearwater, Fla.
2016	Tulane	4-3	L	Clearwater, Fla.
	Cincinnati	7-6	W	Clearwater, Fla.
	Tulane	5-0	L	Clearwater, Fla.
2017	ECU	14-3	L	Clearwater, Fla.
	Tulane	8-3	W	Clearwater, Fla.
	USF	12-0	W	Clearwater, Fla.
	ECU	4-0	L	Clearwater, Fla.
2018	ECU	8-4	L	Clearwater, Fla.
	Houston	6-2	L	Clearwater, Fla.
Year	Result	Record		Location
2014	T-3rd	2-1		Clearwater, Fla.
2015	T-7th	0-2		Clearwater, Fla.
2016	T-5th	1-2		Clearwater, Fla.
2017	T-3rd	2-2		Clearwater, Fla.
2018	T-7th	0-2		Clearwater, Fla.
Oppon	ent			Record
Cincin				1-0

TALL OF THE	IAFE			
OFFENSE	OVR	CONF	WIN	LOSS
Batting Avg.	.272	.255	.303	.215
Slugging Pct.	.425	.409	.465	.352
On-Base Pct.	.375	.367	.406	.319
Doubles	103	44	75	28
Triples	9	4	7	2
Home Runs	53	24	34	19
Walks	255	120	175	80
Stolen Bases/Att	88-111	33-42	58-75	30-36
PITCHING/DEF.	OVR	CONF	WIN	LOSS
ERA	4.16	4.76	2.95	6.36
Complete Games	1	1	1	0
Saves	15	5	15	0
Strikeout/Walks	458/230	168/88	325/149	133/81
Opp. BA.	.257	.279	.225	.309
Errors	54	23	30	24
Double Plays	44	19	32	12
Fielding Percentage	.973	.973	.976	.966













ECU SERIES

ECU			14-37
H: 8-13. A: 5	10 1	1. 1 E DC	
	<u>-17, 1</u>	V. I-J, FJ	
5/23/2017	Ν	L	14-3
5/26/2017	Ν	L	4-0
3/23/2018	Н	W	9-1
3/25/2018	Н	L	11-6
5/22/2018	Ν	L	8-4
3/22/2019	Α	L	13-8
3/23/2019	Α	L	7-4
3/2//2010	^	1	6-5

Game 1 - March 22 - Loss, 13-8

WP: Alec Burleson, LP: Chris Williams Matthew Mika - 2-3, 3 RBI, 2 R, 2 BB, 1 HR

Game 2 - March 23 - Loss, 7-4

WP: Zach Barnes, LP: Grant Schuermann Matthew Mika - 1-2, 1 R

Game 3 - March 24 - Loss, 6-5

WP: Evan Voliva, LP: Garrett Westberg Tyler Osik - 3-5, 3 RBI, 1 R, 1 HR

2



CINCINNATI **SERIES**

CINCINNATI			12-7
H: 7-2, A: 4-5	, N:	1-0, PS: 0	-0
5/13/2017	Α	W	3-1
5/14/2017	Α	L	8-5
4/13/2018	Н	W	5-4
4/14/2018	Н	W	11-2
4/15/2018	Н	L	9-6
4/12/2019	Α	W	15-0 (8)
4/13/2019	Α	L	8-3
1/12/2010	٨	1	7 4

Game 1 - April 12 - Win, 15-0 (8)

WP: Grant Schuermann, LP: AJ Kullman Dalton Wingo - 3-6, 4 RBI, 2 R

Game 2 - April 13 - Loss, 8-3

WP: Evan Shawver, LP: Chris Williams Anthony George - 1-3, 1 RBI

Game 3 - April 14 - Loss, 7-6

WP: Clayton Colvin, LP: Zach Hunsicker Dalton Wingo - 3-5, 1 RBI, 2 R

3



TULANE SERIES

TULANE			24-24
H: 10-9, A: 1	2-12,	N: 2-3,	PS: N/A
5/6/2017	Α	L	3-4
5/7/2017	Α	W	11-1
5/25/2017	Ν	W	8-3
5/18/2018	Н	W	7-6 (12)
5/18/2018	Н	W	3-2
5/3/2019	Α	L	6-2
5/4/2019	Α	W	4-2
E /E /2010	٨	۱۸/	5.2

Game 1 - May 3 - Loss, 6-2

WP: Kaleb Roper, LP: Grant Schuermann Ray Alejo - 1-4, 1 RBI, 1 R, 1 HR

Game 2 - May 4 - Win, 4-2

WP: Chris Williams, LP: Keagan Gillies Brandon Hernandez - 1-3, 2 RBI, 1 R

Game 3 - May 5 - Win, 5-2

WP: David Litchfield, LP: Brendan Cellucci Jordan Spicer - 6 IP, 9 K, 4 H, 1 R

4



UCONN SERIES

	1 41 4	<u> </u>	<u> </u>
CONNECTIC		2 DC:	8-13
H: 4-5, A: 2-	5, IN: Z	<u>-3, PS:</u>	N/A
4/22/2017	Н	L	6-5
4/23/2017	Н	W	8-2
4/7/2018	Α	W	10-8 (11)
4/8/2018	Α	L	6-2
4/8/2018	Α	L	7-6
3/29/2019	Н	W	2-1
3/30/2019	Н	L	3-1 (11)

Game 1 - March 29 - Win, 2-1

WP: Grant Schuermann, LP: Mason Feole Grant Schuermann - 9 IP. 4 K. 4 H. 1 R

Game 2 - March 30 - Loss, 3-1 (11)

WP: Jacob Wallace, LP: Garrett Westberg Chris Williams - 7 IP, 2 K, 5 H, 1 R

Game 3 - March 31 - Loss, 10-0 (7)

WP: Jimmy Wang, LP: Jaylyn Whitehead Chandler Robertson - 1-2

5



HOUSTON SERIES

10-0 (7)

3/31/2019

HOUSTON			24-30
H: 12-10, A:	10-16,	N: 2-4	I, PS: N/A
4/1/2017	Н	L	3-1
4/2/2017	Н	W	6-1
5/5/2018	Α	W	3-2
5/5/2018	Α	W	6-4 (12)
5/6/2018	Α	L	6-3
5/16/2019	Н	W	8-0
5/17/2019	Н	L	2-0
5/18/2019	н	\//	11_10 (11)

Game 1 - May 16 - Win, 8-0

WP: Grant Schuermann, LP: Lael Lockhart, Jr. Dallas Beaver - 1-3, 3 RBI, 2 R

Game 2 - May 17 - Loss, 2-0

WP: Sean Bretz, LP: Garrett Westberg Jordan Spicer - 6 IP, 6 K, 5 H, 0 R

Game 3 - May 18 - Win, 11-10 (11)

WP: Luis Ferrer, LP: Nolan Bond Brandon Hernandez (2-5, 4 RBI)

7



MEMPHIS SERIES

MEMPHIS			22-23
H: 10-11, A:	8-8, N	1: 4-4, PS	: N/A
4/29/2017	H	Ĺ	9-4
4/30/2017	Н	W	2-1
3/30/2018	Α	W	7-1
3/30/2018	Α	L	9-0
3/31/2018	Α	W	9-3
4/26/2019	Н	W	12-11
4/27/2019	Н	L	12-7
1/20/2010	1.1	۱۸/	7 6

Game 1 - April 26 - Win, 12-11

WP: Grant Schuermann, LP: Hunter Smith Dallas Beaver - 2-4, 5 RBI, 3 R, 2 HR

Game 2 - April 26 - Loss, 12-7

WP: Chris Durham, LP: Chris Williams Dallas Beaver - 3-5.1 R

Game 3 - April 27 - Win, 7-6

WP: Jaylyn Whitehead, LP: Colton Neel Brandon Hernandez - 2-4, 2 RBI, 1 R

8



WICHITA STATE **SERIES**

WICHITA STA			3-3
H: 2-1, A: 1-	<u>2, N: N</u>	<u>I/A, PS: I</u>	N/A
4/27/2018	· H	W	9-5
4/28/2018	Н	L	5-4
4/29/2018	Н	W	8-4
4/18/2019	Α	L	8-6
4/19/2019	Α	W	11-2
4/20/2019	Α	L	6-4

Game 1 - April 18 - Loss, 8-6

WP: Liam Eddy, LP: Grant Schuermann Tyler Osik - 2-3, 3 RBI

Game 2 - April 19 - Win, 11-3

WP: Chris Williams, LP: Preston Snavely Matthew Mika - 2-6, 4 RBI, 2 R

Game 3 - April 20, Loss, 6-4

WP: Clayton McGinness, LP: Garrett Westberg Griffin Bernardo - 1-3, 2 RBI, 1 R









SERIES SNAP	SHOT						
OPP	GP AVG	R H	SB-AT	ERA	BB	K	TOP PITCHER TOP HITTER
SIENA	3 .310	15 31	10-10	1.00	16	41	HELSEL, 2 IP, 6 K BERNARDO, .455 BA, 2 RBI, 3 XB
AUBURN	3 .248	16 25	3-3	5.33	19	24	HOLLOWAY, 5 IP, 5 K, 0 R OSIK, .417 BA, 2 RBI, 1 HR, 2 2B
JACKSONVILLE	3 .236	14 21	4-8	2.33	11	29	WILLIAMS, 6 IP, 8 K OSIK, .364 BA, 3 R, .364 SLG
PENN STATE	3 .217	12 20	1-2	5.67	10	25	KEMP, 2 IP, 5 K OSIK, .375 BA, 2 RBI, 2 R
YALE	2 .354 3 .324	15 23	8-8	3.00	<u>5</u> 3	16	WHITEHEAD, 5 IP, 0 R MIKA, .571 BA, 2 RBI, 2 2B
VCU ECU	3 .324 3 .262	21 34 17 27	8-11 3-4	3.67 8.62	9	33 15	HOLLOWAY, 7 IP, 7 K, 0 R OSIK, .538 BA, 4 RBI, 1 HR, 6 R WHITEHEAD, 3 IP, 1 K ALEJO, .467 BA, 3 RBI, 4 XB
UCONN	3 .161	3 14	2-2	4.33	9	23	SCHUERMANN, 9 IP, 1 ER ROBERTSON, 500 BA, 1 RBI, 1 BB
SOUTH FLORIDA	3 .255	12 24	1-2	1.33	9	22	WILLIAMS, 6.1 IP, 6 K, 0 R WINGO, .364 BA, 3 RBI, 1 R
CINCINNATI	3 .245	24 24	3-3	5.11	10	24	SCHUERMANN, 6 IP, 5 K, 0 R WINGO, .462 BA, 5 RBI, 5 R, 3 XBH
WICHITA STATE	3 .260	21 27	9-11	5.04	8	17	WILLIAMS, 6 IP, 7 K, 1 ER BEAVER, .417 BA, 4 BB, 2-2 SB
MEMPHIS	3 .315	34 26	7-9	8.33	15	27	WESTBERG, 0 R, 3 K, 3.1 IP MIKA, .500 BA, 3-3 SB,
TULANE	3 .238	11 24	4-5	3.46		21	SPICER, 6 IP, 9 K, 1 ER HERNANDEZ, 4 RBI, 2 H, 1 R, 1 HR
HOUSTON	3 .283	19 30	5-7	2.48	21	26	SCHUERMANN, 8 IP, 0 R ROBERTSON, .500 BA, 5 RBI
MIDWEEK SN.	APSHOT						
OPP	AVG	R H	SB-AT	ERA	BB	K	TOP PITCHER TOP HITTER
STESTON	.314	10 11		2.00	4	11	KEMP, HAKANSON - 3 K, 1 IP ALEJO, 2-3, 4 RBI, 1 HR
FLORIDA	.341	12 14		1.00	7	10	HAKANSON, 4 K, 2.2 IP OSIK, 3-5, 2 RBI
BALL STATE	.275	9 11		3.46	8	12	HAKANSON, 4 K, 2.2 IP MIKA, 2-2, 2 R, 1 RBI, 1 2B
FLORIDA STATE NORTH FLORIDA	.270	9 10 5 11		5.00	10 4	13 7	WHITEHEAD, 4 K, 2.0 IP OSIK, 2-4, 3 RBI, 2 R
STETSON	.344 .324	13 12		0.00 3.00	8	10	SPICER, 6 IP, 3 K, 0 R BEAVER, 2-2, 3 RBI, 1 R, 2 BB HAKANSON, 1 IP, 3 K BEAVER, 2-2, 2 RBI
JACKSONVILLE	.289	8 11		2.00	8	7	WHITEHEAD, 3 IP, 3 K, 0 R OSIK, 1-4, 4 RBI, 1 HR
FAU	.152	3 5		5.00	5	6	HAKANSON, 1 IP, 3 K, 0 R MIKA, 1-3, 2 RBI, 1 SB
BETHUNE-COOKMAN	.306	5 11		1.80	9	6	SPICER, 5 IP, 2 K, 3 R, 1 ER MIKA, 3-5, 3 RBI, 2 R, 1 HR
NORTH FLORIDA	.279	7 10		3.27	5	5	WHITEHEAD, 4.1 IP, 2 K, 1 ER BEAVER, 3-5, 3 RBI, 1 R
BETHUNE-COOKMAN	.267	6 8		0.00	2	5	WHITEHEAD, 5 IP, 4 K, 0 ER OSIK, 3-4, 1 R
MIAMI	.265	8 9		7.00	4	8	LITCHFIELD, 1.1 IP, 8 K, 2 ER OSIK, 1-3, 2 RBI, 2 R
FAU	.349	13 15	0-0	10.00	2	10	WESTBERG, 2.2 IP, 3 K, 0 H WINGO, 4-5, 3 HR, 6 RBI
SERIES SNAP	SHOT						
Feb. 15-17	Siena	Orlando, Fla.					UCF starts the year 3-0 for the 18th time in
	UCF leads 57-4	John Euliano Park	UCFKnight:	s.tv	3-0		program history.
Feb. 19	Stetson	Orlando, Fla.					Knights use a 11-hit, 10-run, 11-strikeout
F 1 00 04	UCF leads 74-48	John Euliano Park	UCFKnight:	s.tv	1-0		night to win first midweeker of the year
Feb. 22-24	No. 15 Auburn Auburn leads 5-3	Orlando, Fla. John Euliano Park	UCFKnight:	c tu	1-2		UCF throws two five-hitters but can't win home series against the No. 15 Tigers
Feb. 27	at No. 5 Florida	Gainesville, Fla.	OCEKIIGII	S.LV	1-2		No return trip needed for this series after the
100.27			SEC Netwo	ork +	1-0		Knights made it four straight wins
March 1-3	Jacksonville	Orlando, Fla.					UCF bounces back from a series opening loss
	UCF leads 45-39	John Euliano Park	UCFKnight :	s.tv	2-1		as Chris Williams makes his 2019 debut
March 6	Ball State	Orlando, Fla.					The Knights needed 13 innings and three
M	Tied 2-1	John Euliano Park	UCFKnight:	s.tv	1-0		multi-run rallies to beat the Cardinals
March 8-10	Penn State Penn State leads 2-1	Orlando, Fla.	UCFKnight:	c tu	1-2		Knights drop series finale after giving up seven runs in the seventh inning.
March 12-13	Yale	Orlando, Fla.	OCEKIIGII	S. LV	1-2		Pitching leads Knights to a two-game sweep
march 12 10	Yale leads 4-3-2	John Euliano Park	UCFKnight:	s.tv	2-0		over the Bulldogs, while offense hits .354
March 15-17	VCU	Orlando, Fla.					The Knights issue just three walks to 33
	UCF leads 4-3	John Euliano Park	UCFKnight :	s.tv	2-1		strikeouts, top four of order drive in 15 runs
March 19	at Florida State	Tallahassee, Fla.					Knights knock off the Noles for the first time
March 22-24	FSU leads 35-7 at ECU	Dick Howser Stadium	ACC Netwo	<u>ork Extra</u>	1-0		since 2014.
March 22-24		Greenville, N.C.	V DVI		0-3		UCF swept for the first time since 2017.
March 27	ECU leads 37-14 North Florida	<u>Clark-LeClair Stadium</u> Orlando, Fla.	ADIN		0-5		Knights bounce back from ECU series with
march 27	UNF leads 13-10	John Euliano Park	UCFKnight:	s.tv	1-0		second shutout of the year.
March 29-31	UConn	Orlando, Fla.					Knights run out of steam, after series opener
	UConn leads 12-11		UCFKnight :	s.tv	1-2		and held to three runs on the weekend.
April 2	Stetson	DeLand, Fla.					The Knights scored 13 runs on 12 hits to
April 5-7	UCF leads 74-48 South Florida	Conrad Park Orlando, Fla.	UCFKnight:	s.tv	1-0		improve to 9-0 in midweek contests Knights win the war, the War On I-4 series
April 9-7	USF leads 73-67	John Euliano Park	UCFKnight	s tv	2-1		and the War On I-4 all-sports trophy.
April 9	at Jacksonville	Jacksonville, Fla.	oor killyill				Knights score six runs over the final three
	UCF leads 45-39	John Sessions Stadium	1		1-0		innings, wile bullpen tosses 5.2 scoreless.
April 12-14	at Cincinnati	Cincinnati, Ohio					After run ruling the Bearcats, the Knights
Amuil 1.4	UCF leads 12-7	Marge Schott Stadium	1		1-2		see the series slip away with a walk-off homer.
April 16	FAU	Orlando, Fla.	UCFKniaht	a to 1	0-1		UCF drops first midweeek contest of the year after allowing two-run lead to slip away.
April 18-20	UCF leads 44-36 at Wichita State	John Euliano Park Wichita, Kan.	UCFKnight	S.TV	0-1		After rallying to a 11-3 second-game win to
71pm 10 20	Tied 3-3	Eck Stadium			1-2		tie the series, the Knights fall in the finale 6-4
April 23	Bethune-Cookman	Orlando, Fla.					Matthew Mika started the game with a solo
A	UCF leads 82-17	John Euliano Park	UCFKnight	s.tv	1-0		homer and finished it with a walk-off single.
April 26-28	Memphis Memphis leads 23-22	Orlando, Fla.	IICEV night	c tu	2-1		Beaver homered twice on Skinner Strong Knight Lyons hit walk-off single to clinch series
April 30	at North Florida	Jacksonville, Fla.	UCFKnight	5.17	2-1		Knights rally to tie game in the ninth and score
	UNF leads 13-10	Harmon Stadium			1-0		four in the 11th to win the game
May 3-5	at Tulane	New Orleans, La.					UCF rallies to earn the first road series win of
M 7	Series is tied 24-24				2-1		the season, including a late rally in the finale
May 7	Bethune-Cookman	Orlando, Fla.	LICEK-:		1 0		UCF rallied from five runs down to complete
May 8	UCF leads 82-17 at Miami	John Euliano Park Miami, Fla.	UCFKnight	S.LV	1-0		the season sweep of the Wildcats. The Knights held off a late surge by Miami
, 0	Miami leads 29-9	Mark Light Field	ACC Netw	ork Extra	1-0		to post their fourth ranked win of the year.
May 14	at FAU	Boca Raton, Fla.					Wingo ties single-game record with three
·	UCF leads 44-36	FAU Baseball Stadiu	JM		1-0		home runs to give Knights fifth win in a row.
May 16-18	Houston	Orlando, Fla.			_		Brandon Hernandez walk-off single in the 11th
May 21 24	UCF leads 30-24	John Euliano Park	UCFKnight	s.tv	2-1		seals the series on Senior Knight
May 21-26	AAC Tournament UCF is 5-7	Clearwater, Fla. Spectrum Stadium	VDVI				The Knights go for their first tournament title in the American
	UCI 13 U-/	Spectrom studiom	ADIN				III the American









QUICK FACTS

School Name: University of Central Florida

Location: Orlando, Fla. Founded: 1963 Enrollment

68,000+

Nickname: Knights Colors: Black and Gold Affiliation: NCAA Division I

Conference: American Athletic Conference, The American President: Dr. Dale Whittaker (Texas A&M '83) Athletics Director: Dr. Daniel J. White (Notre Dame '02) Baseball Administrator: David Hansen (Florida '92) Faculty Representative: Dr. Manoj Chopra (Birla I.T. '85) Athletics Department Phone: (407) 823-3213 Ticket Office Phone: (407) 823-1000 Athletics Website: www.UCFKnights.com

UCF Baseball on Social Media: Facebook

Twitter Instagram

communications department

Associate A.D./Communications: Andv Seelev

BASEBALL CONTACT Assistant Director/Communications Office Phone: (407) 823–5395 Cell Phone: (317) 313-7486 Email: imacdougall@athletics.ucf.edu Mailina Address:

Ian MacDouaall

/UCFBaseball

@UCF_Baseball @UCF.Baseball

PO Box 163555 Orlando, FL 32816

Physical Address

UCF Spectrum Stadium 4465 Knights Victory Way Orlando, FL 32816

program information

First Year of Baseball: 1973 (47th Season) All-Time Record: 1,566-1,048-10 (.599)^p Division I Record: 1,234-777-1 (.614) Postseason Record: 16-24 (.400) Record in The American: 53-66 (.445) Championships in The American: 1 (2017) Tournament Championships in The American: 0 Record in The American Tournament: 5-9 (.357) Conference Championships: 11 (Last 2017) NCAA Regional Appearances: 11 (Last 2017) NCAA Regional Titles: 0 NCAA Super Regional Appearances: 0 NCAA Super Regional Titles: 0 College World Series Appearances: 0

stadium information
Name: John Euliano Park (Renamed 2018)

National Championships: 0

Capacity: 3,841

Field Dimensions: LF - 320, CF - 390, RF - 320 Alleys: LCF - 360, RCF - 360 Surface: Natural Grass

Record at John Euliano Park: 410-207 (.667)

staff information

Head Coach: Greg Lovelady (Miami '01) Record at UCF: 75-43 (.636)/3rd Season Career Record: 199-99 (.668)/6th Season Contact Info for Coach Lovelady: Ian MacDougall Baseball Office Phone: (407) 823-4869 Asst. Coach: Ryan Klosterman (Vanderbilt '04)/8th Asst. Coach: Nick Otte (Indiana '02)/1st Asst. Coach: Ted Tom (Shawnee State '04)/2nd Director of Operations: Drew Roberts (Xavier '07) Student Managers: Peter Amalbert and Peter Duros

2018 team information

Position Starters Returning/Lost: 17/12
Position Starters Returning/Lost: 6/2
Position Players Returning/Lost: 10/6
Pitchers Returning/Lost: 9/6 Newcomers: 17

Newcomers Pitchers/Position Players: 8/9

UCF KNIGHTS... that's it...that's who we are... call us that Please refer to the University of Central Florida as UCF when shortening the title. Derivatives such as C. Florida, Cent. Florida and C. Fla., should not be used

Also only call UCF the Knights, not the Golden Knights.

REPEAT - NOT. THE. GOLDEN. KNIGHTS... it's been over a decade.

UCF KNIGHTS

(Please don't make the SID come talk to you during the game.)

UCFACTS

senior special

- The senior class has given the Knights some key contributions in clutch situations this season
- The offensive players have accounted for 54 multi-hit and 33 multi-RBI games, as well as 53 steals.
- The old guard pitching crew accounted for 18 wins, 10 saves, 109 appearances and more than 250 strikeouts in the regular season.
- On Senior Knight, in the regular season finale against Houston, Luis Ferrer earned the win, Chandler Robertson recorded his first career three-RBI game and Brandon Hernandez smacked a walk-off RBI single in the bottom of the 11th to cap his first career four-RBI outing.

the spice is right

- Senior Jordan Spicer has reemerged as one of the go-to arms towards the end of the regular season. • The righty leads the starting pitching staff with a 3.33 ERA and has struck out 15 over his last 12 innings
- · Spicer set a career high with nine strikeouts at Tulane, before throwing six shutout innings in the

sunshine state champs

penultimate game of the regular season.

- · With the win over FAU on Tuesday, the Knights now have a victory over every Florida opponent on its 2019 schedule.
- · UCF beat No. 3 Florida, No. 14 Florida State and No. 18 Miami, marking the first time since 1985 the Knights knocked off all three
- The Black and Gold went 15-1 against Sunshine State opponents in the regular season.

wingo whack-em-all

- · Wingo's three-home run game was the first for UCF since 2001, when Chad Ehrnsberger did it on the road at Samford.
- The three home runs also tied the program record for home runs in a game, becoming just the fourth Knight to accomplish the feat.
- · The sophomore nearly hit for the home run cycle with a solo shot in the third, a three-run blast in the first and a two-run homer in the eighth.
- · His consistent play can be attributed to prescription lenses that he started wearing during the offseason.

monster mash

- With a season-high five homers against FAU, the Knights topped the 50-dingers mark this season.
- · It's the fifth time in the last 10 seasons the Knights have totaled at least 50 homers, including two of Greg Lovelady's three seasons at UCF
- Dallas Beaver and Tyler Osik are tied for the active career leader with 19, topped by Beaver's 12 in 2019.

- · Senior Chris Williams became just the 11th pitcher in program history to amass 200 strikeouts in a career.
- · On top of ranking third in school history with 85 steals, Matthew Mika is sixth with an .950 stolen base percentage.
- · With his next appearance, Garrett Westberg cracked the single-season top 10 for appearances with his 28th outing.

locking it down

- UCF has held opponents to two or fewer runs 17 times this season.
 Limiting opponent scoring has been a huge emphasis of the Greg Lovelady era, as the Knights are 62-3 when allowing two or fewer runs.
- The Knights have converted on 15 of 19 save opportunities, led by Jeff Hakanson's career-best six.

0 to 100 real quick

- · With the win on Skinner Strong Knight in the series opener against Memphis, head coach Greg Lovelady became the fastest coach to 100 wins in program history.
- · Lovelady eclipsed the mark in 159 games, beating legendary coach Jay Bergman to the mark by 31 contests. • The third-year skipper is also the only coach in program history to make an NCAA Regional in his first year in charge.

- The Knights went on a five-game winning streak ahead of its regular season final against Houston.
- Dallas Beaver, Dalton Wingo and Brandon Hernandez have combined to drive in 34 runs over the last 10 games.
- Matthew Mika has a .375 clip at the plate with 12 RBI and is 11-for-13 when stealing over the Knights' last 15 contests

- UCF has had its fair share of close games this season with 26 being decided by two runs or fewer.
- The Knights are 9-4 in one-run games and 7-6 in two-run games.
- The Black and Gold enter the weekend with 15 of its last 19 games decided by three runs or less.

- $\bullet \ \text{Matthew Mika has been on fire over the last } \overline{15} \ \text{games with a .400 clip, six RBI, } 11 \ \text{walks and nine stolen bases.}$
- The senior is one of four Knights hitting above .300 and has driven in 33 runs on the year.
- The recent surge should be no surprise with Avengers Endgame out. Mika is the biggest Marvel fan... like seriously... that's not hyperbole. He's consistently immersed in movies, comics or podcasts about his favorite superheroes.

THE AMERICAN

	W	L	T	Pct	W	L	T_	Pct	Last 10	<u>Streak</u>
ECU	20	4	0	.833	42	13	0	.764	8-2	L 1
Cincinnati	13	11	0	.542	26	29	0	.473	4-6	L 1
Tulane	12	11	0	.522	31	24	0	.564	3-7	W 1
UConn	12	12	0	.500	33	22	0	.600	6-4	L 1
Houston	12	12	0	.500	32	22	0	.593	6-4	L 1
UCF	11	13	0	.458	34	20	0	.630	8-2	W 1
Memphis	10	13	0	.435	27	26	0	.509	5-5	W 1
Wichita State	9	15	0	.375	26	29	0	.473	6-4	W 1
USF	8	16	0	.333	26	27	0	.491	4-6	L 1







SINGLE-GAME RECORDS

56, (2 times) last Monmouth (16 inn.), 3/9/08 29, UAB, 4/24/09 & Armstrong State, 4/30/87

29, UAB, 4/24/09 & Armstrong State, 4/30/8/ 28, Hartford, 3/14/10 & 28, UAB, 4/24/09 10, Monmouth, 3/3/06 5, (3 times) last Florida Memorial (8 inn.), 4/14/79 7, (2 times) last at Troy, 5/6/05 26, UAB, 4/24/09 & Florida Memorial 4/14/79 58, Florida Memorial (8 inn.), 4/14/79 19, IIII Repolylin, 2/17/12

19, LIU Brooklyn, 2/17/12

19, vs. Oklahoma, 5/11/18 13, Colby, 3/29/88 8, Manhattan, 2/24/17 & Wagner, 3/11/06 Stolen Bases Hit By Pitch Sacrifice Hits 5, (2 times) last Eckerd, 4/12/84 2, (30 times) last vs. Cincinnati, 4/14/18 **Grand Slams**

.605, Grace (23-for-38), 4/3/85 Average

pitching 17.0, Rollins, 4/29/82 28, Miami (Fla.), 5/12/85 28, Miami (Fla.), 5/12/85 28, Miami (Fla.), 5/12/85 20, Miami (Fla.), 3/9/78 Innings Hits Runs Earned Runs Walks Strikeouts 19, Bethune-Cookman, 3/21/17 7, LSU, 3/1/09 & Maryland, 2/16/07 Wild Pitches 5, Rider, 2/24/96 Pickoffs

batting

8, (2 times) last Eric Kallstrom Mon. (16 inn.), 3/9/08 6, D.J. Hicks UAB, 4/24/09 At-Bats Runs Scored at BCU, 3/17/15 6, (2 times) last Tommy Williams Hits 4, (3 times) last Shane Brown Doubles Tulane, 5/21/10 3, Wayne Gardner Fla. Memorial, 4/14/79
4, (3 times) last Dalton Wingo at FAU, 5/14/19
8, (2 times) last George Cox Charl. Southern, 2/26/02 Triples Home Runs RBI Total Bases 13, (2 times) last Logan Heiser at FSU, 3/11/15 Walks 5, Vince Zawaski SIU-E 5, (2 times) last Rylan Thomas SIU-Edwardsville, 3/29/86 nomas at USF, 4/8/17 Strikeouts (2 times) last Tony Marilla West Virginia, 3/18/93 Stolen Bases 3, (4 times) last Ben McCabe 2, (36 times) last Kam Gellinger Hit By Pitch Cincinnati, 4/12/19 Sacrifice Hits at USF, 5/14/15 1, (29 times) last Kam Gellinger UConn, 4/14/17 Grand Slams

pitching İnnings 17.0, Tommy Foy 13, (7 times) last Owen Dew 11, (4 times) last Austin Hudson Rollins, 4/29/82 ECU, 5/15/10 ECU, 3/20/09 Hits Runs Earned Runs 9, (2 times) last Jules Van Lunduyt Stetson, 4/10/93 Rice, 4/12/13 Bradley, 3/15/88 LSU, 3/1/09 Walks 8, Chris Matulis Strikeouts 18, (3 times) last Jay Scott Wild Pitches 6, Caleb Graham 6, Mitch Houck Hit By Pitch Missouri, 2/25/08 5, Tim Riegert Rider, 2/24/96 2, (5 times) last Kyle Sweat UAB (10 inn.), 5/9/08 Pickoffs Balks

fieldina Putouts

19, Shane Brown Mon. (16 inn.), 3/9/08 Assists 11, Carlos Morales Bethune-Cookman, 2/29/88 4, Griffin Bernardo, 2x last vs. UConn, 4/7/18 Errors

RANDOM FACTS

THE OLIVE BRANCH OF THE PLAYOFFS

The World Series began as an olive branch between two separate leagues that hated each other: the National and American Leagues. Although professional baseball had been around for decades, the first World Series wasn't played until after the turn of the century, marking the supposed end of a long-standing rivalry between the leagues. But New York Giants' manager John McGraw still hated the American League so much that his team refused to play in the 1904 World Series. The team said "no" to competing against the Boston Americans, largely as a result of continued tension between the AL and NL.

GET YA NACHOS

Nachos didn't appear in ballpark concession stands until 1976, where Frank Liberto sold them at a Texas Rangers game. It revolutionized baseball game snacks by creating a cheese sauce that could be served quickly from a pump and on the cheap. Liberto's condensed cheese formula only required water and leftover juice from jalapeño toppings; this mixture doubled the profits. Liberto initially had a hard time getting his chips into stadiums since they feared nachos would be too successful and detract from other snack foods. Their fears were valid—the first year of nachos at Arlington Stadium brought in \$800K compared to \$85K in popcorn

UCFACTS

<u>beaver bashes</u>

- Dallas Beaver has been on fire as of late, vaulting himself into second on the team with a .320 clip.
- The junior leads the team with 52 RBI, 50 free passes and 12 home runs.
- His 40 walks rank 61st in the nation.
- · Beaver finished his undergraduate degree in two years in criminal justice and is already past the halfway point of his master's degree in criminal justice and public administration.

good to see you litch

- · David Litchfield made his UCF debut against Memphis, throwing one inning with a strikeout, hitting 93 mph.
- The redshirt sophomore missed all of last season due to Tommy John's surgery.
- · Litchfield earned his first career win at Tulane, in just his second career appearance.
- Prior to signing with UCF he was the Florida League Cy Young winner in 2017.

- · Freshman Jay Lyons was thrust into the starting lineup three weeks ago against Bethune-Cookman.
- The rookie hit .412 with four RBI in his first four starts
- Lyons came up clutch with two three-hit games, including a walk-off single to clinch the weekend series against Memphis

midweek vs. weekend

- · After difficult weekend series, the Knights have always found a way to bounce back in midweek contests with a record of 14-1, compared to a 18-18 mark on weekends.
- The Knights have six players hitting above .300 in midweek contests (at least 20 Abs), while weekend hitters only have a pair above .300.
- The pitching staff has a strikeout-to-walk ratio of 2.32 on the weekend, compared to a 1.62 mark in midweeks.

leadoff dinaers

- UCF notched its third straight 40-home run season with three bombs against Memphis.
- The Knights have launched 17 homers to start an inning, while four have started games.
- Ray Alejo leads the team with five leadoff pumps, including the first pitch of the game against USF and Tulane.

· Several Knights found their groove down stretch in the regular season.

- Ray Alejo and Matthew Mika carry matching career-long 18-game on-base streaks into the tournament.
- · Lefty Grant Schuermann has not surrendered a run in his last 10 innings.
- Trying to trim down my notes packet next year. Interested to see how many people make it this far.

startina pitchina

- The starting pitching staff for the Knights has a 17-11 mark on the year with a 4.23 ERA and a .264 opponent batting average.
- Grant Schuermann has been the only pitcher to feature in a starting lineup every week and is second on the team with 3.57 ERA, behind Jordan Spicer's 3.00 mark.
- In contrast, opponents' starters are 7-19 on the year with a 5.36 ERA.

error free is the way to be

- The Knights did not make an error in six of the previous seven games heading into the FAU game on April 16.
- UCF has played error free in 19 games this season with a record of 14-5.
- The .973 fielding percentage is on pace to be the mark since 2015's .986 and the third best in program history.

starting hot

- UCF has struck early, scoring in the first inning in 26 games this season.
 The Knights have outscored opponents 48-30 in the first inning this season and 78-62 over the first two innings.
 Ray Alejo and Tyler Osik have combined to hit .423 with 13 RBI in opening frames.
- The Black and Gold is 67-23 when scoring first in the Greg Lovelady era.

walk this way

- UCF is fourth in The American with 255 walks on the year and recorded its 10th straight 200-walk campaign.
- Dallas Beaver leads the team with 50 free passes (40 walks and 10 hit by pitches)
- Matthew Mika has the team lead with 41 walks.

- willy, willy (dilly, dilly)

 Pitcher Chris Williams has only issued 10 walks to 64 strikeouts this season.
- The righty climbed up to second in the nation with a strikeout-to-walk ratio of 15.6 and a .54 walks allowed per nine innings after his start against USF.
- The redshirt senior missed the start of the year due to an NCAA suspension, stemming from his time as a member of the UCF club baseball team as a freshman.
- He currently sits 14th in the nation with a 6.40 strikeout-to-walk ratio.

- UCF has a quartet of players hitting over .300 this season and a team slugging percentage of .425.
- The Knights have 165 extra base hits 103 doubles, nine triples and 53 home runs
- The Black and Gold have produced with runners in scoring position with a .260 clip in those situations, led by Ray Alejo's .333 (22-66)

REOCRDS WATCH

	(<u> </u>										
C	AREER STOLEN BASES	CA	REER STRIKEOUTS	SE/	ASON STRIKEOUTS PER 9	INN. AP	PEARANCES	SB PERCENTAGE			
1	Tim Barker (1984-85)	144 1	Justin Pope (1999-01)	335 1	Jeffrey Hakanson (2019)	17.79 1	Jason Schlutt (1993)	34 1	Dwayne Bailey (2007-08)	.930	
2	Tim Foskett (1980-83)	92 2	Jason Arnold (1998–01)	330 2	Jason Arnold (2000)	15.73 2	Roman Madrid (2012)	32 2	Hal Staats (1977-79)	.927	
3	Matthew Mika (2016-Pres.) 85 3	Brian Ahern (1987-89)	270 3	Thad Ward (2018)	11.94	Zac Favre (2013)	32 3	Tim Barker (1984-85)	.917	
4	Tyson Auer (2005-08)	80 4	Brandon Turner (1987-90)	258 4	Kyle Bono (2003)	11.85 4	Joe Rogers (2012)	31 4	Bill Halpin (1979-81)	.889	
5	Matt Ray (2004-06)	76 5	Mike Halperin (1992-94)	248 5	Jason Arnold (1999)	11.77 5	Harrison Hukari (2015)		Mike Myers (2000-02)	.885	
	Clay Timpner (2002-04)	76 6	Von Stertzbach (2000-03)	231 6	Travis Held (1998)	11.76	Trent Thompson (2014)		Matthew Mika (2016-19)	.850	
7	Tim Boeth (1998-99)	70 7	Robby Howell (2014-17)	228 7	Justin Pope (2001)	11.53 7	Parker Thomas (2014)	29 7.	Mark Deglomine (1980-83)	.837	
8	Mike Myers (2000-02)	69 8	Ben Lively (2011-13)	226 8	Mitch Houck (2008)	11.41	Brian Huie (1991)	29	Will Croud (1997-98)	.837	
9	Tony Marrillia (1992-95)	68 9	Tim Bascom (2004-06)	225 9	Jason Arnold (2001)	11.38 9	Garrett Westberg	28 9	Clay Timpner (2002-04)	.835	
	Vince Cangelosi (1985)	68 10	Craig Cozart (1993-96)		Von Stertzbach (2002)	11.13	Eric Hepple (2018)	28 10.	Tyson Auer (2005-08)	.833	
			Chris Williams (2016-Pres.)	203 11	Jason Schlutt (1992)	11.09	4 others	28			









LAST 5	OFFENSE	LAST 10
.295	Batting Avg.	.275
.481	Slugging Pct.	.437
.373	On-Base Pct.	.359
13	Doubles	22
0	Triples	0
7	Home Runs	12
21	Walks	42
5-8	Stolen Bases/Att	12-16
LAST 5	PITCHING/DEF.	LAST 10
4.79	ERA	3.77
0	Complete Games	0
2	Saves	5
44/27	Strikeout/Walks	75/41
.279	Opp. BA.	.268
5	Errors	12
4	Double Plays	11
.973	Fielding Percentage	.968

RECORD RUNDOWN

RECORD RUNDOWN			
	All	Conf.	Lovelady
Overall	34-20	- 11 17	109-63
Conference Sweeps	2-1	11-13 O-1	39-32 9-2
at Home	23-12	7-5	79-31
on the Road	11-8	4-8	29-27
at Neutral Sites	-	-	2-5
Ranked Teams	5-5	0-3	21-26
Top-10 Teams	1-0		4-5
Day Games	5-7	2-7	31-28
Night Games	28-12	9-6	77-33
Midweek Games (Tue-Wed)	14-1	-	33-15
Weekend Games (Thur-Sun)	20-19	11-13	76-48
1-Run Games	9-4	3-3	25-18
2-Run Games	7-6	3-4	17-10
5+ Run Games Extra-Inning Games	11-7 4-1	4-5 0-1	45-17 10-3
Shutouts	4-2	3-2	18-6
Starter lasts 5+ innings	23-14 11-6	10-7	76-35
Starter lasts <5 innings Staff strikes outs <10	18-4	1-6 8-12	33-28 47-37
Staff strikes out 10-14	15-3	3-12	54-25
Staff strikes out 15+	2-0	0-0	8-1
vs. RH Starters vs. LH Starters	24-13 10-7	8-7 3-6	72-43 37-20
When UCF scores first	20-13	7-9	68-23
When Opp. scores first	14-7	4-4	41-38
Scoring 0-2 runs	1-6	1-4	6-19
Scoring 3-5 runs	10-9	4-5	29-35
Scoring 6-9 runs	14-5	5-2	44-9
Scoring 10+ runs	9-0	4-0	31-0
Opponent scores 0-2 runs	17-1	7-1	62-3
Opponent scores 3-5 runs Opponent scores 6-9 runs	6-5 9-8	1-1 1-8	28-18 16-31
Opponent scores 10+ runs	3-5	2-3	3-10
Outhit opponents	26-2 5-16	6-2 1-10	82-11 16-48
Outhit by opponents Tied hits	3-10	3-1	10-46
Made no errors	14-5	4-4	43-16
Made 1 error	11-9	3-7	39-17
Made 2 or more errors	9-6	4-2	26-30
Leading after 7 innings	27-2	8-1	84-11
Trailing after 7 innings	3-16	1-10	12-47
Tied after 7 innings Walk-offs	4-1 5-1	2-1 2-1	13-3 14-4
On Tuesday	9-1	-	19-11
On Wednesday	5-0 1-1	- 1-1	10-5
On Thursday On Friday	7-6	5-3	3-1 30-12
On Saturday	7-7	3-6	25-21
On Sunday	5-5	2-3	11-15
Series Openers	11-7	5-3	34-14
Middle Games	7-6	3-5	22-18
Series Finales	12-7	4-5	30-19
In February	6-2	-	19-6
In March	11-9 10-7	1-5 6-6	37-20 30-20
In April In May	7-2	6-6	23-15
In June	7-2		0-2
	0.0		
Televised Games	0-0 4-5		2-5
Artificial Turf Playing Surface Natural Grass Playing Surface			-
	28-14		
The Pins (Pinstripes)	5-1		
The Camos	2-2		
The Whites (White Knights)	4-4		
White Heat (Pegasus) Black Ice (All Black)	4-3 8-4		
The Grays	6-4 4-4		
The Skinners (#SkinnerStrong)			
The Scripts	5-2		
			_

UCFFACTS

prime time performers

- · The Knights have produced 128 multi-hit performances, including 32 three-hit games and three four-hit outings. Dallas Beaver has totaled a team-high 16 multi-RBI games.
- Garrett Westberg and Jeffrey Hakanson have been clutch out of the pen with 54 and 52 strikeouts, respectively.
- The starting pitchers have amassed 17 quality starts, topped by six from Grant Schuermann.

mika is #ucfast (pronounced ucf fast)

- Matthew Mika enters the weekend with a team-leading 29 stolen bases on the year.
- The senior moved into sole control of third in program history with 85 career swipes.
- Mika leads The American and ranks 23rd in the nation.
- · Prior to the season, Mika claimed 2019 as his year...seriously.

rav keeps ravkina

- Ray Alejo sits second on the team with a .311 clip at the plate and 27 RBI with a team-high 44 runs.
- The redshirt junior is 88th in the nation with 73 hits and is third on the team with a .511 slugging clip.
- · Always a speedster, Alejo has 15 stolen bases.

pitching injuries

- The pitching corps has been decimated due to injuries this season.
- · Joe Sheridan and David Litchfield are two arms still rehabbing from injuries in 2018.
- Trevor Holloway continues to work his way back from an injury that has sidelined him since the ECU series.
- · Of the 18 arms on the team this year, seven have missed significant time due to injuries.

- Freshman Ben McCabe has found his footing at the plate with a .242 clip in 35 games played this season.
- The rookie is one of four players on the team with a triple and a home run in 2019.
- The Sarasota catcher has also hosed a trio of runners trying to steal on him this season.

- Tyler Osik continues to pave the way offensively with a .335 batting average.
 The redshirt senior is second on the team with 40 RBI and leads with eight home runs.
- Osik is 9-for-11 when stealing this season and has 42 runs scored.
 The power slugger hit the first grand slam of the year against Jacksonville, the first for UCF since 2018, when Osik hit a grand slam against Cincinnati.

early vs. late

- The offense has come out on first in the opening three innings, scoring 127 of 336 total runs.
- The Knights have a team batting average of .291 with 113 RBI in that span.
- Conversely, UCF has been outscored in one inning all year, the ninth, at 22-17.

#ucfuel (pronounced ucf fuel)

- The Black and Gold has 8.4 strikeouts per nine innings, led by a bullpen cadre at 10.1
- The Knights have struck out at least 10 batters in 19 games this season
- UCF is 16-3 this season when striking out at least 10 batters and 61-26 in the Greg Lovelady era. four straight against florida
- UCF knocked off the Gators for the fourth straight time in the series.
- The winning streak is tied for the longest against Florida.
 Tyler Osik went 2-for-4 with a pair of RBI, while Brandon Hernandez chipped in a 3-for-4 outing with an RBI.
- The bullpen totaled 11 strikeouts against the Gators.
- No return trip was necessary.

- With two wins against USF, the Knights clinched the annual War On I-4 series.
- The series win also secured the War On I-4 all-sports trophy for the third straight season.
- The trophy is in its third season of competition, so take what you want from that statement...

- Joe, a local standout ball player, signed to play for the Knights starting in 2017, but he tragically passed
- away from a rare form of leukemia in the spring of 2016.

 He was close with many of the players on the team, including the current class of juniors.
- Dallas Beaver, Joe's best friend, wears No. 38 to honor Skinner
- UCF raised more than \$75,000 over the last three years for the Skinner Strong Foundation to battle pediatric cancer.

d1baseball's coaches under 40

- Under 40 back in December
- Check out some of the top up-and-comers that Lovelady bested
- * D1 Baseball's list came out on Dec. 6, 2018, prior to Lovelady's 40th birthday on Jan. 11, 2019
- Indiana head coach Jeff Mercer was an assistant on Lovelady's staff for three seasons at Wright State and took over the head job of the Raiders when Lovelady departed for UCF in 2016

1.	Greg Lovelady	UCF	39
2.	Jeff Duncan	Davidson	39
3.	Matt Riser	Southeastern Louisiana	34
4.	Shawn Stiffler	VCU	39
5.	Jeff Mercer^	Indiana	33
6.	Justin Blood	Hartford	39
7.	Ben Orloff	UC Irvine	31
8.	T.J. Bruce	Nevada	36
9.	Joe Vazquez	Alabama State	39
10.	Rucker Taylor	Davidson	34
1			

school

RECORD WHEN

UCF SCORES 0-2 0-2 1-2 2-4 2-2 6-3 3-2 3-1 5-1 3-1 9-0 OPP SCORES 5-0 6-0 6-1 2-1 3-2 2-2 1-4 3-2 1-3 2-0 3-5		O	1	2	- 3	4	5	6	/	8	9	10+	
OPP SCORES 5-0 6-0 6-1 2-1 3-2 2-2 1-4 3-2 1-3 2-0 3-5	UCF SCORES	0-2	0-2	1-2	2-4	2-2	6-3	3-2	3-1	5-1	3-1	9-0	
	OPP SCORES	5-0	6-0	6-1	2-1	3-2	2-2	1-4	3-2	1-3	2-0	3-5	

RECORD WHEN

				_		-			
UCF LEADS AFTER	15-7	20-6	23-6	23-5	23-4	25-3	27-2	29-1	
UCF TRAILS AFTER	7-6	8-8	9-10	7-12	6-12	4-13	3-16	1-16	
GAME IS TIED AFTER	12-7	6-6	2-4	4-3	5-4	5-4	4-1	3-2	

THE **SCORING**

	1	2	3	4	5	6	7	8	9	10+	Total
UCF	51	33	43	27	51	33	42	28	17	11	336
OPP.	31	32	37	29	27	26	38	22	24	8	274







aae



Pos

OF

INF

C/INF

INF

INF

RHP

OF

LHP

C RHP

RHP

INF

RHP

RHP

RHP

RHP RHP

INF

C INF

INF/OF

OF

UTL

OF

UTL

LHP

LHP

LHP

RHP

RHP

RHP

INF

RHP

LHP

RHP

OF

10, inf

1 left

5, left

2. ar.

6. so. 12. ir.

UCF ROSTER

Ray Alejo

Connor Allen

Dallas Beaver

Griffin Bernardo

Pedro Castellano

Tom Cheshareck

Ty Crittenberger

Anthony George

Jeffrey Hakanson Zack Helsel

Trevor Holloway

Zack Hunsicker

Nolan Lepkoske

David Litchfield

Kyle Kemp

Jay Lyons

Ben McCabe

Matthew Mika Tyler Osik

Gephry Pena

Ben Rushing

Joe Sheridan

Jack Sinclair

Jordan Spicer

Adams Torres

Chris Williams

Dalton Wingo

Garrett Westbera

Jaylyn Whitehead

ROSTER BREAKDOWN

8. sr.

13, rhp 5, lhp

2, gr.

17. returning 12. lost

6, returning 2, lost

9, returning 6, lost

6, jr.

5, c 7, of 8, fr 6, so.

14, right

17, right

13, right

8. fr.

Liam Silvagnoli

Jordan Rathbone

Ryan Saltonstall

Grant Schuermann

Chandler Robertson

Brandon Hernandez

Luis Ferrer

Name

No.

30

38

11

29

27

42

21

10

30

16

15

33 17

4

40

14

3 31

34 22

32

28

37

19

43

12

13

6

24

20

25

35

position

how they bat

how they throw

how they pitch

position starters

letterwinners

pitchers

MLB

newcomers

A Advanced

class

UCF	ROSTER						
No.	Name	B/T	Pos.	Ht.	Wt.	CI.	Hometown/Previous School
1	David Litchfield	R/R	RHP	6-0	175	RSo.	Longwood, Fla. (Lake Mary Prep/St. John's River State)
2	Ray Alejo	R/R	INF	6-0	170	RJr.	Orlando, Fla. (Boone/Ole Miss/Northwest Florida State)
3	Tyler Osik	R/R	INF/O	F6-0	195	RSr.	Shoreham, N.Y. (Shoreham Wading River/ Chipola)
4	Jay Lyons	R/R	IF	5-8	215	Fr.	Tampa, Fla. (King)
6	Adams Torres	R/R	INF	5-9	176	So.	Santiago, Dominican Republic (Celebration)
7	Brandon Hernande:	z R/R	INF	5-10	180	Sr.	Royal Palm Beach, Fla. (Royal Palm Beach/Santa Fe)
10	Anthony George	R/R	C/INF	5-10	190	RJr.	Oviedo, Fla. (Hagerty)
11	Griffin Bernardo	R/R	INF	5-11	210	So.	Longwood, Fla. (Lake Brantley)
12	Jack Sinclair	R/R	RHP	6-4	170	So.	Coral Springs, Fla. (J. P. Taravella)
13	Jordan Spicer	R/R	RHP	6-3	210	Sr.	Hialeah, Fla. (St. Thomas Aquinas/Polk State)
14	Matthew Mika	R/R	INF	5-10	180	Sr.	Lake Worth, Fla. (Park Vista)
15	Trevor Holloway	R/R	RHP	6-2	200	Jr.	Venice, Fla. (Venice High School/High Point/Chipola)
16	Zack Helsel	R/R	RHP	6-1	195	RJr.	Altoona, Fla. (Altoona Area Senior High/Miami Dade/Liberty)
17	Kyle Kemp	R/R	RHP	6-2	215	RSr.	Port Charlotte, Fla. (Port Charlotte High/Lipscomb)
19	Joe Sheridan	L/L	LHP	6-0	180	Jr.	Oviedo, Fla. (Hagerty)
20	Jaylyn Whitehead	L/L	LHP	6-0	165	RJr.	Ocoee, Fla. (Olympia/Northwest Florida State)
21	Luis Ferrer	L/L	LHP	6-0	195	RSr.	Cape Coral, Fla. (Mariner/Polk State)
22	Chandler Robertsor	n L/R	OF	6-1	185	Sr.	Ancaster, Ontario (Ancaster/Murray State)
24	Garrett Westberg	R/R	RHP	6-2	200	Sr.	Federal Way, Wash. (Decatur/Tacoma)
25	Chris Williams	R/R	RHP	5-11	180	RSr.	Fort Lauderdale, Fla. (Cardinal Gibbons)
27	Tom Cheshareck	L/R	RHP	6-1	185	RJr.	Morris, III. (Morris Community/Illinois State/Parkland)
28	Ryan Saltonstall	R/L	LHP	6-0	195	Jr.	Phoenix, Ariz. (Sunnyslope/South Mountain CC)
29	Pedro Castellano	L/R	IF	5-11	185	Jr.	Davenport, Fla. (Faith Baptist Christian/South Florida State)
30	Jeffrey Hakanson	R/R	RHP	6-0	185	So.	Tampa, Fla. (Jesuit)
31	Gephry Pena	R/R	OF	6-0	165	Fr.	Santiago, Dominican Republic (Florida Prep Academy)
32	Ben Rushing	R/R	UTL	6-0	205	Fr.	Weston, Fla. (Cypress Bay)
33	Zack Hunsicker	R/R	RHP	6-4	230	Fr.	Wentzville, Mo. (Francis Howell)
34	Jordan Rathbone	R/R	UTL	5-11	200	RJr.	Spokane, Wash. (Gonzaga Prep/Gonzaga/South Mountain)
35	Dalton Wingo	R/R	OF	6-1	190	So.	Plant City, Fla. (Plant City)
36	Nolan Lepkoske	R/R	RHP	6-5	240	Fr.	Jacksonville, Fla. (Mandarin)
37	Grant Schuermann	L/L	LHP	6-2	200	RSr.	Cincinnati, Ohio (Lakota West/Furman)
38	Dallas Beaver	L/R	C/INF		219	Jr.	Kissimmee, Fla. (Osceola)
39	Connor Allen	L/L	IF	6-4	225	RFr.	Merritt Island, Fla. (Merritt Island/Miami)
40	Ben McCabe	R/R	С	5-11	170	Fr.	Sarasota, Fla. (Sarasota High School)
42	Ty Crittenberger	R/R	OF	5-11	170	Fr.	Lighthouse Point, Fla. (Cardinal Gibbons)
43	Liam Silvagnoli	R/R	RHP	6-2	200	Jr.	Orlando, Fla. (East River/Seminole State)

COACHING STAFF

Head Coach: Greg Lovelady, 23 (3rd, Miami '01) - Calls plays from far side of dugout Assistant Coach: Ryan Klosterman, 8 (8th, Vanderbilt '04) - 3rd base Assistant Coach: Nick Otte, 41 (1st, Indiana 02) - all mound visits Assistant Coach: Ted Tom, 9 (2nd, Shawnee State '04) - 1st base

Director of Operations: Drew Roberts

Assistant Sports Performance Coach: Jeremy Fradin

Athletic Trainer: Sam Wichael Equipment Manager: Bryan Hill

HOW TO SAY IT

Tyler Osik - said after rad skateboard trick Adams Torres- S at the end of Adams Matthew Mika - Boston accent "My Car" Luis Ferrer - LEW-is Fuh-RARE Tom Cheshareck - Think Alice in Wonderland cat Jeffrey Hakanson - HAY-can-son Gephry Pena - Jeffrey PAIN-ya Grant Scheurmann- SHER-man Nick Otte - ought-EE

KNOW THE LINGO

LEAVING A LEGACY

One of the mantras that Coach Lovelady has instilled in the program is Leaving a Legacy. Each player realizes that they are a part of a larger picture that encompasses the entire history of UCF Baseball.

In order to leave their legacy, players must reach the bar that former teams have set for them, then raises it for future generations of Knights. Players are reminded of this phrase on the dugout card on game days.

TODAY IS THE MOST IMPORTANT DAY OF THE SEASON

Another of Coach Lovelady's mantras directs players to not take a day off or for granted.

The team hears that phrase before every practice and game. It also appears on the dugout card.

#BUILTBYUCF

Heading into the 2018 season, the Knights will have 15 former student-athletes competing at various professional levels, including five in the Major Leagues. This hashtag is used when praising their professional accomplishments.

#UCFast

First used by UCF Track & Field and later adopted by UCF Football, #UCFast has come to describe those blessed with the gift of speed. Teammate constantly compete for the title of fastest player for UCF Baseball.

BOX SQUAD

A select few on the team are members of a group called the Box Squad. The squad consists of players with a stockier physique, led by Dallas Beaver and Tyler Osik.

The 2019 Box Squad roster includes Dallas Beaver, Tyler Osik, Griffin Bernardo, Adams Torres, Jay Lyons and Garrett Westberg.

#SKINNERSTRONG

In December of 2015, Joe Skinner signed a National Letter of Intent to play for UCF. He never got the opportunity, as he was diagnosed with a rare form of leukemia and passed away in April of 2016.

Close with other members of the Knights 2016 signing class, UCF honors Skinner with special wrist bands and by raising money for his foundation every year.

Dallas Beaver, Skinner's best friend growing up, wears No. 38 to honor his lifelong friend. Beaver also dons a #SkinnerStrong wrist band every day.

QUIZ TIME

Here's a quick Q&A for broadcasters to make sure they've read the notes:

How should you refer to the Knights?

A) The UCF Knights

B) The UCF Knights C) The UCF Knights

D) Other (almost ensuring a visit from the SID in game)

#BUILTBY**UCF**

Dylan Moore* Eric Skoglund* Danny Winkler	Seattle Kansas City Atlanta
AAA Beau Taylor* Ben Lively* Chasen Bradford Drew Butera	Las Vegas (OAK) Omaha (KAN.) Tacoma (SEA) Alburquerque (COL)

Jason Bahr	Down East (TEX)
A	
Jordan Scheftz	Lake County (CLE)
Thad Ward	GCL Red Sox (BOS)
Eric Hepple	Asheville (COL)
Cre Finfrock	Lansing (TOR)

A Short	
JJ Montgomery	Aberdeen (BAL)
Rookie	
Al D - l- l - 66	A 71 C: (CE)

Bryce Tucker	AZL Giants (SF)
Rylan Thomas	Greenville (CIN)
Independent	

* - Spring Training Invite

Darnell Sweeney







Kansas City T-Bones



THE LAST TIME

A UCF BATTER HAD Pinch Hit Home Run Pinch Hit Grand Slam Leadoff Home Run Back-to-Back Home Runs Back-to-Back-to-Back Home Runs

Brody Wofford, vs. Chicago State, 3/17/18 Brody Wofford, vs. Chicago State, 3/17/18 Dallas Beaver, Dalton Wingo, at FAU, 5/14/19

Darnell Sweeney, Ronnie Richardson, Beau Taylor, 7th inning,

Inside the Park HR Two Home Run Game Three Home Run Game Grand Slam Walk-Off Home Run Walk-Off Hit Walk-Off Sac Fly

Walk-Off BB Walk-Off WP Walk-Off FC Walk-Off Error

Five-Hit Game Six-Hit Game Four-Double Game Three-Triple Game Two-Triple Game Five-Run Game Six-Run Game Eight-RBI Game Seven-RBI Game Six-RBI Game Five-RBI Game Hit for the Cycle Stole Three Bases

Stole Home Home Run in 3-Straight Games Home Run in 4-Straight Games Hit by a pitch twice in one inning Matthew Mika, vs. Bethune-Cookman, 4/23/19

vs. Marshall, 5/21/11 Blaine Schulte vs. Monmouth, Game 2, 3/1/03 Dalton Wingo, at FAU, 5/14/19 Dalton Wingo, at FAU, 5/14/19 Matthew Mika, at Wichita State, 4/19/19 Rylan Thomas, vs. Wagner, 3/2/18

Brandon Hernandez, vs. Houston, 5/18/19 Max Wood, vs. Tulane, 5/18/18 BB, Derrick Salberg vs. Presbyterian, 3/20/15 WP, Dylan Moore vs. #9 Louisville-2, 4/17/14 FC, David Phrathep vs. LIU Brooklyn, 3/11/16 E6T, Ray Alejo, vs. Siena, 2/15/19

Ryan Crile vs. Cornell, 3/27/16 Tommy Williams at B-CU, 3/17/15 Shane Brown at Tulane, 5/22/10 Wayne Gardner vs. Florida Memorial. 1979 Drake Wade vs. Wagner, 3/17/04 Matthew Mika vs. Siena, 2/20/16

George Cox vs. Charleston Southern, 2/26/02 Rylan Thomas, vs. Central Michcigan, 3/10/17 Austin Griffin, vs. LIU Brooklyn, 3/13/16

> Jonathan Griffin, April 8-12, 2011 Ronnie Richardson vs. UMass, 3/9/12

A UCF Pitcher Had A Complete Game

Stole Four Bases

At Home On Road By a Freshman Consecutive Complete Games

A Shutout At Home On Road By a Freshman Consecutive Shutouts.

10 Innings Pitched 17-Strikeout Game 15-Strikeout Game 14-Strikeout Game 13-Strikeout Game 12-Strikeout Game 11-Strikeout Game 10-Strikeout Game 5 HBP in a Game

Solo No-Hitter Combined No-Hitter Combined One-Hitter One-Hitter Two-Hitter

EJECTION Head Coach Assistant Coach

Three-Hitter

Player

Robby Howell vs. JU, 3/17/17 Robby Howell vs. JU, 3/17/17 Zach Rodgers at Tulane, 4/18/15 Mitch Houck at South Florida, 4/4/06 3, Kyle Bono vs. Gardner-Webb, Game 1, 3/13/04 at Campbell, Game 1, 3/20/04, vs. Stetson, Game 2, 3/27/04 Jason Arnold vs. Florida Atlantic, 3/18/01 Tim Bascom vs. Siena, 3/5/05 Brett Bordwine vs. Northeastern, 3/7/07 Mitch Houck vs. Wagner, 3/17/08

JJ Montgomery, vs. Chicago State, 3/19/18 JJ Montgomery, vs. Chicago State, 3/19/18 Darren Newlin vs. Belmont, Game 2, 4/17/04

Greg Lovelady, vs. #26 Oklahoma, 5/12/18 Kevin Schnall vs. Marshall, 4/21/13 Tyler Osik, at Wichita State, 4/20/19

The American Preseason All-Conference Chris Williams, Ray Alejo

D1Baseball

<u>Preseason Position Rankings</u> Dallas Beaver - 21, 1B Matthew Mika - 27, 2B Tyler Osik - 57, OF Ray Alejo - 60, OF Trevor Holloway - 124, SP Chris Williams - 186, SP

The American Pitcher of the Week /illiams, Weel Chris Williams, Week 8 The American Player of the Week

Weekly Honor Roll Griffin Bernardo, Week Tyler Osik, Week 3

Grant Schuermann, Week 7 Grant Schuermann, Week 8 Matthew Mika, Week 11 Jordan Spicer, Week 12 Dallas Beaver, Week 14 Grant Schuermann, Week 14 Shutout an Opponent

At Home On Road On Neutral Field Back-to-Back Shutouts Scored 20 Runs in a Game At Home On Road

5 Home Runs in a Game 4 Home Runs in an Inning Hit for the Home Run Cycle Drew 10+ Walks Left 15 Runners on Base Left 16 Runners on Base Left 19 Runners on Base

Turned a Triple Play Hit Into a Triple Play Longest Winning Streak

D.J. Hicks at UAB, 4/24/09 Dalton Wingo, at FAU, 5/14/19

Tommy Williams vs. Fairfield, 3/13/15 Ray Alejo, at Houston, 5/6/18 Ray Alejo, at Houston, 5/6/18 Matthew Mika, vs. Florida, 2/27/19

Rylan Thomas, vs. Central Mich., 3/10/17

Grant Schuermann, vs. UConn, 3/29/19 Grant Schuermann, vs. UConn. 3/29/19 JJ Montgomery, at UConn, 4/8/18 Cre Finfrock vs. USF, 5/2/15

3, Zach Rodgers at Cincinnati, 4/4/14 vs. UConn, 4/12/14 at Tulane, 4/18/15

Matt Fox at Campbell, 3/19/04

Mitch Houck vs. Pittsburgh, 3/11/08 6, Mitch Houck vs. #5 Missouri, 2/25/08

Pete MacLaughlin vs. Columbia, 4/73 Mitch Houck, 7.0 IP and Austin Hudson, 2.0 IP vs. Wagner, 3/17/08 Cre Finfrock 6 IP, and Thad Ward, 3 IP, at USF, 4/20/18

Tim Bascom vs. East Carolina, 4/7/06

Robby Howell vs. JU, 3/17/17

UCF AS A TEAM

Scored 10 Runs in an Inning 20 Hits in a Game

Won Against a Ranked Opponent at Home Won Against a Ranked Opponent on the road Won Against a Ranked Opponent at Neutral Site Lost to a Ranked Opponent Defeated a No. 1 Ranked Opponent

Swept a No. 1 Ranked Opponent Swept a Ranked Opponent, 3 Games Swept by a Ranked Opponent, 3 Games Swept a Conference Opponent, 3 Games Swept a Conference Opponent at Home, 3 Games Swept a Conference Road Opponent, 3 Games

Swept a Ranked Opponent on the Road, 3 Games Swept a Ranked Opponent at Home Rallied from a Seven-Run Deficit Rallied from a Eight-Run Deficit

Rallied from a Nine-Run Deficit Rallied from a 10-Run Deficit Committed Six or More Errors

Did Not Commit an Error in 8-Straight Games

A UCF Opponent Shutout UCF Shutout UCF in Two-Straight Games

Hit a Grand Slam Stole Home Threw a No-Hitter Threw a One-Hitter

Threw a One-Hitter, More Than One Pitcher Hit Three HR in a Game Hit an Inside-the-Park HR

Hit for The Cycle Five-Hit Game Scored 10 Runs in an Inning Had a Pinch-Hit HR EThrew a Complete Game Threw a Shutout

Had 10+ Strikeouts Had 15+ Strikeouts Walk-Off Home Run Walk-Off Wild Pitch

8-0, vs. Houston, 5/16/19 8-0, vs. Houston, 5/16/19 1-0, at USF, 4/20/18

12-0 vs. USF, 5/26/17 1-0 & 2-0, vs. Siena, 3/10/18 20, vs. Chicago State, 3/17/18 20, vs. Chicago State, 3/17/18 29 at UAB, 4/24/09 10, First vs. Siena, 2/17/17

5, at FAU, 5/14/19 Seventh Inning vs. Marshall, 5/21/11 vs. Chicago State, 3/18/18 14, vs. Ball State, 3/6/19 at Cincinnati, 4/12/19

21 vs. Siena, 2/17/17

at UConn, 4/8/18 Monmouth, 16 innings,, 3/9/08 at Stetson, 3/27/07

Justin Weiss, P to Dwayne Bailey, 2B to Kiko Vazquez, 1B vs. Siena, 3/8/00 Mike Cohan, RF to Corey Blair, 1B to Kevin Murray, 3B

29 Games, 3/8-4/21/95 #30 Wichita State, 4/29/18 at #14 Florida State, 3/19/19 #11 Maryland, 7-6, 2/21/15 No. 14 ECU, 3/24/19

#1 Florida, 3/6-7/18 #1 Florida, 3/6-7/18 #30 Houston, 4/26-28/13 #14 at ECU, 3/22-24/19 ECU, 4/13-4/15/17 Rutgers, 4/25-27/14

ECU, 4/14-16/17 at #8 Stetson, 5/5-6/01 #30 Houston, 4/26-28/13 Down 8-0 - B4, Won 10-9, vs. Wagner, 3/3/18 Down 8-0 - B4, Won 10-9, vs. Wagner, 3/3/18

Down 9-0 - B8, Won 10-9 in 12. vs. Campbell, 4/4/03 Down 10, B4, Won 13-12, vs. Stetson, 4/21/09 6 vs UAB 4/6/12 May 6-17, 2011

2-0 vs Houston 5/17/19

#24 Miami, Jacksonville, 3/6-3/8/13 Ben Fultz, at East Carolina, 5/18/13 Nick Crucet, vs. Columbia, 3/15/13 Never

Randy Beam *, Florida Atlantic, Game 1, 4/19/03 *, seven innings at #6 Rice, Three pitchers, 4/22/07

Jamie Bruno, Tulane, 4/11/09 Garrett Cannizaro, at Tulane, 5/20/10 Andrew Garner, vs. Tulane, 5/11/13 Marc Bourgeois, #20 Southern Miss, 4/2/11 13, Fifth, UAB, C-USA Tourney, 5/24/12 Hunter McMullen, at No. 3 Florida, 2//27/19

Anthony Kay, UConn, 4/14/15 Montana Durapau, Bethune-Cookman, 2/27/13 12, Evan Shawver, at Cincinnati, 4/13/19 16, Jon Duplantier, at Rice, 3/6/15 Joey Weimer, at Cincinnati, 4/13/19

at Uconn. 4/8/18

PRESEASON/WEEKLY/ANNUAL AWARDS

Tyler Osik, Week 5

The American

Jeffrey Hakanson, Week 3 Trevor Holloway, Week 5

The American First Team All-Conference Matthew Mika

The American Second Team All-Conference Grant Schuermann Ray Alejo









Marches Marc	KNIGHTS IN			.S	I	DIBASEBA	ALL.com	,	-		PERFF	CT GAME	-	ΙΝΔΤΙΩΝΙΛ	K	NIG	ЭТН	
1 DCLA 4					Rk.				_ !	 								Conf.
2 Vorderbills de 5-104-00 2 2 2 Vorderbills de 5-104-00 2 2 Vorderbill		4	15-8 4-0	1			45-8 4-	0 1	_ 1	1								4
4 Annoxis 40-14-12-2 4 6 Seminary 39-18-2-1 3 6 6 Missingspit Store (Seminary 51-18-18-18-18-18-18-18-18-18-18-18-18-18	2 Vanderbilt	4	15-10 4-0			Vanderbilt	45-10 4-			2	2 Vanderbi	lt						7
5 Meshaps Stude	3 Stanford				3	Mississippi State	45-11 3-	1 5	5 ¦	3								
Secretary 12-14-13-16-17 Congright Carrier 38-14-3-1 5 6 4 Archinose Conf. Con																		Conf.
Proceedings														Tyler OSIK		333	229	/
Comparison Sept 1 5 0 0 0 0 0 0 0 0 0						•								Complete Games	s T	Tot.	Nat.	Conf.
9 Torus Tech																		2
10 Colorability											0	iecn						
10 Control Bottom 201-1-11 1 1 1 1 1 1 1 1					ı				- 1									Conf.
12 U.S. Carrier Roman (1997) 4.0 10 12 12 13 15 15 15 15 15 15 15												rh.						3 7
13 No Stoke	•													I lattilew i lika		10	122	,
15 Okthomo Store 32.17 2 - 0. 16 15 15 15 15 15 15 15					13	Texas A&M			- 1				÷					Conf.
10 Landison State	14 Miami	3	38-17 2-1	14			44-7 4-				14 Miami			Jordan Spicer	3	3.33	199	5
15 Description 25 25 25 25 26 26 26 26	15 Oklahoma Star	te 3	32-17 2-0	16	15	NC State	41-15 2-	1 17	7 ¦	15	15 Texas A&	M		Camaaa Chauba d	-	Fa.k	Nat	Conf
17									- 1									Conf. 3
19 West Vergins 34-18 3-0 19 19 19 19 19 19 19 1												•		Oranic Goriagorina				Ü
20 Indication	,					,			- 1			State		Hits			Nat.	Conf.
22 Mississpip 32-22 1-3 17 21 Indicates 30-19 3-1 25 22 19 Nort Corollina Section											,			Ray Alejo		73	88	5
22 Dollar Septies 38-16 2-1 23 23 23 Cle Miss 38-23 1-3 15 22 23 Brighom Young 35-14 3-1 24 24 Dollar Bepriet 35-14 2-1 NR 25 Creightom 35-14 3-1 24 24 Dollar Bepriet 35-16 2-1 NR 25 Creightom 35-14 3-1 NR 25 Creight														Lite Alleured (Ois		Fa.k	Nat	Canf
22 Fremo State Sept. 41-33-0 Zep. Zep. Sept. 54 - 13-0 Zep.					ı				- 1									<u>Conf.</u> 5
Mornis Branch September												roung		Jordan Spicer	,	.55	154	5
25 Crejiption 35-14 4-0 NR 25 Crejiption 35-11 4-0 NR 25 Dalies Septem Tz 399												۵		Home Runs		Гоt.	Nat.	Conf.
USA TODAY/ESPN COLLEGIATE BASEBALL									- 1					Dallas Beaver		12	99	5
1 VCLA	ĕ		_	141/	I 23	-			, I			•		On Best of	_	F-4	Net	C 1
1		JUAY	/ESPN		I		BASEBA	4 <i>LL</i>	- 1			BWA						Conf. 6'
2 Venderbilit 4 1-10			/11 0				40	5	_			Pac 12	/1 0 · 1	-	.4	-53	110	O
3						, ,								Ditalaina Anna	1	Tot.	Nat.	Conf.
4 Aktanoses 39-13 665 4 U.C. Sonto Borboro (44-7) 487 6 4 Mississippi Stote														Garrett Westher				5
5 Missispip State 42-10 661 i 5. Arkonesa (A)-15) 485 4 i 5. Arkonesa (SC 39-13 5 a) 6 Georgia Cerb 35-15 56 i 6 Missispip III: (A)-11 484 5 i 6 East Carolina American 31-12 6 a) 6 East Carolina 39-14 554 i 7. Louiville (43-13) 482 7 i 7. Georgia Tech ACC 35-15 10 18 10 19 10 10 10 10 10 10 10 10 10 10 10 10 10																F-,	N	
6 Georgia Tech 1 55-15 556 1 6. Mississippi 3 (45-11) 484 5 1 6. East Carollina American 39-12 8 8 East Carollina 39-14 554 1 7. Louisville (43-12) 581 8 Ceorgia (12-14) 480 9 18. Texos Tech 3 (12-34-14) 9 10 Dispital (14-14) 480 9 18. Texos Tech 3 (12-34-14) 9 10 Dispital (14-14) 480 9 18. Texos Tech 3 (12-34-14) 9 10 Dispital (14-14) 47 10 10 Louisville 40-12 581 9 Louisville 40-12 58		te					. ,							Ruis				Conf.
Secongine 39-14 594 7, Louisville (143-13) 482 7 17 Georgia (Pat-14) 480 8 East Carolina 39-12 553 8 Costogia (147-14) 480 480 91 8 Texas Feeth 89 12 31-14 9 Dallas Beaver 52 88														I Tattifew i Tika		51	197	5
8 Est Carolina 89-12 553 8 Georgia (42-14) 480 9 8 Toxos Tech 10 10 10 10 10 10 10 1							,								1	Tot.	Nat.	Conf.
10 Tesos Rech 34-14 484 10 Organ St (35-16-1) 474 10 10 Louisville ACC 40-12 468 40-7 13				553		, ,	480				•	Big 12						5
1	8 Louisville		40-12	553			13) 478	8	8	9.	Georgia			,				
1.1 1.2 1.3 1.3 1.4 1.3 1.4 1.2 1.3 1.3 1.4 1.3	10 Texas Tech		34-14	484	10.	Oregon St. (35-16-	-1) 47	4 1	0	10.	Louisville	ACC	40-12					Conf.
13 Boylor 32-13 32 13 Oklohomo Str. (32-17) 467 10 13 Boylor Big 12 32-13 14 North Carolina Stote 31-14 28 144 North Carolina 36-15 278 15 Miomi, Pia (38-17) 462 12 15 Miomi, Pia (38-17) 468 13 17 Morth Carolina ACC 36-15 11 To North Carolina ACC 36-15 11 To North Carolina ACC 36-16 11 To No	11 UC Santa Barb	oara	40-7	453	I 11.	Georgia Tech. (38-	16) 47:	2 1	1	11.	UCSB	Big West	40-7 13	Brandon Hernan	dez	8	68	6
13	•														7	Tot	Nat	Conf.
15 North Carolina 36-15 28 15 Miomi, Inc. (38-17) 462 12 15 Miomi ACC 36-15 7 Single	*										,			Jeffrey Hakansor				7
16 Mississippi 32-20 271 16 Bolyor (33-15) 460 14 16 Texos ARM 36 18 18 18 16 26 18 17 North Carolina (38-17) 458 33 17 North Carolina (38-17) 458 33 17 North Carolina (38-17) 458 33 17 North Carolina (38-17) 458 33 17 North Carolina (38-17) 458 33 17 North Carolina (38-17) 458 33 17 North Carolina (38-17) 458 33 17 North Carolina (38-18) 458 17 19 10 North Carolina (38-18) 458 17 17 17 17 17 17 17 1						*. *.						-						
17 Mimm 36-15 268 17 North Carolina (38-17) 458 13 17 North Carolina ACC 36-15 17 19 19 18 18 10 18 19 19 19 18 18 19 12 17 19 19 19 19 18 18 19 12 17 19 10 18 18 19 12 17 10 10 18 18 12 17 10 10 18 18 12 17 10 10 18 18 12 17 10 10 18 18 12 17 19 10 10 18 18 12 17 19 10 10 18 18 12 17 19 10 10 18 18 12 17 19 10 10 18 18 12 23 118 18 12 21 10 10 18 18 19 22 10 10 10 10 18 18 10 10		1					,											Conf.
18 Oktohomo State 30-17 266 18 Central Michigan (43-12) 455 24 18 N.C. State ACC 39-14 19																		9
19 Texas A&M 34-18-1 256 19 Florida St (35-20) 454 17 19 Ole Miss SEC 32-20 15 Stolen Bases Tot. Nat. Collegion Store 31-21 170 20 Airzono Store 31-21 170 20 Airzono Store 31-21 170 20 Airzono Store 34-18-1 31-18 163 21 Louisiono St (34-22) 450 20 21 LSU SEC 31-21 16 22 Florida Store 34-18-1 39 23 Texas A&M (36-19) 448 21 22 Florida Store 34-18-1 39 23 Texas A&M (36-19) 448 21 22 Florida Store 34-18-1 39 23 Texas A&M (36-19) 444 22 24 fillinosis 34-16 82 24 West Virginia (34-18) 443 26 24 Missouri SEC 34-18-1 27 Collison Store 34-18-1 39 23 Texas A&M (36-19-1) 444 26 25 Flilinosis Big Ten 31-18 28 27 27 Collison Store 34-18-1 28 25 Flilinosis Big Ten 31-12 28 28 Flilinosis Big Ten 31-12 28 29 Flilinosis Big Ten 31-12 28 28 Flilinosis Big Ten 31-12 28 Flilinosis Big Ten 31-12 28 28 Flilinosis Big Ten 31-12 28 Flilin		to.												1 -		555	224	10
20 Louisians State 31-21 170 20 Arizana St (33-15) 452 19 20 West Virginia 8ig 12 31-18 21 452 19 20 West Virginia 8ig 12 31-18 21 452 19 20 West Virginia 8ig 12 31-18 21 452 19 22 10 22 10 22 10 23 10 24 24 24 24 24 24 24 2		ıe														Γot.	Nat.	Conf.
21 West Vriginica 31-18 163 21 Louisians 3t. (34-22) 425 20 21 LSU SEC 31-21 16		2												Matthour Miles				1
22 Florido State 34-18 89 22 Inclina (36-19) 448 21 22 Florido State ACC 34-18 25 22 Missouri 34-18 48 23 23 Texnsa (Mo3-19-1) 446 23 23 Texnsa (Mo3-19-1) 448 24 24 Mosouri SEC 34-18-12 Texnsa (Mosouri SEC 34-18-12 Texns		-												:				_
22 Missouri 34-18-1 89 23 Texas A&M (36-19-1) 446 23 23 Tennessee SEC 35-17 27 27 27 27 27 27 27	•													K-10-BB Ralio				Conf.
24 Illinois 34-16 82 24 West Virginia (34-18) 441 25 25 126 Missouri 5EC 34-18-1 22 27 127															6	.40	14	ı
25 Arizona State 35-14 67 25 Fresno St. (35-14-1)														1		Γot.	<u>N</u> at.	Conf.
27 California (30-18)	25 Arizona State		35-14					1 2	8	25.	Illinois	Big Ten						5
28. Dallas Baptist (38-16)																		_
129. Florida Atlantic (37-18) 428 29 29. BYU West Coast33-14 26 Big Ten 33-18 5 Big Ten 33-18 Big Te						, ,								I D A L .				Conf.
30. Brigham Young (36-15) 425 30 30. Indiana Big Ten 33-18 -											0	0				4	60	2
Standard						,	,							WHIP	7	Гot.	Nat.	Conf.
Chris Williams 1.36 20					. 30.	вrignam Young (36	-15) 42	5 3	U	30.	indiana	RIG Ien	33-18 -					3
Chris Williams 1.36 20					I				I					1				
Preseason	1/1/2	\ I T /	· \\/⊏⊏!/	DM	\ A /		DOLLO											Conf.
Preseason																		3
Week 1 - <td></td> <td>BA</td> <td>וט</td> <td>P</td> <td>G</td> <td>USA C</td> <td>R MC</td> <td>BWA</td> <td>- </td> <td></td> <td></td> <td></td> <td></td> <td>Grane Gondonna</td> <td></td> <td></td> <td></td> <td>Ü</td>		BA	וט	P	G	USA C	R MC	BWA	-					Grane Gondonna				Ü
Week 2 - - - - - Week 3 - - - - - Week 4 - - - - - Week 5 - - - RV Weeks Ranked: Week 6 - - - - - First Week Ranked: Week 7 -	Preseason	-	-	-	-		_	-										
Week 2 - - - - - Week 3 - - - - - Week 4 - - - - - Week 5 - - - RV Weeks Ranked: Week 6 - - - - - First Week Ranked: Week 7 -	Week 1	_	_	-	_		_	_										
Week 3 - - - - - Week 4 - - - - - Week 5 - - RV Weeks Ranked: Week 6 - - - - - Week 7 - - - - - - - Week 8 -																		
Week 4 - - - RV - RV Weeks Ranked: Week 6 - - - - - - n/a Week 7 - - - - - First Week Ranked: Week 8 - - - - - Last Week Ranked: Week 9 - - - - - 22, Baseball America, Week 7, 2018 Week 10 - - - - - Highest Ranking: Week 11 - - - - - BA - Baseball America Week 12 - - - - - - CB - Collegiate Baseball Week 13 - - - - - NCBWA - National Collegiate Baseball Week 15 - - - - - - - FINAL - - - - - - - -		-	_	-	-	-	=	_										
Week 5 - - RV - RV Weeks Ranked: n/a Week 6 - - - - - First Week Ranked: n/a Week 8 - - - - - Last Week Ranked: week 7, 2018 Week 9 - - - - - 22, Baseball America, Week 7, 2018 Highest Ranking: n/a Week 10 - - - - - n/a BA - Baseball America CB - Collegiate Baseball CB - Collegiate Baseball DI - DIBaseball.com NCBWA - National Collegiate Baseball Writers Association PG - Perfect Game PG - Perfect Game	Week 3	-	-	-	-		-	-										
Week 5 - - RV - RV Weeks Ranked: Week 6 - - - - - n/a Week 7 - <	Week 4	-	_	-	-		_	_										
Week 6 - - - - - n/a Week 7 - - - - - n/a Week 8 - - - - - Last Week Ranked: Week 9 - - - - - 22, Baseball America, Week 7, 2018 Week 10 - - - - - Highest Ranking: Week 11 - - - - - n/a BA - Baseball America CB - Collegiate Baseball CB - Collegiate Baseball CB - Collegiate Baseball Week 13 - - - - - NCBWA - National Collegiate Baseball Week 15 - - - - Writers Association FINAL - - - - - -		_	_		_	R\/	_	R\/		\\/^	eks Rankad:							
Week 0 - - - - First Week Ranked: n/a Week 8 - - - - - Last Week Ranked: Week 9 - - - - - 22, Baseball America, Week 7, 2018 Week 10 - - - - - Highest Ranking: Week 11 - - - - - n/a Week 12 - - - - - BA - Baseball America Week 13 - - - - - DI - DlBaseball.com Week 14 - - - - NCBWA - National Collegiate Baseball Week 15 - - - - - Writers Association FINAL - - - - - - -			_	-		11.7	'	\ V										
Week 7 - <td></td> <td>-</td> <td>-</td> <td>-</td> <td>-</td> <td></td> <td>-</td> <td>-</td> <td></td> <td>,</td> <td></td> <td></td> <td></td> <td></td> <td></td> <td></td> <td></td> <td></td>		-	-	-	-		-	-		,								
Week 8 - - - - - Last Week Ranked: Week 9 - - - - - 22, Baseball America, Week 7, 2018 Week 10 - - - - - Highest Ranking: n/a Week 11 - - - - - - BA - Baseball America Week 12 - - - - - CB - Collegiate Baseball Week 13 - - - - - DI - DIBaseball.com Week 14 - - - - NCBWA - National Collegiate Baseball Week 15 - - - - - FINAL - - - - -	Week 7	-	-	-	-	= -	-	-										
Week 9 - - - - - - 22, Baseball America, Week 7, 2018 Week 10 - - - - - Highest Ranking: Week 11 - - - - - n/a BA - Baseball America CB - Collegiate Baseball CB - Collegiate Baseball DI - DIBaseball.com Week 13 - - - - NCBWA - National Collegiate Baseball Week 14 - - - - NCBWA - National Collegiate Baseball Week 15 - - - - - PG - Perfect Game	Week 8	_	_	-	_		_	_		,								
Week 10 - - - - - Highest Ranking: n/a Week 11 - - - - - - BA - Baseball America Week 12 - - - - - CB - Collegiate Baseball Week 13 - - - - - DI - DIBaseball.com Week 14 - - - - NCBWA - National Collegiate Baseball Week 15 - - - - - FINAL - - - - -													04.0					
Week 11 - - - - - n/a Week 12 - - - - - BA - Baseball America CB - Collegiate Baseball CB - Collegiate Baseball DI - DIBaseball.com Week 14 - - - - NCBWA - National Collegiate Baseball Week 15 - - - - Writers Association FINAL - - - - - - - PG - Perfect Game		-	-	-	-	= -	_	-				, Week 7, 2	:U18					
Week 12 - - - - - BA - Baseball America Week 13 - - - - - DI - DIBaseball.com Week 14 - - - - NCBWA - National Collegiate Baseball Week 15 - - - - Writers Association FINAL - - - - - PG - Perfect Game	Week 10	-	-	-	-		-	-		_	•							
Week 12 - - - - - BA - Baseball America CB - Collegiate Baseball CB - Collegiate Baseball DI - DIBaseball.com DI - DIBaseball.com Week 14 - - - - - NCBWA - National Collegiate Baseball Week 15 - - - - - - - FINAL - - - - - - - -	Week 11	-	_	-	-		-	_										
Week 13 - - - - - DI - DIBaseball.com Week 14 - - - - - NCBWA - National Collegiate Baseball Week 15 - - - - - Writers Association FINAL - - - - - - -		_			_	-	_	_										
Week 14 - - - - NCBWA - National Collegiate Baseball Week 15 - - - - - Writers Association FINAL - - - - - - - - PG - Perfect Game		-	-	-	-		-	_		СВ	- Collegiate Base	ball						
Week 15 - - - - - - PG - Perfect Game	vveek 13	-	-	-	-		-	-		DI -	DIBaseball.com							
Week 15 - - - - - - PG - Perfect Game	Week 14	-	-	-	-		-	-		NC	BWA - National C	Collegiate B	aseball					
FINAL PG - Perfect Game	Week 15	_	_		_		_	_										
FINAL									- 1									
USA - USA IOUQV/ESPIN I	FINAL	-	-		-		-	-			A - USA Today/ESI	PN						











head coach

Jim Burt

3rd year at UCF • 6th year as a head coach miami '01 • sports management

LOVELADY & THE DRAFT

miami hurricanes

2002	
Kevin Howard	5th, 135, Cincinnati
Javy Rodriguez	5th, 144, LAA
Kiki Bengochea	11th, 322, Texas
Matt Dryer	15th, 457, San Francisco
T.J. Prunty	21st, 632, Minnesota
Danny Matienzo	23rd, 692, Minnesota
Troy Roberson	47th, 1394, NYM
2003	

2004	
Erick San Pedro	2nd, 54, Montrea
Adam Ricks	10th, 299, CWS
Jim Burt	19th, 554, NYM
J.D. Cockroft	26th, 771, Texas
Richard Giannotti	38th, 1133, LAA
Danny Figueroa	40th, 1207, Oakland

35th, 1040, Toronto

2005	
Ryan Braun	1st, 5, Milwaukee
Cesar Carrillo	1st, 18, San Diego
Gaby Sanchez	4th, 126, Miami
Paco Figueroa	9th, 273, Baltimore
Chiqui Chirino	10th, 305, CWS
Brendan Katin	23rd, 685, Milwaukee
Vince Bongiovanni	24th, 711, Arizona
Danny Figueroa	43rd, 1289, Baltimore

wright state raiders

2006	
Joe Smith	3rd, 94, NYM
2007	
Ross Oeder	28th, 862, St. Louis
2008	
Jeremy Hamilton	5th, 166, Philadelphia
Justin Parker	6th, 198, Arizona
Ross Vagedes	35th, 1061, Chicago Cubs
2010	
Greg Robinson	32nd, 961, Arizona
Aaron Fields	42nd, 1260, Cleveland
2015	
Andre Elliott	30th, 913, Baltimore
2016	
Sean Murphy	3rd, 83, Oakland
Jesse Scholtens	9th, 264, San Diego
Mitch Roman	12th, 356, CWS
Robby Sexton	14th, 356, Boston
Ryan Fucci	25th, 747, Seattle

UCF knights

Jason Bahr	5th, 156, San Francisco
Robby Howell	10th, 287, Cincinnati
Jordan Scheftz	23rd, 702, Cleveland
Andy Rohloff	37th, 1116, San Francisco

2018	
Thad Ward	5th, 160, Boston
JJ Montgomery	7th, 205, Baltimore
Bryce Tucker	14th, 406, San Francisco
Rylan Thomas	26th, 769, Cincinnati
Eric Hepple	27th, 816, Colorado
Cre Finfrock	29th, 866, Toronto

LOVELADY MILESTONES

	<u> </u>
career	
1st win	7-1, WSU vs. Michigan State, 2/16/14
50th win	6-5, WSU vs. Milwaukee, 3/22/15
100th win	4-0, WSU vs. Miami (OH), 4/13/16
200th win	2-1, UCF vs. Siena, 2/15/19
UCF	
1st win	17-6, vs. Siena, 2/17/17
50th win	6-1, at Bethune-Cookman, 2/27/18
100th win	12-11, Memphis, 4/26/19

GREG LOVELADY

Greg Lovelady was named the head baseball coach at UCF on July 11, 2016. He will enter his third season in charge at UCF for the 2019 season.

Prior to the 2019 season and just shy of his 40th birthday, Lovelady was named the top coach in the nation under 40 years of age by DI Baseball.

The 2018 campaign saw the Knights post some historic storylines. On March 6, the Knights downed the top-ranked team in the nation for the first time in program history with a 9–7 victory over Florida. UCF turned around and completed its first sweep of a No. 1 ranked opponent with a 4–2 win in Gainesville the next night.

Lovelady guided UCF to its fifth-longest winning streak in program history at 13 games during the 2018 season. The Knights also recorded the second most shutouts in a single campaign with nine.

Pitching was the bedrock of the Knights' success in 2018. The pitching staff led the nation with nine shutouts and finished third in the country in hits allowed per nine innings, a school record 7.2. UCF's 3.32 ERA was among the top-15 nationally, while 9.8 strikeouts per nine innings ranked seventh and a 1.22 WHIP was ninth. The Black and Gold notched its second most punchouts in a single season with 556.

Continuing to improve the culture and talent level at UCF, Lovelady brought in the 16th ranked recruiting class, per Collegiate Baseball, prior to the 2018 campaign. After replacing 20 graduating seniors, the Knights went 35–21 with a 13–10 mark in The American to finish in fifth place, but the season came to a close when the Black and Gold found itself in the first four out of the NCAA Tournament.

In his first campaign with the Knights, Lovelady guided UCF to the American Athletic Conference regular-season title with an overall record of 40-22 and a 15-9 mark in league action, earning The American Coach of the Year honors in the process.

The Knights saw drastic improvements offensively and pitching in Lovelady's first year. UCF jumped up to 66th in the nation in scoring from 222nd in 2016, eighth in stolen bases up from 77th and 44th in runs from 189th.

The pitching staff posted the fifth best ERA in the nation with a 3.0, compared to the 4.23 mark during the previous year. Pitchers took the team to 28th in strikeouts per nine innings, 24th in strikeouts-to-walks ratio and 10th in WHIP.

In his career, Lovelady has coached 38 MLB Draft picks between his three coaching stops, including 14 Top-10 round selections and nine tabbed in the first five rounds. Three players under Lovelady's tutelage have gone in the first round, including the fifth overall pick in 2005 and Milwaukee Brewers outfielder Ryan Braun.

Lovelady came to Orlando after spending three years as the head coach at Wright State, where he led the Raiders to consecutive runner-up finishes at NCAA Regionals in 2015 and 2016. As the Raiders' head coach, he has compiled a 124-56 record in three campaigns and was with the Raiders for a total of 12 years. Wright State has won the Horizon League Regular Season or Tournament Championship (or both) in each of Lovelady's three seasons at the helm. He was named the 2014 and 2016 Horizon League Coach of the Year, as well as the 2016 ABCA/Diamond Mideast Regional Coach of the Year.

Lovelady went to WSU after a successful playing career and three-year stint with one of the nation's elite teams in Miami (FL). The Hurricanes won two national championships, in 1999 and 2001, with Lovelady as the catcher. A four-year letterman for the 'Canes, Lovelady captained the 2001 squad that won its second national championship in three years.

Lovelady hit a career best .314 with a 14-game hitting streak during his 1999 campaign. Lovelady was also a fan favorite in Coral Gables, receiving the Arnold Novins Award in 2001, an honor bestowed on the "Most Popular Player" as voted by the fans of Miami. The 'Canes made a postseason appearance during each of Lovelady's years as a player and coach in Coral Gables. UM Reached the College World Series five times and advanced to the NCAA super regional seven times while Lovelady was on campus.

Lovelady graduated from Miami in 2001 with a degree in Finance and a minor in Sports Management as a member of the university's deans list. Professionally, Lovelady played with the Utica Blue Sox, an affiliate of the Florida Marlins, and helped develop two UM catchers and numerous pitchers into major league draft choices.

Lovelady and his wife Lindsay have two sons, Noah Preston, who was born on December 16, 2008, and Gavin Philip, born on June 10, 2012

THE LOVELADY FILE

name: Greg Lovelady
birthdate: Jan. 11, 1979 (Miami, Fla.)
hometown: Miami, Fla.
alma mater: The University of Miami '01
major: Sports Management
wife: Lindsay Lovelady
children: Noah (10), Gavin (6)
hired at UCF: July 11, 2016
playing career:
Miami - 1998-01, Utica Blue Sox - 2001
coaching career:
Miami - 2002-04 - assistant
Wright State - 2005-06 - assistant
Wright State - 2007-13 - associate head
Wright State - 2014-16 - head
UCF - 2017-present - head
career honors:
National Champion - 1999, 2001
College World Series -1998, 1999, 2001, 2003, 2004
Arnold Nevins Award - 2001
NCAA Super Regionals - 2000, 2002
NCAA Regionals - 2006, 2009, 2011, 2015, 2016, 2017

LOVELADY'S CAREER												
year	school	position	w-l	NCAA								
2002	Miami	AC	35-30 S	uper Regional								
2003	Miami	AC	45-18-1	CWS								
2004	Mlami	AC	51-14	CWS								
2005	Wright State	AC	26-33									
2006	Wright State	AC	32-27	Regional								
2007	Wright State	AHC	36-22									
2008	Wright State	AHC	30-23									
2009	Wright State	AHC	33-30	Regional								
2010	Wright State	AHC	31-25									
2011	Wright State	AHC	36-19	Regional								
2012	Wright State	AHC	37-21									
2013	Wright State	AHC	25-35									
2014	Wright State	HC	35-22									
2015	Wright State	HC	43-17	Regional								
2016	Wright State	HC	44-15	Regional								
2017	UCF	HC	40-22	Regional								
2018	UCF	HC	35-21									
2019	UCF	HC	34-20									

Seasons as a full-time Division I coach: 17 Winning seasons: 15 NCAA Tournament appearances: 9 College World Series appearances: 2 Record as an assistant coach: 417-404-1

Record as a head coach: 233-118



2017



Conference Coach of the Year - 2014, 2017 Head Coach of League Champion -2015, 2016, 2017





37

GRANT SCHUERMANN

lhp • I/I • 6'2 • 200 • rsr.

cincinnati, ohio • lakota west • furman

m.s. interdisciplinary studies

prior to ucf

- Spent four seasons at Furman
- Played in 42 games and had an even record of 14-14, along with one save
- Has a career 3.475 strikeout-to-walk ratio (139/40) over 227 career innings
- · Graduated with a degree in communications
- · Will pursue a master's in interdisciplinary studies

redshirt junior - furman (2018)

- Started a team-high 12 games and came out of the bullpen twice
- Notched a 4.98 ERA and a 4-8 record
- Worked a team-high 81 1/3 innings and struck out 53 batters
- Issued just 18 walks
- \bullet Finished the year ranked in the top-125 nationally with a 1.99 walks allowed per nine innings tally

redshirt sophomore - furman (2017)

- Completed a successful comeback from injury sustained late in the 2015 season that forced him to miss 2016 campaian
- \bullet Returned to the weekend starting rotation and enjoyed solid success, going 7-4 with a 4.19 ERA
- Teamed with Will Gaddis (2017 MLB 4th Round Draft Selection, Colorado Rockies) to give Furman the top 1-2 starting duo in the SoCon (16-7, 2.99 ERA)
- Played a key role in Furman winning a school record 33 games (33–28) and going 14–10 in SoCon play, including 13–2 over its final 15 league games
- Went 4-0 with a 0.71 ERA in his final five starts
- · Issued only 11 walks in his 96 2/3 innings of work.
- Posted the second best season strikeouts/walk ratio in Furman history (5.45)

redshirt - furman (2016)

• Sat out the season due to ongoing rehabilitation efforts associated with a season ending injury sustained late in the 2015 campaign.

freshman - furman (2015)

- Enjoyed a solid freshman season until suffering a torn UCL (ulnar collateral ligament) in early May, ending his season
- Underwent Tommy John surgery
- Finished the year with a 3-2 record and 6.06 ERA.

prior to ucf

- Three-year letterwinner at Lakota West
- Three-time All-Greater Miami Conference selection
- Posted a 7-1 record as a senior in helping his squad to a 23-5 record, GMC Championship, and three round advance into the state playoffs
- Ranked among the Ohio's Top 25 prospects by PrepBaseballReport.com and played for the U17 Ohio Elite.

personal

- Born Grant Francis Schuermann on November 1, 1995
- Son of Mark and Brandi Schuermann
- Father was a three-time all-conference soccer player at the University of Cincinnati
- Mother was an all-conference performer and first tennis player in UC history to garner a national ranking

2019	~ A			~ A	
7())(4	(- A	M	· K Y =	(¬ Δ	M-

Date	Opponent	IP	Н	R	ER	BB	K	W-L	NP
2/15	Siena*	6.0	2	1	1	2	7	ND	86
2/22	Auburn*	6.0	3	3	2	2	2	L	82
3/1	Jacksonville*	5.0	7	4	0	0	2	L	57
3/9	Penn State*	5.0	7	3	3	2	5	W	99
3/16	VCU*	7.0	7	1	1	1	6	ND	100
3/23	at ECU*	7.0	6	5	5	1	3	L	95
3/29	UConn*	9.0	4	1	1	1	4	W	103
4/5	USF*	6.2	5	1	1	2	2	W	89
4/12	at Cincinnati*	6.0	2	0	0	1	5	W	77
4/18	at Wichita State*	5.0	10	8	8	1	1	L	98
4/18	Memphis*	5.0	6	5	5	4	7	W	112
5/3	at Tulane*	7.0	12	6	6	1	2	L	95
5/8	at Miami*	3.0	2	1	1	0	0	ND	39
5/16	Houston	7.0	4	0	0	2	5	W	96
2010	CAME DV C	AME							

018 GAME-BY-GAME

2018 GAME-BI-GAME												
Date	Opponent	IP	Н	R	ER	BB	K	W-L	NP			
2/16	Marist*	6.0	6	2	1	2	4	W	84			
2/23	at NC State*	5.0	7	7	4	3	1	L	87			
2/27	at South Carolina	2.0	1	0	0	0	2	ND	25			
3/4	CCSU*	7.0	5	1	1	1	6	W	89			
3/10	Illinois*	6.0	8	5	5	3	2	L	91			
3/16	Harvard*	6.0	7	6	4	2	7	L	100			
3/24	at Wichita State*	4.0	11	8	8	2	2	L	78			
3/30	Samford*	8.0	11	4	4	0	6	L	104			
4/8	at Mercer*	8.0	6	2	1	0	6	ND	103			
4/14	Wofford*	2.0	6	6	4	0	0	L	38			
4/28	at The Citadel	4.1	3	2	2	1	2	W	40			
5/5	Western Carolina*	7.0	6	2	2	2	6	L	99			
5/12	at ETSU*	9.0	13	5	5	0	8	W	101			
5/23	Samford*	7.0	8	4	4	2	1	L	103			

14 games, 12 starts

2017 **GAME-BY-GAME**

2017 GAME-BI-GAME											
Date	Opponent	ΙP	Н	R	ER	BB	K	W-L	NP		
2/18	Dayton*	5.0	6	4	2	1	2	W	68		
2/25	Monmouth*	7.0	6	5	5	1	6	W	75		
3/4	Tenn-Martin*	6.0	4	2	2	2	5	W	87		
3/11	at Ole Miss*	8.0	3	5	3	2	1	L	99		
3/18	NC A&T*	4.0	12	9	7	0	1	L	64		
3/25	at Wofford*	1.1	5	8	7	0	1	L	30		
4/1	Mercer*	6.2	5	3	3	1	3	L	76		
4/8	at UNCG	6.0	10	5	4	1	1	ND	98		
4/14	at Western Carolina	6.2	11	4	4	0	7	ND	90		
4/21	East Tenn. State*	6.0	9	5	5	0	7	ND	101		
4/28	The Citadel*	7.0	9	2	1	0	5	W	103		
5/6	at Samford*	9.0	6	2	2	0	4	W	92		
5/13	VMI*	7.0	3	0	0	0	8	W	105		
5/19	at Belmont*	7.0	6	0	0	1	4	ND	82		
5/25	Mercer*	8.0	9	1	0	0	5	W	121		
5/28	UNCG	2.0	1	1	1	2	0	ND	27		

16 games, 15 starts

2015 GAME-BY-GAME

ZOIS GAITE BT GAITE											
Date	Opponent	IP	Н	R	ER	BB	K	W-L	NP		
2/14	Akron	1.1	5	4	3	2	1	ND	33		
2/21	Indiana	1.0	1	1	1	1	0	ND	15		
3/10	at UNC Asheville	4.0	3	0	0	2	0	ND	57		
3/14	UConn	0.1	2	4	4	2	0	ND	19		
3/17	at Gardner-Webb*	9.0	2	0	0	0	7	W	92		
3/25	Gardner-Webb*	4.0	5	2	2	0	2	ND	51		
3/29	Mercer*	7.0	7	4	4	0	4	W	98		
4/4	VMI*	2.2	5	6	6	3	2	L	65		
4/11	at UNCG*	7.0	7	0	0	0	4	W	104		
4/18	at Western Carolina	5.1	7	3	3	1	2	ND	88		
4/25	at Charleston*	5.0	9	6	6	0	4	L	81		
5/2	East Tenn. State*	2.1	7	4	4	0	0	ND	49		

12 games, 8 starts

season highs

innings: 9.0, vs. UConn, 3/29/19 walks: 4, vs. Memphis, 4/26/19 strikeouts: 7, 2x last vs. Memphis, 4/26/19 batters faced: 31, vs. UConn, 3/29/19 runs allowed: 8, at Wichita State, 4/18/19

pitches thrown: 112, vs. Memphis, 4/26/19

career highs

innings: 9.0, 3x last vs. UConn, 3/29/19 walks: 4, vs. Memphis, 4/26/19 strikeouts: 9, at ETSU, 5/12/18 batters faced: 37, at ETSU, 5/12/18 runs allowed: 9, vs. NC A&T, 3/18/17

earned runs allowed: 8, at Wichita State, 4 pitches thrown: 121, vs. Mercer, 5/25/17

<u>did you know</u>

Favorite MLB team: red sox Favorite current MLB player: walker buehler All-time favorite player: ken griffey jr. Favorite sport outside baseball: basketball

runs allowed: 8, at Wichita State, 4/18/19 runs allowed: 9, vs. NC A&T, 3/18/17 Favorite movie: pulp fiction earned runs allowed: 8, at Wichita State, 4/18/19 earned runs allowed: 8, at Wichita State, 4/18/19 Favorite baseball movie: the natural

Favorite singer/artist: ac/dc Favorite food: pizza

Favorite off-day activity: hiking or a beach day Favorite show to binge: workaholics Nickname growing up: gmoney

CAREER STATS

2015-18 seasons at furman

Year	era	w-l	app-	-gs	cq	sho	SV	ip	h	r	er	bb	so	2b	3b	hr	ab	b/ava	wp	hbp	bk	sfa	sha
2015*	6.06	3-2	ο΄.	Ö	1	1/1	0	49.0	60	34	33	11	26	11	3	5	220	.291	2	3 .	1	1	6
2017*	4.19	7-4	16	15	2	0/1	0	96.2	105	56	45	11	60	16	1	14	404	.269	2	3	1	2	6
2018*	4.98	4-8	0	0	1	0/0	1	81.1	98	54	45	18	53	15	1	12	347	.303	2	6	0	5	0
2019	3.57	6-5	14	14	1	0/2	0	85.2	77	39	34	20	51	15	3	8	345	.242	1	1	0	2	4
Total	4.52	20-19	30	29	5	1/4	1	312.2	340	183	157	60	190	57	8	39	1316	.275	7	13	2	10	16











CHRIS WILLIAMS

rhp • r/r • 5′11 • 180 • rSr.

fort lauderdale, fla. • cardinal gibbons mechanical engineering

redshirt junior (2018)

- Ranked the 71st MLB Draft eligible pitcher by D1Baseball.com
- Finished with a conference best 1.64 walks per nine inning tally
- Recorded a 4.65 strikeout-to-walk ratio, good for third in The American
- · Was the only pitcher to make a start in every weekend series
- Only walked three or more batters on one occasion
- \bullet Finished the year ranked seventh in the league in hits allowed per nine inning at 7.35
- Extended into the eighth inning, matching career high, in three games
- Held opponents to two or fewer earned runs in 10 games
- Topped 100 pitches six times, including a career-high 124 at UConn (4/8)
- Did not allow a run in three consecutive starts against Siena (3/10),
- Chicago State (3/16) and ECU (3/24) for a shutout streak of 24 innings
- Worked seven shutout innings with a career-high nine strikeouts against Savannah State (2/23)
- \bullet Tied career-long outing with eight innings against Siena (3/10) without allowing a run or a walk to go along with eight strikeouts
- Closed regular season with seven strikeouts over eight innings against Tulane (5/17), allowing three hits, one walk and two earned runs
- · Credited with two starts as a designated hitter

redshirt sophomore (2017)

- Started in 12 games and appeared in 23 games as a pitcher
- Pitched 78 innings with 48 strikeouts and a 2.65 ERA
- Threw three strikeouts and only allowed one earned run in four innings vs. North Florida (2/21)
- Struck out five batters and only allowed one earned run in four innings at Bethune Cookman (3/21)
- \bullet Recorded six strikeouts and held the opponents scoreless in a winning effort (7 IP) vs. USF (5/19)
- Tallied seven strikeouts without allowing a run in a win vs. USF in The American Tournament (5/26)

redshirt freshman (2016)

- Made 16 appearances
- Tossed 15.2 innings with 12 strikeouts and a 2.30 ERA
- Made collegiate debut with a one-out appearance against Siena
- Threw 2.2 innings of shutout ball against Jacksonville

redshirt (2015)

Was a member of the UCF club baseball team

prior to ucf

- Three-year letterwinner for head coach Jeron Hamilton at Cardinal Gibbons High School
- · Served as the Chiefs' team captain as a senior
- Named CGHS Team MVP following senior campaign
- 2013 All-County Honorable Mention by the Sun-Sentinel
- Played for the Palm Beach Extreme coached by Doug Jennings
- Competed with the South Florida Elite Squad at the PG World Series

personal

- Born Aug. 24, 1995 in Ft. Lauderdale, Fla.
- Son of Steve and Holly Williams
- · Majoring in mechanical engineering

2019 GAME-BY-GAME

Date	Opponent	IP			ER	DD		VV-L	INP
3/2	Jacksonville*	6.0	1	0	0	1	8	W	80
3/8	Penn State*	6.0	10	4	4	0	6	L	97
3/15	VCU*	5.0	11	6	5	0	7	W	89
3/22	at ECU*	3.0	9	10	7	1	4	L	73
3/30	UConn*	7.0	5	1	1	0	2	ND	106
4/6	USF*	6.1	4	0	0	0	6	W	82
4/13	at Cincinnati*	6.0	9	7	7	3	5	L	111
4/19	at WIchita State	6.0	6	2	1	1	7	W	75
4/27	Memphis	6.2	12	8	8	0	8	L	109
4/4	at Tulane*	7.0	7	2	2	1	5	W	95
5/8	at Miami	3.0	2	0	0	1	1	ND	44
5/14	at FAU	4.0	11	8	8	2	5	ND	94

2018 GAME-BY-GAME

Opponent	ΙP	Н	R	ER	BB	K	W-L	NP
Virginia*	5.0	6	3	3	0	3	W	75
Savannah State*	7.0	4	0	0	1	9	W	87
Wagner*	5.0	3	1	1	2	5	ND	82
Siena*	8.0	6	0	0	0	6	ND	108
Chicago State*	6.0	6	0	0	1	5	W	106
ECU*	6.0	6	3	0	3	3	ND	104
at Memphis*	5.0	3	2	1	2	6	L	92
at UConn*	7.2	9	5	5	1	8	ND	124
Cincinnati*	8.0	3	2	2	0	6	W	87
		5	4	3	2	6		105
Wichita State*	7.0	7	4	2	1	6	ND	100
		3	0	0	0	2	ND	44
Oklahoma*	5.0	7	7	6	1	2	L	81
Tulane*	8.0	3	2	1	1	7	ND	94
Houston		5	5	5	2	5	L	85
15 games, 15 star	ts							
	Virginia* Savannah State* Wagner* Siena* Chicago State* ECU* at Memphis* at UConn* Cincinnati* at USF* Wichita State* at Houston* Oklahoma* Tulane* Houston	Virginia* 5.0 Savannah State* 7.0 Wagner* 5.0 Siena* 8.0 Chicago State* 6.0 ECU* 6.0 at UConn* 7.2 Cincinnati* 8.0 at USF* 6.2 Wichita State* 7.0 at Houston* 3.0 Oklahoma* 5.0 Tulane* 8.0	Virginia* 5.0 6 Savannah State* 7.0 4 Wagner* 5.0 3 Siena* 8.0 6 Chicago State* 6.0 6 ECU* 6.0 6 at Memphis* 5.0 3 at UConn* 7.2 9 Cincinnati* 8.0 3 at USF* 6.2 5 Wichita State* 7.0 7 at Houston* 3.0 3 Oklahoma* 5.0 7 Tulane* 8.0 3 Houston 5.2 5	Virginia* 5.0 6 3 Savannah State* 7.0 4 0 Wagner* 5.0 3 1 Siena* 8.0 6 0 Chicago State* 6.0 6 3 at Memphis* 5.0 3 2 at UConn* 7.2 9 5 Cincinnati* 8.0 3 2 at USF* 6.2 5 4 Wichita State* 7.0 7 4 at Houston* 3.0 3 0 Oklahoma* 5.0 7 7 Tulane* 8.0 3 2 Houston 5.2 5 5	Virginia* 5.0 6 3 3 Savannah State* 7.0 4 0 0 Wagner* 5.0 3 1 1 Siena* 8.0 6 0 0 Chicago State* 6.0 6 3 0 ECU* 6.0 6 3 0 at Memphis* 5.0 3 2 1 at UConn* 7.2 9 5 5 Cincinnati* 8.0 3 2 2 at USF* 6.2 5 4 3 Wichita State* 7.0 7 4 2 at Houston* 3.0 3 0 0 Oklahoma* 5.0 7 7 6 Tulane* 8.0 3 2 1 Houston 5.2 5 5	Virginia* 5.0 6 3 3 0 Savannah State* 7.0 4 0 0 1 Wagner* 5.0 3 1 1 2 Siena* 8.0 6 0 0 0 Chicago State* 6.0 6 0 0 1 ECU* 6.0 6 3 0 3 at Memphis* 5.0 3 2 1 2 clincinnati* 8.0 3 2 2 0 ct USF* 6.2 5 4 3 2 Wichita State* 7.0 7 4 2 1 at Houston* 3.0 3 0 0 0 Oklahoma* 5.0 7 7 6 1 Tulane* 8.0 3 2 1 1 Houston 5.2 5 5 5	Virginia* 5.0 6 3 3 0 3 Savannah State* 7.0 4 0 0 1 9 Wagner* 5.0 3 1 1 2 5 Siena* 8.0 6 0 0 0 6 Chicago State* 6.0 6 0 0 1 5 ECU* 6.0 6 3 0 3 3 at Memphis* 5.0 3 2 1 2 6 clincinnati* 8.0 3 2 2 0 6 dt USF* 6.2 5 4 3 2 6 Wichita State* 7.0 7 4 2 1 6 at Houston* 3.0 3 0 0 0 2 Oklahoma* 5.0 7 7 6 1 2 Tulane* 8.0 3 2 </td <td>Virginia* 5.0 6 3 3 0 3 W Savannah State* 7.0 4 0 0 1 9 W Wagner* 5.0 3 1 1 2 5 ND Siena* 8.0 6 0 0 0 6 ND Chicago State* 6.0 6 0 0 1 5 W ECU* 6.0 6 3 0 3 3 ND at Memphis* 5.0 3 2 1 2 6 L clincinnati* 8.0 3 2 2 1 8 ND Cincinnati* 8.0 3 2 2 0 6 ND vichita State* 7.0 7 4 2 1 6 ND at Houston* 3.0 3 0 0 0 2 ND Oklahoma*<</td>	Virginia* 5.0 6 3 3 0 3 W Savannah State* 7.0 4 0 0 1 9 W Wagner* 5.0 3 1 1 2 5 ND Siena* 8.0 6 0 0 0 6 ND Chicago State* 6.0 6 0 0 1 5 W ECU* 6.0 6 3 0 3 3 ND at Memphis* 5.0 3 2 1 2 6 L clincinnati* 8.0 3 2 2 1 8 ND Cincinnati* 8.0 3 2 2 0 6 ND vichita State* 7.0 7 4 2 1 6 ND at Houston* 3.0 3 0 0 0 2 ND Oklahoma*<

2017 GAME-RV-GAME

201/ GAME-BY-GAME											
Date	Opponent	ΙP	Н	R	ER	BB	K	W-L	NP		
2/18	Siena	1.1	0	0	0	0	2	ND	23		
2/21	North Florida*	4.0	5	1	1	1	3	ND	62		
2/28	at Florida*	5.0	2	3	2	4	3	L	83		
3/7	Florida State*	5.0	7	5	4	1	4	L	88		
3/14	Bradley*	3.0	6	3	3	0	4	ND	51		
3/18	at Jacksonville	1.0	0	0	0	0	0	ND	14		
3/21	at BCU*	4.0	7	4	1	0	5	ND	66		
3/25	Dartmouth	1.1	0	0	0	1	1	ND	15		
3/28	Jacksonville*	5.0	5	1	1	0	1	W	60		
4/1	Houston	3.0	2	0	0	0	1	ND	24		
4/5	Stetson	2.0	3	1	1	0	1	ND	24		
4/7	at USF	0.2	2	1	1	1	0	L	9		
4/0	at USF	0.1	0	0	0	0	0	ND	5		
4/11	FAU	1.0	1	1	1	1	0	ND	16		
4/13	at ECU	2.0	2	0	0	1	0	ND	29		
4/18	BCU*	5.0	1	1	1	0	2	W	50		
4/23	UConn	1.0	0	0	0	0	0	ND	11		
4/29	Memphis	3.2	2	2	0	1	3	ND	52		
5/6	at Tulane*	4.2	4	3	3	2	0	ND	58		
5/13	at Cincinnati*	6.0	1	1	1	2	3	ND	73		
5/19	USF*	7.0	3	0	0	1	6	W	96		
5/26*	USF*	8.0	2	0	0	2	7	W	101		
6/3	at FSU*	4.0	- 5	3	3	2	2	L	61		

23 games, 12 starts

2016 GAME-BY-GAME

Date	Opponent	IP.	H	R	ER	BB	K	W-L	NP
2/21	Siena	0.1	0	1	1	1	1	ND	12
3/9	at BCU	1.1	0	0	0	0	1	ND	13
3/13	LIU Brooklyn	0.0	0	0	0	1	0	ND	4
3/22	at FSU ´	1.2	0	0	0	2	1	ND	26
3/27	Cornell	0.1	0	0	0	0	0	ND	2
3/29	at Jacksonville	0.1	1	0	0	0	0	ND	10
4/5	FAU	0.2	0	0	0	0	0	ND	12
4/13	at Miami	0.1	0	0	0	1	0	ND	6
4/19	at North Florida	0.2	1	0	0	0	0	ND	15
4/24	Tulane	2.2	1	0	0	0	2	ND	34
4/26	at FAU	0.2	0	0	0	0	1	ND	10
4/30	at USF	1.0	1	0	0	1	2	ND	20
5/11	Jacksonville	2.2	2	0	0	0	1	W	26
5/13	at UConn	0.1	1	0	0	0	0	ND	9
5/14	at UConn	0.1	1	3	3	1	0	ND	9
5/21	ECU	1.0	1	0	0	1	1	ND	21
5/24	Tulane	0.2	0	0	0	0	1	ND	9
5/25	Cincinnati	0.1	0	0	0	0	1	ND	3
5/27	Tulane	0.1	1	0	0	0	0	ND	9

19 games, 0 starts

2019 game highs

innings: 7.0, 2x last at Tulane, 5/4/19 walks: 2x last at ECU, 3/22/19 strikeouts: 8, vs. Memphis, 4/27/19

batters faced: 32, vs. Memphis, 4/27/19 runs allowed: 10, at ECU, 3/22/19 earned runs allowed: 8, 2x last at FAU, 4/14/19 pitches thrown: 111, at Cincinnati, 4/13/19

career highs

innings: 8.0, 4x last vs. Tulane, 5/18/18 walks: 4 at Florida, 2/28/17

strikeouts: 9, vs Savannah State, 2/23/18 batters faced: 32, 2x last vs. Memphis, 4/27/19

runs allowed: 10, at ECU, 3/22/19 earned runs allowed: 8, 2x last at FAU, 4/14/19 pitches thrown: 124, vs. Cincinnati, 4/18/18

did you know marlins favorite MLB team: favorite current MLB player: mike trout all-time favorite player: derek jeter fun fact: love to spearfish favorite sport outside baseball golf interstellar favorite movie: favorite baseball movie: field of dreams qo-to karaoke song "drops of jupiter" Favorite show to binge: game of thrones

CAREER STATS

Year	era	w-l	app	-gs	cq	sho	sv	ip	h	r	er	bb	so	2b	3b	hr	ab	b/ava	wp	hbp	bk	sfa	sha
2016	2.30	1-0	19	Ō	0	0/1	0	15.2	10	4	4	8	12	0	1	0	62	.208	2	1 .	0	2	3
2017	2.65	5-4	23	12	0	0/2	0	78.0	60	30	23	20	48	13	0	5	314	.212	1	4	2	2	5
2018	2.81	4-3	15	15	0	0/3	0	93.0	76	38	29	17	79	6	2	9	377	.223	5	10	1	4	4
2019	5.86	6-4	12	11	0	0/2	0	66.0	87	48	43	10	64	11	0	3	295	.316	3	4	1	3	3
ΤΟΤΔΙ	3 53	16-11	69	38	Ω	0/8	Ω	252.2	233	120	99	55	203	30	3	17	1048	246	11	10	4	11	15









JORDAN SPICER

rhp • r/r • 6′3 • 210 • sr.

hialeah, fla. • st. thomas aquinas • polk state criminal justice

junior (2018)

- First four appearances were starts on Sundays
- Notched a 3-1 record with 29 strikeouts over 25 2/3 innings to post a 6.66
- Made UCF debut on opening weekend against Samford (2/18) with a seven-strikeout performance for five innings of work
- Tossed five shutout innings against Wagner (3/4) with five punchouts, five hits and one walk
- Nine of final 11 appearances came from the bullpen
- Worked three scoreless innings with three strikeouts against Stetson (4/3)
- · Struck out six in three innings of work without surrendering a run against Oklahoma (5/13)
- Had a 4.85 ERA from 13 innings and 15 strikeouts as a reliever

- Played two years at Polk State College
- Named Suncoast Conference Pitcher of the Year and First Team All-Conference in 2017
- Played four seasons at St. Thomas Aquinas High School
- Garnered First Team All-State, Team Blue Collar Award and All-American Honorable Mention laurels
- Drafted by the Minnesota Twins in the 26th Round of the 2017 MLB Draft

personal

- Born on June 15, 1997
- · Son of Bill and Anne Spicer
- · Majoring in criminal justice

2019 GAME-BY-GAME

Date	Opponent	IP	Н	R	ER	BB	K	W-L	NP
2/17	Siena*	5.0	3	0	0	2	5	W	75
2/24	Auburn*	2.1	4	5	5	3	1	ND	54
2/27	Florida	0.0	0	2	2	0	0		4
3/12	Yale*	4.0	3	3	3	2	2	ND	64
3/19	at FSU*	3.1	7	3	3	3	4	ND	81
3/31	UNF*	6.0	2	0	0	3	3	W	84
4/2	at Stetson*	2.0	3	0	0	4	2	ND	44
4/9	at Jacksonville*	3.1	2	2	2	5	2	ND	72
4/16	FAU*	5.0	2	0	0	2	1	ND	71
4/23	Bethune-Cookman*	5.0	4	3	1	4	2	ND	69
4/28	Memphis	6.0	5	4	3	1	4	ND	74
5/5	at Tulane*	6.0	4	1	1	2	9	ND	95
5/17	Houston	6.0	5	0	0	3	6	ND	99

2018 GAME-BY-GAME

<u>Date</u>	Opponent	_IP	H	R	ER	BB	K	W-L	NP
2/18	Samford*	5.0	4	2	2	1	7	ND	83
2/25	Savannah State*	4.1	6	4	4	4	1	W	79
3/4	Wagner*	5.0	5	0	0	1	5	W	87
3/11	Siena*	5.0	7	3	3	0	7	W	84
3/17	Chicago State	1.0	0	0	0	0	1	ND	10
3/20	at Florida State*	4.0	4	5	5	3	5	L	70
3/31	at Memphis	1.2	4	1	1	0	0	ND	31
4/3	Stetson	3.0	0	0	0	0	3	ND	28
4/8	at UConn	0.1	2	2	2	3	1	ND	25
4/11	at Miami	1.0	0	0	0	0	2	ND	45
5/5	at Houston	1.0	1	1	1	1	1	ND	30
5/13	at FAU*	2.1	5	5	5	0	4	ND	45
5/18	Tulane	1.0	1	0	0	0	0	W	12
5/22	ECU	1.0	4	3	3	1	1	ND	25

14 games, 6 starts

season h	niah	

innings: 6.0, 4x last vs. Houston, 5/17/19 walks: 5, at Jacksonville, 4/9/19 strikeouts: 9, at Tulane, 5/5/19 batters faced: 25, at Tulane, 5/519 runs allowed: 5, vs. Auburn, 2/24/19 earned runs allowed: 5, vs. Auburn, 2/24/19 pitches thrown: 99, Houston, 5/17/19

career highs

innings: 6.0, 4x last vs. Houston, 5/17/19 walks: 4, 2x last at Stetson, 4/2/19 strikeouts: 9, at Tulane, 5/5/19 batters faced: 25, at Tulane, 5/5/19 runs allowed: 5, 3x last vs. Auburn, 2/24/19 earned runs allowed: 5, 3x last vs. Auburn, 2/24/19 fun fact: I am the batman pitches thrown: 99, vs. Houston, 5/17/19

did you know

favorite MLB team: marlins favorite current MLB player: clayton kershaw all-time favorite player: roger clemens

favorite pitch to throw: a strike

most important ritual: having the right jersey on

favorite movie: the dark knight favorite baseball movie: major league favorite singer/artist: eminem favorite snack: lemon oreos

favorite off-day activity: hanging out with my dog

CAREER STATS

<u>Year</u>	era	w-l	app	qs	cq	sho	sv	ip	h	r	er	bb	so	2b	3b	hr	bf	bava	wp	hbp	bk	sfa	sha
2018	6.05	4-1	15	6	0	0/2	0	38.2	43	26	26	14	44	8	3	2	174	.281	3	5 .	0	1	1
2019	3.33	2-0	13	12	0	0/1	0	54.0	44	23	20	34	41	3	0	2	242	.229	4	10	0	2	4
TOTAL	4.47	6-1	28	18	0	0/3	0	92.2	87	49	46	48	85	11	3	4	416	.252	7	15	0	3	5









PITCHER SEASON/CAREER HIGHS

1 | David Litchfield | RHP | RJr. | 6'0 | 175

Longwood, Fla. | Lake Mary Prep | St. John's River State

CAREER HIGHS innings: 11 at Miami 5/8/19 walks: 2, at Miami, 5/8/19 strikeouts: 4, at Miami, 5/8/19 runs allowed: 2, at Miami, 5/8/19 earned runs: 2, at Miami, 5/8/19 pitches thrown: 26, at Miami, 5/8/19 Did you know

2019 game highs innings: 11 at Miami 5/8/19 walks: 2, at Miami, 5/8/19 strikeouts: 4, at Miami, 5/8/19 runs allowed: 2, at Miami, 5/8/19 earned runs: 2, at Miami, 5/8/19 pitches thrown: 26, at Miami, 5/8/19

Favorite MLB team: rays
Favorite current MLB player: chris archer All-time favorite player: derek jeter Favorite pitch to throw: 2-seam Most important ritual: zumba Fun fact: 2nd place in an art contest in 8th arade Favorite sport outside baseball: football Favorite movie: step brothers

Favorite baseball movie: the sandlot

Favorite singer/artist: mac miller Go-to walkup song: "pour some sugar on me' Go-to karaoke song: "rocket man" Favorite food: crab legs Favorite snack: trail mix Favorite off-day activity: video games

Favorite show to binge: game of thrones Early to rise or late to bed: early to rise Nickname growing up: litch or litchy

2019 game highs innings: 6.0, 4x last Houston, 5/17/19

earned runs: 5, vs. Auburn, 2/24/19

pitches thrown: 99, Houston, 5/17/19

go-to walkup song: "god gonna cut you down"

walks: 5, at Jacksonville, 4/9/19 strikeouts: 9, at Tulane, 5/5/19 runs allowed: 5, vs. Auburn, 2/24/19

go-to karaoke song:

favorite food:

favorite snack

2019 game highs

innings: 2.0, vs. Siena, 2/17/19

strikeouts: 4, vs. Siena, 2/17/19

runs allowed: 1, vs. Auburn, 2/24/19

earned runs: 1, vs. Auburn, 2/24/19 pitches thrown: 38, vs. Siena, 2/17/19

walks: 3, vs. Siena, 2/17/19

Missed 2018 season due to Tommy John's Surgery

2017 Florida League Cy Young Award Winner
 Played one season at St. Johns River State, finished with 4-1 record and a 2.43 ERA

Named the District Player of the Year at Lake Mary as a senior

· Hands down one of the funniest players on the team

Year	era	w-l	app	as	ca	sho	sv	qi	h	r	er	bb	so
2019													
TOTAL	5.40	1-0	3	0	0	0/0	0	3.1	2	2	2	4	5

13 | Jordan Spicer | RHP | Sr. | 6′3 | 210 Hialeah, Fla. | St. Thomas Aquinas | Polk State

career highs

innings: 6.0, 4x last Houston, 5/17/19 walks:5, at Jacksonville, 4/9/19 strikeouts: 9, at Tulane, 5/5/19 runs allowed: 5, 3x last vs. Auburn, 2/24/19 earned runs allowed: 5, 3x last vs. Auburn, 2/24/19 pitches thrown: 99, Houston, 5/17/19

Did you know favorite MIB team marlins favorite baseball movie: favorite current MLB player:clayton kershaw favorite singer/artist: all-time favorite player: roger clemens favorite baseball memory: getting drafted in 2017 a strike most important ritual: having the right jersey on

favorite pitch to throw: I am the batman favorite off-day activity: hanging with my dog favorite sport outside baseball: rugby Favorite show to binge: the dark knight Early to rise or late to bed: favorite movie:

• Started first four Sundays of 2018

Posted 15 strikeouts over 13 innings of work as a reliever

Has two batman tattoos, including the dark knight symbol on the left side of his chest

Named Suncoast Conference Pltcher of the Year in 2017 at Polk State

• All-State selection at St. Thomas Aquinas

Year	era	w-l	app	as	ca	sho	SV	qi	h	r	er	bb	SO
2018													
2019	3.33	2-0	13	12	0	0/1	0	54.0	44	23	20	34	41
TOTAL	4.47	6-1	28	18	0	0/3	0	92.2	87	49	46	48	85

16 | Zack Helsel | RHP | RJr. | 6'1 | 195

Altoona, Pa. | Altoona Area HS | Liberty | Miami Dade

career highs innings: 4.0, vs. Asheville, 3/26/2016 walks: 4, at Richmond, 4/20/2016 strikeouts: 1, 5x last at Campbell, 4/17/2016 runs allowed: 5, at Richmond, 4/20/2016 earned runs allowed: 5, at Richmond, 4/20/2016

pitches thrown: 36, at Richmond, 4/20/2016 Did you know Favorite MLB team: pirates Favorite current MLB player: max scherzer

All-time favorite player: greg maddux Favorite pitch to throw: two-seam Most important ritual: listening to music

Fun fact: can ride a unicycle Favorite sport outside baseball: table tennis Favorite movie: dumb and dumber

Favorite baseball movie: rookie of the year

Favorite singer/artist: the chainsmokers Go-to walkup song: "criminals"
Go-to karaoke song: "hometown girl" Favorite food: pizza Favorite snack: cantaloupe Favorite off-day activity: cleaning my apartment Favorite show to binge: the office

Early to rise or late to bed: early to riSE

Nickname growing up: zack attack

· Had Tommy John's Surgery in early March and will miss the remainder of the year Sidearm délivery

• Spent sophomore campaign at Miami Dade, where he notched a 7-3 record • Father, Mark, is the National Director of US Elite Baseball

· Lone player to own and drive a motorcycle

2016 season at liberty - redshirted the 2017 season

Year	era	w-l	app	as	ca	sho	sv	iр	h	r	er	bb	
2016*													
2019	2.45	0-0	3	0	0	0/0	0	3.2	0	1	1	3	
Total	6.11	1-0	16	0	0	0/2	0	17.2	15	12	12	18	

12 | Jack Sinclair | RHP | So. | 6'4 | 170 Coral Springs, Fla. | J.P. Taravella HS

career highs innings: 3.0, 4x last vs. Yale, 3/12/19 walks: 4, Houston, 5/18/19 strikeouts: 6, vs. Penn State, 3/10/19 runs allowed: 5, vs. Bradley, 3/13/18 earned runs allowed: 5, vs. 3/13/18

pitches thrown: 69, vs. Penn State, 3/8/19 Did you know

favorite MLB team: favorite current MLB player: all-time favorite player: jacob degrom derek jeter favorite pitch to throw: fastball down best dugout drink: half and half most important ritual: listen to a specific playlist

favorite sport outside baseball: favorite movie: favorite baseball movie:

2019 game highs

innings: 30 2x last vs. Yale 3/12/19 walks: 4, vs. Houston, 5/18/19 strikeouts: 6, vs. Penn State, 3/8/19 runs allowed: 3, 4x last vs. Memphis, 4/27/19 earned runs: 3, 2x last vs. Memphis, 4/27/19 pitches thrown: 69, vs. Penn State, 3/8/19

miami marlins favorite singer/artist: go-to walkup song: last breath from creed go-to karaoke song: no mountain high enough favorite food: chicken favorite snack: chocolate covered pretzels favorite off-day activity: golfing

hawaii five-0 golf Favorite show to binge: late to sleep step brothers Early to rise or late to bed: major league Nickname growing up: jackie

• Fanned a trio in first outing of 2019 against Siena

• Made first collegiate start last year against Bradley

I • Went 6-0 in the Expedition League last summer with the Western Nebraska Pioneers

Named First Team All-County as a senior with a 2.56 ERA

Year	era	w-I	app	as	ca	sho	sv	qi	h	r	er	bb	so
2018													
2019	4.84	4-3	24	0	0	0/1	1	35.1	53	26	19	24	36
TOTAL	4 70	4-3	33	2	Ω	0/2	2	51.2	66	35	27	31	52

15 | Trevor Holloway | RHP | Jr. | 6'2 | 200 Venice, Fla. | Venice HS | High Point | Chipola

career hiahs

innings: 7.0, 2x last vs. VCU, 3/17/19 I walks: 6, vs. NJIT, 2/18/2017 I strikeouts: 7, vs. VCU, 3/17/19 I runs allowed: 8, vs. Maryland, 5/20/2017 earned runs allowed: 8, vs. Maryland, 5/20/2017 pitches thrown: 102, vs. Penn State, 3/10/19

Favorite MI B team: red sox Favorite current MLB player: dustin pedroia All-time favorite player: nolan ryan Favorite pitch to throw: slider Most important ritual: a ton of sweet tea Fun fact: has pilots license and 3 endorsements

Favorite sport outside baseball: volleyball Favorite movie: harry potter late to sleep Favorite baseball movie: benchwarmers • Matched career high with six strikeouts in UCF debut against Siena

2019 game highs

innings: 7.0, vs. VCU, 3/17/19 walks: 5, vs. Siena, 2/16/19 strikeouts: 7, vs. VCU, 3/17/19 runs allowed: 2, 3x last at ECU, 3/24/19 earned runs: 2, 3x last 3x last at ECU, 3/24/19 pitches thrown: 102, vs. Penn State, 3/10/19

Favorite singer/artist: country music Go-to walkup song: "hail to the king" Go-to karaoke song: "people are crazy" Favorite food: pasta Favorite snack: chex mix

Favorite off-day activity: surfing Favorite show to binge: game of thrones Early to rise or late to bed: late to sleep Nickname growing up: treva

 Guided Chipola to the NJCAA National Championship in 2018 Went 1-1 with a save and 15 strikeouts at the NJCAA World Series

· Spent freshman season at High Point, where he made every weekend rotation

· Only player on the team to be engaged

2017 season at high point

Did you know

maior leaaue

bartender song

game of thrones

eminem

pizza lemon oreos

<u>rear</u>	era	W-I	app	as	ca	sno	SV	g	n	r	er	bb	SO
I 2017*													
2019	2.03	2-0	6	6	0	0/0	0	26.2	17	6	6	15	29
All*	4.03	5-6	6	6	0	0/0	0	87.0	79	45	39	49	85

17 | Kyle Kemp | RHP | RSr. | 6'2 | 215 Port Carlotte, Fla. | Port Charlotte HS | Lipscomb

career highs 2019 game highs

innings: 6.0, at Stetson, 5/21/16 walks: 3, last at FSU, 3/19/19 strikeouts: 6, vs. Mississippi Valley State, 4/14/18 runs allowed: 7, at USC Upstate, 4/2/18 earned runs allowed: 4, vs. FSU, 3/21/18

pitches thrown: 51, vs. Bethune-Cookman, 4/18/18

Did you know

Favorite MLB team Favorite current MLB player: All-time favorite player: blake treinen nolan rvan Favorite pitch to throw: splitter Most important ritual: shower before game Fun fact: made it to golf state tourney twice golf Favorite sport outside baseball:

Favorite movie: Favorite baseball movie:

innings: 2.0. 6x last at Tulane, 5/4/19 walks: 3, vs. FSU, 3/19/19 strikeouts: 5, vs. Penn State, 3/9/19 runs allowed: 2, 2x last at Miami, 5/8/19

earned runs: 2, 2x last , at Miami, 5/8/19 pitches thrown: 44, at ECU, 3/24/19

juice wRLD Favorite singer/artist: Go-to walkup song: Go-to karaoke song: "armed and dangerous" "country roads" Favorite food: sushi trail mix Favorite snack: Favorite off-day activity: play a round of golf Favorite show to binge: the office the other guys Early to rise or late to bed: early moneyball Nickname growing up: kempy

• Played three seasons at Lipscomb, appearing in 53 games

• Posted a 1.62 strikeout-to-walk ratio in

Majored in corporate management at Lipscomb
 Three-time All-American at Port Charlotte High School

• Started Ultimate Baseball Company at age 16, making and selling custom wood bats

2015-2018 seasons at lipscomb

<u>Year</u>	era	w-l	app	as	ca	sho	sv	ip	h	r	er	bb	so
I 2016*	5.35		16		o							21	26
2017*	5.02	2-1	17	0	0	0/0	3	37.2	37	21	21	22	43
2018*	4.11	1-3	0	0	0	0/0	4	50.1	45	28	23	36	59
2019	2.28	0-0	21	0	0	0/0	4	27.2	13	8	7	19	35
All*	4.32	6-7	54	5	0	0/0	11	154.1	133	86	74	98	163
1													





5 | 11



PITCHER SEASON/CAREER HIGHS

19 | Joe Sheridan | LHP | Jr. | 6'0 | 180 Oviedo, Fla. | Hagerty HS

career highs innings: 8.0 vs. ECU, 3/23/18 walks: 6, at UConn, 4/7/18 strikeouts: 9, 3x last vs. Miami, 3/14/18 runs allowed: 6, 2x last at Houston, 5/6/18 earned runs allowed: 6, at USF, 4/9/17 pitches thrown: 111, at ECU, 4/15/17

Did you know favorite MLB team: favorite current MLB player: rylan thomas (soon) all-time favorite player: eddie gaedal (look it up) favorite baseball memory: winning conference

favorite pitch to throw: a strike just play ball most important ritual: fun fact: better hitter than a pitcher (right now) favorite sport outside baseball: golf favorite movie:

2019 game highs innings: walks: strikeouts: runs allowed: earned runs: pitches thrown: -

favorite baseball movie: major league favorite singer/artist: billy joel go-to walkup song: "sound of the police" go-to karaoke song: speaker knockerz" favorite food: rice and chicken favorite snack protein powder favorite off-day activity: video games beach or lake: harry potter Favorite show to binge

- Will miss the start of the 2019 season due to injury, return date not set • 2017 Freshman All-America by Collegiate Baseball and Perfect Game
- Notched the 10th lowest ERA in The American in 2018
- · Made second most starts on the team in 2018
- Started the UCF's 4-2 victory over No. 1 Florida in Gainesville.

Year	era	w-l	app	gs	cg	sho	sv	ip	_h	r	er	bb	so
2017	3.25	10-4	17	12	0	0/3	0	72.0	74	28	26	24	64
2018	3.36	3-3	12	11	0	0/1	0	56.1	46	28	21	37	49
2019													
TOTAL	3.30	13-7	29	23	0	0/4	0	128.1	120	56	47	61	113

21 | Luis Ferrer | LHP | RSr. | 6'0 | 195 Cape Coral, Fla | Mariner HS | Polk State

career highs innings: 4, vs. FAU, 5/1/18 walks: 4, vs. UConn, 3/31/19 strikeouts: 4, 2x last vs. Siena, 2/16/19 runs allowed: 4, vs. Ball State, 3/6/19 earned runs allowed: 3vs. Florida, 2/27/19 pitches thrown: 62, vs. UConn, 3/31/19

Did you know favorite MLB team: favorite current MLB player: yasiel puig all-time favorite player: josh backett favorite baseball memory: hitting dingers in little leauge

favorite pitch to throw: change-up most important ritual: fun fact: i am a first generation born in the usa favorite off-day activity: favorite sport outside baseball: basketball Favorite show to binge:

2019 game highs

innings: 2.2, 2x last at UNF, 4/30/19 walks: 4, vs. UConn, 3/31/19 strikeouts: 4. vs. Siena. 2/16/19 runs allowed: 4, vs. Ball State, 3/6/19 earned runs: 3, vs. Florida, 2/27/19 pitches thrown: 62, vs. UConn, 3/31/19

the star wars trilogy marlins favorite s: favorite baseball movie: major league ozuna "electric avenue" favorite singer/artist: go-to walkup song: go-to karaoke song: "buy u a drank" by t-pain favorite food: sushi l guacamole | fun fact: a good stretch favorite snack: game of thrones

- Made a pair of starts in 2018, including UCF's first game in The American Championship
- Notched a 0.61 ERA out of the bullpen with 10 strikeouts in 2018
- Went 5-2 in 43 innings with 38 strikeouts and a 1.88 ERA as a sophomore at Polk State
- Played junior college ball with Jordan Spicer
 Graduated with a 4.01 GPA from Mariner

Year	era	w-l	app	qs	ca	sho	sv	ip	h	r	er	bb	sc
2018	1.42	0-1	15	2	0	0/1	0	19.0	15	4	3	3	15
2019	4.71	2-0	21	0	0	0/2	1	28.2	36	21	15	17	22
TOTAL	3.40	2-1	36	2	0	0/3	1	47.2	51	25	18	20	37
25 Chr	ic Willia	ame I E	попр	ا ۱۲۰	E/11	1100							

Fort Lauderdale, Fla. | Cardinal Gibbons HS 2019 game highs

career highs innings: 8.0, 4x last vs. Tulane, 5/18/18 walks: 4, at Florida, 2/28/17 strikeouts: 9, vs. Savannah State, 2/23/18

runs allowed: 10, at ECU, 3/22/19 earned runs allowed: 8, vs. Memphis, 4/27/19 pitches thrown: 124, vs. Cincinnati, 4/18/18 Did you know

favorite MLB team: favorite current MLB player: all-time favorite player: favorite baseball memory: winning conference favorite pitch to throw high fastball most important ritual: zone in with music favorite snack love to spearfish fun fact: favorite sport outside baseball: golf favorite movie:

marlins favorite baseball movie: mike trout favorite singer/artist: derek jeter go-to walkup song: go-to karaoke song: favorite food: favorite off-day activity:

kodak I "desperado" "drops of jupiter" steak cool ranch chips video games beach or lake: beach interstellar Favorite show to binge: game of thrones

field of dreams

innings: 7.0, 2x last at Tulane. 5/4/19

strikeouts: 8, 2x last vs. Memphis, 4/27/19

walks: 3. at Cincinnati. 4/13/19

runs allowed: 10, at ECU, 3/22/19

earned runs: 8, vs. Memphis, 4/27/19

pitches thrown: 106, vs. UConn, 3/30/19

- · Will miss the first nine games of the year due to playing club baseball as a freshman
- Ranked the 71st draft eligible pitcher by D1Baseball.com
- Was the only pitcher to make every weekend rotation in 2018
 Led The American with 1.64 walks per nine innings
- Joined the rotation midway through redshirt sophomore year in 2017
- Three-year letterwinner at Cardinal Gibbons

rear	era	W-I	app	qs	cq	sno	SV	.ip	n	r	er	ad	so
2016	2.30	1-0	19		0			15.2		4			12
2017	2.65	5-4	23	12	0	0/2	0	78.0	60	30	23	20	48
2018	2.81	4-3	15	15	0	0/3	0	93.0	76	38	29	17	79
2019	5.86	6-4	12	11	0	0/2	0	66.0	87	48	43	10	64
TOTAL	3.53	16-11	69	38	0	0/8	0	252.2	233	120	99	55	203

20 | **Jaylyn Whitehead** | LHP | RJr. | 6'0 | 165 Ocoee, Fla. | Olympia HS | Northwest Florida State

innings: 5.0, 2x last vs. BCU, 5/7/19 walks: 5, vs. Auburn, 2/24/19 strikeouts: 4, 2x last vs. BCU, 5/7/19 runs allowed: 5, 2x last Houston, 5/18/19 earned runs allowed: 3, 2x last at Cincinnati, 4/13/19 pitches thrown: 58, 2x last at UNF, 4/30/19

Did you know favorite MLB team new york mets favorite current MLB player: favorite baseball memory: the ucf v. ou friday change - up

all-time favorite player: favorite pitch to throw: most important ritual: tie my shoes by first base fun fact: olve a rubiks cube in under a minute favorite sport outside baseball: royals | favorite movie: star wars: the force awakens | Favorite show to binge:

2019 game highs innings: 5.0, 2x last vs. BCU, 5/7/19 walks: 5, vs. Auburn, 2/24/19 strikeouts: 4, 2x last vs. BCU, 5/7/19 runs allowed: 5, 2x last Houston, 5/18/19 earned runs allowed: 3, 2x last at Cincinnati, 4/13/19 pitches thrown: 58,2x last at UNF, 4/30/19

favorite baseball movie: for love of the game mookie betts favorite singer/artist: logic david wright go-to walkup song: "one kiss" by calvin harris go-to karaoke song: "no mountain high enough" favorite food: jamaican jerk chicken pasta favorite snack: peanut butter and jelly favorite off-day activity: playing video games soccer beach or lake: game of thrones

One of four lefties that will come out of the bullpen

- Did not allow a run in his final four appearances in 2018
- Named All-Metro honorable mention and guided Olympia to a No. 1 national ranking
 Graduated Summa Cum Laude from Olympia High School and Northwest Florida State

Year	era	w-l	qqp	as	ca	sho	sv	qi	h	r	er	bb	so
2018													
2019	4.86	5-2	20	9	0	0/1	0	46.1	50	37	25	21	35
TOTAL	4.62	5-2	25	9	0	0/1	0	50.2	55	39	26	24	39

24 | Garrett Westberg | RHP | Sr. | 6'2 | 200 Federal Way, Wash. | Decatur HS | Tacoma CC

innings: 3.0, 2x last Houston, 5/17/19 walks: 4, Houston, 5/17/19 strikeouts: 5, vs. USF, 4/7/19 runs allowed: 4, vs. ECU, 3/24/18 earned runs allowed: 2, vs. Auburn, 2/24/19

pitches thrown: 54, Houston, 5/17/19

Did you know favorite MLB team: favorite current MLB player: felix hernandez favorite singer/artist: all-time favorite player: pedro martinez favorite baseball memory making it to ucf favorite pitch to throw high heater most important ritual: pre workout, throw angry

king eyewash out fishing | favorite sport outside baseball: favorite movie:

2019 game highs innings: 3.0, 2x last Houston, 5/17/19 walks: 4, Houston, 5/17/19 strikeouts: 5, vs. USF, 4/7/19 runs allowed: 2, 6x last at Miami, 5/8/19

earned runs: 2, 5x last at Miami, 5/8/19 pitches thrown: 54. Houston, 5/17/19 mariners favorite baseball movie: the natural the weeknd

> go-to walkup song: "wherever i may roam" go-to karaoke song: favorite food: "stacy's mom" a juicy bacon burger favorite snack: cape cod and jalapeno chips favorite off-day activity: watch movies beach or lake: beach

aolf interstellar Favorite show to binge: sons of anarchy

- Only reliever in 2018 to post a sub-2.00 ERA with at least 10 appearances
 Second most used reliever for the Knights in 2018
- Earned back-to-back saves against No. 1 Florida
- Named ABCA Rawlings All-American and All-Region honors as a sophomore at Tacoma
 Quality follow on Twitter @barrelberg24

Year	era	w-l	app	qs	cq	sho	sv	qi	h	r	er	bb	so
I 2018	1.12	2-1	23	0	0	0/3	3	24.0	16	7	3	11	31
2019	3.61	2-5	28	0	0	0/1	3	42.1	32	20	17	26	54
TOTAL	2.71	4-6	51	0	0	0/4	6	66.1	48	27	20	37	85

27 | Tom Cheshareck | RHP | RJr. | 6'1 | 185 Morris, III | Morris Community HS | Illinois State | Parkland

CAREER HIGHS innings: 0.2, 2x last at Stetson, 4/2/19 walks: 2, at Stetson, 4/2/19 strikeouts: 2, at Stetson, 4/2/19 runs allowed: 2, at Stetson, 4/2/19 earned runs: 2, at Stetson, 4/2/19 pitches thrown: 36, at Stetson, 4/2/19

Did you know Favorite MLB team: white sox Favorite current MLB player: bryce harper All-time favorite player: frank thomas Favorite pitch to throw: two-seam fastball Most important ritual: listen to music Fun fact: has the best flow on the team Favorite sport outside baseball: hockey Favorite movie: dazed and confused Favorite baseball movie: 61

2019 game highs innings: 0.2. 2x last at Stetson, 4/2/19 walks: 2, at Stetson, 4/2/19 strikeouts: 2, at Stetson, 4/2/19 runs allowed: 2, at Stetson, 4/2/19 earned runs: 2, at Stetson, 4/2/19 pitches thrown: 36, at Stetson, 4/2/19

Favorite singer/artist: john mayer

Go-to walkup song: "a change is gonna come" Go-to karaoke song: "beast of burden" Favorite food: jambalaya Favorite snack: fruit Favorite off-day activity: out on the water Favorite show to binge: the office Early to rise or late to bed: both Nickname growing up: chez

- Best flow candidate 2019
- Posted a 4.0 GPA in the fall
- Played last two seasons at Parkland College, after redshirting at Illinois State
 Made 15 appearances tossed 19/13 innings with 26 strikeouts and a 2.79 ERA in 2018
- I Guided Parkland to the MWAC Championship and a third-place finish at the NJCAA World Series • Earned All-Conference, All-Region and Team MVP honors as a senior at Morris

Year	era	w-l	app	as	ca	sho	sv	qi	h	r	er	bb	so
2019													
TOTAL	16.20	0-0	3	1	0	0/0	0	1.2	1	5	3	7	3









PITCHER SEASON/CAREER HIGHS

28 | Ryan Saltonstall | LHP | Jr. | 6'0 | 195 Phoenix, Ariz. | Sunnyslope HS | South Mountain

CAREER HIGHS innings: 1.0, vs. Siena, 2/17/19 walks: 2, vs. Siena, 2/17/19

strikeouts: runs allowed: earned runs: -

pitches thrown: 20, vs. Siena, 2/17/19

Did you know Favorite MLB team: diamondbacks
Favorite current MLB player: joe kelly All-time favorite player: nolan ryan Favorite pitch to throw: change up Most important ritual: dressing the same order

Fun fact: is the best looking in my family Favorite sport outside baseball: water polo Favorite movie: the mighty ducks Favorite baseball movie: the benchwarmers Best flow candidate 2019, along with killer mustache

innings: 1.0, vs. Siena, 2/17/19 walks: 2, vs. Siena, 2/17/19 strikeouts: runs allowed: earned runs: pitches thrown: 20, vs. Siena, 2/17/19 Favorite singer/artist: post malone Go-to walkup song: "UCLA" Go-to karaoke song: "party in the USA"

2019 game highs

Favorite food: peanut butter Favorite snack: hummus and chips Favorite off-day activity: not practicing Favorite show to binge: friends Early to rise or late to bed: both Nickname growing up: salty

- Played two seasons at South Mountain
- Record an 8-2 record over 82 innings with 84 strikeouts to earn All-Conference honors in 2018
- Four-year letterwinner at Sunnyslope and a three-time First Team All-District selection
- · Led Sunnyslope to a state runner-up finish as a freshman

Year	era	w-l	app	as	ca	sho	sv	qi	h	r	er	bb	S
2019													
TOTAL	9.00	0-0	1	0	0	0/0	0	1.0	2	1	1	2	(

33 | Zack Hunsicker | RHP | Fr. | 6'4 | 230 Wentzville, Mo. | Francis Howell HS

CAREER HIGHS innings: 3.0, vs. BCU, 4/7/19 walks: 2, 3x last Houston, 5/18/19 strikeouts: 3, vs. Yale, 3/13/19 runs allowed: 4, vs. Memphis, 4/27/19 earned runs: 3, 2x last vs. Houston, 5/18/19 pitches thrown: 41, vs. Yale, 3/13/10 Did you know

Favorite MI B team: cardinals Favorite current MLB player: garret cole All-time favorite player: nolan ryan Favorite pitch to throw: slider Most important ritual: just play ball Fun fact: can barely swim Favorite sport outside baseball: golf

Favorite movie: step brothers Favorite baseball movie: major league • Earned four letters at Francis Howell

2019 game highs innings: 3.0, vs. BCU, 4/7/19

walks: 2, 3x last Houston, 5/18/19 strikeouts: 3, vs. Yale, 3/13/19 runs allowed: 4, vs. Memphis, 4/27/19 earned runs: 3 2x last Houston, 5/18/19 pitches thrown: 41, vs. Yale, 3/13/19

Favorite singer/artist: bevonce Go-to walkup song: "pour some sugar on me" Go-to karaoke song: "follow me Favorite food: steak Favorite snack: fruit Favorite off-day activity: sleeping in Favorite show to binge: friends Early to rise or late to bed: late to sleep

Nickname growing up: duff

2019 game highs

innings: 9.0, vs. UConn, 3/31/19

walks: 4, vs. Memphis, 4/26/19 strikeouts: 7, vs. Siena, 2/15/19

runs allowed: 8, at WSU, 4/18/19

earned runs: 8, at WSU, 4/18/19

Tabbed as a Rawlings-Perfect Game Honorable Mention All-American in 2018
 Won a Missouri State Championship in 2016

Father ran track at Mizzou from 1990-94

Year	era	w-I	app	as	ca	sho	sv	qi	h	r	er	bb	so
2019													
TOTAL	1 25	2 1	20	1	0	0.70	Λ	20.2	21	10	1.6	10	1.4

37 | Grant Schuermann | LHP | RSr. | 6'2 | 200 Cincinnati, Ohio | Lakota West HS | Furman

career highs innings: 9.0, 3x last vs. UConn, 3/31/19 walks: 4, vs. Memphis, 4/26/19 strikeouts: 9, at ETSU, 5/12/18 runs allowed: 9, vs. NC A&T, 3/18/17 earned runs allowed: 7, vs. NC A&T, 3/18/17 pitches thrown: 121, vs. Mercer, 5/25/17

Did you know Favorite MLB team: red sox Favorite current MLB player: walker buehler ken griffey jr. change-up

All-time favorite player: Favorite pitch to throw: Most important ritual: small prayer Fun fact: I'm left handed Favorite sport outside baseball: Favorite movie: Favorite baseball movie:

pitches thrown: 103, vs. UConn. 3/29/19 Favorite singer/artist: Go-to walkup song: "are you ready" Go-to karaoke song Favorite food:

Favorite snack: cheez its Favorite off-day activity: hiking or a beach day basketball Favorite show to binge workaholics pulp fiction Early to rise or late to bed: early to rise the natural Nickname growing up: gmoney

Was a three-year starter for Furman and posted a career 3.475 strikeout-to-walk ratio
Started a Furman-high 12 games and came out of the bullpen twice in 2018

- Helped the Paladins win a school record 33 games in comeback season in 2017
- Three-time All-Greater Miami Conference selection at Lakota West high School Ranked among Ohio's Top-25 prospects as a senior by PrepBaseballReport.com 2015-18 seasons at furman

Year	era	w-l	app	as	ca	sho	SV	ip	h	r	er	bb	so
2015*	6.06	3-2	0	Õ	1	1/1		49.0	60		33	11	26
2017*	4.19	7-4	16	15	2	0/1	0	96.2	105	56	45	11	60
2018*	4.98	4-8	0	0	1	0/0	1	81.1	98	54	45	18	53
2019	3.57	6-5	14	14	1	0/2	0	85.2	77	39	34	20	51
AII*	4.52	20-19	30	29	5	1/4	1	312.2	340	183	157	60	190

30 | Jeffrey Hakanson | RHP | So. | 6′0 | 185 Tampa, Fla. | Jesuit HS

career highs innings: 2.2, 2x last vs. Ball State, 3/6/19 walks: 2, 3x last vs. BCU, 4/18/18 strikeouts: 5, Wagner, 3/3/18

runs allowed: 4, 2x last vs. FSU, 3/21/18 earned runs allowed: 4, vs. FSU, 3/21/18 pitches thrown: 55, vs. Florida, 2/27/19

Did you know

favorite movie:

favorite MLB team: favorite MLB team: favorite current MLB player: all-time favorite player: max scherzer randy johnson favorite baseball memory coming to ucf favorite pitch to throw fastball most important ritual: pre-workout fun fact: hit 1.000 in high school favorite sport outside baseball:

2019 game highs

innings: 2.2, 2x last vs. Ball State, 3/6/19 walks: 2, vs. Florida, 2/27/19

strikeouts: 4, 5x last at Cincinnati, 4/13/19 runs allowed: 4 last, Penn State, 3/10/19 earned runs: 4, ys. Penn State, 3/10/19 pitches thrown: 55, vs. Florida, 2/27/19

favorite baseball movie: the sandlot favorite singer/artist: post malone go-to walkup song: "kickstart my head" "1985" go-to karaoke song favorite food: burrito bowl favorite snack: salt and vinegar chips favorite off-day activity: netflix football beach or lake: beach wolf of wall street Favorite show to binge: game of thrones

• Earned save with 55-pitch outing against No. 3 Florida, faced bases loaded in the ninth

- Led the bullpen with a .118 batting average against
- Made the most appearances by any freshman pitcher in 2018
 Did not allow a run in the final four outings of the year

 - Made the Expedition League All-Star game in 2018

• Totaled 52 strikeouts and a 0.38 ERA in 23.1 innings with the Western Nebraska Pioneers Year 2018. era w-l app as ca sho sv ip 14.2 0/0 0/2 5.52 3-0 14 Ω 10 10 26 22 26.2 2019. 1-0 6 11 10 52 16 TOTAL 414 4-0 36 Ω Ω 0/2 41 1 22 21 19 78

36 | Nolan Lepkoske | RHP | Fr. | 6'5 | 240 Jacksonville, Fla. | Mandarin HS

CAREER HIGHS 2019 game highs innings: innings: walks: walks: strikeouts: strikeouts: runs allowed: runs allowed: earned runs: pitches thrown: pitches thrown: -Did you know

Favorite MLB team: cubs Favorite current MLB player: jake arrieta All-time favorite player: nolan ryan Favorite pitch to throw: fastball Most important ritual: making myself angry Fun fact: can fit 27 pencils in my beard Favorite sport outside baseball: ufc Favorite movie: 300

Favorite baseball movie: bull durham

Favorite singer/artist: travis scott Go-to walkup song: "headstrong" Go-to karaoke song: "say it ain't so" Favorite food: garlic parmesan wings Favorite snack: skittles

Favorite off-day activity: deadlifting Favorite show to binge: orange is the new black Early to rise or late to bed: early to riSE Nickname growing up: no one dare tried

• Paul Bunyan/King Leonidas

- Three-year letterwinner at Mandarin High School
 Named a 2018 Rawlings-Perfect Game Honorable Mention All-America
- Tabbed all-conference as a junior

Year 2019... era w-l app gs cg sho sv ip

I TOTAL

43 | Liam Silvagnoli | RHP | Jr. | 6'2 | 200 Orlando, Fla. | East River HS | Seminole State

career highs innings: 2.0, vs. Yale, 3/13/19 walks: 1, 2x last vs. Yale, 3/13/19 strikeouts: 4, vs. Yale, 3/13/19 runs allowed: 2, vs. Jacksonville 3/3/19 earned runs allowed: 2, vs. Jacksonville 3/3/19 pitches thrown: 34, vs. Yale, 3/13/19 Did vou know

Favorite MLB team yankees Favorite current MLB player: n/a All-time favorite player: Favorite pitch to throw: roberto clemente 2-seam fastball pre-stretch

Most important ritual: Fun fact: Favorite sport outside baseball: Favorite movie Favorite baseball movie: rookie of the year Nickname growing up:

2019 game highs innings: 2.0, vs. Yale, 3/13/19 walks: 1, 2x last vs. Yale, 3/13/19 strikeouts: 4, vs. Yale, 3/13/19 runs allowed: 2, vs. Jacksonville 3/3/19 earned runs allowed: 2, vs. Jacksonville 3/3/19 pitches thrown: 34, vs. Yale, 3/13/19

Favorite singer/artist:

Go-to walkup song: "for whom the bells toll" "careless whisper" Go-to karaoke song: Favorite food: chicken Favorite snack smoothie pretty plain Favorite off-day activity: going to a movie tennis Favorite show to binge narcos titanic Early to rise or late to bed: varies leo

Was a three-year starter for Furman and posted a career 3.475 strikeout-to-walk ratio

 Started a Furman-high 12 games and came out of the bullpen twice in 2018 · Helped the Paladins win a school record 33 games in comeback season in 2017

• Three-time All-Greater Miami Conference selection at Lakota West high School • Ranked among Ohio's Top-25 prospects as a senior by PrepBaseballReport.com Year era w-I app gs cg sho sv ip h

2019 TOTAL

ac/dc

pizza

"follow me"







jimi hendrix



STARTER STATS														
Pitcher	Starts	ERA	W-L	ΙP	Н	R	ER	BB	K	HR	QS	Pitches Thrown	NP/Start	IP/Start
Tom Cheshareck	1	27.00	0-0	0.1	0	1	1	3	0	0	0	24	24	0.1
Trevor Holloway	6	2.03	2-0	26.2	17	6	6	15	29	2	1	448	74.8	4.2
Zack Hunsicker	1	20.25	0-0	1.1	3	3	3	1	1	0	0	32	32	1.1
Grant Schuermann	14	3.75	6-5	85.2	77	39	34	20	51	8	7	1228	87.7	6.0
Jordan Spicer	12	3.00	2-0	54.0	44	21	18	34	41	2	4	882	73.5	4.1
Jaylyn Whitehead	8	5.40	2-2	28.1	33	29	17	12	18	1	0	497	62.2	3.1
Chris Williams	11	6.14	5-4	63.0	85	48	43	9	63	3	5	1014	92.2	5.1
Totals		4.23	17-11	259.1	259	147	122	94	203	16	17			4.2
Opponents		5.36	7-19	230.0	242	160	137	110	233					4.1

Βl	Ш	I C	N	C.	ΓΔ٦	rs

Pitcher	Last App	Apps	Record	ERA	IP	Н	R	ER	BB	K	SV/OPP	RI/S
Tom Cheshareck	Stetson, 4/2	2	0-0	13.50	1.1	1	4	2	4	3	0/0	1-0
Luis Ferrer	UH, 5/18	21	2-0	4.71	28.2	36	21	15	16	22	1-1	10-2
Jeffrey Hakanson	Memphis, 4/28	22	1-0	3.38	26.2	16	11	10	15	52	6-7	19-6
Zack Helsel	Auburn, 2/24	3	0-0	2.45	3.2	0	1	1	3	6	0-0	3-1
Zack Hunsicker	UH, 5/18	19	3-1	4.13	28/1	28	16	13	9	13	0-1	4-4
David Litchfield	Miami, 5/8	3	1-0	5.40	3.1	2	2	2	4	5	0-0	0-0
Kyle Kemp	UH, 5/18	21	0-0	2.28	27.2	13	8	7	19	35	4-4	7-4
Ryan Saltonstall	Siena, 2/17	1	0-0	9.00	1.0	2	1	1	2	0	0-0	0-0
Liam Silvagnoli	Stetson, 4/2	9	0-0	6.75	8.0	13	7	6	3	11	0-0	8-4
Jack Sinclair	UH, 5/18	24	4-3	4.84	35.1	53	26	19	24	36	1-3	13-5
Jordan Spicer	UF, 2/27	1	0-0	99.00	0.0	0	2	2	0	0	0-0	0-0
Garrett Westberg	UH, 5/17	28	2-5	3.61	42.1	32	20	17	26	54	3-3	31-13
Jaylyn Whitehead	Memphis, 4/28	11	3-0	4.00	18.0	17	8	8	9	17	0-0	6-2
Chris Williams	Miami, 5/8	1	1-0	0.00	3.0	2	0	0	1	1	0-0	0-0
Totals			17-9	4.08	227.1	215	127	103	136	255	15-19	102-41
Opponent			13-15	5.51	243.1	256	176	149	145	236		

S	TΑ	RT	ER	BY	М	10	١T	Н

<u>Month</u>	ERA	W-L	_IP	_Н	R	<u>ER</u>	BB	K
<u>February</u>	3.51	3-1	33.1	23	14	13	21	28
March	3.84	7-5	98.1	100	51	42	26	80
April	4.33	10-7	151.2	146	90	73	77	124
May	4.17	2-1	49.2	55	28	23	14	38
lune								

STARTER	DV I	OCAT	IANI
DIAKIEK	DI I	LOCAL	IVIN

Month	ERA	W-L	IP	Н	R	ER	BB	K
Home	2.93	14-6	181.1	154	76	59	63	144
Away	7.27	3-5	78.0	105	71	63	31	59
Neutral								

BULLPEN BY LOCATION Month FRA W-I

BULLPEN BY MONTH
Month ERA W-L

February

March

April

May

June

Month	ERA	W-L	ΙP	Н	R	ER	BB	K
<u>Home</u>	4.16	906	140.2	136	84	65	89	171
Away	3.95	8-3	86.2	79	43	38	47	84
<u>Neutral</u>								

ΙP

3.96 3-1

4.90 4-4 3.54 5-3

3.34 5-1

38.2

82.2 73.2

29

89

65

WEEKEND ROTATIONS

	Game 1	Game 2	Game 3
Siena	Schuermann	Holloway	Spicer
Auburn	Schuermann	Holloway	Spicer
Jacksonville	Schuermann	Williams	Holloway
Penn State	Williams	Schuermann	Holloway
VCU	Williams	Schuermann	Holloway
ECU	Williams	Schuermann	Holloway
UConn	Schuermann	Williams	Whitehead
South Florida	Schuermann	Williams	Whitehead
Cincinnati	Schuermann	Williams	Whitehead
Wichita State	Schuermann	Williams	Hunsicker
Memphis	Schuermann	Williams	Spicer
Tulane	Schuermann	Williams	Spicer
Houston	Schuermann	Spicer	Whitehead
		•	

CAREER RECORDS

Player	Career	Home	A/N	American	Home	Away
Tom Cheshareck	-	-	-	-	-	-
Luis Ferrer	2-1	2-0	0-1	1-0	1-0	-
Jeffrey Hakanson	4-0	4-0	-	-	-	-
Zack Helsel	-	-	-	-	-	-
Trevor Holloway	5-6	2-0	-	-	-	-
Zack Hunsicker	3-1	1-0	2-1	0-1	-	0-1
Kyle Kemp	6-7	-	-	-	-	-
Nolan Lepkoske	-	-	-	-	-	-
David Litchfield	1-0	-	1-0	1-0	-	1-0
Ryan Saltonstall	-	-	-	-	-	-
Grant Schuermann	11-19	5-2	1-3	5-3	4-0	1-3
Joe Sheridan	13-7	10-3	3-4	6-3	4-0	2-3
Liam Silvagnoli						
Jack Sinclair	4-3	3-3	1-0	-	-	-
Jordan Spicer	6-1	6-0	0-1	1-0	1-0	-
Garrett Westberg	4-6	3-3	1-3	1-5	1-2	0-3
Jaylyn Whitehead	5-2	5-2	-	1-2	1-1	0-1 -
Chris Williams	16-11	10-4	6-7	7-5	3-1	4-4







BB 25 45

44

ER

17

45 29 12

19

56

36

32



CTARTER CAME BY CAME									DUIL DEN CAME DV CAME								
STARTER GAME-BY-GAME									BULLPEN GAME-BY-GAME								
	W-L	IP	Н	R	ER	BB	K	Pitcher of Record	i 	W-L-S	IP	Н	R	ER	BB	K	Pitcher of Record
Siena	ND	6.0	2	1	1	2	7		Siena	W	3.0	2	1	1	0	7	Hakanson (1-0)
Siena	ND	4.0	1	0	0	5	6		Siena	W	5.0	4	1	0	2	9	Sinclair (1-0)
Siena	W	5.0	3	0	0	2	5	Spicer (1-0)	Siena		4.0	2	1	1	5	7	
Stetson	W	4.0	4	2	2	2	2	Whitehead (1-0)	Stetson		5.0	0	0	0	2	9	
Auburn	L	6.0	3	3	2	2	2	Schuermann (0-1)	Auburn		3.0	2	1	1	3	3	
Auburn	W	5.0	3	0	0	4	5	Holloway (1-0)	- Auburn		4.0	2	1	0	1	4	
Auburn	ND	2.1	4	5	5	3	1		Auburn	L	6.2	11	8	8	6	9	Sinclair (1–1)
@ Florida	ND	1.0	3	3	3	1	0		@ Florida	W/S	8.0	6	6	6	6	11	Westberg (1-0)
Jacksonville	L	5.0	7	4	0	0	2	Schuermann (0-1)	Jacksonville	, 0	4.0	5	4	3	3	2	
Jacksonville	W	6.0	1	0	0	1	8	Williams (1-0)	Jacksonville		3.0	2	0	0	2	3	
Jacksonville	ND	5.0	1	2	2	3	6	Williams (1 0)	Jacksonville	W	4.0	2	2	2	2	8	Westberg (2-0)
Ball State	ND	0.1	0	1	1	3	0		Ball State	W	12.2	13	7	4	5	12	Ferrer (1-0)
Penn State	L	6.0	10	4	4	0	6	Williams (1-1)	Penn State	**	3.0	3	1	1	3	6	161161 (1-0)
Penn State	W	5.0	7	3	3	2	5	Schuermann (1-2)	Penn State		4.0	0	0	0	1	8	
						2	5	Schoenhann (1-2)									\A/+ (O 1)
Penn State	ND	5.1	8	2	2				Penn State	L	3.2	5	9	7	4	4	Westberg (2-1)
Yale	ND	4.0	3	3	3	2	2	\\(\frac{1}{2}\)	Yale	W/S	5.0	4	2	2	2	4	Sinclair (2-1)
Yale	W	5.0	3	0	0	0	3	Whitehead (2-0)	Yale	_	4.0	4	1	1	1	7	
VCU	W	5.0	11	6	5	0	7	Williams (2-1)	VCU	S	4.0	3	3	3	2	7	
VCU	ND	7.0	7	1	1	1	6	4	VCU	L	2.0	3	3	0	0	2	Sinclair (2-2)
VCU	W	7.0	3	0	0	0	7	Holloway (2-0)	VCU		2.0	6	2	2	0	2	
@ FSU	ND	3.1	7	3	3	3	4		e FSU	W/S	5.2	4	4	2	7	11	Sinclair (3-2)
@ ECU	L	3.0	9	10	7	1	4	Williams (2-2)	■ @ ECU		5.0	4	3	3	1	1	
@ ECU	L	7.0	6	5	5	1	3	Schuermann (1-3)	e ECU		1.0	4	2	2	1	0	
@ ECU	ND	0.1	1	2	2	1	0		@ ECU	L	7.2	10	4	4	4	7	
UNF	W	6.0	2	0	0	3	3	Spicer (2-0)	UNF		3.0	4	0	0	1	4	
UConn	W	9.0	4	1	1	1	4	Schuermann (2-3)	I UConn	-	-	-	-	-	-	-	
UConn	ND	7.0	5	1	1	0	2		I UConn	L	4.0	2	2	2	2	3	Westberg (2-3)
UConn	L	2.0	5	3	2	2	3	Whitehead (2-1)	UConn		5.0	11	7	7	4	4	
@ Stetson	ND	2.0	3	0	0	4	2	, ,	@ Stetson	W	7.0	2	4	3	4	8	Whitehead (2-1)
South Fla.	W	6.2	5	1	1	2	2	Schuermann (3-3)	South Fla.	S	2.1	1	0	0	0	4	` ,
South Fla.	W	6.1	4	0	0	0	6	Williams (3-2)	South Fla.		2.2	1	0	0	3	5	
South Fla.	L	1.0	0	3	1	2	0	Whitehead (2-2)	South Fla.		8.0	7	3	2	2	5	
@ Jacksonville		3.1	2	2	2	5	2	(= =)	@ Jacksonville	e W	5.2	4	0	0	3	5	Whitehead (4-2)
@ Cincinnati	W	6.0	2	0	0	1	5	Schuermann (4-3)	@ Cincinnati		2.0	0	0	0	0	2	· · · · · · · · · · · · · · · · · · ·
@ Cincinnati	L	6.0	9	7	7	3	5	Williams (3-3)	@ Cincinnati		2.0	2	1	1	0	1	
@ Cincinnati	ND	2.1	5	4	3	1	2	**************************************	@ Cincinnati	L	6.1	3	3	3	5	9	Hunsicker (0-1)
FAU	ND	5.0	2	0	0	2	1		FAU	_	4.0	5	5	5	3	5	Sinclair (3-3)
@ WSU		5.0	10	8	8	1	1	Schuermann (4-4)	I @ WSU		3.0	4	0	0	1	3	Siriciali (3-3)
_	L						7	Williams (4-3)							0	0	
@ WSU	W	6.0	6	2	1	1		Williams (4-5)	@ WSU		3.0	3	1	0			
@ WSU	ND	1.1	3	3	3	1	1		@ WSU	L	6.2	7	3	2	4	5	C: 1 : (4 O)
BCU	ND	5.0	4	3	1	4	2	(= 4)	BCU	W	5.0	3	1	1	5	4	Sinclair (4-3)
Memphis	W	5.0	6	5	5	4	7	,	Memphis	S	4.0	5	6	3	4	2	
Memphis	L	6.2	12	8	8	0	8	Williams (4-4)	Memphis		2.1	6	4	4	4	1	
Memphis	ND	6.0	5	4	3	1	4		Memphis	W	3.0	5	2	2	2	5	Whitehead (5-2)
@ UNF	ND	4.1	3	4	1	1	2		@ UNF	W	6.2	7	3	3	4	3	Hunsicker (1-1)
@ Tulane	L	7.0	12	6	6	1	2	Schuermann (5-5)	ı @ Tulane		1.0	0	0	0	0	0	
@ Tulane	W	7.0	7	2	2	1	5	Williams (5-4)	@ Tulane	S	2.0	1	0	0	1	3	
@ Tulane	ND	6.0	4	1	1	2	9		@ Tulane	W	3.0	4	1	1	2	2	Litchfield (1-0)
BCU	ND	5.0	4	5	0	1	4		BCU	W/S	4.0	2	0	0	1	1	Hunsicker (2-1)
@ Miami	ND	3.0	2	1	1	0	0		@ Miami	W/S	6.0	8	6	6	4	8	Williams (6-4)
FAU	ND	4.0	11	8	8	2	5		I FAU	W/S	5.0	6	2	2	0	5	Hunsicker (3-1)
Houston	W	8.0	4	0	0	2	5	Schuermann (6-5)	Houston		1.0	2	0	0	0	3	
Houston	ND	6.0	5	0	0	3	6		Houston	L	3.0	1	2	0	4	3	Westberg (2-5)
Houston	ND	3.2	6	5	5	2	2		Houston	W	7.1	8	5	3	10	7	Luis Ferrer (2-0)
PITCHING R	RANKII	NGS									<u>Pl</u>	CHING	LEA	DERS	5		
Stat					otal			Nationally	Ame	erican	ER.	Д			3.3	3, Spi	cer
Earned Run A	verage	•			.16			63		4		posing	BAvg.			.9, Spi	
Hit Batters	Da. 0 :				14 77			229		9	Wi				,		ms, Schuermann
Hits Allowed Shutouts	Per 9 II	inings			.77 5			91 19	6 Saves 6, Hakanson 1 Appearances 28 Westberg								
Strikeouts Pe	r 9 Inni	nas			3 8,5			99				Appearances			28, Westberg 85.2, Schuermann		
Strikeout to \		_			99			115	3 Strikeouts 64 Williams								
Walks-Hits-In				1.	45			109		5		nners Pi	cked O)ff		, vviilio Sinclai	
Walks Allowe	d Per 9	Inning	S	4	.25			136		3	1101			••	Ο ₁ .		







HITTER SEASON/CAREER HIGHS

2 | **Ray Alejo** | OF | RJr. | 6'0 | 170 Orlando, Fla. | Boone | Ole Miss | Northwest Florida State

hits: 4, 2x last vs. VCU, 3/15/19 home runs: 1, 8x last at Tulane, 5/3/19 rbi: 4, 2x last vs. Stetson, 2/19/19 runs scored: 3, 4x last at Stetson, 4/2/19 walks: 3, vs. FAU, 5/1/18 steals: 4, at Houston, 5/6/18

2019 season highs hits: 4, vs. VCU, 3/15/19 home runs: 1, 7x last at Tulane, 5/3/19 rbi: 4, vs. Stetson, 2/19/19 runs scored: 3, at Stetson, 4/2/19 walks: 2, 2x last at WSU, 4/19/19 steals: 2, 2x last vs. VCU, 3/15/19

Did you know

favorite MLB team: yankees favorite current MLB player: robinson cano all-time favorite player: derek jeter favorite baseball memory: stealing home vs. UH favorite pitch to hit: fastball hat or no hat in BP: hat most important ritual: getting iced coffee fun fact: family is from hawaii

favorite sport outside baseball: football

favorite movie: 50 first dates favorite baseball movie: the sandlot favorite singer/artist: drake go-to walkup song: el chapo go-to karaoke song: sweet caroline favorite food: fried chicken favorite snack: sour patch kids favorite off-day activity: fortnite Favorite show to binge: greys anatomy

• Finished a single shy of the cycle on March 9 against Penn State

• Named Second Team All-Conference in The American, and a Preseason All-Conference pick

• Finished 2018 ranked fifth in the nation with 34 stolen bases, eighth most in program history

• Went 17-for-19 on steal attempts in conference play

Spent one season at Ole Miss before transfering to UCF and sitting out in 2017

 Named 2015 Third Team All-America and First Team All-Region by Perfect Game at Boone
 Year avg gp-gs ab r h 2b 3b hr rbi bb so sb-att sb-att 2018 299 55-55 224 53 34-39 25

67 73 14 3 4 7 .311 54-54 235 18 2019. 18 15-20 TOTAL.. .305 109-109 459 97 140 32 8 52 44 140 49-59

3 | Tyler Osik | INF/OF | 6'0 | 170 Shoreham, N.Y. | Shoreham Wading River

career highs hits: 4, 2x last vs. Cincinnati, 4/15/18 home runs: 2, vs. Chicago State, 3/17/18

rbi: 6, Siena, 3/11/18 runs scored: 3, vs. VCU, 3/15/19 walks: 2, 6x last vs. FAU, 4/16/19 steals: 2, 2x last vs. UConn, 3/29/19

2019 season highs hits: 3, 7x last vs. BCU, 4/7/19 home runs: 1, 10x last at FAU, 5/14 rbi: 4, at Jacksonville, 4/9/19

runs scored: 3, vs. VCU, 3/15/19 walks: 2, 3x last vs. FAU, 4/16/19 steals: 2, 2x last vs. UConn, 3/29/19

Did you know

favorite MLB team: favorite current MLB player: houston astros alex bregman all-time favorite player: barry bonds favorite baseball memory: eating no. 1 UF favorite pitch to hit: hanging curve pullside or oppo taco: hat or no hat in BP: both no hat most important ritual: pregame coffee fun fact:

favorite sport outside baseball: basketball favorite movie: step brothers favorite baseball movie: sandlot favorite singer/artist: meek mill go-to walkup song: 100 summers go-to karaoke song: favorite food: sweet caroline vhipotle burrito favorite snack acai bowl favorite quote - don't suck favorite off-day activity: beach

• Named Second Team All-Conference in The American

• Led the team and the conference with 56 RBI as a redshirt junior 1. Launched nine home runs to finish second on the team

• Tallied three walk-off hits in 2018

• Drove in a conference best six RBI on a 4-for-5 outing against No. 1 Florida last year

• Drafted by the Pittsburgh Pirates in 2017, the club where his father played eight seasons Year avg gp-gs ab r h 2b 3b hr rbi bb so sb-at sb-att <u>Year</u> 2018 .310 53-53 200 27 62 6 11 17 43 4-4 2019. .335 48-48 188 42 ō 10 40 9-11 63 22 TOTAL. .322 101-101 388 69 125 17 1 19 96 39 91 13-15

4 | Jay Lyons | INF | Fr. | 5'8 | 215 Tampa, Fla. | King

career highs

hits: 3, 2x last vs. Memphis, 4/28/19 home runs:

rbi: 1, 5x last vs. BCU, 4/7/19 runs scored: 1, 3x last at Tulane, 5/4/19 walks: 2 2x last at Tulane, 5/4/19 steals: 1, vs. BCU, 4/23/19

Favorite MLB team: pirates Favorite pitch to hit: fastball Most important ritual: unstrap the bgs Fun fact: 4 surgeries on the right side of body

Favorite sport outside baseball: football Favorite movie: scarface Favorite baseball movie: mr.3000

2019 season highs

hits: 3,2x last vs. Memphis, 4/28/19 home runs: rbi: 1.5x last vs. BCU, 4/7/19 runs scored: 1,3x last at Tulane, 5/4/19 walks: 2 2x last at Tulane, 5/4/19

steals: 1, vs. BCU, 4/23/19

Did you know

Favorite current MLB player: andrew mcCutchen All-time favorite player: andrew mcCutchen

Favorite singer/artist: lil baby Go-to walkup song: "hustlin'" Go-to karaoke song: "bust a move" Favorite food: chicken wings

Favorite snack: gushers Favorite off-day activity: video gaming Favorite show to binge: supernatural Early to rise or late to bed: early to rise Nickname growing up: jmarc

· Made UCF debut against Stetson on Feb. 19, striking out as a pinch hitter

• Earned four letters at King • Hit .286 over 22 games with 18 RBI as a senior in 2018

· Plated 15 RBI behind a .321 clip at the plate as a junior

Finished sophomore campaign with a .633 slugging percentage and a .310 batting average

Named a 2018 Rawlings-Perfect Game Honorable Mention All-American

rear	avg	gp-gs	ab			20	30		_IDI	00	50	SD-all
2019	225	20-8	40	3	9	0	0	0	5	5	12	1-1
TOTA	L225	20-8	40	3	9	0	0	0	5	5	12	1-1

6 | Adams Torres | INF | So. | 5'9 | 176

Santiago, Dominican Republic | Celebration HS

career highs hits: 2, 4x last at Cincinnati, 4/13/19

home runs: 1, vs. USF, 4/7/19 rbi: 3, vs. Yale, 3/13/19 runs scored: 1, 7x last vs. Memphis, 4/26/19

walks: 3, 2x last at FAU, 5/8/18 steals: 1, vs. USF, 4/7/19

rbi: 3, vs. Yale, 3/13/19 **runs scored:** 1, 4x last vs. Memphis, 4/26/19 walks: 2, 2x last vs. BCU, 4/23/19

home runs: 1, vs. USF, 4/7/19

2019 season highs

steals: 1, vs. USF, 4/7/19

hits: 2, 2x last at Cincinnati, 4/13/19

Did you know favorite MLB team: favorite current MLB player: all-time favorite player: manny ramirez favorite pitch to hit: ullside or oppo taco hat or no hat in BP: hat best dugout drink:

half and half mix favorite snack: most important ritual: quick prayer favorite off-day activity:playing video games fun fact: amateur barber, cuts the team's hair Favorite show to binge: everybody hates chris

new york yankees favorite sport outside baseball: basketball javier baez favorite baseball movie: the sandlot favorite singer/artist: bad bynny or ozuna fastball go-to walkup song: oppo go-to karaoke song: any bad bunny song vibez by drake favorite food: rice & beans with steak protein cookie

• Recorded an RBI single in first at-bat of 2019.

Made six starts at shortstop and two at third base in 2018

Recorded first career high and RBI in a 2-for-5 outing at Houston • Played final season at Celebration, where he hit .400 with 22 RBI

• Serves as the team barber

2018207 16-8 29 3 6 0 0	0 3 9 8 (0-0
2019192 26-13 52 4 10 0 0	1 9 7 15 1	l-1
TOTAL198 42-21 81 7 16 0 0	1 12 16 23 1	l-1

' | <mark>Brandon Hernandez |</mark> INF | Sr. | 5'10 | 180 Royal Palm Beach, Fla. | Royal Palm Beach HS | Santa Fe

career highs

hits: 3, vs. Florida, 2/27/19 home runs: 1, 3x last at Tulane, 5/4/19 rbi: 4, vs. Houston, 5/18/19 runs scored: 3, 2x last vs. Florida, 2/27/19 walks: 3, vs. ECU, 3/24/18

steals: 2, 2x last vs. Bradley, 3/13/18

2019 season highs

hits: 3, vs. Florida, 2/27/19 home runs: 1,2x last at Tulane, 5/4/19 **rbi**: 4, vs. Houston, 5/18/19 **runs scored**: 3, vs. Florida, 2/27/19 walks: 2, 4x last vs. Houston, 5/18/19 steals: 1, 9x last vs. Houston, 5/18/19

Did you know

favorite MLB team: favorite current MLB player: yankees aaron judge all-time favorite player: derek jeter favorite pitch to hit: fastball pullside or oppo taco pullside most important ritual: listen to fire music fun fact: aspiring artist songs on soundcloud favorite sport outside baseball: basketball favorite movie:

favorite baseball movie: the sandlot favorite singer/artist: chris brown go-to walkup song: never needed help by lil baby go-to karaoke song:stay with me - sam smith favorite food: chicken tenders favorite snack: cookies favorite off-day activity: chilling with friends beach or lake: beach coach carter Favorite show to binge:

Made all 50 starts at shortstop

Recorded eight multi-high games and three multi-RBI outings
 Played two seasons at Santa Fe, where he earned First Team All-Conference honors in 2017

Tabbed First Team All-District and played in the Dick Howser All-Star Game in 2015

Enjoys making music outside of baseball

Year	avg	gp-gs	ab	r	h	2b	3b	hr	rbi	bb	so	sb-att
2018	.206	54-50	160	30	33	5	0	1	14	28	30	12-14
2019	.211	50-50	166	32	35	9	1	2	24	24	28	9-13
TOTAL	.209	104-100	326	62	68	14	1	3	38	52	58	21-27

10 | Anthony George | C | RJr. | 5'10 | 190 Oviedo, Fla. | Hagerty HS

career highs

hits: 4, at Cincinnati, 5/12/17 home runs: 1, 2x last vs. at Cincinnati, 5/12/17 rbi: 3, 2x at Cincinnati, 5/12/17 runs scored: 3, vs. Bradley, 3/14/17 walks: 2, 3x last vs. VCU, 3/17/19

steals: 1, 6x last vs. Houston, 5/16/19

runners caught: 3, vs. LIU Brooklyn, 3/12/16 runners caught: 2, 2x last at WSU, 4/20/19

Did you know favorite MLB team: new york yankees favorite singer/artist:

favorite current MLB player: all-time favorite player: barry bonds favorite pitch to hit:

pullside or oppo taco: most important ritual: favorite sport outside baseball: favorite movie: favorite baseball movie:

2019 season highs

hits: 3,2x last vs. Houston, 5/18/19 home runs: 1, 3x last vs. Memphis, 4/27/19 **rbi**: 1, 14x last vs. Houston, 5/18/19 **runs scored**: 1, 9x last at UNF, 4/30/19 walks: 2, 2x last at ECU, 3/22/19

steals: 1, vs. Houston, 5/16/19

run this town by jay z jose altuve go-to walkup song: go-to karaoke song: party in the usa by miley fastball favorite food: chicken parmigiana pullside favorite snack: sour patch kids knock dirt off spikes favorite off-day activity: golfing golf beach or lake: step brothers Favorite show to binge: how i met your mother the sandlot Nickname growing up: georgy bonds

• Returning after an injury in game two of the 2018 season, received redshirt from NCAA

Served as the secondary catcher as a sophomore in 2017
Strung together two five-game hitting streak as a sophomore

Won two letters at Hagerty and guided the Huskies to district and regional titles Recognized as a FACA and 8A All-Star and All-SAC First Team pick as a senior

<u>Year</u>	avg	gp-gs	ab	r	h	2b	3b	hr	rbi	bb	so	sb-att
2016	.148	26-17	61	6	9	1	0	1	9	6	18	2-2
2017					30	3	2	1	10	8	19	3-3
2018	.000	2-1	4	0	0	0	0	0	0	0	0	0-0
I 2019	.216	37-36	125	16	27	6	0	3	14	19	23	1-1
I TOTAL	.226	107-81	292	35	66	10	2	5	33	33	60	6-6







bevonce



HITTER SEASON/CAREER HIGHS

11 | Griffin Bernardo | INF | So. | 5'11 | 210 Longwood, Fla. | Lake Brantley HS

hits: 2, 8x last vs. Florida, 2/27/19 home runs: 1, 6x last at WSU, 4/20/19 rbi: 3, vs. Stetson, 4/3/18

runs scored: 2, 8x last at FSU, 3/19/19 walks: 2, 6x last vs. Yale, 3/13/19 steals: 1, 5x last vs. Yale, 3/13/19

2019 season highs

hits: 2, 4x last, vs. Jacksonville 3/3/19 home runs: 1, 3x last at WSU, 4/20/19 rbi: 2, at WSU, 4/20/19

runs scored: 2, 5x last at FSU, 3/19/19 walks: 2, 2x last vs. Yale, 3/13/19 steals: 1, 2x last vs. Yale, 3/13/19

Did you know

favorite MLB team new york yankees favorite movie:anything from marvel universe favorite current MLB player: brett gardner favorite baseball movie: undrafted derek jeter favorite singer/artist: mid-low fastball go-to walkup song: all-time favorite player: rascal flatts favorite pitch to hit: any kevin gates song pullside or oppo taco: go-to karaoke song: new york state of mind pullside half and half favorite food: best dugout drink: chicken sandwich take deep breath favorite snack: most important ritual chips fishing ponce inlet cannot fish enough favorite off-day activity: favorite sport outside baseball: golf Favorite show to binge

- · Started 19 games at third base and one game as the designated hitter
- · Picked up a quartet of multi-hit games and five multi-RBI games
- Named All-Conference at Lake Brantley as a junior and senior
 Hit .376 with 44 RBI in 40 games with the Cincinnati Steam in 2018

Year	avg	gp-gs	ab	r	h	2b	3b	hr	rbi	bb	so	sb-att
2018	.269	29-20	67	14	18	4	0	3	13	15	28	2-3
2019	.221	32-28	95	18	21	5	0	3	10	16	43	2-2
TOTAL	.241	61-48	162	32	39	9	0	6	23	31	71	4-5

14 | Matthew Mika | INF | Sr. | 5'10 | 180 Lake Worth, Fla. | Park Vista HS

career highs hits: 4 2x last vs. Savannah State 2/25/18 home runs: 1, 4x last vs. BCU, 4/23/19

rbi: 4, at WSÚ, 4/19/19 I runs scored: 3, vs. Cincinnati, 4/15/18 | walks: 3, 3x last vs. Memphis, 4/26/19 steals: 3, 5x last at WSU, 4/18/19

2019 season highs

hits: 3, 4x last vs. Houston, 5/17/19 home runs: 1, 4x last vs. BCU, 4/23/19 rbi: 4, at WSU, 4/19/19 runs scored: 2, 8x last at FAU, 5/14/19 walks: 3, 3x last vs. Memphis, 4/26/19

steals: 3, 2x last at WSU, 4/18/19

Did you know

favorite MLB team: ne favorite current MLB player: guardians of the galaxy new york yankees favorite movie: bryce tucker favorite baseball movie: sandlot all-time favorite player: rvan klosterman favorite singer/artist: drake favorite baseball memory: beating USF go-to walkup song: "money" by cardi b favorite pitch to hit: fastball go-to karaoke song: sunflower grilled chicken pullside or oppo taco: both favorite food most important ritual: hit the plate really hard favorite snack ice cream video games i'm secretly an avenger favorite off-day activity: how i met your I favorite sport outside baseball: golf Favorite show to binge naruto

- Named Second Team All-Conference in The American in 2018
- I Finished second on the team and in The American with 27 stolen bases
- Tied for the team-high with a nine-game hitting streak
 Ranked 470th nationally by Perfect Game in 2015 as a senior at Park Vista
- Biggest Marvel super hero fan you will ever meet, seriously, knows all the words to the MCU

, Can do	u buck	illb										
Year	avg	gp-gs	ab	r	h	2b	3b	hr	rbi	bb	so	sb-att
2016	.261	44-44	161	21	42	5	0	2	14	7	31	4-6
I 2017	.278	61-59	227	33	63	12	1	0	28	17	37	25-27
2018	.276	55-55	217	38	60	9	0	4	30	30	39	27-33
2019	.320	54-54	197	51	63	16	1	6	33	41	30	29-35
TOTAL	.284	214-212	802	143	228	42	2	12	105	95	137	85-101

22 | Chandler Robertson | OF | Sr. | 6'1 | 185

Ancaster, Ontario, Canada | Ancaster HS | Murray State

career highs hits: 3, at FSU, 3/21/18 home runs: 1, at WSU, 4/19/19 rbi: 3, vs. Houston, 5/18/19 runs scored: 3, at Stetson, 4/2/19

walks: 3, vs. Ball State, 3/6/19 steals: 1, 6x last vs. Memphis, 4/27/19

2019 season highs

hits: 2, 10x last vs. Houston, 5/18/19 home runs: 1, at WSU, 4/19/19 rbi: 3, vs. Houston, 5/18/19 runs scored: 3, at Stetson, 4/2/19 walks: 3, vs. Ball State, 3/6/19 steals: 1 6x last vs. Memphis, 4/27/19

29 | Pedro Castellano | INF | Jr. | 5'11 | 185

Davenport, Fla. | Faith Baptist Christian Academy | South Florida State 2019 season highs career highs

hits: 2, vs. Siena, 2/15/19 home runs: -

rbi: 2, vs. Stetson, 2/19/19 runs scored: 1, 3x last vs. Penn State, 3/8/10

walks: 1, 3x last vs. Penn State, 3/9/19 steals: 2, vs. Siena, 2/15/19

hits: 2, vs. Siena, 2/15/19 home runs: **rbi**: 2 vs. Stetson, 2/19/19

runs scored: 1, 3x last vs. Penn State, 3/8/10 walks: 1, 3x last vs. Penn State, 3/9/19 steals: 2, vs. Siena, 2/15/19

<u>Did you know</u> favorite MLB team: blue jays favorite baseball movie: bull durham favorite current MLB player: kevin pillar favorite singer/artist: bob marley favorite current mas proper; barry bonds go-to warry song. Goto warry song. Goto warry song. Goto karaoke song: favorite baseball memory:beating of back to back go-to karaoke song: favorite food: up to boston" jessie's girl pullside or oppo taco: oppo taco favorite snack: pistachios i can draw and paint favorite off-day activity: baseball: hockey beach or lake: the departed Favorite show to binge: fun fact: favorite sport outside baseball: favorite movie:

• Started eight games in left field and two games in center field and six as a designated hitter • Most used player off the bench with 19 pinch hit at-bats

- Hit .368 with four RBI and a .500 on-base percentage as a pinch hitter
- Played two seasons at Murray State and earned First Team All-Region honors in 2017
- Brother, Bryce, plays hockey in the Greater Ontario Junior Hockey League

Year	ava	ap-as	ab	r	h	2b	3b	hr	rbi	bb	SO	sb-att
2018												0-0
2019	.278	52-49	169	24	47	8	0	1	20	24	33	6-8
TOTAL	.253	88-65	249	36	63	9	0	1	31	38	52	6-8

Did you know Favorite MLB team: yankees

wings

fishing

beach

Favorite current MLB player: jose altuve All-time favorite player: my dad Favorite pitch to hit: fastball Most important ritual: deep breath

Fun fact: I hate spiders,
Favorite sport outside baseball: basketball Favorite movie: horror movies game of thrones | Favorite baseball movie: benchwarmers

Favorite singer/artist: ozuna Go-to walkup song: "culpables" Go-to karaoke song: "party in the USA" Favorite food: steak Favorite snack: chocolate Favorite off-day activity: go to the gym Favorite show to binge: narcos Early to rise or late to bed: late to bed Nickname growing up: petey

- · Played two seasons at South Florida State
- Earned First Team All-Conference honors after hitting .333 with 37 RBI and six homers
- Capped freshman campaign with a .289 batting average and 27 RBI
- Born and raised in Venezuala

Year	ava	ap-as	ab	r	h	2b	3b	hr	rbi	bb	so	sb-att
												1-1
TOTAL	.098	21-10	41	3	4	1	0	0	6	3	13	1-1

31 | Gephry Pena | OF | Fr. | 6'0 <u>|</u> 165 Santiago, Dominican Republic | Florida Prep Academy

career highs hits: 1, vs. Penn State, 3/10/19

home runs: rbi: 1. at Cincinnati, 4/12/19

runs scored: 1, 5x last vs. Houston, 5/18/19 walks: 1, at Stetson, 4/2/19

steals: 1, 2x last at WSU, 4/23/19

2019 season highs hits: 1, vs. Penn State, 3/10/19

home runs: -

rbi: 1, at Cincinnati, 4/12/19 runs scored: 1, 5x last vs. Houston, 5/18/19 walks: 1, at Stetson, 4/2/19

steals: 1, 2x last at WSU, 4/23/19

Did you know

Favorite MLB team: yankees
Favorite current MLB player: mike trout All-time favorite player: alex rodriguez Favorite pitch to hit: fastball Most important ritual: focus on the pitcher Fun fact: played without shoes Favorite sport outside baseball: football Favorite movie: fast and furious

Favorite singer/artist: drake Go-to walkup song: "bridemos" Go-to karaoke song: "balenciaga" Favorite food: chicken, rice, and beans Favorite snack: fruit Favorite off-day activity: sleep all day

Favorite show to binge: flash Early to rise or late to bed: early to riSE Nickname growing up: g

- Favorite baseball movie: ballplayers: peleteros · Made debut in two games on Opening Weekend in the outfield
- Played two seasons at Florida Prep Academy
 Totaled 17 RBI at a .473 batting average with 37 stolen bases as a senior
 Named the 2A Player of the Year in 2017 and 2018
- Posted a .585 clip at the plate and drove in 25 RBI as a junior

Year	ava	ap-as	ab	r	h	2b	3b	hr	rbi	bb	so	sb-att
2019												
TOTAL	.091	29-0	11	5	1	0	0	0	1	1	4	2-2

32 | Ben Rushing | UTL | Fr. | 6'0 | 205 Weston, Fla. | Cypress Bay HS

career highs 2019 season highs hits: hits: home runs: home runs: rbi: rbi: runs scored: runs scored: walks: walks: steals: steals: runners cauaht: -

Did you know

Favorite MLB team: marlins Favorite current MLB player: josh donaldson All-time favorite player: ken griffey jr. Favorite pitch to hit: fastball Most important ritual: listening to music to Fun fact: was born in Germany Favorite sport outside baseball: football

Favorite movie: madagascar Favorite baseball movie: the benchwarmers Favorite singer/artist: drake Go-to walkup song: "MAAD City" Go-to karaoke song: "living on a prayer" Favorite food: steak Favorite snack: pita chips

Favorite off-day activity: sleeping Favorite show to binge: the blacklist Early to rise or late to bed: late to sleep Nickname growing up: rush

• Four-year starter for Cypress Bay

- Named a 2018 Rawlings-Perfect Game Honorable Mention All-American

 Hit .312 to earn All-District honorable mention honors as a senior
- Notched a .464 batting average with an on-base clip of .558 with 24 RBI in 2017
- Tabbed as a 2017 Underclassmen Honorable Mention by Perfect Game

gp-gs ab r h Year 2019.... 2b 3b hr rbi bb TOTAL..







HITTER SEASON/CAREER HIGHS

34 | Jordan Rathbone | UTL | RJr. | 5'11 | 200

Spokane, Wash. | Gonzaga Prep | Gonzaga | South Mountain 2019 season highs hits: 1, 4x last vs. Penn State, 3/10/19

career highs hits: 1, 4x last vs. Penn State, 3/10/19 home runs: -

rbi: 1, vs. Siena, 2/17/19

runs scored: 1, 4x last at Cincinnati, 4/12/19 walks: 1, 3x last at ECU, 3/24/19 steals:

runners caught: -

Did you know

Favorite MLB team: mariners
Favorite current MLB player: trevor story All-time favorite player: edgar martinez
Favorite pitch to hit: fastball

Most important ritual: control my breathing Fun fact: I'm from the northwest Favorite sport outside baseball: football Favorite movie: hot rod Favorite baseball movie: the rookie

Favorite singer/artist: eric church Go-to walkup song: "get like me"
Go-to karaoke song: "she thinks my tractors sexy" Favorite food: bowl with double chicken and steak Favorite snack: chocolate chip cookies Favorite off-day activity: go on an adventure Favorite show to binge: family guy

runs scored: 1, 4x last at Cincinnati, 4/12/19 walks: 1, 3x last at ECU, 3/24/19

Early to rise or late to bed: late to sleep

2019 season highs

hits: 4, vs. Houston, 5/18/19

steals: 2, at WSU, 4/18/19

home runs: 2, 2x last vs. Memphis, 4/26/19

rbi: 5, vs. Memphis, 4/26/19 **runs scored**: 3, 4x last at FAU, 5/14/19

runners caught: 2, vs. Siena, 2/16/19

Favorite singer/artist: frank ocean Go-to walkup song: "don't stop the rock"
Go-to karaoke song: "no mountain high enough"

walks: 3, 2x last vs. VCU, 3/15/19

home runs: -

runners caught: -

rbi: 1, vs. Siena, 2/17/19

· Spent last two seasons at South Mountain after a redshirt campaign at Gonzaga

· Hit .301 with 17 RBI and four homers as a redshirt sophomore

Drove in 57 RBI on a .347 clip at the plate with 11 homers and 35 runs scored in 2017
 Was a four-year letterwinner at Gonzaga Prep

Perfect Game All-West Region Second Team and Perfect Game All-America Honorable Mention

Year	avg	gp-gs	ab	r	h	2b	3b	hr	rbi	bb	so	sb-att
2019	.190	11-3	21	4	4	0	0	0	1	2	9	0-1
TOTAL	.190	11-3	21	4	4	0	0	0	1	2	9	0-1

35 | Dalton Wingo | OF | So. | 6'1 | 190 Plant City, Fla. | Plant HS

career highs hits: 4, at FAU, 5/14/19 home runs: 3, at FAU, 5/14/19

rbi: 6, at FAU, 5/14/19 runs scored: 3, at FAU, 5/14/19 walks: 3, vs. BCU, 4/7/19 steals: 1, 8x last at UNF, 4/30/19 2019 season highs

hits: 4. at FAU. 5/14/19 home runs: 3, at FAU, 5/14/19 rbi: 6, at FAU, 5/14/19 runs scored: 3, at FAU, 5/14/19 walks: 3, vs. BCU, 4/7/19

steals: 1, 7x last at UNF, 4/30/19

Did you know

favorite MLB team: tampa bay rays favorite movie: favorite current MLB player: francisco lindor favorite baseball movie: american sniper sandlot all-time favorite player: cal ripken favorite singer/artist: alan iackson go-to walkup song: "save a horse, ride a cowboy" go-to karaoke song: "hurricane" favorite baseball memory: v. cincinnati favorite pitch to hit: fastball pullside or oppo taco: best dugout drink: oppo taco favorite food: chicken half and half favorite snack: wheat thins i hate vegetables favorite off-day activity: riding four wheelers favorite sport outside baseball: football Favorite show to binge: the ranch

• Tallied four multi-hit games and drove in multiple RBI twice

Started 12 games in right field and 11 games as the designated hitter
 Earned four letters at Plant City and earned Team MVP honors as a senior

Rocking solid white glasses starting in 2019

	Year	ava	gp-gs	ab	r	h	2b	3b	hr	rbi	bb	so	sb-att
	2018		34-23										1-3
	2019	.281	54-54	203	33	57	9	2	7	41	24	49	7-9
ì	TOTAL	.253	88-77	281	42	71	14	2	10	51	30	82	8-12

38 | Dallas Beaver | C/INF | Jr. | 6'2 | 219

Kissimmee, Fla. | Osceola HS

career highs hits: vs. Houston, 5/18/19

home runs: 2, 2x last vs. Memphis, 4/26/19 **rbi**: 5 vs. Memphis, 4/26/19 **runs scored**: 3, 4x last at FAU, 5/14/19 walks: 3 2x last vs. Siena, 2/17/19

steals: 2, at WSU, 4/18/19 runners caught: 2, vs. Siena, 2/16/19

Did you know

favorite MLB team: favorite current MLB player: all-time favorite player andy pettitte favorite baseball memory favorite pitch to hit: pullside or oppo taco: best dugout drink:

favorite sport outside baseball:

texas rangers favorite movie: rylan thomas favorite baseball movie: favorite singer/artist: beating usf go-to walkup song: change-up go-to karaoke song oppo taco favorite food: hit bat on shoes favorite snack

american sniper the rookie chris stapleton "the outsiders" "broken halos" biscuts and gravy chex mix i'm going for my masters degree favorite off-day activity: sleeping, watching tv ort outside baseball: football Favorite show to binge: blue bloods blue bloods

• One of two players to start all 56 games in 2018

Tabbed All-Conference in The American as a utility player
Started 20 games at catcher, 12 at third and 24 as the designated hitter
Hit .292 in the leadoff spot with six RBI in 17 games and hit .304 in the two-hole

 Named All-Conference and All-County as a senior at Osceola Close friends and team liason for the Skinner Strong Foundation

Year	ava	ap-as	ab	r	h	2b	3b	hr	rbi	bb	SO	sb-att
2017	.158	20-3	19	3	3	1	0	1	1	2	6	0-0
2018	.284	56-56	218	32	62	7	0	6	30	28	63	4-5
2019	.320	54-54	194	41	62	12	0	12	52	40	60	3-4
TOTAL	.295	130-113	431	76	127	20	0	19	83	70	129	7-9

40 | Ben McCabe | C | Fr. | 5'11 | 170

Sarasota, Fla. | Sarasota HS

career highs

hits: 2, 4x last vs. BCU, 5/7/19 home runs: 1, at Stetson, 4/2/19

rbi: 3, vs. BCU, 5/7/19 **runs scored**: 2, 3x last at Cincinnati, 4/13/19 walks: 2, at Cincinnati, 4/13/19 steals: 1, 2x last at Tulane, 5/5/19 runners caught: 3, vs. Ball State, 3/6/19

<u>Did you know</u> Favorite MLB team: blue jays Favorite current MLB player: scooter gennett All-time favorite player: roy halladay Favorite pitch to hit: middle away fastball

Most important ritual: draw a g for my grandpa Fun fact: I'm good at quickring scoping in call of duty Favorite sport outside baseball: hockey Favorite movie: interstellar

Favorite baseball movie: the sandlot

2019 season hiahs

hits: 2, 4x last vs BCU, 5/7/19 home runs: 1, at Stetson, 4/2/19

rbi: 3, vs. BCU, 5/7/19 **runs scored**: 2, 3x last at Cincinnati, 4/13/19

walks: 2, at Cincinnati, 4/13/19 steals: 1, 2x last at Tulane, 5/5/19 runners caught: 3, vs. Ball State, 3/6/19

Favorite singer/artist: marshmello Go-to walkup song: "barefoot blue jean night" Go-to karaoke song: "empire state of mind"

Favorite food: ravioli Favorite snack: popcorn Favorite off-day activity: playing video games

Favorite show to binge: breaking bad Early to rise or late to bed: mixture Nickname growing up: benny

Picked up first career hit during first career at-bat

· Was a three-year letterwinner at Sarasota High School

Tabbed First Team All-Area and FACA State All-State selection as a senior

• Reached the Florida State Tournament Final Four 2017

• Named Sarasota High School Scholar-Athlete of the Year in 2018

Year	ava	gp-gs	ab	r	h	2b	3b	hr	rbi	bb	so	sb-att
		35-23										2-2
TOTAL	.242	35-23	91	16	22	8	1	1	13	9	34	2-2

42 | **Ty Crittenberger** | OF | Fr. | 5'11 | 170 Lighthouse Point, Fla. | Cardinal Gibbons HS

2019 season highs career highs hits: home runs: home runs: rbi: rbi: runs scored: runs scored: walks: walks: steals: steals: runners cauaht: runners cauaht: -

Did you know Favorite MLB team: marlins Favorite current MLB player: mookie betts All-time favorite player: ken griffey jr Favorite pitch to hit: knuckleball

Most important ritual: Cleaning my locker Fun fact: 4th DI athlete in his family Favorite sport outside baseball: wrestling

Favorite food: chicken parmesan Favorite snack: protein cookie Favorite off-day activity: sleep Favorite show to binge: spongebob Farly to rise or late to bed: late to sleep Favorite movie: django Favorite baseball movie: benchwarmers
Four-year letterwinner at Cardinal Gibbons

Produced a .425 cliup at the plate with five homers and 34 runs as a senior

 Reached base safely in every game in 2018 to earn FACA All-State honors
 Tabbed as a 2018 Rawlings-Perfect Game Honorable Mention All-America
 Sister, Jen, played soccer at FGCU, brother, Jack, played baseball at Charleston Southern, sister Mackenzie plays soccer at the College of Charleston fear ava ap-as ab r h 2b 3b hr rbi bb Year

2019.... TOTAL..







J	<u> </u>	<u>e run t</u>	RACKE	R <u>* Denot</u>	es Leadoff						MULTI-HIT GAMES	2	3	4	5+	Total
1	No.	Player	Gm#	Date	Oppone	nt	Pitcher	On Base	Inn	Outs	Alejo, Ray		<u>5</u>	1		23
	1.	Bernardo	1	Feb. 15	Siena		Miller	0*	5	0	Osik, Tyler	11	8	- '	_	19
	2.	Wingo	2	Feb. 16	Siena		Pierce	2	7	1	Beaver, Dallas	11	6	1	-	18
	3.	Alejo	4	Feb. 19	Stetson		Chiseri	0*	5	O 1	Mika, Matthew	14	4	-	-	18
	4. 5.	Beaver, D. Alejo, R.	7 7	Feb 24 Feb 24	AUBURI AUBURI		Horn, B. Skipper, C.	0 1	2	1	Wingo, Dalton	13	4	1	-	18
	6.	Osik, T.	7	Feb 24	AUBURI		Morrison, W.	i	4	0	Robertson, Chandle		1	-	-	10 7
	7.	Beaver, D.	7	Feb 24	AUBURN		Fitts, R.	0*	6	Ō	Hernandez, Brandor Bernardo, Griffin	4	- '	-	-	4
8	8.	Hernandez, B	. 8	Feb. 27	Florida		McMullen, H.	0	7	1	McCabe, Ben	4	_	-	_	4
	9.	Osik, T.	14	Mar 9	Penn Sta	ate	Dees	1	1	1	George, Anthony	1	2	-	-	3
	10.	Alejo, R.	14	Mar 9	Penn Sta	ate	Virbitsky	0*	7	0	Lyons, Jay	-	2	-	-	2
	11.	Wingo, D.	16	Mar 12	Yale		Handa	0	5	1	Torres, Adams	2	-	-		2
	12.	George, A.	18	Mar 15	VCU VCU		Griffin	0	5 5	1	TEAM	93	32	3	-	128
	13. 14.	Osik, T. Alejo, R.	18 18	Mar 15 Mar 15	VCU		Griffin Alkire	0	5 8	2	1					
	1 4 . 15.	Beaver, D.	19	Mar 16	VCU		Dunn	0	6	1	1					
	16.	Beaver, D.	20	Mar 17	VCU		Chenier	0*	5	0	1					
	17.	Beaver, D.	22	Mar 22	at ECU		Agnos	1	4	Ö	CAREER MULTI-HIT	GAME	S			
1	18.	Mika, M.	22	Mar 22	at ECU		Agnos	2	5	0		2	3	4	5+	Total
1	19.	George, A.	22	Mar 22	at ECU		Lanier	0*	7	0	Ray Alejo	32	9	2		43
	20.	Alejo, R.	24	Mar 24	at ECU		Kuchmaner	0*	1	0	Dallas Beaver	21	12	1		34
	21.	Osik, T.	24	Mar 24	at ECU		Kuchmaner	0	1_	0	Griffin Bernardo	8				8
	22.	Osik, T.	25	Mar 27	UNF		Jean	0	3	2	Pedro Castellano					
	23.	Beaver, D.	25	Mar 27	UNF		Bowling	1 O*	7	1	Ty Crittenberger Anthony George	5	3	1		9
	24. 25.	McCabe, B. Alejo	29 30	Apr 2 Apr 5	at Stetso USF	on	Schwab Stuart	0* (FP)	6 1	0	Brandon Hernandez	14	1	'		15
	25. 26.	Torres	32	Apr 5 Apr 7	USF		Wisely	0 (FP) 0*	5	0	Jay Lyons		2			2
	27.	Mika	33	Apr 9	Jackson	ville	Love	Ö	8	1	Ben McCabe	4				4
	28.	Osik	33	Apr 9	Jackson		Shannahan	3	9	1	Matthew Mika	46	15	2		63
	29.	Osik	34	Apr 12	at Cincir	nati	Batcho	1	6	0	Tyler Osik	22	12	2		36
3	30.	Mika	35	Apr 13	at Cincir	nati	Shawver	0	1	2	I Gephry Pena					
	31.	Bernardo	38	Apr 18	at Wichi		Eddy	0	5	2	Jordan Rathbone Chandler Robertson	10	1			11
	32.	Robertson	39	Apr 19	at Wichi		Snavely	0*	5	0	Ben Rushing	10	1			11
	33.	Mika	39	Apr 19	at Wichi		McCraw	3	7	2	Adams Torres	4				4
	34. 75	Wingo	39 40	Apr 19	at Wichi		Lindemann	0* 0*	8 1	0	Dalton Wingo	17	4	1		22
	35. 36.	Mika Bernardo	40 40	Apr 20 Apr 20	at Wichi at Wichi		Barnhouse Barnhouse	0* 1	2	0						_
	37.	Wingo	40	Apr 20	at Wichi		McGinness	0*	6	0	MULTI-RBI GAMES					
	38.	Mika	41	Apr 23		-Cookman	Mendes	0*	1	0		2	3	4	5+	Total
	39.	Beaver	42	Apr 26	Memphi		Smith	1	1	Ö	Beaver, Dallas	10	5	-	1	16
	40.	Beaver	42	Apr 26	Memphi		Kelly	1	7	0	I Osik, Tyler	7	6	1	-	14
4	41.	George	43	Apr 27	Memphi	S	Smith	0	7	2	Wingo, Dalton	5	2	1	1	9
	42.	Osik	45	Apr 30	North Fl	orida	Jean	1	2	1	Mika, Matthew Alejo, Ray	5 6	2	1	-	8 8
	43.	Alejo	46	May 3	Tulane		Roper	0*	1	0	Hernandez, Brandor		-	1	-	7
	44.	Beaver	46	May 3	Tulane		Celucci	0*	9	0	Robertson, Chandle		1	-	_	4
	45.	Beaver Hernandez	47 47	May 4	Tulane		Gillies	0 1	3 4	1	Torres, Adams	1	1	-	-	2
	46. 47.	Osik	50	May 4 May 8	Tulane Miami		Gillies Gates	1	5	2	Bernardo, Griffin	1	-	-	-	1
	47. 48.	Wingo	51	May 14	FAU		Sandberg	2	1	1	I McCabe, Ben	-	1	-	-	1
	49.	Beaver	51	May 14	FAU		Swan	1	3	i	Castellano, Pedro	11	-	-		_1
	50.	Wingo			FAU					1	TEAM	45	19	5	2	71
5			51	I*ldy I4	FAU		Swan	0	5	1	12/11/					
	50. 51.	Osik	51 51	May 14 May 14	FAU		Swan Schuler	0 2	3 6	1	1					
5								2	6 8	1	1					
	51. 52. 53.	Osik Wingo Beaver	51 51 53	May 14	FAU		Schuler	2	6	1	 					
	51. 52. 53.	Osik Wingo	51 51 53	May 14 May 14	FAU FAU		Schuler Carter	2	6 8	1	CAREER MULTI-RBI	GAME				
	51. 52. 53. * - Indica	Osik Wingo Beaver ates leadoff ho	51 51 53 omer	May 14 May 14	FAU FAU		Schuler Carter	2	6 8	1	I I CAREER MULTI-RBI	GAME 2	3	4	5+	Total
	51. 52. 53. * - Indica	Osik Wingo Beaver	51 51 53 omer	May 14 May 14 May 16	FAU FAU Houston		Schuler Carter Bond	2 1 2	6 8 7	1	CAREER MULTI-RBI	<u>GAME</u> 2	3	4 2	5+	15
*	51. 52. 53. * - Indica	Osik Wingo Beaver ates leadoff ho	51 51 53 omer RUNS 1R 2R	May 14 May 14 May 16	FAU FAU Houston	H R/N	Schuler Carter Bond Last	2 1 2 Opponent	6 8 7	1	CAREER MULTI-RBI Ray Alejo Dallas Beaver	<u>GAME</u> 2 10 18	3 5		<u>5+</u> 1	15 24
; ; *	51. 52. 53. * - Indica <u>CARE</u> Ray Ale	Osik Wingo Beaver ates leadoff ho	51 51 53 omer RUNS 1R 2R 7 1	May 14 May 14 May 16	FAU FAU Houston	· H R/N 6 1	Schuler Carter Bond	2 1 2 Opponent	6 8 7	1	CAREER MULTI-RBI	<u>GAME</u> 2	3 5			15
: : : : : : :	51. 52. 53. * - Indica <u>CARE</u> Ray Ale Dallas I	Osik Wingo Beaver ates leadoff ho	51 51 53 omer RUNS 1R 2R	May 14 May 14 May 16	FAU FAU Houston GS Career 8	H R/N 6 1 13 6	Schuler Carter Bond Last 5/3/19 5/16/19	2 1 2 Opponent Tulane Houston	6 8 7	1	CAREER MULTI-RBI Ray Alejo Dallas Beaver Griffin Bernardo Pedro Castellano Ty Crittenberger	2 10 18 5	3 5 1		<u>5+</u> 1	15 24 6 1
* * <u>(</u> F	51. 52. 53. * - Indica CARE Ray Ale Dallas E Griffin	Osik Wingo Beaver ates leadoff ho ER HOME I	51 51 53 omer RUNS 1R 2R 7 1 10 8	May 14 May 14 May 16	FAU FAU Houston	H R/N 6 1 13 6 4 2	Schuler Carter Bond Last 5/3/19 5/16/19 4/20/19	2 1 2 Opponent	6 8 7	1	CAREER MULTI-RBI Ray Alejo Dallas Beaver Griffin Bernardo Pedro Castellano Ty Crittenberger Anthony George	2 10 18 5 1	3 5 1	2	5+	15 24 6 1
• • • • • • • • • • • • • • • • • • •	51. 52. 53. * - Indica CARE Ray Ale Dallas I Griffin I Anthor	Osik Wingo Beaver ates leadoff ho ER HOME I ejo Beaver Bernardo	51 51 53 omer RUNS 1R 2R 7 1 10 8 4 1 5 -	May 14 May 14 May 16	FAU FAU Houston GS Career 8 19 6 - 5	H R/N 6 1 13 6 4 2 3 2	Schuler Carter Bond Last 5/3/19 5/16/19 4/20/19 4/27/19	2 1 2 Opponent Tulane Houston Wichita St ECU	6 8 7	1	CAREER MULTI-RBI Ray Alejo Dallas Beaver Griffin Bernardo Pedro Castellano Ty Crittenberger Anthony George Brandon Hernandez	2 10 18 5	3 5 1		5+	15 24 6 1
; ; ; ; ; ;	51. 52. 53. * - Indica CARE Ray Ale Dallas I Griffin I Anthor	Osik Wingo Beaver ates leadoff ho ER HOME I ejo Beaver Bernardo ny George n Hernandez	51 51 53 omer RUNS 1R 2R 7 1 10 8 4 1 5 -	May 14 May 14 May 16	FAU FAU Houston GS Career 8 19 6	H R/N 6 1 13 6 4 2 3 2	Schuler Carter Bond Last 5/3/19 5/16/19 4/20/19	2 1 2 Opponent Tulane Houston Wichita St	6 8 7	1	CAREER MULTI-RBI Ray Alejo Dallas Beaver Griffin Bernardo Pedro Castellano Ty Crittenberger Anthony George Brandon Hernandez Jay Lyons	2 10 18 5 1	3 3 5 1	2	<u>5+</u> 1	15 24 6 1 4
• • • • • • • • • • • • • • • • • • •	51. 52. 53. * - Indica CARE Ray Ale Dallas E Griffin Anthor Brando Ben Mo	Osik Wingo Beaver ates leadoff ho ER HOME I ejo Beaver Bernardo ny George n Hernandez	51 53 omer RUNS 1R 2R 7 1 10 8 4 1 5 - 1 2	May 14 May 14 May 16	FAU FAU Houston GS Career 8 19 6 - 5 3	H R/N 6 1 13 6 4 2 3 2 1 2	Schuler Carter Bond Last 5/3/19 5/16/19 4/20/19 4/27/19 5/4/19	2 1 2 Opponent Tulane Houston Wichita St ECU Tulane	6 8 7	1	CAREER MULTI-RBI Ray Alejo Dallas Beaver Griffin Bernardo Pedro Castellano Ty Crittenberger Anthony George Brandon Hernandez Jay Lyons Ben McCabe	2 10 18 5 1 2 9	3 3 5 1 2	2	5+	15 24 6 1 4 10
; ; ; ; ; ; ; ; ;	51. 52. 53. * - Indica CARE Ray Ale Dallas E Griffin Anthor Brando Ben Mo	Osik Wingo Beaver ates leadoff ho ER HOME I ejo Beaver Bernardo ny George n Hernandez Cabe w Mika	51 53 omer RUNS TR 2R 7 1 10 8 4 1 5 - 1 2 1 0	May 14 May 14 May 16 3R 1 1 0 0 2	FAU FAU Houston GS Career 8 19 6 - 5 3 0 1 1 12	H R/N 6 1 13 6 4 2 3 2 1 2 0 1 6 6	Schuler Carter Bond Last 5/3/19 5/16/19 4/20/19 4/27/19 5/4/19 4/2/19 4/23/19	2 1 2 Opponent Tulane Houston Wichita St ECU Tulane at Stetson	6 8 7	1	CAREER MULTI-RBI Ray Alejo Dallas Beaver Griffin Bernardo Pedro Castellano Ty Crittenberger Anthony George Brandon Hernandez Jay Lyons Ben McCabe Matthew Mika	2 10 18 5 1	3 5 1 2	2	5+	15 24 6 1 4 10
* * * * * * * * * * * * * * * * * * *	51. 52. 53. * - Indica CARE Ray Ale Ballas I Griffin Anthor Brando Ben Mc Matthe	Osik Wingo Beaver ates leadoff ho ER HOME I ejo Beaver Bernardo ny George n Hernandez Cabe w Mika	51 53 omer RUNS 1R 2R 7 1 10 8 4 1 5 - 1 2 1 0 9 - 4 10	May 14 May 14 May 16 3R 1 1 0 0	FAU FAU Houston GS Career 8 19 6 - 5 3 0 1 1 12	H R/N 6 1 13 6 4 2 3 2 1 2 0 1	Schuler Carter Bond Last 5/3/19 5/16/19 4/20/19 4/27/19 5/4/19 4/2/19	2 1 2 Opponent Tulane Houston Wichita St ECU Tulane at Stetson Bethune-C	6 8 7 ::::::::::::::::::::::::::::::::::	1	CAREER MULTI-RBI Ray Alejo Dallas Beaver Griffin Bernardo Pedro Castellano Ty Crittenberger Anthony George Brandon Hernandez Jay Lyons Ben McCabe Matthew Mika Tyler Osik Gephry Pena	2 10 18 5 1 2 9	3 5 1 2	1	1	15 24 6 1 4 10
2	51. 52. 53. 53. CARE Ray Ale Ray Ale Griffin Anthor Brando Ben Mc Matthe Tyler O Chandl	Osik Wingo Beaver ates leadoff ho ER HOME I ejo Beaver Bernardo ny George n Hernandez ccabe w Mika ssik	51 53 omer RUNS 1R 2R 7 1 10 8 4 1 5 - 1 2 1 0 9 - 4 10	May 14 May 14 May 16 3R 1 1 0 0 2 3	FAU FAU Houston GS Career 8 19 6 - 5 3 0 1 1 12 2 19	H R/N 6 1 13 6 4 2 3 2 1 2 0 1 6 6 12 7	Schuler Carter Bond Last 5/3/19 5/16/19 4/20/19 4/27/19 5/4/19 4/2/19 4/23/19 5/14/19	Opponent Tulane Houston Wichita St ECU Tulane at Stetson Bethune-C	6 8 7 ::::::::::::::::::::::::::::::::::	1	CAREER MULTI-RBI Ray Alejo Dallas Beaver Griffin Bernardo Pedro Castellano Ty Crittenberger Anthony George Brandon Hernandez Jay Lyons Ben McCabe Matthew Mika Tyler Osik Gephry Pena Jordan Rathbone	GAME 2 10 18 5 1 2 9	3 3 5 1 2 1 8 9	1	1	15 24 6 1 4 10 1 24 26
2	51. 52. 53. 53. CARE Ray Ale Dallas I Griffin I Anthor Brando Ben Mc Matthe Tyler O Chandl Adams	Osik Wingo Beaver ates leadoff ho ER HOME I ejo Beaver Bernardo by George n Hernandez Cabe w Mika sisik er Robertso	51 53 omer RUNS 1R 2R 7 1 10 8 4 1 5 - 1 2 1 0 9 - 4 10 n 1 0	May 14 May 14 May 16 3R 1 1 0 0 2 3	FAU FAU Houston GS Career 8 19 6 - 5 3 0 1 1 12 2 19 0 1	H R/N 6 1 13 6 4 2 3 2 1 2 0 1 6 6 12 7 1 0	Schuler Carter Bond Last 5/3/19 5/16/19 4/20/19 4/27/19 5/4/19 4/2/19 4/23/19 5/14/19 4/19/19	2 1 2 Opponent Tulane Houston Wichita St ECU Tulane at Stetson Bethune-C FAU Wichita St	6 8 7 ::::::::::::::::::::::::::::::::::	1	Ray Alejo Dallas Beaver Griffin Bernardo Pedro Castellano Ty Crittenberger Anthony George Brandon Hernandez Jay Lyons Ben McCabe Matthew Mika Tyler Osik Gephry Pena Jordan Rathbone Chandler Robertson	GAME 2 10 18 5 1 2 9 15 13	3 3 5 1 2 1 8 9	1	1	15 24 6 1 4 10 1 24 26
2 2 2 2 2 2 2 2 2 2 2 2 2 2 2 2 2 2 2	51. 52. 53. * - Indica CARE Ray Ale Ray Ale Griffin Anthor Brando Ben Mc Matthe Tyler O Chandl Adams Dalton	Osik Wingo Beaver ates leadoff ho ER HOME I Ejo Beaver Bernardo ny George n Hernandez Cabe w Mika sisik er Robertso Torres	51 53 omer RUNS 1R 2R 7 1 10 8 4 1 5 - 1 2 1 0 9 - 4 10 0 1	May 14 May 14 May 16 3R 1 1 0 0 2 3 0	FAU FAU Houston GS Career 8 19 6 - 5 3 0 1 1 12 2 19 0 1 1	H R/N 6 1 13 6 4 2 3 2 1 2 0 1 6 6 12 7 1 0 1	Schuler Carter Bond Last 5/3/19 5/16/19 4/20/19 4/27/19 5/4/19 4/2/19 4/2/3/19 5/14/19 4/19/19 4/7/19	2 1 2 Opponent Tulane Houston Wichita St ECU Tulane at Stetson Bethune-C FAU Wichita St USF	6 8 7 ::::::::::::::::::::::::::::::::::	1	Ray Alejo Dallas Beaver Griffin Bernardo Pedro Castellano Ty Crittenberger Anthony George Brandon Hernandez Jay Lyons Ben McCabe Matthew Mika Tyler Osik Gephry Pena Jordan Rathbone Chandler Robertson Adams Torres	GAME 2 10 18 5 1 2 9	3 3 5 1 2 1 8 9	1	1	15 24 6 1 4 10 1 24 26
2 2 2 2 2 2 2 2 2 2 2 2 2 2 2 2 2 2 2	51. 52. 53. * - Indica CARE Ray Ale Dallas I Griffin I Anthor Brando Ben Mc Matthe Tyler O Chandl Adams Dalton BY LO	Osik Wingo Beaver ates leadoff ho ER HOME I ejo Beaver Bernardo by George n Hernandez Cabe w Mika sik er Robertso Torres Wingo CATION	51 53 omer RUNS 1R 2R 7 1 10 8 4 1 5 - 1 2 1 0 9 - 4 10 0 1	May 14 May 14 May 16 3R 1 1 0 0 2 3 0	FAU FAU Houston GS Career 8 19 6 - 5 3 0 1 1 12 2 19 0 1 1 10	H R/N 6 1 13 6 4 2 3 2 1 2 0 1 6 6 12 7 1 0 1	Schuler Carter Bond Last 5/3/19 5/16/19 4/20/19 4/27/19 5/4/19 4/2/19 4/2/3/19 5/14/19 4/19/19 4/7/19	Opponent Tulane Houston Wichita St ECU Tulane at Stetson Bethune-C FAU Wichita St USF FAU	6 8 7 ::::::::::::::::::::::::::::::::::	1	CAREER MULTI-RBI Ray Alejo Dallas Beaver Griffin Bernardo Pedro Castellano Ty Crittenberger Anthony George Brandon Hernandez Jay Lyons Ben McCabe Matthew Mika Tyler Osik Gephry Pena Jordan Rathbone Chandler Robertson Adams Torres Ben Rushing	GAME 2 10 15 15 13 4 1 1	3 3 5 1 2 1 8 9	1	1	15 24 6 1 4 10 1 24 26
2 2 2 2 2 2 2 2 2 2 2 2 2 2 2 2 2 2 2	51. 52. 53. * - Indica CARE Ray Ale Dallas I Griffin I Anthor Brando Ben Mc Matthe Tyler O Chandl Adams Dalton BY LO	Osik Wingo Beaver ates leadoff ho ER HOME I ejo Beaver Bernardo by George n Hernandez Cabe w Mika sik er Robertso Torres Wingo CATION	51 53 omer RUNS TIR 2R 7 1 10 8 4 1 5 - 1 2 1 0 9 - 4 10 n 1 0 1 7 1	May 14 May 14 May 16 3R 1 1 0 0 2 3 0 4	FAU FAU Houston GS Career 8 19 6 - 5 3 0 1 1 12 2 19 0 1 1 10	H R/N 6 1 13 6 4 2 3 2 1 2 0 1 6 6 12 7 1 0 1	Schuler Carter Bond Last 5/3/19 5/16/19 4/20/19 4/27/19 5/4/19 4/2/19 4/2/3/19 5/14/19 4/19/19 4/7/19	Opponent Tulane Houston Wichita St ECU Tulane at Stetson Bethune-C FAU Wichita St USF FAU	6 8 7	1	Ray Alejo Dallas Beaver Griffin Bernardo Pedro Castellano Ty Crittenberger Anthony George Brandon Hernandez Jay Lyons Ben McCabe Matthew Mika Tyler Osik Gephry Pena Jordan Rathbone Chandler Robertson Adams Torres Ben Rushing Dalton Wingo	2 100 18 5 1 2 9 15 13 4 1	3 3 5 1 2 1 8 9	1	1	15 24 6 1 4 10 1 24 26
2 2 2 2 2 2 2 2 2 2 2 2 2 2 2 2 2 2 2	51. 52. 53. * - Indica CARE Ray Ala Dallas I Griffin Anthor Brando Ben Mc Matthe Tyler O Chandl Adams Dalton BY LO	Osik Wingo Beaver ates leadoff ho ER HOME I ejo Beaver Bernardo by George n Hernandez CCabe w Mika sik er Robertso Torres Wingo CATION Home	51 53 omer RUNS 1R 2R 7 1 10 8 4 1 5 - 1 2 1 0 9 - 4 10 n 1 0 1 7 1	May 14 May 14 May 16 3R 1 1 0 0 2 3 0 4	FAU FAU Houston GS Career 8 19 6 - 5 3 0 1 1 12 2 19 0 1 1 10	H R/N 6 1 13 6 4 2 3 2 1 2 0 1 6 6 12 7 1 0 1	Schuler Carter Bond Last 5/3/19 5/16/19 4/20/19 4/27/19 5/4/19 4/2/19 4/2/3/19 5/14/19 4/19/19 4/7/19	Opponent Tulane Houston Wichita St ECU Tulane at Stetson Bethune-C FAU Wichita St USF FAU Con. N	6 8 7	1	Ray Alejo Dallas Beaver Griffin Bernardo Pedro Castellano Ty Crittenberger Anthony George Brandon Hernandez Jay Lyons Ben McCabe Matthew Mika Tyler Osik Gephry Pena Jordan Rathbone Chandler Robertson Adams Torres Ben Rushing Dalton Wingo	GAME 2 10 18 5 1 2 9 15 13 4 1 6 ERS	3 3 5 1 2 2 1 8 9	1	1	15 24 6 1 4 10 1 24 26
2 2 2 2 2 2 2 2 2 2 2 2 2 2 2 2 2 2 2	51. 52. 53. * - Indica CARE Ray Ala Dallas I Griffin Anthor Brando Ben Mc Matthe Tyler O Chandl Adams Dalton BY LO	Osik Wingo Beaver ates leadoff ho ER HOME I ejo Seaver Bernardo by George n Hernandez Cabe w Mika sisik er Robertso Torres Wingo CATION Home E 24 FUATION	51 53 omer RUNS 1R 2R 7 1 10 8 4 1 5 - 1 2 1 0 9 - 4 10 n 1 0 1 7 1	May 14 May 14 May 16 3R 1 1 0 0 2 3 0 4	FAU FAU Houston GS Career 8 19 6 - 5 3 0 1 1 12 2 19 0 1 1 10	H R/N 6 1 13 6 4 2 3 2 1 2 0 1 6 6 12 7 1 0 1 5 5	Schuler Carter Bond Last 5/3/19 5/16/19 4/20/19 4/27/19 5/4/19 4/2/19 4/2/19 4/19/19 4/19/19 4/19/19 5/14/19	Opponent Tulane Houston Wichita St ECU Tulane at Stetson Bethune-C FAU Wichita St USF FAU Con. N	6 8 7 Cookman sate	1	CAREER MULTI-RBI Ray Alejo Dallas Beaver Griffin Bernardo Pedro Castellano Ty Crittenberger Anthony George Brandon Hernandez Jay Lyons Ben McCabe Matthew Mika Tyler Osik Gephry Pena Jordan Rathbone Chandler Robertson Adams Torres Ben Rushing Dalton Wingo HITTING LEAD Batting Average	GAME 2 2 100 188 5 1 1 2 9 9 15 13 4 1 1 6 EES	3 3 5 1 2 2 1 8 9	1	1	15 24 6 1 4 10 1 24 26
* * * * * * * * * * * * * * * * * * *	51. 52. 53. * - Indica CARE Ray Ald Dallas I Griffin Anthor Brando Ben Mc Matthe Tyler O Chandl Adams Dalton BY LO	Osik Wingo Beaver ates leadoff ho ER HOME I ejo Beaver Bernardo by George n Hernandez Cabe w Mika sik er Robertso Torres Wingo CATION Home 24 FUATION Solo 29	51 53 omer RUNS 1R 2R 7 1 10 8 4 1 5 - 1 2 1 0 9 - 4 10 n 1 0 1 7 1 Road 29	1 1 0 0 0 2 3 0 0 4 Neutro	FAU FAU Houston GS Career 8 19 6 - 5 3 0 1 1 12 2 19 0 1 1 10	H R/N 6 1 13 6 4 2 3 2 1 2 0 1 6 6 12 7 1 0 1 5 5	Schuler Carter Bond Last 5/3/19 5/16/19 4/20/19 4/27/19 5/4/19 4/2/19 4/2/3/19 5/14/19 4/19/19 4/7/19 5/14/19	Opponent Tulane Houston Wichita St ECU Tulane at Stetson Bethune-C FAU Wichita St USF FAU Con. N 25	6 8 7 Cookman sate	1	Ray Alejo Dallas Beaver Griffin Bernardo Pedro Castellano Ty Crittenberger Anthony George Brandon Hernandez Jay Lyons Ben McCabe Matthew Mika Tyler Osik Gephry Pena Jordan Rathbone Chandler Robertson Adams Torres Ben Rushing Dalton Wingo HITTING LEAD Batting Average Hits	2 100 188 5 1 1 2 2 9 9 15 13 13 4 1 1 6 6 ERS 335, Ale	3 3 5 1 2 2 1 8 9	1	1	15 24 6 1 4 10 1 24 26
* * * * * * * * * * * * * * * * * * *	51. 52. 53. * - Indica CARE Ray Ale Dallas I Griffin I Anthor Brando Ben Mc Matthe Total Adams Dalton BY LO BY SII	Osik Wingo Beaver ates leadoff ho ER HOME I ejo Beaver Bernardo by George n Hernandez Cabe w Mika sik er Robertso Torres Wingo CATION Home 24 FUATION Solo 29	51 53 omer RUNS 1R 2R 7 1 10 8 4 1 5 - 1 2 1 0 9 - 4 10 0 1 7 1 Road 29	May 14 May 14 May 16 3R 1 1 0 0 2 3 0 4 Neutra	FAU FAU Houston GS Career 8 19 6 - 5 3 0 1 1 12 2 19 0 1 1 10 10 10 10 10 10 10 10 10 10 10	H R/N 6 1 13 6 4 2 3 2 1 2 0 1 6 6 12 7 1 0 1 5 5	Schuler Carter Bond Last 5/3/19 5/16/19 4/20/19 4/27/19 5/4/19 4/2/19 4/23/19 5/14/19 4/19/19 4/7/19 5/14/19	2 1 2 Opponent Tulane Houston Wichita St ECU Tulane at Stetson Bethune-C FAU Wichita St USF FAU Con. N 25 2-Outs	6 8 7 Cookman sate	1	Ray Alejo Dallas Beaver Griffin Bernardo Pedro Castellano Ty Crittenberger Anthony George Brandon Hernandez Jay Lyons Ben McCabe Matthew Mika Tyler Osik Gephry Pena Jordan Rathbone Chandler Robertson Adams Torres Ben Rushing Dalton Wingo HITTING LEAD Batting Average Hits RBI	GAME 2 2 100 188 5 5 1 1 2 9 9 15 13 4 4 1 1 6 6 ERS .335, C 6 5 2, Bec 5 2, Bec 5 5 2, Bec 5	3 3 5 1 2 2 1 8 9 1 1 1 3 Sikejo	1	1	15 24 6 1 4 10 1 24 26
* * * * * * * * * * * * * * * * * * *	51. 52. 53. * - Indica CARE Ray Ald Dallas I Griffin Anthor Brando Ben Mc Matthe Tyler O Chandl Adams Dalton BY LO	Osik Wingo Beaver ates leadoff ho ER HOME I ejo Beaver Bernardo by George n Hernandez Cabe w Mika sik er Robertso Torres Wingo CATION Home 24 FUATION Solo 29	51 53 omer RUNS 1R 2R 7 1 10 8 4 1 5 - 1 2 1 0 9 - 4 10 0 1 7 1 Road 29	May 14 May 14 May 16 3R 1 1 0 0 2 3 0 4 Neutra	FAU FAU Houston GS Career 8 19 6 - 5 3 0 1 1 12 2 19 0 1 1 10 10 10 10 10 10 10 10 10 10 10	H R/N 6 1 13 6 4 2 3 2 1 2 0 1 6 6 12 7 1 0 1 5 5	Schuler Carter Bond Last 5/3/19 5/16/19 4/20/19 4/27/19 5/4/19 4/2/19 4/23/19 5/14/19 4/19/19 4/7/19 5/14/19	2 1 2 Opponent Tulane Houston Wichita St ECU Tulane at Stetson Bethune-C FAU Wichita St USF FAU Con. N 25 2-Outs	6 8 7 Cookman sate	1	CAREER MULTI-RBI Ray Alejo Dallas Beaver Griffin Bernardo Pedro Castellano Ty Crittenberger Anthony George Brandon Hernandez Jay Lyons Ben McCabe Matthew Mika Tyler Osik Gephry Pena Jordan Rathbone Chandler Robertson Adams Torres Ben Rushing Dalton Wingo HITTING LEAD Batting Average Hits RBI Runs Scored	GAME 2 100 188 2 9 15 13 4 1 6 ERS 335, C 73, Aleles 51, Mik	3 3 5 1 2 2 1 8 9 1 1 1 3	1	1	15 24 6 1 4 10 1 24 26
2 2 2 2 2 2 2 2 2 2 2 2 2 2 2 2 2 2 2	51. 52. 53. * - Indica CARE Ray Ale Dallas I Griffin I Anthor Brando Ben Mc Matthe Total Adams Dalton BY LO BY SII	Osik Wingo Beaver ates leadoff ho ER HOME I eijo Beaver Bernardo by George n Hernandez Ccabe w Mika sik er Robertso Torres Wingo CATION Home E 24 FUATION Solo 29 NING 10	51 53 omer RUNS 1R 2R 7 1 10 8 4 1 5 - 1 2 1 0 9 - 4 10 n 1 0 1 7 1 Road 29	May 14 May 14 May 16 3R 1 1 0 0 2 3 0 4 Neutra 5	FAU FAU Houston GS Career 8 19 6 - 5 3 0 1 1 12 2 19 0 1 1 10 10 10 10 10 10 10 10 10 10 10	H R/N 6 1 13 6 4 2 3 2 1 2 0 1 6 6 12 7 1 0 1 5 5	Schuler Carter Bond Last 5/3/19 5/16/19 4/20/19 4/27/19 5/4/19 4/2/19 4/23/19 5/14/19 5/14/19 5/14/19 5/14/19 5/14/19 5/14/19	Opponent Tulane Houston Wichita St ECU Tulane at Stetson Bethune-C FAU Wichita St USF FAU Con. N 25	6 8 7	1 1 2 2	CAREER MULTI-RBI Ray Alejo Dallas Beaver Griffin Bernardo Pedro Castellano Ty Crittenberger Anthony George Brandon Hernandez Jay Lyons Ben McCabe Matthew Mika Tyler Osik Gephry Pena Jordan Rathbone Chandler Robertson Adams Torres Ben Rushing Dalton Wingo HITTING LEAD Batting Average Hits RBI Runs Scored Home Runs	GAME 2 2 100 18 5 1 1 2 9 15 13 4 1 6. ERS 335, C 73, Ale 52, Bere 751, Mik 111, Bik 111, Bik	3 3 5 1 2 2 1 8 9 1 1 1 3	1 1 2	3	15 24 6 1 4 10 1 24 26
2 2 2 2 2 2 2 2 2 2 2 2 2 2 2 2 2 2 2	51. 52. 53. * - Indica CARE Ray Ald Dallas I Griffin Anthor Brando Ben Mc Matthe Tyler O Chandl Adams Dalton BY LO	Osik Wingo Beaver ates leadoff ho ER HOME I eijo Beaver Bernardo by George n Hernandez Ccabe w Mika sik er Robertso Torres Wingo CATION Home E 24 FUATION Solo 29 NING 10	51 53 omer RUNS 1R 2R 7 1 10 8 4 1 5 - 1 2 1 0 9 - 4 10 n 1 0 1 7 1 Road 29Run 15	May 14 May 14 May 16 3R 1 1 0 0 2 3 0 4 Neutra 5 3 4	FAU FAU Houston GS Career 8 19 6 - 5 3 0 1 1 12 2 19 0 1 1 10 10 10 10 10 10 10 10 10 10 10	H R/N 6 1 13 6 4 2 3 2 1 2 0 1 6 6 12 7 1 0 1 5 5 6 7 1 0 0 1 5 5	Schuler Carter Bond Last 5/3/19 5/16/19 4/20/19 4/27/19 5/4/19 4/2/19 4/23/19 5/14/19 4/19/19 5/14/19 5/14/19 5/14/19 5/14/19 5/14/19 5/14/19 5/14/19	Opponent Tulane Houston Wichita St ECU Tulane at Stetson Bethune-C FAU Wichita St USF FAU Con. N 25 2-Outs 11 8 9	6 8 7 7 State Stat	10+	Ray Alejo Dallas Beaver Griffin Bernardo Pedro Castellano Ty Crittenberger Anthony George Brandon Hernandez Jay Lyons Ben McCabe Matthew Mika Tyler Osik Gephry Pena Jordan Rathbone Chandler Robertson Adams Torres Ben Rushing Dalton Wingo HITTING LEAD Batting Average Hits RBI Runs Scored Home Runs Walks	GAME 2 100 188 2 9 15 13 4 1 6 ERS 335, C 73, Aleles 51, Mik	3 3 5 1 2 2 1 8 9 1 1 1 3 Sik 1 1 3	1 1 2	3	15 24 6 1 4 10 1 24 26
2 2 2 2 2 2 2 2 2 2 2 2 2 2 2 2 2 2 2	51. 52. 52. 53. * - Indica CARE Ray Ala Dallas I Griffin Anthor Brando Ben Mc Matthe Tyler O Chandl Adams Dalton BY LO BY SIT	Osik Wingo Beaver ates leadoff ho ER HOME I ejo Beaver Bernardo by George n Hernandez Cabe w Mika sik er Robertso Torres Wingo CATION Home F 24 FUATION Solo 2 29 NING 1 10 EAKS	51 51 53 omer RUNS 1R 2R 7 1 10 8 4 1 5 - 1 2 1 0 9 - 4 10 n 1 0 1 7 1	May 14 May 14 May 14 May 16 3R 1 1 0 0 2 3 0 4 Neutra 5 3-Run 5	FAU FAU Houston GS Career 8 19 6 - 5 3 0 1 1 12 2 19 0 1 1 10 10 10 10 10 10 10 10 10 10 10	H R/N 6 1 13 6 4 2 3 2 1 2 0 1 6 6 12 7 1 0 1 5 5 5 am O-Out 24 5 11 ON-BAS	Schuler Carter Bond Last 5/3/19 5/16/19 4/20/19 4/27/19 5/4/19 4/23/19 5/14/19 4/19/19 5/14/19 5/14/19 5/14/19 5/14/19 5/14/19 5/14/19 5/14/19	Opponent Tulane Houston Wichita St ECU Tulane at Stetson Bethune-C FAU Wichita St USF FAU Con. N 25 2-Outs 11 8 9 Current	6 8 7 7 State Stat	10+ 	CAREER MULTI-RBI Ray Alejo Dallas Beaver Griffin Bernardo Pedro Castellano Ty Crittenberger Anthony George Brandon Hernandez Jay Lyons Ben McCabe Matthew Mika Tyler Osik Gephry Pena Jordan Rathbone Chandler Robertson Adams Torres Ben Rushing Dalton Wingo HITTING LEAD Batting Average Hits RBI Runs Scored Home Runs Walks Strikeouts	GAME 2 100 188 5 5 1 1 2 9 9 15 13 4 1 1 6. 6. ERS 335, C R 52, Bec 51, Mile 41, Bec 414,	3 3 5 1 2 2 1 8 9 1 1 1 3 Sik ejo aver aver, ejo	1 1 2	3	15 24 6 1 4 10 1 24 26
	51. 52. 53. * - Indica CARE Dallas I Griffin Anthor Brando Ben Mc Matthe Tyler O Chandl Adams Dalton BY LO BY SIT HIT STR Ray Alej	Osik Wingo Beaver ates leadoff ho ER HOME I alio Beaver Bernardo by George n Hernandez Cabe w Mika sisik er Robertso Torres Wingo CATION Home E 24 FUATION Solo 2 9 NING 1 10 EAKS	51 51 53 omer RUNS 1R 2R 7 1 10 8 4 1 5 - 1 2 1 0 9 - 4 10 n 1 0 1 7 1	May 14 May 14 May 16 3R 1 1 0 0 2 3 0 4 Neutra 5 3 4	FAU FAU Houston GS Career 8 19 6 - 5 3 0 1 1 12 2 19 0 1 1 10 10 10 10 10 10 10 10 10 10 10	H R/N 6 1 13 6 4 2 3 2 1 2 0 1 6 6 12 7 1 0 1 5 5 5 am O-Out 24 5 11 ON-BAS eer 11 Ray Aleje	Schuler Carter Bond Last 5/3/19 5/16/19 4/20/19 4/27/19 5/4/19 4/2/19 4/2/3/19 5/14/19 4/19/19 4/7/19 5/14/19 5/14/19 5/14/19 18 6 7 5 9 E STREAKS	2 1 2 1 2 Opponent Tulane Houston Wichita St ECU Tulane at Stetson Bethune-C FAU Wichita St USF FAU Con. N 25 2-Outs 11 8 9 Current 18	Cookman aate lon-Con. 28 9 2 19 18	10+ - Career	CAREER MULTI-RBI Ray Alejo Dallas Beaver Griffin Bernardo Pedro Castellano Ty Crittenberger Anthony George Brandon Hernandez Jay Lyons Ben McCabe Matthew Mika Tyler Osik Gephry Pena Jordan Rathbone Chandler Robertson Adams Torres Ben Rushing Dalton Wingo HITTING LEAD Batting Average Hits RBI Runs Scored Home Runs Walks Strikeouts	GAME 2 100 188 5 5 1 1 2 9 9 15 13 4 1 6 ERS 3.335, C 75 1, Mik 11, Becc 67, Ale	3 3 5 1 2 2 1 8 9 1 1 1 3 Sik ejo aver aver, ejo	1 1 2	3	15 24 6 1 4 10 1 24 26
2 2 2 2 2 2 2 2 2 2 2 2 2 2 2 2 2 2 2	51. 52. 53. * - Indica CARE Dallas I Griffin Anthor Brando Ben Mc Matthe Tyler O Chandl Adams Dalton BY LO BY SIT HIT STR Ray Alej Griffin B	Osik Wingo Beaver ates leadoff ho ER HOME I ejo Beaver Bernardo by George n Hernandez Cabe w Mika sik er Robertso Torres Wingo CATION Home 24 FUATION Solo 29 NING 1 10 EAKS	51 53 omer RUNS 1R 2R 7 1 10 8 4 1 5 - 1 2 1 0 9 - 4 10 n 1 0 1 7 1 Road 29Run 15 2 3	May 14 May 14 May 14 May 16 3R 1 1 0 0 2 3 0 4 Neutro 5 3 4 rrent 1	FAU FAU Houston GS Career 8 19 6 - 5 3 0 1 1 12 2 19 0 1 10 10 10 10 10 10 10 10 10 10 10 10	F H R/N 6 1 13 6 4 2 3 2 1 2 0 1 6 6 12 7 1 0 1 5 5 5 am O-Out 24 5 11 ON-BAS eer 11 Ray Aleje 4 Dallas Be	Schuler Carter Bond Last 5/3/19 5/16/19 4/20/19 4/27/19 5/4/19 4/23/19 4/23/19 4/7/19 5/14/19 4/7/19 5/14/19 18 6 7 5 E STREAKS Desirer Bond	Opponent Tulane Houston Wichita St ECU Tulane at Stetson Bethune-C FAU Wichita St USF FAU Con. N 25 2-Outs 11 8 9 Current	6 8 7 2 2 8 9 2 19 18 20	10+ - Career 18 20	Ray Alejo Dallas Beaver Griffin Bernardo Pedro Castellano Ty Crittenberger Anthony George Brandon Hernandez Jay Lyons Ben McCabe Matthew Mika Tyler Osik Gephry Pena Jordan Rathbone Chandler Robertson Adams Torres Ben Rushing Dalton Wingo HITTING LEAD Batting Average Hits RBI Runs Scored Home Runs Walks Strikeouts Stolen Bases	GAME 2 2 100 188 5 5 1 1 2 9 9 15 13 4 1 1 6 6 5 2, Bee 5 5 1, Mik 11, Bee 6 6 7, Alele 6 6 7, Alele 2 9, Mik	3 3 3 5 5 1 2 2 1 8 9 1 1 1 3 3 2 2 2 2 2 2 2 2 2 2 2 2 2 2 2	1 1 2	3	15 24 6 1 4 10 1 24 26
2 2 2 2 2 2 2 2 2 2 2 2 2 2 2 2 2 2 2	51. 52. 52. 53. * - Indica CARE Ray Alej Gariffin Anthor Brando Ben Mc Matthe Tyler O Chandl Adams Dalton BY LO BY SIT BY INI Ray Alej Griffin B Dallas B Dallas B Dallas B	Osik Wingo Beaver ates leadoff ho ER HOME I ejo Beaver Bernardo by George n Hernandez Cabe w Mika sik er Robertso Torres Wingo CATION Home 24 FUATION Solo 29 NING 1 10 EAKS	51 53 omer RUNS 1R 2R 7 1 10 8 4 1 5 - 1 2 1 0 9 - 4 10 n 1 0 1 7 1 Road 29Run 15 2 3	May 14 May 14 May 14 May 16 3R 1 1 0 0 2 3 0 4 Neutra 5 3-Run 5	FAU FAU Houston GS Career 8 19 6 - 5 3 0 1 1 12 2 19 0 1 1 10 10 10 10 10 10 10 10 10 10 10	F H R/N 6 1 13 6 4 2 3 2 1 2 0 1 6 6 12 7 1 0 1 5 5 5 am O-Out 24 5 11 ON-BAS eer 11 ON-BAS	Schuler Carter Bond Last 5/3/19 5/16/19 4/20/19 4/27/19 5/4/19 4/23/19 5/14/19 4/19/19 5/14/19 5/14/19 5/14/19 5/14/19 5/14/19 5/14/19	2 1 2 1 2 Opponent Tulane Houston Wichita St ECU Tulane at Stetson Bethune-C FAU Wichita St USF FAU Con. N 25 2-Outs 11 8 9 Current 18	Cookman aate lon-Con. 28 9 2 19 18	10+ - Career	CAREER MULTI-RBI Ray Alejo Dallas Beaver Griffin Bernardo Pedro Castellano Ty Crittenberger Anthony George Brandon Hernandez Jay Lyons Ben McCabe Matthew Mika Tyler Osik Gephry Pena Jordan Rathbone Chandler Robertson Adams Torres Ben Rushing Dalton Wingo HITTING LEAD Batting Average Hits RBI Runs Scored Home Runs Walks Strikeouts	GAME 2 2 100 188 5 5 1 1 2 9 9 15 13 4 1 1 6 6 5 2, Bee 5 5 1, Mik 11, Bee 6 6 7, Alele 6 6 7, Alele 2 9, Mik	3 3 3 5 5 1 2 2 1 8 9 1 1 1 3 3 2 2 2 2 2 2 2 2 2 2 2 2 2 2 2	1 1 2	3	15 24 6 1 4 10 1 24 26
E E E E E E E E E E E E E E E E E E	51. 52. 53. * - Indica CARE Ray Ale Dallas I Griffin Anthor Brando Ben Mc Matthe Tyler O Chandl Adams Dalton BY LO BY SIT HIT STR Ray Alej Griffin B Dallas B Pedro Co	Osik Wingo Beaver ates leadoff ho ER HOME I ejo Beaver Bernardo by George n Hernandez Cabe w Mika sik er Robertso Torres Wingo CATION Home F 24 FUATION Solo 2 29 NING 1 10 EAKS 0 ernardo eever	51 53 omer RUNS 1R 2R 7 1 10 8 4 1 5 - 1 2 1 0 9 - 4 10 n 1 0 1 7 1 Road 29Run 15 2 3 Cu	May 14 May 14 May 14 May 16 3R 1 1 0 0 2 3 0 4 Neutro 5 3 4 rrent 1 2	FAU FAU Houston GS Career 8 19 6 - 5 3 0 1 1 12 2 19 0 1 10 10 10 10 10 10 10 10 10 10 10 10	F H R/N 6 1 13 6 4 2 3 2 1 2 0 1 6 6 12 7 1 0 1 5 5 5 am O-Out 24 5 11 ON-BAS eer 11 ON-BAS eer 11 ON-BAS eer 11 Pedro Ca Ty Critte	Schuler Carter Bond Last 5/3/19 5/16/19 4/20/19 4/27/19 5/4/19 4/23/19 5/14/19 4/7/19 5/14/19 5/14/19 5/14/19 5/14/19 SS 1-Out 18 6 7 5 9 E STREAKS Desired a stellano onberger	Opponent Tulane Houston Wichita St ECU Tulane at Stetson Bethune-C FAU Wichita St USF FAU Con. N 25 2-Outs 11 8 9 Current 18 2	6 8 7 7 State Stat	10+ - Career 18 20 10 3	CAREER MULTI-RBI Ray Alejo Dallas Beaver Griffin Bernardo Pedro Castellano Ty Crittenberger Anthony George Brandon Hernandez Jay Lyons Ben McCabe Matthew Mika Tyler Osik Gephry Pena Jordan Rathbone Chandler Robertson Adams Torres Ben Rushing Dalton Wingo HITTING LEAD Batting Average Hits RBI Runs Scored Home Runs Walks Strikeouts Stolen Bases	GAME 2 2 100 188 5 5 1 1 2 9 9 15 13 4 1 1 6 6 5 2, Bee 5 5 1, Mik 11, Bee 6 6 7, Alele 6 6 7, Alele 2 9, Mik	3 3 3 5 5 1 2 2 1 8 9 1 1 1 3 Osikejo aver ka aver aver, ka aver aver aver, ka aver aver aver, ka aver aver aver aver aver aver aver ave	1 1 2	3	15 24 6 1 4 10 1 24 26
	51. 52. 53. * - Indica CARE Ray Ale Griffin Anthor Brando Ben Mc Matthe Tyler O Chandl Adams Dalton BY LO BY LO BY SIT BY INI BY INI Ray Ale Griffin B Dallas B Pedro C. Ty Critte Anthony	Osik Wingo Beaver ates leadoff ho ER HOME I ejo Beaver Bernardo by George n Hernandez Cabe w Mika sik er Robertso Torres Wingo CATION Home 24 LUATION Solo 2 29 NING 1 10 EAKS 0 ernardo eaver astellano enberger of George	51 53 omer RUNS 1R 2R 7 1 10 8 4 1 5 - 1 2 1 0 9 - 4 10 n 1 0 1 7 1 Road 29	May 14 May 14 May 14 May 16 3R 1 1 0 0 2 3 0 4 Neutra 5 3 4 rrent 1 2	FAU FAU Houston GS Career 8 19 6 - 5 3 0 1 1 12 2 19 0 1 1 10 10 10 10 10 10 10 10 10 10 10	## R/N 6 1 13 6 4 2 3 2 1 2 0 1 6 6 6 12 7 1 0 1 5 5 5 ### ON-BAS Schuler Carter Bond Last 5/3/19 5/16/19 4/20/19 4/27/19 5/4/19 4/23/19 5/14/19 4/19/19 5/14/19 5/14/19 5/14/19 5/14/19 5/14/19 5/14/19 Es 1-Out 18 6 7 5 9 E STREAKS Deaver Pernardo estellano nberger George	2 1 2 1 2 Opponent Tulane Houston Wichita St ECU Tulane at Stetson Bethune-C FAU Wichita St USF FAU Con. N 25 2-Outs 11 8 9 Current 18 2	6 8 7 7 State Stat	10+ - Career 18 20 10 3	Ray Alejo Dallas Beaver Griffin Bernardo Pedro Castellano Ty Crittenberger Anthony George Brandon Hernandez Jay Lyons Ben McCabe Matthew Mika Tyler Osik Gephry Pena Jordan Rathbone Chandler Robertson Adams Torres Ben Rushing Dalton Wingo HITTING LEAD Batting Average Hits RBI Runs Scored Home Runs Walks Strikeouts Stolen Bases	GAME 2 100 188 5 5 1 1 2 9 9 15 13 4 1 1 6 6 ERS 335, C 73, Alelada 67, Alelada 67, Alelada 67, Alelada 18 18 18 18 18 18 18 18 18 18 18 18 18	3 3 3 5 1 2 2 2 1 1 8 9 9 1 1 1 3 3 3 3 3 5 1 1 3 3 3 3 3 3 3 3 3	1 1 2 Mika	3	15 24 6 1 4 10 1 24 26 4 2 11	
5 5 5 5 5 5 5 5 5 5 5 5 5 5 5 5 5 5 5	51. 52. 53. * - Indica CARE Ray Ala Dallas I Griffin Anthor Brando Ben Mc Matthe Tyler O Chandl Adams Dalton BY LO BY SIT BY INI HIT STR Ray Alej Griffin B Dallas B Pedro C Ty Critte Anthony Brandon	Osik Wingo Beaver ates leadoff ho ER HOME I ejo Saeaver Bernardo by George n Hernandez Cabe w Mika sisik er Robertso Torres Wingo CATION Home 24 FUATION Solo 29 NING 1 10 EAKS 0 ernardo eaver astellano enberger y George	51 53 omer RUNS 1R 2R 7 1 10 8 4 1 5 - 1 2 1 0 9 - 4 10 n 1 0 1 7 1 Road 29	May 14 May 14 May 14 May 16 3R 1 1 0 0 2 3 0 4 Neutro 5 3 4 rrent 1 2	FAU FAU Houston GS Career 8 19 6 - 5 3 0 1 1 12 2 19 0 1 1 10 10 10 10 10 10 10 10 10 10 10	H R/N 6 1 13 6 4 2 3 2 1 2 0 1 6 6 12 7 1 0 1 5 5 5 am O-Out 24 5 11 Ray Aleje 4 Dallas Be Griffin B 1 Pedro Ca Ty Critte 6 Anthony 7 Brandon	Schuler Carter Bond Last 5/3/19 5/16/19 4/20/19 4/27/19 5/4/19 4/2/19 4/2/19 5/14/19 4/19/19 5/14/19 5/14/19 5/14/19 5/14/19 5/14/19 5/14/19 5/14/19 6 7 5 9 E STREAKS Deaver ernardo estellano nberger George Hernandez	Opponent Tulane Houston Wichita St ECU Tulane at Stetson Bethune-C FAU Wichita St USF FAU Con. N 25 2-Outs 11 8 9 Current 18 2	6 8 7 7 State Stat	10+ - - Career 18 20 10 3 9 10	Ray Alejo Dallas Beaver Griffin Bernardo Pedro Castellano Ty Crittenberger Anthony George Brandon Hernandez Jay Lyons Ben McCabe Matthew Mika Tyler Osik Gephry Pena Jordan Rathbone Chandler Robertson Adams Torres Ben Rushing Dalton Wingo HITTING LEAD Batting Average Hits RBI Runs Scored Home Runs Walks Strikeouts Stolen Bases	GAME 2 2 100 188 5 5 1 1 2 9 9 15 13 4 1 1 6 6 15 2 9 8 15 5 1, Miki 11, Bec 4 6 6 7, Alei 6 6 7, Alei 6 6 7, Alei 6 6 7, Alei 5 5 1 1 1 1 1 1 1 1 1 1 1 1 1 1 1 1 1	3 3 5 5 1 2 2 1 8 9 1 1 1 3 2 2 3 3 5 5 1 1 3 3 5 5 6 6 6 6 7 7 8 7 8 7 8 7 8 7 8 7 8 7 8 7	1 1 2 Mike	3	15 24 6 1 4 10 1 24 26 4 2 11
<u> </u>	51. 52. 53. * - Indica CARE Dallas I Griffin Anthor Brando Ben Mc Matthe Tyler O Chandl Adams Dalton BY LO BY SIT Ray Alei Griffin B Dallas B Pedro C Ty Critte Anthony Brandon Jay Lyo Lyo Brandon Lyo By	Osik Wingo Beaver Betrardo Beaver Bernardo Beaver Beave	51 53 omer RUNS 1R 2R 7 1 10 8 4 1 5 - 1 2 1 0 9 - 4 10 n 1 0 1 7 1 Road 29Run 15 2 3 Cu	May 14 May 14 May 14 May 16 3R 1 1 0 0 2 3 0 4 Neutro 5 3 4 rrent 1 2	FAU FAU Houston GS Career 8 19 6 - 5 3 0 1 1 12 2 19 0 1 10 10 10 10 10 10 10 10 10 10 10 10	F. H. R/N 6 1 13 6 4 2 3 2 1 2 0 1 6 6 12 7 1 0 1 5 5 5 11 ON-BAS eer 11 Pedro Ca Ty Critte 6 Anthony 7 Brandon 2 Jay Lyon 2 Jay Lyon 2 Jay Lyon 2 Jay Lyon	Schuler Carter Bond Last 5/3/19 5/16/19 4/20/19 4/27/19 5/4/19 4/23/19 5/14/19 4/7/19 5/14/19 5/14/19 Scholar Parado Stellano Inberger George Hernandez S	Opponent Tulane Houston Wichita St ECU Tulane at Stetson Bethune-C FAU Wichita St USF FAU Con. N 25 2-Outs 11 8 9 Current 18 2	6 8 7 7 State Stat	10+ - Career 18 20 10 3	Ray Alejo Dallas Beaver Griffin Bernardo Pedro Castellano Ty Crittenberger Anthony George Brandon Hernandez Jay Lyons Ben McCabe Matthew Mika Tyler Osik Gephry Pena Jordan Rathbone Chandler Robertson Adams Torres Ben Rushing Dalton Wingo HITTING LEAD Batting Average Hits RBI Runs Scored Home Runs Walks Strikeouts Stolen Bases	GAME 2 100 188 5 1 2 9 15 13 4 1 6 ERS .335, C C 75, Mik 11, Becc 67, Ale 29, Mik INGS	3 3 5 5 1 2 2 1 8 9 3 3 Sosik ejo caver ca ver, ejo ca 6 6 11 11 11 11 11 11 11 11 11 11 11 11	1 1 2 Mika	3	15 24 6 1 4 10 1 24 26 4 2 11
5 5 5 5 5 5 5 5 5 5 5 5 5 5 5 5 5 5 5	51. 52. 53. * - Indica CARE Ray Ale Griffin Anthor Brando Ben Mc Matthe Tyler O Chandl Adams Dalton BY LO BY LO BY INI HIT STR Ray Ale Griffin B Dallas B Pedro C. Ty Critte Anthony Brandon Jay Lyor Matthew	Osik Wingo Beaver ates leadoff ho ER HOME I ejo Beaver Bernardo by George n Hernandez Cabe w Mika sik er Robertso Torres Wingo CATION Home F 24 LUATION Solo 2 29 NING 1 10 EAKS 0 ernardo eaver astellano enberger George Hernandez bs r Mika	51 51 53 omer RUNS 1R 2R 7 1 10 8 4 1 5 - 1 2 1 0 9 - 4 10 n 1 0 1 7 1 Road 29	May 14 May 14 May 14 May 16 3R 1 1 0 0 2 3 0 4 Neutra 5 3 4 rrent 1 2 1 5	FAU FAU Houston GS Career 8 19 6 - 5 3 0 1 1 12 2 19 0 1 1 10 10 10 10 10 10 10 10 10 10 10	## R/N 6	Schuler Carter Bond Last 5/3/19 5/16/19 4/20/19 4/27/19 5/4/19 4/23/19 5/14/19 4/19/19 5/14/19 5/14/19 5/14/19 5/14/19 5/14/19 SE 1-Out 18 6 7 5 9 E STREAKS Deaver Pernardo Particular of the proper of the prop	2 1 2 1 2 Opponent Tulane Houston Wichita St ECU Tulane at Stetson Bethune-C FAU Wichita St USF FAU Con. N 25 2-Outs 11 8 9 Current 18 2 7 1 18	6 8 7 7 State Stat	10+ - Career 18 20 10 3 9 10 3 18	Ray Alejo Dallas Beaver Griffin Bernardo Pedro Castellano Ty Crittenberger Anthony George Brandon Hernandez Jay Lyons Ben McCabe Matthew Mika Tyler Osik Gephry Pena Jordan Rathbone Chandler Robertson Adams Torres Ben Rushing Dalton Wingo HITTING LEAD Batting Average Hits RBI Runs Scored HITTING RANK Walks Strikeouts Stolen Bases	GAME 2 100 188 5 1 1 2 9 9 15 13 4 1 1 6 6 ERS 73, Alela 677, Alela 677, Alela 29, Mik 111, Bec 129, Mik 111, Bec 135 5 272 29 36 4 36 36 36 36	3 3 3 5 5 1 2 2 1 8 9 9 1 1 3 3 Sosik ejo aver ca ver ver ca ver ver ver ca ver ver ver ver ver ver ver ver ver ver	1 1 2 Miko	3	15 24 6 1 4 10 1 24 26 4 2 11
	51. 52. 53. * - Indica CARE Dallas I Griffin Anthor Brando Ben Mc Matthe Tyler O Chandl Adams Dalton BY LO BY SIT Ray Alei Griffin B Dallas B Pedro C Ty Critte Anthony Brandon Jay Lyo Lyo Brandon Lyo By	Osik Wingo Beaver ates leadoff ho ER HOME I jo Seaver Bernardo by George n Hernandez Cabe w Mika sisik er Robertso Torres Wingo CATION Home 1 1 10 EAKS O ernardo eaver astellano enberger of George i Hernandez ss y Mika Labe	51 53 omer RUNS 1R 2R 7 1 10 8 4 1 5 - 1 2 1 0 9 9 - 4 10 0 1 7 1 Road 29Run 15 2 3	May 14 May 14 May 14 May 16 3R 1 1 0 0 2 3 0 4 Neutro 5 3 4 rrent 1 2	FAU FAU Houston GS Career 8 19 6 - 5 3 0 1 1 12 2 19 0 1 10 10 10 10 10 10 10 10 10 10 10 10	## R/N 6 1 13 6 4 2 3 2 1 2 0 1 6 6 12 7 1 0 1 5 5 5 ON-BAS	Schuler Carter Bond	Opponent Tulane Houston Wichita St ECU Tulane at Stetson Bethune-C FAU Wichita St USF FAU Con. N 25 2-Outs 11 8 9 Current 18 2	6 8 7 7 State Stat	10+ - Career 18 20 10 3	Ray Alejo Dallas Beaver Griffin Bernardo Pedro Castellano Ty Crittenberger Anthony George Brandon Hernandez Jay Lyons Ben McCabe Matthew Mika Tyler Osik Gephry Pena Jordan Rathbone Chandler Robertson Adams Torres Ben Rushing Dalton Wingo HITTING LEAD Batting Average Hits RBI Runs Scored Home Runs Walks Strikeouts Stolen Bases HITTING RANK Walks Strikeouts Stolen Bases HITTING RANK RII RUNS Scored Home Runs RUNS Scored Home RUNS RUNS Scored Hits RBI RUNS Scored RUNS Scored RUNS Scored RUNS Scored RUNS Scored	GAME 2 100 188 5 5 1 1 2 9 9 15 13 4 1 1 6. ERS 335, C 51, Mik 11, Bec 441, Bec 67, Alel 41, Bec 67, Ale	3 3 5 5 5 1 2 2 1 8 8 9 1 1 1 3 3 Sosik ejo aver ca aver, ejo ca 1 1 1 1 1 1 1 1 1 1 1 1 1 1 1 1 1 1	1 1 2 1 Mika	3	15 24 6 1 4 10 1 24 26 4 2 11
\$ 5 5 5 5 5 5 5 5 5 5 5 5 5 5 5 5 5 5 5	51. 52. 53. * - Indica CARE Bay Ala Dallas I Griffin Anthor Brando Ben Mc Matthe Tyler O Chandl Adams Dalton BY LO BY INI BY INI BY INI BY INI BY LO BY L	Osik Wingo Beaver Betaver Bernardo Beaver	51 53 omer RUNS 1R 2R 7 1 10 8 4 1 5 - 1 2 1 0 9 9 - 4 10 0 1 7 1 Road 29Run 15 2 3	May 14 May 14 May 14 May 16 3R 1 1 0 0 2 3 0 4 Neutro 3-Run 5 3 4 rrent 1 2 1 5 1	FAU FAU Houston GS Career 8 19 6 - 5 3 0 1 1 12 2 19 0 1 1 10 10 10 10 10 10 10 10 10 10 10	## R/N 6 1 13 6 4 2 3 2 1 2 0 1 6 6 12 7 1 0 1 5 5 5 ### ON-BAS eer 11 ON-BAS eer 11 ON-BAS eer 11 ON-BAS 8 Griffin B 1 Pedro Ca Ty Critte 6 Anthony 7 Brandon 2 Jay Lyon 13 Matthew 4 Ben McC	Schuler Carter Bond	2 1 2 1 2 Opponent Tulane Houston Wichita St ECU Tulane at Stetson Bethune-C FAU Wichita St USF FAU Con. N 25 2-Outs 11 8 9 Current 18 2	6 8 7 7 State Stat	10+ - Career 18 20 10 3 18 6	Ray Alejo Dallas Beaver Griffin Bernardo Pedro Castellano Ty Crittenberger Anthony George Brandon Hernandez Jay Lyons Ben McCabe Matthew Mika Tyler Osik Gephry Pena Jordan Rathbone Chandler Robertson Adams Torres Ben Rushing Dalton Wingo HITTING LEAD Batting Average Hits RBI Runs Scored Home Runs Walks Strikeouts Stolen Bases Walks Batting Average Hits Strikeouts Stolen Bases	GAME 2 100 188 5 1 1 2 9 9 15 13 4 1 6 ERS 335, C 73, Aleke 52, Beech 67, Aleke 52, Mik lings to the first stat 5272 998 36 36 9 9	3 3 5 5 5 1 2 2 1 8 9 9 3 3 Sosik 1 1 1 3 3 Sosik Sosi	1 1 2 Mika	3	15 24 6 1 4 10 1 24 26 4 2 11
	51. 52. 53. * - Indica CARE Bay Ala Dallas I Griffin Anthor Brando Ben Mc Matthe Tyler O Chandl Adams Dalton BY LO BY INI BY	Osik Wingo Beaver ates leadoff ho ER HOME I ejo Seaver Bernardo by George n Hernandez Cabe w Mika sisik er Robertso Torres Wingo CATION Home F 24 FUATION Solo 2 9 NING 1 10 EAKS 0 ernardo eaver astellano enberger of George n Hernandez ss v Mika	51 53 omer RUNS 1R 2R 7 1 10 8 4 1 5 - 1 2 1 0 9 9 - 4 10 0 1 7 1 Road 29Run 15 2 3	May 14 May 14 May 14 May 16 3R 1 1 0 0 2 3 0 4 Neutro 3-Run 5 3 4 rrent 1 2 1 5 1 8	FAU FAU Houston GS Career 8 19 6 - 5 3 0 1 1 12 2 19 0 1 1 10 10 10 10 10 10 10 10 10 10 10	## R/N 6 1 13 6 4 2 3 2 1 2 0 1 6 6 12 7 1 0 1 5 5 5 ### ON-BAS	Last 5/3/19 5/16/19 4/20/19 4/27/19 5/4/19 4/2/19 4/2/19 5/14/19 4/19/19 4/19/19 4/19/19 5/14/19 5	2 1 2 1 2 Opponent Tulane Houston Wichita St ECU Tulane at Stetson Bethune-C FAU Wichita St USF FAU Con. N 25 2-Outs 11 8 9 Current 18 2 7 1 18 1 10 1	6 8 7 7 State Cookman 28 5 9 2 19 18 20 10 3 18 6 24 3 4	10+ - - Career 18 20 10 3 18 6 24 3 4	Ray Alejo Dallas Beaver Griffin Bernardo Pedro Castellano Ty Crittenberger Anthony George Brandon Hernandez Jay Lyons Ben McCabe Matthew Mika Tyler Osik Gephry Pena Jordan Rathbone Chandler Robertson Adams Torres Ben Rushing Dalton Wingo HITTING LEAD Batting Average Hits RBI Runs Scored Home Runs Walks Strikeouts Stolen Bases Pouble Plays EARLE MULTI-RBI ROBERT MOLTI-RBI ROBERT MULTI-RBI ROBE	GAME 2 100 188 29 15 13 4 1 1 6 6 ERS 335, C A. Berrer Correct Cor	3 3 5 5 5 1 2 2 1 8 8 9 1 1 1 3 3 Sosik ejo aver ca aver, ejo ca 1 1 1 1 1 1 1 1 1 1 1 1 1 1 1 1 1 1	1 1 2 Mike	3	15 24 6 1 4 10 1 24 26 4 2 11
	51. 52. 53. * - Indica CARE Dallas I Gariffin Anthor Brando Ben Mc Matthe Tyler O Chandl Adams Dalton BY LO BY SIT Ray Alej Griffin B Dallas B Pedro C. Ty Critte Anthony Brandon Jay Lyor Matthew Ben Mc Tyler O S Gephry Jordan F Chandle	Osik Wingo Beaver Betaver Bernardo Beaver Beav	51 53 omer RUNS 1R 2R 7 1 10 8 4 1 5 - 1 2 1 0 9 9 - 4 10 0 1 7 1 Road 29Run 15 2 3	May 14 May 14 May 14 May 16 3R 1 1 0 0 2 3 0 4 Neutro 3-Run 5 3 4 rrent 1 2 1 5 1	FAU FAU Houston GS Career 8 19 6 - 5 3 0 1 1 12 2 19 0 1 1 10 10 10 10 10 10 10 10 10 10 10	F H R/N 6 1 13 6 4 2 3 2 1 2 0 1 6 6 12 7 1 0 1 5 5 5 am O-Out 24 5 11 ON-BAS eer 11 ON-BAS er 11 ON-BAS er 11 ON-BAS 6 Griffin B 1 Pedro Ca Ty Critte 6 Anthony 7 Jay Lyon 13 Matthew 4 Ben McC 9 Tyler Osi 1 Gephry F 3 Jordan R 7 Chandlei	Schuler Carter Bond	2 1 2 1 2 Opponent Tulane Houston Wichita St ECU Tulane at Stetson Bethune-C FAU Wichita St USF FAU Con. N 25 2-Outs 11 8 9 Current 18 2 7 1 18 1 10	6 8 7 7 State Stat	10+ - Career 18 20 10 3 9 10 3 18 6 24 3	Ray Alejo Dallas Beaver Griffin Bernardo Pedro Castellano Ty Crittenberger Anthony George Brandon Hernandez Jay Lyons Ben McCabe Matthew Mika Tyler Osik Gephry Pena Jordan Rathbone Chandler Robertson Adams Torres Ben Rushing Dalton Wingo HITTING LEAD Batting Average Hits RBI Runs Scored Home Runs Walks Strikeouts Stolen Bases Walks Batting Average Hits Strikeouts Stolen Bases	GAME 2 100 188 29 15 13 4 1 1 6 6 ERS 335, C A. Berrer Correct Cor	3 3 5 5 5 1 2 1 8 9 9 1 1 1 3 3 Sosik ejo caver caver, cjo ca 1 1 1 1 1 1 1 1 1 1 1 1 1 1 1 1 1 1	1 1 2 Mike	3	15 24 6 1 4 10 1 24 26 4 2 11
	51. 52. 53. * - Indica CARE Bay Ale Griffin Anthor Brando Ben Mc Matthe Tyler O Chandl Adams Dallas B BY INI HIT STR Ray Ale Griffin B Dallas B Pedro C. Ty Critte Anthony Brandon Jay Lyor Matthew Ben Mc Gephry Jordan F Chandle Ben Rus Ben Rus Ben Rus Ben Rus	Osik Wingo Beaver ates leadoff ho ER HOME I ejo Seaver Bernardo by George n Hernandez Cabe w Mika sik er Robertso Torres Wingo CATION Home F 24 FUATION Solo 2 29 NING 1 10 EAKS 0 o ernardo eaver astellano einberger of George n Hernandez six o Mika Solo 2 Ningo Torres	51 53 omer RUNS 1R 2R 7 1 10 8 4 1 5 - 1 2 1 0 9 9 - 4 10 0 1 7 1 Road 29Run 15 2 3	May 14 May 14 May 14 May 16 3R 1 1 0 0 2 3 0 4 Neutro 3-Run 5 3 4 rrent 1 2 1 5 1 8	FAU FAU Houston GS Career 8 19 6 - 5 3 0 1 1 12 2 19 0 1 1 10 10 10 10 10 10 10 10 10 10 10	## R/N 6	Schuler Carter Bond	2 1 2 1 2 1 2 Opponent Tulane Houston Wichita St ECU Tulane at Stetson Bethune-C FAU Wichita St USF FAU Con. N 25 2-Outs 11 8 9 Current 18 2 7 1 18 1 10 1 3	6 8 7 7 State Stat	10+ - Career 18 20 10 3 18 6 24 4 12	Ray Alejo Dallas Beaver Griffin Bernardo Pedro Castellano Ty Crittenberger Anthony George Brandon Hernandez Jay Lyons Ben McCabe Matthew Mika Tyler Osik Gephry Pena Jordan Rathbone Chandler Robertson Adams Torres Ben Rushing Dalton Wingo HITTING LEAD Batting Average Hits RBI Runs Scored Home Runs Walks Strikeouts Stolen Bases Walks Batting Average Hits RBI RUNS Scored Home Runs Stolen Bases S	GAME 2 100 188 29 15 13 4 1 1 6 6 ERS 335, C A. Berrer Correct Cor	3 3 5 5 5 1 2 1 8 9 9 1 1 1 3 3 Sosik ejo caver caver, cjo ca 1 1 1 1 1 1 1 1 1 1 1 1 1 1 1 1 1 1	1 1 2 Mike	3	15 24 6 1 4 10 1 24 26 4 2 11
	51. 52. 53. * - Indica CARE Bay Ala Dallas I Griffin Anthor Brando Ben Mc Matthe Tyler O Chandl Adams Dalton By LO By INI HIT STR By INI HIT STR By Lyor Matthe Ben Mc Gephry	Osik Wingo Beaver ates leadoff ho ER HOME I ejo Beaver Bernardo by George n Hernandez Cabe w Mika sik er Robertso Torres Wingo CATION Home F 24 FUATION Solo 2 29 NING 1 10 EAKS o ernardo eaver astellano enberger (George n Hernandez six y Mika sathbone r Robertson hing forres	51 53 omer RUNS 1R 2R 7 1 10 8 4 1 5 - 1 2 1 0 9 9 - 4 10 0 1 7 1 Road 29Run 15 2 3	May 14 May 14 May 14 May 16 3R 1 1 0 0 2 3 0 4 Neutro 3-Run 5 3 4 rrent 1 2 1 5 1 8	FAU FAU Houston GS Career 8 19 6 - 5 3 0 1 1 12 2 19 0 1 1 10 10 10 10 10 10 10 10 10 10 10	## R/N 6	Last 5/3/19 5/16/19 4/20/19 4/27/19 5/4/19 4/2/19 4/2/19 5/14/19 4/19/19 4/19/19 5/14/19 5	2 1 2 1 2 Opponent Tulane Houston Wichita St ECU Tulane at Stetson Bethune-C FAU Wichita St USF FAU Con. N 25 2-Outs 11 8 9 Current 18 2 7 1 18 1 10 13 3	6 8 7 7 State Stat	10+ - Career 18 20 10 3 18 6 24 3 4 12	Ray Alejo Dallas Beaver Griffin Bernardo Pedro Castellano Ty Crittenberger Anthony George Brandon Hernandez Jay Lyons Ben McCabe Matthew Mika Tyler Osik Gephry Pena Jordan Rathbone Chandler Robertson Adams Torres Ben Rushing Dalton Wingo HITTING LEAD Batting Average Hits RBI Runs Scored Home Runs Walks Strikeouts Stolen Bases HITTING RANK Walks Strikeouts Stolen Bases HITTING RANK Stolen Bases Hits Runs Scored Home Runs Stolen Bases Fielding Percentage	GAME 2 100 188 29 15 13 4 1 1 6 6 ERS 335, C A. Berrer Correct Cor	3 3 5 5 5 1 2 1 8 9 9 1 1 1 3 3 Sosik ejo caver caver, cjo ca 1 1 1 1 1 1 1 1 1 1 1 1 1 1 1 1 1 1	1 1 2 Mike	3	15 24 6 1 4 10 1 24 26 4 2 11
	51. 52. 53. * - Indica CARE Bay Ale Griffin Anthor Brando Ben Mc Matthe Tyler O Chandl Adams Dallas B BY INI HIT STR Ray Ale Griffin B Dallas B Pedro C. Ty Critte Anthony Brandon Jay Lyor Matthew Ben Mc Gephry Jordan F Chandle Ben Rus Ben Rus Ben Rus Ben Rus	Osik Wingo Beaver Beaver Bernardo Beaver Beaver Beaver Beaver Bernardo Beaver Beaver Beaver Bernardo Beaver B	51 53 omer RUNS 1R 2R 7 1 10 8 4 1 5 - 1 2 1 0 9 9 - 4 10 0 1 7 1 Road 29Run 15 2 3	May 14 May 14 May 14 May 16 3R 1 1 0 0 2 3 0 4 Neutro 3-Run 5 3 4 rrent 1 2 1 5 1 8	FAU FAU Houston GS Career 8 19 6 - 5 3 0 1 1 12 2 19 0 1 1 10 10 10 10 10 10 10 10 10 10 10	## R/N 6	Last 5/3/19 5/16/19 4/20/19 4/27/19 5/4/19 4/2/19 4/2/19 5/14/19 4/19/19 4/19/19 5/14/19 5	2 1 2 1 2 Opponent Tulane Houston Wichita St ECU Tulane at Stetson Bethune-C FAU Wichita St USF FAU Con. N 25 2-Outs 11 8 9 Current 18 2 7 1 18 1 10 1 3 3 7	6 8 7 7 State Stat	10+ - Career 18 20 10 3 18 6 24 4 12	Ray Alejo Dallas Beaver Griffin Bernardo Pedro Castellano Ty Crittenberger Anthony George Brandon Hernandez Jay Lyons Ben McCabe Matthew Mika Tyler Osik Gephry Pena Jordan Rathbone Chandler Robertson Adams Torres Ben Rushing Dalton Wingo HITTING LEAD Batting Average Hits RBI Runs Scored Home Runs Walks Strikeouts Stolen Bases Walks Batting Average Hits RBI RUNS Scored Home Runs Stolen Bases S	GAME 2 100 188 29 15 13 4 1 1 6 6 ERS 335, C A. Berrer Correct Cor	3 3 5 5 5 1 2 1 8 9 9 1 1 1 3 3 Sosik ejo caver caver, cjo ca 1 1 1 1 1 1 1 1 1 1 1 1 1 1 1 1 1 1	1 1 2 Mike	3	15 24 6 1 4 10 1 24 26 4 2 11









LOIS OCI DASLI				1		
TEAM GAME HI	GHS			I <u>INDIVIDUAL</u>	GAME HIGHS	
Batting				Batting		
At bats:		- vs Houston (May 18, 2019)		At bats:	6 - (13 times)	
Runs scored:		at Cincinnati (Apr 12, 2019)		Runs scored:	3 - (9 times)	
Hits:		- vs Houston (May 18, 2019)		Hits:	4 - Alejo, Ray vs VCU (Mar 15, 2019)	
RBIs:		- at Cincinnati (Apr 12, 2019) - at FAU (May 14, 2019)		I	 4 - Wingo, Dalton at FAU (May 14, 2019) 4 - Beaver, Dallas vs Houston (May 18, 2019) 	
Doubles:		- at Stetson (Apr 02, 2019)		RBIs:	6 - Wingo, Dalton at FAU (May 14, 2019)	
Triples:		- vs North Florida (Mar 27, 2019	9)	Doubles:	2 - Mika, Matthew vs VCU (Mar 15, 2019)	
Home runs:		- at FAU (May 14, 2019)	,	1	2 - Alejo, Ray at ECU (Mar 24, 2019)	
Total bases:		- at FAU (May 14, 2019)		I	 George, Anthony at Wichita State (Apr 18, 201 	L9)
Walks:		- vs Ball State (Mar 06, 2019)		Triples:	1 - (9 times)	
Strikeouts:		- at ECU (Mar 22, 2019)	,)	Home runs:	3 - Wingo, Dalton at FAU (May 14, 2019)	
Sac hits:		- at Wichita State (Apr 20, 2019 - (7 times)	')	Total bases: Walks:	13 - Wingo, Dalton at FAU (May 14, 2019) 3 - (9 times)	
Sac flies:		- (5 times)		Strikeouts:	4 - (4 times)	
Stolen bases:		- vs Siena (Feb 15, 2019)		Sac hits:	1 - (34 times)	
		at Wichita State (Apr 18, 2019	P)	Sac flies:	1 - (22 times)	
Hit by pitch:	•	at Cincinnati (Apr 12, 2019)		Stolen bases:	3 - Mika, Matthew vs Siena (Feb 15, 2019)	
Caught stealing:	-	- vs Ball State (Mar 06, 2019)		I I Da lee ee baala .	3 - Mika, Matthew at Wichita State (Apr 18, 2019))
Runners LOB: Hit into DP:		- at Cincinnati (Apr 12, 2019) - vs Yale (Mar 12, 2019)		Hit by pitch:Caught stealing:	3 - McCabe, Ben at Cincinnati (Apr 12, 2019) 1 - (23 times)	
HIL IIILO DF.		- vs Tale (Mar 12, 2019) - vs Bethune-Cookman (May 07	2010)	Runners LOB:	6 - (4 times)	
	3	- V3 Bethone-Cookman (Way 07	, 2017)	I ROTHICTS LOD.	0 - (4 times)	
Fielding				Fielding		
Putouts:		vs Ball State (Mar 06, 2019)		Putouts:	15 - Beaver, Dallas vs Siena (Feb 16, 2019)	
Assists:		- vs Ball State (Mar 06, 2019)		1	15 - Beaver, Dallas at Florida State (Mar 19, 2019)	
Errors:		- (5 times)		Assists:	6 - Hernandez, Brandon vs Jacksonville (Mar 03, 2	2019)
Passed balls:	-	 vs Ball State (Mar 06, 2019) at ECU (Mar 24, 2019) 		I .	6 - Hernandez, Brandon vs UConn (Mar 30, 2019) 6 - Hernandez, Brandon vs Bethune-Cookman (Ma	
DPs turned:	_	 at ECO (Mar 24, 2019) vs Jacksonville (Mar 01, 2019) 		2019)	- nemanaez, pranaon vs bethune-cookman (Ma	ay 07,
D. J. COLLICO.		- vs North Florida (Mar 27, 2019)		Errors:	2 - Mika, Matthew vs AUBURN (Feb 23, 2019)	
		- at Tulane (May 04, 2019)	,	I	 Hernandez, Brandon vs Jacksonville (Mar 01, 2 	2019)
		, ,		I .	 Mika, Matthew at North Florida (Apr 30, 2019) 	
Pitching		B #80 - 40 - 51 - 51		Passed balls:	2 - McCabe, Ben vs Ball State (Mar 06, 2019)	
Innings pitched:		- vs Ball State (Mar 06, 2019)		I .	2 - George, Anthony at ECU (Mar 24, 2019)	
Runs allowed:		 vs AUBURN (Feb 24, 2019) at ECU (Mar 22, 2019) 		Ditabina		
Earned runs:		- vs AUBURN (Feb 24, 2019)		Pitching Innings pitched:	9.0 - Schuermann, Grant vs UConn (Mar 29, 2019)	
Walks allowed:		- vs Houston (May 18, 2019)		Runs allowed:	10 - Williams, Chris at ECU (Mar 22, 2019)	
Strikeouts:		- vs Siena (Feb 16, 2019)		Earned runs:	8 - Schuermann, Grant at Wichita State (Apr 18, 2	019)
	15	 at Florida State (Mar 19, 2019)	I .	8 - Williams, Chris vs Memphis (Apr 27, 2019)	,
Hits allowed:		- vs Memphis (Apr 27, 2019)		I .	8 - Williams, Chris at FAU (May 14, 2019)	
Doubles allowed:		- (5 times)		Walks allowed:	5 - Holloway, Trevor vs Siena (Feb 16, 2019)	
Triples allowed: Homers allowed:	_	- at Tulane (May 03, 2019) - at Miami (May 08, 2019)		I	 5 - Whitehead, Jaylyn vs AUBURN (Feb 24, 2019) 5 - Spicer, Jordan at Jacksonville (Apr 09, 2019) 	
Wild pitches:		- vs Yale (Mar 12, 2019)		Strikeouts:	9 - Spicer, Jordan at Tulane (May 05, 2019)	
Triid piteries.		- vs Memphis (Apr 26, 2019)		Hits allowed:	12 - Williams, Chris vs Memphis (Apr 27, 2019)	
Hit batters:		- at Florida (Feb 27, 2019)		I mis anomou.	12 - Schuermann, Grant at Tulane (May 03, 2019)	
	3	- vs Penn State (Mar 10, 2019)		Doubles allowed		.9)
				Triples allowed:	2 - Schuermann, Grant at Tulane (May 03, 2019)	
				Homers allowed		
				Wild pitches: Hit batters:	2 - Spicer, Jordan vs Yale (Mar 12, 2019) 2 - (5 times)	
				i ilit butters.	z = (5 times)	
				1		
				•		
RECORD BY PO	SITION SI		SECOND DASE.		LEFT FIELD. DECIONATED HITTED.	
PITCHER: Schuermann, Grant	13 (7-6)	CATCHER: Beaver, Dallas 21 (12-9)	SECOND BASE: O) Mika, Matthew	51 (32-19)	LEFT FIELD: DESIGNATED HITTER: Robertson, Chandler 27 (16-11) Robertson, Chandler 19	(12-7)
Spicer, Jordan	11 (9-2)			31 (32-17)	Osik, Tyler 14 (11–3) George, Anthony 11	(8-3)
Williams, Chris	11 (6-5)				Castellano, Pedro 9 (5-4) McCabe, Ben 6	(3-3)
Whitehead, Jaylyn	8 (5-3)	Rathbone, Jordan 2 (2-0) Bernardo, Griffin		Rathbone, Jordan 1 (0-1) Bernardo, Griffin 5	(3-2)
Holloway, Trevor	6 (4-2)		Beaver, Dallas	10 (5-5)	Beaver, Dallas 4	(4-0)
Hunsicker, Zack	1 (0-1)		Torres, Adams		CENTER FIELD: Lyons, Jay 3	(2-1)
Cheshareck, Tom	1 (1-0)			y 8 (7-1)	Alejo, Ray 51 (32–19) Osik, Tyler 1	(0-1) (0-1)
		Beaver, Dallas 16 (11-5 Lyons, Jay 5 (4-1) L) Shortstop:		Castellano, Pedro 1 RIGHT FIELD: Schuermann, Grant 1	(0-1)
		Lyons, say 5 (4-1	Hernandez, Brar	ndon 47 (29-18)	Wingo, Dalton 51 (32-19)	(0-1)
			Torres, Adams	4 (3-1)	<u> </u>	
RECORD BY BA	TTING OP	DED		, ,		
LEADOFF:	IIIII OR	CLEANUP:	6TH SPOT:		7TH SPOT: 8TH SPOT:	
Alejo, Ray	48 (30-18)	Beaver, Dallas 25 (14-11		15 (9-6)	George, Anthony 9 (5-4) Hernandez, Brandon 12	(8-4)
Mika, Matthew	4 (2-2)	Wingo, Dalton 10 (7-3			McCabe, Ben 8 (5-3) McCabe, Ben 12	(9-3)
Robertson, Chandle	r 1 (1-0)	Mika, Matthew 8 (5-3) George, Anthon	y 8 (5-3)	Bernardo, Griffin 6 (5-1) Robertson, Chandler 7	(5-2)
George, Anthony	1 (1-0)	Osik, Tyler 7 (5-2) Bernardo, Griffir	7 (4-3)	Robertson, Chandler 6 (2-4) Bernardo, Griffin 7	(2-5)
0110 0007		Bernardo, Griffin 3 (2-1			Hernandez, Brandon 5 (3-2) Torres, Adams 5	(4-1)
2ND SPOT:	21 (12.0)	Alejo, Ray 1 (1-0		4 (2-2)	Castellano, Pedro 4 (1-3) Castellano, Pedro 4	(2-2)
Osik, Tyler Beaver, Dallas	21 (12-9) 20 (13-7)	5TH SPOT:	Mika, Matthew Osik, Tyler	2 (1-1) 1 (1-0)	Wingo, Dalton 4 (3-1) George, Anthony 3 Torres, Adams 4 (3-1) Wingo, Dalton 2	(2-1) (1-1)
Mika, Matthew	7 (5-2)	Wingo, Dalton 23 (14-9		1 (1-0)	Rathbone, Jordan 3 (2-1) Lyons, Jay 1	(1-1)
Robertson, Chandle	(')	George, Anthony 9 (5-4			Mika, Matthew 3 (3-0) Schuermann, Grant 1	(0-1)
Alejo, Ray	1 (1-0)	Bernardo, Griffin 5 (4-1		1 (1-0)	Lyons, Jay 2 (2-0)	(/
	. ,	Robertson, Chandler 4 (2-2) ·	, ,	9TH SPOT:	
3RD SPOT:	00 /	Beaver, Dallas 3 (2-1			Hernandez, Brandon 24	(15-9)
Mika, Matthew	28 (16-12)	Osik, Tyler 3 (1-2			Robertson, Chandler 18	(10-8)
Osik, Tyler Beaver, Dallas	16 (11-5) 6 (5-1)	Hernandez, Brandon 3 (2-1 Mika, Matthew 2 (2-0			George, Anthony 6 Torres, Adams 3	(5-1) (2-1)
Alejo, Ray	4 (2-2)	Castellano, Pedro 1 (1-0			McCabe, Ben 2	(2-1)
mojo, nay	→ (∠-∠)	Lyons, Jay 1 (1-0			Bernardo, Griffin 1	(0-1)
		_, 55, 5,	,		Domaido, Omilli	(3 1)









UCF Baseball Team Game-by-Game for UCF (as of May 19, 2019) Batting (All games)

Date	Opponent	ab	r	h	rbi	2b	3b	hr	tb	bb	ibb	sb	CS	hbp	sac	sf	gdp	k	po	а	е	lob	ava
Feb 15	SIENA	34	3	8	2	2	0	1	13	2	0	7	0	0	1	0	0	7	27	6	3	8	.235
Feb 16	SIENA	37	5	13	5	3	Ö	1	19	4	Ö	2	0	Ö	Ö	ő	Õ	11	27	8	1	12	.296
Feb 17	SIENA	29	7	10	7	Õ	Õ	Ó	10	7	Õ	1	Õ	Ŏ	2	1	Õ	7	27	12	Ò	8	.310
Feb 19	STETSON	35	10	11	9	1	Ö	1	15	6	Ö	Ö	Õ	1	1	Ö	Ô	13	27	9	1	9	.311
Feb 22	AUBURN	32	1	5	1	1	Ŏ	Ó	6	4	Õ	Ŏ	Õ	i	ò	Õ	Õ	10	27	6	2	9	.281
Feb 23	AUBURN	33	6	9	5	2	Õ	0	11	2	Õ	1	Õ	Ö	Õ	1	Õ	9	27	10	2	6	.280
Feb 24	AUBURN	36	9	11	8	1	Õ	4	24	3	Õ	2	Õ	2	1	Ò	2	3	27	7	1	6	.284
Feb 27	at Florida	41	12	14	7	4	Ö	1	21	3	Õ	5	1	2	Ö	Ö	0	12	27	9	Ö	7	.292
Mar 01	JACKSONVILLE	29	5	5	4	Ö	Ŏ	Ó	5	6	Ŏ	2	1	0	Ŏ	2	Õ	10	27	14	3	5	.281
Mar 02	JACKSONVILLE	27	3	4	3	Ŏ	Ö	Ö	4	4	Ö	1	2	1	Ŏ	0	Õ	10	27	10	1	5	.270
Mar 03	JACKSONVILLE	33	6	12	5	2	Ŏ	Ŏ	14	3	Ŏ	1	1	Ö	2	Ŏ	ĭ	8	27	11	Ó	8	.279
Mar 06	BALL STATE	40	9	11	7	4	Ō	Ō	15	14	2	2	3	Ō	1	2	1	16	39	16	2	11	.278
Mar 08	PENN STATE	29	2	3	1	Ó	Ŏ	Õ	3	4	0	0	1	ĭ	Ó	0	Ò	10	27	7	0	5	.267
Mar 09	PENN STATE	29	5	8	5	1	1	2	17	4	Ō	Ō	0	2	1	Ō	1	10	27	5	Ō	7	.267
Mar 10	PENN STATE	34	5	9	5	1	Ó	0	10	2	Õ	1	Õ	3	Ó	Õ	Ò	5	27	9	2	7	.267
Mar 12	YALE	33	7	13	7	2	1	1	20	4	1	3	0	3	1	1	3	4	27	5	0	11	.275
Mar 13	YALE	32	8	10	7	3	0	0	13	7	1	5	Ō	2	Ó	2	Ō	15	27	11	Õ	11	.277
Mar 15	VCU	39	10	16	10	3	1	3	30	5	0	2	1	2	1	0	0	4	27	6	Ō	13	.286
Mar 16	VCU	32	3	7	2	Õ	Ó	1	10	2	Õ	4	1	0	1	Ō	Ō	6	27	8	2	5	.282
Mar 17	VCU	34	8	11	8	3	Ō	1	17	4	Ō	2	1	2	Ó	1	Ō	5	27	7	1	9	.284
Mar 19	at Florida State	37	9	10	8	4	0	0	14	0	0	1	0	1	0	1	1	10	27	5	1	3	.284
*Mar 22	at ECU	41	8	14	7	2	0	3	25	4	0	1	1	0	0	0	0	17	24	10	1	10	.287
*Mar 23	at ECU	29	4	4	4	0	0	0	4	3	0	0	0	3	1	2	0	6	24	9	2	7	.281
*Mar 24	at ECU	33	5	9	5	3	0	2	18	5	0	1	0	0	2	0	1	7	24	5	1	8	.281
Mar 27	NORTH FLORIDA	32	5	11	5	0	2	2	21	6	0	3	1	0	0	0	1	4	27	10	0	9	.283
*Mar 29	UCONN	27	2	5	1	2	0	0	7	4	0	0	0	0	1	0	0	8	27	9	1	6	.280
*Mar 30	UCONN	37	1	6	1	1	0	0	7	3	0	2	0	1	2	0	1	11	33	13	0	9	.275
*Mar 31	UCONN	23	0	3	0	1	0	0	4	2	0	0	0	2	0	0	0	4	21	7	1	6	.272
Apr 02	at Stetson	37	13	12	10	5	0	1	20	9	0	1	0	3	1	1	0	14	27	7	1	11	.274
*Apr 05	SOUTH FLORIDA	32	4	8	4	4	0	1	15	5	0	0	0	0	0	0	1	4	27	7	0	9	.273
*Apr 06	SOUTH FLORIDA	30	5	9	5	1	1	0	12	4	0	1	1	0	2	0	1	5	27	8	0	7	.274
*Apr 07	SOUTH FLORIDA	32	3	7	3	2	0	1	12	2	0	0	0	0	1	0	1	8	27	11	3	5	.272
Apr 09	at Jacksonville	37	8	11	7	3	0	2	20	3	0	0	0	0	1	0	0	9	27	12	0	6	.273
*Apr 12	at Cincinnati	37	15	14	13	3	0	1	20	11	0	1	0	6	0	0	1	7	24	13	0	15	.277
*Apr 13	at Cincinnati	30	3	4	2	1	0	1	8	4	0	0	0	1	1	0	1	13	24	9	0	6	.273
*Apr 13	at Cincinnati	31	6	6	4	2	1	0	10	9	0	2	0	0	2	0	1	8	26	7	0	9	.271
Apr 16	FAU	33	3	5	2	3	0	0	8	4	0	3	0	1	0	0	0	10	27	12	1	8	.268
*Apr 18	at Wichita State	35	6	10	4	4	0	1	17	7	0	7	1	4	0	0	1	10	24	10	1	13	.268
*Apr 19	at Wichita State	35	11	9	11	0	0	3	18	10	0	1	0	1	0	1	0	9	27	11	2	9	.268
*Apr 20	at Wichita State	34	4	8	4	3	0	3	20	2	0	1	1	2	1	0	0	17	24	6	1	8	.267
Apr 23	BETHUNE-COOKMAN	36	5	11	5	0	0	1	14	7	1	3	0	2	0	1	1	9	30	11	1	13	.268
*Apr 26	MEMPHIS	36	12	13	11	2	1	2	23	7	0	3	1	2	1	0	0	9	27	5	1	10	.270
*Apr 27	MEMPHIS	39	7	12	6	1	1	1	18	6	0	2	0	0	1	0	0	8	27	8	2	12	.271
*Apr 28	MEMPHIS	33	7	9	5	1	0	0	10	6	0	2	1	2	1	1	0	7	27	6	1	10	.271
Apr 30	at North Florida	43	9	12	8	3	0	1	18	5	0	1	0	2	2	1	0	9	33	8	3	11	.272
*May 03	at Tulane	31	2	5	2	0	0	2	11	1	0	0	0	0	0	0	1	12	24	8	0	3	.269
*May 04	at Tulane	33	4	8	4	1	0	2	15	3	0	0	0	0	1	0	1	8	27	10	1	6	.269
*May 05	at Tulane	37	5	11	5	4	0	0	15	5	0	4	1	1	0	0	0	14	27	8	1	11	.269
May 07	BETHUNE-COOKMAN	30	6	8	5	1_	0	0	9	7	0	2	0	1	0	0	3	2	27	14	2	8	.269
May 08	at Miami	34	8	9	6	4	0	1	16	2	1	0	1	2	0	1	0	7	27	8	1	4	.269
May 14	at FAU	43	13	15	13	3	0	5	33	2	0	0	0	1	0	0	0	6	27	5	0	6	.271
*May 17	HOUSTON	31	0	7	0	2	0	0	9	7	0	2	0	0	1	0	2	9	27	7	1	12	.271
*May 16	HOUSTON	30	8	6	7	0	0	1	9	4	1	3	0	0	0	2	0	7	27	9	0	4	.269
*May 18	HOUSTON	45	11	17	11	4	0	0	21	6	2	0	2	1	0	1	0	6	33	11	3	11	.272
Totals		1831	336	498	296	103	9	53	778	255	9	88	23	61	34	22	27	469	1460	475	54	447	.272









UCF Baseball Team Game-by-Game for UCF (as of May 19, 2019) Pitching (All games)

Date	Opponent	ip	h	r	er	bb	SO	2b	3b	hr	qw	bk	hbp	dp	ibb	score	w-l	SV	era
Feb 15	SIENA	9.0	4	2	2	2	14	0	0	1	0	0	1	<u> </u>	0	3-2	1-0	0	2.00
Feb 16	SIENA	9.0	5	1	0	7	15	1	0	Ó	0	0	Ó	0	1	5-1	2-0	0	1.00
Feb 17	SIENA	9.0	5	1	1	7	12	Ó	ő	ŏ	1	ő	ŏ	2	Ó	7-1	3-0	Õ	1.00
Feb 19	STETSON	9.0	4	2	2	4	11	0	0	1	Ó	1	1	2	0	10-2	4-0	0	1.25
Feb 22	AUBURN	9.0	5	4	3	5	5	2	0	1	0	Ó	Ó	0	1	1-4	4-1	0	1.60
Feb 23	AUBURN	9.0	5	1	0	5	9	1	0	Ó	0	1	2	2	1	6-1	5-1	0	1.33
Feb 24	AUBURN	9.0	15	13	13	9	10	2	1	3	2	Ó	2	2	1	9-13	5-2	0	3.00
Feb 27	at Florida	9.0	9	9	9	7	11	1	- 1	1	0	0	3	0	0	12-9	6-2	1	3.75
Mar 01	JACKSONVILLE	9.0	12	8	3	3	4	1	Ó	Ó	0	0	0	3	1	5-8	6-3	1	3.67
Mar 02	JACKSONVILLE	9.0	3	0	0	3	11	0	0	0	0	0	0	2	0	3-0	7-3	2	3.30
Mar 03		9.0	3	4	4	5	14	0	0	1	0	0	1	0	0	6-4	8-3	3	3.36
	JACKSONVILLE		13	8	-	8	12		0	•	1	0	1	0	0	9-8	9-3	3	
Mar 06	BALL STATE	13.0 9.0			5 5			2	-	0	0	-	•	0	-	9-0 2-5	9-3 9-4	3	3.38
Mar 08	PENN STATE		13	5 3		3	12	4	0	-	1	0	2 1	1	0	2-3 5-3	10-4	-	3.50
Mar 09	PENN STATE	9.0	7		3		13	-	-	0		7	•	•	-			4	3.46
Mar 10	PENN STATE	9.0	13	11	9	6	9	0	0	3	1	1	3	0	0	5-11	10-5	4	3.82
Mar 12	YALE	9.0	7	5	5	4	6	1	0	0	3	0	1	0	0	7-5	11-5	5	3.89
Mar 13	YALE	9.0	7	1	1	1	10	3	0	0	0	0	1	0	0	8-1	12-5	5	3.73
Mar 15	VCU	9.0	14	9	8	2	14	1	0	2	0	0	0	1	0	10-9	13-5	6	3.96
Mar 16	VCU	9.0	10	4	1	1	8	2	1	0	0	0	1	0	0	3-4	13-6	6	3.81
Mar 17	VCU	9.0	9	2	2	0	11	0	0	0	1	1	2	0	0	8-2	14-6	6	3.72
Mar 19	at Florida State	9.0	11	7	5	10	15	0	0	0	0	2	2	1	0	9-7	15-6	7	3.78
*Mar 22	at ECU	8.0	13	13	10	2	5	4	1	1	2	0	1	0	0	8-13	15-7	7	4.07
*Mar 23	at ECU	8.0	10	7	7	2	3	1	0	1	0	0	0	1	0	4-7	15-8	7	4.22
*Mar 24	at ECU	8.0	11	6	6	5	7	1	1	2	1	0	0	1	0	5-6	15-9	7	4.31
Mar 27	NORTH FLORIDA	9.0	6	0	0	4	7	0	0	0	0	0	0	3	0	5-0	16-9	7	4.14
*Mar 29	UCONN	9.0	4	1	1	1	4	0	0	1	0	0	0	1	0	2-1	17-9	7	4.02
*Mar 30	UCONN	11.0	.7	3	3	2	5	2	0	0	1	0	1	0	1	1-3	17-10	7	3.95
*Mar 31	UCONN	7.0	16	10	9	6	7	4	1	2	1	0	0	0	0	0-10	17-11	7	4.16
Apr 02	at Stetson	9.0	5	4	3	8	10	1	0	0	0	0	2	1	0	13-4	18-11	7	4.12
*Apr 05	SOUTH FLORIDA	9.0	6	1	1	2	6	2	0	0	1	0	0	1	0	4-1	19-11	8	4.02
*Apr 06	SOUTH FLORIDA	9.0	5	0	0	3	11	0	0	0	0	0	0	0	0	5-0	20-11	8	3.89
*Apr 07	SOUTH FLORIDA	9.0	7	6	3	4	5	0	0	1	0	0	2	1	0	3-6	20-12	8	3.86
Apr 09	at Jacksonville	9.0	6	2	2	8	7	1	0	0	0	0	1	1	1	8-2	21-12	8	3.81
*Apr 12	at Cincinnati	8.0	2	0	0	1	7	0	0	0	0	0	0	0	0	15-0	22-12	8	3.71
*Apr 13	at Cincinnati	8.0	11	8	8	3	6	1	0	0	0	1	2	1	1	3-8	22-13	8	3.84
*Apr 13	at Cincinnati	8.2	8	7	6	6	11	2	0	1	2	0	0	0	0	6-7	22-14	8	3.90
Apr 16	FAU	9.0	7	5	5	5	6	0	1	1	1	0	2	0	0	3-5	22-15	8	3.93
*Apr 18	at Wichita State	8.0	14	8	8	2	4	2	0	0	0	0	1	1	0	6-8	22-16	8	4.05
*Apr 19	at Wichita State	9.0	9	3	1	1	7	1	0	0	0	0	0	2	1	11-3	23-16	9	3.98
*Apr 20	at Wichita State	8.0	10	6	5	5	6	4	0	0	0	1	1	0	1	4-6	23-17	9	4.01
Apr 23	BETHUNE-COOKMAN	10.0	7	4	2	9	6	1	0	0	0	0	1	1	1	5-4	24-17	9	3.95
*Apr 26	MEMPHIS	9.0	11	11	8	8	9	1	0	2	3	0	1	0	0	12-11	25-17	10	4.05
*Apr 27	MEMPHIS	9.0	18	12	12	4	9	2	0	1	0	0	0	1	3	7-12	25-18	10	4.23
*Apr 28	MEMPHIS	9.0	10	6	5	3	9	2	0	0	1	0	0	1	2	7-6	26-18	10	4.25
Apr 30	at North Florida	11.0	10	7	4	5	5	1	0	0	0	0	0	2	0	9-7	27-18	10	4.23
*May 03	at Tulane	8.0	12	6	6	1	2	3	2	2	0	0	0	0	1	2-6	27-19	10	4.27
*May 04	at Tulane	9.0	8	2	2	2	8	1	0	1	1	0	0	3	0	4-2	28-19	11	4.23
*May 05	at Tulane	9.0	8	2	2	4	11	3	1	0	0	0	2	2	0	5-2	29-19	12	4.18
May 07	BETHUNE-COOKMAN	9.0	6	5	0	2	5	0	0	0	2	0	0	0	0	6-5	30-19	13	4.09
May 08	at Miami	9.0	10	7	7	4	8	0	0	4	2	0	0	1	0	8-7	31-19	14	4.15
May 14	at FAU	9.0	17	10	10	2	10	2	0	1	1	0	1	0	0	13-10	32-19	15	4.27
*May 17	HOUSTON	9.0	6	2	0	7	9	0	0	1	1	0	1	1	2	0-2	32-20	15	4.18
*May 16	HOUSTON	9.0	6	0	0	2	8	1	0	0	0	0	0	2	0	8-0	33-20	15	4.11
*May 18	HOUSTON	11.0	14	10	8	12	9	4	0	0	0	0	1	0	5	11-10	34-20	15	4.16
Totals		486.2	474	274	225	230	458	70	10	35	30	8	44	44	24	336-274	34-20	15	4.16







UCF Baseball Overall Statistics for UCF (as of May 19, 2019) (All games Sorted by Batting avg)

Record: 34-20 Home: 23-12 Away: 11-8 American: 11-13

Player	avg	gp-gs	ab	r	h	2b	3b	hr	rbi	tb	slg%	bb	hp	so	gdp	ob%	sf	sh	sb-att	ро	а	е	fld%
Osik, Tyler	.335	48-48	188	42	63	11	0	10	40	104	.553	22	4	48	3	.414	1	1	9-11	238	18	0	1.000
Mika, Matthew	.320	54-54	197	51	63	16	1	6	33	99	.503	41	7	30	1	.446	4	0	29-35	121	110	8	.967
Beaver, Dallas	.320	54-54	194	41	62	12	0	12	52	110	.567	40	10	60	4	.453	3	0	3-4	301	38	8	.977
Alejo, Ray	.311	54-54	235	44	73	18	4	7	27	120	.511	18	6	67	2	.373	1	3	15-20	141	3	1	.993
Wingo, Dalton	.281	54-54	203	33	57	9	2	7	41	91	.448	24	5	49	4	.368	2	4	7-9	107	1	1	.991
Robertson, Chandler	.278	52-49	169	24	47	8	0	1	20	58	.343	24	5	33	6	.378	3	5	6-8	69	2	0	1.000
McCabe, Ben	.242	35-23	91	16	22	8	1	1	13	35	.385	9	6	34	0	.343	2	3	2-2	149	13	1	.994
George, Anthony	.216	37-36	125	16	27	6	0	3	14	42	.336	19	4	23	2	.336	1	2	1-1	109	28	2	.986
Bernardo, Griffin	.214	33-29	98	18	21	5	0	3	10	35	.357	16	4	44	1	.345	1	0	2-2	11	25	10	.783
Hernandez, Brandon	.211	50-50	166	32	35	9	1	2	24	52	.313	24	2	28	3	.314	2	8	9-13	73	131	13	.940
Lyons, Jay	.225	20-8	40	3	9	0	0	0	5	9	.225	5	1	12	1	.319	1	0	1-1	44	1	0	1.000
Torres, Adams	.192	26-13	52	4	10	0	0	1	9	13	.250	7	1	15	0	.295	1	4	1-1	14	24	2	.950
Rathbone, Jordan	.190	11-3	21	4	4	0	0	0	1	4	.190	2	2	9	0	.320	0	0	0-1	29	3	0	1.000
Castellano, Pedro	.098	21-10	41	3	4	1	0	0	6	5	.122	3	2	13	0	.196	0	2	1-1	17	4	0	1.000
Pena, Gephry	.091	29-0	11	5	1	0	0	0	1	1	.091	1	2	4	0	.286	0	2	2-2	11	0	1	.917
Schuermann, Grant	.000	1-1	0	0	0	0	0	0	0	0	.000	0	0	0	0	.000	0	0	0-0	5	13	1	.947
Totals	.272	54	1831	336	498	103	9	53	296	778	.425	255	61	469	27	.375	22	34	88-111	1460	475	54	.973
Opponents	.257	54	1845	274	474	70	10	35	250	669	.363	230	44	458	37	.349	24	29	46-64	1420	431	77	.960

LOB - Team (447), Opp (438). DPs turned - Team (44), Opp (34). IBB - Team (9), Wingo, D. 3, Osik, T. 2, McCabe, B. 2, Alejo, R. 1, Robertson, C 1, Opp (24). Picked off - Alejo, R. 5, Mika, M. 3, Wingo, D. 2, Castellano P 1, Lyons, J. 1, Beaver, D. 1, Hernandez, B 1, Torres, A. 1.

(All games Sorted by Earned run avg)

Player	era	w-l	app gs	cg	sho	sv	ip	h	r	er	bb	so	2b	3b	hr I	b/avg	wp	hp	bk s	fa s	sha
Spicer, Jordan	3.33	2-0	13 12	0	0/1	0	54.0	44	23	20	34	41	3	0	2	.229	4	10	0	2	4
Schuermann, Grant	3.57	6-5	14 14	1	0/2	0	85.2	77	39	34	20	51	15	3	8	.242	1	1	0	2	4
Williams, Chris	5.86	6-4	12 11	0	0/2	0	66.0	87	48	43	10	64	11	0	3	.316	3	4	1	3	3
Holloway, Trevor	2.03	2-0	6 6	0	0/0	0	26.2	17	6	6	15	29	1	0	2	.183	0	3	3	0	1
Kemp, Kyle	2.28	0-0	21 0	0	0/0	4	27.2	13	8	7	19	35	1	1	2	.138	4	5	0	1	0
Helsel, Zack	2.45	0-0	3 0	0	0/0	0	3.2	0	1	1	3	6	0	0	0	.000	1	1	0	0	0
Hakanson, Jeffrey	3.38	1-0	22 0	0	0/2	6	26.2	16	11	10	15	52	1	0	4	.172	1	3	0	1	0
Westberg, Garrett	3.61	2-5	28 0	0	0/1	3	42.1	32	20	17	26	54	7	1	5	.215	4	1	1	8	3
Ferrer, Luis	4.71	2-0	21 0	0	0/2	1	28.2	36	21	15	17	22	5	1	1	.308	1	1	0	2	4
Sinclair, Jack	4.84	4-3	24 0	0	0/1	1	35.1	53	26	19	24	36	7	2	1	.353	3	5	2	1	4
Hunsicker, Zack	4.85	3-1	20 1	0	0/0	0	29.2	31	19	16	10	14	6	0	1	.277	1	3	0	3	1
Whitehead, Jaylyn	4.86	5-2	20 9	0	0/1	0	46.1	50	37	25	21	35	10	2	4	.270	5	4	1	1	4
Litchfield, David	5.40	1-0	3 0	0	0/0	0	3.1	2	2	2	4	5	1	0	0	.182	0	0	0	0	0
Silvagnoli, Liam	6.75	0-0	9 0	0	0/1	0	8.0	13	7	6	3	11	2	0	2	.361	1	0	0	0	1
Saltonstall, Ryan	9.00	0-0	1 0	0	0/0	0	1.0	2	1	1	2	0	0	0	0	.400	0	0	0	0	0
Cheshareck, Tom	16.20	0-0	3 1	0	0/0	0	1.2	1	5	3	7	3	0	0	0	.200	1	3	0	0	0
Totals	4.16	34-20	54 54	1	5/5	15	486.2	474	274	225	230	458	70	10	35	.257	30	44	8	24	29
Opponents	5.44	20-34	54 54	0	2/2	11	473.1	498	336	286	255	469	103	9	53	.272	44	61	9	22	34

PB - Team (9), Beaver, D. 4, George, A. 3, McCabe, B. 2, Opp (7). Pickoffs - Team (8), Sinclair, J. 3, Schuermann G 2, Williams, C. 1, Beaver, D. 1, Whitehead, J 1, Opp (15). SBA/ATT - Beaver, D. (23-27), George, A. (13-22), McCabe, B. (9-13), Spicer, J. (10-12), Sinclair, J. (8-8), Kemp, K. (6-7), Williams, C. (4-7), Hakanson, J. (5-6), Holloway, T. (3-6), Schuermann G (4-5), Westberg, G. (4-4), Hunsicker, Z (1-4), Whitehead, J (0-2), Cheshareck T (0-1), Ferrer, L. (1-1), Silvagnoli L (0-1), Rathbone, J. (1-1).









UCF Baseball Conference statistics for UCF (as of May 19, 2019) (American games only Sorted by Batting avg)

Record: 11-13 Home: 7-5 Away: 4-8 American: 11-13

Player	avg	gp-gs	ab	r	h	2b	3b	hr	rbi	tb	slg%	bb	hp	so :	gdp	ob%	sf	sh	sb-att	ро	а	e	fld%
Mika, Matthew	.321	24-24	84	24	27	5	0	4	12	44	.524	21	7	17	0	.491	0	0	12-16	50	48	2	.980
Beaver, Dallas	.295	24-24	88	22	26	4	0	6	18	48	.545	19	3	31	1	.436	0	0	2-2	90	19	6	.948
Wingo, Dalton	.290	24-24	93	15	27	6	2	2	15	43	.462	10	2	17	3	.371	0	2	2-3	51	0	1	.981
Alejo, Ray	.269	24-24	104	17	28	10	0	3	8	47	.452	8	1	35	1	.325	1	1	5-7	72	2	1	.987
Robertson, Chandler	.261	22-22	69	9	18	3	0	1	11	24	.348	14	3	13	4	.398	2	3	1-1	47	1	0	1.000
George, Anthony	.253	23-22	75	9	19	5	0	2	11	30	.400	13	1	13	1	.367	1	2	1-1	80	21	1	.990
Osik, Tyler	.253	20-20	75	10	19	4	0	2	11	29	.387	9	1	22	1	.341	0	0	2-3	102	6	0	1.000
Hernandez, Brandon	.241	23-23	79	12	19	5	1	1	16	29	.367	9	0	14	1	.315	1	4	4-5	34	56	3	.968
Lyons, Jay	.240	10-5	25	2	6	0	0	0	3	6	.240	3	0	7	1	.321	0	0	0-0	25	0	0	1.000
Torres, Adams	.200	14-8	30	3	6	0	0	1	4	9	.300	4	0	7	0	.294	0	3	1-1	10	10	2	.909
McCabe, Ben	.167	17-11	42	5	7	2	1	0	6	11	.262	6	5	19	0	.327	2	2	2-2	47	3	1	.980
Bernardo, Griffin	.095	9-7	21	2	2	0	0	2	3	8	.381	3	2	12	0	.269	0	0	0-0	1	5	3	.667
Castellano, Pedro	.000	8-1	11	0	0	0	0	0	0	0	.000	0	0	5	0	.000	0	1	0-0	3	4	0	1.000
Pena, Gephry	.000	8-0	4	1	0	0	0	0	1	0	.000	0	0	1	0	.000	0	0	1-1	4	0	0	1.000
Rathbone, Jordan	.000	3-0	1	2	0	0	0	0	0	0	.000	1	1	1	0	.667	0	0	0-0	2	0	0	1.000
Schuermann, Grant	.000	1-1	0	0	0	0	0	0	0	0	.000	0	0	0	0	.000	0	0	0-0	3	7	0	1.000
Totals	.255	24	801	133	204	44	4	24	119	328	.409	120	26	214	13	.367	7	18	33-42	629	207	23	.973
Opponents	.278	24	814	130	226	41	6	16	119	327	.402	88	13	168	15	.353	12	14	22-29	633	172	27	.968

LOB - Team (206), Opp (182). DPs turned - Team (19), Opp (17). IBB - Team (3), McCabe, B. 2, Wingo, D. 1, Opp (17). Picked off - Mika, M. 2, Wingo, D. 2, Alejo, R. 1.

(American games only Sorted by Earned run avg)

Player	era	w-l	app gs	сg	sho	sv	ip	h	r	er	bb	so	2b	3b	hr I	b/avg	wp	hp	bk s	fa s	sha
Schuermann, Grant	4.36	5-3	8 8	1	0/2	0	53.2	49	26	26	13	29	9	2	6	.244	1	0	0	1	2
Williams, Chris	5.57	3-3	7 7	0	0/1	0	42.0	52	30	26	6	37	7	0	2	.310	1	3	1	3	3
Litchfield, David	0.00	1-0	2 0	0	0/0	0	2.0	1	0	0	2	1	1	0	0	.167	0	0	0	0	0
Hakanson, Jeffrey	1.74	0-0	8 0	0	0/0	1	10.1	7	3	2	6	17	0	0	1	.194	1	0	0	1	0
Spicer, Jordan	2.00	0-0	3 3	0	0/0	0	18.0	14	5	4	6	19	1	0	0	.219	1	3	0	1	1
Westberg, Garrett	2.25	0-4	10 0	0	0/1	1	20.0	15	7	5	13	22	5	1	2	.208	3	0	1	2	2
Kemp, Kyle	3.00	0-0	8 0	0	0/0	2	12.0	8	4	4	9	11	1	1	1	.190	2	3	0	1	0
Ferrer, Luis	3.45	1-0	11 0	0	0/2	1	15.2	17	8	6	9	12	1	1	0	.283	1	0	0	1	3
Sinclair, Jack	7.59	0-0	7 0	0	0/0	0	10.2	21	11	9	6	7	4	0	0	.429	0	1	0	1	1
Hunsicker, Zack	8.74	0-1	9 1	0	0/0	0	11.1	17	14	11	7	3	5	0	1	.354	1	1	0	1	1
Whitehead, Jaylyn	9.00	1-2	7 4	0	0/0	0	13.0	20	17	13	10	9	6	1	1	.333	3	2	0	0	1
Silvagnoli, Liam	40.50	0-0	1 0	0	0/0	0	0.2	4	3	3	0	1	0	0	2	.667	0	0	0	0	0
Holloway, Trevor	54.00	0-0	1 1	0	0/0	0	0.1	1	2	2	1	0	1	0	0	.500	0	0	0	0	0
Totals	4.76	11-13	24 24	1	3/3	5	209.2	226	130	111	88	168	41	6	16	.278	14	13	2	12	14
Opponents	5.16	13-11	24 24	0	2/2	7	211.0	204	133	121	120	214	44	4	24	.255	23	26	5	7	18

PB - Team (3), George, A. 2, Beaver, D. 1, Opp (1). Pickoffs - Team (3), Sinclair, J. 1, Williams, C. 1, Beaver, D. 1, Opp (5). SBA/ATT - George, A. (10-17), Williams, C. (3-6), Beaver, D. (6-6), McCabe, B. (6-6), Hakanson, J. (4-5), Sinclair, J. (4-4), Kemp, K. (2-3), Westberg, G. (3-3), Schuermann G (3-3), Spicer, J. (2-2), Hunsicker, Z (0-1), Ferrer, L. (1-1), Whitehead, J (0-1).









TV/RADIO ROSTER



David Litchfield rSo. • RHP



Ray Alejo rJr. • OF



Tyler Osik rSr. • OF/INF



Jay Lyons Fr. • RHP



Adams Torres So. • INF



Brandon Hernandez Sr. • INF



Anthony George rJr. • C




Griffin Bernardo So. • INF



Jack Sinclair So. • RHP



Jordan Spicer Sr. • RHP



Matthew Mika Sr. • INF



Trevor Holloway Jr. • RHP



Zack Helsel rJr. • RHP



Kyle Kemp rSr. • RHP



Joe Sheridan Jr. • LHP



Jaylyn Whitehead rJr. • LHP



Luis Ferrer rSr. • LHP



Chandler Robertson Sr. • OF




Garrett Westberg Sr. • RHP



Chris Williams rSr. • RHP



Tom Cheshareck rJr. • RHP



Ryan Saltonstall Jr. • LHP



Pedro Castellano Jr. • INF



Jeff Hakanson So. • RHP



Gephry Pena



Ben Rushing Fr. • UTL




Zack Hunsicker Fr. • RHP



Jordan Rathbone rJr. • UTL



Dalton Wingo So. • OF



Nolan Lepkoske Fr. • RHP



Grant Scheurmann rSr. • RHP



Dallas Beaver Jr. • C/INF



Connor Allen rFr. • INF



Ben McCabe



Ty Crittenberger Fr. • OF



Liam Silvagnoli Jr. • RHP



Peter Amalbert Manager (Video)



Kevin Cardaci Manager



Peter Amalbert Manager





Greg Lovelady Head Coach 2nd mound visit



Ryan Klosterman Assistant (Infield, Hitting) 3rd base



Nick Otte Assistant (Pitching) 1st mound visit



Ted Tom Assitant (Outfield, Running) Director of Operations 1st base



Drew Roberts



Sam Wichael Athletic Trainer



Jeremy Fradin



Bryan Hill



