

**Director, Strategic Communications:** Daniel Forcella | Cell: (207) 650-6790 | Email: dforcella@athletics.ucf.edu **Assistant Director, Strategic Communications:** Kelly Cartner | Cell: (248) 978-5201 | Email: kcartner@athletics.ucf.edu

#### **GAME INFORMATION**

| Date         | Monday, Oct. 29 |
|--------------|-----------------|
| Time         | 7 p.m. ET       |
| Site         | Orlando, Fla.   |
| Stadium      | CFE Arena       |
| Capacity     | 10,000          |
| TV           |                 |
| Play-by-Play |                 |
| Analyst      |                 |
| Radio        |                 |
| Play-by-Play |                 |
| Analyst      |                 |
| Twitter      | @UCF_MBB        |
| Hashtag      | #ChargeOn       |

#### SCHEDULE/RESULTS

| 36    | HEDULE/RESULTS                |                |            |
|-------|-------------------------------|----------------|------------|
| 029   | Flagler&                      |                | 7 p.m.     |
| N6    | Rider                         | ESPN3          | 6:30 p.m.  |
| N11   | FAU                           | ESPN3          | 3 p.m.     |
| N15   | vs. Cal State Fullerton#      | ESPN3          | 1:30 p.m.  |
| N16   | vs. TBD#                      | TBD            | TBD        |
| N18   | vs. TBD#                      | TBD            | TBD        |
| N24   | Northern Kentucky             | ESPN3          | 6 p.m.     |
| N29   | Alabama                       | ESPNU          | 7 p.m.     |
| D2    | at Missouri                   | ESPNU          | 3 p.m.     |
| D8    | Grambling                     | ESPN3          | 1 p.m.     |
| D11   | Georgia Southern              | ESPN3          | 7 p.m.     |
| D16   | Stetson                       | ESPN3          | 3 p.m.     |
| D21   | Illinois State                | ESPN3          | 7 p.m.     |
| J2    | Temple*                       | <b>ESPNews</b> | 7 p.m.     |
| J5    | at UConn*                     | <b>ESPNews</b> | 12 p.m.    |
| J13   | ECU*                          | ESPNU          | 4 p.m.     |
| J16   | at Wichita State*             | CBSSN          | 10 p.m.    |
| J19   | Tulsa*                        | ESPNU          | 12 p.m.    |
| J23   | at Tulane*                    | ESPN3          | 8 p.m.     |
| J27   | at Memphis*                   | CBSSN          | 4 p.m.     |
| J31   | UConn*                        | ESPN2/U        | 9 p.m.     |
| F7    | Houston*                      | CBSSN          | 7 p.m.     |
| F10   | at SMU*                       | <b>ESPNews</b> | 2 p.m.     |
| F13   | S. Florida*                   | <b>ESPNews</b> | 7 p.m.     |
| F16   | Memphis*                      | ESPN2/U        | 6 p.m.     |
| F21   | at Cincinnati*                | ESPN/2         | 7 p.m.     |
| F24   | SMU*                          | CBSSN          | 12 p.m.    |
| F27   | at S. Florida*                | ESPN3          | 7 p.m.     |
| M2    | at Houston*                   | ESPN/2/U       | 4 p.m.     |
| M7    | Cincinnati*                   | ESPN/2         | 7 p.m.     |
| M9    | at Temple*                    | ESPN2/Ne       | ews 4 p.m. |
| M14   | AAC First Round%              | TBD            | TBD        |
| M15   | AAC Quarterfinals%            | TBD            | TBD        |
| M16   | AAC Semifinals%               | TBD            | TBD        |
| M17   | AAC Finals%                   | TBD            | TBD        |
| * Ame | rican Athletic Conference con | test           |            |

- \* American Athletic Conference contest
- & Exhibition contest
- # Myrtle Beach Invitational
- % American Athletic Conference Tournament All times Eastern



#### UCF KNIGHTS (0-0)

Head Coach: Johnny Dawkins (Duke, 1986) Record at UCF: 43-25 (3rd Season) Overall Record: 199-140 (11th Season)



### FLAGLER SAINTS (0-0)

Head Coach: Chad Warner (Georgia, 1998) Record at Flagler: 9-17 (2nd Season) Overall Record: 165-108 (10th Season)

## **UCFACTS**

#### SETTING THE SCENE

- The UCF men's basketball team is in year three under head coach Johnny Dawkins.
- The Knights have gone 43-25 the last two seasons, the most wins in consecutive seasons for the program since winning back-to-back ASUN Championships in 2003-04 and 2004-05.
- Before Dawkins got to UCF, the Knights endured three straight losing seasons.

#### **TALKIN' DAWKINS**

- Johnny Dawkins has a career coaching record of 199-140, having spent eight seasons at the helm of the Stanford Cardinal before arriving in Orlando.
- The former Naismith Player of the Year at Duke also coached under Mike Krzyzewski from 1998 to 2008.
- After his first season at UCF, Dawkins was named a finalist for both the Ben Jobe and Jim Phelan National Coach of the Year awards.

#### DOMINATING DEFENSE

- The Knights have been dominant on defense the last two seasons under Johnny Dawkins, holding opponents to a combined 38.10 percent from the floor, which leads the nation during that period.
- Only two teams in the nation have been ranked in the top six in scoring defense in both 2016-17 and 2017-18, UCF and Virginia.
- The Knights led the nation in defensive field goal percentage in 2016-17, holding opponents to 36.5 percent, and in 2017-18 they ranked ranked third in the nation in scoring defense at 61.7.

#### HIGH EXPECTATIONS

- With B.J. Taylor and Tacko Fall sidelined for half the season each (playing one total game together), and Aubrey Dawkins missing the entire season in 2017-18, the Knights fought their way to a 19-13 record.
- With those three back and healthy, and every integral piece aside from A.J. Davis back, the expectations for UCF are extremely high.
- The Knights were picked to win The American by the league's coaches, a first for the program in
  its Division I history. Even after four ASUN Championships, UCF had never before been picked to
  win the league by the coaches.

# A UCF WIN WOULD REG

# **RECORD BREAKDOWN**

- Be better than a loss.
- Not mean anything, though, because it's an exhibition game.
- Give the Knights momentum heading into Nov. 6's regular season opener against Rider.
- Have been UCF's 11th straight over Flagler if it were an official contest.
- Be a lot of fun for Knights fans

| Overall0-0        |
|-------------------|
| The American0-0   |
| Non-Conference0-0 |
| Home0-0           |
| Away0-0           |
| Neutral0-0        |

Twitter: @UCF\_MBB | Instagram: UCF.MBB | Facebook: /UCFMensBasketball



### BY THE NUMBERS

| KNIGHTS |                      |                 | SAINTS |
|---------|----------------------|-----------------|--------|
| 62.7    | POINTS               | <b>&gt;&gt;</b> | 73.2   |
| 61.7    | « DEFENSE            |                 | 77.1   |
| +1.0    | MARGIN               | <b>&gt;&gt;</b> | -4.0   |
| 42.4    | FG%                  | <b>&gt;&gt;</b> | 44.9   |
| 40.1    | <b>≪ FG%</b> DEFENSE |                 | 43.9   |
| 5.5     | THREES               | <b>&gt;&gt;</b> | 6.9    |
| 32.9    | 3FG%                 | <b>&gt;&gt;</b> | 35.4   |
| 33.1    | <b>3FG%</b> DEFENSE  | <b>&gt;&gt;</b> | 34.2   |
| 64.1    | FT%                  | <b>&gt;&gt;</b> | 67.8   |
| +0.7    | REB MARGIN           | <b>&gt;&gt;</b> | +3.5   |
| 10.6    | ASSISTS              | <b>&gt;&gt;</b> | 13.1   |
| 13.5    | <b>TO</b> s          | <b>&gt;&gt;</b> | 16.2   |
| 0.8     | AST-TO               | <b>*</b>        | 0.8    |
| 5.3     | STEALS               | <b>&gt;&gt;</b> | 5.1    |
| 3.5     | « BLOCKS             |                 | 4.7    |

## **SERIES INFORMATION**

| Overall:             | UCF, 10-0           |
|----------------------|---------------------|
| in St. Augustine:    | UCF, 3-0            |
| in Orlando:          | UCF, 7-0            |
| at Neutral location: |                     |
| Streak:              | UCF, won 10         |
| Last meeting:        | UCF 109, Flagler 86 |
|                      | Dec. 10, 1999       |
| Last Flagler win:    |                     |
|                      |                     |

The last official regular season game between UCF and Flagler was back in 1999 when the Knights defeated Flagler for the 10th straight time, 109-86.

UCF was led Jason Thornton's 22 points and Davin Granberry's eight rebounds. Al Miller also had seven assists and two steals to help lead the Knights to victory.

The last time UCF took on Flagler in an exhibition was in 2014-15, the first time Knights fans saw B.J. Taylor in action. UCF won that exhibition contest by a score of 96-70.

Taylor went 9-of-13 from the floor, totaling 23 points and grabbed eight rebounds in his unofficial debut in black and gold.

It's only fitting that the next meeting between the Knights and Saints is to tip-off the final season for B.J. Taylor as a member of his hometown UCF Knights.

## KNIGHT NOTES

#### NATIONAL RECOGNITION

- For the first time in program history, UCF is receiving votes in both national polls, garnering 15 votes in the AP Top 25 Poll and five votes in the USA Today Coaches Poll.
- Last season was the first time the Knights had been receiving votes in any national poll during the preseason, collecting one vote in the AP Poll.
- NCAA.com ranked UCF 23rd in its preseason power rankings, while CBS Sports has ranked the Knights 31st overall heading into the 2018-19 season.

#### **BIG SHOT BARRY**

- B.J. Taylor has led UCF in scoring each of his three seasons on the court, including his 15.9 points per game during an injury-riddled 2017-18 campaign.
- Taylor missed 16 games and played 16 games as a junior, suffering a broken foot.
- The Orlando native was named the Preseason Player of the Year and Preseason First Team All-Conference in The American.
- Taylor became the 19th member of UCF's 1000-Point Club last season and has 1,092 points heading into his senior campaign.
- With a knack of getting to the line, Taylor ranks 10th all-time at UCF with 269 free throws.

#### TAYLOR ALREADY IN THE CLUB

- Taylor became the 19th player in UCF history to join the 1,000-Point Club when he achieved the feat Feb. 21, 2018 at Tulsa.
- Taylor scored 1,000 points in just 66 games, believed to be the third fastest in UCF's Division I history behind Ken Leeks (1988-92) and Darryl Davis (1991-95).
- He now has 1,092 points in his career.

#### **TACKO TIME**

- Tacko Fall missed 16 of UCF's 32 games last season after undergoing surgery to repair a torn labrum midway through the year.
- The former American Athletic Conference Defensive Player of the Year is back and healthy for his senior season.
- Fall was named to The American's Preseason Second Team All-Conference and is on the Preseason Kareem Abdul-Jabbar Award Watch List for the best center in the nation.

#### **CENTER OF ATTENTION**

- Fall, the Knights' 7-foot-6 center, averaged a career-best 11.3 points per game, while grabbing 7.3 boards per contest as a junior.
- He added 31 blocks to give him 195 for his career, which ranks second all-time at UCF.
- Fall also owns the program record for career field goal percentage at 73.6, recording the three best single season marks ever at UCF, 76.7 (2017-18), 75.0 (2015-6), and 71.5 (2016-17).
- His 636 career rebounds are the seventh most in program history and the fifth best in UCF's Division I era.

#### **FALL FACTS**

- Among the 40 tallest living human beings in the world.
- At 7-foot-6, he is the tallest player in NCAA Division I basketball and taller than any NBA player.
- Hand Length: 10.5 inches | Wingspan: 8 feet, 4 inches | Shoe Size: 22

#### **DAWKINS DOUBLE**

- This season there will be double the Dawkins for UCF, as Coach Dawkins' son Aubrey is healthy and available to play for the 2018-19 campaign.
- A transfer from Michigan, where he started 22 games over two years, averaging 6.7 points per game, Dawkins sat out 2016-17 and then missed all of 2017-18 due to injury.
- Dawkins has been named among the best players in the American Athletic Conference heading into this season and one of the best transfer players in the nation.



### QUICK FACTS

| ı | ICF | IN | FΩ | RM | ΔΤΙ | ON |
|---|-----|----|----|----|-----|----|
|   |     |    |    |    |     |    |

| Location              | Orlando, Fla.       |
|-----------------------|---------------------|
| Founded               | 1963                |
| Enrollment            | 67,000+             |
| Nickname              | Knights             |
| Colors                | Black and Gold      |
| Conference            | American Athletic   |
| President             | Dr. Dale Whittaker  |
| Director of Athletics | Dr. Daniel J. White |
| Athletics Phone       | (407) 823-2261      |
| Ticket Office Phone   | (407) 823-1000      |
|                       |                     |

#### **CFE ARENA**

| Capacity        | 10,000         |
|-----------------|----------------|
| Year Opened     | 2007           |
| Press Row Phone | (407) 823-2477 |

#### BASKETBALL HISTORY

| First Year of Basketball | 1969-70          |
|--------------------------|------------------|
| First Year in Division I | 1984-85          |
| First Year in AAC        | 2013-14          |
| All-Time Record          | 739-613/792-613* |
| NCAA Tournaments/Last    | Four/2005        |

<sup>\*2008-09 (17-14), 2009-10 (15-17), 2010-11 (21-12)</sup> victories were vacated due to NCAA sanctions

#### TEAM INFORMATION

| 2017-18 Record               | 19-13         |
|------------------------------|---------------|
| Conference Record/Finish     | 9-9/6th       |
| Home Record                  | 12-4          |
| Road Record                  | 5-7           |
| Neutral Record               | 2-2           |
| Conference Tournament        | Quarterfinals |
| Postseason                   |               |
| Starters Returning/Lost      | 4/1           |
| Letterwinners Returning/Lost | 9/2           |
| Newcomers                    | 6             |

#### STRATEGIC COMMUNICATIONS

| Director (MBB, Primary)       | Daniel Forcella             |
|-------------------------------|-----------------------------|
| Office Phone                  | (407) 823-2142              |
| Cell Phone                    | (207) 650-6790              |
| Email                         | dforcella@athletics.ucf.edu |
| Assistant Director (MBB, Seco | ondary) Kelly Cartner       |
| Office Phone                  | (407) 823-6489              |
| Email                         | kcartner@athletics.ucf.edu  |
| Mailing Address               | Spectrum Stadium            |

Spectrum Stadium 4465 Knights Victory Way

Orlando, FL 32816

Website www.UCFKnights.com Twitter @UCF MBB **UCEMBB** Instagram Facebook /UCFMensBasketball

## KNIGHT NOTES

#### SEASON OF FIRSTS

- While the Knights didn't have quite as much success in season two as season one under Dawkins, there were still a number of momentous occasions to celebrate.
- Last year UCF earned its first home win over UConn and its first over the Huskies since joining The American.
- The Knights also enjoyed their first victory over SMU since joining the league, setting a program record by holding the Mustangs to just 37 points.
- UCF also won for the first time at Memphis
- Finally, the team won its first game over a ranked opponent in a true road game, defeating then No. 24 Alabama in Tuscaloosa.

#### **HOLDING TO LESS THAN 40 POINTS**

- The Knights held a total of 13 opponents to less than 60 points last season, five to less than 50 and three to less than 40 points.
- Coming into last year, UCF had held its opponent to less than 40 points twice in its 33-year modern era. The Knights did it three times this year alone.
- No team in the nation achieved the feat more times than UCF (SMU and Rutgers also did it three times. Only two of Rutgers' outings were against Division I opponents).

#### HAIL CEASAR

- Ceasar DeJesus started all 32 games as a redshirt freshman, gaining valuable experience last
- He was named The American Rookie of the Week three times.
- DeJesus was the Knights' fifth leading scorer with 8.6 points per game, added 2.3 rebounds per contest and totaled 58 assists.

#### **GOOD FOR GRIFFIN**

- Dayon Griffin appeared in all 32 games for the Knights in 2017-18 and was fourth on the team in scoring with 8.7 points per game.
- The Louisiana Tech transfer made a team-leading 56 three-pointers, shooting 32.2 percent from beyond the arc.
- Griffin scored in double figures 16 times on the season and in seven of the last 13 games.

#### **TERRELL TEARS IT UP**

- Terrell Allen was solid in his first season on the court with the Knights, playing in all 32 games and starting 22 as a redshirt sophomore.
- Allen had a breakout game in the win over No. 24 Alabama, scoring a season high 16 points and matching a then career best with eight assists.
- Allen was named to The American's Weekly Honor Roll for his performance.
- The Drexel transfer led the Knights with 88 assists, scored 5.5 points per game and had a teamhigh 43 steals.

#### WHAT CAN BROWN DO FOR YOU?

- Chad Brown stepped into the starting lineup for the injured Tacko Fall midway through the season, providing much needed experience in the front court.
- He started 15 games and played in all 32, averaging 5.2 points and 4.6 rebounds while recording a total of 34 blocked shots.

#### MR. SMITH GOFS TO ORLANDO

- After sitting out a season, following his transfer from George Washington, Collin Smith is set to take the court for the Knights in 2018-19.
- Smith averaged 5.3 points and 4.4 rebounds per game as a true freshman with the Colonials, starting in 17 games and playing in 35.
- The 6-foot-11 forward will add plenty of versatility to the Knights' lineup this season.

### **NUMERICAL ROSTER**

| No | . Name                   | CI. | Pos. | Ht. | Wt.   | Hometown/High School/Last College                    |
|----|--------------------------|-----|------|-----|-------|--|
| 1  | BJ Taylor                | G   | 6-2  | 195 | r-Sr. | Orlando, Fla. (Boone)                                |
| 2  | Terrell Allen            | G   | 6-3  | 185 | r-Jr. | Upper Marlboro, Md. (DeMatha Catholic/Drexel)        |
| 3  | Dre Fuller Jr.           | G   | 6-5  | 210 | Fr.   | Fayetteville, N.C. (Admiral Farragut [Fla.])         |
| 4  | Ceasar DeJesus           | G   | 6-2  | 190 | r-So. | West New York, N.J. (Mt. Zion Prep [Md.])            |
| 5  | Myles Douglas            | F   | 6-8  | 215 | So.   | Edgewood, Md. (Aberdeen)                             |
| 10 | Dayon Griffin            | G   | 6-4  | 210 | r-Sr. | St. Petersburg, Fla. (St. Petersburg/Louisiana Tech) |
| 11 | Rokas Ulvydas            | F   | 6-11 | 245 | r-Jr. | Kaunas, Lithuania (Mt. Zion Prep [Md.]/Texas Tech)   |
| 12 | Xavier Grant             | G   | 6-3  | 180 | Fr.   | Fort Lauderdale, Fla. (American Heritage)            |
| 13 | Levy Renaud              | G   | 6-2  | 180 | Fr.   | Fort Lauderdale, Fla. (NSU University School)        |
| 14 | Ibrahim Famouke Doumbia' | * F | 6-7  | 205 | So.   | Bamako, Mali (Miami Country Day/South Carolina)      |
| 15 | Aubrey Dawkins           | G   | 6-6  | 205 | r-Jr. | Durham, N.C. (New Hampton Prep [N.H.]/Michigan)      |
| 20 | Frank Bertz              | G   | 6-5  | 180 | Jr.   | Hesperia, Calif. (Sultana/East Los Angeles College)  |
| 21 | Chad Brown               | F   | 6-9  | 245 | Sr.   | Deltona, Fla. (Deltona)                              |
| 22 | Chance McSpadden         | G   | 6-4  | 185 | r-Jr. | Winter Haven, Fla. (Winter Haven)                    |
| 24 | Tacko Fall               | С   | 7-6  | 310 | Sr.   | Dakar, Senegal (Liberty Christian Prep [Fla.])       |
| 25 | Ryan Anders              | F   | 6-6  | 220 | Fr.   | Tampa, Fla. (Wharton)                                |
| 31 | Anthony Catotti          | G   | 6-4  | 200 | r-Sr. | Oviedo, Fla. (Seminole)                              |
| 35 | Collin Smith             | F   | 6-11 | 240 | r-So. | Jacksonville, Fla. (Bolles School/George Washington) |

<sup>\*</sup>ineligible for 2018-19 due to NCAA transfer rules

Head Coach: Johnny Dawkins (Duke, 1986), Third Year Assistant Coach: Kevin Norris (Miami, 1998), Third Year Assistant Coach: Vince Taylor (Duke, 1982), Second Year Assistant Coach: Robbie Laing (Troy, 1982), Third Year

Director of Operations: Jimmy Drew (DePaul, 2011), Third Year

Director of Player Development: Kelvin Johnson (Richmond, 1985), Second Year


Video Coordinator: Jaycob Ammerman (Flagler, 2013), Third Year Director of Sports Performance: Alex Parr (Maryland, 2006), Third Year

Athletic Trainer: Jarrett Schweim (Florida, 2006), Fifth Year Equipment Manager: John Whitford (Manchester, 1995), 16th Year

**B.J. TAYLOR** Orlando, Fla.



TERRELL ALLEN Upper Marlboro, Md.




DRE FULLER JR. Fayetteville, N.C.



**CEASAR DEJESUS** West New York, N.J.



**MYLES DOUGLAS** Edgewood, Md.



**DAYON GRIFFIN** St. Petersburg, Fla.



CHANCE MCSPADDEN #22 • G • r-Jr. • 6-4 Winter Haven, Fla.




AUBREY DAWKINS

**TACKO FALL** #24 • C • Sr. • 7-6 Dakar, Senegal



Hesperia, Calif.



**COLLIN SMITH** #35 • F • r-So. • 6-11 Jacksonville, Fla.



**CHAD BROWN** 

JOHNNY DAWKINS Head Coach

## **ALPHABETICAL**

| No. | Name                    | Yr.   |
|-----|-------------------------|-------|
|     |                         |       |
| 2   | Terrell Allen           | r-Jr. |
| 25  | Ryan Anders             | Fr.   |
| 20  | Frank Bertz             | Jr.   |
| 21  | Chad Brown              | Sr.   |
| 31  | Anthony Catotti         | r-Sr. |
| 15  | Aubrey Dawkins          | r-Jr. |
| 4   | Ceasar DeJesus          | r-So. |
| 5   | Myles Douglas           | So.   |
| 24  | Tacko Fall              | Sr.   |
| 14  | Ibrahim Famouke Doumbia | So.   |
| 3   | Dre Fuller Jr.          | Fr.   |
| 12  | Xavier Grant            | Fr.   |
| 10  | Dayon Griffin           | r-Sr. |
| 22  | Chance McSpadden        | r-Jr. |
| 13  | Levy Renaud             | Fr.   |
| 35  | Collin Smith            | r-So. |
| 1   | B.J. Taylor             | r-Sr. |
| 11  | Rokas Ulvydas           | r-Jr. |

## **PRONUNCIATIONS**

tuh - RELL. Allen Anthony, cuh - tah - dee SEE - zurr, duh - HAY - zeus TACO, Fall

EE - bruh - heem, fuh - MOO - kay, DOOM - bee - uh DAY - on, Griffin

LEV - ee, RAY - nawd ROH - kiss, ULL - vee - dahs

# BY LOCATION

| Califo | rnia                    |       |
|--------|-------------------------|-------|
| 20     | Frank Bertz             | Jr.   |
| Florid | a                       |       |
| 25     | Ryan Anders             | Fr.   |
| 21     | Chad Brown              | Sr.   |
| 30     | Anthony Catotti         | r-Sr. |
| 12     | Xavier Grant            | Fr.   |
| 10     | Dayon Griffin           | r-Sr. |
| 22     | Chance McSpadden        | r-Jr. |
| 13     | Levy Renaud             | Fr.   |
| 35     | Collin Smith            | r-So. |
| 1      | B.J. Taylor             | r-Sr. |
| Intern | ational                 |       |
| 24     | Tacko Fall              | Sr.   |
| 14     | Ibrahim Famouke Doumbia | So.   |
| 11     | Rokas Ulvydas           | r-Jr. |
| Maryl  | and                     |       |
| 2      | Terrell Allen           | r-Jr. |
| 5      | Myles Douglas           | So.   |
| New J  | ersey                   |       |
| 4      | Ceasar DeJesus          | r-So. |
| North  | Carolina                |       |
| 15     | Aubrey Dawkins          | r-Jr. |
| 3      | Dre Fuller Jr.          | Fr.   |

## **BY CLASS**

| Freshr      | Freshman (4)            |       |  |  |  |
|-------------|-------------------------|-------|--|--|--|
| 25          | Ryan Anders             | Fr.   |  |  |  |
| 3           | Dre Fuller Jr.          | Fr.   |  |  |  |
| 12          | Xavier Grant            | Fr.   |  |  |  |
| 13          | Levy Renaud             | Fr.   |  |  |  |
| Sopho       | mores (4)               |       |  |  |  |
| 4           | Ceasar DeJesus          | r-So. |  |  |  |
| 5           | Myles Douglas           | So.   |  |  |  |
| 14          | Ibrahim Famouke Doumbia | So.   |  |  |  |
| 35          | Collin Smith            | r-So. |  |  |  |
| Junior      |                         |       |  |  |  |
| 2           | Terrell Allen           | r-Jr. |  |  |  |
| 15          | Aubrey Dawkins          | r-Jr. |  |  |  |
| 22          | Chance McSpadden        | r-Jr. |  |  |  |
| 20          | Frank Bertz             | Jr.   |  |  |  |
| 11          | Rokas Ulvydas           | r-Jr. |  |  |  |
| Seniors (5) |                         |       |  |  |  |
| 21          | Chad Brown              | Sr.   |  |  |  |
| 30          | Anthony Catotti         | r-Sr. |  |  |  |
| 24          | Tacko Fall              | Sr.   |  |  |  |
| 10          | Dayon Griffin           | r-Sr. |  |  |  |
| 1           | B.J. Taylor             | r-Sr. |  |  |  |



# THE AMERICAN

| STANDINGS  |            |            |              |
|--|------------|------------|--------------|
| School   | AAC        | Overall    | Streak       |
| Cincinnati   | 16-2       | 31-5       | L1           |
| Houston  | 14-4       | 27-8       | L1           |
| Wichita State  | 14-4       | 25-8       | L2           |
| Tulsa  | 12-6       | 19-12      | L1           |
| Memphis  | 10-8       | 21-13      | L1           |
| UCF  | 9-9        | 19-13      | L1           |
|  |            |            |              |
| Temple   | 8-10       | 17-16      | L2           |
| UConn  | 7-11       | 14-18      | L2           |
| SMU  | 6-12       | 17-16      | L1           |
| Tulane   | 5-13       | 14-17      | L3           |
| ECU  | 4-14       | 10-20      | L6           |
| USF  | 3-15       | 10-22      | L1           |
| STATISTICAL LEADE  | RS         |            |              |
| Scoring  | Team       | Class      | PPG          |
| 1. Rob Gray  | HOU        | Sr.        | 19.3         |
| Jeremiah Martin     Jalen Adams                          | MEM<br>CON | Jr.<br>Jr. | 18.9<br>18.1 |
| 4. Melvin Frazier  | TLN        | Jr.        | 15.9         |
| 5. Cameron Reynolds                                      | TLN        | Sr.        | 15.1         |
| 6. Junior Etou   | TLS        | Sr.        | 15.0         |
| 7. Quinton Rose  | TEM        | So.        | 14.9         |
| 8. B.J. Tyson  | ECU        | Sr.        | 14.9         |
| 9. Landry Shamet   | WSU        | So.        | 14.9         |
| 10. Christian Vital                                      | CON        | So.        | 14.9         |
| Rebounding   | Team       | Class      | RPG          |
| 1. Gary Clark  | CIN        | Sr.        | 8.7          |
| 2. Junior Etou   | TLS        | Sr.<br>Sr. | 7.9          |
| <ol> <li>Rashard Kelly</li> <li>A.J. Davis</li> </ol>    | WSU<br>UCF | Sr.        | 7.6<br>7.6   |
| 5. Kentrell Barkley                                      | ECU        | Jr.        | 7.3          |
| 6. Cameron Reynolds                                      | TLN        | Sr.        | 6.3          |
| 7. Devin Davis   | HOU        | Sr.        | 6.3          |
| 8. Kyvon Davenport                                       | MEM        | Jr.        | 6.1          |
| 9. Darral Willis Jr.                                     | WSU        | Sr.        | 6.0          |
| 10. Obi Enechionyia                                      | TEM        | Sr.        | 5.8          |
| Assists  | Team       | Class      | APG          |
| Landry Shamet     Isaac Fleming                          | WSU<br>ECU | So.<br>Jr. | 5.2<br>4.8   |
| 3. Jalen Adams   | CON        | Jr.        | 4.8          |
| 4. Sterling Taplin                                       | TLS        | Jr.        | 4.4          |
| 5. Rob Gray  | HOU        | Sr.        | 4.4          |
| 6. Jeremiah Martin                                       | MEM        | Jr.        | 3.8          |
| 7. Galen Robinson Jr.                                    | HOU        | Jr.        | 3.7          |
| 8. Jimmy Whitt   | SMU        | So.        | 3.5          |
| 9. Josh Brown  | TEM        | Sr.        | 3.4          |
| 10. Ray Ona Embo   | TLN        | So.        | 3.3          |
| Steals   | Team       | Class      | SPG          |
| 1. Jeremiah Martin                                       | MEM        | Jr.        | 2.3          |
| Melvin Frazier   | TLN        | Jr.        | 2.2          |
| 3. Jimmy Whitt   | SMU        | So.        | 1.8          |
| <ol> <li>Christian Vital</li> <li>Jalen Adams</li> </ol> | CON<br>CON | So.<br>Jr. | 1.6<br>1.5   |
| Blocked Shots  | Team       | Class      | BPG          |
| 1. Shaquille Morris                                      | WSU        | Sr.        | 1.5          |
| DaQuan Jeffries  | TLS        | Jr.        | 1.4          |
| 3. Obi Enechionyia                                       | TEM        | Sr.        | 1.4          |
| 4. Kyle Washington                                       | CIN        | Sr.        | 1.4          |
| 5. Blake Paul  | TLN        | Jr.        | 1.3          |
|  |            |            |              |

# **PRESEASON HONORS**

Rookie of the Week

UCF on the Honor Roll

| FIRST TEAM           |         |            |               |   |
|----------------------|---------|------------|---------------|---|
| Jalen Adams          | Sr.     | Guard      | UConn         |   |
|                      | Jr.     | Guard      | Cincinnati    |   |
| Jeremiah Martin      | Sr.     | Guard      | Memphis       |   |
| Quinton Rose         | Jr.     | Guard      | Temple        |   |
| B.J. Taylor          | r-Sr.   | Guard      | UCF           |   |
| SECOND TEAM          |         |            |               |   |
| Corey Davis Jr.      | Sr.     | Guard      | Houston       |   |
| Tacko Fall           | Sr.     | Center     | UCF           |   |
| Jarrey Foster        | Sr.     | Guard      | SMU           |   |
| Markis McDuffie      | Sr.     | Forward    | Wichita State |   |
| Jahmal McMurray      | Sr.     | Guard      | SMU           |   |
| Sterling Taplin      | Sr.     | Guard      | Tulsa         |   |
| PLAYER OF THE YEA    | R       |            |               |   |
| B.J. Taylor          | r-Sr.   | Guard      | UCF           |   |
| FRESHMAN OF THE      | YEAR    |            |               |   |
| Nate Hinton          | Fr.     | Guard      | Houston       |   |
| Rank Team (First Pla | sco Vot | es) Points |               |   |
| 1. UCF (6)           | ice voi | 114        |               | - |
| 2. Cincinnati (3)    |         | 107        |               |   |
| 3. Houston (2)       |         | 103        |               |   |
| 4. Memphis (1)       |         | 85         |               |   |
| 5. UConn             |         | 75         |               |   |
| 6. Temple            |         | 74         |               |   |
| 7. SMU               |         | 63         |               |   |
| 8. Wichita State     |         | 60         |               |   |
| 9. Tulsa             |         | 48         |               |   |
| 10. Tulane           |         | 23         |               |   |
| 11. ECU              |         | 22         |               |   |
| 12. S. Florida       |         | 18         |               |   |
|                      |         | 20         |               |   |
| WEEKL                | Y       | HONG       | ORS           |   |
|                      | -       |            |               |   |
| Player of the Week   |         |            |               |   |



## **TRENDS**

| Win the tip0-0                       |
|--------------------------------------|
| Lose the tip0-0                      |
| Home games 0-0                       |
| <b>Away games</b> 0-0                |
| Neutral site games 0-0               |
| vs. Top 25 teams                     |
| Lead at Halftime0-0                  |
| Trail at Halftime                    |
| Tied at Halftime                     |
| In Overtime                          |
| Trail with 10:00 remaining           |
| Tied with 10:00 remaining            |
| Lead with 5:00 remaining             |
| Trail with 5:00 remaining0-0         |
| Tied with 5:00 remaining0-0          |
| Lead with 2:00 remaining0-0          |
| Trail with 2:00 remaining0-0         |
| Tied with 2:00 remaining0-0          |
| Score Fewer than 50 Points 0-0       |
| Score 50-59 Points0-0                |
| Score 60-69 Points0-0                |
| Score 70-79 Points                   |
| Score 80+ Points                     |
| Opponent Scores Fewer than 50 Points |
| Opponent Scores 50-59 Points         |
| Opponent Scores 70-79 Points         |
| Opponent Scores 80+ Points           |
| Shoot Under 30 Percent0-0            |
| Shoot 30-39 Percent                  |
| Shoot 40-49 Percent 0-0              |
| Shoot 50+ Percent0-0                 |
| Opponent Shoots Under 30 Percent0-0  |
| Opponent Shoots 30-39 Percent0-0     |
| Opponent Shoots 40-49 Percent0-0     |
| Opponent Shoots 50+ Percent0-0       |
| Outrebound Opponent                  |
| Outrebounded by Opponent0-0          |
| Rebounds equal                       |
| Commit fewer turnovers               |
| Turnovers equal                      |
| Outscore opponents bench             |
| Games Decided by 1-5 Points          |
| Games Decided by 6-10 Points 0-0     |
| Games Decided by 11-19 Points0-0     |
| Games Decided by 20+ Points0-0       |
| Wearing white0-0                     |
| Wearing black0-0                     |
| November0-0                          |
| December                             |
| January0-0                           |
| February                             |
| March                                |
| Monday 0-0 Tuesday 0-0               |
| Wednesday                            |
| Thursday                             |
| Friday                               |
| Saturday 0-0                         |
| Sunday0-0                            |
|                                      |

| Category                    | UCF                                | Opponent                          |
|-----------------------------|------------------------------------|-----------------------------------|
| Scored 100                  | 101 vs. Bethune (12/22/15)         | 100 vs. Tulane (1/14/15)          |
| Scored 110                  | 115 vs. West Florida (11/12/10)    | 127 vs. Southern (2/24/93)        |
| Scored 120                  | 130 vs. Florida Tech (1/23/80)     | 127 vs. Southern (2/24/93)        |
| Scored under 40             | 38 vs. #11 Cincinnati (1/16/18)    | 37 vs. SMU (2/17/18)              |
| Scored under 50             | 40 at #6 Cincinnati (2/6/18)       | 37 vs. SMU (2/17/18)              |
| Non by 30                   | 30 vs. Memphis (3/10/17)           | 37 at #6 Cincinnati (2/6/18)      |
| Non by 40                   | 40 vs. Jacksonville (12/17/13)     | 42 at Coll. of Charles. (2/1/96)  |
| Non by 50                   | 54 vs. West Florida (11/12/10)     | 50 at North Carolina (12/2/89)    |
| Made 40 FG                  | 40 at Marshall (2/27/10)           | 41 at Florida State (12/6/14)     |
| Attempted 80 FG             | 88 at Marshall (2/27/10)           | 80 vs. Tulane (1/14/15)           |
| Made 12 3-pt FG             | 12 vs. Colorado (3/15/17)          | 12 vs. Mercer (11/10/17)          |
| Made 15 3-pt FG             | 15 vs. East Carolina (2/20/08)     | 16 vs. Tulane (1/14/15)           |
| Attempted 30 3-pt FG        | 32 at Houston (2/1/17)             | 32 at #6 Cincinnati (2/6/18)      |
| Made 30 FT                  | 30 at Tulane (12/28/16)            | 43 at Marshall (2/27/10)          |
| Made 35 FT                  | 36 vs. Bethune (12/22/15)          | 43 at Marshall (2/27/10)          |
| Attempted 40 FT             | 40 vs. Gardner-Webb (11/15/17)     | 67 at Marshall (2/27/10)          |
| Attempted 50 FT             | 56 vs. FAU                         | 67 at Marshall (2/27/10)          |
| Had 50 rebounds             | 51 vs. Temple (12/31/16)           | 50 vs. Memphis (2/22/15)          |
| Had 60 rebounds             | 69 vs. West Florida (12/17/93)     | 61 at Georgia (12/19/95)          |
| Had 25 assists              | 27 vs. Florida A&M (1/5/13)        | 28 vs. Louisville (12/31/13)      |
| Had 30 assists              | 30 vs. Campbell (2/28/04)          | 43 at Dayton (12/3/88)            |
| Had 15 steals               | 15 vs. Marshall (2/20/13)          | 15 at UMass (12/3/16)             |
| Had 20 steals               | 22 vs. Navy (12/6/03)              | 22 at Centenary (1/11/93)         |
| Had 10 blocks               | 13 vs. Illinois-Chicago (12/5/15)  | 15 vs. St. John's (11/26/17)      |
| Had 14 blocks               | 14 vs. Temple (3/12/14)            | 15 vs. St. John's (11/26/17)      |
| Didn't hit a 3-pt FG        | 0-14 at #6 Cincinnati (2/6/18)     | 0-23 vs. UAB (1/9/13)             |
| Non an OT game              | 80-73 vs. Miami Ohio (12/18/16)    | 75-71 vs. #11 Wichita St. (3/1/18 |
| Lost an OT game             | 75-71 vs. #11 Wichita St. (3/1/18) | 80-73 vs. Miami Oh (12/18/16)     |
| Multiple OT game            | 103-100 vs. Tulane (1/14/15)       | 100-103 vs. Tulane (1/14/15)      |
| Category                    | UCF Player                         |                                   |
| Scored 30 pts               | 31, A.J. Davis vs. #11 Wichita     | State (3/1/18)                    |
| Scored 35 pts               | 38, Matt Williams vs. USF (1/      | 17/17)                            |
| Scored 40 pts               | 45, Jermaine Taylor vs. Rice (2    | 2/25/09)                          |
| Two players score 20 pts    | vs. #11 Wichita State (3/1/18      | )                                 |
|                             | A.J. Davis (31), B.J. Taylor (23)  |                                   |
| Five players score 10 pts   | vs. South Carolina State (12/2     | 21/17)                            |
|                             | Tacko Fall (18), A.J. Davis (11)   | , Dayon Griffin (11),             |
|                             | Chad Brown (10), Chance Mc         | Spadden (10)                      |
| Three reserves score 10 pts | vs. South Carolina State (12/2     | 21/17)                            |
|                             | Dayon Griffin (11), Chad Brov      | n (10), Chance McSpadden (10)     |
| Made 20 FG                  | 23, Bo Clark vs. Florida Tech      | (1/17/79)                         |
| Attempted 20 FG             | 21, B.J. Taylor vs. #11 Wichita    | State (3/1/18)                    |
| Attempted 30 FG             | 31, Jermaine Taylor vs. ECU (3     |                                   |
| Made 5 3-point FG           | 6, A.J. Davis vs. #11 Wichita S    |                                   |
| Made 7 3-point FG           | 11, Matt Williams vs. USF (1/      | 17/17)                            |
| Made 10 3-point FG          | 11, Matt Williams vs. USF (1/      |                                   |
| Attempted 15 3-pt FG        | 21, Matt Williams vs. USF (1/      | • •                               |
| Attempted 20 3-pt FG        | 21, Matt Williams vs. USF (1/      |                                   |
| Made 10 FT                  | 10, B.J. Taylor at USF (1/20/1     | • •                               |
| Made 15 FT                  | 15, Bennie Shaw vs. Medgar I       |                                   |
| Attempted 15 FT             | 15, B.J. Taylor at Memphis (1,     |                                   |

17, Isaiah Sykes at Rutgers (1/15/14)

15, A.J. Davis vs. Mercer (11/10/17)

20, Paul Reed at Marist (12/22/01)

6, Tacko Fall vs. TCU (3/28/17)

10, B.J. Taylor vs. Mississippi State (11/17/16)

8, Tom Herzog vs. Bethune-Cookman (12/11/10)

9, Isaiah Sykes vs. Georgia Southwestern (2/26/13)

Isaiah Sykes vs. East Carolina - 20 pts/16 reb/11 ast (2/9/13)

13, Brandon Goodwin at Tulane (2/19/15)

Attempted 17 FT

Had 15 rebounds

Had 20 rebounds

Had 10 assists

Had 12 assists

Had 6 blocks

Had 8 blocks Had 7 steals

Had a triple-double



# **RECORDS WATCH**

|                     | in. 200 attempts)                                  |                     |
|---------------------|--|---------------------|
| 1.                  | Tacko Fall (2015-present)                          | .736 (343-466       |
| 2.                  | Willie Edison (1980-82)                            | .617 (246-399       |
| 3.<br>4.            | Tyrone Sparrow (1975-77)                           | .598 (158-264       |
| <del>4.</del><br>5. | Jerry Prather (1974-78)<br>Staphon Blair (2012-16) | .584 (757-1,29      |
| 5.<br>6.            | Dean Rossin (1979-81)                              | .575 (202-35:       |
| 7.                  | Justin McBride (2013-16)                           | .565 (170-30)       |
| <del>7.</del><br>8. | Gerald Jones (1978-80)                             | .563 (365-648       |
| 9.                  | Ken Leeks (1988-92)                                | .559 (673-1,204     |
|                     | Isaac McKinnon (1979-83)                           | .540 (230-420       |
| Car                 | reer Rebound Average                               |                     |
| 1.                  | Ed Fluitt (1971-73)                                | 12.                 |
| 2.                  | Ed Smith (1972-74)                                 | 9.                  |
| 3.                  | , ,  | 9.                  |
| 4.                  | Ken Leeks (1988-92)                                | 8.                  |
| 5.                  | Jerry Prather (1974-78)                            | 8.                  |
| 6.                  | Tacko Fall (2015-present)                          | 7.                  |
| _                   | Keith Clanton (2009-13)                            | 7.                  |
| 8.                  | Lee Riley (1974-77)                                | 7.                  |
|                     | Dan Faison (1983-85)                               | 7.                  |
|                     | Don Mathis (1970-72)                               | 7.                  |
| Car                 | reer Blocks<br>Keith Clanton (2009-13)             | าา                  |
| 1.<br>2.            | Tacko Fall (2015-present)                          | 22<br><b>19</b>     |
| <del>2.</del><br>3. | Ken Leeks (1988-92)                                | 19                  |
| <del>3.</del><br>4. | Paul Reed (2001-02)                                | 12                  |
| <del></del><br>5.   | Issac McKinnon (1979-83)                           | 10                  |
| <del>5.</del><br>6. | Staphon Blair (2012-16)                            | 9                   |
| 7.                  | John Friday (1984-85, 86-87)                       | 9                   |
| 8.                  | Josh Bodden (2000-04)                              | 8                   |
| 9.                  | Anthony Williams (2004-06)                         | 8                   |
| 10.                 | Jeff Dorschner (1980-82)                           | 8                   |
|                     | reer Rebounds                                      | 1.00                |
| 1.                  | Keith Clanton (2009-13)                            | 1,00                |
| 2.                  | Ken Leeks (1988-92)                                | 94<br>84            |
| 3.<br>4.            | Jerry Prather (1974-78)<br>Isaiah Sykes (2010-14)  | 76                  |
| <del></del><br>5.   | Willy Belotte (1972-76)                            | 69                  |
| <del>5.</del><br>6. | Paul Reed (1999-02)                                | 68                  |
| 7.                  | Tacko Fall (2015-present)                          | 63                  |
| 8.                  | A.J. Davis (2015-18)                               | 63                  |
| 9.                  | Dan Faison (1982-85)                               | 62                  |
| 10.                 | · · · · · · · · · · · · · · · · · · ·              | 60                  |
| Car                 | reer Free Throws                                   |                     |
| 1.                  | Bo Clark (1975-77, 78-80)                          | 45                  |
| 2.                  | Ken Leeks (1988-92)                                | 41                  |
| 3.                  | Mike Clark (1969-73)                               | 41                  |
| 4.                  | Keith Clanton (2009-13)                            | 39                  |
| 5.                  | Marcus Jordan (2009-12)                            | 35                  |
| 6.                  | Isaiah Sykes (2010-14)                             | 33                  |
| 7.                  | A.J. Davis (2015-18)                               | 31                  |
| 8.                  | Jermaine Taylor (2005-09)                          | 30                  |
| 9.                  | Paul Reed (1999-02)                                | 27                  |
| 10.                 | B.J. Taylor (2014-present)                         | 26                  |
|                     | reer Points  |                     |
| 1.                  | Bo Clark (1975-77, 78-80)                          | 2,86                |
| 2.                  | Mike Clark (1969-73)                               | 2,08                |
| 3.                  | Jermaine Taylor (2005-09)                          | 1,97                |
| 4.                  | Jerry Prather (1974-78)                            | 1,77                |
| 5.                  | Ken Leeks (1988-92)                                | 1,76                |
| 6.                  | Keith Clanton (2009-13)                            | 1,71                |
| 7.                  | Isaiah Sykes (2010-14)                             | 1,54                |
| 8.                  | Darryl Davis (1991-95)                             | 1,54                |
| 9.                  | D'Quarius Stewart (1996-00)                        | 1,38                |
| _                   |  |                     |
| 10.                 | Josh Peppers (2003-07)  BJ Taylor (2014-present)   | 1,37<br><b>1,09</b> |

| Single-Season Field Goal Percentage                                       |                |
|---|----------------|
| (min. 100 attempts)   |                |
| 1. Tacko Fall (2017-18)   | .767 (79-103)  |
| 2. Tacko Fall (2015-16)   | .750 (96-128)  |
| 3. Tacko Fall (2016-17)   | .715 (168-235) |
| 4. Davin Granberry (1997-98)  | .672 (88-131)  |
| 5. Willie Edison (1981-82)  | .668 (195-292) |
| 6. Larry Gowins (1982-83)   | .618 (94-154)  |
| 7. Staphon Blair (2014-15)  | .609 (95-156)  |
| 8. Tyrone Sparrow (1976-77)   | .603 (135-224) |
| 9. Gerald Jones (1979-80)   | .597 (225-337) |
| 10. Justin McBride (2015-16)  | .595 (72-121)  |
| Single-Season Free Throws   |                |
| 1. Marcus Jordan (2010-11)  | 165            |
| 2. Mike Clark (1970-71)   | 158            |
| 3. Bo Clark (1976-77)   | 144            |
| 4. Jermaine Taylor (2008-09)  | 138            |
| 5. Mike Clark (1971-72)   | 134            |
| 6. Ray Abellard (2002-03)   | 130            |
| 7. Bo Clark (1979-80)   | 129            |
| 8. B.J. Taylor (2016-17)  | 126            |
| Cleveland Jackson (1978-79)   | 126            |
| 10. Willie Edison (1981-82)   | 124            |
| Single-Season Free Throw Attempts   |                |
| 1. Mike Clark (1970-71)   | 225            |
| 2. Marcus Jordan (2010-11)  | 213            |
| 3. Isaiah Sykes (2013-14)   | 198            |
| 4. Isaiah Sykes (2012-13)   | 188            |
| 5. Ken Leeks (1991-92)  | 186            |
| 6. Mike Clark (1971-72)   | 185            |
| 7. Keith Clanton (2012-13)  | 177            |
| 8. Keith Clanton (2010-11)  | 176            |
| <ul><li>9. B.J. Taylor (2016-17)</li><li>10. Bo Clark (1976-77)</li></ul> | <b>175</b> 172 |
| Single-Season Rebounds  1. Ed Fluitt (1971-72)                            | 364            |
| 2. Tacko Fall (2016-17)   | 343            |
| <ol> <li>Ruben Cotton (1979-80)</li> <li>Dean Rossin (1980-81)</li> </ol> | 320            |
| , ,   | 299            |
| 5. Ken Leeks (1990-91)  | 268            |
| 6. Keith Clanton (2011-12)  | 266            |
| 7. Keith Clanton (2012-13)  | 263            |
| 8. Wil Nix (1978-79) 9. Keith Clanton (2010-11)                           | 258<br>254     |
| 10. Lee Riley (1976-77)   | 251            |
| Single-Season Rebound Average  1. Ed Fluitt (1971-72)                     | 14.0           |
| 2. Ruben Cotton (1979-80)   | 11.0           |
| 3. Dean Rossin (1980-81)  | 10.7           |
| 4. Ken Leeks (1990-91)  | 9.9            |
| Wil Nix (1978-79)   | 9.9            |
| 6. Tacko Fall (2016-17)   | 9.5            |
| 7. Ed Smith (1973-74)   | 9.3            |
| 8. Ken Leeks (1989-90)  | 9.0            |
| 9. Paul Reed (2001-02)  | 8.9            |
| Willy Belotte (1973-74)   | 8.9            |
| Single-Season Blocks 1. Tacko Fall (2016-17)                              | 94             |
|   | 74             |
|   |                |
| •   | 70<br>63       |
| 4. Keith Clanton (2012-13) 5. Keith Clanton (2010-11)                     | 63             |
|   | 60             |
| 6. Keith Clanton (2011-12)  | 59             |
| Tom Herzog (2010-11)  | 59             |
| Isaac McKinnon (1983-84)  | 59             |
| 9. Paul Reed (2000-01)  | 56             |
| 10. Anthony Williams (2004-05)  | 53             |
|   |                |

| Sin | gle-Game Field Goal  | Percentage                     |        |
|-----|----------------------|--------------------------------|--------|
|     | in. 10 attempts)     | ū                              |        |
| 1.  | Tacko Fall           | 1.000 (1                       | 10-10) |
|     |                      | vs. Villanova (11/2            | 20/16) |
|     | Eddie Rhodes         | 1.000 (2                       | 10-10) |
|     |                      | vs. Florida International (12, | /4/80) |
|     | Jerry Prather        | 1.000 (2                       | 10-10) |
|     |                      | vs. Dickinson (1/1             | 10/76) |
| 4.  | Keith Clanton        | .933 (2                        | 14-15) |
|     |                      | vs. Bethune-Cookman (12/1      | 12/12) |
| 5.  | Tacko Fall           | .917 (1                        | 11-12) |
|     |                      | vs. Miami-Ohio (12/1           | 18/16) |
| 6.  | Tacko Fall           | .917 (1                        | •      |
|     |                      | at Stetson (12/                | /2/15) |
| 7.  | Tacko Fall           | .909 (1                        | •      |
|     |                      | vs. Bethune-Cookman (12/2      |        |
|     | Pat Crocklin         | .909 (3                        | ,      |
|     |                      | vs. Mercer (2/2                |        |
| 9.  | A.J. Davis           |                                | (9-10) |
|     |                      | at Memphis (2/1                |        |
|     | Keith Clanton        |                                | (9-10) |
|     |                      | vs. Alabama State (11/1        |        |
|     | Josh Peppers         |                                | (9-10) |
|     |                      | at East Carolina (2,           |        |
|     | Anthony Williams     |                                | (9-10) |
| _   | - V - 1 - 1          | vs. Campbell (12/1             |        |
|     | Ken Leeks            |                                | (9-10) |
| _   |                      | vs. UW-Milwaukee (12/1         | 15/90) |
| Sin | gle-Game Free Throv  | vs                             |        |
| 1.  | •                    | edger Evers (12/18/75)         | 15     |
| 2.  |                      | Sam Houston St. (1/3/09)       | 14     |
| _   |                      | orgia State (1/20/96)          | 14     |
|     | Victor Saxton vs. Me |                                | 14     |

| Sin | gle-Game Free Throws                         |    |
|-----|--|----|
| 1.  | Bennie Shaw vs. Medger Evers (12/18/75)      | 15 |
| 2.  | Jermaine Taylor vs. Sam Houston St. (1/3/09) | 14 |
|     | Stacey Castle vs. Georgia State (1/20/96)    | 14 |
|     | Victor Saxton vs. Mercer (2/15/93)           | 14 |
|     | Mike Clark vs. Greensboro (12/19/70)         | 14 |
| 6.  | B.J. Taylor at Memphis (1/17/15)             | 13 |
|     | Lavell Payne at Houston (1/24/07)            | 13 |
|     | Brad Traina vs. Stetson (2/14/98)            | 13 |
|     | Fred Crawford vs. FIU (2/12/88)              | 13 |
| 10. | A.J. Davis at USF (1/20/16)                  | 12 |
|     | Isaiah Sykes at Rutgers (1/15/14)            | 12 |
|     | Jermaine Taylor vs. Rice (2/25/09)           | 12 |
|     | Ray Abellard vs. Chicago State (12/18/02)    | 12 |
|     | Ochiel Swaby vs. Samford (2/5/94)            | 12 |
|     | Ken Leeks vs. Florida A&M (1/11/90)          | 12 |
|     | Bennie Shaw vs. Rio Grande (12/16/75)        | 12 |
|     |  |    |

| Sin | gle-Game Blocks                                 |   |
|-----|---|---|
| 1.  | Tom Herzog vs. Bethune-Cookman (12/11/10)       | 8 |
|     | Keith Clanton vs. SE Louisiana (12/4/10)        | 8 |
|     | Tony Davis at USF (12/1/07)                     | 8 |
| 4.  | Staphon Blair vs. USC Upstate (11/23/14)        | 7 |
|     | Keith Clanton vs. Southern Miss (2/6/13)        | 7 |
|     | John Friday vs. Delaware State (1/10/87)        | 7 |
|     | John Friday vs. Western Illinois (1/5/87)       | 7 |
| 8.  | Tacko Fall vs. TCU (3/28/17)                    | 6 |
|     | Tacko Fall vs. Florida Atlantic (12/12/15)      | 6 |
|     | Keith Clanton vs. Saint Thomas (11/12/11)       | 6 |
|     | Anthony Williams vs. South Dakota St. (2/21/05) | 6 |
|     | Paul Reed vs. Stetson (1/2/02)                  | 6 |
|     | Dean Rossin vs. Florida Southern (2/9/80)       | 6 |

## **NATIONAL POLLS**

#### **Associated Press Poll**

#### **USA Today Coaches Poll**

## **WEEK-BY-WEEK**

| Rk | Team           | Record | Points | Rk | Team           | Record | Points |
|----|----------------|--------|--------|----|----------------|--------|--------|
| 1  | Kansas (37)    | 0-0    | 1,581  | 1  | Kansas (14)    | 0-0    | 771    |
| 2  | Kentucky (19)  | 0-0    | 1,529  | 2  | Kentucky (12)  | 0-0    | 761    |
| 3  | Gonzaga (1)    | 0-0    | 1,461  | 3  | Duke (4)       | 0-0    | 743    |
| 4  | Duke (4)       | 0-0    | 1,452  | 4  | Gonzaga (1)    | 0-0    | 699    |
| 5  | Virginia (2)   | 0-0    | 1,286  | 5  | Virginia (1)   | 0-0    | 656    |
| 6  | Tennessee (1)  | 0-0    | 1,268  | 6  | Tennessee      | 0-0    | 613    |
| 7  | Nevada         | 0-0    | 1,230  | 7  | North Carolina | 0-0    | 610    |
| 8  | North Carolina | 0-0    | 1,221  | 8  | Villanova      | 0-0    | 543    |
| 9  | Villanova (1)  | 0-0    | 1,085  | 9  | Nevada         | 0-0    | 521    |
| 10 | Michigan St    | 0-0    | 1,024  | 10 | Michigan St    | 0-0    | 486    |
| 11 | Auburn         | 0-0    | 974    | 11 | Kansas St      | 0-0    | 469    |
| 12 | Kansas St      | 0-0    | 922    | 12 | Auburn         | 0-0    | 432    |
| 13 | West Virginia  | 0-0    | 678    | 13 | West Virginia  | 0-0    | 343    |
| 14 | Oregon         | 0-0    | 638    | 14 | Syracuse       | 0-0    | 297    |
| 15 | Virginia Tech  | 0-0    | 630    | 15 | Florida St     | 0-0    | 287    |
| 16 | Syracuse       | 0-0    | 620    | 16 | Oregon         | 0-0    | 280    |
| 17 | Florida St     | 0-0    | 530    | 17 | Virginia Tech  | 0-0    | 272    |
| 18 | Mississippi St | 0-0    | 451    | 18 | Michigan       | 0-0    | 265    |
| 19 | Michigan       | 0-0    | 437    | 19 | Mississippi St | 0-0    | 213    |
| 20 | TCU            | 0-0    | 311    | 20 | UCLA           | 0-0    | 202    |
| 21 | UCLA           | 0-0    | 297    | 21 | TCU            | 0-0    | 153    |
| 22 | Clemson        | 0-0    | 268    | 22 | Purdue         | 0-0    | 107    |
| 23 | LSU            | 0-0    | 187    | 23 | Clemson        | 0-0    | 106    |
| 24 | Purdue         | 0-0    | 170    | 24 | Washington     | 0-0    | 75     |
| 25 | Washington     | 0-0    | 165    | 25 | Nebraska       | 0-0    | 67     |
|    | -              |        |        |    |                |        |        |

| Week      | AP      | Coaches | RPI |
|-----------|---------|---------|-----|
| Preseason | RV (15) | RV (5)  |     |
| Week 2    |         |         |     |
| Week 3    |         |         |     |
| Week 4    |         |         |     |
| Week 5    |         |         |     |
| Week 6    |         |         |     |
| Week 7    |         |         |     |
| Week 8    |         |         |     |
| Week 9    |         |         |     |
| Week 10   |         |         |     |
| Week 11   |         |         |     |
| Week 12   |         |         |     |
| Week 13   |         |         |     |
| Week 14   |         |         |     |
| Week 15   |         |         |     |
| Week 16   |         |         |     |
| Week 17   |         |         |     |
| Week 18   |         |         |     |
|           |         |         |     |

Others receiving votes: Loyola (Chi) 162, Marquette 124, Indiana 98, Florida 71, Nebraska 35, Maryland 28, Wisconsin 24, Notre Dame 22, Cincinnati 21, Alabama 15, UCF 15, Buffalo 14, Arizona 14, Louisville 11, Miami 10, San Diego St 9, USC 6, Butler 6, Texas Tech 6, Texas 5, Arizona St 3, St. John's 3, Providence 2, Xavier 2, Missouri 1, NC State 1, Marshall 1, Davidson 1

Others receiving votes: LSU 65, Loyola (Chi) 61, Florida 52, Indiana 34, Marquette 34, NC State 30, Cincinnati 30, Alabama 28, Maryland 26, Louisville 10, Providence 10, Buffalo 7, USC 6, Arizona 5, Butler 5, UCF 5, Wisconsin 4, Notre Dame 4, Texas 4, Missouri 3, Baylor 2, Miami 2, St. John's 1, Vanderbilt 1

#### **MISCELLANEOUS STATS**

#### **Points in Paint** Pts Off TOs 2nd Chance Pts **Fast Break Pts** Opp. W/L UCF Opp Diff UCF Opp Diff UCF Opp Diff UCF Opp Diff Date N6 Rider N11 FAU N15 vs. Fullerton N16 vs. TBA N18 vs. TBA N24 NKU N29 Alabama D2 at Missouri Grambling D11 Ga. Southern D16 Stetson Illinois State D21 <u>J2</u> Temple at UConn J13 at Wichita State J16 J19 Tulsa J23 at Tulane J27 at Memphis J31 UConn Houston F10 at SMU F13 S. Florida F16 Memphis F21 at Cincinnati F27 at S. Florida M2 at Houston M7 Cincinnati M9 at Temple

# **DUNK COUNTER**

| Player           | Dunks |
|------------------|-------|
| Terrell Allen    |       |
| Frank Bertz      |       |
| Chad Brown       |       |
| Aubrey Dawkins   |       |
| Ceasar DeJesus   |       |
| Myles Douglas    |       |
| Tacko Fall       |       |
| Dre Fuller Jr.   |       |
| Dayon Griffin    |       |
| Chance McSpadder | n     |
| Collin Smith     |       |
| BJ Taylor        |       |

# JOHNNY **DAWKINS**

# head coach | third season



Johnny Dawkins was named UCF's seventh head men's basketball coach on Mar. 23, 2016 and has had immediate success in his first two seasons with the Knights.

Dawkins took over a 12-18 squad that hadn't finished above .500 since 2012-13 and led the Knights to a 24-12 record in his first season at the helm, the sixth best turnaround in the nation. With just seven scholarship players due to transfers and injuries, the Knights earned the fourth seed – their highest ever – in the American Athletic Conference Tournament, eventually falling to league champion

SMU in the semifinals.

A season full of firsts, UCF hosted its first NIT game in 2016-17, defeating Colorado for the program's first ever win in an NIT or NCAA Tournament game. The Knights went on to defeat top seeded Illinois State on the road, before coming home to the first ever sell-out crowd at CFE Arena and winning 68-58 over Illinois to earn a spot in the NIT Final Four.

Under Dawkins' leadership, UCF led all of NCAA Division I in defensive field goal percentage in 2016-17, holding opponents to just 36.5 percent from the floor. The Knights were also sixth in the nation, allowing only 61.2 points per game, and gave up 45 or less points in four games over the course of the year.

Dawkins was named a finalist for both the Jim Phelan and Ben Jobe National Coach of the Year awards his first season at UCF, but he also guided a number of his players to accomplishments along the way.

#### 2016-17 Individual Honors

- Tacko Fall was named The American Defensive Player of the Year, Lefty
  Driesell Defensive All-America, and finalist for Kareem Abdul-Jabbar Award
- B.J. Taylor earned Second Team All-Conference honors from The American after leading UCF with 17.4 points per game
- Matt Williams set new UCF records for three-pointers in a career, in a season and in a game, before signing a professional contract with the Miami Heat

In year two at the helm, Dawkins had to deal with significant injuries to his three best players. His son, Aubrey Dawkins, missed the entire season with a shoulder injury, B.J. Taylor missed the first half of the season, and Tacko Fall missed the second half of the year. Taylor and Fall only played one game together.

Through the injuries, Dawkins led the Knights to a 19-13 record, second only to his first season record in the last five years of UCF Basketball.

The team also had a number of firsts in year two under Dawkins.

#### Firsts in 2017-18

- First win over UConn at home and first since joining The American
- First win over SMU since joining The American
- First win over Memphis on the road
- First win over a ranked opponent in a true road game, defeating No. 24 Alabama

And the defense was as good as ever in Dawkins' second year coaching the Black and Gold.

#### Defensive Accomplishments in 2017-18

- Held three opponents under 40 points

   Before the season, UCF had only held two opponents to less than 40 points in 33-year Division I history
- Set new school record, holding SMU to 37 points
- Ranked third in the nation, holding opponents to 61.7 points per game
- Ranked 10th in the nation, holding opponents to 40.1 percent from the field

### COACHING EXPERIENCE

| 2016-present | UCF            | Head Coach           |
|--------------|----------------|----------------------|
| 2008-16      | Stanford       | Head Coach           |
| 2000-08      | Duke           | Associate Head Coach |
| 2006-08      | USA Basketball | Player Personnel     |
| 1998-99      | Duke           | Assistant Coach      |
|              |                |                      |

### **NBA EXPERIENCE**

| 1994-95 | Detroit Pistons               |
|---------|-------------------------------|
| 1989-94 | Philadelphia 76ers            |
| 1986-89 | San Antonio Spurs             |
| 1986    | Drafted, Spurs - 10th Overall |

In two years, Johnny Dawkins has led UCF to new heights on the basketball court, but he has done an even better job with his players in the classroom. With Dawkins at the helm, the Knights men's basketball program recorded an average semester team GPA over 3.0 for the first time in recorded history. They then did it again, setting a new program record with an average semester GPA of 3.03 this spring.

#### STANFORD STINT

Stanford put together four 20-win seasons in Dawkins' tenure as head coach. He is only the second coach in Stanford history with at least four 20-win seasons. Stanford's success on the court came against some of the toughest schedules in the nation. During the 2015-16 season, the Cardinal faced the sixth-most difficult slate in the country. A nation-leading 17 of Stanford's 30 games came against RPI Top 50 squads. Stanford's strength of schedule was rated in the top 50 each of the past four seasons, including two in the top 20, with an average rank of 27.75.

The Cardinal basketball program also excelled in the classroom during Dawkins' tenure, earning at least three Pac-12 All-Academic selections for five consecutive seasons and producing back-to-back Pac-12 Scholar-Athlete of the Year recipients (2014, 2015). Stanford also received annual national academic recognition, with three players earning National Association of Basketball Coaches (NABC) Honors Court status in 2015. The Cardinal was one of 20 NCAA Division I teams to earn an NABC Team Academic Excellence Award last season.

In 2012, Dawkins mentored Chasson Randle to become the consummate student-athlete. Randle finished that season as Stanford's all-time leading scorer and earned the program's first Academic All-America First Team selection since 2006. Under Dawkins, Stanford recorded back-to-back perfect Academic Progress Rate scores of 1000 in both the 2012-13 and 2013-14 reports, the two most recent to be released by the NCAA.

Player development was also markedly improved at Stanford under Dawkins' tutelage. Four Cardinal players were selected in the NBA Draft following their collegiate careers.

#### LEARNING FROM A LEGEND

The Washington, D.C. native coached for 10 years under the legendary Mike Krzyzewski at Duke. During Dawkins' decade as a coach at Duke, the Blue Devils won a national championship (2001), tallied six ACC regular season championships, recorded seven ACC Tournament titles and posted a 330-60 record. In four consecutive seasons from 1999-2002, Duke finished the regular season ranked No. 1 in both national polls, a first in college basketball history. Duke reached a No. 1 national ranking in seven of the 10 seasons with Dawkins on the coaching staff.

While at Duke, he also served as the Player Personnel Director for the USA Basketball Senior National Team from 2006-08.

# 70 EXHIBITION • FLAGLER



#### **DECORATED DUKIE**

Following a prolific high school career at Mackin Catholic in Washington, D.C., Dawkins made his way to Duke, where he would become one of the most decorated players to step foot in Durham, North Carolina.

He played for the Blue Devils from 1983-86, earning Consensus All-America honors twice (1985, 1986). Dawkins was also voted as the 1986 Naismith National Player of the Year and named a Freshman All-American in 1983. During his collegiate career, he helped lead Duke to three NCAA Tournament berths, including an NCAA National Championship Game appearance in 1986. He was listed as an All-ACC honoree in all four seasons as a Blue Devil.

Dawkins finished his career as the school's all-time leading scorer and held that honor until 2006 when J.J. Redick surpassed his mark of 2,556 points. He recorded double-figure point totals in 129-of-133 collegiate games. Dawkins led the Blue Devils in scoring all four years, recording the fourth-highest season point total in school history with 809 in 1986. Dawkins remains Duke's career record-holder in field goals (1,026) and field goals attempted (2,019) while also owning the school's best single-season mark for field goals (331) during the 1986 campaign.

Dawkins was inducted into the Duke Sports Hall of Fame in September 1996. His jersey number 24 was retired by the school.

#### PROFESSIONAL EXPERIENCE

A 1986 first-round draft pick (10th overall) by San Antonio, Dawkins saw action in nine NBA seasons with the Spurs, Philadelphia 76ers and Detroit Pistons. He averaged 11.1 points and 5.5 assists over 541 career NBA games.

#### **GIVING BACK TO THE GAME**

Dawkins has served as a member of the National Association of Basketball Coaches Board of Directors since 2012. He also currently serves on the NCAA Division I Men's Basketball Ethics Coalition, an independent committee of current and former coaches, charged with promoting ethical conduct through leadership, education and mentoring opportunities, while identifying key issues challenging the coaching community.

### COACHING RECORD

| Year    | School     | Record  | Pct  |
|---------|------------|---------|------|
| 2008-09 | Stanford   | 20-14   | .588 |
| 2009-10 | Stanford   | 14-18   | .438 |
| 2010-11 | Stanford   | 15-16   | .484 |
| 2011-12 | Stanford   | 26-11   | .703 |
| 2012-13 | Stanford   | 19-15   | .559 |
| 2013-14 | Stanford   | 23-13   | .639 |
| 2014-15 | Stanford   | 24-13   | .649 |
| 2015-16 | Stanford   | 15-15   | .500 |
| 2016-17 | UCF        | 24-12   | .667 |
| 2017-18 | UCF        | 19-13   | .594 |
| Total   | 10 Seasons | 199-140 | .587 |

### COACHING HIGHLIGHTS

| 2008-09 | CBI Semifinals                                     |
|---------|--|
| 2011-12 | NIT Champions                                      |
| 2012-13 | NIT Second Round                                   |
| 2013-14 | NCAA Sweet 16                                      |
| 2014-15 | NIT Champions                                      |
| 2015-16 | NIT Semifinals                                     |
|         | Finalist for Jim Phelan National Coach of the Year |
|         | Finalist for Ben Jobe National Coach of the Year   |
|         |  |

## **COLLEGIATE CAREER**

| 1982-86 | Duke University                      |
|---------|--------------------------------------|
| 1985-86 | Naismith National Player of the Year |
|         | Consensus First Team All-America     |
|         | First Team All-ACC                   |
|         | NCAA East Regional MVP               |
|         | ACC Tournament MVP                   |
|         | Duke Team MVP                        |
|         | Duke Co-Captain                      |
| 1984-85 | Consensus First Team All-America     |
| _       | First Team All-ACC                   |
|         | Duke Team MVP                        |
| 1983-84 | Second Team All-ACC                  |
|         | Duke Team MVP                        |
| 1982-83 | Freshman All-America                 |
|         | Second Team All-ACC                  |
|         | Duke Team MVP                        |
|         |                                      |

### THE DAWKINS FILE

| Hometown    | Washington, D.C. |
|-------------|------------------|
| High School | Mackin Catholic  |
| College     | Duke, 1986       |

# **BJTAYLOR**

6-2 | 195 | r-senior | guard orlando, fla. | boone hs



### 2017-18 HIGHS

| Points       | 26 | at Tulsa (2/21/18)                |
|--------------|----|-----------------------------------|
| Rebounds     | 6  | Tulane (3/4/18)                   |
| Assists      | 6  | USF (2/14/18)                     |
| Steals       | 2  | Tulane (3/4/18)                   |
| Blocks       |    |                                   |
| FG made      | 8  | 3x, last #11 Wichita St. (3/1/18) |
| FG attempts  | 21 | #11 Wichita St. (3/1/18)          |
| 3FG made     | 4  | at Tulsa (2/21/18)                |
| 3FG attempts | 8  | #11 Wichita St. (3/1/18)          |
| FT made      | 10 | at USF (1/20/18)                  |
| FT attempts  | 12 | Tulane (3/4/18)                   |
|              |    |                                   |

#### **CAREER HIGHS**

| Points       | 33 | Tulane (1/14/15)          |
|--------------|----|---------------------------|
| Rebounds     | 9  | Stetson (11/16/14)        |
| Assists      | 10 | vs. Miss State (11/17/16) |
| Steals       | 4  | Seattle (11/26/16)        |
| Blocks       | 1  | 3x, last USF (1/17/17)    |
| FG made      | 11 | Tulane (1/14/15)          |
| FG attempts  | 21 | #11 Wichita St. (3/1/18)  |
| 3FG made     | 6  | USC Upstate (11/23/14)    |
| 3FG attempts | 10 | Memphis (2/22/15)         |
| FT made      | 13 | at Memphis (1/17/15)      |
| FT attempts  | 15 | at Memphis (1/17/15)      |

## **MISCELLANEOUS GAME STATS**

| Led team in scoring    | 34 |
|------------------------|----|
| Led team in rebounds   | 1  |
| Led team in assists    | 36 |
| Double Figure Points   | 56 |
| Double Figure Rebounds |    |
| Double-Doubles         | 1  |
| 20-Point Games         | 20 |
| 30-Point Games         | 1  |
| 3+ Three Pointers      | 18 |
| 5+ Assists             | 16 |
| 3+ Steals              | 3  |
| 3+ Blocks              |    |
|                        |    |

## KNIGHT NOTES

#### 2018-19

- Named Preseason Player of the Year in The American
- Also named Preseason First Team All-Conference by the league's coaches
- Additionally, named Preseason First Team All-Conference by FanRag Sports, NCAA.com, Blue Ribbon Yearbook, NBC Sports
- NCAA.com named Taylor the #5 best senior heading into 2018-19 season

#### 2017-18

- Became the 19th member of UCF's 1,000-Point Club and now has 1,092 points in his three seasons on the court.
- He is the third fastest to 1,000 points in UCF's Division I era.
- With 269 career free throws made, he's now 10th in UCF history.
- Named Preseason First Team All-Conference by The American.
- Injured during first game of the season and missed 16 straight games with foot injury.
- Had seven 20-point performances in final 14 games of the season.
- Led UCF with 15.9 points per game and would have ranked fifth in The American if qualified due to games played.
- One of three Knights in the last 20 years to score 15+ ppg in back-to-back seasons.
- Also led the Knights with 3.2 assists per game.
- Knocked down 26 threes, shooting a team and career high 38.8 percent from long distance.

#### 2016-17

- Earned Second Team All-Conference honors from The American.
- Led the Knights and ranked fourth in The American with 17.4 ppg.
- Also led the team and ranked 10th in the league with 3.5 assists per game.

## **GAME-BY-GAME**

|                    |          |    |     | Tot    | al   | 3-Pc    | oint - | F-Th   | row   |     | Rebo | und | s   |    |    |    |     |     |     |      |
|--------------------|----------|----|-----|--------|------|---------|--------|--------|-------|-----|------|-----|-----|----|----|----|-----|-----|-----|------|
| Opponent           | Date     | gs | min | fg-fga | fg%  | 3fg-fga | 3fg%   | ft-fta | ft%   | off | def  | tot | avg | pf | а  | to | blk | stl | pts | avg  |
| MERCER             | 11/10/17 | *  | 26  | 3-7    | .429 | 2-4     | .500   | 4-7    | .571  | 0   | 1    | 1   | 1.0 | 2  | 4  | 2  | 0   | 1   | 12  | 12.0 |
| CINCINNATI         | 01/16/18 |    | 21  | 3-7    | .429 | 0-0     | .000   | 0-2    | .000  | 0   | 1    | 1   | 1.0 | 1  | 1  | 1  | 0   | 0   | 6   | 9.0  |
| at South Florida   | 01/20/18 |    | 31  | 6-16   | .375 | 3-6     | .500   | 10-11  | .909  | 0   | 2    | 2   | 1.3 | 2  | 5  | 0  | 0   | 1   | 25  | 14.3 |
| at Wichita State   | 01/25/18 | *  | 33  | 4-15   | .267 | 1-3     | .333   | 3-4    | .750  | 0   | 1    | 1   | 1.3 | 3  | 5  | 1  | 0   | 0   | 12  | 13.8 |
| CONNECTICUT        | 01/31/18 | *  | 28  | 7-10   | .700 | 1-2     | .500   | 5-10   | .500  | 0   | 1    | 1   | 1.2 | 1  | 2  | 1  | 0   | 1   | 20  | 15.0 |
| HOUSTON            | 02/03/18 | *  | 30  | 6-12   | .500 | 1-2     | .500   | 2-2    | 1.000 | 0   | 1    | 1   | 1.2 | 2  | 4  | 4  | 0   | 0   | 15  | 15.0 |
| at Cincinnati      | 02/06/18 | *  | 12  | 0-5    | .000 | 0-2     | .000   | 0-0    | .000  | 0   | 0    | 0   | 1.0 | 0  | 0  | 1  | 0   | 0   | 0   | 12.9 |
| at Memphis         | 02/11/18 | *  | 36  | 7-18   | .389 | 3-7     | .429   | 5-7    | .714  | 0   | 2    | 2   | 1.1 | 0  | 4  | 3  | 0   | 0   | 22  | 14.0 |
| SOUTH FLORIDA      | 02/14/18 | *  | 36  | 8-15   | .533 | 1-5     | .200   | 4-4    | 1.000 | 0   | 2    | 2   | 1.2 | 0  | 6  | 1  | 0   | 0   | 21  | 14.8 |
| SOUTHERN METHODIST | 02/17/18 | *  | 27  | 1-6    | .167 | 0-2     | .000   | 5-6    | .833  | 0   | 3    | 3   | 1.4 | 0  | 2  | 4  | 0   | 0   | 7   | 14.0 |
| at Tulsa           | 02/21/18 | *  | 38  | 8-19   | .421 | 4-7     | .571   | 6-8    | .750  | 1   | 2    | 3   | 1.6 | 1  | 4  | 2  | 0   | 1   | 26  | 15.1 |
| at Temple          | 02/25/18 | *  | 31  | 1-7    | .143 | 1-3     | .333   | 6-10   | .600  | 0   | 2    | 2   | 1.6 | 0  | 0  | 1  | 0   | 1   | 9   | 14.6 |
| WICHITA STATE      | 03/01/18 | *  | 42  | 8-21   | .381 | 3-8     | .375   | 4-6    | .667  | 0   | 2    | 2   | 1.6 | 2  | 5  | 2  | 0   | 0   | 23  | 15.2 |
| TULANE             | 03/04/18 | *  | 37  | 5-13   | .385 | 1-3     | .333   | 8-12   | .667  | 0   | 6    | 6   | 1.9 | 1  | 3  | 3  | 0   | 2   | 19  | 15.5 |
| vs East Carolina   | 03/08/18 | *  | 32  | 6-14   | .429 | 2-7     | .286   | 3-8    | .375  | 1   | 2    | 3   | 2.0 | 2  | 4  | 0  | 0   | 0   | 17  | 15.6 |
| at Houston         | 03/09/18 | *  | 34  | 7-16   | .438 | 3-6     | .500   | 3-4    | .750  | 1   | 1    | 2   | 2.0 | 3  | 2  | 2  | 0   | 1   | 20  | 15.9 |
| Totals             |          | 14 | 494 | 80-201 | .398 | 26-67   | .388   | 68-101 | .673  | 3   | 29   | 32  | 2.0 | 20 | 51 | 28 | 0   | 8   | 254 | 15.9 |

Games played: 16 Minutes per Game: 30.9 Points per Game: 15.9 FG Percent: 39.8 3FG Percent: 38.8 FT Percent: 67.3 Rebounds Per Game: 2.0 Assists Per Game: 3.2 Turnovers Per Game: 1.8 Assist/Turnover Ratio: 1.8 Steals Per Game: 0.5 Blocks Per Game: 0.0

|         |    |    | Minute | 'S   | Totals | s   |      | 3-Po | int |      | Free | Throw. | s    | Reb | ounds |     |     |     |    |     |     |     |     | Scoring | g    |
|---------|----|----|--------|------|--------|-----|------|------|-----|------|------|--------|------|-----|-------|-----|-----|-----|----|-----|-----|-----|-----|---------|------|
| Year    | GP | GS | Min    | Avg  | FG     | FGA | Pct  | FG   | FGA | Pct  | FT   | FTA    | Pct  | Off | Def   | Tot | Avg | PF  | FO | Ast | T/O | Blk | Stl | Pts     | Avg  |
| 2014-15 | 26 | 26 | 855    | 32.9 | 107    | 286 | .374 | 45   | 129 | .349 | 75   | 106    | .708 | 10  | 67    | 77  | 3.0 | 38  | 0  | 65  | 32  | 2   | 24  | 334     | 12.8 |
| 2016-17 | 29 | 28 | 1057   | 36.4 | 165    | 399 | .414 | 48   | 141 | .340 | 126  | 175    | .720 | 11  | 105   | 116 | 4.0 | 60  | 1  | 101 | 64  | 1   | 32  | 504     | 17.4 |
| 2017-18 | 16 | 14 | 495    | 30.9 | 80     | 201 | .398 | 26   | 67  | .388 | 68   | 101    | .673 | 3   | 29    | 32  | 2.0 | 20  | 0  | 51  | 28  | 0   | 8   | 254     | 15.9 |
| Total   | 71 | 68 | 2,407  | 33.9 | 352    | 886 | .397 | 119  | 337 | .353 | 269  | 382    | .704 | 24  | 201   | 225 | 3.2 | 118 | 1  | 217 | 124 | 3   | 64  | 1,092   | 15.4 |



# TERRELLALLEN

6-3 | 185 | r-junior | guard upper marlboro, md. | dematha catholic



# **KNIGHT NOTES**

#### 2017-18

- Played in all 32 games, starting 22 in first season on the court with the Knights.
- Led the Knights with 88 assists and 43 steals.
- Finished 10th in the The American with 1.3 steals per game.
- Recorded multiple assists in 23 of 32 games.
- Averaged 5.5 points and 3.0 rebounds in 30.0 minutes per game.
- Named to American Athletic Conference Honor Roll once.
- $\bullet$  ECU (3/8): Recorded a season high and tied a career best with five steals in the First Round win.
- Tulane (3/4): Had three steals, including one in the final moments to seal the victory.
- UConn (1/10): Scored 12 points on 4-of-7 shooting.
- ECU (12/31): Grabbed a season high six rebounds.
- Stetson (12/19): Dished out a career high nine assists.
- Southern (12/9): Had eight points, six assists, four rebounds and two steals.
- Alabama (12/3): Led UCF to win with 16 points, eight assists and four steals.
- Missouri (11/30): Scored nine points and had four rebounds.
- Gardner-Webb (11/15): Scored 12 points on perfect 4-for-4 shooting, with three assists and three steals in first start with the Knights.
- Mercer (11/10): Scored six points, had three rebounds and three steals in debut as a Knight.

#### 2017-18 HIGHS

| Points       | 16 | at #24 Alabama (12/3/17)          |
|--------------|----|-----------------------------------|
| Rebounds     | 6  | 4x, last UConn (1/31/18)          |
| Assists      | 9  | at Stetson (12/19/17)             |
| Steals       | 5  | vs. ECU (3/8/18)                  |
| Blocks       |    | <del>-</del>                      |
| FG made      | 6  | at #24 Alabama (12/3/17)          |
| FG attempts  | 11 | 2x, last at SMU (12/27/17)        |
| 3FG made     | 2  | at UConn (1/10/18)                |
| 3FG attempts | 3  | 2x, last #11 Cincinnati (1/16/18) |
| FT made      | 6  | 2x, last SELA (12/12/17)          |
| FT attempts  | 7  | 2x, last SELA (12/12/17)          |
|              |    |                                   |

#### **CAREER HIGHS**

| Points       | 20 | at William & Mary (2/20/16)   |
|--------------|----|-------------------------------|
|              |    |                               |
| Rebounds     | 8  | at Hofstra (1/14/16)          |
| Assists      | 9  | at Stetson (12/19/17)         |
| Steals       | 5  | 2x, last vs. ECU (3/8/18)     |
| Blocks       | 1  | 4x, last vs. Hofstra (3/5/16) |
| FG made      | 8  | Elon (2/18/16)                |
| FG attempts  | 13 | 3x, last at JMU (1/21/16)     |
| 3FG made     | 2  | 4x, last at UConn (1/10/18)   |
| 3FG attempts | 5  | 3x, last vs. Hofstra (3/5/16) |
| FT made      | 10 | Delaware (2/25/16)            |
| FT attempts  | 15 | High Point (11/18/15)         |
|              |    |                               |

### **MISCELLANEOUS GAME STATS**

| Led team in scoring    | 8  |
|------------------------|----|
| Led team in rebounds   | 2  |
| Led team in assists    | 29 |
| Double Figure Points   | 18 |
| Double Figure Rebounds |    |
| Double-Doubles         |    |
| 20-Point Games         | 1  |
| 30-Point Games         |    |
| 3+ Three Pointers      |    |
| 5+ Assists             | 15 |
| 3+ Steals              | 14 |
| 3+ Blocks              |    |
|                        |    |

# **GAME-BY-GAME**

|                             |          |    |     | Tot    | tal   | 3-P     | oint  | F-Throw |       | 1   | Rebounds |     |     |    |    |    |     |     |     |     |
|-----------------------------|----------|----|-----|--------|-------|---------|-------|---------|-------|-----|----------|-----|-----|----|----|----|-----|-----|-----|-----|
| Opponent                    | Date     | gs | min | fg-fga | fg%   | 3fg-fga | 3fg%  | ft-fta  | ft%   | off | def      | tot | avg | pf | а  | to | blk | stl | pts | avg |
| MERCER                      | 11/10/17 |    | 21  | 0-0    | .000  | 0-0     | .000  | 6-6     | 1.000 | 0   | 3        | 3   | 3.0 | 3  | 1  | 0  | 0   | 3   | 6   | 6.0 |
| GARDNER-WEBB                | 11/15/17 | *  | 37  | 4-4    | 1.000 | 1-1     | 1.000 | 3-7     | .429  | 0   | 4        | 4   | 3.5 | 2  | 3  | 2  | 0   | 3   | 12  | 9.0 |
| WILLIAM & MARY              | 11/18/17 | *  | 6   | 1-1    | 1.000 | 0-0     | .000  | 0-0     | .000  | 0   | 2        | 2   | 3.0 | 1  | 1  | 0  | 0   | 0   | 2   | 6.7 |
| vs Nebraska                 | 11/23/17 | *  | 24  | 3-6    | .500  | 0-0     | .000  | 1-4     | .250  | 0   | 2        | 2   | 2.8 | 4  | 2  | 2  | 0   | 0   | 7   | 6.8 |
| vs West Virginia University | 11/24/17 | *  | 32  | 0-4    | .000  | 0-2     | .000  | 2-2     | 1.000 | 0   | 2        | 2   | 2.6 | 3  | 3  | 3  | 0   | 2   | 2   | 5.8 |
| vs Saint John's (NY)        | 11/26/17 | *  | 38  | 1-2    | .500  | 0-1     | .000  | 0-0     | .000  | 0   | 2        | 2   | 2.5 | 3  | 2  | 2  | 0   | 1   | 2   | 5.2 |
| MISSOURI                    | 11/30/17 | *  | 38  | 3-11   | .273  | 1-3     | .333  | 2-3     | .667  | 3   | 1        | 4   | 2.7 | 3  | 2  | 3  | 0   | 0   | 9   | 5.7 |
| at Alabama                  | 12/03/17 | *  | 40  | 6-10   | .600  | 1-2     | .500  | 3-4     | .750  | 1   | 4        | 5   | 3.0 | 3  | 8  | 5  | 0   | 4   | 16  | 7.0 |
| SOUTHERN UNIVERSITY         | 12/09/17 | *  | 36  | 3-9    | .333  | 0-2     | .000  | 2-2     | 1.000 | 1   | 3        | 4   | 3.1 | 0  | 6  | 2  | 0   | 2   | 8   | 7.1 |
| SOUTHEASTERN LOUISIAN       | 12/12/17 | *  | 37  | 3-6    | .500  | 0-1     | .000  | 6-7     | .857  | 0   | 3        | 3   | 3.1 | 3  | 2  | 4  | 0   | 2   | 12  | 7.6 |
| at Stetson                  | 12/19/17 | *  | 30  | 3-5    | .600  | 0-0     | .000  | 0-0     | .000  | 0   | 2        | 2   | 3.0 | 0  | 9  | 1  | 0   | 0   | 6   | 7.5 |
| SOUTH CAROLINA STATE        | 12/21/17 | *  | 30  | 2-4    | .500  | 0-0     | .000  | 0-0     | .000  | 0   | 0        | 0   | 2.8 | 2  | 5  | 3  | 0   | 2   | 4   | 7.2 |
| at Southern Methodist       | 12/27/17 | *  | 39  | 2-11   | .182  | 1-1     | 1.000 | 0-0     | .000  | 2   | 3        | 5   | 2.9 | 1  | 3  | 3  | 0   | 1   | 5   | 7.0 |
| at East Carolina            | 12/31/17 | *  | 37  | 3-7    | .429  | 1-2     | .500  | 2-4     | .500  | 1   | 5        | 6   | 3.1 | 3  | 5  | 5  | 0   | 3   | 9   | 7.1 |
| MEMPHIS                     | 01/03/18 | *  | 40  | 4-8    | .500  | 0-1     | .000  | 0-0     | .000  | 1   | 3        | 4   | 3.2 | 2  | 4  | 1  | 0   | 1   | 8   | 7.2 |
| TEMPLE                      | 01/07/18 | *  | 38  | 2-6    | .333  | 0-1     | .000  | 1-2     | .500  | 1   | 0        | 1   | 3.1 | 2  | 7  | 2  | 0   | 2   | 5   | 7.1 |
| at Connecticut              | 01/10/18 | *  | 37  | 4-7    | .571  | 2-2     | 1.000 | 2-2     | 1.000 | 0   | 4        | 4   | 3.1 | 3  | 2  | 3  | 0   | 0   | 12  | 7.4 |
| CINCINNATI                  | 01/16/18 | *  | 39  | 3-10   | .300  | 1-3     | .333  | 0-0     | .000  | 1   | 1        | 2   | 3.1 | 3  | 2  | 4  | 0   | 0   | 7   | 7.3 |
| at South Florida            | 01/20/18 | *  | 36  | 3-5    | .600  | 0-0     | .000  | 0-2     | .000  | 0   | 6        | 6   | 3.2 | 1  | 2  | 0  | 0   | 1   | 6   | 7.3 |
| at Wichita State            | 01/25/18 | *  | 23  | 1-4    | .250  | 0-2     | .000  | 4-6     | .667  | 2   | 4        | 6   | 3.4 | 4  | 1  | 2  | 0   | 0   | 6   | 7.2 |
| CONNECTICUT                 | 01/31/18 | *  | 28  | 1-9    | .111  | 0-2     | .000  | 0-1     | .000  | 3   | 3        | 6   | 3.5 | 1  | 3  | 1  | 0   | 0   | 2   | 7.0 |
| HOUSTON                     | 02/03/18 | *  | 22  | 1-2    | .500  | 1-1     | 1.000 | 0-0     | .000  | 0   | 2        | 2   | 3.4 | 4  | 2  | 1  | 0   | 2   | 3   | 6.8 |
| at Cincinnati               | 02/06/18 | *  | 29  | 3-4    | .750  | 0-1     | .000  | 0-0     | .000  | 0   | 1        | 1   | 3.3 | 4  | 0  | 2  | 0   | 0   | 6   | 6.7 |
| at Memphis                  | 02/11/18 |    | 23  | 2-2    | 1.000 | 0-0     | .000  | 0-0     | .000  | 1   | 1        | 2   | 3.3 | 2  | 3  | 1  | 0   | 2   | 4   | 6.6 |
| SOUTH FLORIDA               | 02/14/18 |    | 26  | 1-3    | .333  | 1-1     | 1.000 | 0-0     | .000  | 0   | 2        | 2   | 3.2 | 1  | 3  | 1  | 0   | 1   | 3   | 6.5 |
| SOUTHERN METHODIST          | 02/17/18 |    | 33  | 1-2    | .500  | 0-0     | .000  | 2-2     | 1.000 | 1   | 3        | 4   | 3.2 | 2  | 3  | 0  | 0   | 1   | 4   | 6.4 |
| at Tulsa                    | 02/21/18 |    | 24  | 0-1    | .000  | 0-0     | .000  | 0-0     | .000  | 1   | 0        | 1   | 3.2 | 5  | 2  | 1  | 0   | 0   | 0   | 6.2 |
| at Temple                   | 02/25/18 |    | 31  | 2-7    | .286  | 0-1     | .000  | 0-0     | .000  | 0   | 0        | 0   | 3.0 | 1  | 1  | 0  | 0   | 2   | 4   | 6.1 |
| WICHITA STATE               | 03/01/18 |    | 13  | 0-1    | .000  | 0-0     | .000  | 0-0     | .000  | 0   | 0        | 0   | 2.9 | 0  | 0  | 0  | 0   | 0   | 0   | 5.9 |
| TULANE                      | 03/04/18 |    | 25  | 1-1    | 1.000 | 0-0     | .000  | 0-0     | .000  | 0   | 3        | 3   | 2.9 | 3  | 0  | 0  | 0   | 3   | 2   | 5.7 |
| vs East Carolina            | 03/08/18 |    | 26  | 0-1    | .000  | 0-0     | .000  | 2-2     | 1.000 | 1   | 3        | 4   | 3.0 | 3  | 1  | 1  | 0   | 5   | 2   | 5.6 |
| at Houston                  | 03/09/18 |    | 22  | 0-3    | .000  | 0-0     | .000  | 2-2     | 1.000 | 1   | 3        | 4   | 3.0 | 5  | 0  | 0  | 0   | 0   | 2   | 5.5 |
| Totals                      |          | 22 | 960 | 63-156 | .404  | 10-30   | .333  | 40-58   | .690  | 21  | 75       | 96  | 3.0 | 77 | 88 | 55 | 0   | 43  | 176 | 5.5 |

Games played: 32 Rebounds Per Game: 3.0 Minutes per Game: 3.0.1 Points per Game: 5.5 Turnovers Per Game: 1.7 FG Percent: 40.4 Assist/Turnover Ratio: 1.6 3FG Percent: 33.3 Steals Per Game: 1.3 Terpercent: 69.0 Blocks Per Game: 0.0

|         |    |    | Minute | ?S   | Total. | s   |      | 3-Po | int |      | Free | Throws | S    | Reb | ounds |     |     |     |    |     |     |     |     | Scorin | ng  |
|---------|----|----|--------|------|--------|-----|------|------|-----|------|------|--------|------|-----|-------|-----|-----|-----|----|-----|-----|-----|-----|--------|-----|
| Year    | GP | GS | Min    | Avg  | FG     | FGA | Pct  | FG   | FGA | Pct  | FT   | FTA    | Pct  | Off | Def   | Tot | Avg | PF  | FO | Ast | T/O | Blk | Stl | Pts    | Avg |
| 2016-17 | 31 | 29 | 1021   | 32.9 | 94     | 231 | .407 | 18   | 56  | .321 | 98   | 117    | .838 | 16  | 77    | 93  | 3.0 | 88  | 1  | 107 | 55  | 4   | 48  | 304    | 9.8 |
| 2017-18 | 32 | 22 | 960    | 30.0 | 63     | 156 | .404 | 10   | 30  | .333 | 40   | 58     | .690 | 21  | 75    | 96  | 3.0 | 77  | 2  | 88  | 55  | 0   | 43  | 176    | 5.5 |
| Total   | 63 | 51 | 1,981  | 31.4 | 157    | 387 | .406 | 28   | 86  | .326 | 138  | 175    | .789 | 37  | 152   | 192 | 3.0 | 165 | 3  | 195 | 110 | 4   | 91  | 480    | 7.6 |



# DREFULLER JR.

6-5 | 210 | freshman | guard fayetteville, n.c. | admiral farragut (fla.)



# **KNIGHT NOTES**

### **High School**

- Played final three seasons at Admiral Farragut Academy in St. Petersburg, Fla.
- Led his team to the regionals
- Nominated for the McDonald's All-American Game
- Earned First Team All-Conference honors
- Named Spectrum Sports Player of the Week
- Honor Roll student

## 2018-19 HIGHS

| Points       | <br> |
|--------------|------|
| Rebounds     | <br> |
| Assists      | <br> |
| Steals       | <br> |
| Blocks       | <br> |
| FG made      | <br> |
| FG attempts  | <br> |
| 3FG made     | <br> |
| 3FG attempts | <br> |
| FT made      | <br> |
| FT attempts  | <br> |
| •            |      |

### **CAREER HIGHS**

| Points       | <br> |
|--------------|------|
| Rebounds     | <br> |
| Assists      | <br> |
| Steals       | <br> |
| Blocks       | <br> |
| FG made      | <br> |
| FG attempts  | <br> |
| 3FG made     | <br> |
| 3FG attempts | <br> |
| FT made      | <br> |
| FT attempts  | <br> |

### **MISCELLANEOUS GAME STATS**

| Led team in scoring    |  |
|------------------------|--|
| Led team in rebounds   |  |
| Led team in assists    |  |
| Double Figure Points   |  |
| Double Figure Rebounds |  |
| Double-Doubles         |  |
| 20-Point Games         |  |
| 30-Point Games         |  |
| 3+ Three Pointers      |  |
| 5+ Assists             |  |
| 3+ Steals              |  |
| 3+ Blocks              |  |

## **GAME-BY-GAME**



# CEASAR**DEJESUS**

6-2 | 190 | r-sophomore | guard west new york, n.j. | mt. zion prep (md.)



## KNIGHT NOTES

#### 2017-18

- Played in and started all 32 games as a redshirt freshman, the most games started by a UCF freshman in program history.
- Named The American Rookie of the Week three times.
- Fifth on the team with 8.6 points per game.
- Also averaged 2.3 rebounds and was fourth on the team with 1.8 assists per game.
- Scored in double figures 10 times, leading the team in scoring in four games.
- Was fourth on the team with 24 steals, recording three steals in a game twice.
- Was 12th in The American with a .742 free throw percentage and improved that to second during league play with an .872 mark.
- Houston (3/9): Scored 10 points and grabbed three rebounds.
- ECU (3/8): Went 2-for-2 from beyond the arc for nine points.
- Houston (2/3): Scored 10 points and went 5-of-6 from the free throw line.
- UConn (1/10): Led the Knights with 13 points.
- Temple (1/7): Had 13 points and a season high with three steals.
- Memphis (1/3): Scored 14 points on 4-of-9 shooting.
- ECU (12/31): Scored 15 points in the road win.
- Stetson (12/19): Grabbed a season high six rebounds.
- Nebraska (11/23): Had 15 points on 6-of-10 shoot in win.
- restrance (11/25). Had 15 points on 0 of 10 shoot in with
- William & Mary (11/18): Scored 11 points, had three assists and recorded two steals.
- $\bullet$  Mercer (11/10): Led UCF with a season high 16 points and three steals in collegiate debut.

#### 2017-18 HIGHS

| Points       | 16 | Mercer (11/10/17)                |
|--------------|----|----------------------------------|
| Rebounds     | 6  | at Stetson (12/19/17)            |
| Assists      | 4  | 2x, last at UConn (1/10/18)      |
| Steals       | 3  | 2x, last Temple (1/7/18)         |
| Blocks       |    |                                  |
| FG made      | 6  | 2x, last vs. Nebraska (11/23/17) |
| FG attempts  | 13 | at ECU (12/31/17)                |
| 3FG made     | 3  | at ECU (12/31/17)                |
| 3FG attempts | 5  | at ECU (12/31/17)                |
| FT made      | 5  | 4x, last Houston (2/3/18)        |
| FT attempts  | 7  | Mercer (11/10/17)                |
|              |    |                                  |

### **CAREER HIGHS**

| Points       | 16 | Mercer (11/10/17)                |
|--------------|----|----------------------------------|
| Rebounds     | 6  | at Stetson (12/19/17)            |
| Assists      | 4  | 2x, last at UConn (1/10/18)      |
| Steals       | 3  | 2x, last Temple (1/7/18)         |
| Blocks       |    |                                  |
| FG made      | 6  | 2x, last vs. Nebraska (11/23/17) |
| FG attempts  | 13 | at ECU (12/31/17)                |
| 3FG made     | 3  | at ECU (12/31/17)                |
| 3FG attempts | 5  | at ECU (12/31/17)                |
| FT made      | 5  | 4x, last Houston (2/3/18)        |
| FT attempts  | 7  | Mercer (11/10/17)                |

## **MISCELLANEOUS GAME STATS**

| Led team in scoring    | 4  |
|------------------------|----|
| Led team in rebounds   | 1  |
| Led team in assists    | 6  |
| Double Figure Points   | 10 |
| Double Figure Rebounds |    |
| Double-Doubles         |    |
| 20-Point Games         |    |
| 30-Point Games         |    |
| 3+ Three Pointers      | 1  |
| 5+ Assists             |    |
| 3+ Steals              | 2  |
| 3+ Blocks              |    |

# **GAME-BY-GAME**

|                             |          |    |     | Tot    | al   | 3-P     | oint  | F-Th   | row   |     | Rebo | und | s   |    |    |    |     |     |     |      |
|-----------------------------|----------|----|-----|--------|------|---------|-------|--------|-------|-----|------|-----|-----|----|----|----|-----|-----|-----|------|
| Opponent                    | Date     | gs | min | fg-fga | fg%  | 3fg-fga | 3fg%  | ft-fta | ft%   | off | def  | tot | avg | pf | а  | to | blk | stl | pts | avg  |
| MERCER                      | 11/10/17 | *  | 30  | 6-9    | .667 | 0-1     | .000  | 4-7    | .571  | 2   | 0    | 2   | 2.0 | 1  | 1  | 3  | 0   | 3   | 16  | 16.0 |
| GARDNER-WEBB                | 11/15/17 | *  | 25  | 2-11   | .182 | 0-4     | .000  | 4-5    | .800  | 0   | 3    | 3   | 2.5 | 0  | 0  | 1  | 0   | 2   | 8   | 12.0 |
| WILLIAM & MARY              | 11/18/17 | *  | 38  | 3-8    | .375 | 0-0     | .000  | 5-6    | .833  | 2   | 1    | 3   | 2.7 | 1  | 3  | 3  | 0   | 2   | 11  | 11.7 |
| vs Nebraska                 | 11/23/17 | *  | 34  | 6-10   | .600 | 0-0     | .000  | 3-5    | .600  | 0   | 3    | 3   | 2.8 | 3  | 3  | 2  | 0   | 0   | 15  | 12.5 |
| vs West Virginia University | 11/24/17 | *  | 25  | 1-8    | .125 | 0-0     | .000  | 2-2    | 1.000 | 0   | 0    | 0   | 2.2 | 1  | 0  | 2  | 0   | 0   | 4   | 10.8 |
| vs Saint John's (NY)        | 11/26/17 | *  | 24  | 2-8    | .250 | 0-1     | .000  | 1-2    | .500  | 0   | 1    | 1   | 2.0 | 3  | 2  | 4  | 0   | 2   | 5   | 9.8  |
| MISSOURI                    | 11/30/17 | *  | 25  | 3-8    | .375 | 1-2     | .500  | 0-0    | .000  | 0   | 3    | 3   | 2.1 | 1  | 4  | 2  | 0   | 0   | 7   | 9.4  |
| at Alabama                  | 12/03/17 | *  | 11  | 2-5    | .400 | 1-1     | 1.000 | 1-2    | .500  | 0   | 0    | 0   | 1.9 | 1  | 0  | 1  | 0   | 0   | 6   | 9.0  |
| SOUTHERN UNIVERSITY         | 12/09/17 | *  | 20  | 3-6    | .500 | 1-4     | .250  | 2-2    | 1.000 | 1   | 2    | 3   | 2.0 | 0  | 3  | 3  | 0   | 1   | 9   | 9.0  |
| SOUTHEASTERN LOUISIAN       | 12/12/17 | *  | 33  | 3-7    | .429 | 1-2     | .500  | 2-4    | .500  | 1   | 3    | 4   | 2.2 | 1  | 3  | 1  | 0   | 0   | 9   | 9.0  |
| at Stetson                  | 12/19/17 | *  | 21  | 2-5    | .400 | 0-1     | .000  | 0-0    | .000  | 0   | 6    | 6   | 2.6 | 2  | 1  | 2  | 0   | 0   | 4   | 8.6  |
| SOUTH CAROLINA STATE        | 12/21/17 | *  | 24  | 3-4    | .750 | 0-0     | .000  | 2-3    | .667  | 1   | 2    | 3   | 2.6 | 3  | 2  | 0  | 0   | 1   | 8   | 8.5  |
| at Southern Methodist       | 12/27/17 | *  | 30  | 4-9    | .444 | 1-1     | 1.000 | 0-0    | .000  | 1   | 2    | 3   | 2.6 | 3  | 2  | 5  | 0   | 0   | 9   | 8.5  |
| at East Carolina            | 12/31/17 | *  | 30  | 5-13   | .385 | 3-5     | .600  | 2-2    | 1.000 | 0   | 3    | 3   | 2.6 | 1  | 2  | 1  | 0   | 2   | 15  | 9.0  |
| MEMPHIS                     | 01/03/18 | *  | 38  | 4-9    | .444 | 1-3     | .333  | 5-6    | .833  | 0   | 0    | 0   | 2.5 | 1  | 2  | 3  | 0   | 1   | 14  | 9.3  |
| TEMPLE                      | 01/07/18 | *  | 38  | 4-10   | .400 | 1-3     | .333  | 4-4    | 1.000 | 1   | 2    | 3   | 2.5 | 0  | 2  | 4  | 0   | 3   | 13  | 9.6  |
| at Connecticut              | 01/10/18 | *  | 34  | 5-12   | .417 | 0-1     | .000  | 3-3    | 1.000 | 1   | 4    | 5   | 2.7 | 4  | 4  | 3  | 0   | 1   | 13  | 9.8  |
| CINCINNATI                  | 01/16/18 | *  | 24  | 0-7    | .000 | 0-2     | .000  | 0-0    | .000  | 0   | 1    | 1   | 2.6 | 1  | 3  | 2  | 0   | 1   | 0   | 9.2  |
| at South Florida            | 01/20/18 | *  | 27  | 3-6    | .500 | 0-1     | .000  | 1-1    | 1.000 | 0   | 2    | 2   | 2.5 | 2  | 1  | 0  | 0   | 1   | 7   | 9.1  |
| at Wichita State            | 01/25/18 | *  | 25  | 3-6    | .500 | 0-0     | .000  | 0-2    | .000  | 1   | 1    | 2   | 2.5 | 1  | 0  | 2  | 0   | 0   | 6   | 9.0  |
| CONNECTICUT                 | 01/31/18 | *  | 22  | 2-3    | .667 | 0-0     | .000  | 5-6    | .833  | 0   | 5    | 5   | 2.6 | 1  | 2  | 2  | 0   | 0   | 9   | 9.0  |
| HOUSTON                     | 02/03/18 | *  | 28  | 2-5    | .400 | 1-1     | 1.000 | 5-6    | .833  | 1   | 1    | 2   | 2.6 | 1  | 2  | 1  | 0   | 0   | 10  | 9.0  |
| at Cincinnati               | 02/06/18 | *  | 27  | 4-7    | .571 | 0-1     | .000  | 4-4    | 1.000 | 0   | 2    | 2   | 2.6 | 2  | 2  | 2  | 0   | 0   | 12  | 9.1  |
| at Memphis                  | 02/11/18 | *  | 29  | 3-5    | .600 | 1-2     | .500  | 1-2    | .500  | 0   | 1    | 1   | 2.5 | 1  | 3  | 1  | 0   | 0   | 8   | 9.1  |
| SOUTH FLORIDA               | 02/14/18 | *  | 19  | 1-3    | .333 | 0-1     | .000  | 2-2    | 1.000 | 0   | 0    | 0   | 2.4 | 2  | 1  | 1  | 0   | 0   | 4   | 8.9  |
| SOUTHERN METHODIST          | 02/17/18 | *  | 23  | 3-5    | .600 | 1-2     | .500  | 1-1    | 1.000 | 0   | 2    | 2   | 2.4 | 2  | 2  | 2  | 0   | 1   | 8   | 8.9  |
| at Tulsa                    | 02/21/18 | *  | 31  | 2-4    | .500 | 1-2     | .500  | 0-0    | .000  | 1   | 1    | 2   | 2.4 | 2  | 2  | 2  | 0   | 2   | 5   | 8.7  |
| at Temple                   | 02/25/18 | *  | 26  | 3-5    | .600 | 0-0     | .000  | 2-2    | 1.000 | 1   | 1    | 2   | 2.4 | 2  | 0  | 2  | 0   | 0   | 8   | 8.7  |
| WICHITA STATE               | 03/01/18 | *  | 38  | 3-8    | .375 | 0-0     | .000  | 4-4    | 1.000 | 0   | 2    | 2   | 2.3 | 3  | 3  | 2  | 0   | 0   | 10  | 8.7  |
| TULANE                      | 03/04/18 | *  | 18  | 0-2    | .000 | 0-0     | .000  | 2-2    | 1.000 | 0   | 1    | 1   | 2.3 | 0  | 2  | 1  | 0   | 0   | 2   | 8.5  |
| vs East Carolina            | 03/08/18 | *  | 26  | 3-6    | .500 | 2-2     | 1.000 | 1-6    | .167  | 0   | 1    | 1   | 2.3 | 3  | 0  | 1  | 0   | 1   | 9   | 8.5  |
| at Houston                  | 03/09/18 | *  | 34  | 4-12   | .333 | 1-2     | .500  | 1-2    | .500  | 0   | 3    | 3   | 2.3 | 1  | 1  | 0  | 0   | 0   | 10  | 8.6  |
| Totals                      |          | 32 | 877 | 94-226 | .416 | 17-45   | .378  | 69-93  | .742  | 14  | 59   | 73  | 2.3 | 50 | 58 | 61 | 0   | 24  | 274 | 8.6  |

Games played: 32 Minutes per Game: 27.4 Points per Game: 8.6 FG Percent: 41.6 3FG Percent: 37.8 Rebounds Per Game: 2.3 Assists Per Game: 1.8 Turnovers Per Game: 1.9 Assist/Turnover Ratio: 1.0 Steals Per Game: 0.8 Blocks Per Game: 0.0

|         |    |    | Minute | es   | Total | S   |      | 3-Pc | int |      | Free | Throws | s    | Reb | ounds |     |     |    |    |     |     |     |     | Scorin | g   |
|---------|----|----|--------|------|-------|-----|------|------|-----|------|------|--------|------|-----|-------|-----|-----|----|----|-----|-----|-----|-----|--------|-----|
| Year    | GP | GS | Min    | Avg  | FG    | FGA | Pct  | FG   | FGA | Pct  | FT   | FTA    | Pct  | Off | Def   | Tot | Avg | PF | FO | Ast | T/O | Blk | Stl | Pts    | Avg |
| 2017-18 | 32 | 32 | 877    | 27.4 | 94    | 226 | .416 | 17   | 45  | .378 | 69   | 93     | .742 | 14  | 59    | 73  | 2.3 | 50 | 0  | 58  | 61  | 0   | 24  | 274    | 8.6 |
| Total   | 32 | 32 | 877    | 27.4 | 94    | 226 | .416 | 17   | 45  | .378 | 69   | 93     | .742 | 14  | 59    | 73  | 2.3 | 50 | 0  | 58  | 61  | 0   | 24  | 274    | 8.6 |
|         |    |    |        |      |       |     |      |      |     |      |      |        |      |     |       |     |     |    |    |     |     |     |     |        |     |

# **MYLES DOUGLAS**

6-8 | 215 | sophomore | forward edgewood, md. | aberdeen hs



## **KNIGHT NOTES**

#### 2017-18

- Played in 31 of 32 games, making one start as a freshman.
- Averaged 2.0 points and 1.1 rebounds in 8.9 minutes per contest.
- Temple (2/25): Scored five points and led the Knights with a career high two assists.
- Tulsa (2/21): Scored four points in eight minutes.
- Cincinnati (2/6): Hauled in a season high five rebounds.
- USF (1/20): Earned first career start.
- Temple (1/7): Had seven points on 2-of-4 shooting from the field.
- SC State (12/21): Scored seven points on 2-of-2 from the field and one three-pointer.
- Nebraska (11/23): Scored a season high eight points on season-best two three-pointers.
- William & Mary (11/18): Grabbed a season high five rebounds and had one blocked shot.
  Mercer (11/10): Scored four points, had three rebounds and two assists in collegiate debut.

# **GAME-BY-GAME**

| MERCER         11/1           GARDNER-WEBB         11/1           WILLIAM & MARY         11/1           vs West Virginia University         11/2           vs West Virginia University         11/2           vs West Virginia University         11/2           ws Saint John's (NY)         11/2           MISSOURI         11/3           at Alabama         12/1           SOUTHERN UNIVERSITY         12/2           SOUTHEASTERN LOUISIAN 12/1         12/1           at Setson         12/1           SOUTH CAROLINA STATE         12/2           at Souther Methodist         12/2           at East Carolina         12/3           MEMPHIS         01/0           at Connecticut         01/1           CINCINNATI         01/1           at South Florida         01/2           at Wichita State         01/2 | 24te<br>10/17<br>15/17<br>18/17<br>23/17<br>24/17<br>26/17<br>30/17<br>03/17<br>09/17<br>12/17<br>19/17<br>21/17<br>27/17<br>31/17 | gs | min  14 12 11 12 14 9 2 5 9 6 9 14 1                     | fg-fga<br>2-4<br>1-1<br>1-4<br>2-4<br>2-5<br>0-2<br>0-0<br>0-2<br>0-1<br>0-0<br>1-2<br>2-2<br>0-0 | .500<br>1.000<br>.250<br>.500<br>.400<br>.000<br>.000<br>.000<br>.000<br>.500<br>1.000 | 3fg-fga<br>0-1<br>0-0<br>0-1<br>2-3<br>0-2<br>0-1<br>0-0<br>0-1<br>0-0<br>1-1 | .000<br>.000<br>.000<br>.667<br>.000<br>.000<br>.000 | 0-1<br>0-0<br>0-0<br>2-5<br>1-4<br>0-0<br>0-0<br>0-0<br>0-0<br>1-2 | ft% .000 .000 .000 .400 .250 .000 .000 .000 .000 .000 | 0 0 0 0 0 0 0 0 0 0 | 3 1 5 2 1 0 1 1 0                    | 3<br>1<br>5<br>2<br>2<br>1<br>0<br>1<br>1 | 3.0<br>2.0<br>3.0<br>2.8<br>2.6<br>2.3<br>2.0<br>1.9<br>1.8<br>1.6 | pf<br>3<br>2<br>0<br>2<br>2<br>0<br>0<br>0<br>1<br>2 | 2<br>0<br>1<br>0<br>0<br>0<br>0<br>0<br>0 | 0<br>2<br>0<br>2<br>4<br>1<br>0<br>0<br>4 | 0<br>0<br>1<br>0<br>0<br>0<br>0<br>0 | 0<br>0<br>0<br>0<br>0<br>0<br>0<br>0 | pts 4 2 2 8 5 0 0 0 0 0         | 4.0<br>3.0<br>2.7<br>4.0<br>4.2<br>3.5<br>3.0<br>2.6<br>2.3 |
|---|--|----|--|---|--|---|--|--|---|---------------------|--------------------------------------|---|--|--|---|---|--------------------------------------|--------------------------------------|---------------------------------|---|
| GARDNER-WEBB 11/1 WILLIAM & MARY 11/1 VIS Nebraska 11/2 vs Nebraska 11/2 vs West Virginia University 11/2 vs Saint John's (NY) 11/2 vs Saint John's (NY) 11/2 st Alabama 12/0 SOUTHERN UNIVERSITY 12/0 at Stetson 12/1 SOUTH CAROLINA STATE 12/2 at Stetson 12/1 st Setson 12/1 COUNTY CAROLINA STATE 12/2 at Southern Methodist 12/2 at East Carolina 12/3 MEMPHIS 01/0 at Connecticut 01/1 CINCINNATI 01/1 at South Florida 01/2 at Wichita State 01/2  | 15/17<br>18/17<br>23/17<br>24/17<br>26/17<br>30/17<br>03/17<br>09/17<br>12/17<br>19/17<br>21/17<br>21/17<br>31/17                  |    | 12<br>11<br>12<br>14<br>9<br>2<br>5<br>9<br>6<br>9<br>14 | 1-1<br>1-4<br>2-4<br>2-5<br>0-2<br>0-0<br>0-2<br>0-1<br>0-0<br>1-2<br>2-2                         | 1.000<br>.250<br>.500<br>.400<br>.000<br>.000<br>.000<br>.000<br>.500<br>1.000         | 0-0<br>0-1<br>2-3<br>0-2<br>0-1<br>0-0<br>0-1<br>0-0<br>0-1                   | .000<br>.000<br>.667<br>.000<br>.000<br>.000         | 0-0<br>0-0<br>2-5<br>1-4<br>0-0<br>0-0<br>0-0<br>0-0               | .000<br>.000<br>.400<br>.250<br>.000<br>.000<br>.000  | 0 0 0 0 0 0 0 0 0   | 1<br>5<br>2<br>2<br>1<br>0<br>1<br>1 | 1<br>5<br>2<br>2<br>1<br>0<br>1<br>1      | 2.0<br>3.0<br>2.8<br>2.6<br>2.3<br>2.0<br>1.9<br>1.8<br>1.6        | 2<br>0<br>2<br>2<br>0<br>0<br>0                      | 0<br>1<br>0<br>0<br>0<br>0<br>0           | 2<br>0<br>2<br>4<br>1<br>0<br>0<br>4      | 0<br>1<br>0<br>0<br>0<br>0           | 0 0 0 0 0 0 0 0                      | 2<br>2<br>8<br>5<br>0<br>0<br>0 | 3.0<br>2.7<br>4.0<br>4.2<br>3.5<br>3.0<br>2.6<br>2.3        |
| WILLIAM & MARY         11/1           vs Nebraska         11/2           vs West Virginia University         11/2           vs Saint John's (NY)         11/2           MISSOURI         11/3           st Alabama         12/2           SOUTHERN UNIVERSITY         12/0           SOUTHEASTERN LOUISIAN         12/1           SOUTHEASTERN LOUISIAN         12/1           SOUTHEASTERN LOUISIAN         12/2           at Stetson         12/2           at Controlled Alexander         12/2           at East Carolina         12/3           MEMPHIS         01/0           TEMPLE         01/0           at Connecticut         01/1           CINCINNATI         01/4           at Wichita State         01/2   | 18/17<br>23/17<br>24/17<br>26/17<br>30/17<br>03/17<br>09/17<br>12/17<br>19/17<br>21/17<br>21/17<br>31/17                           |    | 11<br>12<br>14<br>9<br>2<br>5<br>9<br>6<br>9             | 1-4<br>2-4<br>2-5<br>0-2<br>0-0<br>0-2<br>0-1<br>0-0<br>1-2<br>2-2                                | .250<br>.500<br>.400<br>.000<br>.000<br>.000<br>.000<br>.500                           | 0-1<br>2-3<br>0-2<br>0-1<br>0-0<br>0-1<br>0-1<br>0-0                          | .000<br>.667<br>.000<br>.000<br>.000<br>.000         | 0-0<br>2-5<br>1-4<br>0-0<br>0-0<br>0-0<br>0-0                      | .000<br>.400<br>.250<br>.000<br>.000<br>.000          | 0 0 0 0 0 0 0 0     | 5<br>2<br>2<br>1<br>0<br>1<br>1      | 5<br>2<br>2<br>1<br>0<br>1<br>1<br>0      | 3.0<br>2.8<br>2.6<br>2.3<br>2.0<br>1.9<br>1.8<br>1.6               | 0<br>2<br>2<br>0<br>0<br>0                           | 1<br>0<br>0<br>0<br>0<br>0                | 0<br>2<br>4<br>1<br>0<br>0<br>4           | 1<br>0<br>0<br>0<br>0<br>0           | 0<br>0<br>0<br>0<br>0                | 2<br>8<br>5<br>0<br>0<br>0      | 2.7<br>4.0<br>4.2<br>3.5<br>3.0<br>2.6<br>2.3               |
| vs Nebraska         11/2           vs West Virginia University         11/2           vs Saint John's (NY)         11/2           vs Saint John's (NY)         11/3           at Alabama         12/0           SOUTHERN UNIVERSITY         12/1           SOUTHEASTERN LOUISIAN 12/1         12/1           at Stesson         12/7           SOUTH CARCLINA STATE         12/2           at Souther Methodist         12/2           at East Carolina         12/3           MEMPHIS         01/0           at Connecticut         01/1           cl Nichlas State         01/2           at Wichita State         01/2   | 23/17<br>24/17<br>26/17<br>30/17<br>03/17<br>09/17<br>12/17<br>19/17<br>21/17<br>21/17<br>31/17                                    |    | 12<br>14<br>9<br>2<br>5<br>9<br>6<br>9<br>14             | 2-4<br>2-5<br>0-2<br>0-0<br>0-2<br>0-1<br>0-0<br>1-2<br>2-2<br>0-0                                | .500<br>.400<br>.000<br>.000<br>.000<br>.000<br>.000<br>.500                           | 2-3<br>0-2<br>0-1<br>0-0<br>0-1<br>0-1<br>0-0<br>0-1                          | .667<br>.000<br>.000<br>.000<br>.000<br>.000         | 2-5<br>1-4<br>0-0<br>0-0<br>0-0<br>0-0<br>0-0                      | .400<br>.250<br>.000<br>.000<br>.000<br>.000          | 0 0 0 0 0 0 0       | 2<br>2<br>1<br>0<br>1<br>1           | 2<br>2<br>1<br>0<br>1<br>1<br>0           | 2.8<br>2.6<br>2.3<br>2.0<br>1.9<br>1.8<br>1.6                      | 2 2 0 0 0 1  | 0 0 0 0 0 0                               | 2<br>4<br>1<br>0<br>0<br>4                | 0 0 0 0 0 0                          | 0 0 0 0 0 0                          | 8<br>5<br>0<br>0<br>0           | 4.0<br>4.2<br>3.5<br>3.0<br>2.6<br>2.3                      |
| vs West Virginia University         11/2           vs Saint John's (NY)         11/2           MISSOUR         11/3           at Alabama         12/0           SOUTHERN UNIVERSITY         12/0           at Stetson         12/1           at Stetson         12/1           SOUTH CARCLINA STATE         12/2           at Southern Methodist         12/2           at East Carolina         12/3           MEMPHIS         01/0           TEMPLE         01/0           at Connecticut         01/1           clincinnaTi         01/4           at South Florida         01/2           at Wichita State         01/2   | 24/17<br>26/17<br>30/17<br>03/17<br>09/17<br>12/17<br>19/17<br>21/17<br>27/17<br>31/17   |    | 14<br>9<br>2<br>5<br>9<br>6<br>9<br>14                   | 2-5<br>0-2<br>0-0<br>0-2<br>0-1<br>0-0<br>1-2<br>2-2<br>0-0                                       | .400<br>.000<br>.000<br>.000<br>.000<br>.000<br>.500                                   | 0-2<br>0-1<br>0-0<br>0-1<br>0-1<br>0-0<br>0-1                                 | .000<br>.000<br>.000<br>.000<br>.000                 | 1-4<br>0-0<br>0-0<br>0-0<br>0-0<br>0-0                             | .250<br>.000<br>.000<br>.000<br>.000                  | 0 0 0 0 0 0         | 2<br>1<br>0<br>1<br>1                | 2<br>1<br>0<br>1<br>1                     | 2.6<br>2.3<br>2.0<br>1.9<br>1.8<br>1.6                             | 2<br>0<br>0<br>0                                     | 0 0 0 0 0                                 | 4<br>1<br>0<br>0<br>4                     | 0 0 0 0                              | 0 0 0 0                              | 5<br>0<br>0<br>0                | 4.2<br>3.5<br>3.0<br>2.6<br>2.3                             |
| vs Saint John's (NY) 11/2 MISSOURI 11/3 MISSOURI 11/3 AT Alabama 12/0 SOUTHERN UNIVERSITY 12/0 SOUTHEASTERN LOUISIAN 12/1 SOUTH CARCULINA STATE 12/2 at Set Set Southern Methodist 12/2 at Southern Methodist 12/2 MEMPHIS 12/6 AT Connecticut 01/1 CINCINNATI 01/1 at South Florida 01/1/2 at Wichita State 01/2 at Wichita State 01/2   | 26/17<br>30/17<br>03/17<br>03/17<br>09/17<br>12/17<br>19/17<br>21/17<br>27/17<br>31/17   |    | 9<br>2<br>5<br>9<br>6<br>9<br>14                         | 0-2<br>0-0<br>0-2<br>0-1<br>0-0<br>1-2<br>2-2<br>0-0  | .000<br>.000<br>.000<br>.000<br>.000<br>.500   | 0-1<br>0-0<br>0-1<br>0-1<br>0-0<br>0-1  | .000<br>.000<br>.000<br>.000<br>.000                 | 0-0<br>0-0<br>0-0<br>0-0<br>0-0                                    | .000<br>.000<br>.000<br>.000                          | 0 0 0 0             | 1<br>0<br>1<br>1<br>0                | 1<br>0<br>1<br>1<br>0                     | 2.3<br>2.0<br>1.9<br>1.8<br>1.6                                    | 0 0 0 1  | 0 0 0                                     | 1 0 0 4                                   | 0 0 0                                | 0 0 0                                | 0 0 0                           | 3.5<br>3.0<br>2.6<br>2.3                                    |
| MISSOURI         11/3           at Alabama         12/0           SOUTHERN UNIVERSITY         12/0           SOUTHEASTERN LOUISIAN 12/1         12/1           at Stetson         12/1           SOUTH CAROLINA STATE         12/2           at Southern Methodist         12/2           at East Carolina         12/3           MEMPHIS         01/0           at Connecticut         01/1           cl NICINAITI         01/1           at South Florida         01/2           at Wichita State         01/2  | 30/17<br>03/17<br>09/17<br>12/17<br>19/17<br>21/17<br>27/17<br>31/17   |    | 2<br>5<br>9<br>6<br>9<br>14<br>1                         | 0-0<br>0-2<br>0-1<br>0-0<br>1-2<br>2-2<br>0-0   | .000<br>.000<br>.000<br>.000<br>.500<br>1.000  | 0-0<br>0-1<br>0-1<br>0-0<br>0-1   | .000<br>.000<br>.000<br>.000                         | 0-0<br>0-0<br>0-0<br>0-0   | .000<br>.000<br>.000                                  | 0 0 0               | 0<br>1<br>1<br>0                     | 0 1 1 0                                   | 2.0<br>1.9<br>1.8<br>1.6   | 0 0 1  | 0 0                                       | 0 0 4                                     | 0 0                                  | 0 0                                  | 0 0                             | 3.0<br>2.6<br>2.3   |
| at Alabama 12/0 SOUTHERN UNIVERSITY 12/0 SOUTHEASTERN LOUISIAN 12/1 at Stetson 12/1 at Stetson 12/1 at Southern Methodist 12/2 at East Carolina 12/2 at East Carolina 12/3 MEMPHIS 01/0 TEMPLE 01/1 at Connecticut 01/1 cINCINNATI 01/1 at South Florida 01/12 at Wichita State 01/2  | 03/17<br>09/17<br>12/17<br>19/17<br>21/17<br>27/17<br>31/17  |    | 5<br>9<br>6<br>9<br>14<br>1                              | 0-2<br>0-1<br>0-0<br>1-2<br>2-2<br>0-0  | .000<br>.000<br>.000<br>.500<br>1.000  | 0-1<br>0-1<br>0-0<br>0-1  | .000<br>.000<br>.000                                 | 0-0<br>0-0<br>0-0  | .000<br>.000  | 0 0                 | 1 1 0                                | 1 1 0                                     | 1.9<br>1.8<br>1.6  | 0  | 0   | 0   | 0                                    | 0                                    | 0                               | 2.6   |
| SOUTHERN UNIVERSITY         120           SOUTHEASTERN LOUISIAN 121         121           SOUTHEASTERN LOUISIAN 121         122           SOUTH CARCLINA STATE         122           at Southern Methodist         127           at East Carolina         127           MEMPHIS         010           TEMPLE         010           at Connecticut         017           CINCINNATI         017           at South Florida         0172           at Wichita State         0172  | 09/17<br>12/17<br>19/17<br>21/17<br>27/17<br>31/17   |    | 9<br>6<br>9<br>14<br>1                                   | 0-1<br>0-0<br>1-2<br>2-2<br>0-0   | .000<br>.000<br>.500<br>1.000  | 0-1<br>0-0<br>0-1   | .000   | 0-0  | .000  | 0                   | 1                                    | 1   | 1.8<br>1.6   | 1  | 0   | 4   | 0                                    | 0                                    | 0                               | 2.3   |
| SOUTHEASTERN LOUISIAN 12/1           at Stetson         12/1           SOUTH CAROLINA STATE         12/2           SOUTH CAROLINA STATE         12/2           at Southern Methodist         12/2           at East Carolina         12/3           MEMPHIS         01/0           TEMPLE         01/0           at Connecticut         01/1           CINCINNATI         01/1           at South Florida         01/2           at Wichita State         01/2  | 12/17<br>19/17<br>21/17<br>27/17<br>31/17  |    | 6<br>9<br>14<br>1  | 0-0<br>1-2<br>2-2<br>0-0  | .000<br>.500<br>1.000  | 0-0<br>0-1  | .000   | 0-0  | .000  | 0                   | 0                                    | 0   | 1.6  |  | -   |   |                                      |                                      |                                 |   |
| at Stetson 12/1 SOUTH CAROLINA STATE 12/2 at East Carolina 12/3 at East Carolina 12/3 MEMPHIS 01/6 TEMPLE 01/6 at Connecticut 01/1 CINCINNATI 01/4 at South Florida 01/2 at Wichita State 01/2  | 19/17<br>21/17<br>27/17<br>31/17   |    | 9<br>14<br>1   | 1-2<br>2-2<br>0-0   | .500<br>1.000  | 0-1   | .000   |  |   | -                   | -                                    | -   |  | 2  | 0   | 0   |                                      | 0                                    | 0                               | 2.4   |
| SOUTH CAROLINA STATE         12/2           at Southern Methodist         12/2           at East Carolina         12/3           MEMPHIS         01/0           TEMPLE         01/0           at Connecticut         01/1           CINCINNATI         01/1           at South Florida         01/2           at Wichita State         01/2   | 21/17<br>27/17<br>31/17  |    | 14<br>1  | 2-2<br>0-0  | 1.000  |   |  | 1-2  | 500   |                     | -                                    |   |  |  |   | 0   | 0                                    | U                                    | U                               | ۷.۱   |
| at Southern Methodist 12/2 at East Carolina 12/3 MEMPHIS 01/0 TEMPLE 01/0 at Connecticut 01/1 CINCINNAT1 01/1 at South Florida 01/2 at Wichita State 01/2 at Wichita State 01/2   | 27/17<br>31/17   |    | 1  | 0-0   |  | 1-1   | 4 000  |  | .500  | 0                   | 0                                    | 0   | 1.5  | 0  | 0   | 0   | 0                                    | 0                                    | 3                               | 2.2   |
| at East Carolina 12/3 MEMPHIS 01/6 TEMPLE 01/6 at Connecticut 01/1 CINICINNAT1 01/1 at South Florida 01/2 at Wichita State 01/2   | 31/17  |    |  |   |  |   | 1.000  | 2-4  | .500  | 0                   | 1                                    | 1   | 1.4  | 2  | 1   | 0   | 0                                    | 0                                    | 7                               | 2.6   |
| MEMPHIS         01/0           TEMPLE         01/0           at Connecticut         01/1           CINCINNATI         01/1           at South Florida         01/2           at Wichita State         01/2  |  |    | 9  |   | .000   | 0-0   | .000   | 0-0  | .000  | 1                   | 0                                    | 1   | 1.4  | 0  | 0   | 0   | 0                                    | 0                                    | 0                               | 2.4   |
| TEMPLE         01/0           at Connecticut         01/1           CINCINNATI         01/1           at South Florida         01/2           at Wichita State         01/2   | 03/18  |    |  | 0-3   | .000   | 0-1   | .000   | 0-0  | .000  | 0                   | 1                                    | 1   | 1.4  | 1  | 1   | 0   | 0                                    | 0                                    | 0                               | 2.2   |
| at Connecticut 01/1 CINCINNATI 01/1 at South Florida 01/2 at Wichita State 01/2   |  |    | 6  | 0-0   | .000   | 0-0   | .000   | 0-2  | .000  | 1                   | 0                                    | 1   | 1.3  | 0  | 0   | 1   | 0                                    | 0                                    | 0                               | 2.1   |
| CINCINNATI 01/1 at South Florida 01/2 at Wichita State 01/2   | 07/18  |    | 14   | 2-4   | .500   | 1-1   | 1.000  | 2-2  | 1.000   | 0                   | 1                                    | 1   | 1.3  | 0  | 0   | 0   | 0                                    | 0                                    | 7                               | 2.4   |
| at South Florida 01/2 at Wichita State 01/2   | 10/18  |    | 13   | 1-4   | .250   | 0-2   | .000   | 0-1  | .000  | 0                   | 0                                    | 0   | 1.2  | 1  | 1   | 0   | 0                                    | 1                                    | 2                               | 2.4   |
| at Wichita State 01/2   | 16/18  |    | 5  | 0-2   | .000   | 0-1   | .000   | 0-0  | .000  | 0                   | 1                                    | 1   | 1.2  | 0  | 0   | 0   | 0                                    | 0                                    | 0                               | 2.2   |
|   | 20/18  | *  | 16   | 1-5   | .200   | 1-3   | .333   | 0-0  | .000  | 0                   | 0                                    | 0   | 1.2  | 1  | 0   | 4   | 0                                    | 0                                    | 3                               | 2.3   |
|   | 25/18  |    | 4  | 0-3   | .000   | 0-2   | .000   | 0-0  | .000  | 0                   | 0                                    | 0   | 1.1  | 0  | 0   | 0   | 0                                    | 0                                    | 0                               | 2.2   |
| CONNECTICUT 01/3  | 31/18  |    | 7  | 0-1   | .000   | 0-0   | .000   | 0-0  | .000  | 1                   | 1                                    | 2   | 1.1  | 1  | 1   | 1   | 0                                    | 0                                    | 0                               | 2.1   |
| at Cincinnati 02/0  | 06/18  |    | 15   | 1-4   | .250   | 0-2   | .000   | 1-3  | .333  | 1                   | 4                                    | 5   | 1.3  | 2  | 0   | 2   | 0                                    | 0                                    | 3                               | 2.1   |
| at Memphis 02/1   | 11/18  |    | 2  | 0-0   | .000   | 0-0   | .000   | 0-0  | .000  | 0                   | 0                                    | 0   | 1.3  | 1  | 0   | 0   | 0                                    | 0                                    | 0                               | 2.0   |
| SOUTH FLORIDA 02/1  | 14/18  |    | 3  | 0-0   | .000   | 0-0   | .000   | 0-0  | .000  | 0                   | 0                                    | 0   | 1.2  | 0  | 0   | 0   | 0                                    | 0                                    | 0                               | 1.9   |
| SOUTHERN METHODIST 02/1   | 17/18  |    | 13   | 0-0   | .000   | 0-0   | .000   | 0-0  | .000  | 0                   | 1                                    | 1   | 1.2  | 2  | 0   | 1   | 0                                    | 0                                    | 0                               | 1.8   |
| at Tulsa 02/2   | 21/18  |    | 8  | 2-3   | .667   | 0-1   | .000   | 0-1  | .000  | 0                   | 0                                    | 0   | 1.2  | 2  | 0   | 0   | 0                                    | 0                                    | 4                               | 1.9   |
| at Temple 02/2  | 25/18  |    | 16   | 1-5   | .200   | 0-2   | .000   | 3-5  | .600  | 0                   | 0                                    | 0   | 1.1  | 2  | 2   | 1   | 0                                    | 0                                    | 5                               | 2.0   |
| WICHITA STATE 03/0  | 01/18  |    | 2  | 0-0   | .000   | 0-0   | .000   | 0-0  | .000  | 0                   | 0                                    | 0   | 1.1  | 0  | 0   | 0   | 0                                    | 0                                    | 0                               | 2.0   |
| TULANE 03/0   | 04/18  |    | 3  | 0-2   | .000   | 0-1   | .000   | 0-0  | .000  | 0                   | 1                                    | 1   | 1.1  | 1  | 0   | 0   | 0                                    | 0                                    | 0                               | 1.9   |
| vs East Carolina 03/0   | 08/18  |    | 7  | 0-1   | .000   | 0-0   | .000   | 2-2  | 1.000   | 0                   | 2                                    | 2   | 1.1  | 1  | 0   | 1   | 0                                    | 0                                    | 2                               | 1.9   |
| at Houston 03/0   | 09/18  |    | 15   | 1-4   | .250   | 0-1   | .000   | 2-2  | 1.000   | 0                   | 0                                    | 0   | 1.1  | 0  | 0   | 1   | 0                                    | 0                                    | 4                               | 2.0   |

Games played: 31 Minutes per Game: 8.9 Points per Game: 2.0 FG Percent: 29.4 3FG Percent: 17.2 Rebounds Per Game: 1.1 Assists Per Game: 0.3 Turnovers Per Game: 0.8 Assist/Turnover Ratio: 0.4 Steals Per Game: 0.0 Blocks Per Game: 0.0

#### 2017-18 HIGHS

| Points                 | 8 | vs. Nebraska (11/23/17)                        |
|------------------------|---|--|
| Rebounds               | 5 | 2x, last at Cincinnati (2/6/18)                |
| Assists                | 2 | 2x, last at Temple (2/25/18)                   |
| Steals                 | 1 | at UConn (1/10/18)                             |
| Blocks                 | 1 | W&M (11/18/17)                                 |
| FG made                | 2 | 6x, last at Tulsa (2/21/18)                    |
| FG attempts            | 5 | 3x, last at Temple (2/25/18)                   |
| 3FG made               | 2 | vs. Nebraska (11/23/17)                        |
| 3FG attempts           | 3 | 2x, last at USF (1/20/18)                      |
| FT made                | 3 | at Temple (2/25/18)                            |
| FT attempts            | 5 | 2x, last at Temple (2/25/18)                   |
| BFG attempts<br>T made | 3 | 2x, last at USF (1/20/18<br>at Temple (2/25/18 |

### **CAREER HIGHS**

| 07 11 12 21 1 1 1 0 |   |                                 |
|---------------------|---|---------------------------------|
| Points              | 8 | vs. Nebraska (11/23/17)         |
| Rebounds            | 5 | 2x, last at Cincinnati (2/6/18) |
| Assists             | 2 | 2x, last at Temple (2/25/18)    |
| Steals              | 1 | at UConn (1/10/18)              |
| Blocks              | 1 | W&M (11/18/17)                  |
| FG made             | 2 | 6x, last at Tulsa (2/21/18)     |
| FG attempts         | 5 | 3x, last at Temple (2/25/18)    |
| 3FG made            | 2 | vs. Nebraska (11/23/17)         |
| 3FG attempts        | 3 | 2x, last at USF (1/20/18)       |
| FT made             | 3 | at Temple (2/25/18)             |
| FT attempts         | 5 | 2x, last at Temple (2/25/18)    |

## **MISCELLANEOUS GAME STATS**

| Led team in scoring    |   |
|------------------------|---|
| Led team in rebounds   |   |
| Led team in assists    | 1 |
| Double Figure Points   |   |
| Double Figure Rebounds |   |
| Double-Doubles         |   |
| 20-Point Games         |   |
| 30-Point Games         |   |
| 3+ Three Pointers      |   |
| 5+ Assists             |   |
| 3+ Steals              |   |
| 3+ Blocks              |   |
|                        |   |

|         |    |    | Minute | es  | Total | S   |      | 3-Po | int |      | Free | Throw | s    | Reb | ounds |     |     |    |    |     |     |     |     | Scorin | g   |
|---------|----|----|--------|-----|-------|-----|------|------|-----|------|------|-------|------|-----|-------|-----|-----|----|----|-----|-----|-----|-----|--------|-----|
| Year    | GP | GS | Min    | Avg | FG    | FGA | Pct  | FG   | FGA | Pct  | FT   | FTA   | Pct  | Off | Def   | Tot | Avg | PF | FO | Ast | T/O | Blk | Stl | Pts    | Avg |
| 2017-18 | 31 | 1  | 276    | 8.9 | 20    | 68  | .294 | 5    | 29  | .172 | 16   | 34    | .471 | 4   | 29    | 33  | 1.1 | 29 | 0  | 9   | 25  | 1   | 1   | 61     | 2.0 |
| Total   | 31 | 1  | 276    | 8.9 | 20    | 68  | .294 | 5    | 29  | .172 | 16   | 34    | .471 | 4   | 29    | 33  | 1.1 | 29 | 0  | 9   | 25  | 1   | 1   | 61     | 2.0 |
|         |    |    |        |     |       |     |      |      |     |      |      |       |      |     |       |     |     |    |    |     |     |     |     |        |     |

# DAYONGRIFFIN

6-4 | 210 | r-senior | guard st. petersburg, fla. | st. petersburg hs



## KNIGHT NOTES

#### 2017-18

- Played in all 32 games, starting four in first season on the court for the Knights.
- Fourth on the team with 8.7 points per game.
- Also averaged 4.1 rebounds per game, dished out 38 assists and picked up 26 steals.
- Led the Knights with 56 three-pointers.
- Made a three in 26 out of 32 games, recording multiple three-pointers 19 times.
- Scored in double figures in 16 games during the season.
- First UCF player to score in double figures in first three games as a Knight since 2000-01.
- UConn (1/31): Grabbed a career high eight rebounds to go with 12 points and two threes.
- Wichita (1/25): Led UCF with 15 points on three 3-pointers.
- Temple (1/7): Led the Knights with 15 points on 3-of-5 from beyond the arc.
- Mercer (11/10): Led the Knights with 16 points in debut as a Knight.

### 2017-18 HIGHS

| Points       | 16 | Mercer (11/10/17)                  |
|--------------|----|------------------------------------|
| Rebounds     | 8  | UConn (1/31/18)                    |
| Assists      | 5  | SC State (12/21/17)                |
| Steals       | 3  | 2x, last Memphis (1/3/18)          |
| Blocks       | 2  | 2x, last SC State (12/21/17)       |
| FG made      | 6  | Temple (1/7/18)                    |
| FG attempts  | 15 | 2x, last vs. St. John's (11/26/17) |
| 3FG made     | 4  | 2x, last at Tulsa (2/21/18)        |
| 3FG attempts | 10 | 2x, last at Tulsa (2/21/18)        |
| FT made      | 6  | Mercer (11/10/17)                  |
| FT attempts  | 9  | Mercer (11/10/17)                  |
|              |    |                                    |

#### **CAREER HIGHS**

| Points       | 29 | vs. ETSU (3/28/16)           |
|--------------|----|------------------------------|
| Rebounds     | 8  | UConn (1/31/18)              |
| Assists      | 6  | Rice (2/27/16)               |
| Steals       | 4  | 3x, last vs. ETSU (3/28/16)  |
| Blocks       | 2  | 4x, last SC State (12/21/17) |
| FG made      | 12 | vs. ETSU (3/28/16)           |
| FG attempts  | 20 | vs. ETSU (3/28/16)           |
| 3FG made     | 7  | Charlotte (1/9/16)           |
| 3FG attempts | 10 | 2x, last at Tulsa (2/21/18)  |
| FT made      | 6  | Mercer (11/10/17)            |
| FT attempts  | 9  | Mercer (11/10/17)            |

### **MISCELLANEOUS GAME STATS**

| Led team in scoring Led team in rebounds Led team in assists Double Figure Points Double Figure Rebounds Double-Doubles 20-Point Games 30-Point Games 3+ Three Pointers 5+ Assists | 8<br>3<br>4<br>34<br><br>3<br><br>15 |
|--|--------------------------------------|
| 3+ Three Pointers  |                                      |

## **GAME-BY-GAME**

|                             |          |    |     | Tot    | al    | 3-Po    | int  | F-Th   | row   |     | Rebo | unds | 5   |    |    |    |     |     |     |      |
|-----------------------------|----------|----|-----|--------|-------|---------|------|--------|-------|-----|------|------|-----|----|----|----|-----|-----|-----|------|
| Opponent                    | Date     | gs | min | fg-fga | fg%   | 3fg-fga | 3fg% | ft-fta | ft%   | off | def  | tot  | avg | pf | а  | to | blk | stl | pts | avg  |
| MERCER                      | 11/10/17 | *  | 26  | 4-8    | .500  | 2-4     | .500 | 6-9    | .667  | 0   | 3    | 3    | 3.0 | 4  | 1  | 3  | 0   | 0   | 16  | 16.0 |
| GARDNER-WEBB                | 11/15/17 | *  | 29  | 5-11   | .455  | 0-4     | .000 | 2-3    | .667  | 2   | 4    | 6    | 4.5 | 1  | 0  | 2  | 0   | 0   | 12  | 14.0 |
| WILLIAM & MARY              | 11/18/17 | *  | 37  | 2-15   | .133  | 2-10    | .200 | 4-5    | .800  | 0   | 4    | 4    | 4.3 | 1  | 1  | 1  | 1   | 0   | 10  | 12.7 |
| vs Nebraska                 | 11/23/17 |    | 18  | 2-3    | .667  | 0-1     | .000 | 0-0    | .000  | 2   | 2    | 4    | 4.3 | 2  | 0  | 2  | 0   | 0   | 4   | 10.5 |
| vs West Virginia University | 11/24/17 |    | 25  | 2-8    | .250  | 1-5     | .200 | 3-4    | .750  | 1   | 2    | 3    | 4.0 | 2  | 0  | 3  | 0   | 1   | 8   | 10.0 |
| vs Saint John's (NY)        | 11/26/17 |    | 30  | 3-15   | .200  | 1-7     | .143 | 0-0    | .000  | 2   | 5    | 7    | 4.5 | 2  | 1  | 1  | 2   | 2   | 7   | 9.5  |
| MISSOURI                    | 11/30/17 |    | 25  | 3-6    | .500  | 2-4     | .500 | 0-0    | .000  | 1   | 3    | 4    | 4.4 | 1  | 4  | 1  | 0   | 0   | 8   | 9.3  |
| at Alabama                  | 12/03/17 |    | 32  | 4-8    | .500  | 2-5     | .400 | 0-0    | .000  | 1   | 5    | 6    | 4.6 | 0  | 1  | 2  | 0   | 1   | 10  | 9.4  |
| SOUTHERN UNIVERSITY         | 12/09/17 |    | 23  | 2-5    | .400  | 1-3     | .333 | 3-5    | .600  | 0   | 2    | 2    | 4.3 | 1  | 2  | 0  | 0   | 1   | 8   | 9.2  |
| SOUTHEASTERN LOUISIAN       | 12/12/17 |    | 23  | 0-9    | .000  | 0-5     | .000 | 2-2    | 1.000 | 0   | 3    | 3    | 4.2 | 0  | 0  | 1  | 0   | 1   | 2   | 8.5  |
| at Stetson                  | 12/19/17 |    | 23  | 5-8    | .625  | 2-4     | .500 | 1-2    | .500  | 0   | 4    | 4    | 4.2 | 1  | 1  | 1  | 1   | 1   | 13  | 8.9  |
| SOUTH CAROLINA STATE        | 12/21/17 |    | 23  | 4-9    | .444  | 3-8     | .375 | 0-0    | .000  | 0   | 6    | 6    | 4.3 | 0  | 5  | 0  | 2   | 1   | 11  | 9.1  |
| at Southern Methodist       | 12/27/17 |    | 31  | 4-12   | .333  | 3-7     | .429 | 1-2    | .500  | 0   | 3    | 3    | 4.2 | 1  | 3  | 1  | 1   | 3   | 12  | 9.3  |
| at East Carolina            | 12/31/17 |    | 30  | 1-6    | .167  | 1-5     | .200 | 0-0    | .000  | 0   | 3    | 3    | 4.1 | 3  | 1  | 3  | 1   | 1   | 3   | 8.9  |
| MEMPHIS                     | 01/03/18 |    | 27  | 4-12   | .333  | 3-7     | .429 | 2-4    | .500  | 2   | 2    | 4    | 4.1 | 3  | 1  | 1  | 0   | 3   | 13  | 9.1  |
| TEMPLE                      | 01/07/18 |    | 33  | 6-9    | .667  | 3-5     | .600 | 0-0    | .000  | 1   | 5    | 6    | 4.3 | 1  | 1  | 0  | 1   | 0   | 15  | 9.5  |
| at Connecticut              | 01/10/18 |    | 18  | 1-10   | .100  | 1-8     | .125 | 0-0    | .000  | 1   | 1    | 2    | 4.1 | 4  | 0  | 2  | 0   | 0   | 3   | 9.1  |
| CINCINNATI                  | 01/16/18 |    | 25  | 2-8    | .250  | 2-5     | .400 | 1-2    | .500  | 1   | 1    | 2    | 4.0 | 0  | 2  | 1  | 0   | 2   | 7   | 9.0  |
| at South Florida            | 01/20/18 |    | 24  | 3-3    | 1.000 | 0-0     | .000 | 0-1    | .000  | 0   | 3    | 3    | 4.0 | 1  | 1  | 2  | 0   | 1   | 6   | 8.8  |
| at Wichita State            | 01/25/18 |    | 33  | 5-13   | .385  | 3-9     | .333 | 2-2    | 1.000 | 1   | 3    | 4    | 4.0 | 1  | 2  | 1  | 0   | 1   | 15  | 9.2  |
| CONNECTICUT                 | 01/31/18 |    | 35  | 5-10   | .500  | 2-6     | .333 | 0-0    | .000  | 1   | 7    | 8    | 4.1 | 0  | 2  | 2  | 0   | 0   | 12  | 9.3  |
| HOUSTON                     | 02/03/18 |    | 34  | 3-9    | .333  | 2-6     | .333 | 2-2    | 1.000 | 0   | 5    | 5    | 4.2 | 3  | 2  | 1  | 0   | 1   | 10  | 9.3  |
| at Cincinnati               | 02/06/18 |    | 23  | 0-7    | .000  | 0-4     | .000 | 1-2    | .500  | 1   | 2    | 3    | 4.1 | 3  | 0  | 2  | 0   | 1   | 1   | 9.0  |
| at Memphis                  | 02/11/18 |    | 20  | 1-7    | .143  | 1-5     | .200 | 0-0    | .000  | 0   | 5    | 5    | 4.2 | 1  | 0  | 3  | 0   | 1   | 3   | 8.7  |
| SOUTH FLORIDA               | 02/14/18 |    | 28  | 4-6    | .667  | 4-6     | .667 | 0-2    | .000  | 0   | 6    | 6    | 4.2 | 1  | 1  | 0  | 0   | 0   | 12  | 8.8  |
| SOUTHERN METHODIST          | 02/17/18 |    | 29  | 4-11   | .364  | 2-6     | .333 | 0-0    | .000  | 0   | 2    | 2    | 4.2 | 2  | 0  | 1  | 0   | 1   | 10  | 8.9  |
| at Tulsa                    | 02/21/18 |    | 33  | 4-10   | .400  | 4-10    | .400 | 0-0    | .000  | 0   | 4    | 4    | 4.2 | 2  | 1  | 1  | 0   | 2   | 12  | 9.0  |
| at Temple                   | 02/25/18 |    | 16  | 0-5    | .000  | 0-3     | .000 | 0-2    | .000  | 0   | 1    | 1    | 4.0 | 0  | 1  | 0  | 0   | 0   | 0   | 8.7  |
| WICHITA STATE               | 03/01/18 |    | 31  | 1-8    | .125  | 1-7     | .143 | 0-0    | .000  | 1   | 6    | 7    | 4.1 | 1  | 2  | 0  | 0   | 0   | 3   | 8.5  |
| TULANE                      | 03/04/18 |    | 34  | 5-8    | .625  | 3-6     | .500 | 0-1    | .000  | 2   | 3    | 5    | 4.2 | 0  | 0  | 1  | 0   | 0   | 13  | 8.6  |
| vs East Carolina            | 03/08/18 |    | 27  | 3-4    | .750  | 2-3     | .667 | 1-2    | .500  | 0   | 1    | 1    | 4.1 | 2  | 2  | 1  | 0   | 1   | 9   | 8.7  |
| at Houston                  | 03/09/18 | *  | 32  | 3-8    | .375  | 3-6     | .500 | 0-1    | .000  | 2   | 2    | 4    | 4.1 | 0  | 0  | 2  | 0   | 0   | 9   | 8.7  |
| Totals                      |          | 4  | 877 | 95-271 | .351  | 56-174  | .322 | 31-53  | .585  | 22  | 108  | 130  | 4 1 | 44 | 38 | 42 | 9   | 26  | 277 | 8.7  |

Games played: 32 Minutes per Game: 27.4 Points per Game: 8.7 FG Percent: 35.1 3FG Percent: 32.2 FT Percent: 58.5 Rebounds Per Game: 4.1 Assists Per Game: 1.2 Turnovers Per Game: 1.3 Assist/Turnover Ratio: 0.9 Steals Per Game: 0.8 Blocks Per Game: 0.3

|         |    |    | Minute | es.  | Total | s   |      | 3-Ро | int |      | Free | Throw | s    | Reb | ounds |     |     |     |    |     |     |     |     | Scorin | ig   |
|---------|----|----|--------|------|-------|-----|------|------|-----|------|------|-------|------|-----|-------|-----|-----|-----|----|-----|-----|-----|-----|--------|------|
| Year    | GP | GS | Min    | Avg  | FG    | FGA | Pct  | FG   | FGA | Pct  | FT   | FTA   | Pct  | Off | Def   | Tot | Avg | PF  | FO | Ast | T/O | Blk | Stl | Pts    | Avg  |
| 2014-15 | 28 | 0  | 183    | 6.5  | 15    | 29  | .517 | 5    | 10  | .500 | 2    | 12    | .167 | 3   | 24    | 27  | 1.0 | 15  | 0  | 5   | 14  | 6   | 11  | 37     | 1.3  |
| 2015-16 | 33 | 29 | 959    | 29.1 | 139   | 290 | .479 | 56   | 148 | .378 | 38   | 68    | .559 | 20  | 119   | 139 | 4.2 | 60  | 0  | 57  | 45  | 8   | 45  | 372    | 11.3 |
| 2017-18 | 32 | 4  | 877    | 27.4 | 95    | 271 | .351 | 56   | 174 | .322 | 31   | 53    | .585 | 22  | 108   | 130 | 4.1 | 44  | 0  | 38  | 42  | 9   | 26  | 277    | 8.7  |
| Total   | 93 | 33 | 2,019  | 21.7 | 249   | 590 | .422 | 117  | 332 | .352 | 71   | 133   | .534 | 45  | 254   | 299 | 3.2 | 119 | 0  | 100 | 101 | 23  | 82  | 686    | 7.4  |



# **AUBREY DAWKINS**

6-6 | 205 | r-junior | guard durham, n.c. | new hampton prep (n.h.)



### 2018-19 HIGHS

| Points       | <br> |
|--------------|------|
| Rebounds     | <br> |
| Assists      | <br> |
| Steals       | <br> |
| Blocks       | <br> |
| FG made      | <br> |
| FG attempts  | <br> |
| 3FG made     | <br> |
| 3FG attempts | <br> |
| FT made      | <br> |
| FT attempts  | <br> |

#### **CAREER HIGHS**

| Points       | 31 | Rutgers (3/7/15)                |
|--------------|----|---------------------------------|
| Rebounds     | 7  | Northwestern (2/24/16)          |
| Assists      | 3  | 2x, last Michigan St. (2/6/16)  |
| Steals       | 2  | 3x, last at Illinois (12/30/15) |
| Blocks       | 2  | Houston Baptist (12/5/15)       |
| FG made      | 10 | Rutgers (3/7/15)                |
| FG attempts  | 15 | Rutgers (3/7/15)                |
| 3FG made     | 8  | Rutgers (3/7/15)                |
| 3FG attempts | 11 | Rutgers (3/7/15)                |
| FT made      | 6  | Michigan State (2/6/16)         |
| FT attempts  | 8  | Michigan State (2/6/16)         |

### **MISCELLANEOUS GAME STATS**

| Led team in rebounds 3  |   |
|-------------------------|---|
| Led team in assists 1   |   |
| Double Figure Points 18 | 3 |
| Double Figure Rebounds  |   |
| Double-Doubles          |   |
| 20-Point Games 3        |   |
| 30-Point Games 1        |   |
| 3+ Three Pointers       | ) |
| 5+ Assists              |   |
| 3+ Steals               |   |
| 3+ Blocks               |   |

### CAREER STATISTICS

|         |    |    | Minute | 25   | Total | s   |      | 3-Po | oint |      | Free | Throw | S    | Reb | ounds |     |     |    |    |     |     |     |     | Scorin | ng  |
|---------|----|----|--------|------|-------|-----|------|------|------|------|------|-------|------|-----|-------|-----|-----|----|----|-----|-----|-----|-----|--------|-----|
| Year    | GP | GS | Min    | Avg  | FG    | FGA | Pct  | FG   | FGA  | Pct  | FT   | FTA   | Pct  | Off | Def   | Tot | Avg | PF | FO | Ast | T/O | Blk | Stl | Pts    | Avg |
| 2014-15 | 30 | 13 | 620    | 20.7 | 75    | 157 | .478 | 39   | 89   | .438 | 20   | 23    | .870 | 22  | 41    | 63  | 2.1 | 49 | 2  | 11  | 19  | 7   | 10  | 209    | 7.0 |
| 2015-16 | 36 | 9  | 568    | 15.8 | 85    | 170 | .500 | 44   | 100  | .440 | 21   | 29    | .724 | 23  | 66    | 89  | 2.5 | 45 | 0  | 18  | 21  | 5   | 16  | 235    | 6.5 |
| Total   | 66 | 22 | 1188   | 18.0 | 160   | 327 | .489 | 83   | 189  | .439 | 41   | 52    | .788 | 45  | 101   | 146 | 2.2 | 94 | 2  | 29  | 40  | 12  | 26  | 446    | 6.7 |

## KNIGHT NOTES

#### 2016-18 at UCF

- Sat out the 2016-17 season due to NCAA transfer rules
- Miss all of the 2017-18 season after suffering shoulder injury during preseason

#### 2014-16 at MICHIGAN

- As a sophomore, played in all 36 games with nine starts, averaging 15.8 minutes per game.
- Averaged 6.5 points and 2.5 rebounds in 2015-16.
- Scored in double figures 10 times with a season-best 19 points against Youngstown State (12/19).
- Named Michigan's "Sixth Man of the Year", producing five double-digit performance off the bench.
- Shot 50 percent fromt he field and 44 percent from behind the arc.
- As a freshman, played in 30 games with 13 starts, averaging 7.0 points and 20.7 minutes of action.
- Recorded eight double figure scoring games, inlcuding three 20-point performances.
- Scored a career-best 31 points against Rutgers (3/7).
- Shot 47.8 percent from the field and 43.8 percent from three-point range.
- Shot 87.0 percent from the free throw line.

## **GAME-BY-GAME**



# FRANK**BERTZ**

6-5 | 180 | junior | guard hesperia, calif. | sultana hs



# **KNIGHT NOTES**

#### **Prior to UCF**

- A two-year starter at East Los Angeles College
- As a sophomore, shot 79-of-166 (48%) from three-point range
- Also averaged 13.2 points and 3.6 rebounds per game, while shooting 88 percent from the free throw line
- Led ELAC to a 24-6 overall record and a 9-1 league mark
- His squad won the South Coast Conference Championship
- Earned First Team All-Conference honors

## 2018-19 HIGHS

| Points       | <br> |
|--------------|------|
| Rebounds     | <br> |
| Assists      | <br> |
| Steals       | <br> |
| Blocks       | <br> |
| FG made      | <br> |
| FG attempts  | <br> |
| 3FG made     | <br> |
| 3FG attempts | <br> |
| FT made      | <br> |
| FT attempts  | <br> |

## **CAREER HIGHS**

| Points       | <br> |
|--------------|------|
| Rebounds     | <br> |
| Assists      | <br> |
| Steals       | <br> |
| Blocks       | <br> |
| FG made      | <br> |
| FG attempts  | <br> |
| 3FG made     | <br> |
| 3FG attempts | <br> |
| FT made      | <br> |
| FT attempts  | <br> |

### **MISCELLANEOUS GAME STATS**

| Led team in scoring    |  |
|------------------------|--|
| Led team in rebounds   |  |
| Led team in assists    |  |
| Double Figure Points   |  |
| Double Figure Rebounds |  |
| Double-Doubles         |  |
| 20-Point Games         |  |
| 30-Point Games         |  |
| 3+ Three Pointers      |  |
| 5+ Assists             |  |
| 3+ Steals              |  |
| 3+ Blocks              |  |

# **GAME-BY-GAME**



# CHADBROWN

6-9 | 245 | senior | forward deltona, fla. | deltona hs



## **KNIGHT NOTES**

#### 2017-18

- Played in all 32 games, starting 15 times.
- Averaged 5.2 points and was third on the team with 4.6 rebounds per game.
- Led the Knights with 34 blocked shots, ranking eighth in the league with 1.1 blocks per game.
- Was 11th in the league with 1.8 offensive rebounds per game during conference games.
- ECU (3/8): Had eight points and tied a career high with 10 boards.
- Memphis (2/11): Had seven points, eight rebounds and three blocks.
- USF (1/20): Matched career highs with 13 points and 10 rebounds.
- St. John's (11/26): Led the Knights in scoring for the first time with 12 points
- Gardner-Webb (11/15): Scored 10 points, had a career high 10 rebounds and blocked a career best five shots for first career double-double.

### 2017-18 HIGHS

| Points       | 13 | at USF (1/20/18)                   |
|--------------|----|------------------------------------|
| Rebounds     | 10 | 3x, last vs. ECU (3/8/18)          |
| Assists      | 1  | 5x, last vs. ECU (3/8/18)          |
| Steals       | 3  | vs. ECU (3/8/18)                   |
| Blocks       | 5  | G-WU (11/15/17)                    |
| FG made      | 6  | at USF (1/20/18)                   |
| FG attempts  | 8  | at USF (1/20/18)                   |
| 3FG made     |    | <u></u>                            |
| 3FG attempts |    |                                    |
| FT made      | 8  | 2x, last vs. St. John's (11/26/17) |
| FT attempts  | 13 | vs. St. John's (11/26/17)          |
|              |    |                                    |

### **CAREER HIGHS**

| Points       | 13        | 2x, last at USF (1/20/18)    |
|--------------|-----------|------------------------------|
| Rebounds     | 10        | 3x, last vs. ECU (3/8/18)    |
| Assists      | 2         | UConn (2/11/17)              |
| Steals       | 3         | vs. ECU (3/8/18)             |
| Blocks       | 5         | G-WU (11/15/17)              |
| FG made      | 6         | at USF (1/20/18)             |
| FG attempts  | 8         | 2x, last at USF (1/20/18)    |
| 3FG made     | -         |                              |
| 3FG attempts | -         |                              |
| FT made      | 8 2x, las | st vs. St. John's (11/26/17) |
| FT attempts  | 13        | vs. St. John's (11/26/17)    |

## MISCELLANEOUS GAME STATS

| Led team in scoring Led team in rebounds Led team in assists Double Figure Points Double Figure Rebounds Double-Doubles 20-Point Games 30-Point Games | 1<br>9<br>1<br>9<br>3<br>2<br> |
|---|--------------------------------|
|   |                                |
|   |                                |
|   |                                |
|   | 2                              |
| 20-Point Games  |                                |
| 30-Point Games  |                                |
| 3+ Three Pointers   |                                |
| 5+ Assists  |                                |
| 3+ Steals   | 1                              |
| 3+ Blocks   | 6                              |
|   |                                |

## **GAME-BY-GAME**

|                             |          |    |     | Tot    | tal   | 3-Pc    | oint | F-Thi  | row   |     | Rebo | und | s   |    |   |    |     |     |     |     |
|-----------------------------|----------|----|-----|--------|-------|---------|------|--------|-------|-----|------|-----|-----|----|---|----|-----|-----|-----|-----|
| Opponent                    | Date     | gs | min | fg-fga | fg%   | 3fg-fga | 3fg% | ft-fta | ft%   | off | def  | tot | avg | pf | а | to | blk | stl | pts | avg |
| MERCER                      | 11/10/17 |    | 18  | 3-3    | 1.000 | 0-0     | .000 | 0-0    | .000  | 3   | 1    | 4   | 4.0 | 3  | 0 | 2  | 3   | 0   | 6   | 6.0 |
| GARDNER-WEBB                | 11/15/17 |    | 27  | 1-3    | .333  | 0-0     | .000 | 8-10   | .800  | 5   | 5    | 10  | 7.0 | 2  | 1 | 1  | 5   | 1   | 10  | 8.0 |
| WILLIAM & MARY              | 11/18/17 | *  | 18  | 1-2    | .500  | 0-0     | .000 | 0-0    | .000  | 1   | 3    | 4   | 6.0 | 4  | 0 | 1  | 1   | 0   | 2   | 6.0 |
| vs Nebraska                 | 11/23/17 |    | 15  | 3-5    | .600  | 0-0     | .000 | 0-1    | .000  | 1   | 0    | 1   | 4.8 | 0  | 0 | 1  | 0   | 0   | 6   | 6.0 |
| vs West Virginia University | 11/24/17 |    | 10  | 0-0    | .000  | 0-0     | .000 | 2-2    | 1.000 | 0   | 1    | 1   | 4.0 | 2  | 0 | 1  | 1   | 1   | 2   | 5.2 |
| vs Saint John's (NY)        | 11/26/17 |    | 22  | 2-6    | .333  | 0-0     | .000 | 8-13   | .615  | 3   | 4    | 7   | 4.5 | 0  | 0 | 1  | 1   | 1   | 12  | 6.3 |
| MISSOURI                    | 11/30/17 |    | 12  | 2-4    | .500  | 0-0     | .000 | 2-2    | 1.000 | 1   | 0    | 1   | 4.0 | 0  | 0 | 1  | 2   | 1   | 6   | 6.3 |
| at Alabama                  | 12/03/17 |    | 13  | 2-4    | .500  | 0-0     | .000 | 0-2    | .000  | 1   | 1    | 2   | 3.8 | 4  | 0 | 0  | 0   | 0   | 4   | 6.0 |
| SOUTHERN UNIVERSITY         | 12/09/17 |    | 13  | 1-2    | .500  | 0-0     | .000 | 2-2    | 1.000 | 1   | 4    | 5   | 3.9 | 1  | 0 | 0  | 3   | 1   | 4   | 5.8 |
| SOUTHEASTERN LOUISIAN       | 12/12/17 |    | 8   | 1-2    | .500  | 0-0     | .000 | 0-0    | .000  | 0   | 2    | 2   | 3.7 | 3  | 0 | 2  | 0   | 1   | 2   | 5.4 |
| at Stetson                  | 12/19/17 |    | 19  | 3-7    | .429  | 0-0     | .000 | 0-0    | .000  | 0   | 4    | 4   | 3.7 | 1  | 0 | 1  | 1   | 0   | 6   | 5.5 |
| SOUTH CAROLINA STATE        | 12/21/17 |    | 13  | 4-5    | .800  | 0-0     | .000 | 2-5    | .400  | 2   | 2    | 4   | 3.8 | 1  | 0 | 1  | 0   | 0   | 10  | 5.8 |
| at Southern Methodist       | 12/27/17 |    | 15  | 3-6    | .500  | 0-0     | .000 | 1-2    | .500  | 5   | 2    | 7   | 4.0 | 2  | 0 | 0  | 1   | 0   | 7   | 5.9 |
| at East Carolina            | 12/31/17 |    | 8   | 0-1    | .000  | 0-0     | .000 | 1-2    | .500  | 1   | 0    | 1   | 3.8 | 2  | 0 | 0  | 0   | 0   | 1   | 5.6 |
| MEMPHIS                     | 01/03/18 |    | 18  | 0-0    | .000  | 0-0     | .000 | 1-2    | .500  | 0   | 8    | 8   | 4.1 | 2  | 0 | 0  | 2   | 1   | 1   | 5.3 |
| TEMPLE                      | 01/07/18 |    | 17  | 1-3    | .333  | 0-0     | .000 | 1-2    | .500  | 2   | 4    | 6   | 4.2 | 1  | 1 | 0  | 0   | 0   | 3   | 5.1 |
| at Connecticut              | 01/10/18 |    | 12  | 1-1    | 1.000 | 0-0     | .000 | 2-3    | .667  | 2   | 0    | 2   | 4.1 | 2  | 0 | 1  | 0   | 0   | 4   | 5.1 |
| CINCINNATI                  | 01/16/18 |    | 16  | 1-1    | 1.000 | 0-0     | .000 | 0-0    | .000  | 1   | 4    | 5   | 4.1 | 1  | 0 | 0  | 0   | 0   | 2   | 4.9 |
| at South Florida            | 01/20/18 | *  | 34  | 6-8    | .750  | 0-0     | .000 | 1-5    | .200  | 6   | 4    | 10  | 4.4 | 3  | 0 | 1  | 1   | 0   | 13  | 5.3 |
| at Wichita State            | 01/25/18 | *  | 24  | 3-5    | .600  | 0-0     | .000 | 1-5    | .200  | 2   | 5    | 7   | 4.6 | 4  | 0 | 0  | 2   | 2   | 7   | 5.4 |
| CONNECTICUT                 | 01/31/18 | *  | 27  | 3-7    | .429  | 0-0     | .000 | 4-6    | .667  | 3   | 5    | 8   | 4.7 | 5  | 0 | 0  | 2   | 1   | 10  | 5.6 |
| HOUSTON                     | 02/03/18 | *  | 19  | 0-0    | .000  | 0-0     | .000 | 1-2    | .500  | 0   | 4    | 4   | 4.7 | 2  | 1 | 2  | 1   | 0   | 1   | 5.4 |
| at Cincinnati               | 02/06/18 | *  | 22  | 1-2    | .500  | 0-0     | .000 | 1-2    | .500  | 0   | 2    | 2   | 4.6 | 3  | 0 | 0  | 1   | 0   | 3   | 5.3 |
| at Memphis                  | 02/11/18 | *  | 30  | 3-4    | .750  | 0-0     | .000 | 1-4    | .250  | 4   | 4    | 8   | 4.7 | 3  | 0 | 1  | 3   | 2   | 7   | 5.4 |
| SOUTH FLORIDA               | 02/14/18 | *  | 19  | 0-1    | .000  | 0-0     | .000 | 0-0    | .000  | 0   | 0    | 0   | 4.5 | 3  | 0 | 0  | 0   | 0   | 0   | 5.2 |
| SOUTHERN METHODIST          | 02/17/18 | *  | 27  | 1-4    | .250  | 0-0     | .000 | 0-0    | .000  | 1   | 4    | 5   | 4.5 | 2  | 0 | 0  | 0   | 0   | 2   | 5.0 |
| at Tulsa                    | 02/21/18 | *  | 16  | 1-3    | .333  | 0-0     | .000 | 3-3    | 1.000 | 2   | 0    | 2   | 4.4 | 3  | 1 | 1  | 0   | 0   | 5   | 5.0 |
| at Temple                   | 02/25/18 | *  | 17  | 2-5    | .400  | 0-0     | .000 | 3-4    | .750  | 1   | 2    | 3   | 4.4 | 2  | 0 | 2  | 0   | 0   | 7   | 5.1 |
| WICHITA STATE               | 03/01/18 | *  | 22  | 1-1    | 1.000 | 0-0     | .000 | 0-2    | .000  | 0   | 1    | 1   | 4.3 | 3  | 0 | 1  | 2   | 0   | 2   | 5.0 |
| TULANE                      | 03/04/18 | *  | 19  | 2-6    | .333  | 0-0     | .000 | 3-4    | .750  | 2   | 3    | 5   | 4.3 | 3  | 0 | 0  | 2   | 1   | 7   | 5.1 |
| vs East Carolina            | 03/08/18 | *  | 24  | 2-5    | .400  | 0-0     | .000 | 4-6    | .667  | 4   | 6    | 10  | 4.5 | 1  | 1 | 3  | 0   | 3   | 8   | 5.2 |
| at Houston                  | 03/09/18 | *  | 23  | 2-4    | .500  | 0-0     | .000 | 1-2    | .500  | 3   | 5    | 8   | 4.6 | 4  | 0 | 2  | 0   | 0   | 5   | 5.2 |
| Totals                      |          | 15 | 597 | 56-110 | .509  | 0-0     | .000 | 53-93  | .570  | 57  | 90   | 147 | 4.6 | 72 | 5 | 26 | 34  | 16  | 165 | 5.2 |

Games played: 32 Minutes per Game: 18.7 Points per Game: 5.2 FG Percent: 50.9 3FG Percent: 0.0 FT Percent: 57.0 Rebounds Per Game: 4.6 Assists Per Game: 0.2 Turnovers Per Game: 0.8 Assist/Turnover Ratio: 0.0 Steals Per Game: 0.5 Blocks Per Game: 1.1

|         |    |    | Minute | ?S   | Total | s   |      | 3-Pc | oint |      | Free | Throws | S    | Reb | ounds |     |     |     |    |     |     |     |     | Scorin | g   |
|---------|----|----|--------|------|-------|-----|------|------|------|------|------|--------|------|-----|-------|-----|-----|-----|----|-----|-----|-----|-----|--------|-----|
| Year    | GP | GS | Min    | Avg  | FG    | FGA | Pct  | FG   | FGA  | Pct  | FT   | FTA    | Pct  | Off | Def   | Tot | Avg | PF  | FO | Ast | T/O | Blk | Stl | Pts    | Avg |
| 2015-16 | 15 | 0  | 62     | 4.1  | 2     | 11  | .182 | 0    | 0    | .000 | 2    | 5      | .400 | 10  | 5     | 15  | 1.0 | 14  | 1  | 0   | 1   | 3   | 0   | 6      | 0.4 |
| 2016-17 | 36 | 1  | 472    | 13.1 | 44    | 91  | .484 | 0    | 0    | .000 | 65   | 104    | .625 | 52  | 75    | 127 | 3.5 | 75  | 2  | 6   | 31  | 26  | 8   | 153    | 4.3 |
| 2017-18 | 32 | 15 | 597    | 18.7 | 56    | 110 | .509 | 0    | 0    | .000 | 53   | 93     | .570 | 57  | 90    | 147 | 4.6 | 72  | 1  | 5   | 26  | 34  | 16  | 165    | 5.2 |
| Total   | 83 | 16 | 1,131  | 13.6 | 102   | 212 | .481 | 0    | 0    | .000 | 120  | 202    | .594 | 119 | 170   | 289 | 3.5 | 161 | 4  | 11  | 58  | 63  | 24  | 324    | 3.9 |

# CHANCEMCSPADDEN

6-4 | 185 | r-junior | guard winter haven, fla. | winter haven hs



# **KNIGHT NOTES**

#### 2017-18

- Played in 18 games, starting three, missing 14 contests due to injury.
- Averaged 5.3 points and 2.9 rebounds per game.
- Added 10 assists and 13 steals.

SC State (12/21): Scored 10 points, with four rebounds, three assists, two blocks and three steals.

- William & Mary (11/18): Led UCF with 18 points, five rebounds and four assists.
- Gardner-Webb (11/15): Grabbed a career high eight rebounds to go with nine points.
- Mercer (11/10): Scored 13 points in first game back after season-long knee injury.

### 2017-18 HIGHS

| Points       | 18 | W&M (11/18/17)               |
|--------------|----|------------------------------|
| Rebounds     | 8  | G-WU (11/15/17)              |
| Assists      | 4  | W&M (11/18/17)               |
| Steals       | 3  | SC State (12/21/17)          |
| Blocks       | 2  | SC State (12/21/17)          |
| FG made      | 7  | W&M (11/18/17)               |
| FG attempts  | 11 | 2x, last SC State (12/21/17) |
| 3FG made     | 2  | W&M (11/18/17)               |
| 3FG attempts | 4  | 2x, last W&M (11/18/17)      |
| FT made      | 6  | G-WU (11/15/17)              |
| FT attempts  | 8  | G-WU (11/15/17)              |
|              |    |                              |

#### **CAREER HIGHS**

| Points       | 21 | at Stetson (12/2/15)       |
|--------------|----|----------------------------|
| Rebounds     | 8  | G-WU (11/15/17)            |
| Assists      | 7  | Houston (2/24/16)          |
| Steals       | 5  | Illinois-Chicago (12/5/15) |
| Blocks       | 2  | SC State (12/21/17)        |
| FG made      | 7  | 2x, last W&M (11/18/17)    |
| FG attempts  | 12 | Houston (2/24/16)          |
| 3FG made     | 3  | at Stetson (12/2/15)       |
| 3FG attempts | 6  | at Stetson (12/2/15)       |
| FT made      | 7  | at USF (1/20/16)           |
| FT attempts  | 8  | 2x, last G-WU (11/15/17)   |
|              |    |                            |

#### **MISCELLANEOUS GAME STATS**

| Led team in scoring    | 2  |
|------------------------|----|
| Led team in rebounds   | 2  |
| Led team in assists    | 4  |
| Double Figure Points   | 10 |
| Double Figure Rebounds |    |
| Double-Doubles         |    |
| 20-Point Games         | 1  |
| 30-Point Games         |    |
| 3+ Three Pointers      | 1  |
| 5+ Assists             | 3  |
| 3+ Steals              | 2  |
| 3+ Blocks              |    |
|                        |    |

# **GAME-BY-GAME**

|                             |          |    |     | Tot    | in I  | 3-Pc |      | F-Thi  |       |     | Rebo |    | . 1 |    |    |     |     |     |     |      |
|-----------------------------|----------|----|-----|--------|-------|------|------|--------|-------|-----|------|----|-----|----|----|-----|-----|-----|-----|------|
| Opponent                    | Date     | ac | min |        |       | 3-Pc |      | ft-fta | ft%   | off | def  |    | ٠ ا | nf |    | to  | blk | stl | nte | 21/4 |
| Opponent                    |          | gs |     | fg-fga | _     |      | _    |        |       | OII | dei  |    | avg | pf | a  | to. |     |     | pts | avg  |
| MERCER                      | 11/10/17 |    | 19  | 6-10   | .600  | 1-3  | .333 | 0-0    | .000  | 1   | 1    | 2  | 2.0 | 2  | 0  | 1   | 0   | 0   | 13  | 13.0 |
| GARDNER-WEBB                | 11/15/17 |    | 26  | 1-7    | .143  | 1-4  | .250 | 6-8    | .750  | 1   | 7    | 8  | 5.0 | 1  | 0  | 2   | 0   | 1   | 9   | 11.0 |
| WILLIAM & MARY              | 11/18/17 |    | 35  | 7-11   | .636  | 2-4  | .500 | 2-2    | 1.000 | 0   | 5    | 5  | 5.0 | 2  | 4  | 1   | 0   | 0   | 18  | 13.3 |
| vs Nebraska                 | 11/23/17 | *  | 34  | 1-5    | .200  | 0-2  | .000 | 2-3    | .667  | 2   | 3    | 5  | 5.0 | 0  | 0  | 2   | 0   | 2   | 4   | 11.0 |
| vs West Virginia University | 11/24/17 | *  | 23  | 1-7    | .143  | 0-3  | .000 | 2-2    | 1.000 | 1   | 2    | 3  | 4.6 | 2  | 0  | 6   | 0   | 1   | 4   | 9.6  |
| vs Saint John's (NY)        | 11/26/17 | *  | 15  | 1-3    | .333  | 0-1  | .000 | 0-1    | .000  | 1   | 2    | 3  | 4.3 | 1  | 1  | 4   | 0   | 1   | 2   | 8.3  |
| MISSOURI                    | 11/30/17 |    | 10  | 0-2    | .000  | 0-2  | .000 | 0-0    | .000  | 0   | 0    | 0  | 3.7 | 1  | 0  | 1   | 0   | 1   | 0   | 7.1  |
| at Alabama                  | 12/03/17 |    | 8   | 1-4    | .250  | 0-0  | .000 | 2-2    | 1.000 | 1   | 3    | 4  | 3.8 | 0  | 0  | 2   | 0   | 1   | 4   | 6.8  |
| SOUTHERN UNIVERSITY         | 12/09/17 |    | 12  | 2-4    | .500  | 1-3  | .333 | 1-2    | .500  | 1   | 1    | 2  | 3.6 | 0  | 0  | 1   | 0   | 0   | 6   | 6.7  |
| SOUTHEASTERN LOUISIAN       | 12/12/17 |    | 14  | 1-3    | .333  | 0-1  | .000 | 2-2    | 1.000 | 0   | 1    | 1  | 3.3 | 1  | 0  | 1   | 0   | 0   | 4   | 6.4  |
| at Stetson                  | 12/19/17 |    | 18  | 3-7    | .429  | 1-2  | .500 | 0-0    | .000  | 2   | 2    | 4  | 3.4 | 0  | 1  | 1   | 0   | 1   | 7   | 6.5  |
| SOUTH CAROLINA STATE        | 12/21/17 |    | 27  | 5-11   | .455  | 0-3  | .000 | 0-1    | .000  | 1   | 3    | 4  | 3.4 | 2  | 3  | 0   | 2   | 3   | 10  | 6.8  |
| at Southern Methodist       | 12/27/17 |    | 13  | 0-2    | .000  | 0-1  | .000 | 0-0    | .000  | 1   | 3    | 4  | 3.5 | 1  | 0  | 2   | 0   | 0   | 0   | 6.2  |
| at East Carolina            | 12/31/17 |    | 4   | 0-2    | .000  | 0-0  | .000 | 0-0    | .000  | 0   | 0    | 0  | 3.2 | 0  | 0  | 0   | 0   | 1   | 0   | 5.8  |
| CONNECTICUT                 | 01/31/18 |    | 3   | 1-1    | 1.000 | 0-0  | .000 | 0-0    | .000  | 0   | 0    | 0  | 3.0 | 0  | 0  | 0   | 0   | 0   | 2   | 5.5  |
| HOUSTON                     | 02/03/18 |    | 10  | 2-5    | .400  | 1-3  | .333 | 2-2    | 1.000 | 1   | 1    | 2  | 2.9 | 0  | 0  | 1   | 0   | 0   | 7   | 5.6  |
| at Cincinnati               | 02/06/18 |    | 21  | 2-8    | .250  | 0-1  | .000 | 0-0    | .000  | 1   | 5    | 6  | 3.1 | 2  | 1  | 4   | 0   | 0   | 4   | 5.5  |
| at Memphis                  | 02/11/18 |    | 11  | 1-2    | .500  | 0-0  | .000 | 0-0    | .000  | 0   | 0    | 0  | 2.9 | 1  | 0  | 1   | 0   | 1   | 2   | 5.3  |
| Totals                      |          | 3  | 303 | 35-94  | .372  | 7-33 | .212 | 19-25  | .760  | 14  | 39   | 53 | 2.9 | 16 | 10 | 30  | 2   | 13  | 96  | 5.3  |

Games played: 18 Minutes per Game: 16.8 Points per Game: 5.3 FG Percent: 37.2 3FG Percent: 21.2 FT Percent: 76.0

Rebounds Per Game: 2.9 Assists Per Game: 0.6 Turnovers Per Game: 1.7 Assist/Turnover Ratio: 0.3 Steals Per Game: 0.7 Blocks Per Game: 0.1

|         |    |    | Minut | es   | Total | ls  |      | 3-Pc | oint |      | Free | Throw | S    | Reb | ounds |     |     |    |    |     |     |     |     | Scorin | ng  |
|---------|----|----|-------|------|-------|-----|------|------|------|------|------|-------|------|-----|-------|-----|-----|----|----|-----|-----|-----|-----|--------|-----|
| Year    | GP | GS | Min   | Avg  | FG    | FGA | Pct  | FG   | FGA  | Pct  | FT   | FTA   | Pct  | Off | Def   | Tot | Avg | PF | FO | Ast | T/O | Blk | Stl | Pts    | Avg |
| 2015-16 | 30 | 7  | 484   | 16.1 | 56    | 123 | .455 | 15   | 46   | .326 | 42   | 51    | .824 | 9   | 41    | 50  | 1.7 | 31 | 0  | 46  | 50  | 3   | 16  | 169    | 5.6 |
| 2017-18 | 18 | 3  | 303   | 16.8 | 35    | 94  | .372 | 7    | 33   | .212 | 19   | 25    | .760 | 14  | 39    | 53  | 2.9 | 16 | 0  | 10  | 30  | 2   | 13  | 96     | 5.3 |
| Total   | 48 | 10 | 787   | 16.4 | 91    | 217 | .419 | 22   | 79   | .278 | 61   | 76    | .803 | 23  | 80    | 103 | 2.1 | 47 | 0  | 56  | 80  | 5   | 29  | 265    | 5.5 |

# TACKOFALL

7-6 | 310 | senior | center dakar, senegal | liberty christian prep



## KNIGHT NOTES

#### 2018-19

- Named Preseason Second Team All-Conference by The American
- Also named to the Kareem Abdul-Jabbar Award Preseason Watch List

#### 2017-18

- Shot .736 from the field (343-466), setting a new UCF single-season record.
- Now has 636 career rebounds, ranking seventh all-time in UCF history.
- His rebound average of 7.8 boards per game is the sixth best in UCF history.
- With 195 career blocks, he is second all-time at UCF and needs 33 to be the all-time leader.
- Played in 16 games, starting 15 and missing 16 contests due to injury.
- Was third on the team with 11.3 points per game and second with 7.3 rebounds per outing.
- Also second on the team with 31 blocked shots.
- SC State (12/21): Third straight double-double, recording 18 points and 11 rebounds with 4 blocks.
- Stetson (12/19): Had 18 points and 11 rebounds in just 16 minutes for second double-double.
- SELA (12/12): Recorded season highs of 19 points, 11 rebounds and five blocked shots.
- Southern (12/9): Scored 18 points and had nine boards in the win.
- Nebraska (11/23): Scored 11 points, had eight rebounds and blocked four shots.
- Twice named to The American's Weekly Honor Roll.

### 2017-18 HIGHS

| Points       | 19 | SELA (12/12/17)                |
|--------------|----|--------------------------------|
| Rebounds     | 11 | 3x, last SC State (12/21/17)   |
| Assists      | 1  | 4x, last at ECU (12/31/17)     |
| Steals       | 1  | 5x, last at UConn (1/10/18)    |
| Blocks       | 5  | SELA (12/12/17)                |
| FG made      | 8  | 3x, last at Stetson (12/19/17) |
| FG attempts  | 10 | 2x, last SELA (12/12/17)       |
| 3FG made     |    |                                |
| 3FG attempts |    |                                |
| FT made      | 4  | SC State (12/21/17)            |
| FT attempts  | 10 | vs. #20 WVU (11/24/17)         |
|              |    |                                |

#### **CAREER HIGHS**

| Points       | 31 | Miami (OH) (12/18/16)      |
|--------------|----|----------------------------|
| Rebounds     | 17 | Penn (12/12/16)            |
| Assists      | 3  | Md. ES (12/10/16)          |
| Steals       | 2  | Penn (12/12/16)            |
| Blocks       | 6  | 2x, last vs. TCU (3/28/17) |
| FG made      | 13 | vs. Miss State (11/17/16)  |
| FG attempts  | 17 | vs. Miss State (11/17/16)  |
| 3FG made     | -  | <u></u>                    |
| 3FG attempts | 1  | ECU (1/3/17)               |
| FT made      | 9  | Miami (OH) (12/18/16)      |
| FT attempts  | 12 | Miami (OH) (12/18/16)      |

# **GAME-BY-GAME**

|                             |          |    |     |        |       |         |      |        |       | i . |      |       |     |    |   |    |     |     |     |      |
|-----------------------------|----------|----|-----|--------|-------|---------|------|--------|-------|-----|------|-------|-----|----|---|----|-----|-----|-----|------|
|                             |          |    |     | Tot    | tal   | 3-Pc    | oint | F-Th   |       |     | Rebo | ounds | S   |    |   |    |     |     |     |      |
| Opponent                    | Date     | gs | min | fg-fga | fg%   | 3fg-fga | 3fg% | ft-fta | ft%   | off | def  | tot   | avg | pf | а | to | blk | stl | pts | avg  |
| WILLIAM & MARY              | 11/18/17 |    | 15  | 5-5    | 1.000 | 0-0     | .000 | 3-4    | .750  | 1   | 6    | 7     | 7.0 | 1  | 0 | 2  | 1   | 0   | 13  | 13.0 |
| vs Nebraska                 | 11/23/17 | *  | 25  | 5-8    | .625  | 0-0     | .000 | 1-1    | 1.000 | 2   | 6    | 8     | 7.5 | 3  | 0 | 2  | 4   | 1   | 11  | 12.0 |
| vs West Virginia University | 11/24/17 | *  | 20  | 4-7    | .571  | 0-0     | .000 | 3-10   | .300  | 3   | 5    | 8     | 7.7 | 0  | 0 | 1  | 1   | 0   | 11  | 11.7 |
| vs Saint John's (NY)        | 11/26/17 | *  | 18  | 3-5    | .600  | 0-0     | .000 | 2-2    | 1.000 | 2   | 4    | 6     | 7.3 | 5  | 1 | 7  | 4   | 0   | 8   | 10.8 |
| MISSOURI                    | 11/30/17 | *  | 27  | 6-7    | .857  | 0-0     | .000 | 0-1    | .000  | 1   | 5    | 6     | 7.0 | 4  | 1 | 2  | 0   | 0   | 12  | 11.0 |
| at Alabama                  | 12/03/17 | *  | 14  | 3-3    | 1.000 | 0-0     | .000 | 0-0    | .000  | 1   | 0    | 1     | 6.0 | 5  | 0 | 3  | 1   | 0   | 6   | 10.2 |
| SOUTHERN UNIVERSITY         | 12/09/17 | *  | 24  | 8-10   | .800  | 0-0     | .000 | 2-3    | .667  | 3   | 6    | 9     | 6.4 | 3  | 0 | 0  | 0   | 1   | 18  | 11.3 |
| SOUTHEASTERN LOUISIAN       | 12/12/17 | *  | 30  | 8-10   | .800  | 0-0     | .000 | 3-4    | .750  | 5   | 6    | 11    | 7.0 | 2  | 0 | 2  | 5   | 0   | 19  | 12.3 |
| at Stetson                  | 12/19/17 | *  | 16  | 8-9    | .889  | 0-0     | .000 | 2-2    | 1.000 | 3   | 8    | 11    | 7.4 | 4  | 1 | 2  | 1   | 0   | 18  | 12.9 |
| SOUTH CAROLINA STATE        | 12/21/17 | *  | 23  | 7-9    | .778  | 0-0     | .000 | 4-9    | .444  | 4   | 7    | 11    | 7.8 | 3  | 1 | 3  | 4   | 0   | 18  | 13.4 |
| at Southern Methodist       | 12/27/17 | *  | 25  | 3-4    | .750  | 0-0     | .000 | 0-2    | .000  | 4   | 3    | 7     | 7.7 | 1  | 0 | 4  | 1   | 0   | 6   | 12.7 |
| at East Carolina            | 12/31/17 | *  | 18  | 3-4    | .750  | 0-0     | .000 | 0-3    | .000  | 1   | 4    | 5     | 7.5 | 2  | 1 | 1  | 3   | 1   | 6   | 12.2 |
| MEMPHIS                     | 01/03/18 | *  | 22  | 5-7    | .714  | 0-0     | .000 | 0-1    | .000  | 2   | 2    | 4     | 7.2 | 3  | 0 | 3  | 2   | 0   | 10  | 12.0 |
| TEMPLE                      | 01/07/18 | *  | 22  | 3-4    | .750  | 0-0     | .000 | 1-3    | .333  | 3   | 6    | 9     | 7.4 | 3  | 0 | 6  | 1   | 1   | 7   | 11.6 |
| at Connecticut              | 01/10/18 | *  | 28  | 5-7    | .714  | 0-0     | .000 | 1-1    | 1.000 | 3   | 2    | 5     | 7.2 | 2  | 0 | 3  | 2   | 1   | 11  | 11.6 |
| CINCINNATI                  | 01/16/18 | *  | 24  | 3-4    | .750  | 0-0     | .000 | 1-4    | .250  | 2   | 7    | 9     | 7.3 | 0  | 0 | 1  | 1   | 0   | 7   | 11.3 |
| Totals                      |          | 15 | 351 | 79-103 | 767   | 0-0     | nnn  | 23,50  | 460   | 40  | 77   | 117   | 73  | 41 | 5 | 42 | 31  | 5   | 181 | 113  |

Games played: 16 Minutes per Game: 21.9 Points per Game: 11.3 FG Percent: 76.7 3FG Percent: 0.0 FT Percent: 46.0 Rebounds Per Game: 7.3 Assists Per Game: 0.3 Turnovers Per Game: 2.6 Assist/Turnover Ratio: 0.1 Steals Per Game: 0.3 Blocks Per Game: 1.9

### **MISCELLANEOUS GAME STATS**

| Led team in scoring<br>Led team in rebounds | 17<br>37 |
|---|----------|
| Led team in assists                         |          |
| Double Figure Points                        | 38       |
| Double Figure Rebounds                      | 24       |
| Double-Doubles                              | 18       |
| 20-Point Games                              | 5        |
| 30-Point Games                              | 1        |
| 3+ Three Pointers                           |          |
| 5+ Assists                                  |          |
| 3+ Steals                                   |          |
| 3+ Blocks                                   | 34       |
|   |          |

|         |    |    | Minute | es.  | Totals | S   |      | 3-Po | oint |      | Free | Throw. | S    | Rel | ounds |     |     |     |    |     |     |     |     | Scorin | g    |
|---------|----|----|--------|------|--------|-----|------|------|------|------|------|--------|------|-----|-------|-----|-----|-----|----|-----|-----|-----|-----|--------|------|
| Year    | GP | GS | Min    | Avg  | FG     | FGA | Pct  | FG   | FGA  | Pct  | FT   | FTA    | Pct  | Off | Def   | Tot | Avg | PF  | FO | Ast | T/O | Blk | Stl | Pts    | Avg  |
| 2015-16 | 30 | 26 | 529    | 17.6 | 96     | 128 | .750 | 0    | 0    | .000 | 29   | 52     | .558 | 54  | 122   | 176 | 5.9 | 75  | 1  | 10  | 49  | 70  | 3   | 221    | 7.4  |
| 2016-17 | 36 | 36 | 947    | 26.3 | 168    | 235 | .715 | 0    | 1    | .000 | 55   | 119    | .462 | 129 | 214   | 343 | 9.5 | 90  | 2  | 20  | 90  | 94  | 9   | 391    | 10.9 |
| 2017-18 | 16 | 15 | 351    | 21.9 | 79     | 103 | .767 | 0    | 0    | .000 | 23   | 50     | .460 | 40  | 77    | 117 | 7.3 | 41  | 2  | 5   | 42  | 31  | 5   | 181    | 11.3 |
| Total   | 82 | 77 | 1,827  | 22.3 | 343    | 466 | .736 | 0    | 1    | .000 | 107  | 221    | .484 | 223 | 413   | 636 | 7.8 | 206 | 5  | 35  | 181 | 195 | 17  | 793    | 9.7  |



# COLLINSMITH

6-11 | 245 | r-sophomore | forward jacksonville, fla. | the bolles school



## **KNIGHT NOTES**

#### 2017-18

• Sat out due to NCAA transfer rules

#### 2016-17 at GW

- Started 17 of 34 games as a freshman at George Washington
- Ranked third on the team in rebounds with 4.4 per game
- Was second on the team in blocked shots with 29
- Scored in double figures in six games
- Recorded first career double-double with 12 points and a career-high 11 rebounds against Saint Joseph's (12/30)
- Scored career-high of 22 points on 8-of-13 shooting against South Florida (12/3)
- Also hit the game-winning three-pointer with 3.5 seconds left against the Bulls

# 2018-19 HIGHS

| Points       | <br> |
|--------------|------|
| Rebounds     | <br> |
| Assists      | <br> |
| Steals       | <br> |
| Blocks       | <br> |
| FG made      | <br> |
| FG attempts  | <br> |
| 3FG made     | <br> |
| 3FG attempts | <br> |
| FT made      | <br> |
| FT attempts  | <br> |

### **CAREER HIGHS**

| Points       | 22 | USF (12/3/16)                    |
|--------------|----|----------------------------------|
| Rebounds     | 11 | at St. Joe's (12/30/16)          |
| Assists      | 2  | 5x, last at UIC (3/20/17)        |
| Steals       | 4  | USF (12/3/16)                    |
| Blocks       | 4  | Penn State (11/26/16)            |
| FG made      | 8  | USF (12/3/16)                    |
| FG attempts  | 13 | USF (12/3/16)                    |
| 3FG made     | 2  | 2x, last at St. Joe's (12/30/16) |
| 3FG attempts | 3  | 2x, last at UIC (3/20/17)        |
| FT made      | 4  | 3x, last at St. Joe's (12/30/16) |
| FT attempts  | 8  | 2x, last USF (12/3/16)           |

### **MISCELLANEOUS GAME STATS**

| Led team in scoring    | 1 |
|------------------------|---|
| Led team in rebounds   | 4 |
| Led team in assists    |   |
| Double Figure Points   | 6 |
| Double Figure Rebounds | 1 |
| Double-Doubles         | 1 |
| 20-Point Games         | 1 |
| 30-Point Games         |   |
| 3+ Three Pointers      |   |
| 5+ Assists             |   |
| 3+ Steals              | 1 |
| 3+ Blocks              | 4 |

### **CAREER STATISTICS**

|         |    |    | Minut | es   | Total | s   |      | 3-Pc | int |      | Free | Throw | 'S   | Reb | ounds |     |     |    |    |     |     |     |     | Scorin | g   |
|---------|----|----|-------|------|-------|-----|------|------|-----|------|------|-------|------|-----|-------|-----|-----|----|----|-----|-----|-----|-----|--------|-----|
| Year    | GP | GS | Min   | Avg  | FG    | FGA | Pct  | FG   | FGA | Pct  | FT   | FTA   | Pct  | Off | Def   | Tot | Avg | PF | FO | Ast | T/O | Blk | Stl | Pts    | Avg |
| 2016-17 | 35 | 17 | 595   | 17.0 | 71    | 152 | .467 | 10   | 26  | .385 | 33   | 62    | .532 | 44  | 111   | 155 | 4.4 | 95 | 1  | 16  | 43  | 29  | 16  | 185    | 5.3 |
| Total   | 35 | 17 | 595   | 17.0 | 71    | 152 | .467 | 10   | 26  | .385 | 33   | 62    | .532 | 44  | 111   | 155 | 4.4 | 95 | 1  | 16  | 43  | 29  | 16  | 185    | 5.3 |

## **GAME-BY-GAME**



# OVERALL STATISTICS

#### **Orlando's Hometown Team Statistics UCF Combined Team Statistics** All Games

| RECORD:        | OVERALL | HOME | AWAY | NEUTRAL |
|----------------|---------|------|------|---------|
| All Games      | 19-13   | 12-4 | 5-7  | 2-2     |
| Conference     | 9-9     | 6-3  | 3-6  | 0-0     |
| Non-conference | 10-4    | 6-1  | 2-1  | 2-2     |

|                     |       |      |      | Tot     | al   | 3- <b>P</b> o | int  | F-Thr   | ow   |     | Reb | ounds | 6    |     |    |     |     |     |     |      |      |
|---------------------|-------|------|------|---------|------|---------------|------|---------|------|-----|-----|-------|------|-----|----|-----|-----|-----|-----|------|------|
| ## Player           | gp-gs | min  | avg  | fg-fga  | fg%  | 3fg-fga       | 3fg% | ft-fta  | ft%  | off | def | tot   | avg  | pf  | dq | а   | to  | blk | stl | pts  | avg  |
| 01 BJ Taylor        | 16-14 | 494  | 30.9 | 80-201  | .398 | 26-67         | .388 | 68-101  | .673 | 3   | 29  | 32    | 2.0  | 20  | 0  | 51  | 28  | 0   | 8   | 254  | 15.9 |
| 03 AJ Davis         | 31-31 | 1023 | 33.0 | 119-273 | .436 | 30-91         | .330 | 111-161 | .689 | 60  | 175 | 235   | 7.6  | 65  | 0  | 67  | 65  | 12  | 29  | 379  | 12.2 |
| 24 Tacko Fall       | 16-15 | 351  | 21.9 | 79-103  | .767 | 0-0           | .000 | 23-50   | .460 | 40  | 77  | 117   | 7.3  | 41  | 2  | 5   | 42  | 31  | 5   | 181  | 11.3 |
| 10 Dayon Griffin    | 32-4  | 877  | 27.4 | 95-271  | .351 | 56-174        | .322 | 31-53   | .585 | 22  | 108 | 130   | 4.1  | 44  | 0  | 38  | 42  | 9   | 26  | 277  | 8.7  |
| 04 Ceasar DeJesus   | 32-32 | 877  | 27.4 | 94-226  | .416 | 17-45         | .378 | 69-93   | .742 | 14  | 59  | 73    | 2.3  | 50  | 0  | 58  | 61  | 0   | 24  | 274  | 8.6  |
| 02 Terrell Allen    | 32-22 | 960  | 30.0 | 63-156  | .404 | 10-30         | .333 | 40-58   | .690 | 21  | 75  | 96    | 3.0  | 77  | 2  | 88  | 55  | 0   | 43  | 176  | 5.5  |
| 22 Chance McSpadden | 18-3  | 303  | 16.8 | 35-94   | .372 | 7-33          | .212 | 19-25   | .760 | 14  | 39  | 53    | 2.9  | 16  | 0  | 10  | 30  | 2   | 13  | 96   | 5.3  |
| 21 Chad Brown       | 32-15 | 597  | 18.7 | 56-110  | .509 | 0-0           | .000 | 53-93   | .570 | 57  | 90  | 147   | 4.6  | 72  | 1  | 5   | 26  | 34  | 16  | 165  | 5.2  |
| 33 Djordjije Mumin  | 29-21 | 338  | 11.7 | 27-75   | .360 | 26-67         | .388 | 3-4     | .750 | 5   | 17  | 22    | 0.8  | 22  | 0  | 5   | 9   | 0   | 2   | 83   | 2.9  |
| 11 Rokas Ulvydas    | 26-2  | 277  | 10.7 | 22-46   | .478 | 0-0           | .000 | 17-30   | .567 | 17  | 43  | 60    | 2.3  | 45  | 0  | 1   | 16  | 22  | 2   | 61   | 2.3  |
| 05 Myles Douglas    | 31-1  | 276  | 8.9  | 20-68   | .294 | 5-29          | .172 | 16-34   | .471 | 4   | 29  | 33    | 1.1  | 29  | 0  | 9   | 25  | 1   | 1   | 61   | 2.0  |
| 51 Nathan Laing     | 20-0  | 51   | 2.6  | 0-4     | .000 | 0-2           | .000 | 0-0     | .000 | 0   | 5   | 5     | 0.3  | 7   | 0  | 2   | 4   | 0   | 0   | 0    | 0.0  |
| ™ TEAM              |       |      |      |         |      |               |      |         |      | 48  | 57  | 105   |      |     |    |     | 28  |     |     |      |      |
| UCF                 | 32    | 6424 | 6    | 90-1627 | .424 | 177-538       | .329 | 450-702 | .641 | 305 | 803 | 1108  | 34.6 | 488 | 2  | 339 | 431 | 111 | 169 | 2007 | 62.7 |
| Opponents           | 32    | 6426 | 7    | 18-1790 | .401 | 201-608       | .331 | 338-469 | .721 | 321 | 764 | 1085  | 33.9 | 625 | 2  | 401 | 394 | 122 | 201 | 1975 | 61.7 |

| UCF      | OPP   |
|----------|---|
| 2007     | 1975  |
| 62.7     | 61.7  |
| +1.0     | -   |
| 690-1627 | 718-1790  |
| .424     | .401  |
| 177-538  | 201-608   |
| .329     | .331  |
| 5.5      | 6.3   |
| 450-702  | 338-469   |
| .641     | .721  |
| 14.1     | 10.6  |
| 1108     | 1085  |
| 34.6     | 33.9  |
| +0.7     | -   |
| 339      | 401   |
| 10.6     | 12.5  |
| 431      | 394   |
| 13.5     | 12.3  |
| -1.2     | -   |
| 0.8      | 1.0   |
| 169      | 201   |
| 5.3      | 6.3   |
| 111      | 122   |
| 3.5      | 3.8   |
| 74174    | 95997   |
| 16-4636  | 12-6682   |
|          | 4-3953  |
|          | 2007<br>62.7<br>+1.0<br>690-1627<br>.424<br>177-538<br>.329<br>5.5<br>450-702<br>.641<br>14.1<br>1108<br>34.6<br>+0.7<br>339<br>10.6<br>431<br>13.5<br>-1.2<br>0.8<br>169<br>5.3<br>111<br>3.5<br>74174 |

| Date         | Opponent                    |     | Score | Att.  |
|--------------|-----------------------------|-----|-------|-------|
| 11/10/17     | MERCER                      | W   | 88-79 | 6167  |
| 11/15/17     | GARDNER-WEBB                | W   | 68-65 | 4016  |
| 11/18/17     | WILLIAM & MARY              | W   | 75-64 | 4143  |
| 11/23/17     | vs Nebraska                 | W   | 68-59 | 3348  |
| 11/24/17     | vs West Virginia University | L   | 45-83 | 2834  |
| 11/26/17     | vs Saint John's (NY)        | L   | 43-46 | 1712  |
| 11/30/17     | MISSOURI                    | L   | 59-62 | 5122  |
| 12/03/17     |                             | W   | 65-62 | 13534 |
| 12/09/17     | ' SOUTHERN UNIVERSITY       | W   | 76-60 | 4139  |
| 12/12/17     | ' SOUTHEASTERN LOUISIANA    | W   | 61-53 | 3449  |
| 12/19/17     | at Stetson                  | W   | 74-55 | 1918  |
| 12/21/17     | ' SOUTH CAROLINA STATE      | W   | 89-64 | 3055  |
| * 12/27/17   | at Southern Methodist       | L   | 51-56 | 6628  |
| * 12/31/17   | at East Carolina            | W   | 59-39 | 2946  |
| * 01/03/18   | B MEMPHIS                   | W   | 65-56 | 4298  |
| * 01/07/18   | B TEMPLE                    | W   | 60-39 | 4010  |
| * 01/10/18   | 3 at Connecticut            | L   | 53-62 | 5065  |
| * 01/16/18   | 3 CINCINNATI                | L   | 38-49 | 7565  |
| * 01/20/18   | 3 at South Florida          | W   | 71-69 | 4611  |
| * 01/25/18   |                             | L   | 62-81 | 10506 |
| * 01/31/18   | 3 CONNECTICUT               | W   | 70-61 | 5233  |
| * 02/03/18   | B HOUSTON                   | L   | 65-69 | 4301  |
| * 02/06/18   | at Cincinnati               | L   | 40-77 | 8673  |
| * 02/11/18   | 3 at Memphis                | W   | 68-64 | 7163  |
| * 02/14/18   |                             | W   | 72-57 | 4310  |
| * 02/17/18   | SOUTHERN METHODIST          | W   | 52-37 | 4016  |
| * 02/21/18   |                             | L   | 61-70 | 3342  |
| * 02/25/18   | 3 at Temple                 | L   | 56-75 | 7119  |
| * 03/01/18   | 3 WICHITA STATE             | Lot | 71-75 | 5930  |
| * 03/04/18   | 3 TULANE                    | W   | 60-51 | 4420  |
| 03/08/18     | 8 vs East Carolina          | W   | 66-52 | 7918  |
| 03/09/18     | 3 at Houston                | L   | 56-84 | 8680  |
| * Conference | ce game                     |     |       |       |

| Score by periods | 1st | 2nd  | ОТ | Total |
|------------------|-----|------|----|-------|
| Opponents        | 954 | 1012 | 9  | 1975  |
| UCF              | 916 | 1086 | 5  | 2007  |



## **GAME-BY-GAME STATISTICS**

#### **Orlando's Hometown Team Statistics** Team Game-by-Game All Games

#### **Team Statistics**

|                             |          |       |     | Tota     | ı    | 3-Pc    | oint  | F-Thre  | o <b>w</b> |     | Reb | ound | s    |     |     |     |     |     |      |      |
|-----------------------------|----------|-------|-----|----------|------|---------|-------|---------|------------|-----|-----|------|------|-----|-----|-----|-----|-----|------|------|
| Opponent                    | Date     | Score |     | fg-fga   | fg%  | 3fg-fga | 3fg%  | ft-fta  | ft%        | off | def | tot  | avg  | pf  | а   | to  | blk | stl | pts  | avg  |
| MERCER                      | 11/10/17 | 88-79 | W   | 30-56    | .536 | 5-17    | .294  | 23-37   | .622       | 12  | 27  | 39   | 39.0 | 24  | 12  | 14  | 6   | 7   | 88   | 88.0 |
| GARDNER-WEBB                | 11/15/17 | 68-65 | W   | 19-49    | .388 | 2-15    | .133  | 28-40   | .700       | 11  | 32  | 43   | 41.0 | 14  | 5   | 16  | 8   | 7   | 68   | 78.0 |
| WILLIAM & MARY              | 11/18/17 | 75-64 | W   | 26-56    | .464 | 5-17    | .294  | 18-22   | .818       | 8   | 36  | 44   | 42.0 | 11  | 13  | 11  | 4   | 3   | 75   | 77.0 |
| vs Nebraska                 | 11/23/17 | 68-59 | W   | 25-49    | .510 | 4-9     | .444  | 14-25   | .560       | 9   | 28  | 37   | 40.8 | 16  | 12  | 17  | 4   | 6   | 68   | 74.8 |
| vs West Virginia University | 11/24/17 | 45-83 | L   | 12-49    | .245 | 1-12    | .083  | 20-34   | .588       | 15  | 24  | 39   | 40.4 | 16  | 4   | 27  | 3   | 6   | 45   | 68.8 |
| vs Saint John's (NY)        | 11/26/17 | 43-46 | L   | 14-53    | .264 | 1-13    | .077  | 14-23   | .609       | 16  | 27  | 43   | 40.8 | 15  | 7   | 21  | 8   | 9   | 43   | 64.5 |
| MISSOURI                    | 11/30/17 | 59-62 | L   | 23-52    | .442 | 6-18    | .333  | 7-12    | .583       | 12  | 22  | 34   | 39.9 | 12  | 12  | 13  | 2   | 2   | 59   | 63.7 |
| at Alabama                  | 12/03/17 | 65-62 | W   | 25-52    | .481 | 7-15    | .467  | 8-15    | .533       | 10  | 27  | 37   | 39.5 | 19  | 15  | 20  | 3   | 8   | 65   | 63.9 |
| SOUTHERN UNIVERSIT          | 12/09/17 | 76-60 | W   | 28-53    | .528 | 8-24    | .333  | 12-16   | .750       | 9   | 29  | 38   | 39.3 | 8   | 18  | 13  | 3   | 7   | 76   | 65.2 |
| SOUTHEASTERN LOUISIANA      | 12/12/17 | 61-53 | W   | 22-50    | .440 | 2-15    | .133  | 15-20   | .750       | 8   | 28  | 36   | 39.0 | 17  | 7   | 11  | 6   | 5   | 61   | 64.8 |
| at Stetson                  | 12/19/17 | 74-55 | W   | 31-57    | .544 | 6-15    | .400  | 6-8     | .750       | 7   | 39  | 46   | 39.6 | 15  | 16  | 12  | 4   | 3   | 74   | 65.6 |
| SOUTH CAROLINA STATE        | 12/21/17 | 89-64 | W   | 32-54    | .593 | 7-18    | .389  | 18-30   | .600       | 9   | 29  | 38   | 39.5 | 15  | 19  | 10  | 8   | 7   | 89   | 67.6 |
| at Southern Methodist       | 12/27/17 | 51-56 | L   | 20-54    | .370 | 5-12    | .417  | 6-14    | .429       | 16  | 22  | 38   | 39.4 | 15  | 9   | 19  | 3   | 4   | 51   | 66.3 |
| at East Carolina            | 12/31/17 | 59-39 | W   | 21-53    | .396 | 7-18    | .389  | 10-19   | .526       | 9   | 27  | 36   | 39.1 | 15  | 13  | 14  | 4   | 9   | 59   | 65.8 |
| MEMPHIS                     | 01/03/18 | 65-56 | W   | 20-46    | .435 | 6-18    | .333  | 19-31   | .613       | 9   | 24  | 33   | 38.7 | 13  | 10  | 11  | 5   | 8   | 65   | 65.7 |
| TEMPLE                      | 01/07/18 | 60-39 | W   | 21-45    | .467 | 5-13    | .385  | 13-18   | .722       | 8   | 26  | 34   | 38.4 | 11  | 11  | 15  | 2   | 7   | 60   | 65.4 |
| at Connecticut              | 01/10/18 | 53-62 | L   | 19-52    | .365 | 5-21    | .238  | 10-12   | .833       | 11  | 18  | 29   | 37.9 | 18  | 11  | 15  | 2   | 7   | 53   | 64.7 |
| CINCINNATI                  | 01/16/18 | 38-49 | L   | 15-50    | .300 | 5-17    | .294  | 3-10    | .300       | 12  | 24  | 36   | 37.8 | 11  | 11  | 14  | 1   | 3   | 38   | 63.2 |
| at South Florida            | 01/20/18 | 71-69 | W   | 26-49    | .531 | 6-13    | .462  | 13-22   | .591       | 7   | 25  | 32   | 37.5 | 15  | 9   | 10  | 1   | 4   | 71   | 63.6 |
| at Wichita State            | 01/25/18 | 62-81 | L   | 22-61    | .361 | 7-25    | .280  | 11-21   | .524       | 12  | 26  | 38   | 37.5 | 20  | 9   | 10  | 3   | 3   | 62   | 63.5 |
| CONNECTICUT                 | 01/31/18 | 70-61 | W   | 22-47    | .468 | 5-15    | .333  | 21-34   | .618       | 12  | 26  | 38   | 37.5 | 14  | 10  | 11  | 2   | 2   | 70   | 63.8 |
| HOUSTON                     | 02/03/18 | 65-69 | L   | 19-49    | .388 | 6-16    | .375  | 21-26   | .808       | 8   | 26  | 34   | 37.4 | 18  | 11  | 13  | 5   | 5   | 65   | 63.9 |
| at Cincinnati               | 02/06/18 | 40-77 | L   | 13-46    | .283 | 0-14    | .000  | 14-22   | .636       | 6   | 25  | 31   | 37.1 | 20  | 6   | 16  | 1   | 2   | 40   | 62.8 |
| at Memphis                  | 02/11/18 | 68-64 | W   | 27-51    | .529 | 6-16    | .375  | 8-14    | .571       | 9   | 19  | 28   | 36.7 | 14  | 14  | 13  | 7   | 6   | 68   | 63.0 |
| SOUTH FLORIDA               | 02/14/18 | 72-57 | W   | 24-46    | .522 | 9-18    | .500  | 15-19   | .789       | 3   | 24  | 27   | 36.3 | 12  | 12  | 7   | 2   | 3   | 72   | 63.4 |
| SOUTHERN METHODIS           | 02/17/18 | 52-37 | W   | 17-45    | .378 | 7-18    | .389  | 11-14   | .786       | 4   | 24  | 28   | 36.0 | 16  | 9   | 13  | 1   | 4   | 52   | 63.0 |
| at Tulsa                    | 02/21/18 | 61-70 | L   | 21-49    | .429 | 9-22    | .409  | 10-14   | .714       | 10  | 12  | 22   | 35.5 | 22  | 11  | 15  | 0   | 5   | 61   | 62.9 |
| at Temple                   | 02/25/18 | 56-75 | L   | 16-49    | .327 | 5-16    | .313  | 19-30   | .633       | 7   | 20  | 27   | 35.2 | 11  | 6   | 9   | 3   | 4   | 56   | 62.6 |
| WICHITA STATE               | 03/01/18 | 71-75 | Lot | 23-56    | .411 | 10-24   | .417  | 15-23   | .652       | 8   | 27  | 35   | 35.2 | 15  | 13  | 9   | 4   | 3   | 71   | 62.9 |
| TULANE                      | 03/04/18 | 60-51 | W   | 19-48    | .396 | 5-16    | .313  | 17-24   | .708       | 8   | 24  | 32   | 35.1 | 13  | 8   | 12  | 4   | 8   | 60   | 62.8 |
| vs East Carolina            | 03/08/18 | 66-52 | W   | 19-44    | .432 | 8-18    | .444  | 20-36   | .556       | 9   | 19  | 28   | 34.8 | 14  | 9   | 9   | 1   | 10  | 66   | 62.9 |
| at Houston                  | 03/09/18 | 56-84 | L   | 19-57    | .333 | 7-20    | .350  | 11-17   | .647       | 11  | 17  | 28   | 34.6 | 19  | 7   | 11  | 1   | 2   | 56   | 62.7 |
| UCF                         |          | 2007  |     | 690-1627 | .424 | 177-53  | 8.329 | 450-702 | .641       | 305 | 803 | 1108 | 34.6 | 488 | 339 | 431 | 111 | 169 | 2007 | 62.7 |
| Opponents                   |          | 1975  |     | 718-1790 | .401 | 201-608 | 8.331 | 338-469 | .721       | 321 | 764 | 1085 | 33.9 | 625 | 401 | 394 | 122 | 201 | 1975 | 61.7 |

Games played: 32 Points per Game: 62.7 FG Percent: 42.4 3FG Percent: 32.9 FT Percent: 64.1

Rebounds Per Game: 34.6 Assists Per Game: 10.6 Turnovers Per Game: 13.5 Assist/Turnover Ratio: 0.8 Steals Per Game: 5.3 Blocks Per Game: 3.5



## **OPPONENT GAME-BY-GAME STATISTICS**

#### Orlando's Hometown Team Statistics Opponent Game-by-Game All Games

#### **Opponent Statistics**

|                          |          |       |     | Tota     | ı    | 3-Po    | int   | F-Thr   | ow    |     | Rebo | und | s    |     |     |     |     |     |      |      |
|--------------------------|----------|-------|-----|----------|------|---------|-------|---------|-------|-----|------|-----|------|-----|-----|-----|-----|-----|------|------|
| Opponent                 | Date     | Score |     | fg-fga   | fg%  | 3fg-fga | 3fg%  | ft-fta  | ft%   | off | def  | tot | avg  | pf  | а   | to  | blk | stl | pts  | avg  |
| MERCER                   | 11/10/17 | 88-79 | W   | 23-56    | .411 | 12-29   | .414  | 21-28   | .750  | 9   | 19   | 28  | 28.0 | 28  | 14  | 14  | 1   | 5   | 79   | 79.0 |
| GARDNER-WEBB             | 11/15/17 | 68-65 | W   | 24-67    | .358 | 7-16    | .438  | 10-12   | .833  | 11  | 25   | 36  | 32.0 | 27  | 11  | 11  | 1   | 10  | 65   | 72.0 |
| WILLIAM & MARY           | 11/18/17 | 75-64 | W   | 25-71    | .352 | 9-28    | .321  | 5-7     | .714  | 11  | 25   | 36  | 33.3 | 20  | 17  | 7   | 3   | 6   | 64   | 69.3 |
| vs Nebraska              | 11/23/17 | 68-59 | W   | 21-61    | .344 | 6-21    | .286  | 11-13   | .846  | 13  | 21   | 34  | 33.5 | 25  | 13  | 13  | 5   | 8   | 59   | 66.8 |
| vs West Virginia Univers | 11/24/17 | 45-83 | L   | 32-70    | .457 | 9-25    | .360  | 10-14   | .714  | 15  | 30   | 45  | 35.8 | 27  | 14  | 16  | 10  | 14  | 83   | 70.0 |
| vs Saint John's (NY)     | 11/26/17 | 43-46 | L   | 16-59    | .271 | 7-27    | .259  | 7-8     | .875  | 16  | 28   | 44  | 37.2 | 25  | 8   | 22  | 15  | 9   | 46   | 66.0 |
| MISSOURI                 | 11/30/17 | 59-62 | L   | 25-55    | .455 | 8-19    | .421  | 4-8     | .500  | 11  | 20   | 31  | 36.3 | 14  | 15  | 9   | 4   | 2   | 62   | 65.4 |
| at Alabama               | 12/03/17 | 65-62 | W   | 22-51    | .431 | 3-13    | .231  | 15-23   | .652  | 8   | 20   | 28  | 35.3 | 16  | 14  | 15  | 8   | 8   | 62   | 65.0 |
| SOUTHERN UNIVERS         | 12/09/17 | 76-60 | W   | 22-55    | .400 | 8-16    | .500  | 8-11    | .727  | 7   | 18   | 25  | 34.1 | 13  | 11  | 12  | 0   | 5   | 60   | 64.4 |
| SOUTHEASTERN LOL         | 12/12/17 | 61-53 | W   | 19-53    | .358 | 7-22    | .318  | 8-13    | .615  | 7   | 22   | 29  | 33.6 | 17  | 14  | 12  | 3   | 8   | 53   | 63.3 |
| at Stetson               | 12/19/17 | 74-55 | W   | 21-63    | .333 | 3-14    | .214  | 10-17   | .588  | 9   | 19   | 28  | 33.1 | 11  | 9   | 4   | 1   | 7   | 55   | 62.6 |
| SOUTH CAROLINA ST        | 12/21/17 | 89-64 | W   | 21-56    | .375 | 8-22    | .364  | 14-16   | .875  | 7   | 22   | 29  | 32.8 | 22  | 11  | 11  | 0   | 5   | 64   | 62.7 |
| at Southern Methodist    | 12/27/17 | 51-56 | L   | 23-55    | .418 | 6-19    | .316  | 4-8     | .500  | 13  | 21   | 34  | 32.9 | 15  | 17  | 15  | 7   | 11  | 56   | 62.2 |
| at East Carolina         | 12/31/17 | 59-39 | W   | 15-47    | .319 | 2-14    | .143  | 7-13    | .538  | 6   | 27   | 33  | 32.9 | 22  | 5   | 21  | 6   | 7   | 39   | 60.5 |
| MEMPHIS                  | 01/03/18 | 65-56 | W   | 20-51    | .392 | 7-17    | .412  | 9-16    | .563  | 10  | 24   | 34  | 32.9 | 22  | 12  | 15  | 0   | 7   | 56   | 60.2 |
| TEMPLE                   | 01/07/18 | 60-39 | W   | 17-53    | .321 | 4-22    | .182  | 1-1     | 1.000 | 9   | 21   | 30  | 32.8 | 18  | 9   | 19  | 4   | 4   | 39   | 58.9 |
| at Connecticut           | 01/10/18 | 53-62 | L   | 19-44    | .432 | 4-12    | .333  | 20-21   | .952  | 7   | 24   | 31  | 32.7 | 16  | 8   | 14  | 6   | 8   | 62   | 59.1 |
| CINCINNATI               | 01/16/18 | 38-49 | L   | 19-54    | .352 | 5-20    | .250  | 6-10    | .600  | 11  | 24   | 35  | 32.8 | 13  | 15  | 9   | 6   | 6   | 49   | 58.5 |
| at South Florida         | 01/20/18 | 71-69 | W   | 24-58    | .414 | 7-18    | .389  | 14-16   | .875  | 11  | 20   | 31  | 32.7 | 22  | 15  | 11  | 1   | 2   | 69   | 59.1 |
| at Wichita State         | 01/25/18 | 62-81 | L   | 27-62    | .435 | 5-18    | .278  | 22-30   | .733  | 13  | 35   | 48  | 33.5 | 22  | 16  | 6   | 4   | 2   | 81   | 60.2 |
| CONNECTICUT              | 01/31/18 | 70-61 | W   | 22-54    | .407 | 7-15    | .467  | 10-11   | .909  | 6   | 20   | 26  | 33.1 | 25  | 11  | 12  | 7   | 6   | 61   | 60.2 |
| HOUSTON                  | 02/03/18 | 65-69 | L   | 27-59    | .458 | 6-15    | .400  | 9-18    | .500  | 12  | 24   | 36  | 33.2 | 19  | 11  | 10  | 1   | 8   | 69   | 60.6 |
| at Cincinnati            | 02/06/18 | 40-77 | L   | 26-66    | .394 | 10-32   | .313  | 15-20   | .750  | 17  | 31   | 48  | 33.9 | 20  | 17  | 10  | 6   | 8   | 77   | 61.3 |
| at Memphis               | 02/11/18 | 68-64 | W   | 21-51    | .412 | 5-16    | .313  | 17-19   | .895  | 9   | 18   | 27  | 33.6 | 16  | 14  | 10  | 3   | 8   | 64   | 61.4 |
| SOUTH FLORIDA            | 02/14/18 | 72-57 | W   | 22-50    | .440 | 7-16    | .438  | 6-8     | .750  | 6   | 20   | 26  | 33.3 | 18  | 11  | 8   | 0   | 1   | 57   | 61.2 |
| SOUTHERN METHOD          | 02/17/18 | 52-37 | W   | 11-43    | .256 | 2-15    | .133  | 13-19   | .684  | 11  | 21   | 32  | 33.2 | 15  | 5   | 13  | 3   | 7   | 37   | 60.3 |
| at Tulsa                 | 02/21/18 | 61-70 | L   | 23-43    | .535 | 8-22    | .364  | 16-19   | .842  | 8   | 20   | 28  | 33.0 | 16  | 18  | 15  | 2   | 5   | 70   | 60.7 |
| at Temple                | 02/25/18 | 56-75 | L   | 29-57    | .509 | 9-20    | .450  | 8-10    | .800  | 5   | 35   | 40  | 33.3 | 22  | 17  | 9   | 3   | 3   | 75   | 61.2 |
| WICHITA STATE            | 03/01/18 | 71-75 | Lot | 31-66    | .470 | 6-21    | .286  | 7-12    | .583  | 11  | 31   | 42  | 33.6 | 18  | 20  | 7   | 5   | 5   | 75   | 61.7 |
| TULANE                   | 03/04/18 | 60-51 | W   | 19-54    | .352 | 4-14    | .286  | 9-16    | .563  | 13  | 27   | 40  | 33.8 | 17  | 10  | 16  | 2   | 7   | 51   | 61.3 |
| vs East Carolina         | 03/08/18 | 66-52 | W   | 19-49    | .388 | 6-14    | .429  | 8-12    | .667  | 12  | 22   | 34  | 33.8 | 25  | 8   | 20  | 1   | 3   | 52   | 61.0 |
| at Houston               | 03/09/18 | 56-84 | L   | 33-57    | .579 | 4-16    | .250  | 14-20   | .700  | 7   | 30   | 37  | 33.9 | 19  | 11  | 8   | 4   | 6   | 84   | 61.7 |
| Opponents                |          | 1975  |     | 718-1790 | .401 | 201-608 | 3.331 | 338-469 | .721  | 321 | 764  | 108 | 33.9 | 625 | 401 | 394 | 122 | 201 | 1975 | 61.7 |
| UCF                      |          | 2007  |     | 690-1627 | .424 | 177-538 | 3.329 | 450-702 | .641  | 305 | 803  | 110 | 34.6 | 488 | 339 | 431 | 111 | 169 | 2007 | 62.7 |

Games played: 32 Points per Game: 61.7

FG Percent: 40.1 3FG Percent: 33.1

FT Percent: 72.1

Assists Per Game: 12.5 Turnovers Per Game: 12.3 Assist/Turnover Ratio: 0.8 Steals Per Game: 6.3 Blocks per Game: 3.8



# CATEGORY LEADERS

### **Orlando's Hometown Team Statistics Category Leaders** All Games

| Points                | G   | Pts  | Pts/G |
|-----------------------|-----|------|-------|
| AJ Davis              | 31  | 379  | 12.2  |
| Dayon Griffin         | 32  | 277  | 8.7   |
| Ceasar DeJesus        | 32  | 274  | 8.6   |
| FG Percentage         | FG  | Att  | Pct   |
| Tacko Fall            | 79  | 103  | .767  |
| Chad Brown            | 56  | 110  | .509  |
| Rokas Ulvydas         | 22  | 46   | .478  |
| 3-Point Percentage    | 3FG | Att  | Pct   |
| BJ Taylor             | 26  | 67   | .388  |
| Djordjije Mumin       | 26  | 67   | .388  |
| Ceasar DeJesus        | 17  | 45   | .378  |
| Free Throw Percentage | FG  | Att  | Pct   |
| Chance McSpadden      | 19  | 25   | .760  |
| Djordjije Mumin       | 3   | 4    | .750  |
| Ceasar DeJesus        | 69  | 93   | .742  |
| Free Throw Attempts   | G   | Att  | Att/G |
| AJ Davis              | 31  | 161  | 5.2   |
| BJ Taylor             | 16  | 101  | 6.3   |
| Ceasar DeJesus        | 32  | 93   | 2.9   |
| Rebounds Average      | G   | Reb  | Avg/G |
| AJ Davis              | 31  | 235  | 7.6   |
| Tacko Fall            | 16  | 117  | 7.3   |
| Chad Brown            | 32  | 147  | 4.6   |
| Fouls                 | G   | NO.  | Per/G |
| Terrell Allen         | 32  | 77   | 2.4   |
| Chad Brown            | 32  | 72   | 2.3   |
| Foulouts              | G   | NO.  |       |
| Terrell Allen         | 32  | 2    |       |
| Tacko Fall            | 16  | 2    |       |
| Chad Brown            | 32  | 1    |       |
| Blocked Shots         | G   | NO.  | Blk/G |
| Chad Brown            | 32  | 34   | 1.1   |
| Tacko Fall            | 16  | 31   | 1.9   |
| Rokas Ulvydas         | 26  | 22   | 0.8   |
| Minutes               | G   | NO.  | Min/G |
| AJ Davis              | 31  | 1023 | 33.0  |
| Terrell Allen         | 32  | 960  | 30.0  |
| Ceasar DeJesus        | 32  | 877  | 27.4  |

| Scoring Average     | G  | Pts  | Avg/G  |
|---------------------|----|------|--------|
| BJ Taylor           | 16 | 254  | 15.9   |
| AJ Davis            | 31 | 379  | 12.2   |
| Tacko Fall          | 16 | 181  | 11.3   |
| Field Goal Attempts | G  | Att  | Att/G  |
| AJ Davis            | 31 | 273  | 8.8    |
| Dayon Griffin       | 32 | 271  | 8.5    |
| Ceasar DeJesus      | 32 | 226  | 7.1    |
| Field Goals Made    | G  | Made | Made/G |
| AJ Davis            | 31 | 119  | 3.8    |
| Dayon Griffin       | 32 | 95   | 3.0    |
| Ceasar DeJesus      | 32 | 94   | 2.9    |
| 3-Point FG Attempts | G  | Att  | Att/G  |
| Dayon Griffin       | 32 | 174  | 5.4    |
| AJ Davis            | 31 | 91   | 2.9    |
| Djordjije Mumin     | 29 | 67   | 2.3    |
| 3-Point FG Made     | G  | Made | Made/G |
| Dayon Griffin       | 32 | 56   | 1.8    |
| AJ Davis            | 31 | 30   | 1.0    |
| Djordjije Mumin     | 29 | 26   | 0.9    |
| Rebounds            | G  | Reb  | Reb/G  |
| AJ Davis            | 31 | 235  | 7.6    |
| Chad Brown          | 32 | 147  | 4.6    |
| Dayon Griffin       | 32 | 130  | 4.1    |
| Offensive Rebounds  | G  | NO.  | Avg/G  |
| AJ Davis            | 31 | 60   | 1.9    |
| Chad Brown          | 32 | 57   | 1.8    |
| Tacko Fall          | 16 | 40   | 2.5    |
| Defensive Rebounds  | G  | NO.  | Avg/G  |
| AJ Davis            | 31 | 175  | 5.6    |
| Dayon Griffin       | 32 | 108  | 3.4    |
| Chad Brown          | 32 | 90   | 2.8    |
| Assists             | G  | NO.  | Ast/G  |
| Terrell Allen       | 32 | 88   | 2.8    |
| AJ Davis            | 31 | 67   | 2.2    |
| Ceasar DeJesus      | 32 | 58   | 1.8    |
| Steals              | G  | NO.  | StI/G  |
| Terrell Allen       | 32 | 43   | 1.3    |
| AJ Davis            | 31 | 29   | 0.9    |
| Dayon Griffin       | 32 | 26   | 8.0    |
| Turnovers           | G  | NO.  | To/G   |
| AJ Davis            | 31 | 65   | 2.1    |
| Ceasar DeJesus      | 32 | 61   | 1.9    |
| Terrell Allen       | 32 | 55   | 1.7    |



# **UCF TEAM HIGHS**

# **Orlando's Hometown Team Statistics** UCF Team High/Low Analysis **All Games**

### UCF - TEAM GAME HIGHS

| Points                     | 89           | SOUTH CAROLINA STATE (12/21/17)        |
|----------------------------|--------------|--|
|                            | 88           | MERCER (11/10/17)                      |
|                            | 75           | WILLIAM & MARY (11/18/17)              |
| Field Goals Made           | 32           | SOUTH CAROLINA STATE (12/21/17)        |
|                            | 30           | MERCER (11/10/17)                      |
| Field Goal Attempts        | 61           | at Wichita State (01/25/18)            |
|                            | 56           | WILLIAM & MARY (11/18/17)              |
| Field Goal Percentage      | .593 (32-54) | SOUTH CAROLINA STATE (12/21/17)        |
|                            | .544 (31-57) | at Stetson (12/19/17)                  |
|                            | .531 (26-49) | at South Florida (01/20/18)            |
| 3 PT Field Goals Made      | 10           | WICHITA STATE (03/01/18)               |
|                            | 8            | SOUTHERN UNIVERSITY (12/09/17)         |
| 3 PT Field Goals Attempted | 25           | at Wichita State (01/25/18)            |
|                            | 22           | at Tulsa (02/21/18)                    |
| 3 PT Field Goal Percentage | .500 (9-18)  | SOUTH FLORIDA (02/14/18)               |
|                            | .462 (6-13)  | at South Florida (01/20/18)            |
| Free Throws Made           | 28           | GARDNER-WEBB (11/15/17)                |
|                            | 21           | HOUSTON (02/03/18)                     |
| Free Throws Attempts       | 40           | GARDNER-WEBB (11/15/17)                |
|                            | 36           | vs East Carolina (03/08/18)            |
| Free Throw Percentage      | .833 (10-12) | at Connecticut (01/10/18)              |
|                            | .808 (21-26) | HOUSTON (02/03/18)                     |
| Rebounds                   | 46           | at Stetson (12/19/17)                  |
|                            | 44           | WILLIAM & MARY (11/18/17)              |
|                            | 39           | MERCER (11/10/17)                      |
| Assists                    | 19           | SOUTH CAROLINA STATE (12/21/17)        |
|                            | 18           | SOUTHERN UNIVERSITY (12/09/17)         |
|                            | 15           | at Alabama (12/03/17)                  |
| Steals                     | 10           | vs East Carolina (03/08/18)            |
|                            | 8            | at Alabama (12/03/17)                  |
| Blocked Shots              | 8            | GARDNER-WEBB (11/15/17)                |
|                            | 8            | SOUTH CAROLINA STATE (12/21/17)        |
|                            | 8            | vs Saint John's (NY) (11/26/17)        |
|                            | 6            | SOUTHEASTERN LOUISIANA (12/12/17)      |
| Turnovers                  | 27           | vs West Virginia University (11/24/17) |
|                            | 20           | at Alabama (12/03/17)                  |
| Fouls                      | 24           | MERCER (11/10/17)                      |
|                            | 21           | at Wichita State (01/25/18)            |



# OPPONENT TEAM HIGHS

# Orlando's Hometown Team Statistics UCF Team High/Low Analysis

#### **All Games**

## Opponent - GAME HIGHS

| Points                     | 84           | at Houston (03/09/18)                  |
|----------------------------|--------------|--|
|                            | 83           | vs West Virginia University (11/24/17) |
|                            | 79           | MERCER (11/10/17)                      |
| Field Goals Made           | 33           | at Houston (03/09/18)                  |
|                            | 31           | WICHITA STATE (03/01/18)               |
| Field Goal Attempts        | 71           | WILLIAM & MARY (11/18/17)              |
| ·                          | 67           | GARDNER-WEBB (11/15/17)                |
| Field Goal Percentage      | .579 (33-57) | at Houston (03/09/18)                  |
| •                          | .535 (23-43) | at Tulsa (02/21/18)                    |
|                            | .470 (31-66) | WICHITA STATE (03/01/18)               |
| 3 PT Field Goals Made      | 12           | MERCER (11/10/17)                      |
|                            | 9            | at Temple (02/25/18)                   |
| 3 PT Field Goals Attempted | 32           | at Cincinnati (02/06/18)               |
|                            | 28           | WILLIAM & MARY (11/18/17)              |
| 3 PT Field Goal Percentage | .500 (8-16)  | SOUTHERN UNIVERSITY (12/09/17)         |
|                            | .450 (9-20)  | at Temple (02/25/18)                   |
| Free Throws Made           | 22           | at Wichita State (01/25/18)            |
|                            | 20           | at Connecticut (01/10/18)              |
| Free Throws Attempts       | 30           | at Wichita State (01/25/18)            |
|                            | 23           | at Alabama (12/03/17)                  |
| Free Throw Percentage      | 1.000 (1-1)  | TEMPLE (01/07/18)                      |
|                            | .909 (10-11) | CONNECTICUT (01/31/18)                 |
| Rebounds                   | 48           | at Cincinnati (02/06/18)               |
|                            | 48           | at Wichita State (01/25/18)            |
|                            | 45           | vs West Virginia University (11/24/17) |
|                            | 42           | WICHITA STATE (03/01/18)               |
| Assists                    | 20           | WICHITA STATE (03/01/18)               |
|                            | 18           | at Tulsa (02/21/18)                    |
|                            | 16           | at Wichita State (01/25/18)            |
| Steals                     | 14           | vs West Virginia University (11/24/17) |
|                            | 10           | GARDNER-WEBB (11/15/17)                |
| Blocked Shots              | 15           | vs Saint John's (NY) (11/26/17)        |
|                            | 8            | at Alabama (12/03/17)                  |
| Turnovers                  | 22           | vs Saint John's (NY) (11/26/17)        |
|                            | 20           | vs East Carolina (03/08/18)            |
| Fouls                      | 28           | vs West Virginia University (11/24/17) |
|                            | 28           | MERCER (11/10/17)                      |
|                            | 26           | vs Nebraska (11/23/17)                 |
|                            |              |  |



# **UCF TEAM LOWS**

### **Orlando's Hometown Team Statistics**

#### UCF Team High/Low Analysis

## All Games

#### **UCF - GAME LOWS**

| Points                     | 38           | CINCINNATI (01/16/18)                  |
|----------------------------|--------------|--|
|                            | 40           | at Cincinnati (02/06/18)               |
|                            | 45           | vs West Virginia University (11/24/17) |
| Field Goals Made           | 12           | vs West Virginia University (11/24/17) |
| Tiotal Soule Made          | 14           | vs Saint John's (NY) (11/26/17)        |
| Field Goal Attempts        | 44           | vs East Carolina (03/08/18)            |
| riola Coarrittompio        | 46           | SOUTH FLORIDA (02/14/18)               |
| Field Goal Percentage      | .245 (12-49) | vs West Virginia University (11/24/17) |
| ricia coarr creentage      | .264 (14-53) | vs Saint John's (NY) (11/26/17)        |
|                            | .300 (15-50) | CINCINNATI (01/16/18)                  |
| 3 PT Field Goals Made      | .300 (13-30) | at Cincinnati (02/06/18)               |
| 3 F I I leid Goals Made    | 1            | vs West Virginia University (11/24/17) |
|                            | 1            | ,                                      |
|                            | 4            | vs Saint John's (NY) (11/26/17)        |
| 2 DT Field Cools Attempted |              | vs Nebraska (11/23/17)                 |
| 3 PT Field Goals Attempted | 9            | vs Nebraska (11/23/17)                 |
| 0.DT.5: 11.0 . 1.D         | 13           | vs Saint John's (NY) (11/26/17)        |
| 3 PT Field Goal Percentage | .000 (0-14)  | at Cincinnati (02/06/18)               |
|                            | .077 (1-13)  | vs Saint John's (NY) (11/26/17)        |
|                            | .133 (2-15)  | GARDNER-WEBB (11/15/17)                |
| Free Throws Made           | 3            | CINCINNATI (01/16/18)                  |
|                            | 7            | MISSOURI (11/30/17)                    |
| Free Throws Attempts       | 8            | at Stetson (12/19/17)                  |
|                            | 12           | at Connecticut (01/10/18)              |
| Free Throw Percentage      | .300 (3-10)  | CINCINNATI (01/16/18)                  |
|                            | .524 (11-21) | at Wichita State (01/25/18)            |
| Rebounds                   | 22           | at Tulsa (02/21/18)                    |
|                            | 27           | at Temple (02/25/18)                   |
|                            | 27           | SOUTH FLORIDA (02/14/18)               |
|                            | 29           | at Connecticut (01/10/18)              |
| Assists                    | 4            | vs West Virginia University (11/24/17) |
|                            | 5            | GARDNER-WEBB (11/15/17)                |
|                            | 7            | vs Saint John's (NY) (11/26/17)        |
| Steals                     | 2            | at Cincinnati (02/06/18)               |
|                            | 2            | MISSOURI (11/30/17)                    |
|                            | 2            | CONNECTICUT (01/31/18)                 |
|                            | 2            | at Houston (03/09/18)                  |
|                            | 4            | SOUTHERN METHODIST (02/17/18)          |
| Blocked Shots              | 0            | at Tulsa (02/21/18)                    |
| Blocked Shots              | 1            | CINCINNATI (01/16/18)                  |
|                            | 1            | , ,                                    |
|                            | 1            | at Cincinnati (02/06/18)               |
|                            | 1            | at Houston (03/09/18)                  |
|                            | •            | at South Florida (01/20/18)            |
|                            | 1            | SOUTHERN METHODIST (02/17/18)          |
|                            | 1            | vs East Carolina (03/08/18)            |
| _                          | 3            | SOUTHERN UNIVERSITY (12/09/17)         |
| Turnovers                  | 7            | SOUTH FLORIDA (02/14/18)               |
|                            | 10           | at South Florida (01/20/18)            |
| Fouls                      | 8            | SOUTHERN UNIVERSITY (12/09/17)         |
|                            | 12           | SOUTH FLORIDA (02/14/18)               |



# OPPONENT TEAM LOWS

# Orlando's Hometown Team Statistics **UCF Team High/Low Analysis**

#### **All Games**

## Opponent - GAME LOWS

| Points                     | 37               | SOUTHERN METHODIST (02/17/18)                          |
|----------------------------|------------------|--|
|                            | 39               | TEMPLE (01/07/18)                                      |
|                            | 39               | at East Carolina (12/31/17)                            |
|                            | 49               | CINCINNATI (01/16/18)                                  |
| Field Goals Made           | 11               | SOUTHERN METHODIST (02/17/18)                          |
|                            | 16               | vs Saint John's (NY) (11/26/17)                        |
| Field Goal Attempts        | 43               | at Tulsa (02/21/18)                                    |
|                            | 43               | SOUTHERN METHODIST (02/17/18)                          |
|                            | 47               | at East Carolina (12/31/17)                            |
| Field Goal Percentage      | .256 (11-43)     | SOUTHERN METHODIST (02/17/18)                          |
| riola Soar Folcomago       | .271 (16-59)     | vs Saint John's (NY) (11/26/17)                        |
|                            | .321 (17-53)     | TEMPLE (01/07/18)                                      |
| 3 PT Field Goals Made      | 2                | at East Carolina (12/31/17)                            |
| o i i i icia coale maac    | 2                | SOUTHERN METHODIST (02/17/18)                          |
|                            | 4                | TULANE (03/04/18)                                      |
| 3 PT Field Goals Attempted | 12               | at Connecticut (01/10/18)                              |
| 31 1 Field Goals Attempted | 14               | vs East Carolina (03/08/18)                            |
| 2 DT Field Coal Percentage | .133 (2-15)      | , ,  |
| 3 PT Field Goal Percentage | , ,              | SOUTHERN METHODIST (02/17/18)                          |
| Eroo Throws Made           | .182 (4-22)<br>1 | TEMPLE (01/07/18)                                      |
| Free Throws Made           |                  | TEMPLE (01/07/18)                                      |
| Core Therewas Attacasets   | 5                | WILLIAM & MARY (11/18/17)                              |
| Free Throws Attempts       | 1                | TEMPLE (01/07/18)                                      |
| 5 T                        | 8                | at Southern Methodist (12/27/17)                       |
| Free Throw Percentage      | .500 (4-8)       | MISSOURI (11/30/17)                                    |
|                            | .500 (9-18)      | HOUSTON (02/03/18)                                     |
|                            | .500 (4-8)       | at Southern Methodist (12/27/17)                       |
|                            | .563 (9-16)      | TULANE (03/04/18)                                      |
| Rebounds                   | 25               | SOUTHERN UNIVERSITY (12/09/17)                         |
|                            | 26               | SOUTH FLORIDA (02/14/18)                               |
|                            | 26               | CONNECTICUT (01/31/18)                                 |
|                            | 28               | at Tulsa (02/21/18)                                    |
| Assists                    | 5                | SOUTHERN METHODIST (02/17/18)                          |
|                            | 5                | at East Carolina (12/31/17)                            |
|                            | 8                | vs East Carolina (03/08/18)                            |
|                            | 8                | at Connecticut (01/10/18)                              |
|                            | 8                | vs Saint John's (NY) (11/26/17)                        |
|                            | 10               | TULANE (03/04/18)                                      |
| Steals                     | 1                | SOUTH FLORIDA (02/14/18)                               |
|                            | 3                | at Temple (02/25/18)                                   |
| Blocked Shots              | 0                | MEMPHIS (01/03/18)                                     |
|                            | 0                | SOUTHERN UNIVERSITY (12/09/17)                         |
|                            | 0                | SOUTH CAROLINA STATE (12/21/17)                        |
|                            | 0                | SOUTH FLORIDA (02/14/18)                               |
|                            | 1                | HOUSTON (02/03/18)                                     |
|                            | 1                | vs East Carolina (03/08/18)                            |
|                            | 1                | GARDNER-WEBB (11/15/17)                                |
|                            | 1                | at South Florida (01/20/18)                            |
|                            | 1                | MERCER (11/10/17)                                      |
|                            | 1                | at Stetson (12/19/17)                                  |
|                            | 3                | at Temple (02/25/18)                                   |
| Turnovers                  | 4                | at Stetson (12/19/17)                                  |
|                            | 7                | WILLIAM & MARY (11/18/17)                              |
| Fouls                      | 11               | at Stetson (12/19/17)                                  |
| i daid                     | 15               | at Stetson (12/13/17) at Southern Methodist (12/27/17) |
|                            | 10               | at Godthell Methodist (12/2//11)                       |