

Director, Strategic Communications: Daniel Forcella | Cell: (207) 650-6790 | Email: dforcella@athletics.ucf.edu Assistant Director, Strategic Communications: Kelly Cartner | Cell: (248) 978-5201 | Email: kcartner@athletics.ucf.edu

GAME INFORMATION

•	
Date	Saturday, Nov. 24
Time	6 p.m. ET
Site	Orlando, Fla.
Stadium	CFE Arena
Capacity	
τν	ESPN3
Play-by-Play	Bernie Guenther
Analyst	Mike O'Donnell
Radio	FM96.9/AM740 The Game
Play-by-Play	Marc Daniels
Analyst	Taylor Young
Twitter	@UCF_MBB
Hashtag	#ChargeOn

SCHEDULE/RESULTS

	/		
029	Flagler&		W, 86-69
N6	Rider	ESPN3	W, 84-70
N11	FAU	ESPN3	L, 80-79
N15	vs. Cal State Fullerton#	ESPN3	W, 68-52
N16	vs. Saint Joseph's#	ESPN2	W, 77-57
N18	vs. Western Kentucky#	ESPN2	W, 78-62
N24	Northern Kentucky	ESPN3	6 p.m.
N29	Alabama	ESPNU	7 p.m.
D2	at Missouri	ESPNU	3 p.m.
D8	Grambling	ESPN3	1 p.m.
D11	Georgia Southern	ESPN3	7 p.m.
D16	Stetson	ESPN3	3 p.m.
D21	Illinois State	ESPN3	7 p.m.
J2	Temple*	ESPNews	7 p.m.
J5	at UConn*	ESPNews	12 p.m.
J13	ECU*	ESPNU	4 p.m.
J16	at Wichita State*	CBSSN	10 p.m.
J19	Tulsa*	ESPNU	12 p.m.
J23	at Tulane*	ESPN3	8 p.m.
J27	at Memphis*	CBSSN	4 p.m.
J31	UConn*	ESPN2/U	9 p.m.
F7	Houston*	CBSSN	7 p.m.
F10	at SMU*	ESPNews	2 p.m.
F13	S. Florida*	ESPNews	7 p.m.
F16	Memphis*	ESPN2/U	6 p.m.
F21	at Cincinnati*	ESPN/2	7 p.m.
F24	SMU*	CBSSN	12 p.m.
F27	at S. Florida*	ESPN3	7 p.m.
M2	at Houston*	ESPN/2/U	4 p.m.
M7	Cincinnati*	ESPN/2	7 p.m.
M9	at Temple*	ESPN2/Ne	ws 4 p.m.
M14	AAC First Round%	TBD	TBD
M15	AAC Quarterfinals%	TBD	TBD
M16	AAC Semifinals%	TBD	TBD
M17		TBD	TBD
	erican Athletic Conference con	ntest	
& EXh	ibition contest		

Mvrtle Beach Invitational

% American Athletic Conference Tournament

All times Eastern



(-/rv) UCF KNIGHTS (4-1) Head Coach: Johnny Dawkins (Duke, 1986)

Record at UCF: 47-26 (3rd Season) Overall Record: 203-141 (11th Season)

NORTHERN KENTUCKY (6-0)

Head Coach: John Brannen (Marshall, 1997) Record at NKU: 61-42 (4th Season) Overall Record: 62-43 (4th Season)*1-1 as interim at Alabama

UCFACTS

SETTING THE SCENE

- After splitting a pair of home games to start the 2018-19 season, the Knights went on the road and won the Myrtle Beach Invitational last weekend.
- UCF defeated Cal State Fullerton, Saint Joseph's and Western Kentucky to take its first in-season tournament since winning the BP Top of the World tournament in the 2004-05 season.
- The Knights held their opponents to just 57.0 points per game during the tournament.

AWESOME AUBREY

- In his first season on the court for UCF, Aubrey Dawkins has scored in double figures in each of his first five games, the first time a Knight has done so in the program's Division I history.
- Dawkins was named the MVP of the Myrtle Beach Invitational and the American Athletic Conference Player of the Week after scoring 21 points on five three-pointers in the championship victory over Western Kentucky.
- After missing two seasons due to transfer rules and injury, Dawkins is averaging 15.8 points and 5.8 rebounds per game in 2018-19.

TACKO IN THE TOURNEY

- Tacko Fall was solid in South Carolina, scoring in double figures in each of UCF's three wins.
 - The 7-foot-6 center was named to the Myrtle Beach Invitational's All-Tournament Team.
- Fall averaged 12.3 points, 8.3 rebounds, and 3.0 blocks per game during the three-game . tournament.
- After missing half of last season, Fall leads the American Athletic Conference with 2.8 blocks per game and ranks sixth in the league with 7.6 rebounds per game.

TERRELL TERRIEIC

- Terrell Allen had a career day in the win over Saint Joseph's in the semifinals of the Myrtle Beach Invitational, scoring a career-high 22 points on a career-best four three-pointers.
- In all, Allen went 8-of-11 from the floor and 4-of-5 from three-point range.
- The point guard has had a stellar start to the 2018-19 season, averaging 11.6 points and 5.2 assists per game.
- For the year, he has 26 assists and just four turnovers, an assist-to-turnover ratio that ranks third in The American.

A UCF WIN WOULD

RECORD BREAKDOWN

The American0-0

Non-Conference 4-1

Home.....1-1

Away.....0-0

- Be better than a loss.
- Give the Knights four straight wins.
- Be the first win for the Black and Gold over the Norse in the first ever meeting.
- Put the Knights back over .500 at home.
- Be its third win this season over a team picked to win its league.
- Be a whole lot of fun.

Twitter: @UCF_MBB | Instagram: UCF.MBB | Facebook: /UCFMensBasketball



BY THE NUMBERS

Ó

KNIGHTS			NORSE
77.2	POIN	ITS ₩	85.7
64.2	DEFEN	NSE ₩	61.3
+13.0	MARC	∃IN »	+24.3
49.0	FG	% ₩	50.1
38.9	FG% DE	FENSE 🕨	36.2
7.0	THRE	ES »	9.7
35.7	3FG	% ₩	36.5
34.3	3FG% DI	EFENSE 🕨	29.9
58.5	FT%	∕ →	62.0
+5.4	REB MA	RGIN 🕨	+8.0
14.8	ASSIS	STS »	17.0
11.8	• TO	S	13.2
1.3	« AST-	TO »	1.3
6.4	STEA	LS »	9.5
4.8	BLOC	KS ₩	5.2

SERIES INFORMATION

Overall:
in Highland Heights:
in Orlando:
at Neutral location:
Streak:
Last meeting:
Last UCF win:

Saturday marks the first ever meeting between UCF and Northern Kentucky in men's basketball.

KNIGHT NOTES

SEASON NUMBER THREE

- The UCF men's basketball team is in year three under head coach Johnny Dawkins.
 The Knights have gone 43-25 in their first two seasons with Dawkins, the most wins in
- consecutive seasons for the program since winning back-to-back ASUN Championships in 2003-04 and 2004-05.
- Before Dawkins got to UCF, the Knights endured three straight losing seasons.

TALKIN' DAWKINS

- After the win on opening night, Johnny Dawkins now has over 200 wins in his career, having spent eight seasons at the helm of the Stanford Cardinal before arriving in Orlando.
- The former Naismith Player of the Year at Duke also coached under his former Coach, Mike Krzyzewski, from 1998 to 2008.
- After his first season at UCF, Dawkins was named a finalist for both the Ben Jobe and Jim Phelan National Coach of the Year awards.

DOMINATING DEFENSE

- The Knights have been dominant on defense the last two seasons under Johnny Dawkins, holding opponents to a combined 38.10 percent from the floor, which led the nation during that period.
- Only two teams in the nation were ranked in the top six in scoring defense in both 2016-17 and 2017-18, UCF and Virginia.
- The Knights led the nation in defensive field goal percentage in 2016-17, holding opponents to 36.5 percent, and in 2017-18 they ranked ranked third in the nation in scoring defense at 61.7.
 The Knights have had similar success recently and now are averaging just 64.2 points per game against.

HIGH EXPECTATIONS

- With B.J. Taylor and Tacko Fall sidelined for half the season each (playing one total game together), and Aubrey Dawkins missing the entire season in 2017-18, the Knights fought their way to a 19-13 record in 2017-18.
- With those three back and healthy, and every integral piece aside from A.J. Davis returning, the expectations for UCF were extremely high in the preseason.
- The Knights were picked to win The American by the league's coaches, a first for the program in its Division I history. Even after four ASUN Championships, UCF had never before been picked to win the league by the coaches.

NATIONAL RECOGNITION

- For the first time in program history, UCF was receiving votes in both national polls heading into the season, garnering 15 votes in the AP Top 25 Poll and five votes in the USA Today Coaches Poll.
- Last season was the first time the Knights had been receiving votes in any national poll during the preseason, collecting one vote in the AP Poll.
- NCAA.com ranked UCF 23rd in its preseason power rankings, while CBS Sports has ranked the Knights 31st overall heading into the 2018-19 season.

BIG SHOT BARRY

- B.J. Taylor has led UCF in scoring each of his three seasons on the court, including his 15.9 points per game during an injury-riddled 2017-18 campaign.
- Taylor missed 16 games and played 16 games as a junior, suffering a broken foot.
- The Orlando native was named the Preseason Player of the Year and Preseason First Team All-Conference in The American.
 - With a knack of getting to the line, Taylor ranks ninth all-time at UCF with 298 free throws.
 - He has started 2018-19 hot, averaging 25.5 points per game and earning American Athletic Conference Weekly Honor Roll accolades after week one.

TAYLOR ALREADY IN THE CLUB

- Taylor became the 19th player in UCF history to join the 1,000-Point Club when he achieved the feat Feb. 21, 2018 at Tulsa.
- Taylor scored 1,000 points in just 66 games, believed to be the third fastest in UCF's Division I history behind Ken Leeks (1988-92) and Darryl Davis (1991-95).
- He now has 1,175 in his career, passing former teammate Matt Williams for 17th place in program history.



QUICK FACTS

UCF INFORMATION	
Location	Orlando, Fla.
Founded	1963
Enrollment	67,000+
Nickname	Knights
Colors	Black and Gold
Conference	American Athletic
President	Dr. Dale Whittaker
Director of Athletics	Dr. Daniel J. White
Athletics Phone	(407) 823-2261
Ticket Office Phone	(407) 823-1000

CFE ARENA

Capacity	10,000
Year Opened	2007
Press Row Phone	(407) 823-2477

BASKETBALL HISTORY

First Year of Basketball	1969-70			
First Year in Division I	1984-85			
First Year in AAC	2013-14			
All-Time Record	743-614/796-614*			
NCAA Tournaments/Last	Four/2005			
*2008-09 (17-14), 2009-10 (15-17), 2010-11 (21-12)				
victories were vacated due to NCAA sanct	ions			

TEAM INFORMATION

2017-18 Record	19-13
Conference Record/Finish	9-9/6th
Home Record	12-4
Road Record	5-7
Neutral Record	2-2
Conference Tournament	Quarterfinals
Postseason	
Starters Returning/Lost	4/1
Letterwinners Returning/Lost	9/2
Newcomers	6

STRATEGIC COMMUNICATIONS

Director (MBB, Primary)	Daniel Forcella
Office Phone	(407) 823-2142
Cell Phone	(207) 650-6790
Email	dforcella@athletics.ucf.edu
Assistant Director (MBB, Seco	ondary) Kelly Cartner
Office Phone	(407) 823-6489
Email	kcartner@athletics.ucf.edu
Mailing Address	Spectrum Stadium
	4465 Knights Victory Way
	Orlando, FL 32816
Website	www.UCFKnights.com
Twitter	@UCF_MBB
Instagram	UCF.MBB
Facebook	/UCFMensBasketball

KNIGHT NOTES

ТАСКО ТІМЕ

- Tacko Fall missed 16 of UCF's 32 games last season after undergoing surgery to repair a torn labrum midway through the year.
- The former American Athletic Conference Defensive Player of the Year is back and healthy for his senior season.
- Fall was named to The American's Preseason Second Team All-Conference and is on the Preseason Kareem Abdul-Jabbar Award Watch List for the best center in the nation.

CENTER OF ATTENTION

- Fall, the Knights' 7-foot-6 center, averaged a career-best 11.3 points per game, while grabbing 7.3 boards per contest as a junior.
- Fall owns the program record for career field goal percentage at 73.9, recording the three best single season marks ever at UCF, 76.7 (2017-18), 75.0 (2015-6), and 71.5 (2016-17).
- With five blocked shots in the opener, Fall now has over 200 in his career, and is just 18 shy of breaking Keith Clanton's program record.
- His 674 career rebounds are the seventh most in program history.

FALL FACTS

- Among the 40 tallest living human beings in the world.
- At 7-foot-6, he is the tallest player in NCAA Division I basketball and taller than any NBA player.
- Hand Length: 10.5 inches | Wingspan: 8 feet, 4 inches | Shoe Size: 22

DAWKINS DOUBLE

- This season there is double the Dawkins for UCF, as Coach Dawkins' son Aubrey is healthy and available to play for the 2018-19 campaign.
- A transfer from Michigan, where he started 22 games over two years, averaging 6.7 points per game, Dawkins sat out 2016-17 and then missed all of 2017-18 due to injury.
- Dawkins has been named among the best players in the American Athletic Conference heading into this season and one of the best transfer players in the nation.

KNIGHTS SAY NO

- In the season opener, UCF recorded 10 blocked shots against Rider.
- It marked the first time the Knights have recorded 10 or more blocks in a game since having 13 on Dec. 5, 2015 against Illinois-Chicago.
- Fall had five himself, while Dawkins, Collin Smith and Chad Brown each had two.

MR. SMITH GOES TO THE HOLE

- A transfer from George Washington, Collin Smith recorded a double-double in his first game as a Knight, scoring 14 points and grabbing a career high 13 rebounds against Rider.
- Smith was 4-of-10 from the floor and just 6-of-15 from the line, marking the first time a Knight has taken 15 free throws since B.J. Taylor did so on Jan. 17, 2015 at Memphis.
- Smith added a blocked shot and three assists in his debut.

DOUBLE THE DOUBLE-DOUBLE

- Both Dawkins and Smith recorded double-doubles in their first game as Knights.
- It was the first time a UCF player had a double-double in his first game as a Knight since Nick Banyard did it to start the 2016-17 season.
- It marked the first time ever that a pair of new Knights both recorded double-doubles in their first game as a member of the UCF men's basketball team.

RECORD BY LINEUP

GUARD	GUARD	GUARD	FORWARD	CENTER	RECORD
Terrell Allen	B.J. Taylor	Aubrey Dawkins	Collin Smith	Tacko Fall	4-1

NUMERICAL ROSTER

-							
No	. Name	CI.	Pos.	Ht.	Wt.	Hometown/High School/Last College	No.
1	BJ Taylor	G	6-2	195	r-Sr.	Orlando, Fla. (Boone)	2
2	Terrell Allen	G	6-3	185	r-Jr.	Upper Marlboro, Md. (DeMatha Catholic/Drexel)	25
3	Dre Fuller Jr.	G	6-5	210	Fr.	Fayetteville, N.C. (Admiral Farragut [Fla.])	20
4	Ceasar DeJesus	G	6-2	190	r-So	. West New York, N.J. (Mt. Zion Prep [Md.])	21 31
5	Myles Douglas	F	6-8	215	So.	Edgewood, Md. (Aberdeen)	15
10	Dayon Griffin	G	6-4	210	r-Sr.	St. Petersburg, Fla. (St. Petersburg/Louisiana Tech)	4
11	Rokas Ulvydas	F	6-11	245	r-Jr.	Kaunas, Lithuania (Mt. Zion Prep [Md.]/Texas Tech)	5
12	Xavier Grant	G	6-3	180	Fr.	Fort Lauderdale, Fla. (American Heritage)	24 14
13	Levy Renaud	G	6-2	180	Fr.	Fort Lauderdale, Fla. (NSU University School)	3
14	Ibrahim Famouke Doumbia	* F	6-7	205	So.	Bamako, Mali (Miami Country Day/South Carolina)	12
15	Aubrey Dawkins	G	6-6	205	r-Jr.	Durham, N.C. (New Hampton Prep [N.H.]/Michigan)	10 22
20	Frank Bertz	G	6-5	180	Jr.	Hesperia, Calif. (Sultana/East Los Angeles College)	13
21	Chad Brown	F	6-9	245	Sr.	Deltona, Fla. (Deltona)	35
22	Chance McSpadden	G	6-4	185	r-Jr.	Winter Haven, Fla. (Winter Haven)	1
24	Tacko Fall	С	7-6	310	Sr.	Dakar, Senegal (Liberty Christian Prep [Fla.])	11
25	Ryan Anders	F	6-6	220	Fr.	Tampa, Fla. (Wharton)	P
31	Anthony Catotti	G	6-4	200	r-Sr.	Oviedo, Fla. (Seminole)	1-
35	Collin Smith	F	6-11	240	r-So	. Jacksonville, Fla. (Bolles School/George Washington)	tuh ·
*:	ligible for 2018 10 due to NC	1 + + +	nofor rul	100			Anth

*ineligible for 2018-19 due to NCAA transfer rules


Head Coach: Johnny Dawkins (Duke, 1986), Third Year Assistant Coach: Kevin Norris (Miami, 1998), Third Year Assistant Coach: Vince Taylor (Duke, 1982), Second Year Assistant Coach: Robbie Laing (Troy, 1982), Third Year Director of Operations: Jimmy Drew (DePaul, 2011), Third Year Director of Player Development: Kelvin Johnson (Richmond, 1985), Second Year Video Coordinator: Jaycob Ammerman (Flagler, 2013), Third Year Director of Sports Performance: Alex Parr (Maryland, 2006), Third Year Athletic Trainer: Jarrett Schweim (Florida, 2006), Fifth Year Equipment Manager: John Whitford (Manchester, 1995), 16th Year



B.J. TAYLOR #1 • G • r-Sr. • 6-2 Orlando, Fla.



DAYON GRIFFIN #10 • G • r-Sr. • 6-4 St. Petersburg, Fla.



CHANCE MCSPADDEN #22 • G • r-Jr. • 6-4 Winter Haven, Fla.



TERRELL ALLEN #2 • G • r-Jr. • 6-3 Upper Marlboro, Md.



AUBREY DAWKINS #15 • G • r-Jr. • 6-6 Durham, N.C.




TACKO FALL #24 • C • Sr. • 7-6 Dakar, Senegal



DRE FULLER JR. #3 • G • Fr. • 6-5 Fayetteville, N.C.



FRANK BERTZ #20 • G • Jr. • 6-5 Hesperia, Calif.



COLLIN SMITH #35 • F • r-So. • 6-11 Jacksonville, Fla.



CEASAR DEJESUS #4 • G • r-So. • 6-2 West New York, N.J.



CHAD BROWN #21 • F • Sr. • 6-9 Deltona, Fla.



JOHNNY DAWKINS Head Coach Third Season



Name	Yr.
Terrell Allen	r-Jr.
Ryan Anders	Fr.
Frank Bertz	Jr.
Chad Brown	Sr.
Anthony Catotti	r-Sr.
Aubrey Dawkins	r-Jr.
Ceasar DeJesus	r-So.
Myles Douglas	So.
Tacko Fall	Sr.
Ibrahim Famouke Doumbia	So.
Dre Fuller Jr.	Fr.
Xavier Grant	Fr.
Dayon Griffin	r-Sr.
Chance McSpadden	r-Jr.
Levy Renaud	Fr.
Collin Smith	r-So.
B.J. Taylor	r-Sr.
Rokas Ulvydas	r-Jr.

PRONUNCIATIONS

tuh - RELL, Allen Anthony, cuh - tah - dee SEE - zurr, duh - HAY - zeus TACO, Fall EE - bruh - heem, fuh - MOO - kay, DOOM - bee - uh DAY - on, Griffin LEV - ee, RAY - no ROH - kiss, ULL - vee - dahs

BY LOCATION

	Californi	a		
	20	Jr.		
	Florida			
	25	Ryan Anders	Fr.	
	21	Chad Brown	Sr.	
	30	Anthony Catotti	r-Sr.	
.	12	Xavier Grant	Fr.	
	10	Dayon Griffin	r-Sr.	
	22	Chance McSpadden	r-Jr.	
	13	Levy Renaud	Fr.	
	35	Collin Smith	r-So.	
	1	B.J. Taylor	r-Sr.	
	Internati	ional		
	24	Tacko Fall	Sr.	
	14	Ibrahim Famouke Doumbia	So.	
	11	Rokas Ulvydas	r-Jr.	
	Marylan			
'	2	Terrell Allen	r-Jr.	
	5	Myles Douglas	So.	
	New Jers			
	4	Ceasar DeJesus	r-So.	
	North Carolina			
	15	Aubrey Dawkins	r-Jr.	
	3	Dre Fuller Jr.	Fr.	
	DV			
	BÅ	CLASS		

Erochman (4)

MYLES DOUGLAS #5 • F • So. • 6-8

Edgewood, Md.

Freshm	an (4)		
25	Ryan Anders	Fr.	
3	Dre Fuller Jr.	Fr.	
12	Xavier Grant	Fr.	
13	Levy Renaud	Fr.	
Sophon	nores (4)		
4	Ceasar DeJesus	r-So.	
5	Myles Douglas	So.	
14	Ibrahim Famouke Doumbia	So.	
35	Collin Smith	r-So.	
Juniors	(5)		
2	Terrell Allen	r-Jr.	
15	Aubrey Dawkins	r-Jr.	
22	Chance McSpadden	r-Jr.	
20	Frank Bertz	Jr.	
11	Rokas Ulvydas	r-Jr.	
Seniors (5)			
21	Chad Brown	Sr.	
30	Anthony Catotti	r-Sr.	
24	Tacko Fall	Sr.	
10	Dayon Griffin	r-Sr.	
1	B.J. Taylor	r-Sr.	



THE AMERICAN

STANDINGS			
School	AAC	Overall	Streak
Tulsa	0-0	4-0	W4
Houston	0-0	3-0	W3
Temple	0-0	5-1	W1
UCF	0-0	4-1	W3
UConn	0-0	4-1	W1
USF	0-0	3-1	L1
Cincinnati	0-0	3-1	W3
Memphis	0-0	2-1	W1
ECU	0-0	3-2	W1
Tulane	0-0	2-2	L1
SMU	0-0	2-3	L2
Wichita State	0-0	2-3	L1
*through games of	avad 11/20/	10	

*through games played 11/20/18

STATISTICAL LEADERS

STATISTICAL LEADERS		
Scoring	Team	PPG
 Markis McDuffie 	Wichita	21.6
2. Armoni Brooks	Houston	20.0
3. Jalen Adams	UConn	18.6
4. Jarron Cumberland	Cincinnati	18.3
5. Shizz Alston Jr.	Temple	17.8
6. Corey Davis Jr.	Houston	17.7
Jeremiah Martin	Memphis	17.7
8. Jahmal McMurray	SMU	17.6
9. Quinton Rose	Temple	17.3
10. Kyvon Davenport	Memphis	16.7
Field Goal Percentage	Team	Per.
1. Breaon Brady	Houston	83.3
2. Tacko Fall	UCF	79.3
3. Eric Cobb	UConn	72.0
4. Martins Igbanu	Tulsa	61.3
5. Seth Leday	ECU	61.0
Rebounding	Team	RPG
1. Alexis Yetna	USF	9.5
2. Nysier Brooks	Cincinnati	8.3
Ethan Chargois	SMU	8.2
4. Samir Sehic	Tulane	8.0
5. Tacko Fall	UCF	7.6
6. Kyvon Davenport	Memphis	7.3
7. Jimmy Whitt	SMU	7.2
Seth Leday	ECU	7.2
9. Ernest Aflakpui	Temple	7.2
10. Nate Pierre-Louis	Temple	7.0
Assists	Team	APG
1. Galen Robinson Jr.	Houston	7.3
2. Sterling Taplin	Tulsa	7.0
Laquincy Rideau	USF	6.5
4. Shizz Alston Jr.	Temple	5.7
5. Justin Jenifer	Cincinnati	5.3
6. Terrell Allen	UCF	5.2
Steals	Team	SPG
1. Kareem Brewton	Memphis	3.3
2. Nate Pierre-Louis	Temple	2.8
Isaac Fleming	ECU	2.6
4. Laquincy Rideau	USF	2.5
5. David Collins	USF	2.3
Blocked Shots	Team	BPG
1. Tacko Fall	UCF	2.8
2. Nysier Brooks	Cincinnati	2.0
DaQuan Jeffries	Tulsa	1.8
4. Tyler Polley	UConn	1.6
*through games played 11/2	0/18	

PRESEASON HONORS

FIRST TEAM					
Jalen Adams	Sr.	Guard	UConn		
Jarron Cumberland	Jr.	Guard	Cincinnati		
Jeremiah Martin	Sr.	Guard	Memphis		
Quinton Rose	Jr.	Guard	Temple		
B.J. Taylor	r-Sr.	Guard	UCF		
SECOND TEAM					
Corey Davis Jr.	Sr.	Guard	Houston		
Tacko Fall	Sr.	Center	UCF		
Jarrey Foster	Sr.	Guard	SMU		
Markis McDuffie	Sr.	Forward	Wichita State		
Jahmal McMurray	Sr.	Guard	SMU		
, Sterling Taplin	Sr.	Guard	Tulsa		
PLAYER OF THE YEA	R				
B.J. Taylor	r-Sr.	Guard	UCF		
FRESHMAN OF THE	YEAR				
Nate Hinton	Fr.	Guard	Houston		
Rank Team (First Pla	ace Vo	tes) Points			
1. UCF (6)		114			
2. Cincinnati (3)		107			
Houston (2)		103			
4. Memphis (1)		85			
5. UConn		75			
6. Temple		74			
7. SMU		63			
8. Wichita State		60			
9. Tulsa		48			
10. Tulane		23			
11. ECU		22			
12. S. Florida		18			
12. 5.1101108		10			
WEEKL	ΥI	HON	ORS		
Player of the Week Nov. 12 - Shizz Alsto			Conier	Guard	T
			Senior	Guard	Templ
Nov. 12 - Markis Mo			Senior	Forward	Wichita Stat
Nov. 19 - Aubrey Da	wkins		Junior	Guard	UC
Rookie of the Week					
Nov. 12 - Jayden Ga	rdner		Freshman	Forward	EC
Nov. 19 - Tyler Harri	S		Freshman	Guard	Memphi
LICE on the Honor B					

Senior

Guard

Nov. 12

UCF on the Honor Roll B.J. Taylor



TRENDS

,
Win the tip
Lose the tip0-0
Home games1-1
-
Away games
Neutral site games
vs. Top 25 teams0-0
Lead at Halftime
Trail at Halftime1-0
Tied at Halftime0-0
In Overtime0-0
Lead with 10:00 remaining4-1
Trail with 10:00 remaining0-0
Tied with 10:00 remaining0-0
5
Lead with 5:00 remaining 4-1
Trail with 5:00 remaining0-0
Tied with 5:00 remaining0-0
Lead with 2:00 remaining
Trail with 2:00 remaining0-1
•
Tied with 2:00 remaining0-0
Score Fewer than 50 Points0-0
Score 50-59 Points0-0
Score 60-69 Points
Score 70-79 Points
Score 80-89 Points1-0
Score 90+ Points0-0
Opponent Scores Fewer than 50 Points0-0
Opponent Scores 50-59 Points2-0
Opponent Scores 60-69 Points1-0
Opponent Scores 70-79 Points
Opponent Scores 80-89 Points0-1
Opponent Scores 90+ Points0-0
Shoot Under 30 Percent0-0
Shoot 30-39 Percent0-0
Shoot 40-49 Percent
Shoot 50+ Percent
Opponent Shoots Under 30 Percent0-0
Opponent Shoots 30-39 Percent
Opponent Shoots 40-49 Percent1-1
Opponent Shoots 50+ Percent0-0
Outrebound Opponent
Outrebounded by Opponent0-1
Rebounds equal
Commit fewer turnovers
Commit more turnovers1-0
Turnovers equal0-0
Outscore opponents bench2-0
Games Decided by 1-5 Points0-1
Games Decided by 6-10 Points0-0
Games Decided by 11-19 Points
Games Decided by 20+ Points
Wearing white
Wearing black1-0
November
December0-0
January0-0
February
March
Monday
Tuesday
Wednesday0-0
Thursday
Friday
Saturday0-0
Sunday1-1
Junuay 1-1

THE LAST TIME

Category	UCF	Opponent
Scored 100	101 vs. Bethune (12/22/15)	100 vs. Tulane (1/14/15)
Scored 110	115 vs. West Florida (11/12/10)	127 vs. Southern (2/24/93)
Scored 120	130 vs. Florida Tech (1/23/80)	127 vs. Southern (2/24/93)
Scored under 40	38 vs. #11 Cincinnati (1/16/18)	37 vs. SMU (2/17/18)
Scored under 50	40 at #6 Cincinnati (2/6/18)	37 vs. SMU (2/17/18)
Won by 30	30 vs. Memphis (3/10/17)	37 at #6 Cincinnati (2/6/18)
Won by 40	40 vs. Jacksonville (12/17/13)	42 at Coll. of Charles. (2/1/96)
Won by 50	54 vs. West Florida (11/12/10)	50 at North Carolina (12/2/89)
Made 40 FG	40 at Marshall (2/27/10)	41 at Florida State (12/6/14)
Attempted 80 FG	88 at Marshall (2/27/10)	80 vs. Tulane (1/14/15)
Made 12 3-pt FG	12 vs. Colorado (3/15/17)	12 vs. FAU (11/11/18)
Made 15 3-pt FG	15 vs. East Carolina (2/20/08)	16 vs. Tulane (1/14/15)
Attempted 30 3-pt FG	32 at Houston (2/1/17)	34 vs. FAU (11/11/18)
Made 30 FT	30 at Tulane (12/28/16)	43 at Marshall (2/27/10)
Made 35 FT	36 vs. Bethune (12/22/15)	43 at Marshall (2/27/10)
Attempted 40 FT	45 vs. Rider (11/6/18)	67 at Marshall (2/27/10)
Attempted 50 FT	56 vs. FAU (12/15/93)	67 at Marshall (2/27/10)
Had 50 rebounds	51 vs. Temple (12/31/16)	50 vs. Memphis (2/22/15)
Had 60 rebounds	69 vs. West Florida (12/17/93)	61 at Georgia (12/19/95)
Had 25 assists	27 vs. Florida A&M (1/5/13)	28 vs. Louisville (12/31/13)
Had 30 assists	30 vs. Campbell (2/28/04)	43 at Dayton (12/3/88)
Had 15 steals	15 vs. Marshall (2/20/13)	15 at UMass (12/3/16)
Had 20 steals	22 vs. Navy (12/6/03)	22 at Centenary (1/11/93)
Had 10 blocks	10 vs. Rider (11/6/18)	15 vs. St. John's (11/26/17)
Had 14 blocks	14 vs. Temple (3/12/14)	15 vs. St. John's (11/26/17)
Didn't hit a 3-pt FG	0-14 at #6 Cincinnati (2/6/18)	0-23 vs. UAB (1/9/13)
Won an OT game	80-73 vs. Miami Ohio (12/18/16)	75-71 vs. #11 Wichita St. (3/1/1
Lost an OT game	75-71 vs. #11 Wichita St. (3/1/18)	80-73 vs. Miami Oh (12/18/16)
Multiple OT game	103-100 vs. Tulane (1/14/15)	100-103 vs. Tulane (1/14/15)
Category	UCF Player	
Scored 30 pts	31, A.J. Davis vs. #11 Wichita	State (3/1/18)
Scored 35 pts	38, Matt Williams vs. USF (1/	
Scored 40 pts	45, Jermaine Taylor vs. Rice (2	
Two players score 20 pts	vs. #11 Wichita State (3/1/18	
	A.J. Davis (31), B.J. Taylor (23	,
Five players score 10 pts	vs. South Carolina State (12/2	
	Tacko Fall (18), A.J. Davis (11)	
	Chad Brown (10), Chance Mc	
Three reserves score 10 p		
		vn (10), Chance McSpadden (10)
Made 20 FG	23, Bo Clark vs. Florida Tech	
Attempted 20 FG	21, B.J. Taylor vs. #11 Wichita	
Attempted 30 FG	31, Jermaine Taylor vs. ECU (
Made 5 3-point FG	6, A.J. Davis vs. #11 Wichita S	
Made 7 3-point FG	11, Matt Williams vs. USF (1/	
Made 10 3-point FG	11, Matt Williams vs. USF (1/	
·	21, Matt Williams vs. USF (1/	
Attempted 15 3-pt FG Attempted 20 3-pt FG	21, Matt Williams vs. USF (1/ 21, Matt Williams vs. USF (1/	
Made 10 FT	10, B.J. Taylor vs. FAU (11/11)	
Made 15 FT	15, Bennie Shaw vs. Medgar	,
	15, Collin Smith vs. Rider (11,	
Attempted 15 FT		
Attempted 17 FT	17, Isaiah Sykes at Rutgers (1,	
Had 15 rebounds	15, A.J. Davis vs. Mercer (11/	
Had 20 rebounds	20, Paul Reed at Marist (12/2	
Had 10 assists	10, B.J. Taylor vs. Mississippi	
Had 12 assists	13, Brandon Goodwin at Tula	
Had 6 blocks	6, Tacko Fall vs. TCU (3/28/17	
Had 8 blocks	8, Tom Herzog vs. Bethune-Co	
Had 7 steals	9, Isaiah Sykes vs. Georgia So	
Had a triple-double	Isaiah Sykes vs. East Carolina	- 20 pts/16 reb/11 ast (2/9/13)



RECORDS WATCH

Career Field Goal Percentage

(min. 200 attempts)					
1.	Tacko Fall (2015-present)	.739 (366-495)			
2.	Willie Edison (1980-82)	.617 (246-399)			
3.	Tyrone Sparrow (1975-77)	.598 (158-264)			
4.	Jerry Prather (1974-78)	.584 (757-1,297)			
5.	Staphon Blair (2012-16)	.583 (215-369)			
6.	Dean Rossin (1979-81)	.575 (202-351)			
7.	Justin McBride (2013-16)	.565 (170-301)			
8.	Gerald Jones (1978-80)	.563 (365-648)			
9.	Ken Leeks (1988-92)	.559 (673-1,204)			
10.	Isaac McKinnon (1979-83)	.540 (230-426)			

Career Rebound Average

1.	Ed Fluitt (1971-73)	12.0
2.	Ed Smith (1972-74)	9.9
3.	Ruben Cotton (1979-81)	9.6
4.	Ken Leeks (1988-92)	8.8
5.	Jerry Prather (1974-78)	8.2
6.	Keith Clanton (2009-13)	7.8
7.	Tacko Fall (2015-present)	7.7
	Lee Riley (1974-77)	7.7
9.	Dan Faison (1983-85)	7.5
	Don Mathis (1970-72)	7.5

Career Blocks

1.	Keith Clanton (2009-13)	227
2.	Tacko Fall (2015-present)	209
3.	Ken Leeks (1988-92)	141
4.	Paul Reed (2001-02)	127
5.	Issac McKinnon (1979-83)	106
6.	Staphon Blair (2012-16)	99
7.	John Friday (1984-85, 86-87)	94
8.	Josh Bodden (2000-04)	88
9.	Anthony Williams (2004-06)	86
10.	Jeff Dorschner (1980-82)	83

Career Rebounds

Keith Clanton (2009-13)	1,000
Ken Leeks (1988-92)	942
Jerry Prather (1974-78)	849
Isaiah Sykes (2010-14)	764
Willy Belotte (1972-76)	698
Paul Reed (1999-02)	685
Tacko Fall (2015-present)	674
A.J. Davis (2015-18)	633
Dan Faison (1982-85)	626
Mario Lovett (1996-01)	608
	Ken Leeks (1988-92) Jerry Prather (1974-78) Isaiah Sykes (2010-14) Willy Belotte (1972-76) Paul Reed (1999-02) Tacko Fall (2015-present) A.J. Davis (2015-18)

Career Free Throws

1.	Bo Clark (1975-77, 78-80)	456
2.	Ken Leeks (1988-92)	413
3.	Mike Clark (1969-73)	410
4.	Keith Clanton (2009-13)	399
5.	Marcus Jordan (2009-12)	350
6.	Isaiah Sykes (2010-14)	335
7.	A.J. Davis (2015-18)	319
8.	Jermaine Taylor (2005-09)	308
9.	B.J. Taylor (2014-present)	298
10.	Paul Reed (1999-02)	279

Career Points

cui		
1.	Bo Clark (1975-77, 78-80)	2,866
2.	Mike Clark (1969-73)	2,085
3.	Jermaine Taylor (2005-09)	1,979
4.	Jerry Prather (1974-78)	1,778
5.	Ken Leeks (1988-92)	1,763
6.	Keith Clanton (2009-13)	1,718
7.	Isaiah Sykes (2010-14)	1,545
8.	Darryl Davis (1991-95)	1,540
9.	D'Quarius Stewart (1996-00)	1,387
10.	Josh Peppers (2003-07)	1,376
	BJ Taylor (2014-present)	1,175

Single-Season Field Goal Percentage

(mi	(min. 100 attempts)			
1.	Tacko Fall (2017-18)	.767 (79-103)		
2.	Tacko Fall (2015-16)	.750 (96-128)		
3.	Tacko Fall (2016-17)	.715 (168-235)		
4.	Davin Granberry (1997-98)	.672 (88-131)		
5.	Willie Edison (1981-82)	.668 (195-292)		
6.	Larry Gowins (1982-83)	.618 (94-154)		
7.	Staphon Blair (2014-15)	.609 (95-156)		
8.	Tyrone Sparrow (1976-77)	.603 (135-224)		
9.	Gerald Jones (1979-80)	.597 (225-337)		
10.	Justin McBride (2015-16)	.595 (72-121)		

Single-Season Free Throws

25		
1.	Marcus Jordan (2010-11)	165
2.	Mike Clark (1970-71)	158
3.	Bo Clark (1976-77)	144
4.	Jermaine Taylor (2008-09)	138
5.	Mike Clark (1971-72)	134
6.	Ray Abellard (2002-03)	130
7.	Bo Clark (1979-80)	129
8.	B.J. Taylor (2016-17)	126
	Cleveland Jackson (1978-79)	126
10.	Willie Edison (1981-82)	124

Single-Season Free Throw Attempts

Jing	Sie-Season free finow Attempts	
1.	Mike Clark (1970-71)	225
2.	Marcus Jordan (2010-11)	213
3.	Isaiah Sykes (2013-14)	198
4.	Isaiah Sykes (2012-13)	188
5.	Ken Leeks (1991-92)	186
6.	Mike Clark (1971-72)	185
7.	Keith Clanton (2012-13)	177
8.	Keith Clanton (2010-11)	176
9.	B.J. Taylor (2016-17)	175
10.	Bo Clark (1976-77)	172

Sir gle-Season Rebounds

Sing	gie-Season Rebounds	
1.	Ed Fluitt (1971-72)	364
2.	Tacko Fall (2016-17)	343
3.	Ruben Cotton (1979-80)	320
4.	Dean Rossin (1980-81)	299
5.	Ken Leeks (1990-91)	268
6.	Keith Clanton (2011-12)	266
7.	Keith Clanton (2012-13)	263
8.	Wil Nix (1978-79)	258
9.	Keith Clanton (2010-11)	254
10.	Lee Riley (1976-77)	251

۰۵ ام

3111	gie-Season Rebound Average	
1.	Ed Fluitt (1971-72)	14.0
2.	Ruben Cotton (1979-80)	11.0
3.	Dean Rossin (1980-81)	10.7
4.	Ken Leeks (1990-91)	9.9
	Wil Nix (1978-79)	9.9
6.	Tacko Fall (2016-17)	9.5
6. 7.	Tacko Fall (2016-17) Ed Smith (1973-74)	9.5 9.3
	· · · ·	
7.	Ed Smith (1973-74)	9.3
7. 8.	Ed Smith (1973-74) Ken Leeks (1989-90)	9.3 9.0

Single-Season Blocks

· · · · · · · · · · · · · · · · · · ·		
1.	Tacko Fall (2016-17)	94
2.	John Friday (1986-87)	74
3.	Tacko Fall (2015-16)	70
4.	Keith Clanton (2012-13)	63
5.	Keith Clanton (2010-11)	60
6.	Keith Clanton (2011-12)	59
	Tom Herzog (2010-11)	59
	Isaac McKinnon (1983-84)	59
9.	Paul Reed (2000-01)	56
10.	Anthony Williams (2004-05)	53

Single-Game Field Goal Percentage

(mi	in. 10 attempts)	
1.	Tacko Fall	1.000 (10-10)
		vs. Villanova (11/20/16)
	Eddie Rhodes	1.000 (10-10)
		vs. Florida International (12/4/80)
	Jerry Prather	1.000 (10-10)
		vs. Dickinson (1/10/76)
4.	Keith Clanton	.933 (14-15)
		vs. Bethune-Cookman (12/12/12)
5.	Tacko Fall	.917 (11-12)
		vs. Miami-Ohio (12/18/16)
6.	Tacko Fall	.917 (11-12)
		at Stetson (12/2/15)
7.	Tacko Fall	.909 (10-11)
		vs. Bethune-Cookman (12/21/16)
	Pat Crocklin	.909 (10-11)
		vs. Mercer (2/22/86)
9.	A.J. Davis	.900 (9-10)
		at Memphis (2/11/18)
	Keith Clanton	.900 (9-10)
		vs. Alabama State (11/13/12)
	Josh Peppers	.900 (9-10)
		at East Carolina (2/7/07)
	Anthony Williams	.900 (9-10)
		vs. Campbell (12/16/04)
	Ken Leeks	.900 (9-10)
		vs. UW-Milwaukee (12/15/90)

Single-Game Free Throws

1.	Bennie Shaw vs. Medger Evers (12/18/75)	15
2.	Jermaine Taylor vs. Sam Houston St. (1/3/09)	14
	Stacey Castle vs. Georgia State (1/20/96)	14
	Victor Saxton vs. Mercer (2/15/93)	14
	Mike Clark vs. Greensboro (12/19/70)	14
6.	B.J. Taylor at Memphis (1/17/15)	13
	Lavell Payne at Houston (1/24/07)	13
	Brad Traina vs. Stetson (2/14/98)	13
	Fred Crawford vs. FIU (2/12/88)	13
10.	A.J. Davis at USF (1/20/16)	12
	Isaiah Sykes at Rutgers (1/15/14)	12
	Jermaine Taylor vs. Rice (2/25/09)	12
	Ray Abellard vs. Chicago State (12/18/02)	12
	Ochiel Swaby vs. Samford (2/5/94)	12
	Ken Leeks vs. Florida A&M (1/11/90)	12
	Bennie Shaw vs. Rio Grande (12/16/75)	12

Single-Game Blocks

1.	Tom Herzog vs. Bethune-Cookman (12/11/10)	8
	Keith Clanton vs. SE Louisiana (12/4/10)	8
	Tony Davis at USF (12/1/07)	8
4.	Staphon Blair vs. USC Upstate (11/23/14)	7
	Keith Clanton vs. Southern Miss (2/6/13)	7
	John Friday vs. Delaware State (1/10/87)	7
	John Friday vs. Western Illinois (1/5/87)	7
0	Te also Fall via TCU (2/20/47)	
8.	Tacko Fall vs. TCU (3/28/17)	6
<u>o.</u>	Tacko Fall vs. Florida Atlantic (12/12/15)	6 6
<u>o.</u>		-
<u>o.</u>	Tacko Fall vs. Florida Atlantic (12/12/15)	6
<u>o.</u>	Tacko Fall vs. Florida Atlantic (12/12/15) Keith Clanton vs. Saint Thomas (11/12/11)	6
<u>o.</u>	Tacko Fall vs. Florida Atlantic (12/12/15)Keith Clanton vs. Saint Thomas (11/12/11)Anthony Williams vs. South Dakota St. (2/21/05)	6 6

Rk

Team

NATIONAL POLLS

Associated Press Poll

Rk	Team	Record	Points
1	Duke (53)	3-0	1,564
2	Kansas (7)	3-0	1,510
3	Gonzaga	3-0	1,437
4	Virginia (2)	3-0	1,299
5	Tennessee (1)	3-0	1,281
6	Nevada	3-0	1,253
7	North Carolina	4-0	1,246
8	Auburn	3-0	1,123
9	Michigan	5-0	1,021
10	Kentucky	3-1	980
11	Michigan State	3-1	937
12	Kansas State	4-0	889
13	Virginia Tech	4-0	849
14	Florida State	2-0	794
15	Mississippi State	3-0	619
16	Clemson	3-0	462
17	UCLA	3-0	430
18	TCU	3-0	388
19	LSU	4-0	358
20	Iowa	4-0	354
21	Oregon	3-1	325
22	Buffalo	3-0	240
23	Ohio State	4-0	222
24	Purdue	4-1	199
25	Wisconsin	3-0	150

Others receiving votes: Nebraska 98, Indiana 74, Maryland 56, Villanova 53, Furman 50, Syracuse 29, Washington 29, Texas 23, West Virginia 18, Butler 18, Miami 18, St. John's 13, Iowa State 11, Texas Tech 8, Marquette 7, Florida 7, Saint Louis 6, Notre Dame 4, Arizona State 4, Marshall 4, Vanderbilt 4, **UConn 3, Temple 2**, Loyola-Chicago 2, Loyola Marymount 2, Davidson 1, Arkansas 1

MISCELLANEOUS STATS

1	Duke (32)	3-0
2	Kansas	3-0
3	Gonzaga	3-0
4	Virginia	3-0
5	Tennessee	3-0
6	North Carolina	4-0
7	Nevada	3-0
8	Michigan	5-0
9	Auburn	3-0
10	Kentucky	3-1
11	Michigan State	3-1
12	Kansas State	4-0
13	Florida State	2-0
14	Virginia Tech	4-0
15	Mississippi State	3-0
16	Clemson	3-0
17	UCLA	3-0
18	TCU	3-0
19	Purdue	4-1
20	Oregon	3-1
21	LSU	4-0
22	lowa	4-0
23	Ohio State	4-0
24	Nebraska	3-0
25	Buffalo	3-0

USA Today Coaches Poll

Record

Others receiving votes: Wisconsin 66, Villanova 43, Maryland 41, Indiana 27, NC State 24, Syracuse 23, Miami 22, West Virginia 18, Butler 18, Washington 16, Furman 15, **Western Kentucky 14**, Texas 13, Texas Tech 8, Marquette 8, Louisville 8, Vanderbilt 7, Florida 6, Arizona 3, Minnesota 3, Saint Mary's 3, St. John's 2, Iowa State 2, **UCF 2**

Points in Paint Pts Off TOs 2nd Chance Pts Fast Break Pts UCF Opp Diff UCF Opp Diff Date Opp W/L UCF Opp Diff UCF Opp Diff N6 Rider W 42 30 +12 21 12 +9 9 22 -13 17 6 +11 N11 FAU 1 40 24 +16 17 13 +4 15 12 +3 11 12 -1 N15 vs. Fullerton W 34 28 +6 15 11 +4 19 8 +11 8 13 -5 N16 W 14 vs. Saint Joe's 38 18 +20 19 11 +8 14 6 +8 12 +2 N18 vs. WKU W 30 12 +11 11 10 +1 11 14 24 +6 23 -3 NKU N24 N29 Alabama D2 at Missouri D8 Grambling D11 Ga. Southern D16 Stetson D21 Illinois State <u>J2</u> Temple J5 at UConn J13 ECU at Wichita State J16 J19 Tulsa <u>J23</u> at Tulane J27 at Memphis J31 UConn F7 Houston F10 at SMU F13 S. Florida F16 Memphis F21 at Cincinnati F24 SMU at S. Florida F27 M2 at Houston M7 Cincinnati

DUNK COUNTER

Player	Dunks	
Terrell Allen		
Frank Bertz		
Chad Brown	2	
Aubrey Dawkins	3	
Ceasar DeJesus		
Myles Douglas		
Tacko Fall	15	
Dre Fuller Jr.		
Dayon Griffin		
Chance McSpadden		
Collin Smith		
BJ Taylor		

WEEK-BY-WEEK

RPI

--

--

--

--

Points	Week	AP	Coaches
800	Preseason	RV (15)	RV (5)
763	Week 2		RV (5)
724	Week 3		RV (2)
681	Week 4		
647	Week 5		
639	Week 6		
569	Week 7		
565	Week 8		
537	Week 9		
496	Week 10		
469	Week 11		
458	Week 12		
400	Week 13		
382	Week 14		
313	Week 15		
264	Week 16		
239	Week 17		
199	Week 18		
165			
143			
142			
138			
113			

82

8

M9

at Temple



JOHNNY DAWKINS _____ head coach | third season



Johnny Dawkins was named UCF's seventh head men's basketball coach on Mar. 23, 2016 and has had immediate success in his first two seasons with the Knights.

Dawkins took over a 12-18 squad that hadn't finished above .500 since 2012-13 and led the Knights to a 24-12 record in his first season at the helm, the sixth best turnaround in the nation. With just seven scholarship players due to transfers and injuries, the Knights earned the fourth seed – their highest ever – in the American Athletic Conference Tournament, eventually falling to league champion

SMU in the semifinals.

A season full of firsts, UCF hosted its first NIT game in 2016-17, defeating Colorado for the program's first ever win in an NIT or NCAA Tournament game. The Knights went on to defeat top seeded Illinois State on the road, before coming home to the first ever sell-out crowd at CFE Arena and winning 68-58 over Illinois to earn a spot in the NIT Final Four.

Under Dawkins' leadership, UCF led all of NCAA Division I in defensive field goal percentage in 2016-17, holding opponents to just 36.5 percent from the floor. The Knights were also sixth in the nation, allowing only 61.2 points per game, and gave up 45 or less points in four games over the course of the year.

Dawkins was named a finalist for both the Jim Phelan and Ben Jobe National Coach of the Year awards his first season at UCF, but he also guided a number of his players to accomplishments along the way.

2016-17 Individual Honors

- Tacko Fall was named The American Defensive Player of the Year, Lefty
- Driesell Defensive All-America, and finalist for Kareem Abdul-Jabbar Award • B.J. Taylor earned Second Team All-Conference honors from The American
- after leading UCF with 17.4 points per game

• Matt Williams set new UCF records for three-pointers in a career, in a season and in a game, before signing a professional contract with the Miami Heat

In year two at the helm, Dawkins had to deal with significant injuries to his three best players. His son, Aubrey Dawkins, missed the entire season with a shoulder injury, B.J. Taylor missed the first half of the season, and Tacko Fall missed the second half of the year. Taylor and Fall only played one game together.

Through the injuries, Dawkins led the Knights to a 19-13 record, second only to his first season record in the last five years of UCF Basketball.

The team also had a number of firsts in year two under Dawkins.

Firsts in 2017-18

- First win over UConn at home and first since joining The American
- First win over SMU since joining The American
- First win over Memphis on the road
- First win over a ranked opponent in a true road game, defeating No. 24 Alabama

And the defense was as good as ever in Dawkins' second year coaching the Black and Gold.

Defensive Accomplishments in 2017-18

- Held three opponents under 40 points
 Deferse the season UCE had only held two
- o Before the season, UCF had only held two opponents to less than 40 points in 33-year Division I history
- Set new school record, holding SMU to 37 points
- Ranked third in the nation, holding opponents to 61.7 points per game
 Ranked 10th in the nation, holding opponents to 40.1 percent from the field

COACHING EXPERIENCE

2016-present	UCF	Head Coach
2008-16	Stanford	Head Coach
2000-08	Duke	Associate Head Coach
2006-08	USA Basketball	Player Personnel
1998-99	Duke	Assistant Coach

NBA EXPERIENCE

1994-95	Detroit Pistons
1989-94	Philadelphia 76ers
1986-89	San Antonio Spurs
1986	Drafted, Spurs - 10th Overall

In two years, Johnny Dawkins has led UCF to new heights on the basketball court, but he has done an even better job with his players in the classroom. With Dawkins at the helm, the Knights men's basketball program recorded an average semester team GPA over 3.0 for the first time in recorded history. They then did it again, setting a new program record with an average semester GPA of 3.03 this spring.

STANFORD STINT

Stanford put together four 20-win seasons in Dawkins' tenure as head coach. He is only the second coach in Stanford history with at least four 20-win seasons. Stanford's success on the court came against some of the toughest schedules in the nation. During the 2015-16 season, the Cardinal faced the sixth-most difficult slate in the country. A nation-leading 17 of Stanford's 30 games came against RPI Top 50 squads. Stanford's strength of schedule was rated in the top 50 each of the past four seasons, including two in the top 20, with an average rank of 27.75.

The Cardinal basketball program also excelled in the classroom during Dawkins' tenure, earning at least three Pac-12 All-Academic selections for five consecutive seasons and producing back-to-back Pac-12 Scholar-Athlete of the Year recipients (2014, 2015). Stanford also received annual national academic recognition, with three players earning National Association of Basketball Coaches (NABC) Honors Court status in 2015. The Cardinal was one of 20 NCAA Division I teams to earn an NABC Team Academic Excellence Award last season.

In 2012, Dawkins mentored Chasson Randle to become the consummate student-athlete. Randle finished that season as Stanford's all-time leading scorer and earned the program's first Academic All-America First Team selection since 2006. Under Dawkins, Stanford recorded back-to-back perfect Academic Progress Rate scores of 1000 in both the 2012-13 and 2013-14 reports, the two most recent to be released by the NCAA.

Player development was also markedly improved at Stanford under Dawkins' tutelage. Four Cardinal players were selected in the NBA Draft following their collegiate careers.

LEARNING FROM A LEGEND

The Washington, D.C. native coached for 10 years under the legendary Mike Krzyzewski at Duke. During Dawkins' decade as a coach at Duke, the Blue Devils won a national championship (2001), tallied six ACC regular season championships, recorded seven ACC Tournament titles and posted a 330-60 record. In four consecutive seasons from 1999-2002, Duke finished the regular season ranked No. 1 in both national polls, a first in college basketball history. Duke reached a No. 1 national ranking in seven of the 10 seasons with Dawkins on the coaching staff.

While at Duke, he also served as the Player Personnel Director for the USA Basketball Senior National Team from 2006-08.



DECORATED DUKIE

Following a prolific high school career at Mackin Catholic in Washington, D.C., Dawkins made his way to Duke, where he would become one of the most decorated players to step foot in Durham, North Carolina.

He played for the Blue Devils from 1983-86, earning Consensus All-America honors twice (1985, 1986). Dawkins was also voted as the 1986 Naismith National Player of the Year and named a Freshman All-American in 1983. During his collegiate career, he helped lead Duke to three NCAA Tournament berths, including an NCAA National Championship Game appearance in 1986. He was listed as an All-ACC honoree in all four seasons as a Blue Devil.

Dawkins finished his career as the school's all-time leading scorer and held that honor until 2006 when J.J. Redick surpassed his mark of 2,556 points. He recorded double-figure point totals in 129-of-133 collegiate games. Dawkins led the Blue Devils in scoring all four years, recording the fourth-highest season point total in school history with 809 in 1986. Dawkins remains Duke's career record-holder in field goals (1,026) and field goals attempted (2,019) while also owning the school's best single-season mark for field goals (331) during the 1986 campaign.

Dawkins was inducted into the Duke Sports Hall of Fame in September 1996. His jersey number 24 was retired by the school.

PROFESSIONAL EXPERIENCE

A 1986 first-round draft pick (10th overall) by San Antonio, Dawkins saw action in nine NBA seasons with the Spurs, Philadelphia 76ers and Detroit Pistons. He averaged 11.1 points and 5.5 assists over 541 career NBA games.

GIVING BACK TO THE GAME

Dawkins has served as a member of the National Association of Basketball Coaches Board of Directors since 2012. He also currently serves on the NCAA Division I Men's Basketball Ethics Coalition, an independent committee of current and former coaches, charged with promoting ethical conduct through leadership, education and mentoring opportunities, while identifying key issues challenging the coaching community.

COACHING RECORD

Year	School	Record	Pct
2008-09	Stanford	20-14	.588
2009-10	Stanford	14-18	.438
2010-11	Stanford	15-16	.484
2011-12	Stanford	26-11	.703
2012-13	Stanford	19-15	.559
2013-14	Stanford	23-13	.639
2014-15	Stanford	24-13	.649
2015-16	Stanford	15-15	.500
2016-17	UCF	24-12	.667
2017-18	UCF	19-13	.594
2018-19	UCF	4-1	.800
Total	10 Seasons	203-141	.590

COACHING HIGHLIGHTS

2008-09	CBI Semifinals
2011-12	NIT Champions
2012-13	NIT Second Round
2013-14	NCAA Sweet 16
2014-15	NIT Champions
2015-16	NIT Semifinals
	Finalist for Jim Phelan National Coach of the Year
	Finalist for Ben Jobe National Coach of the Year

COLLEGIATE CAREER

1982-86	Duke University
1985-86	Naismith National Player of the Year
	Consensus First Team All-America
	First Team All-ACC
	NCAA East Regional MVP
	ACC Tournament MVP
	Duke Team MVP
	Duke Co-Captain
1984-85	Consensus First Team All-America
	First Team All-ACC
	Duke Team MVP
1983-84	Second Team All-ACC
	Duke Team MVP
1982-83	Freshman All-America
	Second Team All-ACC
	Duke Team MVP

THE DAWKINS FILE

Hometown	Washington, D.C.
High School	Mackin Catholic
College	Duke, 1986



BJ**TAYLOR**

6-2 | 195 | r-senior | guard orlando, fla. | boone hs



2018-19 HIGHS

Points	29	FAU (11/11/18)
Rebounds	2	4x, last vs. Saint Joe's (11/16/18)
Assists	4	2x, last vs. WKU (11/18/18)
Steals	1	4x, last vs. WKU (11/18/18)
Blocks		
FG made	9	FAU (11/11/18)
FG attempts	14	FAU (11/11/18)
3FG made	2	3x, last vs. WKU (11/18/18)
3FG attempts	4	3x, last vs. WKU (11/18/18)
FT made	10	2x, last FAU (11/11/18)
FT attempts	14	Rider (11/6/18)

CAREER HIGHS

Points	33	Tulane (1/14/15)
Rebounds	9	Stetson (11/16/14)
Assists	10	vs. Miss State (11/17/16)
Steals	4	Seattle (11/26/16)
Blocks	1	3x, last USF (1/17/17)
FG made	11	Tulane (1/14/15)
FG attempts	21	#11 Wichita St. (3/1/18)
3FG made	6	USC Upstate (11/23/14)
3FG attempts	10	Memphis (2/22/15)
FT made	13	at Memphis (1/17/15)
FT attempts	15	at Memphis (1/17/15)

MISCELLANEOUS GAME STATS

Led team in scoring	37
Led team in rebounds	1
Led team in assists	37
Double Figure Points	60
Double Figure Rebounds	
Double-Doubles	1
20-Point Games	22
30-Point Games	1
3+ Three Pointers	18
5+ Assists	16
3+ Steals 3+ Blocks	3

KNIGHT NOTES

2018-19

- WKU 11/18: Scored 13 points and had four assists with two three-pointers
- Named to The American Weekly Honor Roll after averaging 25.5 ppg vs. Rider and FAU
- Fullerton 11/15: Led UCF with 14 points in first round win
- FAU 11/11: Scored 29 points on 9-of-14 from the field
- Rider 11/6: Led the Knights with 22 points and four assists
- 17th all-time in program history with 1,175 career points
- With 298 career free throws made, he's now ninth in UCF history.
- Named Preseason Player of the Year in The American
- Also named Preseason First Team All-Conference by the league's coaches
- Additionally, named Preseason First Team All-Conference by FanRag Sports, NCAA.com, Blue Ribbon Yearbook, NBC Sports
- NCAA.com named Taylor the #5 best senior heading into 2018-19 season

2017-18

- Became the 19th member of UCF's 1,000-Point Club, the third fastest to 1,000 points in UCF's Division I era.
- Named Preseason First Team All-Conference by The American.
- Injured during first game of the season and missed 16 straight games with foot injury.
- Had seven 20-point performances in final 14 games of the season.
- Led UCF with 15.9 points per game and would have ranked fifth in The American if qualified due to games played.
- One of three Knights in the last 20 years to score 15+ ppg in back-to-back seasons.
- Also led the Knights with 3.2 assists per game.
- Knocked down 26 threes, shooting a team and career high 38.8 percent from long distance.

GAME-BY-GAME

				Total		3-Point	ers	Free thi	ows	F	Rebou	nds	I						
Opponent	Date	gs	m in	fg-fga	pct	3fg-fga	pct	ft-fta	pct	off	def	tot	avg	pf	а	t/o	blk	stl	pts avg
RIDER	11/06/	*	33	5-13	.38	2-4	.50	10-14	.71	1	1	2	2.0	1	4	2	0	1	22 22.0
FLA. ATLANTIC	11/11/	*	36	9-14	.64	1-3	.33	10-12	.83	1	1	2	2.0	2	0	0	0	1	29 25.5
vs Cal St. Fullerton	11/15/	*	31	4-12	.33	2-3	.66	4-4	1.00	0	2	2	2.0	2	2	1	0	1	14 21.7
vs Saint Joseph's	11/16/	*	33	2-7	.28	1-4	.25	0-0	.00	0	2	2	2.0	3	2	2	0	0	5 17.5
vs Western Ky.	11/18/	*	37	3-11	.27	2-4	.50	5-7	.71	1	0	1	1.8	0	4	2	0	1	13 16.6
Totals		5	170	23-57	.40	8-18	.44	29-37	.78	3	6	9	1.8	8	12	7	0	4	83 16.6

Games played: 5 Minutes/game: 34.0 Points/game: 16.6 FG Pct: 40.4 3FG Pct: 44.4 FT Pct: 78.4 Rebounds/game: 1.8 Assists/game: 2.4 Turnovers/game: 1.4 Assist/turnover ratio: 1.7 Steals/game: 0.8



TERRELLALLEN

6-3 | 185 | r-junior | guard

upper marlboro, md. | dematha catholic

#2

2018-19 HIGHS

Points	22	vs. Saint Joe's (11/16/18)
Rebounds	5	Rider (11/6/18)
Assists	7	vs. WKU (11/18/18)
Steals	4	vs. WKU (11/18/18)
Blocks		
FG made	8	vs. Saint Joe's (11/16/18)
FG attempts	11	vs. Saint Joe's (11/16/18)
3FG made	4	vs. Saint Joe's (11/16/18)
3FG attempts	5	vs. Saint Joe's (11/16/18)
FT made	4	2x, last vs. WKU (11/18/18)
FT attempts	6	vs. WKU (11/18/18)

CAREER HIGHS

Points	22	vs. Saint Joe's (11/16/18)
Rebounds	8	at Hofstra (1/14/16)
Assists	9	at Stetson (12/19/17)
Steals	5	2x, last vs. ECU (3/8/18)
Blocks	1	4x, last vs. Hofstra (3/5/16)
FG made	8	2x, last vs. Saint Joe's (11/16/18)
FG attempts	13	3x, last at JMU (1/21/16)
3FG made	4	vs. Saint Joe's (11/16/18)
3FG attempts	5	4x, last vs. Saint Joe's (11/16/18)
FT made	10	Delaware (2/25/16)
FT attempts	15	High Point (11/18/15)

MISCELLANEOUS GAME STATS

Led team in scoring	9
Led team in rebounds	2
Led team in assists	34
Double Figure Points	20
Double Figure Rebounds	
Double-Doubles	
20-Point Games	2
30-Point Games	
3+ Three Pointers	1
5+ Assists	18
3+ Steals	16
3+ Blocks	

KNIGHT NOTES

2018-19

- Through five games has 26 assists to only four turnovers
- WKU 11/18: Had eight points with seven turnovers and just one turnover
- Saint Joe's 11/16: Led UCF with career-high 22 points on career-high four three-pointers
- FAU 11/11: Had eight points with five assists and just one turnover
- Rider 11/6: Scored 13 points, had five rebounds and dished out four assists with just one turnover 2017-18
- Played in all 32 games, starting 22 in first season on the court with the Knights.
- Led the Knights with 88 assists and 43 steals.
- Finished 10th in the The American with 1.3 steals per game.
- Recorded multiple assists in 23 of 32 games.
- Averaged 5.5 points and 3.0 rebounds in 30.0 minutes per game.
- Named to American Athletic Conference Honor Roll once.
- ECU (3/8): Recorded a season high and tied a career best with five steals in the First Round win.
- Tulane (3/4): Had three steals, including one in the final moments to seal the victory.
- UConn (1/10): Scored 12 points on 4-of-7 shooting.
- ECU (12/31): Grabbed a season high six rebounds.
- Stetson (12/19): Dished out a career high nine assists.
- Southern (12/9): Had eight points, six assists, four rebounds and two steals.
- Alabama (12/3): Led UCF to win with 16 points, eight assists and four steals.
- Missouri (11/30): Scored nine points and had four rebounds.
- Gardner-Webb (11/15): Scored 12 points on perfect 4-for-4 shooting, with three assists and three steals in first start with the Knights.
- Mercer (11/10): Scored six points, had three rebounds and three steals in debut as a Knight.

GAME-BY-GAME

				Tota		3-Point	ers	Free th	OWS	F	Rebou	nds							
Opponent	Date	gs	min	fg-fga	pct	3fg-fga	pct	ft-fta	pct	off	def	tot	avg	pf	а	t/o	blk	stl	pts avg
RIDER	11/06/	*	30	4-6	.66	1-2	.50	4-5	.80	1	4	5	5.0	2	4	1	0	0	13 13.0
FLA. ATLANTIC	11/11/	*	28	3-7	.42	2-4	.50	0-0	.00	0	2	2	3.5	2	5	1	0	0	8 10.5
vs Cal St. Fullerton	11/15/	*	33	3-7	.42	1-2	.50	0-0	.00	0	3	3	3.3	1	4	0	0	2	7 9.3
vs Saint Joseph's	11/16/	*	38	8-11	.72	4-5	.80	2-2	1.00	0	3	3	3.3	3	6	1	0	3	22 12.5
vs Western Ky.	11/18/	*	35	2-5	.40	0-0	.00	4-6	.66	0	2	2	3.0	2	7	1	0	4	8 11.6
Totals		5	164	20-36	.55	8-13	.61	10-13	.76	1	14	15	3.0	10	26	4	0	9	58 11.6

Games played: 5 Minutes/game: 32.8 Points/game: 11.6 FG Pct: 55.6 3FG Pct: 61.5 FT Pct: 76.9 Rebounds/game: 3.0 Assists/game: 5.2 Turnovers/game: 0.8 Assist/turnover ratio: 6.5 Steals/game: 1.8

12 0 2018-19 UCF GAME NOTES



CEASARDEJESUS

6-2 | 190 | r-sophomore | guard

west new york, n.j. | mt. zion prep (md.)

KNIGHT NOTES

2018-19

- Saint Joe's 11/16: Scored seven points with three rebounds
- FAU 11/11: Had five points, four assists and two steals
- Rider 11/6: Scored six points in 15 minutes off the bench

2017-18

• Played in and started all 32 games as a redshirt freshman, the most games started by a UCF freshman in program history.

- Named The American Rookie of the Week three times.
- Fifth on the team with 8.6 points per game.
- Also averaged 2.3 rebounds and was fourth on the team with 1.8 assists per game.
- Scored in double figures 10 times, leading the team in scoring in four games.
- Was fourth on the team with 24 steals, recording three steals in a game twice.

• Was 12th in The American with a .742 free throw percentage and improved that to second during league play with an .872 mark.

- Houston (3/9): Scored 10 points and grabbed three rebounds.
- ECU (3/8): Went 2-for-2 from beyond the arc for nine points.
- Houston (2/3): Scored 10 points and went 5-of-6 from the free throw line.
- UConn (1/10): Led the Knights with 13 points.
- Temple (1/7): Had 13 points and a season high with three steals.
- Memphis (1/3): Scored 14 points on 4-of-9 shooting.
- ECU (12/31): Scored 15 points in the road win.
- Stetson (12/19): Grabbed a season high six rebounds.
- Nebraska (11/23): Had 15 points on 6-of-10 shoot in win.
- William & Mary (11/18): Scored 11 points, had three assists and recorded two steals.

GAME-BY-GAME

				Total		3-Point	ers	Free thr	OWS	F	Rebou	nds								
Opponent	Date	gs	min	fg-fga	pct	3fg-fga	pct	ft-fta	pct	off	def	tot	avg	pf	а	t/o	blk	stl	pts	av
RIDER	11/06/		15	3-5	.60	0-1	.00	0-1	.00	1	1	2	2.0	1	1	1	0	1	6	6.
FLA. ATLANTIC	11/11/		20	2-3	.66	1-2	.50	0-0	.00	0	2	2	2.0	1	4	1	0	2	5	5
vs Cal St. Fullerton	11/15/		24	1-4	.25	0-1	.00	0-0	.00	0	3	3	2.3	1	0	1	0	0	2	4
vs Saint Joseph's	11/16/		20	3-5	.60	1-2	.50	0-0	.00	2	1	3	2.5	1	1	1	0	0	7	5
vs Western Ky.	11/18/		17	2-3	.66	0-0	.00	0-0	.00	0	2	2	2.4	0	2	2	0	1	4	4
Totals		0	96	11-20	.55	2-6	.33	0-1	.00	3	9	12	2.4	4	8	6	0	4	24	4

Games played: 5 Minutes/game: 19.2 Points/game: 4.8 FG Pct: 55.0 3FG Pct: 33.3 FT Pct: 0.0

Rebounds/game: 2.4 Assists/game: 1.6 Turnovers/game: 1.2 Assist/turnover ratio: 1.3 Steals/game: 0.8

2018-19 HIGHS

Points	7	vs. Saint Joe's (11/16/18)
Rebounds	3	2x, last vs. Saint Joe's (11/16/18)
Assists	4	FAU (11/11/18)
Steals	2	FAU (11/11/18)
Blocks		
FG made	3	2x, last vs. Saint Joe's (11/16/18)
FG attempts	5	2x, last vs. Saint Joe's (11/16/18)
3FG made	1	2x, last vs. Saint Joe's (11/16/18)
3FG attempts	2	2x, last vs. Saint Joe's (11/16/18)
FT made		
FT attempts	1	Rider (11/6/18)

CAREER HIGHS

Points	16	Mercer (11/10/17)
Rebounds	6	at Stetson (12/19/17)
Assists	4	3x, last FAU (11/11/18)
Steals	3	2x, last Temple (1/7/18)
Blocks		
FG made	6 2x, l	ast vs. Nebraska (11/23/17)
FG attempts	13	at ECU (12/31/17)
3FG made	3	at ECU (12/31/17)
3FG attempts	5	at ECU (12/31/17)
FT made	5	4x, last Houston (2/3/18)
FT attempts	7	Mercer (11/10/17)

Led team in scoring	4
Led team in rebounds	1
Led team in assists	6
Double Figure Points	10
Double Figure Rebounds	
Double-Doubles	
20-Point Games	
30-Point Games	
3+ Three Pointers	1
5+ Assists	
3+ Steals	2
3+ Blocks	



DAYONGRIFFIN

6-4 | 210 | r-senior | guard st. petersburg, fla. | st. petersburg hs



KNIGHT NOTES

2018-19

- Rider 11/6: Scored five points on 2-of-4 shooting in 20 minutes off the bench 2017-18
- Played in all 32 games, starting four in first season on the court for the Knights.
- Fourth on the team with 8.7 points per game.
- Also averaged 4.1 rebounds per game, dished out 38 assists and picked up 26 steals.
- Led the Knights with 56 three-pointers.
- Made a three in 26 out of 32 games, recording multiple three-pointers 19 times.
- Scored in double figures in 16 games during the season.
- First UCF player to score in double figures in first three games as a Knight since 2000-01.
- UConn (1/31): Grabbed a career high eight rebounds to go with 12 points and two threes.
- Wichita (1/25): Led UCF with 15 points on three 3-pointers.
- Temple (1/7): Led the Knights with 15 points on 3-of-5 from beyond the arc.
- Mercer (11/10): Led the Knights with 16 points in debut as a Knight.

2018-19 HIGHS

Points	5	Rider (11/6/18)
Rebounds	2	Rider (11/6/18)
Assists	1	Rider (11/6/18)
Steals	1	Rider (11/6/18)
Blocks		
FG made	2	Rider (11/6/18)
FG attempts	4	Rider (11/6/18)
3FG made	1	Rider (11/6/18)
3FG attempts	3	Rider (11/6/18)
FT made		
FT attempts		

CAREER HIGHS

Points	29	vs. ETSU (3/28/16)
Rebounds	8	UConn (1/31/18)
Assists	6	Rice (2/27/16)
Steals	4	3x, last vs. ETSU (3/28/16)
Blocks	2	4x, last SC State (12/21/17)
FG made	12	vs. ETSU (3/28/16)
FG attempts	20	vs. ETSU (3/28/16)
3FG made	7	Charlotte (1/9/16)
3FG attempts	10	2x, last at Tulsa (2/21/18)
FT made	6	Mercer (11/10/17)
FT attempts	9	Mercer (11/10/17)

MISCELLANEOUS GAME STATS

Led team in scoring	8
Led team in rebounds	3
Led team in assists	4
Double Figure Points	34
Double Figure Rebounds	
Double-Doubles	
20-Point Games	3
30-Point Games	
3+ Three Pointers	15
5+ Assists	3
3+ Steals	8
3+ Blocks	

GAME-BY-GAME

				Tota		3-Point		Free thr			Rebou									
Opponent	Date	gs	min	fg-fga	pct	3fg-fga	pct	ft-fta	pct	off	def	tot	avg	pr	a	1/0	DIK	Sti	pts	
RIDER	11/06/		20	2-4	.50	1-3	.33	0-0	.00	1	1	2	2.0	2	1	1	0	1	5	5
Totals		0	20	2-4	.50	1-3	.33	0-0	.00	1	1	2	2.0	2	1	1	0	1	5	5
Games played: 1							R	ebounds	s/game	e: 2.0										
Minutes/game: 20.0		Rebounds/game: 2.0 Assists/game: 1.0																		
Points/game: 5.0								urnovers												
FG Pct: 50.0								ssist/tur			1.0									
3FG Pct: 33.3							St	eals/ga	me: 1.0	0										

AUBREY **DAWKINS**

durham, n.c. | new hampton prep (n.h.)

6-6 | 205 | r-junior | guard

KNIGHT NOTES

2018-19

- Has scored in double figures in all five games this season, the first Knight do score in double figures in his first five games at UCF in the program's D1 era.
- Named American Athletic Conference Player of the Week (Nov. 19)
- Named Myrtle Beach Invitational MVP
- WKU 11/18: Led UCF with 21 points on five three-pointers
- Saint Joe's 11/16: Had 13 on two threes with six rebounds
- Fullerton 11/15: Scored 13 points
- FAU 11/11: Scored 16 points for second straight game
- Rider 11/6: Recorded first career double-double with 16 points and a career high 10 rebounds 2016-18 at UCF
- Sat out the 2016-17 season due to NCAA transfer rules
- Missed all of the 2017-18 season after suffering shoulder injury during preseason

2014-16 at MICHIGAN

- As a sophomore, played in all 36 games with nine starts, averaging 15.8 minutes per game.
- Averaged 6.5 points and 2.5 rebounds in 2015-16.
- Scored in double figures 10 times with a season-best 19 points against Youngstown State (12/19).
- Named Michigan's "Sixth Man of the Year", producing five double-digit performance off the bench.
- Shot 50 percent fromt he field and 44 percent from behind the arc.
- As a freshman, played in 30 games with 13 starts, averaging 7.0 points and 20.7 minutes of action.
- Recorded eight double figure scoring games, inlcuding three 20-point performances.
- Scored a career-best 31 points against Rutgers (3/7).
- Shot 47.8 percent from the field and 43.8 percent from three-point range.
 Shot 87.0 percent from the free throw line.

GAME-BY-GAME

				Total		3-Point	ers	Free th	rows	F	Rebou	nds							
Opponent	Date	gs	min	fg-fga	pct	3fg-fga	pct	ft-fta	pct	off	def	tot	avg	pf	а	t/o	blk	stl	pts :
RIDER	11/06/	*	31	5-14	.35	1-8	.12	5-7	.71	1	9	10	10.0	2	0	3	2	2	16 1
FLA. ATLANTIC	11/11/	*	31	6-16	.37	1-6	.16	3-3	1.00	2	3	5	7.5	2	1	1	0	0	16 1
vs Cal St. Fullerton	11/15/	*	32	6-12	.50	1-6	.16	0-0	.00	1	3	4	6.3	2	0	2	0	2	13 1
vs Saint Joseph's	11/16/	*	34	5-11	.45	2-6	.33	1-2	.50	0	6	6	6.3	2	0	1	0	1	13 1
vs Western Ky.	11/18/	*	38	8-13	.61	5-9	.55	0-0	.00	0	4	4	5.8	3	4	0	0	0	21 1
Totals		5	166	30-66	.45	10-35	.28	9-12	.75	4	25	29	5.8	11	5	7	2	5	79 1

Games played: 5 Minutes/game: 33.2 Points/game: 15.8 FG Pct: 45.5 3FG Pct: 28.6 FT Pct: 75.0 Rebounds/game: 5.8 Assists/game: 1.0 Turnovers/game: 1.4 Assist/turnover ratio: 0.7 Steals/game: 1.0 Blocks/game: 0.4



2018-19 HIGHS

Points	21	vs. WKU (11/18/18)
Rebounds	10	Rider (11/6/18)
Assists	4	vs. WKU (11/18/18)
Steals	2	2x, last vs. Fullerton (11/15/18)
Blocks	2	Rider (11/6/18)
FG made	8	vs. WKU (11/18/18)
FG attempts	16	FAU (11/11/18)
3FG made	5	vs. WKU (11/18/18)
3FG attempts	9	vs. WKU (11/18/18)
FT made	5	Rider (11/6/18)
FT attempts	7	Rider (11/6/18)

CAREER HIGHS

Points	31	Rutgers (3/7/15)
Rebounds	10	Rider (11/6/18)
Assists	4	vs. WKU (11/18/18)
Steals	2 5x, la	st vs. Fullerton (11/15/18)
Blocks	2	2x, last Rider (11/6/18)
FG made	10	Rutgers (3/7/15)
FG attempts	16	FAU (11/11/18)
3FG made	8	Rutgers (3/7/15)
3FG attempts	11	Rutgers (3/7/15)
FT made	6	Michigan State (2/6/16)
FT attempts	8	Michigan State (2/6/16)

Led team in scoring	6
Led team in rebounds	3
Led team in assists	1
Double Figure Points	23
Double Figure Rebounds	1
Double-Doubles	1
20-Point Games	4
30-Point Games	1
3+ Three Pointers	11
5+ Assists	
3+ Steals	
3+ Blocks	



FRANK**BERTZ**

6-5 | 180 | junior | guard hesperia, calif. | sultana hs

KNIGHT NOTES

2018-19

- WKU 11/18: Scored 11 points on three three-pointers
- Saint Joe's 11/16: Scored 10 points on two three-pointers
- Rider 11/6: Made UCF debut

Prior to UCF

- A two-year starter at East Los Angeles College
- As a sophomore, shot 79-of-166 (48%) from three-point range
- Also averaged 13.2 points and 3.6 rebounds per game, while shooting 88 percent from the free throw line
- Led ELAC to a 24-6 overall record and a 9-1 league mark
- His squad won the South Coast Conference Championship
- Earned First Team All-Conference honors



GAME-BY-GAME

2	01	8-	19	HI	GH	S

Points	11	WKU (11/18/18)
Rebounds	5	Fullerton (11/15/18)
Assists	2	Saint Joe's (11/16/18)
Steals	2	Saint Joe's (11/16/18)
Blocks		
FG made	4	Saint Joe's (11/16/18)
FG attempts	9	WKU (11/18/18)
3FG made	3	WKU (11/18/18)
3FG attempts	7	WKU (11/18/18)
FT made	2	2x, last WKU (11/18/18)
FT attempts	2	2x, last WKU (11/18/18)
FG made FG attempts 3FG made 3FG attempts FT made	9 3 7 2	Saint Joe's (11/16/18) WKU (11/18/18) WKU (11/18/18) WKU (11/18/18) 2x, last WKU (11/18/18)

				Tota		3-Point	ers	Free th	rows	F	Rebou	inds								
Opponent	Date	gs	m in	fg-fga	pct	3fg-fga	pct	ft-fta	pct	off	def	tot	avg	pf	а	t/o	blk	stl	pts	avg
RIDER	11/06/		2	0-1	.00	0-1	.00	0-0	.00	0	0	0	0.0	2	1	0	0	0	0	0.0
FLA. ATLANTIC	11/11/		10	0-4	.00	0-3	.00	2-2	1.00	0	3	3	1.5	2	0	2	0	1	2	1.0
vs Cal St. Fullerton	11/15/		11	0-2	.00	0-1	.00	0-0	.00	1	4	5	2.7	1	0	1	0	1	0	0.7
vs Saint Joseph's	11/16/		20	4-6	.66	2-4	.50	0-0	.00	1	3	4	3.0	0	2	0	0	2	10	3.0
vs Western Ky.	11/18/		18	3-9	.33	3-7	.42	2-2	1.00	1	2	3	3.0	1	1	1	0	1	11	4.6
Totals		0	61	7-22	.31	5-16	.31	4-4	1.00	3	12	15	3.0	6	4	4	0	5	23	4.6

Games played: 5 Minutes/game: 12.2 Points/game: 4.6 FG Pct: 31.8 3FG Pct: 31.3 FT Pct: 100.0

Rebounds/game: 3.0 Assists/game: 0.8 Turnovers/game: 0.8 Assist/turnover ratio: 1.0 Steals/game: 1.0

CAREER HIGHS

Points	11	WKU (11/18/18)
Rebounds	5	Fullerton (11/15/18)
Assists	2	Saint Joe's (11/16/18)
Steals	2	Saint Joe's (11/16/18)
Blocks		
FG made	4	Saint Joe's (11/16/18)
FG attempts	9	WKU (11/18/18)
3FG made	3	WKU (11/18/18)
3FG attempts	7	WKU (11/18/18)
FT made	2	2x, last WKU (11/18/18)
FT attempts	2	2x, last WKU (11/18/18)

Led team in scoring	
Led team in rebounds	
Led team in assists	
Double Figure Points	2
Double Figure Rebounds	
Double-Doubles	
20-Point Games	
30-Point Games	
3+ Three Pointers	1
5+ Assists	
3+ Steals	
3+ Blocks	



CHAD **BROWN**

6-9 | 245 | senior | forward deltona, fla. | deltona hs

KNIGHT NOTES

2018-19

- Has had seven blocked shots in first five games this season
- WKU 11/18: Had six points on 3-of-3 from the field with five rebounds
- Fullerton 11/15: Scored eight points, with five boards and two blocks

2017-18

- Played in all 32 games, starting 15 times.
- Averaged 5.2 points and was third on the team with 4.6 rebounds per game.
- Led the Knights with 34 blocked shots, ranking eighth in the league with 1.1 blocks per game.
- Was 11th in the league with 1.8 offensive rebounds per game during conference games.
- ECU (3/8): Had eight points and tied a career high with 10 boards.
- Memphis (2/11): Had seven points, eight rebounds and three blocks.
- USF (1/20): Matched career highs with 13 points and 10 rebounds.
- \bullet St. John's (11/26): Led the Knights in scoring for the first time with 12 points
- Gardner-Webb (11/15): Scored 10 points, had a career high 10 rebounds and blocked a career best five shots for first career double-double.

2018-19 HIGHS

Points	8	vs. Fullerton (11/15/18)
Rebounds	5	3x, last vs. WKU (11/18/18)
Assists	2	vs. Fullerton (11/15/18)
Steals	1	FAU (11/11/18)
Blocks	2	3x, last vs. Fullerton (11/15/18)
FG made	3	3x, last vs. WKU (11/18/18)
FG attempts	7	vs. Saint Joe's (11/16/18)
3FG made		
3FG attempts		
FT made	2	vs. Fullerton (11/15/18)
FT attempts	2	2x, last vs. Fullerton (11/15/18)

GAME-BY-GAME

Opponent	Date		m in	Tota fa fao		3-Point 3fa-faa		Free th ft-fta		off	Rebou		01/0	n f		+/0	blk	c+1	nto	
		gs	min	fg-fga	pct		pct		pct		def	tot	avg	pt	a	1/0	UIK	50	pts	
RIDER	11/06/		14	1-1	1.00	0-0	.00	0-0	.00	0	2	2	2.0	5	0	0	2	0	2	2.
FLA. ATLANTIC	11/11/		19	1-2	.50	0-0	.00	1-2	.50	3	2	5	3.5	0	0	0	2	1	3	2.
vs Cal St. Fullerton	11/15/		20	3-5	.60	0-0	.00	2-2	1.00	2	3	5	4.0	2	2	0	2	0	8	4.
vs Saint Joseph's	11/16/		16	3-7	.42	0-0	.00	0-0	.00	2	2	4	4.0	1	1	1	0	0	6	4.
vs Western Ky.	11/18/		13	3-3	1.00	0-0	.00	0-0	.00	1	4	5	4.2	4	0	1	1	0	6	5.
Totals		0	82	11-18	.61	0-0	.00	3-4	.75	8	13	21	4.2	12	3	2	7	1	25	5.
Games played: 5 Minutes/game: 16.4 Points/game: 5.0 FG Pct: 61.1 FT Pct: 75.0	Rebounds/game: 4.2 Assists/game: 0.6 Turnovers/game: 0.4 Assist/urnover ratio: 1.5 Steals/game: 0.2																			

CAREER HIGHS

Points	13	2x, last at USF (1/20/18)
Rebounds	10	3x, last vs. ECU (3/8/18)
Assists	2 2x, I	ast vs. Fullerton (11/15/18)
Steals	3	vs. ECU (3/8/18)
Blocks	5	G-WU (11/15/17)
FG made	6	at USF (1/20/18)
FG attempts	8	2x, last at USF (1/20/18)
3FG made	-	
3FG attempts	-	
FT made	8 2x, l	ast vs. St. John's (11/26/17)
FT attempts	13	vs. St. John's (11/26/17)

Led team in scoring Led team in rebounds Led team in assists Double Figure Points Double Figure Rebounds Double-Doubles 20-Point Games 30-Point Games	1 9 1 3 2 	
	-	
	-	
	2	
3+ Three Pointers		
5+ Assists		
3+ Steals	1	
3+ Blocks	6	



KNIGHT NOTES CHANCE **MCSPADDEN**

6-4 | 185 | r-junior | guard

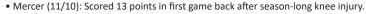
winter haven, fla. | winter haven hs


2018-19

- FAU 11/11: Knocked down one three-pointer
- Rider 11/6: Scored two points in eight minutes off the bench

2017-18

- Played in 18 games, starting three, missing 14 contests due to injury.
- Averaged 5.3 points and 2.9 rebounds per game.
- Added 10 assists and 13 steals.
- SC State (12/21): Scored 10 points, with four rebounds, three assists, two blocks and three steals. • William & Mary (11/18): Led UCF with 18 points, five rebounds and four assists.
- Gardner-Webb (11/15): Grabbed a career high eight rebounds to go with nine points.





2018-19 HIGHS

Points	3	FAU (11/11/18)
Rebounds	2	2x, last vs. Fullerton (11/15/18)
Assists	1	vs. Fullerton (11/15/18)
Steals	1	vs. Fullerton (11/15/18)
Blocks		
FG made	1	2x, last FAU (11/11/18)
FG attempts	3	Rider (11/6/18)
3FG made	1	FAU (11/11/18)
3FG attempts	2	Rider (11/6/18)
FT made		
FT attempts	2	vs. Fullerton (11/15/18)

GAME-BY-GAME

FAU (11/11/18)					Tot	al	3-Poir	tors 1	Free th	rows I	C	ebou!	nde	1							
s. Fullerton (11/15/18)	Opponent	Date	as	min	fa-faa	ai pct	3fg-fga		ft-fta	pct		def	tot	avo	pf	а	t/o ł	blk	stl	pts	avq
s. Fullerton (11/15/18)	RIDER	11/06/		8	1-3	.33	0-2	.00	0-1	.00	0	2	2	2.0	0	0	1	0	0		2.0
s. Fullerton (11/15/18)	FLA. ATLANTIC	11/11/		11	1-1	1.00	1-1	1.00	0-1	.00	1	0	1	1.5	2	0	1	0	0	3	2.5
	vs Cal St. Fullerton	11/15/		2	0-0	.00	0-0	.00	0-2	.00	1	1	2	1.7	0	1	0	0	1	0	1.7
2x, last FAU (11/11/18)	vs Saint Joseph's	11/16/		3	0-0	.00	0-0	.00	0-0	.00	0	1	1	1.5	0	0	0	0	0		1.3
Rider (11/6/18)	Totals		0	24	2-4	.50	1-3	.33	0-4	.00	2	4	6	1.5	2	1	2	0	1	5	1.3
FAU (11/11/18) Rider (11/6/18)	Games played: 4 Minutes/game: 6.0 Points/game: 1.3 FG Pct: 50.0							A T	ssists/g urnover	ls/game ame: 0 s/game rnover r	.3 : 0.5	0 5									
s. Fullerton (11/15/18)	3FG Pct: 33.3 FT Pct: 0.0									ame: 0.3		0.0									

CAREER HIGHS

Points	21	at Stetson (12/2/15)
Rebounds	8	G-WU (11/15/17)
Assists	7	Houston (2/24/16)
Steals	5	Illinois-Chicago (12/5/15)
Blocks	2	SC State (12/21/17)
FG made	7	2x, last W&M (11/18/17)
FG attempts	12	Houston (2/24/16)
3FG made	3	at Stetson (12/2/15)
3FG attempts	6	at Stetson (12/2/15)
FT made	7	at USF (1/20/16)
FT attempts	8	2x, last G-WU (11/15/17)

Led team in scoring Led team in rebounds Led team in assists Double Figure Points Double Figure Rebounds Double-Doubles 20-Point Games 30-Point Games 3+ Three Pointers 5+ Assists 3+ Steals	2 2 4 10 1 3 2
3+ Steals 3+ Blocks	2

7-6 | 310 | senior | center dakar, senegal | liberty christian prep



2018-19 HIGHS

Points	13	vs. WKU (11/18/18)
Rebounds	10	vs. Fullerton (11/15/18)
Assists	2	2x, last vs. WKU (11/18/18)
Steals	1	vs. Saint Joe's (11/16/18)
Blocks	5	Rider (11/6/18)
FG made	6	2x, last vs. WKU (11/18/18)
FG attempts	8	2x, last vs. WKU (11/18/18)
3FG made		
3FG attempts		
FT made	2	vs. Fullerton (11/15/18)
FT attempts	9	vs. WKU (11/18/18)

CAREER HIGHS

Points	31	Miami (OH) (12/18/16)
Rebounds	17	Penn (12/12/16)
Assists	3	Md. ES (12/10/16)
Steals	2	Penn (12/12/16)
Blocks	6	2x, last vs. TCU (3/28/17)
FG made	13	vs. Miss State (11/17/16)
FG attempts	17	vs. Miss State (11/17/16)
3FG made	-	
3FG attempts	1	ECU (1/3/17)
FT made	9	Miami (OH) (12/18/16)
FT attempts	12	Miami (OH) (12/18/16)

MISCELLANEOUS GAME STATS

Led team in scoring	17
Led team in rebounds	40
Led team in assists	
Double Figure Points	41
Double Figure Rebounds	25
Double-Doubles	19
20-Point Games	5
30-Point Games	1
3+ Three Pointers	
5+ Assists	
3+ Steals	
3+ Blocks	37

KNIGHT NOTES

2018-19

- Named to Myrtle Beach Invitational All-Tournament Team
- WKU 11/18: Scored 13 points with six rebounds
- Saint Joe's 11/16: Scored 12 points on 6-of-8 shooting with nine rebounds and four blocks
- Fullerton 11/15: Scored 12 points and had 10 rebounds for first double-double of the season
- FAU 11/11: Scored nine points and had a team high seven rebounds
- Rider 11/6: Scored four points with six rebounds and five blocks in 17 minutes
- Named Preseason Second Team All-Conference by The American
- Also named to the Kareem Abdul-Jabbar Award Preseason Watch List
- 2017-18
- Shot .736 from the field (343-466), setting a new UCF single-season record.
- Now has 636 career rebounds, ranking seventh all-time in UCF history.
- His rebound average of 7.8 boards per game is the sixth best in UCF history.
- With 195 career blocks, he is second all-time at UCF and needs 33 to be the all-time leader.
- Played in 16 games, starting 15 and missing 16 contests due to injury.
- Was third on the team with 11.3 points per game and second with 7.3 rebounds per outing.
- Also second on the team with 31 blocked shots.
- SC State (12/21): Third straight double-double, recording 18 points and 11 rebounds with 4 blocks.
- Stetson (12/19): Had 18 points and 11 rebounds in just 16 minutes for second double-double.
- SELA (12/12): Recorded season highs of 19 points, 11 rebounds and five blocked shots.
- Southern (12/9): Scored 18 points and had nine boards in the win.
- Nebraska (11/23): Scored 11 points, had eight rebounds and blocked four shots.
- Twice named to The American's Weekly Honor Roll.

GAME-BY-GAME

				Tota	l I	3-Point	ers	Free thr	OWS	F	Rebou	nds								
Opponent	Date	gs	min	fg-fga	pct	3fg-fga	pct	ft-fta	pct	off	def	tot	avg	pf	а	t/o	blk	stl	pts	a١
RIDER	11/06/	*	17	2-2	1.00	0-0	.00	0-2	.00	0	6	6	6.0	4	0	1	5	0	4	4
FLA. ATLANTIC	11/11/	*	23	4-4	1.00	0-0	.00	1-4	.25	1	6	7	6.5	3	1	3	0	0	9	6
vs Cal St. Fullerton	11/15/	*	20	5-7	.71	0-0	.00	2-4	.50	2	8	10	7.7	4	2	1	3	0	12	8
vs Saint Joseph's	11/16/	*	21	6-8	.75	0-0	.00	0-0	.00	3	6	9	8.0	1	1	3	4	1	12	9
vs Western Ky.	11/18/	*	25	6-8	.75	0-0	.00	1-9	.11	2	4	6	7.6	3	2	2	2	0	13	10
Totals		5	106	23-29	.79	0-0	.00	4-19	.21	8	30	38	7.6	15	6	10	14	1	50	10

Games played: 5 Minutes/game: 21.2 Points/game: 10.0 FG Pct: 79.3 FT Pct: 21.1 Rebounds/game: 7.6 Assists/game: 1.2 Turnovers/game: 2.0 Assist/turnover ratio: 0.6 Steals/game: 0.2 Blocks/game: 2.8



COLLIN**SMITH**

6-11 | 245 | r-sophomore | forward jacksonville, fla. | the bolles school

KNIGHT NOTES

2018-19

- WKU 11/18: Led the Knights with eight rebounds
- FAU 11/11: Struggled through foul trouble
- Rider 11/6: Recorded second career double-double with 14 points and a career high 13 rebounds
- 2017-18
- Sat out due to NCAA transfer rules
- 2016-17 at GW
- Started 17 of 34 games as a freshman at George Washington
- Ranked third on the team in rebounds with 4.4 per game
- Was second on the team in blocked shots with 29
- Scored in double figures in six games
- Recorded first career double-double with 12 points and a career-high 11 rebounds against Saint Joseph's (12/30)
- Scored career-high of 22 points on 8-of-13 shooting against South Florida (12/3)
- Also hit the game-winning three-pointer with 3.5 seconds left against the Bulls



GAME-BY-GAME

Rider (11/6/18) Rider (11/6/18)	Opponent	Date	as	m in	Tota fo-foa		3-Point 3fa-faa		Free thr ft-fta	ows		Rebou def			nf	а	t/o bl	k s	tl ı	nts
2x, last FAU (11/11/18) vs. Saint Joe's (11/16/18)	RIDER FLA. ATLANTIC	11/06/ 11/11/	*	30 21	4-10 2-5	.40	0-1 0-1	.00 .00	6-15 0-2	.40	6	7	13	13.0 7.5	3	3	1 3		0	
Rider (11/6/18)	vs Cal St. Fullerton	11/15/	*	27	4-11	.36	0-2	.00	4-7	.57	2	3	5	6.7	4	1	4	0	0	12
2x, last vs. Fullerton (11/15/18) vs. Fullerton (11/15/18)	vs Saint Joseph's vs Western Ky.	11/16/ 11/18/	*	15 17	1-3 1-3	.33 .33	0-0 0-0	00. 00.	0-0 0-0	.00. .00	1	2 6	3	5.8 6.2	2	1 0	2	0 0	1 0	2
vs. Fullerton (11/15/18)	Totals		5	110	12-32	.37	0-4	.00	10-24	.41	12	19	31	6.2	18	8	12	1	1	34

Totals Games played: 5 Minutes/game: 22.0 Points/game: 6.8 FG Pct: 37.5 3FG Pct: 0.0 FT Pct: 41.7

Rebounds/game: 6.2 Assists/game: 1.6 Turnovers/game: 2.4 Assist/turnover ratio: 0.7 Steals/game: 0.2 Blocks/game: 0.2 9.0

10.0

8.0

6.8

FG made

2018-19 HIGHS

Points

Assists

Steals

Blocks

Rebounds

FG allempts	11	VS. FUIIERION (11/15/18)
3FG made		
3FG attempts	2	vs. Fullerton (11/15/18)
FT made	6	Rider (11/6/18)
FT attempts	15	Rider (11/6/18)

14

13

3

1

1

4

CAREER HIGHS

Points	22	USF (12/3/16)
Rebounds	13	Rider (11/6/18)
Assists	3	2x, last (11/11/18)
Steals	4	USF (12/3/16)
Blocks	4	Penn State (11/26/16)
FG made	8	USF (12/3/16)
FG attempts	13	USF (12/3/16)
3FG made	2	2x, last at St. Joe's (12/30/16)
3FG attempts	3	2x, last at UIC (3/20/17)
FT made	6	Rider (11/6/18)
FT attempts	15	Rider (11/6/18)

Led team in scoring	1
Led team in rebounds	5
Led team in assists	
Double Figure Points	8
Double Figure Rebounds	3
Double-Doubles	2
20-Point Games	1
30-Point Games 3+ Three Pointers 5+ Assists	
3+ Steals	1
3+ Blocks	4



OVERALL STATISTICS

Orlando's Hometown Team Statistics UCF Combined Team Statistics (as of Nov 18, 2018) All games

RECOR	RD:		ov	ERA	LL	н	IOME		A	WAY	,		NEU	TR/	٩L	_				
ALL GA				4-1			1-1			0-0				-0						
CONFE				0-0			0-0			0-0				-0						
NON-C	ONFE	RENCE		4-1			1-1			0-0			3	-0						
			Tota		3-Poi	nt	F-Thr	0 W	F	Rebou	unds									
## Player	gp-gs	s min avg	fg-fga	fg%	3fg-fga	3fg%	ft-fta	ft%	off	def	tot	avg	pf	dq	а	to	blk	stl	pts	avg
01 Taylor,B.J.	5-5	170 34.0	23-57	.40	8-18	.44	29-37	.78	3	6	9	1.8	8	0	12	7	0	4	83	16.6
15 Dawkins,Aubrey	5-5	166 33.2	30-66	.45	10-35	.28	9-12	.75	4	25	29	5.8	11	0	5	7	2	5	79	15.8
02 Allen,Terrell	5-5	164 32.8	20-36	.55	8-13	.61	10-13	.76	1	14	15	3.0	10	0	26	4	0	9	58	11.6
24 Fall,Tacko	5-5	106 21.2	23-29	.79	0-0	.00	4-19	.21	8	30	38	7.6	15	0	6	10	14	1	50	10.0
35 Smith,Collin	5-5	110 22.0	12-32	.37	0-4	.00	10-24	.41	12	19	31	6.2	18	1	8	12	1	1	34	6.8
21 Brown,Chad	5-0	82 16.4	11-18	.61	0-0	.00	3-4	.75	8	13	21	4.2	12	1	3	2	7	1	25	5.0
10 Griffin,Dayon	1-0	20 20.0	2-4	.50	1-3	.33	0-0	.00	1	1	2	2.0	2	0	1	1	0	1	5	5.0
04 DeJesus,Ceasar	5-0	96 19.2	11-20	.55	2-6	.33	0-1	.00	3	9	12	2.4	4	0	8	6	0	4	24	4.8
20 Bertz,Frank	5-0	61 12.2	7-22	.31	5-16	.31	4-4	1.000	3	12	15	3.0	6	0	4	4	0	5	23	4.6
22 McSpadden,Chanc	4-0	24 6.0	2-4	.50	1-3	.33	0-4	.00	2	4	6	1.5	2	0	1	2	0	1	5	1.3
Team									14	14	28					4				
Total	5	999	141-288	.49	35-98	.35	69-118	.58	59	147	206	41.2	88	2	74	59	24	32	386	77.2
Opponents	5	996	117-301	.38	36-105	.34	51-94	.54	62	117	179	35.8	112	-	68	68	13	31	321	64.2
TEAM STATISTICS		UCF	OP	Р			Date	0	ppor	nent						c	Scol	re	,	Att.
SCORING		386	32				11/06/1		DER						W		34-7			370
Points per game		77.2	64.	2			11/11/1				NTIC				L	-	79-8	0	4:	304
Scoring margin		+13.0		-			11/15/1				uller				W	(58-5	2	13	317
FIELD GOALS-ATT		141-288	117-30				11/16/1				seph	's			W		77-5)50
Field goal pct 3 POINT FG-ATT		.490 35-98	.38. 36-10				11/18/1	8 vs	We	stern	Ky.				W		78-6	2	3(018
3-point FG pct		.357	.34			* -	- Confe	ronoo	m	•										
3-pt FG made per gar	m	7.0	.01			-	- Come	ience (yanne	5										
FREE THROWS-ATT		69-118	51-9																	
Free throw pct		.585	.54	3																
F-Throws made per g	а	13.8	10.																	
REBOUNDS		206	17																	
Rebounds per game		41.2	35.	8																
Rebounding margin ASSISTS		+5.4	c	-																
		74 14.8	6 13.																	
Assists per game TURNOVERS		59	6																	
Turnovers per game		11.8	13.																	
Turnover margin		+1.8		-																
Assist/turnover ratio		1.3	1.	0																
STEALS		32	3																	
Steals per game		6.4	6.																	
BLOCKS		24		3																
Blocks per game ATTENDANCE		4.8 9174	2. 538																	
Home games-Avg/Ga	m	2-4587	0-																	
Neutral site-Avg/Gam		- 2	3-179																	

Score by Periods	1st	2nd	Totals
UCF	180	206	386
Opponents	149	172	321



GAME-BY-GAME STATISTICS

Orlando's Hometown Team Statistics UCF Team Game-by-Game (as of Nov 18, 2018) All games

TEAM STATISTICS

				Tota	I	3-Point	ers	Free thr	OWS		Rebou	unds						
Opponent	Date	Score		fg-fga	pct	3fg-fga	pct	ft-fta	pct	off	def	tot avg	pf	а	t/o	blk	stl	pts avg
RIDER	11/06/	84-70	W	27-59	.45	5-22	.22	25-45	.55	12	35	47 47.0	22	14	11	10	5	84 84.0
FLA. ATLANTIC	11/11/	79-80	L	28-56	.50	6-20	.30	17-26	.65	12	26	38 42.5	19	14	13	2	5	79 81.5
vs Cal St. Fullerton	11/15/	68-52	W	26-60	.43	4-15	.26	12-19	.63	13	32	45 43.3	17	12	11	5	7	68 77.0
vs Saint Joseph's	11/16/	77-57	W	32-58	.55	10-21	.47	3-4	.75	11	29	40 42.5	13	14	13	4	8	77 77.0
vs Western Ky.	11/18/	78-62	W	28-55	.50	10-20	.50	12-24	.50	11	25	36 41.2	17	20	11	3	7	78 77.2
UCF		386		141-288	.490	35-98	.357	69-118	.585	59	147	206 41.2	88	74	59	24	32	386 77.2
Opponents		321		117-301	.389	36-105	.343	51-94	.543	62	117	179 35.8	112	68	68	13	31	321 64.2

Games played: 5 Points/game: 77.2 FG Pct: 49.0 3FG Pct: 35.7 FT Pct: 58.5 Rebounds/game: 41.2 Assists/game: 14.8 Turnovers/game: 11.8 Assist/turnover ratio: 1.3 Steals/game: 6.4 Blocks/game: 4.8



OPPONENT GAME-BY-GAME STATISTICS

Orlando's Hometown Team Statistics UCF Opponent Game-by-Game (as of Nov 18, 2018) All games

OPPONENT STATISTICS

				Tota		3-Point	ters	Free thi	OWS		Rebou	unds						
Opponent	Date	Score		fg-fga	pct	3fg-fga	pct	ft-fta	pct	off	def	tot ave	g pf	а	t/o	blk	stl	pts avg
RIDER	11/06/	84-70	W	27-69	.39	7-17	.41	9-24	.37	16	31	47 47.0) 32	15	17	1	6	70 70.0
FLA. ATLANTIC	11/11/	79-80	L	28-67	.41	12-34	.35	12-18	.66	17	23	40 43.	5 27	14	13	1	6	80 75.0
vs Cal St. Fullerton	11/15/	68-52	W	19-55	.34	4-17	.23	10-18	.55	8	25	33 40.0	20	12	12	4	6	52 67.3
vs Saint Joseph's	11/16/	77-57	W	21-55	.38	9-25	.36	6-13	.46	10	15	25 36.2	2 9	12	11	3	6	57 64.8
vs Western Ky.	11/18/	78-62	W	22-55	.40	4-12	.33	14-21	.66	11	23	34 35.8	3 24	15	15	4	7	62 64.2
Opponents		321		117-301	.389	36-105	.343	51-94	.543	62	117	179 35.	3 112	68	68	13	31	321 64.2
UCF		386		141-288	.490	35-98	.357	69-118	.585	59	147	206 41.	2 88	74	59	24	32	386 77.2

Games played: 5 Points/game: 64.2 FG Pct: 38.9 3FG Pct: 34.3 FT Pct: 54.3 Rebounds/game: 35.8 Assists/game: 13.6 Turnovers/game: 13.6 Assist/turnover ratio: 1.0 Steals/game: 6.2 Blocks/game: 2.6



CATEGORY LEADERS

Orlando's Hometown Team Statistics UCF Category Leaders (as of Nov 18, 2018) All games

Points	G	Pts	Pts/G
Taylor,B.J.	5	83	16.6
Dawkins, Aubrey	5	79	15.8
Allen, Terrell	5	58	11.6
Fall,Tacko	5	50	10.0
Smith,Collin	5	34	6.8
Brown,Chad	5	25	5.0
	5		
DeJesus,Ceasar		24	4.8
Bertz,Frank	5	23	4.6
McSpadden,Chance	4	5	1.3
Griffin,Dayon	1	5	5.0
FG Percentage	FG	Att	Pct
Fall,Tacko	23	29	.793
Brown,Chad	11	18	.611
Allen,Terrell	20	36	.556
DeJesus,Ceasar	11	20	.550
Griffin,Dayon	2	4	.500
McSpadden,Chance	2	4	.500
Dawkins, Aubrey	30	66	.455
Taylor, B.J.	23	57	.404
	12	32	.404
Smith,Collin Bertz,Frank	12	22	.375
Dertz,irtalik	,	22	.510
3-Point Percentage	3FG	Att	Pct
Allen, Terrell	8	13	.615
Allen,Terrell Taylor,B.J.			
Allen,Terrell Taylor,B.J. McSpadden,Chance	8	13	.615
Allen,Terrell Taylor,B.J.	8 8	13 18	.615 .444
Allen,Terrell Taylor,B.J. McSpadden,Chance	8 8 1	13 18 3	.615 .444 .333
Allen,Terrell Taylor,B.J. McSpadden,Chance Griffin,Dayon DeJesus,Ceasar	8 8 1 1	13 18 3 3	.615 .444 .333 .333
Allen, Terrell Taylor, B.J. McSpadden, Chance Griffin, Dayon	8 8 1 1 2	13 18 3 3 6	.615 .444 .333 .333 .333
Allen, Terrell Taylor, B.J. McSpadden, Chance Griffin, Dayon DeJesus, Ceasar Bertz, Frank	8 8 1 1 2 5	13 18 3 3 6 16	.615 .444 .333 .333 .333 .333 .313
Allen, Terrell Taylor, B.J. McSpadden, Chance Griffin, Dayon DeJesus, Ceasar Bertz, Frank Dawkins, Aubrey	8 8 1 1 2 5 10	13 18 3 6 16 35	.615 .444 .333 .333 .333 .313 .286
Allen, Terrell Taylor, B.J. McSpadden, Chance Griffin, Dayon DeJesus, Ceasar Bertz, Frank Dawkins, Aubrey	8 8 1 2 5 10 0	13 18 3 6 16 35 4	.615 .444 .333 .333 .313 .286 .000
Allen,Terrell Taylor,B.J. McSpadden,Chance Griffin,Dayon DeJesus,Ceasar Bertz,Frank Dawkins,Aubrey Smith,Collin	8 8 1 2 5 10 0	13 18 3 6 16 35 4	.615 .444 .333 .333 .333 .313 .286 .000
Allen,Terrell Taylor,B.J. McSpadden,Chance Griffin,Dayon DeJesus,Ceasar Bertz,Frank Dawkins,Aubrey Smith,Collin	8 8 1 2 5 10 0	13 18 3 6 16 35 4	.615 .444 .333 .333 .313 .286 .000
Allen,Terrell Taylor,B.J. McSpadden,Chance Griffin,Dayon DeJesus,Ceasar Bertz,Frank Dawkins,Aubrey Smith,Collin Free Throw Percent Bertz,Frank	8 8 1 2 5 10 0 8 FG	13 18 3 6 16 35 4 4 Att	.615 .444 .333 .333 .313 .286 .000 Pct 1.000
Allen,Terrell Taylor,B.J. McSpadden,Chance Griffin,Dayon DeJesus,Ceasar Bertz,Frank Dawkins,Aubrey Smith,Collin Free Throw Percent Bertz,Frank Taylor,B.J.	8 8 1 2 5 10 0 0 FG 4 29	13 18 3 6 16 35 4 Att 4 37	.615 .444 .333 .333 .313 .286 .000 Pct 1.000 .784
Allen,Terrell Taylor,B.J. McSpadden,Chance Griffin,Dayon DeJesus,Ceasar Bertz,Frank Dawkins,Aubrey Smith,Collin Free Throw Percent Bertz,Frank Taylor,B.J. Allen,Terrell Brown,Chad	8 8 1 2 5 10 0 0 FG 4 29 10	13 18 3 6 16 35 4 4 Att 4 37 13	.615 .444 .333 .333 .313 .286 .000 .000 .784 .769
Allen,Terrell Taylor,B.J. McSpadden,Chance Griffin,Dayon DeJesus,Ceasar Bertz,Frank Dawkins,Aubrey Smith,Collin Free Throw Percent Bertz,Frank Taylor,B.J. Allen,Terrell	8 8 1 2 5 10 0 FG 4 29 10 3	13 18 3 6 16 35 4 4 Att 4 37 13 4	.615 .444 .333 .333 .313 .286 .000 .000 .784 .769 .750

4

0

0

19

1

4

.211

.000

.000

Scoring Average	G	Pts	Avg/G
Taylor,B.J.	5	83	16.6
Dawkins, Aubrey	5	79	15.8
Allen,Terrell	5	58	11.6
Fall,Tacko	5	50	10.0
Smith,Collin	5	34	6.8
Griffin, Dayon	1	5	5.0
Brown, Chad	5	25	5.0
DeJesus,Ceasar	5	24	4.8
Bertz,Frank	5	23	4.6
McSpadden,Chance	4	5	1.3
Field Goal Attempts	G	Att	Att/G
Dawkins, Aubrey	5	66	13.2
Taylor,B.J.	5	57	11.4
Allen,Terrell	5	36	7.2
Smith,Collin	5	32	6.4
Fall,Tacko	5	29	5.8
	5	29	510
Field Goals Made	G	Made	Made/G
Dawkins,Aubrey	5	30	6.0
Fall,Tacko	5	23	4.6
Taylor,B.J.	5	23	4.6
Allen,Terrell	5	20	4.0
Smith,Collin	5	12	2.4
3-Point FG Attempts	G	Att	Att/G
Dawkins, Aubrey	5	35	7.0
Taylor,B.J.	5	18	3.6
Bertz,Frank	5	16	3.2
Allen,Terrell	5	13	2.6
DeJesus,Ceasar	5	6	1.2
2-Doint EC Mada	c	Made	Mada/C
<u>3-Point FG Made</u> Dawkins,Aubrey	<u> </u>	Made 10	Made/G 2.0
Allen,Terrell	5	8	1.6
Taylor, B.J.	5	8	1.6
	5	5	1.0
Bertz,Frank	5 5	2	
DeJesus,Ceasar	5	Z	0.4
Free Throw Attempts	G	Att	Att/G
Taylor,B.J.	5	37	7.4
Smith,Collin	5	24	4.8
Fall,Tacko	5	19	3.8
Allen,Terrell	5	13	2.6
Dawkins,Aubrey	5	12	2.4
Free Throws Made	G	Made	Made/G
Taylor, B.J.	5	29	5.8
Allen,Terrell	5	10	2.0
Smith,Collin	5	10	2.0
Dawkins, Aubrey	5	9	1.8
Fall,Tacko	5	4	0.8
Bertz,Frank	5	4	0.8
	5	•	010

Fall,Tacko

DeJesus,Ceasar

McSpadden,Chance

CATEGORY LEADERS

Orlando's Hometown Team Statistics UCF Category Leaders (as of Nov 18, 2018) All games

Rebounds	G	Reb	Reb/G
Fall,Tacko	5	38	7.6
Smith,Collin	5	31	6.2
Dawkins,Aubrey	5	29	5.8
Brown,Chad	5	21	4.2
Bertz,Frank	5	15	3.0
Allen,Terrell	5	15	3.0
Rebound Average	G	Reb	Avg/G
Fall,Tacko	5	38	7.6
Smith,Collin	5	31	6.2
Dawkins,Aubrey	5	29	5.8
Brown,Chad	5	21	4.2
Bertz,Frank	5	15	3.0
Allen,Terrell	5	15	3.0
Offensive Rebounds	G	No.	Avg/G
Smith,Collin	5	12	2.4
Fall,Tacko	5	8	1.6
Brown,Chad	5	8	1.6
Dawkins,Aubrey	5	4	0.8
DeJesus,Ceasar	5	3	0.6
Bertz,Frank	5	3	0.6
Taylor,B.J.	5	3	0.6
Defensive Rebounds	G	No.	Avg/G
Fall,Tacko	5	30	6.0
Dawkins,Aubrey	5	25	5.0
Smith,Collin	5	19	3.8
Allen,Terrell	5	14	2.8
Brown,Chad	5	13	2.6
Fouls	G	No.	Per/G
Smith,Collin	5	18	3.6
Fall,Tacko	5	15	3.0
Brown,Chad	5	12	2.4
Dawkins, Aubrey	5	11	2.2
Allen,Terrell	5	10	2.0
Foulouts	G	No.	
Brown,Chad	5	1	
Smith,Collin	5	1	

Assists	G	No.	Ast/G
Allen, Terrell	5	26	5.2
Taylor,B.J.	5	12	2.4
Smith,Collin	5	8	1.6
DeJesus,Ceasar	5	8	1.6
Fall,Tacko	5	6	1.2
Steals	G	No.	Stl/G
<u>Steals</u> Allen,Terrell	G 5	No. 9	Stl/G 1.8
Allen,Terrell	5	9	1.8
Allen,Terrell Bertz,Frank	5 5	9 5	1.8 1.0

Blocked Shots	G	No.	Blk/G
Fall,Tacko	5	14	2.8
Brown,Chad	5	7	1.4
Dawkins,Aubrey	5	2	0.4
Smith,Collin	5	1	0.2
Minutes	G	No.	Min/G
Minutes Taylor,B.J.	G 5	No. 170	Min/G 34.0
	-		
Taylor,B.J.	5	170	34.0
Taylor,B.J. Dawkins,Aubrey	5 5	170 166	34.0 33.2

Turnovers	G	No.	TO/G
Smith,Collin	5	12	2.4
Fall,Tacko	5	10	2.0
Dawkins,Aubrey	5	7	1.4
Taylor,B.J.	5	7	1.4
DeJesus,Ceasar	5	6	1.2



UCF TEAM HIGHS

Orlando's Hometown Team Statistics UCF Team High/Low Analysis (as of Nov 18, 2018) All games

UCF - TEAM GAME HIGHS

POINTS	84		RIDER (11/06/18)
	79		FLA. ATLANTIC (11/11/18)
	78		vs Western Ky. (11/18/18)
	77		vs Saint Joseph's (11/16/18)
	68		vs Cal St. Fullerton (11/15/18)
FIELD GOALS MADE	32		vs Saint Joseph's (11/16/18)
	28		vs Western Ky. (11/18/18)
	28		FLA. ATLANTIC (11/11/18)
FIELD GOAL ATTEMPTS	60		vs Cal St. Fullerton (11/15/18)
	59		RIDER (11/06/18)
FIELD GOAL PERCENTAGE	.552	(32-58)	
	.509	(28-55)	
3 PT FIELD GOALS MADE	10	(20 00)	vs Western Ky. (11/18/18)
	10		vs Saint Joseph's (11/16/18)
3 PT FG ATTEMPTS	22		RIDER (11/06/18)
	21		vs Saint Joseph's (11/16/18)
3 PT FG PERCENTAGE	.500	(10-20)	
STITICTERCENTROL	.476	(10-21)	
FREE THROWS MADE	25	(10 21)	RIDER (11/06/18)
	17		FLA. ATLANTIC (11/11/18)
FREE THROW ATTEMPTS	45		RIDER (11/06/18)
	26		FLA. ATLANTIC (11/11/18)
FREE THROW PERCENTAGE	.750	(3-4)	vs Saint Joseph's (11/16/18)
	.654	(17-26)	
REBOUNDS	47	(1, 20)	RIDER (11/06/18)
	45		vs Cal St. Fullerton (11/15/18)
ASSISTS	20		vs Western Ky. (11/18/18)
1001010	14		vs Saint Joseph's (11/16/18)
	14		FLA. ATLANTIC (11/11/18)
	14		RIDER (11/06/18)
STEALS	8		vs Saint Joseph's (11/16/18)
012/120	7		vs Western Ky. (11/18/18)
	7		vs Cal St. Fullerton (11/15/18)
BLOCKED SHOTS	10		RIDER (11/06/18)
DECORED SHOTS	5		vs Cal St. Fullerton (11/15/18)
TURNOVERS	13		vs Saint Joseph's (11/16/18)
	13		FLA. ATLANTIC (11/11/18)
FOULS	22		RIDER (11/06/18)
	19		FLA. ATLANTIC (11/11/18)
	1)		



OPPONENT TEAM HIGHS

Orlando's Hometown Team Statistics UCF High/Low Analysis (as of Nov 18, 2018) All games

Opponent - GAME HIGHS

POINTS	80		FLA. ATLANTIC (11/11/18)
	70		RIDER (11/06/18)
	62		vs Western Ky. (11/18/18)
	57		vs Saint Joseph's (11/16/18)
	52		vs Cal St. Fullerton (11/15/18)
FIELD GOALS MADE	28		FLA. ATLANTIC (11/11/18)
	27		RIDER (11/06/18)
FIELD GOAL ATTEMPTS	69		RIDER (11/06/18)
	67	()	FLA. ATLANTIC (11/11/18)
FIELD GOAL PERCENTAGE	.418	(28-67)	FLA. ATLANTIC (11/11/18)
	.400	(22-55)	vs Western Ky. (11/18/18)
3 PT FIELD GOALS MADE	12		FLA. ATLANTIC (11/11/18)
	9		vs Saint Joseph's (11/16/18)
3 PT FG ATTEMPTS	34		FLA. ATLANTIC (11/11/18)
	25		vs Saint Joseph's (11/16/18)
3 PT FG PERCENTAGE	.412	(7-17)	RIDER (11/06/18)
	.360	(9-25)	vs Saint Joseph's (11/16/18)
FREE THROWS MADE	14		vs Western Ky. (11/18/18)
	12		FLA. ATLANTIC (11/11/18)
FREE THROW ATTEMPTS	24		RIDER (11/06/18)
	21		vs Western Ky. (11/18/18)
FREE THROW PERCENTAGE	.667	(14-21)	vs Western Ky. (11/18/18)
	.667	(12-18)	FLA. ATLANTIC (11/11/18)
REBOUNDS	47		RIDER (11/06/18)
	40		FLA. ATLANTIC (11/11/18)
ASSISTS	15		vs Western Ky. (11/18/18)
	15		RIDER (11/06/18)
STEALS	7		vs Western Ky. (11/18/18)
	6		vs Saint Joseph's (11/16/18)
	6		vs Cal St. Fullerton (11/15/18)
	6		FLA. ATLANTIC (11/11/18)
	6		RIDER (11/06/18)
BLOCKED SHOTS	4		vs Western Ky. (11/18/18)
	4		vs Cal St. Fullerton (11/15/18)
TURNOVERS	17		RIDER (11/06/18)
	15		vs Western Ky. (11/18/18)
FOULS	32		RIDER (11/06/18)
	27		FLA. ATLANTIC (11/11/18)



UCF TEAM LOWS

Orlando's Hometown Team Statistics UCF High/Low Analysis (as of Nov 18, 2018) All games

UCF - GAME LOWS

POINTS	68		vs Cal St. Fullerton (11/15/18)
	77		vs Saint Joseph's (11/16/18)
	78		vs Western Ky. (11/18/18)
	79		FLA. ATLANTIC (11/11/18)
	84		RIDER (11/06/18)
FIELD GOALS MADE	26		vs Cal St. Fullerton (11/15/18)
	27		RIDER (11/06/18)
FIELD GOAL ATTEMPTS	55		vs Western Ky. (11/18/18)
	56		FLA. ATLANTIC (11/11/18)
FIELD GOAL PERCENTAGE	.433	(26-60)	vs Cal St. Fullerton (11/15/18)
	.458	(27-59)	RIDER (11/06/18)
3 PT FIELD GOALS MADE	4		vs Cal St. Fullerton (11/15/18)
	5		RIDER (11/06/18)
3 PT FG ATTEMPTS	15		vs Cal St. Fullerton (11/15/18)
	20		FLA. ATLANTIC (11/11/18)
	20		vs Western Ky. (11/18/18)
3 PT FG PERCENTAGE	.227	(5-22)	RIDER (11/06/18)
	.267	(4-15)	vs Cal St. Fullerton (11/15/18)
FREE THROWS MADE	3		vs Saint Joseph's (11/16/18)
	12		vs Cal St. Fullerton (11/15/18)
	12		vs Western Ky. (11/18/18)
FREE THROW ATTEMPTS	4		vs Saint Joseph's (11/16/18)
	19		vs Cal St. Fullerton (11/15/18)
FREE THROW PERCENTAGE	.500	(12-24)	vs Western Ky. (11/18/18)
	.556	(25-45)	RIDER (11/06/18)
REBOUNDS	36		vs Western Ky. (11/18/18)
	38		FLA. ATLANTIC (11/11/18)
ASSISTS	12		vs Cal St. Fullerton (11/15/18)
	14		RIDER (11/06/18)
	14		FLA. ATLANTIC (11/11/18)
	14		vs Saint Joseph's (11/16/18)
STEALS	5		RIDER (11/06/18)
	5		FLA. ATLANTIC (11/11/18)
BLOCKED SHOTS	2		FLA. ATLANTIC (11/11/18)
	3		vs Western Ky. (11/18/18)
TURNOVERS	11		RIDER (11/06/18)
	11		vs Cal St. Fullerton (11/15/18)
	11		vs Western Ky. (11/18/18)
FOULS	13		vs Saint Joseph's (11/16/18)
	17		vs Cal St. Fullerton (11/15/18)
	17		vs Western Ky. (11/18/18)



OPPONENT TEAM LOWS

Orlando's Hometown Team Statistics UCF High/Low Analysis (as of Nov 18, 2018) All games

Opponent - GAME LOWS

POINTS	52		vs Cal St. Fullerton (11/15/18)
1 OINTS	57		vs Saint Joseph's (11/16/18)
	62		vs Western Ky. (11/18/18)
	70		RIDER (11/06/18)
	80		FLA. ATLANTIC (11/11/18)
FIELD GOALS MADE	19		vs Cal St. Fullerton (11/15/18)
	21		vs Saint Joseph's (11/16/18)
FIELD GOAL ATTEMPTS	55		vs Cal St. Fullerton (11/15/18)
	55		vs Saint Joseph's (11/16/18)
	55		vs Western Ky. (11/18/18)
FIELD GOAL PERCENTAGE	.345	(19-55)	vs Cal St. Fullerton (11/15/18)
	.382	(21-55)	vs Saint Joseph's (11/16/18)
3 PT FIELD GOALS MADE	4	()	vs Cal St. Fullerton (11/15/18)
	4		vs Western Ky. (11/18/18)
3 PT FG ATTEMPTS	12		vs Western Ky. (11/18/18)
	17		RIDER (11/06/18)
	17		vs Cal St. Fullerton (11/15/18)
3 PT FG PERCENTAGE	.235	(4-17)	vs Cal St. Fullerton (11/15/18)
	.333	(4-12)	vs Western Ky. (11/18/18)
FREE THROWS MADE	6		vs Saint Joseph's (11/16/18)
	9		RIDER (11/06/18)
FREE THROW ATTEMPTS	13		vs Saint Joseph's (11/16/18)
	18		FLA. ATLANTIC (11/11/18)
	18		vs Cal St. Fullerton (11/15/18)
FREE THROW PERCENTAGE	.375	(9-24)	RIDER (11/06/18)
	.462	(6-13)	vs Saint Joseph's (11/16/18)
REBOUNDS	25		vs Saint Joseph's (11/16/18)
	33		vs Cal St. Fullerton (11/15/18)
ASSISTS	12		vs Cal St. Fullerton (11/15/18)
	12		vs Saint Joseph's (11/16/18)
STEALS	6		RIDER (11/06/18)
	6		FLA. ATLANTIC (11/11/18)
	6		vs Cal St. Fullerton (11/15/18)
	6		vs Saint Joseph's (11/16/18)
BLOCKED SHOTS	1		RIDER (11/06/18)
	1		FLA. ATLANTIC (11/11/18)
TURNOVERS	11		vs Saint Joseph's (11/16/18)
	12		vs Cal St. Fullerton (11/15/18)
FOULS	9		vs Saint Joseph's (11/16/18)
	20		vs Cal St. Fullerton (11/15/18)

Official Basketball Box Score -- Game Totals -- Final Statistics Rider vs UCF 11/06/18 6:30 pm at Orlando, Fla. (CFE Arena)

Rider 70 • 0-1

			Total	3-Ptr		Ret	ooun	ids _							
##	Player		FG-FGA	FG-FGA	FT-FTA	Off	Def	Tot	PF	TP	Α	то	Blk	Stl	Min
14	Dimencio Vaughn	f	6-9	1-2	1-4	2	3	5	5	14	0	1	0	0	17
20	Tyere Marshall	f	4-11	0-0	3-5	3	2	5	3	11	2	3	0	1	21
02	Jordan Allen	g	2-6	1-5	0-0	0	4	4	2	5	1	2	0	0	26
12	Anthony Durham	g	2-5	0-0	1-1	0	2	2	4	5	2	0	0	0	24
23	Stevie Jordan	g	3-8	1-2	1-2	0	3	3	2	8	4	6	0	1	32
10	Ajiri Ogemuno-Johnso		0-2	0-0	1-2	1	0	1	0	1	0	0	0	0	7
11	Devine Eke		1-1	0-0	0-2	1	0	1	5	2	1	0	0	1	8
13	Frederick Scott		4-9	2-2	1-5	1	5	6	2	11	0	2	0	1	20
15	Karamoko Cisse		0-1	0-0	0-0	1	1	2	4	0	1	0	0	0	4
22	Kimar Williams		2-8	0-0	0-0	0	3	3	4	4	4	0	0	2	23
32	Ahmad Gilbert		3-9	2-6	1-3	1	2	3	1	9	0	3	1	0	17
	Team					6	6	12							
	Totals		27-69	7-17	9-24	16	31	47	32	70	15	17	1	6	199
3FG	G % 1st Half: 12-30 40.0% G % 1st Half: 5-9 55.6% Γ % 1st Half: 5-11 45.5%	2nc	half: 2	-39 38.5 -8 25.0 -13 30.8	% Gan		7-69 7-17 9-24	41	.1% .2% .5%						Deadball ebounds 5

UCF 84 • 1-0

			Total	3-Ptr		Reb	oun	ds							
##	Player		FG-FGA	FG-FGA	FT-FTA	Off I	Def	Tot	PF	TP	Α	то	Blk	Stl	Min
35	Smith,Collin	f	4-10	0-1	6-15	6	7	13	3	14	3	1	1	0	30
24	Fall,Tacko	с	2-2	0-0	0-2	0	6	6	4	4	0	1	5	0	17
01	Taylor,B.J.	g	5-13	2-4	10-14	1	1	2	1	22	4	2	0	1	33
02	Allen,Terrell	g	4-6	1-2	4-5	1	4	5	2	13	4	1	0	0	30
15	Dawkins,Aubrey	g	5-14	1-8	5-7	1	9	10	2	16	0	3	2	2	31
04	DeJesus,Ceasar		3-5	0-1	0-1	1	1	2	1	6	1	1	0	1	15
10	Griffin,Dayon		2-4	1-3	0-0	1	1	2	2	5	1	1	0	1	20
20	Bertz,Frank		0-1	0-1	0-0	0	0	0	2	0	1	0	0	0	2
21	Brown,Chad		1-1	0-0	0-0	0	2	2	5	2	0	0	2	0	14
22	McSpadden,Chance		1-3	0-2	0-1	0	2	2	0	2	0	1	0	0	8
	Team					1	2	3							
	Totals		27-59	5-22	25-45	12	35	47	22	84	14	11	10	5	200
3FC	6 % 1st Half: 17-36 47.2% 6 % 1st Half: 4-13 30.8% 7 % 1st Half: 5-15 33.3%	2nc	i half: 10 i half: 1 i half: 20	-9 11.1	% Gan	ne: 2 ne: 5 ne: 2	5-22	22	.8% .7% .6%						Deadball ebounds 9,1

Officials: Sean Casady, Bill Jacobson, Josue Nieves Technical fouls: Rider-None. UCF-None.

Score by periods	1st	2nd	Total		In	Off	2nd	Fast	
Rider	34	36	70	Points	Paint	T/0	Chance		
UCF	43	41	84	RIDER UCF	30 42	15 22	21	6 17	-

Largest lead - RIDER by 7 1st-15:33, UCF by 24 2nd-11:02. RIDER led for 17:07, UCF led for 21:53, Game was tied for 01:00.

Official Basketball Box Score -- Game Totals -- Final Statistics UCF vs Cal St. Fullerton 11/15/18 1:30 pm at HTC Center (Conway, SC)

UCF 68 • 2-1

	00 2-1														
			Total	3-Ptr		Re	boun	ds							
##	Player		FG-FGA	FG-FGA	FT-FTA	Off	Def	Tot	PF	TP	Α	то	Blk	Stl	Min
35	Smith,Collin	f	4-11	0-2	4-7	2	3	5	4	12	1	4	0	0	27
24	Fall,Tacko	с	5-7	0-0	2-4	2	8	10	4	12	2	1	3	0	20
01	Taylor,B.J.	g	4-12	2-3	4-4	0	2	2	2	14	2	1	0	1	31
02	Allen,Terrell	g	3-7	1-2	0-0	0	3	3	1	7	4	0	0	2	33
15	Dawkins,Aubrey	g	6-12	1-6	0-0	1	3	4	2	13	0	2	0	2	32
04	DeJesus,Ceasar		1-4	0-1	0-0	0	3	3	1	2	0	1	0	0	24
20	Bertz,Frank		0-2	0-1	0-0	1	4	5	1	0	0	1	0	1	11
21	Brown,Chad		3-5	0-0	2-2	2	3	5	2	8	2	0	2	0	20
22	McSpadden,Chance		0-0	0-0	0-2	1	1	2	0	0	1	0	0	1	2
	Team					4	2	6				1			
	Totals		26-60	4-15	12-19	13	32	45	17	68	12	11	5	7	200
3	FG % 1st Half: 13-32 40.6% FG % 1st Half: 3-9 33.3% FT % 1st Half: 3-6 50.0%	2r	d half: 1	3-28 46.4 1-6 16.1 -13 69.2	7% Gai	me:	26-60 4-15 12-19	2	3.3% 6.7% 3.2%						Deadba Rebound 3

Cal St. Fullerton 52 • 1-2

 Pitts, Josh Allman, K Awosika, J Ahmad, K Smith, Jar Arnold, W Heinzl, Dc Kuljuhovic Wang, Joi Rowe, Jac Team 	rle Austen nalil nal ayne minik		f f g g	FG-FGA 1-4 0-0 3-12 0-3 6-18 0-3 2-4 0-0	FG-FGA 0-2 0-0 1-3 0-1 2-7 0-1 1-3	0-0 0-0 4-5 3-6 1-1 0-0 0-0	Off 1 0 0 2 0 1	Def 2 0 1 4 2 3	3 1 4 4 3	PF 3 2 1 1 5	TP 2 0 11 3 15 0	A 2 0 1 4 1 3	TO 1 2 1 3 2	1 0 0 0	Stl 0 0 0 4	Min 28 7 34 27 30
 Pitts, Josh Allman, K Awosika, J Ahmad, K Smith, Jar Arnold, W Heinzl, Dc Kuljuhovic Wang, Joi Rowe, Jac Team 	rle Austen nalil nal ayne minik		g	0-0 3-12 0-3 6-18 0-3 2-4	0-0 1-3 0-1 2-7 0-1 1-3	0-0 4-5 3-6 1-1 0-0 0-0	1 0 2 0	0 1 4 2	1 1 4 3	2 2 1 1	0 11 3 15	0 1 4 1	1 3	0 0 0 0	0 0 0 4	7 34 27
 Allman, K Awosika, J Ahmad, K Smith, Jar Smith, Jar Arnold, W Heinzl, Dc Kuljuhovic Wang, Jol Rowe, Jac Team 	rle Austen halil nal ayne minik		g	3-12 0-3 6-18 0-3 2-4	1-3 0-1 2-7 0-1 1-3	4-5 3-6 1-1 0-0 0-0	0 2 0	1 4 2	4 3	2 1 1	11 3 15	1 4 1	1 3	0 0 0	0 0 4	34 27
 Awosika, J Ahmad, K Smith, Jar Arnold, W Heinzl, Dc Kuljuhovic Wang, Joi Rowe, Jac Team 	Austen nalil nal ayne minik		g	0-3 6-18 0-3 2-4	0-1 2-7 0-1 1-3	3-6 1-1 0-0 0-0	0 2 0	2	4 3	1 1	3 15	1	1 3	0	0 4	27
14 Ahmad, K 14 Smith, Jar 11 Arnold, W 21 Heinzl, Dc 22 Kuljuhovic 33 Wang, Jol 34 Rowe, Jac Team	nalil nal ayne minik			6-18 0-3 2-4	2-7 0-1 1-3	1-1 0-0 0-0	2 0	2	4 3	1 1 5	15	1	-	0	4	
01 Smith, Jar 11 Arnold, W 21 Heinzl, Dc 22 Kuljuhovic 33 Wang, Jol 34 Rowe, Jac Team	nal ayne minik		g	0-3 2-4	0-1 1-3	0-0 0-0	0	-	3	1 5		1	-		- 1	30
11 Arnold, W 21 Heinzl, Do 22 Kuljuhovic 33 Wang, Jol 34 Rowe, Jac Team	ayne minik			2-4	1-3	0-0	-	3		5	0	3	2			
 Heinzl, Do Kuljuhovio Wang, Jol Rowe, Jao Team 	minik						1						2	1	0	23
22 Kuljuhovic 33 Wang, Jol 34 Rowe, Jac Team				0-0				1	2	0	5	0	0	0	0	6
33 Wang, Jol 34 Rowe, Jac Team					0-0	0-0	0	1	1	0	0	0	1	1	0	11
34 Rowe, Jao Team	, amei			0-3	0-0	0-2	0	0	0	0	0	0	0	0	0	5
Team	inny			2-2	0-0	2-4	0	4	4	2	6	0	0	1	0	18
	kson			5-6	0-0	0-0	0	2	2	4	10	1	1	0	1	11
							3	5	8							
Totals				19-55	4-17	10-18	8	25	33	20	52	12	12	4	6	200
FG % 1st Half	7-28	25.0%	2n	id half: 12	2-27 44	4% Gai	me: '	19-55	3	4.5%						Deadball
3FG % 1st Half		22.2%			2-8 25.			4-17		3.5%					F	Rebounds
FT % 1st Half	6-12	50.0%	2n	id half: 4	4-6 66.	7% Gai	me: '	10-18	5	5.6%						4

Attendance: 1317 2018-19 Men's Basketball. Round: 0. Cal St. Fullerton vs UCF. Played at .

Score by periods	1st	2nd	Total		In	Off	2nd	Fast	
UCF	32	36	68	Points	Paint	T/O	Chance	Break	Benc
Cal St. Fullerton	22	30	52	UCF CSF	34 28	15 11	19 8	8 13	10 21

Largest lead - UCF by 26 2nd-08:17, CSF by 3 1st-06:15. UCF led for 35:31. CSF led for 02:02. Game was tied for 02:27.

30 8 2018-19 UCF GAME NOTES

Official Basketball Box Score -- Game Totals -- Final Statistics Fla. Atlantic vs UCF 11/11/18 3:00 pm at Orlando, Fla. (CFE ARENA)

Fla. Atlantic 80 • 2-0

			Total	3-Ptr		Reb	oun	ds							
##	Player		FG-FGA	FG-FGA	FT-FTA	Off	Def	Tot	PF	TP	Α	то	Blk	Stl	Min
04	Xavian Stapleton	f	6-13	2-7	0-0	6	4	10	2	14	2	4	0	2	29
15	Jailyn Ingram	f	5-6	2-3	0-0	1	0	1	5	12	2	1	1	1	22
25	Karlis Silins	f	3-4	1-2	4-5	0	1	1	4	11	2	0	0	0	10
03	Anthony Adger	g	7-12	4-6	1-2	1	1	2	3	19	0	0	0	1	30
11	Michael Forrest	g	2-11	1-5	1-2	1	1	2	3	6	4	3	0	2	25
00	Jaylen Sebree		2-5	1-3	2-3	0	7	7	2	7	1	1	0	0	24
01	Madiaw Niang		0-4	0-3	2-2	3	0	3	3	2	0	0	0	0	9
10	Kevaughn Ellis		0-0	0-0	0-0	0	0	0	0	0	0	0	0	0	0+
12	Aleksandar Zecevic		0-1	0-0	0-0	1	3	4	2	0	0	1	0	0	10
21	Simeon Lepichev		2-5	0-3	0-2	2	2	4	1	4	0	1	0	0	19
23	Richardson Maitre		1-6	1-2	2-2	0	2	2	2	5	3	2	0	0	17
24	Cedric Jackson		0-0	0-0	0-0	0	0	0	0	0	0	0	0	0	2
	Team					2	2	4							
	Totals		28-67	12-34	12-18	17	23	40	27	80	14	13	1	6	197
FC	5 % 1st Half: 9-30 30.0%	2nr	i half: 19	-37 51.4	% Gan	ne: 2	8-67	41	.8%					r	Deadball
3FC	6 % 1st Half: 5-18 27.8%	2nd	half: 7-	-16 43.8	% Gan	ne: 1	2-34	35	.3%					R	ebounds
F	Г % 1st Half: 8-11 72.7%	2nc	d half: 4	-7 57.1	% Gan	ne: 1	2-18	66	.7%						2
UC	F 79 • 1-1														

			Total	3-Ptr		Reb	oun	ds							
##	Player		FG-FGA	FG-FGA	FT-FTA	Off I	Def	Tot	PF	TP	Α	то	Blk	Stl	Min
35	Smith,Collin	f	2-5	0-1	0-2	1	1	2	5	4	3	3	0	0	21
24	Fall,Tacko	с	4-4	0-0	1-4	1	6	7	3	9	1	3	0	0	23
01	Taylor,B.J.	g	9-14	1-3	10-12	1	1	2	2	29	0	0	0	1	36
02	Allen,Terrell	g	3-7	2-4	0-0	0	2	2	2	8	5	1	0	0	28
15	Dawkins,Aubrey	g	6-16	1-6	3-3	2	3	5	2	16	1	1	0	0	31
04	DeJesus,Ceasar		2-3	1-2	0-0	0	2	2	1	5	4	1	0	2	20
20	Bertz,Frank		0-4	0-3	2-2	0	3	3	2	2	0	2	0	1	10
21	Brown,Chad		1-2	0-0	1-2	3	2	5	0	3	0	0	2	1	19
22	McSpadden,Chance		1-1	1-1	0-1	1	0	1	2	3	0	1	0	0	11
	Team					3	6	9				1			
	Totals		28-56	6-20	17-26	12	26	38	19	79	14	13	2	5	199
3FG	6 % 1st Half: 2-10 20.0%	2nc		-30 53.3 10 40.0 10 60.0	% Gan	ne: 2 ne: 6 ne: 1	5-20	30	.0% .0% .4%						Deadball ebounds 2

Officials: Ron Groover, R.B. Clyburn, Rodrick Dixon Technical fouls: Fla. Atlantic-None. UCF-None. Attendance: 4304

ore by periods	1st	2nd	Total		In	Off	2nd	Fast	
a. Atlantic	31	49	80	Points	Paint	T/0	Chance		Be
CF	37	42	79	FAU UCF	24 40	14 18	12	12	

Largest lead - FAU by 2 2nd-00:07, OCF 2nd-00:07, Largest lead - FAU by 2 2nd-12:25, UCF by 20 1st-08:38. FAU led for 01:12, UCF led for 36:56. Game was tied for 01:52.

Official Basketball Box Score -- Game Totals -- Final Statistics

Saint Joseph's vs UCF 11/16/18 1:30 pm at HTC Center (Conway, SC)

	int Joseph's 57 • 3-0														
	•		Total	3-Ptr		Rel	bound	ds							
##	Player		FG-FGA	FG-FGA	FT-FTA	Off	Def	Tot	PF	TP	Α	то	Blk	Stl	Min
02	Brown,Charlie	f	10-17	4-8	4-7	4	2	6	2	28	2	3	0	0	37
12	Longpre, Anthony	f	2-6	1-3	1-2	0	2	2	0	6	1	1	0	0	24
33	Funk, Taylor	f	6-11	4-5	0-0	2	4	6	2	16	1	0	1	4	30
00	Kimble,Lamarr	g	0-5	0-1	0-0	0	0	0	2	0	3	5	0	0	29
03	Bynum, Jared	g	3-8	0-2	0-0	0	2	2	0	6	4	0	0	1	34
10	Holston, Troy		0-1	0-1	0-0	0	0	0	0	0	0	1	0	0	5
15	Clover, Chris		0-4	0-3	0-0	0	0	0	0	0	0	0	0	0	10
21	Edwards,Lorenzo		0-1	0-1	0-0	1	1	2	0	0	0	0	1	0	10
23	Lodge,Markell		0-1	0-0	0-2	0	0	0	1	0	0	0	0	1	3
24	Oliva, Pierfrancesco		0-1	0-1	1-2	1	4	5	2	1	1	1	1	0	18
	Team					2	0	2							
	Totals		21-55	9-25	6-13	10	15	25	9	57	12	11	3	6	200
3	FG % 1st Half: 11-30 36.7% FG % 1st Half: 8-17 47.1% FT % 1st Half: 0-2 0.0%	2		0-25 40.0 I-8 12.5 -11 54.5	5% Gar		21-55 9-25 6-13	36	8.2% 6.0% 6.2%						Deadba Rebound 2
UC	F // • 2-1		Total	3-Ptr		Bal	bound	de la							
##	Player			FG-FGA			Def		PF	TP	А	то	Blk	Stil	Min
35	Smith,Collin	f	1-3	0-0	0-0	1	2	3	2	2	1	2	0	1	15
35 24	Fall.Tacko		6-8	0-0	0-0	3	6	3 9	2	12	1	2	4	1	21
24 01	Taylor, B.J.	c g	2-7	1-4	0-0	0	2	2	3	5	2	2	0	ó	33
01	Allen, Terrell	a	8-11	4-5	2-2	0	3	3	3	22	6	1	ő	3	38
15	Dawkins, Aubrey		5-11	2-6	1-2	0	6	6	2	13	0	1	0	1	34
15 04	DeJesus,Ceasar	g	3-5	1-2	0-0	2	1	3	1	7	1	1	0	ó	20
04 20	Bertz.Frank		4-6	1-2											
20				24									-		20
~ 1				2-4	0-0	1	3	4	0	10	2	0	0	2	20
	Brown,Chad		3-7	0-0	0-0 0-0	1 2	3 2	4 4	0 1	10 6	2 1	0 1	0	2 0	16
	Brown,Chad McSpadden,Chance				0-0	1 2 0	3 2 1	4 4 1	0	10	2	0 1 0	0	2	
	Brown,Chad		3-7 0-0	0-0 0-0	0-0 0-0 0-0	1 2 0 2	3 2 1 3	4 4 1 5	0 1 0	10 6 0	2 1	0 1 0 2	0	2 0 0	16 3
3	Brown,Chad McSpadden,Chance Team	2r	3-7 0-0 32-58 Id half: 15 Id half: 4	0-0 0-0 10-21	0-0 0-0 0-0 3-4 0% Gar	1 2 0 2 11 me: 3	3 2 1	4 4 1 5 40	0 1	10 6	2 1 0	0 1 0	0 0 0	2 0 0 8	16 3 200 Deadba
22 3 Offic Tech Atter Wyrt	Brown,Chad McSpadden,Chance Team Totals FG % 1st Half: 17-33 51 % FG % 1st Half: 6-13 51 % 51.5% FG % 1st Half: 0-0 75 % 1st Half: 0-0 76 % 1st Half: 0-0 0.0% 0.0% xials: Lee Cassell,Kelly Self,Mike F nnical fouls: Saint Joseph's-None. nahare: 1050 Je Beach Invitational Game 6.	2r 2r tober UCF	3-7 0-0 32-58 d half: 15 d half: 4 d half: 3 rts -None.	0-0 0-0 10-21 5-25 60.0 1-8 50.0 3-4 75.0	0-0 0-0 0-0 3-4 0% Gar	1 2 0 2 11 me: 3	3 2 1 3 29 32-58 10-21	4 4 1 5 40	0 1 0 13 5.2% 5.0%	10 6 0 77	2 1 0	0 1 0 2 13	0 0 0 4	2 0 0 8	16 3 200 Deadba Rebound
22 3 Offic Tech Atten Myrt	Brown, Chad McSpadden, Chance Team Totals F6% 1st Haff. F6% 1st Haff. F1% 1st Haff. F0% 1st Haff. F1% 1st Haff. F2% 1st Haff. F1% 1st Haff. F2% 1st Haff. F2% 1st Haff. F2% 1st Haff. F1% 1st Haff. F2% 1st Haff.	2r 2r tobei UCF	3-7 0-0 32-58 d half: 15 d half: 4 d half: 3 rts -None.	0-0 0-0 10-21 5-25 60.0 1-8 50.0 3-4 75.0	0-0 0-0 0-0 3-4 0% Gar	1 2 0 2 11 me: 3	3 2 1 3 29 32-58 10-21 3-4	4 4 1 5 40 55 40	0 1 0 13 5.2% 7.6% 5.0%	10 6 0 77	2 1 0 14	0 1 0 2 13	0 0 0 4	2 0 0 8	16 3 200 Deadbal Rebound 1
22 3 Offic Tech Atten Myrt	Brown,Chad McSpadden,Chance Team Totals FG % 1st Half: 17-33 FG % 1st Half: 6-13 46.2% FT % 1st Half: 6-0 0.0% ials: Lee Cassell Kelly Self Mike Fromical foult: Saint Joseph's-None. nonical foult: Saint Joseph's-None. ndance: 1050 Jee Beach Invitational Game 6. me by periods 1 40seph's	2r 2r tober UCF	3-7 0-0 32-58 id half: 15 id half: 4 id half: 3 its -None. 2nd Tri 27 4	0-0 0-0 10-21 5-25 60.0 1-8 50.0 3-4 75.0	0-0 0-0 0-0 3-4 0% Gar	1 2 0 2 11 me: 3	3 2 1 3 29 32-58 10-21	4 4 1 5 40 55 40	0 1 0 13 5.2% 5.0%	10 6 0 77	2 1 0 14	0 1 0 2 13	0 0 0 4	2 0 0 8	16 3 200 Deadbal Rebound

Last FG - SJU 2nd-02:34, UCF 2nd-00:34. Largest lead - SJU by 3 1st-17:44, UCF by 23 2nd-09:14. SJU led for 01:52. UCF led for 34:18. Game was tied for 03:50.

nts	In Paint	Off T/O	2nd Chance	Fast Break	Bench
J	18	11	6	12	1
-	38	19	14	14	23
			4 times. ed - 4 time	s.	

Official Basketball Box Score -- Game Totals -- Final Statistics UCF vs Western Ky. 11/18/18 6:30 pm at HTC Center (Conway, SC)

UCF 78 • 4-1

Fi

UCF /8 • 4-1													
	Total	3-Ptr		Rel	ooun	ds							
## Player	FG-FGA	FG-FGA	FT-FTA	Off	Def	Tot	PF	TP	Α	TO	Blk	Stl	Min
35 Smith,Collin	1-3	0-0	0-0	2	6	8	4	2	0	2	0	0	17
24 Fall,Tacko	6-8	0-0	1-9	2	4	6	3	13	2	2	2	0	25
01 Taylor,B.J.	3-11	2-4	5-7	1	0	1	0	13	4	2	0	1	37
02 Allen, Terrell		0-0	4-6	0	2	2	2	8	7	1	0	4	35
15 Dawkins,Aubrey	8-13	5-9	0-0	0	4	4	3	21	4	0	0	0	38
04 DeJesus,Ceasar	2-3	0-0	0-0	0	2	2	0	4	2	2	0	1	17
20 Bertz,Frank	3-9	3-7	2-2	1	2	3	1	11	1	1	0	1	18
21 Brown,Chad	3-3	0-0	0-0	1	4	5	4	6	0	1	1	0	13
Team				4	1	5							
Totals	28-55	10-20	12-24	11	25	36	17	78	20	11	3	7	200
FG % 1st Half: 12-27 44.4%	nd half: 16	6-28 57	1% Gai	me: 2	8-55	50	0.9%						Deadball
	nd half: 7	-11 63.0	5% Gai	me: 1	0-20		0.0%					F	Rebounds
FT % 1st Half: 1-6 16.7%	2nd half: 1	1-18 61.	1% Gai	me: 1	2-24	50	0.0%						5
Western Ky. 62 • 2-1													
	Total	3 Dtr		Pol		de							
-	Total	3-Ptr			Dof		DE	ᆔ		то	DIL	C +1	Min
## Player	FG-FGA	FG-FGA		Off	Def	Tot		TP		то		Stl	Min
## Player 02 SAVAGE, Jared	FG-FGA 5-11	FG-FGA 2-6	0-0	Off 0	Def 1	Tot 1	5	12	2	1	0	0	36
 ## Player 02 SAVAGE, Jared 13 MURRAY, Desean 	FG-FGA 5-11 0-1	FG-FGA 2-6 0-0	0-0 4-4	Off 0 2	Def 1 1	Tot 1 3	5 3	12 4	2 1	1 2	0 0	0 1	36 16
## Player 02 SAVAGE, Jared 13 MURRAY, Desean 23 BASSEY, Charles	FG-FGA 5-11 0-1 10-18	FG-FGA 2-6 0-0 1-1	0-0 4-4 4-9	Off 0 2 5	Def 1 1 5	Tot 1 3 10	5 3 3	12 4 25	2 1 1	1 2 3	0 0 1	0 1 2	36 16 33
 Player SAVAGE, Jared MURRAY, Desean BASSEY, Charles ANDERSON, Josh 	FG-FGA 5-11 0-1 10-18 0-5	FG-FGA 2-6 0-0 1-1 0-1	0-0 4-4 4-9 0-0	Off 0 2 5 0	Def 1 1 5 2	Tot 1 3 10 2	5 3 3 4	12 4 25 0	2 1 1 5	1 2 3 2	0 0 1 1	0 1 2 2	36 16 33 26
# Player 02 SAVAGE, Jared 13 MURRAY, Desean 23 BASSEY, Charles 04 ANDERSON, Josh 11 HOLLINGSWORTH, T.	FG-FGA 5-11 0-1 10-18 0-5 4-13	FG-FGA 2-6 0-0 1-1 0-1 1-3	0-0 4-4 4-9 0-0 5-6	Off 0 2 5 0 0	Def 1 1 5 2 2	Tot 1 3 10 2 2	5 3 3 4 2	12 4 25 0 14	2 1 5 1	1 2 3 2 1	0 0 1 1 0	0 1 2 2 1	36 16 33 26 38
## Player 02 SAVAGE, Jared 13 MURRAY, Desean 23 BASSEY, Charles 04 ANDERSON, Josh 11 HOLLINGSWORTH, T. 00 SMITH, Tolu	FG-FGA 5-11 0-1 10-18 0-5 4-13 0-0	FG-FGA 2-6 0-0 1-1 0-1 1-3 0-0	0-0 4-4 4-9 0-0 5-6 0-0	Off 0 2 5 0 0 0	Def 1 5 2 2 2	Tot 1 3 10 2 2 2	5 3 4 2 3	12 4 25 0 14 0	2 1 5 1 0	1 2 3 2 1 0	0 0 1 1 0 0	0 1 2 2 1 0	36 16 33 26 38 7
# Player 2 SAVAGE, Jared 13 MURRAY, Desean 23 BASSEY, Charles 4 ANDERSON, Josh 11 HOLLINGSWORTH, T. 00 SMITH, Tolu 14 NELSON, Marek	FG-FGA 5-11 0-1 10-18 0-5 4-13 0-0 1-3	FG-FGA 2-6 0-0 1-1 0-1 1-3 0-0 0-0	0-0 4-4 4-9 0-0 5-6 0-0 1-2	Off 0 2 5 0 0 0 1	Def 1 5 2 2 2 0	Tot 1 3 10 2 2 2 1	5 3 4 2 3 1	12 4 25 0 14 0 3	2 1 5 1 0 0	1 2 3 2 1 0	0 1 1 0 0	0 1 2 1 0 1	36 16 33 26 38 7 15
# Player 02 SAVAGE, Jared 13 MURRAY, Desean 23 BASSEY, Charles 04 ANDERSON, Josh 11 HOLLINGSWORTH, T. 00 SMITH, Tolu 14 NELSON, Marek 20 BANTON, Dalano	FG-FGA 5-11 0-1 10-18 0-5 4-13 0-0 1-3 2-4	FG-FGA 2-6 0-0 1-1 0-1 1-3 0-0 0-0 0-0 0-1	0-0 4-4 4-9 0-0 5-6 0-0 1-2 0-0	Off 0 2 5 0 0 0 1 0	Def 1 5 2 2 2 0 7	Tot 1 3 10 2 2 2 1 7	5 3 4 2 3 1 3	12 4 25 0 14 0 3 4	2 1 5 1 0 4	1 2 3 2 1 0 1 3	0 1 1 0 0 1	0 1 2 1 0 1 0	36 16 33 26 38 7 15 23
Player 2 SAVAGE, Jared 13 MURRAY, Desean 23 BASSEY, Charles 04 ANDERSON, Josh 11 HOLLINGSWORTH, T. 05 SMITH, Tolu 14 NELSON, Marek 20 SMITH, Tolu 14 NELSON, Marek 20 BANTON, Dalano 21 OHMER, Jake	FG-FGA 5-11 0-1 10-18 0-5 4-13 0-0 1-3	FG-FGA 2-6 0-0 1-1 0-1 1-3 0-0 0-0	0-0 4-4 4-9 0-0 5-6 0-0 1-2	Off 0 2 5 0 0 0 1 0 0	Def 1 5 2 2 2 0 7 0	Tot 1 3 10 2 2 2 1 7 0	5 3 4 2 3 1	12 4 25 0 14 0 3	2 1 5 1 0 0	1 2 3 2 1 0	0 1 1 0 0	0 1 2 1 0 1	36 16 33 26 38 7 15
# Player 2 SAVAGE, Jared 13 MURRAY, Desean 23 BASSEY, Charles 4 ANDERSON, Josh 11 HOLLINGSWORTH, T. 00 SMITH, Tolu 4 NELSON, Marek 20 BANTON, Dalano 21 OHMER, Jake Team Team	FG-FGA 5-11 0-1 10-18 0-5 4-13 0-0 1-3 2-4 0-0	FG-FGA 2-6 0-0 1-1 0-1 1-3 0-0 0-0 0-0 0-1 0-0	0-0 4-4 4-9 0-0 5-6 0-0 1-2 0-0 0-0	Off 0 2 5 0 0 0 1 0 0 3	Def 1 5 2 2 2 0 7 0 3	Tot 1 3 10 2 2 2 1 7 0 6	5 3 4 2 3 1 3 0	12 4 25 0 14 0 3 4 0	2 1 5 1 0 4 1	1 2 3 2 1 0 1 3 2	0 0 1 1 0 1 1 0	0 1 2 1 0 1 0	36 16 33 26 38 7 15 23 6
# Player 02 SAVAGE, Jared 13 MURRAY, Desean 23 BASSEY, Charles 4 ANDERSON, Josh 11 HOLLINGSWORTH, T. 00 SMITH, Tolu 4 NELSON, Marek 20 BANTON, Dalano 21 OHMER, Jake Team Totals	FG-FGA 5-11 0-1 10-18 0-5 4-13 0-0 1-3 2-4	FG-FGA 2-6 0-0 1-1 0-1 1-3 0-0 0-0 0-1 0-0 4-12	0-0 4-4 4-9 0-0 5-6 0-0 1-2 0-0 0-0 14-21	Off 0 2 5 0 0 0 1 0 0	Def 1 5 2 2 2 0 7 0	Tot 1 3 10 2 2 2 2 1 7 0 6 34	5 3 4 2 3 1 3 0 24	12 4 25 0 14 0 3 4	2 1 5 1 0 4	1 2 3 2 1 0 1 3	0 1 1 0 0 1	0 1 2 1 0 1 0	36 16 33 26 38 7 15 23
# Player 02 SAVAGE, Jared 13 MURRAY, Desean 23 BASSEY, Charles 04 ANDERSON, Josh 11 HOLLINGSWORTH, T. 05 SMITH, Tolu 14 NELSON, Marek 20 BANTON, Dalano 21 OHMER, Jake Team Totals F6% tist Half: 13-34 38.2%	FG-FGA 5-11 0-1 10-18 0-5 4-13 0-0 1-3 2-4 0-0 22-55 2nd half: 9	FG-FGA 2-6 0-0 1-1 0-1 1-3 0-0 0-1 0-0 0-1 0-0 2-1 42-12	0-0 4-4 4-9 0-0 5-6 0-0 1-2 0-0 0-0 0-0 14-21 3% Gau	Off 0 2 5 0 0 0 1 0 0 3 11 me: 2	Def 1 1 5 2 2 2 0 7 0 3 23 22-55	Tot 1 3 10 2 2 2 1 7 0 6 34	5 3 4 2 3 1 3 0 24 0.0%	12 4 25 0 14 0 3 4 0	2 1 5 1 0 4 1	1 2 3 2 1 0 1 3 2	0 0 1 1 0 1 1 0	0 1 2 1 0 1 0 7	36 16 33 26 38 7 15 23 6 200 Deedball
# Player 12 SAVAGE, Jared 13 MURRAY, Desean 23 BASSEY, Charles 04 ANDERSON, Josh 11 HOLLINGSWORTH, T. 05 SMITH, Tolu 14 NELSON, Marek 20 BANTON, Dalano 21 OHMER, Jake Team Totals FG % 1st Half: 13-34 38.2% 3FG % 1st Half: 3-7 42.9%	FG-FGA 5-11 0-1 10-18 0-5 4-13 0-0 1-3 2-4 0-0 22-55 2nd half: 9 2nd half: 9	FG-FGA 2-6 0-0 1-1 0-1 1-3 0-0 0-0 0-1 0-0 4-12	0-0 4-4 4-9 0-0 5-6 0-0 1-2 0-0 0-0 14-21 3% Gai	Off 0 2 5 0 0 0 1 0 0 3 11 me: 2 me: 2	Def 1 5 2 2 2 2 0 7 0 3 23	Tot 1 3 10 2 2 2 2 2 1 7 0 6 34 44 33	5 3 4 2 3 1 3 0 24	12 4 25 0 14 0 3 4 0	2 1 5 1 0 4 1	1 2 3 2 1 0 1 3 2	0 0 1 1 0 1 1 0	0 1 2 1 0 1 0 7	36 16 33 26 38 7 15 23 6 200

Officials: Mike Eades, Mike Roberts, Gerry Pollard Technical fouls: UCF-Smith, Collin. Western Ky.-ANDERSON, Josh. Attendance: 3018 Myrtle Beach Invitational Championship Game

Score by periods	1st	2nd	Total
UCF	28	50	78
Western Ky.	32	30	62