Director, Strategic Communications: Daniel Forcella | Cell: (207) 650-6790 | Email: dforcella@athletics.ucf.edu

Assistant Director, Strategic Communications: Kelly Cartner | Cell: (248) 978-5201 | Email: kcartner@athletics.ucf.edu

GAME INFORMATION

•	
Date	Tuesday, Nov. 6
Time	6:30 p.m. ET
Site	Orlando, Fla.
Stadium	CFE Arena
Capacity	10,000
TV	ESPN3
Play-by-Play	Drew Fellios
Analyst	Mike O'Donnell
Radio	FM96.9/AM740 The Game
Play-by-Play	Marc Daniels
Analyst	Taylor Young
Twitter	@UCF_MBB
Hashtag	#ChargeOn

SCHEDULE/RESULTS

30	HEDULE/RESULTS		
029	Flagler&		W, 86-69
N6	Rider	ESPN3	6:30 p.m.
N11	FAU	ESPN3	3 p.m.
N15	vs. Cal State Fullerton#	ESPN3	1:30 p.m.
N16	vs. TBD#	TBD	TBD
N18	vs. TBD#	TBD	TBD
N24	Northern Kentucky	ESPN3	6 p.m.
N29	Alabama	ESPNU	7 p.m.
D2	at Missouri	ESPNU	3 p.m.
D8	Grambling	ESPN3	1 p.m.
D11	Georgia Southern	ESPN3	7 p.m.
D16	Stetson	ESPN3	3 p.m.
D21	Illinois State	ESPN3	7 p.m.
J2	Temple*	ESPNews	7 p.m.
J5	at UConn*	ESPNews	12 p.m.
J13	ECU*	ESPNU	4 p.m.
J16	at Wichita State*	CBSSN	10 p.m.
J19	Tulsa*	ESPNU	12 p.m.
J23	at Tulane*	ESPN3	8 p.m.
J27	at Memphis*	CBSSN	4 p.m.
J31	UConn*	ESPN2/U	9 p.m.
F7	Houston*	CBSSN	7 p.m.
F10	at SMU*	ESPNews	2 p.m.
F13	S. Florida*	ESPNews	7 p.m.
F16	Memphis*	ESPN2/U	6 p.m.
F21	at Cincinnati*	ESPN/2	7 p.m.
F24	SMU*	CBSSN	12 p.m.
F27	at S. Florida*	ESPN3	7 p.m.
M2	at Houston*	ESPN/2/U	4 p.m.
M7	Cincinnati*	ESPN/2	7 p.m.
M9	at Temple*	ESPN2/Ne	ews 4 p.m.
M14	AAC First Round%	TBD	TBD
M15	AAC Quarterfinals%	TBD	TBD
M16	AAC Semifinals%	TBD	TBD
M17	AAC Finals%	TBD	TBD
* Ame	erican Athletic Conference con	test	

^{*} American Athletic Conference contest



(rv/rv) UCF KNIGHTS (0-0)

Head Coach: Johnny Dawkins (Duke, 1986) Record at UCF: 43-25 (3rd Season) Overall Record: 199-140 (11th Season)

TIPER

RIDER BRONCS (0-0)

Head Coach: Kevin Baggett (Saint Joseph's, 1989)

Record at Flagler: 107-89 (7th Season)
Overall Record: 107-89 (7th Season)

UCFACTS

SETTING THE SCENE

- The UCF men's basketball team is in year three under head coach Johnny Dawkins.
- The Knights have gone 43-25 the last two seasons, the most wins in consecutive seasons for the program since winning back-to-back ASUN Championships in 2003-04 and 2004-05.
- Before Dawkins got to UCF, the Knights endured three straight losing seasons.

TALKIN' DAWKINS

- Johnny Dawkins has a career coaching record of 199-140, having spent eight seasons at the helm of the Stanford Cardinal before arriving in Orlando.
- The former Naismith Player of the Year at Duke also coached under Mike Krzyzewski from 1998 to 2008.
- After his first season at UCF, Dawkins was named a finalist for both the Ben Jobe and Jim Phelan National Coach of the Year awards.

DOMINATING DEFENSE

- The Knights have been dominant on defense the last two seasons under Johnny Dawkins, holding opponents to a combined 38.10 percent from the floor, which leads the nation during that period.
- Only two teams in the nation have been ranked in the top six in scoring defense in both 2016-17 and 2017-18, UCF and Virginia.
- The Knights led the nation in defensive field goal percentage in 2016-17, holding opponents to 36.5 percent, and in 2017-18 they ranked ranked third in the nation in scoring defense at 61.7.

HIGH EXPECTATIONS

- With B.J. Taylor and Tacko Fall sidelined for half the season each (playing one total game together), and Aubrey Dawkins missing the entire season in 2017-18, the Knights fought their way to a 19-13 record.
- With those three back and healthy, and every integral piece aside from A.J. Davis back, the
 expectations for UCF are extremely high.
- The Knights were picked to win The American by the league's coaches, a first for the program in
 its Division I history. Even after four ASUN Championships, UCF had never before been picked to
 win the league by the coaches.

A UCF WIN WOULD RECORD BREAKDOWN

- Be better than a loss.
- Give UCF a 2-0 advantage over Rider in the alltime series.
- Earn Johnny Dawkins his 200th career victory.
- Be the Knights' second straight home win after ending 2017-18 with a victory over Tulane.
- Be a lot of fun for UCF fans and be a reason to come back on Sunday at 3 p.m.

Overall	.0-0
The American	.0-0
Non-Conference	.0-0
Home	.0-0
Away	.0-0
Neutral	.0-0

Twitter: @UCF_MBB | Instagram: UCF.MBB | Facebook: /UCFMensBasketball

[&]amp; Exhibition contest

[#] Myrtle Beach Invitational

[%] American Athletic Conference Tournament All times Eastern

BY THE NUMBERS

KNIGHTS		BRONCS
62.7	POINTS »	76.8
61.7	« DEFENSE	70.6
+1.0	MARGIN »	+6.2
42.4	FG% →	48.5
40.1	← FG% DEFENSE	42.4
5.5	THREES »	7.1
32.9	3FG% →	39.8
33.1	≪ 3FG% DEFENSE	34.4
64.1	FT% →	64.3
+0.7	REB MARGIN 🔸	+3.9
10.6	ASSISTS »	15.4
13.5	TOs →	14.6
0.8	AST-TO →	1.1
5.3	STEALS »	7.4
3.5	BLOCKS »	4.5

SERIES INFORMATION

Overall:	UCF, 1-0
in Lawrenceville:	
in Orlando:	UCF, 1-0
at Neutral location:	
Streak:	UCF, won 1
Last meeting:	UCF 73, Rider 66
	Dec. 17, 1986
Last Rider win:	

UCF and Rider have faced off once in the history of both programs, a 73--66 win by the Knights in 1986. It was UCF's first win of the season.

SEASON OPENERS

- UCF is 31-18 all-time in season openers
- The Knights have won 14 of their last 15 season openers dating back to 2003-04 season
- UCF's only loss during that span was in 2015-16 at Davidson
- The Knights have won both season openers under head coach Johnny Dawkins
- Last season UCF won 88-79 over visiting Mercer in the season opener
- In 2016-17, the Knights defeated Nicholls 80-56 in the opener

KNIGHT NOTES

NATIONAL RECOGNITION

- For the first time in program history, UCF is receiving votes in both national polls, garnering 15 votes in the AP Top 25 Poll and five votes in the USA Today Coaches Poll.
- Last season was the first time the Knights had been receiving votes in any national poll during the preseason, collecting one vote in the AP Poll.
- NCAA.com ranked UCF 23rd in its preseason power rankings, while CBS Sports has ranked the Knights 31st overall heading into the 2018-19 season.

BIG SHOT BARRY

- B.J. Taylor has led UCF in scoring each of his three seasons on the court, including his 15.9 points per game during an injury-riddled 2017-18 campaign.
- Taylor missed 16 games and played 16 games as a junior, suffering a broken foot.
- The Orlando native was named the Preseason Player of the Year and Preseason First Team All-Conference in The American.
- Taylor became the 19th member of UCF's 1000-Point Club last season and has 1,092 points heading into his senior campaign.
- With a knack of getting to the line, Taylor ranks 10th all-time at UCF with 269 free throws.

TAYLOR ALREADY IN THE CLUB

- Taylor became the 19th player in UCF history to join the 1,000-Point Club when he achieved the feat Feb. 21, 2018 at Tulsa.
- Taylor scored 1,000 points in just 66 games, believed to be the third fastest in UCF's Division I history behind Ken Leeks (1988-92) and Darryl Davis (1991-95).
- He now has 1,092 points in his career.

TACKO TIME

- Tacko Fall missed 16 of UCF's 32 games last season after undergoing surgery to repair a torn labrum midway through the year.
- The former American Athletic Conference Defensive Player of the Year is back and healthy for his senior season.
- Fall was named to The American's Preseason Second Team All-Conference and is on the Preseason Kareem Abdul-Jabbar Award Watch List for the best center in the nation.

CENTER OF ATTENTION

- Fall, the Knights' 7-foot-6 center, averaged a career-best 11.3 points per game, while grabbing 7.3 boards per contest as a junior.
- He added 31 blocks to give him 195 for his career, which ranks second all-time at UCF.
- Fall also owns the program record for career field goal percentage at 73.6, recording the three best single season marks ever at UCF, 76.7 (2017-18), 75.0 (2015-6), and 71.5 (2016-17).
- His 636 career rebounds are the seventh most in program history and the fifth best in UCF's Division I era.

FALL FACTS

- Among the 40 tallest living human beings in the world.
- At 7-foot-6, he is the tallest player in NCAA Division I basketball and taller than any NBA player.
- Hand Length: 10.5 inches | Wingspan: 8 feet, 4 inches | Shoe Size: 22

DAWKINS DOUBLE

- This season there will be double the Dawkins for UCF, as Coach Dawkins' son Aubrey is healthy and available to play for the 2018-19 campaign.
- A transfer from Michigan, where he started 22 games over two years, averaging 6.7 points per game, Dawkins sat out 2016-17 and then missed all of 2017-18 due to injury.
- Dawkins has been named among the best players in the American Athletic Conference heading into this season and one of the best transfer players in the nation.

QUICK FACTS

ı	ICF	IN	FΩ	RM	ΔΤΙ	ON

Location	Orlando, Fla.
Founded	1963
Enrollment	67,000+
Nickname	Knights
Colors	Black and Gold
Conference	American Athletic
President	Dr. Dale Whittaker
Director of Athletics	Dr. Daniel J. White
Athletics Phone	(407) 823-2261
Ticket Office Phone	(407) 823-1000

CFE ARENA

Capacity	10,000
Year Opened	2007
Press Row Phone	(407) 823-2477

BASKETBALL HISTORY

First Year of Basketball	1969-70
First Year in Division I	1984-85
First Year in AAC	2013-14
All-Time Record	739-613/792-613*
NCAA Tournaments/Last	Four/2005

^{*2008-09 (17-14), 2009-10 (15-17), 2010-11 (21-12)} victories were vacated due to NCAA sanctions

TEAM INFORMATION

2017-18 Record	19-13
Conference Record/Finish	9-9/6th
Home Record	12-4
Road Record	5-7
Neutral Record	2-2
Conference Tournament	Quarterfinals
Postseason	
Starters Returning/Lost	4/1
Letterwinners Returning/Lost	9/2
Newcomers	6

STRATEGIC COMMUNICATIONS

Director (MBB, Primary)	Daniel Forcella
Office Phone	(407) 823-2142
Cell Phone	(207) 650-6790
Email	dforcella@athletics.ucf.edu
Assistant Director (MBB, Seco	ondary) Kelly Cartner
Office Phone	(407) 823-6489
Email	kcartner@athletics.ucf.edu
A A - 111 A - I - I	C

Mailing Address Spectrum Stadium 4465 Knights Victory Way

Orlando, FL 32816

Website www.UCFKnights.com Twitter @UCF MBB **UCEMBB** Instagram Facebook /UCFMensBasketball

KNIGHT NOTES

SEASON OF FIRSTS

- While the Knights didn't have quite as much success in season two as season one under Dawkins, there were still a number of momentous occasions to celebrate.
- Last year UCF earned its first home win over UConn and its first over the Huskies since joining The American.
- The Knights also enjoyed their first victory over SMU since joining the league, setting a program record by holding the Mustangs to just 37 points.
- UCF also won for the first time at Memphis
- Finally, the team won its first game over a ranked opponent in a true road game, defeating then No. 24 Alabama in Tuscaloosa.

HOLDING TO LESS THAN 40 POINTS

- The Knights held a total of 13 opponents to less than 60 points last season, five to less than 50 and three to less than 40 points.
- Coming into last year, UCF had held its opponent to less than 40 points twice in its 33-year modern era. The Knights did it three times this year alone.
- No team in the nation achieved the feat more times than UCF (SMU and Rutgers also did it three times. Only two of Rutgers' outings were against Division I opponents).

HAIL CEASAR

- Ceasar DeJesus started all 32 games as a redshirt freshman, gaining valuable experience last
- He was named The American Rookie of the Week three times.
- DeJesus was the Knights' fifth leading scorer with 8.6 points per game, added 2.3 rebounds per contest and totaled 58 assists.

GOOD FOR GRIFFIN

- Dayon Griffin appeared in all 32 games for the Knights in 2017-18 and was fourth on the team in scoring with 8.7 points per game.
- The Louisiana Tech transfer made a team-leading 56 three-pointers, shooting 32.2 percent from beyond the arc.
- Griffin scored in double figures 16 times on the season and in seven of the last 13 games.

TERRELL TEARS IT UP

- Terrell Allen was solid in his first season on the court with the Knights, playing in all 32 games and starting 22 as a redshirt sophomore.
- Allen had a breakout game in the win over No. 24 Alabama, scoring a season high 16 points and matching a then career best with eight assists.
- Allen was named to The American's Weekly Honor Roll for his performance.
- The Drexel transfer led the Knights with 88 assists, scored 5.5 points per game and had a teamhigh 43 steals.

WHAT CAN BROWN DO FOR YOU?

- Chad Brown stepped into the starting lineup for the injured Tacko Fall midway through the season, providing much needed experience in the front court.
- He started 15 games and played in all 32, averaging 5.2 points and 4.6 rebounds while recording a total of 34 blocked shots.

MR. SMITH GOFS TO ORLANDO

- After sitting out a season, following his transfer from George Washington, Collin Smith is set to take the court for the Knights in 2018-19.
- Smith averaged 5.3 points and 4.4 rebounds per game as a true freshman with the Colonials, starting in 17 games and playing in 35.
- The 6-foot-11 forward will add plenty of versatility to the Knights' lineup this season.

NUMERICAL ROSTER

No	. Name	CI.	Pos.	Ht.	Wt.	Hometown/High School/Last College
1	BJ Taylor	G	6-2	195	r-Sr.	Orlando, Fla. (Boone)
2	Terrell Allen	G	6-3	185	r-Jr.	Upper Marlboro, Md. (DeMatha Catholic/Drexel)
3	Dre Fuller Jr.	G	6-5	210	Fr.	Fayetteville, N.C. (Admiral Farragut [Fla.])
4	Ceasar DeJesus	G	6-2	190	r-So.	West New York, N.J. (Mt. Zion Prep [Md.])
5	Myles Douglas	F	6-8	215	So.	Edgewood, Md. (Aberdeen)
10	Dayon Griffin	G	6-4	210	r-Sr.	St. Petersburg, Fla. (St. Petersburg/Louisiana Tech)
11	Rokas Ulvydas	F	6-11	245	r-Jr.	Kaunas, Lithuania (Mt. Zion Prep [Md.]/Texas Tech)
12	Xavier Grant	G	6-3	180	Fr.	Fort Lauderdale, Fla. (American Heritage)
13	Levy Renaud	G	6-2	180	Fr.	Fort Lauderdale, Fla. (NSU University School)
14	Ibrahim Famouke Doumbia*	۶ F	6-7	205	So.	Bamako, Mali (Miami Country Day/South Carolina)
15	Aubrey Dawkins	G	6-6	205	r-Jr.	Durham, N.C. (New Hampton Prep [N.H.]/Michigan)
20	Frank Bertz	G	6-5	180	Jr.	Hesperia, Calif. (Sultana/East Los Angeles College)
21	Chad Brown	F	6-9	245	Sr.	Deltona, Fla. (Deltona)
22	Chance McSpadden	G	6-4	185	r-Jr.	Winter Haven, Fla. (Winter Haven)
24	Tacko Fall	С	7-6	310	Sr.	Dakar, Senegal (Liberty Christian Prep [Fla.])
25	Ryan Anders	F	6-6	220	Fr.	Tampa, Fla. (Wharton)
31	Anthony Catotti	G	6-4	200	r-Sr.	Oviedo, Fla. (Seminole)
35	Collin Smith	F	6-11	240	r-So.	Jacksonville, Fla. (Bolles School/George Washington)

^{*}ineligible for 2018-19 due to NCAA transfer rules

Head Coach: Johnny Dawkins (Duke, 1986), Third Year Assistant Coach: Kevin Norris (Miami, 1998), Third Year Assistant Coach: Vince Taylor (Duke, 1982), Second Year Assistant Coach: Robbie Laing (Troy, 1982), Third Year


Director of Operations: Jimmy Drew (DePaul, 2011), Third Year

Director of Player Development: Kelvin Johnson (Richmond, 1985), Second Year

Video Coordinator: Jaycob Ammerman (Flagler, 2013), Third Year Director of Sports Performance: Alex Parr (Maryland, 2006), Third Year

Athletic Trainer: Jarrett Schweim (Florida, 2006), Fifth Year

Equipment Manager: John Whitford (Manchester, 1995), 16th Year



B.J. TAYLOR Orlando, Fla.



TERRELL ALLEN Upper Marlboro, Md.



DRE FULLER JR. Fayetteville, N.C.

FRANK BERTZ

#20 • G • Jr. • 6-5


Hesperia, Calif.



CEASAR DEJESUS West New York, N.J.




MYLES DOUGLAS Edgewood, Md.



DAYON GRIFFIN St. Petersburg, Fla.




CHANCE MCSPADDEN #22 • G • r-Jr. • 6-4 Winter Haven, Fla.





COLLIN SMITH #35 • F • r-So. • 6-11 Jacksonville, Fla.





JOHNNY DAWKINS Head Coach Third Season

ALPHABETICAL

No.	Name	Yr.
2	Terrell Allen	r-Jr.
25	Ryan Anders	Fr.
20	Frank Bertz	Jr.
21	Chad Brown	Sr.
31	Anthony Catotti	r-Sr.
15	Aubrey Dawkins	r-Jr.
4	Ceasar DeJesus	r-So.
5	Myles Douglas	So.
24	Tacko Fall	Sr.
14	Ibrahim Famouke Doumbia	So.
3	Dre Fuller Jr.	Fr.
12	Xavier Grant	Fr.
10	Dayon Griffin	r-Sr.
22	Chance McSpadden	r-Jr.
13	Levy Renaud	Fr.
35	Collin Smith	r-So.
1	B.J. Taylor	r-Sr.
11	Rokas Ulvydas	r-Jr.

PRONUNCIATIONS

tuh - RELL. Allen Anthony, cuh - tah - dee SEE - zurr, duh - HAY - zeus TACO, Fall

EE - bruh - heem, fuh - MOO - kay, DOOM - bee - uh DAY - on, Griffin LEV - ee, RAY - nawd

ROH - kiss, ULL - vee - dahs

BY LOCATION

Californ	ia			
20	Frank Bertz	Jr.		
Florida				
25	Ryan Anders	Fr.		
21	Chad Brown	Sr.		
30	Anthony Catotti	r-Sr.		
12	Xavier Grant	Fr.		
10	Dayon Griffin	r-Sr.		
22	Chance McSpadden	r-Jr.		
13	Levy Renaud	Fr.		
35	Collin Smith	r-So.		
1	B.J. Taylor	r-Sr.		
International				
24	Tacko Fall	Sr.		
14	Ibrahim Famouke Doumbia	So.		
11	Rokas Ulvydas	r-Jr.		
Marylar	nd			
2	Terrell Allen	r-Jr.		
5	Myles Douglas	So.		
New Jersey				
4	Ceasar DeJesus	r-So.		
North C	North Carolina			
15	Aubrey Dawkins	r-Jr.		
3	Dre Fuller Jr.	Fr.		

BY CLASS

Freshr	Freshman (4)				
25	Ryan Anders	Fr.			
3	Dre Fuller Jr.	Fr.			
12	Xavier Grant	Fr.			
13	Levy Renaud	Fr.			
Sopho	mores (4)				
4	Ceasar DeJesus	r-So.			
5	Myles Douglas	So.			
14	Ibrahim Famouke Doumbia	So.			
35	Collin Smith	r-So.			
Juniors (5)					
2	Terrell Allen	r-Jr.			
15	Aubrey Dawkins	r-Jr.			
22	Chance McSpadden	r-Jr.			
20	Frank Bertz	Jr.			
11	Rokas Ulvydas	r-Jr.			
Seniors (5)					
21	Chad Brown	Sr.			
30	Anthony Catotti	r-Sr.			
24	Tacko Fall	Sr.			
10	Dayon Griffin	r-Sr.			
1	B.J. Taylor	r-Sr.			

TACKO FALL

#24 • C • Sr. • 7-6

Dakar, Senegal



THE AMERICAN

•			
STANDINGS			
School	AAC	Overall	Streak
Cincinnati	16-2	31-5	L1
Houston	14-4	27-8	L1
Wichita State	14-4	25-8	L2
Tulsa	12-6	19-12	L1
Memphis	10-8	21-13	L1
UCF	9-9	19-13	L1
Temple	8-10	17-16	L2
UConn	7-11	14-18	L2
SMU	6-12	17-16	L1
Tulane	5-13	14-17	L3
ECU	3-13 4-14	10-20	L6
USF	3-15	10-20	L1
STATISTICAL LEADE	RS		
Scoring	Team	Class	PPG
1. Rob Gray	HOU	Sr.	19.3
2. Jeremiah Martin	MEM		18.9
3. Jalen Adams	CON	Jr.	18.1
4. Melvin Frazier 5. Cameron Reynolds	TLN TLN	Jr. Sr.	15.9 15.1
6. Junior Etou	TLS	Sr. Sr.	15.1
7. Quinton Rose	TEM	So.	14.9
8. B.J. Tyson	ECU	Sr.	14.9
9. Landry Shamet	WSU	So.	14.9
10. Christian Vital	CON	So.	14.9
Rebounding	Team		RPG
1. Gary Clark	CIN	Sr.	8.7
2. Junior Etou	TLS	Sr.	7.9
3. Rashard Kelly 4. A.J. Davis	WSU UCF	Sr. Sr.	7.6 7.6
5. Kentrell Barkley	ECU	Jr.	7.0
6. Cameron Reynolds	TLN	Sr.	6.3
7. Devin Davis	HOU	Sr.	6.3
8. Kyvon Davenport	MEM	Jr.	6.1
9. Darral Willis Jr.	WSU	Sr.	6.0
10. Obi Enechionyia	TEM	Sr.	5.8
Assists	Team	Class	APG
 Landry Shamet 	WSU	So.	5.2
2. Isaac Fleming	ECU	Jr.	4.8
3. Jalen Adams	CON	Jr.	4.7
4. Sterling Taplin 5. Rob Gray	TLS HOU	Jr. Sr.	4.4 4.4
6. Jeremiah Martin	MEM	Jr.	3.8
7. Galen Robinson Jr.	HOU	Jr.	3.7
8. Jimmy Whitt	SMU	So.	3.5
9. Josh Brown	TEM	Sr.	3.4
10. Ray Ona Embo	TLN	So.	3.3
Steals	Team		SPG
1. Jeremiah Martin	MEM		2.3
2. Melvin Frazier	TLN	Jr.	2.2
3. Jimmy Whitt 4. Christian Vital	SMU CON	So. So.	1.8 1.6
5. Jalen Adams	CON	Jr.	1.5
Blocked Shots	Team	Class	BPG
Shaquille Morris	WSU	Sr.	1.5
2. DaQuan Jeffries	TLS	Jr.	1.4
3. Obi Enechionyia	TEM	Sr.	1.4
4. Kyle Washington	CIN	Sr.	1.4
5. Blake Paul	TLN	Jr.	1.3
5. Blake Paul	TLN	Jr.	

PRESEASON HONORS

Rookie of the Week

UCF on the Honor Roll

FIRST TEAM				
Jalen Adams	Sr.	Guard	UConn	
	Jr.	Guard	Cincinnati	
Jeremiah Martin	Sr.	Guard	Memphis	
Quinton Rose	Jr.	Guard	Temple	
B.J. Taylor	r-Sr.	Guard	UCF	
SECOND TEAM				
Corey Davis Jr.	Sr.	Guard	Houston	
Tacko Fall	Sr.	Center	UCF	
Jarrey Foster	Sr.	Guard	SMU	
Markis McDuffie	Sr.	Forward	Wichita State	
Jahmal McMurray	Sr.	Guard	SMU	
Sterling Taplin	Sr.	Guard	Tulsa	
PLAYER OF THE YEA	R			
B.J. Taylor	r-Sr.	Guard	UCF	
FRESHMAN OF THE	YEAR			
Nate Hinton	Fr.	Guard	Houston	
Rank Team (First Pla	sco Vot	es) Points		
1. UCF (6)	ice voi	114		-
2. Cincinnati (3)		107		
3. Houston (2)		103		
4. Memphis (1)		85		
5. UConn		75		
6. Temple		74		
7. SMU		63		
8. Wichita State		60		
9. Tulsa		48		
10. Tulane		23		
11. ECU		22		
12. S. Florida		18		
		20		
WEEKL	Y	HONG	ORS	
	-			
Player of the Week				



TRENDS

Win the tip	0-0
Lose the tip	0-0
Home games	0-0
Away games	0-0
Neutral site games	0-0
vs. Top 25 teams	0-0
Lead at Halftime	0-0
Trail at Halftime	0-0
Tied at Halftime	0-0
In Overtime	0-0
Lead with 10:00 remaining	0-0
Trail with 10:00 remaining	0-0
Tied with 10:00 remaining	0-0
Lead with 5:00 remaining	0-0
Trail with 5:00 remaining	0-0
Tied with 5:00 remaining	0-0
Lead with 2:00 remaining	
Trail with 2:00 remaining	
Tied with 2:00 remaining	
Score Fewer than 50 Points	
Score 50-59 Points	0-0
Score 60-69 Points	
Score 70-79 Points	
Score 80+ Points	
Opponent Scores Fewer than 50 Points	
Opponent Scores 50-59 Points	
Opponent Scores 60-69 Points	
Opponent Scores 70-79 Points	
Opponent Scores 80+ Points	
Shoot Under 30 Percent	
Shoot 30-39 Percent	
Shoot 40-49 Percent	
Shoot 50+ Percent	0-0
Shoot 50+ Percent Opponent Shoots Under 30 Percent	0-0 0-0
Shoot 50+ Percent Opponent Shoots Under 30 Percent Opponent Shoots 30-39 Percent	0-0 0-0
Shoot 50+ Percent	0-0 0-0 0-0
Shoot 50+ Percent	0-0 0-0 0-0 0-0
Shoot 50+ Percent	0-0 0-0 0-0 0-0
Shoot 50+ Percent	0-0 0-0 0-0 0-0 0-0
Shoot 50+ Percent	0-0 0-0 0-0 0-0 0-0 0-0
Shoot 50+ Percent	0-0 0-0 0-0 0-0 0-0 0-0 0-0
Shoot 50+ Percent	0-00-00-00-00-00-00-00-0
Shoot 50+ Percent	0-00-00-00-00-00-00-00-00-0
Shoot 50+ Percent	0-00-00-00-00-00-00-00-00-0
Shoot 50+ Percent	0-00-00-00-00-00-00-00-00-00-00-0
Shoot 50+ Percent Opponent Shoots Under 30 Percent Opponent Shoots 30-39 Percent Opponent Shoots 40-49 Percent Opponent Shoots 50+ Percent Outrebound Opponent Outrebounded by Opponent Rebounds equal Commit fewer turnovers Commit more turnovers Turnovers equal Outscore opponents bench Games Decided by 1-5 Points Games Decided by 6-10 Points	0-00-00-00-00-00-00-00-00-00-00-00-0
Shoot 50+ Percent Opponent Shoots Under 30 Percent Opponent Shoots 30-39 Percent Opponent Shoots 40-49 Percent Opponent Shoots 50+ Percent Outrebound Opponent Rebounds equal Commit fewer turnovers Commit more turnovers Turnovers equal Outscore opponents bench Games Decided by 6-10 Points Games Decided by 11-19 Points	0-00-00-00-00-00-00-00-00-00-00-00-0
Shoot 50+ Percent Opponent Shoots Under 30 Percent Opponent Shoots 30-39 Percent Opponent Shoots 40-49 Percent Opponent Shoots 50+ Percent Outrebound Opponent Rebounds equal Commit fewer turnovers Commit more turnovers Turnovers equal Outscore opponents bench Games Decided by 1-5 Points Games Decided by 11-19 Points Games Decided by 20+ Points	0-00-00-00-00-00-00-00-00-00-00-00-00-0
Shoot 50+ Percent Opponent Shoots Under 30 Percent Opponent Shoots 30-39 Percent Opponent Shoots 40-49 Percent Opponent Shoots 50+ Percent Outrebound Opponent Outrebounded by Opponent Rebounds equal Commit fewer turnovers Commit more turnovers Turnovers equal Outscore opponents bench Games Decided by 1-5 Points Games Decided by 11-19 Points Games Decided by 20+ Points Wearing white	0-00-00-00-00-00-00-00-00-00-00-00-00-0
Shoot 50+ Percent	0-00-00-00-00-00-00-00-00-00-00-00-00-00-0
Shoot 50+ Percent	0-00-00-00-00-00-00-00-00-00-00-00-00-00-00-0
Shoot 50+ Percent	0-00-00-00-00-00-00-00-00-00-00-00-00-00-00-00-0
Shoot 50+ Percent	0-00-00-00-00-00-00-00-00-00-00-00-00-00-00-00-00-0
Shoot 50+ Percent Opponent Shoots Under 30 Percent Opponent Shoots 30-39 Percent Opponent Shoots 40-49 Percent Opponent Shoots 50+ Percent Outrebound Opponent Outrebounded by Opponent Rebounds equal Commit fewer turnovers Commit more turnovers Turnovers equal Outscore opponents bench Games Decided by 1-5 Points Games Decided by 1-19 Points Games Decided by 1-19 Points Games Decided by 20+ Points Wearing white Wearing black November December January February	0-00-00-00-00-00-00-00-00-00-00-00-00-00-00-00-00-00-0
Shoot 50+ Percent	0-00-00-00-00-00-00-00-00-00-00-00-00-00-00-00-00-00-0
Shoot 50+ Percent	0-00-00-00-00-00-00-00-00-00-00-00-00-00-00-00-00-00-00-0
Shoot 50+ Percent	0-0
Shoot 50+ Percent	0-0
Shoot 50+ Percent	0-0
Shoot 50+ Percent	0-0
Shoot 50+ Percent	0-0

Attempted 15 FT

Attempted 17 FT

Had 15 rebounds

Had 20 rebounds

Had 10 assists

Had 12 assists

Had 6 blocks

Had 8 blocks Had 7 steals

Had a triple-double

Category	UCF	Opponent
Scored 100	101 vs. Bethune (12/22/15)	100 vs. Tulane (1/14/15)
cored 110	115 vs. West Florida (11/12/10)	127 vs. Southern (2/24/93)
cored 120	130 vs. Florida Tech (1/23/80)	127 vs. Southern (2/24/93)
cored under 40	38 vs. #11 Cincinnati (1/16/18)	37 vs. SMU (2/17/18)
cored under 50	40 at #6 Cincinnati (2/6/18)	37 vs. SMU (2/17/18)
Von by 30	30 vs. Memphis (3/10/17)	37 at #6 Cincinnati (2/6/18)
Von by 40	40 vs. Jacksonville (12/17/13)	42 at Coll. of Charles. (2/1/96)
Von by 50	54 vs. West Florida (11/12/10)	50 at North Carolina (12/2/89)
/lade 40 FG	40 at Marshall (2/27/10)	41 at Florida State (12/6/14)
ttempted 80 FG	88 at Marshall (2/27/10)	80 vs. Tulane (1/14/15)
Nade 12 3-pt FG	12 vs. Colorado (3/15/17)	12 vs. Mercer (11/10/17)
lade 15 3-pt FG	15 vs. East Carolina (2/20/08)	16 vs. Tulane (1/14/15)
ttempted 30 3-pt FG	32 at Houston (2/1/17)	32 at #6 Cincinnati (2/6/18)
1ade 30 FT	30 at Tulane (12/28/16)	43 at Marshall (2/27/10)
Nade 35 FT	36 vs. Bethune (12/22/15)	43 at Marshall (2/27/10)
ttempted 40 FT	40 vs. Gardner-Webb (11/15/17)	67 at Marshall (2/27/10)
ttempted 50 FT	56 vs. FAU	67 at Marshall (2/27/10)
lad 50 rebounds	51 vs. Temple (12/31/16)	50 vs. Memphis (2/22/15)
lad 60 rebounds	69 vs. West Florida (12/17/93)	61 at Georgia (12/19/95)
lad 25 assists	27 vs. Florida A&M (1/5/13)	28 vs. Louisville (12/31/13)
lad 30 assists	30 vs. Campbell (2/28/04)	43 at Dayton (12/3/88)
lad 15 steals	15 vs. Marshall (2/20/13)	15 at UMass (12/3/16)
lad 20 steals	22 vs. Navy (12/6/03)	22 at Centenary (1/11/93)
lad 10 blocks	13 vs. Illinois-Chicago (12/5/15)	15 vs. St. John's (11/26/17)
lad 14 blocks	14 vs. Temple (3/12/14)	15 vs. St. John's (11/26/17)
oidn't hit a 3-pt FG	0-14 at #6 Cincinnati (2/6/18)	0-23 vs. UAB (1/9/13)
Von an OT game	80-73 vs. Miami Ohio (12/18/16)	75-71 vs. #11 Wichita St. (3/1/18
ost an OT game	75-71 vs. #11 Wichita St. (3/1/18)	80-73 vs. Miami Oh (12/18/16)
Aultiple OT game	103-100 vs. Tulane (1/14/15)	100-103 vs. Tulane (1/14/15)
Category	UCF Player	
cored 30 pts	31, A.J. Davis vs. #11 Wichita	State (3/1/18)
cored 35 pts	38, Matt Williams vs. USF (1/2	17/17)
cored 40 pts	45, Jermaine Taylor vs. Rice (2	2/25/09)
wo players score 20 pts	vs. #11 Wichita State (3/1/18)
	A.J. Davis (31), B.J. Taylor (23)	
ive players score 10 pts	vs. South Carolina State (12/2	1/17)
	Tacko Fall (18), A.J. Davis (11)	, Dayon Griffin (11),
	Chad Brown (10), Chance Mc	Spadden (10)
hree reserves score 10 pts	vs. South Carolina State (12/2	1/17)
•		yn (10), Chance McSpadden (10)
1ade 20 FG	23, Bo Clark vs. Florida Tech	
ttempted 20 FG	21, B.J. Taylor vs. #11 Wichita	
ttempted 30 FG	31, Jermaine Taylor vs. ECU (3	
lade 5 3-point FG	6, A.J. Davis vs. #11 Wichita S	,
Nade 7 3-point FG	11, Matt Williams vs. USF (1/	, , , ,
Nade 10 3-point FG	11, Matt Williams vs. USF (1/	
ttempted 15 3-pt FG	21, Matt Williams vs. USF (1/	
ttempted 20 3-pt FG	21, Matt Williams vs. USF (1/	
Made 10 FT	10, B.J. Taylor at USF (1/20/18	
Nade 15 FT	15, Bennie Shaw vs. Medgar I	
Attempted 15 FT	15 B. L. Taylor at Momphis (1)	

15, B.J. Taylor at Memphis (1/17/15)

17, Isaiah Sykes at Rutgers (1/15/14)

15, A.J. Davis vs. Mercer (11/10/17)

20, Paul Reed at Marist (12/22/01)

6, Tacko Fall vs. TCU (3/28/17)

10, B.J. Taylor vs. Mississippi State (11/17/16)

8, Tom Herzog vs. Bethune-Cookman (12/11/10)

9, Isaiah Sykes vs. Georgia Southwestern (2/26/13)

Isaiah Sykes vs. East Carolina - 20 pts/16 reb/11 ast (2/9/13)

13, Brandon Goodwin at Tulane (2/19/15)

RECORDS WATCH

4	in. 200 attempts)	
1.	Tacko Fall (2015-present)	.736 (343-466
2.	Willie Edison (1980-82)	.617 (246-399
3. 4.	Tyrone Sparrow (1975-77)	.598 (158-264 .584 (757-1,297
4. 5.	Jerry Prather (1974-78) Staphon Blair (2012-16)	.584 (757-1,297
5. 6.	Dean Rossin (1979-81)	.575 (202-351
7.	Justin McBride (2013-16)	.565 (170-301
8.	Gerald Jones (1978-80)	.563 (365-648
9.	Ken Leeks (1988-92)	.559 (673-1,204
	Isaac McKinnon (1979-83)	.540 (230-426
Caı	eer Rebound Average	
1.	Ed Fluitt (1971-73)	12.
2.	Ed Smith (1972-74)	9.
3.	Ruben Cotton (1979-81)	9.
4.	Ken Leeks (1988-92)	8.
5.	Jerry Prather (1974-78)	8.
6.	Tacko Fall (2015-present)	7.
	Keith Clanton (2009-13)	7.
8.	Lee Riley (1974-77)	7.
	Dan Faison (1983-85)	7.
	Don Mathis (1970-72)	7.
	reer Blocks	
1.	` ,	22
2.	Tacko Fall (2015-present)	19
3.	Ken Leeks (1988-92)	14
4.	Paul Reed (2001-02)	12
5.	Issac McKinnon (1979-83)	10
6.	Staphon Blair (2012-16)	9
7.	John Friday (1984-85, 86-87)	9
8.	Josh Bodden (2000-04)	8
9. 10.	Anthony Williams (2004-06) Jeff Dorschner (1980-82)	8 8
1. 2.	Keith Clanton (2009-13) Ken Leeks (1988-92)	1,00 94
3.	Jerry Prather (1974-78)	84
4.	Isaiah Sykes (2010-14)	76
5.	Willy Belotte (1972-76)	69
6.	Paul Reed (1999-02)	68
7.	Tacko Fall (2015-present)	63
_	A.J. Davis (2015-18)	
	A.J. Davis (2013-16)	63
8.	Dan Faison (1982-85)	
8. 9.	Dan Faison (1982-85)	62
8. 9. 10. Ca i	Dan Faison (1982-85) Mario Lovett (1996-01) reer Free Throws	62 60
8. 9. 10. Ca i	Dan Faison (1982-85) Mario Lovett (1996-01) reer Free Throws Bo Clark (1975-77, 78-80)	62 60 45
8. 9. 10. Ca 1. 2.	Dan Faison (1982-85) Mario Lovett (1996-01) reer Free Throws Bo Clark (1975-77, 78-80) Ken Leeks (1988-92)	62 60 45 41
8. 9. 10. Ca 1. 2. 3.	Dan Faison (1982-85) Mario Lovett (1996-01) Teer Free Throws Bo Clark (1975-77, 78-80) Ken Leeks (1988-92) Mike Clark (1969-73)	62 60 45 41 41
8. 9. 10. Cai 1. 2. 3. 4.	Dan Faison (1982-85) Mario Lovett (1996-01) Feer Free Throws Bo Clark (1975-77, 78-80) Ken Leeks (1988-92) Mike Clark (1969-73) Keith Clanton (2009-13)	62 60 45 41 41 39
8. 9. 10. Cai 1. 2. 3. 4.	Dan Faison (1982-85) Mario Lovett (1996-01) Teer Free Throws Bo Clark (1975-77, 78-80) Ken Leeks (1988-92) Mike Clark (1969-73) Keith Clanton (2009-13) Marcus Jordan (2009-12)	62 60 45 41 41 39 35
8. 9. 10. Cai 1. 2. 3. 4. 5.	Dan Faison (1982-85) Mario Lovett (1996-01) Teer Free Throws Bo Clark (1975-77, 78-80) Ken Leeks (1988-92) Mike Clark (1969-73) Keith Clanton (2009-13) Marcus Jordan (2009-12) Isaiah Sykes (2010-14)	62 60 45 41 41 39 35 33
8. 9. 10. Cai 1. 2. 3. 4. 5. 6.	Dan Faison (1982-85) Mario Lovett (1996-01) Teer Free Throws Bo Clark (1975-77, 78-80) Ken Leeks (1988-92) Mike Clark (1969-73) Keith Clanton (2009-13) Marcus Jordan (2009-12) Isaiah Sykes (2010-14) A.J. Davis (2015-18)	62 60 45 41 41 39 35 33
8. 9. 10. 1. 2. 3. 4. 5. 6. 7.	Dan Faison (1982-85) Mario Lovett (1996-01) Teer Free Throws Bo Clark (1975-77, 78-80) Ken Leeks (1988-92) Mike Clark (1969-73) Keith Clanton (2009-13) Marcus Jordan (2009-12) Isaiah Sykes (2010-14) A.J. Davis (2015-18) Jermaine Taylor (2005-09)	622 600 45 41 41 41 39 35 33 31 30
8. 9. 10. Cai 1. 2. 3. 4. 5. 6. 7. 8. 9.	Dan Faison (1982-85) Mario Lovett (1996-01) Teer Free Throws Bo Clark (1975-77, 78-80) Ken Leeks (1988-92) Mike Clark (1969-73) Keith Clanton (2009-13) Marcus Jordan (2009-12) Isaiah Sykes (2010-14) A.J. Davis (2015-18) Jermaine Taylor (2005-09) Paul Reed (1999-02)	622 60 45 41 41 39 35 33 31 30 27
8. 9. 10. Cai 1. 2. 3. 4. 5. 6. 7. 8. 9.	Dan Faison (1982-85) Mario Lovett (1996-01) Teer Free Throws Bo Clark (1975-77, 78-80) Ken Leeks (1988-92) Mike Clark (1969-73) Keith Clanton (2009-13) Marcus Jordan (2009-12) Isaiah Sykes (2010-14) A.J. Davis (2015-18) Jermaine Taylor (2005-09) Paul Reed (1999-02) B.J. Taylor (2014-present)	622 60 45 41 41 39 35 33 31 30 27
8. 9. 10. Cai 1. 2. 3. 4. 5. 6. 7. 8. 9. Cai	Dan Faison (1982-85) Mario Lovett (1996-01) reer Free Throws Bo Clark (1975-77, 78-80) Ken Leeks (1988-92) Mike Clark (1969-73) Keith Clanton (2009-13) Marcus Jordan (2009-12) Isaiah Sykes (2010-14) A.J. Davis (2015-18) Jermaine Taylor (2005-09) Paul Reed (1999-02) B.J. Taylor (2014-present)	62 60 45 41 41 39 35 33 31 30 27
8. 9. 10. Cai 1. 2. 3. 4. 5. 6. 7. 8. 9. Cai 1.	Dan Faison (1982-85) Mario Lovett (1996-01) Teer Free Throws Bo Clark (1975-77, 78-80) Ken Leeks (1988-92) Mike Clark (1969-73) Keith Clanton (2009-13) Marcus Jordan (2009-12) Isaiah Sykes (2010-14) A.J. Davis (2015-18) Jermaine Taylor (2005-09) Paul Reed (1999-02) B.J. Taylor (2014-present) Teer Points Bo Clark (1975-77, 78-80)	62 60 45 41 41 39 35 33 31 27 26
8. 9. 10. 1. 2. 3. 4. 5. 6. 7. 8. 9. 10. Cai	Dan Faison (1982-85) Mario Lovett (1996-01) Teer Free Throws Bo Clark (1975-77, 78-80) Ken Leeks (1988-92) Mike Clark (1969-73) Keith Clanton (2009-13) Marcus Jordan (2009-12) Isaiah Sykes (2010-14) A.J. Davis (2015-18) Jermaine Taylor (2005-09) Paul Reed (1999-02) B.J. Taylor (2014-present) Teer Points Bo Clark (1975-77, 78-80) Mike Clark (1969-73)	62 60 45 41 41 39 35 33 31 30 27 26
8. 9. 10. 1. 2. 3. 4. 5. 6. 7. 8. 9. 10. Cai	Dan Faison (1982-85) Mario Lovett (1996-01) Geer Free Throws Bo Clark (1975-77, 78-80) Ken Leeks (1988-92) Mike Clark (1969-73) Keith Clanton (2009-13) Marcus Jordan (2009-12) Isaiah Sykes (2010-14) A.J. Davis (2015-18) Jermaine Taylor (2005-09) Paul Reed (1999-02) B.J. Taylor (2014-present) Geer Points Bo Clark (1975-77, 78-80) Mike Clark (1969-73) Jermaine Taylor (2005-09)	62 60 45 41 41 39 35 33 31 30 27 26
8. 9. 10. Cai 1. 2. 3. 4. 5. 6. 7. 8. 9. Cai 1. 2. 3. 4.	Dan Faison (1982-85) Mario Lovett (1996-01) Teer Free Throws Bo Clark (1975-77, 78-80) Ken Leeks (1988-92) Mike Clark (1969-73) Keith Clanton (2009-13) Marcus Jordan (2009-12) Isaiah Sykes (2010-14) A.J. Davis (2015-18) Jermaine Taylor (2005-09) Paul Reed (1999-02) B.J. Taylor (2014-present) Teer Points Bo Clark (1975-77, 78-80) Mike Clark (1969-73) Jermaine Taylor (2005-09) Jerny Prather (1974-78)	62 60 45 41 41 39 35 33 31 30 27 26 2,86 2,08 1,97
8. 9. 10. 1. 2. 3. 4. 5. 6. 7. 2. 3. 4. 2. 3. 4. 5. 5. 5. 5. 5. 7. 7. 8. 9. 10. 10. 10. 10. 10. 10. 10. 10. 10. 10	Dan Faison (1982-85) Mario Lovett (1996-01) Teer Free Throws Bo Clark (1975-77, 78-80) Ken Leeks (1988-92) Mike Clark (1969-73) Keith Clanton (2009-13) Marcus Jordan (2009-12) Isaiah Sykes (2010-14) A.J. Davis (2015-18) Jermaine Taylor (2005-09) Paul Reed (1999-02) B.J. Taylor (2014-present) Teer Points Bo Clark (1975-77, 78-80) Mike Clark (1969-73) Jermaine Taylor (2005-09) Jerry Prather (1974-78) Ken Leeks (1988-92)	622 60 60 45 41 41 39 35 33 31 30 27 26 2,86 2,08 1,97 1,77
8. 9. 10. 1. 2. 3. 4. 5. 6. 1. 2. 3. 4. 5. 6. 6. 6. 6.	Dan Faison (1982-85) Mario Lovett (1996-01) Teer Free Throws Bo Clark (1975-77, 78-80) Ken Leeks (1988-92) Mike Clark (1969-73) Keith Clanton (2009-13) Marcus Jordan (2009-12) Isaiah Sykes (2010-14) A.J. Davis (2015-18) Jermaine Taylor (2005-09) Paul Reed (1999-02) B.J. Taylor (2014-present) Teer Points Bo Clark (1975-77, 78-80) Mike Clark (1969-73) Jermaine Taylor (2005-09) Jerry Prather (1974-78) Ken Leeks (1988-92) Keith Clanton (2009-13)	62 60 45 41 41 39 35 33 31 30 27 26 2,86 2,08 1,97 1,77
8. 9. 10. Cai 1. 2. 3. 4. 5. 6. 7. 8. 9. 10. Cai 1. 2. 3. 4. 5. 6. 7.	Dan Faison (1982-85) Mario Lovett (1996-01) Teer Free Throws Bo Clark (1975-77, 78-80) Ken Leeks (1988-92) Mike Clark (1969-73) Keith Clanton (2009-13) Marcus Jordan (2009-12) Isaiah Sykes (2010-14) A.J. Davis (2015-18) Jermaine Taylor (2005-09) Paul Reed (1999-02) B.J. Taylor (2014-present) Teer Points Bo Clark (1975-77, 78-80) Mike Clark (1969-73) Jermaine Taylor (2005-09) Jerry Prather (1974-78) Ken Leeks (1988-92) Keith Clanton (2009-13) Isaiah Sykes (2010-14)	63 62 60 45 41 41 39 35 33 31 30 27 26 2,86 2,08 1,97 1,77 1,76 1,71
8. 9. 10. Cai 1. 2. 3. 4. 5. 6. 7. 2. 3. 4. 5. 6. 7. 8. 9. 10. 7. 8. 9. 10. 7. 8. 8. 9. 10. 10. 10. 10. 10. 10. 10. 10. 10. 10	Dan Faison (1982-85) Mario Lovett (1996-01) Teer Free Throws Bo Clark (1975-77, 78-80) Ken Leeks (1988-92) Mike Clark (1969-73) Keith Clanton (2009-13) Marcus Jordan (2009-12) Isaiah Sykes (2010-14) A.J. Davis (2015-18) Jermaine Taylor (2005-09) Paul Reed (1999-02) B.J. Taylor (2014-present) Teer Points Bo Clark (1975-77, 78-80) Mike Clark (1969-73) Jermaine Taylor (2005-09) Jerry Prather (1974-78) Ken Leeks (1988-92) Keith Clanton (2009-13) Isaiah Sykes (2010-14) Darryl Davis (1991-95)	62 60 45 41 41 39 35 33 31 30 27 26 2,86 2,08 1,97 1,77 1,76 1,71 1,54
8. 9. 10. Cai 1. 2. 3. 4. 5. 6. 7. 8. 9. 10. Cai 1. 2. 3. 4. 5. 6. 7.	Dan Faison (1982-85) Mario Lovett (1996-01) Teer Free Throws Bo Clark (1975-77, 78-80) Ken Leeks (1988-92) Mike Clark (1969-73) Keith Clanton (2009-13) Marcus Jordan (2009-12) Isaiah Sykes (2010-14) A.J. Davis (2015-18) Jermaine Taylor (2005-09) Paul Reed (1999-02) B.J. Taylor (2014-present) Teer Points Bo Clark (1975-77, 78-80) Mike Clark (1969-73) Jermaine Taylor (2005-09) Jerry Prather (1974-78) Ken Leeks (1988-92) Keith Clanton (2009-13) Isaiah Sykes (2010-14) Darryl Davis (1991-95) D'Quarius Stewart (1996-00)	62 60 45 41 41 39 35 33 31 30 27 26 2,86 2,08 1,97 1,77 1,76 1,71

<u>.</u>	1.6 5110.10	
	gle-Season Field Goal Percentage in. 100 attempts)	
1.	Tacko Fall (2017-18)	.767 (79-103)
2.	Tacko Fall (2015-16)	.750 (96-128)
3.	Tacko Fall (2016-17)	.715 (168-235)
4.	Davin Granberry (1997-98)	.672 (88-131)
5.	Willie Edison (1981-82)	.668 (195-292)
6. 7.	Larry Gowins (1982-83) Staphon Blair (2014-15)	.618 (94-154) .609 (95-156)
8.	Tyrone Sparrow (1976-77)	.603 (135-224)
9.	Gerald Jones (1979-80)	.597 (225-337)
10.	Justin McBride (2015-16)	.595 (72-121)
cin	glo Soason Eroo Throug	
1.	gle-Season Free Throws Marcus Jordan (2010-11)	165
2.	Mike Clark (1970-71)	158
3.	Bo Clark (1976-77)	144
4.	Jermaine Taylor (2008-09)	138
5.	Mike Clark (1971-72)	134
6.	Ray Abellard (2002-03)	130
7.	Bo Clark (1979-80)	129
8.	B.J. Taylor (2016-17)	126
10.	Cleveland Jackson (1978-79) Willie Edison (1981-82)	126 124
10.	Willie Edisoli (1901-02)	124
Sin	gle-Season Free Throw Attempts	
1.	Mike Clark (1970-71)	225
2.	Marcus Jordan (2010-11)	213
3.	Isaiah Sykes (2013-14)	198
4.	Isaiah Sykes (2012-13)	188
5.	Ken Leeks (1991-92)	186
6.	Mike Clark (1971-72)	185
<u>7.</u> 8.	Keith Clanton (2012-13) Keith Clanton (2010-11)	<u>177</u> 176
9.	B.J. Taylor (2016-17)	175
10.	Bo Clark (1976-77)	172
٠.	1.6	
	gle-Season Rebounds	264
1. 2.	Ed Fluitt (1971-72) Tacko Fall (2016-17)	364 343
3.	Ruben Cotton (1979-80)	320
4.	Dean Rossin (1980-81)	299
5.	Ken Leeks (1990-91)	268
6.	Keith Clanton (2011-12)	266
7.	Keith Clanton (2012-13)	263
8.	Wil Nix (1978-79)	258
9.	Keith Clanton (2010-11)	254
<u>10.</u>	Lee Riley (1976-77)	251
Sin	gle-Season Rebound Average	
1.	Ed Fluitt (1971-72)	14.0
2.	Ruben Cotton (1979-80)	11.0
3.	Dean Rossin (1980-81)	10.7
4	Ken Leeks (1990-91)	9.9
_	Wil Nix (1978-79)	9.9
6.	Tacko Fall (2016-17)	9.5
7.	Ed Smith (1973-74)	9.3
8.	Ken Leeks (1989-90)	9.0 8.9
9.	Paul Reed (2001-02) Willy Belotte (1973-74)	8.9
		3.5
	gle-Season Blocks	
1.	Tacko Fall (2016-17)	94
2.	John Friday (1986-87)	74
3. 4.	Tacko Fall (2015-16) Keith Clanton (2012-13)	70 63
4. 5.	Keith Clanton (2012-13)	60
6.	Keith Clanton (2011-12)	59
<u>. </u>	Tom Herzog (2010-11)	59
_	Isaac McKinnon (1983-84)	59
9.	Paul Reed (2000-01)	56
10.	Anthony Williams (2004-05)	53
_	•	

Sin	gle-Game Field Goal	Percentage	
(m	in. 10 attempts)	ŭ	
1.	Tacko Fall	1.000 (1	LO-10)
		vs. Villanova (11/2	0/16)
	Eddie Rhodes	1.000 (1	LO-10)
		vs. Florida International (12/	(4/80)
	Jerry Prather	1.000 (1	LO-10)
		vs. Dickinson (1/1	.0/76)
4.	Keith Clanton	.933 (1	L4-15)
		vs. Bethune-Cookman (12/1	2/12)
5.	Tacko Fall	.917 (1	L1-12)
		vs. Miami-Ohio (12/1	.8/16)
6.	Tacko Fall	.917 (1	l1-12)
		at Stetson (12/	2/15)
7.	Tacko Fall	.909 (1	LO-11)
		vs. Bethune-Cookman (12/2	1/16)
	Pat Crocklin	.909 (1	LO-11)
_		vs. Mercer (2/2	
9.	A.J. Davis		(9-10)
		at Memphis (2/1	
	Keith Clanton		(9-10)
		vs. Alabama State (11/1	
	Josh Peppers		(9-10)
		at East Carolina (2,	
	Anthony Williams		(9-10)
_		vs. Campbell (12/1	
	Ken Leeks		(9-10)
_		vs. UW-Milwaukee (12/1	.5/90)
	gle-Game Free Throv		
1.		edger Evers (12/18/75)	15
2.		Sam Houston St. (1/3/09)	14
_		orgia State (1/20/96)	14
_	Victor Saxton vs. M		14
_	Mike Clark vs. Gree		14
6.	B.J. Taylor at Mem		13
	Lavell Payne at Hou	ston (1/24/07)	13

Sing	gle-Game Free Throws	
1.	Bennie Shaw vs. Medger Evers (12/18/75)	15
2.	Jermaine Taylor vs. Sam Houston St. (1/3/09)	14
	Stacey Castle vs. Georgia State (1/20/96)	14
	Victor Saxton vs. Mercer (2/15/93)	14
	Mike Clark vs. Greensboro (12/19/70)	14
6.	B.J. Taylor at Memphis (1/17/15)	13
	Lavell Payne at Houston (1/24/07)	13
	Brad Traina vs. Stetson (2/14/98)	13
	Fred Crawford vs. FIU (2/12/88)	13
10.	A.J. Davis at USF (1/20/16)	12
	Isaiah Sykes at Rutgers (1/15/14)	12
	Jermaine Taylor vs. Rice (2/25/09)	12
	Ray Abellard vs. Chicago State (12/18/02)	12
	Ochiel Swaby vs. Samford (2/5/94)	12
	Ken Leeks vs. Florida A&M (1/11/90)	12
	Bennie Shaw vs. Rio Grande (12/16/75)	12

Sin	gle-Game Blocks	
1.	Tom Herzog vs. Bethune-Cookman (12/11/10)	8
	Keith Clanton vs. SE Louisiana (12/4/10)	8
	Tony Davis at USF (12/1/07)	8
4.	Staphon Blair vs. USC Upstate (11/23/14)	7
	Keith Clanton vs. Southern Miss (2/6/13)	7
	John Friday vs. Delaware State (1/10/87)	7
	John Friday vs. Western Illinois (1/5/87)	7
8.	Tacko Fall vs. TCU (3/28/17)	6
	Tacko Fall vs. Florida Atlantic (12/12/15)	6
	Keith Clanton vs. Saint Thomas (11/12/11)	6
	Anthony Williams vs. South Dakota St. (2/21/05)	6
	Paul Reed vs. Stetson (1/2/02)	6
	Dean Rossin vs. Florida Southern (2/9/80)	6

NATIONAL POLLS

Associated Press Poll

USA Today Coaches Poll

WEEK-BY-WEEK

Rk	Team	Record	Points	Rk	Team	Record	Points
1	Kansas (37)	0-0	1,581	1	Kansas (14)	0-0	771
2	Kentucky (19)	0-0	1,529	2	Kentucky (12)	0-0	761
3	Gonzaga (1)	0-0	1,461	3	Duke (4)	0-0	743
4	Duke (4)	0-0	1,452	4	Gonzaga (1)	0-0	699
5	Virginia (2)	0-0	1,286	5	Virginia (1)	0-0	656
6	Tennessee (1)	0-0	1,268	6	Tennessee	0-0	613
7	Nevada	0-0	1,230	7	North Carolina	0-0	610
8	North Carolina	0-0	1,221	8	Villanova	0-0	543
9	Villanova (1)	0-0	1,085	9	Nevada	0-0	521
10	Michigan St	0-0	1,024	10	Michigan St	0-0	486
11	Auburn	0-0	974	11	Kansas St	0-0	469
12	Kansas St	0-0	922	12	Auburn	0-0	432
13	West Virginia	0-0	678	13	West Virginia	0-0	343
14	Oregon	0-0	638	14	Syracuse	0-0	297
15	Virginia Tech	0-0	630	15	Florida St	0-0	287
16	Syracuse	0-0	620	16	Oregon	0-0	280
17	Florida St	0-0	530	17	Virginia Tech	0-0	272
18	Mississippi St	0-0	451	18	Michigan	0-0	265
19	Michigan	0-0	437	19	Mississippi St	0-0	213
20	TCU	0-0	311	20	UCLA	0-0	202
21	UCLA	0-0	297	21	TCU	0-0	153
22	Clemson	0-0	268	22	Purdue	0-0	107
23	LSU	0-0	187	23	Clemson	0-0	106
24	Purdue	0-0	170	24	Washington	0-0	75
25	Washington	0-0	165	25	Nebraska	0-0	67

Week	AP	Coaches	RPI
Preseason	RV (15)	RV (5)	
Week 2			
Week 3			
Week 4			
Week 5			
Week 6			
Week 7			
Week 8			
Week 9			
Week 10			
Week 11			
Week 12			
Week 13			
Week 14			
Week 15			
Week 16			
Week 17			
Week 18			

Others receiving votes: Loyola (Chi) 162, Marquette 124, Indiana 98, Florida 71, Nebraska 35, Maryland 28, Wisconsin 24, Notre Dame 22, Cincinnati 21, Alabama 15, UCF 15, Buffalo 14, Arizona 14, Louisville 11, Miami 10, San Diego St 9, USC 6, Butler 6, Texas Tech 6, Texas 5, Arizona St 3, St. John's 3, Providence 2, Xavier 2, Missouri 1, NC State 1, Marshall 1, Davidson 1

Others receiving votes: LSU 65, Loyola (Chi) 61, Florida 52, Indiana 34, Marquette 34, NC State 30, Cincinnati 30, Alabama 28, Maryland 26, Louisville 10, Providence 10, Buffalo 7, USC 6, Arizona 5, Butler 5, UCF 5, Wisconsin 4, Notre Dame 4, Texas 4, Missouri 3, Baylor 2, Miami 2, St. John's 1, Vanderbilt 1

MISCELLANEOUS STATS

Points in Paint Pts Off TOs 2nd Chance Pts **Fast Break Pts** Opp. W/L UCF Opp Diff UCF Opp Diff UCF Opp Diff UCF Opp Diff Date N6 Rider N11 FAU N15 vs. Fullerton N16 vs. TBA N18 vs. TBA N24 NKU N29 Alabama D2 at Missouri Grambling D11 Ga. Southern D16 Stetson Illinois State D21 J2 Temple at UConn J13 at Wichita State J16 J19 Tulsa J23 at Tulane J27 at Memphis J31 UConn Houston F10 at SMU F13 S. Florida F16 Memphis F21 at Cincinnati F27 at S. Florida M2 at Houston M7 Cincinnati M9 at Temple

DUNK COUNTER

Player	Dunks
Terrell Allen	
Frank Bertz	
Chad Brown	
Aubrey Dawkins	
Ceasar DeJesus	
Myles Douglas	
Tacko Fall	
Dre Fuller Jr.	
Dayon Griffin	
Chance McSpadder	n
Collin Smith	
BJ Taylor	

OHNNYDAWKINS — head coach | third season



Johnny Dawkins was named UCF's seventh head men's basketball coach on Mar. 23, 2016 and has had immediate success in his first two seasons with the Knights.

Dawkins took over a 12-18 squad that hadn't finished above .500 since 2012-13 and led the Knights to a 24-12 record in his first season at the helm, the sixth best turnaround in the nation. With just seven scholarship players due to transfers and injuries, the Knights earned the fourth seed – their highest ever - in the American Athletic Conference Tournament, eventually falling to league champion

SMU in the semifinals.

A season full of firsts, UCF hosted its first NIT game in 2016-17, defeating Colorado for the program's first ever win in an NIT or NCAA Tournament game. The Knights went on to defeat top seeded Illinois State on the road, before coming home to the first ever sell-out crowd at CFE Arena and winning 68-58 over Illinois to earn a spot in the NIT Final Four.

Under Dawkins' leadership, UCF led all of NCAA Division I in defensive field goal percentage in 2016-17, holding opponents to just 36.5 percent from the floor. The Knights were also sixth in the nation, allowing only 61.2 points per game, and gave up 45 or less points in four games over the course of the year.

Dawkins was named a finalist for both the Jim Phelan and Ben Jobe National Coach of the Year awards his first season at UCF, but he also guided a number of his players to accomplishments along the way.

2016-17 Individual Honors

- Tacko Fall was named The American Defensive Player of the Year, Lefty Driesell Defensive All-America, and finalist for Kareem Abdul-Jabbar Award
- B.J. Taylor earned Second Team All-Conference honors from The American after leading UCF with 17.4 points per game
- Matt Williams set new UCF records for three-pointers in a career, in a season and in a game, before signing a professional contract with the Miami Heat

In year two at the helm, Dawkins had to deal with significant injuries to his three best players. His son, Aubrey Dawkins, missed the entire season with a shoulder injury, B.J. Taylor missed the first half of the season, and Tacko Fall missed the second half of the year. Taylor and Fall only played one game together.

Through the injuries, Dawkins led the Knights to a 19-13 record, second only to his first season record in the last five years of UCF Basketball.

The team also had a number of firsts in year two under Dawkins.

Firsts in 2017-18

- First win over UConn at home and first since joining The American
- First win over SMU since joining The American
- First win over Memphis on the road
- First win over a ranked opponent in a true road game, defeating No. 24 Alabama

And the defense was as good as ever in Dawkins' second year coaching the Black and Gold.

Defensive Accomplishments in 2017-18

- Held three opponents under 40 points o Before the season, UCF had only held two opponents to less than 40 points in 33-year Division I history
- Set new school record, holding SMU to 37 points
- Ranked third in the nation, holding opponents to 61.7 points per game
- Ranked 10th in the nation, holding opponents to 40.1 percent from the field

COACHING EXPERIENCE

2016-present	UCF	Head Coach
2008-16	Stanford	Head Coach
2000-08	Duke	Associate Head Coach
2006-08	USA Basketball	Player Personnel
1998-99	Duke	Assistant Coach
1770-77	DORC	Assistant Coaci

NBA EXPERIENCE

1994-95	Detroit Pistons
1989-94	Philadelphia 76ers
1986-89	San Antonio Spurs
1986	Drafted, Spurs - 10th Overall

In two years, Johnny Dawkins has led UCF to new heights on the basketball court, but he has done an even better job with his players in the classroom. With Dawkins at the helm, the Knights men's basketball program recorded an average semester team GPA over 3.0 for the first time in recorded history. They then did it again, setting a new program record with an average semester GPA of 3.03 this spring.

STANFORD STINT

Stanford put together four 20-win seasons in Dawkins' tenure as head coach. He is only the second coach in Stanford history with at least four 20-win seasons. Stanford's success on the court came against some of the toughest schedules in the nation. During the 2015-16 season, the Cardinal faced the sixth-most difficult slate in the country. A nation-leading 17 of Stanford's 30 games came against RPI Top 50 squads. Stanford's strength of schedule was rated in the top 50 each of the past four seasons, including two in the top 20, with an average rank of 27.75.

The Cardinal basketball program also excelled in the classroom during Dawkins' tenure, earning at least three Pac-12 All-Academic selections for five consecutive seasons and producing back-to-back Pac-12 Scholar-Athlete of the Year recipients (2014, 2015). Stanford also received annual national academic recognition, with three players earning National Association of Basketball Coaches (NABC) Honors Court status in 2015. The Cardinal was one of 20 NCAA Division I teams to earn an NABC Team Academic Excellence Award last season.

In 2012, Dawkins mentored Chasson Randle to become the consummate student-athlete. Randle finished that season as Stanford's all-time leading scorer and earned the program's first Academic All-America First Team selection since 2006. Under Dawkins, Stanford recorded back-to-back perfect Academic Progress Rate scores of 1000 in both the 2012-13 and 2013-14 reports, the two most recent to be released by the NCAA.

Player development was also markedly improved at Stanford under Dawkins' tutelage. Four Cardinal players were selected in the NBA Draft following their collegiate careers.

LEARNING FROM A LEGEND

The Washington, D.C. native coached for 10 years under the legendary Mike Krzyzewski at Duke. During Dawkins' decade as a coach at Duke, the Blue Devils won a national championship (2001), tallied six ACC regular season championships, recorded seven ACC Tournament titles and posted a 330-60 record. In four consecutive seasons from 1999-2002, Duke finished the regular season ranked No. 1 in both national polls, a first in college basketball history. Duke reached a No. 1 national ranking in seven of the 10 seasons with Dawkins on the coaching staff.

While at Duke, he also served as the Player Personnel Director for the USA Basketball Senior National Team from 2006-08.

GAME 1 • UCF VS. RIDER



DECORATED DUKIE

Following a prolific high school career at Mackin Catholic in Washington, D.C., Dawkins made his way to Duke, where he would become one of the most decorated players to step foot in Durham, North Carolina.

He played for the Blue Devils from 1983-86, earning Consensus All-America honors twice (1985, 1986). Dawkins was also voted as the 1986 Naismith National Player of the Year and named a Freshman All-American in 1983. During his collegiate career, he helped lead Duke to three NCAA Tournament berths, including an NCAA National Championship Game appearance in 1986. He was listed as an All-ACC honoree in all four seasons as a Blue Devil.

Dawkins finished his career as the school's all-time leading scorer and held that honor until 2006 when J.J. Redick surpassed his mark of 2,556 points. He recorded double-figure point totals in 129-of-133 collegiate games. Dawkins led the Blue Devils in scoring all four years, recording the fourth-highest season point total in school history with 809 in 1986. Dawkins remains Duke's career record-holder in field goals (1,026) and field goals attempted (2,019) while also owning the school's best single-season mark for field goals (331) during the 1986 campaign.

Dawkins was inducted into the Duke Sports Hall of Fame in September 1996. His jersey number 24 was retired by the school.

PROFESSIONAL EXPERIENCE

A 1986 first-round draft pick (10th overall) by San Antonio, Dawkins saw action in nine NBA seasons with the Spurs, Philadelphia 76ers and Detroit Pistons. He averaged 11.1 points and 5.5 assists over 541 career NBA games.

GIVING BACK TO THE GAME

Dawkins has served as a member of the National Association of Basketball Coaches Board of Directors since 2012. He also currently serves on the NCAA Division I Men's Basketball Ethics Coalition, an independent committee of current and former coaches, charged with promoting ethical conduct through leadership, education and mentoring opportunities, while identifying key issues challenging the coaching community.

COACHING RECORD

Year	School	Record	Pct
2008-09	Stanford	20-14	.588
2009-10	Stanford	14-18	.438
2010-11	Stanford	15-16	.484
2011-12	Stanford	26-11	.703
2012-13	Stanford	19-15	.559
2013-14	Stanford	23-13	.639
2014-15	Stanford	24-13	.649
2015-16	Stanford	15-15	.500
2016-17	UCF	24-12	.667
2017-18	UCF	19-13	.594
Total	10 Seasons	199-140	.587

COACHING HIGHLIGHTS

2008-09	CBI Semifinals
2011-12	NIT Champions
2012-13	NIT Second Round
2013-14	NCAA Sweet 16
2014-15	NIT Champions
2015-16	NIT Semifinals
	Finalist for Jim Phelan National Coach of the Year
	Finalist for Ben Jobe National Coach of the Year

COLLEGIATE CAREER

1982-86	Duke University
1985-86	Naismith National Player of the Year
	Consensus First Team All-America
	First Team All-ACC
	NCAA East Regional MVP
	ACC Tournament MVP
	Duke Team MVP
	Duke Co-Captain
1984-85	Consensus First Team All-America
_	First Team All-ACC
	Duke Team MVP
1983-84	Second Team All-ACC
	Duke Team MVP
1982-83	Freshman All-America
	Second Team All-ACC
	Duke Team MVP

THE DAWKINS FILE

Hometown	Washington, D.C.
High School	Mackin Catholic
College	Duke, 1986

BJTAYLOR

6-2 | 195 | r-senior | quard orlando, fla. | boone hs



2017-18 HIGHS

Points	26	at Tulsa (2/21/18)
Rebounds	6	Tulane (3/4/18)
Assists	6	USF (2/14/18)
Steals	2	Tulane (3/4/18)
Blocks		
FG made	8	3x, last #11 Wichita St. (3/1/18)
FG attempts	21	#11 Wichita St. (3/1/18)
3FG made	4	at Tulsa (2/21/18)
3FG attempts	8	#11 Wichita St. (3/1/18)
FT made .	10	at USF (1/20/18)
FT attempts	12	Tulane (3/4/18)

CAREER HIGHS

Points	33	Tulane (1/14/15)
Rebounds	9	Stetson (11/16/14)
Assists	10	vs. Miss State (11/17/16)
Steals	4	Seattle (11/26/16)
Blocks	1	3x, last USF (1/17/17)
FG made	11	Tulane (1/14/15)
FG attempts	21	#11 Wichita St. (3/1/18)
3FG made	6	USC Upstate (11/23/14)
3FG attempts	10	Memphis (2/22/15)
FT made	13	at Memphis (1/17/15)
FT attempts	15	at Memphis (1/17/15)

MISCELLANEOUS GAME STATS

Led team in scoring	34
Led team in rebounds	1
Led team in assists	36
Double Figure Points	56
Double Figure Rebounds	
Double-Doubles	1
20-Point Games	20
30-Point Games	1
3+ Three Pointers	18
5+ Assists	16
3+ Steals	3
3+ Blocks	

KNIGHT NOTES

2018-19

- Scored 13 points and had six assists in 23 minutes of exhibition vs. Flagler
- Named Preseason Player of the Year in The American
- Also named Preseason First Team All-Conference by the league's coaches
- · Additionally, named Preseason First Team All-Conference by FanRag Sports, NCAA.com, Blue Ribbon Yearbook, NBC Sports
- NCAA.com named Taylor the #5 best senior heading into 2018-19 season 2017-18
- Became the 19th member of UCF's 1,000-Point Club and now has 1,092 points in his three seasons on the court.
- He is the third fastest to 1,000 points in UCF's Division I era.
- With 269 career free throws made, he's now 10th in UCF history.
- Named Preseason First Team All-Conference by The American.
- Injured during first game of the season and missed 16 straight games with foot injury.
- Had seven 20-point performances in final 14 games of the season.
- Led UCF with 15.9 points per game and would have ranked fifth in The American if qualified due to games played.
- One of three Knights in the last 20 years to score 15+ ppg in back-to-back seasons.
- Also led the Knights with 3.2 assists per game.
- Knocked down 26 threes, shooting a team and career high 38.8 percent from long distance.

2016-17

- Earned Second Team All-Conference honors from The American.
- Led the Knights and ranked fourth in The American with 17.4 ppg.
- Also led the team and ranked 10th in the league with 3.5 assists per game.

GAME-BY-GAME

				Tot	al	3-Pc	oint -	F-Th	row	۱ ۱	Rebo	und	s							
Opponent	Date	gs	min	fg-fga	fg%	3fg-fga	3fg%	ft-fta	ft%	off	def	tot	avg	pf	а	to	blk	stl	pts	avg
MERCER	11/10/17	*	26	3-7	.429	2-4	.500	4-7	.571	0	1	1	1.0	2	4	2	0	1	12	12.0
CINCINNATI	01/16/18		21	3-7	.429	0-0	.000	0-2	.000	0	1	1	1.0	1	1	1	0	0	6	9.0
at South Florida	01/20/18		31	6-16	.375	3-6	.500	10-11	.909	0	2	2	1.3	2	5	0	0	1	25	14.3
at Wichita State	01/25/18	*	33	4-15	.267	1-3	.333	3-4	.750	0	1	1	1.3	3	5	1	0	0	12	13.8
CONNECTICUT	01/31/18	*	28	7-10	.700	1-2	.500	5-10	.500	0	1	1	1.2	1	2	1	0	1	20	15.0
HOUSTON	02/03/18	*	30	6-12	.500	1-2	.500	2-2	1.000	0	1	1	1.2	2	4	4	0	0	15	15.0
at Cincinnati	02/06/18	*	12	0-5	.000	0-2	.000	0-0	.000	0	0	0	1.0	0	0	1	0	0	0	12.9
at Memphis	02/11/18	*	36	7-18	.389	3-7	.429	5-7	.714	0	2	2	1.1	0	4	3	0	0	22	14.0
SOUTH FLORIDA	02/14/18	*	36	8-15	.533	1-5	.200	4-4	1.000	0	2	2	1.2	0	6	1	0	0	21	14.8
SOUTHERN METHODIST	02/17/18	*	27	1-6	.167	0-2	.000	5-6	.833	0	3	3	1.4	0	2	4	0	0	7	14.0
at Tulsa	02/21/18	*	38	8-19	.421	4-7	.571	6-8	.750	1	2	3	1.6	1	4	2	0	1	26	15.1
at Temple	02/25/18	*	31	1-7	.143	1-3	.333	6-10	.600	0	2	2	1.6	0	0	1	0	1	9	14.6
WICHITA STATE	03/01/18	*	42	8-21	.381	3-8	.375	4-6	.667	0	2	2	1.6	2	5	2	0	0	23	15.2
TULANE	03/04/18	*	37	5-13	.385	1-3	.333	8-12	.667	0	6	6	1.9	1	3	3	0	2	19	15.5
vs East Carolina	03/08/18	*	32	6-14	.429	2-7	.286	3-8	.375	1	2	3	2.0	2	4	0	0	0	17	15.6
at Houston	03/09/18	*	34	7-16	.438	3-6	.500	3-4	.750	1	1	2	2.0	3	2	2	0	1	20	15.9
Totals		14	494	80-201	.398	26-67	.388	68-101	.673	3	29	32	2.0	20	51	28	0	8	254	15.9

Games played: 16 Minutes per Game: 30.9 Points per Game: 15.9 FG Percent: 39.8 3FG Percent: 38.8 FT Percent: 67.3

Rebounds Per Game: 2.0 Assists Per Game: 3.2 Turnovers Per Game: 1.8 Assist/Turnover Ratio: 1.8 Steals Per Game: 0.5 Blocks Per Game: 0.0

			Minute	'S	Totals	s		3-Po	int		Free	Throw.	s	Reb	ounds									Scoring	g
Year	GP	GS	Min	Avg	FG	FGA	Pct	FG	FGA	Pct	FT	FTA	Pct	Off	Def	Tot	Avg	PF	FO	Ast	T/O	Blk	Stl	Pts	Avg
2014-15	26	26	855	32.9	107	286	.374	45	129	.349	75	106	.708	10	67	77	3.0	38	0	65	32	2	24	334	12.8
2016-17	29	28	1057	36.4	165	399	.414	48	141	.340	126	175	.720	11	105	116	4.0	60	1	101	64	1	32	504	17.4
2017-18	16	14	495	30.9	80	201	.398	26	67	.388	68	101	.673	3	29	32	2.0	20	0	51	28	0	8	254	15.9
Total	71	68	2,407	33.9	352	886	.397	119	337	.353	269	382	.704	24	201	225	3.2	118	1	217	124	3	64	1,092	15.4

TERRELLALLEN

6-3 | 185 | r-junior | guard upper marlboro, md. | dematha catholic



KNIGHT NOTES

2017-18

- Played in all 32 games, starting 22 in first season on the court with the Knights.
- Led the Knights with 88 assists and 43 steals.
- Finished 10th in the The American with 1.3 steals per game.
- Recorded multiple assists in 23 of 32 games.
- Averaged 5.5 points and 3.0 rebounds in 30.0 minutes per game.
- Named to American Athletic Conference Honor Roll once.
- ECU (3/8): Recorded a season high and tied a career best with five steals in the First Round win.
- Tulane (3/4): Had three steals, including one in the final moments to seal the victory.
- UConn (1/10): Scored 12 points on 4-of-7 shooting.
- ECU (12/31): Grabbed a season high six rebounds.
- Stetson (12/19): Dished out a career high nine assists.
- Southern (12/9): Had eight points, six assists, four rebounds and two steals.
- Alabama (12/3): Led UCF to win with 16 points, eight assists and four steals.
- Missouri (11/30): Scored nine points and had four rebounds.
- Gardner-Webb (11/15): Scored 12 points on perfect 4-for-4 shooting, with three assists and three steals in first start with the Knights.
- Mercer (11/10): Scored six points, had three rebounds and three steals in debut as a Knight.

2017-18 HIGHS

Points	16	at #24 Alabama (12/3/17)
Rebounds	6	4x, last UConn (1/31/18)
Assists	9	at Stetson (12/19/17)
Steals	5	vs. ECU (3/8/18)
Blocks		
FG made	6	at #24 Alabama (12/3/17)
FG attempts	11	2x, last at SMU (12/27/17)
3FG made	2	at UConn (1/10/18)
3FG attempts	3	2x, last #11 Cincinnati (1/16/18)
FT made	6	2x, last SELA (12/12/17)
FT attempts	7	2x, last SELA (12/12/17)

CAREER HIGHS

Points	20	at William & Mary (2/20/16)
Rebounds	8	at Hofstra (1/14/16)
Assists	9	at Stetson (12/19/17)
Steals	5	2x, last vs. ECU (3/8/18)
Blocks	1	4x, last vs. Hofstra (3/5/16)
FG made	8	Elon (2/18/16)
FG attempts	13	3x, last at JMU (1/21/16)
3FG made	2	4x, last at UConn (1/10/18)
3FG attempts	5	3x, last vs. Hofstra (3/5/16)
FT made	10	Delaware (2/25/16)
FT attempts	15	High Point (11/18/15)

MISCELLANEOUS GAME STATS

Led team in scoring	8
Led team in rebounds	2
Led team in assists	29
Double Figure Points	18
Double Figure Rebounds	
Double-Doubles	
20-Point Games	1
30-Point Games	
3+ Three Pointers	
5+ Assists	15
3+ Steals	14
3+ Blocks	

GAME-BY-GAME

				To	tal	3-Pc	oint	F-Thi	row	-	Rebo	und	s							
Opponent	Date	gs	min	fg-fga	fg%	3fg-fga	3fg%	ft-fta	ft%	off	def	tot	avg	pf	а	to	blk	stl	pts	avg
MERCER	11/10/17		21	0-0	.000	0-0	.000	6-6	1.000	0	3	3	3.0	3	1	0	0	3	6	6.0
GARDNER-WEBB	11/15/17	*	37	4-4	1.000	1-1	1.000	3-7	.429	0	4	4	3.5	2	3	2	0	3	12	9.0
WILLIAM & MARY	11/18/17	*	6	1-1	1.000	0-0	.000	0-0	.000	0	2	2	3.0	1	1	0	0	0	2	6.7
vs Nebraska	11/23/17	*	24	3-6	.500	0-0	.000	1-4	.250	0	2	2	2.8	4	2	2	0	0	7	6.8
vs West Virginia University	11/24/17	*	32	0-4	.000	0-2	.000	2-2	1.000	0	2	2	2.6	3	3	3	0	2	2	5.8
vs Saint John's (NY)	11/26/17	*	38	1-2	.500	0-1	.000	0-0	.000	0	2	2	2.5	3	2	2	0	1	2	5.2
MISSOURI	11/30/17	*	38	3-11	.273	1-3	.333	2-3	.667	3	1	4	2.7	3	2	3	0	0	9	5.7
at Alabama	12/03/17	*	40	6-10	.600	1-2	.500	3-4	.750	1	4	5	3.0	3	8	5	0	4	16	7.0
SOUTHERN UNIVERSITY	12/09/17	*	36	3-9	.333	0-2	.000	2-2	1.000	1	3	4	3.1	0	6	2	0	2	8	7.1
SOUTHEASTERN LOUISIAN	12/12/17	*	37	3-6	.500	0-1	.000	6-7	.857	0	3	3	3.1	3	2	4	0	2	12	7.6
at Stetson	12/19/17	*	30	3-5	.600	0-0	.000	0-0	.000	0	2	2	3.0	0	9	1	0	0	6	7.5
SOUTH CAROLINA STATE	12/21/17	*	30	2-4	.500	0-0	.000	0-0	.000	0	0	0	2.8	2	5	3	0	2	4	7.2
at Southern Methodist	12/27/17	*	39	2-11	.182	1-1	1.000	0-0	.000	2	3	5	2.9	1	3	3	0	1	5	7.0
at East Carolina	12/31/17	*	37	3-7	.429	1-2	.500	2-4	.500	1	5	6	3.1	3	5	5	0	3	9	7.1
MEMPHIS	01/03/18	*	40	4-8	.500	0-1	.000	0-0	.000	1	3	4	3.2	2	4	1	0	1	8	7.2
TEMPLE	01/07/18	*	38	2-6	.333	0-1	.000	1-2	.500	1	0	1	3.1	2	7	2	0	2	5	7.1
at Connecticut	01/10/18	*	37	4-7	.571	2-2	1.000	2-2	1.000	0	4	4	3.1	3	2	3	0	0	12	7.4
CINCINNATI	01/16/18	*	39	3-10	.300	1-3	.333	0-0	.000	1	1	2	3.1	3	2	4	0	0	7	7.3
at South Florida	01/20/18	*	36	3-5	.600	0-0	.000	0-2	.000	0	6	6	3.2	1	2	0	0	1	6	7.3
at Wichita State	01/25/18	*	23	1-4	.250	0-2	.000	4-6	.667	2	4	6	3.4	4	1	2	0	0	6	7.2
CONNECTICUT	01/31/18	*	28	1-9	.111	0-2	.000	0-1	.000	3	3	6	3.5	1	3	1	0	0	2	7.0
HOUSTON	02/03/18	*	22	1-2	.500	1-1	1.000	0-0	.000	0	2	2	3.4	4	2	1	0	2	3	6.8
at Cincinnati	02/06/18	*	29	3-4	.750	0-1	.000	0-0	.000	0	1	1	3.3	4	0	2	0	0	6	6.7
at Memphis	02/11/18		23	2-2	1.000	0-0	.000	0-0	.000	1	1	2	3.3	2	3	1	0	2	4	6.6
SOUTH FLORIDA	02/14/18		26	1-3	.333	1-1	1.000	0-0	.000	0	2	2	3.2	1	3	1	0	1	3	6.5
SOUTHERN METHODIST	02/17/18		33	1-2	.500	0-0	.000	2-2	1.000	1	3	4	3.2	2	3	0	0	1	4	6.4
at Tulsa	02/21/18		24	0-1	.000	0-0	.000	0-0	.000	1	0	1	3.2	5	2	1	0	0	0	6.2
at Temple	02/25/18		31	2-7	.286	0-1	.000	0-0	.000	0	0	0	3.0	1	1	0	0	2	4	6.1
WICHITA STATE	03/01/18		13	0-1	.000	0-0	.000	0-0	.000	0	0	0	2.9	0	0	0	0	0	0	5.9
TULANE	03/04/18		25	1-1	1.000	0-0	.000	0-0	.000	0	3	3	2.9	3	0	0	0	3	2	5.7
vs East Carolina	03/08/18		26	0-1	.000	0-0	.000	2-2	1.000	1	3	4	3.0	3	1	1	0	5	2	5.6
at Houston	03/09/18		22	0-3	.000	0-0	.000	2-2	1.000	1	3	4	3.0	5	0	0	0	0	2	5.5
Totals		22	960	63-156	.404	10-30	.333	40-58	.690	21	75	96	3.0	77	88	55	0	43	176	5.5

Games played: 32 Rebounds Per Game: 3.0 Minutes per Game: 30.0 Points per Game: 5.5 Assists Per Game: 2.8 Turnovers Per Game: 1.7 FG Percent: 40.4 Assist/Turnover Ratio: 1.6 3FG Percent: 33.3 Steals Per Game: 1.3

			Minute	?S	Total.	s		3-Po	int		Free	Throws	S	Reb	ounds									Scorin	ng
Year	GP	GS	Min	Avg	FG	FGA	Pct	FG	FGA	Pct	FT	FTA	Pct	Off	Def	Tot	Avg	PF	FO	Ast	T/O	Blk	Stl	Pts	Avg
2016-17	31	29	1021	32.9	94	231	.407	18	56	.321	98	117	.838	16	77	93	3.0	88	1	107	55	4	48	304	9.8
2017-18	32	22	960	30.0	63	156	.404	10	30	.333	40	58	.690	21	75	96	3.0	77	2	88	55	0	43	176	5.5
Total	63	51	1,981	31.4	157	387	.406	28	86	.326	138	175	.789	37	152	192	3.0	165	3	195	110	4	91	480	7.6



DREFULLER JR.

6-5 | 210 | freshman | guard fayetteville, n.c. | admiral farragut (fla.)



KNIGHT NOTES

High School

- Played final three seasons at Admiral Farragut Academy in St. Petersburg, Fla.
- Led his team to the regionals
- Nominated for the McDonald's All-American Game
- Earned First Team All-Conference honors
- Named Spectrum Sports Player of the Week
- Honor Roll student

2018-19 HIGHS

Points	
Rebounds	
Assists	
Steals	
Blocks	
FG made	
FG attempts	
3FG made	
3FG attempts	
FT made	
FT attempts	

CAREER HIGHS

Points	
Rebounds	
Assists	
Steals	
Blocks	
FG made	
FG attempts	
3FG made	
3FG attempts	
FT made	
FT attempts	

MISCELLANEOUS GAME STATS

Led team in scoring	
Led team in rebounds	
Led team in assists	
Double Figure Points	
Double Figure Rebounds	
Double-Doubles	
20-Point Games	
30-Point Games	
3+ Three Pointers	
5+ Assists	
3+ Steals	
3+ Blocks	

GAME-BY-GAME

CEASARDEJESUS

6-2 | 190 | r-sophomore | guard west new york, n.j. | mt. zion prep (md.)



Points Mercer (11/10/17) 16 Rebounds 6 at Stetson (12/19/17) **Assists** 4 3 2x, last at UConn (1/10/18) Steals 2x, last Temple (1/7/18) **Blocks** FG made 2x, last vs. Nebraska (11/23/17) FG attempts 13 at ECU (12/31/17) 3FG made 3 at ECU (12/31/17) 3FG attempts 5 at ECU (12/31/17) FT made 4x, last Houston (2/3/18) FT attempts Mercer (11/10/17)

CAREER HIGHS

Points	16	Mercer (11/10/17)
Rebounds	6	at Stetson (12/19/17)
Assists	4	2x, last at UConn (1/10/18)
Steals	3	2x, last Temple (1/7/18)
Blocks		
FG made	6 2x, la	st vs. Nebraska (11/23/17)
FG attempts	13	at ECU (12/31/17)
3FG made	3	at ECU (12/31/17)
3FG attempts	5	at ECU (12/31/17)
FT made	5	4x, last Houston (2/3/18)
FT attempts	7	Mercer (11/10/17)

MISCELLANEOUS GAME STATS

Led team in scoring	4
Led team in rebounds	1
Led team in assists	6
Double Figure Points	10
Double Figure Rebounds	
Double-Doubles	
20-Point Games	
30-Point Games	
3+ Three Pointers	1
5+ Assists	
3+ Steals	2
3+ Blocks	

KNIGHT NOTES

2018-19

• Scored 12 points on 6-of-7 from the field in exhibition vs. Flagler.

2017-18

- Played in and started all 32 games as a redshirt freshman, the most games started by a UCF freshman in program history.
- Named The American Rookie of the Week three times.
- Fifth on the team with 8.6 points per game.
- Also averaged 2.3 rebounds and was fourth on the team with 1.8 assists per game.
- Scored in double figures 10 times, leading the team in scoring in four games.
- Was fourth on the team with 24 steals, recording three steals in a game twice.
- Was 12th in The American with a .742 free throw percentage and improved that to second during league play with an .872 mark.
- Houston (3/9): Scored 10 points and grabbed three rebounds.
- ECU (3/8): Went 2-for-2 from beyond the arc for nine points.
- Houston (2/3): Scored 10 points and went 5-of-6 from the free throw line.
- UConn (1/10): Led the Knights with 13 points.
- Temple (1/7): Had 13 points and a season high with three steals.
- Memphis (1/3): Scored 14 points on 4-of-9 shooting.
- ECU (12/31): Scored 15 points in the road win.
- Stetson (12/19): Grabbed a season high six rebounds.
- Nebraska (11/23): Had 15 points on 6-of-10 shoot in win.
- William & Mary (11/18): Scored 11 points, had three assists and recorded two steals.
- Mercer (11/10): Led UCF with a season high 16 points and three steals in collegiate debut.

GAME-BY-GAME

				Tot	al	3-Pc	oint	F-Thi	row		Rebo	und	s I							
Opponent	Date	gs	min	fg-fga	fg%	3fg-fga	3fg%	ft-fta	ft%	off	def	tot	avg	pf	а	to	blk	stl	pts	avg
MERCER	11/10/17	*	30	6-9	.667	0-1	.000	4-7	.571	2	0	2	2.0	1	1	3	0	3	16	16.0
GARDNER-WEBB	11/15/17	*	25	2-11	.182	0-4	.000	4-5	.800	0	3	3	2.5	0	0	1	0	2	8	12.0
WILLIAM & MARY	11/18/17	*	38	3-8	.375	0-0	.000	5-6	.833	2	1	3	2.7	1	3	3	0	2	11	11.7
vs Nebraska	11/23/17	*	34	6-10	.600	0-0	.000	3-5	.600	0	3	3	2.8	3	3	2	0	0	15	12.5
vs West Virginia University	11/24/17	*	25	1-8	.125	0-0	.000	2-2	1.000	0	0	0	2.2	1	0	2	0	0	4	10.8
vs Saint John's (NY)	11/26/17	*	24	2-8	.250	0-1	.000	1-2	.500	0	1	1	2.0	3	2	4	0	2	5	9.8
MISSOURI	11/30/17	*	25	3-8	.375	1-2	.500	0-0	.000	0	3	3	2.1	1	4	2	0	0	7	9.4
at Alabama	12/03/17	*	11	2-5	.400	1-1	1.000	1-2	.500	0	0	0	1.9	1	0	1	0	0	6	9.0
SOUTHERN UNIVERSITY	12/09/17	*	20	3-6	.500	1-4	.250	2-2	1.000	1	2	3	2.0	0	3	3	0	1	9	9.0
SOUTHEASTERN LOUISIAN	12/12/17	*	33	3-7	.429	1-2	.500	2-4	.500	1	3	4	2.2	1	3	1	0	0	9	9.0
at Stetson	12/19/17	*	21	2-5	.400	0-1	.000	0-0	.000	0	6	6	2.6	2	1	2	0	0	4	8.6
SOUTH CAROLINA STATE	12/21/17	*	24	3-4	.750	0-0	.000	2-3	.667	1	2	3	2.6	3	2	0	0	1	8	8.5
at Southern Methodist	12/27/17	*	30	4-9	.444	1-1	1.000	0-0	.000	1	2	3	2.6	3	2	5	0	0	9	8.5
at East Carolina	12/31/17	*	30	5-13	.385	3-5	.600	2-2	1.000	0	3	3	2.6	1	2	1	0	2	15	9.0
MEMPHIS	01/03/18	*	38	4-9	.444	1-3	.333	5-6	.833	0	0	0	2.5	1	2	3	0	1	14	9.3
TEMPLE	01/07/18	*	38	4-10	.400	1-3	.333	4-4	1.000	1	2	3	2.5	0	2	4	0	3	13	9.6
at Connecticut	01/10/18	*	34	5-12	.417	0-1	.000	3-3	1.000	1	4	5	2.7	4	4	3	0	1	13	9.8
CINCINNATI	01/16/18	*	24	0-7	.000	0-2	.000	0-0	.000	0	1	1	2.6	1	3	2	0	1	0	9.2
at South Florida	01/20/18	*	27	3-6	.500	0-1	.000	1-1	1.000	0	2	2	2.5	2	1	0	0	1	7	9.1
at Wichita State	01/25/18	*	25	3-6	.500	0-0	.000	0-2	.000	1	1	2	2.5	1	0	2	0	0	6	9.0
CONNECTICUT	01/31/18	*	22	2-3	.667	0-0	.000	5-6	.833	0	5	5	2.6	1	2	2	0	0	9	9.0
HOUSTON	02/03/18	*	28	2-5	.400	1-1	1.000	5-6	.833	1	1	2	2.6	1	2	1	0	0	10	9.0
at Cincinnati	02/06/18	*	27	4-7	.571	0-1	.000	4-4	1.000	0	2	2	2.6	2	2	2	0	0	12	9.1
at Memphis	02/11/18	*	29	3-5	.600	1-2	.500	1-2	.500	0	1	1	2.5	1	3	1	0	0	8	9.1
SOUTH FLORIDA	02/14/18	*	19	1-3	.333	0-1	.000	2-2	1.000	0	0	0	2.4	2	1	1	0	0	4	8.9
SOUTHERN METHODIST	02/17/18	*	23	3-5	.600	1-2	.500	1-1	1.000	0	2	2	2.4	2	2	2	0	1	8	8.9
at Tulsa	02/21/18	*	31	2-4	.500	1-2	.500	0-0	.000	1	1	2	2.4	2	2	2	0	2	5	8.7
at Temple	02/25/18	*	26	3-5	.600	0-0	.000	2-2	1.000	1	1	2	2.4	2	0	2	0	0	8	8.7
WICHITA STATE	03/01/18	*	38	3-8	.375	0-0	.000	4-4	1.000	0	2	2	2.3	3	3	2	0	0	10	8.7
TULANE	03/04/18	*	18	0-2	.000	0-0	.000	2-2	1.000	0	1	1	2.3	0	2	1	0	0	2	8.5
vs East Carolina	03/08/18	*	26	3-6	.500	2-2	1.000	1-6	.167	0	1	1	2.3	3	0	1	0	1	9	8.5
at Houston	03/09/18	*	34	4-12	.333	1-2	.500	1-2	.500	0	3	3	2.3	1	1	0	0	0	10	8.6
Totals		32	877	94-226	.416	17-45	.378	69-93	.742	14	59	73	2.3	50	58	61	0	24	274	8.6

Games played: 32 Minutes per Game: 27.4 Points per Game: 8.6 FG Percent: 41.6 3FG Percent: 37.8 FT Percent: 74.2 Rebounds Per Game: 2.3 Assists Per Game: 1.8 Turnovers Per Game: 1.9 Assist/Turnover Ratio: 1.0 Steals Per Game: 0.8 Blocks Per Game: 0.0

			Minute	es	Total	S		3-Pc	int		Free	Throws	s	Reb	ounds									Scorin	g
Year	GP	GS	Min	Avg	FG	FGA	Pct	FG	FGA	Pct	FT	FTA	Pct	Off	Def	Tot	Avg	PF	FO	Ast	T/O	Blk	Stl	Pts	Avg
2017-18	32	32	877	27.4	94	226	.416	17	45	.378	69	93	.742	14	59	73	2.3	50	0	58	61	0	24	274	8.6
Total	32	32	877	27.4	94	226	.416	17	45	.378	69	93	.742	14	59	73	2.3	50	0	58	61	0	24	274	8.6

MYLES DOUGLAS

6-8 | 215 | sophomore | forward edgewood, md. | aberdeen hs



KNIGHT NOTES

2017-18

- Played in 31 of 32 games, making one start as a freshman.
- Averaged 2.0 points and 1.1 rebounds in 8.9 minutes per contest.
- Temple (2/25): Scored five points and led the Knights with a career high two assists.
- Tulsa (2/21): Scored four points in eight minutes.
- Cincinnati (2/6): Hauled in a season high five rebounds.
- USF (1/20): Earned first career start.
- Temple (1/7): Had seven points on 2-of-4 shooting from the field.
- SC State (12/21): Scored seven points on 2-of-2 from the field and one three-pointer.
- \bullet Nebraska (11/23): Scored a season high eight points on season-best two three-pointers.
- William & Mary (11/18): Grabbed a season high five rebounds and had one blocked shot.
- Mercer (11/10): Scored four points, had three rebounds and two assists in collegiate debut.

2017-18 HIGHS

Points	8	vs. Nebraska (11/23/17)
Rebounds	5	2x, last at Cincinnati (2/6/18)
Assists	2	2x, last at Temple (2/25/18)
Steals	1	at UConn (1/10/18)
Blocks	1	W&M (11/18/17)
FG made	2	6x, last at Tulsa (2/21/18)
FG attempts	5	3x, last at Temple (2/25/18)
3FG made	2	vs. Nebraska (11/23/17)
3FG attempts	3	2x, last at USF (1/20/18)
FT made	3	at Temple (2/25/18)
FT attempts	5	2x, last at Temple (2/25/18)

CAREER HIGHS

Points Rebounds Assists Steals Blocks FG made FG attempts 3FG made 3FG attempts FT made	8 5 2 1 1 2 5 2 3	vs. Nebraska (11/23/17) 2x, last at Cincinnati (2/6/18) 2x, last at Temple (2/25/18) at UConn (1/10/18) W&M (11/18/17) 6x, last at Tulsa (2/21/18) 3x, last at Temple (2/25/18) vs. Nebraska (11/23/17) 2x, last at USF (1/20/18) at Temple (2/25/18)
FT made FT attempts	3 5	at Temple (2/25/18) 2x, last at Temple (2/25/18)

MISCELLANEOUS GAME STATS

Led team in scoring	
Led team in rebounds	
Led team in assists	1
Double Figure Points	
Double Figure Rebounds	
Double-Doubles	
20-Point Games	
30-Point Games	
3+ Three Pointers	
5+ Assists	
3+ Steals	
3+ Blocks	

GAME-BY-GAME

				Tot	al	3-P	oint	F-Th	row		Rebo	und	s								
Opponent	Date	gs	min	fg-fga	fg%	3fg-fga	3fg%	ft-fta	ft%	off	def	tot	avg	pf	а	to	blk	stl	pts	avg	
MERCER	11/10/17		14	2-4	.500	0-1	.000	0-1	.000	0	3	3	3.0	3	2	0	0	0	4	4.0	_
GARDNER-WEBB	11/15/17		12	1-1	1.000	0-0	.000	0-0	.000	0	1	1	2.0	2	0	2	0	0	2	3.0	
WILLIAM & MARY	11/18/17		11	1-4	.250	0-1	.000	0-0	.000	0	5	5	3.0	0	1	0	1	0	2	2.7	
vs Nebraska	11/23/17		12	2-4	.500	2-3	.667	2-5	.400	0	2	2	2.8	2	0	2	0	0	8	4.0	
vs West Virginia University	11/24/17		14	2-5	.400	0-2	.000	1-4	.250	0	2	2	2.6	2	0	4	0	0	5	4.2	
vs Saint John's (NY)	11/26/17		9	0-2	.000	0-1	.000	0-0	.000	0	1	1	2.3	0	0	1	0	0	0	3.5	
MISSOURI	11/30/17		2	0-0	.000	0-0	.000	0-0	.000	0	0	0	2.0	0	0	0	0	0	0	3.0	
at Alabama	12/03/17		5	0-2	.000	0-1	.000	0-0	.000	0	1	1	1.9	0	0	0	0	0	0	2.6	
SOUTHERN UNIVERSITY	12/09/17		9	0-1	.000	0-1	.000	0-0	.000	0	1	1	1.8	1	0	4	0	0	0	2.3	
SOUTHEASTERN LOUISIAN	12/12/17		6	0-0	.000	0-0	.000	0-0	.000	0	0	0	1.6	2	0	0	0	0	0	2.1	
at Stetson	12/19/17		9	1-2	.500	0-1	.000	1-2	.500	0	0	0	1.5	0	0	0	0	0	3	2.2	
SOUTH CAROLINA STATE	12/21/17		14	2-2	1.000	1-1	1.000	2-4	.500	0	1	1	1.4	2	1	0	0	0	7	2.6	
at Southern Methodist	12/27/17		1	0-0	.000	0-0	.000	0-0	.000	1	0	1	1.4	0	0	0	0	0	0	2.4	
at East Carolina	12/31/17		9	0-3	.000	0-1	.000	0-0	.000	0	1	1	1.4	1	1	0	0	0	0	2.2	
MEMPHIS	01/03/18		6	0-0	.000	0-0	.000	0-2	.000	1	0	1	1.3	0	0	1	0	0	0	2.1	
TEMPLE	01/07/18		14	2-4	.500	1-1	1.000	2-2	1.000	0	1	1	1.3	0	0	0	0	0	7	2.4	
at Connecticut	01/10/18		13	1-4	.250	0-2	.000	0-1	.000	0	0	0	1.2	1	1	0	0	1	2	2.4	
CINCINNATI	01/16/18		5	0-2	.000	0-1	.000	0-0	.000	0	1	1	1.2	0	0	0	0	0	0	2.2	
at South Florida	01/20/18	*	16	1-5	.200	1-3	.333	0-0	.000	0	0	0	1.2	1	0	4	0	0	3	2.3	
at Wichita State	01/25/18		4	0-3	.000	0-2	.000	0-0	.000	0	0	0	1.1	0	0	0	0	0	0	2.2	
CONNECTICUT	01/31/18		7	0-1	.000	0-0	.000	0-0	.000	1	1	2	1.1	1	1	1	0	0	0	2.1	
at Cincinnati	02/06/18		15	1-4	.250	0-2	.000	1-3	.333	1	4	5	1.3	2	0	2	0	0	3	2.1	
at Memphis	02/11/18		2	0-0	.000	0-0	.000	0-0	.000	0	0	0	1.3	1	0	0	0	0	0	2.0	
SOUTH FLORIDA	02/14/18		3	0-0	.000	0-0	.000	0-0	.000	0	0	0	1.2	0	0	0	0	0	0	1.9	
SOUTHERN METHODIST	02/17/18		13	0-0	.000	0-0	.000	0-0	.000	0	1	1	1.2	2	0	1	0	0	0	1.8	
at Tulsa	02/21/18		8	2-3	.667	0-1	.000	0-1	.000	0	0	0	1.2	2	0	0	0	0	4	1.9	
at Temple	02/25/18		16	1-5	.200	0-2	.000	3-5	.600	0	0	0	1.1	2	2	1	0	0	5	2.0	
WICHITA STATE	03/01/18		2	0-0	.000	0-0	.000	0-0	.000	0	0	0	1.1	0	0	0	0	0	0	2.0	
TULANE	03/04/18		3	0-2	.000	0-1	.000	0-0	.000	0	1	1	1.1	1	0	0	0	0	0	1.9	
vs East Carolina	03/08/18		7	0-1	.000	0-0	.000	2-2	1.000	0	2	2	1.1	1	0	1	0	0	2	1.9	
at Houston	03/09/18		15	1-4	.250	0-1	.000	2-2	1.000	0	0	0	1.1	0	0	1	0	0	4	2.0	
Totals		1	276	20-68	.294	5-29	.172	16-34	.471	4	29	33	1.1	29	9	25	1	1	61	2.0	

Games played: 31 Minutes per Game: 8.9 Points per Game: 2.0 FG Percent: 29.4 3FG Percent: 17.2

Rebounds Per Game: 1.1 Assists Per Game: 0.3 Turnovers Per Game: 0.8 Assist/Turnover Ratio: 0.4 Steals Per Game: 0.0

			Minute	?S	Total	s		3-Pc	int		Free	Throws	s	Reb	ounds									Scorin	g
Year	GP	GS	Min	Avg	FG	FGA	Pct	FG	FGA	Pct	FT	FTA	Pct	Off	Def	Tot	Avg	PF	FO	Ast	T/O	Blk	Stl	Pts	Avg
2017-18	31	1	276	8.9	20	68	.294	5	29	.172	16	34	.471	4	29	33	1.1	29	0	9	25	1	1	61	2.0
Total	31	1	276	8.9	20	68	.294	5	29	.172	16	34	.471	4	29	33	1.1	29	0	9	25	1	1	61	2.0

DAYONGRIFFIN

6-4 | 210 | r-senior | guard st. petersburg, fla. | st. petersburg hs



KNIGHT NOTES

2017-18

- Played in all 32 games, starting four in first season on the court for the Knights.
- Fourth on the team with 8.7 points per game.
- Also averaged 4.1 rebounds per game, dished out 38 assists and picked up 26 steals.
- Led the Knights with 56 three-pointers.
- Made a three in 26 out of 32 games, recording multiple three-pointers 19 times.
- Scored in double figures in 16 games during the season.
- First UCF player to score in double figures in first three games as a Knight since 2000-01.
- UConn (1/31): Grabbed a career high eight rebounds to go with 12 points and two threes.
- Wichita (1/25): Led UCF with 15 points on three 3-pointers.
- Temple (1/7): Led the Knights with 15 points on 3-of-5 from beyond the arc.
- Mercer (11/10): Led the Knights with 16 points in debut as a Knight.

2017-18 HIGHS

Points	16	Mercer (11/10/17)
Rebounds	8	UConn (1/31/18)
Assists	5	SC State (12/21/17)
Steals	3	2x, last Memphis (1/3/18)
Blocks	2	2x, last SC State (12/21/17)
FG made	6	Temple (1/7/18)
FG attempts	15	2x, last vs. St. John's (11/26/17)
3FG made	4	2x, last at Tulsa (2/21/18)
3FG attempts	10	2x, last at Tulsa (2/21/18)
FT made	6	Mercer (11/10/17)
FT attempts	9	Mercer (11/10/17)

CAREER HIGHS

Points	29	vs. ETSU (3/28/16)
Rebounds	8	UConn (1/31/18)
Assists	6	Rice (2/27/16)
Steals	4	3x, last vs. ETSU (3/28/16)
Blocks	2	4x, last SC State (12/21/17)
FG made	12	vs. ETSU (3/28/16)
FG attempts	20	vs. ETSU (3/28/16)
3FG made	7	Charlotte (1/9/16)
3FG attempts	10	2x, last at Tulsa (2/21/18)
FT made	6	Mercer (11/10/17)
FT attempts	9	Mercer (11/10/17)

MISCELLANEOUS GAME STATS

Led team in scoring	8
Led team in rebounds	3
Led team in assists	4
Double Figure Points	34
Double Figure Rebounds	
Double-Doubles	
20-Point Games	3
30-Point Games	
3+ Three Pointers	15
5+ Assists	3
3+ Steals	8
3+ Blocks	

GAME-BY-GAME

				Tot	al	3-Po	int	F-Throw			Rebo	und								
Opponent	Date	gs	min	fg-fga	fg%	3fg-fga	3fg%	ft-fta	ft%	off	def	tot	avg	pf	а	to	blk	stl	pts	avg
MERCER	11/10/17	*	26	4-8	.500	2-4	.500	6-9	.667	0	3	3	3.0	4	1	3	0	0	16	16.0
GARDNER-WEBB	11/15/17	*	29	5-11	.455	0-4	.000	2-3	.667	2	4	6	4.5	1	0	2	0	0	12	14.0
WILLIAM & MARY	11/18/17	*	37	2-15	.133	2-10	.200	4-5	.800	0	4	4	4.3	1	1	1	1	0	10	12.7
vs Nebraska	11/23/17		18	2-3	.667	0-1	.000	0-0	.000	2	2	4	4.3	2	0	2	0	0	4	10.5
vs West Virginia University	11/24/17		25	2-8	.250	1-5	.200	3-4	.750	1	2	3	4.0	2	0	3	0	1	8	10.0
vs Saint John's (NY)	11/26/17		30	3-15	.200	1-7	.143	0-0	.000	2	5	7	4.5	2	1	1	2	2	7	9.5
MISSOURI	11/30/17		25	3-6	.500	2-4	.500	0-0	.000	1	3	4	4.4	1	4	1	0	0	8	9.3
at Alabama	12/03/17		32	4-8	.500	2-5	.400	0-0	.000	1	5	6	4.6	0	1	2	0	1	10	9.4
SOUTHERN UNIVERSITY	12/09/17		23	2-5	.400	1-3	.333	3-5	.600	0	2	2	4.3	1	2	0	0	1	8	9.2
SOUTHEASTERN LOUISIAN	12/12/17		23	0-9	.000	0-5	.000	2-2	1.000	0	3	3	4.2	0	0	1	0	1	2	8.5
at Stetson	12/19/17		23	5-8	.625	2-4	.500	1-2	.500	0	4	4	4.2	1	1	1	1	1	13	8.9
SOUTH CAROLINA STATE	12/21/17		23	4-9	.444	3-8	.375	0-0	.000	0	6	6	4.3	0	5	0	2	1	11	9.1
at Southern Methodist	12/27/17		31	4-12	.333	3-7	.429	1-2	.500	0	3	3	4.2	1	3	1	1	3	12	9.3
at East Carolina	12/31/17		30	1-6	.167	1-5	.200	0-0	.000	0	3	3	4.1	3	1	3	1	1	3	8.9
MEMPHIS	01/03/18		27	4-12	.333	3-7	.429	2-4	.500	2	2	4	4.1	3	1	1	0	3	13	9.1
TEMPLE	01/07/18		33	6-9	.667	3-5	.600	0-0	.000	1	5	6	4.3	1	1	0	1	0	15	9.5
at Connecticut	01/10/18		18	1-10	.100	1-8	.125	0-0	.000	1	1	2	4.1	4	0	2	0	0	3	9.1
CINCINNATI	01/16/18		25	2-8	.250	2-5	.400	1-2	.500	1	1	2	4.0	0	2	1	0	2	7	9.0
at South Florida	01/20/18		24	3-3	1.000	0-0	.000	0-1	.000	0	3	3	4.0	1	1	2	0	1	6	8.8
at Wichita State	01/25/18		33	5-13	.385	3-9	.333	2-2	1.000	1	3	4	4.0	1	2	1	0	1	15	9.2
CONNECTICUT	01/31/18		35	5-10	.500	2-6	.333	0-0	.000	1	7	8	4.1	0	2	2	0	0	12	9.3
HOUSTON	02/03/18		34	3-9	.333	2-6	.333	2-2	1.000	0	5	5	4.2	3	2	1	0	1	10	9.3
at Cincinnati	02/06/18		23	0-7	.000	0-4	.000	1-2	.500	1	2	3	4.1	3	0	2	0	1	1	9.0
at Memphis	02/11/18		20	1-7	.143	1-5	.200	0-0	.000	0	5	5	4.2	1	0	3	0	1	3	8.7
SOUTH FLORIDA	02/14/18		28	4-6	.667	4-6	.667	0-2	.000	0	6	6	4.2	1	1	0	0	0	12	8.8
SOUTHERN METHODIST	02/17/18		29	4-11	.364	2-6	.333	0-0	.000	0	2	2	4.2	2	0	1	0	1	10	8.9
at Tulsa	02/21/18		33	4-10	.400	4-10	.400	0-0	.000	0	4	4	4.2	2	1	1	0	2	12	9.0
at Temple	02/25/18		16	0-5	.000	0-3	.000	0-2	.000	0	1	1	4.0	0	1	0	0	0	0	8.7
WICHITA STATE	03/01/18		31	1-8	.125	1-7	.143	0-0	.000	1	6	7	4.1	1	2	0	0	0	3	8.5
TULANE	03/04/18		34	5-8	.625	3-6	.500	0-1	.000	2	3	5	4.2	0	0	1	0	0	13	8.6
vs East Carolina	03/08/18		27	3-4	.750	2-3	.667	1-2	.500	0	1	1	4.1	2	2	1	0	1	9	8.7
at Houston	03/09/18	*	32	3-8	.375	3-6	.500	0-1	.000	2	2	4	4.1	0	0	2	0	0	9	8.7
Totals		4	877	95-271	.351	56-174	.322	31-53	.585	22	108	130	4.1	44	38	42	9	26	277	8.7

Games played: 32 Minutes per Game: 27.4 Points per Game: 8.7 FG Percent: 35.1 3FG Percent: 32.2 FT Percent: 58.5 Rebounds Per Game: 4.1 Assists Per Game: 1.2 Turnovers Per Game: 1.3 Assist/Turnover Ratio: 0.9 Steals Per Game: 0.8 Blocks Per Game: 0.3

			Minute	es.	Total	s		3-Ро	int		Free	Throw	s	Reb	ounds									Scorin	ig
Year	GP	GS	Min	Avg	FG	FGA	Pct	FG	FGA	Pct	FT	FTA	Pct	Off	Def	Tot	Avg	PF	FO	Ast	T/O	Blk	Stl	Pts	Avg
2014-15	28	0	183	6.5	15	29	.517	5	10	.500	2	12	.167	3	24	27	1.0	15	0	5	14	6	11	37	1.3
2015-16	33	29	959	29.1	139	290	.479	56	148	.378	38	68	.559	20	119	139	4.2	60	0	57	45	8	45	372	11.3
2017-18	32	4	877	27.4	95	271	.351	56	174	.322	31	53	.585	22	108	130	4.1	44	0	38	42	9	26	277	8.7
Total	93	33	2,019	21.7	249	590	.422	117	332	.352	71	133	.534	45	254	299	3.2	119	0	100	101	23	82	686	7.4

AUBREY DAWKINS

6-6 | 205 | r-junior | guard durham, n.c. | new hampton prep (n.h.)



2018-19 HIGHS

Points	
Rebounds	
Assists	
Steals	
Blocks	
FG made	
FG attempts	
3FG made	
3FG attempts	
FT made	
FT attempts	

CAREER HIGHS

Points	31	Rutgers (3/7/15)
Rebounds	7	Northwestern (2/24/16)
Assists	3	2x, last Michigan St. (2/6/16)
Steals	2	3x, last at Illinois (12/30/15)
Blocks	2	Houston Baptist (12/5/15)
FG made	10	Rutgers (3/7/15)
FG attempts	15	Rutgers (3/7/15)
3FG made	8	Rutgers (3/7/15)
3FG attempts	11	Rutgers (3/7/15)
FT made	6	Michigan State (2/6/16)
FT attempts	8	Michigan State (2/6/16)

MISCELLANEOUS GAME STATS

Led team in scoring	5
Led team in rebounds	3
Led team in assists	1
Double Figure Points	18
Double Figure Rebounds	
Double-Doubles	
20-Point Games	3
30-Point Games	1
3+ Three Pointers	10
5+ Assists	
3+ Steals	
3+ Blocks	

CAREER STATISTICS

			Minute	es .	Total	s		3-Po	oint		Free	Throw	S	Reb	Rebounds									Scorin	ig
Year	GP	GS	Min	Avg	FG	FGA	Pct	FG	FGA	Pct	FT	FTA	Pct	Off	Def	Tot	Avg	PF	FO	Ast	T/O	Blk	Stl	Pts	Avg
2014-15	30	13	620	20.7	75	157	.478	39	89	.438	20	23	.870	22	41	63	2.1	49	2	11	19	7	10	209	7.0
2015-16	36	9	568	15.8	85	170	.500	44	100	.440	21	29	.724	23	66	89	2.5	45	0	18	21	5	16	235	6.5
Total	66	22	1188	18.0	160	327	.489	83	189	.439	41	52	.788	45	101	146	2.2	94	2	29	40	12	26	446	6.7

KNIGHT NOTES

2018-19

• Scored 11 points in 24 minutes of exhibition play vs. Flagler.

2016-18 at UCF

- Sat out the 2016-17 season due to NCAA transfer rules
- Miss all of the 2017-18 season after suffering shoulder injury during preseason

2014-16 at MICHIGAN

- As a sophomore, played in all 36 games with nine starts, averaging 15.8 minutes per game.
- Averaged 6.5 points and 2.5 rebounds in 2015-16.
- Scored in double figures 10 times with a season-best 19 points against Youngstown State (12/19).
- Named Michigan's "Sixth Man of the Year", producing five double-digit performance off the bench.
- Shot 50 percent fromt he field and 44 percent from behind the arc.
- As a freshman, played in 30 games with 13 starts, averaging 7.0 points and 20.7 minutes of action.
- Recorded eight double figure scoring games, inlcuding three 20-point performances.
- Scored a career-best 31 points against Rutgers (3/7).
- Shot 47.8 percent from the field and 43.8 percent from three-point range.
- Shot 87.0 percent from the free throw line.

GAME-BY-GAME

GAME 1 • UCF VS. RIDER

FRANK**BERTZ**

6-5 | 180 | junior | guard hesperia, calif. | sultana hs



KNIGHT NOTES

2018-19

• Scored eight points and had four rebounds and two steals in exhibition vs. Flagler

Prior to UCF

- A two-year starter at East Los Angeles College
- As a sophomore, shot 79-of-166 (48%) from three-point range
- Also averaged 13.2 points and 3.6 rebounds per game, while shooting 88 percent from the free throw line
- Led ELAC to a 24-6 overall record and a 9-1 league mark
- His squad won the South Coast Conference Championship
- Earned First Team All-Conference honors

2018-19 HIGHS

Points	
Rebounds	
Assists	
Steals	
Blocks	
FG made	
FG attempts	
3FG made	
3FG attempts	
FT made	
FT attempts	

CAREER HIGHS

Points	
Rebounds	
Assists	
Steals	
Blocks	
FG made	
FG attempts	
3FG made	
3FG attempts	
FT made	
FT attempts	

MISCELLANEOUS GAME STATS

Led team in scoring	
Led team in rebounds	
Led team in assists	
Double Figure Points	
Double Figure Rebounds	
Double-Doubles	
20-Point Games	
30-Point Games	
3+ Three Pointers	
5+ Assists	
3+ Steals	
3+ Blocks	

GAME-BY-GAME

CHADBROWN

6-9 | 245 | senior | forward deltona, fla. | deltona hs



KNIGHT NOTES

2018-19

• Had seven points and six rebounds in exhibition vs. Flagler.

2017-18

- Played in all 32 games, starting 15 times.
- Averaged 5.2 points and was third on the team with 4.6 rebounds per game.
- Led the Knights with 34 blocked shots, ranking eighth in the league with 1.1 blocks per game.
- Was 11th in the league with 1.8 offensive rebounds per game during conference games.
- ECU (3/8): Had eight points and tied a career high with 10 boards.
- Memphis (2/11): Had seven points, eight rebounds and three blocks.
- USF (1/20): Matched career highs with 13 points and 10 rebounds.
- St. John's (11/26): Led the Knights in scoring for the first time with 12 points
- Gardner-Webb (11/15): Scored 10 points, had a career high 10 rebounds and blocked a career best five shots for first career double-double.

2017-18 HIGHS

Points	13	at USF (1/20/18)
Rebounds	10	3x, last vs. ECU (3/8/18)
Assists	1	5x, last vs. ECU (3/8/18)
Steals	3	vs. ECU (3/8/18)
Blocks	5	G-WU (11/15/17)
FG made	6	at USF (1/20/18)
FG attempts	8	at USF (1/20/18)
3FG made		<u>-</u>
3FG attempts		
FT made	8	2x, last vs. St. John's (11/26/17)
FT attempts	13	vs. St. John's (11/26/17)

CAREER HIGHS

Points	13	2x, last at USF (1/20/18)
Rebounds	10	3x, last vs. ECU (3/8/18)
Assists	2	UConn (2/11/17)
Steals	3	vs. ECU (3/8/18)
Blocks	5	G-WU (11/15/17)
FG made	6	at USF (1/20/18)
FG attempts	8	2x, last at USF (1/20/18)
3FG made	-	
3FG attempts	-	
FT made	8 2x	, last vs. St. John's (11/26/17)
FT attempts	13	vs. St. John's (11/26/17)

MISCELLANEOUS GAME STATS

Led team in scoring Led team in rebounds Led team in assists Double Figure Points Double Figure Rebounds Double-Doubles 20-Point Games 30-Point Games 3+ Three Pointers 5+ Assists 3+ Steals	1 9 1 9 3 2
	1
3+ Blocks	6

GAME-BY-GAME

				To	tal	3-P	oint	F-Th	F-Throw			und	s							
Opponent	Date	gs	min	fg-fga	fg%	3fg-fga	3fg%	ft-fta	ft%	off	def	tot	avg	pf	а	to	blk	stl	pts	avg
MERCER	11/10/17		18	3-3	1.000	0-0	.000	0-0	.000	3	1	4	4.0	3	0	2	3	0	6	6.0
GARDNER-WEBB	11/15/17		27	1-3	.333	0-0	.000	8-10	.800	5	5	10	7.0	2	1	1	5	1	10	8.0
WILLIAM & MARY	11/18/17	*	18	1-2	.500	0-0	.000	0-0	.000	1	3	4	6.0	4	0	1	1	0	2	6.0
vs Nebraska	11/23/17		15	3-5	.600	0-0	.000	0-1	.000	1	0	1	4.8	0	0	1	0	0	6	6.0
vs West Virginia University	11/24/17		10	0-0	.000	0-0	.000	2-2	1.000	0	1	1	4.0	2	0	1	1	1	2	5.2
vs Saint John's (NY)	11/26/17		22	2-6	.333	0-0	.000	8-13	.615	3	4	7	4.5	0	0	1	1	1	12	6.3
MISSOURI	11/30/17		12	2-4	.500	0-0	.000	2-2	1.000	1	0	1	4.0	0	0	1	2	1	6	6.3
at Alabama	12/03/17		13	2-4	.500	0-0	.000	0-2	.000	1	1	2	3.8	4	0	0	0	0	4	6.0
SOUTHERN UNIVERSITY	12/09/17		13	1-2	.500	0-0	.000	2-2	1.000	1	4	5	3.9	1	0	0	3	1	4	5.8
SOUTHEASTERN LOUISIAN	12/12/17		8	1-2	.500	0-0	.000	0-0	.000	0	2	2	3.7	3	0	2	0	1	2	5.4
at Stetson	12/19/17		19	3-7	.429	0-0	.000	0-0	.000	0	4	4	3.7	1	0	1	1	0	6	5.5
SOUTH CAROLINA STATE	12/21/17		13	4-5	.800	0-0	.000	2-5	.400	2	2	4	3.8	1	0	1	0	0	10	5.8
at Southern Methodist	12/27/17		15	3-6	.500	0-0	.000	1-2	.500	5	2	7	4.0	2	0	0	1	0	7	5.9
at East Carolina	12/31/17		8	0-1	.000	0-0	.000	1-2	.500	1	0	1	3.8	2	0	0	0	0	1	5.6
MEMPHIS	01/03/18		18	0-0	.000	0-0	.000	1-2	.500	0	8	8	4.1	2	0	0	2	1	1	5.3
TEMPLE	01/07/18		17	1-3	.333	0-0	.000	1-2	.500	2	4	6	4.2	1	1	0	0	0	3	5.1
at Connecticut	01/10/18		12	1-1	1.000	0-0	.000	2-3	.667	2	0	2	4.1	2	0	1	0	0	4	5.1
CINCINNATI	01/16/18		16	1-1	1.000	0-0	.000	0-0	.000	1	4	5	4.1	1	0	0	0	0	2	4.9
at South Florida	01/20/18	*	34	6-8	.750	0-0	.000	1-5	.200	6	4	10	4.4	3	0	1	1	0	13	5.3
at Wichita State	01/25/18	*	24	3-5	.600	0-0	.000	1-5	.200	2	5	7	4.6	4	0	0	2	2	7	5.4
CONNECTICUT	01/31/18	*	27	3-7	.429	0-0	.000	4-6	.667	3	5	8	4.7	5	0	0	2	1	10	5.6
HOUSTON	02/03/18	*	19	0-0	.000	0-0	.000	1-2	.500	0	4	4	4.7	2	1	2	1	0	1	5.4
at Cincinnati	02/06/18	*	22	1-2	.500	0-0	.000	1-2	.500	0	2	2	4.6	3	0	0	1	0	3	5.3
at Memphis	02/11/18	*	30	3-4	.750	0-0	.000	1-4	.250	4	4	8	4.7	3	0	1	3	2	7	5.4
SOUTH FLORIDA	02/14/18	*	19	0-1	.000	0-0	.000	0-0	.000	0	0	0	4.5	3	0	0	0	0	0	5.2
SOUTHERN METHODIST	02/17/18	*	27	1-4	.250	0-0	.000	0-0	.000	1	4	5	4.5	2	0	0	0	0	2	5.0
at Tulsa	02/21/18	*	16	1-3	.333	0-0	.000	3-3	1.000	2	0	2	4.4	3	1	1	0	0	5	5.0
at Temple	02/25/18	*	17	2-5	.400	0-0	.000	3-4	.750	1	2	3	4.4	2	0	2	0	0	7	5.1
WICHITA STATE	03/01/18	*	22	1-1	1.000	0-0	.000	0-2	.000	0	1	1	4.3	3	0	1	2	0	2	5.0
TULANE	03/04/18	*	19	2-6	.333	0-0	.000	3-4	.750	2	3	5	4.3	3	0	0	2	1	7	5.1
vs East Carolina	03/08/18	*	24	2-5	.400	0-0	.000	4-6	.667	4	6	10	4.5	1	1	3	0	3	8	5.2
at Houston	03/09/18	*	23	2-4	.500	0-0	.000	1-2	.500	3	5	8	4.6	4	0	2	0	0	5	5.2
Totals		15	597	56-110	.509	0-0	.000	53-93	.570	57	90	147	4.6	72	5	26	34	16	165	5.

Games played: 32 Minutes per Game: 18.7 Points per Game: 5.2 FG Percent: 50.9 3FG Percent: 0.0 FT Percent: 57.0 Rebounds Per Game: 4.6 Assists Per Game: 0.2 Turnovers Per Game: 0.8 Assist/Turnover Ratio: 0.2 Steals Per Game: 0.5 Blocks Per Game: 1.1

			Minute	'S	Total	s		3-Pc	int		Free	Free Throws				Rebounds									ıg
Year	GP	GS	Min	Avg	FG	FGA	Pct	FG	FGA	Pct	FT	FTA	Pct	Off	Def	Tot	Avg	PF	FO	Ast	T/O	Blk	Stl	Pts	Avg
2015-16	15	0	62	4.1	2	11	.182	0	0	.000	2	5	.400	10	5	15	1.0	14	1	0	1	3	0	6	0.4
2016-17	36	1	472	13.1	44	91	.484	0	0	.000	65	104	.625	52	75	127	3.5	75	2	6	31	26	8	153	4.3
2017-18	32	15	597	18.7	56	110	.509	0	0	.000	53	93	.570	57	90	147	4.6	72	1	5	26	34	16	165	5.2
Total	83	16	1,131	13.6	102	212	.481	0	0	.000	120	202	.594	119	170	289	3.5	161	4	11	58	63	24	324	3.9

CHANCEMCSPADDEN

6-4 | 185 | r-junior | guard winter haven, fla. | winter haven hs



KNIGHT NOTES

2017-18

- Played in 18 games, starting three, missing 14 contests due to injury.
- Averaged 5.3 points and 2.9 rebounds per game.
- Added 10 assists and 13 steals.

SC State (12/21): Scored 10 points, with four rebounds, three assists, two blocks and three steals.

- William & Mary (11/18): Led UCF with 18 points, five rebounds and four assists.
- Gardner-Webb (11/15): Grabbed a career high eight rebounds to go with nine points.
- \bullet Mercer (11/10): Scored 13 points in first game back after season-long knee injury.

2017-18 HIGHS

Points	18	W&M (11/18/17)
Rebounds	8	G-WU (11/15/17)
Assists	4	W&M (11/18/17)
Steals	3	SC State (12/21/17)
Blocks	2	SC State (12/21/17)
FG made	7	W&M (11/18/17)
FG attempts	11	2x, last SC State (12/21/17)
3FG made	2	W&M (11/18/17)
3FG attempts	4	2x, last W&M (11/18/17)
FT made	6	G-WU (11/15/17)
FT attempts	8	G-WU (11/15/17)

CAREER HIGHS

Points	21	at Stetson (12/2/15)
Rebounds	8	G-WU (11/15/17)
Assists	7	Houston (2/24/16)
Steals	5	Illinois-Chicago (12/5/15)
Blocks	2	SC State (12/21/17)
FG made	7	2x, last W&M (11/18/17)
FG attempts	12	Houston (2/24/16)
3FG made	3	at Stetson (12/2/15)
3FG attempts	6	at Stetson (12/2/15)
FT made	7	at USF (1/20/16)
FT attempts	8	2x, last G-WU (11/15/17)

MISCELLANEOUS GAME STATS

Led team in scoring	2
Led team in rebounds	2
Led team in assists	4
Double Figure Points	10
Double Figure Rebounds	
Double-Doubles	
20-Point Games	1
30-Point Games	
3+ Three Pointers	1
5+ Assists	3
3+ Steals	2
3+ Blocks	

GAME-BY-GAME

				Tot	in I	3-Pc		F-Thi			Rebo		. 1							
Opponent	Date	ac	min			3-Pc		ft-fta	ft%	off	def		٠ ا	nf		to	blk	stl	nte	21/4
Opponent		gs		fg-fga	_		_			OII	dei		avg	pf	a	to.			pts	avg
MERCER	11/10/17		19	6-10	.600	1-3	.333	0-0	.000	1	1	2	2.0	2	0	1	0	0	13	13.0
GARDNER-WEBB	11/15/17		26	1-7	.143	1-4	.250	6-8	.750	1	7	8	5.0	1	0	2	0	1	9	11.0
WILLIAM & MARY	11/18/17		35	7-11	.636	2-4	.500	2-2	1.000	0	5	5	5.0	2	4	1	0	0	18	13.3
vs Nebraska	11/23/17	*	34	1-5	.200	0-2	.000	2-3	.667	2	3	5	5.0	0	0	2	0	2	4	11.0
vs West Virginia University	11/24/17	*	23	1-7	.143	0-3	.000	2-2	1.000	1	2	3	4.6	2	0	6	0	1	4	9.6
vs Saint John's (NY)	11/26/17	*	15	1-3	.333	0-1	.000	0-1	.000	1	2	3	4.3	1	1	4	0	1	2	8.3
MISSOURI	11/30/17		10	0-2	.000	0-2	.000	0-0	.000	0	0	0	3.7	1	0	1	0	1	0	7.1
at Alabama	12/03/17		8	1-4	.250	0-0	.000	2-2	1.000	1	3	4	3.8	0	0	2	0	1	4	6.8
SOUTHERN UNIVERSITY	12/09/17		12	2-4	.500	1-3	.333	1-2	.500	1	1	2	3.6	0	0	1	0	0	6	6.7
SOUTHEASTERN LOUISIAN	12/12/17		14	1-3	.333	0-1	.000	2-2	1.000	0	1	1	3.3	1	0	1	0	0	4	6.4
at Stetson	12/19/17		18	3-7	.429	1-2	.500	0-0	.000	2	2	4	3.4	0	1	1	0	1	7	6.5
SOUTH CAROLINA STATE	12/21/17		27	5-11	.455	0-3	.000	0-1	.000	1	3	4	3.4	2	3	0	2	3	10	6.8
at Southern Methodist	12/27/17		13	0-2	.000	0-1	.000	0-0	.000	1	3	4	3.5	1	0	2	0	0	0	6.2
at East Carolina	12/31/17		4	0-2	.000	0-0	.000	0-0	.000	0	0	0	3.2	0	0	0	0	1	0	5.8
CONNECTICUT	01/31/18		3	1-1	1.000	0-0	.000	0-0	.000	0	0	0	3.0	0	0	0	0	0	2	5.5
HOUSTON	02/03/18		10	2-5	.400	1-3	.333	2-2	1.000	1	1	2	2.9	0	0	1	0	0	7	5.6
at Cincinnati	02/06/18		21	2-8	.250	0-1	.000	0-0	.000	1	5	6	3.1	2	1	4	0	0	4	5.5
at Memphis	02/11/18		11	1-2	.500	0-0	.000	0-0	.000	0	0	0	2.9	1	0	1	0	1	2	5.3
Totals		3	303	35-94	.372	7-33	.212	19-25	.760	14	39	53	2.9	16	10	30	2	13	96	5.3

Games played: 18 Minutes per Game: 16.8 Points per Game: 5.3 FG Percent: 37.2 3FG Percent: 21.2 FT Percent: 76.0

Rebounds Per Game: 2.9 Assists Per Game: 0.6 Turnovers Per Game: 1.7 Assist/Turnover Ratio: 0.3 Steals Per Game: 0.7 Blocks Per Game: 0.1

			Minut	es	Total	ls		3-Pc	oint		Free	Throw	S	Reb	ounds									Scorin	ig
Year	GP	GS	Min	Avg	FG	FGA	Pct	FG	FGA	Pct	FT	FTA	Pct	Off	Def	Tot	Avg	PF	FO	Ast	T/O	Blk	Stl	Pts	Avg
2015-16	30	7	484	16.1	56	123	.455	15	46	.326	42	51	.824	9	41	50	1.7	31	0	46	50	3	16	169	5.6
2017-18	18	3	303	16.8	35	94	.372	7	33	.212	19	25	.760	14	39	53	2.9	16	0	10	30	2	13	96	5.3
Total	48	10	787	16.4	91	217	.419	22	79	.278	61	76	.803	23	80	103	2.1	47	0	56	80	5	29	265	5.5

TACKOFALL

7-6 | 310 | senior | center dakar, senegal | liberty christian prep



KNIGHT NOTES

2018-19

- Led UCF with 17 points on 8-of-8 from the floor in 18 minutes of exhibition vs. Flagler
- Named Preseason Second Team All-Conference by The American
- Also named to the Kareem Abdul-Jabbar Award Preseason Watch List

2017-18

- Shot .736 from the field (343-466), setting a new UCF single-season record.
- Now has 636 career rebounds, ranking seventh all-time in UCF history.
- His rebound average of 7.8 boards per game is the sixth best in UCF history.
- With 195 career blocks, he is second all-time at UCF and needs 33 to be the all-time leader.
- Played in 16 games, starting 15 and missing 16 contests due to injury.
- Was third on the team with 11.3 points per game and second with 7.3 rebounds per outing.
- Also second on the team with 31 blocked shots.
- SC State (12/21): Third straight double-double, recording 18 points and 11 rebounds with 4 blocks.
- Stetson (12/19): Had 18 points and 11 rebounds in just 16 minutes for second double-double.
- SELA (12/12): Recorded season highs of 19 points, 11 rebounds and five blocked shots.
- Southern (12/9): Scored 18 points and had nine boards in the win.
- Nebraska (11/23): Scored 11 points, had eight rebounds and blocked four shots.
- Twice named to The American's Weekly Honor Roll.

2017-18 HIGHS

Points	19	SELA (12/12/17)
Rebounds	11	3x, last SC State (12/21/17)
Assists	1	4x, last at ECU (12/31/17)
Steals	1	5x, last at UConn (1/10/18)
Blocks	5	SELA (12/12/17)
FG made	8	3x, last at Stetson (12/19/17)
FG attempts	10	2x, last SELA (12/12/17)
3FG made		
3FG attempts		
FT made	4	SC State (12/21/17)
FT attempts	10	vs. #20 WVU (11/24/17)

CAREER HIGHS

Points	31	Miami (OH) (12/18/16)
Rebounds	17	Penn (12/12/16)
Assists	3	Md. ES (12/10/16)
Steals	2	Penn (12/12/16)
Blocks	6	2x, last vs. TCU (3/28/17)
FG made	13	vs. Miss State (11/17/16)
FG attempts	17	vs. Miss State (11/17/16)
3FG made	-	<u></u>
3FG attempts	1	ECU (1/3/17)
FT made	9	Miami (OH) (12/18/16)
FT attempts	12	Miami (OH) (12/18/16)

GAME-BY-GAME

										i .										
				Tot	al	3-Pc	oint	F-Th			Rebo	ounds	S							
Opponent	Date	gs	min	fg-fga	fg%	3fg-fga	3fg%	ft-fta	ft%	off	def	tot	avg	pf	а	to	blk	stl	pts	avg
WILLIAM & MARY	11/18/17		15	5-5	1.000	0-0	.000	3-4	.750	1	6	7	7.0	1	0	2	1	0	13	13.0
vs Nebraska	11/23/17	*	25	5-8	.625	0-0	.000	1-1	1.000	2	6	8	7.5	3	0	2	4	1	11	12.0
vs West Virginia University	11/24/17	*	20	4-7	.571	0-0	.000	3-10	.300	3	5	8	7.7	0	0	1	1	0	11	11.7
vs Saint John's (NY)	11/26/17	*	18	3-5	.600	0-0	.000	2-2	1.000	2	4	6	7.3	5	1	7	4	0	8	10.8
MISSOURI	11/30/17	*	27	6-7	.857	0-0	.000	0-1	.000	1	5	6	7.0	4	1	2	0	0	12	11.0
at Alabama	12/03/17	*	14	3-3	1.000	0-0	.000	0-0	.000	1	0	1	6.0	5	0	3	1	0	6	10.2
SOUTHERN UNIVERSITY	12/09/17	*	24	8-10	.800	0-0	.000	2-3	.667	3	6	9	6.4	3	0	0	0	1	18	11.3
SOUTHEASTERN LOUISIAN	12/12/17	*	30	8-10	.800	0-0	.000	3-4	.750	5	6	11	7.0	2	0	2	5	0	19	12.3
at Stetson	12/19/17	*	16	8-9	.889	0-0	.000	2-2	1.000	3	8	11	7.4	4	1	2	1	0	18	12.9
SOUTH CAROLINA STATE	12/21/17	*	23	7-9	.778	0-0	.000	4-9	.444	4	7	11	7.8	3	1	3	4	0	18	13.4
at Southern Methodist	12/27/17	*	25	3-4	.750	0-0	.000	0-2	.000	4	3	7	7.7	1	0	4	1	0	6	12.7
at East Carolina	12/31/17	*	18	3-4	.750	0-0	.000	0-3	.000	1	4	5	7.5	2	1	1	3	1	6	12.2
MEMPHIS	01/03/18	*	22	5-7	.714	0-0	.000	0-1	.000	2	2	4	7.2	3	0	3	2	0	10	12.0
TEMPLE	01/07/18	*	22	3-4	.750	0-0	.000	1-3	.333	3	6	9	7.4	3	0	6	1	1	7	11.6
at Connecticut	01/10/18	*	28	5-7	.714	0-0	.000	1-1	1.000	3	2	5	7.2	2	0	3	2	1	11	11.6
CINCINNATI	01/16/18	*	24	3-4	.750	0-0	.000	1-4	.250	2	7	9	7.3	0	0	1	1	0	7	11.3
Totals		15	351	79-103	.767	0-0	.000	23-50	.460	40	77	117	7.3	41	5	42	31	5	181	11.3

Games played: 16 Minutes per Game: 21.9 Points per Game: 11.3 FG Percent: 76.7 3FG Percent: 0.0 FT Percent: 46.0 Rebounds Per Game: 7.3 Assists Per Game: 0.3 Turnovers Per Game: 2.6 Assist/Turnover Ratio: 0.1 Steals Per Game: 0.3 Blocks Per Game: 1.9

MISCELLANEOUS GAME STATS

Led team in scoring Led team in rebounds	17 37
Led team in assists	
Double Figure Points	38
Double Figure Rebounds	24
Double-Doubles	18
20-Point Games	5
30-Point Games	1
3+ Three Pointers	
5+ Assists	
3+ Steals	
3+ Blocks	34

			Minute	?S	Totals	S		3-Po	int		Free	Throw.	s	Rei	ounds									Scorin	ig
Year	GP	GS	Min	Avg	FG	FGA	Pct	FG	FGA	Pct	FT	FTA	Pct	Off	Def	Tot	Avg	PF	FO	Ast	T/O	Blk	Stl	Pts	Avg
2015-16	30	26	529	17.6	96	128	.750	0	0	.000	29	52	.558	54	122	176	5.9	75	1	10	49	70	3	221	7.4
2016-17	36	36	947	26.3	168	235	.715	0	1	.000	55	119	.462	12	214	343	9.5	90	2	20	90	94	9	391	10.9
2017-18	16	15	351	21.9	79	103	.767	0	0	.000	23	50	.460	40	77	117	7.3	41	2	5	42	31	5	181	11.3
Total	82	77	1,827	22.3	343	466	.736	0	1	.000	107	221	.484	22	413	636	7.8	206	5	35	181	195	17	793	9.7

COLLINSMITH

6-11 | 245 | r-sophomore | forward jacksonville, fla. | the bolles school



KNIGHT NOTES

2017-18

• Sat out due to NCAA transfer rules

2016-17 at GW

- Started 17 of 34 games as a freshman at George Washington
- Ranked third on the team in rebounds with 4.4 per game
- Was second on the team in blocked shots with 29
- Scored in double figures in six games
- Recorded first career double-double with 12 points and a career-high 11 rebounds against Saint Joseph's (12/30)
- Scored career-high of 22 points on 8-of-13 shooting against South Florida (12/3)
- Also hit the game-winning three-pointer with 3.5 seconds left against the Bulls

2018-19 HIGHS

Points	
Rebounds	
Assists	
Steals	
Blocks	
FG made	
FG attempts	
3FG made	
3FG attempts	
FT made	
FT attempts	

CAREER HIGHS

Points	22	USF (12/3/16)
Rebounds	11	at St. Joe's (12/30/16)
Assists	2	5x, last at UIC (3/20/17)
Steals	4	USF (12/3/16)
Blocks	4	Penn State (11/26/16)
FG made	8	USF (12/3/16)
FG attempts	13	USF (12/3/16)
3FG made	2	2x, last at St. Joe's (12/30/16)
3FG attempts	3	2x, last at UIC (3/20/17)
FT made	4	3x, last at St. Joe's (12/30/16)
FT attempts	8	2x, last USF (12/3/16)

MISCELLANEOUS GAME STATS

Led team in scoring	1
Led team in rebounds	4
Led team in assists	
Double Figure Points	6
Double Figure Rebounds	1
Double-Doubles	1
20-Point Games	1
30-Point Games	
3+ Three Pointers	
5+ Assists	
3+ Steals	1
3+ Blocks	4

CAREER STATISTICS

			Minut	es	Total	's		3-Pc	oint		Free	Throw	S	Reb	ounds									Scorin	ig
Year	GP	GS	Min	Avg	FG	FGA	Pct	FG	FGA	Pct	FT	FTA	Pct	Off	Def	Tot	Avg	PF	FO	Ast	T/O	Blk	Stl	Pts	Avg
2016-17	35	17	595	17.0	71	152	.467	10	26	.385	33	62	.532	44	111	155	4.4	95	1	16	43	29	16	185	5.3
Total	35	17	595	17.0	71	152	.467	10	26	.385	33	62	.532	44	111	155	4.4	95	1	16	43	29	16	185	5.3

GAME-BY-GAME

OVERALL STATISTICS

Orlando's Hometown Team Statistics UCF Combined Team Statistics All Games

RECORD:	OVERALL	HOME	AWAY	NEUTRAL
All Games	19-13	12-4	5-7	2-2
Conference	9-9	6-3	3-6	0-0
Non-conference	10-4	6-1	2-1	2-2

				Tot	al	3- P o	int	F-Thr	ow		Rebounds		6								
## Player	gp-gs	min	avg	fg-fga	fg%	3fg-fga	3fg%	ft-fta	ft%	off	def	tot	avg	pf	dq	а	to	blk	stl	pts	avg
01 BJ Taylor	16-14	494	30.9	80-201	.398	26-67	.388	68-101	.673	3	29	32	2.0	20	0	51	28	0	8	254	15.9
03 AJ Davis	31-31	1023	33.0	119-273	.436	30-91	.330	111-161	.689	60	175	235	7.6	65	0	67	65	12	29	379	12.2
24 Tacko Fall	16-15	351	21.9	79-103	.767	0-0	.000	23-50	.460	40	77	117	7.3	41	2	5	42	31	5	181	11.3
10 Dayon Griffin	32-4	877	27.4	95-271	.351	56-174	.322	31-53	.585	22	108	130	4.1	44	0	38	42	9	26	277	8.7
04 Ceasar DeJesus	32-32	877	27.4	94-226	.416	17-45	.378	69-93	.742	14	59	73	2.3	50	0	58	61	0	24	274	8.6
02 Terrell Allen	32-22	960	30.0	63-156	.404	10-30	.333	40-58	.690	21	75	96	3.0	77	2	88	55	0	43	176	5.5
22 Chance McSpadden	18-3	303	16.8	35-94	.372	7-33	.212	19-25	.760	14	39	53	2.9	16	0	10	30	2	13	96	5.3
21 Chad Brown	32-15	597	18.7	56-110	.509	0-0	.000	53-93	.570	57	90	147	4.6	72	1	5	26	34	16	165	5.2
33 Djordjije Mumin	29-21	338	11.7	27-75	.360	26-67	.388	3-4	.750	5	17	22	0.8	22	0	5	9	0	2	83	2.9
11 Rokas Ulvydas	26-2	277	10.7	22-46	.478	0-0	.000	17-30	.567	17	43	60	2.3	45	0	1	16	22	2	61	2.3
05 Myles Douglas	31-1	276	8.9	20-68	.294	5-29	.172	16-34	.471	4	29	33	1.1	29	0	9	25	1	1	61	2.0
51 Nathan Laing	20-0	51	2.6	0-4	.000	0-2	.000	0-0	.000	0	5	5	0.3	7	0	2	4	0	0	0	0.0
™ TEAM										48	57	105					28				
UCF	32	6424	6	90-1627	.424	177-538	.329	450-702	.641	305	803	1108	34.6	488	2	339	431	111	169	2007	62.7
Opponents	32	6426	7	18-1790	.401	201-608	.331	338-469	.721	321	764	1085	33.9	625	2	401	394	122	201	1975	61.7

Team Statistics	UCF	OPP
SCORING	2007	1975
Points per game	62.7	61.7
Scoring margin	+1.0	-
FIELD GOALS-ATT	690-1627	718-1790
Field goal pct	.424	.401
3 POINT FG-ATT	177-538	201-608
3-point FG pct	.329	.331
3-pt FG made per game	5.5	6.3
FREE THROW-ATT	450-702	338-469
Free throw pct	.641	.721
F-Throws made per game	14.1	10.6
REBOUNDS	1108	1085
Rebounds per game	34.6	33.9
Rebounding margin	+0.7	-
ASSISTS	339	401
Assists per game	10.6	12.5
TURNOVERS	431	394
Turnovers per game	13.5	12.3
Turnover margin	-1.2	-
Assist/turnover ratio	0.8	1.0
STEALS	169	201
Steals per game	5.3	6.3
BLOCKS	111	122
Blocks per game	3.5	3.8
Attendance	74174	95997
Home game-Avg/Game	16-4636	12-6682
Neutral site-Avg/game		4-3953

Date Opponent Score Att.												
11/10/1		W	88-79	6167								
11/15/1		W	68-65	4016								
11/18/1		W	75-64	4143								
11/23/1		W	68-59	3348								
11/24/1		L	45-83	2834								
11/26/1		L	43-46	1712								
11/30/1		L	59-62	5122								
12/03/1	7 at Alabama	W	65-62	13534								
12/09/17 SOUTHERN UNIVERSITY W 76-60 4139												
12/12/1		W	61-53	3449								
12/19/1		W	74-55	1918								
12/21/1	7 SOUTH CAROLINA STATE	W	89-64	3055								
* 12/27/1		L	51-56	6628								
* 12/31/1	7 at East Carolina	W	59-39	2946								
* 01/03/1	8 MEMPHIS	W	65-56	4298								
* 01/07/1	8 TEMPLE	W	60-39	4010								
* 01/10/1	8 at Connecticut	L	53-62	5065								
* 01/16/1	8 CINCINNATI	L	38-49	7565								
* 01/20/1	8 at South Florida	W	71-69	4611								
* 01/25/1		L	62-81	10506								
* 01/31/1		W	70-61	5233								
* 02/03/1	8 HOUSTON	L	65-69	4301								
* 02/06/1	8 at Cincinnati	L	40-77	8673								
* 02/11/1	8 at Memphis	W	68-64	7163								
* 02/14/1	8 SOUTH FLORIDA	W	72-57	4310								
* 02/17/1		W	52-37	4016								
* 02/21/1	8 at Tulsa	L	61-70	3342								
* 02/25/1		L	56-75	7119								
* 03/01/1	8 WICHITA STATE	Lot	71-75	5930								
* 03/04/1	8 TULANE	W	60-51	4420								
03/08/1	8 vs East Carolina	W	66-52	7918								
03/09/1	8 at Houston	L	56-84	8680								
* Conferen	* Conference game											

Score by periods	1st	2nd	ОТ	Total
Opponents	954	1012	9	1975
UCF	916	1086	5	2007

GAME-BY-GAME STATISTICS

Orlando's Hometown Team Statistics Team Game-by-Game All Games

Team Statistics

				Tota	ı	3-Po	int	F-Thre	ow		Reb	ound	s							
Opponent	Date	Score		fg-fga	fg%	3fg-fga	3fg%	ft-fta	ft%	off	def	tot	avg	pf	а	to	blk	stl	pts	avg
MERCER	11/10/17	88-79	W	30-56	.536	5-17	.294	23-37	.622	12	27	39	39.0	24	12	14	6	7	88	88.0
GARDNER-WEBB	11/15/17	68-65	W	19-49	.388	2-15	.133	28-40	.700	11	32	43	41.0	14	5	16	8	7	68	78.0
WILLIAM & MARY	11/18/17	75-64	W	26-56	.464	5-17	.294	18-22	.818	8	36	44	42.0	11	13	11	4	3	75	77.0
vs Nebraska	11/23/17	68-59	W	25-49	.510	4-9	.444	14-25	.560	9	28	37	40.8	16	12	17	4	6	68	74.8
vs West Virginia University	11/24/17	45-83	L	12-49	.245	1-12	.083	20-34	.588	15	24	39	40.4	16	4	27	3	6	45	68.8
vs Saint John's (NY)	11/26/17	43-46	L	14-53	.264	1-13	.077	14-23	.609	16	27	43	40.8	15	7	21	8	9	43	64.5
MISSOURI	11/30/17	59-62	L	23-52	.442	6-18	.333	7-12	.583	12	22	34	39.9	12	12	13	2	2	59	63.7
at Alabama	12/03/17	65-62	W	25-52	.481	7-15	.467	8-15	.533	10	27	37	39.5	19	15	20	3	8	65	63.9
SOUTHERN UNIVERSIT	12/09/17	76-60	W	28-53	.528	8-24	.333	12-16	.750	9	29	38	39.3	8	18	13	3	7	76	65.2
SOUTHEASTERN LOUISIANA	12/12/17	61-53	W	22-50	.440	2-15	.133	15-20	.750	8	28	36	39.0	17	7	11	6	5	61	64.8
at Stetson	12/19/17	74-55	W	31-57	.544	6-15	.400	6-8	.750	7	39	46	39.6	15	16	12	4	3	74	65.6
SOUTH CAROLINA STATE	12/21/17	89-64	W	32-54	.593	7-18	.389	18-30	.600	9	29	38	39.5	15	19	10	8	7	89	67.6
at Southern Methodist	12/27/17	51-56	L	20-54	.370	5-12	.417	6-14	.429	16	22	38	39.4	15	9	19	3	4	51	66.3
at East Carolina	12/31/17	59-39	W	21-53	.396	7-18	.389	10-19	.526	9	27	36	39.1	15	13	14	4	9	59	65.8
MEMPHIS	01/03/18	65-56	W	20-46	.435	6-18	.333	19-31	.613	9	24	33	38.7	13	10	11	5	8	65	65.7
TEMPLE	01/07/18	60-39	W	21-45	.467	5-13	.385	13-18	.722	8	26	34	38.4	11	11	15	2	7	60	65.4
at Connecticut	01/10/18	53-62	L	19-52	.365	5-21	.238	10-12	.833	11	18	29	37.9	18	11	15	2	7	53	64.7
CINCINNATI	01/16/18	38-49	L	15-50	.300	5-17	.294	3-10	.300	12	24	36	37.8	11	11	14	1	3	38	63.2
at South Florida	01/20/18	71-69	W	26-49	.531	6-13	.462	13-22	.591	7	25	32	37.5	15	9	10	1	4	71	63.6
at Wichita State	01/25/18	62-81	L	22-61	.361	7-25	.280	11-21	.524	12	26	38	37.5	20	9	10	3	3	62	63.5
CONNECTICUT	01/31/18	70-61	W	22-47	.468	5-15	.333	21-34	.618	12	26	38	37.5	14	10	11	2	2	70	63.8
HOUSTON	02/03/18	65-69	L	19-49	.388	6-16	.375	21-26	.808	8	26	34	37.4	18	11	13	5	5	65	63.9
at Cincinnati	02/06/18	40-77	L	13-46	.283	0-14	.000	14-22	.636	6	25	31	37.1	20	6	16	1	2	40	62.8
at Memphis	02/11/18	68-64	W	27-51	.529	6-16	.375	8-14	.571	9	19	28	36.7	14	14	13	7	6	68	63.0
SOUTH FLORIDA	02/14/18	72-57	W	24-46	.522	9-18	.500	15-19	.789	3	24	27	36.3	12	12	7	2	3	72	63.4
SOUTHERN METHODIS	02/17/18	52-37	W	17-45	.378	7-18	.389	11-14	.786	4	24	28	36.0	16	9	13	1	4	52	63.0
at Tulsa	02/21/18	61-70	L	21-49	.429	9-22	.409	10-14	.714	10	12	22	35.5	22	11	15	0	5	61	62.9
at Temple	02/25/18	56-75	L	16-49	.327	5-16	.313	19-30	.633	7	20	27	35.2	11	6	9	3	4	56	62.6
WICHITA STATE	03/01/18	71-75	Lot	23-56	.411	10-24	.417	15-23	.652	8	27	35	35.2	15	13	9	4	3	71	62.9
TULANE	03/04/18	60-51	W	19-48	.396	5-16	.313	17-24	.708	8	24	32	35.1	13	8	12	4	8	60	62.8
vs East Carolina	03/08/18	66-52	W	19-44	.432	8-18	.444	20-36	.556	9	19	28	34.8	14	9	9	1	10	66	62.9
at Houston	03/09/18	56-84	L	19-57	.333	7-20	.350	11-17	.647	11	17	28	34.6	19	7	11	1	2	56	62.7
UCF		2007		690-1627	.424	177-538	3.329	450-702	.641	305	803	1108	34.6	488	339	431	111	169	2007	62.7
Opponents		1975		718-1790	.401	201-608	8.331	338-469	.721	321	764	1085	33.9	625	401	394	122	201	1975	61.7

Games played: 32 Points per Game: 62.7 FG Percent: 42.4 3FG Percent: 32.9 FT Percent: 64.1

Rebounds Per Game: 34.6 Assists Per Game: 10.6 Turnovers Per Game: 13.5 Assist/Turnover Ratio: 0.8 Steals Per Game: 5.3 Blocks Per Game: 3.5



OPPONENT GAME-BY-GAME STATISTICS

Orlando's Hometown Team Statistics Opponent Game-by-Game **All Games**

Opponent Statistics

				Tota	ı	3-Po	int	F-Thr	ow	Rebounds		s								
Opponent	Date	Score		fg-fga	fg%	3fg-fga	3fg%	ft-fta	ft%	off	def	tot	avg	pf	а	to	blk	stl	pts	avg
MERCER	11/10/17	88-79	W	23-56	.411	12-29	.414	21-28	.750	9	19	28	28.0	28	14	14	1	5	79	79.0
GARDNER-WEBB	11/15/17	68-65	W	24-67	.358	7-16	.438	10-12	.833	11	25	36	32.0	27	11	11	1	10	65	72.0
WILLIAM & MARY	11/18/17	75-64	W	25-71	.352	9-28	.321	5-7	.714	11	25	36	33.3	20	17	7	3	6	64	69.3
vs Nebraska	11/23/17	68-59	W	21-61	.344	6-21	.286	11-13	.846	13	21	34	33.5	25	13	13	5	8	59	66.8
vs West Virginia Univers	11/24/17	45-83	L	32-70	.457	9-25	.360	10-14	.714	15	30	45	35.8	27	14	16	10	14	83	70.0
vs Saint John's (NY)	11/26/17	43-46	L	16-59	.271	7-27	.259	7-8	.875	16	28	44	37.2	25	8	22	15	9	46	66.0
MISSOURI	11/30/17	59-62	L	25-55	.455	8-19	.421	4-8	.500	11	20	31	36.3	14	15	9	4	2	62	65.4
at Alabama	12/03/17	65-62	W	22-51	.431	3-13	.231	15-23	.652	8	20	28	35.3	16	14	15	8	8	62	65.0
SOUTHERN UNIVERS	12/09/17	76-60	W	22-55	.400	8-16	.500	8-11	.727	7	18	25	34.1	13	11	12	0	5	60	64.4
SOUTHEASTERN LOL	12/12/17	61-53	W	19-53	.358	7-22	.318	8-13	.615	7	22	29	33.6	17	14	12	3	8	53	63.3
at Stetson	12/19/17	74-55	W	21-63	.333	3-14	.214	10-17	.588	9	19	28	33.1	11	9	4	1	7	55	62.6
SOUTH CAROLINA ST	12/21/17	89-64	W	21-56	.375	8-22	.364	14-16	.875	7	22	29	32.8	22	11	11	0	5	64	62.7
at Southern Methodist	12/27/17	51-56	L	23-55	.418	6-19	.316	4-8	.500	13	21	34	32.9	15	17	15	7	11	56	62.2
at East Carolina	12/31/17	59-39	W	15-47	.319	2-14	.143	7-13	.538	6	27	33	32.9	22	5	21	6	7	39	60.5
MEMPHIS	01/03/18	65-56	W	20-51	.392	7-17	.412	9-16	.563	10	24	34	32.9	22	12	15	0	7	56	60.2
TEMPLE	01/07/18	60-39	W	17-53	.321	4-22	.182	1-1	1.000	9	21	30	32.8	18	9	19	4	4	39	58.9
at Connecticut	01/10/18	53-62	L	19-44	.432	4-12	.333	20-21	.952	7	24	31	32.7	16	8	14	6	8	62	59.1
CINCINNATI	01/16/18	38-49	L	19-54	.352	5-20	.250	6-10	.600	11	24	35	32.8	13	15	9	6	6	49	58.5
at South Florida	01/20/18	71-69	W	24-58	.414	7-18	.389	14-16	.875	11	20	31	32.7	22	15	11	1	2	69	59.1
at Wichita State	01/25/18	62-81	L	27-62	.435	5-18	.278	22-30	.733	13	35	48	33.5	22	16	6	4	2	81	60.2
CONNECTICUT	01/31/18	70-61	W	22-54	.407	7-15	.467	10-11	.909	6	20	26	33.1	25	11	12	7	6	61	60.2
HOUSTON	02/03/18	65-69	L	27-59	.458	6-15	.400	9-18	.500	12	24	36	33.2	19	11	10	1	8	69	60.6
at Cincinnati	02/06/18	40-77	L	26-66	.394	10-32	.313	15-20	.750	17	31	48	33.9	20	17	10	6	8	77	61.3
at Memphis	02/11/18	68-64	W	21-51	.412	5-16	.313	17-19	.895	9	18	27	33.6	16	14	10	3	8	64	61.4
SOUTH FLORIDA	02/14/18	72-57	W	22-50	.440	7-16	.438	6-8	.750	6	20	26	33.3	18	11	8	0	1	57	61.2
SOUTHERN METHOD	02/17/18	52-37	W	11-43	.256	2-15	.133	13-19	.684	11	21	32	33.2	15	5	13	3	7	37	60.3
at Tulsa	02/21/18	61-70	L	23-43	.535	8-22	.364	16-19	.842	8	20	28	33.0	16	18	15	2	5	70	60.7
at Temple	02/25/18	56-75	L	29-57	.509	9-20	.450	8-10	.800	5	35	40	33.3	22	17	9	3	3	75	61.2
WICHITA STATE	03/01/18	71-75	Lot	31-66	.470	6-21	.286	7-12	.583	11	31	42	33.6	18	20	7	5	5	75	61.7
TULANE	03/04/18	60-51	W	19-54	.352	4-14	.286	9-16	.563	13	27	40	33.8	17	10	16	2	7	51	61.3
vs East Carolina	03/08/18	66-52	W	19-49	.388	6-14	.429	8-12	.667	12	22	34	33.8	25	8	20	1	3	52	61.0
at Houston	03/09/18	56-84	L	33-57	.579	4-16	.250	14-20	.700	7	30	37	33.9	19	11	8	4	6	84	61.7
Opponents		1975		718-1790	.401	201-608	3.331	338-469	.721	321	764	108	33.9	625	401	394	122	201	1975	61.7
UCF		2007		690-1627	.424	177-538	3.329	450-702	.641	305	803	110	34.6	488	339	431	111	169	2007	62.7

Games played: 32 Points per Game: 61.7

FG Percent: 40.1 3FG Percent: 33.1

FT Percent: 72.1

Rebounds Per Game: 33.9

Assists Per Game: 12.5 Turnovers Per Game: 12.3 Assist/Turnover Ratio: 0.8

Steals Per Game: 6.3

Blocks per Game: 3.8



CATEGORY LEADERS

Orlando's Hometown Team Statistics Category Leaders All Games

Points	G	Pts	Pts/G
AJ Davis	31	379	12.2
Dayon Griffin	32	277	8.7
Ceasar DeJesus	32	274	8.6
FG Percentage	FG	Att	Pct
Tacko Fall	79	103	.767
Chad Brown	56	110	.509
Rokas Ulvydas	22	46	.478
3-Point Percentage	3FG	Att	Pct
BJ Taylor	26	67	.388
Djordjije Mumin	26	67	.388
Ceasar DeJesus	17	45	.378
Free Throw Percentage	FG	Att	Pct
Chance McSpadden	19	25	.760
Djordjije Mumin	3	4	.750
Ceasar DeJesus	69	93	.742
Free Throw Attempts	G	Att	Att/G
AJ Davis	31	161	5.2
BJ Taylor	16	101	6.3
Ceasar DeJesus	32	93	2.9
Rebounds Average	G	Reb	Avg/G
AJ Davis	31	235	7.6
Tacko Fall	16	117	7.3
Chad Brown	32	147	4.6
Fouls	G	NO.	Per/G
Terrell Allen	32	77	2.4
Chad Brown	32	72	2.3
Foulouts	G	NO.	
Terrell Allen	32	2	
Tacko Fall	16	2	
Chad Brown	32	1	
Blocked Shots	G	NO.	Blk/G
Chad Brown	32	34	1.1
Tacko Fall	16	31	1.9
Rokas Ulvydas	26	22	0.8
Minutes	G	NO.	Min/G
AJ Davis	31	1023	33.0
Terrell Allen	32	960	30.0
Ceasar DeJesus	32	877	27.4

Scoring Average	G	Pts	Avg/G
BJ Taylor	16	254	15.9
AJ Davis	31	379	12.2
Tacko Fall	16	181	11.3
Tacko Fall	10	101	11.5
Field Goal Attempts	G	Att	Att/G
AJ Davis	31	273	8.8
Dayon Griffin	32	271	8.5
Ceasar DeJesus	32	226	7.1
Field Goals Made	G	Made	Made/G
AJ Davis	31	119	3.8
Dayon Griffin	32	95	3.0
Ceasar DeJesus	32	94	2.9
3-Point FG Attempts	G	Att	Att/G
Dayon Griffin	32	174	5.4
AJ Davis	31	91	2.9
Djordjije Mumin	29	67	2.3
3-Point FG Made	G	Made	Made/G
Dayon Griffin	32	56	1.8
AJ Davis	31	30	1.0
Djordjije Mumin	29	26	0.9
Djordjije Marilir	20	20	0.0
Rebounds	G	Reb	Reb/G
AJ Davis	31	235	7.6
Chad Brown	32	147	4.6
Dayon Griffin	32	130	4.1
Offensive Rebounds	G	NO.	Avg/G
AJ Davis	31	60	1.9
Chad Brown	32	57	1.8
Tacko Fall	16	40	2.5
Defensive Rebounds	G	NO.	Avg/G
AJ Davis	31	175	5.6
Dayon Griffin	32	108	3.4
Chad Brown	32	90	2.8
Assists	G	NO.	Ast/G
Terrell Allen	32	88	2.8
AJ Davis	31	67	2.2
Ceasar DeJesus	32	58	1.8
Steals	<u> </u>	NO.	StI/G
Terrell Allen	32	43	1.3
AJ Davis	31	29	0.9
Dayon Griffin	32	26	8.0
Turnovers	G	NO.	To/G
AJ Davis	31	65	2.1
Ceasar DeJesus	32	61	1.9
Terrell Allen	32	55	1.7

UCF TEAM HIGHS

Orlando's Hometown Team Statistics UCF Team High/Low Analysis **All Games**

UCF - TEAM GAME HIGHS

Points	89	SOUTH CAROLINA STATE (12/21/17)
	88	MERCER (11/10/17)
	75	WILLIAM & MARY (11/18/17)
Field Goals Made	32	SOUTH CAROLINA STATE (12/21/17)
	30	MERCER (11/10/17)
Field Goal Attempts	61	at Wichita State (01/25/18)
•	56	WILLIAM & MARY (11/18/17)
Field Goal Percentage	.593 (32-54)	SOUTH CAROLINA STATE (12/21/17)
•	.544 (31-57)	at Stetson (12/19/17)
	.531 (26-49)	at South Florida (01/20/18)
3 PT Field Goals Made	10	WICHITA STATE (03/01/18)
	8	SOUTHERN UNIVERSITY (12/09/17)
3 PT Field Goals Attempted	25	at Wichita State (01/25/18)
	22	at Tulsa (02/21/18)
3 PT Field Goal Percentage	.500 (9-18)	SOUTH FLORIDA (02/14/18)
	.462 (6-13)	at South Florida (01/20/18)
Free Throws Made	28	GARDNER-WEBB (11/15/17)
	21	HOUSTON (02/03/18)
Free Throws Attempts	40	GARDNER-WEBB (11/15/17)
	36	vs East Carolina (03/08/18)
Free Throw Percentage	.833 (10-12)	at Connecticut (01/10/18)
	.808 (21-26)	HOUSTON (02/03/18)
Rebounds	46	at Stetson (12/19/17)
	44	WILLIAM & MARY (11/18/17)
	39	MERCER (11/10/17)
Assists	19	SOUTH CAROLINA STATE (12/21/17)
	18	SOUTHERN UNIVERSITY (12/09/17)
	15	at Alabama (12/03/17)
Steals	10	vs East Carolina (03/08/18)
	8	at Alabama (12/03/17)
Blocked Shots	8	GARDNER-WEBB (11/15/17)
	8	SOUTH CAROLINA STATE (12/21/17)
	8	vs Saint John's (NY) (11/26/17)
	6	SOUTHEASTERN LOUISIANA (12/12/17)
Turnovers	27	vs West Virginia University (11/24/17)
	20	at Alabama (12/03/17)
Fouls	24	MERCER (11/10/17)
	21	at Wichita State (01/25/18)

OPPONENT TEAM HIGHS

Orlando's Hometown Team Statistics UCF Team High/Low Analysis

All Games

Opponent - GAME HIGHS

Points	84	at Houston (03/09/18)
	83	vs West Virginia University (11/24/17)
	79	MERCER (11/10/17)
Field Goals Made	33	at Houston (03/09/18)
	31	WICHITA STATE (03/01/18)
Field Goal Attempts	71	WILLIAM & MARY (11/18/17)
·	67	GARDNER-WEBB (11/15/17)
Field Goal Percentage	.579 (33-57)	at Houston (03/09/18)
· ·	.535 (23-43)	at Tulsa (02/21/18)
	.470 (31-66)	WICHITA STATE (03/01/18)
3 PT Field Goals Made	12	MERCER (11/10/17)
	9	at Temple (02/25/18)
3 PT Field Goals Attempted	32	at Cincinnati (02/06/18)
	28	WILLIAM & MARY (11/18/17)
3 PT Field Goal Percentage	.500 (8-16)	SOUTHERN UNIVERSITY (12/09/17)
	.450 (9-20)	at Temple (02/25/18)
Free Throws Made	22	at Wichita State (01/25/18)
	20	at Connecticut (01/10/18)
Free Throws Attempts	30	at Wichita State (01/25/18)
	23	at Alabama (12/03/17)
Free Throw Percentage	1.000 (1-1)	TEMPLE (01/07/18)
	.909 (10-11)	CONNECTICUT (01/31/18)
Rebounds	48	at Cincinnati (02/06/18)
	48	at Wichita State (01/25/18)
	45	vs West Virginia University (11/24/17)
	42	WICHITA STATE (03/01/18)
Assists	20	WICHITA STATE (03/01/18)
	18	at Tulsa (02/21/18)
	16	at Wichita State (01/25/18)
Steals	14	vs West Virginia University (11/24/17)
	10	GARDNER-WEBB (11/15/17)
Blocked Shots	15	vs Saint John's (NY) (11/26/17)
	8	at Alabama (12/03/17)
Turnovers	22	vs Saint John's (NY) (11/26/17)
	20	vs East Carolina (03/08/18)
Fouls	28	vs West Virginia University (11/24/17)
	28	MERCER (11/10/17)
	26	vs Nebraska (11/23/17)



UCF TEAM LOWS

Orlando's Hometown Team Statistics

UCF Team High/Low Analysis

All Games

UCF - GAME LOWS

A0 at Cincinnati (02/06/18)	Points	38	CINCINNATI (01/16/18)
Mathematics			,
Field Goals Made			,
14	Field Goals Made		,
Field Goal Attempts	Tield Godis Made		, ,
Field Goal Percentage	Field Goal Attempts		, , , ,
Field Goal Percentage	Tield Goal Attempts		,
264 (14-53) vs Saint John's (NY) (11/26/17)	Field Goal Percentage		,
300 (15-50) CINCINNATI (01/16/18) 3 PT Field Goals Made 0 at Cincinnati (02/06/18) 1 vs West Virginia University (11/24/17) 1 vs Saint John's (NY) (11/26/17) 3 PT Field Goals Attempted 9 vs Nebraska (11/23/17) 3 PT Field Goal Percentage 0.000 (0-14) at Cincinnati (02/06/18) 3 PT Field Goal Percentage 0.000 (0-14) at Cincinnati (02/06/18) 0.077 (1-13) vs Saint John's (NY) (11/26/17) 3 PT Field Goal Percentage 0.000 (0-14) at Cincinnati (02/06/18) 3 PT Field Goal Percentage 0.000 (0-14) at Schild John's (NY) (11/26/17) 3 PT Field Goal Percentage 0.000 (0-14) at Schild John's (NY) (11/26/17) 5 Pree Throws Made 1 CINCINNATI (01/16/18) 5 CINCINNATI (01/16/18) 5 Even Throws Attempts 1 at Schild Schi	Tield Goal Fercentage	, ,	,
3 PT Field Goals Made 1		` '	, , , ,
1	2 DT Field Cools Mode	, ,	, ,
1	3 PT Field Goals Made	-	, ,
A			, ,
3 PT Field Goals Attempted		•	, ,,
13			,
3 PT Field Goal Percentage	3 PT Field Goals Attempted	_	
March Marc			, , , , ,
133 (2-15) GARDNER-WEBB (11/15/17)	3 PT Field Goal Percentage		
Free Throws Made 3 (INCINNATI (01/16/18)) 7 MISSOURI (11/30/17) Free Throws Attempts 8 at Stetson (12/19/17) Free Throw Percentage .300 (3-10) (300 (3-10) (300/16/18) Free Throw Percentage .524 (11-21) (300 (3-10) (300/18/18) Rebounds 22 (300 (3-10) (300/18/18) 27 (300 (3-10) (300/18/18) 300 (3-10) (300/18/18) 28 (300 (3-10) (300/18/18) 300 (3-10) (300/18/18) 29 (300 (3-10) (300/18/18) 300 (3-10) (300/18/18) 29 (300 (3-10) (300/18/18) 300 (3-10) (300/18/18) Assists 4 (300 (300/18/18)) Assists 4 (300 (300/18/18)) Steals 2 (300 (300/18/18)) Steals 2 (300 (300/18/18)) 2 (300 (300/18/18)) 300 (300/18/18) 3 (300 (300/18/18)) 4 (300/18/18) 4 (300 (300/18/18)) 4 (300/18/18/18) 5 (300 (300/18/18)) 4 (300/18/18/18) 6 (300 (300/18/18)) 4 (300/18/18/18) 7 (300 (300/18/18)) 4 (300/18/18/18) 8 (300 (300/18/18)) 4 (300/18/18/18) 8 (300 (300/18/18)) 4 (300/18/18/18) 9 (300 (30		.077 (1-13)	, , , ,
Free Throws Attempts 8 at Stetson (12/19/17) Free Throw Percentage 300 (3-10) CINCINNATI (01/16/18) Free Throw Percentage 300 (3-10) CINCINNATI (01/16/18) Free Throw Percentage 22 at Tulsa (02/21/18) 27 at Temple (02/25/18) 27 at Temple (02/25/18) 28 at Connecticut (01/10/18) Assists 4 vs West Virgina University (11/24/17) 5 GARDNER-WEBB (11/15/17) 7 vs Saint John's (NY) (11/26/17) Steals 2 at Connecticut (01/10/18) 2 at Connecticut (01/10/18) Steals 2 at Connecticut (01/10/18) Steals 2 at Connecticut (01/10/18) C at Connecticut (03/09/18) C at Houston (03/09/18) C at Houston (03/09/18) C in Cincinnati (02/21/18) C in Cincinnati (02/20/6/18) C in Cincinnati (03/09/18) C in Cincinnati (02/01/18) C in Cincinn		.133 (2-15)	GARDNER-WEBB (11/15/17)
Free Throws Attempts 8 at Stetson (12/19/17) Free Throw Percentage 300 (3-10) CINCINNATI (01/16/18) Free Throw Percentage 300 (3-10) CINCINNATI (01/16/18) Rebounds 22 at Tulsa (02/21/18) Rebounds 27 SOUTH FLORIDA (02/14/18) 27 SOUTH FLORIDA (02/14/18) 29 at Connecticut (01/10/18) Assists 4 vs West Virginia University (11/24/17) 5 GARDNER-WEBB (11/15/17) 6 A USUAL (11/15/17) 7 SOUTHERN METHODIST (02/17/18) 8 SOUTHERN WEITHORIST (12/09/17) <	Free Throws Made	3	CINCINNATI (01/16/18)
12		7	MISSOURI (11/30/17)
Free Throw Percentage .300 (3-10) CINCINNATT (01/16/18) Rebounds 22 at Tulsa (02/25/18) 27 at Temple (02/25/18) 27 SOUTH FLORIDA (02/14/18) 29 at Connecticut (01/10/18) Assists 4 vs West Virginia University (11/24/17) 5 GARDNER-WEBB (11/15/17) 7 vs Saint John's (NY) (11/26/17) Steals 2 at Cincinnati (02/06/18) 2 MISSOURI (11/30/17) 2 CONNECTICUT (01/31/18) 4 SOUTHERN METHODIST (02/17/18) Blocked Shots 0 at Tulsa (02/21/18) Blocked Shots 0 at Tulsa (02/21/18) 1 at Cincinnati (02/06/18) 1 at Cincinnati (02/06/18) 1 at South Florida (01/20/18) 1 at South Florida (01/20/18) 1 at South Florida (01/20/18) 2 SOUTHERN METHODIST (02/17/18) 3 SOUTHERN METHODIST (02/17/18) 4 SOUTHERN METHODIST (02/17/18) 1 at South Florida (01/20/18)	Free Throws Attempts	8	at Stetson (12/19/17)
S24 (11-21) at Wichita State (01/25/18)		12	at Connecticut (01/10/18)
Rebounds 22 at Tulsa (02/21/18) 27 at Temple (02/25/18) 27 SOUTH FLORIDA (02/14/18) 29 at Connecticut (01/10/18) Assists 4 vs West Virginia University (11/24/17) 5 GARDNER-WEBB (11/15/17) 7 vs Saint John's (NY) (11/26/17) Steals 2 at Cincinnati (02/06/18) 2 MISSOURI (11/30/17) 2 CONNECTICUT (01/31/18) 2 at Houston (03/09/18) 4 SOUTHERN METHODIST (02/17/18) Blocked Shots 0 at Tulsa (02/21/18) 1 CINCINNATI (01/16/18) 1 at Cincinnati (02/06/18) 1 at Houston (03/09/18) 1 at South Florida (01/20/18) 1 SOUTHERN METHODIST (02/17/18) 1 vs East Carolina (03/08/18) 3 SOUTHERN UNIVERSITY (12/09/17) Turnovers 7 SOUTH FLORIDA (02/14/18) Total Control of (01/20/18) 01/20/18 4 SOUTHERN UNIVERSITY (12/09/17)	Free Throw Percentage	.300 (3-10)	CINCINNATI (01/16/18)
27		.524 (11-21)	at Wichita State (01/25/18)
27 SOUTH FLORIDA (02/14/18) 29 at Connecticut (01/10/18)	Rebounds	22	at Tulsa (02/21/18)
29 at Connecticut (01/10/18)		27	at Temple (02/25/18)
29 at Connecticut (01/10/18)		27	SOUTH FLORIDA (02/14/18)
Assists		29	,
Steals	Assists	4	
7			
Steals 2 at Cincinnati (02/06/18) 2 MISSOURI (11/30/17) 2 CONNECTICUT (01/31/18) 2 at Houston (03/09/18) 4 SOUTHERN METHODIST (02/17/18) Blocked Shots 0 at Tulsa (02/21/18) 1 CINCINNATI (01/16/18) 1 at Cincinnati (02/06/18) 1 at Houston (03/09/18) 1 at South Florida (01/20/18) 1 south Florida (03/08/18) 2 south FLORIDA (02/14/18) 3 SOUTHERN UNIVERSITY (12/09/17) Turnovers 7 SOUTH FLORIDA (02/14/18) Fouls 8 SOUTHERN UNIVERSITY (12/09/17)			·
2	Steals		, , , , ,
CONNECTICUT (01/31/18)	Cicuio		,
2			,
A SOUTHERN METHODIST (02/17/18)			, ,
Blocked Shots 0 at Tulsa (02/21/18) 1 CINCINNATI (01/16/18) 1 at Cincinnati (02/06/18) 1 at Houston (03/09/18) 1 at South Florida (01/20/18) 2 SOUTHERN METHODIST (02/17/18) 3 SOUTHERN UNIVERSITY (12/09/17) Turnovers 7 SOUTH FLORIDA (02/14/18) Fouls 8 SOUTHERN UNIVERSITY (12/09/17)			,
1 CINCINNATI (01/16/18) 1 at Cincinnati (02/06/18) 1 at Houston (03/09/18) 1 at South Florida (01/20/18) 1 SOUTHERN METHODIST (02/17/18) 1 vs East Carolina (03/08/18) 3 SOUTHERN UNIVERSITY (12/09/17) Turnovers 7 SOUTH FLORIDA (02/14/18) 10 at South Florida (01/20/18) Fouls 8 SOUTHERN UNIVERSITY (12/09/17)	Placked Shots		` ,
1 at Cincinnati (02/06/18) 1 at Houston (03/09/18) 1 at South Florida (01/20/18) 1 SOUTHERN METHODIST (02/17/18) 1 vs East Carolina (03/08/18) 3 SOUTHERN UNIVERSITY (12/09/17) Turnovers 7 SOUTH FLORIDA (02/14/18) 10 at South Florida (01/20/18) Fouls 8 SOUTHERN UNIVERSITY (12/09/17)	Blocked Silots		,
1 at Houston (03/09/18) 1 at South Florida (01/20/18) 1 SOUTHERN METHODIST (02/17/18) 1 vs East Carolina (03/08/18) 3 SOUTHERN UNIVERSITY (12/09/17) Turnovers 7 SOUTH FLORIDA (02/14/18) 10 at South Florida (01/20/18) Fouls 8 SOUTHERN UNIVERSITY (12/09/17)			,
1 at South Florida (01/20/18) 1 SOUTHERN METHODIST (02/17/18) 1 vs East Carolina (03/08/18) 3 SOUTHERN UNIVERSITY (12/09/17) Turnovers 7 SOUTH FLORIDA (02/14/18) 10 at South Florida (01/20/18) Fouls 8 SOUTHERN UNIVERSITY (12/09/17)			,
1 SOUTHERN METHODIST (02/17/18) 1 vs East Carolina (03/08/18) 3 SOUTHERN UNIVERSITY (12/09/17) Turnovers			,
1 vs East Carolina (03/08/18) 3 SOUTHERN UNIVERSITY (12/09/17) Turnovers 7 SOUTH FLORIDA (02/14/18) 10 at South Florida (01/20/18) Fouls 8 SOUTHERN UNIVERSITY (12/09/17)			
3 SOUTHERN UNIVERSITY (12/09/17) Turnovers 7 SOUTH FLORIDA (02/14/18) 10 at South Florida (01/20/18) Fouls 8 SOUTHERN UNIVERSITY (12/09/17)			,
Turnovers 7 SOUTH FLORIDA (02/14/18) 10 at South Florida (01/20/18) Fouls 8 SOUTHERN UNIVERSITY (12/09/17)			
10 at South Florida (01/20/18) Fouls 8 SOUTHERN UNIVERSITY (12/09/17)			. ,
Fouls 8 SOUTHERN UNIVERSITY (12/09/17)	Turnovers		,
			·
12 SOUTH FLORIDA (02/14/18)	Fouls		,
		12	SOUTH FLORIDA (02/14/18)

OPPONENT TEAM LOWS

Orlando's Hometown Team Statistics **UCF Team High/Low Analysis**

All Games

Opponent - GAME LOWS

Points	37	SOUTHERN METHODIST (02/17/18)
	39	TEMPLE (01/07/18)
	39	at East Carolina (12/31/17)
	49	CINCINNATI (01/16/18)
Field Goals Made	11	SOUTHERN METHODIST (02/17/18)
	16	vs Saint John's (NY) (11/26/17)
Field Goal Attempts	43	at Tulsa (02/21/18)
·	43	SOUTHERN METHODIST (02/17/18)
	47	at East Carolina (12/31/17)
Field Goal Percentage	.256 (11-43)	SOUTHERN METHODIST (02/17/18)
ū	.271 (16-59)	vs Saint John's (NY) (11/26/17)
	.321 (17-53)	TEMPLE (01/07/18)
3 PT Field Goals Made	2	at East Carolina (12/31/17)
	2	SOUTHERN METHODIST (02/17/18)
	4	TULANE (03/04/18)
3 PT Field Goals Attempted	12	at Connecticut (01/10/18)
	14	vs East Carolina (03/08/18)
3 PT Field Goal Percentage	.133 (2-15)	SOUTHERN METHODIST (02/17/18)
· ·	.182 (4-22)	TEMPLE (01/07/18)
Free Throws Made	1	TEMPLE (01/07/18)
	5	WILLIAM & MARY (11/18/17)
Free Throws Attempts	1	TEMPLE (01/07/18)
	8	at Southern Methodist (12/27/17)
Free Throw Percentage	.500 (4-8)	MISSOURI (11/30/17)
	.500 (9-18)	HOUSTON (02/03/18)
	.500 (4-8)	at Southern Methodist (12/27/17)
	.563 (9-16)	TULANE (03/04/18)
Rebounds	25	SOUTHERN UNIVERSITY (12/09/17)
	26	SOUTH FLORIDA (02/14/18)
	26	CONNECTICUT (01/31/18)
	28	at Tulsa (02/21/18)
Assists	5	SOUTHERN METHODIST (02/17/18)
7.00.000	5	at East Carolina (12/31/17)
	8	vs East Carolina (03/08/18)
	8	at Connecticut (01/10/18)
	8	vs Saint John's (NY) (11/26/17)
	10	TULANE (03/04/18)
Steals	1	SOUTH FLORIDA (02/14/18)
	3	at Temple (02/25/18)
Blocked Shots	0	MEMPHIS (01/03/18)
	0	SOUTHERN UNIVERSITY (12/09/17)
	0	SOUTH CAROLINA STATE (12/21/17)
	0	SOUTH FLORIDA (02/14/18)
	1	HOUSTON (02/03/18)
	1	vs East Carolina (03/08/18)
	1	GARDNER-WEBB (11/15/17)
	1	at South Florida (01/20/18)
	1	MERCER (11/10/17)
	1	at Stetson (12/19/17)
	3	at Temple (02/25/18)
Turnovers	4	at Stetson (12/19/17)
	7	WILLIAM & MARY (11/18/17)
Fouls	11	at Stetson (12/19/17)
	15	at Southern Methodist (12/27/17)
		,





UCF				Record	d: 0-0														
				FG	3P	FT	R	ebour	nds	Fo	uls	TΡ	AS	то	ST	Blocks		+/-	П
NO.	Name		Min	M-A	M-A	M-A	OR	DR	TOT	PF	FD	IP	AS	10	31	BS	BA	+/-	П
35	SMITH Collin	F	18:06	3-6	0-2	0-0	0	1	1	1	0	6	2	0	0	0	0	4	Ħ
24	FALL Tacko	С	18:06	8-8	0-0	1-4	2	0	2	2	4	17	0	3	1	4	0	10	П
1	TAYLOR B.J.	G	23:12	6-9	0-2	1-2	0	4	4	0	1	13	6	0	2	0	0	18	Ħ
2	ALLEN Terrell	G	24:48	0-3	0-1	1-2	0	1	1	2	1	1	4	1	2	0	0	-2	П
15	DAWKINS Aubrey	G	24:12	4-9	2-6	1-2	0	2	2	0	1	11	1	0	0	0	0	10	Ħ
10	GRIFFIN Dayon		10:08	2-5	1-4	0-0	0	1	1	0	0	5	1	2	1	0	0	12	Ħ
21	BROWN Chad		15:23	2-4	0-0	3-4	2	4	6	0	3	7	0	1	1	1	0	8	Ħ
3	FULLER JR Dre		09:59	1-4	0-2	0-0	0	3	3	0	0	2	2	0	1	0	0	6	П
4	DEJESUS Ceasar		15:34	6-7	0-1	0-0	0	2	2	0	0	12	4	2	2	0	0	6	ŀ
20	BERTZ Frank		16:02	3-5	2-4	0-0	2	2	4	0	1	8	0	0	2	0	0	4	Ĺ
22	MCSPADDEN Chance		16:03	1-4	0-3	0-0	1	2	3	0	0	2	0	0	1	2	0	13	l
5	DOUGLAS Myles		08:27	1-1	0-0	0-0	1	0	1	0	0	2	0	1	0	0	0	-4	ſ
Team							1	0	1			0		0					l
Totals				37-65	5-25	7-14	9	22	31	5	11	86	20	10	13	7	0	17	ſ

Shooting By Period								
1 st	FG% 19-31 (61.3)%							
	3PT%	3-12 (25)%						
	FT%	4-10 (40)%						
2 nd	FG%	18-34 (52.9)%						
	3PT%	2-13 (15.4)%						
	FT%	3-4 (75)%						
GM	FG%	37-65 (56.9)%						
	3PT%	5-25 (20)%						
	FT%	7-14 (50)%						

Flag	ler		Re	cord: (0-0																				
				FG	3P	FT	R	ebour	nds	Fo	uls			TΡ	Π.					TP AS	то	ST	Blocks		+/-
NO.	Name		Min	M-A	M-A	M-A	OR	DR	TOT	PF	FD	IP	AS	10	31	BS	BA	+/-							
10	TOTORIS Kris	F	24:33	2-4	1-2	0-0	2	2	4	0	1	5	1	0	0	0	0	2							
34	DAVIS DeMari	F	17:47	3-7	1-2	0-0	0	3	3	3	0	7	3	2	0	0	0	-10							
2	MCCALL Vaughn	G	35:02	10-16	3-7	0-0	1	0	1	2	1	23	2	1	0	0	1	-3							
3	SWACKHAMMER Logan	G	23:06	1-7	0-4	0-0	0	3	3	1	0	2	3	6	0	0	1	-13							
11	BROWN Damerit	G	29:45	5-11	1-6	0-0	0	2	2	0	2	11	2	2	2	0	0	-11							
22	BRUCE Phil		01:35	0-0	0-0	0-0	0	1	1	1	0	0	0	1	0	0	0	1							
5	JEAN Jeffercy		17:47	3-4	0-0	0-0	0	2	2	1	0	6	2	2	1	0	0	-16							
12	BLANCHARD Collin		15:26	0-6	0-2	0-0	1	3	4	1	1	0	2	1	0	0	4	-8							
13	JUOZAPAITIS Gedi		14:21	1-3	1-3	0-0	0	1	1	1	0	3	0	2	0	0	0	-19							
14	METZGER Chris		20:38	6-9	0-0	0-0	3	2	5	1	0	12	2	0	0	0	1	-8							
Team							7	3	10			0		3											
Totals				31-67	7-26	0-0	14	22	36	11	5	69	17	20	3	0	7	-17							
														Te	chni	cal F	ouls:	NONE							

Shooting By Period										
1 st	FG%	12-33 (36.4)%								
	3PT%	3-13 (23.1)%								
	FT%	0-0 (0)%								
2 nd	FG%	19-34 (55.9)%								
	3PT%	4-13 (30.8)%								
	FT%	0-0 (0)%								
GM	FG%	31-67 (46.3)%								
	3PT%	7-26 (26.9)%								
	FT%	0-0 (0)%								
-	and Dell	Dohoundo: 0.0								

	UCF	FLG					
Biggest lead	21 (1st 0:32)	2 (1st 19:21)					
Best Scoring Run	12 (1st 8:41)	10 (2 nd 13:15)					
Lead Changes	2						
Times Tied	4						
Time with Lead	36:07	02:17					

Points from	UCF	FLG		Period by Period Scoring							
Turnovers	26	8			2nd	TOT					
Paint	58	32		UCF	45	44	86				
Second Chance	10	13		UCF	45	41	00				
Fast Breaks	23	9		FLG	27	42	69				
Bench	38	21			21	42	69				