

GAME 5 • UCF VS SMU

2017 NATIONAL CHAMPIONS

9 BOWL APPEARANCES • 4 BOWL WINS • 5 CONFERENCE CHAMPIONSHIPS • 13 CONFERENCE PLAYERS OF THE YEAR

GAME INFORMATION

| Date | Saturday, Oct. 6 |
|----------------|-------------------------|
| | 7 p.m. ET |
| Site | Orlando, Fla. |
| | Spectrum Stadium |
| Surface | Berumuda Grass |
| Capacity | 44,206 |
| TV | ESPNU |
| Play-by-Play | Kevin Brown |
| Analyst | Andre Ware |
| Radio | AM 740/FM 96.9 The Game |
| Play-by-Play | Marc Daniels |
| Analyst | Gary Parris |
| Sideline | Jerry O'Neill |
| Pregame Host _ | Scott Adams |
| Twitter | @UCF_Football |
| Hashtag | |
| | |

SCHEDULE/RESULTS

| Aug. 30 | at UConn* (ESPNU) | W, 56-17 |
|---------|------------------------------|-----------|
| Sep. 8 | South Carolina State (ESPN3) | W, 38-0 |
| Sep. 15 | at UNC (ESPNU) | Canceled |
| Sep. 21 | FAU (ESPN) | W, 56-36 |
| Sep. 29 | Pittsburgh (ESPNU) | W, 45-14 |
| Oct. 6 | SMU* (ESPNU) | 7 p.m. |
| Oct. 13 | at Memphis* | TBA |
| Oct. 20 | at ECU* | TBA |
| Nov. 1 | Temple* (ESPN) | 7:30 p.m. |
| Nov. 10 | Navy* | TBA |
| Nov. 17 | (rv/rv) Cincinnati* | TBA |
| Nov. 23 | at (rv/rv) S. Florida* | TBA |
| | | |

RECORD BREAKDOWN

| Overall | 4-0 |
|--------------|-----|
| The American | 1-0 |
| Home | 3-0 |
| Away | 1-0 |
| Neutral | 0-0 |
| | |

A UCF WIN WOULD

- Be better than a loss
- Extend the Knights' nation-leading win streak to
- 18 games, which is a school and conference record
- Give UCF an 8-1 lead over SMU all-time
- Be the Knights' 11th straight home win, which would be tied for the longest ever by UCF



(12/13) **UCF KNIGHTS** (4-0, 1-0 AAC) Head Coach: Josh Heupel (Oklahoma, 2001) Record at UCF: 4-0 (1st Season) Overall Record: 4-0 (1st Season)

SMU MUSTANGS (2-3, 1-0 AAC) Head Coach: Sonny Dykes (Texas Tech, 1993) Record at SMU: 2-3 (1st Season) Overall Record: 43-49 (8th Season)

UCFACTS

➤ After starting 2018 with four wins, the Knights enter their fifth game of the season still holding the nation's longest winning streak at 17 games. A victory over SMU would extend the streak to 18, which is both a UCF and American Athletic Conference record.

➤ At the helm for UCF is new head coach Josh Heupel. Heupel came to the Knights after leading Missouri's offense to new heights over the last previous two years as the Tigers' offensive coordinator. The former Oklahoma All-American also spent time as the Sooners' offensive coordinator from 2011-14.

➤ The Knights have started 4-0 under Heupel, with wins over UConn, South Carolina State, FAU and Pittsburgh. After leading the nation in scoring last season (48.2ppg), UCF is currently seventh in the nation in scoring offense (48.8ppg) and third in the nation in total offense (582.8ypg).

➤ The UCF defense has gotten it done through turnovers again in 2018. Last season, the Knights finished second in the nation with a +1.31 turnover margin and with 10 turnovers through four games this season, UCF currently ranks fourth in all of FBS with a margin of +1.75.

✤ There are only two teams that rank in the Top 15 in the nation for scoring offense and scoring defense. Those two teams are last season's co-national champions, UCF and Alabama.

➡ The Black and Gold offense has been stellar on crucial third downs. UCF leads the entire nation in third down conversion percentage through four games, having connected on 31-of-50 (62.0 percent).

➤ The Knights moved up in both national polls again this week. Rising one spot, UCF now ranks 12th in the AP Top 25 Poll and 13th in the Amway Coaches Poll. It marks the highest that the program has ranked during the season outside the historic 2017 campaign.

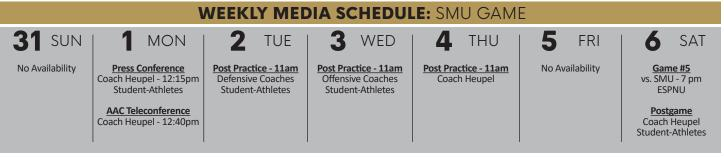
➤ With four straight wins to start the 2018 season, it marks just the second time in the program's FBS history that UCF has begun a season 4-0. The other time was last year's undefeated national championship campaign.

SERIES BREAKDOWN

| Overall: | UCF, 7-1 |
|----------------------|------------------|
| in Dallas: | UCF, 3-1 |
| in Orlando: | UCF, 4-0 |
| at Neutral location: | 0-0 |
| Streak: | UCF won 4 |
| Last meeting: | _ UCF 31, SMU 24 |
| | Nov. 4, 2017 |
| Last SMU win: | _ SMU 38, UCF 17 |
| | Oct. 15, 2011 |
| | |

Needing a late fourth-down stop, the UCF football team outlasted SMU on the road back on Nov. 4 of last season, 31-24. The then No. 14/15 Knights set a season-high with 615 yards of offense to improve to 8-0 on the season and 5-0 in American Athletic Conference play.

Quarterback McKenzie Milton threw for a then career-high 412 yards on 23-of-40 passing with one touchdown. The Kapolei, Hawaii, native notched the seventh most passing yards in a game in program history.





QUICK FACTS

GENERAL INFORMATION

| • | |
|------------------------|-------------------------------|
| School | University of Central Florida |
| City, State, Zip | Orlando, Fla., 32816 |
| Founded | 1963 |
| Enrollment | 67,000+ |
| Nickname | Knights |
| School Colors | Black and Gold |
| Stadium | Spectrum Stadium |
| Capacity | 44,206 |
| Surface | 419 Bermuda Grass |
| Affiliation/Conference | NCAA DI - FBS/American |
| President | Dr. Dale Whittaker |
| Director of Athletics | Dr. Daniel J. White |
| Ticket Office Phone | 407-UCF-1000 |
| | |

STRATEGIC COMMUNICATIONS

| Associate AD | Andy Seeley |
|-----------------|-----------------------------|
| Email | aseeley@athletics.ucf.edu |
| Cell | 407-342-1406 |
| Director | Daniel Forcella |
| Email | dforcella@athletics.ucf.edu |
| Cell | 207-650-6790 |
| Press Box Phone | 407-882-0386 |
| Website | UCFKnights.com |
| Twitter | @UCF_Football |
| Facebook | /UCFFootball |
| Instagram | UCF.Football |

UCF FOOTBALL STAFF

| Josh Heupel (DN) Villie Martinez (DN) tandy Shannon (UP) Corey Bell (DN) nane Burnham (DN) Jon Cooper (UP) Glen Elarbee (DN) |
|--|
| Corey Bell (DN) Corey Bell (DN) nane Burnham (DN) Jon Cooper (UP) Glen Elarbee (DN) |
| Corey Bell (DN) nane Burnham (DN) Jon Cooper (UP) Glen Elarbee (DN) |
| nane Burnham (DN) Jon Cooper (UP) Glen Elarbee (DN) |
| Jon Cooper (UP) Glen Elarbee (DN) |
| Glen Elarbee (DN) |
| |
| |
| Jeff Lebby (UP) |
| Nick Toth (DN) |
| nthony Tucker (DN) |
| Darrell Wyatt (DN) |
| Billy Ray Johnson |
| Cameron Coffman |
| Brandon Lawson |
| Marc Votteler |
| Steve Smith |
| Tony Gilbert |
| lan Scott |
| Matt O'Brien |
| Cliff Odom |
| Kurt Schmidt |
| e Rodney Hill |
| e Dave Young |
| e Derek Owings |
| Micah James |
| Jamie Schultz |
| Mitch Militello |
| |

FOOTBALL INFORMATION

| Bowl Seasons | 2005, 2007, 2009, 2010, |
|-----------------------------|---------------------------|
| 2012 | 2, 2013, 2014, 2016, 2017 |
| Basic Offense | Spread |
| Basic Defense | Multiple |
| First Year of Football/Firs | t Year of FBS Football |
| | 1979/1996 |
| All-Time Record | 247-209-1 (.537) |
| FBS Record (Since 1996) | 150-123 (.541) |
| Record At Spectrum | 53-20 (.714) |
| | |

ABOUT THE MUSTANGS

• SMU is in its first season under new head coach Sonny Dykes, who has the Mustangs out to a 2-3 start to 2018.

• The Mustangs have started American Athletic Conference play 1-0 after defeating Navy 31-30 in overtime.

• SMU's three losses were to North Texas, TCU and Michigan, and most recently defeated Houston Baptist at home.

TALE OF THE TAPE

UCF (4-0, 1-0 AAC)

| UCF | OPP |
|-------|--|
| 48.8 | 16.8 |
| 123 | 82 |
| 272.8 | 206.5 |
| 310.0 | 159.0 |
| 582.8 | 365.5 |
| 62% | 41% |
| 62.0 | 85.0 |
| 25:46 | 34:14 |
| 3-3/0 | 10-8/2 |
| | 48.8 123 272.8 310.0 582.8 62% 62.0 25:46 |

Individual Leaders

| individual L | caucis | | | | |
|--------------|--------|------|------|-----|-------|
| Rushing | Att | Net | Avg | TD | YPG |
| Killins Jr. | 45 | 233 | 5.2 | 3 | 58.2 |
| McCrae | 27 | 204 | 7.6 | 1 | 51.0 |
| Milton | 33 | 198 | 6.0 | 5 | 49.5 |
| | | | | | |
| Passing | C-A-I | | TD | | YPG |
| Milton | 84-13 | 37-3 | 13 | | 305.8 |
| | | | | | |
| Receiving | Rec | Yds | Avg | TD | YPG |
| Davis | 24 | 322 | 13.4 | 4 | 80.5 |
| Snelson | 15 | 197 | 13.1 | 1 | 65.7 |
| Nixon | 14 | 215 | 15.4 | 2 | 53.8 |
| | | | | | |
| Defense | U-A-1 | т | TFL | INT | FF-FR |
| Grant | 21-12 | 2-33 | 0.0 | 3 | 1-1 |
| Jasisnski | 14-15 | 5-29 | 3.5 | 1 | 0-0 |
| Evans | 6-15- | 21 | 1.5 | 0 | 0-1 |
| Moore | 12-6- | 18 | 1.0 | 0 | 0-0 |
| | | | | | |

SMU SCHEDULE S1 at North Texas (Stadium) L, 46-23 S7 #16 TCU (ESPN2) L, 42-12 at #19 Michigan (BTN) L, 45-20 S15 S22 Navy* (ESPNews) W, 31-30 (ot) Houston Baptist (ESPN3) W, 63-27 S29 06 at #12 UCF* (ESPNU) 7PM O20 at Tulane* TBA 027 Cincinnati* TRΔ N3 Houston* TBA N10 at UConn* TBA N16 Memphis* (ESPN2) 9PM

TBA

SMU (2-3, 1-0 AAC)

N24

at Tulsa*

| Team Statistics | SMU | OPP |
|-------------------------|-------|-------|
| Points/Game | 29.8 | 38.0 |
| First Downs | 91 | 123 |
| Rushing Yards/Game | 129.4 | 182.6 |
| Passing Yards/Game | 229.4 | 223.6 |
| Total Off. Yards/Game | 358.8 | 406.2 |
| Third Down Conv. | 32% | 47% |
| Penalty Yards/Game | 51.0 | 53.4 |
| Time of Poss. | 25:00 | 35:00 |
| Turnovers - INT/Fumbles | 6-3/3 | 9-3/6 |

Individual Leaders

| | eauers | | | | |
|-----------|--------|-----|------------|----------|----------|
| Rushing | Att | Net | Avg | TD | YPG |
| West | 65 | 343 | 5.3 | 4 | 68.6 |
| Jones | 31 | 103 | 3.3 | 0 | 25.8 |
| Brown | 24 | 86 | 3.6 | 0 | 21.5 |
| | | | | | |
| Passing | C-A-I | | TD | | YPG |
| Hicks | 48-93 | 8-2 | 5 | | 110.6 |
| Brown | 44-66 | 5-1 | 6 | | 135.2 |
| | | | | | |
| Receiving | Rec | Yds | Avg | TD | YPG |
| Proche | 31 | 426 | 13.7 | 5 | 85.2 |
| West | 17 | 171 | 10.1 | 1 | 34.2 |
| Roberson | 14 | 217 | 15.5 | 1 | 54.2 |
| | | | | | |
| Defense | U-A-1 | т | TFL | INT | FF-FR |
| Clemons | 31-9- | 40 | 1.5 | 1 | 1-0 |
| Mitchell | 18-12 | 20 | 4.5 | 0 | 1-0 |
| wittenen | 10-12 | -30 | <u>–,,</u> | <u> </u> | <u> </u> |
| Williams | 15-12 | | 2.5 | 0 | 1-0 |

LAST TIME OUT

The No. 13 UCF football team rolled to a 45-14 victory over visiting Pitt Saturday at Spectrum Stadium. The Knights sprinted out to a 31-7 halftime lead and cruised to a 45-14 victory. McKenzie Milton accounted for all six UCF touchdowns, either with his arm or his legs. Milton scored rushing touchdowns of 5 and 23 yards. He also passed for four touchdowns. Milton finished 18-of-34 passing for 328 yards to go along with his four scoring strikes. He rushed for 51 yards on 10 carries.

Adrian Killins Jr. was on the receiving end of 140 of Milton's passing yards. On the Knights' second possession, facing 3rd-and-7 at their own 31-yard line, Milton instructed Killins to hit an option route to the inside. That improvisation resulted in a 64-yard gain, which set up the Knights' first TD, a 5-yard Milton run. On the Knights' first possession of the second half, Milton and Killins effectively put the game away. Killins came open on a seam route, Milton hit him in stride and 71 yards later, the Knights were on top 38-7.

UCF, which came into the game scoring 50 points per game, could have scored more. The Knights settled for a field goal just before halftime after reaching the Pitt 4-yard line. Late in the third quarter, the Knights went for it on 4th-and-goal from the Panthers' 4-yard line and didn't convert.

Defensively, UCF held Pittsburgh to just 109 yards rushing on 33 carries. The Panthers were averaging 212 yards per game coming into the contest. The Knights also picked up another turnover and it was an important takeaway. With the Knights leading 21-7 and Pittsburgh threatening to score, Richie Grant stepped in front of a Kenny Pickett aerial at the UCF 8-yard line and returned it 25 yards.



ORLANDO'S HOMETOWN TEAM NOTES

AWESOME ACADEMICS

As a department, UCF has gone 10+ years (21 semesters) with an average GPA of 3.0+.
 This past spring, UCF Athletics posted a department-record 3.33 grade-point average. Last spring, more than 73 percent of UCF's 435 student-athletes posted a 3.0 or better, with 34% earning Dean's List honors (3.4 or better). A total of 41 Knights posted a 4.0 GPA last spring.
 The Knights' football team boasts a 984 NCAA Academic Progress Rate score. That ranks UCF No. 14 among all FBS institutions and No. 7 among public, non-military schools.
 As a department, UCF's NCAA Graduation Success Rate is at 94 percent. In the November ranking, UCF was No. 7 in the nation among FBS institutions. For four straight years, the Knights have boasted the best GSR among NCAA Division I FBS public institutions.

UCFASTER

➡ The Knights have scored on 28 of their 43 possessions this season (not including end-of-half, running-out-the clock scenarios). That's a rate of 65 percent.

✤ The Knights scored touchdowns on 6 of their 10 possessions vs. Pitt (excluding end-of-half, run-out-the clock scenarios).

▶ Of UCF's 28 scoring drives, 20 have taken less than 2:39 off the clock (71 percent).

>> Four of the Knights' scoring drives vs. South Carolina State took less than 45 seconds.

THESE GUYS ARE OFFENSIVE

▶ UCF boasted the No. 1 scoring offense in the nation, averaging 48.2 points per game in 2017. This season, UCF is No. 7, averaging 48.8 points per game.

>> The Knights have now scored **30+ points in 17 consecutive** games.

▶ UCF scored 50+ points in 5 games and 60+ 4 times in 2017. Both were school records. The Knights have scored 50 or more in 7 of their last 17 games. UCF has scored 40+ in 12 of 17. Knights and UNLV are the only non triple-option-based teams in the top five.

>> The Knights rank No. 3 in the nation in total offense, averaging 582.8 yards per game.

>> UCF ranks No. 5 in the nation in rushing offense, averaging 272.8 yards per game. The

DANGER! EXPLOSIVES!

 UCF averaged more than 10 explosive plays per game (plays of 20 yards or more) in 2017. The Knights are on the same pace this season, tallying 41 explosive plays (10.25 per game).
 The 71-yard touchdown pass from McKenzie Milton to Adrian Killins vs. Pitt last week was the Knights' longest play from scrimmage this season.

>> Of this season's 41 explosive plays, 10 have gone for TDs (5 passing, 4 rushing, 1 INT).

THOROUGH ON THIRD DOWN

>> UCF is No. 1 in the nation in 3rd-down efficiency.

>> The Knights have converted **31-of-50** opportunities on third down (62 percent).

BAKING TURNOVERS

>> UCF has created at least one turnover in each of its first 4 contests. The Knights rank No.

- 13 in the nation in turnovers gained (NCAA ranks overall number, not per game).
- ➡ Interceptions have accounted for 8 of the Knights' 10 takeaways.

>> The Knights are No. 4 in the nation in turnover margin (+1.75/game) this season.

>> UCF has not lost the turnover battle in a game this season.

✤ The Knights are No. 6 in the nation in turnovers lost. In 3 of 4 games, UCF has not committed a turnover.

NO FLY ZONE

UCF ranks No. 4 in the nation in interceptions (NCAA ranks overall number, not per game).
 The Knights are No. 7 in Pass Efficiency Defense (97.63).

▶ UCF is No. 10 in the nation in passing yards allowed, giving up just 159 yards per game through the air.

PERFECTION

▶ With its Chick-fil-A Peach Bowl victory over Auburn last season, UCF completed its first undefeated season in school history.

>> Four victories this season have pushed the nation's longest streak to 17 straight.

MEDIA POLICIES

INTERVIEW POLICY

All interviews must be coordinated through the UCF Athletics Strategic Communications Office. Please do not attempt to contact players, coaches or other team personnel directly by any means of communication, including personal phone numbers, email and social networking accounts.

Requests for student-athlete and assistant coach interviews are permitted as arranged through the strategic communications office. Interview requests with must be submitted to Andy Seeley or Daniel Forcella by 6 p.m. the day before.

HEAD COACH JOSH HEUPEL

Head coach Josh Heupel will be available for interviews during the weekly press conference at the Wayne Densch Center for Student-Athlete Leadership. The press conference begins with Coach Heupel at approximately 12:15 p.m. with players available immediately afterward. Heupel will also be available after practice one additional day per week.

FILMING AT PRACTICES

Practices are not open. To capture footage, please submit your request to Andy Seeley or Daniel Forcella.

POSTGAME INTERVIEWS

Coach Heupel and selected student-athletes will meet the media approximately 10 minutes after the conclusion of the game. UCF's locker room is closed to the media.

CREDENTIAL REQUESTS

All requests, home and away, for media credentials and scouting passes should be directed to the UCF Athletics Strategic Communications office at least one week in advance. The media will call entrance is at Gate 17. Parking passes for media will be distributed based on availability and priority.

COLLEGEPRESSBOX.COM

CollegePressBox.com is the official media website for American Athletic Conference football. Access and download weekly game notes, quotes, statistics, media guides and more for the conference and each of its 12 member schools throughout the season. Login information will be distributed to accredited media or you can apply for a password by sending an e-mail to password@collegepressbox. com.



| Overall | 4-0 |
|---------------------------------------|-------------------|
| The American | 1-0 |
| Non-Conference | 3-0 |
| Home | 3-0 |
| Away | 1-0 |
| Neutral | 0-0 |
| Current overall streak | Won 17 |
| Current home streak | Won 10 |
| Current road streak | Won 6 |
| Current neutral site streak | Won 1 |
| Current bowl streak | Won 1 |
| Last win 9/29/18, Pittsburg | h. 45-14 |
| Last loss 12/17/16, Arkansas Sta | |
| Day game | 1-0 |
| Night game | 3-0 |
| TV game | 4-0 |
| ESPN | 1-0 |
| ESPN3 | 1-0 |
| ESPNU | 2-0 |
| August | 1-0 |
| September | 3-0 |
| October | 0-0 |
| November | 0-0 |
| December | 0-0 |
| vs. FBS Top-25 teams | 0-0 |
| vs. FBS non-ranked teams | 3-0 |
| vs. FCS | <u> </u> |
| | |
| On artificial turf | 0-0 |
| On natural grass | <u>4-0</u> 4-0 |
| Scoring first | |
| Opponent scores first | 0-0 |
| Leading after 1st quarter | 4-0 |
| Trailing after 1st quarter | 0-0 |
| Tied after 1st quarter | 0-0 |
| Leading at halftime | 4-0 |
| Trailing at halftime | 0-0 |
| Tied at halftime | 0-0 |
| Leading after 3rd quarter | 4-0 |
| Trailing after 3rd quarter | 0-0 |
| Tied after 3rd quarter | 0-0 |
| Overtime | 0-0 |
| Scoring 0-14 points | 0-0 |
| Scoring 15-28 points | 0-0 |
| Scoring 28-39 points | 1-0 |
| Scoring 40+ points | 3-0 |
| Allowing 0-14 points | 2-0 |
| Allowing 15-28 points | 1-0 |
| Allowing 28+ points | 1-0 |
| With 100-yd rusher | 0-0 |
| Allow 100-yard rusher | 2-0 |
| With 300-yd passer | 3-0 |
| Allow 300-yard passer | 0-0 |
| Outgain opponent | 4-0 |
| Total offense 300+ yards | 4-0 |
| Allow 300+ yards total offense | 2-0 |
| Total offense 400+ yards | 4-0 |
| Allow 400+ yards total offense | 2-0 |
| No turnovers | 3-0 |
| Less than three turnovers | 3-0 |
| Three or more turnovers | <u> </u> |
| No takeaways | |
| Three or more takeaways | <u>0-0</u> 3-0 |
| · · · · · · · · · · · · · · · · · · · | |
| Commit fewer turnovers | 3-0 |
| Equal turnovers | 1-0 |
| Commit more turnovers | 0-0 |
| Control time of possession | 0-0 |
| Opponent controls time of possession | 4-0 |
| Games decided by 1-8 points | 0-0 |
| Games decided by 9-16 points | 0-0 |
| Games decided by 17+ points | 4-0 |
| Win Coin Toss | 2-0 |
| Lose Coin Toss | 2-0 |
| Black Jerseys | 2-0 |
| White Jerseys | 1-0 |
| Anthracite Jerseys | 1-0 |
| Pewter Jerseys | 0-0 |

OFFENSIVE NOTES

#HISMAN CANDIDATE

➡ Take your pick of alliterative nicknames, but magical, money, masterful all fit the bill. Junior quarterback McKenzie Milton finished eighth in voting for the Heisman Trophy and was awarded the Archie Griffin Award as the nation's best player by the Touchdown Club of Columbus. See Page 7 for more details.

QUARTERBACK NOTEBOOK

>> Milton was named the Walter Camp National Offensive Player of the Week after last week's performance vs. Pitt, accounting for 6 TDs and 379 yards.

➤ Milton ranks No. 3 in the nation in points responsible for per game. With 18 TDs responsible for this season, he has accounted for 108 points (27.0/game).

- >> Milton accounted for 6 TDs (3 rushing, 3 passing) vs. FAU as well.
- He has extended his streak of consecutive games with a TD pass to 18.

➤ Milton ranks No. 4 in the nation in total offense (355.3 ypg) and No. 12 in passing yards per game (305.8 ypg).

>> Milton is the only QB on the Knights' roster who has started a game.

GABE'S GRABS

➡ Sophomore Gabriel Davis ranks No. 2 in the American Athletic Conference and No. 31 in the nation in receptions per game. Davis has caught one touchdown pass in each game this season.

RECEIVER NOTEBOOK

Davis has **4 TD receptions** to **lead the team**.

>> Junior Dredrick Snelson has also been productive. He is averaging 5.0 catches per game.

Six different Knights receivers have caught TD passes this season -- Davis (4), Otis

Anderson (2), Tre Nixon (2), Snelson (1), Marlon Williams (1) and Michael Colubiale (1).

Ole Miss transfer Nixon had a stellar debut. 5 catches for 101 yds and 2 TDs at UConn.
 Unexpected additions -- In May, Nixon was granted immediate eligibility by the NCAA.
 Nixon saw action in 10 games at Mississippi last season. He was the Florida Dairy Farmers
 Class 7A Player of the Year in 2015. In June, more good news came as tight end Colubiale was granted a sixth year for a medical hardship after missing much of 2015.

>> Colubiale is the only Knights TE who has ever caught a pass in NCAA FBS action.

HE GOOOOOONE! (COPYRIGHT @TJ_LSUDAD)

➤ Adrian Killins Jr. received a great deal of hype from YouTube/Twitter football commentator @TJ_LSUDAD when he busted an 87-yard TD run at Michigan and a 100-yard kick return at ECU last in 2016. Killins also lit up the Internet, Twitter, etc. numerous times last season. His 96-yard sprint off right tackle vs. Memphis broke UCF and American Athletic Conference records for longest rush, longest TD rush and longest play from scrimmage. Killins posted two highlight-reel plays last week vs. Pitt, hauling in passes of 64 and 71 yards.

RUNNING BACK NOTEBOOK

Killins has 3 career 100-yard rushing games including a career-best 146 at SMU last year.
 Killins scored two rushing TDs vs. SC State, marking his 4th career multi-TD performance.
 Otis Anderson is listed as Utility on the depth chart, playing both WR and RB. He was UCF's leading rusher vs. UConn, Temple and Memphis in the AAC Championship in 2017.

Former walk-on Greg McCrae was awarded a scholarship early in 2018 preseason camp.

McCrae was the Knights' leading rusher with 64 yards on 10 carries vs. Pitt last week.

OFFENSIVE LINE NOTEBOOK

>> UCF ranks No. 1 in the nation in tackles for loss allowed (2.50 per game).

➡ The Knights are No. 4 in sacks allowed (0.5/game). FAU and Pitt scored the just 1 sack each against the Knights.

- ✤ Senior tackle Wyatt Miller has now started 38 games in his UCF career.
- >> Junior center Jordan Johnson has started 29 straight games.
- Senior guard Tyler Hudanick has started 21 games dating back to his freshman season.
- >> UCF's starting offensive line -- Miller, Hudanick, Johnson, Cole Schneider and Jake Brown
- -- have **started each game** this season.



DEFENSIVE NOTES

SAVAGE PAT

>> Middle linebacker Pat Jasinski led the team with 104 tackles in 2017. "Savage Pat" may look a bit more business-like this season with his fresh haircut, but it has been business as usual this season. He led the team in tackles in the first 2 games, tallying 11 vs. UConn and 8 vs. SC State. He also leads the team in tackles for loss with 3.5 TFLs. In addition to production on the field, he'll be looked to even more this season for leadership on the defense.

LINEBACKER NOTEBOOK

>> Junior Nate Evans has started the last two games. He led the team with 11 total tackles in last week's victory vs. Pitt.

>> Jasinski's average of 7.3 tackles/game ranks him No. 10 in the AAC.

>> Jasinski was the Knights' top tackler in 7-of-13 games last season.

>> Three different Knight linebackers have recorded interceptions -- Jasinski, Shawn Burgess-Becker and Eric Mitchell. All 3 of those picks came in the win vs. FAU.

>> Jasinski has played in all 42 games with 23 starts during his career.

>> As a redshirt freshman, Mitchell recorded 14 tackles last season. He has already eclipsed that mark with 18 total tackles.

PICK 'EM

>> The Knights racked up 20 interceptions last season, which ranked No. 2 in the nation. Of those 20 interceptions, 13 were tallied by the secondary. While UCF lost shutdown cornerback Mike Hughes in the first round of the NFL Draft, plenty of experience -- and interceptions -- return. Safety Kyle Gibson tied for the team lead with four INTs last year, while cornerback Brandon Moore, cornerback Nevelle Clarke and safety Antwan Collier also picked off opposing quarterbacks last season. The Knights have 8 INTs already this season with 5 coming from defensive backs.

SECONDARY NOTEBOOK

>> Grant has 3 interceptions this season to rank No. 3 in the nation (INT/gm). He saw action in all 13 games as a backup last season, but has started the first 4 games in 2018.

>> Grant ranks No. 27 in the nation in solo tackles, averaging 5.5/game.

>> Grant is also the team's leading tackler with 33 stops.

>> Gibson was a First-Team All-Conference selection in 2017. He tallied his first INT of the year against SC State.

>> Cornerback Brandon (Bam) Moore started 7 games and played in all 13 in 2017. This season, he has started all 4 games and has racked up 18 tackles and 4 PBUs (No. 2 on team). >> Clarke is pacing the team with 5 pass breakups.

>> Collier had his first career start at UConn, filling in for Gibson who was out for the first half after a targeting penalty in the Peach Bowl. Collier tallied his second career INT vs. SC State. >> The Knights have broken up 24 passes, 17 by DBs.

>> Six different DBs have recorded tackles for loss. Clarke and Rashard Causey each have 3.0 TFLs.

TITUS = TFL

>> Senior defensive end Titus Davis is tied for the team lead with 3.5 tackles for-loss. Davis moved to defensive end this year with UCF's switch to a 4-3 alignment. He had been playing outside linebacker in the 3-4 scheme used the last two seasons.

DEFENSIVE LINE NOTEBOOK

>> Davis made his 17th consecutive start last week.

>> Junior Brendon Hayes has started the last 3 games. He has recorded a pair of sacks to lead the team this season (1 vs. SCSU, 1 vs. Pitt).

>> Of the Knights' 7 sacks, defensive linemen account for more than half (4).

>> True freshman Randy Charlton started in his first-ever collegiate game at UConn. He tallied the first sack of his career last week vs. Pitt.

>> Joey Connors recorded his first start since the 2015 season in Week 1 at UConn and has started all 4 games.

>> Wooten, Connors and Davis have started all 4 games this season on the D-Line.

>> The Knights have plenty of depth up front. 13 defensive linemen have recorded at least 2 tackles this season.

THE AMERICAN

STANDINGS

| | American | Overall | Streak |
|---------------|----------|---------|--------|
| East | | | |
| Cincinnati | 1-0 | 5-0 | W6 |
| UCF | 1-0 | 4-0 | W17 |
| South Florida | 1-0 | 4-0 | W5 |
| Temple | 1-0 | 2-3 | L1 |
| East Carolina | 0-1 | 2-2 | W1 |
| UConn | 0-2 | 1-4 | L2 |
| | | | |

| West | | | |
|-----------------------|-----|-----|----|
| SMU | 1-0 | 2-3 | W2 |
| Tulane | 1-0 | 2-3 | W1 |
| Navy | 1-1 | 2-2 | L1 |
| Houston | 0-0 | 3-1 | W1 |
| Tulsa | 0-1 | 1-3 | L3 |
| Memphis | 0-2 | 3-2 | L1 |
| * - Division Champion | | | |

- Conference Champion

SCHEDULE

| 8 p.m. (ESPN) |
|--------------------|
| |
| 12 p.m. (ESPNU) |
| 12 p.m. (ESPNews) |
| 3:30 p.m. (Eleven) |
| 3:30 p.m. (CBSSN) |
| 7 p.m. (ESPNU) |
| 7 p.m. (CBSSN) |
| |

HONORS

| Offensive | Player of the | Week |
|-----------|---------------|------------|
| Sent 3 | | McKonzio N |

| Sept. 3 | McKenzie Milton, UCF |
|----------|---------------------------|
| Sept. 10 | D'Eriq King, Houston |
| Sept. 17 | Darrell Henderson, Mem |
| | Blake Barnett, S. Florida |
| Sept. 24 | McKenzie Milton, UCF |
| | |

Defensive Player of the Week

| Sept. 3 | Ed Oliver, Houston |
|----------|--------------------------|
| | Bryan Wright, Cincinnati |
| Sept. 10 | Sean Williams, Navy |
| Sept. 17 | Michael Dogbe, Temple |
| Sept. 24 | Quincy Roche, Temple |
| | |

Special Teams Player of the Week

| Thomas Bennett, Tulsa |
|----------------------------|
| Terrence Horne, S. Florida |
| Bennett Moehring, Navy |
| Reggie Roberson, SMU |
| |

Knights on the Honor Roll

Sept. 3

Richie Grant



KNIGHTS IN THE NFL

| • | |
|------------------|----------------------|
| Kamar Aiken | Philadelphia Eagles |
| Jordan Akins | Houston Texans |
| Blake Bortles | Jacksonville Jaguars |
| A.J. Bouye | Jacksonville Jaguars |
| Clayton Geathers | Indianapolis Colts |
| Shaquill Griffin | Seattle Seahawks |
| Shaquem Griffin | Seattle Seahawks |
| Mike Hughes | Minnesota Vikings |
| Charley Hughlett | Cleveland Browns |
| Kemal Ishmael | Atlanta Falcons |
| Brandon Marshall | Seattle Seahawks |
| Justin McCray | Green Bay Packers |
| Latavius Murray | Minnesota Vikings |
| KZMatt Prater | Detroit Lions |
| Josh Sitton | Miami Dolphins |
| Tre'Quan Smith | New Orleans Saints |
| | |

YOUNG KNIGHTS

UCF might bring back plenty of experience from the 2017 team, but that doesn't mean that the Knights aren't also a young squad.

In fact, UCF is among the youngest teams in the nation, if you take into account the percentage of underclassmen on the roster.

A staggering 69.1 percent of UCF's players are freshmen (true or redshirt) or sophomores.

Percentage of Underclassmen

| Team | Tot. | Fr. (Tr/RS) | So. | Team | Pct. |
|--------------|------|-------------|-----|------|------|
| Illinois | 78 | 39 (32/7) | 39 | 102 | 76.5 |
| App. State | 88 | 50 (32/18) | 38 | 117 | 75.2 |
| Cincinnati | 80 | 52 (35/17) | 28 | 111 | 72.1 |
| UCLA | 76 | 53 (36/17) | 23 | 106 | 71.7 |
| Wake Forest | 77 | 54 (29/25) | 23 | 108 | 71.4 |
| Virginia | 88 | 62 (44/18) | 36 | 124 | 71.0 |
| W. Michigan | 75 | 50 (30/20) | 25 | 106 | 70.8 |
| Ga. Southern | 82 | 52 (30/22) | 30 | 116 | 70.7 |
| Minnesota | 79 | 60 (33/27) | 19 | 113 | 69.9 |
| UCF | 85 | 57 (33/24) | 28 | 123 | 69.1 |

WATCH LISTS

UCF players have received 13 nominations for national award preseason watch lists heading into the 2018 season, including four separate honors for quarterback McKenzie Milton.

McKenzie Milton - Junior - Quarterback

| Maxwell Award |
|---|
| Davey O'Brien Award |
| Walter Camp Award |
| Manning Award |
| Trysten Hill - Junior - Defensive Lineman |
| Bednarik Award |
| Outland Trophy |
| Bronko Nagurski Trophy |
| Jordan Johnson - Junior - Offensive Lineman |
| Rimington Trophy |
| Outland Trophy |
| Kyle Gibson - Senior - Defensive Back |
| Jim Thorpe Award |
| Bronko Nagurski Trophy |
| Mac Loudermilk - Senior - Punter/Holder |
| Ray Guy Award |
| Mortell Award |

SPECIAL TEAMS NOTES

AUTO-MATT-IC

 Senior kicker Matthew Wright is in his fourth season as the Knights' placekicker, handling field goals and point-after touchdowns. For his career, he is 163-of-166 on PATs (.982), which ranks No. 2 on the UCF career charts. He is also No. 3 on the career field-goal accuracy chart at 45-of-59 (.763). He set the UCF career PATs record in last week's game vs. Pitt.

SPECIALIST NOTEBOOK

Wright also handles kickoff duties. He is averaging **57.6 yards per kickoff** with **9 touchbacks on 33 kickoffs**.

➤ Wright now has 298 points kicking in his career and is No. 2 on the career kick scoring chart at UCF. He is one of only eight UCF kickers ever to record 200 points or more. He is on pace to easily break the career kick scoring record of 314 by Shawn Moffitt (2011-14) and would be just the second kicker in UCF history to score more than 300 points.

Mac Loudermilk might be the most interesting punter in the nation, with his long hair and mountain man beard. Last season, he hit a career-best 69-yard punt vs. UConn and added a 62-yarder at Temple. He celebrated both by hitting imaginary home runs, complete with bat-flip.

➤ Loudermilk has punted 9 times this season with 3 efforts of 50+ and 2 inside the 20.

>> Loudermilk is also the Knights' holder for PATs and FGs.

➤ Loudermilk can do a bit of everything. His versatility was on display in the season-opening victory over FIU in 2017. Loudermilk's three punts vs. FIU were downed inside the 20-yard line. He also served as the holder on PAT/field goal attempts. Following the Knights' first score of the game, he successfully converted a pass to tight end Jordan Franks for a 2-point conversion. In the 2016 Spring Game, Loudermilk was playing tight end and hauled in a long TD reception.

>> Caleb Perez returns as the Knights' starting long snapper, completing the triumvirate of returning specialists. He did not have a bad snap on punts, field goals or PATs last season.

HISTORICAL NOTES

Milestone Home Attendance Marks

- Including an exhibition game against Team Moscow in 1992, a total of <u>5,534,945</u> have attended UCF home games since 1979.
- Including all games, home, away, neutral and exhibition, since 1979 a total of <u>11,438,378</u> have watched the Knights play in person.

 Since opening Spectrum Stadium in 2007, a total of <u>2,726,387</u> fans have attended UCF home football games.

Largest Home Crowds in UCF History

| | Opponent (Year) | Attendance |
|----------------|-----------------------------|------------|
| 1. | Tulsa (2005 - C-USA Champ.) | 51,978 |
| 2. | Virginia Tech (2000) | 50,220 |
| 3. | Miami (2009) | *48,453 |
| 4. | South Carolina (2013) | *47,605 |
| 5. | South Florida (2017) | *47,129 |
| 5. 6. 7. | South Florida (2008) | *46,805 |
| 7. | South Florida (2006) | 46,708 |
| 8. | Marshall (2007) | *46,103 |
| 9. | South Florida (2013) | *45,952 |
| 10. | Boston College (2011) | *45,671 |
| * - Se | ellout | |

UCF played at the Florida Citrus Bowl from 1979-06 until Spectrum Stadium opened in 2007.


Largest Away Crowds in UCF History

| | Opponent (Year) | Attendance |
|-----|-------------------|------------|
| 1. | Michigan (2016) | 109,295 |
| 2. | Ohio State (2012) | 104,745 |
| 3. | Penn State (2002) | 103,029 |
| 4. | Penn State (2004) | 101,715 |
| 5. | Texas (2009) | 101,003 |
| 6. | Penn State (2013) | 92,855 |
| 7. | Florida (2006) | 90,210 |
| 8. | Georgia (1999) | 86,117 |
| 9. | Florida (1999) | 85,346 |
| 10. | Alabama (2000) | 83,818 |
| | | |

| RECORD AT SPECTRUM STADIUM | |
|----------------------------|-------------|
| OVERALL | 53-20 |
| CONFERENCE | 33-11 |
| POSTSEASON | 2-0 |
| Outscored Opponents | 2,299-1,337 |

| GAM | ES (without | 1992 exhibition game) | | |
|--|---|---|--------------------------|--|
| 1 | 9/22/79 | at St. Leo | W | 21-0 |
| 100 | 10/8/88 | New Haven | L | 23-31 |
| 200 | 9/27/97 | at Auburn | L | 14-41 |
| 250 | 11/24/01 | Louisiana-Lafayette | W | 31-0 |
| 300 | 9/9/06 | at Florida | L | 0-42 |
| 350 | 9/4/10 | South Dakota | W | 38-7 |
| 400 | 11/29/13 | S. Florida | W | 23-20 |
| 450 | 11/18/17 | at Temple | W | 45-19 |
| 457 | 9/29/18 | Pittsburgh | W | 45-14 |
| ном | IE WINS | | | |
| 1 | 9/29/79 | Fort Benning | | 7-6 |
| 100 | 10/26/02 | Akron | | 28-17 |
| 164 | 9/29/18 | Pittsburgh | | 45-14 |
| AWAY WINS (does not include neutral-sites) | | | | |
| AWA | Y WINS (do | es not include neutral-s | ites) | |
| <u>AWA</u> 1 | Y WINS (do 9/22/79 | es not include neutral-s at St. Leo | ites) | 21-0 |
| | | | ites) | 21-0 49-7 |
| 1 | 9/22/79 | at St. Leo | ites) | |
| 1 50 78 | 9/22/79 10/24/09 8/30/18 | at St. Leo at Rice | | 49-7 |
| 1 50 78 | 9/22/79 10/24/09 8/30/18 | at St. Leo at Rice at UConn | | 49-7 |
| 1 50 78 <u>FOO</u> | 9/22/79 10/24/09 8/30/18 | at St. Leo at Rice at UConn L SUBDIVISION ERA G/ | AMES | 49-7 56-17 |
| 1 50 78 <u>FOO</u> | 9/22/79 10/24/09 8/30/18 FBALL BOW 8/29/96 | at St. Leo at Rice at UConn L SUBDIVISION ERA G <i>I</i> William & Mary | AMES W | 49-7 56-17 39-33 |
| 1 50 78 <u>FOO</u> 1 100 | 9/22/79 10/24/09 8/30/18 IBALL BOW 8/29/96 11/13/04 | at St. Leo at Rice at UConn LSUBDIVISION ERA G/ William & Mary at Ball State | AMES W L | 49-7 56-17 39-33 17-21 |
| 1 50 78 FOO 1 100 250 273 | 9/22/79 10/24/09 8/30/18 IBALL BOW 8/29/96 11/13/04 10/15/16 9/29/18 | at St. Leo at Rice at UConn LSUBDIVISION ERA G/ William & Mary at Ball State at UConn | AMES W L W W | 49-7 56-17 39-33 17-21 24-16 |
| 1 50 78 FOO 1 100 250 273 | 9/22/79 10/24/09 8/30/18 IBALL BOW 8/29/96 11/13/04 10/15/16 9/29/18 | at St. Leo at Rice at UConn LSUBDIVISION ERA G/ William & Mary at Ball State at UConn Pittsburgh | AMES W L W W | 49-7 56-17 39-33 17-21 24-16 |
| 1 50 78 FOO' 1 100 250 273 FOO' | 9/22/79 10/24/09 8/30/18 TBALL BOW 8/29/96 11/13/04 10/15/16 9/29/18 TBALL BOW | at St. Leo at Rice at UConn L SUBDIVISION ERA G/ William & Mary at Ball State at UConn Pittsburgh L SUBDIVISION ERA W | AMES W L W W | 49-7 56-17 39-33 17-21 24-16 45-14 |
| 1 50 78 FOO [•] 1 100 250 273 FOO [•] 1 | 9/22/79 10/24/09 8/30/18 IBALL BOW 8/29/96 11/13/04 10/15/16 9/29/18 IBALL BOW 8/29/96 | at St. Leo at Rice at UConn LSUBDIVISION ERA G/ William & Mary at Ball State at UConn Pittsburgh LSUBDIVISION ERA W William & Mary | AMES W L W W | 49-7 56-17 39-33 17-21 24-16 45-14 39-33 |

MILTON FOR #HISMAN



MCKENZIE MILTON JUNIOR

QUARTERBACK 5-11 • 185 KAPOLEI, HAWAII **MILILANI HS**

2018 HONORS

- Walter Camp National Player of the Week (Gm4)
- AAC Offensive Player of the Week (Gm3)
- Manning Award Star of the Week (Gm3)
- AAC Offensive Player of the Week (Gm1)
- Manning Award Star of the Week (Gm1)
- Maxwell Award Who's Hot (Gm1)

2017 HONORS

- American Athletic Conference Player of the Year
- Archie Griffin National Player of the Year
- Chick-fil-A Peach Bowl Offensive MVP
- Phil Steele All-American
- American Athletic Conference Championship MVP
- Manning Award Finalist
- Eighth in Heisman Voting
- Walter Camp Award Semifinalist
- Davey O'Brien Award Semifinalist
- Maxwell Award Semifinalist
- Four-time AAC Player of the Week

2017 STATISTICAL RANKINGS

- 20.8 Points Responsible For #1 Returning QB in 2018
- 179.3 Passing Efficiency #1 Returning QB in 2018
- 4,037 Passing Yards #2 Returning QB in 2018
- 37 Passing Touchdowns #2 Returning QB in 2018
- 67.1 Completion Percentage #2 Returning QB in 2018
- 357.7 Total Offense Yards #2 Returning QB in 2018

2017 UCF RECORDS

- 4,037 Passing Yards in a Season • 37 Passing Touchdowns in a Season • 4,650 Total Yards in a Season
- 613 Quarterback Rushing Yards in a Season
- 179.3 Passing Efficiency in a Season
- 10.2 Passing Yards per Attempt in a Season
- 45 Touchdowns Responsible For in a Season
- 7 300-Yard Passing Games in a Season • 2 400-Yard Passing Games in a Season
- 15 Consecutive Completions
- 336.4 Passing Efficiency in a Game
- 92.3 Completion Percentage in a Game
- 19.7 Passing Yards per Attempt in a Game
- 562 Total Yards in a Game

2018 NATIONAL AWARD WATCH LISTS

- Manning Award
- Walter Camp Award
- Maxwell Award
- Davey O'Brien Award

COACHES POLL

| # | Team (1st Place) | Record | Points | Trend |
|----|------------------|--------|--------|-------|
| 1 | Alabama(61) | 5-0 | 1597 | — |
| 2 | Georgia | 5-0 | 1490 | +1 |
| 3 | Ohio State(1) | 5-0 | 1467 | +1 |
| 4 | Clemson(2) | 5-0 | 1417 | -2 |
| 5 | Oklahoma | 5-0 | 1313 | _ |
| 6 | LSU | 5-0 | 1285 | _ |
| 7 | Notre Dame | 5-0 | 1246 | +1 |
| 8 | West Virginia | 4-0 | 1055 | +4 |
| 9 | Auburn | 4-1 | 1049 | +1 |
| 10 | Washington | 4-1 | 1027 | +1 |
| 11 | Penn State | 4-1 | 1002 | -2 |
| 12 | Wisconsin | 3-1 | 797 | +1 |
| 13 | UCF | 4-0 | 763 | +1 |
| 14 | Stanford | 4-1 | 753 | -7 |
| 15 | Kentucky | 5-0 | 690 | +2 |
| 16 | Michigan | 4-1 | 627 | -1 |
| 17 | Miami | 4-1 | 587 | -1 |
| 18 | Oregon | 4-1 | 453 | +2 |
| 19 | Michigan State | 3-1 | 376 | -1 |
| 20 | Texas | 4-1 | 342 | +2 |
| 21 | Oklahoma State | 4-1 | 255 | _ |
| 22 | Colorado | 4-0 | 170 | NR |
| 23 | Virginia Tech | 3-1 | 167 | +1 |
| 24 | Boise State | 3-1 | 160 | +1 |
| 25 | NC State | 4-0 | 121 | NR |
| | | | | |

AP POLL

| # | Team (1st Place) | Record | Points | Trend |
|----|------------------|--------|--------|-------|
| 1 | Alabama(58) | 5-0 | 1497 | — |
| 2 | Georgia | 5-0 | 1405 | _ |
| 3 | Ohio State(1) | 5-0 | 1395 | +1 |
| 4 | Clemson(1) | 5-0 | 1278 | -1 |
| 5 | LSU | 5-0 | 1233 | _ |
| 6 | Notre Dame | 5-0 | 1216 | +2 |
| 7 | Oklahoma | 5-0 | 1193 | -1 |
| 8 | Auburn | 4-1 | 1002 | +2 |
| 9 | West Virginia | 4-0 | 998 | +3 |
| 10 | Washington | 4-1 | 978 | +1 |
| 11 | Penn State | 4-1 | 920 | -2 |
| 12 | UCF | 4-0 | 759 | +1 |
| 13 | Kentucky | 5-0 | 707 | +4 |
| 14 | Stanford | 4-1 | 700 | -7 |
| 15 | Michigan | 4-1 | 687 | -1 |
| 16 | Wisconsin | 3-1 | 642 | -1 |
| 17 | Miami | 4-1 | 600 | -1 |
| 18 | Oregon | 4-1 | 462 | +1 |
| 19 | Texas | 4-1 | 403 | -1 |
| 20 | Michigan State | 3-1 | 281 | +1 |
| 21 | Colorado | 4-0 | 225 | NR |
| 22 | Florida | 4-1 | 210 | NR |
| 23 | NC State | 4-0 | 118 | NR |
| 24 | Virginia Tech | 3-1 | 89 | NR |
| 25 | Oklahoma State | 4-1 | 88 | NR |



THE LAST TIME

| TEAM | UCF | | OPPONENT | |
|-----------------------------|---|----------------|--|--------------|
| 90+ offensive plays | Maryland (91) | 9/17/16 | South Carolina State (90) | 9/8/18 |
| 500+ of total offense | Pittsburgh (568) | 9/29/18 | Memphis (753) | 12/2/17 |
| 600+ of total offense | at UConn (652) | 8/30/18 | Memphis (753) | 12/2/17 |
| 700+ of total offense | Memphis (726) | 12/2/17 | Memphis (753) | 12/2/17 |
| 500+ team passing yards | | | USF (503) | 11/24/17 |
| Two players 100 yds passing | at Tulane (Bo Schneider, 236; Tyler Harris, 156) | 10/3/15 | at Cincinnati (Gunner Kiel, 319; Hayden Moore, 15 | 4) 10/31/15 |
| 300+ team rushing yards | South Carolina State (316) | 9/8/18 | at USF (351) | 11/26/16 |
| Two players 100 yds rushing | Marshall (Kevin Smith, 166; Jason Peters, 108) | 10/4/06 | Memphis (Darrell Henderson, 109; Patrick Taylor, 1 | LO7) 12/2/17 |
| 100 rush, 100 rec, 300 pass | Memphis | 12/2/17 | Memphis | 12/2/17 |
| | Otis Anderson (113 rushing) | | Darrell Henderson (109 rushing), Patrick Taylor (| 107 rushing) |
| | Tre'Quan Smith (161 receiving), Dredrick Snelson (1 | .45 receiving) | Anthony Miller (195 receiving), Sean Dykes (161 | receiving) |
| | McKenzie Milton (494 passing) | | Riley Ferguson (471 passing) | |
| Three defensive scores | vs. Tulane (Drico Johnson - fum + int; Saquill Griffn - i | nt) 11/5/16 | | |
| Recover onside kick | East Carolina | 11/19/15 | UAB | 11/24/12 |
| Record a safety | FIU | 8/31/17 | Temple | 10/15/16 |
| Come from down 10 points | UConn (13 points, 13-0) | 10/22/16 | Furman (12 points, 12-0) | 9/19/15 |
| Score on first play of game | at Rice (Hodges to Guyton, 76) | 10/24/09 | | |
| Win on final snap of reg. | at ECU (32-30, Holman to Perriman, 51) | 12/4/14 | vs. Penn State (Sam Ficken 36-yard field goal) | 8/30/14 |
| Convert two-point conv. | FIU (Mac Loudermilk to Jordan Franks) | 8/31/17 | at Temple (2x) | 10/17/15 |

_

INDIVIDUAL

| 50+ passing attempts | Tulsa (McKenzie Milton, 52) | 11/19/16 | East Carolina (Blake Kemp, 50) | 11/19/15 |
|-------------------------------|---|----------|--|----------|
| 60+ passing attempts | | | Louisiana Tech (Tim Rattay, 64) | 9/5/98 |
| 30+ completions | BYU (Justin Holman, 30) | 10/9/14 | Memphis (Riley Ferguson, 30) | 12/2/17 |
| 40+ completions | | | Louisiana Tech (Tim Rattay, 46) | 10/23/99 |
| 400+ yards passing | Memphis (McKenzie Milton, 494) | 12/2/17 | Memphis (Riley Ferguson, 471) | 12/2/17 |
| 500+ yards passing | | | USF (Quinton Flowers, 503) | 11/24/17 |
| 5+ passing touchdowns | at UConn (McKenzie Milton, 5) | 8/30/18 | at Cincinnati (Gunner Kiel, 5) | 10/21/15 |
| 6+ passing touchdowns | Liberty (Darin Hinshaw, 6) | 11/6/93 | at Kent State (Jose Davis, 6) | 10/4/97 |
| 30+ rushing attempts | Marshall (Brynn Harvey, 30) | 10/8/11 | at Temple (Jahad Thomas, 30) | 10/17/15 |
| 200+ rushing yards | UTEP (Latavius Murray, 233) | 11/25/11 | at Syracuse (Walter Reyes, 241) | 9/20/03 |
| 4+ rushing touchdowns | Tulsa (Kevin Smith, 4) | 12/1/07 | at Syracuse (Walter Reyes, 4) | 9/20/03 |
| 5+ rushing touchdowns | | | Virginia Tech (Lee Suggs, 5) | 11/11/00 |
| 200+ yards receiving | vs. Nevada (Brandon Marshall, 210) | 12/24/05 | USF (Tyre McCants, 227) | 11/24/17 |
| 3+ receiving touchdowns | at Cincinnati (Tre'Quan Smith, 3) | 10/7/17 | Memphis (Anthony Miller, 3) | 12/2/17 |
| 75-yard touchdown reception | at SMU (Gabriel, Davis, 80) | 11/4/17 | USF (Darnel Salomon, 83) | 11/24/17 |
| 70-yard non-scoring reception | Maryland (Jordan Akins, 71) | 9/17/16 | Austin Peay (Kyran Moore, 74) | 10/28/17 |
| 50+ yard field goal | UConn (Matthew Wright, 50) | 10/22/16 | at South Carolina (Elliott Fry, 52) | 9/26/15 |
| 4+ field goals | South Carolina State (Matthew Wright, 4) | 9/3/16 | at Houston (Kyle Bullard, 4) | 10/2/14 |
| 5+ field goals | | | Southern Miss (Danny Hrapmann, 5) | 11/12/11 |
| 3+ sacks | Cincinnati (Errol Clarke, 3) | 11/22/16 | at Tulane (Royce LaFrance, 3) | 10/3/15 |
| 3+ interceptions | | | at UConn (Andrew Adams, 3) | 11/1/14 |
| 2+ interceptions | Tulane (Shaquill Griffin, 2) | 11/5/16 | | |
| Interception for TD | FAU (Shawn Burgess-Becker) | 9/21/18 | at SMU (Jordan Wyatt, 36) | 11/4/17 |
| Fumble return for TD | Austin Peay (Shaquem Griffin, 20) | 10/28/17 | at USF (Juwuan Brown, 22) | 11/26/16 |
| Kickoff return for TD | USF (Mike Hughes, 95) | 11/24/17 | Austin Peay (Kyran Moore, 91) | 10/28/17 |
| Opening kickoff for TD | at Tulane (Quincy McDuffie, 95) | 11/20/10 | Pittsburgh (Lowell Robinson, 97) | 10/13/06 |
| 70-yard punt | at East Carolina (Caleb Houston, 70) | 10/1/16 | Tulane (Ross Thevenot, 77) | 11/21/09 |
| Punt return for TD | ECU (Mike Hughes, 66) | 10/14/17 | Pittsburgh (1st Qtr, Rafael Araujo-Lopes) | 9/29/18 |
| Blocked punt for TD | Cincinnati (Justin McDonald, 23) | 11/12/16 | vs. Arkansas State (1st Qtr, B.J. Edmonds) | 12/17/16 |
| Blocked punt | Cincinnati (Justin McDonald, 23) | 11/12/16 | vs. Arkansas State (1st Qtr, B.J. Edmonds) | 12/17/16 |
| Blocked field goal | South Carolina State (1st Qtr, A.J. Wooten) | 9/8/18 | FIU (4th Qtr, Darrian Dyson) | 9/3/15 |
| Blocked extra point | Austin Peay (2nd Qtr, A.J. Wooten) | 10/28/17 | vs. Auburn (4th Qtr, Derrick Brown) | 1/1/18 |
| | | | | |



RECORDS WATCH

| CAI | CAREER POINTS SCORED | | | | | |
|-----|----------------------|--------------|--------|--|--|--|
| Pla | yer | Years | Points | | | |
| 1 | Shawn Moffitt | 2011-14 | 314 | | | |
| 2 | Matthew Wright | 2015-Present | 298 | | | |
| 3 | Charlie Pierce | 1993-96 | 297 | | | |

CAREER FIELD GOALS MADE

| | | - | |
|------|----------------|--------------|-----|
| Play | yer | Years | FGs |
| 1 | Shawn Moffitt | 2011-14 | 53 |
| 2 | Ed O'Brien | 1984-87 | 50 |
| | Matt Prater | 2002-05 | 50 |
| 4 | Franco Grilla | 1989-92 | 47 |
| 5 | Charlie Pierce | 1993-96 | 46 |
| 6 | Matthew Wright | 2015-Present | 45 |

CAREER FIELD GOAL PERCENTAGE

| Play | yer | Years | Percentage |
|------|----------------|--------------|--------------|
| 1 | Michael Torres | 2006-07 | .771 |
| 2 | Shawn Moffitt | 2011-14 | .768 |
| 3 | Matthew Wright | 2015-Present | .763 (45-59) |
| 4 | Charlie Pierce | 1993-96 | .754 |
| 5 | Fred Waczewski | 1997-98 | .677 |

CAREER PAT PERCENTAGE

| Play | yer | Years | Percentage |
|------|----------------|----------------------------|------------|
| 1 | Michael Torres | 2006-07 | .987 |
| 2 | Matthew Wright | 2015-Present .982 (163-166 | |
| 3 | Charlie Pierce | 1993-96 | .975 |

CAREER PATs MADE

| Pla | yer | Years | PATs |
|-----|----------------|--------------|------|
| 1 | Matthew Wright | 2015-Present | 163 |
| 2 | Charlie Pierce | 1993-96 | 159 |

CAREER YARDS PER PUNT

| Play | ver | Years | Avg. |
|------|------------------|--------------|------|
| 1 | Matt Prater | 2002-05 | 47.6 |
| 2 | Caleb Houston | 2013-16 | 42.0 |
| 3 | Glenn McCombs | 1983-84 | 41.2 |
| 4 | Charlie Pierce | 1993-96 | 41.1 |
| 5 | Javier Beorlegui | 1998-01 | 41.1 |
| 6 | David Bohner | 2010-11 | 40.7 |
| | Mac Loudermilk | 2015-Present | 40.7 |

CAREER PASSING TOUCHDOWNS

| Play | yer | Years | TDs |
|------|------------------|--------------|-----|
| 1 | Daunte Culpepper | 1995-98 | 84 |
| 2 | Ryan Schneider | 2000-03 | 82 |
| | Darin Hinshaw | 1991-94 | 82 |
| 4 | McKenzie Milton | 2016-Present | 60 |
| 5 | Blake Bortles | 2011-13 | 56 |

CAREER PASS COMPLETIONS

| Player | | Years | Comps |
|--------|------------------|--------------|-------|
| 1 | Daunte Culpepper | 1995-98 | 889 |
| 2 | Ryan Schneider | 2000-03 | 840 |
| 3 | Darin Hinshaw | 1991-94 | 614 |
| 4 | Blake Bortles | 2011-13 | 585 |
| 5 | McKenzie Milton | 2016-Present | 543 |

CAREER PASS ATTEMPTS

| Player | | Years | Attempts |
|--------|------------------|--------------|----------|
| 1 | Daunte Culpepper | 1995-98 | 1,391 |
| 2 | Ryan Schneider | 2000-03 | 1,354 |
| 3 | Darin Hinshaw | 1991-94 | 1,112 |
| 4 | Darin Slack | 1984-87 | 974 |
| 5 | Blake Bortles | 2011-13 | 891 |
| 6 | McKenzie Milton | 2016-Present | 868 |

CAREER PASSING YARDS

| Player | | Years | Yards |
|--------|------------------|--------------|--------|
| 1 | Daunte Culpepper | 1995-98 | 11,412 |
| 2 | Ryan Schneider | 2000-03 | 10,976 |
| 3 | Darin Hinshaw | 1991-94 | 9,000 |
| 4 | Blake Bortles | 2011-13 | 7,598 |
| 5 | McKenzie Milton | 2016-Present | 7,243 |

CAREER PASSING EFFICIENCY

| Player | | Years | Rating | |
|--------|------------------|--------------|--------|--|
| 1 | Blake Bortles | 2011-13 | 153.76 | |
| 2 | McKenzie Milton | 2016-Present | 151.1 | |
| 3 | Jeff Godfrey | 2010-13 | 148.31 | |
| 4 | Daunte Culpepper | 1995-98 | 146.72 | |

CAREER 300-YARD PASSING GAMES

| Player | | Years | Rating |
|--------|------------------|--------------|--------|
| 1 | Daunte Culpepper | 1995-98 | 15 |
| | Ryan Schneider | 2000-03 | 15 |
| 3 | McKenzie Milton | 2016-Present | 11 |

CAREER 400-YARD PASSING GAMES

| Play | yer | Years | Rating |
|------|------------------|--------------|--------|
| 1 | Daunte Culpepper | 1995-98 | 3 |
| | Ryan Schneider | 2000-03 | 3 |
| 3 | Darin Slack | 1984-87 | 2 |
| | Darin Hinshaw | 1991-94 | 2 |
| | McKenzie Milton | 2016-Present | 2 |

CONSECUTIVE GAMES WITH A TD PASS

| Player | | Game | s Dates |
|--------|------------------|------|------------------|
| 1 | Ryan Schneider | 28 | 9/22/01-11/1/03 |
| 2 | Daunte Culpepper | 22 | 11/2/96-10/31/98 |
| 3 | McKenzie Milton | 18 | 12/17/16-Present |

CAREER COMPLETION PERCENTAGE

| Player | | Years | Percentage |
|--------|------------------|--------------|------------|
| 1 | Jeff Godfrey | 2010-13 | 67.7 |
| 2 | Blake Bortles | 2011-13 | 65.7 |
| 3 | Daunte Culpepper | 1995-98 | 63.9 |
| 4 | McKenzie Milton | 2016-Present | 62.6 |
| 5 | Ryan Schneider | 2000-03 | 62.0 |

CAREER PASSING YARDS PER COMPLETION

| Play | yer | Years | Avg. |
|------|-----------------|--------------|------|
| 1 | Darin Hinshaw | 1991-94 | 14.7 |
| 2 | Darin Slack | 1984-87 | 13.7 |
| 3 | McKenzie Milton | 2016-Present | 13.3 |
| 4 | Dana Thyhsen | 1982-84 | 13.1 |
| 5 | Ryan Schneider | 2000-03 | 13.1 |
| 6 | Blake Bortles | 2011-13 | 13.0 |

CAREER PASSING YARDS PER ATTEMPT

| Play | yer | Years | Avg. |
|------|------------------|--------------|------|
| 1 | Jeff Godfrey | 2010-13 | 8.6 |
| 2 | Blake Bortles | 2011-13 | 8.5 |
| 3 | McKenzie Milton | 2016-Present | 8.3 |
| 4 | Daunte Culpepper | 1995-98 | 8.2 |
| 5 | Ryan Schneider | 2000-03 | 8.1 |
| 6 | Darin Hinshaw | 1991-94 | 8.1 |

CAREER INTERCEPTION-TO-ATTEMPT RATIO

| Player | | Years | Ratio |
|--------|---------------------------------|-------------------------|---------------------|
| 1 | Blake Bortles | 2011-13 | .021 |
| | | | |
| | McKenzie Milton | 2016-Present | .022 |
| 3 | McKenzie Milton Jeff Godfrey | 2016-Present 2010-13 | .022 .030 |

CAREER TOTAL OFFENSE

| Pla | yer | Years | Yards |
|-----|------------------|--------------|--------|
| 1 | Daunte Culpepper | 1995-98 | 12,432 |
| 2 | Ryan Schneider | 2000-03 | 10,703 |
| 3 | Darin Hinshaw | 1991-94 | 8,865 |
| 4 | McKenzie Milton | 2016-Present | 8,212 |
| 5 | Blake Bortles | 2011-13 | 8,159 |

CAREER TOUCHDOWNS RESPONSIBLE FOR

| Play | yer | Years | TDs | |
|------|------------------|--------------|-----|--|
| 1 | Daunte Culpepper | 1995-98 | 108 | |
| 2 | Darin Hinshaw | 1991-94 | 93 | |
| | Ryan Schneider | 2000-03 | 93 | |
| 4 | McKenzie Milton | 2016-Present | 76 | |
| 5 | Blake Bortles | 2011-13 | 71 | |

CAREER RUSHING YARDS BY QB

| 3 | McKenzie Milton | 2016-Present | 969 | |
|--------|------------------|--------------|-------|--|
| 2 | Jeff Godfrey | 2010-11 | 971 | |
| 1 | Daunte Culpepper | 1995-98 | 1,020 | |
| Player | | Years | Yards | |

CAREER AVERAGE PER RUSH

| Play | yer | Years | Avg. 6.21 | |
|------|--------------------|--------------|--------------|--|
| 1 | Adrian Killins Jr. | 2016-Present | | |
| 2 | Marquette Smith | 1994-95 | 5.49 | |
| 3 | Gerod Davis | 1992-95 | 5.46 | |
| 4 | Latavius Murray | 2008-12 | 5.35 | |

CAREER RUSHING TOUCHDOWNS

| Play | /er | Years | TDs |
|------|--------------------|--------------|-----|
| 1. | Kevin Smith | 2005-07 | 45 |
| 2. | Willie English | 1989-93 | 38 |
| 3. | Latavius Murray | 2008-12 | 37 |
| 4. | Alex Haynes | 2001-04 | 27 |
| 5. | Daunte Culpepper | 1995-98 | 24 |
| 6. | Mark Giacone | 1987-90 | 22 |
| 7. | Mike Grant | 1995-98 | 20 |
| | Brynn Harvey | 2008-12 | 20 |
| 9. | Elgin Davis | 1983-86 | 19 |
| | Marquette Smith | 1994-95 | 19 |
| | Gerod Davis | 1992-95 | 19 |
| | Jeff Godfrey | 2010-13 | 19 |
| | Adrian Killins Jr. | 2016-Present | 17 |



GAME 5 • UCF VS SMU



JOSH**HEUPEL** HEAD COACH 1ST SEASON

Hometown

Aberdeen, S.D.

Education

Oklahoma, 2001

Playing Experience

| Weber State | 1997 |
|-------------------|---------|
| Snow College | 1998 |
| Oklahoma | 1999-00 |
| Miami Dolphins | 2001 |
| Green Bay Packers | 2002 |
| | |

Coaching Experience

| Oklahoma | 2004 |
|-------------|-----------------|
| Grad | luate Assistant |
| Arizona | 2005 |
| | Tight Ends |
| Oklahoma | 2006-10 |
| | Quarterbacks |
| Oklahoma | 2011-14 |
| co-Offensiv | ve Coordinator |
| Utah State | 2015 |
| Asst. H | ead Coach/OC |
| Missouri | 2016-17 |
| Offensiv | ve Coordinator |
| UCF | 2018 |
| | Head Coach |

Accomplishments

Consensus All-American AP Player of the Year Walter Camp Award Archie Griffin Award Harley Award Quarterback of the Year Won 7 Conference Titles Made 4 NC Appearances 7 BCS Bowl Appearances 14 Bowl Appearances 2 Heisman Trophy Winners Josh Heupel is the 11th head coach in the history of UCF Football. UCF Vice President and Director of Athletics Dr. Daniel J. White announced the hire on Dec. 5, 2017.

Quotable

UCF Head Coach Josh Heupel: "I'm extremely excited about the opportunity to represent UCF. What makes this opportunity so unique is the vision of the leadership from President John Hitt, Provost Dale Whittaker and Director of Athletics Danny White. Their vision for this becoming one of the premier programs in the country makes this an exciting opportunity. That vision, the amazing campus, along with the recruiting base not only allows you to have immediate success but sustained success. I'm very excited to get a staff together and get to work with our wonderful student-athletes."

UCF VP/AD Danny White: "I'm thrilled to welcome Josh and his family to UCF. I believe we've identified one of the brightest offensive minds in college football. His offensive system is very similar to what we've been running. I know he's going to utilize all the great talent on our roster and continue to add to it. He's no stranger to success, winning a national championship as a quarterback and leading a number of extremely high-powered offensive teams. Coach Heupel is in coaching for the right reasons. He cares about his student-athletes and that's one of the most important attributes I look for in a coach."

Tiger Turnaround

Heupel comes to UCF after serving as offensive coordinator/ quarterbacks coach at Missouri for the past two seasons.

In 2015, prior to Heupel's arrival, Missouri ranked 124th in the nation in total offense (280.9). In 2016, the Tigers led the Southeastern Conference and were ranked No. 13 in the nation, averaging 500.5 yards per game. In 2017, Mizzou was ranked No. 8 in the nation in total offense, averaging 502.2 yards per game. The Tigers were also No. 14 in the nation in scoring at 37.5 points per game.

Missouri quarterback Drew Lock blossomed under Heupel's tutelage. Lock led the SEC in passing as a sophomore, throwing for 3,399 yards and 23 touchdowns. He followed that up with an even stronger junior campaign in 2017, passing for 3,964 yards and an SEC-record and nation-leading 44 touchdown tosses.

Heupel served as assistant head coach/offensive coordinator/ quarterbacks coach at Utah State in 2015. Despite the loss of their starting quarterback to injury, Heupel's unit improved from 81st nationally to 60th in scoring offense.

Sooner Success

Heupel started his coaching career as a graduate assistant at his alma mater. He was on a coaching staff that took part in back-toback national championship games following the 2003 and 2004 seasons. Heupel helped mentor Jason White to the Heisman Trophy in 2003.

He spent the 2005 season at Arizona before heading back to OU as a full-time assistant.

He returned to his alma mater for the 2006 season and coached the quarterbacks for five seasons. Heupel coached Sam Bradford to the Heisman Trophy, Davey O'Brien and Sammy Baugh Awards in 2008. Bradford led the nation in passing efficiency that season and the Sooners tallied an NCAA record five straight 60-point games.

Heupel was promoted to offensive coordinator in 2011 and served in that role for four seasons. His 2011 offense ranked fourth in the nation in total offense and passing offense. The 2012 unit ranked fifth in the nation in passing and 12th in total offense. In 2013, OU led the Big 12 in rushing and total offense. In his final season with OU, the Sooners led the nation in fewest sacks and led the Big 12 and ranked 10th in the nation in rushing, as well as finishing 20th in the nation in scoring and 23rd in total offense.



National Championship Playing Career

Heupel was a national-championship winning quarterback at Oklahoma. He was runner-up for the Heisman Trophy in 2000 while leading the Sooners to a victory over Florida State in the 2001 Orange Bowl, sealing the national title for OU. In 2001, Heupel was the Associated Press Player of the Year, Walter Camp Award winner, Archie Griffin Award winner and a consensus All-America performer.

During his two seasons as the starting quarterback at Oklahoma, Heupel posted a 20-5 record. He passed for 7,456 yards and 53 touchdowns. Overall, he still ranks among OU's top three quarterbacks in passing yards, completions and touchdown passes, despite playing just two seasons. He was a junior college All-America performer at Snow College in Utah in 1999, throwing for 2,308 yards and 28 TDs. He was drafted in the sixth round of the 2001 NFL Draft by the Miami Dolphins.

Prominent Pupils

Drew Lock (Missouri) SEC Single-Season Touchdown Passing Record, 43 (2017)

Landry Jones (Oklahoma) 2010 Sammy Baugh Award Winner Finished No. 3 in NCAA career passing yards Finished No. 5 NCAA career touchdown passes

Sam Bradford (Oklahoma) 2008 Heisman Trophy Winner No. 1 overall pick in 2010 NFL Draft

Jason White (Oklahoma) 2003 Heisman Trophy Winner

Personal File

Heupel earned his bachelor's degree in business marketing from Oklahoma in 2001. He and his wife Dawn have two children – daughter Hannah and son Jace. Heupel is an Aberdeen, S.D. native.



NUMERICAL ROSTER

| | | - | | | | | |
|----------|-------------------------------------|----------|------------|------------|----------------|--|----------|
| | Name | Pos. | Ht. | Wt. | Year | Hometown/High School (Previous School) | No. |
| 2 | Otis Anderson | RB/WF | | | So. | Jacksonville, Fla./University Christian | 84 |
| 3 | Jaquarius Bargnare | WR | 5-9 | 184 | r-So. | Orlando, Fla./Dr. Phillips | 2 |
| 3 4 | Antwan Collier Taj McGowan | DB RB | 6-3 6-1 | 195 210 | So. Sr. | Miami, Fla./Miami Southridge Hollywood, Fla./Hallandale | 39 64 |
| 5 | Dredrick Snelson | WR | 6-0 | 206 | Jr. | Miami, Fla./Flanagan | 35 |
| 6 | Brendon Hayes | DL | 6-3 | 293 | r-Jr. | New Orleans, La./Brother Martin | 45 |
| 6 | Tristan Payton | WR | 6-0 | 196 | Sr. | Jacksonville, Fla./First Coast | 3 |
| 7 | Kenny Turnier | DL | 6-3 | 265 | | Miami, Fla./Miami Central (Oregon St/Ventura) | 39 |
| 8 | Darriel Mack Jr. | QB | 6-3 | 230 | r-Fr. | Norfolk, Va./Norview | 15 |
| 8 | Zamari Maxwell | DB | 6-1 | 175 | r-Fr. | Largo, Fla./Pinellas Park | 36 |
| 9 | Trysten Hill | DL | 6-2 | 315 | Jr. | Lee, Fla./Suwannee | 41 |
| 9 | Adrian Killins Jr. | RB | 5-8 | 164 | Jr. | Daytona Beach, Fla./Mainland | 56 |
| 10 | Titus Davis | DL | 6-3 | 250 | Sr. | Atlanta, Ga./Stockbridge | 99 |
| 10 | McKenzie Milton | QB | 5-11 | 185 | Jr. | Kapolei, Hawaii/Mililani | 61 |
| 11 | Cam Stewart | WR | 6-3 | 203 | Sr. | Snellville, Ga./Shiloh | 13 |
| 11 | Matthew Wright | PK | 6-0 | 179 | r-Sr. | Lancaster, Pa./Mapeter-Strasburg | 52 |
| 12 | Quadry Jones | QB | 6-0 | 176 | Fr. | Orlando, Fla./Jones | 77 |
| 12 | Eric Mitchell | LB | 6-2 | 238 | r-So. | Miami, Fla./Miami Central | 46 |
| 13 | Bryon Brown | DB | 6-1 | 176 | r-So. | Miami, Fla./Norland | 28 |
| 13 | | WR | 6-3 | 212 | So. | Sanford, Fla./Seminole | 92 |
| 14 | Nevelle Clarke | DB | 6-1 | 187 | r-Jr. | Miami, Fla./Taravella | 49 |
| 14 | Hayden Kingston | QB | 5-11 | | r-So. | Melbourne, Fla./Viera (Wake Forest) | 21 |
| 15 | Brett Bell Demetreius Mayes Jr. | TE | 6-6 | 261 | r-So. | Wichita, Kan./Bishop Carroll (Hutchinson CC) Miami, Fla./Northwestern | 58 |
| 16 16 | Tre Nixon | LB WR | 6-2 6-2 | 240 180 | Fr. r-So. | Viera, Fla./Viera (Mississippi) | 97 14 |
| 17 | Marlon Williams | WR | 6-2 6-0 | 222 | So. | Mobile, Ala./McGill-Toolen | 43 |
| 18 | Dyllon Lester | DB | 6-0 | 190 | 50. Fr. | Plantation, Fla./American Heritage | 34 |
| 19 | | DB | 6-0 | 175 | Fr. | Belle Glade, Fla./Glades Central | 3 |
| 20 | Brandon Moore | DB | 6-0 | 186 | r-So. | Sanford, Fla./Seminole | 62 |
| 21 | Rashard Causey | DB | 6-0 | 195 | Sr. | Miami, Fla./St. Thomas Aquinas | 71 |
| 21 | Dontay Mayfield | WR | 6-1 | 204 | r-So. | Homestead, Fla./Gulliver Prep | 45 |
| 22 | Kalia Davis | LB | 6-2 | 266 | r-Fr. | Pensacola, Fla./West Florida Tech | 86 |
| 24 | Gabriel Luyanda | LB | 6-5 | 250 | Sr. | Tampa, Fla./King (Garden City CC) | 91 |
| 24 | Bentavious Thompson | RB | 6-1 | 197 | r-Fr. | Miami, Fla./Miami Southridge | 13 |
| 25 | Kyle Gibson | DB | 6-0 | 184 | r-Sr. | Tampa, Fla./Armwood | 22 |
| 26 | Jermaine McMIllian | DB | 6-2 | 195 | Fr. | Miami, Fla./Booker T. Washington | 10 |
| 27 | Richie Grant | DB | 6-0 | 194 | r-So. | Fort Walton Beach, Fla./Choctawhatchee | 80 |
| 28 | Shawn Burgess-Becker | LB | 6-2 | 224 | r-Jr. | Miami, Fla./Monarch (Alabama) | 63 |
| 29 | Keenan Johnson | DB | 6-0 | 190 | Sr.Oa | kland, Calif./San Lorenzo (College of San Mateo) | 51 |
| 30 | | RB | 5-10 | | So. | Miami, Fla./Miramar | 79 |
| | Alex Swenson | DB | 6-2 | 190 | r-Fr. | Oviedo, Fla./Hagerty | 44 |
| 31 | Aaron Robinson | DB | 6-1 | 193 | | Deerfield Beach, Fla./Deerfield Beach (Alabama) | 57 |
| 32 | | SN | 6-4 | 220 | r-Fr. | Fort Walton Beach, Fla./Choctawhatchee | 33 |
| 33 | Jarrion Finley | RB | 5-6 | 160 | Fr. | Jacksonville, Fla./Duval Charter | 37 |
| 33 | Monterious Loggins | LB | 6-0 | 245 | r-So. | Crawfordville, Fla./Wakulla | 47 |
| 34 | Trillion Coles Jon Powell | RB | 5-8 | 180 | Fr. | Orlando, Fla./Bishop Moore | 25 |
| 34 | | DB | 5-11 | | r-Fr. | Orlando, Fla./University Virginia Beach, Va./Ocean Lakes | 40 75 |
| 35 36 | Dedrion Bacote-Sweat Kyle Benkel | DL WR | 6-2 5-9 | 231 184 | r-So. r-So. | Winter Park, Fla./Winter Park | 27 |
| 36 | Josh Kelly | DB | 6-1 | 200 | r-50. | Oviedo, Fla./Hagerty | 19 |
| 37 | Derek Gainous | DB | 6-0 | 183 | Fr. | Miami, Fla./Miami | 81 |
| 37 | Andrew Osteen | P | 6-1 | 160 | Fr. | Enterprise, Fla./Enterprise | 87 |
| 38 | Caden Larkin | DB | 5-9 | 180 | Fr. | Satellite Beach, Fla./Satellite | 6 |
| 38 | Jonathan Moore | WR | 5-9 | 180 | Fr. | Norcross, Ga./Greater Atlanta Christian | 88 |
| 39 | Palmer Bachelder | DB | 5-11 | | Fr. | Augusta, Ga./Augusta Day Prep | 9 |
| 39 | Dylan Barnas | PK | 5-8 | 175 | r-Jr. | Merritt Island, Fla./Merritt Island (Mars Hill) | 92 |
| 40 | Eriq Gilyard | LB | 5-11 | 228 | Fr. | Jacksonville, Fla./Trinity Christian Academy | 53 |
| 41 | Elijah Benoit | DB | 6-0 | 170 | r-Fr. | Brandon, Fla./Seffner Christian (Florida Tech) | 73 |
| 42 | Rahsaan Lewis | DB | 5-11 | 180 | Fr. | Windermere, Fla./Windermere Prep | 56 |
| 42 | Tyler Williams | TE | 6-1 | 220 | r-Fr. | St. Cloud, Fla./St. Cloud | 72 |
| 43 | Aaron Cochran | DL | 6-2 | 301 | Sr. | Atlanta, Ga./Hapeville Charter | 29 |
| 44 | Nate Evans | LB | 6-1 | 241 | Jr. | Waggaman, La./John Curtis | 82 |
| 45 | Lyston Barber | LB | 6-0 | 180 | r-Fr. | Ocoee, Fla./Ocoee | 12 |
| 45 | Jason Colubiale | WR | 6-0 | 185 | r-Fr. | Daytona Beach, Fla./Mainland (Mercyhurst) | 36 |
| 46 | Davonchae Bryant | DL | 6-7 | 275 | Fr. | Pensacola, Fla./Pensacola | 9 |
| 46 | Nykie Marion | WR | 5-7 | 160 | Fr. | Orlando, Fla./East River | 14 |
| 47 | Jonathan Gebka | DB | 6-1 | 177 | r-So. | Boca Raton, Fla./Olympic Heights | 38 |
| 47 | Caleb Perez | SN | 6-1 | 232 | r-Sr. | Palm Beach Gardens, Fla./Palm Beach Gardens | 18 |
| 48 | Mac Loudermilk | P | 6-1 | 234 | r-Sr. | Valdosta, Ga./Valdosta | 42 |
| 49 | Dedrick Canady | DL | 6-2 | 245 | r-So. | Jacksonville, Fla./West Nassau (Mount Union) | 33 |
| 49 | Connor Piazza | PK | 5-10 | | Fr. | Eustis, Fla./Eustis | 48 |
| 51 | Darious East | LB | 5-8 | 220 | So. | Orlando, Fla./Lake Nona Ponsacola, Fla./Ponsacola | 24 |
| 52 | Isaiah Brown | LB | 6-2 | 215 | Fr. | Pensacola, Fla./Pensacola | 90 |
| 53 | Tyler Hudanick Randy Shannon Jr. | OL | 6-5 | 312 210 | Sr. | Harmony, Pa./Seneca Valley Miami, Fla./Coral Reef | 8 |
| 53 54 | A.J. Wooten | LB DL | 5-9 6-5 | 210 | r-So. r-Sr. | Alapaha, Ga./Berrien | 66 46 |
| 54 55 | Ike Walker | DL | 6-5 6-4 | 285 350 | Fr. | Gainesville, Fla./St. Francis Catholic | 40 8 |
| 56 | Lamarius Benson | OL | 6-3 | 321 | Fr. | Covington, Ga./Eastside | 16 |
| 20 | | | 00 | | | | |

ALPHABETICAL ROSTER

| | |
|-----------------------|-----------------------|
| Name | Pos. |
| Ke'von Ahmad | Wide Receiver |
| | Receiver/Running Back |
| | Defensive Back |
| Palmer Bachelder | |
| Kyle Back | Offensive Line |
| Dedrion Bacote-Sweat | Defensive Line |
| Lyston Barber | Linebacker |
| Jaquarius Bargnare | Wide Receiver |
| Dylan Barnas | Placekicker |
| Brett Bell | Tight End |
| Kyle Benkel | Wide Receiver |
| Elijah Benoit | Defensive Back |
| Lamarius Benson | Offensive Line |
| Tyrese Black | Defensive Line |
| Parker Boudreaux | Offensive Line |
| | |
| Bryon Brown | Defensive Back |
| Isaiah Brown | Linebacker |
| Jake Brown | Offensive Line |
| Davonchae Bryant | Defensive Line |
| Shawn Burgess-Becker | Linebacker |
| Austin Camden | Defensive Line |
| Dedrick Canady | Defensive Line |
| Rashard Causey | Defensive Back |
| Randy Charlton | Defensive Line |
| Mason Cholewa | Defensive Line |
| Nevelle Clarke | Defensive Back |
| Aaron Cochran | Defensive Line |
| Trillion Coles | |
| | Running Back |
| Antwan Collier | Defensive Back |
| Edward Collins | Offensive Line |
| James Collins | Offensive Line |
| Jason Colubiale | Wide Receiver |
| Michael Colubiale | Tight End |
| Joey Connors | Defensive Line |
| Gabriel Davis | Wide Receiver |
| Kalia Davis | Linebacker |
| Titus Davis | Defensive Line |
| Chris DeLoach | |
| | Tight End |
| Evan Dvorchik | Long Snapper |
| Darious East | Linebacker |
| Trevor Elbert | Offensive Line |
| Nate Evans | Linebacker |
| Tye Farmer | Linebacker |
| Jarrion Finley | Running Back |
| Derek Gainous | Defensive Back |
| Jonathan Gebka | Defensive Back |
| Kyle Gibson | Defensive Back |
| Eriq Gilyard | Linebacker |
| Bailey Granier | Offensive Line |
| Richie Grant | Defensive Back |
| | Defensive Back |
| Trey Green | |
| Alex Harris | Wide Receiver |
| Jacob Harris | Wide Receiver |
| Brendon Hayes | Defensive Line |
| Jake Hescock | Tight End |
| Trysten Hill | Defensive Line |
| Alec Holler | Tight End |
| Tyler Hudanick | Offensive Line |
| Samuel Jackson | Offensive Line |
| Pat Jasinski | Linebacker |
| Jordan Johnson | Offensive Line |
| Keenan Johnson | Defensive Back |
| Kenyon Johnson | Wide Receiver |
| | Quarterback |
| Quadry Jones | |
| Josh Kelly | Defensive Back |
| Adrian Killins Jr. | Running Back |
| Hayden Kingston | Quarterback |
| Caden Larkin | Defensive Back |
| Dyllon Lester | Defensive Back |
| Rahsaan Lewis | Defensive Back |
| Monterious Loggins | Linebacker |
| Mac Loudermilk | Punter |
| Gabriel Luyanda | Linebacker |
| Jonathon MacCollister | Tight End |
| Darriel Mack Jr. | Quarterback |
| | Offensive Line |
| Chidoziri Maghiro | |
| Nykie Marion | Wide Receiver |
| Zamari Maxwell | Defensive Back |
| Demetreius Mayes Jr. | Linebacker |
| | |



NUMERICAL ROSTER

| 56 | Pat Jasinski | LB | 6-1 | 236 | Sr. | Roswell, Ga./Blessed Trinity |
|----|-----------------------|----|------|-----|--------|---|
| 57 | Tye Farmer | LB | 5-11 | | r-Fr. | Ocala, Fla./Vanguard |
| 58 | Randy Charlton | DL | 6-3 | 258 | Fr. | Miami, Fla./Southridge |
| 58 | Eric Seidelman | OL | 6-3 | 293 | Fr. | Orlando, Fla./Bishop Moore |
| 59 | C.J. Reeves | LB | 6-2 | 210 | Fr. | Orlando, Fla./Boone |
| 60 | Josh McMullen | OL | 6-5 | 290 | Jr. | Decatur, Miss./East Webster (East Central CC) |
| 61 | Parker Boudreaux | OL | 6-4 | 301 | r-So.\ | Ninter Garden, Fla./Bishop Moore (Notre Dame) |
| 62 | Edward Collins | OL | 6-6 | 310 | Fr. | Birmingham, Ala./Ramsay |
| 63 | Evan Dvorchik | SN | 6-1 | 230 | Fr. | Lake Mary, Fla./Lake Mary Prep |
| 64 | Kyle Back | OL | 6-4 | 290 | r-Fr. | Lutz, Fla./Cambridge Christian |
| 65 | Cole Schneider | OL | 6-4 | 312 | r-Fr. | Fort Myers, Fla./Riverdale |
| 66 | Chidoziri Maghiro | OL | 6-5 | 310 | Fr. | Fort Lauderdale, Fla./St. Thomas Aquinas |
| 69 | Steven Moss | LB | 5-11 | 216 | r-Fr. | Stuart, Fla./Martin County |
| 70 | Luke Palmer | OL | 6-3 | 327 | r-Sr. | Wauchula, Fla./Hardee |
| 71 | James Collins | OL | 6-5 | 311 | Fr. | Chesapeake, Va./Oscar Frommel Smith |
| 72 | Jordan Johnson | OL | 6-2 | 320 | Jr. | Jacksonville, Fla./Ed White |
| 73 | Samuel Jackson | OL | 6-6 | 335 | So. | Bradenton, Fla./Lakewood Ranch |
| 75 | Bailey Granier | OL | 6-6 | 330 | r-Sr. | Galliano, La./South LaFourche (Vanderbilt) |
| 77 | Jake Brown | OL | 6-3 | 305 | r-Jr. | Encinitas, Calif./La Costa Canyon |
| 78 | Wyatt Miller | OL | 6-4 | 306 | r-Sr. | Douglas, Ga./Coffee |
| 79 | Trevor Elbert | OL | 6-5 | 312 | r-Jr. | Rockwall, Texas/Heath (Ventura CC/Texas A&M) |
| 80 | Chris DeLoach | TE | 6-5 | 257 | Jr. | Columbus, Miss./Columbus (East Central CC) |
| 81 | Alex Harris | WR | 6-0 | 192 | r-So. | Kearney, Neb./Kearney |
| 82 | Kenyon Johnson | WR | 5-10 | 175 | r-Fr. | Clermont, Fla./Lake Minneola |
| 83 | Elijah Spann | WR | 5-6 | 165 | r-Sr. | Tampa, Fla./Tampa Bay Tech |
| 84 | Ke'von Ahmad | WR | 6-0 | 195 | Fr. | Colleyville, Texas/Heritage |
| 85 | Tristan Reaves | WR | 6-3 | 216 | r-Sr. | St. Cloud, Fla./Harmony |
| 86 | Michael Colubiale | TE | 6-1 | 223 | r-Sr. | Port Orange, Fla./Spruce Creek |
| 87 | Jacob Harris | WR | 6-5 | 211 | r-Jr. | Palm Harbor, Fla./Palm Harbor (Western Ky.) |
| 88 | Jake Hescock | TE | 6-7 | 252 | r-So. | Pittsfield, Mass./Salibury School (Wisconsin) |
| 89 | Anthony Roberson | TE | 6-5 | 240 | r-So. | Richmond, Va./Benedictine |
| 90 | Jonathon MacCollister | TE | 6-3 | 247 | r-Fr. | Orlando, Fla./Bishop Moore (Notre Dame) |
| 91 | Joey Connors | DL | 6-1 | 313 | r-Sr. | Powder Springs, Fla./Harrison |
| 92 | Austin Camden | DL | 6-3 | 256 | r-Fr. | Altamonte Springs, Fla./Lyman |
| 92 | Alec Holler | TE | 6-2 | 225 | Fr. | Winter Park, Fla./Trinity Prep |
| 93 | Landon Woodson | DL | 6-6 | 241 | Fr. | Fredericksburg, Va./Stafford |
| 94 | Anthony Montalvo | DL | 6-3 | 283 | r-Fr. | Tampa, Fla./Sickles |
| 95 | Jeremiah Zio | DL | 6-8 | 250 | r-Fr. | St. Petersburg, Fla./Admiral Farragut Academy |
| 96 | Stephon Zayas | LB | 6-6 | 235 | r-Fr. | Ft. Lauderdale, Fla./Dillard |
| 97 | Mason Cholewa | DL | 6-7 | 280 | r-Fr. | McKees Rocks, Pa./Montour |
| 98 | Malcolm Williams | DL | 6-1 | 275 | Fr. | Miami, Fla./Miami Southridge |
| 99 | Tyrese Black | DL | 6-5 | 290 | Fr.Mc | Donough, Ga./Eagles Landing Christian Academy |
| | | | | | | 5 |

Coaching Staff

Josh Heupel - Head Coach Randy Shannon - Defensive Coordinator Corey Bell - Cornerbacks Shane Burnham - Defensive-Line Jon Cooper - Tight Ends Glen Elarbee - Offensive-Line Jeff Lebby - Quarterbacks Willie Martinez - Assistant Head Coach/Secondary Nick Toth - Special Teams Coordinator Anthony Tucker - Running Backs Darrell Wyatt - Wide Receivers Tony Gilbert - Defensive Quality Control Ian Scott - Defensive Quality Control Matt O'Brien - Offensive Quality Control Cliff Odom - Special Teams Quality Control Kurt Schmidt - Director of Sports Performance Rodney Hill - Assistant Director of Sports Performance, Football Dave Young - Assistant Director of Sports Performance, Football Derek Owings - Assistant Director of Sports Performance - Football Billy Ray Johnson - Chief of Staff/Director of Football Operations Cameron Coffman - Assistant Director of Football Operations Brandon Lawson - Director of Player Personnel Marc Votteler - Assistant Director of Player Personnel Makenzie Franklin - Director of On-Campus Recruiting Steve Smith - Director of Player Development Jamie Schultz - Defensive Graduate Assistant Micah James - Offensive Graduate Assistant Mitch Militello - Offensive Graduate Assistant

ALPHABETICAL ROSTER

21

30

4

26

60 78

10

12

94

20

38

69

16

37

70

6

47

49 34 85

59

89

31 65

58

53

5

83

11

30

24 7

55

32

98

17

42

93

54

11

96

96

| Dontay Mayfield | Wide Receiver |
|---------------------|----------------|
| Greg McCrae | Running Back |
| Taj McGowan | Running Back |
| Jermaine McMillian | Defensive Back |
| Josh McMullen | Offensive Line |
| Wyatt Miller | Offensive Line |
| McKenzie Milton | Quarterback |
| Eric Mitchell | Linebacker |
| Anthony Montalvo | Defensive Line |
| Brandon Moore | Defensive Back |
| Jonathan Moore | Wide Receiver |
| Steven Moss | Linebacker |
| Tre Nixon | Wide Receiver |
| Andrew Osteen | Punter |
| Luke Palmer | Offensive Line |
| Tristan Payton | Wide Receiver |
| Caleb Perez | Long Snapper |
| Connor Piazza | Placekicker |
| Jon Powell | Defensive Back |
| Tristan Reaves | Wide Receiver |
| C.J. Reeves | Linebacker |
| Anthony Roberson | Tight End |
| Aaron Robinson | Defensive Back |
| Cole Schneider | Offensive Line |
| Eric Seidelman | Offensive Line |
| Randy Shannon | Linebacker |
| Dredrick Snelson | Wide Receiver |
| Elijah Spann | Wide Receiver |
| Cam Stewart | Wide Receiver |
| Alex Swenson | Defensive Back |
| Bentavious Thompson | Running Back |
| Kenny Turnier | Defensive Line |
| lke Walker | Defensive Line |
| Alex Ward | Long Snapper |
| Malcolm Williams | Defensive Line |
| Marlon Williams | Wide Receiver |
| Tyler Williams | Tight End |
| Landon Woodson | Defensive Line |
| A.J. Wooten | Defensive Line |
| Matthew Wright | Placekicker |
| Stephon Zayas | Linebacker |
| Jeremiah Zio | Defensive Line |
| Jerennian Zio | Delensive Line |

Pronunciations

Ke'von Ahmad KAY-von, ah-MAHD **Dedrion Bacote-Sweat** DEE-dree-on buh-COAT SWET Mason Cholewa chuh-LOO-uh Nevelle Clarke nuh-VELL kuh-LOO-bee-AL-ee Michael Colubiale Kalia Davis kuh-LEE-uh Derek Gainous GAY-niss Erig Gilyard Eric, GILL-yurd Bailey Grainer Tyler Hudanick grahn-YAY hoo-DAN-ick Gabriel Luyanda loo-YAHN-duh Darriel Mack Jr. DARE-ull zuh-MAR-ee 7amari Maxwell Taj McGowan mick-GOW-in Eric Seidelman SY-dull-min **Bentavious Thompson** ben-TAY-vee-us tSUN-YAY Kenny Turnier STEPH-on ZAY-us Stephon Zayas



DEPTH CHART

offense

| POS | # | PLAYER | CL | HT | WT | PLAYER NOTES | | | |
|------|----|--------------------|-------|------|-----|---|--|--|--|
| LT | 78 | Wyatt Miller | r-Sr. | 6-4 | 306 | Second Team All-Conference in The American in 2017; Started 38 straight games for the Knights | | | |
| | 79 | Trevor Elbert | r-Jr. | 6-5 | 312 | Spent time at Texas A&M and Ventura Community College before transferring to UCF | | | |
| LG | 53 | Tyler Hudanick | Sr. | 6-5 | 312 | Started at left guard in all four games of 2018 | | | |
| | 61 | Parker Boudreaux | r-So. | 6-4 | 301 | Sat out last season after transferring from Notre Dame | | | |
| С | 72 | Jordan Johnson | Jr. | 6-2 | 320 | First Team All-Conference center in 2017; Started all 13 games; Nominated for Rimington Trophy | | | |
| | 70 | Luke Palmer | r-Sr. | 6-3 | 327 | Has played in 39 games in his career | | | |
| RG | 65 | Cole Schneider | r-Fr. | 6-4 | 312 | e first career start at right guard in the opener at UConn, then started vs. SC State and Pitt | | | |
| or | 75 | Bailey Granier | r-Sr. | 6-6 | 330 | d in 24 games in three seasons at Vanderbilt; Started at right gaurd vs. FAU | | | |
| RT | 77 | Jake Brown | r-Jr. | 6-3 | 305 | Played in all 13 games, starting 12 in 2017; Started the first four games of 2018 at right tackle | | | |
| | 60 | Josh McMullen | Jr. | 6-5 | 290 | First Team Junior College honors after starting 11 games as a sophomore at East Central CC in 2017 | | | |
| TE | 86 | Michael Colubiale | r-Sr. | 6-1 | 223 | ad career highs of six receptions and 84 yards vs. FAU; Caught second career TD vs. Pitt | | | |
| | 88 | Jake Hescock | r-So. | 6-7 | 252 | at out the 2017 season after transferring to UCF from Wisconsin | | | |
| WR | 13 | Gabriel Davis | So. | 6-3 | 212 | eads UCF with 24 catches, 322 yards and four touchdowns in 2018 | | | |
| | 11 | Cam Stewart | Sr. | 6-3 | 203 | Aade six catches for 197 yards and scored first career touchdown as a junior in 2017 | | | |
| or | 84 | Ke'von Ahmad | Fr. | 6-0 | 195 | Recorded 98 catches for 1,604 yards and 16 TDs as a senior at Colleyville, Texas' Heritage High in 2017 | | | |
| Slot | 5 | Dredrick Snelson | Jr. | 6-0 | 206 | Totaled 15 receptions for 197 yards with one touchdown in 2018; Had 4 for 62 and a score vs. FAU | | | |
| | 17 | Marlon Williams | So. | 6-0 | 222 | Caught two balls for 30 yards and first score of 2018 vs. FAU | | | |
| WR | 16 | Tre Nixon | r-So. | 6-2 | 180 | Immediately eligible transfer from Ole Miss; Has hauled in 14 balls for 215 yards and 2 TDs in 2018 | | | |
| | 6 | Tristan Payton | Sr. | 6-0 | 196 | Multi-talented player who has spent time as receiver, returner, defensive back and thrown passes | | | |
| QB | 10 | McKenzie Milton | Jr. | 5-11 | 185 | MiltonForHIsman.KZ - Has been responsible for six total touchdowns in back-to-back games | | | |
| | 8 | Darriel Mack Jr. | r-Fr. | 6-3 | 230 | Went 2-for-2 and ran for a 70-yard touchdown in first career game at UConn | | | |
| RB | 9 | Adrian Killins Jr. | Jr. | 5-8 | 164 | First Team All-Conference in 2017; Leads UCF with 233 rushing yards and has 4 total TDs in 2018 | | | |
| | 4 | Taj McGowan | Sr. | 6-1 | 210 | Had eight touchdowns and 235 yards on the ground in 2017; Rushed for 138 and a TD in 2018 | | | |
| | 30 | Greg McCrae | So. | 5-10 | 175 | Former walk-on earned scholarship for 2018; 207 rushing yards with 2 total TDs in 2018 | | | |
| UTL | 2 | Otis Anderson | So. | 5-11 | 174 | Will line up everywhere; Scored four total touchdowns through four games of 2018 | | | |

defense

| POS | # | PLAYER | CL | HT | WT | PLAYER NOTES | | | |
|------|----|----------------------|-------|------|-----|---|--|--|--|
| DE | 10 | Titus Davis | Sr. | 6-3 | 250 | Switched from outside linebacker to defensive end for 2018; Has 14 tackles, 3.5 TFLs, 1 sack and 1 PBU in '18 | | | |
| | 24 | Gabriel Luyanda | Sr. | 6-5 | 250 | Played in all 13 games in 2017, starting once; Has five tackles with 0.5 TFLs and two QB hurries in 2018 | | | |
| or | 7 | Kenny Turnier | r-So. | 6-3 | 265 | Transferred to UCF after redshirting at Oregon State and playing one season at Ventura College | | | |
| DT | 54 | A.J. Wooten | r-Sr. | 6-5 | 285 | Has started all four games at defensive tackle in 2018; Has three blocked kicks in career | | | |
| or | 9 | Trysten Hill | Jr. | 6-2 | 315 | Second Team All-Conference in The American in 2017; Has 11 tackles and 2.5 TFLs in 2018 | | | |
| DT | 91 | Joey Connors | r-Sr. | 6-1 | 313 | Has three quarterback hurries, one pass break-up and five tackles in 2018 | | | |
| | 43 | Aaron Cochran | Sr. | 6-2 | 301 | Played in eight games on the defensive line in 2017 | | | |
| DE | 6 | Brendon Hayes | r-Jr. | 6-3 | 293 | Has started three of four games with 11 tackles, 3 TFLs and two sacks in 2018 | | | |
| or | 58 | Randy Charlton | Fr. | 6-3 | 258 | Started first career game at UConn; Recorded first career sack vs. Pittsburgh | | | |
| SLB | 28 | Shawn Burgess-Becker | r-Jr. | 6-2 | 224 | rned first career interception for a touchdown vs. FAU; Also has one break-up and two TFLs in 2018 | | | |
| | 22 | Kalia Davis | r-Fr. | 6-2 | 266 | Sat out the 2017 season as a redshirt; Made one tackle in first career game at UConn | | | |
| MLB | 56 | Pat Jasinski | Sr. | 6-1 | 236 | Totaled a team-leading 105 tackles in 2017; Has had 30 tackles, 3.5 TFLs and an interception in 2018 | | | |
| | 40 | Eriq Gilyard | Fr. | 5-11 | 228 | Led Trinity Christian to three straight Class 4A State Championships; Had three stops and 0.5 TFL in first game | | | |
| WLB | 12 | Eric Mitchell | r-So. | 6-2 | 238 | Snagged first career interception with three tackles vs. FAU; Has 18 total tackles in 2018 | | | |
| | 44 | Nate Evans | Jr. | 6-1 | 241 | Started last two games, recording career high 11 tackles vs. Pitt; Recovered a fumble at UConn | | | |
| СВ | 14 | Nevelle Clarke | r-Jr. | 6-1 | 187 | Had first career sack vs. SC State; 15 total tackles, 3.0 TFLs and 3 PBUs in 2018 | | | |
| | 29 | Keenan Johnson | Sr. | 6-0 | 190 | Played in six games at defensive back in 2017; Started twice at nickel in 2018 | | | |
| SS | 25 | Kyle Gibson | r-Sr. | 6-0 | 184 | First Team All-Conference in 2017; Has had 18 tackles, 1.0 TFLs, 3 PBUs and one interception in 2018 | | | |
| | 3 | Antwan Collier | So. | 6-3 | 195 | Had the interception to end the Peach Bowl; Also had first pick of 2018 vs. SC State | | | |
| FS | 27 | Richie Grant | r-So. | 6-0 | 194 | Leads UCF with 33 tackles and three interceptions in 2018; Also has a forced fumble and fumble recovery | | | |
| | 37 | Derek Gainous | Fr. | 6-0 | 183 | Led Miami Central to the Class 8A State Semifinals, finishing with 43 tackles | | | |
| СВ | 20 | Brandon Moore | r-So. | 6-0 | 186 | Played in all 13 games in 2017, ranking second on the team with 8 PBUs; Already has 4 PBUs in 2018 | | | |
| | 19 | Trey Green | Fr. | 6-0 | 175 | All-State honoree out of Glades Central | | | |
| Nick | 21 | Rashard Causey | Sr. | 6-0 | 195 | Forced a fumble at UConn; Had first career sack vs. SC State; Added a tackle-for-loss vs. FAU | | | |
| | 29 | Keenan Johnson | Sr. | 6-0 | 190 | Played in six games at defensive back in 2017; Started twice at nickel in 2018 | | | |

special teams

| POS | # | PLAYER | CL | HT | WT | PLAYER NOTES |
|-----|----|----------------|-------|-----|-----|---|
| РК | 11 | Matthew Wright | r-Sr. | 6-0 | 179 | Ranks second all-time at UCF with 298 career points; UCF's all-time leader in extra points made |
| | 39 | Dylan Barnas | r-Jr. | 5-8 | 175 | Back-up placekicker in 2017; Played at Marsh Hill and Merritt Island High School prior to coming to UCF |
| Ρ | 48 | Mac Loudermilk | r-Sr. | 6-1 | 234 | Second Team All-Conference in 2017; Had three punts with an average of 49.0 yards per punt vs. FAU |
| | 39 | Dylan Barnas | r-Jr. | 5-8 | 175 | Spent the 2017 season as the back-up placekicker |
| SN | 47 | Caleb Perez | r-Sr. | 6-1 | 232 | Didn't have a bad snap in first year as starting long snapper; Has also worked as a linebacker with the Knights |
| | 32 | Alex Ward | r-Fr. | 6-4 | 220 | Snapped at Choctawhatchee High School; Graduated Summa Cum Laude; Spent 2017 as backup snapper |
| Н | 48 | Mac Loudermilk | r-Sr. | 6-1 | 234 | Nominated for the Mortell Holder of the Year Award |
| | 81 | Alex Harris | r-So. | 6-0 | 192 | Also plays wide receiver for the Knights |



| CATEGORY | STAT | NCAA | AMERICAN |
|----------------------------|--------|-------|----------|
| Offense | | | |
| Rushing Offense | 272.8 | 5th | 2nd |
| Passing Offense | 310.0 | 19th | 2nd |
| Total Offense | 582.8 | 3rd | 2nd |
| Scoring Offense | 48.8 | 7th | 2nd |
| Passing Efficiency | 159.48 | 21st | 4th |
| Passing Yards/Completion | 14.25 | 23rd | 3rd |
| Third Down Conv. Pct. | 62.0 | 1st | 1st |
| Fourth Down Conv. Pct. | 50.0 | 68th | 9th |
| First Down Offense | 123 | 17th | 2nd |
| Red Zone Offense | 86.4 | 55th | 6th |
| Turnover Margin | 1.75 | 4th | 1st |
| Penalty Yards/Game | 62.0 | 77th | 8th |
| Time of Possession | 25:46 | 120th | 8th |
| | 20.10 | 12000 | 0011 |
| Defense | | | |
| Rushing Defense | 206.5 | 109th | 10th |
| Passing Defense | 159.0 | 105th | 2nd |
| Total Defense | 365.5 | 61st | 5th |
| Scoring Defense | 16.8 | 15th | 2nd |
| | | | |
| Passing Eff. Defense | 97.63 | 7th | 3rd |
| Third Down Conv. Def. | 41.0 | 89th | 5th |
| Fourth Down Conv. Def. | 54.5 | 72nd | 4th |
| First Down Defense | 82nd | 37th | 5th |
| Red Zone Defense | 75.0 | 29th | 4th |
| Team Sacks | 1.75 | 87th | 7th |
| Team Tackles for Loss | 8.8 | 13th | 2nd |
| Passes Intercepted | 8 | 4th | 1st |
| Fumbles Recovered | 2 | 79th | 7th |
| Defensive Touchdowns | 1 | | |
| | | | |
| Special Teams | | | |
| Kickoff Returns | 18.75 | 90th | 8th |
| Kick Return Defense | 21.83 | 85th | 9th |
| Punt Returns | 11.78 | 42nd | 2nd |
| Net Punting | 28.78 | 128th | 12th |
| | | | |
| INDIVIDUAL | STAT | NCAA | AMERICAN |
| All Purpose Yards Per Gam | e | | |
| Adrian Killins Jr. | 133.75 | 20th | 4th |
| Total Interceptions | | | |
| Richie Grant | 3 | 2nd | 1st |
| Passing Efficiency | | | |
| McKenzie Milton | 163.2 | 19th | 4th |
| Passing Touchdowns | | | |
| McKenzie Milton | 13 | 11th | 3rd |
| Passing Yards Per Game | | | |
| McKenzie Milton | 305.8 | 12th | 1st |
| Passing Yards Per Completi | on | | |
| McKenzie Milton | 14.56 | 19th | 2nd |
| Points Responsible For Per | | | |
| McKenzie Milton | 27.0 | 2nd | 2nd |
| Punt Returns | 27.0 | 2110 | 2110 |
| Otis Anderson | 13.9 | 14th | 1st |
| Total Offense | 13.5 | 1701 | 131 |
| McKenzie Milton | 355.3 | 4th | 1st |
| Yards Per Pass Attempt | 222.2 | 401 | 131 |
| | 8 02 | 10+6 | 2rd |
| McKenzie Milton | 8.93 | 19th | 3rd |

LONGEST PLAYS

| Yds | Туре | Player(s) | Opponent |
|-----|--------------|---|------------|
| 71* | Pass | Adrian Killins Jr. from McKenzie Milton | Pittsburgh |
| 70* | Rush | Darriel Mack Jr. | UConn |
| 64 | Pass | Adrian Killins Jr. from McKenzie Milton | Pittsburgh |
| 48 | Punt Return | Otis Anderson | SC State |
| 45 | Pass | Tre Nixon from McKenzie Milton | UConn |
| 40* | Interception | Shawn Burgess-Becker | FAU |
| 39 | Pass | Gabriel Davis from McKenzie Milton | FAU |
| 38 | Pass | Tre Nixon from McKenzie Milton | SC State |
| 36* | Pass | Greg McCrae from McKenzie Milton | UConn |
| 35 | Pass | Gabriel Davis from McKenzie Milton | Pittsburgh |
| 34* | Pass | Tre Nixon from McKenzie Milton | UConn |
| 33 | Pass | Adrian Killing Jr. from McKenzie Milton | UConn |
| 32* | Rush | Greg McCrae | SC State |
| 31 | Pass | Dredrick Snelson from McKenzie Milton | UConn |
| 27 | Pass | Marlon Williams from McKenzie Milton | Pittsburgh |
| 27 | Interception | Antwan Collier | SC State |
| 27 | Rush | Greg McCrae | UConn |
| 26 | Pass | Dredrick Snelson from McKenzie Milton | UConn |
| 25 | Interception | Richie Grant | Pittsburgh |
| 24* | Pass | Gabriel Davis from McKenzie Milton | Pittsburgh |
| 24 | Pass | Gabriel Davis from McKenzie Milton | SC State |
| 24 | Kick Return | Adrian Killins Jr. | UConn |
| 23* | Rush | McKenzie Milton | Pittsburgh |
| 23 | Pass | Dredrick Snelson from McKenzie Milton | FAU |
| 23 | Kick Return | Greg McCrae | FAU |
| 23 | Rush | Taj McGowan | UConn |
| 23 | Rush | Darriel Mack Jr. | SC State |
| 22 | Kick Return | Adrian Killins Jr. | FAU |
| 22 | Pass | Dredrick Snelson from McKenzie Milton | SC State |
| 21 | Rush | Taj McGowan | Pittsburgh |
| 21* | Pass | Marlon Williams from McKenzie Milton | FAU |
| 21 | Pass | Dredrick Snelson from McKenzie Milton | FAU |
| 21 | Rush | Adrian Killins Jr. | SC State |
| 21 | Pass | Gabriel Davis from McKenzie Milton | SC State |
| 20 | Rush | Greg McCrae | Pittsburgh |
| 20 | Pass | Michael Colubiale from McKenzie Milton | FAU |
| 20 | Rush | Adrian Killins Jr. | SC State |
| 20 | Pass | Marlon Williams from McKenzie Milton | SC State |

20-YARD PLUS BY PLAYER

| Player | No. | TD | R | Р | KR | PR | IR | FR | |
|-----------------------|-----|----|---|---|----|----|----|----|---|
| Anderson, Otis | 1 | | | | | 1 | | | |
| Burgess-Becker, Shawn | 1 | 1 | | | | | 1 | | |
| Collier, Antwan | 1 | | | | | | 1 | | - |
| Colubiale, Michael | 1 | | | 1 | | | | | |
| Davis, Gabriel | 5 | 1 | | 5 | | | | | |
| Grant, Richie | 1 | | | | | | 1 | | |
| Killins Jr., Adrian | 7 | 1 | 2 | 3 | 2 | | | | |
| Mack Jr., Darriel | 2 | 1 | 2 | | | | | | |
| McCrae, Greg | 5 | 2 | 3 | 1 | 1 | | | | |
| McGowan, Taj | 2 | | 2 | | | | | | |
| Milton, McKenzie | 1 | 1 | 1 | | | | | | |
| Nixon, Tre | 3 | 1 | | 3 | | | | | |
| Snelson, Dredrick | 5 | | | 5 | | | | | |
| Williams, Marlon | 3 | 1 | | 3 | | | | | |

LONGEST PLAYS OF THE YEAR

Rushing Rushing TD Passing Passing TD Punt Return Kick Return INT Return FUM Return Punt Field Goal Darriel Mack Jr. (70, at UConn) Darriel Mack Jr. (70, at UConn) Adrian Killins Jr. from McKenzie Milton (71, Pittsburgh) Adrian Killins Jr. from McKenzie Milton (71, Pittsburgh) Otis Anderson (48, South Carolina State) Adrian Killins Jr. (24, at UConn) Shawn Burgess-Becker (40, FAU)

Mac Loudermlik (53, Pittsburgh) Matthew Wright (25, South Carolina State)



OFFENSIVE STARTERS

| | RG Schneider Schneider | RT Brown Brown | TE/WR/RB Anderson | WR Snelson | WR Nixon | QB Milton | RB Killins | PK Wright |
|-----------|-------------------------------------|----------------------|----------------------|---------------|-------------|---------------------|----------------------|--------------|
| Johnson | | - | | Snelson | Nixon | Milton | Killins | Wright |
| | Schneider | Brown | | | | | | vviigiit |
| Johnson | | DIOMU | Anderson | Snelson | Nixon | Milton | Killins | Wright |
| 301113011 | Granier | Brown | Anderson | Snelson | Nixon | Milton | Killins | Wright |
| Johnson | Schneider | Brown | Colubiale | Anderson | Nixon | Milton | Killins | Wright |
| | | | | | | | | - |
| | | | | | | | | |
| | | | | | | | | |
| | | | | | | | | |
| | | | | | | | | |
| | | | | | | | | |
| | | | | | | | | |
| | | | | | | | | |

DEFENSIVE STARTERS

| DE | DT | DT | DE | OLB | MLB | OLB/Nick | СВ | S | S | СВ | Р |
|-------|-------------------------|---|--|--|---|---|---|---|--|---|--|
| Davis | Connors | Wooten | Charlton | Mitchell | Jasinski | K. Johnson | Clarke | Collier | Grant | Moore | Loudermilk |
| Davis | Connors | Wooten | Hayes | Mitchell | Jasinski | Burgess-Becker | Clarke | Gibson | Grant | Moore | Loudermilk |
| Davis | Connors | Wooten | Hayes | Evans | Jasinski | Burgess-Becker | Clarke | Gibson | Grant | Moore | Loudermilk |
| Davis | Connors | Wooten | Hayes | Evans | Jasinski | K. Johnson | Clarke | Collier | Grant | Moore | Loudermilk |
| | | | | | | | | | | | |
| | | | | | | | | | | | |
| | | | | | | | | | | | |
| | | | | | | | | | | | |
| | | | | | | | | | | | |
| | | | | | | | | | | | |
| | | | | | | | | | | | |
| | Davis Davis Davis | DE DT Davis Connors Davis Connors | DavisConnorsWootenDavisConnorsWootenDavisConnorsWooten | DavisConnorsWootenCharltonDavisConnorsWootenHayesDavisConnorsWootenHayes | DavisConnorsWootenCharltonMitchellDavisConnorsWootenHayesMitchellDavisConnorsWootenHayesEvans | DavisConnorsWootenCharltonMitchellJasinskiDavisConnorsWootenHayesMitchellJasinskiDavisConnorsWootenHayesEvansJasinski | DavisConnorsWootenCharltonMitchellJasinskiK. JohnsonDavisConnorsWootenHayesMitchellJasinskiBurgess-BeckerDavisConnorsWootenHayesEvansJasinskiBurgess-Becker | DavisConnorsWootenCharltonMitchellJasinskiK. JohnsonClarkeDavisConnorsWootenHayesMitchellJasinskiBurgess-BeckerClarkeDavisConnorsWootenHayesEvansJasinskiBurgess-BeckerClarke | DavisConnorsWootenCharltonMitchellJasinskiK. JohnsonClarkeCollierDavisConnorsWootenHayesMitchellJasinskiBurgess-BeckerClarkeGibsonDavisConnorsWootenHayesEvansJasinskiBurgess-BeckerClarkeGibson | DavisConnorsWootenCharltonMitchellJasinskiK. JohnsonClarkeCollierGrantDavisConnorsWootenHayesMitchellJasinskiBurgess-BeckerClarkeGibsonGrantDavisConnorsWootenHayesEvansJasinskiBurgess-BeckerClarkeGibsonGrant | DavisConnorsWootenCharltonMitchellJasinskiK. JohnsonClarkeCollierGrantMooreDavisConnorsWootenHayesMitchellJasinskiBurgess-BeckerClarkeGibsonGrantMooreDavisConnorsWootenHayesEvansJasinskiBurgess-BeckerClarkeGibsonGrantMoore |

SEASON/CAREER STARTS

| Player | 2018 | Career | | | |
|-----------------------|------|--------|---------------------|---|----|
| Otis Anderson | 4 | 4 | Tyler Hudanick: | 4 | 20 |
| Jake Brown: | 4 | 16 | Pat Jasinski: | 4 | 23 |
| Shawn Burgess-Becker: | 2 | 2 | Jordan Johnson: | 4 | 29 |
| Randy Charlton: | 1 | 1 | Keenan Johnson: | 2 | 2 |
| Nevelle Clarke: | 4 | 9 | Adrian Killins Jr.: | 4 | 19 |
| Aaron Cochran: | | 1 | Taj McGowan: | | 4 |
| Antwan Collier: | 2 | 2 | Wyatt Miller: | 4 | 38 |
| Michael Colubiale | 1 | 1 | McKenzie Milton: | 4 | 27 |
| Joey Connors: | 4 | 7 | Eric Mitchell: | 2 | 2 |
| Gabriel Davis: | 4 | 17 | Brandon Moore: | 4 | 11 |
| Titus Davis: | 4 | 17 | Tre Nixon | 4 | 4 |
| Nate Evans: | 2 | 2 | Luke Palmer: | | 4 |
| Kyle Gibson: | 2 | 21 | Tristan Payton: | | 8 |
| Bailey Granier | 1 | 1 | Cole Schneider | 3 | 3 |
| Richie Grant: | 4 | 4 | Dredrick Snelson: | 3 | 13 |
| Brendon Hayes: | 3 | 3 | Cam Stewart: | | 13 |
| Trysten Hill: | | 26 | A.J. Wooten: | 4 | 9 |



GAME 5 • UCF VS SMU

PASSING CAREER HIGHS

| PLAYER | COMPLETIONS | ATTEMPTS | YARDS | TOUCHDOWNS |
|-------------------|--------------------------------|----------------------|------------------------|--------------------------------|
| Mack Jr., Darriel | 2 (at UConn, 8/30/18) | 4 (SC State, 9/8/18) | 10 (at UConn, 8/30/18) | |
| Milton, McKenzie | 29 (2x, last vs USF, 11/24/17) | 51 (Tulsa, 11/19/16) | 494 (Memphis, 12/2/17) | 5 (3x, last at UConn, 8/30/18) |
| Payton, Tristan | 1 (2x, last at USF, 11/26/16) | 2 (at USF, 11/26/16) | 72 (at USF, 11/26/16) | 1 (at USF, 11/26/16) |

RUSHING CAREER HIGHS

| PLAYER | ATTEMPTS | YARDS | TOUCHDOWNS |
|----------------------|----------------------------------|-----------------------------|------------------------------------|
| Anderson, Otis | 15 (Memphis, 12/2/17) | 113 (Memphis, 12/2/17) | 2 (UConn, 11/11/17) |
| Killins Jr., Adrian | 16 (FAU, 9/21/18) | 145 (at SMU, 11/4/17) | 2 (3x, last SC State, 9/8/18) |
| Mack Jr., Darriel | 4 (SC State, 9/8/18) | 70 (at UConn, 8/30/18) | 1 (at UConn, 8/30/18) |
| McCrae, Greg | 10 (Pitt, 9/29/18) | 64 (2x, last Pitt, 9/29/18) | 1 (3x, last SC State, 9/8/18) |
| McGowan, Taj | 20 (at Stanford, 9/12/15) | 67 (at Stanford, 9/12/15) | 2 (2x, last Austin Peay, 10/28/17) |
| Milton, McKenzie | 19 (Maryland, 9/17/16) | 116 (vs. Auburn, 1/1/18) | 3 (FAU, 9/21/18) |
| Payton, Tristan | 1 (2x, last at USF, 11/26/16) | 1 (Tulsa, 11/19/16) | |
| Snelson, Dredrick | 1 (3x, last at Temple, 11/18/17) | 9 (at Maryland, 9/23/17) | 1 (at Temple, 11/18/17) |
| Thompson, Bentavious | 7 (2x, last Pitt, 9/29/18) | 49 (Pitt, 9/29/18) | |
| Williams, Marlon | 2 (SC State, 9/8/18) | 47 (Cincinnati, 10/7/17) | |
| | | | |


RECEIVING CAREER HIGHS

| PLAYER | RECEPTIONS | YARDS | TOUCHDOWNS |
|---------------------|------------------------------------|----------------------------|-------------------------------|
| Anderson, Otis | 7 (ECU, 10/14/17) | 76 (ECU, 10/14/17) | 1 (5x, last Pitt, 9/29/18) |
| Colubiale, Michael | 6 (FAU, 9/21/18) | 84 (FAU, 9/21/18) | 1 (2x, last Pitt, 9/29/18) |
| Davis, Gabriel | 9 (SC State, 9/8/18) | 111 (SC State, 9/8/18) | 1 (7x, last Pitt, 9/29/18) |
| Harris, Alex | 3 (Austin Peay, 10/28/17) | 47 (Austin Peay, 10/28/17) | |
| Killins Jr., Adrian | 6 (vs USF, 11/24/17) | 140 (Pitt, 9/29/18) | 1 (4x, last Pitt, 9/29/18) |
| McCrae, Greg | 1 (3x, last at UConn, 8/30/18) | 36 (at UConn, 8/30/18) | 1 (at UConn, 8/30/18) |
| McGowan, Taj | 3 (2x, last Austin Peay, 10/28/17) | 28 (at USF, 11/26/16) | |
| Nixon, Tre | 5 (at UConn, 8/30/18) | 101 (at UConn, 8/30/18) | 2 (at UConn, 8/30/18) |
| Payton, Tristan | 5 (2x, at Cincinnati, 10/31/15) | 63 (Houston, 10/24/15) | 1 (2x, last SC State, 9/3/16) |
| Snelson, Dredrick | 9 (Memphis, 12/2/17) | 145 (Memphis, 12/2/17) | 2 (3x, last Memphis, 12/2/17) |
| Stewart, Cam | 4 (Cincinnati, 11/12/16) | 60 (FIU, 8/31/17) | |
| Williams, Marlon | 3 (3x, last Memphis, 12/2/17) | 58 (at SMU, 11/4/17) | 1 (3x, last FAU, 9/21/18) |

KICKING CAREER HIGHS PLAYER FG ATTEMPTED FG MADE PUNTS YARDS Loudermilk, Mac -- -- 7 (2x, last at Maryland, 9/23/17) 350 (Houston, 10/24/15) Wright, Matthew 4 (2x, last vs. Auburn, 1/1/18) 4 (SC State, 9/3/16) -- --

RETURN CAREER HIGHS

| PLAYER | KO RETURNS | YARDS | PUNT RETURNS | YARDS |
|-------------------|-----------------------------|-------------------------------|----------------------------|----------------------------|
| Anderson, Otis | | | 3 (2x, last Pitt, 9/29/18) | 74 (SC State, 9/8/18) |
| Grant, Richie | 1 (3x, last APSU, 10/28/17) | 22 (at Navy, 10/21/17) | 1 (SC State, 9/8/18) | 13 (SC State, 9/8/18) |
| Killins, Adrian | 3 (4x, last FAU, 9/21/18) | 100 (at ECU, 10/1/16) | | |
| McCrae, Greg | 1 (4x, last FAU, 9/21/18) | 31 (UConn, 11/11/17) | | |
| McGowan, Taj | 2 (Tulsa, 11/19/16) | 43 (Tulsa, 11/19/16) | 1 (Austin Peay, 10/28/17) | 17 (Austin Peay, 10/28/17) |
| Payton, Tristan | 6 (3x, last USF, 11/26/15) | 152 (East Carolina, 11/19/15) | | |
| Snelson, Dredrick | 1 (Temple, 10/15/16) | 22 (Temple, 10/15/16) | 1 (SC State, 9/8/18) | -4 (SC State, 9/8/18) |
| Williams, Marlon | 1 (FAU, 9/21/18) | 14 (FAU, 9/21/18) | | |
| Williams, Marlon | 1 (FAU, 9/21/18) | 14 (FAU, 9/21/18) | | |



UF

| PLAYER | TACKLES | SACKS | TACKLES FOR LOSS | INTERCEPTIONS |
|-------------------|-------------------------------|-----------------------------------|---------------------------------|-------------------------------|
| Bacote-Sweat, D. | 2 (SC State, 9/8/18) | | 0.5 (SC State, 9/8/18) | |
| Brown, Bryon | 2 (UConn, 11/11/17) | | | |
| Burgess-Becker, S | 4 (2x, last SC State, 9/8/18) | 1.0 (2x, last UConn, 11/11/17) | 1.5 (SC State, 9/8/18) | 1 (FAU, 9/21/18) |
| Causey, Rashard | 4 (Pitt, 9/29/18) | 1.0 (2x, last FAU, 9/21/18) | 1.0 (2x, last SC State, 9/8/18) | |
| Charlton, Randy | 3 (2x, last Pitt, 9/29/180 | 1.0 (Pitt, 9/29/18) | 2.0 (Pitt, 9/29/18) | |
| Cholewa, Mason | 2 (2x, last Pitt, 9/29/18) | | 0.5 (Pitt, 9/29/18) | |
| Clarke, Nevelle | 6 (3x, last FAU, 9/21/18) | 1.0 (SC State, 9/8/18) | 2.0 (SC State, 9/8/18) | 1 (at Temple, 11/18/17) |
| Cochran, Aaron | 5 (SC State, 9/8/18) | | | |
| Collier, Antwan | 9 (at UConn, 8/30/18) | | 1.5 (at UConn, 8/30/18) | 1 (2x, last SC State, 9/8/18) |
| Connors, Joey | 7 (Tulane, 11/5/16) | 1.0 (3x, last MEM, 12/2/17) | 1.0 (4x, last MEM, 12/2/17) | |
| Davis, Kalia | 6 (SC State, 9/8/18) | | 1.5 (SC State, 9/8/18) | |
| Davis, Titus | 10 (Memphis, 12/2/17) | 1.0 (2x, last SC State, 9/8/18) | 1.5 (Memphis, 12/2/17) | 1 (Austin Peay, 10/28/17) |
| Evans, Nate | 11 (Pitt, 9/29/18) | 0.5 (Pitt, 9/29/18) | 1.0 (Pitt, 9/29/18) | |
| Gebka, Jonathan | 2 (APSU, 10/28/17) | | 1.0 (Fitt, 9/29/18) | |
| Gibson, Kyle | 9 (UConn, 11/11/17) | 0.5 (Pitt, 9/29/18) | 1.0 (Memphis, 12/2/17) | 1 (5x, last SC State, 9/8/18) |
| Gilyard, Eriq | 4 (SC State, 9/8/18) | | 1.5 (Pitt, 9/29/18) | |
| Grant, Richie | 12 (FAU, 9/21/18) | | 1.0 (ECU, 10/14/17) | 1 (3x, last Pitt, 9/29/18) |
| Green, Trey | 1 (2x, last SC State, 9/8/18) | | | |
| Hayes, Brendon | 3 (4x, last Pitt, 9/29/18) | 1.0 (2x, last Pitt, 9/29/18) | 1.5 (SC State, 9/8/18) | 1 (at ECU, 10/1/16) |
| Hill, Trysten | 6 (FAU, 9/21/18) | 1.0 (3x, last vs. Auburn, 1/1/18) | | |
| Jasinski, Pat | 14 (at Navy, 10/21/17) | 1.0 (3x, last at CIN, 10/7/17) | 1.5 (3x, last SC State, 9/8/18) | 1 (2x, last FAU, 9/21/18) |
| Johnson, Keenan | 4 (at UConn, 8/30/18) | | 0.5 (Pitt, 9/29/18) | |
| Lester, Dyllon | 1 (SC State, 9/8/18) | | | |
| Luyanda, Gabriel | 6 (ECU, 10/14/17) | 1.0 (Memphis, 9/30/17) | 2.0 (Memphis, 9/30/17) | |
| Maxwell, Zamari | 1 (at UConn, 8/30/18) | | | |
| / | 2 (2x, last SC State, 9/8/18) | | | |
| Mitchell, Eric | 10 (at UConn, 8/30/18) | | 0.5 (at UConn, 8/30/18) | 1 (FAU, 9/21/18) |
| Montalvo, Anthony | 1 71 7 7 | | | |
| Moore, Brandon | 7 (FAU, 9/21/18) | | 1.0 (3x, last FAU, 9/21/18) | 1 (at Navy, 10/21/17) |
| Payton, Tristan | 1 (2x, last at SMU, 11/4/17) | | | |
| Powell, Jon | 3 (FAU, 9/21/18) | | | |
| Reaves, Tristan | 1 (3x, last at FIU, 9/24/16) | | | |
| Robinson, Aaron | 1 (at UConn, 8/30/18) | | | |
| Wooten, A.J. | 5 (Maryland, 9/17/16) | 0.5 (2x, last at Md., 9/23/17) | 1.0 (at Maryland, 9/23/17) | |
| Swenson, Alex | 1 (vs. Auburn, 1/1/18) | | | |
| Turnier, Kenny | 2 (FAU, 9/21/18) | | | |
| Zayas, Stephon | 3 (at UConn, 8/30/18) | | 1.0 (at UConn, 8/30/18) | |
| 20,00, Stephon | | | 1.0 (00 000111) 0/ 50/ 10/ | |

CAREER STATISTICS

| Otis And | erso | n • 5 | Sopho | more | • W | /ide F | Receiv | er/Ru | nni | ng Ba | ack | Randy C | harlto | n • Fr | eshn | nan • | Defen | sive l | Line | | | | |
|-----------|-------|---------|----------|------------|-------|-----------|----------------|---------------------------------------|------|-------|------|---------------|--------|---------|---------|--------------------------|------------|----------|--------------|--------|---------|---------|----------|
| RUSHING | g | att | yard | ls td | lo | ng a | avg/c | avg/g | | | | TACKLES | g | ua | а | total | tfl | pd | ff | fr | b | lk | qbh |
| 2017 | 12 | 69 | 494 | 4 | 65 | 5 7 | 7.2 | 41.2 | | | | 2018 | 4 | 4 | 6 | 10 | 2.0 | 1 | 0 | 0 | C |) | 1 |
| 2018 | 4 | 16 | 80 | 2 | 14 | 1 5 | 5.0 | 20.0 | | | | TOTAL | 4 | 4 | 6 | 10 | 2.0 | 1 | 0 | 0 | C |) | 1 |
| TOTAL | 16 | 85 | 574 | 6 | 65 | 56 | 5.8 | 35.9 | | | | | | | | | | | | | | | |
| | | | | | | | | | | | | SACKS | g | ua | а | total | yard | ds | | | | | |
| TOTAL OFF | ENSE | g | rush | pa | ss to | tal a | avg/g | | | | | 2018 | 4 | 1 | 0 | 1.0 | 6 | | | | | | |
| 2017 | 12 | 494 | 0 | 49 | 4 41 | L.2 | | | | | | TOTAL | 4 | 1 | 0 | 1.0 | 6 | | | | | | |
| 2018 | 4 | 80 | 0 | 80 | 20 | 0.0 | | | | | | | | | | | | | | | | | |
| TOTAL | 16 | 574 | 0 | 57 | 4 35 | 5.9 | | | | | | Mason C | Cholev | va • r- | Fres | hman | • Defe | ensiv | e Line | • | | | |
| | | | | | | | | | | | | TACKLES | | g | ua | | total | tfl | pd | ff | fr | blk | qbh |
| RECEIVING | 0 | rec | yard | | lo | • | ec/g | avg/c | | avg/g | | 2018 | | 4 | 0 | 5 | 5 | 0.5 | 0 | 0 | 0 | 0 | 2 |
| 2017 | 12 | 30 | 351 | 3 | 41 | | 2.5 | 11.7 | | 29.2 | | TOTAL | | 4 | 0 | 5 | 5 | 0.5 | 0 | 0 | 0 | 0 | 2 |
| 2018 | 4 | 8 | 49 | 2 | 13 | | 2.0 | 6.1 | | 12.2 | | | | | | | | | | | | | |
| TOTAL | 16 | 38 | 400 | 5 | 41 | 1 2 | 2.4 | 10.5 | | 25.0 | | Nevelle | Clarke | • r-lu | inior | • Dof | onsive | Rac | k | | | | |
| | | | | | | | | | | | , | INTERCEPT | | g | no. | yards | td | lon | | g/r av | ia la | | |
| SCORING | g | td | rush | | ret | pat | 2pat | fg | tota | | vg/g | 2016 | 10145 | в 10 | 0 | 0 | 0 | 0 | s ave 0.0 | | | | |
| 2017 | 12 | 7 | 4 | | 0 | 0 | 0 | 0 | 42 | | .5 | 2017 | | 7 | 1 | 0 | 0 | 0 | 0.0 | | | | |
| 2018 | 4 | 4 | 2 | | 0 | 0 | 0 | 0 | 24 | | .0 | 2017 | | 4 | 0 | 0 | 0 | 0 | 0.0 | | | | |
| TOTAL | 16 | 11 | 6 | 5 | 0 | 0 | 0 | 0 | 66 | 4 | .1 | TOTAL | | 21 | 1 | 0 | Ő | Ő | 0.0 | | | | |
| PUNT RETU | IDNIC | a | 20 | warde | +d | long | | · · · · · · · · · · · · · · · · · · · | ~ | | | | | | - | U | 0 | Ũ | 0.0 | | | | |
| 2017 | | в 12 | no. 0 | yards 0 | 0 | long 0 | g avg/r 0.0 | r avg/ 0.0 | В | | | TACKLES | | g | ua | а | total | tfl | pd | ff | fr | blk | qbh |
| 2017 | | 4 | 7 | 0 97 | 0 | 48 | 13.9 | 24.2 | | | | 2015 | | 0 | 0 | | 0 | 0.0 | 0 | 0 | 0 | 0 | 0 |
| TOTAL | | - 16 | 7 | 97 | 0 | 48 | 13.9 | 6.1 | | | | 2016 | | 10 | 11 | 4 | 15 | 0.0 | 2 | 0 | 0 | 0 | 0 |
| TOTAL | | 10 | , | 57 | 0 | 40 | 15.5 | 0.1 | | | | 2017 | | 7 | 21 | 4 | 25 | 2.0 | 4 | 0 | 0 | 0 | 1 |
| ALL PURPC |)SF | g | rush | rcv | pr | kr | ir | total | 2 | wg/g | | 2018 | | 4 | 12 | 3 | 15 | 3.0 | 5 | 0 | 0 | 0 | 1 |
| 2017 | | ь 12 | 494 | 351 | 0 | 0 | 0 | 845 | | 70.4 | | TOTAL | | 21 | 44 | 11 | 55 | 5.0 | 11 | 0 | 0 | 0 | 2 |
| 2018 | | 4 | 80 | 49 | 97 | 0 | 0 | 226 | | 6.5 | | | | | | | | | | | | | |
| TOTAL | | 16 | 574 | 400 | 97 | 0 | 0 | 1071 | | 6.9 | | SACKS | g | ua | а | total | yard | ds | | | | | |
| | | | | | | | | | | | | 2015 | 0 | 0 | 0 | 0.0 | 0 | | | | | | |
| Shawn B | urge | ss-B | ecker | • r-Ju | nior | • Lir | heback | œr | | | | 2016 | 10 | 0 | 0 | 0.0 | 0 | | | | | | |
| INTERCEPT | | g | nc | | | td | long | avg/r | | avg/g | | 2017 | 7 | 0 | 0 | 0.0 | 0 | | | | | | |
| 2017 | | 12 | | 0 | | 0 | 0 | 0.0 | | 0.0 | | 2018 | 4 | 1 | 0 | 1.0 | 5 | | | | | | |
| 2018 | | 4 | 1 | 40 | | 1 | 40 | 40.0 | | 10.0 | | TOTAL | 21 | 1 | 0 | 1.0 | 5 | | | | | | |
| TOTAL | | 16 | 5 1 | 40 | | 1 | 40 | 40.0 | | 2.5 | | | | | | - | | | | | | | |
| | | | | | | | | | | | | Aaron Co | ochrai | ו • Ser | nior | Defe | | | | | | | |
| TACKLES | g | ua | ı a | tota | d t | tfl | pd | ff | fr | blk | qbh | TACKLES | g | | а | tota | | | pd | ff | fr | blk | qbh |
| 2017 | 12 | 12 | 3 | 15 | | 2.0 | 0 | 1 | 0 | 0 | 0 | 2015 | 8 | | 0 | 0 | 0 | | 0 | 0 | 0 | 0 | 0 |
| 2018 | 4 | 2 | 5 | 7 | | 2.0 | 2 | 0 | 0 | 0 | 1 | 2016 | 1 | | 5 | 10 | 0 | | 0 | 0 | 0 | 0 | 0 |
| TOTAL | 16 | 14 | 8 | 22 | 4 | 4.0 | 2 | 1 | 0 | 0 | 1 | 2017 | 8 | | 1 | 6 | 0 | | 0 | 0 | 0 | 0 | 0 |
| | | | | | | | | | | | | 2018 | 4 | | 5 | 9 | 0 | | 0 | 0 | 0 | 0 | 2 |
| SACKS | g | ua | | tot | | yards | | | | | | TOTAL | 3 | 0 14 | 11 | 1 25 | 0 | .0 | 0 | 0 | 0 | 0 | 2 |
| 2017 | 12 | 2 | 0 | 2.0 | | 10 | | | | | | | ~ | ~ | | | | | | | | | |
| 2018 | 4 | 0 | 0 | 0.0 | | 0 | | | | | | Antwan | | | | | | | | | | | |
| TOTAL | 16 | 2 | 0 | 2.0 | 1 | 10 | | | | | | INTERCEPT | TIONS | | | | | | | | avg | | |
| | | | | | | | | | | | | 2017 | | 13 | 1 | 0 | 0 | 0 | 0.0 | | 0.0 | | |
| Rashard | Caus | ev • | Senio | or • D | efen | sive | Back | | | | | 2018 | | 4 | 1 | 27 | 0 | 27 | 27. | | 6.8 | | |
| TACKLES | g | ua | | tota | | tfl | pd | ff | fr | blk | qbh | TOTAL | | 17 | 2 | 27 | 0 | 27 | 13. | 5 | 1.6 | | |
| 2015 | 6 | 3 | 2 | 5 | | 0.0 | 0 | 0 | 0 | 0 | 0 | TACKLES | ~ | | | +~+ | FI | | nd | ff | fr | hlk | abb |
| 2016 | 13 | 1 | 0 | 1 | | 0.0 | 0 | 0 | 0 | 0 | 0 | 2017 | g 1 | | | | | | | | 1r 0 | ык 0 | qbh 0 |
| 2017 | 12 | | 4 | 10 | | 0.0 | 0 | 0 | 0 | 0 | 0 | 2017 | 1 | | | | 1.0 1.5 | | | 1 0 | 0 | | 0 |
| 2018 | 4 | 10 | | 13 | | 3.0 | 0 | 1 | 0 | 0 | 1 | TOTAL | 4 | | | | 2.5 | | | 1 | 0 | | 0 |
| TOTAL | 35 | 20 | | 29 | | 3.0 | 0 | 1 | 0 | 0 | 1 | TOTAL | 1 | , 24 | . / | 21 | 2.3 | , , | - | - | U | 0 | 0 |
| | | _ 0 | - | - | | | | | | - | | NAiska-I | Calul | ials s | | | Tiche | ا م ما | | | | | |
| SACKS | g | ua | ı a | tot | al | yards | | | | | | Michael | | | | | | | | 1. | | 1. | / |
| 2015 | 6 | 0 | 0 | 0.0 | | 0 | | | | | | RECEIVING | 1 | g | rec | ' | | lon | - | - | avg | | avg/g |
| 2016 | 13 | 0 | 0 | 0.0 | | 0 | | | | | | 2016 | | 12 | 2 | 17 | 0 | 12 | 0.2 | | 8.5 | | 1.4 |
| 2017 | 12 | 0 | 0 | 0.0 | | 0 | | | | | | 2017 | | 13 | 10 | 221 | 1 | 35 | 0.8 | | 22. | | 17.0 |
| 2018 | 4 | 1 | 0 | 1.0 | 1 | 3 | | | | | | 2018 TOTAL | | 4 29 | 9 21 | 114 252 | 1 | 20 35 | 2.2 | | 12. | | 28.5 |
| TOTAL | 35 | 1 | 0 | 1.0 | 1 | 3 | | | | | | TOTAL | | 29 | 21 | 352 | 2 | 30 | 0.7 | | 16. | 0 | 12.1 |
| | | | | | | | | | | | | | | | | | | | | | | | |



| | | | | | nsive L | | | | | | Kyle Gib |
|--|--|--|---|--|--|---|--|-----------------------------------|---|------------------------------|---|
| TACKLES | g | ua | а | total | tfl | pd | ff | fr | blk | qbh | INTERCEPT |
| 2014 | 0 | 0 | 0 | 0 | 0.0 | 0 | 0 | 0 | 0 | 0 | 2015 |
| 2015 | 8 | 4 | 7 | 11 | 1.0 | 1 | 0 | 0 | 0 | 1 | 2016 |
| 2016 | 13 | 8 | 19 | 27 | 2.5 | 4 | 1 | 1 | 0 | 2 | 2017 |
| 2017 | 13 | 6 | 9 | 15 | 3.5 | 4 | 0 | 0 | 0 | 1 | 2018 |
| 2018 | 4 | 2 | 3 | 5 | 0.0 | 1 | 0 | 0 | 0 | 3 | TOTAL |
| TOTAL | 38 | 20 | 38 | 58 | 7.0 | 10 | 1 | 1 | 0 | 7 | T. 01/1 50 |
| | | | | | 1 | | | | | | TACKLES |
| SACKS | | g | ua | a | total | yards | | | | | 2014 |
| 2014 | | 0 8 | 0 | 0 0 | 0.0 | 0 | | | | | 2015 |
| 2015 | | | 0 | | 0.0 | 0 | | | | | 2016 |
| 2016 | | 13 13 | 1 2 | 0 0 | 1.0 | 3 8 | | | | | 2017 |
| 2017 | | 4 | 2 | 0 | 2.0 | ° 0 | | | | | 2018 TOTAL |
| 2018 | | | | | 0.0 | | | | | | TOTAL |
| TOTAL | | 38 | 3 | 0 | 3.0 | 11 | | | | | SACKS |
| | | | | | | | | | | | SACKS |
| Gabriel D | | | | | | | | , | , | | 2014 - 2015 |
| RECEIVING | g | rec | yards | | long | rec/g | - | | avg/g | | 2015 |
| 2017 | 13 | 27 | 391 | 4 | 80 | 2.1 | 14.5 | | 30.1 | | 2010 |
| 2018 | 4 | 24 | 322 | 4 | 39 | 6.0 | 13.4 | | 80.5 | | 2017 |
| TOTAL | 17 | 51 | 713 | 8 | 80 | 3.0 | 14.0 |) | 41.9 | | TOTAL |
| Kalia Dav | ic • I | -Free | hman | • Line | backe | r | | | | | 101/12 |
| TACKLES | g | ua | a | total | tfl | pd | ff | fr | blk | qbh | Eriq Gily |
| 2017 | 0 | 0 | 0 | 0 | 0.0 | 0 | 0 | 0 | 0 | 0 | TACKLES |
| 2027 | • | | | | | | | | | | 2018 |
| 2018 | 4 | 6 | 3 | 9 | 1.5 | 0 | 0 | 0 | 0 | 0 | |
| | 4 4 | 6 6 | 3 3 | 9 9 | 1.5 1.5 | 0 0 | 0 0 | 0 0 | 0 0 | 0 0 | TOTAL |
| TOTAL | 4 | 6 | 3 | 9 | 1.5 | | | | | | |
| 2018 TOTAL Titus Dav | 4 is • 5 | 6 Senio | 3 r ● De | 9 fensiv | 1.5 e Line | 0 | 0 | 0 | 0 | | Richie G |
| TOTAL Titus Dav INTERCEPTI | 4 is • 5 | 6 Senio | 3 <u>r • De</u> no. | 9 fensiv yards | 1.5 <u>e Line</u> td | 0 long | 0 avg | 0 | 0 avg/g | | |
| TOTAL Titus Dav INTERCEPTI 2015 | 4 is • 5 | 6 Senio g 7 | 3 <u>r ● De</u> no. 0 | 9 fensiv yards 0 | 1.5 <u>e Line</u> td 0 | 0 long 0 | 0 avg, 0.0 | 0 | 0 avg/g 0.0 | | PUNT RET |
| TOTAL Titus Dav INTERCEPTI 2015 2016 | 4 is • 5 | 6 Senio g 7 7 7 | 3 r • De no. 0 0 | 9 fensiv yards 0 0 | 1.5 <u>e Line</u> td 0 0 | 0 long 0 0 | 0 avg, 0.0 0.0 | 0 /r | 0 avg/g 0.0 0.0 | | Richie G PUNT RET 2017 2018 |
| TOTAL Titus Dav INTERCEPTI 2015 2016 2017 | 4 is • 5 | 6 Senio 7 7 13 | 3 r • De no. 0 0 1 | 9 fensiv yards 0 0 24 | 1.5 <u>e Line</u> td 0 0 0 | 0 long 0 0 24 | 0 avg, 0.0 0.0 24.0 | 0 /r | 0 avg/g 0.0 0.0 1.8 | | PUNT RET |
| TOTAL Titus Dav INTERCEPTI 2015 2016 2017 2018 | 4 is • 5 | 6 Senio g 7 7 13 4 | 3 r ● De no. 0 1 0 | 9 fensiv yards 0 0 24 0 | 1.5 e Line td 0 0 0 0 | 0 long 0 0 24 0 | 0 avg, 0.0 0.0 24.0 0.0 | 0 /r | 0 avg/g 0.0 0.0 1.8 0.0 | | _ Richie G PUNT RET 2017 2018 TOTAL |
| TOTAL Titus Dav INTERCEPTI 2015 2016 2017 2018 | 4 is • 5 | 6 Senio 7 7 13 | 3 r • De no. 0 0 1 | 9 fensiv yards 0 0 24 | 1.5 <u>e Line</u> td 0 0 0 | 0 long 0 0 24 | 0 avg, 0.0 0.0 24.0 | 0 /r | 0 avg/g 0.0 0.0 1.8 | | Richie G PUNT RET 2017 2018 TOTAL KICK RETU |
| TOTAL Titus Dav INTERCEPTI 2015 2016 2017 2018 TOTAL | 4 is • 9 ONS | 6 Senio 7 7 13 4 31 | 3 r • De no. 0 0 1 0 1 1 | 9 fensiv yards 0 24 0 24 | 1.5 e Line td 0 0 0 0 | 0 long 0 24 0 24 | 0 avg, 0.0 24.0 24.0 24.0 | 0 /r) | 0 avg/g 0.0 0.0 1.8 0.0 0.8 | 0 | Richie G PUNT RET 2017 2018 TOTAL KICK RETU 2017 |
| TOTAL Titus Dav INTERCEPTI 2015 2016 2017 2018 TOTAL TACKLES | 4 is ● S ONS | 6 Senio 7 7 13 4 31 ua | 3 r • De no. 0 0 1 0 1 a | 9 fensiv yards 0 24 0 24 total | 1.5 <u>e Line</u> td 0 0 0 0 tfl | 0 long 0 24 0 24 24 pd | 0 avg, 0.0 24.0 24.0 24.0 ff | 0 /r) fr | 0 avg/g 0.0 0.0 1.8 0.0 0.8 0.8 blk | Q | Richie G PUNT RET 2017 2018 TOTAL KICK RETU 2017 2018 |
| TOTAL Titus Dav INTERCEPTI 2015 2016 2017 2018 TOTAL TACKLES 2015 | 4 ons g 7 | 6 Senio 7 13 4 31 ua 2 | 3 r • De no. 0 1 0 1 a 3 | 9 fensiv yards 0 24 0 24 0 24 total 5 | 1.5 <u>e Line</u> td 0 0 0 0 0 tfl 0.0 | 0 long 0 24 0 24 24 pd 0 | 0 avg, 0.0 24.0 24.0 ff 0 | 0 /r) fr 0 | 0 avg/g 0.0 0.0 1.8 0.0 0.8 0.8 blk 0 | 0 qbh 0 | Richie G PUNT RET 2017 2018 TOTAL KICK RETU 2017 |
| TOTAL Titus Dav INTERCEPTI 2015 2016 2017 2018 TOTAL TACKLES 2015 2016 | 4 ris • S ONS g 7 7 7 | 6 Senio 7 13 4 31 ua 2 6 | 3 no. 0 1 0 1 4 3 6 | 9 fensiv yards 0 24 0 24 total 5 12 | 1.5 e Line td 0 0 0 0 0 0 tfl 0.0 0.0 | 0 long 0 24 0 24 0 24 0 0 0 | 0 avg, 0.0 24.0 24.0 ff 0 1 | 0 /r) fr 0 0 | 0 avg/g 0.0 0.0 1.8 0.0 0.8 blk 0 0 | Q qbh Q 1 | Richie G PUNT RET 2017 2018 TOTAL KICK RETU 2017 2018 TOTAL |
| TOTAL Titus Dav INTERCEPTI 2015 2016 2017 2018 TOTAL TACKLES 2015 2016 2017 | 4 ONS g 7 7 13 | 6 Senio 7 13 4 31 ua 2 6 29 | 3 no. 0 1 0 1 4 3 6 38 | 9 fensiv yards 0 24 0 24 0 24 total 5 12 67 | 1.5 e Line td 0 0 0 0 0 0 0 tfl 0.0 0.0 5.0 | 0 long 0 24 0 24 0 24 0 0 0 1 | 0 avg, 0.0 24.0 24.0 ff 0 1 1 | 0 /r) fr 0 0 1 | 0 avg/g 0.0 0.0 1.8 0.0 0.8 blk 0 0 0 0 | 0 qbh 0 1 8 | Richie G PUNT RETU 2017 2018 TOTAL KICK RETU 2017 2018 TOTAL INTERCEPT |
| TOTAL Titus Dav INTERCEPTI 2015 2016 2017 2018 TOTAL TACKLES 2015 2016 2017 2018 | 4 is • 9 ONS g 7 7 13 4 | 6 Senio 7 13 4 31 ua 2 6 29 4 | 3 r • Dee no. 0 1 0 1 a 3 6 38 10 | 9 fensiv yards 0 24 0 24 total 5 12 67 14 | 1.5 e Line td 0 0 0 0 0 0 tfl 0.0 0.0 5.0 3.5 | 0 long 0 24 0 24 0 24 0 0 0 1 1 | 0 avg, 0.0 0.0 24.0 0.0 24.0 ff 0 1 1 0 | 0 /r 0 0 1 0 | 0 avg/g 0.0 0.0 1.8 0.0 0.8 0.8 blk 0 0 0 0 0 0 | 0 qbh 0 1 8 2 | Richie G PUNT RETU 2017 2018 TOTAL KICK RETU 2017 2018 TOTAL INTERCEPT 2017 |
| TOTAL Titus Dav INTERCEPTI 2015 2016 2017 2018 TOTAL TACKLES 2015 2016 2017 2018 | 4 ONS g 7 7 13 | 6 Senio 7 13 4 31 ua 2 6 29 | 3 no. 0 1 0 1 4 3 6 38 | 9 fensiv yards 0 24 0 24 0 24 total 5 12 67 | 1.5 e Line td 0 0 0 0 0 0 0 tfl 0.0 0.0 5.0 | 0 long 0 24 0 24 0 24 0 0 0 1 | 0 avg, 0.0 24.0 24.0 ff 0 1 1 | 0 /r) fr 0 0 1 | 0 avg/g 0.0 0.0 1.8 0.0 0.8 blk 0 0 0 0 | 0 qbh 0 1 8 | Richie G PUNT RET 2017 2018 TOTAL KICK RETU 2017 2018 TOTAL INTERCEPT |
| TOTAL Titus Dav INTERCEPTI 2015 2016 2017 2018 TOTAL TACKLES 2015 2016 2017 2018 TOTAL 2018 TOTAL | 4 is • 9 ONS g 7 7 13 4 | 6 Senio 7 13 4 31 ua 2 6 29 4 | 3 r • Dee no. 0 1 0 1 a 3 6 38 10 | 9 fensiv yards 0 24 0 24 total 5 12 67 14 | 1.5 e Line td 0 0 0 0 0 0 tfl 0.0 0.0 5.0 3.5 | 0 long 0 24 0 24 0 24 0 0 0 1 1 | 0 avg, 0.0 0.0 24.0 0.0 24.0 ff 0 1 1 0 | 0 /r 0 0 1 0 | 0 avg/g 0.0 0.0 1.8 0.0 0.8 0.8 blk 0 0 0 0 0 0 | 0 qbh 0 1 8 2 | Richie G PUNT RET 2017 2018 TOTAL KICK RETU 2017 2018 TOTAL INTERCEPT 2017 2018 TOTAL |
| TOTAL Titus Dav INTERCEPTI 2015 2016 2017 2018 TOTAL TACKLES 2015 2015 2016 2017 2018 TOTAL SACKS | 4 is • 9 ONS g 7 7 13 4 31 | 6 Senio 7 13 4 31 ua 2 6 29 4 41 | 3 r • Dee no. 0 1 0 1 a 3 6 38 10 57 | 9 yards 0 24 0 24 0 24 total 5 12 67 14 98 | 1.5 e Line d 0 0 0 0 0 0 0 0 0 0 0 0 0 0 0 0 0 0 | 0 long 0 24 0 24 0 24 0 0 0 1 1 | 0 avg, 0.0 0.0 24.0 0.0 24.0 ff 0 1 1 0 | 0 /r 0 0 1 0 | 0 avg/g 0.0 0.0 1.8 0.0 0.8 0.8 blk 0 0 0 0 0 0 | 0 qbh 0 1 8 2 | Richie G PUNT RETI2017 2018 TOTAL KICK RETU 2017 2018 TOTAL INTERCEPT 2017 2018 TOTAL |
| TOTAL Titus Dav INTERCEPTI 2015 2016 2017 2018 TOTAL TACKLES 2015 2016 2017 2018 TOTAL SACKS 2015 | 4 is • <u>\$</u> ONS g 7 13 4 31 g | 6 Senio 7 13 4 31 ua 2 6 29 4 41 ua | 3 r • Dee no. 0 1 0 1 a 3 6 38 10 57 a | 9 yards 0 24 0 24 total 5 12 67 14 98 total | 1.5 e Line td 0 0 0 0 0 0 0 0 0 0 0 0 0 | 0 long 0 24 0 24 0 24 0 0 0 1 1 | 0 avg, 0.0 0.0 24.0 0.0 24.0 ff 0 1 1 0 | 0 /r 0 0 1 0 | 0 avg/g 0.0 0.0 1.8 0.0 0.8 0.8 blk 0 0 0 0 0 0 | 0 qbh 0 1 8 2 | Richie G PUNT RETU 2017 2018 TOTAL KICK RETU 2017 2018 TOTAL INTERCEPT 2017 2018 TOTAL |
| TOTAL Titus Dav INTERCEPTI 2015 2016 2017 2018 TOTAL TACKLES 2015 2016 2017 2018 TOTAL SACKS 2015 2015 2016 | 4 is • <u>S</u> ONS g 7 13 4 31 g 7 | 6 Senio g 7 13 4 31 ua 2 6 29 4 41 ua 0 | 3 r • Dee no. 0 1 0 1 a 3 6 38 10 57 a 0 | 9 fensiv yards 0 24 0 24 total 5 12 67 14 98 total 0.0 | 1.5 e Line td 0 0 0 0 0 0 0 0 0 0 0 0 0 | 0 long 0 24 0 24 0 24 0 0 0 1 1 | 0 avg, 0.0 0.0 24.0 0.0 24.0 ff 0 1 1 0 | 0 /r 0 0 1 0 | 0 avg/g 0.0 0.0 1.8 0.0 0.8 0.8 blk 0 0 0 0 0 0 | 0 qbh 0 1 8 2 | Richie G PUNT RETU 2017 2018 TOTAL KICK RETU 2017 2018 TOTAL INTERCEPT 2017 2018 TOTAL INTERCEPT 2017 2018 TOTAL |
| TOTAL | 4 is • <u>s</u> ONS g 7 13 4 31 g 7 7 | 6 Senio 8 7 7 13 4 31 ua 2 9 4 41 ua 0 0 | 3 r • Dee no. 0 1 0 1 a 3 6 38 10 57 a 0 0 | 9 fensiv yards 0 24 0 24 total 5 12 67 14 98 total 0.0 0.0 | 1.5 e Line td 0 0 0 0 0 0 0 0 0 0 0 0 0 | 0 long 0 24 0 24 0 24 0 0 0 1 1 | 0 avg, 0.0 0.0 24.0 0.0 24.0 ff 0 1 1 0 | 0 /r 0 0 1 0 | 0 avg/g 0.0 0.0 1.8 0.0 0.8 0.8 blk 0 0 0 0 0 0 | 0 qbh 0 1 8 2 | Richie G PUNT RETU 2017 2018 TOTAL KICK RETU 2017 2018 TOTAL INTERCEPT 2017 2018 TOTAL INTERCEPT 2017 2018 TOTAL TACKLES 2016 |

Nate Evans • Junior • Linebacker

| TACKLES | g | ua | а | total | tfl | pd | ff | fr | blk | c qbh |
|---------|----|----|----|-------|---------|-----|----|----|-----|-------|
| 2016 | 11 | 4 | 8 | 12 | 0.5 | 0 | 0 | 0 | 0 | 0 |
| 2017 | 12 | 13 | 11 | 24 | 0.0 | 2 | 0 | 0 | 0 | 0 |
| 2018 | 4 | 6 | 15 | 21 | 1.5 | 0 | 0 | 1 | 0 | 0 |
| TOTAL | 27 | 23 | 34 | 57 | 2.0 | 2 | 0 | 1 | 0 | 0 |
| | | | | | | | | | | |
| SACKS | g | ua | а | to | tal yaı | rds | | | | |
| 2016 | 11 | 0 | 1 | 0.5 | 53 | | | | | |
| 2017 | 12 | 0 | 0 | 0.0 | 0 0 | | | | | |
| 2018 | 4 | 0 | 1 | 0.5 | 5 0 | | | | | |
| TOTAL | 27 | 0 | 2 | 1.0 |) 3 | | | | | |
| | | | | | | | | | | |

| | g | no. | yards | td | long | avg/r | avg/ | g | | |
|---|-----------------------------|-----------------------------------|-----------------------------|---------------------|---------------------------|-------------|-------------|-------------|-------------|-------------|
| 2015 | 8 | 0 | 0 | 0 | 0 | 0.0 | 0.0 | | | |
| 2016 | 13 | 0 | 0 | 0 | 0 | 0.0 | 0.0 | | | |
| 2017 | 13 | 4 | 26 | 0 | 17 | 6.5 | 2.0 | | | |
| 2018 | 4 | 1 | 0 | 0 | 0 | 0.0 | 0.0 | | | |
| TOTAL | 38 | 5 | 26 | 0 | 17 | 5.2 | 0.7 | | | |
| TACKLES | g | ua | а | total | tfl | pd | ff | fr | blk | qbl |
| 2014 | 0 | 0 | 0 | 0 | 0.0 | 0 | 0 | 0 | 0 | 0 |
| 2015 | 8 | 14 | 10 | 24 | 2.0 | 1 | 0 | 0 | 0 | 0 |
| 2016 | 13 | 18 | 7 | 25 | 0.0 | 1 | 0 | 0 | 0 | 0 |
| 2017 | 13 | 42 | 22 | 64 | 2.0 | 8 | 1 | 2 | 0 | 0 |
| 2018 | 4 | 12 | 6 | 18 | 1.0 | 4 | 0 | 0 | 0 | 0 |
| TOTAL | 38 | 86 | 45 | 131 | 5.0 | 14 | 1 | 2 | 0 | 0 |
| SACKS | g | ua | а | total | yards | | | | | |
| 2014 | 0 | 0 | 0 | 0.0 | 0 | | | | | |
| 2015 | 8 | 0 | 0 | 0.0 | 0 | | | | | |
| 2016 | 13 | 0 | 0 | 0.0 | 0 | | | | | |
| 2017 | 13 | 0 | 0 | 0.0 | 0 | | | | | |
| 2018 | 4 | 0 | 1 | 0.5 | 1 | | | | | |
| TOTAL | 38 | 0 | 1 | 0.5 | 1 | | | | | |
| | | | | | | | | | | |
| Eriq Gilyard • TACKLES | | nman ua | • Line | backe total | r tfl | pd | ff | fr | hllr | qb |
| | g 4 | ua 7 | a 5 | 12 | | | | | | |
| 2018 | | | | | 2.0 | 0 | 0 | 0 | 0 | 0 |
| TOTAL | 4 | 7 | 5 | 12 | 2.0 | 0 | 0 | 0 | 0 | 0 |
| Richie Grant • | r-So | phom | ore • I | Defen | sive Ba | ack | | | | |
| PUNT RETURNS | g | no. | yards | td | long | avg/r | avg/ | g | | |
| 2017 | 13 | 0 | 0 | 0 | 0 | 0.0 | 0.0 | | | |
| 2018 | 4 | 1 | 13 | 0 | 13 | 13.0 | 3.2 | | | |
| TOTAL | 17 | 1 | 13 | 0 | 13 | 13.0 | 0.8 | | | |
| KICK RETURNS | g | no. | yards | td | long | avg/r | avg/ | g | | |
| 2017 | 13 | 4 | 75 | 0 | 22 | 18.8 | 5.8 | | | |
| 2018 | 4 | 0 | 0 | 0 | 0 | 0.0 | 0.0 | | | |
| TOTAL | 17 | 4 | 75 | 0 | 22 | 18.8 | 4.4 | | | |
| INTERCEPTIONS | g | no. | yards | | long | avg/r | - | g | | |
| 2017 | 13 | 0 | 0 | 0 | 0 | 0.0 | 0.0 | | | |
| 2018 | 4 | 3 | 30 | 0 | 25 | 10.0 | 7.5 | | | |
| | 17 | 3 | 30 | 0 | 25 | 10.0 | 1.8 | | | |
| TOTAL | | | | total | tfl | pd | ff | fr | blk | - |
| TACKLES | g | ua | а | | | | | 0 | 0 | |
| TACKLES 2016 | 0 | 0 | 0 | 0 | 0.0 | 0 | 0 | 0 | | 0 |
| TACKLES 2016 2017 | 0 13 | 0 25 | 0 7 | 0 32 | 0.0 1.0 | 2 | 0 1 | 0 | 0 | 0 |
| TACKLES 2016 2017 | 0 | 0 | 0 | 0 | | | | | | |
| TACKLES 2016 2017 2018 | 0 13 | 0 25 | 0 7 | 0 32 | 1.0 | 2 | 1 | 0 | 0 | 0 |
| TOTAL TACKLES 2016 2017 2018 TOTAL T rey Green • F | 0 13 4 17 | 0 25 21 46 | 0 7 12 19 | 0 32 33 65 | 1.0 0.0 1.0 | 2 5 | 1 0 | 0 1 | 0 0 | 0 0 |
| TACKLES 2016 2017 2018 TOTAL Trey Green • F | 0 13 4 17 Fresh | 0 25 21 46 | 0 7 12 19 | 0 32 33 65 | 1.0 0.0 1.0 | 2 5 | 1 0 | 0 1 | 0 0 | 0 0 0 |
| TACKLES 2016 2017 2018 | 0 13 4 17 | 0 25 21 46 man | 0 7 12 19 Defei | 0 32 33 65 | 1.0 0.0 1.0 Back | 2 5 7 | 1 0 1 | 0 1 1 | 0 0 0 | 0 0 0 |



| NTERCEPTIONS | | no | | Def vards | | | ng | avg/r | avø/ | g | | |
|--|---|---|--|--|---|--|---|--|-----------------------------------|---|-----|----------------------------|
| 2015 | , s 1 | 0 | |) | 0 | 0 | | 0.0 | 0.0 | Ъ | | |
| 2016 | 12 | 1 | | 4 | 1 | 4 | | 4.0 | 0.3 | | | |
| 2017 | 12 | 0 | | 0 | 0 | 0 | | 0.0 | 0.0 | | | |
| 2018 | 4 | 0 | |) | 0 | 0 | | 0.0 | 0.0 | | | |
| OTAL | 29 | 1 | | 4 | 1 | 4 | | 4.0 | 0.1 | | | |
| ACKLES | g | ua | ä | а | total | tfl | | pd | ff | fr | bll | < qbh |
| 2015 | 1 | 0 | (| D | 0 | 0. | | 0 | 0 | 0 | 0 | 0 |
| 016 | 12 | 5 | | 5 | 10 | 1. | 5 | 1 | 0 | 0 | 0 | 0 |
| 017 | 12 | 3 | 2 | 2 | 5 | 0. | 0 | 1 | 0 | 0 | 0 | 0 |
| 018 | 4 | 4 | | 7 | 11 | 3. | | 0 | 0 | 0 | 0 | 2 |
| OTAL | 29 | 12 | - | 14 | 26 | 4. | 5 | 2 | 0 | 0 | 0 | 2 |
| ACKS | g 1 | ua | | a | total 0.0 | ya O | irds | | | | | |
| 2015 2016 | 1 12 | 0 0 | |) 1 | 0.0 | 0 | | | | | | |
| 017 | 12 | 0 | | 1) | 0.0 | 0 | | | | | | |
| 018 | 4 | 2 | |)) | 2.0 | 13 | 3 | | | | | |
| OTAL | 29 | 2 | | 1 | 2.5 | 13 | | | | | | |
| | | | | | | | • | | | | | |
| rysten Hill (ACKLES | | | | | | 9 | nd | ff | fr | h | lk | app |
| ACKLES | g 13 | ua 11 | a 4 | tot 15 | ai tri 5.0 |) | pd 0 | п 1 | 1r 0 | а 0 | | qbh 1 |
| .017 | 13 | 9 | 4 11 | 20 | 4.5 | | 0 | 0 | 0 | 0 | | 5 |
| 018 | 3 | 6 | 5 | 11 | 2.5 | | 0 | 0 | 0 | 0 | | 0 |
| OTAL | 29 | 26 | 20 | 46 | 12 | | 0 | 1 | 0 | 0 | | 6 |
| | | | | | | | - | _ | - | - | | - |
| ACKS | g | ua | а | tot | | rds | | | | | | |
| 016 | 13 | 1 | 0 | 1.0 | | | | | | | | |
| 017 | 13 | 2 | 0 | 2.0 | | | | | | | | |
| 018 | 3 | 0 | 0 | 0.0 | 0 | | | | | | | |
| | | | | | | | | | | | | |
| | 29 | 3 | 0 | 3.0 | | | | | | | | |
| OTAL Pat Jasinski (| 29 • Sen | 3 | 0 Line | 3.0 back | 22 ker | | | | | | | |
| OTAL Pat Jasinski (NTERCEPTIONS | 29 • Sen | 3 ior • no. | 0 Line yard | 3.0 back Is td | 22 xer lor | ng | - | r avg/ | 5 | | | |
| OTAL Pat Jasinski NTERCEPTIONS 015 | 29 • Sen g 12 | 3 ior • no. 0 | 0 Line yard 0 | 3.0 back ls td 0 | 22 xer lor 0 | ıg | 0.0 | 0.0 | B | | | |
| OTAL Pat Jasinski NTERCEPTIONS 015 016 | 29 • Sen 5 g 12 13 | 3 ior • no. 0 0 | 0 Line yard 0 0 | 3.0 back ls td 0 0 | 22 xer Ior 0 0 | ng | 0.0 0.0 | 0.0 0.0 | 7 | | | |
| OTAL Pat Jasinski NTERCEPTIONS 015 016 017 | 29 • Sen 5 g 12 13 13 | 3 ior • no. 0 0 1 | 0 Line yard 0 0 -1 | 3.0 back Is td 0 0 0 | 22 xer Ior 0 0 0 | ng | 0.0 0.0 -1.0 | 0.0 0.0 -0.1 | 5 | | | |
| DTAL at Jasinski (ITERCEPTIONS 015 016 017 018 | 29 • Sen 5 g 12 13 13 4 | 3 ior • no. 0 0 1 1 | 0 Line yard 0 -1 18 | 3.0 back ls td 0 0 0 0 | 22 cer 0 0 0 18 | Ig | 0.0 0.0 -1.0 18.0 | 0.0 0.0 -0.1 4.5 | 2 | | | |
| OTAL Pat Jasinski of NTERCEPTIONS 015 016 017 018 OTAL | 29 • Sen 5 g 12 13 13 4 42 | 3 no. 0 1 1 2 | 0 yard 0 -1 18 17 | 3.0 back ls td 0 0 0 0 0 | 22 ker lor 0 0 18 18 | Ig | 0.0 0.0 -1.0 18.0 8.5 | 0.0 0.0 -0.1 4.5 0.4 | _ | | | |
| OTAL Pat Jasinski (NTERCEPTIONS 015 016 017 018 0TAL ACKLES | 29 • Sen 5 g 12 13 13 4 42 g | 3 no. 0 1 1 2 ua | 0 yard 0 -1 18 17 a | 3.0 back ls td 0 0 0 0 0 tot | 22 cer lor 0 0 18 18 al tfl | ng | 0.0 0.0 -1.0 18.0 8.5 pd | 0.0 0.0 -0.1 4.5 0.4 | fr | | Ik | qbh |
| DTAL at Jasinski (NTERCEPTIONS 015 016 017 018 0TAL ACKLES 015 | 29 • Sen 5 g 12 13 13 4 42 g 12 13 13 4 22 | 3 no. 0 1 1 2 ua 18 | 0 yard 0 -1 18 17 a 24 | 3.0 back Is td 0 0 0 0 tot 42 | 22 cer lor 0 0 18 18 18 al tfl 2.0 | ng) | 0.0 0.0 -1.0 18.0 8.5 pd 0 | 0.0 0.0 -0.1 4.5 0.4 ff 0 | fr 0 | 0 | | 0 |
| OTAL at Jasinski NTERCEPTIONS 015 016 017 018 OTAL ACKLES 015 016 | 29 • Sen 5 g 12 13 13 4 42 g 12 12 13 | 3 no. 0 1 1 2 ua 18 24 | 0 yard 0 -1 18 17 a 24 17 | 3.0 back Is td 0 0 0 0 0 tot 42 41 | 22 cer Ior 0 0 18 18 18 18 al tfl 2.0 4.5 | ng D | 0.0 0.0 -1.0 18.0 8.5 pd 0 0 | 0.0 0.0 -0.1 4.5 0.4 ff 0 0 | fr 0 0 | 0 0 | | 0 1 |
| OTAL at Jasinski NTERCEPTIONS 015 016 017 018 OTAL ACKLES 015 016 017 | 29 • Sen 5 g 12 13 13 4 42 g 12 13 13 13 13 | 3 no. 0 1 1 2 ua 18 24 47 | 0 yard 0 -1 18 17 a 24 17 58 | 3.0 back s td 0 0 0 0 0 0 0 0 0 0 0 0 0 0 0 0 0 0 0 | cer lor 0 18 18 al tfl 2.0 4.5 5 8.0 | ng) ;) | 0.0 0.0 -1.0 18.0 8.5 pd 0 0 3 | 0.0 0.0 -0.1 4.5 0.4 ff 0 0 1 | fr 0 0 1 | 0 0 0 | | 0 1 2 |
| DTAL at Jasinski (ITERCEPTIONS D15 D16 D17 D18 DTAL ACKLES D15 D16 D15 D16 D17 D18 | 29 • Sen 5 g 12 13 13 4 42 g 12 13 13 13 4 | 3 no. 0 1 1 2 ua 18 24 47 15 | 0 yard 0 0 -1 18 17 a 24 17 58 15 | 3.0 back ls td 0 0 0 0 0 0 0 0 0 0 0 0 0 0 0 0 0 0 0 | 22 ker lor 0 18 18 18 2.0 4.5 5 3.5 |); ; | 0.0 0.0 -1.0 18.0 8.5 pd 0 0 3 3 | 0.0 0.0 -0.1 4.5 0.4 ff 0 0 1 0 | fr 0 0 1 0 | 0 0 0 0 | | 0 1 2 1 |
| DTAL at Jasinski (ITERCEPTIONS D15 D16 D17 D18 DTAL ACKLES D15 D16 D15 D16 D17 D18 | 29 • Sen 5 g 12 13 13 4 42 g 12 13 13 13 13 | 3 no. 0 1 1 2 ua 18 24 47 | 0 yard 0 -1 18 17 a 24 17 58 | 3.0 back s td 0 0 0 0 0 0 0 0 0 0 0 0 0 0 0 0 0 0 0 | 22 ker lor 0 18 18 18 2.0 4.5 5 3.5 |); ; | 0.0 0.0 -1.0 18.0 8.5 pd 0 0 3 | 0.0 0.0 -0.1 4.5 0.4 ff 0 0 1 | fr 0 0 1 | 0 0 0 | | 0 1 2 |
| DTAL at Jasinski (NTERCEPTIONS 015 016 017 018 DTAL ACKLES 015 016 017 018 017 018 017 018 017 018 017 018 017 018 017 018 017 018 015 016 017 018 017 018 017 018 017 018 017 018 017 018 017 018 017 018 017 018 017 018 017 018 017 018 017 018 017 018 017 018 017 018 017 018 017 018 017 018 015 016 017 018 017 018 015 016 017 018 017 018 015 016 017 018 015 016 017 018 015 016 017 018 015 016 017 018 015 016 017 018 015 016 017 018 015 015 015 015 015 015 015 015 | 29 • Sen 12 13 13 4 42 g 12 13 13 4 42 g | 3 no. 0 1 1 2 ua 18 24 47 15 104 ua | 0 Line yard 0 0 -1 18 17 a 24 17 58 15 114 a | 3.0 back s td 0 0 0 0 0 0 0 0 0 0 0 0 0 0 0 0 0 0 0 | xer lor 0 18 18 18 al tfl 2.0 4.5 5 8.0 5 8.0 3.5 8 18 al yau |); ; | 0.0 0.0 -1.0 18.0 8.5 pd 0 0 3 3 | 0.0 0.0 -0.1 4.5 0.4 ff 0 0 1 0 | fr 0 0 1 0 | 0 0 0 0 | | 0 1 2 1 |
| DTAL at Jasinski (NTERCEPTIONS 015 016 017 018 DTAL ACKLES 016 017 018 015 015 015 015 015 015 015 015 | 29 • Sen 12 13 13 4 42 12 13 13 4 42 13 13 4 42 13 13 4 42 13 13 4 42 13 13 13 4 42 13 13 13 4 4 2 12 13 13 4 4 4 2 13 13 13 4 4 4 2 13 13 4 4 4 2 13 13 13 4 4 4 2 13 13 4 4 4 2 13 13 4 4 4 2 13 13 4 4 4 2 13 13 4 4 4 2 13 13 4 4 4 2 13 13 4 4 4 2 13 13 4 4 4 2 13 13 4 4 4 2 13 13 4 4 4 2 13 13 4 4 4 4 4 4 4 4 4 4 4 4 4 | 3 no. 0 1 1 2 ua 18 24 47 15 104 ua 0 | 0 yard 0 0 -1 18 17 a 24 17 58 15 114 a 0 | 3.0 back s td 0 0 0 0 0 0 0 0 0 0 0 0 0 0 0 0 0 0 0 | 22 ker lor 0 0 18 18 18 2.0 2.0 3.5 3 3 < | ng) ; ; ; ; ; ; ; ; ; ; ; ; ; ; ; | 0.0 0.0 -1.0 18.0 8.5 pd 0 0 3 3 | 0.0 0.0 -0.1 4.5 0.4 ff 0 0 1 0 | fr 0 0 1 0 | 0 0 0 0 | | 0 1 2 1 |
| DTAL at Jasinski (NTERCEPTIONS 015 016 017 018 DTAL ACKLES 016 017 018 DTAL 015 015 016 | 29 • Sen g 12 13 13 4 42 g 12 13 13 4 42 g 12 13 13 4 42 13 13 4 42 13 13 4 42 13 13 13 4 42 13 13 13 4 4 2 13 13 13 4 4 2 13 13 13 4 4 2 13 13 13 4 4 2 13 13 13 4 4 2 12 13 13 4 4 2 12 13 13 4 4 2 12 13 13 4 4 2 12 13 13 4 4 2 12 13 13 4 4 2 12 13 13 4 4 2 13 13 4 4 2 13 13 4 4 2 13 13 4 4 2 13 13 4 4 2 13 13 4 4 2 13 13 4 4 2 13 13 4 4 2 13 13 4 4 2 13 13 4 4 2 13 13 4 4 2 13 13 4 4 2 13 13 4 4 2 13 13 4 4 2 13 13 4 13 13 4 4 2 13 13 13 13 4 13 13 13 13 13 13 13 13 13 13 | 3 ior • 0 0 1 1 2 ua 18 24 47 15 104 ua 0 3 | 0 yard 0 0 -1 18 17 a 24 17 58 15 114 a 0 1 | 3.0 back s td 0 0 0 0 0 0 0 0 0 0 0 0 0 0 0 0 0 0 0 | 22 ker lor 0 0 0 18 18 18 al tfl 2.0 3.5 5 8.6 3.18 3.5 3 18 al yaa 0 0 | ng) ; ; ; ; ; ; ; ; ; ; ; ; ; ; ; | 0.0 0.0 -1.0 18.0 8.5 pd 0 0 3 3 | 0.0 0.0 -0.1 4.5 0.4 ff 0 0 1 0 | fr 0 0 1 0 | 0 0 0 0 | | 0 1 2 1 |
| DTAL at Jasinski (NTERCEPTIONS 015 016 017 018 DTAL ACKLES 016 017 018 017 018 017 018 017 018 017 018 017 018 017 016 017 018 015 016 017 017 015 017 017 017 017 017 017 017 017 | 29 • Sen ig 12 13 13 4 42 g 12 13 13 4 42 g 12 13 13 4 42 12 13 13 13 13 4 42 12 13 13 13 14 42 12 13 13 13 14 42 13 13 14 12 13 13 14 42 13 13 14 12 13 13 14 12 13 13 14 12 13 13 14 12 13 13 13 14 12 13 13 14 12 13 13 13 14 12 13 13 13 13 13 13 14 12 12 13 13 13 13 13 13 13 13 13 13 | 3 ior • 0 0 1 1 2 4 47 15 104 47 15 104 | 0 yard 0 0 -1 18 17 a 24 17 58 15 114 a 0 1 0 | 3.0 back s td 0 0 0 0 0 0 0 0 0 0 0 0 0 0 0 0 0 0 0 | 22 ker lor 0 0 0 18 18 18 al tfl 2.0 3.5 5 8.0 3 18 al yan al yan 0 24 | ng) ; ; ; ; ; ; ; ; ; ; ; ; ; ; ; | 0.0 0.0 -1.0 18.0 8.5 pd 0 0 3 3 | 0.0 0.0 -0.1 4.5 0.4 ff 0 0 1 0 | fr 0 0 1 0 | 0 0 0 0 | | 0 1 2 1 |
| OTAL Pat Jasinski (VTERCEPTIONS 015 016 017 018 OTAL ACKLES 015 016 017 018 OTAL ACKS 015 016 017 018 015 016 017 018 | 29 • Sen ig 12 13 13 4 42 g 12 13 13 4 42 g 12 13 13 4 42 12 13 13 4 42 12 13 13 4 4 42 13 13 4 4 42 13 13 4 4 42 13 13 4 4 4 4 4 4 4 4 4 4 4 4 4 | 3 ior • no. 0 0 1 1 2 ua 18 24 47 15 104 ua 0 3 1 0 | 0 yard 0 -1 18 17 a 24 17 58 15 114 a 0 1 0 0 | 3.0 back 5 td 0 0 0 0 0 0 0 0 0 0 0 0 0 0 0 0 0 0 0 | 22 seer lor 0 0 0 18 18 18 2.0 3.5 5 8.0 3 18 3 18 al tfl 0 0 2.0 3.5 3 18 al yan 0 24 6 0 | ng) ; ; ; ; ; ; ; ; ; ; ; ; ; | 0.0 0.0 -1.0 18.0 8.5 pd 0 0 3 3 | 0.0 0.0 -0.1 4.5 0.4 ff 0 0 1 0 | fr 0 0 1 0 | 0 0 0 0 | | 0 1 2 1 |
| OTAL Pat Jasinski (NTERCEPTIONS 015 016 017 018 | 29 • Sen ig 12 13 13 4 42 g 12 13 13 4 42 g 12 13 13 4 42 12 13 13 13 13 4 42 12 13 13 13 14 42 12 13 13 13 14 42 13 13 14 12 13 13 14 42 13 13 14 12 13 13 14 12 13 13 14 12 13 13 14 12 13 13 13 14 12 13 13 14 12 13 13 13 14 12 13 13 13 13 13 13 14 12 12 13 13 13 13 13 13 13 13 13 13 | 3 ior • 0 0 1 1 2 4 47 15 104 47 15 104 | 0 yard 0 0 -1 18 17 a 24 17 58 15 114 a 0 1 0 | 3.0 back s td 0 0 0 0 0 0 0 0 0 0 0 0 0 0 0 0 0 0 0 | 22 ker lor 0 0 0 18 18 18 2.0 3.5 5 8.0 3 18 3 18 al tfl 0 0 2.0 3.5 3 18 al yan 0 24 6 0 | ng) ; ; ; ; ; ; ; ; ; ; ; ; ; | 0.0 0.0 -1.0 18.0 8.5 pd 0 0 3 3 | 0.0 0.0 -0.1 4.5 0.4 ff 0 0 1 0 | fr 0 0 1 0 | 0 0 0 0 | | 0 1 2 1 |
| OTAL Pat Jasinski (VTERCEPTIONS 015 016 017 018 OTAL ACKLES 015 016 017 018 OTAL ACKS 015 016 017 018 OTAL ACKS 015 016 017 018 OTAL Ceenan Johr | 29 • Sen g 12 13 13 4 42 g 12 13 4 42 g 12 13 13 4 42 12 13 13 4 42 12 13 13 4 42 12 13 13 4 42 12 13 13 4 42 12 13 13 4 42 12 13 13 4 42 12 13 13 4 4 42 12 13 13 4 4 42 12 13 13 4 4 42 12 13 13 4 42 12 13 13 4 42 12 13 13 4 42 12 13 13 4 42 12 13 13 4 42 12 13 13 4 42 12 13 13 4 42 12 13 13 4 42 12 13 13 4 42 13 13 13 13 13 13 13 13 13 13 | 3 ior • no. 0 0 1 1 2 ua 18 24 47 15 104 ua 0 3 1 0 4 Seni | 0 Line yard 0 0 -1 18 17 a 24 17 58 15 114 a 0 1 0 0 1 io 0 1 io 0 io 17 io 18 io 17 io 17 io 11 io 11 io 10 io 11 io | 3.0 back is td 0 0 0 0 tot 42 41 109 300 218 tot 0.0 0.3.5 1.0 0.0 0.4.5 Def | 22 ker lor 0 0 0 18 18 18 18 18 2.0 3.5 5 8.0 3 18 3 18 al tfl 0 0 2.4.5 3.5 3 18 al yaa 0 24 6 0 30 30 | ng) ; ; ; ; ; ; ; ; ; ; ; ; ; ; ; | 0.0 0.0 -1.0 18.0 8.5 pd 0 0 3 3 6 6 | 0.0 0.0 -0.1 4.5 0.4 ff 0 0 1 0 1 | fr 0 1 0 1 | 000000000000000000000000000000000000000 | | 0 1 2 1 4 |
| OTAL Pat Jasinski (NTERCEPTIONS 015 016 017 018 OTAL ACKLES 015 016 017 018 OTAL ACKS 015 016 017 018 OTAL CKES 015 016 017 018 OTAL CEENTIONS CE | 29 • Sen ig 12 13 13 4 42 12 13 13 4 42 g 12 13 13 4 42 12 13 13 4 42 12 13 13 4 42 12 13 13 4 42 13 13 4 42 12 13 13 4 42 13 13 4 42 13 13 4 42 13 13 4 4 42 13 13 4 4 42 13 13 4 4 2 2 2 2 2 2 2 2 2 2 2 2 2 | 3 ior • no. 0 0 1 1 2 ua 18 24 47 15 104 ua 0 3 1 0 4 • Seni | 0 Line yard 0 0 -1 18 17 a 24 17 58 114 a 0 1 0 0 1 ior a | 3.0 back s td 0 0 0 0 tot 42 41 109 300 218 tot 0.0 0.0 0.5 1.0 0.0 0.0 0 0 0 0 0 0 0 0 0 0 0 0 0 | 22 ker lor 0 0 0 18 18 18 18 18 24 5 5 8.0 3 18 3 19 3 10 3 |); ; ; ; ; ; ; ; ; ; ; ; ; ; ; ; ; ; ; | 0.0 0.0 -1.0 18.0 8.5 pd 0 0 3 3 6 6 ack pd | 0.0 0.0 -0.1 4.5 0.4 ff 0 0 1 0 1 | fr 0 1 0 1 | 0 0 0 0 | lk | 0 1 2 1 4 9 |
| OTAL Pat Jasinski (NTERCEPTIONS 015 016 017 018 OTAL ACKLES 015 016 017 018 OTAL ACKS 015 016 017 018 OTAL Ceenan Johr ACKLES 017 | 29 • Sen ig 12 13 13 4 42 ig 12 13 13 4 42 g 12 13 13 4 42 g 12 13 13 4 42 g 12 13 13 4 42 g 12 13 13 4 42 g 12 13 13 4 42 g 12 13 13 4 4 4 2 12 13 13 4 4 4 2 12 13 13 4 4 4 2 12 13 13 4 4 4 2 12 13 13 4 4 4 2 12 13 13 4 4 4 2 12 13 13 4 4 4 2 12 13 13 4 4 2 12 13 13 4 4 2 12 13 13 4 4 2 13 13 4 4 2 13 13 4 4 2 13 13 4 4 2 13 13 4 4 2 13 13 4 4 2 13 13 4 4 2 13 13 4 4 2 13 13 4 4 2 13 13 4 4 2 13 13 4 4 2 13 13 4 4 2 13 13 4 4 2 5 5 5 5 5 5 5 5 5 5 5 5 5 | 3 ior • no. 0 0 1 1 2 ua 18 24 47 15 104 ua 0 3 1 0 4 • • • • • • • • • • • • • | 0 Line yard 0 0 -1 18 17 a 24 17 58 114 a 0 1 0 0 1 ior a 1 0 1 0 1 1 5 5 114 17 5 15 114 17 17 15 114 17 15 114 17 15 114 15 15 15 15 15 15 15 15 15 15 | 3.0 back s td 0 0 0 tot 42 41 109 300 218 tot 0.0 0.3.5 1.0 0.00 4.5 Def tot 1 | 22 ker lor 0 0 0 18 18 18 18 18 24 2.0 5 8.0 3 18 3 18 3 18 3 18 3 18 3 18 3 18 3 18 3 18 3 18 3 18 3 18 3 18 3 18 3 18 3 18 3 18 3 18 3 30 5 5 6 0 7 30 7 7 8 18 9 10 10 10 | ng); ; ; ; ; ; ; ; ; ; ; ; ; ; ; ; ; ; ; | 0.0 0.0 -1.0 18.0 8.5 pd 0 3 3 6 ack pd 0 | 0.0 0.0 -0.1 4.5 0.4 ff 0 0 1 0 1 ff 0 | fr 0 1 0 1 fr 0 | 0 0 0 0 | Ik | 0 1 2 1 4 4 |
| OTAL Pat Jasinski (NTERCEPTIONS 015 016 017 018 OTAL ACKLES 015 016 017 018 OTAL ACKS 015 016 017 018 OTAL CKES 015 016 017 018 OTAL CEENTIONS CE | 29 • Sen ig 12 13 13 4 42 12 13 13 4 42 g 12 13 13 4 42 12 13 13 4 42 12 13 13 4 42 12 13 13 4 42 13 13 4 42 12 13 13 4 42 13 13 4 42 13 13 4 42 13 13 4 4 42 13 13 4 4 42 13 13 4 4 2 2 2 2 2 2 2 2 2 2 2 2 2 | 3 ior • no. 0 0 1 1 2 ua 18 24 47 15 104 ua 0 3 1 0 4 • Seni | 0 Line yard 0 0 -1 18 17 a 24 17 58 114 a 0 1 0 0 1 ior a | 3.0 back s td 0 0 0 0 tot 42 41 109 300 218 tot 0.0 0.0 0.5 1.0 0.0 0.0 0 0 0 0 0 0 0 0 0 0 0 0 0 | 22 ker lor 0 0 0 18 18 18 18 18 24 5 5 8.0 3 18 3 19 3 10 3 | ng) 5) 6 .0 rds re B | 0.0 0.0 -1.0 18.0 8.5 pd 0 0 3 3 6 6 ack pd | 0.0 0.0 -0.1 4.5 0.4 ff 0 0 1 0 1 | fr 0 1 0 1 | 0 0 0 0 | lk | 0 1 2 1 4 9 |

| Adrian Killin RUSHING | g | att | yards | | long | | avg/g | - | | - |
|---|---|--|--|--|---|--|---|-------------------------------|-----------------------------|-----------------------|
| 2016 | 13 | 50 | 325 | 4 | 87 | 6.5 | 25.0 | | | |
| 2017 | 13 | 122 | 790 | 10 | 96 | 6.5 | 60.8 | | | |
| | 4 | | | 3 | | 5.2 | | | | |
| 2018 TOTAL | 4 30 | 45 217 | 233 1348 | | 24 96 | 5.2 6.2 | 58.2 44.9 | | | |
| TOTAL | 30 | 217 | 1348 | 17 | 96 | 6.2 | 44.9 | | | |
| RECEIVING | g 12 | rec | yards | | long | - | avg/c | | g/g | |
| 2016 | 13 | 18 | 198 | 2 | 60 | 1.4 | 11.0 | 15 | | |
| 2017 | 13 | 25 | 169 | 1 | 27 | 1.9 | 6.8 | 13 | .0 | |
| 2018 | 4 | 6 | 189 | 1 | 71 | 1.5 | 31.5 | 47 | .2 | |
| TOTAL | 30 | 49 | 556 | 4 | 71 | 1.6 | 11.3 | 18 | .5 | |
| SCORING | g | td | rush | rcv | ret | pat | 2pat | fg | total | avg, |
| 2016 | 13 | 7 | 4 | 2 | 1 | 0 | 0 | 0 | 42 | 3.2 |
| 2017 | 13 | 11 | 10 | 1 | 0 | 0 | 0 | 0 | 66 | 5.1 |
| 2018 | 4 | 4 | 3 | 1 | 0 | 0 | 0 | 0 | 24 | 6.0 |
| TOTAL | 4 30 | 4 22 | 3 17 | 4 | 0 1 | 0 | 0 | 0 | 24 132 | 6.0 4.4 |
| TOTAL | 30 | 22 | 17 | 4 | T | 0 | 0 | 0 | 132 | 4.4 |
| KICK RETURNS | g | no. | yards | | long | - | avg/g | | | |
| 2016 | 13 | 18 | 451 | 1 | 100 | 25.1 | | | | |
| 2017 | 13 | 5 | 75 | 0 | 19 | 15.0 | 5.8 | | | |
| 2018 | 4 | 6 | 113 | 0 | 24 | 18.8 | 28.2 | | | |
| TOTAL | 30 | 29 | 639 | 1 | 100 | 22.0 | 21.3 | | | |
| Mac Louder | milk | • r-Se | nior • | Pun | ter | | | | | |
| PUNTING | g | no. | yards | | avg | | | | | |
| 2015 | 2 | 9 | 454 | 61 | 50.4 | | | | | |
| 2016 | 10 | 6 | 210 | 47 | 35.0 | | | | | |
| 2017 | 13 | 46 | 1822 | | 39.6 | | | | | |
| 2018 | 4 | 9 | 365 | 56 | 40.6 | | | | | |
| TOTAL | 4 29 | 70 | 2851 | | 40.0 | | | | | |
| | | _ | | | | | | | | |
| Gabriel Luya TACKLES | | • Sen ua | ior ● l a | Defer total | tfl | pd | an ff | fr | blk | ab |
| | g | | | | | | | | | qb |
| 2017 | 13 | 20 | 9 | 29 | 4.5 | 1 | 0 | 1 | 0 | 0 |
| 2018 | 4 | 1 | 4 | 5 | 0.5 | 0 | 0 | 0 | 0 | 2 |
| TOTAL | 17 | 21 | 13 | 34 | 5.0 | 1 | 0 | 1 | 0 | 2 |
| | | | | | | | | | | |
| SACKS | g | ua | а | total | yards | | | | | |
| | g 13 | ua 1 | a O | total 1.0 | yards 9 | | | | | |
| 2017 | | | | | | | | | | |
| 2017 2018 | 13 | 1 | 0 | 1.0 | 9 | | | | | |
| 2017 2018 TOTAL | 13 4 17 | 1 0 1 | 0 0 0 | 1.0 0.0 1.0 | 9 0 9 | o ulo | L. | | | |
| 2017 2018 TOTAL Darriel Mac | 13 4 17 k, Jr. | 1 0 1 • r-Fr | 0 0 0 eshm | 1.0 0.0 1.0 | 9 0 9 Quart | | | | | |
| SACKS 2017 2018 TOTAL Darriel Mac RUSHING 2018 | 13 4 17 k, Jr. | 1 0 1 • r-Fr att | 0 0 0 eshma | 1.0 0.0 1.0 an • (td | 9 0 9 <u>Quart</u> long | avg/c | avg/g | | | |
| 2017 2018 TOTAL Darriel Mac RUSHING 2018 | 13 4 17 k, Jr. | 1 0 1 • r-Fr | 0 0 0 eshm | 1.0 0.0 1.0 an • (td | 9 0 9 Quart | | avg/g 27.8 | | | |
| 2017 2018 TOTAL Darriel Mac l RUSHING 2018 TOTAL | 13 4 17 k, Jr. | 1 0 1 • r-Fr att 6 6 | 0 0 0 eshm a yards 111 111 | 1.0 0.0 1.0 td 1 1 | 9 9 9 Quart Iong 70 70 | avg/c 18.5 18.5 | avg/g 27.8 27.8 | | avø /ø | effi |
| 2017 2018 TOTAL Darriel Mac RUSHING 2018 TOTAL PASSING g | 13 4 17 k, Jr. g 4 4 cm | 1 0 1 • r-Fr att 6 6 | 0 0 0 eshm a yards 111 111 | 1.0 0.0 1.0 td 1 1 urds t | 9 0 9 Quart Iong 70 70 d Ion | avg/c 18.5 18.5 ng pct | avg/g 27.8 27.8 : avg | g/p | avg/g | |
| 2017 2018 TOTAL Darriel Mac RUSHING 2018 TOTAL PASSING g 2018 4 | 13 4 17 k, Jr. ^g 4 4 cm 3-6 | 1 0 1 • r-Fr att 6 6 | 0 0 eshm a yards 111 111 nt ya | 1.0 0.0 1.0 td 1 1 urds t 7 0 | 9 0 9 Quart Iong 70 70 d Ion | avg/c 18.5 18.5 ng pct 50. | avg/g 27.8 27.8 27.8 : avg .0 2.8 | g/p | 4.2 | 73.8 |
| 2017 2018 TOTAL Darriel Mac RUSHING 2018 TOTAL PASSING g | 13 4 17 k, Jr. ^g 4 4 cm 3-6 | 1 0 1 • r-Fr att 6 6 | 0 0 0 eshm a yards 111 111 | 1.0 0.0 1.0 td 1 1 urds t 7 0 | 9 0 9 Quart Iong 70 70 d Ion | avg/c 18.5 18.5 ng pct 50. | avg/g 27.8 27.8 : avg | g/p | 0.0 | 73.8 |
| 2017 2018 TOTAL Darriel Mac RUSHING 2018 TOTAL PASSING g 2018 4 TOTAL 4 Greg McCra | 13 4 17 k, Jr. ^g 4 4 4 cm 3-6 3-6 | 1 0 1 att 6 6 5-0 5-0 5-0 | 0 0 0 yards 111 111 nt ya 17 17 more | 1.0 0.0 1.0 td 1 1 urds t 7 0 0 • Rur | 9 0 9 Quart Iong 70 70 d Ion 8 8 8 | avg/c 18.5 18.5 ng pct 50. 50. Back | avg/g 27.8 27.8 : avg 0 2.8 0 2.8 | g/p | 4.2 | 73.8 |
| 2017 2018 TOTAL Darriel Mac RUSHING 2018 TOTAL PASSING g 2018 4 TOTAL 4 Greg McCra | 13 4 17 k, Jr. ^g 4 4 4 cm 3-6 3-6 | 1 0 1 • r-Fr att 6 6 6 | 0 0 0 yards 111 111 nt ya 17 | 1.0 0.0 1.0 td 1 1 urds t 7 0 0 • Rur | 9 0 9 Quart long 70 70 d loi 0 8 0 8 0 8 | avg/c 18.5 18.5 ng pct 50. 50. Back | avg/g 27.8 27.8 27.8 : avg .0 2.8 | g/p | 4.2 | 73.8 |
| 2017 2018 TOTAL Darriel Mac RUSHING 2018 TOTAL PASSING g 2018 4 TOTAL 4 Greg McCra RUSHING | 13 4 17 k, Jr. ^g 4 4 cm 3-6 3-6 e • Sc | 1 0 1 att 6 6 5-0 5-0 5-0 | 0 0 0 yards 111 111 nt ya 17 17 more yards | 1.0 0.0 1.0 td 1 1 urds t 7 0 0 • Rur | 9 0 9 Quart Iong 70 70 d Ion 8 8 8 | avg/c 18.5 18.5 ng pct 50. 50. Back | avg/g 27.8 27.8 : avg 0 2.8 0 2.8 | g/p | 4.2 | 73.8 |
| 2017 2018 TOTAL RUSHING 2018 TOTAL PASSING g 2018 4 TOTAL 4 Greg McCrae RUSHING 2017 | 13 4 17 k, Jr. ^g 4 4 cm 3-6 3-6 e • Sc ^g 13 | 1 0 1 • r-Fr att 6 6 5-0 5-0 ophoi att 26 | 0 0 0 9 9 9 9 9 9 9 9 9 9 9 9 9 9 9 9 9 | 1.0 0.0 1.0 td 1 1 1 1 1 1 1 1 0 0 0 0 0 0 0 0 0 0 0 0 0 | 9 0 9 Quart long 70 70 d lon 8 8 8 ming 20 | avg/c 18.5 18.5 ng pct 50. 50. Back avg/c 5.8 | avg/g 27.8 27.8 0 2.8 0 2.8 0 2.8 avg/g 11.6 | g/p | 4.2 | 73.8 |
| 2017 2018 TOTAL RUSHING 2018 TOTAL PASSING g 2018 4 TOTAL 4 Greg McCrac RUSHING 2017 2018 | 13 4 17 k, Jr. ^g 4 4 cm 3-6 3-6 e • Sc ^g 13 4 | 1 0 1 • r-Fr att 6 6 5-0 5-0 ophoi att 26 27 | 0 0 0 eshma 111 111 nt ya 17 more yards 151 204 | 1.0 0.0 1.0 td 1 1 1 1 1 1 1 1 0 0 0 0 0 0 0 0 0 0 0 0 0 | 9 0 9 Quart long 70 70 d lon 8 8 ning 20 32 | avg/c 18.5 18.5 ng pct 50. 50. Back avg/c 5.8 7.6 | avg/g 27.8 27.8 0 2.8 0 2.8 0 2.8 avg/g 11.6 51.0 | g/p | 4.2 | 73.8 |
| 2017 2018 TOTAL RUSHING 2018 TOTAL PASSING g 2018 4 TOTAL 4 Greg McCrac RUSHING 2017 2018 | 13 4 17 k, Jr. ^g 4 4 cm 3-6 3-6 e • Sc ^g 13 | 1 0 1 • r-Fr att 6 6 5-0 5-0 ophoi att 26 | 0 0 0 9 9 9 9 9 9 9 9 9 9 9 9 9 9 9 9 9 | 1.0 0.0 1.0 td 1 1 1 1 1 1 1 1 0 0 0 0 0 0 0 0 0 0 0 0 0 | 9 0 9 Quart long 70 70 d lon 8 8 8 ming 20 | avg/c 18.5 18.5 ng pct 50. 50. Back avg/c 5.8 | avg/g 27.8 27.8 0 2.8 0 2.8 0 2.8 avg/g 11.6 | g/p | 4.2 | 73.8 |
| 2017 2018 TOTAL RUSHING 2018 TOTAL PASSING g 2018 4 TOTAL 4 Greg McCrae RUSHING 2017 2018 TOTAL | 13 4 17 k, Jr. ^g 4 4 ^g 4 4 ^g 4 3-(^g 3-(^g 3-(^g 13 4 17 | 1 0 1 • r-Fr att 6 6 6 -0 5-0 att 26 27 53 | 0 0 0 eshma 111 111 nt ya 17 17 more yards 151 204 355 | 1.0 0.0 1.0 td 1 1 1 rds tt 7 0 • Rur td 2 1 3 | 9 0 9 Quart long 70 70 d lon 9 8 ning 20 32 32 | avg/c 18.5 18.5 ng pct 50. 50. Back avg/c 5.8 7.6 6.7 | avg/g 27.8 27.8 0 2.8 0 2.8 0 2.8 0 2.8 0 2.8 11.6 51.0 20.9 | g/p | 4.2 4.2 | 73.8 |
| 2017 2018 TOTAL RUSHING 2018 TOTAL PASSING g 2018 4 TOTAL 4 Greg McCrae RUSHING 2017 2018 TOTAL ECEIVING | 13 4 17 k, Jr. ^g 4 4 3-c g 13 4 17 g | 1 0 1 • r-Fr att 6 6 6 -0 -0 -0 -0 -0 -0 -0 -0 -0 -0 -0 -0 -0 | 0 0 0 eshma yards 111 111 nt ya 17 7 7 more yards 151 204 355 yards | 1.0 0.0 1.0 td 1 1 1 1 1 1 1 1 0 e (e (e (e (f ()))))))))))))))))))))))))))))))))))) | 9 0 9 Quart long 70 70 d lon 9 8 ning 20 32 32 32 long | avg/c 18.5 18.5 ng pct 50. 50. Back avg/c 5.8 7.6 6.7 rec/g | avg/g 27.8 27.8 0 2.8 0 2.8 0 2.8 11.6 51.0 20.9 avg/c | g/p | 4.2 4.2 g/g | 73.8 |
| 2017 2018 TOTAL Darriel Mac RUSHING 2018 TOTAL PASSING g 2018 4 TOTAL 4 Greg McCra RUSHING 2017 2018 TOTAL ECEIVING 2017 | 13 4 17 k, Jr. ^g 4 4 cm 3-(3-(9 13 4 17 g 13 | 1 0 1 • r-Fr att 6 6 0 0 0 0 0 0 0 0 0 0 0 0 0 0 0 0 0 | 0 0 0 yards 111 111 nt ya 17 17 more yards 151 204 355 yards 13 | 1.0 0.0 1.0 td 1 1 1 1 1 1 1 1 1 1 0 • Rur td 2 1 3 td 0 | 9 0 9 Quart long 70 70 d lon 8 0 8 Ining 20 32 32 32 long 8 | avg/c 18.5 18.5 50 50 Back avg/c 5.8 7.6 6.7 rec/g 0.2 | avg/g 27.8 27.8 0 2.8 0 2.8 0 2.8 11.6 51.0 20.9 avg/c 6.5 | avy | 4.2 4.2 g/g | 73.8 |
| 2017 2018 TOTAL RUSHING 2018 TOTAL PASSING g 2018 4 TOTAL 4 Greg McCrae RUSHING 2017 2018 TOTAL ECEIVING 2017 2018 | 13 4 17 k, Jr. ^g 4 4 crr 3-(3-(9 13 4 17 g 13 4 | 1 0 1 • r-Fr att 6 6 6 0 pphot att 26 5 3 7 5 3 rec 2 1 | 0 0 0 yards 111 111 nt ya 17 17 yards 151 204 355 yards 13 36 | 1.0 0.0 1.0 an • (td 1 1 1 1 1 ards t 7 0 • Rur td 2 1 3 td 0 1 | 9 0 9 Duart long 70 70 d lon 8 0 8 Ining 20 32 32 long 8 36 | avg/c 18.5 18.5 18.5 50. 50. Back avg/c 5.8 7.6 6.7 rec/g 0.2 0.2 | avg/g 27.8 27.8 0 2.8 0 2.8 0 2.8 avg/g 11.6 51.0 20.9 avg/c 6.5 36.0 | av ₁ 9.0 | 4.2 4.2 g/g D D | 73.8 |
| 2017 2018 TOTAL RUSHING 2018 TOTAL PASSING g 2018 4 TOTAL 4 Greg McCrae RUSHING 2017 2018 TOTAL ECEIVING 2017 2018 | 13 4 17 k, Jr. ^g 4 4 cm 3-(3-(9 13 4 17 g 13 | 1 0 1 • r-Fr att 6 6 0 0 0 0 0 0 0 0 0 0 0 0 0 0 0 0 0 | 0 0 0 yards 111 111 nt ya 17 17 more yards 151 204 355 yards 13 | 1.0 0.0 1.0 td 1 1 1 1 1 1 1 1 1 1 0 • Rur td 2 1 3 td 0 | 9 0 9 Quart long 70 70 d lon 8 0 8 Ining 20 32 32 32 long 8 | avg/c 18.5 18.5 50 50 Back avg/c 5.8 7.6 6.7 rec/g 0.2 | avg/g 27.8 27.8 0 2.8 0 2.8 0 2.8 11.6 51.0 20.9 avg/c 6.5 | av ₁ 9.0 | 4.2 4.2 g/g D D | 73.8 |
| 2017 2018 TOTAL Darriel Mac RUSHING 2018 TOTAL PASSING g 2018 4 TOTAL 4 Greg McCraa RUSHING 2017 2018 TOTAL ECEIVING 2017 2018 TOTAL | 13 4 17 k, Jr. ^g 4 4 crr 3-(- - - - - - - - - - - - - | 1 0 1 • r-Fr att 6 6 6 0 pphot att 26 5 3 7 5 3 rec 2 1 | 0 0 0 yards 111 111 nt ya 17 17 yards 151 204 355 yards 13 36 | 1.0 0.0 1.0 an • (td 1 1 1 1 1 1 1 1 1 1 1 1 1 | 9 0 9 Duart long 70 70 d lon 8 0 8 Ining 20 32 32 long 8 36 | avg/c 18.5 18.5 18.5 50 50 Back avg/c 5.8 7.6 6.7 rec/g 0.2 0.2 0.2 0.2 | avg/g 27.8 27.8 0 2.8 0 2.8 0 2.8 avg/g 11.6 51.0 20.9 avg/c 6.5 36.0 | av ₁ 1.0 2.5 | 4.2 4.2 g/g D D | 73.8 |
| 2017 2018 TOTAL RUSHING 2018 TOTAL PASSING g 2018 4 TOTAL 4 Greg McCraa RUSHING 2017 2018 TOTAL ECEIVING 2017 2018 TOTAL ECEIVING 2017 2018 TOTAL | 13 4 17 k, Jr. - ^g 4 4 crr 3-(3-(- - - - - - - - - - - - - | 1 0 1 • r-Fr att 6 6 0 pp-att-i 5-0 att 26 27 53 rec 2 1 3 no. | 0 0 0 yards 111 111 nt yards 151 204 355 yards 13 36 49 yards | 1.0 0.0 1.0 an • (td 1 1 1 1 1 1 1 1 0 • Rur td 2 1 3 td 0 1 1 td td 1 td td 1 td td 1 td td 1 td td td td td td td td td td | 9 0 9 Duart long 70 70 d lon 8 0 8 ning 20 32 32 32 long 8 36 36 36 | avg/c 18.5 18.5 18.5 50 50 Back avg/c 5.8 7.6 6.7 rec/g 0.2 0.2 0.2 0.2 avg/r | avg/g 27.8 27.8 0 2.8 0 2.8 0 2.8 11.6 51.0 20.9 avg/g 6.5 36.0 16.3 avg/g | av ₁ 1.0 2.5 | 4.2 4.2 g/g D D | 73.8 |
| 2017 2018 TOTAL Darriel Mac RUSHING 2018 TOTAL PASSING g 2018 4 TOTAL 4 Greg McCraa RUSHING 2017 2018 TOTAL ECEIVING 2017 2018 TOTAL ECEIVING 2017 2018 TOTAL ECEIVING 2017 2018 TOTAL ECEIVING 2017 2018 TOTAL ECEIVING 2017 2018 TOTAL ECEIVING 2017 2018 TOTAL | 13 4 17 k, Jr. ^g 4 4 crr 3-(- - - - - - - - - - - - - | 1 0 1 • r-Fr att 6 6 0 pp-att-i 5-0 att 26 27 53 rec 2 1 3 no. 3 | 0 0 9 9 9 9 9 9 9 9 9 9 9 9 9 9 9 9 9 9 | 1.0 0.0 1.0 an • (td 1 1 1 1 1 1 1 0 • Rur td 2 1 3 td 0 1 1 td 0 1 1 1 1 1 1 1 1 1 1 1 1 1 | 9 0 9 Quart long 70 70 d lon 8 0 8 ning 20 32 32 32 long 8 36 36 36 10ng 31 | avg/c 18.5 18.5 18.5 50 50 Back avg/c 5.8 7.6 6.7 rec/g 0.2 0.2 0.2 0.2 avg/r 25.3 | avg/g 27.8 27.8 0 2.8 0 2.8 0 2.8 11.6 51.0 20.9 avg/g 6.5 36.0 16.3 avg/g 5.8 | av ₁ 1.0 2.5 | 4.2 4.2 g/g D D | effid 73.8 73.8 |
| 2017 2018 TOTAL PASSING g 2018 TOTAL PASSING g 2018 4 TOTAL 4 Greg McCraa RUSHING 2017 2018 TOTAL ECEIVING 2017 2018 TOTAL ECEIVING 2017 2018 TOTAL KICK RETURNS 2017 2018 | 13 4 17 k, Jr. ^g 4 4 crr 3-(^g 13 4 17 ^g 13 4 | 1 0 1 • r-Fr att 6 6 0 pp- att-i 5-0 att 26 27 53 rec 2 1 3 no. 3 1 | 0 0 0 eshma 111 111 nt yards 151 204 355 yards 13 355 yards 13 36 49 yards 23 | 1.0 0.0 1.0 an • (td 1 1 1 1 1 1 • Rur td 2 1 3 td 0 1 1 td 0 0 0 0 | 9 0 9 Quart long 70 70 d lon 8 32 32 32 long 8 36 36 36 36 31 23 | avg/c 18.5 18.5 18.5 50 50 50 Back avg/c 5.8 7.6 6.7 rec/g 0.2 0.2 0.2 0.2 avg/r 25.3 23.0 | avg/g 27.8 27.8 0 2.8 0 2.8 0 2.8 11.6 51.0 20.9 avg/c 6.5 36.0 16.3 avg/g 5.8 5.8 | av ₁ 1.0 2.5 | 4.2 4.2 g/g D D | 73 |
| 2017 2018 TOTAL PASSING g 2018 TOTAL PASSING g 2018 4 TOTAL 4 Greg McCraa RUSHING 2017 2018 TOTAL ECEIVING 2017 2018 TOTAL ECEIVING 2017 2018 TOTAL ECEIVING 2017 2018 TOTAL ECEIVING 2017 2018 TOTAL ECEIVING 2017 2018 TOTAL | 13 4 17 k, Jr. ^g 4 4 crr 3-(- - - - - - - - - - - - - | 1 0 1 • r-Fr att 6 6 0 pp-att-i 5-0 att 26 27 53 rec 2 1 3 no. 3 | 0 0 9 9 9 9 9 9 9 9 9 9 9 9 9 9 9 9 9 9 | 1.0 0.0 1.0 an • (td 1 1 1 1 1 1 1 0 • Rur td 2 1 3 td 0 1 1 td 0 1 1 1 1 1 1 1 1 1 1 1 1 1 | 9 0 9 Quart long 70 70 d lon 8 0 8 ning 20 32 32 32 long 8 36 36 36 10ng 31 | avg/c 18.5 18.5 18.5 50 50 Back avg/c 5.8 7.6 6.7 rec/g 0.2 0.2 0.2 0.2 avg/r 25.3 | avg/g 27.8 27.8 0 2.8 0 2.8 0 2.8 11.6 51.0 20.9 avg/c 6.5 36.0 16.3 avg/g 5.8 5.8 | av ₁ 1.0 2.5 | 4.2 4.2 g/g D D | 73. |



Taj McGowan • Senior • Running Back avg/c avg/g RUSHING g att vards td long 2015 85 262 1 3.1 8 15 32.8 2016 13 35 156 2 47 4.5 12.0 235 8 29 2017 13 69 3.4 18.1 2018 4 24 138 1 23 5.8 34.5 TOTAL 38 213 791 12 47 3.7 20.8 RECEIVING rec yards td long rec/g avg/c avg/g g 2015 8 2 13 0 18 0.2 6.5 1.6 2016 13 6 48 0 21 0.5 8.0 3.7 2017 13 7 36 0 10 0.5 5.1 2.8 2018 4 0 0 0 0 0.0 0.0 0.0 TOTAL 38 15 97 0 21 0.4 6.5 2.6 McKenzie Milton • Junior • Quarterback RUSHING att yards td long avg/c avg/g g 158 3 2016 10 100 63 1.6 15.8 2017 106 55 47.2 13 613 8 5.8 2018 4 33 198 5 23 6.0 49.5 27 969 TOTAL 239 16 63 4.1 35.9 yards td PASSING cmp-att-int avg/g effic long pct avg/p g 194-336-7 1983 10 71 57.7 5.9 198.3 113.0 2016 10 2017 13 265-395-9 4037 37 80 67.1 10.2 310.5 179.3 2018 4 84-137-3 1223 13 71 61.3 8.9 305.8 163.2

TOTAL OFFENSE g rush pass total avg/g 10 158 1983 2141 214.1 2016 2017 13 613 4037 4650 357.7 2018 4 198 1223 1421 355.2 TOTAL 27 969 7243 8212 304.1

543-868-19 7243 60

27

TOTAL

| Eric Mitchel | l • r-S | opho | omore | e • Lir | ebac | ker | | | | |
|---------------|---------|------|-------|---------|------|-------|-------|----|-----|-----|
| INTERCEPTIONS | Sg | no. | yards | td | long | avg/r | avg/g | | | |
| 2017 | 9 | 0 | 0 | 0 | 0 | 0.0 | 0.0 | | | |
| 2018 | 3 | 1 | 9 | 0 | 9 | 9.0 | 3.0 | | | |
| TOTAL | 12 | 1 | 9 | 0 | 9 | 9.0 | 0.8 | | | |
| | | | | | | | | | | |
| TACKLES | g | ua | а | total | tfl | pd | ff | fr | blk | qbh |
| 2016 | 0 | 0 | 0 | 0 | 0.0 | 0 | 0 | 0 | 0 | 0 |
| 2017 | 9 | 10 | 4 | 14 | 0.0 | 0 | 1 | 1 | 0 | 1 |
| 2018 | 3 | 8 | 10 | 18 | 0.5 | 2 | 0 | 0 | 0 | 0 |
| TOTAL | 12 | 18 | 14 | 32 | 0.5 | 2 | 1 | 1 | 0 | 1 |

80

62.6 8.3

268.3 151.1

| Brandon Mo | ore • | r-So | phom | ore • | Defe | nsive | Back | | | |
|---------------|-------|------|-------|-------|------|-------|-------|----|-----|-----|
| INTERCEPTIONS | g | no. | yards | td | long | avg/r | avg/g | | | |
| 2017 | 13 | 1 | 2 | 0 | 2 | 2.0 | 0.2 | | | |
| 2018 | 4 | 0 | 0 | 0 | 0 | 0.0 | 0.0 | | | |
| TOTAL | 17 | 1 | 2 | 0 | 2 | 2.0 | 0.1 | | | |
| | | | | | | | | | | |
| TACKLES | g | ua | а | total | tfl | pd | ff | fr | blk | qbh |
| 2016 | 0 | 0 | 0 | 0 | 0.0 | 0 | 0 | 0 | 0 | 0 |
| 2017 | 13 | 23 | 8 | 31 | 2.5 | 9 | 1 | 1 | 0 | 0 |
| 2018 | 4 | 12 | 6 | 18 | 1.0 | 4 | 0 | 0 | 0 | 0 |
| TOTAL | 17 | 35 | 14 | 49 | 3.5 | 13 | 1 | 1 | 0 | 0 |

| Tre Nixon | r-So | phome | ore • \ | Wic | le Recei | ver | | | |
|-----------|------|-------|---------|-----|----------|-------|-------|-------|--|
| RECEIVING | g | rec | yards | td | long | rec/g | avg/c | avg/g | |
| 2018 | 4 | 14 | 215 | 2 | 45 | 3.5 | 15.4 | 53.8 | |
| TOTAL | 4 | 14 | 215 | 2 | 45 | 3.5 | 15.4 | 53.8 | |

Tristan Payton • Senior • Wide Receiver

| RECEIVING | g | rec | yards | td | long | rec/g | avg/c | avg/g | |
|-----------|----|-----|-------|----|------|-------|-------|-------|--|
| 2015 | 10 | 21 | 264 | 1 | 46 | 2.1 | 12.6 | 26.4 | |
| 2016 | 10 | 12 | 132 | 1 | 22 | 1.2 | 11.0 | 13.2 | |
| 2017 | 6 | 0 | 0 | 0 | 0 | 0.0 | 0.0 | 0.0 | |
| 2018 | 4 | 2 | 13 | 0 | 8 | 0.5 | 6.5 | 3.2 | |
| TOTAL | 30 | 35 | 409 | 2 | 46 | 1.2 | 11.7 | 13.6 | |

Dredrick Snelson • Junior • Wide Receiver RUSHING yards td g att long avg/c avg/g 2016 0 1.0 1 0.1 11 1 1 2017 12 2 11 1 9 5.5 0.9 2018 3 0 0 0 0 0.0 0.0 TOTAL 26 3 12 1 9 4.0 0.5 RECEIVING rec/g avg/c avg/g g rec vards td long 2016 11 17 136 2 32 1.5 8.0 12.4 61 15.1 2017 12 46 695 8 3.8 57.9 2018 3 15 197 1 31 5.0 13.1 65.7 TOTAL 26 78 1028 11 61 3.0 13.2 39.5 Cam Stewart • Senior • Wide Receiver RECEIVING rec yards td long rec/g_avg/c avg/g g 2015 90 23 1.4 8.2 8 11 0 11.2 2016 13 18 172 0 24 1.4 9.6 13.2 2017 12 6 197 1 60 0.5 32.8 16.4 2018 0 0 0.0 4 0 0 0.0 0.0 TOTAL 37 35 459 1 60 0.9 13.1 12.4 Bentavious Thompson • r-Freshman • Running Back RUSHING att yards td long g avg/c avg/g 126 0 22 2018 4 15 5.7 31.5 TOTAL 4 22 126 0 15 5.7 31.5 Marlon Williams • Sophomore • Wide Receiver RUSHING yards td g att long avg/c avg/g 2017 2 54 0 47 27.0 4.2 13 2018 4 3 8 0 8 2.7 2.0 TOTAL 17 5 62 0 47 12.4 3.6 RECEIVING yards td rec/g avg/c avg/g rec long g 2017 13 17 270 2 46 1.3 15.9 20.8 2018 4 8 105 27 2.0 1 13.1 26.2 TOTAL 17 25 375 3 46 1.5 15.0 22.1 A.J. Wooten • r-Senior • Defensive Line TACKLES g ua а total tfl pd ff fr blk qbh 2014 0 0 0 0.0 0 0 0 0 0 0 2015 0 0 0 0 0.0 0 0 0 0 0 2016 13 8 14 22 1.5 0 0 0 1 0 2017 13 8 7 15 0.5 0 0 0 1 1 2018 4 4 4 8 0.5 0 0 0 1 0 TOTAL 30 20 25 45 2.5 0 1 0 3 0 SACKS g ua а total yards 2014 0 0 0.0 0 0 0 0 2015 0 0.0 0 2016 13 0 0 0.0 0 0 0.5 2017 13 1 5 2018 4 0 0 0.0 0 30 TOTAL 0 1 0.5 5 Matthew Wright • r-Senior • Placekicker SCORING td rush rcv ret pat 2pat fg total avg/g g 2015 12 0 0 0 0 17 0 13 56 4.7 2016 13 0 0 0 0 39 0 17 90 6.9 2017 0 0 0 80 0 119 9.2 13 0 13 2018 4 0 0 0 0 27 0 2 33 8.2 0 TOTAL 42 0 0 0 163 0 45 298 7.1

| FIELD GOALS | g | made | e att | long | pct | | |
|-------------|----|------|-------|------|-------|--|--|
| 2015 | 12 | 13 | 17 | 48 | 76.5 | | |
| 2016 | 13 | 17 | 22 | 50 | 77.3 | | |
| 2017 | 13 | 13 | 18 | 47 | 72.2 | | |
| 2018 | 4 | 2 | 2 | 25 | 100.0 | | |
| TOTAL | 42 | 45 | 59 | 50 | 76.3 | | |

21 | ORLANDOSHOMETOWNTEAM



| 2018 UCF Football | | | | | | | | |
|--|--|--|--|--|--|--|--|--|
| UCF Overall Team Statistics (as of Sep 29, 2018) | | | | | | | | |
| All games | | | | | | | | |

| Team Statistics | UCF | OPP |
|-------------------------|--------------|------------|
| SCORING | 195 | 67 |
| Points Per Game | 48.8 | 16.8 |
| Points Off Turnovers | 42 | 0 |
| FIRST DOWNS | 123 | 82 |
| Rushing | 58 | 51 |
| Passing | 51 | 25 |
| Penalty | 14 | 6 |
| RUSHING YARDAGE | 1091 | 826 |
| Yards gained rushing | 1124 | 905 |
| Yards lost rushing | 33 | 79 |
| Rushing Attempts | 178 | 181 |
| Average Per Rush | 6.1 | 4.6 |
| Average Per Game | 272.8 | 206.5 |
| TDs Rushing | 13 | 5 |
| PASSING YARDAGE | 1240 | 636 |
| Comp-Att-Int | 87-143-3 | 63-113-8 |
| Average Per Pass | 8.7 | 5.6 |
| Average Per Catch | 14.3 | 10.1 |
| Average Per Game | 310.0 | 159.0 |
| TDs Passing | 13 | 3 |
| TOTAL OFFENSE | 2331 | 1462 |
| | 321 | 294 |
| Total Plays | | |
| Average Per Play | 7.3 | 5.0 |
| Average Per Game | 582.8 | 365.5 |
| KICK RETURNS: #-Yards | 8-150 | 18-393 |
| PUNT RETURNS: #-Yards | 9-106 | 3-86 |
| INT RETURNS: #-Yards | 8-124 | 3-12 |
| KICK RETURN AVERAGE | 18.8 | 21.8 |
| PUNT RETURN AVERAGE | 11.8 | 28.7 |
| INT RETURN AVERAGE | 15.5 | 4.0 |
| FUMBLES-LOST | 2-0 | 2-2 |
| PENALTIES-Yards | 26-248 | 32-340 |
| Average Per Game | 62.0 | 85.0 |
| PUNTS-Yards | 9-365 | 20-853 |
| Average Per Punt | 40.6 | 42.7 |
| Net punt average | 28.8 | 37.3 |
| KICKOFFS-Yards | 33-1901 | 15-847 |
| Average Per Kick | 57.6 | 56.5 |
| Net kick average | 38.9 | 41.5 |
| TIME OF POSSESSION/Game | 25:46 | 34:14 |
| 3RD-DOWN Conversions | 31/50 | 25/61 |
| 3rd-Down Pct | 62% | 41% |
| 4TH-DOWN Conversions | 3/6 | 6/11 |
| 4th-Down Pct | 50% | 55% |
| SACKS BY-Yards | 7-33 | 2-10 |
| MISC YARDS | 57 | 0 |
| TOUCHDOWNS SCORED | 27 | 9 |
| FIELD GOALS-ATTEMPTS | 2-2 | 2-3 |
| ON-SIDE KICKS | 0-0 | 0-0 |
| RED-ZONE SCORES | (19-22) 86% | (6-8) 75% |
| RED-ZONE TOUCHDOWNS | (17-22) 77% | (5-8) 63% |
| PAT-ATTEMPTS | (27-27) 100% | (7-7) 100% |
| ATTENDANCE | 132430 | 23081 |
| Games/Avg Per Game | 3/44143 | 1/23081 |
| Neutral Site Games | | 0/0 |
| | | -, • |

| Score by Quarters | 1st | 2nd | 3rd | 4th | от | Total |
|-------------------|-----|-----|-----|-----|----|-------|
| UCF | 56 | 48 | 56 | 35 | 0 | 195 |
| Opponents | 14 | 20 | 6 | 27 | 0 | 67 |



2018 UCF Football UCF Overall Individual Statistics (as of Sep 29, 2018) All games

| KILLINS, JR., Adrian 4-4 45 235 2 233 5.2 3 24 58.2 MCCRAE, Greg 4-0 27 207 3 204 7.6 1 32 51.0 MILTON, Mckenzie 4-4 33 211 13 198 6.0 5 23 49.5 MCGOWAN, Taj 4-0 24 139 1 138 5.8 1 23 34.5 THOMPSON, Ben. 4-0 22 126 0 126 5.7 0 15 31.5 MACK, JR., Darriel 4-0 6 112 1 111 18.5 1 70 27.8 ANDERSON, Otis 4-4 16 84 4 80 5.0 2 14 20.0 WILLIAMS, Marlon 4-0 3 10 2 8 2.7 0 8 2.0 COLUBIALE, Michael 4-1 1 0 0 0.0 0 0.0 1.0 Total 4 178 1124 33 |
|--|
| MILTON, Mckenzie 4-4 33 211 13 198 6.0 5 23 49.5 MCGOWAN, Taj 4-0 24 139 1 138 5.8 1 23 34.5 THOMPSON, Ben. 4-0 22 126 0 126 5.7 0 15 31.5 MACK, JR., Darriel 4-0 6 112 1 111 18.5 1 70 27.8 ANDERSON, Otis 4-4 16 84 4 80 5.0 2 14 20.0 WILLIAMS, Marlon 4-0 3 10 2 8 2.7 0 8 2.0 COLUBIALE, Michael 4-1 1 0 0 0.0 0 0.0 1.0 Total 4 178 1124 33 1091 6.1 13 70 272.8 Opponents 4 181 905 79 826 4.6 5 40 206.5 Passing gp-gs effic comp-att-int pct yds |
| MCGOWAN, Taj 4-0 24 139 1 138 5.8 1 23 34.5 THOMPSON, Ben. 4-0 22 126 0 126 5.7 0 15 31.5 MACK, JR., Darriel 4-0 6 112 1 111 18.5 1 70 27.8 ANDERSON, Otis 4-4 16 84 4 80 5.0 2 14 20.0 WILLIAMS, Marlon 4-0 3 10 2 8 2.7 0 8 2.0 COLUBIALE, Michael 4-1 1 0 0 0.0 0 0.0 Team 2-0 1 0 7 -7 -7.0 0 -3.5 Total 4 178 1124 33 1091 6.1 13 70 272.8 Opponents 4 181 905 79 826 4.6 5 40 206.5 Passing gp-gs effic comp-att-int pct yds td Ig avg/g |
| THOMPSON, Ben. 4-0 22 126 0 126 5.7 0 15 31.5 MACK, JR., Darriel 4-0 6 112 1 111 18.5 1 70 27.8 ANDERSON, Otis 4-4 16 84 4 80 5.0 2 14 20.0 WILLIAMS, Marlon 4-0 3 10 2 8 2.7 0 8 2.0 COLUBIALE, Michael 4-1 1 0 0 0.0 0 0.0 Team 2-0 1 0 7 -7 -7.0 0 0 -3.5 Total 4 178 1124 33 1091 6.1 13 70 272.8 Opponents 4 181 905 79 826 4.6 5 40 206.5 Passing gp-gs effic comp-att-int pct yds td lg <avg g<="" th=""> MILTON, Mckenzie 4-4 163.24 84-137-3 61.3 1223 13 71</avg> |
| MACK, JR., Darriel 4-0 6 112 1 111 18.5 1 70 27.8 ANDERSON, Otis 4-4 16 84 4 80 5.0 2 14 20.0 WILLIAMS, Marlon 4-0 3 10 2 8 2.7 0 8 2.0 COLUBIALE, Michael 4-1 1 0 0 0.0 0 0 0.0 Team 2-0 1 0 7 -7 -7.0 0 0 -3.5 Total 4 178 1124 33 1091 6.1 13 70 272.8 Opponents 4 181 905 79 826 4.6 5 40 206.5 Passing gp-gs effic comp-att-int pct yds td lg <avg g<="" th=""> MILTON, Mckenzie 4-4 163.24 84-137-3 61.3 1223 13 71 305.8 MACK, JR., Darriel 4-0 73.80 3-6-0 50.0 17 0</avg> |
| ANDERSON, Otis 4-4 16 84 4 80 5.0 2 14 20.0 WILLIAMS, Marlon 4-0 3 10 2 8 2.7 0 8 2.0 COLUBIALE, Michael 4-1 1 0 0 0.0 0 0.0 Team 2-0 1 0 7 -7 -7.0 0 0 -3.5 Total 4 178 1124 33 1091 6.1 13 70 272.8 Opponents 4 181 905 79 826 4.6 5 40 206.5 Passing gp-gs effic comp-att-int pct yds td lg avg/g MILTON, Mckenzie 4-4 163.24 84-137-3 61.3 1223 13 71 305.8 MACK, JR., Darriel 4-0 73.80 3-6-0 50.0 17 0 8 4.2 Total 4 159.48 87-143-3 60.8 |
| WILLIAMS, Marlon 4-0 3 10 2 8 2.7 0 8 2.0 COLUBIALE, Michael 4-1 1 0 0 0 0.0 0 0 0.0 Team 2-0 1 0 7 -7 -7.0 0 0 -3.5 Total 4 178 1124 33 1091 6.1 13 70 272.8 Opponents 4 181 905 79 826 4.6 5 40 206.5 Passing gp-gs effic comp-att-int pct yds td Ig avg/g MILTON, Mckenzie 4-4 163.24 84-137-3 61.3 1223 13 71 305.8 MACK, JR., Darriel 4-0 73.80 3-6-0 50.0 17 0 8 4.2 Total 4 159.48 87-143-3 60.8 1240 13 71 310.0 |
| COLUBIALE, Michael 4-1 1 0 0 0 0.0 0 0.0 0 0.0 Team 2-0 1 0 7 -7 -7.0 0 0 -3.5 Total 4 178 1124 33 1091 6.1 13 70 272.8 Opponents 4 181 905 79 826 4.6 5 40 206.5 Passing gp-gs effic comp-att-int pct yds td Ig avg/g MILTON, Mckenzie 4-4 163.24 84-137-3 61.3 1223 13 71 305.8 MACK, JR., Darriel 4-0 73.80 3-6-0 50.0 17 0 8 4.2 Total 4 159.48 87-143-3 60.8 1240 13 71 310.0 |
| Team 2-0 1 0 7 -7 -7.0 0 0 -3.5 Total 4 178 1124 33 1091 6.1 13 70 272.8 Opponents 4 181 905 79 826 4.6 5 40 206.5 Passing gp-gs effic comp-att-int pct yds td Ig avg/g MILTON, Mckenzie 4-4 163.24 84-137-3 61.3 1223 13 71 305.8 MACK, JR., Darriel 4-0 73.80 3-6-0 50.0 17 0 8 4.2 Total 4 159.48 87-143-3 60.8 1240 13 71 310.0 |
| Total 4 178 1124 33 1091 6.1 13 70 272.8 Opponents 4 181 905 79 826 4.6 5 40 206.5 Passing gp-gs effic comp-att-int pct yds td Ig avg/g MILTON, Mckenzie 4-4 163.24 84-137-3 61.3 1223 13 71 305.8 MACK, JR., Darriel 4-0 73.80 3-6-0 50.0 17 0 8 4.2 Total 4 159.48 87-143-3 60.8 1240 13 71 310.0 |
| Opponents 4 181 905 79 826 4.6 5 40 206.5 Passing gp-gs effic comp-att-int pct yds td Ig avg/g MILTON, Mckenzie 4-4 163.24 84-137-3 61.3 1223 13 71 305.8 MACK, JR., Darriel 4-0 73.80 3-6-0 50.0 17 0 8 4.2 Total 4 159.48 87-143-3 60.8 1240 13 71 310.0 |
| Passing gp-gs effic comp-att-int pct yds td lg avg/g MILTON, Mckenzie 4-4 163.24 84-137-3 61.3 1223 13 71 305.8 MACK, JR., Darriel 4-0 73.80 3-6-0 50.0 17 0 8 4.2 Total 4 159.48 87-143-3 60.8 1240 13 71 310.0 |
| MILTON, Mckenzie 4-4 163.24 84-137-3 61.3 1223 13 71 305.8 MACK, JR., Darriel 4-0 73.80 3-6-0 50.0 17 0 8 4.2 Total 4 159.48 87-143-3 60.8 1240 13 71 310.0 |
| MILTON, Mckenzie 4-4 163.24 84-137-3 61.3 1223 13 71 305.8 MACK, JR., Darriel 4-0 73.80 3-6-0 50.0 17 0 8 4.2 Total 4 159.48 87-143-3 60.8 1240 13 71 310.0 |
| MACK, JR., Darriel4-073.803-6-050.017084.2Total4159.4887-143-360.812401371310.0 |
| Total 4 159.48 87-143-3 60.8 1240 13 71 310.0 |
| |
| |
| Opponents 4 97.63 63-113-8 55.8 636 3 58 159.0 |
| |
| Receiving gp-gs no. yds avg td lg avg/g |
| DAVIS, Gabriel 4-4 24 322 13.4 4 39 80.5 |
| SNELSON, Dredrick 3-3 15 197 13.1 1 31 65.7 |
| NIXON, Tre 4-3 14 215 15.4 2 45 53.8 |
| COLUBIALE, Michael 4-1 9 114 12.7 1 20 28.5 |
| WILLIAMS, Marlon 4-0 8 105 13.1 1 27 26.2 |
| ANDERSON, Otis 4-4 8 49 6.1 2 13 12.2 |
| KILLINS, JR., Adrian 4-4 6 189 31.5 1 71 47.2 |
| PAYTON, Tristan 4-0 2 13 6.5 0 8 3.2 |
| MCCRAE, Greg 4-0 1 36 36.0 1 36 9.0 |
| Total 4 87 1240 14.3 13 71 310.0 |
| Opponents 4 63 636 10.1 3 58 159.0 |

| Punt Returns | no. | yds | avq | td | lg |
|-------------------------|----------|----------|------------|----|---------|
| ANDERSON, Otis | 7 | 97 | 13.9 | 0 | 48 |
| GRANT, Richie | 1 | 13 | 13.0 | 0 | 13 |
| SNELSON, Dredrick | 1 | -4 | -4.0 | 0 | 0 |
| Total | 9 | 106 | 11.8 | 0 | 48 |
| Opponents | 3 | 86 | 28.7 | 1 | 86 |
| | | | | | |
| Interceptions | NO. | yds | avg | td | lg |
| GRANT, Richie | 3 | 30 | 10.0 | 0 | 25 |
| GIBSON, Kyle | 1 | 0 | 0.0 | 0 | 0 |
| JASINSKI, Pat | 1 | 18 | 18.0 | 0 | 18 |
| COLLIER, Antwan | 1 | 27 | 27.0 | 0 | 27 |
| BURGESS-BECKER, S | 1 | 40 | 40.0 | 1 | 40 |
| MITCHELL, Eric | 1 | 9 | 9.0 | 0 | 9 |
| Total | 8 | 124 | 15.5 | 1 | 40 |
| Opponents | 3 | 12 | 4.0 | 0 | 12 |
| | | | | | |
| Kick Returns | NO. | yds | avg | td | lg |
| KILLINS, JR., Adrian | 6 | 113 | 18.8 | 0 | 24 |
| MCCRAE, Greg | 1 | - | 23.0 | 0 | 23 |
| WILLIAMS, Marlon | 1 | 14 | 14.0 | 0 | 14 |
| Total | 8 | 150 | 18.8 | 0 | 24 |
| Opponents | 18 | 393 | 21.8 | 0 | 44 |
| Eumble Deturns | 20 | vdc | 21/0 | td | la |
| Fumble Returns Total | no. 0 | yds 0 | avg 0.0 | 0 | lg 0 |
| | 0 | 0 | 0.0 | 0 | 0 |
| Opponents | U | 0 | 0.0 | U | U |



2018 UCF Football UCF Overall Individual Statistics (as of Sep 29, 2018) All games

| | | | | PAT | | | | |
|----------------------|----|-----|-------|------|----------|-----|-----|-----|
| Scoring | td | fg | kick | rush | rcv pass | dxp | saf | pts |
| WRIGHT, Matthew | - | 2-2 | 27-27 | - | | - | - | 33 |
| MILTON, Mckenzie | 5 | - | - | - | | - | - | 30 |
| KILLINS, JR., Adrian | 4 | - | - | - | | - | - | 24 |
| ANDERSON, Otis | 4 | - | - | - | | - | - | 24 |
| DAVIS, Gabriel | 4 | - | - | - | | - | - | 24 |
| NIXON, Tre | 2 | - | - | - | | - | - | 12 |
| MCCRAE, Greg | 2 | - | - | - | | - | - | 12 |
| COLUBIALE, Michael | 1 | - | - | - | | - | - | 6 |
| MACK, JR., Darriel | 1 | - | - | - | | - | - | 6 |
| MCGOWAN, Taj | 1 | - | - | - | | - | - | 6 |
| BURGESS-BECKER, S | 1 | - | - | - | | - | - | 6 |
| WILLIAMS, Marlon | 1 | - | - | - | | - | - | 6 |
| SNELSON, Dredrick | 1 | - | - | - | | - | - | 6 |
| Total | 27 | 2-2 | 27-27 | - | | - | - | 195 |
| Opponents | 9 | 2-3 | 7-7 | 0-1 | - 0-1 | - | - | 67 |
| | | | | | | | | |

| Total Offense | g | plays | rush | pass | total | avg/g |
|----------------------|---|-------|------|------|-------|-------|
| MILTON, Mckenzie | 4 | 170 | 198 | 1223 | 1421 | 355.2 |
| KILLINS, JR., Adrian | 4 | 45 | 233 | 0 | 233 | 58.2 |
| MCCRAE, Greg | 4 | 27 | 204 | 0 | 204 | 51.0 |
| MCGOWAN, Taj | 4 | 24 | 138 | 0 | 138 | 34.5 |
| MACK, JR., Darriel | 4 | 12 | 111 | 17 | 128 | 32.0 |
| THOMPSON, Ben. | 4 | 22 | 126 | 0 | 126 | 31.5 |
| ANDERSON, Otis | 4 | 16 | 80 | 0 | 80 | 20.0 |
| WILLIAMS, Marlon | 4 | 3 | 8 | 0 | 8 | 2.0 |
| Team | 2 | 1 | -7 | 0 | -7 | -3.5 |
| Total | 4 | 321 | 1091 | 1240 | 2331 | 582.8 |
| Opponents | 4 | 294 | 826 | 636 | 1462 | 365.5 |

| Field Goals | fg | pct. 01-19 | 20-29 | 30-39 | 40-49 | 50-99 | lg | blk |
|-----------------|------|------------|-------|-------|-------|-------|----|-----|
| WRIGHT, Matthew | 2-2 | 100.0 0-0 | 2-2 | 0-0 | 0-0 | 0-0 | 25 | 0 |
| | | | | | | | | |
| FG Sequence | UCF | | | Орроі | nents | | | |
| UConn | - | | | (44) | | | | |
| SCSU | (25) | | | 45 | | | | |
| FAU | - | | | (32) | | | | |
| UP | (21) | | | - | | | | |

| Punting | no. | yds | avg | lg | tb | fc | i20 5 | 50+ | blk |
|-----------------------------|----------|--------------|-------------|---------|--------|--------------|-------|------|-------------|
| LOUDERMILK, Mac | 9 | 365 | 40.6 | 56 | 1 | 1 | 2 | 3 | 0 |
| Total | 9 | 365 | 40.6 | 56 | 1 | 1 | 2 | 3 | 0 |
| Opponents | 20 | 853 | 42.7 | 58 | 0 | 2 | 7 | 3 | 0 |
| | | | | | | | | | |
| | | | | | | | | | |
| Kickoffs | no. | yds | avg | tb | OD | retn | ne | et y | /dln |
| Kickoffs WRIGHT, Matthew | | 1 | avg 57.6 | tb 9 | 00 | retn | ne | et y | <u>/ain</u> |
| | 33 | 1901 | 0 | | 0 | retn 21.8 | | | <u>26</u> |
| WRIGHT, Matthew | 33 33 | 1901 1901 | 57.6 | 9 | 0 0 | | 38. | 9 | |

Numbers in (parentheses) indicate field goal was made.



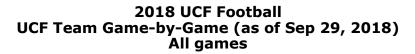
2018 UCF Football UCF Overall Individual Statistics (as of Sep 29, 2018) All games

| All Purpose | g | rush | rcv | pr | kr | ir | total | avg/g |
|------------------|---|------|------|-----|-----|-----|-------|-------|
| KILLINS, JR., Ad | 4 | 233 | 189 | 0 | 113 | 0 | 535 | 133.8 |
| DAVIS, Gabriel | 4 | 0 | 322 | 0 | 0 | 0 | 322 | 80.5 |
| MCCRAE, Greg | 4 | 204 | 36 | 0 | 23 | 0 | 263 | 65.8 |
| ANDERSON, Oti | 4 | 80 | 49 | 97 | 0 | 0 | 226 | 56.5 |
| NIXON, Tre | 4 | 0 | 215 | 0 | 0 | 0 | 215 | 53.8 |
| MILTON, Mcken | 4 | 198 | 0 | 0 | 0 | 0 | 198 | 49.5 |
| SNELSON, Dred | 3 | 0 | 197 | -4 | 0 | 0 | 193 | 64.3 |
| MCGOWAN, Taj | 4 | 138 | 0 | 0 | 0 | 0 | 138 | 34.5 |
| WILLIAMS, Marl | 4 | 8 | 105 | 0 | 14 | 0 | 127 | 31.8 |
| THOMPSON, Be | 4 | 126 | 0 | 0 | 0 | 0 | 126 | 31.5 |
| COLUBIALE, Mi | 4 | 0 | 114 | 0 | 0 | 0 | 114 | 28.5 |
| MACK, JR., Darr | 4 | 111 | 0 | 0 | 0 | 0 | 111 | 27.8 |
| GRANT, Richie | 4 | 0 | 0 | 13 | 0 | 30 | 43 | 10.8 |
| BURGESS-BEC | 4 | 0 | 0 | 0 | 0 | 40 | 40 | 10.0 |
| COLLIER, Antw | 4 | 0 | 0 | 0 | 0 | 27 | 27 | 6.8 |
| JASINSKI, Pat | 4 | 0 | 0 | 0 | 0 | 18 | 18 | 4.5 |
| PAYTON, Trista | 4 | 0 | 13 | 0 | 0 | 0 | 13 | 3.2 |
| MITCHELL, Eric | 3 | 0 | 0 | 0 | 0 | 9 | 9 | 3.0 |
| Team | 2 | -7 | 0 | 0 | 0 | 0 | -7 | -3.5 |
| Total | 4 | 1091 | 1240 | 106 | 150 | 124 | 2711 | 677.8 |
| Opponents | 4 | 826 | 636 | 86 | 393 | 12 | 1953 | 488.2 |



| | | 1 | Та | ckles | | Sacks | Pass | defens | e | Fumbles | | blkd | |
|-------------------------|-------|-----|-----|-------|---------|--------|---------|--------|-----|----------|----|------|-----|
| # Defensive Leaders | gp-gs | ua | а | tot | tfl/yds | no-yds | int-yds | brup | qbh | rcv-yds | ff | kick | saf |
| 27 GRANT, Richie | 4-4 | 21 | 12 | 33 | | | 3-30 | 2 | | 1-0 | | | |
| 56 JASINSKI, Pat | 4-4 | 15 | 15 | 30 | 3.5-5 | | 1-18 | 2 | 1 | | 1 | | |
| 44 EVANS, JR., Nate | 4-2 | 6 | 15 | 21 | 1.5-1 | 0.5-0 | | | | 1-0 | | | |
| 12 MITCHELL, Eric | 3-2 | 8 | 10 | 18 | 0.5-1 | | 1-9 | 1 | | | | | |
| 20 MOORE, Brandon | 4-4 | 12 | 6 | 18 | 1.0-1 | | | 4 | | | | | |
| 25 GIBSON, Kyle | 4-2 | 12 | 6 | 18 | 1.0-3 | 0.5-1 | 1-0 | 3 | | | | | |
| 14 CLARKE, Nevelle | 4-4 | 12 | 3 | 15 | 3.0-16 | 1.0-5 | | 5 | 1 | | | | |
| 10 DAVIS, Titus | 4-4 | 4 | 10 | 14 | 3.5-9 | 1.0-5 | | 1 | 2 | | | | |
| 21 CAUSEY, Rashard | 4-0 | 10 | 3 | 13 | 3.0-8 | 1.0-3 | | | 1 | | 1 | | |
| 3 COLLIER, Antwan | 4-2 | 10 | 3 | 13 | 1.5-1 | | 1-27 | 1 | | | | | |
| 40 GILYARD, Eriq | 4-0 | 7 | 5 | 12 | 2.0-3 | | | | | | | | |
| 9 HILL, Trysten | 3-0 | 6 | 5 | 11 | 2.5-4 | | | | | | | | |
| 6 HAYES, Brendon | 4-3 | 4 | 7 | 11 | 3.0-15 | 2.0-13 | | | 2 | | | | |
| 58 CHARLTON, Randy | 4-1 | 4 | 6 | 10 | 2.0-8 | 1.0-6 | | 1 | 1 | | | | |
| 43 COCHRAN, Aaron | 4-0 | 4 | 5 | 9 | | | | | 2 | | | | |
| 22 DAVIS, Kalia | 4-0 | 6 | 3 | 9 | 1.5-3 | | | | | | | | |
| 54 WOOTEN, A.J. | 4-4 | 4 | 4 | 8 | 0.5-1 | | | | | | | 1 | |
| 28 BURGESS-BECKER, S | 4-2 | 2 | 5 | 7 | 2.0-3 | | 1-40 | 1 | 1 | | | | |
| 29 JOHNSON, Keenan | 4-2 | 1 | 6 | 7 | 0.5-0 | | | 2 | | | | | |
| 91 CONNORS, Joey | 4-4 | 2 | 3 | 5 | | | | 1 | 3 | | | | |
| 24 LUYANDA, Gabriel | 4-0 | 1 | 4 | 5 | 0.5-2 | | | | 2 | | | | |
| 26 MCMILLIAN, J. | 4-0 | 5 | | 5 | | | | | | | | | |
| 97 CHOLEWA, Mason | 4-0 | | 5 | 5 | 0.5-1 | | | | 2 | | | | |
| 34 POWELL, Jon | 3-0 | 2 | 1 | 3 | | | | | | | | | |
| 96 ZAYAS, Stephon | 2-0 | 3 | | 3 | 1.0-1 | | | | | | | | |
| 3M MCCRAE, Greg | 4-0 | 2 | 1 | 3 | | | | | | | | | |
| 7 TURNIER, Kenny | 4-0 | | 2 | 2 | | | | | | | | | |
| 94 MONTALVO, A. | 3-0 | 1 | 1 | 2 | | | | | | | | | |
| 19 GREEN, Trey | 2-0 | | 2 | 2 | | | | | | | | | |
| 35 BACOTE-SWEAT | 1-0 | 1 | 1 | 2 | 0.5-1 | | | | 1 | | | | |
| 9K KILLINS, JR., Adrian | 4-4 | 1 | | 1 | | | | | | | | | |
| 11 WRIGHT, Matthew | 4-0 | 1 | | 1 | | | | | | | | | |
| 8 MAXWELL, Zamari | 4-0 | | 1 | 1 | | | | | | | | | |
| 31 ROBINSON, A. | 1-0 | 1 | | 1 | | | | | | | | | |
| 18 LESTER, Dyllon | 2-0 | 1 | | 1 | | | | | | | | | |
| 4P PEREZ, Caleb | 3-0 | 1 | | 1 | | | | | | | | | |
| 1Q MILTON, Mckenzie | 4-4 | 1 | | 1 | | | | | | <u> </u> | | | |
| Total | 4 | 171 | 150 | 321 | 35-87 | 7-33 | 8-124 | 24 | 19 | 2-0 | 2 | 1 | |
| Opponents | 4 | 187 | 124 | 311 | 10-26 | 2-10 | 3-12 | 15 | 11 | | 2 | • | • |

2018 UCF Football UCF Overall Defensive Statistics (as of Sep 29, 2018) All games



TEAM STATISTICS

| | | | Rushin | g | | Receivi | ng | | Pas | ssing | | | Kic | k Reti | urns | | Pu | nt Reti | urns | | tot |
|--------|----------|-----|--------|------|------|---------|----|----|-------------|-------|----|----|-----|--------|------|----|-----|---------|------|----|------|
| Date | Opponent | no. | yds | td l | no. | yds | td | lg | cmp-att-int | yds | td | lg | no. | yds | td | lg | no. | yds | td | lg | off |
| Aug 30 | at UConn | 36 | 296 | 3 7 |) 26 | 356 | 5 | 45 | 26-34-0 | 356 | 5 | 45 | 2 | 43 | 0 | 24 | 1 | 1 | 0 | 1 | 652 |
| Sep 08 | SCSU | 47 | 316 | 4 3 | 2 22 | 250 | 1 | 38 | 22-43-3 | 250 | 1 | 38 | 1 | 21 | 0 | 21 | 5 | 83 | 0 | 48 | 566 |
| Sep 21 | FAU | 50 | 239 | 4 14 | 1 21 | 306 | 3 | 39 | 21-32-0 | 306 | 3 | 39 | 5 | 86 | 0 | 23 | 0 | 0 | 0 | 0 | 545 |
| Sep 29 | UP | 45 | 240 | 2 2 | 3 18 | 328 | 4 | 71 | 18-34-0 | 328 | 4 | 71 | 0 | 0 | 0 | 0 | 3 | 22 | 0 | 12 | 568 |
| UCF | | 178 | 1091 | 13 7 |) 87 | 1240 | 13 | 71 | 87-143-3 | 1240 | 13 | 71 | 8 | 150 | 0 | 24 | 9 | 106 | 0 | 48 | 2331 |
| | | 181 | 826 | 5 4 | 63 | 636 | 3 | 58 | 63-113-8 | 636 | 3 | 58 | 18 | 393 | 0 | 44 | 3 | 86 | 1 | 86 | 1462 |

Games: 4 • Avg/rush: 6.1 • Avg/catch: 14.3 • Pass effic: 159.48 • KR avg: 18.8 • PR avg: 11.8 • All purpose avg/game: 677.8 • Total offense avg/gm: 582.8

| | | | Та | ckles | | Sacks | Fur | nble | Pass I | Defens | е | blkd | PAT A | ttempt | s | | off | |
|--------|----------|-----|-----|-------|---------|--------|-----|--------|---------|--------|------|------|-------|--------|-----|-----|-----|-----|
| Date | Opponent | ua | а | total | tfl-yds | no-yds | ff | fr-yds | int-yds | qbh | brup | kick | kick | rush | rcv | saf | t/o | pts |
| Aug 30 | at UConn | 52 | 38 | 90 | 8.0-14 | 0.0-0 | 2 | 2-0 | 1-3 | 2 | 9 | 0 | 8-8 | 0 | 0 | 0 | 14 | 56 |
| Sep 08 | SCSU | 42 | 38 | 80 | 11.0-33 | 4.0-18 | 0 | 0-0 | 3-29 | 5 | 3 | 1 | 5-5 | 0 | 0 | 0 | 7 | 38 |
| Sep 21 | FAU | 45 | 42 | 87 | 7.0-16 | 0.0-0 | 0 | 0-0 | 3-67 | 7 | 7 | 0 | 8-8 | 0 | 0 | 0 | 14 | 56 |
| Sep 29 | UP | 32 | 32 | 64 | 9.0-24 | 3.0-15 | 0 | 0-0 | 1-25 | 5 | 5 | 0 | 6-6 | 0 | 0 | 0 | 7 | 45 |
| UCF | | 171 | 150 | 321 | 35.0-87 | 7.0-33 | 2 | 2-0 | 8-124 | 19 | 24 | 1 | 27-27 | 0 | 0 | 0 | 42 | 195 |
| | | 187 | 124 | 311 | 10.0-26 | 2.0-10 | 2 | 0-0 | 3-12 | 11 | 15 | 0 | 7-7 | 0 | 0 | 0 | 0 | 67 |

| | | | | | Pun | iting | | | | | Field | Goals | | Ki | ckoffs | | |
|--------|----------|-----|-----|------|------|-------|----|----|-----|-----|--------|-----------|-----|------|--------|----|----|
| Date | Opponent | no. | yds | avg | long | blkd | tb | fc | 50+ | i20 | md-att | long blkd | no. | yds | avg | tb | ob |
| Aug 30 | at UConn | 1 | 31 | 31.0 | 31 | 0 | 0 | 0 | 0 | 0 | 0-0 | 0 0 | 9 | 566 | 62.9 | 3 | 0 |
| Sep 08 | SCSU | 3 | 89 | 29.7 | 39 | 0 | 0 | 1 | 0 | 2 | 1-1 | 25 0 | 7 | 399 | 57.0 | 2 | 0 |
| Sep 21 | FAU | 3 | 147 | 49.0 | 56 | 0 | 1 | 0 | 2 | 0 | 0-0 | 0 0 | 9 | 492 | 54.7 | 1 | 0 |
| Sep 29 | UP | 2 | 98 | 49.0 | 53 | 0 | 0 | 0 | 1 | 0 | 1-1 | 21 0 | 8 | 444 | 55.5 | 3 | 0 |
| UCF | | 9 | 365 | 40.6 | 56 | 0 | 1 | 1 | 3 | 2 | 2-2 | 25 0 | 33 | 1901 | 57.6 | 9 | 0 |
| | | 20 | 853 | 42.7 | 58 | 0 | 0 | 2 | 3 | 7 | 2-3 | 44 1 | 15 | 847 | 56.5 | 3 | 1 |



2018 UCF Football UCF Opponent Game-by-Game (as of Sep 29, 2018) All games

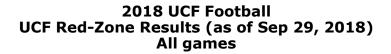
OPPONENT STATISTICS

| | | | Rushin | g | | F | Receivir | ig | | Pas | sing | | | Kic | :k Reti | urns | | Pu | nt Retu | Irns | | tot |
|----------|----------|-----|--------|----|----|-----|----------|----|----|-------------|------|----|----|-----|---------|------|----|-----|---------|------|----|------|
| Date | Opponent | no. | yds | td | lg | no. | yds | td | lg | cmp-att-int | yds | td | lg | no. | yds | td | lg | no. | yds | td | lg | off |
| Aug 30 | at UConn | 46 | 220 | 1 | 26 | 27 | 266 | 1 | 46 | 27-41-1 | 266 | 1 | 46 | 6 | 151 | 0 | 44 | 0 | 0 | 0 | 0 | 486 |
| Sep 08 | SCSU | 52 | 177 | 0 | 24 | 6 | 80 | 0 | 26 | 6-19-3 | 80 | 0 | 26 | 3 | 47 | 0 | 20 | 0 | 0 | 0 | 0 | 257 |
| Sep 21 | FAU | 50 | 320 | 4 | 40 | 14 | 127 | 1 | 27 | 14-27-3 | 127 | 1 | 27 | 7 | 169 | 0 | 31 | 2 | 0 | 0 | 0 | 447 |
| Sep 29 | UP | 33 | 109 | 0 | 18 | 16 | 163 | 1 | 58 | 16-26-1 | 163 | 1 | 58 | 2 | 26 | 0 | 14 | 1 | 86 | 1 | 86 | 272 |
| Opponent | S | 181 | 826 | 5 | 40 | 63 | 636 | 3 | 58 | 63-113-8 | 636 | 3 | 58 | 18 | 393 | 0 | 44 | 3 | 86 | 1 | 86 | 1462 |
| | | 178 | 1091 | 13 | 70 | 87 | 1240 | 13 | 71 | 87-143-3 | 1240 | 13 | 71 | 8 | 150 | 0 | 24 | 9 | 106 | 0 | 48 | 2331 |

Games: 4 • Avg/rush: 4.6 • Avg/catch: 10.1 • Pass effic: 97.63 • KR avg: 21.8 • PR avg: 28.7 • All purpose avg/game: 488.2 • Total offense avg/gm: 365.5

| | | | Та | ckles | | Sacks | Fur | mble | Pass I | Defens | e | blkd | PAT A | ttempt | s | | off | |
|--------|----------|-----|-----|-------|---------|--------|-----|--------|---------|--------|------|------|-------|--------|-----|-----|-----|-----|
| Date | Opponent | ua | а | total | tfl-yds | no-yds | ff | fr-yds | int-yds | qbh | brup | kick | kick | rush | rcv | saf | t/o | pts |
| Aug 30 | at UConn | 36 | 36 | 72 | 0.0-0 | 0.0-0 | 0 | 0-0 | 0-0 | 1 | 1 | 0 | 2-2 | 0 | 0 | 0 | 0 | 17 |
| Sep 08 | SCSU | 50 | 34 | 84 | 3.0-7 | 0.0-0 | 0 | 0-0 | 3-12 | 2 | 6 | 0 | 0-0 | 0 | 0 | 0 | 0 | 0 |
| Sep 21 | FAU | 53 | 32 | 85 | 2.0-7 | 1.0-5 | 0 | 0-0 | 0-0 | 7 | 2 | 0 | 3-3 | 0 | 0 | 0 | 0 | 36 |
| Sep 29 | UP | 48 | 22 | 70 | 5.0-12 | 1.0-5 | 2 | 0-0 | 0-0 | 1 | 6 | 0 | 2-2 | 0 | 0 | 0 | 0 | 14 |
| Oppone | nts | 187 | 124 | 311 | 10.0-26 | 2.0-10 | 2 | 0-0 | 3-12 | 11 | 15 | 0 | 7-7 | 0 | 0 | 0 | 0 | 67 |
| | | 171 | 150 | 321 | 35.0-87 | 7.0-33 | 2 | 2-0 | 8-124 | 19 | 24 | 1 | 27-27 | 0 | 0 | 0 | 42 | 195 |

| | | 1 | | | Pun | iting | | | | | Field | Goals | | Ki | ckoffs | | |
|--------|----------|-----|-----|------|------|-------|----|----|-----|-----|--------|-----------|-----|------|--------|----|----|
| Date | Opponent | no. | yds | avg | long | blkd | tb | fc | 50+ | i20 | md-att | long blkd | no. | yds | avg | tb | ob |
| Aug 30 | at UConn | 2 | 79 | 39.5 | 42 | 0 | 0 | 0 | 0 | 2 | 1-1 | 44 0 | 4 | 227 | 56.8 | 0 | 1 |
| Sep 08 | SCSU | 8 | 350 | 43.8 | 57 | 0 | 0 | 1 | 2 | 2 | 0-1 | 0 1 | 1 | 53 | 53.0 | 0 | 0 |
| Sep 21 | FAU | 4 | 176 | 44.0 | 58 | 0 | 0 | 0 | 1 | 2 | 1-1 | 32 0 | 7 | 372 | 53.1 | 0 | 0 |
| Sep 29 | UP | 6 | 248 | 41.3 | 49 | 0 | 0 | 1 | 0 | 1 | 0-0 | 0 0 | 3 | 195 | 65.0 | 3 | 0 |
| Oppone | nts | 20 | 853 | 42.7 | 58 | 0 | 0 | 2 | 3 | 7 | 2-3 | 44 1 | 15 | 847 | 56.5 | 3 | 1 |
| | | 9 | 365 | 40.6 | 56 | 0 | 1 | 1 | 3 | 2 | 2-2 | 25 0 | 33 | 1901 | 57.6 | 9 | 0 |



UCF Inside Opponent Red-Zone

| | | | | Times | Times | Total | | Rush | Pass | FGs | | Failed | to sco | re inside | e RZ | |
|--------------|----------|---|-------|-------|--------|-------|-----|------|------|------|-----|--------|--------|-----------|------|------|
| Date | Opponent | | Score | In RZ | Scored | Pts | TDs | TDs | TDs | Made | FGA | Down | Int | Fumb | Half | Game |
| Aug 30, 2018 | at UConn | W | 56-17 | 5 | 5 | 35 | 5 | 2 | 3 | 0 | 0 | 0 | 0 | 0 | 0 | 0 |
| Sep 08, 2018 | SCSU | W | 38-0 | 6 | 4 | 24 | 3 | 2 | 1 | 1 | 0 | 1 | 1 | 0 | 0 | 0 |
| Sep 21, 2018 | FAU | W | 56-36 | 6 | 6 | 42 | 6 | 4 | 2 | 0 | 0 | 0 | 0 | 0 | 0 | 0 |
| Sep 29, 2018 | UP | W | 45-14 | 5 | 4 | 24 | 3 | 1 | 2 | 1 | 0 | 1 | 0 | 0 | 0 | 0 |
| | Totals | | | 22 | 19 | 125 | 17 | 9 | 8 | 2 | 0 | 2 | 1 | 0 | 0 | 0 |

19 of 22 (86.4%)

Opponents Inside UCF Red-Zone

| | | | | Times | Times | Total | | Rush | Pass | FGs | | Failed | to sco | re inside | e RZ | |
|--------------|----------------|---|-------|-------|--------|-------|-----|------|------|------|-----|--------|--------|-----------|------|------|
| Date | Opponent | | Score | In RZ | Scored | Pts | TDs | TDs | TDs | Made | FGA | Down | Int | Fumb | Half | Game |
| Aug 30, 2018 | at UConn | W | 56-17 | 3 | 2 | 14 | 2 | 1 | 1 | 0 | 0 | 1 | 0 | 0 | 0 | 0 |
| Sep 08, 2018 | SCSU | W | 38-0 | 0 | 0 | 0 | 0 | 0 | 0 | 0 | 0 | 0 | 0 | 0 | 0 | 0 |
| Sep 21, 2018 | FAU | W | 56-36 | 4 | 4 | 23 | 3 | 3 | 0 | 1 | 0 | 0 | 0 | 0 | 0 | 0 |
| Sep 29, 2018 | UP | W | 45-14 | 1 | 0 | 0 | 0 | 0 | 0 | 0 | 0 | 1 | 0 | 0 | 0 | 0 |
| | Totals | | | 8 | 6 | 37 | 5 | 4 | 1 | 1 | 0 | 2 | 0 | 0 | 0 | 0 |
| | 6 of 8 (75.0%) | | | | | | | | | | | | | | | |

2018 UCF Football UCF Game Superlatives (as of Sep 29, 2018) All games

INDIVIDUAL GAME HIGHS

| Rushes | 16 | KILLINS, JR., Adrian vs FAU (Sep 21, 2018) |
|---------------------|------|--|
| Yards Rushing | 89 | KILLINS, JR., Adrian vs SCSU (Sep 08, 2018) |
| TD Rushes | 3 | MILTON, Mckenzie vs FAU (Sep 21, 2018) |
| Long Rush | 70 | MACK, JR., Darriel at UConn (Aug 30, 2018) |
| Pass attempts | 39 | MILTON, Mckenzie vs SCSU (Sep 08, 2018) |
| Pass completions | 24 | MILTON, Mckenzie at UConn (Aug 30, 2018) |
| Yards Passing | 346 | MILTON, Mckenzie at UConn (Aug 30, 2018) |
| TD Passes | 5 | MILTON, Mckenzie at UConn (Aug 30, 2018) |
| Long Pass | 71 | MILTON, Mckenzie vs UP (Sep 29, 2018) |
| Receptions | 9 | DAVIS, Gabriel vs SCSU (Sep 08, 2018) |
| Yards Receiving | 140 | KILLINS, JR., Adrian vs UP (Sep 29, 2018) |
| TD Receptions | 2 | NIXON, Tre at UConn (Aug 30, 2018) |
| Long Reception | 71 | KILLINS, JR., Adrian vs UP (Sep 29, 2018) |
| Field Goals | 1 | WRIGHT, Matthew vs SCSU (Sep 08, 2018) |
| | 1 | WRIGHT, Matthew vs UP (Sep 29, 2018) |
| Long Field Goal | 25 | WRIGHT, Matthew vs SCSU (Sep 08, 2018) |
| Punts | 3 | LOUDERMILK, Mac vs SCSU (Sep 08, 2018) |
| | 3 | LOUDERMILK, Mac vs FAU (Sep 21, 2018) |
| Punting Avg | 49.0 | LOUDERMILK, Mac vs FAU (Sep 21, 2018) |
| | 49.0 | LOUDERMILK, Mac vs UP (Sep 29, 2018) |
| Long Punt | 56 | LOUDERMILK, Mac vs FAU (Sep 21, 2018) |
| Punts inside 20 | 2 | LOUDERMILK, Mac vs SCSU (Sep 08, 2018) |
| Long Punt Return | 48 | ANDERSON, Otis vs SCSU (Sep 08, 2018) |
| Long Kickoff Return | 24 | KILLINS, JR., Adrian at UConn (Aug 30, 2018) |
| Tackles | 12 | GRANT, Richie vs FAU (Sep 21, 2018) |
| Sacks | 1.0 | HAYES, Brendon vs SCSU (Sep 08, 2018) |
| | 1.0 | DAVIS, Titus vs SCSU (Sep 08, 2018) |
| | 1.0 | CLARKE, Nevelle vs SCSU (Sep 08, 2018) |
| | 1.0 | CAUSEY, Rashard vs SCSU (Sep 08, 2018) |
| | 1.0 | HAYES, Brendon vs UP (Sep 29, 2018) |
| | 1.0 | CHARLTON, Randy vs UP (Sep 29, 2018) |
| Tackles For Loss | 2.0 | HILL, Trysten at UConn (Aug 30, 2018) |
| | 2.0 | CLARKE, Nevelle vs SCSU (Sep 08, 2018) |
| | 2.0 | CHARLTON, Randy vs UP (Sep 29, 2018) |
| Interceptions | 1 | GRANT, Richie at UConn (Aug 30, 2018) |
| | 1 | COLLIER, Antwan vs SCSU (Sep 08, 2018) |
| | 1 | GIBSON, Kyle vs SCSU (Sep 08, 2018) |
| | 1 | GRANT, Richie vs SCSU (Sep 08, 2018) |
| | 1 | MITCHELL, Eric vs FAU (Sep 21, 2018) |
| | 1 | BURGESS-BECKER, Shwn vs FAU (Sep 21, 2018) |
| | 1 | JASINSKI, Pat vs FAU (Sep 21, 2018) |
| | 1 | GRANT, Richie vs UP (Sep 29, 2018) |



2018 UCF Football UCF Game Superlatives (as of Sep 29, 2018) All games

TEAM GAME HIGHS

| Rushes | 50 | vs FAU (Sep 21, 2018) |
|------------------|------|-------------------------|
| Yards Rushing | 316 | vs SCSU (Sep 08, 2018) |
| Yards Per Rush | 8.2 | at UConn (Aug 30, 2018) |
| TD Rushes | 4 | vs SCSU (Sep 08, 2018) |
| | 4 | vs FAU (Sep 21, 2018) |
| Pass attempts | 43 | vs SCSU (Sep 08, 2018) |
| Pass completions | 26 | at UConn (Aug 30, 2018) |
| Yards Passing | 356 | at UConn (Aug 30, 2018) |
| Yards Per Pass | 10.5 | at UConn (Aug 30, 2018) |
| TD Passes | 5 | at UConn (Aug 30, 2018) |
| Total Plays | 90 | vs SCSU (Sep 08, 2018) |
| Total Offense | 652 | at UConn (Aug 30, 2018) |
| Yards Per Play | 9.3 | at UConn (Aug 30, 2018) |
| Points | 56 | at UConn (Aug 30, 2018) |
| | 56 | vs FAU (Sep 21, 2018) |
| Sacks By | 4 | vs SCSU (Sep 08, 2018) |
| First Downs | 32 | vs FAU (Sep 21, 2018) |
| Penalties | 11 | vs SCSU (Sep 08, 2018) |
| Penalty Yards | 101 | vs SCSU (Sep 08, 2018) |
| Turnovers | 3 | vs SCSU (Sep 08, 2018) |
| Interceptions By | 3 | vs SCSU (Sep 08, 2018) |
| | 3 | vs FAU (Sep 21, 2018) |
| Punts | 3 | vs SCSU (Sep 08, 2018) |
| | 3 | vs FAU (Sep 21, 2018) |
| Punting Avg | 49.0 | vs FAU (Sep 21, 2018) |
| | 49.0 | vs UP (Sep 29, 2018) |
| Long Punt | 56 | vs FAU (Sep 21, 2018) |
| Punts inside 20 | 2 | vs SCSU (Sep 08, 2018) |
| Long Punt Return | 48 | vs SCSU (Sep 08, 2018) |

2018 UCF Football UCF Game Superlatives (as of Sep 29, 2018) All games

OPPONENT INDIVIDUAL GAME HIGHS

| Rushes | 25 | SINGLETARY, D, vs FAU (Sep 21, 2018) |
|---------------------|------|--|
| Yards Rushing | 157 | PINDELL, David, at UConn (Aug 30, 2018) |
| TD Rushes | 3 | SINGLETARY, D, vs FAU (Sep 21, 2018) |
| Long Rush | 40 | WHYTE, Kerrith, vs FAU (Sep 21, 2018) |
| Pass attempts | 41 | PINDELL, David, at UConn (Aug 30, 2018) |
| Pass completions | 27 | PINDELL, David, at UConn (Aug 30, 2018) |
| Yards Passing | 266 | PINDELL, David, at UConn (Aug 30, 2018) |
| TD Passes | 1 | PINDELL, David, at UConn (Aug 30, 2018) |
| | 1 | ROBISON, Chris, vs FAU (Sep 21, 2018) |
| | 1 | Pickett, K., vs UP (Sep 29, 2018) |
| Long Pass | 58 | Pickett, K., vs UP (Sep 29, 2018) |
| Receptions | 7 | BUSS, Kyle, at UConn (Aug 30, 2018) |
| Yards Receiving | 113 | BUSS, Kyle, at UConn (Aug 30, 2018) |
| TD Receptions | 1 | DAVIS, Tyler, at UConn (Aug 30, 2018) |
| | 1 | WHYTE, Kerrith, vs FAU (Sep 21, 2018) |
| | 1 | Ffrench, M., vs UP (Sep 29, 2018) |
| Long Reception | 58 | Ffrench, M., vs UP (Sep 29, 2018) |
| Field Goals | 1 | TARBUTT, Michae, at UConn (Aug 30, 2018) |
| | 1 | RIVAS, Vladimir, vs FAU (Sep 21, 2018) |
| Long Field Goal | 44 | TARBUTT, Michae, at UConn (Aug 30, 2018) |
| Punts | 8 | PETTIWAY, Jerom, vs SCSU (Sep 08, 2018) |
| Punting Avg | 52.0 | ROBISON, Chris, vs FAU (Sep 21, 2018) |
| Long Punt | 58 | ROBISON, Chris, vs FAU (Sep 21, 2018) |
| Punts inside 20 | 2 | MAGLIOZZI, Luke, at UConn (Aug 30, 2018) |
| | 2 | PETTIWAY, Jerom, vs SCSU (Sep 08, 2018) |
| | 2 | ROBISON, Chris, vs FAU (Sep 21, 2018) |
| Long Punt Return | 86 | Araujo-Lopes, R, vs UP (Sep 29, 2018) |
| Long Kickoff Return | 44 | DIXON, Keyion, at UConn (Aug 30, 2018) |
| Tackles | 15 | AL-SHAAIR, Azee, vs FAU (Sep 21, 2018) |
| Sacks | 1.0 | SMITH, Rashad, vs FAU (Sep 21, 2018) |
| | 1.0 | Idowu, O., vs UP (Sep 29, 2018) |
| Tackles For Loss | 2.0 | Idowu, O., vs UP (Sep 29, 2018) |
| Interceptions | 1 | BROWN,Alex, vs SCSU (Sep 08, 2018) |
| | 1 | ADAMS,Chris, vs SCSU (Sep 08, 2018) |
| | 1 | JONES,Lane, vs SCSU (Sep 08, 2018) |



OPPONENT TEAM GAME HIGHS

| Rushes | 52 | vs SCSU (Sep 08, 2018) |
|------------------|------|-------------------------|
| Yards Rushing | 320 | vs FAU (Sep 21, 2018) |
| Yards Per Rush | 6.4 | vs FAU (Sep 21, 2018) |
| TD Rushes | 4 | vs FAU (Sep 21, 2018) |
| Pass attempts | 41 | at UConn (Aug 30, 2018) |
| Pass completions | 27 | at UConn (Aug 30, 2018) |
| Yards Passing | 266 | at UConn (Aug 30, 2018) |
| Yards Per Pass | 6.5 | at UConn (Aug 30, 2018) |
| TD Passes | 1 | at UConn (Aug 30, 2018) |
| | 1 | vs FAU (Sep 21, 2018) |
| | 1 | vs UP (Sep 29, 2018) |
| Total Plays | 87 | at UConn (Aug 30, 2018) |
| Total Offense | 486 | at UConn (Aug 30, 2018) |
| Yards Per Play | 5.8 | vs FAU (Sep 21, 2018) |
| Points | 36 | vs FAU (Sep 21, 2018) |
| Sacks By | 1 | vs FAU (Sep 21, 2018) |
| | 1 | vs UP (Sep 29, 2018) |
| First Downs | 27 | at UConn (Aug 30, 2018) |
| Penalties | 11 | vs UP (Sep 29, 2018) |
| Penalty Yards | 125 | vs UP (Sep 29, 2018) |
| Turnovers | 3 | at UConn (Aug 30, 2018) |
| | 3 | vs SCSU (Sep 08, 2018) |
| | 3 | vs FAU (Sep 21, 2018) |
| Interceptions By | 3 | vs SCSU (Sep 08, 2018) |
| Punts | 8 | vs SCSU (Sep 08, 2018) |
| Punting Avg | 44.0 | vs FAU (Sep 21, 2018) |
| Long Punt | 58 | vs FAU (Sep 21, 2018) |
| Punts inside 20 | 2 | at UConn (Aug 30, 2018) |
| | 2 | vs SCSU (Sep 08, 2018) |
| | 2 | vs FAU (Sep 21, 2018) |
| Long Punt Return | 86 | vs UP (Sep 29, 2018) |

Quickie Statistics (Final) #21 UCF vs UConn (Aug 30, 2018 at East Hartford, Conn.)

| | UCF UCONN |
|--|--|
| Score | 56 17 |
| FIRST DOWNS | 32 27 |
| RUSHES-YARDS (NET) | 36-315 46-220 |
| PASSING YDS (NET) | 356 266 |
| Passes Att-Comp-Int | 34-26-0 41-27-1 |
| TOTAL OFFENSE PLAYS-YA Fumble Returns-Yards | ARDS 70-671 87-486 0-0 0-0 |
| Punt Returns-Yards | 1-1 0-0 |
| Kickoff Returns-Yards | 2-43 6-151 |
| Interception Returns-Yards | 1-3 0-0 |
| Punts (Number-Avg) | 1-31.0 2-39.5 |
| Fumbles-Lost | 0-0 2-2 |
| Penalties-Yards | 3-27 7-93 |
| Possession Time | 21:52 38:08 |
| Third-Down Conversions | 8 of 10 10 of 18 |
| Fourth-Down Conversions | 1 of 1 3 of 5 |
| Red-Zone Scores-Chances | 5-5 2-3 |
| UCF | UConn |
| Rushing No. Gain Loss Net TD Lg Avg | Rushing No. Gain Loss Net TD Lg Avg |
| MACK, JR., Darriel 1 70 0 70 1 70 70.0 | PINDELL, David 22 161 4 157 1 26 7.1 |
| THOMPSON, Ben. 6 55 0 55 0 26 9.2 | MENSAH, Kevin 20 66 7 59 0 14 3.0 |
| MILTON, Mckenzie 7 50 0 50 0 13 7.1 | GILLESPIE, Khyo 1 6 0 6 0 6 6.0 |
| MCCRAE, Greg 5 43 0 43 0 27 8.6 | SCOTT, Zavier 3 1 3 -2 0 1 -0.7 |
| Passing C-A-I Yds TD Long Sack | Passing C-A-I Yds TD Long Sack |
| MILTON, Mckenzie 24-32-0 346 5 45 0 | PINDELL, David 27-41-1 266 1 46 0 |
| MACK, JR., Darriel 2-2-0 10 0 8 0 | |
| Receiving No. Yards TD Long | Receiving No. Yards TD Long |
| SNELSON. Dredrick 6 90 0 31 | Receiving No. Yards TD Long BUSS, Kyle 7 113 0 46 |
| DAVIS, Gabriel 6 40 1 10 | MCLEAN, Aaron 5 42 0 13 |
| NIXON, Tre 5 101 2 45 | SCOTT, Zavier 5 40 0 17 |
| KILLINS, JR., Adrian 2 44 0 33 | MAYALA, Hergy 3 31 0 14 |
| Punting No. Yds Avg Long In20 Th | 8 Punting No. Yds Avg Long In20 TB |
| LOUDERMILK, Mac 1 31 31.0 31 0 | |
| Punt Returns No. Yards TD Long | Punt Returns No. Yards TD Long |
| ANDERSON, Otis 1 1 0 1 | Punc Returns No. Tarus TD Long |
| Kick Returns No. Yards TD Long | Kick Returns No. Yards TD Long |
| KILLINS, JR., Adri 2 43 0 24 | DIXON, Keyion 6 151 0 44 |
| Tackles UA-A Total Sacks TFL | Tackles UA-A Total Sacks TFL |
| JASINSKI, Pat 9-1 10 0.0 0.0 | COYLE, Tyler 6-4 10 0.0 0.0 |
| MITCHELL, Eric 5-5 10 0.0 0.5 | FORTT, Omar 8-1 9 0.0 0.0 |
| COLLIER, Antwan 7-2 9 0.0 1.5 | JONES, Kevon 2-7 9 0.0 0.0 |
| Qtr Time Scoring Play | V-H |
| 1st 11:01 UCF - KILLINS, JR., Adrian 2 yd run (| |
| 09:00 UCF - NIXON, Tre 34 yd pass from MILTON, Mcker | |
| 2nd 09:17 UCONN - TARBUTT, Michae 44 yd fie | d goal, 13-49 7:32 14 - 3 |
| 08:24 UCF - DAVIS, Gabriel 10 yd pass from MILTON, M | |
| 04:04 UCONN - DAVIS, Tyler 5 yd pass from PINDELL, D | avid (TARBUTT, Michae kick), 10-754:20 21 - 10 |
| 02:35 UCF - ANDERSON, Otis 5 yd pass from MILTON, 1 | |
| 3rd 12:33 UCF - ANDERSON, Otis 10 yd run (W | |
| 04:30 UCF - NIXON, Tre 11 yd pass from MILTON, Mckei 4th 14:47 UCF - MCCRAE, Greg 36 yd pass from MILTON, M | |
| 4th 14:47 UCF - MCCRAE, Greg 36 yd pass from MILTON, M 10:04 UCF - MACK, JR., Darriel 70 yd run (1 | |
| 03:11 UCONN - PINDELL, David 14 yd run (| |
| | 50 17 |

Quickie Statistics (Final)

| | | | FAU v | s #1(| 5 ŪC | CF (S | ep 2 | 1, 2018 at Orl | ando | , Fla. |) | | |
|----------------------|--------------|-------------|-----------|-------------------|----------|-------------------|---------|--|----------------------|-------------|-----------------|------|--------------|
| | | | | | | | | FAU | U | CF | | | |
| | | | Score | | | | | 36 | | 56 | | | |
| | | | | DOW | | | | 25 | | 32 | | | |
| | | | | ES-YAI | | | | 50-320 | 50-2 | | | | |
| | | | | ING YE | | | | 127 | | 306 | | | |
| | | | | Att-Co | | | | 27-14-3 | 32-2 | | | | |
| | | | | L OFFE | | | -YAR | | 82-5 | | | | |
| | | | | e Retur | | | | 0-0 | | 0-0 | | | |
| | | | | eturns- | | | | 2-0 | | 0-0 | | | |
| | | | | f Return | | | | 7-169 | | -86 | | | |
| | | | | eption I | | | 15 | 0-0 | | -67 | | | |
| | | | | (Numbe es-Lost | | g) | | 4-44.0 0-0 | 3-4 | | | | |
| | | | | ies-Lost | | | | 7-73 | | 0-0 -49 | | | |
| | | | | sion Ti | | | | 31:07 | 28 | | | | |
| | | | | Down C | | reione | | 6 of 15 | 7 of | | | | |
| | | | | -Down | | | - | 3 of 3 | | of 1 | | | |
| | | | | one Sco | | | | 4-4 | | 6-6 | | | |
| AU | | | | | | | | UCF | | | | | |
| lushing | | No. 6 | iain Los | s Net | TD | Lg A | vg | Rushing | No. G | in Los | s Net | | Avg |
| INGLETAR | RY, D | | | 1 131 | | 19 | 5.2 | MILTON, Mckenzie | | | 7 81 | 3 14 | 6.2 |
| VHYTE, Ke | | 9 | | 0 84 | | | 9.3 | KILLINS, JR., Adrian | | | 0 66 | 0 11 | |
| IEARNS, G | | 3 | 53 | 0 53 | 0 | 24 1 | 7.7 | MCGOWAN, Taj | 7 | 35 | 0 35 | 1 9 | 5.0 |
| OBISON, | | 10 | 37 | 3 34 | 0 | 16 | 3.4 | MCCRAE, Greg | 7 | 35 | 0 35 | 0 8 | 3 5.0 |
| assing | | ~ | | Yds Ti | | | | Dessing | ~ • | | | | Carl |
| OBISON, | Chric | 13-2 | | | | 27 27 | 0 | Passing MILTON, Mckenzie | 21-32 | | Yds TD 306 3 | | <u>5аск</u> |
| INGLETAR | | 1-1 | | | Ō | 3 | ŏ | Phile Ford, Pickenzie | 21 51 | | 500 5 | 55 | 1 |
| Receiving | | No. | Yards | TD | Long | | | Receiving | No. | Yards | TD L | ong | |
| VRIGHT, V | Villie | 6 | 58 | 0 | 27 | 7 | | COLUBIALE, Michael | 6 | 84 | 0 | 20 | |
| URANTE, | | 4 | 35 | 0 | 21 | | | DAVIS, Gabriel | 5 | 91 | 1 | 39 | |
| VHYTE, Ke | | 1 | 23 | 1 | 23 | | | SNELSON, Dredrick | 4 | 62 | 1 | 23 | |
| RYANT, H | arriso | 1 | 6 | 0 | e | 5 | | NIXON, Tre | 3 | 33 | 0 | 16 | |
| unting | | No. | Yds | Avg Lo | ong 1 | In20 | тв | Punting | No. | Yds / | Avg Lor | | 0 ТВ |
| IELLA, Se OBISON, | | 2 | 72 3 | 36.0 52.0 | 37 58 | 0 2 | 0 | LOUDERMILK, Mac | 3 | 147 4 | 9.0 5 | 56 | 0 1 |
| Punt Retu | | No. | Yards | | Long | | - | Punt Returns | No | Varde | TD L | | |
| COUSART, | | 1 | 0 | 0 | 0 | | | Pullt Returns | NO. | raius | | ong | |
| VRIGHT, V | Villie | 1 | 0 | 0 | 0 |) | | | | | | | |
| Cick Retu | rns | No. | Yards | TD | Long | | | Kick Returns | No. Y | Yards | TDL | ong | |
| WHYTE, Ke | | 6 | 157 | 0 | 31 | | | KILLINS, JR., Adri | 3 | 49 | 0 | 22 | |
| BURDEN, F | ¢ | 1 | 12 | 0 | 12 | 2 | | WILLIAMS, Marlon | 1 | 14 | 0 | 14 | |
| Tackles | R. Azee | UA-A 6-9 | Total | | ks .0 | 0.0 | | Tackles GRANT, Richie | UA-A 8-4 | Total 12 | | | FL).0 |
| SMITH, Ra | | 8-1 | 9 | 1 | .0 | 1.0 | | JASINSKI, Pat | 1-7 | 8 | 0.0 |) 1 | .0 |
| Qtr T | ime | Scorin | g Play | | | | | | | | | v | -н |
| 1st 1 | 2:13 | | | | | | | IGHT, Matthew kick) | | | | | - 7 |
| | | UCF - SN | IELSON, D | redrick 12 | yd pas | is from MI | LTON, N | Ickenzie (WRIGHT, Matthew | kick), 10-9 | 2 2:49 | | | - 14 |
| | 0:19 | FAU - | SINGLET | ARY, D | 11 y | d run (| RIVAS | , Vladimir kick), 11- | 71 4:26 | | | | - 14 |
| | .0:24 | | | | | | | Vladimir kick), 8-59 | 3:17 | | | | - 14 |
| | 1:34 | | | | | | | 12-54 6:00 | | | | | - 14 |
| | 0:31 | | | | | | | kenzie (WRIGHT, Matthew k | | | | | - 21 |
| | 1:19 7:17 | UCF - I | MILTON | Mcken | 21e 9 | ya run 3 ya ru | | GHT, Matthew kick), IGHT, Matthew kick) | 10-58 3 | 3.05 | | 17 | - 28 |
| | 05:29 | FALL, MA | HYTE Korr | ith 23 vd r | ass from | | ON Chr | s (ROBISON, Chris pass fail | , 10-30 ed) 6.631 | -48 | | 23 | - 35 - 35 |
| | 3:53 | | | | | | | zie (WRIGHT, Matthew kick) | | | | | - 42 |
| | 8:58 | | | | | | | , Kerrith rush failed), | | | | | - 42 |
| | 3:04 | UCF - I | MCGOW | AN, Tai | 6 yd | run (W | RIGH | T, Matthew kick), 12- | -75 5:54 | 4 | | | - 49 |
| | 2:03 | | | | | | | turn (WRIGHT, Matthew kick | | | | 29 | - 56 |
| 0 | 1:05 | | | | | | | , Vladimir kick), 3-69 | | | | | - 56 |
| | | | | | | | | | | | | | |

Quickie Statistics (Final) SCSU vs #19 UCF (Sep 08, 2018 at Orlando, Fla.)

| | SCSU | UCF | |
|---|----------------------|--------------|-----------------------|
| Score | 0 | 38 | |
| FIRST DOWNS | 14 | 29 | |
| RUSHES-YARDS (NET) | 52-177 | 47-316 | |
| PASSING YDS (NET) | 80 | 250 | |
| Passes Att-Comp-Int | 19-6-3 | 43-22-3 | |
| TOTAL OFFENSE PLAYS-YAR | DS 71-257 | 90-566 | |
| Fumble Returns-Yards | 0-0 | 0-0 | |
| Punt Returns-Yards | 0-0 | 5-83 | |
| Kickoff Returns-Yards | 3-47 | 1-11 | |
| Interception Returns-Yards | 3-12 | 3-29 | |
| Punts (Number-Avg) | 8-43.8 | 3-29.7 | |
| Fumbles-Lost | 0-0 | 0-0 | |
| Penalties-Yards | 7-49 | 11-101 | |
| Possession Time | 36:12 | 23:48 | |
| Third-Down Conversions | 3 of 15 | 7 of 13 | |
| Fourth-Down Conversions | 0 of 2 | 0 of 1 | |
| Red-Zone Scores-Chances | 0-0 | 4-6 | |
| SCSU | UCF | | |
| Rushing No. Gain Loss Net TD Lg Avg | Rushing | No. Gain Los | s Net TD Lg Avg |
| NICK.Tyrece 22 104 26 78 0 24 3.5 | KILLINS, JR., Adrian | | 0 89 2 24 11.1 |
| JAMES, Datron 14 54 3 51 0 16 3.6 | MCCRAE, Greg | | 0 62 1 32 12.4 |
| MORRIS,Labron 5 21 3 18 0 15 3.6 | ANDERSON, Otis | | 4 42 1 14 5.2 |
| Grier,Farrika 6 18 1 17 0 6 2.8 | MACK, JR., Darriel | | 1 41 0 23 10.2 |
| | | | |
| Passing C-A-I Yds TD Long Sack | Passing | | ds TD Long Sack |
| NICK,Tyrece 5-13-1 54 0 20 4 FORD,Dewann 1-6-2 26 0 26 0 | MILTON, Mckenzie | | 243 1 38 0 7 0 7 0 |
| FORD,Dewann 1-6-2 26 0 26 0 | MACK, JR., Darriel | 1-4-0 | / U / U |
| Receiving No. Yards TD Long | Receiving | No. Yards | TD Long |
| BURROUGHS, De'Montre 1 26 0 26 | DAVIS, Gabriel | 9 111 | 1 24 |
| RUGER,Austin 1 20 0 20 VEREEN.Will 1 16 0 16 | SNELSON, Dredrick | 5 45 3 53 | 0 22 0 38 |
| | NIXON, Tre | 2 27 | 0 20 |
| Grier,Farrika 1 7 0 7 | WILLIAMS, Marlon | 2 2/ | 0 20 |
| Punting No. Yds Avg Long In20 TB | Punting | No. Yds A | vg Long In20 TB |
| PETTIWAY, Jerom 8 350 43.8 57 2 0 | LOUDERMILK, Mac | 3 89 2 | 9.7 39 2 0 |
| Punt Returns No. Yards TD Long | Punt Returns | No. Yards | TD Long |
| | ANDERSON, Otis | 3 74 | 0 48 |
| | GRANT, Richie | 1 13 | 0 13 |
| Kick Returns No. Yards TD Long | Kick Returns | No. Yards | TD Long |
| BAINES,Tayshawn 3 47 0 20 | KILLINS, JR., Adri | 1 11 | 0 11 |
| Tackles UA-A Total Sacks TFL | Tackles | UA-A Total | Sacks TFL |
| EVANS, Jaylen 7-3 10 0.0 0.0 | JASINSKI, Pat | 3-5 8 | 0.0 1.5 |
| JONES,Lane 2-5 7 0.0 0.0 | GRANT, Richie | 5-2 7 | 0.0 0.0 |
| GREEN, Jablonski 2-5 7 0.0 0.0 | DAVIS, Kalia | 4-2 6 | 0.0 1.5 |
| WALKER,Corneliu 5-1 6 0.0 0.0 | COCHRAN, Aaron | 2-3 5 | 0.0 0.0 |
| Qtr Time Scoring Play | | | V-H |
| 1st 11:26 UCF - KILLINS, JR., Adrian 3 yd run (WR | IGHT, Matthew kick |), 3-41 0:23 | 0 - 7 |
| 03:06 UCF - KILLINS, JR., Adrian 24 yd run (W | | | 0 - 14 |
| 2nd 11:02 UCF - WRIGHT, Matthew 25 yd field goa | | | 0 - 17 |
| 00:10 UCF - ANDERSON, Otis 1 yd run (WRIGH | | 0-94 4:48 | 0 - 24 |
| 3rd 08:08 UCF - DAVIS, Gabriel 13 yd pass from MILTON, Mcken: | | | 0 - 31 |
| 05:39 UCF - MCCRAE, Greg 32 yd run (WRIGH | T, Matthew kick), 3- | 64 0:38 | 0 - 38 |
| | | | |

Quickie Statistics (Final) UP vs #13 UCF (Sep 29, 2018 at Orlando, Fla.)

| | UP | UCF |
|----------------------------|---------|---------|
| Score | 14 | 45 |
| FIRST DOWNS | 16 | 31 |
| RUSHES-YARDS (NET) | 33-109 | 45-240 |
| PASSING YDS (NET) | 163 | 328 |
| Passes Att-Comp-Int | 26-16-1 | 34-18-0 |
| TOTAL OFFENSE PLAYS-YARDS | 59-272 | 79-568 |
| Fumble Returns-Yards | 0-0 | 0-0 |
| Punt Returns-Yards | 1-86 | 3-22 |
| Kickoff Returns-Yards | 2-26 | 0-0 |
| Interception Returns-Yards | 0-0 | 1-25 |
| Punts (Number-Avg) | 6-41.3 | 2-49.0 |
| Fumbles-Lost | 0-0 | 2-0 |
| Penalties-Yards | 11-125 | 8-71 |
| Possession Time | 31:29 | 28:31 |
| Third-Down Conversions | 6 of 13 | 8 of 15 |
| Fourth-Down Conversions | 0 of 1 | 2 of 3 |
| Red-Zone Scores-Chances | 0-1 | 4-5 |

| UP | | | | | | | | UCF | | | | | |
|-----------------|---------|--|----------|-------|---------|------|--------|-------------------------------|---------|---------|--------|------|-------------|
| Rushing | | No. G | ain Los | s Ne | et TD | La | Ava | Rushing | No. G | ain Los | s Net | TD | La Ava |
| Qadree Ollis | on | 11 | 49 | 0 4 | 9 0 | 13 | 4.5 | MCCRAE, Greg | 10 | 67 | 3 64 | 0 | 20 6.4 |
| Darrin Hall | | 7 | 44 | 0 4 | 4 0 | 18 | 6.3 | MILTON, Mckenzie | 10 | 57 | 6 51 | 2 | 23 5.1 |
| A.J. Davis | | 5 | 20 | 1 1 | .9 0 | 8 | 3.8 | THOMPSON, Ben. | 7 | 49 | 0 49 | 0 | 15 7.0 |
| Mychale Salahud | ddin | 1 | 3 | 0 | 3 0 | 3 | 3.0 | KILLINS, JR., Adrian | 12 | 42 | 2 40 | 0 | 9 3.3 |
| Passing | | C-A | -I 1 | /ds · | TD Lo | ng | Sack | Passing | C-/ | A-I Y | Yds TI | Lo | ng Sack |
| Kenny Picke | tt | 16-2 | 6-1 | 163 | 1 | 58 | 3 | MILTON, Mckenzie | 18-3 | 34-0 | 328 4 | 4 | 71 1 |
| Receiving | | No. | Yards | TD | Lone | | | Receiving | No. | Yards | TD | Long | |
| Maurice Ffre | ench | 3 | 78 | 1 | 5 | B | | DAVIS, Gabriel | 4 | 80 | 1 | 35 | |
| Will Gragg | | 3 | 21 | 0 | 1 | Ď | | ANDERSON, Otis | 4 | 29 | 1 | 13 | |
| D. Butler-Jer | nkins | 3 | 8 | 0 | | 6 | | KILLINS, JR., Adrian | 3 | 140 | 1 | 71 | |
| Taysir Mack | | 2 | 41 | õ | 2 | | | NIXON, Tre | 3 | 28 | ō | 19 | |
| Punting | | No. | Yds / | va I | Lona | In20 |) те | Punting | No. | Yds / | Ava La | na | [n20 TB |
| Kirk Christo | doulou | | | 1.3 | 49 | | L C | | | | 9.0 | 53 | 0 0 |
| Punt Retur | ns | No | Yards | TD | Long | | | Punt Returns | No | Yards | TD | Long | |
| Rafael Arau | | | 86 | 1 | 86 | | | ANDERSON, Otis | 3 | 22 | 0 | 12 | |
| raider / add | J0 20p | - | 00 | - | | · | | ////22//00/17/00/05 | 5 | | 0 | | |
| Kick Return | ns | No. | Yards | TD | Long | 1 | | Kick Returns | No. | Yards | TD | Long | |
| Mychale Sal | lahudd | i 2 | 26 | 0 | 14 | 1 | | - | | | | | - |
| Tackles | | UA-A | Total | Sa | cks | TF | L | Tackles | UA-A | Total | Sack | s | TFL |
| Jazzee Stoc | ker | 6-3 | 9 | | 0.0 | 0. | 0 | EVANS, JR., Nate | 2-9 | 11 | | .5 | 1.0 |
| Oluwaseun | Idowu | 4-3 | 7 | | 1.0 | 2. | | GRANT, Richie | 4-4 | 8 | 0 | 0 | 0.0 |
| Dane Jackso | on | 6-0 | 6 | | 0.0 | 0. | 0 | GIBSON, Kyle | 4-2 | 6 | 0 | .5 | 0.5 |
| Phil Campbe | ell III | 5-1 | 6 | | 0.0 | 0. | 0 | MOORE, Brandon | 4-2 | 6 | 0 | .0 | 0.0 |
| Qtr Ti | me | Scoring | Play | | | | | | | | | | V- Н |
| | 5:52 | UCE - N | ITI TON. | Mcke | enzie 5 | vd r | un (W | RIGHT, Matthew kick), | 8-83 2 | :29 | | | 0 - 7 |
| | 1:07 | | | | | | | enzie (WRIGHT, Matthew kick | | | | | 0 - 14 |
| 01 | 1:13 | | | | | | | eturn (Alex Kessman | | | | | 7 - 14 |
| 2nd 14 | 1:50 | UCF - N | ILTON. | Mcke | enzie 2 | 3 yd | run (\ | RIGHT, Matthew kick |), 7-75 | 1:23 | | | 7 - 21 |
| | 5:33 | | | | | | | . Mckenzie (WRIGHT, Matthey | | | | | 7 - 28 |
| 00 |):07 | UCF - WRIGHT, Matthew 21 yd field goal, 11-54 3:48 7 - 31 | | | | | | | | 7 - 31 | | | |
| 3rd 12 | 2:39 | UCF - KILLINS, JR., Adrian 71 vd pass from MILTON, Mckenzie (WRIGHT, Matthew kick), 2-72 0:43 7 - 38 | | | | | | | 7 - 38 | | | | |
| | 7:17 | UCF - ANDERSON, Otis 13 yd pass from MILTON, Mckenzie (WRIGHT, Matthew kick), 8-74 3:51 7 - 45 | | | | | | | | | | | |
| | 1:46 | | | | | | | (Alex Kessman kick), 5-75 2:3 | | | | | 14 - 45 |
| - | - | | | ,- | | | , | | | | | | |

ORLANDOSHOMETOWNTEAM 34 |

FAU Rushing SINGLETARY, D WHYTE, Kerrith HEARNS, Gerald ROBISON, Chris

Passing ROBISON, Chris SINGLETARY, D

Receiving WRIGHT, Willie DURANTE, Jovon WHYTE, Kerrith BRYANT, Harriso

Punting RIELLA, Seb. ROBISON, Chris

Punt Returns COUSART, Dante WRIGHT, Willie Kick Returns WHYTE, Kerrith BURDEN, K Tackles AL-SHAAIR, Azee SMITH, Rashad