

Director, Strategic Communications: Daniel Forcella | Cell: (207) 650-6790 | Email: dforcella@athletics.ucf.edu Assistant Director, Strategic Communications: Kelly Cartner | Cell: (248) 978-5201 | Email: kcartner@athletics.ucf.edu

GAME INFORMATION

Date	Saturday, Jan. 19
Time	12 p.m. ET
Site	Orlando, Fla.
Stadium	CFE Arena
Capacity	10,000
TV	ESPNU
Play-by-Play	Mike Corey
Analyst	Mark Wise
Radio	FM96.9/AM740 The Game
Play-by-Play	Marc Daniels
Analyst	Taylor Young
Twitter	@UCF_MBB
Hashtag	#ChargeOn

SCHEDULE/RESULTS

30	HEDULE/RESULTS		
029	Flagler&		W, 86-69
N6	Rider	ESPN3	W, 84-70
N11	FAU	ESPN3	L, 80-79
N15	vs. Cal State Fullerton#	ESPN3	W, 68-52
N16	vs. Saint Joseph's#	ESPN2	W, 77-57
N18	vs. Western Kentucky#	ESPN2	W, 78-62
N24	Northern Kentucky	ESPN3	W, 66-53
N29	Alabama	ESPNU	W, 70-64
D2	at Missouri	ESPNU L,	64-62 (ot)
D8	Grambling	ESPN3	W, 70-45
D11	Georgia Southern	ESPN3	W, 95-88
D16	Stetson	ESPN3	W, 90-65
D21	Illinois State	ESPN3	W, 77-56
J2	Temple*	ESPNews	W, 78-73
J5	at UConn*	ESPNews	W, 65-53
J13	ECU*	ESPNU	W, 76-65
J16	at Wichita State*	CBSSN	L, 75-67
J19	Tulsa*	ESPNU	12 p.m.
J23	at Tulane*	ESPN3	8 p.m.
J27	at Memphis*	CBSSN	4 p.m.
J31	UConn*	ESPN2/U	9 p.m.
F7	Houston*	CBSSN	7 p.m.
F10	at SMU*	ESPNews	2 p.m.
F13	S. Florida*	ESPNews	7 p.m.
F16	Memphis*	ESPN2/U	6 p.m.
F21	at Cincinnati*	ESPN/2	7 p.m.
F24	SMU*	CBSSN	12 p.m.
F27	at S. Florida*	ESPN3	7 p.m.
M2	at Houston*	ESPN/2/U	4 p.m.
M7	Cincinnati*	ESPN/2	7 p.m.
M9	at Temple*	ESPN2/Ne	ws 4 p.m.
M14	AAC First Round%	TBD	TBD
M15	AAC Quarterfinals%	TBD	TBD
M16	AAC Semifinals%	TBD	TBD
M17	AAC Finals%	TBD	TBD
* Ame	erican Athletic Conference con	test	

^{*} American Athletic Conference contest



(rv/rv) **UCF KNIGHTS** (13-3, 3-1)

Head Coach: Johnny Dawkins (Duke, 1986) Record at UCF: 56-28 (3rd Season) Overall Record: 212-143 (11th Season)

TULSA GOLDEN HURRICANE (12-6, 2-3)

Head Coach: Frank Haith (Elon, 1988) Record at Tulsa: 77-52 (5th Season) Overall Record: 264-181 (15th Season)

UCFACTS

SETTING THE SCENE

- The Knights took a step back in the American Athletic Conference standings, dropping their first game in league play on the road at Wichita State Wednesday night.
- UCF is now 3-1, but could still match its best start to AAC play with a win Saturday.
- Overall, the Knights have still won seven of their last eight games, dating back to December 8.
- At 13-3, it matches the program's best 16-game start since the 2011-12 season.

TAKING ON TULSA

- For the Knights to get back on the right track, they'll have to buck their recent trend against the Golden Hurricane, who have topped the Knights in five of the last six meetings
- Last season, Tulsa defeated UCF in the only meeting between the two teams, a 70-61 victory for the Hurricane in Oklahoma.
- Tulsa comes to Orlando having just defeated UConn for its second win in league play, also having topped USF earlier this season.

OFFENSIVE EFFICIENCY

- Known for their defense the last few years under Johnny Dawkins, the Knights have been extremely efficient offensively in 2018-19.
- UCF leads The American in both field goal shooting percentage (48.1) and three-point shooting percentage (36.8).
- The Knights have shot over 50 percent in three of their last five games, including a season-high 60.4 percent in the win over Temple.

DOMINATING DEFENSE

- It's the defense that has dominated under Dawkins though, holding opponents to a combined 38.10 percent from the floor the previous two seasons, which led the nation during that period.
- Only two teams in the nation were ranked in the top six in scoring defense in both 2016-17 and 2017-18, UCF and Virginia.
- The Knights led the nation in defensive field goal percentage in 2016-17, holding opponents to 36.5 percent, and in 2017-18 they ranked ranked third in the nation in scoring defense at 61.7.
- UCF ranks second in The American in field goal percentage defense (38.9) and third in scoring defense (63.9), having held six opponents to less than 60 points.
- The Knights are 7-0 when allowing 63 points or less and 6-0 when holding opponents to less than 36 percent shooting from the field.

A UCF WIN WOULD RECORD BREAKDOWN

- · Be better than a loss
- Give the Knights eight wins in their last nine
- Be just their second over Tulsa in their last seven meetings
- Improve the Knights to 4-1 to remain near the top of The American standings
- Be UCF's ninth straight win at home
- Match the team's best start to AAC play

Overall13-3
The American 3-1
Non-Conference10-2
Home9-1
Away1-2
Neutral3-0

Twitter: @UCF_MBB | Instagram: UCF.MBB | Facebook: /UCFMensBasketball

[&]amp; Exhibition contest

[#] Myrtle Beach Invitational

[%] American Athletic Conference Tournament All times Eastern

BY THE NUMBERS

•		
KNIGHTS		'CANE
75.1	« POINTS	71.4
63.9	« DEFENSE	69.4
+11.3	≪ MARGIN	+2.0
48.1		45.0
38.9	← FG% DEFENSE	40.4
7.0	« THREES	6.8
36.8		35.0
32.0	◆ 3FG% DEFENSE	32.7
62.6	FT% →	69.9
+3.0	≪ REB MARGIN	-1.8
13.8	« ASSISTS	12.6
11.3	« TO S	12.7
1.2	« AST-TO	1.0
5.9	« STEALS	5.1
4.9	« BLOCKS	2.4

SERIES INFORMATION

Overall:	Tulsa, 13-7
in Tulsa:	Tulsa, 10-0
in Orlando:	UCF, 7-3
at Neutral location:	
Streak:	Tulsa won 1
Last meeting:	Tulsa 70, UCF 61
	Feb. 21, 2018
Last UCF win:	UCF 71, Tulsa 53
	Feb. 14, 2017

UCF and Tulsa have a storied history, dating back to 1981, when the Golden Hurricane defeated the Knights 69-58 in Oklahoma.

Tulsa leads the all-time series 13-7, but UCF holds a 7-3 advantage in games played in Orlando. The Knights have never won in Tulsa, but don't play there this season, as Saturday is the only regular season meeting between the two teams.

The Golden Hurricane have had the edge as of late, winning five of the last six meetings, including the only game in the series last season.

On Feb. 21, 2018, Tulsa won 70-61 at home behind 19 points from DaQuan Jeffries off the bench. Jeffries is now the team's leading scorer in a starting role.

BJ Taylor went for 26 points in that loss from last season, eclipsing the 1,000-point mark in the process.

KNIGHT NOTES

RISING IN THE RANKINGS

- Winners of seven in a row and 12 of their last 13 when the most recent rankings were announced, the Knights were receiving votes in both national polls and knocking on the door of the Top 25.
- This week UCF received 26 votes in the USA Today Coaches Poll (29th) and 17 votes in the AP Top 25 Poll (31st).
- It marks the most votes in both polls for UCF since the team was ranked in January of 2011.

BEATEN BY BUZZER

- The Knights are 13-3 and receiving votes in both national polls, but two of their three losses came from buzzer-beaters.
- The Black and Gold's first loss was to FAU as an Owl airball led to a buzzer-beating putback with no time on the clock.
- The team's only other defeat was on the road at Missouri, which needed a three-pointer with no time left on the clock to send the game into overtime.

AWESOME AUBREY

- Aubrey Dawkins has already been named the MVP of the Myrtle Beach Invitational and the American Athletic Conference Player of the Week twice this season.
- He is currently second on the team and ninth in The American with 16.3 points per game.
- Dawkins is also third on the team and 20th in the league with 5.4 rebounds per game.
- His 82.1 percent mark from the free throw line leads the Knights and ranks seventh in the AAC.
- Dawkins has scored in double figures in each of his first 16 games as a Knight, the first player to do so in UCF's Division I era.
- He has averaged 21.0 points per game the last three times out.

BIG SHOT BARRY

- BJ Taylor has led UCF in scoring each of his three seasons on the court, and now his 17.2 points per game leads the Knights and ranks seventh in The American in 2018-19.
- The Orlando native was named the Preseason Player of the Year and Preseason First Team All-Conference in The American.
- With a knack of getting to the line, Taylor ranks fifth all-time at UCF with 372 free throws and is 13th in the nation this season with 103 free throws made.

TAYLOR ALREADY IN THE CLUB

- Taylor became the 19th player in UCF history to join the 1,000-Point Club when he achieved the feat Feb. 21, 2018 at Tulsa.
- Taylor scored 1,000 points in just 66 games, believed to be the third fastest in UCF's Division I history behind Ken Leeks (1988-92) and Darryl Davis (1991-95).
- He now has 1,367 in his career, passing former teammate Matt Williams, Marcus Jordan and most recently Pat Crocklin for 11th place in program history.
- Taylor needs just nine more points to crack the UCF Top 10.

TACKO TIME

- Tacko Fall leads The American and ranks sixth in the nation with 3.06 blocked shots per game
- He also leads the league with a 78.7 field goal percentage and would lead the nation if he made enough field goals per game to qualify.
- Accumulating 244 blocks in his career, Fall has taken over the all-time lead in career blocks at UCF, passing Keith Clanton (227).
- The 7-foot-6 center was named to the Myrtle Beach Invitational's All-Tournament Team and was on the Kareem Abdul-Jabbar Award Preseason Watch List for the nation's best center.
- The Knights are 10-0 this season when Fall scores in double figures.

FALL FACTS

- Among the 40 tallest living human beings in the world.
- At 7-foot-6, he is the tallest player in NCAA Division I basketball and taller than any NBA player.
- Hand Length: 10.5 inches | Wingspan: 8 feet, 4 inches | Shoe Size: 22

BATTLING ON THE BOARDS

- The Knights hold a +3.0 advantage in rebounds over their opponents, and when they're doing
 it well it leads to wins.
- UCF is 10-0 on the season when outrebounding its opponent, and 11-0 when matching or bettering its opponent's rebound total.
- The Knights ranks fourth in the league with 37.9 rebounds per game, but are just eighth in rebounding defense, allowing 34.9 per contest.

Orlando, Fla.

QUICK FACTS

LICE INFORMATION

OCI IIII OIIIIAIIOII	
Location	
Founded	

Founded 1963
Enrollment 67,000+
Nickname Knights
Colors Black and Gold
Conference American Athletic
President Dr. Dale Whittaker

Director of Athletics Dr. Daniel J. White
Athletics Phone (407) 823-2261
Ticket Office Phone (407) 823-1000

CFE ARENA

Capacity	10,000
Year Opened	2007
Press Row Phone	(407) 823-2477

BASKETBALL HISTORY

First Year of Basketball	1969-70
First Year in Division I	1984-85
First Year in AAC	2013-14
All-Time Record	752-616/805-616*
NCAA Tournaments/Last	Four/2005

*2008-09 (17-14), 2009-10 (15-17), 2010-11 (21-12) victories were vacated due to NCAA sanctions

TEAM INFORMATION

2017-18 Record	19-13
Conference Record/Finish	9-9/6th
Home Record	12-4
Road Record	5-7
Neutral Record	2-2
Conference Tournament	Quarterfinals
Postseason	
Starters Returning/Lost	4/1
Letterwinners Returning/Lost	9/2
Newcomers	6

STRATEGIC COMMUNICATIONS

Director (MBB, Primary)	Daniel Forcella
Office Phone	(407) 823-2142
Cell Phone	(207) 650-6790
Email	d forcella@athletics.ucf.edu
Assistant Director (MBB, Seco	ndary) Kelly Cartner
Office Phone	(407) 823-6489
Email	kcartner@athletics.ucf.edu
Mailing Address	Spectrum Stadium

4465 Knights Victory Way

Orlando, FL 32816

Website www.UCFKnights.com
Twitter @UCF_MBB
Instagram UCF.MBB
Facebook /UCFMensBasketball

KNIGHT NOTES

HOLDING THE LEAD

- The veteran group has been solid in holding a lead in 2018-19.
- UCF is a perfect 13-0 when leading with two minutes remaining in the game.
- Conversely, the Knights are 0-2 when trailing with two minutes to play and 0-2 when tied or trailing with two minutes on the clock.

FASTEST TO FIFTY

- With the win over Grambling State, Johnny Dawkins eclipsed 50 victories as the head coach at the University of Central Florida.
- He is the fastest head coach to 50 wins in UCF's Division I era.
- Dawkins has won 212 games in his career overall.

LIVING IN THE 90S

- UCF scored 90 or more points in back-to-back wins over Georgia Southern and Stetson, putting up 95 against Georgia Southern and 90 in the victory over Stetson.
- It marked the first time the Knights had put up 90 points in back-to-back games since the 2013-14 season.
- The 95 points against Georgia Southern were the most ever for a Johnny Dawkins coached UCF team and the most by any Knights team since putting up 101 against Bethune-Cookman on Dec. 22, 2015.

TERRELL TERRIFIC

- Terrell Allen has had a stellar start to the 2018-19 campaign, averaging 8.3 points and ranking fourth in The American with 4.6 assists per game.
- Allen also ranks fourth in the league with a 3.2 assist-to-turnover ratio.
- He has had at least four assists in all but three games this season.
- Allen is shooting lights out beyond the arc, converting 17 of his 33 attempts on the year.
- The point guard had a career day in the win over Saint Joseph's in the semifinal of the Myrtle Beach Invitational, scoring a career-high 22 points on a career-best four three-pointers.

DAWKINS DOUBLE

- This season there is double the Dawkins for UCF, as Coach Dawkins' son Aubrey is healthy and available to play for the 2018-19 campaign.
- A transfer from Michigan, where he started 22 games over two years, averaging 6.7 points per game, Dawkins sat out 2016-17 and then missed all of 2017-18 due to injury.
- Dawkins has been named among the best players in the American Athletic Conference heading into this season and one of the best transfer players in the nation.

SEASON NUMBER THREE

- The UCF men's basketball team is in year three under head coach Johnny Dawkins.
- The Knights went 43-25 in their first two seasons with Dawkins, the most wins in consecutive seasons for the program since winning back-to-back ASUN Championships in 2003-04 and 2004-05.
- Before Dawkins got to UCF, the Knights endured three straight losing seasons.

TALKIN' DAWKINS

- After the win on opening night, Johnny Dawkins now has over 200 wins in his career, having spent eight seasons at the helm of the Stanford Cardinal before arriving in Orlando.
- The former Naismith Player of the Year at Duke also coached under his former Coach, Mike Krzyzewski, from 1998 to 2008.
- After his first season at UCF, Dawkins was named a finalist for both the Ben Jobe and Jim Phelan National Coach of the Year awards.

RECORD BY LINEUP

GUARD	GUARD	GUARD	FORWARD	CENTER	RECORD
Terrell Allen	B.J. Taylor	Aubrey Dawkins	Collin Smith	Tacko Fall	12-3
Terrell Allen	B.J. Taylor	Aubrey Dawkins	Chad Brown	Tacko Fall	1-0

NUMERICAL ROSTER

No	. Name	CI.	Pos.	Ht.	Wt.	Hometown/High School/Last College
1	BJ Taylor	G	6-2	195	r-Sr.	Orlando, Fla. (Boone)
2	Terrell Allen	G	6-3	185	r-Jr.	Upper Marlboro, Md. (DeMatha Catholic/Drexel)
3	Dre Fuller Jr.	G	6-5	210	Fr.	Fayetteville, N.C. (Admiral Farragut [Fla.])
4	Ceasar DeJesus	G	6-2	190	r-So.	West New York, N.J. (Mt. Zion Prep [Md.])
5	Myles Douglas	F	6-8	215	So.	Edgewood, Md. (Aberdeen)
10	Dayon Griffin	G	6-4	210	r-Sr.	St. Petersburg, Fla. (St. Petersburg/Louisiana Tech)
12	Xavier Grant	G	6-3	180	Fr.	Fort Lauderdale, Fla. (American Heritage)
13	Levy Renaud	G	6-2	180	Fr.	Fort Lauderdale, Fla. (NSU University School)
14	Ibrahim Famouke Doumbia'	* F	6-7	205	So.	Bamako, Mali (Miami Country Day/South Carolina)
15	Aubrey Dawkins	G	6-6	205	r-Jr.	Durham, N.C. (New Hampton Prep [N.H.]/Michigan)
20	Frank Bertz	G	6-5	180	Jr.	Hesperia, Calif. (Sultana/East Los Angeles College)
21	Chad Brown	F	6-9	245	Sr.	Deltona, Fla. (Deltona)
22	Chance McSpadden	G	6-4	185	r-Jr.	Winter Haven, Fla. (Winter Haven)
24	Tacko Fall	С	7-6	310	Sr.	Dakar, Senegal (Liberty Christian Prep [Fla.])
25	Ryan Anders	F	6-6	220	Fr.	Tampa, Fla. (Wharton)
31	Anthony Catotti	G	6-4	200	r-Sr.	Oviedo, Fla. (Seminole)
35	Collin Smith	F	6-11	240	r-So.	Jacksonville, Fla. (Bolles School/George Washington)

^{*}ineligible for 2018-19 due to NCAA transfer rules

Head Coach: Johnny Dawkins (Duke, 1986), Third Year Assistant Coach: Kevin Norris (Miami, 1998), Third Year Assistant Coach: Vince Taylor (Duke, 1982), Second Year Assistant Coach: Robbie Laing (Troy, 1982), Third Year

Director of Operations: Jimmy Drew (DePaul, 2011), Third Year

Director of Player Development: Kelvin Johnson (Richmond, 1985), Second Year

Video Coordinator: Jaycob Ammerman (Flagler, 2013), Third Year Director of Sports Performance: Alex Parr (Maryland, 2006), Third Year

Athletic Trainer: Jarrett Schweim (Florida, 2006), Fifth Year


Equipment Manager: John Whitford (Manchester, 1995), 16th Year




B.J. TAYLOR Orlando, Fla.



TERRELL ALLEN Upper Marlboro, Md.




DRE FULLER JR. Fayetteville, N.C.



CEASAR DEJESUS #4 • G • r-So. • 6-2 West New York, N.J.



MYLES DOUGLAS Edgewood, Md.



DAYON GRIFFIN St. Petersburg, Fla.



CHANCE MCSPADDEN #22 • G • r-Jr. • 6-4 Winter Haven, Fla.



AUBREY DAWKINS

TACKO FALL #24 • C • Sr. • 7-6 Dakar, Senegal



FRANK BERTZ #20 • G • Jr. • 6-5 Hesperia, Calif.



COLLIN SMITH #35 • F • r-So. • 6-11 Jacksonville, Fla.



CHAD BROWN #21 • F • Sr. • 6-9

JOHNNY DAWKINS Head Coach

ALPHABETICAL

No.	Name	Yr.
2	Terrell Allen	r-Jr.
25	Ryan Anders	Fr.
20	Frank Bertz	Jr.
21	Chad Brown	Sr.
31	Anthony Catotti	r-Sr.
15	Aubrey Dawkins	r-Jr.
4	Ceasar DeJesus	r-So.
5	Myles Douglas	So.
24	Tacko Fall	Sr.
14	Ibrahim Famouke Doumbia	So.
3	Dre Fuller Jr.	Fr.
12	Xavier Grant	Fr.
10	Dayon Griffin	r-Sr.
22	Chance McSpadden	r-Jr.
13	Levy Renaud	Fr.
35	Collin Smith	r-So.
1	B.J. Taylor	r-Sr.

PRONUNCIATIONS

tuh - RELL. Allen Anthony, cuh - tah - dee SEE - zurr, duh - HAY - zeus TACO, Fall

EE - bruh - heem, fuh - MOO - kay, DOOM - bee - uh DAY - on, Griffin

LEV - ee, RAY - no

BY LOCATION

Califor	nia	
20	Frank Bertz	Jr.
Florida	l .	
25	Ryan Anders	Fr.
21	Chad Brown	Sr.
30	Anthony Catotti	r-Sr.
12	Xavier Grant	Fr.
10	Dayon Griffin	r-Sr.
22	Chance McSpadden	r-Jr.
13	Levy Renaud	Fr.
35	Collin Smith	r-So.
1	B.J. Taylor	r-Sr.
Interna		
24	Tacko Fall	Sr.
14	Ibrahim Famouke Doumbia	So.
Maryla	ind	
2	Terrell Allen	r-Jr.
5	Myles Douglas	So.
New Je	ersey	
4	Ceasar DeJesus	r-So.
North	Carolina	
15	Aubrey Dawkins	r-Jr.
3	Dre Fuller Jr.	Fr.

BY CLASS

Freshn	nan (4)			
25	Ryan Anders	Fr.		
3	Dre Fuller Jr.	Fr.		
12	Xavier Grant	Fr.		
13	Levy Renaud	Fr.		
Sopho	mores (4)			
4	Ceasar DeJesus	r-So.		
5	Myles Douglas	So.		
14	Ibrahim Famouke Doumbia	So.		
35	Collin Smith	r-So.		
Juniors (5)				
2	Terrell Allen	r-Jr.		
15	Aubrey Dawkins	r-Jr.		
22	Chance McSpadden	r-Jr.		
20	Frank Bertz	Jr.		
Seniors (5)				
21	Chad Brown	Sr.		
30	Anthony Catotti	r-Sr.		
24	Tacko Fall	Sr.		
10	Dayon Griffin	r-Sr.		
1	B.J. Taylor	r-Sr.		

THE AMERICAN

STANDINGS				
School	AAC	Overall	Streak	
Houston	4-1	17-1	W2	
Cincinnati	4-1	15-3	W3	
Temple	4-1	14-3	W4	
UCF	3-1	13-3	L1	
Memphis	3-1	11-6	W2	
SMU	3-2	11-6	L1	
USF	2-3	12-5	L2	
Tulsa	2-3	12-6	W1	
Wichita State	1-3	8-8	W1	
UConn	1-4	10-8	L2	
ECU	1-4	8-9	L3	
Tulane	0-4	4-12	L6	
*through games played 1/17/19				

STATISTICAL LEADERS

5. Sterling Taplin

STATISTICAL LEADERS		
Scoring	Team	PPG
 Jayden Gardner 	ECU	19.8
Markis McDuffie	Wichita	19.6
3. Shizz Alston Jr.	Temple	19.2
4. Jahmal McMurray	SMU	18.4
5. Jarron Cumberland	Cincinnati	17.8
6. Jalen Adams	UConn	17.4
7. BJ Taylor	UCF	17.2
8. Quinton Rose	Temple	16.9
9. Aubrey Dawkins	UCF	16.3
10. Corey Davis Jr.	Houston	15.7
Rebounding	Team	RPG
1. Alexis Yetna	USF	10.4

I. AICKIS ICTIIA	031	10.4
2. Jayden Gardner	ECU	9.4
3. Samir Sehic	Tulane	7.9
4. Kyvon Davenport	Memphis	7.5
5. Tacko Fall	UCF	7.1
Field Goal Percentage	Team	Per.
1. Tacko Fall	UCF	78.7
2. Nysier Brooks	Cincinnati	61.8
3. Martins Igbanu	Tulsa	57.6
4. Jaime Echenique	Wichita	57.4
Kyvon Davenport	Memphis	56.0
Assists	Team	APG
 Laquincy Rideau 	USF	5.7
Galen Robinson Jr.	Houston	5.5
3. Shizz Alston Jr.	Temple	5.3
4. Terrell Allen	UCF	4.6

Blocked Shots	Team	BPG
1. Tacko Fall	UCF	3.1
2. Brison Gresham	Houston	1.7
3. Nysier Brooks	Cincinnati	1.6
4. Josh Carlton	UConn	1.4
5. Jamie Echenique	Wichita	1.3

Tulsa

Assist-to-Turnover	Team	Ratio
1. Justin Jenifer	Cincinnati	5.8
2. Jimmy Whitt Jr.	SMU	3.8
3. Galen Robinson	Houston	3.2
4. Terrell Allen	UCF	3.2
5. Shizz Alston Jr.	Temple	2.1
through games played 1/17	7/19	

PRESEASON HONORS

FIRST TEAM				
Jalen Adams	Sr.	Guard	UConn	
Jarron Cumberland	Jr.	Guard	Cincinnati	
Jeremiah Martin	Sr.	Guard	Memphis	
Quinton Rose	Jr.	Guard	Temple	
B.J. Taylor	r-Sr.	Guard	UCF	
SECOND TEAM				
Corey Davis Jr.	Sr.	Guard	Houston	
Tacko Fall	Sr.	Center	UCF	
Jarrey Foster	Sr.	Guard	SMU	
Markis McDuffie	Sr.	Forward	Wichita State	
Jahmal McMurray	Sr.	Guard	SMU	
Sterling Taplin	Sr.	Guard	Tulsa	
PLAYER OF THE YEAR				
B.J. Taylor	r-Sr.	Guard	UCF	
FRESHMAN OF THE YEAR				
Nate Hinton	Fr.	Guard	Houston	

Rank	(Team (First Place Votes)	Points
1.	UCF (6)	114
2.	Cincinnati (3)	107
3.	Houston (2)	103
4.	Memphis (1)	85
5.	UConn	75
6.	Temple	74
7.	SMÚ	63
8.	Wichita State	60
9.	Tulsa	48
10.	Tulane	23
11.	ECU	22
12.	S. Florida	18

WEEKLY HONORS

Player of the Week			
Nov. 12 - Shizz Alston Jr.	Senior	Guard	Temple
Nov. 12 - Markis McDuffie	Senior	Forward	Wichita State
Nov. 19 - Aubrey Dawkins	Junior	Guard	UCF
Nov. 26 - Jarron Cumberland	Junior	Guard	Cincinnati
Dec. 3 - Armoni Brooks	Junior	Guard	Houston
Dec. 10 - DaQuan Jeffries	Senior	Guard	Tulsa
Dec. 17 - Shizz Alston Jr.	Junior	Guard	Temple
Dec. 17 - Galen Robinson Jr.	Junior	Guard	Houston
Dec. 24 - Jarron Cumberland	Junior	Guard	Cincinnati
Jan. 7 - Aubrey Dawkins	Junior	Guard	UCF
Jan. 14 - Nate Pierre-Louis	Sophomore	Guard	Temple
Rookie of the Week			
Nov. 12 - Jayden Gardner	Freshman	Forward	ECU
Nov. 19 - Tyler Harris	Freshman	Guard	Memphis
Nov. 26 - Cedrick Alley Jr.	Freshman	Forward	Houston
Dec. 3 - Jayden Gardner	Freshman	Forward	ECU
Dec. 10 - Tyler Harris	Freshman	Guard	Memphis
Dec. 17 - Alexis Yetna	Freshman	Forward	South Florida
Dec. 24 - Alexis Yetna	Freshman	Forward	South Florida
Jan. 7 - Nate Hinton	Freshman	Forward	Houston
Jan. 14 - Jayden Gardner	Freshman	Forward	ECU
Jan. 14 - Alexis Yetna	Freshman	Forward	South Florida
UCF on the Honor Roll			
B.J. Taylor	Senior	Guard	Nov. 12
B.J. Taylor	Senior	Guard	Dec. 3
B.J. Taylor	Senior	Guard	Dec. 10

TRENDS

Win the tip13-3	3
Lose the tip0-0)
Home games9-1	L
Away games1-2	
Neutral site games3-0	
vs. Top 25 teams0-0	
Lead at Halftime	
Trail at Halftime1-1	
Tied at Halftime0-0	
In Overtime0-1	
Lead with 10:00 remaining	
Trail with 10:00 remaining0-1	
Tied with 10:00 remaining	
Lead with 5:00 remaining	
Trail with 5:00 remaining	
Lead with 2:00 remaining	
Trail with 2:00 remaining	
Tied with 2:00 remaining0-1	
Score Fewer than 50 Points0-0	
Score 50-59 Points	
Score 60-69 Points	
Score 70-79 Points	
Score 80-89 Points	
Score 90+ Points2-0	
Opponent Scores Fewer than 50 Points1-0	
Opponent Scores 50-59 Points5-0)
Opponent Scores 60-69 Points4-1	L
Opponent Scores 70-79 Points2-1	L
Opponent Scores 80-89 Points1-1	
Opponent Scores 90+ Points0-0)
Shoot Under 30 Percent0-0)
Shoot 30-39 Percent 0-0	
Shoot 40-49 Percent7-2	
Shoot 50+ Percent6-1	
Opponent Shoots Under 30 Percent1-0	
Opponent Shoots 30-39 Percent9-1	
Opponent Shoots 40-49 Percent2-1	
Opponent Shoots 50+ Percent1-1	
Outrebound Opponent	
Rebounds equal	
Commit fewer turnovers	
Turnovers equal0-0	
Outscore opponents bench6-1	
Games Decided by 1-5 Points	
Games Decided by 6-10 Points2-1	
Games Decided by 11-19 Points6-0	
Games Decided by 20+ Points4-0	
Wearing white10-1	L
Wearing black3-2	
November 6-1	L
December4-1	L
January3-0)
February0-0)
March 0-0	
Monday 0-0	
Tuesday	
Wednesday1-1	
Thursday2-0	
Friday2-0	
Saturday	
Sunday	2

THE LAST TIME

Category	UCF	Opponent
Scored 100	101 vs. Bethune (12/22/15)	100 vs. Tulane (1/14/15)
Scored 110	115 vs. West Florida (11/12/10)	127 vs. Southern (2/24/93)
Scored 120	130 vs. Florida Tech (1/23/80)	127 vs. Southern (2/24/93)
Scored under 40	38 vs. #11 Cincinnati (1/16/18)	37 vs. SMU (2/17/18)
Scored under 50	40 at #6 Cincinnati (2/6/18)	45 vs. Grambling (12/8/18)
Won by 30	30 vs. Memphis (3/10/17)	37 at #6 Cincinnati (2/6/18)
Won by 40	40 vs. Jacksonville (12/17/13)	42 at Coll. of Charles. (2/1/96)
Won by 50	54 vs. West Florida (11/12/10)	50 at North Carolina (12/2/89)
Made 40 FG	40 at Marshall (2/27/10)	41 at Florida State (12/6/14)
Attempted 80 FG	88 at Marshall (2/27/10)	80 vs. Tulane (1/14/15)
Made 12 3-pt FG	12 vs. Georgia Southern (12/11/18)	13 vs. Temple (1/2/19)
Made 15 3-pt FG	15 vs. East Carolina (2/20/08)	16 vs. Tulane (1/14/15)
Attempted 30 3-pt FG	32 at Houston (2/1/17)	31 vs. NKU (11/24/18)
Made 30 FT	30 at Tulane (12/28/16)	43 at Marshall (2/27/10)
Made 35 FT	36 vs. Bethune (12/22/15)	43 at Marshall (2/27/10)
Attempted 40 FT	41 vs. ECU (1/13/19)	67 at Marshall (2/27/10)
•		
Attempted 50 FT	56 vs. FAU (12/15/93)	67 at Marshall (2/27/10)
Had 50 rebounds	51 vs. NKU (11/24/18)	50 vs. Memphis (2/22/15)
Had 60 rebounds	69 vs. West Florida (12/17/93)	61 at Georgia (12/19/95)
Had 25 assists	27 vs. Florida A&M (1/5/13)	28 vs. Louisville (12/31/13)
Had 30 assists	30 vs. Campbell (2/28/04)	43 at Dayton (12/3/88)
Had 15 steals	15 vs. Marshall (2/20/13)	15 at UMass (12/3/16)
Had 20 steals	22 vs. Navy (12/6/03)	22 at Centenary (1/11/93)
Had 10 blocks	10 vs. Rider (11/6/18)	15 vs. St. John's (11/26/17)
Had 14 blocks	14 vs. Temple (3/12/14)	15 vs. St. John's (11/26/17)
Didn't hit a 3-pt FG	0-14 at #6 Cincinnati (2/6/18)	0-23 vs. UAB (1/9/13)
Won an OT game	80-73 vs. Miami Ohio (12/18/16)	64-62 at Missouri (12/2/18)
Lost an OT game	64-62 at Missouri (12/2/18)	80-73 vs. Miami Oh (12/18/16)
Multiple OT game	103-100 vs. Tulane (1/14/15)	100-103 vs. Tulane (1/14/15)
Category	UCF Player	
Scored 30 pts	35, BJ Taylor vs. Georgia Sout	* '. '. '. '
Scored 35 pts	35, BJ Taylor vs. Georgia Sout	
Scored 40 pts	45, Jermaine Taylor vs. Rice (2	
Two players score 20 pts	vs. #11 Wichita State (3/1/18)	
	A.J. Davis (31), B.J. Taylor (23)	
Five players score 10 pts	vs. Temple (1/2/19)	
	BJ Taylor (24), Tacko Fall (16),	Collin Smith (12)
	Terrell Allen (11), Aubrey Dav	vkins (10)
Three reserves score 10 pts	vs. South Carolina State (12/2)	1/17)
	Dayon Griffin (11), Chad Brow	n (10), Chance McSpadden (10)
Made 20 FG	23, Bo Clark vs. Florida Tech (1/17/79)
Attempted 20 FG	21, B.J. Taylor vs. #11 Wichita	State (3/1/18)
Attempted 30 FG	31, Jermaine Taylor vs. ECU (3	/7/09)
Made 5 3-point FG	5, Aubrey Dawkins vs. Illinois	State (12/21/18)
Made 6 3-point FG	6, BJ Taylor vs. Georgia South	ern (12/11/18)
Made 7 3-point FG	11, Matt Williams vs. USF (1/1	7/17)
Made 10 3-point FG	11, Matt Williams vs. USF (1/1	
Attempted 15 3-pt FG	21, Matt Williams vs. USF (1/1	
Attempted 20 3-pt FG	21, Matt Williams vs. USF (1/1	• •
Made 10 FT	10, BJ Taylor vs. ECU (1/13/19	
Made 15 FT	15, Bennie Shaw vs. Medgar E	•
Attempted 15 FT	15, Tacko Fall vs. NKU (11/24)	
Attempted 17 FT	17, Isaiah Sykes at Rutgers (1/	•
Had 15 rebounds	15, A.J. Davis vs. Mercer (11/1	
Had 20 rebounds	20, Paul Reed at Marist (12/22	
Had 10 assists	10, B.J. Taylor vs. Mississippi S	
Had 12 assists	13, Brandon Goodwin at Tular	,
Had 6 blocks	6, Tacko Fall at Missouri (12/2	
Had 8 blocks	8, Tom Herzog vs. Bethune-Co	
Had 7 steals	9, Isaiah Sykes vs. Georgia Sou	
Had a triple-double	Isaiah Sykes vs. East Carolina -	20 pts/16 reb/11 ast (2/9/13)

RECORDS WATCH

 L.	in. 200 attempts) Tacko Fall (2015-present)	.744 (413-555
2.	Willie Edison (1980-82)	.617 (246-399
3.	Tyrone Sparrow (1975-77)	.598 (158-264
1.	Jerry Prather (1974-78)	.584 (757-1,297
5.	Staphon Blair (2012-16)	.583 (215-369
`a:	reer Rebound Average	
	Ed Fluitt (1971-73)	12.0
2.	Ed Smith (1972-74)	9.9
3.	Ruben Cotton (1979-81)	9.6
١	Ken Leeks (1988-92)	8.8
	Jerry Prather (1974-78)	8.3
ò.	Keith Clanton (2009-13)	7.8
<u>'. </u>	Lee Riley (1974-77)	7.
3.	Tacko Fall (2015-present)	7.0
).	Dan Faison (1983-85)	7.5
	Don Mathis (1970-72)	7.!
	reer Blocks	24
١.	Tacko Fall (2015-present)	244
2. 3.	Keith Clanton (2009-13) Ken Leeks (1988-92)	22°
۰. ١.	Paul Reed (2001-02)	12
i.	Issac McKinnon (1979-83)	10
). j.	Staphon Blair (2012-16)	9:
'. '.	John Friday (1984-85, 86-87)	9
<u>. </u>	Josh Bodden (2000-04)	8
).	Anthony Williams (2004-06)	81
.0.		8:
	Chad Brown (2015-present)	8:
`	reer Rebounds	
	Keith Clanton (2009-13)	1,000
2.	Ken Leeks (1988-92)	94:
3.	Jerry Prather (1974-78)	84
i.	Isaiah Sykes (2010-14)	764
j.	Tacko Fall (2015-present)	74
j.	Willy Belotte (1972-76)	698
<i>'</i> .	Paul Reed (1999-02)	68!
3.	A.J. Davis (2015-18)	63:
).	Dan Faison (1982-85)	62
.0.		608
Car	reer Free Throws	
١.	Bo Clark (1975-77, 78-80)	450
2.	Ken Leeks (1988-92)	41
3.	Mike Clark (1969-73)	410
١.	Keith Clanton (2009-13)	399
j	BJ Taylor (2014-present)	37
ò.	Marcus Jordan (2009-12)	350
۲	Isaiah Sykes (2010-14)	33!
3.	A.J. Davis (2015-18)	319
).	Jermaine Taylor (2005-09)	30
.0.	Paul Reed (1999-02)	27
	reer Points	
		2,86
١.	Bo Clark (1975-77, 78-80)	
l. 2.	Mike Clark (1969-73)	
 2. 3.	Mike Clark (1969-73) Jermaine Taylor (2005-09)	1,97
2. 3.	Mike Clark (1969-73) Jermaine Taylor (2005-09) Jerry Prather (1974-78)	1,979 1,778
3. 3. 4.	Mike Clark (1969-73) Jermaine Taylor (2005-09) Jerry Prather (1974-78) Ken Leeks (1988-92)	1,979 1,776 1,76
3. 3. 4. 5.	Mike Clark (1969-73) Jermaine Taylor (2005-09) Jerry Prather (1974-78) Ken Leeks (1988-92) Keith Clanton (2009-13)	1,979 1,779 1,760 1,710
3. 3. 5.	Mike Clark (1969-73) Jermaine Taylor (2005-09) Jerry Prather (1974-78) Ken Leeks (1988-92) Keith Clanton (2009-13) Isaiah Sykes (2010-14)	1,979 1,776 1,760 1,719 1,549
3. 3. 5. 7.	Mike Clark (1969-73) Jermaine Taylor (2005-09) Jerry Prather (1974-78) Ken Leeks (1988-92) Keith Clanton (2009-13) Isaiah Sykes (2010-14) Darryl Davis (1991-95)	1,979 1,778 1,763 1,718 1,549 1,540
3. 3. 5. 7.	Mike Clark (1969-73) Jermaine Taylor (2005-09) Jerry Prather (1974-78) Ken Leeks (1988-92) Keith Clanton (2009-13) Isaiah Sykes (2010-14) Darryl Davis (1991-95) D'Quarius Stewart (1996-00)	1,975 1,776 1,765 1,716 1,545 1,546 1,387
Car L. 2. 3. 1. 5. 7. 10.	Mike Clark (1969-73) Jermaine Taylor (2005-09) Jerry Prather (1974-78) Ken Leeks (1988-92) Keith Clanton (2009-13) Isaiah Sykes (2010-14) Darryl Davis (1991-95) D'Quarius Stewart (1996-00)	2,08 1,97 1,77 1,76 1,76 1,71 1,54 1,54 1,38 1,37

	eer 3-Point Field Goal	
1.	Matt Williams (2012-17)	274
2.	Jermaine Taylor (2005-09)	251
3.	Jason Thornton (1998-02)	220
4.	Mike O'Donnell (2005-08)	195
5.	Isaac Sosa (2008-11)	190
6.	Josh Peppers (2003-07)	180
7.	D'Quarius Stewart (1996-00)	175
	Harry Kennedy (1995-97) Ray Abellard (2001-03)	175
9. 10.	, , , , , , , , , , , , , , , , , , , ,	168 156
10.	BJ Taylor (2014-present)	147
_	by Taylor (2014-present)	147
Car	eer Assists	
1.	Sinua Phillips (1990-94)	531
2.	Cory Perry (1996-00)	512
3.	Al Miller (1999-03)	397
4.	Mike Clark (1969-73)	361
5.	Isaiah Sykes (2010-14)	336
6.	Mike O'Donnell (2005-08)	319
7.	Bo Clark (1975-77, 78-80)	302
	Darryl Davis (1991-95)	302
9.	Daiquan Walker (2012-16)	268
10.		263
	BJ Taylor (2014-present)	261
	gle-Season Field Goal Percentage	
	in. 100 attempts)	767 (70 400)
1.	Tacko Fall (2017-18)	.767 (79-103)
2.	Tacko Fall (2015-16)	.750 (96-128)
3. 4.	Tacko Fall (2016-17) Davin Granberry (1997-98)	. 715 (168-235) .672 (88-131)
5.	Willie Edison (1981-82)	.668 (195-292)
٥.	Willie Edison (1981-82)	.008 (193-292)
Sin	gle-Season Free Throws	
1.	Marcus Jordan (2010-11)	165
2.	Mike Clark (1970-71)	158
3.	Bo Clark (1976-77)	144
4.	Jermaine Taylor (2008-09)	138
5.	Mike Clark (1971-72)	134
6.	Ray Abellard (2002-03)	130
7.	Bo Clark (1979-80)	129
8.	BJ Taylor (2016-17)	126
	Cleveland Jackson (1978-79)	126
10.	Willie Edison (1981-82)	124
	gle-Season Free Throw Attempts	
1	Mike Clark (1970-71)	225
<u>1.</u> 2.	Mike Clark (1970-71) Marcus Jordan (2010-11)	213
1. 2. 3.	Mike Clark (1970-71) Marcus Jordan (2010-11) Isaiah Sykes (2013-14)	213 198
1. 2. 3. 4.	Mike Clark (1970-71) Marcus Jordan (2010-11) Isaiah Sykes (2013-14) Isaiah Sykes (2012-13)	213 198 188
1. 2. 3. 4. 5.	Mike Clark (1970-71) Marcus Jordan (2010-11) Isaiah Sykes (2013-14) Isaiah Sykes (2012-13) Ken Leeks (1991-92)	213 198 188 186
1. 2. 3. 4. 5. 6.	Mike Clark (1970-71) Marcus Jordan (2010-11) Isaiah Sykes (2013-14) Isaiah Sykes (2012-13) Ken Leeks (1991-92) Mike Clark (1971-72)	213 198 188 186 185
1. 2. 3. 4. 5. 6. 7.	Mike Clark (1970-71) Marcus Jordan (2010-11) Isaiah Sykes (2013-14) Isaiah Sykes (2012-13) Ken Leeks (1991-92) Mike Clark (1971-72) Keith Clanton (2012-13)	213 198 188 186 185 177
1. 2. 3. 4. 5. 6. 7. 8.	Mike Clark (1970-71) Marcus Jordan (2010-11) Isaiah Sykes (2013-14) Isaiah Sykes (2012-13) Ken Leeks (1991-92) Mike Clark (1971-72) Keith Clanton (2012-13) Keith Clanton (2010-11)	213 198 188 186 185 177 176
1. 2. 3. 4. 5. 6. 7. 8.	Mike Clark (1970-71) Marcus Jordan (2010-11) Isaiah Sykes (2013-14) Isaiah Sykes (2012-13) Ken Leeks (1991-92) Mike Clark (1971-72) Keith Clanton (2012-13) Keith Clanton (2010-11) BJ Taylor (2016-17)	213 198 188 186 185 177 176
1. 2. 3. 4. 5. 6. 7. 8.	Mike Clark (1970-71) Marcus Jordan (2010-11) Isaiah Sykes (2013-14) Isaiah Sykes (2012-13) Ken Leeks (1991-92) Mike Clark (1971-72) Keith Clanton (2012-13) Keith Clanton (2010-11)	213 198 188 186 185 177 176
1. 2. 3. 4. 5. 6. 7. 8. 9. 10.	Mike Clark (1970-71) Marcus Jordan (2010-11) Isaiah Sykes (2013-14) Isaiah Sykes (2012-13) Ken Leeks (1991-92) Mike Clark (1971-72) Keith Clanton (2012-13) Keith Clanton (2010-11) BJ Taylor (2016-17)	213 198 188 186 185 177 176
1. 2. 3. 4. 5. 6. 7. 8. 9. 10.	Mike Clark (1970-71) Marcus Jordan (2010-11) Isaiah Sykes (2013-14) Isaiah Sykes (2012-13) Ken Leeks (1991-92) Mike Clark (1971-72) Keith Clanton (2012-13) Keith Clanton (2010-11) BJ Taylor (2016-17) Bo Clark (1976-77)	213 198 188 186 185 177 176
1. 2. 3. 4. 5. 6. 7. 8. 9. 10.	Mike Clark (1970-71) Marcus Jordan (2010-11) Isaiah Sykes (2013-14) Isaiah Sykes (2012-13) Ken Leeks (1991-92) Mike Clark (1971-72) Keith Clanton (2012-13) Keith Clanton (2010-11) BJ Taylor (2016-17) Bo Clark (1976-77) gle-Season Rebounds	213 198 188 186 185 177 176 175
1. 2. 3. 4. 5. 6. 7. 8. 9. 10.	Mike Clark (1970-71) Marcus Jordan (2010-11) Isaiah Sykes (2013-14) Isaiah Sykes (2012-13) Ken Leeks (1991-92) Mike Clark (1971-72) Keith Clanton (2012-13) Keith Clanton (2010-11) BJ Taylor (2016-17) Bo Clark (1976-77) gle-Season Rebounds Ed Fluitt (1971-72)	213 198 188 186 185 177 176 175 172
1. 2. 3. 4. 5. 6. 7. 8. 9. 10.	Mike Clark (1970-71) Marcus Jordan (2010-11) Isaiah Sykes (2013-14) Isaiah Sykes (2012-13) Ken Leeks (1991-92) Mike Clark (1971-72) Keith Clanton (2012-13) Keith Clanton (2010-11) BJ Taylor (2016-17) Bo Clark (1976-77) gle-Season Rebounds Ed Fluitt (1971-72) Tacko Fall (2016-17)	213 198 188 186 185 177 176 175 172
1. 2. 3. 4. 5. 6. 7. 8. 9. 10. Sin ₁ 1. 2. 3.	Mike Clark (1970-71) Marcus Jordan (2010-11) Isaiah Sykes (2013-14) Isaiah Sykes (2012-13) Ken Leeks (1991-92) Mike Clark (1971-72) Keith Clanton (2012-13) Keith Clanton (2010-11) BJ Taylor (2016-17) Bo Clark (1976-77) gle-Season Rebounds Ed Fluitt (1971-72) Tacko Fall (2016-17) Ruben Cotton (1979-80)	213 198 188 186 185 177 176 175 172 364 343 320
1. 2. 3. 4. 5. 6. 7. 8. 9. 10. Sin(1. 2. 3. 4. 5. 5. 5. 6. 7. 6. 7. 7. 7. 7. 7. 7. 7. 7. 7. 7. 7. 7. 7.	Mike Clark (1970-71) Marcus Jordan (2010-11) Isaiah Sykes (2013-14) Isaiah Sykes (2012-13) Ken Leeks (1991-92) Mike Clark (1971-72) Keith Clanton (2012-13) Keith Clanton (2010-11) BJ Taylor (2016-17) Bo Clark (1976-77) gle-Season Rebounds Ed Fluitt (1971-72) Tacko Fall (2016-17) Ruben Cotton (1979-80) Dean Rossin (1980-81) Ken Leeks (1990-91)	213 198 188 186 185 177 176 175 172 364 343 320 299
1. 2. 3. 4. 5. 6. 7. 8. 9. 10. Sini 4. 5. Sini 5. Sini 5. Sini 5. Sini 6. 5. Sini 6. 5. Sini 6. Sini 6	Mike Clark (1970-71) Marcus Jordan (2010-11) Isaiah Sykes (2013-14) Isaiah Sykes (2012-13) Ken Leeks (1991-92) Mike Clark (1971-72) Keith Clanton (2012-13) Keith Clanton (2010-11) BJ Taylor (2016-17) BO Clark (1976-77) gle-Season Rebounds Ed Fluitt (1971-72) Tacko Fall (2016-17) Ruben Cotton (1979-80) Dean Rossin (1980-81) Ken Leeks (1990-91) gle-Season Rebound Average	213 198 188 186 185 177 176 175 172 364 343 320 299 268
1. 2. 3. 4. 5. 6. 7. 8. 9. 10. Sing 1. 2. 5. Sing 1. 1.	Mike Clark (1970-71) Marcus Jordan (2010-11) Isaiah Sykes (2013-14) Isaiah Sykes (2012-13) Ken Leeks (1991-92) Mike Clark (1971-72) Keith Clanton (2012-13) Keith Clanton (2010-11) BJ Taylor (2016-17) Bo Clark (1976-77) gle-Season Rebounds Ed Fluitt (1971-72) Tacko Fall (2016-17) Ruben Cotton (1979-80) Dean Rossin (1980-81) Ken Leeks (1990-91) gle-Season Rebound Average Ed Fluitt (1971-72)	213 198 188 186 185 177 176 175 172 364 343 320 299 268
1. 2. 3. 4. 5. 6. 7. 8. 9. 10. Sing 1. 2. 5. Sing 1. 2. 2. 2. 2. 2. 2. 2. 2. 2. 2. 2. 2. 2.	Mike Clark (1970-71) Marcus Jordan (2010-11) Isaiah Sykes (2013-14) Isaiah Sykes (2012-13) Ken Leeks (1991-92) Mike Clark (1971-72) Keith Clanton (2012-13) Keith Clanton (2010-11) BJ Taylor (2016-17) BO Clark (1976-77) gle-Season Rebounds Ed Fluitt (1971-72) Tacko Fall (2016-17) Ruben Cotton (1979-80) Dean Rossin (1980-81) Ken Leeks (1990-91) gle-Season Rebound Average Ed Fluitt (1971-72) Ruben Cotton (1979-80)	213 198 188 186 185 177 176 175 172 364 343 320 299 268
1. 2. 3. 4. 5. 6. 7. 8. 9. 10. Sin 1. 2. 5. Sin 1. 2. 3. 4. 2. 3.	Mike Clark (1970-71) Marcus Jordan (2010-11) Isaiah Sykes (2013-14) Isaiah Sykes (2012-13) Ken Leeks (1991-92) Mike Clark (1971-72) Keith Clanton (2012-13) Keith Clanton (2010-11) BJ Taylor (2016-17) Bo Clark (1976-77) gle-Season Rebounds Ed Fluitt (1971-72) Tacko Fall (2016-17) Ruben Cotton (1979-80) Dean Rossin (1980-81) Ken Leeks (1990-91) gle-Season Rebound Average Ed Fluitt (1971-72) Ruben Cotton (1979-80) Dean Rossin (1980-81)	213 198 188 186 185 177 176 175 172 364 343 320 299 268
1. 2. 3. 4. 5. 6. 7. 8. 9. 10. Sing 1. 2. 5. Sing 1. 2. 2. 2. 2. 2. 2. 2. 2. 2. 2. 2. 2. 2.	Mike Clark (1970-71) Marcus Jordan (2010-11) Isaiah Sykes (2013-14) Isaiah Sykes (2012-13) Ken Leeks (1991-92) Mike Clark (1971-72) Keith Clanton (2012-13) Keith Clanton (2010-11) BJ Taylor (2016-17) Bo Clark (1976-77) gle-Season Rebounds Ed Fluitt (1971-72) Tacko Fall (2016-17) Ruben Cotton (1979-80) Dean Rossin (1980-81) Ken Leeks (1990-91) Gle-Season Rebound Average Ed Fluitt (1971-72) Ruben Cotton (1979-80) Dean Rossin (1980-81) Ken Leeks (1990-91)	213 198 188 186 185 177 176 175 172 364 343 320 299 268
1. 2. 3. 4. 5. 6. 7. 8. 9. 10. Sini 1. 2. 3. 4. 5. Sini 1. 2. 3. 4. 4. 4. 4. 4. 4. 4. 4. 4. 4. 4. 4. 4.	Mike Clark (1970-71) Marcus Jordan (2010-11) Isaiah Sykes (2013-14) Isaiah Sykes (2012-13) Ken Leeks (1991-92) Mike Clark (1971-72) Keith Clanton (2012-13) Keith Clanton (2010-11) BJ Taylor (2016-17) BO Clark (1976-77) gle-Season Rebounds Ed Fluitt (1971-72) Tacko Fall (2016-17) Ruben Cotton (1979-80) Dean Rossin (1980-81) Ken Leeks (1990-91) gle-Season Rebound Average Ed Fluitt (1971-72) Ruben Cotton (1979-80) Dean Rossin (1980-81) Ken Leeks (1990-91) Wil Nix (1978-79)	213 198 188 186 185 177 176 175 172 364 343 320 299 268 14.0 11.0 10.7 9.9 9.9
1. 2. 3. 4. 5. 9. 10. Sini 1. 2. 3. 4. 5. Sini 1. 2. 3. 4. 6. 6.	Mike Clark (1970-71) Marcus Jordan (2010-11) Isaiah Sykes (2013-14) Isaiah Sykes (2012-13) Ken Leeks (1991-92) Mike Clark (1971-72) Keith Clanton (2012-13) Keith Clanton (2010-11) BJ Taylor (2016-17) BO Clark (1976-77) gle-Season Rebounds Ed Fluitt (1971-72) Tacko Fall (2016-17) Ruben Cotton (1979-80) Dean Rossin (1980-81) Ken Leeks (1990-91) gle-Season Rebound Average Ed Fluitt (1971-72) Ruben Cotton (1979-80) Dean Rossin (1980-81) Ken Leeks (1990-91) Wil Nix (1978-79) Tacko Fall (2016-17)	213 198 188 186 185 177 176 175 172 364 343 320 299 268 14.0 11.0 10.7 9.9 9.9
1. 2. 3. 4. 5. 6. 7. 8. 9. 10. Sini 1. 2. 3. 4. 5. 6. 7. 6. 7. 6. 7. 7. 6. 7.	Mike Clark (1970-71) Marcus Jordan (2010-11) Isaiah Sykes (2013-14) Isaiah Sykes (2013-14) Ken Leeks (1991-92) Mike Clark (1971-72) Keith Clanton (2012-13) Keith Clanton (2010-11) BJ Taylor (2016-17) Bo Clark (1976-77) gle-Season Rebounds Ed Fluitt (1971-72) Tacko Fall (2016-17) Ruben Cotton (1979-80) Dean Rossin (1980-81) Ken Leeks (1990-91) gle-Season Rebound Average Ed Fluitt (1971-72) Ruben Cotton (1979-80) Dean Rossin (1980-81) Ken Leeks (1990-91) Wil Nix (1978-79) Tacko Fall (2016-17) Ed Smith (1973-74)	213 198 188 186 185 177 176 175 172 364 343 320 299 268 14.0 11.0 10.7 9.9 9.9 9.5 9.3
1. 2. 3. 4. 5. 6. 7. 8. 9. 10. Sini 1. 2. 3. 4. 5. 6. 7. 8. 4. 5. 6. 7. 8. 8. 9. 10. Sini 1. 2. 3. 4. 7. 8. 8. 10. 10. 10. 10. 10. 10. 10. 10. 10. 10	Mike Clark (1970-71) Marcus Jordan (2010-11) Isaiah Sykes (2013-14) Isaiah Sykes (2012-13) Ken Leeks (1991-92) Mike Clark (1971-72) Keith Clanton (2012-13) Keith Clanton (2010-11) BJ Taylor (2016-17) Bo Clark (1976-77) gle-Season Rebounds Ed Fluitt (1971-72) Tacko Fall (2016-17) Ruben Cotton (1979-80) Dean Rossin (1980-81) Ken Leeks (1990-91) gle-Season Rebound Average Ed Fluitt (1971-72) Ruben Cotton (1979-80) Dean Rossin (1980-81) Ken Leeks (1990-91) Wil Nix (1978-79) Tacko Fall (2016-17) Ed Smith (1973-74) Ken Leeks (1989-90)	213 198 188 186 185 177 176 175 172 364 343 320 299 268 14.0 11.0 10.7 9.9 9.9 9.5 9.3
1. 2. 3. 4. 5. 6. 7. 8. 9. 10. Sini 1. 2. 3. 4. 5. 6. 7. 6. 7. 6. 7. 7. 6. 7.	Mike Clark (1970-71) Marcus Jordan (2010-11) Isaiah Sykes (2013-14) Isaiah Sykes (2013-14) Ken Leeks (1991-92) Mike Clark (1971-72) Keith Clanton (2012-13) Keith Clanton (2010-11) BJ Taylor (2016-17) Bo Clark (1976-77) gle-Season Rebounds Ed Fluitt (1971-72) Tacko Fall (2016-17) Ruben Cotton (1979-80) Dean Rossin (1980-81) Ken Leeks (1990-91) gle-Season Rebound Average Ed Fluitt (1971-72) Ruben Cotton (1979-80) Dean Rossin (1980-81) Ken Leeks (1990-91) Wil Nix (1978-79) Tacko Fall (2016-17) Ed Smith (1973-74)	213 198 188 186 185 177 176 175 172 364 343 320 299 268 14.0 11.0 10.7 9.9 9.9 9.5 9.3

Single-Season Blocks						
1.	Tacko Fall (2016-17)	94				
2.	John Friday (1986-87)	74				
3.	Tacko Fall (2015-16)	70				
4.	Keith Clanton (2012-13)	63				
5.	Keith Clanton (2010-11)	60				

Single-Game Field Goal Percentage

	in. 10 attempts)	reiteiltage					
1.	Tacko Fall	1.000 (10-10)					
		vs. Villanova (11/20/16)					
	Eddie Rhodes	1.000 (10-10)					
		vs. Florida International (12/4/80)					
	Jerry Prather	1.000 (10-10)					
		vs. Dickinson (1/10/76)					
4.	Keith Clanton	.933 (14-15)					
		vs. Bethune-Cookman (12/12/12)					
5.	Tacko Fall	.917 (11-12)					
_		vs. Miami-Ohio (12/18/16)					
6.	Tacko Fall	.917 (11-12)					
_		at Stetson (12/2/15)					
7.	Tacko Fall	.909 (10-11)					
		vs. Bethune-Cookman (12/21/16)					
	Pat Crocklin	.909 (10-11)					
		vs. Mercer (2/22/86)					
9.	A.J. Davis	.900 (9-10)					
		at Memphis (2/11/18)					
	Keith Clanton	.900 (9-10)					
		vs. Alabama State (11/13/12)					
	Josh Peppers	.900 (9-10)					
_		at East Carolina (2/7/07)					
	Anthony Williams	.900 (9-10)					

Single-Game Free Throws

Ken Leeks

1.	Bennie Shaw vs. Medger Evers (12/18/75)	15
2.	Jermaine Taylor vs. Sam Houston St. (1/3/09)	14
	Stacey Castle vs. Georgia State (1/20/96)	14
	Victor Saxton vs. Mercer (2/15/93)	14
	Mike Clark vs. Greensboro (12/19/70)	14
6.	BJ Taylor at Memphis (1/17/15)	13
6.	. , , ,	
6.	BJ Taylor at Memphis (1/17/15)	13
6.	BJ Taylor at Memphis (1/17/15) Lavell Payne at Houston (1/24/07)	13

vs. Campbell (12/16/04)

vs. UW-Milwaukee (12/15/90)

.900 (9-10)

Single-Game Blocks

1.	Tom Herzog vs. Bethune-Cookman (12/11/10)	8
	Keith Clanton vs. SE Louisiana (12/4/10)	8
	Tony Davis at USF (12/1/07)	8
4.	Staphon Blair vs. USC Upstate (11/23/14)	7
	Keith Clanton vs. Southern Miss (2/6/13)	7
	John Friday vs. Delaware State (1/10/87)	7
	John Friday vs. Western Illinois (1/5/87)	7
8.	Tacko Fall at Missouri (12/2/18)	_
٥.	Tacko Fall at Wilssoutt (12/2/10)	6
0.	Tacko Fall vs. TCU (3/28/17)	6
<u>. </u>		_
<u>. </u>	Tacko Fall vs. TCU (3/28/17)	6
<u>. </u>	Tacko Fall vs. TCU (3/28/17) Tacko Fall vs. Florida Atlantic (12/12/15)	6
	Tacko Fall vs. TCU (3/28/17) Tacko Fall vs. Florida Atlantic (12/12/15) Keith Clanton vs. Saint Thomas (11/12/11)	6 6
	Tacko Fall vs. TCU (3/28/17) Tacko Fall vs. Florida Atlantic (12/12/15) Keith Clanton vs. Saint Thomas (11/12/11) Anthony Williams vs. South Dakota St. (2/21/05)	6 6 6

NATIONAL POLLS

Associated Press Poll

USA Today Coaches Poll

WEEK-BY-WEEK

Rk	Team	Record	Points
1	Duke (36)	14-1	1,558
2	Michigan (9)	17-0	1,497
3	Tennessee (13)	14-1	1,482
4	Virginia (6)	15-0	1,473
5	Gonzaga	16-2	1,315
6	Michigan State	15-2	1,292
7	Kansas	14-2	1,188
8	Texas Tech	15-1	1,157
9	Virginia Tech	14-1	1,091
10	Nevada	16-1	1,015
11	Florida State	13-3	918
12	Kentucky	12-3	790
13	North Carolina	12-4	678
14	Auburn	12-3	669
15	Marquette	14-3	668
16	Buffalo	15-1	625
17	North Carolina State	14-2	586
18	Mississippi	13-2	501
19	Maryland	14-3	412
20	Oklahoma	13-3	394
21	Houston	16-1	387
22	Villanova	13-4	300
23	lowa	14-3	172
24	Mississippi State	12-3	154
25	Indiana	12-4	116

Rk	Team	Rec.	Pts	1st	Pr	Ch	Hi/Lo
1	Virginia	15-0	770	13	1	_	1/5
2	Duke	14-1	754	6	2	_	1/3
3	Tennessee	14-1	745	7	3	_	3/7
4	Michigan	17-0	738	6	4	_	4/18
5	Gonzaga	16-2	644	0	6	1	1/9
6	Michigan State	15-2	641	0	5	-1	5/11
7	Virginia Tech	14-1	577	0	7	_	7/17
8	Kansas	14-2	572	0	9	1	1/9
9	Texas Tech	15-1	564	0	8	-1	8/NR
10	Nevada	16-1	512	0	11	1	5/11
11	Florida State	13-3	383	0	13	2	9/15
12	Auburn	12-3	381	0	10	-2	7/13
13	Marquette	14-3	331	0	19	6	13/NR
14	Kentucky	12-3	323	0	18	4	2/18
15	North Carolina	12-4	310	0	12	-3	6/15
16	NC State	14-2	307	0	16	_	16/NR
17	Buffalo	15-1	288	0	20	3	15/NR
17	Houston	16-1	288	0	15	-2	15/NR
19	Oklahoma	13-3	216	0	22	3	19/NR
20	Mississippi	13-2	192	0	NR	_	20/20
21	Villanova	13-4	146	0	NR	6	8/NR
22	Maryland	14-3	140	0	NR	_	22/NR
23	Mississippi State	12-3	118	0	14	-9	14/25
24	Iowa	14-3	108	0	25	1	15/25
25	Indiana	12-4	75	0	24	-1	22/NR

Week	AP	Coaches	NET
Preseason	RV (15)	RV (5)	
Week 2		RV (5)	
Week 3		RV (2)	
Week 4	RV (3)	RV (9)	49
Week 5		RV (5)	71
Week 6		RV (7)	61
Week 7		RV (7)	56
Week 8		RV (8)	46
Week 9		RV (9)	34
Week 10	RV (6)	RV (14)	31
Week 11	RV (17)	RV (26)	33
Week 12			
Week 13			
Week 14			
Week 15			
Week 16			
Week 17			
Week 18			

Others receiving votes: Louisville 112, Nebraska 36, Ohio St. 34, Wisconsin 31, Iowa St. 20, UCF 17, Purdue 16, Kansas St 14, St. John's 12, TCU 12, Murray St. 9, Washington 8, Arizona 8, LSU 7, Seton Hall 6, South Carolina 6, Temple 5, Minnesota 3, Wofford 2, Cincinnati 2, Florida 1, Hofstra 1.

Others receiving votes: Ohio State 74; Iowa State 38; Louisville 27; UCF 26; Texas Christian 24; Nebraska 21; St. John's 18; Kansas State 14; Arizona 6; Minnesota 5; Furman 5; North Texas 4; Arizona State 4; Purdue 3; Wisconsin 3; Washington 3; Louisiana State 2.

MISCELLANEOUS STATS

-			Point	s in Pa	int	Pts C	off TOs		2nd (Chance	e Pts	Fast I	Break I	Pts
Date	Орр.	W/L	UCF	Орр	Diff	UCF	Орр	Diff	UCF	Орр	Diff	UCF	Орр	Diff
N6	Rider	W	42	30	+12	21	12	+9	9	22	-13	17	6	+11
N11	FAU	L	40	24	+16	17	13	+4	15	12	+3	11	12	-1
N15	vs. Fullerton	W	34	28	+6	15	11	+4	19	8	+11	8	13	-5
N16	vs. Saint Joe's	W	38	18	+20	19	11	+8	14	6	+8	14	12	+2
N18	vs. WKU	W	30	24	+6	23	12	+11	11	10	+1	11	14	-3
N24	NKU	W	30	18	+12	2	3	-1	14	5	+9	8	1	+7
N29	Alabama	W	28	34	-6	8	8		7	18	-11	13	6	+7
D2	at Missouri	L	18	20	-2	9	22	-13	7	16	-9	4	0	+4
D8	Grambling	W	20	24	-4	10	11	-1	13	14	-1	11	4	+7
D11	Ga. Southern	W	32	48	-16	8	18	-10	13	7	+6	7	20	-13
D16	Stetson	W	36	28	+8	15	8	+7	15	12	+3	26	10	+16
D21	Illinois State	W	38	18	+20	22	8	+14	14	7	+7	9	14	-5
J2	Temple	W	44	16	+28	19	9	+10	12	13	-1	14	15	-1
J5	at UConn	W	22	18	+4	20	19	+1	0	6	-6	14	7	+7
J13	ECU	W	24	22	+2	12	12		17	9	+8	24	12	+12
J16	at Wichita State	L	18	18		12	7	+5	9	8	+1	5	4	+1
J19	Tulsa													
J23	at Tulane													
J27	at Memphis													
J31	UConn													
F7	Houston													
F10	at SMU													
F13	S. Florida													
F16	Memphis													
F21	at Cincinnati													
F24	SMU													
F27	at S. Florida													
M2	at Houston													
M7	Cincinnati													
M9	at Temple													

DUNK COUNTER

Player	Dunks	
Terrell Allen		
Frank Bertz	2	
Chad Brown	14	
Aubrey Dawkins	10	
Ceasar DeJesus		
Myles Douglas		
Tacko Fall	42	
Dre Fuller Jr.		
Dayon Griffin	1	
Chance McSpadden		
Collin Smith	2	
BJ Taylor		

JOHNNY DAWKINS ====

head coach | third season



Johnny Dawkins was named UCF's seventh head men's basketball coach on Mar. 23, 2016 and has had immediate success in his first two seasons with the Knights.

Dawkins took over a 12-18 squad that hadn't finished above .500 since 2012-13 and led the Knights to a 24-12 record in his first season at the helm, the sixth best turnaround in the nation. With just seven scholarship players due to transfers and injuries, the Knights earned the fourth seed – their highest ever – in the American Athletic Conference Tournament, eventually falling to league champion

SMU in the semifinals.

A season full of firsts, UCF hosted its first NIT game in 2016-17, defeating Colorado for the program's first ever win in an NIT or NCAA Tournament game. The Knights went on to defeat top seeded Illinois State on the road, before coming home to the first ever sell-out crowd at CFE Arena and winning 68-58 over Illinois to earn a spot in the NIT Final Four.

Under Dawkins' leadership, UCF led all of NCAA Division I in defensive field goal percentage in 2016-17, holding opponents to just 36.5 percent from the floor. The Knights were also sixth in the nation, allowing only 61.2 points per game, and gave up 45 or less points in four games over the course of the year.

Dawkins was named a finalist for both the Jim Phelan and Ben Jobe National Coach of the Year awards his first season at UCF, but he also guided a number of his players to accomplishments along the way.

2016-17 Individual Honors

- Tacko Fall was named The American Defensive Player of the Year, Lefty
 Driesell Defensive All-America, and finalist for Kareem Abdul-Jabbar Award
- B.J. Taylor earned Second Team All-Conference honors from The American after leading UCF with 17.4 points per game
- Matt Williams set new UCF records for three-pointers in a career, in a season and in a game, before signing a professional contract with the Miami Heat

In year two at the helm, Dawkins had to deal with significant injuries to his three best players. His son, Aubrey Dawkins, missed the entire season with a shoulder injury, B.J. Taylor missed the first half of the season, and Tacko Fall missed the second half of the year. Taylor and Fall only played one game together.

Through the injuries, Dawkins led the Knights to a 19-13 record, second only to his first season record in the last five years of UCF Basketball.

The team also had a number of firsts in year two under Dawkins.

Firsts in 2017-18

- First win over UConn at home and first since joining The American
- First win over SMU since joining The American
- First win over Memphis on the road
- First win over a ranked opponent in a true road game, defeating No. 24 Alabama

And the defense was as good as ever in Dawkins' second year coaching the Black and Gold.

Defensive Accomplishments in 2017-18

- Held three opponents under 40 points

 Before the season, UCF had only held two opponents to less than 40 points in 33-year Division I history
- Set new school record, holding SMU to 37 points
- Ranked third in the nation, holding opponents to 61.7 points per game
- Ranked 10th in the nation, holding opponents to 40.1 percent from the field

COACHING EXPERIENCE

2016-present	UCF	Head Coach
2008-16	Stanford	Head Coach
2000-08	Duke	Associate Head Coach
2006-08	USA Basketball	Player Personnel
1998-99	Duke	Assistant Coach
1770-77	DORC	Assistant Coaci

NBA EXPERIENCE

1994-95	Detroit Pistons
1989-94	Philadelphia 76ers
1986-89	San Antonio Spurs
1986	Drafted, Spurs - 10th Overall

In two years, Johnny Dawkins has led UCF to new heights on the basketball court, but he has done an even better job with his players in the classroom. With Dawkins at the helm, the Knights men's basketball program recorded an average semester team GPA over 3.0 for the first time in recorded history. They then did it again, setting a new program record with an average semester GPA of 3.03 this spring.

STANFORD STINT

Stanford put together four 20-win seasons in Dawkins' tenure as head coach. He is only the second coach in Stanford history with at least four 20-win seasons. Stanford's success on the court came against some of the toughest schedules in the nation. During the 2015-16 season, the Cardinal faced the sixth-most difficult slate in the country. A nation-leading 17 of Stanford's 30 games came against RPI Top 50 squads. Stanford's strength of schedule was rated in the top 50 each of the past four seasons, including two in the top 20, with an average rank of 27.75.

The Cardinal basketball program also excelled in the classroom during Dawkins' tenure, earning at least three Pac-12 All-Academic selections for five consecutive seasons and producing back-to-back Pac-12 Scholar-Athlete of the Year recipients (2014, 2015). Stanford also received annual national academic recognition, with three players earning National Association of Basketball Coaches (NABC) Honors Court status in 2015. The Cardinal was one of 20 NCAA Division I teams to earn an NABC Team Academic Excellence Award last season.

In 2012, Dawkins mentored Chasson Randle to become the consummate student-athlete. Randle finished that season as Stanford's all-time leading scorer and earned the program's first Academic All-America First Team selection since 2006. Under Dawkins, Stanford recorded back-to-back perfect Academic Progress Rate scores of 1000 in both the 2012-13 and 2013-14 reports, the two most recent to be released by the NCAA.

Player development was also markedly improved at Stanford under Dawkins' tutelage. Four Cardinal players were selected in the NBA Draft following their collegiate careers.

LEARNING FROM A LEGEND

The Washington, D.C. native coached for 10 years under the legendary Mike Krzyzewski at Duke. During Dawkins' decade as a coach at Duke, the Blue Devils won a national championship (2001), tallied six ACC regular season championships, recorded seven ACC Tournament titles and posted a 330-60 record. In four consecutive seasons from 1999-2002, Duke finished the regular season ranked No. 1 in both national polls, a first in college basketball history. Duke reached a No. 1 national ranking in seven of the 10 seasons with Dawkins on the coaching staff.

While at Duke, he also served as the Player Personnel Director for the USA Basketball Senior National Team from 2006-08.



DECORATED DUKIE

Following a prolific high school career at Mackin Catholic in Washington, D.C., Dawkins made his way to Duke, where he would become one of the most decorated players to step foot in Durham, North Carolina.

He played for the Blue Devils from 1983-86, earning Consensus All-America honors twice (1985, 1986). Dawkins was also voted as the 1986 Naismith National Player of the Year and named a Freshman All-American in 1983. During his collegiate career, he helped lead Duke to three NCAA Tournament berths, including an NCAA National Championship Game appearance in 1986. He was listed as an All-ACC honoree in all four seasons as a Blue Devil.

Dawkins finished his career as the school's all-time leading scorer and held that honor until 2006 when J.J. Redick surpassed his mark of 2,556 points. He recorded double-figure point totals in 129-of-133 collegiate games. Dawkins led the Blue Devils in scoring all four years, recording the fourth-highest season point total in school history with 809 in 1986. Dawkins remains Duke's career record-holder in field goals (1,026) and field goals attempted (2,019) while also owning the school's best single-season mark for field goals (331) during the 1986 campaign.

Dawkins was inducted into the Duke Sports Hall of Fame in September 1996. His jersey number 24 was retired by the school.

PROFESSIONAL EXPERIENCE

A 1986 first-round draft pick (10th overall) by San Antonio, Dawkins saw action in nine NBA seasons with the Spurs, Philadelphia 76ers and Detroit Pistons. He averaged 11.1 points and 5.5 assists over 541 career NBA games.

GIVING BACK TO THE GAME

Dawkins has served as a member of the National Association of Basketball Coaches Board of Directors since 2012. He also currently serves on the NCAA Division I Men's Basketball Ethics Coalition, an independent committee of current and former coaches, charged with promoting ethical conduct through leadership, education and mentoring opportunities, while identifying key issues challenging the coaching community.

COACHING RECORD

Year	School	Record	Pct
2008-09	Stanford	20-14	.588
2009-10	Stanford	14-18	.438
2010-11	Stanford	15-16	.484
2011-12	Stanford	26-11	.703
2012-13	Stanford	19-15	.559
2013-14	Stanford	23-13	.639
2014-15	Stanford	24-13	.649
2015-16	Stanford	15-15	.500
2016-17	UCF	24-12	.667
2017-18	UCF	19-13	.594
2018-19	UCF	13-3	.813
Total	11th Season	212-143	.597

COACHING HIGHLIGHTS

2008-09	CBI Semifinals
2011-12	NIT Champions
2012-13	NIT Second Round
2013-14	NCAA Sweet 16
2014-15	NIT Champions
2015-16	NIT Semifinals
	Finalist for Jim Phelan National Coach of the Year
	Finalist for Ben Jobe National Coach of the Year

COLLEGIATE CAREER

1982-86	Duke University
1985-86	Naismith National Player of the Year
	Consensus First Team All-America
	First Team All-ACC
	NCAA East Regional MVP
	ACC Tournament MVP
	Duke Team MVP
	Duke Co-Captain
1984-85	Consensus First Team All-America
	First Team All-ACC
	Duke Team MVP
1983-84	Second Team All-ACC
	Duke Team MVP
1982-83	Freshman All-America
	Second Team All-ACC
	Duke Team MVP

THE DAWKINS FILE

Hometown	Washington, D.C.
High School	Mackin Catholic
College	Duke, 1986

BJTAYLOR

6-2 | 195 | r-senior | quard orlando, fla. | boone hs



2018-19 HIGHS

Points	35	Ga. Southern (12/11/18)
Rebounds	5	2x, last Grambling (12/8/18)
Assists	6	ECŪ (1/13/19)
Steals	3	ECU (1/13/19)
Blocks		
FG made	10	Ga. Southern (12/11/18)
FG attempts	17	Ga. Southern (12/11/18)
3FG made	6	Ga. Southern (12/11/18)
3FG attempts	9	Ga. Southern (12/11/18)
FT made	10	3x, last ECU (1/13/19)
FT attempts	14	Rider (11/6/18)

CAREER HIGHS

Points	35	Ga. Southern (12/11/18)
Rebounds	9	Stetson (11/16/14)
Assists	10	vs. Miss State (11/17/16)
Steals	4	Seattle (11/26/16)
Blocks	1	3x, last USF (1/17/17)
FG made	11	Tulane (1/14/15)
FG attempts	21	#11 Wichita St. (3/1/18)
3FG made	6	2x, last Ga. Southern (12/11/18)
3FG attempts	10	Memphis (2/22/15)
FT made	13	at Memphis (1/17/15)
FT attempts	15	at Memphis (1/17/15)

MISCELLANEOUS GAME STATS

Led team in scoring	41
Led team in rebounds	1
Led team in assists	40
Double Figure Points	71
Double Figure Rebounds	
Double-Doubles	1
20-Point Games	26
30-Point Games	2
3+ Three Pointers	22
5+ Assists	19
3+ Steals	4
3+ Blocks	

KNIGHT NOTES

2018-19

- Named to The American Weekly Honor Roll three times
- 11th all-time in program history with 1,367 career points
- With 372 career free throws made, he's now fifth in UCF history
- Has led UCF in scoring in 41 of 87 games played in career
- Scored in double figures in 15 out of 16 games, including each of the last 12 contests
- Ranks seventh in The American with 17.2 points per game
- Also ranks in the top 15 in the league in free throw percentage (75.7), three-point percentage (38.0) and three-pointers made per game (1.9)
- Nationally, ranks eighth with 136 free throw attempts and 13th with 103 free throws made
- Temple 1/2: Led Knights with 24 points in conference opener
- Ga. Southern 12/11: Scored a career-high 35 points on six three-pointers
- Grambling 12/8: Led UCF with 21 points on three three-pointers
- Alabama 11/29: Led the Knights with 24 points on 3-of-5 from three and 9-of-11 from the line
- FAU 11/11: Scored 29 points on 9-of-14 from the field
- Rider 11/6: Led the Knights with 22 points and four assists
- Named Preseason Player of the Year in The American
- Also named Preseason First Team All-Conference by the league's coaches
- Additionally, named Preseason First Team All-Conference by FanRag Sports, NCAA.com, Blue Ribbon Yearbook, NBC Sports
- NCAA.com named Taylor the #5 best senior heading into 2018-19 season

2017-18

- Became the 19th member of UCF's 1,000-Point Club, the third fastest to 1,000 points in UCF's Division I era.
- Injured during first game of the season and missed 16 straight games with foot injury.
- Had seven 20-point performances in final 14 games of the season.
- Led UCF with 15.9 points per game and would have ranked fifth in The American if qualified due to games played.
- One of three Knights in the last 20 years to score 15+ ppg in back-to-back seasons.
- Also led the Knights with 3.2 assists per game.
- Knocked down 26 threes, shooting a team and career high 38.8 percent from long distance.

GAME-BY-GAME

				Total		3-Point	ers	Free thr	OWS	1	Rebou	nds							
Opponent	Date	gs	m in	fg-fga	pct	3fg-fga	pct	ft-fta	pct	off	def	tot	avg	pf	а	t/o	blk	stl	pts avg
RIDER	11/06/	*	33	5-13	.38	2-4	.50	10-14	.71	1	1	2	2.0	1	4	2	0	1	22 22.0
FLA. ATLANTIC	11/11/	*	36	9-14	.64	1-3	.33	10-12	.83	- 1	1	2	2.0	2	0	0	0	1	29 25.5
vs Cal St. Fullerton	11/15/	*	31	4-12	.33	2-3	.66	4-4	1.00	0	2	2	2.0	2	2	1	0	1	14 21.7
vs Saint Joseph's	11/16/	*	33	2-7	.28	1-4	.25	0-0	.00	0	2	2	2.0	3	2	2	0	0	5 17.5
vs Western Ky.	11/18/	*	37	3-11	.27	2-4	.50	5-7	.71	- 1	0	1	1.8	0	4	2	0	1	13 16.6
NORTHERN KY.	11/24/	*	34	1-8	.12	1-4	.25	7-11	.63	0	5	5	2.3	1	3	1	0	1	10 15.5
ALABAMA	11/29/	*	37	6-11	.54	3-5	.60	9-11	.81	0	0	0	2.0	2	2	3	0	1	24 16.7
at Mizzou	12/02/	*	32	2-10	.20	1-7	.14	7-7	1.00	0	2	2	2.0	4	4	3	0	0	12 16.1
GRAMBLING	12/08/	*	35	5-13	.38	3-7	.42	8-9	.88	2	3	5	2.3	0	0	2	0	1	21 16.7
GA. SOUTHERN	12/11/	*	38	10-17	.58	6-9	.66	9-11	.81	- 1	3	4	2.5	0	5	1	0	1	35 18.5
STETSON	12/16/	*	26	3-8	.37	1-5	.20	3-3	1.00	0	2	2	2.5	1	2	0	0	1	10 17.7
ILLINOIS ST.	12/21/	*	32	6-13	.46	1-6	.16	2-2	1.00	0	3	3	2.5	0	5	0	0	2	15 17.5
TEMPLE	01/02/	*	36	7-12	.58	3-7	.42	7-12	.58	0	1	1	2.4	2	2	3	0	0	24 18.0
at UConn	01/05/	*	38	2-7	.28	1-2	.50	7-12	.58	0	2	2	2.4	1	3	5	0	1	12 17.6
EAST CAROLINA	01/13/	*	33	2-12	.16	0-6	.00	10-12	.83	1	1	2	2.3	4	6	2	0	3	14 17.3
at Wichita St.	01/16/	*	33	4-10	.40	2-3	.66	5-9	.55	0	0	0	2.2	3	2	3	0	0	15 17.2
Totals		16	544	71-178	.39	30-79	.38	103-136	.75	7	28	35	2.2	26	46	30	0	15	275 17.2

Games played: 16 Minutes/game: 34.0 Points/game: 17.2 FG Pct: 39.9 3FG Pct: 38.0 FT Pct: 75.7

Rebounds/game: 2.2 Assists/game: 2.9 Turnovers/game: 1.9 Assist/turnover ratio: 1.5 Steals/game: 0.9

TERRELLALLEN

6-3 | 185 | r-junior | guard upper marlboro, md. | dematha catholic



2018-19 HIGHS

Points	22	vs. Saint Joe's (11/16/18)
Rebounds	8	ECU (1/13/19)
Assists	7	2x, last Temple (1/2/19)
Steals	4	2x, last ECU (1/13/19)
Blocks		
FG made	8	vs. Saint Joe's (11/16/18)
FG attempts	11	vs. Saint Joe's (11/16/18)
3FG made	4	vs. Saint Joe's (11/16/18)
3FG attempts	5	2x, last Ga. Southern (12/11/18)
FT made	6	at UConn (1/5/19)
FT attempts	6	3x, last ECU (1/13/19)

CAREER HIGHS

Points	22	vs. Saint Joe's (11/16/18)
Rebounds	8	2x, last ECU (1/13/19)
Assists	9	at Stetson (12/19/17)
Steals	5	2x, last vs. ECU (3/8/18)
Blocks	1	4x, last vs. Hofstra (3/5/16)
FG made	8	2x, last vs. Saint Joe's (11/16/18)
FG attempts	13	3x, last at JMU (1/21/16)
3FG made	4	vs. Saint Joe's (11/16/18)
3FG attempts	5	4x, last vs. Saint Joe's (11/16/18)
FT made	10	Delaware (2/25/16)
FT attempts	15	High Point (11/18/15)

MISCELLANEOUS GAME STATS

Led team in scoring	9
Led team in rebounds	3
Led team in assists	43
Double Figure Points	22
Double Figure Rebounds	
Double-Doubles	
20-Point Games	2
30-Point Games	
3+ Three Pointers	1
5+ Assists	20
3+ Steals	18
3+ Blocks	

KNIGHT NOTES

2018-19

- Ranks fourth in the league and 20th in the nation with a 3.17 assist-to-turnover ratio
- Has had at least four assists in 13 out of 16 games, ranking fourth in The American with 4.6 apg
- Has made 17-of-33 attempts from three-point range (52%)
- ECU 1/13: Tied a career-high with eight rebounds to go with nine points and three assists
- Temple 1/2: Scored 11 points and tied a season high with seven assists
- Ga. Southern 12/11: Scored 12 points and had six assists
- WKU 11/18: Had eight points with seven assists and just one turnover
- Saint Joe's 11/16: Led UCF with career-high 22 points on career-high four three-pointers
- FAU 11/11: Had eight points with five assists and just one turnover
- Rider 11/6: Scored 13 points, had five rebounds and dished out four assists with just one turnover
- Played in all 32 games, starting 22 in first season on the court with the Knights.
- Led the Knights with 88 assists and 43 steals.
- Finished 10th in the The American with 1.3 steals per game.
- Recorded multiple assists in 23 of 32 games.
- Averaged 5.5 points and 3.0 rebounds in 30.0 minutes per game.
- Named to American Athletic Conference Honor Roll once.

GAME-BY-GAME

				Tota	al I	3-Poin	ters	Free th	rows	F	Rebou	nds	- 1							
Opponent	Date	gs	min	fg-fga	pct	3fg-fga	pct	ft-fta	pct	off	def	tot	avg	pf	а	t/o	blk	stl	pts	avg
RIDER	11/06/	*	30	4-6	.66	1-2	.50	4-5	.80	1	4	5	5.0	2	4	1	0	0	13	13.0
FLA. ATLANTIC	11/11/	*	28	3-7	.42	2-4	.50	0-0	.00	0	2	2	3.5	2	5	1	0	0	8	10.5
vs Cal St. Fullerton	11/15/	*	33	3-7	.42	1-2	.50	0-0	.00	0	3	3	3.3	1	4	0	0	2	7	9.3
vs Saint Joseph's	11/16/	*	38	8-11	.72	4-5	.80	2-2	1.00	0	3	3	3.3	3	6	1	0	3	22	12.5
vs Western Ky.	11/18/	*	35	2-5	.40	0-0	.00	4-6	.66	0	2	2	3.0	2	7	1	0	4	8	11.6
NORTHERN KY.	11/24/	*	26	2-6	.33	0-0	.00	1-4	.25	1	3	4	3.2	4	5	0	0	0	5	10.5
ALABAMA	11/29/	*	34	2-4	.50	0-0	.00	1-2	.50	0	4	4	3.3	4	4	2	0	0	5	9.7
at Mizzou	12/02/	*	38	2-5	.40	1-3	.33	1-2	.50	1	2	3	3.3	3	4	1	0	1	6	9.3
GRAMBLING	12/08/	*	29	1-1	1.00	1-1	1.00	0-0	.00	0	3	3	3.2	1	4	1	0	2	3	8.6
GA. SOUTHERN	12/11/	*	33	5-9	.55	2-5	.40	0-0	.00	0	2	2	3.1	2	6	2	0	0	12	8.9
STETSON	12/16/	*	25	3-6	.50	2-3	.66	0-1	.00	0	5	5	3.3	0	5	3	0	0	8	8.8
ILLINOIS ST.	12/21/	*	23	1-6	.16	0-2	.00	2-2	1.00	0	4	4	3.3	4	2	1	0	1	4	8.4
TEMPLE	01/02/	*	34	3-4	.75	1-1	1.00	4-5	.80	1	4	5	3.5	0	7	4	0	1	11	8.6
at UConn	01/05/	*	30	1-5	.20	0-2	.00	6-6	1.00	0	3	3	3.4	1	4	1	0	3	8	8.6
EAST CAROLINA	01/13/	*	30	3-5	.60	1-2	.50	2-6	.33	0	8	8	3.7	2	3	3	0	4	9	8.6
at Wichita St.	01/16/	*	35	1-4	.25	1-1	1.00	0-0	.00	0	2	2	3.6	3	3	1	0	0	3	8.3
Totals		16	501	44-91	.48	17-33	.51	27-41	.65	4	54	58	3.6	34	73	23	0	21	132	8.3

Games played: 16 Minutes/game: 31.3 Points/game: 8.3 FG Pct: 48.4 3FG Pct: 51.5 FT Pct: 65.9

Rebounds/game: 3.6 Assists/game: 4.6 Turnovers/game: 1.4 Assist/turnover ratio: 3.2 Steals/game: 1.3

CEASAR**DEJESUS**

6-2 | 190 | r-sophomore | guard west new york, n.j. | mt. zion prep (md.)



2018-19 HIGHS		
Points	9	3x, last Illinois St (12/21/18)
Rebounds	3	3x, last at Missouri (12/2/18)
Assists	4	FAU (11/11/18)
Steals	2	FAU (11/11/18)
Blocks	1	Stetson (12/16/18)
FG made	4	Illinois St (12/21/18)
FG attempts	9	Illinois St (12/21/18)
3FG made	1	5x, last at UConn (1/5/19)
3FG attempts	2	4x, last Illinois St (12/21/18)
FT made	5	Stetson (12/16/18)
FT attempts	5	Stetson (12/16/18)

CAREER HIGHS

Points	16	Mercer (11/10/17)
Rebounds	6	at Stetson (12/19/17)
Assists	4	3x, last FAU (11/11/18)
Steals	3	2x, last Temple (1/7/18)
Blocks	1	Stetson (12/16/18)
FG made	6 2x,	last vs. Nebraska (11/23/17)
FG attempts	13	at ECU (12/31/17)
3FG made	3	at ECU (12/31/17)
3FG attempts	5	at ECU (12/31/17)
FT made	5	5x, last Stetson (12/16/18)
FT attempts	7	Mercer (11/10/17)

MISCELLANEOUS GAME STATS

Led team in scoring	4
Led team in rebounds	1
Led team in assists	6
Double Figure Points	10
Double Figure Rebounds	
Double-Doubles	
20-Point Games	
30-Point Games	
3+ Three Pointers	1
5+ Assists	
3+ Steals	2
3+ Blocks	

KNIGHT NOTES

2018-19

- Illinois St 12/21: Had nine points for third straight game
- Stetson 12/16: Scored nine points with three assists
- Ga. Southern 12/11: Scored a season high nine points with one three-pointer
- Grambling 12/8: Scored eight points off the bench, going 4-for-4 from the free throw line
- Saint Joe's 11/16: Scored seven points with three rebounds
- FAU 11/11: Had five points, four assists and two steals
- Rider 11/6: Scored six points in 15 minutes off the bench

- Played in and started all 32 games as a redshirt freshman, the most games started by a UCF freshman in program history.
- Named The American Rookie of the Week three times.
- Fifth on the team with 8.6 points per game.
- Also averaged 2.3 rebounds and was fourth on the team with 1.8 assists per game.
- Scored in double figures 10 times, leading the team in scoring in four games.
- Was fourth on the team with 24 steals, recording three steals in a game twice.
- Was 12th in The American with a .742 free throw percentage and improved that to second during league play with an .872 mark.

GAME-BY-GAME

				l Tota	al I	3-Poin	ters	Free thi	ows	F	Rebou	ınds								
Opponent	Date	gs	m in	fg-fga	pct	3fg-fga	pct	ft-fta	pct	off	def	tot	avg	pf	а	t/o	blk	stl	pts	avg
RIDER	11/06/		15	3-5	.60	0-1	.00	0-1	.00	1	1	2	2.0	1	1	1	0	1	6	6.0
FLA. ATLANTIC	11/11/		20	2-3	.66	1-2	.50	0-0	.00	0	2	2	2.0	- 1	4	1	0	2	5	5.5
vs Cal St. Fullerton	11/15/		24	1-4	.25	0-1	.00	0-0	.00	0	3	3	2.3	- 1	0	1	0	0	2	4.3
vs Saint Joseph's	11/16/		20	3-5	.60	1-2	.50	0-0	.00	2	1	3	2.5	- 1	1	1	0	0	7	5.0
vs Western Ky.	11/18/		17	2-3	.66	0-0	.00	0-0	.00	0	2	2	2.4	0	2	2	0	1	4	4.8
ALABAMA	11/29/		8	0-0	.00	0-0	.00	0-0	.00	0	0	0	2.0	0	0	0	0	0	0	4.0
at Mizzou	12/02/		6	0-0	.00	0-0	.00	1-2	.50	0	3	3	2.1	0	0	0	0	0	1	3.6
GRAMBLING	12/08/		9	2-3	.66	0-1	.00	4-4	1.00	0	0	0	1.9	- 1	1	1	0	0	8	4.1
GA. SOUTHERN	12/11/		18	2-5	.40	1-2	.50	4-4	1.00	1	1	2	1.9	- 1	1	1	0	0	9	4.7
STETSON	12/16/		18	2-5	.40	0-1	.00	5-5	1.00	0	1	1	1.8	3	3	0	1	0	9	5.1
ILLINOIS ST.	12/21/		17	4-9	.44	1-2	.50	0-0	.00	0	0	0	1.6	- 1	2	1	0	0	9	5.5
TEMPLE	01/02/		14	0-0	.00	0-0	.00	0-0	.00	0	0	0	1.5	1	1	3	0	1	0	5.0
at UConn	01/05/		7	1-1	1.00	1-1	1.00	0-0	.00	0	0	0	1.4	0	0	1	0	0	3	4.8
EAST CAROLINA	01/13/		5	0-1	.00	0-0	.00	0-0	.00	0	0	0	1.3	0	0	1	0	0	0	4.5
at Wichita St.	01/16/		11	1-2	.50	0-1	.00	0-0	.00	0	0	0	1.2	1	1	0	0	0	2	4.3
Totals		0	209	23-46	.50	5-14	.35	14-16	.87	4	14	18	1.2	12	17	14	1	5	65	4.3

Games played: 15 Minutes/game: 13.9 Points/game: 4.3 FG Pct: 50.0

Rebounds/game: 1.2 Assists/game: 1.1 Turnovers/game: 0.9 Assist/turnover ratio: 1.2 Steals/game: 0.3 Blocks/game: 0.1

DAYONGRIFFIN

6-4 | 210 | r-senior | guard st. petersburg, fla. | st. petersburg hs



2018-19 HIGHS

Points	10	at Wichita (1/16/19)
Rebounds	3	ECU (1/13/19)
Assists	2	2x, last Alabama (11/29/18)
Steals	4	at UConn (1/5/19)
Blocks	1	Grambling (12/8/18)
FG made	3	2x, last at Wichita (1/16/19)
FG attempts	6	at Wichita (1/16/19)
3FG made	2	2x, last at Wichita (1/16/19)
3FG attempts	5	at Wichita (1/16/19)
FT made	2	2x, last at Wichita (1/16/19)
FT attempts	3	at UConn (1/5/19)

CAREER HIGHS

Points	29	vs. ETSU (3/28/16)
Rebounds	8	UConn (1/31/18)
Assists	6	Rice (2/27/16)
Steals	4	4x, last at UConn (1/5/19)
Blocks	2	4x, last SC State (12/21/17)
FG made	12	vs. ETSU (3/28/16)
FG attempts	20	vs. ETSU (3/28/16)
3FG made	7	Charlotte (1/9/16)
3FG attempts	10	2x, last at Tulsa (2/21/18)
FT made	6	Mercer (11/10/17)
FT attempts	9	Mercer (11/10/17)

MISCELLANEOUS GAME STATS

Led team in scoring	8
Led team in rebounds	3
Led team in assists	4
Double Figure Points	35
Double Figure Rebounds	
Double-Doubles	
20-Point Games	3
30-Point Games	
3+ Three Pointers	15
5+ Assists	3
3+ Steals	10
3+ Blocks	

KNIGHT NOTES

2018-19

- at Wichita 1/16: Scored season-high 10 points on two three-pointers and had three steals
- at UConn 1/5: Scored season-high nine points and tied career high with four steals
- Stetson 12/16: Scored seven points on 2-of-3 from beyond the arc
- NKU 11/24: Scored four points on 2-of-4 from the field after missing four games
- Rider 11/6: Scored five points on 2-of-4 shooting in 20 minutes off the bench

2017-18

- Played in all 32 games, starting four in first season on the court for the Knights.
- Fourth on the team with 8.7 points per game.
- Also averaged 4.1 rebounds per game, dished out 38 assists and picked up 26 steals.
- Led the Knights with 56 three-pointers.
- Made a three in 26 out of 32 games, recording multiple three-pointers 19 times.
- Scored in double figures in 16 games during the season.
- First UCF player to score in double figures in first three games as a Knight since 2000-01.
- UConn (1/31): Grabbed a career high eight rebounds to go with 12 points and two threes.
- Wichita (1/25): Led UCF with 15 points on three 3-pointers.
- Temple (1/7): Led the Knights with 15 points on 3-of-5 from beyond the arc.
- Mercer (11/10): Led the Knights with 16 points in debut as a Knight.

GAME-BY-GAME

				Tota	al	3-Poin	ters	Free th	ΓOWS	1	Rebou	nds								
Opponent	Date	gs	min	fg-fga	pct	3fg-fga	pct	ft-fta	pct	off	def	tot	avg	pf	а	t/o	blk	stl	pts	avg
RIDER	11/06/		20	2-4	.50	1-3	.33	0-0	.00	- 1	1	2	2.0	2	1	1	0	1	5	5.0
NORTHERN KY.	11/24/		13	2-4	.50	0-1	.00	0-0	.00	0	1	1	1.5	0	2	0	0	0	4	4.5
ALABAMA	11/29/		15	1-4	.25	1-3	.33	0-0	.00	0	1	1	1.3	0	2	0	0	0	3	4.0
at Mizzou	12/02/		19	1-3	.33	0-2	.00	0-0	.00	0	2	2	1.5	-1	1	1	0	1	2	3.5
GRAMBLING	12/08/		9	0-4	.00	0-3	.00	0-0	.00	0	0	0	1.2	-1	1	0	1	0	0	2.8
GA. SOUTHERN	12/11/		4	0-2	.00	0-2	.00	0-0	.00	0	0	0	1.0	0	0	0	0	0	0	2.3
STETSON	12/16/		8	2-3	.66	2-3	.66	1-2	.50	0	1	1	1.0	0	0	0	0	0	7	3.0
TEMPLE	01/02/		10	1-1	1.00	0-0	.00	0-0	.00	0	2	2	1.1	-1	1	1	0	0	2	2.9
at UConn	01/05/		20	3-3	1.00	1-1	1.00	2-3	.66	0	1	1	1.1	1	0	1	0	4	9	3.6
EAST CAROLINA	01/13/		16	1-5	.20	1-4	.25	1-2	.50	2	1	3	1.3	0	0	0	0	1	4	3.6
at Wichita St.	01/16/		27	3-6	.50	2-5	.40	2-2	1.00	0	1	1	1.3	2	1	0	0	3	10	4.2
Totals		0	161	16-39	41	8-27	29	6-9	66	3	11	14	13	8	q	4	1	10	46	4 2

Games played: 11 Minutes/game: 14.6 Points/game: 4.2 FG Pct: 41.0 3FG Pct: 29.6 FT Pct: 66.7

Rebounds/game: 1.3 Assists/game: 0.8 Turnovers/game: 0.4 Assist/turnover ratio: 2.3 Steals/game: 0.9 Blocks/game: 0.1

AUBREY DAWKINS

6-6 | 205 | r-junior | guard durham, n.c. | new hampton prep (n.h.)



2018-19 HIGHS

2010-19 HIGHS		
Points	23	at UConn (1/5/19)
Rebounds	13	Stetson (12/16/18)
Assists	4	vs. WKU (11/18/18)
Steals	2	6x, last Stetson (12/16/18)
Blocks	2	Rider (11/6/18)
FG made	9	at UConn (1/5/19)
FG attempts	16	2x, last at Wichita (1/16/19)
3FG made	5	2x, last Illinois St (12/21/18)
3FG attempts	9	vs. WKU (11/18/18)
FT made	10	Alabama (11/29/18)
FT attempts	10	Alabama (11/29/18)

CAREER HIGHS

Points	31	Rutgers (3/7/15)
Rebounds	13	Stetson (12/16/18)
Assists	4	vs. WKU (11/18/18)
Steals	2	9x, last Stetson (12/16/18)
Blocks	2	2x, last Rider (11/6/18)
FG made	10	Rutgers (3/7/15)
FG attempts	16	2x, last at Wichita (1/16/19)
3FG made	8	Rutgers (3/7/15)
3FG attempts	11	Rutgers (3/7/15)
FT made	10	Alabama (11/29/18)
FT attempts	10	Alabama (11/29/18)
accopco		(11/25/10

MISCELLANEOUS GAME STATS

Led team in scoring	12
Led team in rebounds	5
Led team in assists	1
Double Figure Points	34
Double Figure Rebounds	2
Double-Doubles	2
20-Point Games	7
30-Point Games	1
3+ Three Pointers	14
5+ Assists	
3+ Steals	
3+ Blocks	

KNIGHT NOTES

2018-19

- Has scored in double figures in all 16 games this season, the first Knight to score in double figures in his first 16 career games at UCF in the program's D1 era
- Twice named American Athletic Conference Player of the Week (Nov. 19, Jan. 7)
- Ranks ninth in the conference in scoring with 16.3 points per game, but is averaging 21.0 point per game in the last three contests
- Also seventh in the conference with an 82.1 free throw percentage
- Additionally, ranks 20th with 5.4 boards per game, 15th with a 36.0 three-point percentage and 10th with 2.0 threes per game
- Earned Myrtle Beach Invitational MVP honors
- Wichita 1/16: Scored 22 points on 3-of-6 from beyond the arc
- ECU 1/13: Led the Knights with 18 points and six rebounds, scoring 15 in the second half
- at UConn 1/5: Scored season-high 23 points on 9-of-13 shooting and 2-of-4 from three
- Stetson 12/16: Scored 19 points and had career-high 13 rebounds for second ever double-double
- Missouri 12/2: Led UCF with 22 points on 6-of-9 from the field and 4-of-7 from three
- WKU 11/18: Led UCF with 21 points on five three-pointers
- Rider 11/6: Recorded first career double-double with 16 points and 10 rebounds 2016-18 at UCF
- Sat out the 2016-17 season due to NCAA transfer rules
- Missed all of the 2017-18 season after suffering shoulder injury during preseason

2014-16 at MICHIGAN

- As a sophomore, played in all 36 games with nine starts, averaging 6.5 points in 2015-16.
- Scored in double figures 10 times with a season-best 19 points against Youngstown State (12/19).
- Named Michigan's "Sixth Man of the Year", producing five double-digit performance off the bench.
- Shot 50 percent from the field and 44 percent from behind the arc.
- As a freshman, played in 30 games with 13 starts, averaging 7.0 points and 20.7 minutes of action.
- Recorded eight double figure scoring games, inlcuding three 20-point performances.
- Scored a career-best 31 points against Rutgers (3/7).
- Shot 47.8 percent from the field and 43.8 percent from three-point range.
- Shot 87.0 percent from the free throw line.

GAME-BY-GAME

				Total		3-Point	ers	Free th	rows	1	Rebou	ınds							
Opponent	Date	gs	m in	fg-fga	pct	3fg-fga	pct	ft-fta	pct	off	def	tot	avg	pf	а	t/o	blk	stl	pts avg
RIDER	11/06/	*	31	5-14	.35	1-8	.12	5-7	.71	1	9	10	10.0	2	0	3	2	2	16 16.0
FLA. ATLANTIC	11/11/	*	31	6-16	.37	1-6	.16	3-3	1.00	2	3	5	7.5	2	1	1	0	0	16 16.0
vs Cal St. Fullerton	11/15/	*	32	6-12	.50	1-6	.16	0-0	.00	1	3	4	6.3	2	0	2	0	2	13 15.0
vs Saint Joseph's	11/16/	*	34	5-11	.45	2-6	.33	1-2	.50	0	6	6	6.3	2	0	1	0	1	13 14.5
vs Western Ky.	11/18/	*	38	8-13	.61	5-9	.55	0-0	.00	0	4	4	5.8	3	4	0	0	0	21 15.8
NORTHERN KY.	11/24/	*	34	5-9	.55	2-5	.40	0-0	.00	0	5	5	5.7	3	1	4	1	0	12 15.2
ALABAMA	11/29/	*	36	3-10	.30	0-4	.00	10-10	1.00	0	2	2	5.1	1	3	- 1	1	2	16 15.3
at Mizzou	12/02/	*	39	6-9	.66	4-7	.57	6-6	1.00	1	3	4	5.0	4	0	3	0	2	22 16.1
GRAMBLING	12/08/	*	29	3-10	.30	1-2	.50	4-4	1.00	2	6	8	5.3	2	1	3	0	2	11 15.6
GA. SOUTHERN	12/11/	*	35	4-13	.30	1-4	.25	1-2	.50	1	5	6	5.4	1	1	3	0	0	10 15.0
STETSON	12/16/	*	27	6-13	.46	2-5	.40	5-6	.83	4	9	13	6.1	2	1	0	0	2	19 15.4
ILLINOIS ST.	12/21/	*	33	6-10	.60	5-7	.71	1-2	.50	1	4	5	6.0	3	3	0	1	0	18 15.6
TEMPLE	01/02/	*	35	5-9	.55	0-2	.00	0-2	.00	0	3	3	5.8	3	3	0	0	0	10 15.2
at UConn	01/05/	*	38	9-13	.69	2-4	.50	3-4	.75	0	4	4	5.6	1	1	2	0	0	23 15.7
EAST CAROLINA	01/13/	*	29	6-14	.42	2-8	.25	4-5	.80	1	5	6	5.7	4	3	- 1	- 1	1	18 15.9
at Wichita St.	01/16/	*	28	8-16	.50	3-6	.50	3-3	1.00	0	2	2	5.4	4	1	3	0	1	22 16.3
Totals		16	529	91-192	.47	32-89	.36	46-56	.82	14	73	87	5.4	39	23	27	6	15	260 16.3

Games played: 16 Minutes/game: 33.1 Points/game: 16.3 FG Pct: 47.4 3FG Pct: 36.0 FT Pct: 82.1

Rebounds/game: 5.4 Assists/game: 1.4 Turnovers/game: 1.7 Assist/turnover ratio: 0.9 Steals/game: 0.9 Blocks/game: 0.4

FRANK**BERTZ**

6-5 | 180 | junior | guard hesperia, calif. | sultana hs



KNIGHT NOTES

2018-19

- Stetson 12/16: Had nine points on a trio of three-pointers
- Grambling 12/8: Scored eight points and went 2-of-2 from beyond the arc
- WKU 11/18: Scored 11 points on three three-pointers
- Saint Joe's 11/16: Scored 10 points on two three-pointers
- Rider 11/6: Made UCF debut

Prior to UCF

- A two-year starter at East Los Angeles College
- As a sophomore, shot 79-of-166 (48%) from three-point range
- Also averaged 13.2 points and 3.6 rebounds per game, while shooting 88 percent from the free throw line
- Led ELAC to a 24-6 overall record and a 9-1 league mark
- His squad won the South Coast Conference Championship
- Earned First Team All-Conference honors

2018-19 HIGHS

Points	11	WKU (11/18/18)
Rebounds	5	2x, last Grambling (12/8/18)
Assists	2	2x, last Stetson (12/16/18)
Steals	2	2x, last Illinois St (12/21/18)
Blocks		
FG made	4	Saint Joe's (11/16/18)
FG attempts	9	2x, last Stetson (12/16/18)
3FG made	3	2x, last Stetson (12/16/18)
3FG attempts	7	WKU (11/18/18)
FT made	2	2x, last WKU (11/18/18)
FT attempts	2	2x, last WKU (11/18/18)

CAREER HIGHS

Points	11	WKU (11/18/18)
Rebounds	5	2x, last Grambling (12/8/18)
Assists	2	2x, last Stetson (12/16/18)
Steals	2	2x, last Illinois St (12/21/18)
Blocks		· · · · · · · · · · · · · · · · · · ·
FG made	4	Saint Joe's (11/16/18)
FG attempts	9	2x, last Stetson (12/16/18)
3FG made	3	2x, last Stetson (12/16/18)
3FG attempts	7	WKU (11/18/18)
FT made	2	2x, last WKU (11/18/18)
FT attempts	2	2x, last WKU (11/18/18)

MISCELLANEOUS GAME STATS

Led team in scoring	
Led team in rebounds	
Led team in assists	
Double Figure Points	2
Double Figure Rebounds	
Double-Doubles	
20-Point Games	
30-Point Games	
3+ Three Pointers	2
5+ Assists	
3+ Steals	
3+ Blocks	

GAME-BY-GAME

			1	Tota	al I	3-Poin	ters	Free th	rows I	F	Rebou	nds	1							
Opponent	Date	gs	m in	fg-fga	pct	3fg-fga	pct	ft-fta	pct	off	def	tot	avg	pf	а	t/o	blk	stl	pts	avg
RIDER	11/06/		2	0-1	.00	0-1	.00	0-0	.00	0	0	0	0.0	2	1	0	0	0	0	0.0
FLA. ATLANTIC	11/11/		10	0-4	.00	0-3	.00	2-2	1.00	0	3	3	1.5	2	0	2	0	1	2	1.0
vs Cal St. Fullerton	11/15/		11	0-2	.00	0-1	.00	0-0	.00	- 1	4	5	2.7	1	0	1	0	1	0	0.7
vs Saint Joseph's	11/16/		20	4-6	.66	2-4	.50	0-0	.00	1	3	4	3.0	0	2	0	0	2	10	3.0
vs Western Ky.	11/18/		18	3-9	.33	3-7	.42	2-2	1.00	1	2	3	3.0	1	1	1	0	1	11	4.6
NORTHERN KY.	11/24/		14	1-4	.25	1-3	.33	0-1	.00	2	2	4	3.2	0	0	0	0	0	3	4.3
ALABAMA	11/29/		5	1-2	.50	1-2	.50	0-0	.00	0	1	1	2.9	0	0	0	0	0	3	4.1
at Mizzou	12/02/		2	0-0	.00	0-0	.00	0-0	.00	0	0	0	2.5	0	0	0	0	0	0	3.6
GRAMBLING	12/08/		16	3-4	.75	2-2	1.00	0-0	.00	3	2	5	2.8	2	0	1	0	1	8	4.1
GA. SOUTHERN	12/11/		9	1-3	.33	0-1	.00	0-0	.00	0	0	0	2.5	3	1	0	0	0	2	3.9
STETSON	12/16/		23	3-9	.33	3-8	.37	0-0	.00	0	1	- 1	2.4	2	2	0	0	1	9	4.4
ILLINOIS ST.	12/21/		13	1-1	1.00	0-0	.00	0-0	.00	1	0	- 1	2.3	1	0	0	0	2	2	4.2
TEMPLE	01/02/		3	0-0	.00	0-0	.00	0-0	.00	0	0	0	2.1	1	0	1	0	0	0	3.8
at UConn	01/05/		5	0-0	.00	0-0	.00	0-0	.00	0	0	0	1.9	0	1	0	0	0	0	3.6
EAST CAROLINA	01/13/		11	0-2	.00	0-2	.00	0-0	.00	0	0	0	1.8	1	0	1	0	0	0	3.3
at Wichita St.	01/16/		7	0-1	.00	0-1	.00	0-0	.00	0	0	0	1.7	0	0	0	0	0	0	3.1
Totals		0	169	17-48	.35	12-35	.34	4-5	.80	9	18	27	1.7	16	8	7	0	9	50	3.1

Games played: 16 Minutes/game: 10.6 Points/game: 3.1 FG Pct: 35.4 3FG Pct: 34.3 FT Pct: 80.0

Rebounds/game: 1.7 Assists/game: 0.5 Turnovers/game: 0.4 Assist/turnover ratio: 1.1 Steals/game: 0.6

CHADBROWN

6-9 | 245 | senior | forward deltona, fla. | deltona hs



2018-19 HIGHS

Points	9	2x, last ECU (1/13/19)
Rebounds	8	3x, last ECU 91/13/19)
Assists	2	2x, last Illinois St (12/21/18)
Steals	2	3x, last at UConn (1/5/19)
Blocks	3	NKU (11/24/18)
FG made	4	Stetson (12/16/18)
FG attempts	7	2x, last ECU (1/13/19)
3FG made		
3FG attempts	1	Stetson (12/16/18)
FT made	3	2x, last ECU (1/13/19)
FT attempts	8	Alabama (11/29/18)

CAREER HIGHS

Points	13	2x, last at USF (1/20/18)
Rebounds	10	3x, last vs. ECU (3/8/18)
Assists	2	3x, last Illinois St (12/21/18)
Steals	3	vs. ECU (3/8/18)
Blocks	5	G-WU (11/15/17)
FG made	6	at USF (1/20/18)
FG attempts	8	2x, last at USF (1/20/18)
3FG made	-	<u></u>
3FG attempts	1	Stetson (12/16/18)
FT made	8 2x	, last vs. St. John's (11/26/17)
FT attempts	13	vs. St. John's (11/26/17)

MISCELLANEOUS GAME STATS

Led team in scoring	1
Led team in rebounds	12
Led team in assists	1
Double Figure Points	9
Double Figure Rebounds	3
Double-Doubles	2
20-Point Games	
30-Point Games	
3+ Three Pointers	
5+ Assists	
3+ Steals	1
3+ Blocks	7

KNIGHT NOTES

2018-19

- Ranks sixth in The American with 1.1 blocked shots per game
- ECU 1/13: Tied season-highs with nine points and eight rebounds
- Illinois St 12/21: Made first start of the season, scoring six points with four boards, two steals and two blocked shots
- Stetson 12/16: Had nine points and six rebounds
- Missouri 12/2: Led UCF with eight rebounds and had two blocked shots
- Alabama 11/29: Scored eight points and led the Knights with eight rebounds
- NKU 11/24: Totaled season highs of three blocks and seven rebounds
- WKU 11/18: Had six points on 3-of-3 from the field with five rebounds
- Fullerton 11/15: Scored eight points, with five boards and two blocks

- Played in all 32 games, starting 15 times.
- Averaged 5.2 points and was third on the team with 4.6 rebounds per game.
- Led the Knights with 34 blocked shots, ranking eighth in the league with 1.1 blocks per game.
- Was 11th in the league with 1.8 offensive rebounds per game during conference games.
- ECU (3/8): Had eight points and tied a career high with 10 boards.
- Memphis (2/11): Had seven points, eight rebounds and three blocks.
- USF (1/20): Matched career highs with 13 points and 10 rebounds.
- St. John's (11/26): Led the Knights in scoring for the first time with 12 points
- Gardner-Webb (11/15): Scored 10 points, had a career high 10 rebounds and blocked a career best five shots for first career double-double.

GAME-BY-GAME

				Tota	al	3-Point	ers	Free th	rows	F	Rebou	ınds	1							
Opponent	Date	gs	m in	fg-fga	pct	3fg-fga	pct	ft-fta	pct	off	def	tot	avg	pf	а	t/o	blk	stl	pts	avg
RIDER	11/06/		14	1-1	1.00	0-0	.00	0-0	.00	0	2	2	2.0	5	0	0	2	0	2	2.0
FLA. ATLANTIC	11/11/		19	1-2	.50	0-0	.00	1-2	.50	3	2	5	3.5	0	0	0	2	1	3	2.5
vs Cal St. Fullerton	11/15/		20	3-5	.60	0-0	.00	2-2	1.00	2	3	5	4.0	2	2	0	2	0	8	4.3
vs Saint Joseph's	11/16/		16	3-7	.42	0-0	.00	0-0	.00	2	2	4	4.0	1	1	1	0	0	6	4.8
vs Western Ky.	11/18/		13	3-3	1.00	0-0	.00	0-0	.00	1	4	5	4.2	4	0	1	1	0	6	5.0
NORTHERN KY.	11/24/		21	2-4	.50	0-0	.00	1-1	1.00	0	7	7	4.7	1	0	0	3	0	5	5.0
ALABAMA	11/29/		27	3-4	.75	0-0	.00	2-8	.25	1	7	8	5.1	1	0	0	1	2	8	5.4
at Mizzou	12/02/		24	1-3	.33	0-0	.00	0-0	.00	2	6	8	5.5	1	0	1	2	0	2	5.0
GRAMBLING	12/08/		16	1-4	.25	0-0	.00	3-6	.50	1	3	4	5.3	2	1	1	1	0	5	5.0
GA. SOUTHERN	12/11/		17	1-2	.50	0-0	.00	0-0	.00	1	4	5	5.3	0	1	1	0	0	2	4.7
STETSON	12/16/		15	4-6	.66	0-1	.00	1-2	.50	2	4	6	5.4	1	1	1	1	0	9	5.1
ILLINOIS ST.	12/21/	*	26	2-4	.50	0-0	.00	2-2	1.00	1	3	4	5.3	0	2	2	2	2	6	5.2
TEMPLE	01/02/		13	1-5	.20	0-0	.00	1-1	1.00	0	2	2	5.0	1	0	0	0	0	3	5.0
at UConn	01/05/		16	2-3	.66	0-0	.00	0-0	.00	0	3	3	4.9	2	0	0	1	2	4	4.9
EAST CAROLINA	01/13/		25	3-7	.42	0-0	.00	3-6	.50	5	3	8	5.1	1	0	0	0	1	9	5.2
at Wichita St.	01/16/		7	0-1	.00	0-0	.00	2-2	1.00	0	2	2	4.9	2	0	0	0	0	2	5.0
Totals		1	289	31-61	50	0-1	ΛΛ	18-32	56	21	57	78	4 9	24	8	8	18	8	80	5.0

Games played: 16 Minutes/game: 18.1 Points/game: 5.0 FG Pct: 50.8 3FG Pct: 0.0 FT Pct: 56.3

Rebounds/game: 4.9 Assists/game: 0.5 Turnovers/game: 0.5 Assist/turnover ratio: 1.0 Steals/game: 0.5 Blocks/game: 1.1

CHANCEMCSPADDEN

6-4 | 185 | r-junior | guard winter haven, fla. | winter haven hs



KNIGHT NOTES

2018-19

- NKU 11/24: Played a season high 12 minutes, grabbing four rebounds
- FAU 11/11: Knocked down one three-pointer
- Rider 11/6: Scored two points in eight minutes off the bench

2017-18

- Played in 18 games, starting three, missing 14 contests due to injury.
- Averaged 5.3 points and 2.9 rebounds per game.
- Added 10 assists and 13 steals.
- SC State (12/21): Scored 10 points, with four rebounds, three assists, two blocks and three steals.
- William & Mary (11/18): Led UCF with 18 points, five rebounds and four assists.
- Gardner-Webb (11/15): Grabbed a career high eight rebounds to go with nine points.
- Mercer (11/10): Scored 13 points in first game back after season-long knee injury.

2018-19 HIGHS

Points	3	FAU (11/11/18)
Rebounds	4	NKU (11/24/18)
Assists	1	3x, last Stetson (12/16/18)
Steals	1	vs. Fullerton (11/15/18)
Blocks		<u>-</u>
FG made	1	2x, last FAU (11/11/18)
FG attempts	3	Rider (11/6/18)
3FG made	1	FAU (11/11/18)
3FG attempts	2	Rider (11/6/18)
FT made	1	Stetson (12/16/18)
FT attempts	2	2x, last Stetson (12/16/18)

CAREER HIGHS

Points	21	at Stetson (12/2/15)
Rebounds	8	G-WU (11/15/17)
Assists	7	Houston (2/24/16)
Steals	5	Illinois-Chicago (12/5/15)
Blocks	2	SC State (12/21/17)
FG made	7	2x, last W&M (11/18/17)
FG attempts	12	Houston (2/24/16)
3FG made	3	at Stetson (12/2/15)
3FG attempts	6	at Stetson (12/2/15)
FT made	7	at USF (1/20/16)
FT attempts	8	2x, last G-WU (11/15/17)

MISCELLANEOUS GAME STATS

Led team in scoring	2
Led team in rebounds	2
Led team in assists	4
Double Figure Points	10
Double Figure Rebounds	
Double-Doubles	
20-Point Games	1
30-Point Games	
3+ Three Pointers	1
5+ Assists	3
3+ Steals	2
3+ Blocks	

GAME-BY-GAME

					. 1															
				Tota	1	3-Poin	ters	Free th	rows	F	₹ebοι	ınds								
Opponent	Date	gs	m in	fg-fga	pct	3fg-fga	pct	ft-fta	pct	off	def	tot	avg	pf	а	t/o	blk	stl	pts	avg
RIDER	11/06/		8	1-3	.33	0-2	.00	0-1	.00	0	2	2	2.0	0	0	1	0	0	2	2.0
FLA. ATLANTIC	11/11/		11	1-1	1.00	1-1	1.00	0-1	.00	- 1	0	1	1.5	2	0	- 1	0	0	3	2.5
vs Cal St. Fullerton	11/15/		2	0-0	.00	0-0	.00	0-2	.00	- 1	- 1	2	1.7	0	1	0	0	1	0	1.7
vs Saint Joseph's	11/16/		3	0-0	.00	0-0	.00	0-0	.00	0	- 1	1	1.5	0	0	0	0	0	0	1.3
NORTHERN KY.	11/24/		12	0-1	.00	0-0	.00	0-0	.00	- 1	3	4	2.0	2	1	0	0	0	0	1.0
at Mizzou	12/02/		dnp		-	-		-	-	-	-	-	-	-	-	-	-	-	-	-
GRAMBLING	12/08/		5	0-0	.00	0-0	.00	0-0	.00	0	- 1	1	1.8	1	0	- 1	0	0	0	0.8
STETSON	12/16/		8	0-2	.00	0-1	.00	1-2	.50	0	2	2	1.9	0	1	0	0	0	1	0.9
Totals		0	49	2-7	.28	1-4	.25	1-6	.16	3	10	13	1.9	5	3	3	0	1	6	0.9

Games played: 7 Minutes/game: 7.0 Points/game: 0.9 FG Pct: 28.6 3FG Pct: 25.0 FT Pct: 16.7

Rebounds/game: 1.9 Assists/game: 0.4 Turnovers/game: 0.4 Assist/turnover ratio: 1.0 Steals/game: 0.1

TACKOFALL

7-6 | 310 | senior | center dakar, senegal | liberty christian prep



2018-19 HIGHS

Points	20	NKU (11/24/18)
Rebounds	12	Illinois St (12/21/18)
Assists	2	3x, last Temple (1/2/19)
Steals	1	4x, last at Wichita (1/16/19)
Blocks	6	at Missouri (12/2/18)
FG made	7	2x, last Temple (1/2/19)
FG attempts	9	Temple (1/2/19)
3FG made		
3FG attempts		
FT made	6	NKU (11/24/18)
FT attempts	15	NKU (11/24/18)

CAREER HIGHS

Points	31	Miami (OH) (12/18/16)
Rebounds	17	Penn (12/12/16)
Assists	3	Md. ES (12/10/16)
Steals	2	Penn (12/12/16)
Blocks	6	3x, last at Missouri (12/2/18)
FG made	13	vs. Miss State (11/17/16)
FG attempts	17	vs. Miss State (11/17/16)
3FG made	-	
3FG attempts	1	ECU (1/3/17)
FT made	9	Miami (OH) (12/18/16)
FT attempts	15	NKU (11/24/18)

MISCELLANEOUS GAME STATS

Led team in scoring Led team in rebounds	18 45
Led team in assists	
Double Figure Points	48
Double Figure Rebounds	27
Double-Doubles	21
20-Point Games	6
30-Point Games	1
3+ Three Pointers	
5+ Assists	
3+ Steals	
3+ Blocks	43

KNIGHT NOTES

2018-19

- With 244 career blocks, he is the all-time leader at UCF in blocked shots.
- Leads The American with a 78.7 field goal percentage and would lead the nation if he qualified due to NCAA minimum field goals made
- Also leads The American and ranks sixth in the nation with 3.06 blocked shots per game
- Now has 749 career rebounds and is fifth all-time in UCF history.
- Ranks fifth in the league with 7.1 rebounds per game
- Has had four or more blocks seven times this season
- The Knights are 10-0 when Fall scores in double figures this season
- Temple 1/2: Second straight double-double and third of the year with 16 points and 11 boards
- Illinois St 12/21: Recorded second double-double of the season with 11 points and 12 boards
- Ga. Southern 12/11: Scored 14 points to with four blocked shots
- NKU 11/24: Had a season high 20 points to go with nine rebounds
- Named to Myrtle Beach Invitational All-Tournament Team
- Saint Joe's 11/16: Scored 12 points on 6-of-8 shooting with nine rebounds and four blocks
- Fullerton 11/15: Scored 12 points and had 10 rebounds for first double-double of the season
- Named Preseason Second Team All-Conference by The American
- Also named to the Kareem Abdul-Jabbar Award Preseason Watch List

2017-18

- Shot .736 from the field (343-466), setting a new UCF single-season record.
- Played in 16 games, starting 15 and missing 16 contests due to injury.
- Was third on the team with 11.3 points per game and second with 7.3 rebounds per outing.
- Also second on the team with 31 blocked shots.
- Twice named to The American's Weekly Honor Roll.

GAME-BY-GAME

				Tota	al [3-Point	ers	Free th	rows	F	Rebou	ınds								
Opponent	Date	gs	min	fg-fga	pct	3fg-fga	pct	ft-fta	pct	off	def	tot	avg	pf	а	t/o	blk	stl	pts	avg
RIDER	11/06/	*	17	2-2	1.00	0-0	.00	0-2	.00	0	6	6	6.0	4	0	1	5	0	4	4.0
FLA. ATLANTIC	11/11/	*	23	4-4	1.00	0-0	.00	1-4	.25	1	6	7	6.5	3	1	3	0	0	9	6.5
vs Cal St. Fullerton	11/15/	*	20	5-7	.71	0-0	.00	2-4	.50	2	8	10	7.7	4	2	1	3	0	12	8.3
vs Saint Joseph's	11/16/	*	21	6-8	.75	0-0	.00	0-0	.00	3	6	9	8.0	1	1	3	4	1	12	9.3
vs Western Ky.	11/18/	*	25	6-8	.75	0-0	.00	1-9	.11	2	4	6	7.6	3	2	2	2	0	13	10.0
NORTHERN KY.	11/24/	*	23	7-8	.87	0-0	.00	6-15	.40	3	6	9	7.8	3	0	1	1	0	20	11.7
ALABAMA	11/29/	*	19	5-8	.62	0-0	.00	0-3	.00	2	0	2	7.0	4	0	2	4	0	10	11.4
at Mizzou	12/02/	*	37	3-3	1.00	0-0	.00	0-3	.00	2	2	4	6.6	2	0	3	6	0	6	10.8
GRAMBLING	12/08/	*	24	3-5	.60	0-0	.00	1-6	.16	0	8	8	6.8	2	0	2	5	0	7	10.3
GA. SOUTHERN	12/11/	*	27	6-7	.85	0-0	.00	2-3	.66	3	1	4	6.5	3	0	2	4	0	14	10.7
STETSON	12/16/	*	23	4-5	.80	0-0	.00	2-6	.33	2	4	6	6.5	1	0	0	5	0	10	10.6
ILLINOIS ST.	12/21/	*	27	5-5	1.00	0-0	.00	1-4	.25	5	7	12	6.9	2	0	1	1	1	11	10.7
TEMPLE	01/02/	*	31	7-9	.77	0-0	.00	2-6	.33	6	5	11	7.2	3	2	1	3	0	16	11.1
at UConn	01/05/	*	28	1-1	1.00	0-0	.00	1-3	.33	0	5	5	7.1	4	1	4	2	1	3	10.5
EAST CAROLINA	01/13/	*	30	4-5	.80	0-0	.00	2-10	.20	4	3	7	7.1	2	0	1	2	0	10	10.5
at Wichita St.	01/16/	*	32	2-4	.50	0-0	.00	2-4	.50	2	5	7	7.1	0	0	0	2	1	6	10.2
Totals		16	407	70-89	.78	0-0	.00	23-82	.28	37	76	113	7.1	41	9	27	49	4	163	10.2

Games played: 16 Minutes/game: 25.4 Points/game: 10.2

Rebounds/game: 7.1 Assists/game: 0.6 Turnovers/game: 1.7 Assist/turnover ratio: 0.3 Steals/game: 0.3 Blocks/game: 3.1

COLLINSMITH

6-11 | 245 | r-sophomore | forward jacksonville, fla. | the bolles school



2018-19 HIGHS

Points	14	Rider (11/6/18)
Rebounds	13	Rider (11/6/18)
Assists	3	5x, last Stetson (12/16/18)
Steals	2	Temple (1/2/19)
Blocks	1	4x, last at Wichita (1/16/19)
FG made	5	3x, last ECU (1/13/19)
FG attempts	11	vs. Fullerton (11/15/18)
3FG made	2	2x, last ECU (1/13/19)
3FG attempts	4	Ga. Southern (12/11/18)
FT made	6	Rider (11/6/18)
FT attempts	15	Rider (11/6/18)

CAREER HIGHS

Points	22	USF (12/3/16)
Rebounds	13	Rider (11/6/18)
Assists	3	5x, last Stetson (12/16/18)
Steals	4	USF (12/3/16)
Blocks	4	Penn State (11/26/16)
FG made	8	USF (12/3/16)
FG attempts	13	USF (12/3/16)
3FG made	2	4x, last ECU (1/13/19)
3FG attempts	4	Ga. Southern (12/11/18)
FT made	6	Rider (11/6/18)
FT attempts	15	Rider (11/6/18)

MISCELLANEOUS GAME STATS

Led team in scoring	1
Led team in rebounds	8
Led team in assists	
Double Figure Points	13
Double Figure Rebounds	4
Double-Doubles	3
20-Point Games	1
30-Point Games	
3+ Three Pointers	
5+ Assists	
3+ Steals	1
3+ Blocks	4

KNIGHT NOTES

2018-19

- ECU 1/13: Scored in double figures for the third time in four games, finishing with 12 points and tied for the team-lead with eight rebounds
- Temple 1/2: Scored 12 points with four rebounds and two steals in conference opener
- Illinois St 12/21: Came off the bench to score in double figures for the fifth time this season
- Ga. Southern 12/11: Had second double-double of the season with 11 points and 10 boards
- Missouri 12/2: Scored 11 points with four rebounds
- NKU 11/24: Had seven points and tied for the team lead with nine rebounds
- WKU 11/18: Led the Knights with eight rebounds
- FAU 11/11: Struggled through foul trouble
- Rider 11/6: Recorded second career double-double with 14 points and a career high 13 rebounds 2017-18
- Sat out due to NCAA transfer rules

2016-17 at GW

- Started 17 of 34 games as a freshman at George Washington
- Ranked third on the team in rebounds with 4.4 per game
- Was second on the team in blocked shots with 29
- Scored in double figures in six games
- Recorded first career double-double with 12 points and a career-high 11 rebounds against Saint Joseph's (12/30)
- Scored career-high of 22 points on 8-of-13 shooting against South Florida (12/3)
- Also hit the game-winning three-pointer with 3.5 seconds left against the Bulls

GAME-BY-GAME

				Tota	1	3-Poin	ters	Free th	rows	-	Rebou	ınds								
Opponent	Date	gs	min	fg-fga	pct	3fg-fga	pct	ft-fta	pct	off	def	tot	avg	pf	а	t/o	blk	stl	pts	avg
RIDER	11/06/	*	30	4-10	.40	0-1	.00	6-15	.40	6	7	13	13.0	3	3	1	1	0	14	14.0
FLA. ATLANTIC	11/11/	*	21	2-5	.40	0-1	.00	0-2	.00	1	1	2	7.5	5	3	3	0	0	4	9.0
vs Cal St. Fullerton	11/15/	*	27	4-11	.36	0-2	.00	4-7	.57	2	3	5	6.7	4	1	4	0	0	12	10.0
vs Saint Joseph's	11/16/	*	15	1-3	.33	0-0	.00	0-0	.00	1	2	3	5.8	2	1	2	0	1	2	8.0
vs Western Ky.	11/18/	*	17	1-3	.33	0-0	.00	0-0	.00	2	6	8	6.2	4	0	2	0	0	2	6.8
NORTHERN KY.	11/24/	*	23	2-6	.33	1-1	1.00	2-4	.50	2	7	9	6.7	3	2	2	0	0	7	6.8
ALABAMA	11/29/	*	19	0-2	.00	0-1	.00	1-2	.50	0	6	6	6.6	2	1	-1	0	0	- 1	6.0
at Mizzou	12/02/	*	28	4-7	.57	0-1	.00	3-3	1.00	1	3	4	6.3	3	0	1	0	1	11	6.6
GRAMBLING	12/08/	*	23	1-3	.33	0-0	.00	2-2	1.00	0	4	4	6.0	3	3	-1	0	0	4	6.3
GA. SOUTHERN	12/11/	*	19	4-8	.50	2-4	.50	1-3	.33	2	8	10	6.4	4	3	-1	1	0	11	6.8
STETSON	12/16/	*	19	2-3	.66	0-0	.00	4-4	1.00	0	3	3	6.1	3	3	2	0	0	8	6.9
ILLINOIS ST.	12/21/		23	5-10	.50	0-1	.00	2-3	.66	2	2	4	5.9	3	0	3	1	1	12	7.3
TEMPLE	01/02/	*	24	5-8	.62	0-1	.00	2-2	1.00	0	4	4	5.8	3	1	-1	0	2	12	7.7
at UConn	01/05/	*	18	1-2	.50	0-1	.00	1-1	1.00	0	2	2	5.5	2	1	2	0	1	3	7.4
EAST CAROLINA	01/13/	*	21	5-7	.71	2-3	.66	0-0	.00	1	7	8	5.7	5	1	2	0	1	12	7.7
at Wichita St.	01/16/	*	20	3-8	.37	1-3	.33	0-0	.00	2	3	5	5.6	4	2	1	1	0	7	7.6
Totals		15	347	44-96	.45	6-20	.30	28-48	.58	22	68	90	5.6	53	25	29	4	7	122	7.6

Games played: 16 Minutes/game: 21.7 Points/game: 7.6 FG Pct: 45.8 3FG Pct: 30.0

Rebounds/game: 5.6 Assists/game: 1.6 Turnovers/game: 1.8 Assist/turnover ratio: 0.9 Steals/game: 0.4 Blocks/game: 0.3

OVERALL STATISTICS

Orlando's Hometown Team Statistics UCF Combined Team Statistics (as of Jan 17, 2019) All games

RECORD:	OVERALL	HOME	AWAY	NEUTRAL
ALL GAMES	13-3	9-1	1-2	3-0
CONFERENCE	3-1	2-0	1-1	0-0
NON-CONFERENCE	10-2	7-1	0-1	3-0

					Tota	ıl	3-Point F-Throw		w Rebounds													
##	Player	gp-gs	min	avg	fg-fga	fg%	3fg-fga	3fg%	ft-fta	ft%	off	def	tot	avg	pf (dq	а	to	blk	stl	pts	avg
01	Taylor,B.J.	16-16	544	34.0	71-178	.39	30-79	.38	103-136	.75	7	28	35	2.2	26	0	46	30	0	15	275	17.2
15	Dawkins, Aubrey	16-16	529	33.1	91-192	.47	32-89	.36	46-56	.82	14	73	87	5.4	39	0	23	27	6	15	260	16.3
24	Fall,Tacko	16-16	407	25.4	70-89	.78	0-0	.00	23-82	.28	37	76	113	7.1	41	0	9	27	49	4	163	10.2
02	Allen,Terrell	16-16	501	31.3	44-91	.48	17-33	.51	27-41	.65	4	54	58	3.6	34	0	73	23	0	21	132	8.3
35	Smith,Collin	16-15	347	21.7	44-96	.45	6-20	.30	28-48	.58	22	68	90	5.6	53	2	25	29	4	7	122	7.6
21	Brown,Chad	16-1	289	18.1	31-61	.50	0-1	.00	18-32	.56	21	57	78	4.9	24	1	8	8	18	8	80	5.0
04	DeJesus,Ceasar	15-0	209	13.9	23-46	.50	5-14	.35	14-16	.87	4	14	18	1.2	12	0	17	14	1	5	65	4.3
10	Griffin,Dayon	11-0	161	14.6	16-39	.41	8-27	.29	6-9	.66	3	11	14	1.3	8	0	9	4	1	10	46	4.2
20	Bertz,Frank	16-0	169	10.6	17-48	.35	12-35	.34	4-5	.80	9	18	27	1.7	16	0	8	7	0	9	50	3.1
12	Grant,Xavier	3-0	6	2.0	1-1	1.000	1-1	1.000	0-0	.00	0	1	1	0.3	0	0	0	0	0	0	3	1.0
22	McSpadden,Chanc	7-0	49	7.0	2-7	.28	1-4	.25	1-6	.16	3	10	13	1.9	5	0	3	3	0	1	6	0.9
13	Renaud,Levy	3-0	7	2.3	0-2	.00	0-0	.00	0-0	.00	0	0	0	0.0	2	0	0	1	0	0	0	0.0
25	Anders,Ryan	3-0	6	2.0	0-2	.00	0-1	.00	0-0	.00	0	1	1	0.3	0	0	0	0	0	0	0	0.0
	Team										33	39	72					7				
	Total	16	3224		410-852	.48	112-304	.36	270-431	.62	157	450	607	37.9	260	3	221	180	79	95	120	75.1
	Opponents	16	3221		373-959	.38	114-356	.32	162-263	.61	188	371	559	34.9	370	-	203	200	37	84	102	63.9

TEAM STATISTICS	UCF	OPP
SCORING	1202	1022
Points per game	75.1	63.9
Scoring margin	+11.3	-
FIELD GOALS-ATT	410-852	373-959
Field goal pct	.481	.389
3 POINT FG-ATT	112-304	114-356
3-point FG pct	.368	.320
3-pt FG made per gam	7.0	7.1
FREE THROWS-ATT	270-431	162-263
Free throw pct	.626	.616
F-Throws made per ga	16.9	10.1
REBOUNDS	607	559
Rebounds per game	37.9	34.9
Rebounding margin	+3.0	-
ASSISTS	221	203
Assists per game	13.8	12.7
TURNOVERS	180	200
Turnovers per game	11.3	12.5
Turnover margin	+1.3	-
Assist/turnover ratio	1.2	1.0
STEALS	95	84
Steals per game	5.9	5.3
BLOCKS	79	37
Blocks per game	4.9	2.3
ATTENDANCE	40548	25993
Home games-Avg/Gam	10-4055	3-6869
Neutral site-Avg/Game	-	3-1795

Score by Periods 1st 2nd OT Totals
UCF 562 635 5 1202

	Date	Opponent		Score	Att.
	11/06/18	RIDER	W	84-70	4870
	11/11/18	FLA. ATLANTIC	L	79-80	4304
	11/15/18	vs Cal St. Fullerton	W	68-52	1317
	11/16/18	vs Saint Joseph's	W	77-57	1050
	11/18/18	vs Western Ky.	W	78-62	3018
	11/24/18	NORTHERN KY.	W	66-53	3374
	11/29/18	ALABAMA	W	70-64	4449
	12/02/18	at Mizzou	Lot	62-64	10067
	12/08/18	GRAMBLING	W	70-45	3798
	12/11/18	GA. SOUTHERN	W	95-88	3632
	12/16/18	STETSON	W	90-65	3660
	12/21/18	ILLINOIS ST.	W	77-56	3885
×	01/02/19	TEMPLE	W	78-73	3884
*	01/05/19	at UConn	W	65-53	10541
*	01/13/19	EAST CAROLINA	W	76-65	4692
*	01/16/19	at Wichita St.	L	67-75	0

^{* =} Conference game

CONFERENCE STATISTICS

Orlando's Hometown Team Statistics UCF Combined Team Statistics (as of Jan 17, 2019) **Conference games**

RECORD:	OVERALL	HOME	AWAY	NEUTRAL
ALL GAMES	3-1	2-0	1-1	0-0
CONFERENCE	3-1	2-0	1-1	0-0
NON-CONFERENCE	0-0	0-0	0-0	0-0

				Tota		3-Poir	nt	F-Thr	OW	R	Reboi	unds									
##	Player	gp-gs	min avg	fg-fga	fg%	3fg-fga	3fg%	ft-fta	ft%	off	def	tot	avg	pf	dq	а	to	blk	stl	pts	avg
15	Dawkins, Aubrey	4-4	130 32.5	28-52	.53	7-20	.35	10-14	.71	1	14	15	3.8	12	0	8	6	1	2	73	18.3
01	Taylor,B.J.	4-4	140 35.0	15-41	.36	6-18	.33	29-45	.64	1	4	5	1.3	10	0	13	13	0	4	65	16.3
24	Fall,Tacko	4-4	121 30.3	14-19	.73	0-0	.00	7-23	.30	12	18	30	7.5	9	0	3	6	9	2	35	8.8
35	Smith,Collin	4-4	83 20.8	14-25	.56	3-8	.37	3-3	1.000	3	16	19	4.8	14	1	5	6	1	4	34	8.5
02	Allen,Terrell	4-4	129 32.2	8-18	.44	3-6	.50	12-17	.70	1	17	18	4.5	6	0	17	9	0	8	31	7.8
10	Griffin,Dayon	4-0	73 18.3	8-15	.53	4-10	.40	5-7	.71	2	5	7	1.8	4	0	2	2	0	8	25	6.3
21	Brown,Chad	4-0	61 15.3	6-16	.37	0-0	.00	6-9	.66	5	10	15	3.8	6	0	0	0	1	3	18	4.5
04	DeJesus,Ceasar	4-0	37 9.3	2-4	.50	1-2	.50	0-0	.00	0	0	0	0.0	2	0	2	5	0	1	5	1.3
20	Bertz,Frank	4-0	26 6.5	0-3	.00	0-3	.00	0-0	.00	0	0	0	0.0	2	0	1	2	0	0	0	0.0
	Team									5	7	12									
	Total	4	800	95-193	.49	24-67	.35	72-118	.61	30	91	121	30.3	65	1	51	49	12	32	286	71.5
	Opponents	4	800	93-222	.41	28-81	.34	52-68	.76	42	91	133	33.2	96	-	53	57	8	24	266	66.5

TEAM STATISTICS	UCF	OPP
SCORING	286	266
Points per game	71.5	66.5
Scoring margin	+5.0	-
FIELD GOALS-ATT	95-193	93-222
Field goal pct	.492	.419
3 POINT FG-ATT	24-67	28-81
3-point FG pct	.358	.346
3-pt FG made per gam	6.0	7.0
FREE THROWS-ATT	72-118	52-68
Free throw pct	.610	.765
F-Throws made per ga	18.0	13.0
REBOUNDS	121	133
Rebounds per game	30.3	33.2
Rebounding margin	-3.0	_
ASSISTS	51	53
Assists per game	12.8	13.3
TURNOVERŠ	49	57
Turnovers per game	12.3	14.3
Turnover margin	+2.0	-
Assist/turnover ratio	1.0	0.9
STEALS	32	24
Steals per game	8.0	6.0
BLOCKS	12	8
Blocks per game	3.0	2.0
ATTENDANČE	8576	10541
Home games-Avg/Gam	2-4288	2-5270
Neutral site-Avg/Game	-	0-0

Score by Periods	1st	2nd	Totals
UCF	133	153	286
Opponents	117	149	266

	Date	Opponent		Score	Att.
*	01/02/19	TEMPLE	W	78-73	3884
*	01/05/19	at UConn	W	65-53	10541
*	01/13/19	EAST CAROLINA	W	76-65	4692
*	01/16/19	at Wichita St.	L	67-75	0

^{* =} Conference game

GAME-BY-GAME STATISTICS

Orlando's Hometown Team Statistics UCF Team Game-by-Game (as of Jan 17, 2019) All games

TEAM STATISTICS

				Total		3-Point	ers	Free thr	ows		Rebou	ınds						
Opponent	Date	Score		fg-fga	pct	3fg-fga	pct	ft-fta	pct	off	def	tot avg	pf	а	t/o	blk	stl	pts avg
RIDER	11/06/	84-70	W	27-59	.45	5-22	.22	25-45	.55	12	35	47 47.0	22	14	11	10	5	84 84.0
FLA. ATLANTIC	11/11/	79-80	L	28-56	.50	6-20	.30	17-26	.65	12	26	38 42.5	19	14	13	2	5	79 81.5
vs Cal St. Fullerton	11/15/	68-52	W	26-60	.43	4-15	.26	12-19	.63	13	32	45 43.3	17	12	11	5	7	68 77.0
vs Saint Joseph's	11/16/	77-57	W	32-58	.55	10-21	.47	3-4	.75	11	29	40 42.5	13	14	13	4	8	77 77.0
vs Western Ky.	11/18/	78-62	W	28-55	.50	10-20	.50	12-24	.50	11	25	36 41.2	17	20	11	3	7	78 77.2
NORTHERN KY.	11/24/	66-53	W	22-50	.44	5-14	.35	17-36	.47	10	41	51 42.8	17	14	9	5	1	66 75.3
ALABAMA	11/29/	70-64	W	21-45	.46	5-15	.33	23-36	.63	4	25	29 40.9	14	12	9	6	5	70 74.6
at Mizzou	12/02/	62-64	Lot	19-40	.47	6-20	.30	18-23	.78	7	25	32 39.8	18	9	15	8	5	62 73.0
GRAMBLING	12/08/	70-45	W	20-49	.40	8-17	.47	22-31	.71	13	34	47 40.6	15	11	14	7	6	70 72.7
GA. SOUTHERN	12/11/	95-88	W	33-66	.50	12-27	.44	17-23	.73	12	27	39 40.4	14	18	11	5	1	95 74.9
STETSON	12/16/	90-65	W	29-62	.46	10-28	.35	22-31	.71	11	36	47 41.0	15	18	6	7	4	90 76.3
ILLINOIS ST.	12/21/	77-56	W	30-59	.50	7-18	.38	10-15	.66	11	24	35 40.5	14	14	8	5	9	77 76.3
TEMPLE	01/02/	78-73	W	29-48	.60	4-11	.36	16-28	.57	8	23	31 39.8	15	17	14	3	4	78 76.5
at UConn	01/05/	65-53	W	20-35	.57	5-11	.45	20-29	.69	0	23	23 38.6	12	11	16	3	12	65 75.6
EAST CAROLINA	01/13/	76-65	W	24-58	.41	6-25	.24	22-41	.53	16	29	45 39.0	19	13	11	3	11	76 75.7
at Wichita St.	01/16/	67-75	L	22-52	.42	9-20	.45	14-20	.70	6	16	22 37.9	19	10	8	3	5	67 75.1
UCF		1202		410-852	.481	112-304	.368	270-431	.626	157	450	607 37.9	260	221	180	79	95	1202 75.1
Opponents		1022		373-959	.389	114-356	.320	162-263	.616	188	371	559 34.9	370	203	200	37	84	1022 63.9

Games played: 16 Points/game: 75.1 FG Pct: 48.1 3FG Pct: 36.8 FT Pct: 62.6 Rebounds/game: 37.9 Assists/game: 13.8 Turnovers/game: 11.3 Assist/turnover ratio: 1.2 Steals/game: 5.9

Blocks/game: 4.9



OPPONENT GAME-BY-GAME STATISTICS

Orlando's Hometown Team Statistics UCF Opponent Game-by-Game (as of Jan 17, 2019) All games

OPPONENT STATISTICS

				Total		3-Point	ers	Free thr	ows		Rebou	ınds						
Opponent	Date	Score		fg-fga	pct	3fg-fga	pct	ft-fta	pct	off	def	tot avg	pf	а	t/o	blk	stl	pts avg
RIDER	11/06/	84-70	W	27-69	.39	7-17	.41	9-24	.37	16	31	47 47.0	32	15	17	1	6	70 70.0
FLA. ATLANTIC	11/11/	79-80	L	28-67	.41	12-34	.35	12-18	.66	17	23	40 43.5	27	14	13	1	6	80 75.0
vs Cal St. Fullerton	11/15/	68-52	W	19-55	.34	4-17	.23	10-18	.55	8	25	33 40.0	20	12	12	4	6	52 67.3
vs Saint Joseph's	11/16/	77-57	W	21-55	.38	9-25	.36	6-13	.46	10	15	25 36.2	9	12	11	3	6	57 64.8
vs Western Ky.	11/18/	78-62	W	22-55	.40	4-12	.33	14-21	.66	11	23	34 35.8	24	15	15	4	7	62 64.2
NORTHERN KY.	11/24/	66-53	W	19-59	.32	8-31	.25	7-17	.41	7	28	35 35.7	28	14	6	3	2	53 62.3
ALABAMA	11/29/	70-64	W	25-66	.37	5-24	.20	9-14	.64	19	27	46 37.1	24	14	14	5	3	64 62.6
at Mizzou	12/02/	62-64	Lot	23-63	.36	12-29	.41	6-11	.54	17	16	33 36.6	21	7	10	0	6	64 62.8
GRAMBLING	12/08/	70-45	W	17-58	.29	3-16	.18	8-18	.44	12	21	33 36.2	27	6	12	3	5	45 60.8
GA. SOUTHERN	12/11/	95-88	W	37-68	.54	7-16	.43	7-12	.58	6	24	30 35.6	19	17	9	3	7	88 63.5
STETSON	12/16/	90-65	W	23-69	.33	7-26	.26	12-16	.75	12	25	37 35.7	24	10	8	1	6	65 63.6
ILLINOIS ST.	12/21/	77-56	W	19-53	.35	8-28	.28	10-13	.76	11	22	33 35.5	19	14	16	1	0	56 63.0
TEMPLE	01/02/	78-73	W	24-53	.45	13-27	.48	12-15	.80	7	16	23 34.5	21	19	14	3	12	73 63.8
at UConn	01/05/	65-53	W	19-59	.32	6-20	.30	9-11	.81	17	20	37 34.7	24	9	18	0	5	53 63.0
EAST CAROLINA	01/13/	76-65	W	23-58	.39	5-19	.26	14-24	.58	10	28	38 34.9	31	12	14	0	5	65 63.1
at Wichita St.	01/16/	67-75	L	27-52	.51	4-15	.26	17-18	.94	8	27	35 34.9	20	13	11	5	2	75 63.9
Opponents		1022		373-959	.389	114-356	.320	162-263	.616	188	371	559 34.9	370	203	200	37	84 ′	1022 63.9
UCF		1202		410-852	.481	112-304	.368	270-431	.626	157	450	607 37.9	260	221	180	79	95 ′	1202 75.1

Games played: 16 Points/game: 63.9 FG Pct: 38.9 3FG Pct: 32.0 FT Pct: 61.6 Rebounds/game: 34.9 Assists/game: 12.7 Turnovers/game: 12.5 Assist/turnover ratio: 1.0 Steals/game: 5.3

Blocks/game: 2.3

CATEGORY LEADERS

Orlando's Hometown Team Statistics UCF Category Leaders (as of Jan 17, 2019) All games

Points	G	Pts	Pts/G	Scoring Average	G	Pts	Avg/G
Taylor,B.J.	16	275	17.2	Taylor,B.J.	16	275	17.2
Dawkins, Aubrey	16	260	16.3	Dawkins, Aubrey	16	260	16.3
Fall,Tacko	16	163	10.2	Fall,Tacko	16	163	10.2
Allen,Terrell	16	132	8.3	Allen,Terrell	16	132	8.3
Smith,Collin	16	122	7.6	Smith, Collin	16	122	7.6
Brown,Chad	16	80	5.0	Brown, Chad	16	80	5.0
DeJesus,Ceasar	15	65	4.3	DeJesus,Ceasar	15	65	4.3
Bertz,Frank	16	50	3.1	Griffin,Dayon	11	46	4.2
Griffin,Dayon	11	46	4.2	Bertz,Frank	16	50	3.1
McSpadden,Chance	7	6	0.9	Grant, Xavier	3	3	1.0
Grant, Xavier	3	3	1.0	McSpadden,Chance	7	6	0.9
Grane/Advici	•		110	Anders,Ryan	3	0	0.0
				Renaud,Levy	3	0	0.0
				Rendud, Levy	3	Ū	0.0
FG Percentage	FG	Att	Pct	Field Goal Attempts	G	Att	Att/G
Grant,Xavier	1	1	1.000	Dawkins, Aubrey	16	192	12.0
Fall,Tacko	70	89	.787	Taylor,B.J.	16	178	11.1
Brown,Chad	31	61	.508	Smith,Collin	16	96	6.0
DeJesus,Ceasar	23	46	.500	Allen,Terrell	16	91	5.7
Allen,Terrell	44	91	.484	Fall,Tacko	16	89	5.6
Dawkins, Aubrey	91	192	.474				
Smith,Collin	44	96	.458	Field Goals Made	G	Made	Made/G
Griffin,Dayon	16	39	.410	Dawkins, Aubrey	16	91	5.7
Taylor,B.J.	71	178	.399	Taylor,B.J.	16	71	4.4
Bertz,Frank	17	48	.354	Fall,Tacko	16	70	4.4
McSpadden,Chance	2	7	.286	Smith,Collin	16	44	2.8
Renaud,Levy	0	2	.000	Allen,Terrell	16	44	2.8
Anders,Ryan	0	2	.000	, , ,			
3-Point Percentage	3FG	Att	Pct	3-Point FG Attempts	G	Att	Att/G
Grant, Xavier	1	1	1.000	Dawkins, Aubrey	16	89	5.6
Allen,Terrell	17	33	.515	Taylor,B.J.	16	79	4.9
Taylor,B.J.	30	79	.380	Bertz,Frank	16	35	2.2
Dawkins, Aubrey	32	89	.360	Allen,Terrell	16	33	2.1
DeJesus,Ceasar	5	14	.357	Griffin,Dayon	11	27	2.5
Bertz,Frank	12	35	.343	Griffin, Bayon		۷,	2.3
Smith,Collin	6	20	.300	3-Point FG Made	G	Made	Made/G
Griffin,Dayon	8	27	.296	Dawkins, Aubrey	16	32	2.0
McSpadden,Chance	1	4	.250	Taylor,B.J.	16	30	1.9
Anders,Ryan	0	1	.000	Allen,Terrell	16	17	1.1
	0	1	.000	Bertz,Frank	16	12	0.8
Brown,Chad	U	1	.000	•	11	8	
				Griffin,Dayon	11	0	0.7
Free Throw Percent	FG	Att	Pct	Free Throw Attempts	G	Att	Att/G
DeJesus,Ceasar	14	16	.875	Taylor,B.J.	16	136	8.5
Dawkins, Aubrey	46	56	.821	Fall,Tacko	16	82	5.1
Bertz,Frank	4	5	.800	Dawkins, Aubrey	16	56	3.5
Taylor,B.J.	103	136	.757	Smith, Collin	16	48	3.0
Griffin,Dayon	6	9	.667	Allen,Terrell	16	41	2.6
Allen,Terrell	27	41	.659	· ,			
Smith,Collin	28	48	.583	Free Throws Made	G	Made	Made/G
Brown,Chad	18	32	.563	Taylor,B.J.	16	103	6.4
Fall,Tacko	23	82	.280	Dawkins, Aubrey	16	46	2.9
McSpadden,Chance	1	6	.167	Smith,Collin	16	28	1.8
	-	Ū	.10,	Allen,Terrell	16	27	1.7
				7.11.6117.1.611.611	10	_,	1.7

CATEGORY LEADERS

Orlando's Hometown Team Statistics UCF Category Leaders (as of Jan 17, 2019) All games

Rebounds	G	Reb	Reb/G	Assists	G	No.	Ast/G
Fall,Tacko	16	113	7.1	Allen,Terrell	16	73	4.6
Smith,Collin	16	90	5.6	Taylor,B.J.	16	46	2.9
Dawkins,Aubrey	16	87	5.4	Smith,Collin	16	25	1.6
Brown,Chad	16	78	4.9	Dawkins, Aubrey	16	23	1.4
Allen,Terrell	16	58	3.6	DeJesus,Ceasar	15	17	1.1
Rebound Average	G	Reb	Avg/G	Steals	G	No.	StI/G
Fall,Tacko	16	113	7.1	Allen,Terrell	16	21	1.3
Smith,Collin	16	90	5.6	Dawkins, Aubrey	16	15	0.9
Dawkins, Aubrey	16	87	5.4	Taylor,B.J.	16	15	0.9
Brown,Chad	16	78	4.9	Griffin,Dayon	11	10	0.9
Allen,Terrell	16	58	3.6	Bertz,Frank	16	9	0.6
Offensive Rebounds	G	No.	Avg/G	Blocked Shots	G	No.	Blk/G
Fall,Tacko	16	37	2.3	Fall,Tacko	16	49	3.1
Smith,Collin	16	22	1.4	Brown,Chad	16	18	1.1
Brown,Chad	16	21	1.3	Dawkins, Aubrey	16	6	0.4
Dawkins,Aubrey	16	14	0.9	Smith,Collin	16	4	0.3
Bertz,Frank	16	9	0.6	Griffin,Dayon	11	1	0.1
				DeJesus,Ceasar	15	1	0.1
Defensive Rebounds	G	No.	Avg/G				
Fall,Tacko	16	76	4.8	Minutes	G	No.	Min/G
Dawkins, Aubrey	16	73	4.6	Taylor,B.J.	16	544	34.0
Smith,Collin	16	68	4.3	Dawkins, Aubrey	16	529	33.1
Brown,Chad	16	57	3.6	Allen,Terrell	16	501	31.3
Allen,Terrell	16	54	3.4	Fall,Tacko	16	407	25.4
				Smith,Collin	16	347	21.7
Fouls	G	No.	Per/G	Turnovers	G	No.	TO/G
Smith,Collin	16	53	3.3	Taylor,B.J.	16	30	1.9
Fall,Tacko	16	41	2.6	Smith,Collin	16	29	1.8
Dawkins,Aubrey	16	39	2.4	Dawkins, Aubrey	16	27	1.7
Allen,Terrell	16	34	2.1	Fall,Tacko	16	27	1.7
Taylor,B.J.	16	26	1.6	Allen,Terrell	16	23	1.4
Foulouts	G	No.					
Smith,Collin	16	2					
Brown,Chad	16	1					

UCF TEAM HIGHS

Orlando's Hometown Team Statistics UCF Team High/Low Analysis (as of Jan 17, 2019) All games

UCF - TEAM GAME HIGHS

POINTS	95		GA. SOUTHERN (12/11/18)
	90		STETSON (12/16/18)
	84		RIDER (11/06/18)
	79		FLA. ATLANTIC (11/11/18)
	78		TEMPLE (01/02/19)
	78		vs Western Ky. (11/18/18)
FIELD GOALS MADE	33		GA. SOUTHERN (12/11/18)
	32		vs Saint Joseph's (11/16/18)
FIELD GOAL ATTEMPTS	66		GA. SOUTHERN (12/11/18)
	62		STETSON (12/16/18)
FIELD GOAL PERCENTAGE	.604	(29-48)	TEMPLE (01/02/19)
	.571	(20-35)	at UConn (01/05/19)
3 PT FIELD GOALS MADE	12	,	GA. SOUTHERN (12/11/18)
	10		STETSON (12/16/18)
	10		vs Western Ky. (11/18/18)
	10		vs Saint Joseph's (11/16/18)
3 PT FG ATTEMPTS	28		STETSON (12/16/18)
	27		GA. SOUTHERN (12/11/18)
3 PT FG PERCENTAGE	.500	(10-20)	vs Western Ky. (11/18/18)
	.476	(10-21)	vs Saint Joseph's (11/16/18)
FREE THROWS MADE	25	,	RIDER (11/06/18)
	23		ALABAMA (11/29/18)
FREE THROW ATTEMPTS	45		RIDER (11/06/18)
	41		EAST CAROLINA (01/13/19)
FREE THROW PERCENTAGE	.783	(18-23)	at Mizzou (12/02/18)
	.750	(3-4)	vs Saint Joseph's (11/16/18)
REBOUNDS	51		NORTHERN KY. (11/24/18)
	47		STETSON (12/16/18)
	47		GRAMBLING (12/08/18)
	47		RIDER (11/06/18)
ASSISTS	20		vs Western Ky. (11/18/18)
	18		STETSON (12/16/18)
	18		GA. SOUTHERN (12/11/18)
STEALS	12		at UConn (01/05/19)
	11		EAST CAROLINA (01/13/19)
BLOCKED SHOTS	10		RIDER (11/06/18)
	8		at Mizzou (12/02/18)
TURNOVERS	16		at UConn (01/05/19)
	15		at Mizzou (12/02/18)
FOULS	22		RIDER (11/06/18)
	19		at Wichita St. (01/16/19)
	19		EAST CAROLINA (01/13/19)
	19		FLA. ATLANTIC (11/11/18)

OPPONENT TEAM HIGHS

Orlando's Hometown Team Statistics UCF High/Low Analysis (as of Jan 17, 2019) All games

Opponent - GAME HIGHS

POINTS	88		GA. SOUTHERN (12/11/18)
	80		FLA. ATLANTIC (11/11/18)
	75		at Wichita St. (01/16/19)
	73		TEMPLE (01/02/19)
	70		RIDER (11/06/18)
FIELD GOALS MADE	37		GA. SOUTHERN (12/11/18)
	28		FLA. ATLANTIC (11/11/18)
FIELD GOAL ATTEMPTS	69		STETSON (12/16/18)
	69		RIDER (11/06/18)
FIELD GOAL PERCENTAGE	.544	(37-68)	GA. SOUTHERN (12/11/18)
	.519	(27-52)	• • • •
3 PT FIELD GOALS MADE	13	,	TEMPLE (01/02/19)
	12		at Mizzou (12/02/18)
	12		FLA. ATLANTIC (11/11/18)
3 PT FG ATTEMPTS	34		FLA. ATLANTIC (11/11/18)
	31		NORTHERN KY. (11/24/18)
3 PT FG PERCENTAGE	.481	(13-27)	TEMPLE (01/02/19)
	.438	(7-16)	GA. SOUTHERN (12/11/18)
FREE THROWS MADE	17	,	at Wichita St. (01/16/19)
	14		EAST CAROLINA (01/13/19)
	14		vs Western Ky. (11/18/18)
FREE THROW ATTEMPTS	24		EAST CAROLINA (01/13/19)
	24		RIDER (11/06/18)
FREE THROW PERCENTAGE	.944	(17-18)	at Wichita St. (01/16/19)
	.818	(9-11)	at UConn (01/05/19)
REBOUNDS	47		RIDER (11/06/18)
	46		ALABAMA (11/29/18)
ASSISTS	19		TEMPLE (01/02/19)
	17		GA. SOUTHERN (12/11/18)
STEALS	12		TEMPLE (01/02/19)
	7		GA. SOUTHERN (12/11/18)
	7		vs Western Ky. (11/18/18)
BLOCKED SHOTS	5		at Wichita St. (01/16/19)
	5		ALABAMA (11/29/18)
TURNOVERS	18		at UConn (01/05/19)
	17		RIDER (11/06/18)
FOULS	32		RIDER (11/06/18)
	31		EAST CAROLINA (01/13/19)

UCF TEAM LOWS

Orlando's Hometown Team Statistics UCF High/Low Analysis (as of Jan 17, 2019) All games

UCF - GAME LOWS

POINTS	62		at Mizzou (12/02/18)
	65		at UConn (01/05/19)
	66		NORTHERN KY. (11/24/18)
	67		at Wichita St. (01/16/19)
	68		vs Cal St. Fullerton (11/15/18)
FIELD GOALS MADE	19		at Mizzou (12/02/18)
	20		GRAMBLING (12/08/18)
	20		at UConn (01/05/19)
FIELD GOAL ATTEMPTS	35		at UConn (01/05/19)
	40		at Mizzou (12/02/18)
FIELD GOAL PERCENTAGE	.408	(20-49)	GRAMBLING (12/08/18)
	.414	(24-58)	EAST CAROLINA (01/13/19)
3 PT FIELD GOALS MADE	4	,	vs Cal St. Fullerton (11/15/18)
	4		TEMPLE (01/02/19)
3 PT FG ATTEMPTS	11		TEMPLE (01/02/19)
	11		at UConn (01/05/19)
3 PT FG PERCENTAGE	.227	(5-22)	RIDER (11/06/18)
	.240	(6-25)	EAST CAROLINA (01/13/19)
FREE THROWS MADE	3	,	vs Saint Joseph's (11/16/18)
	10		ILLINOIS ST. (12/21/18)
FREE THROW ATTEMPTS	4		vs Saint Joseph's (11/16/18)
	15		ILLINOIS ST. (12/21/18)
FREE THROW PERCENTAGE	.472	(17-36)	NORTHERN KY. (11/24/18)
	.500	(12-24)	vs Western Ky. (11/18/18)
REBOUNDS	22	•	at Wichita St. (01/16/19)
	23		at UConn (01/05/19)
ASSISTS	9		at Mizzou (12/02/18)
	10		at Wichita St. (01/16/19)
STEALS	1		NORTHERN KY. (11/24/18)
	1		GA. SOUTHERN (12/11/18)
BLOCKED SHOTS	2		FLA. ATLANTIC (11/11/18)
	3		vs Western Ky. (11/18/18)
	3		TEMPLE (01/02/19)
	3		at UConn (01/05/19)
	3		EAST CAROLINA (01/13/19)
	3		at Wichita St. (01/16/19)
TURNOVERS	6		STETSON (12/16/18)
	8		ILLINOIS ST. (12/21/18)
	8		at Wichita St. (01/16/19)
FOULS	12		at UConn (01/05/19)
	13		vs Saint Joseph's (11/16/18)

OPPONENT TEAM LOWS

Orlando's Hometown Team Statistics UCF High/Low Analysis (as of Jan 17, 2019) All games

Opponent - GAME LOWS

POINTS	45		GRAMBLING (12/08/18)
	52		vs Cal St. Fullerton (11/15/18)
	53		NORTHERN KY. (11/24/18)
	53		at UConn (01/05/19)
	56		ILLINOIS ST. (12/21/18)
FIELD GOALS MADE	17		GRAMBLING (12/08/18)
	19		vs Cal St. Fullerton (11/15/18)
	19		NORTHERN KY. (11/24/18)
	19		ILLINOIS ST. (12/21/18)
	19		at UConn (01/05/19)
FIELD GOAL ATTEMPTS	52		at Wichita St. (01/16/19)
	53		ILLINOIS ST. (12/21/18)
	53		TEMPLE (01/02/19)
FIELD GOAL PERCENTAGE	.293	(17-58)	GRAMBLING (12/08/18)
	.322	(19-59)	NORTHERN KY. (11/24/18)
	.322	(19-59)	at UConn (01/05/19)
3 PT FIELD GOALS MADE	3		GRAMBLING (12/08/18)
	4		vs Cal St. Fullerton (11/15/18)
	4		vs Western Ky. (11/18/18)
	4		at Wichita St. (01/16/19)
3 PT FG ATTEMPTS	12		vs Western Ky. (11/18/18)
	15		at Wichita St. (01/16/19)
3 PT FG PERCENTAGE	.188	(3-16)	GRAMBLING (12/08/18)
	.208	(5-24)	ALABAMA (11/29/18)
FREE THROWS MADE	6		vs Saint Joseph's (11/16/18)
	6		at Mizzou (12/02/18)
FREE THROW ATTEMPTS	11		at Mizzou (12/02/18)
	11		at UConn (01/05/19)
FREE THROW PERCENTAGE	.375	(9-24)	RIDER (11/06/18)
	.412	(7-17)	NORTHERN KY. (11/24/18)
REBOUNDS	23		TEMPLE (01/02/19)
	25		vs Saint Joseph's (11/16/18)
ASSISTS	6		GRAMBLING (12/08/18)
	7		at Mizzou (12/02/18)
STEALS	0		ILLINOIS ST. (12/21/18)
	2		NORTHERN KY. (11/24/18)
	2		at Wichita St. (01/16/19)
BLOCKED SHOTS	0		at Mizzou (12/02/18)
	0		at UConn (01/05/19)
	0		EAST CAROLINA (01/13/19)
TURNOVERS	6		NORTHERN KY. (11/24/18)
	8		STETSON (12/16/18)
FOULS	9		vs Saint Joseph's (11/16/18)
	19		GA. SOUTHERN (12/11/18)
	19		ILLINOIS ST. (12/21/18)

Official Basketball Box Score -- Game Totals -- Final Statistics Rider vs UCF 11/06/18 6:30 pm at Orlando, Fla. (CFE Arena)

Rider 70 • 0-1

			Total	3-Ptr		Rel	ooun	ıds ˌ							
##	Player		FG-FGA	FG-FGA	FT-FTA	Off	Def	Tot	PF	TP	Α	TO	Blk	Stl	Min
14	Dimencio Vaughn	f	6-9	1-2	1-4	2	3	5	5	14	0	1	0	0	17
20	Tyere Marshall	f	4-11	0-0	3-5	3	2	5	3	11	2	3	0	1	21
02	Jordan Allen	g	2-6	1-5	0-0	0	4	4	2	5	1	2	0	0	26
12	Anthony Durham	g	2-5	0-0	1-1	0	2	2	4	5	2	0	0	0	24
23	Stevie Jordan	g	3-8	1-2	1-2	0	3	3	2	8	4	6	0	1	32
10	Ajiri Ogemuno-Johnso		0-2	0-0	1-2	1	0	1	0	1	0	0	0	0	7
11	Devine Eke		1-1	0-0	0-2	1	0	1	5	2	1	0	0	1	8
13	Frederick Scott		4-9	2-2	1-5	1	5	6	2	11	0	2	0	1	20
15	Karamoko Cisse		0-1	0-0	0-0	1	1	2	4	0	1	0	0	0	4
22	Kimar Williams		2-8	0-0	0-0	0	3	3	4	4	4	0	0	2	23
32	Ahmad Gilbert		3-9	2-6	1-3	1	2	3	1	9	0	3	1	0	17
	Team					6	6	12							
	Totals		27-69	7-17	9-24	16	31	47	32	70	15	17	1	6	199

FG % 1st Half: 12-30 40.0% 2nd half: 15-39 38.5% Game: 27-69 39.1% 3F6 % 1st Half: 5-9 55.6% 2nd half: 2-8 25.0% Game: 7-17 41.2% FT% 1st Half: 5-11 45.5% 2nd half: 4-13 30.8% Game: 9-24 37.5%

UCF 84 • 1-0

			Total	3-Ptr		Rel	ooun	ıds .							
##	Player		FG-FGA	FG-FGA	FT-FTA	Off	Def	Tot	PF	TP	Α	TO	Blk	Stl	Min
35	Smith,Collin	f	4-10	0-1	6-15	6	7	13	3	14	3	1	1	0	30
24	Fall,Tacko	С	2-2	0-0	0-2	0	6	6	4	4	0	1	5	0	17
01	Taylor,B.J.	g	5-13	2-4	10-14	1	1	2	1	22	4	2	0	1	33
02	Allen,Terrell	g	4-6	1-2	4-5	1	4	5	2	13	4	1	0	0	30
15	Dawkins, Aubrey	g	5-14	1-8	5-7	1	9	10	2	16	0	3	2	2	31
04	DeJesus,Ceasar		3-5	0-1	0-1	1	1	2	1	6	1	1	0	1	15
10	Griffin,Dayon		2-4	1-3	0-0	1	1	2	2	5	1	1	0	1	20
20	Bertz,Frank		0-1	0-1	0-0	0	0	0	2	0	1	0	0	0	2
21	Brown,Chad		1-1	0-0	0-0	0	2	2	5	2	0	0	2	0	14
22	McSpadden,Chance		1-3	0-2	0-1	0	2	2	0	2	0	1	0	0	8
	Team					1	2	3							
	Totals		27-59	5-22	25-45	12	35	47	22	84	14	11	10	5	200

FG % 1st Half: 17-36 47.2% 2nd half: 10-23 43.5% Game: 27-59 45.8% 3FG % 1st Half: 4-13 30.8% 2nd half: 1-9 11.1% Game: 5-22 22.7% FT % 1st Half: 5-15 33.3% 2nd half: 20-30 66.7% Game: 25-45 55.6%

Officials: Sean Casady, Bill Jacobson, Josue Nieves Technical fouls: Rider-None. UCF-None. Attendance: 4870

Score by periods	1st	2nd	Total
Rider	34	36	70
UCF	43	41	84

Last FG - RIDER 2nd-00:36, UCF 2nd-02:18. Largest lead - RIDER by 7 1st-15:33, UCF by 24 2nd-11:02. RIDER led for 17:07. UCF led for 21:53. Game was tied for 01:00.

	In	Off	2nd	Fast	
Points	Paint	T/O	Chance	Break	Bench
RIDER	30	15	21	6	27
UCF	42	22	9	17	15

Official Basketball Box Score -- Game Totals -- Final Statistics UCF vs Cal St. Fullerton 11/15/18 1:30 pm at HTC Center (Conway, SC)

UCF 68 • 2-1

			Total	3-Ptr		Re	boun	ds							
##	Player		FG-FGA	FG-FGA	FT-FTA	Off	Def	Tot	PF	TP	Α	то	Blk	StI	Min
35	Smith,Collin	f	4-11	0-2	4-7	2	3	5	4	12	1	4	0	0	27
24	Fall,Tacko	С	5-7	0-0	2-4	2	8	10	4	12	2	1	3	0	20
01	Taylor,B.J.	g	4-12	2-3	4-4	0	2	2	2	14	2	1	0	1	31
02	Allen,Terrell	g	3-7	1-2	0-0	0	3	3	1	7	4	0	0	2	33
15	Dawkins, Aubrey	g	6-12	1-6	0-0	1	3	4	2	13	0	2	0	2	32
04	DeJesus,Ceasar		1-4	0-1	0-0	0	3	3	1	2	0	1	0	0	24
20	Bertz,Frank		0-2	0-1	0-0	1	4	5	1	0	0	1	0	1	11
21	Brown,Chad		3-5	0-0	2-2	2	3	5	2	8	2	0	2	0	20
22	McSpadden,Chance		0-0	0-0	0-2	1	1	2	0	0	1	0	0	1	2
	Team					4	2	6				1			
	Totals		26-60	4-15	12-19	13	32	45	17	68	12	11	5	7	200
3F	FG % 1st Half: 13-32 40.6% FG % 1st Half: 3-9 33.3% FT % 1st Half: 3-6 50.0%	2r	nd half: 1	3-28 46. 1-6 16. -13 69.	7% Gai	me:	26-60 4-15 12-19	2	3.3% 6.7% 3.2%						Deadba debound 3

Cal St. Fullerton 52 • 1-2

		Total	3-Ptr		Re	boun	ds							
##	Player	FG-FGA	FG-FGA	FT-FTA	Off	Def	Tot	PF	TP	Α	TO	Blk	StI	Min
05	Clare, Davon	1-4	0-2	0-0	1	2	3	3	2	2	1	1	1	28
24	Pitts, Josh	0-0	0-0	0-0	1	0	1	2	0	0	1	0	0	7
00	Allman, Kyle	3-12	1-3	4-5	0	1	1	2	11	1	2	0	0	34
10	Awosika, Austen	0-3	0-1	3-6	0	4	4	1	3	4	1	0	0	27
14	Ahmad, Khalil	6-18	2-7	1-1	2	2	4	1	15	1	3	0	4	30
01	Smith, Jamal	0-3	0-1	0-0	0	3	3	5	0	3	2	1	0	23
11	Arnold, Wayne	2-4	1-3	0-0	1	1	2	0	5	0	0	0	0	6
21	Heinzl, Dominik	0-0	0-0	0-0	0	1	1	0	0	0	1	1	0	11
22	Kuljuhovic, Amel	0-3	0-0	0-2	0	0	0	0	0	0	0	0	0	5
33	Wang, Johnny	2-2	0-0	2-4	0	4	4	2	6	0	0	1	0	18
34	Rowe, Jackson	5-6	0-0	0-0	0	2	2	4	10	1	1	0	- 1	11
	Team				3	5	8							
	Totals	19-55	4-17	10-18	8	25	33	20	52	12	12	4	6	200

FG % 1st Half: 7-28 25.0% 2nd half: 12-27 44.4% 3FG % 1st Half: 2-9 22.2% 2nd half: 2-8 25.0% FT % 1st Half: 6-12 50.0% 2nd half: 4-6 66.7%

Officials: Mike Eades, Bret Smith, Kevin Mathis Technical fouls: UCF-None. Cal St. Fullerton-None. Altendance: 1317 2018-19 Men's Basketball. Round: 0. Cal St. Fullerton vs UCF. Played at .

Score by periods	1st	2nd	Total
UCF	32	36	68
Cal St. Fullerton	22	30	52

Last FG - UCF 2nd-01:37, CSF 2nd-01:31. Largest lead - UCF by 26 2nd-08:17, CSF by 3 1st-06:15. UCF led for 35:31. CSF led for 02:02. Game was tied for 02:27.

Official Basketball Box Score -- Game Totals -- Final Statistics Fla. Atlantic vs UCF 11/11/18 3:00 pm at Orlando, Fla. (CFE ARENA)

Fla. Atlantic 80 • 2-0

			Total	3-Ptr		Reb	ooun	ıds							
##	Player		FG-FGA	FG-FGA	FT-FTA	Off	Def	Tot	PF	TP	Α	TO	Blk	Stl	Min
04	Xavian Stapleton	f	6-13	2-7	0-0	6	4	10	2	14	2	4	0	2	29
15	Jailyn Ingram	f	5-6	2-3	0-0	1	0	1	5	12	2	1	1	1	22
25	Karlis Silins	f	3-4	1-2	4-5	0	1	1	4	11	2	0	0	0	10
03	Anthony Adger	g	7-12	4-6	1-2	1	1	2	3	19	0	0	0	1	30
11	Michael Forrest	g	2-11	1-5	1-2	1	1	2	3	6	4	3	0	2	25
00	Jaylen Sebree		2-5	1-3	2-3	0	7	7	2	7	1	1	0	0	24
01	Madiaw Niang		0-4	0-3	2-2	3	0	3	3	2	0	0	0	0	9
10	Kevaughn Ellis		0-0	0-0	0-0	0	0	0	0	0	0	0	0	0	0+
12	Aleksandar Zecevic		0-1	0-0	0-0	1	3	4	2	0	0	1	0	0	10
21	Simeon Lepichev		2-5	0-3	0-2	2	2	4	1	4	0	1	0	0	19
23	Richardson Maitre		1-6	1-2	2-2	0	2	2	2	5	3	2	0	0	17
24	Cedric Jackson		0-0	0-0	0-0	0	0	0	0	0	0	0	0	0	2
	Team					2	2	4							
	Totals		28-67	12-34	12-18	17	23	40	27	80	14	13	1	6	197

FG % 1st Half: 9-30 30.0% 2nd half: 19-37 51.4% Game: 28-67 41.8% 3FG % 1st Half: 5-18 27.8% 2nd half: 7-16 43.8% Game: 12-34 35.3% FT% 1st Half: 8-11 7.27% 2nd half: 4-7 57.1% Game: 12-18 65.2%

UCF 79 • 1-1

			Total	3-Ptr		Reb	ooun	ds .							
##	Player		FG-FGA	FG-FGA	FT-FTA	Off	Def	Tot	PF	TP	Α	TO	Blk	StI	Min
35	Smith,Collin	f	2-5	0-1	0-2	1	1	2	5	4	3	3	0	0	21
24	Fall,Tacko	С	4-4	0-0	1-4	1	6	7	3	9	1	3	0	0	23
01	Taylor,B.J.	g	9-14	1-3	10-12	1	1	2	2	29	0	0	0	1	36
02	Allen,Terrell	g	3-7	2-4	0-0	0	2	2	2	8	5	1	0	0	28
15	Dawkins, Aubrey	g	6-16	1-6	3-3	2	3	5	2	16	1	1	0	0	31
04	DeJesus,Ceasar		2-3	1-2	0-0	0	2	2	1	5	4	1	0	2	20
20	Bertz,Frank		0-4	0-3	2-2	0	3	3	2	2	0	2	0	1	10
21	Brown,Chad		1-2	0-0	1-2	3	2	5	0	3	0	0	2	1	19
22	McSpadden,Chance		1-1	1-1	0-1	1	0	1	2	3	0	1	0	0	11
	Team					3	6	9				1			
	Totals		28-56	6-20	17-26	12	26	38	19	79	14	13	2	5	199

FG % 1st Half: 12-26 46.2% 2nd half: 16-30 53.3% Game: 28-56 50.0% 3FG % 1st Half: 2-10 20.0% 2nd half: 4-10 40.0% Game: 6-20 30.0% FT % 1st Half: 11-16 68.8% 2nd half: 6-10 60.0% Game: 17-26 55.4%

Officials: Ron Groover, R.B. Clyburn, Rodrick Dixon Technical fouls: Fla. Atlantic-None. UCF-None. Attendance: 4304

Score by periods	1st	2nd	Total		In	Off	2nd	Fast	
la. Atlantic	31	49	80	Points	Paint	T/O	Chance	Break	В
ICF	37	42	79	FAU UCF	24 40	14 18	12	12	

Last FG - FAU 2nd-00:01, UCF 2nd-00:07. Largest lead - FAU by 2 2nd-12:25, UCF by 20 1st-08:38. FAU led for 01:12. UCF led for 36:56. Game was tied for 01:52.

Official Basketball Box Score -- Game Totals -- Final Statistics Saint Joseph's vs UCF 11/16/18 1:30 pm at HTC Center (Conway, SC)

Saint Joseph's 57 • 3-0

		Total	1 1 1				ds .							
##	Player	FG-FGA	FG-FGA	FT-FTA	Off	Def	Tot	PF	TP	Α	TO	Blk	StI	Min
02	Brown, Charlie f	10-17	4-8	4-7	4	2	6	2	28	2	3	0	0	37
12	Longpre,Anthony f	2-6	1-3	1-2	0	2	2	0	6	1	1	0	0	24
33	Funk,Taylor f	6-11	4-5	0-0	2	4	6	2	16	1	0	1	4	30
00	Kimble,Lamarr g	0-5	0-1	0-0	0	0	0	2	0	3	5	0	0	29
03	Bynum, Jared g	3-8	0-2	0-0	0	2	2	0	6	4	0	0	1	34
10	Holston, Troy	0-1	0-1	0-0	0	0	0	0	0	0	1	0	0	5
15	Clover,Chris	0-4	0-3	0-0	0	0	0	0	0	0	0	0	0	10
21	Edwards,Lorenzo	0-1	0-1	0-0	1	1	2	0	0	0	0	1	0	10
23	Lodge,Markell	0-1	0-0	0-2	0	0	0	1	0	0	0	0	1	3
24	Oliva,Pierfrancesco	0-1	0-1	1-2	1	4	5	2	1	1	1	1	0	18
	Team				2	0	2							
	Totals	21-55	9-25	6-13	10	15	25	9	57	12	11	3	6	200

 2nd half:
 10-25
 40.0%
 Game:
 21-55
 38.2%

 2nd half:
 1-8
 12.5%
 Game:
 9-25
 36.0%

 2nd half:
 6-11
 54.5%
 Game:
 6-13
 46.2%
 FT % 1st Half:

UCF 77 • 2-1

		l otal	3-Ptr		Re	boun	ds							
##	Player	FG-FGA	FG-FGA	FT-FTA	Off	Def	Tot	PF	TP	Α	TO	Blk	StI	Min
35	Smith,Collin	1-3	0-0	0-0	1	2	3	2	2	1	2	0	1	15
24	Fall,Tacko	6-8	0-0	0-0	3	6	9	1	12	1	3	4	1	21
01	Taylor,B.J.	2-7	1-4	0-0	0	2	2	3	5	2	2	0	0	33
02	Allen,Terrell	8-11	4-5	2-2	0	3	3	3	22	6	1	0	3	38
15	Dawkins, Aubrey	5-11	2-6	1-2	0	6	6	2	13	0	1	0	- 1	34
04	DeJesus,Ceasar	3-5	1-2	0-0	2	1	3	1	7	1	1	0	0	20
20	Bertz,Frank	4-6	2-4	0-0	1	3	4	0	10	2	0	0	2	20
21	Brown,Chad	3-7	0-0	0-0	2	2	4	1	6	1	1	0	0	16
22	McSpadden,Chance	0-0	0-0	0-0	0	1	1	0	0	0	0	0	0	3
	Team				2	3	5				2			
	Totale	32.58	10_21	3.4	11	20	40	13	77	1/1	13	- 1	Ω	200

FG % 1st Half: 17-33 51.5% 2nd half: 15-25 60.0% Game: 32-58 55.2% 3FG % 1st Half: 6-13 46.2% 2nd half: 4-8 50.0% Game: 10-21 47.6% FT% 1st Half: 0-0 0.0% 2nd half: 3-4 75.0% Game: 3-4 75.0%

Officials: Lee Cassell, Kelly Self, Mike Roberts Technical fouls: Saint Joseph's-None. UCF-None. Attendance: 1050 Myrtle Beach Invitational Game 6.

Score by perious	151	ZIIU	I Otal
Saint Joseph's	30	27	57
UCF	40	37	77

Last FG - SJU 2nd-02:34, UCF 2nd-00:34. Largest lead - SJU by 3 1st-17:44, UCF by 23 2nd-09:14. SJU led for 01:52. UCF led for 34:18. Game was tied for 03:50.

Score tied - 4 times. Lead changed - 4 times



Official Basketball Box Score -- Game Totals -- Final Statistics UCF vs Western Ky. 11/18/18 6:30 pm at HTC Center (Conway, SC)

UCF 78 • 4-1

			Total 3-Ptr Rebounds												
##	Player		FG-FGA	FG-FGA	FT-FTA	Off	Def	Tot	PF	TP	Α	TO	Blk	StI	Min
35	Smith,Collin	f	1-3	0-0	0-0	2	6	8	4	2	0	2	0	0	17
24	Fall,Tacko	С	6-8	0-0	1-9	2	4	6	3	13	2	2	2	0	25
01	Taylor,B.J.	g	3-11	2-4	5-7	1	0	1	0	13	4	2	0	1	37
02	Allen,Terrell	g	2-5	0-0	4-6	0	2	2	2	8	7	1	0	4	35
15	Dawkins, Aubrey	g	8-13	5-9	0-0	0	4	4	3	21	4	0	0	0	38
04	DeJesus,Ceasar		2-3	0-0	0-0	0	2	2	0	4	2	2	0	1	17
20	Bertz,Frank		3-9	3-7	2-2	1	2	3	1	11	1	1	0	1	18
21	Brown,Chad		3-3	0-0	0-0	1	4	5	4	6	0	1	1	0	13
	Team					4	1	5							
	Totals		28-55	10-20	12-24	11	25	36	17	78	20	11	3	7	200
3	FG % 1st Half: 12-27 FG % 1st Half: 3-9 FT % 1st Half: 1-6	33.3% 2r	nd half: 7	6-28 57. -11 63.6 I-18 61.	6% Gar	ne:	28-55 10-20 12-24	5	0.9% 0.0% 0.0%						Deadball Rebounds 5

Western Kv. 62 • 2-1

			Total	3-Ptr		Re	boun	ds							
##	Player		FG-FGA	FG-FGA	FT-FTA	Off	Def	Tot	PF	TP	Α	TO	Blk	StI	Min
02	SAVAGE, Jared	f	5-11	2-6	0-0	0	1	1	5	12	2	1	0	0	36
13	MURRAY, Desean	f	0-1	0-0	4-4	2	1	3	3	4	1	2	0	1	16
23	BASSEY, Charles	С	10-18	1-1	4-9	5	5	10	3	25	1	3	1	2	33
04	ANDERSON, Josh	g	0-5	0-1	0-0	0	2	2	4	0	5	2	1	2	26
11	HOLLINGSWORTH, T.	g	4-13	1-3	5-6	0	2	2	2	14	1	1	0	1	38
00	SMITH, Tolu		0-0	0-0	0-0	0	2	2	3	0	0	0	0	0	7
14	NELSON, Marek		1-3	0-0	1-2	1	0	1	1	3	0	1	1	1	15
20	BANTON, Dalano		2-4	0-1	0-0	0	7	7	3	4	4	3	1	0	23
21	OHMER, Jake		0-0	0-0	0-0	0	0	0	0	0	1	2	0	0	6
	Team					3	3	6							
	Totals		22-55	4-12	14-21	11	23	34	24	62	15	15	4	7	200
	FG % 1st Half: 13-34 38.2% FG % 1st Half: 3-7 42.9%			-21 42.9			22-55 4-12		0.0%						Deadball debounds
	FT % 1st Half: 3-6 50.0%			-15 73			14-21		6.7%						4

Officials: Mike Eades,Mike Roberts,Gerry Pollard Technical fouls: UCF-Smith,Collin. Western Ky.-ANDERSON, Josh. Attendance: 3018 Myrtle Beach Invitational Championship Game

Score by periods	1st	2nd	Total
UCF	28	50	78
Western Kv	32	30	62

Official Basketball Box Score -- Game Totals -- Final Statistics Alabama vs UCF 11/29/18 7:00 pm at Orlando, Fla. (CFE Arena)

Alabama 64 ● 5-2

			lotai	3-Ptr		. Kei	oour	ıas į							
##	Player		FG-FGA	FG-FGA	FT-FTA	Off	Def	Tot	PF	TP	Α	TO	Blk	Stl	Min
00	Donta Hall	f	5-10	0-0	1-2	6	3	9	4	11	0	3	2	0	27
30	Galin Smith	f	0-1	0-0	1-2	0	1	1	3	1	0	1	1	0	10
02	Kira Lewis Jr.	g	6-11	2-5	0-0	0	2	2	4	14	2	2	0	0	32
10	Herbert Jones	g	3-9	0-1	1-2	2	4	6	3	7	1	3	0	0	28
23	John Petty	g	2-10	1-7	0-0	4	4	8	1	5	1	3	0	1	31
03	Alex Reese		5-14	2-7	2-2	2	1	3	2	14	2	1	0	0	28
04	Daniel Giddens		0-3	0-0	1-2	1	0	1	1	1	1	0	0	0	4
05	Avery Johnson Jr.		1-1	0-0	0-0	0	0	0	0	2	1	0	0	0	8
12	Dazon Ingram		1-1	0-0	3-4	0	6	6	5	5	4	1	1	2	18
34	Tevin Mack		2-6	0-4	0-0	1	2	3	1	4	2	0	1	0	14
	Team					3	4	7							
	Totals		25-66	5-24	9-14	19	27	46	24	64	14	14	5	3	200
3FC	6 % 1st Half: 9-29 31.0% 6 % 1st Half: 1-8 12.5% 6 % 1st Half: 6-10 60.0%	2nd		-37 43.2 -16 25.0 -4 75.0	% Gan		25-66 5-24 9-14	20	.9% .8% .3%						eadball ebounds 2

UCF 70 • 6-1

			Total	3-Ptr		Rel	ooun	ds							
##	Player		FG-FGA	FG-FGA	FT-FTA	Off	Def	Tot	PF	TP	Α	TO	Blk	Stl	Min
35	Smith,Collin	f	0-2	0-1	1-2	0	6	6	2	1	1	1	0	0	19
24	Fall,Tacko	С	5-8	0-0	0-3	2	0	2	4	10	0	2	4	0	19
01	Taylor,B.J.	g	6-11	3-5	9-11	0	0	0	2	24	2	3	0	1	37
02	Allen,Terrell	g	2-4	0-0	1-2	0	4	4	4	5	4	2	0	0	34
15	Dawkins, Aubrey	g	3-10	0-4	10-10	0	2	2	1	16	3	1	1	2	36
04	DeJesus,Ceasar		0-0	0-0	0-0	0	0	0	0	0	0	0	0	0	8
10	Griffin,Dayon		1-4	1-3	0-0	0	1	1	0	3	2	0	0	0	15
20	Bertz,Frank		1-2	1-2	0-0	0	1	1	0	3	0	0	0	0	5
21	Brown,Chad		3-4	0-0	2-8	1	7	8	1	8	0	0	1	2	27
	Team					1	4	5							
	Totals		21-45	5-15	23-36	4	25	29	14	70	12	9	6	5	200
			21-45	5-15	23-36	4			14	70	12	9	6	5	200

FG % 1st Half: 8-20 40.0% 2nd half: 13-25 52.0% Game: 21-45 46.7% 3FG % 1st Half: 2-7 28.6% 2nd half: 3-8 37.5% Game: 5-15 33.3% FT % 1st Half: 11-15 73.3% 2nd half: 12-21 57.1% Game: 23-36 6.33.8% Officials: Garrick Shanno,Ron Groover,Michael Stephens Technical fouls: Alabama-None. UCF-None. Attendance: 4449

Score by periods	1st	2nd	Total
Alabama	25	39	64
UCF	29	41	70

Last FG - ALA 2nd-00:14, UCF 2nd-02:14. Largest lead - ALA by 2 2nd-16:57, UCF by 12 1st-10:32. ALA led for 00:29. UCF led for 37:29. Game was tied for 02:02.

Points	In Paint	Off T/O	2nd Chance	Fast Break	Bench
ALA	34	9	18	6	26
UCF	28		7	13	14

Official Basketball Box Score -- Game Totals -- Final Statistics Northern Ky. vs UCF 11/24/18 6:00 pm at Orlando, Fla. (CFE Arena)

Northern Ky. 53 ● 6-1

			Total	3-Ptr		Rel	ooun	ds							
##	Player		FG-FGA	FG-FGA	FT-FTA	Off	Def	Tot	PF	TP	Α	TO	Blk	Stl	Min
32	Dantez Walton	f	4-7	2-4	1-2	1	4	5	5	11	1	2	0	0	28
34	Drew McDonald	f	8-16	3-7	3-6	1	7	8	2	22	2	1	1	0	36
02	Paul Djoko	g	0-3	0-2	0-0	0	1	1	1	0	2	0	1	1	28
05	Zaynah Robinson	g	1-12	0-4	0-0	0	3	3	4	2	4	1	0	1	36
15	Tyler Sharpe	g	4-12	3-8	2-4	0	5	5	4	13	3	0	0	0	30
00	Silas Adheke		0-0	0-0	0-0	0	0	0	3	0	1	1	0	0	4
04	Adrian Nelson		0-0	0-0	0-0	1	0	1	0	0	1	0	0	0	3
12	Trevon Faulkner		1-5	0-3	1-3	3	2	5	3	3	0	0	0	0	18
25	Bryant Mocaby		0-3	0-3	0-0	0	0	0	1	0	0	0	0	0	9
33	Chris Vogt		1-1	0-0	0-2	0	2	2	5	2	0	0	1	0	8
	Team					1	4	5				1			
	Totals		19-59	8-31	7-17	7	28	35	28	53	14	6	3	2	200

FG % 1st Half: 11-29 37.9% 2nd half: 8-30 26.7% Game: 19-59 32.2% 3FG % 1st Half: 6-16 37.5% 2nd half: 2-15 13.3% Game: 8-31 25.8% FT % 1st Half: 4-10 40.0% 2nd half: 3-7 42.9% Game: 7-17 41.2%

UCF 66 • 5-1

			Total	3-Ptr		Rel	ooun	ids _							
##	Player		FG-FGA	FG-FGA	FT-FTA	Off	Def	Tot	PF	TP	Α	TO	Blk	Stl	Min
35	Smith,Collin	f	2-6	1-1	2-4	2	7	9	3	7	2	2	0	0	23
24	Fall,Tacko	С	7-8	0-0	6-15	3	6	9	3	20	0	1	1	0	23
01	Taylor,B.J.	g	1-8	1-4	7-11	0	5	5	1	10	3	1	0	1	34
02	Allen,Terrell	g	2-6	0-0	1-4	1	3	4	4	5	5	0	0	0	26
15	Dawkins, Aubrey	g	5-9	2-5	0-0	0	5	5	3	12	1	4	1	0	34
10	Griffin, Dayon		2-4	0-1	0-0	0	1	1	0	4	2	0	0	0	13
20	Bertz,Frank		1-4	1-3	0-1	2	2	4	0	3	0	0	0	0	14
21	Brown,Chad		2-4	0-0	1-1	0	7	7	1	5	0	0	3	0	21
22	McSpadden,Chance		0-1	0-0	0-0	1	3	4	2	0	1	0	0	0	12
	Team					1	2	3				1			
	Totals		22-50	5-14	17-36	10	41	51	17	66	14	9	5	1	200

FG % 1st Half: 9-24 37.5% 2nd half: 13-26 50.0% 3FG % 1st Half: 3-8 37.5% 2nd half: 2-6 33.3% FT % 1st Half: 13-22 59.1% 2nd half: 4-14 28.6% Game: 22-50 44.0% Game: 5-14 35.7% Game: 17-36 47.2%

Officials: Wesley Ford,Bill Jacobson,Doug Simmons Technical fouls: Northern Ky.-None. UCF-None. Attendance: 3374

Score by periods	1st	2nd	Total
Northern Ky.	32	21	53
UCF	34	32	66

Last FG - NKU 2nd-02:21, UCF 2nd-02:45. Largest lead - NKU by 1 1st-17:05, UCF by 19 2nd-10:16. NKU led for 00:59. UCF led for 36:28. Game was tied for 02:33.

Deadball Rebounds

Official Basketball Box Score -- Game Totals -- Final Statistics UCF vs Mizzou 12/02/18 2 PM at Mizzou Arena

UCF 62 • 6-2

			Total	3-Ptr		Rel	ooun	ds							
##	Player		FG-FGA	FG-FGA	FT-FTA	Off	Def	Tot	PF	TP	Α	TO	Blk	Stl	Min
01	Taylor,B.J.	k	2-10	1-7	7-7	0	2	2	4	12	4	3	0	0	32
02	Allen,Terrell	k	2-5	1-3	1-2	1	2	3	3	6	4	1	0	1	38
15	Dawkins, Aubrey	١.	6-9	4-7	6-6	1	3	4	4	22	0	3	0	2	39
24	Fall,Tacko	k	3-3	0-0	0-3	2	2	4	2	6	0	3	6	0	37
35	Smith,Collin	١.	4-7	0-1	3-3	1	3	4	3	11	0	1	0	1	28
04	DeJesus,Ceasar		0-0	0-0	1-2	0	3	3	0	1	0	0	0	0	6
10	Griffin,Dayon		1-3	0-2	0-0	0	2	2	1	2	1	1	0	1	19
20	Bertz,Frank		0-0	0-0	0-0	0	0	0	0	0	0	0	0	0	2
21	Brown,Chad		1-3	0-0	0-0	2	6	8	1	2	0	1	2	0	24
	Team					0	2	2				2			
	Totals		19-40	6-20	18-23	7	25	32	18	62	9	15	8	5	225

FG % 1st Half: 7-15 46.7% 2nd half: 11-20 55.0% OT: 1-5 20.0% 3FG % 1st Half: 0-5 0.0% 2nd half: 5-10 50.0% OT: 1-5 20.0% 0T: 1-5 20.0% OT: 1-Game: 19-40 47.5% Deadball Game: 6-20 30.0% Rebounds Game: 18-23 78.3% 3

Mizzou 64 • 4-3

		lota	1 . 3-Ptr		. Kei	oour	ıas							
##	Player	FG-FG	A FG-FGA	FT-FTA	Off	Def	Tot	PF	TP	Α	TO	Blk	Stl	Min
04	PICKETT, Javon	6-15	1-5	0-1	3	1	4	2	13	3	2	0	2	39
13	SMITH, Mark	2-8	2-7	2-4	2	1	3	3	8	1	3	0	0	40-
15	GEIST, Jordan	6-12	5-8	1-2	2	3	5	2	18	1	0	0	3	40-
23	TILMON, Jeremiah	4-6	0-0	2-2	0	1	1	2	10	1	1	0	0	29
24	PURYEAR, Kevin	0-6	0-2	0-0	1	3	4	1	0	1	0	0	0	26
00	WATSON, Torrence	0-0	0-0	0-0	1	0	1	1	0	0	1	0	0	2
01	PINSON, Xavier	2-3	2-3	0-0	2	2	4	3	6	0	0	0	0	6
03	SUGGS, Ronnie	0-4	0-2	0-0	0	0	0	1	0	0	0	0	0	8
05	SMITH, Mitchell	3-8	2-2	1-2	4	3	7	5	9	0	1	0	1	23
14	NIKKO, Reed	0-1	0-0	0-0	0	1	1	1	0	0	2	0	0	12
	Team				2	1	3							
	Totals	23-6	3 12-29	6-11	17	16	33	21	64	7	10	0	6	225

FG % 1st Half: 7-30 23.3% 2nd half: 14-26 53.8% OT: 2-7 28.6% 3FG % 1st Half: 4-13 30.8% 2nd half: 7-12 58.3% OT: 1-4 25.0% FT% 1st Half: 3-6 50.0% 2nd half: 1-2 50.0% OT: 2-3 66.7% Game: 23-63 36.5% Deadball Game: 12-29 41.4% Rebounds Game: 6-11 54.5% 3

Officials: Doug Shows, Pat Adams, Lee Cassell Technical fouls: UCF-None. Mizzou-None. Attendance:

Score by periods	1st	2nd	ОТ	Total
UCF	27	30	5	62
Mizzou	21	36	7	64

Last FG - UCF OT-03:32, MIZ OT-01:35. Largest lead - UCF by 8 1st-00:18, MIZ by 8 1st-12:01. UCF led for 18:32, MIZ led for 18:01, Game was tied for 08:20.

Score tied - 8 times. Lead changed - 10 times

Official Basketball Box Score -- Game Totals -- Final Statistics Grambling vs UCF 12/08/18 1:00 pm at Orlando, Fla. (CFE Arena)

Grambling 45 • 4-5

			Total	3-Ptr		Rel	oour	ıds							
##	Player		FG-FGA	FG-FGA	FT-FTA	Off	Def	Tot	PF	TP	Α	TO	Blk	Stl	Min
11	Axel Mpoyo	f	2-6	0-2	1-2	3	3	6	4	5	0	1	0	1	23
00	Shaq Athie	g	0-1	0-0	0-0	0	1	1	2	0	1	2	0	0	13
03	Dallas Polk-Hillard	g	4-12	1-6	2-3	1	2	3	3	11	1	1	0	1	36
05	Lasani Johnson	g	2-16	0-5	3-3	1	5	6	2	7	0	0	0	0	36
24	Travon BUNCH	*	1-1	0-0	0-2	1	2	3	5	2	1	0	2	0	10
02	Nigel Riberio		3-6	1-1	0-2	0	2	2	1	7	1	1	0	2	32
21	Zavier Peart		0-4	0-0	0-0	1	2	3	4	0	1	2	1	0	13
22	Prince Moss		2-4	1-2	0-0	0	1	1	2	5	0	3	0	1	14
25	Devante Jackson		3-8	0-0	2-6	4	0	4	4	8	1	2	0	0	23
	Team					1	3	4							
	Totals		17-58	3-16	8-18	12	21	33	27	45	6	12	3	5	200

FG % 1st Half: 9-23 39.1% 2nd half: 8-35 22.9% Game: 17-58 29.3% 3FG % 1st Half: 3-8 37.5% 2nd half: 0-8 0.0% Game: 3-16 18.8% FT% 1st Half: 2-4 6.00% 2nd half: 6-14 42.9% Game: 8-18 44.4%

UCF 70 ● 7-2

							JO 41								
##	Player		FG-FGA	FG-FGA	FT-FTA	Off	Def	Tot	PF	TP	Α	TO	Blk	Stl	Min
35	Smith,Collin	f	1-3	0-0	2-2	0	4	4	3	4	3	1	0	0	23
24	Fall,Tacko	С	3-5	0-0	1-6	0	8	8	2	7	0	2	5	0	24
01	Taylor,B.J.	g	5-13	3-7	8-9	2	3	5	0	21	0	2	0	1	35
02	Allen,Terrell	g	1-1	1-1	0-0	0	3	3	1	3	4	1	0	2	29
15	Dawkins, Aubrey	g	3-10	1-2	4-4	2	6	8	2	11	1	3	0	2	29
04	DeJesus,Ceasar		2-3	0-1	4-4	0	0	0	1	8	1	1	0	0	9
10	Griffin,Dayon		0-4	0-3	0-0	0	0	0	1	0	1	0	1	0	9
12	Grant,Xavier		1-1	1-1	0-0	0	0	0	0	3	0	0	0	0	2
13	Renaud,Levy		0-1	0-0	0-0	0	0	0	0	0	0	1	0	0	2
20	Bertz,Frank		3-4	2-2	0-0	3	2	5	2	8	0	1	0	1	16
21	Brown,Chad		1-4	0-0	3-6	1	3	4	2	5	1	1	1	0	16
22	McSpadden,Chance		0-0	0-0	0-0	0	1	1	1	0	0	1	0	0	5
25	Anders,Ryan		0-0	0-0	0-0	0	1	1	0	0	0	0	0	0	1
	Team					5	3	8							
	Totals		20-49	8-17	22-31	13	34	47	15	70	11	14	7	6	200

FG % 1st Half: 8-21 38.1% 2nd half: 12-28 42.9% Game: 20-49 40.8% 3FG % 1st Half: 4-7 57.1% 2nd half: 4-10 40.0% Game: 8-17 47.1% FT % 1st Half: 10-16 62.5% 2nd half: 12-15 80.0% Game: 22-31 71.0%

Officials: Sean Casady, Jason Baker, Zelton Steed Technical fouls: Grambling-None. UCF-None. Attendance: 3798

Score by periods	1st	2nd	Total
Grambling	23	22	45
UCF	30	40	70

Last FG - GRAMMBB 1st-05:32, UCF 1st-07:36. Largest lead - GRAMMBB by 1 1st-12:04, UCF by 8 1st-05:40. GRAMMBB led for 00:23. UCF led for 18:38. Game was tied for 00:59.

	In	Off	2nd	Fast	
Points	Paint	T/O	Chance	Break	Bench
GRAMMB	8	4	2	2	7
UCF	6	7	2	3	3

Deadball Rebounds

Official Basketball Box Score -- Game Totals -- Final Statistics Stetson vs UCF 12/16/18 1:00 pm at Orlando, Fla. (CFE Arena)

Stetson 65 • 2-10

		Total	3-Ptr		Reb	oun	ıds į							
##	Player	FG-FGA	FG-FGA	FT-FTA	Off	Def	Tot	PF	TP	Α	TO	Blk	Stl	Min
23	Abayomi Iyiola f	2-6	0-2	0-0	0	0	0	2	4	0	0	0	0	12
00	Christiaan Jones g	0-6	0-5	0-0	0	3	3	0	0	1	1	0	0	20
05	Marques Sumner g	0-3	0-2	0-0	0	2	2	1	0	0	1	0	0	11
10	Kenny Aninye g	3-9	1-3	3-4	0	2	2	1	10	5	0	0	1	26
35	Leo Goodman g	3-7	2-4	0-0	2	2	4	2	8	0	0	0	0	13
01	Keith Matthews	1-7	0-1	0-0	0	2	2	2	2	1	1	0	0	13
02	Raine McKeython	3-4	1-2	4-4	2	4	6	2	11	0	0	0	0	14
04	Jahlil Rawley	3-6	0-0	0-1	0	2	2	5	6	1	2	0	1	17
12	Jalen Crutchfield	0-4	0-2	0-0	0	4	4	1	0	0	0	0	0	18
13	Ricardo Lynch	4-10	2-4	3-5	2	4	6	3	13	1	0	0	1	27
15	Clay Verk	1-2	1-1	0-0	0	0	0	2	3	1	0	0	2	12
21	Ricky Gouety	3-5	0-0	0-0	2	0	2	3	6	0	1	0	1	11
32	Adam Webb	0-0	0-0	2-2	2	0	2	0	2	0	1	1	0	6
	Team				2	0	2				1			
	Totals	23-69	7-26	12-16	12	25	37	24	65	10	8	1	6	200

FG % 1st Half: 10-34 29.4% 2nd half: 13-35 37.1% Game: 23-69 33.3% 3FG % 1st Half: 3-14 21.4% 2nd half: 4-12 33.3% Game: 7-26 26.9% FT % 1st Half: 3-4 75.0% 2nd half: 9-12 75.0% Game: 12-16 75.0%

UCF 90 • 9-2

	iotai	J-F LI		. IVE	Jour	ius .							
Player	FG-FGA	FG-FGA	FT-FTA	Off	Def	Tot	PF	TP	Α	TO	Blk	Stl	Min
Smith,Collin	2-3	0-0	4-4	0	3	3	3	8	3	2	0	0	19
Fall,Tacko	4-5	0-0	2-6	2	4	6	1	10	0	0	5	0	23
Taylor,B.J.	3-8	1-5	3-3	0	2	2	1	10	2	0	0	1	26
Allen,Terrell	3-6	2-3	0-1	0	5	5	0	8	5	3	0	0	25
Dawkins, Aubrey	6-13	2-5	5-6	4	9	13	2	19	1	0	0	2	27
DeJesus,Ceasar	2-5	0-1	5-5	0	1	1	3	9	3	0	1	0	18
Griffin, Dayon	2-3	2-3	1-2	0	1	1	0	7	0	0	0	0	8
Grant,Xavier	0-0	0-0	0-0	0	0	0	0	0	0	0	0	0	2
Renaud,Levy	0-1	0-0	0-0	0	0	0	2	0	0	0	0	0	3
Bertz,Frank	3-9	3-8	0-0	0	1	1	2	9	2	0	0	1	23
Brown,Chad	4-6	0-1	1-2	2	4	6	1	9	1	1	1	0	15
McSpadden,Chance	0-2	0-1	1-2	0	2	2	0	1	1	0	0	0	8
Anders,Ryan	0-1	0-1	0-0	0	0	0	0	0	0	0	0	0	3
Team				3	4	7							
Totals	29-62	10-28	22-31	11	36	47	15	90	18	6	7	4	200
	Smith, Collin Fall, Tacko Taylor, B.J. Allen, Terrell Suwkins, Aubrey Delseus, Ceasar Griffin, Dayon Grant, Xavier Renaud, Levy Bertz, Frank Brown, Chad McSpadden, Chance Anders, Ryan Team	Player FG-FGA Smith, Collin f 2-3 Fall, Tacko c 4-5 Taylor, B.J. g 3-8 Allen, Terrell g 3-6 Dawkins, Aubrey g 6-13 Delesus, Ceasar 2-5 Griffin, Dayon Grant, Xavier 0-0 0 Renaud, Levy 0-1 0 Bertz, Frank 3-9 9 Brown, Chad 4-6 McSpadden, Chance Anders, Ryan 0-1 1 Team 1 1	Player FG-FGA FG-FGA Smith, Collin f 2-3 0-0 Fall, Tacko c 4-5 0-0 Taylor, B.J. g 3-8 1-5 Allen, Terrell g 3-6 2-3 Dawkins, Aubrey g 6-13 2-5 Delesus, Ceasar 2-5 0-1 0-1 Graftin, Dayon 2-3 2-3 2-3 Grant, Xavier 0-0 0-0 0-0 Renaud, Levy 0-1 0-0 0-0 Bertz, Frank 3-9 3-8 1-5 Brown, Chad 4-6 0-1 0-1 McSpadden, Chance 0-2 0-1 anders, Ryan 0-1 0-1 Team 1-1 0-1 1-1 1-1 1-1	Player FG-FGA FG-FGA FT-FTA Smith, Collin f 2-3 0-0 4-4 Fall, Tacko c 4-5 0-0 2-6 Taylor, B.J. g 3-8 1-5 3-3 Allen, Terrell g 3-6 2-3 0-1 Dawkins, Aubrey g 6-13 2-5 5-6 Delesus, Ceasar 2-5 0-1 5-5 Griffin, Dayon 2-3 2-3 1-2 Grant, Xavier 0-0 0-0 0-0 Renaud, Levy 0-1 0-0 0-0 Bertz, Frank 3-9 3-8 0-0 Brown, Chad 4-6 0-1 1-2 McSpadden, Chance 0-2 0-1 1-2 Anders, Ryan 0-1 0-1 0-0	Player FG-FGA FG-FGA FT-FTA Off Smith, Collin f 2-3 0-0 4-4 0-6 2 6 2 5 6 4-5 0-0 2-6 2 2 7 0-1 2 0 2 6 2 2 2 2 2 1 0 0 1 0 1 0 1 0 0 0 1 0 <	Player FG-FGA FG-FGA FT-FTA Off Def Smith, Collin f 2-3 0-0 4-4 0 3 Fall, Tacko c 4-5 0-0 2-6 2 4 7 0-0 2-6 2 4 7 0-1 0 5 0 2 2 0 1 0 2 2 0 1 0 2 0 1 0 2 0 1 0 2 0 1 0	Player FG-FGA FG-FGA FT-FTA Off Def Tot Smith, Collin f 2-3 0-0 4-4 0 3 3 Fall, Tacko c 4-5 0-0 2-6 2 3 3 Taylor, B.J. g 3-8 1-5 3-3 0 2 2 Allen, Terrell g 3-6 2-3 0-1 0 5 6 4 9 13 Delesus, Ceasar 2-5 0-1 5-5 0 1 1 0 0 1 1 0 1 1 0 1 1 0 0 1 1 0 0 1 1 0	Player FG-FGA FG-FGA FT-FTA Off Def Tot PF Smith, Collin f 2-3 0-0 4-4 0 3 2 2 1 1 4 6 1 7 1 1 3 1 5 0 1 2 2 1 1 1 3 6 2 2 1 1 1 3 6 2 2 1 1 2 2 1 1 2 2 1 1 2 2 1 1 2 2 1 1 2 2 2 1 1 1 2 2 2 1	Player FG-FGA FG-FGA FT-FTA Off Def Tot PF TP Smith, Collin f 2-3 0-0 4-4 0 3 3 8 Fall, Tacko c 4-5 0-0 2-6 2 4 1 10 Taylor, B.J. g 3-8 1-5 3-3 0 2 2 1 10 Allen, Terrell g 3-6 2-3 0-1 0 5 5 0 8 Delesus, Ceasar 2-5 0-1 5-5 0 1 3 9 Griffin, Dayon 2-3 2-3 1-2 0 1 1 0 9 Grant, Xavier 0-0 0-0 0-0 0	Player FG-FGA FG-FGA FT-FTA Off Def Tot PF TP A Smith, Collin f 2-3 0-0 4-4 0 3 3 8 3 Fall, Tacko c 4-5 0-0 2-6 2 4 6 1 10 2 Taylor, B.J. g 3-8 1-5 3-3 0 2 2 1 10 2 Allen, Terrell g 3-6 2-3 0-1 0 5 5 0 8 1 5 5-6 4 9 13 2 19 1 1 2 19 1 1 2 19 1 1 3 9 3 8 2 2 1 1 3 9 3 8 1 5 5 6 4 9 13 2 19 1 1 3 9 3 1 2 1	Player FG-FGA FG-FGA FT-FTA Off Def Tot PF TP A TO Smith, Collin f 2-3 0-0 4-4 0 3 3 3 8 3 2 Fall, Tacko c 4-5 0-0 2-6 2 4 6 1 10 0 0 Taylor, B.J. g 3-8 1-5 3-3 0 2 2 1 10 2 0 Allen, Terrell g 3-6 2-3 0-1 0 5 5 0 8 5 3 Delesus, Ceasar 2-5 0-1 5-5 0 1 1 3 9 3 0 2 1 1 0 7 0 0 Griffin, Dayon 2-3 2-3 1-2 0 1 1 0 7 0 0 Griffin, Dayon 2-3 2-3 1-2 0 1	Player FG-FGA FG-FGA FT-FTA Off Def Tot PF TP A TO Blk Smith,Collin f 2-3 0-0 4-4 0 3 3 3 8 3 2 0 Fall,Tacko c 4-5 0-0 2-6 2 4 6 1 10 0 0 5 Taylor,B.J. g 3-8 1-5 3-3 0 2 2 1 10 2 0 0 Allen,Terrell g 3-6 2-3 0-1 0 5 5 0 8 5 3 0 2 1 1 0 <td< td=""><td> Player FG-FGA FG-FGA FT-FTA Off Def Tot PF To BIk Stl Stl </td></td<>	Player FG-FGA FG-FGA FT-FTA Off Def Tot PF To BIk Stl Stl

FG % 1st Half: 13-27 48.1% 2nd half: 16-35 45.7% Game: 29-62 46.8% 3FG % 1st Half: 4-11 36.4% 2nd half: 6-17 35.3% Game: 10-28 35.7% FT% 1st Half: 44-16 87.5% 2nd half: 8-15 53.3% Game: 22-31 71.0%

Officials: Nathan Bemis, Jason Baker, Byron Jarrett Technical fouls: Stetson-None. UCF-None. Attendance: 3660

Score by periods	1st	2nd	Total
Stetson	26	39	65
UCF	44	46	90

Last FG - STET 2nd-00:32, UCF 2nd-02:56. Largest lead - STET None, UCF by 32 2nd-02:56. STET led for 00:00. UCF led for 39:41. Game was tied for 00:19.

In Off 2nd Fast Paint T/O Chance Break Bench 28 8 12 10 43 36 15 15 26 35

Score tied - 0 times. Lead changed - 0 times.

Official Basketball Box Score -- Game Totals -- Final Statistics Ga. Southern vs UCF 12/11/18 7:00 pm at Orlando, Fla. (CFE Arena)

Ga. Southern 88 • 6-3

			Total	3-Ptr		Rel	ooun	ıds							
##	Player		FG-FGA	FG-FGA	FT-FTA	Off	Def	Tot	PF	TP	Α	TO	Blk	Stl	Min
00	Montae Glenn	f	1-3	0-0	2-2	1	3	4	4	4	1	0	0	0	22
53	Isaiah Crawley	f	8-12	0-1	2-5	0	2	2	3	18	1	1	1	2	23
03	Ike Smith	g	7-14	2-4	0-0	0	2	2	2	16	0	1	0	0	33
04	Tookie Brown	g	8-16	3-6	1-3	0	6	6	3	20	7	1	0	1	35
13	Quan Jackson	g	6-9	0-1	0-0	0	2	2	2	12	3	0	1	4	32
02	Elijah McCadden		1-3	0-0	0-0	0	2	2	0	2	1	2	0	0	18
23	Simeon Carter		4-8	0-1	0-0	3	3	6	3	8	1	1	1	0	18
24	David-Lee Jones Jr.		2-3	2-3	2-2	0	1	1	2	8	3	3	0	0	19
	Team					2	3	5							
	Totals		37-68	7-16	7-12	6	24	30	19	88	17	9	3	7	200

UCF 95 • 8-2

Min
19
27
38
33
35
18
4
9
17
200

FG % 1st Half: 16-37 43.2% 2nd half: 17-29 58.6% Game: 33-66 50.0% 3F6 % 1st Half: 5-17 29.4% 2nd half: 17-10 70.0% Game: 12-27 44.4% FT % 1st Half: 5-7 71.4% 2nd half: 12-16 75.0% Game: 17-23 73.9% Deadball Rebounds

Officials: Josue Nieves,Brian Shey,Patrick Evans Technical fouls: Ga. Southern-None. UCF-None. Attendance: 3632

Score by periods	1st	2nd	Total
Ga. Southern	31	57	88
UCF	42	53	95

Last FG - GS 2nd-00:18, UCF 2nd-01:31. Largest lead - GS by 5 2nd-08:36, UCF by 17 1st-02:09. GS led for 06:11. UCF led for 30:41. Game was tied for 03:08.

Points Paint GS 48 32

Official Basketball Box Score -- Game Totals -- Final Statistics 12/21/18 7:00 pm at Orlando, Fla. (CFE Arena)

Illinois St. 56 • 7-6

		Total	3-Ptr		Rel	bour	ıds							
##	Player	FG-FGA	FG-FGA	FT-FTA	Off	Def	Tot	PF	TP	Α	TO	Blk	Stl	Min
10	Phil Fayne f	4-7	0-0	2-4	4	2	6	4	10	1	2	0	0	31
52	Milik Yarbrough f	0-3	0-1	2-2	1	2	3	2	2	2	6	1	0	11
02	Zach Copeland g	3-11	1-8	1-1	0	3	3	4	8	3	5	0	0	31
03	Keyshawn Evans g	3-8	3-6	1-2	0	1	1	0	10	2	0	0	0	27
23	William Tinsley g	1-5	1-4	0-0	0	4	4	1	3	1	0	0	0	22
00	Isaac Gassman	1-2	1-1	2-2	0	4	4	1	5	0	0	0	0	15
05	Matt Hein	3-6	1-2	0-0	0	0	0	0	7	2	1	0	0	19
11	Josh Jefferson	1-5	1-5	0-0	0	0	0	1	3	1	1	0	0	17
13	Rey Idowu	3-4	0-0	0-0	1	0	1	3	6	1	0	0	0	13
22	Matt Chastain	0-2	0-1	2-2	3	2	5	3	2	1	1	0	0	14
	Team				2	4	6							
	Totals	19-53	8-28	10-13	11	22	33	19	56	14	16	1	0	200

FG % 1st Half: 7-24 29.2% 2nd half: 12-29 41.4% Game: 19-53 35.8% 3FG % 1st Half: 2-12 16.7% 2nd half: 6-16 37.5% Game: 8-28 28.6% FT % 1st Half: 2-2 10.00 2nd half: 8-11 72.7% Game: 10-13 76.6%

-	. ,, - 10 2													
		Total	3-Ptr		Rel	ooun	ıds							
##	Player	FG-FGA	FG-FGA	FT-FTA	Off	Def	Tot	PF	TP	Α	TO	Blk	Stl	Min
21	Brown,Chad f	2-4	0-0	2-2	1	3	4	0	6	2	2	2	2	26
24	Fall,Tacko c	5-5	0-0	1-4	5	7	12	2	11	0	1	1	1	27
01	Taylor,B.J. g	6-13	1-6	2-2	0	3	3	0	15	5	0	0	2	32
02	Allen,Terrell g	1-6	0-2	2-2	0	4	4	4	4	2	1	0	1	23
15	Dawkins, Aubrey g	6-10	5-7	1-2	1	4	5	3	18	3	0	1	0	33
04	DeJesus,Ceasar	4-9	1-2	0-0	0	0	0	1	9	2	1	0	0	17
12	Grant, Xavier	0-0	0-0	0-0	0	1	1	0	0	0	0	0	0	2
13	Renaud,Levy	0-0	0-0	0-0	0	0	0	0	0	0	0	0	0	2
20	Bertz,Frank	1-1	0-0	0-0	1	0	1	1	2	0	0	0	2	13
25	Anders,Ryan	0-1	0-0	0-0	0	0	0	0	0	0	0	0	0	2
35	Smith,Collin	5-10	0-1	2-3	2	2	4	3	12	0	3	1	1	23
	Team				1	0	1							
	Totals	30-59	7-18	10-15	11	24	35	14	77	14	8	- 5	9	200

FG % 1st Half: 16-34 47.1% 2nd half: 14-25 56.0% Game: 30-59 50.8% 3FG % 1st Half: 3-11 27.3% 2nd half: 4-7 57.1% Game: 7-18 38.9% FT % 1st Half: 8-10 80.0% 2nd half: 2-5 40.0% Game: 10-15 66.7%

Officials: Robert Felder,K.B. Burdett Jr.,Kelly Self Technical fouls: Illinois St.-None. UCF-None. Attendance: 3885

Score by periods	1st	2nd	Total
Illinois St.	18	38	56
UCF	43	34	77

Last FG - ILS 2nd-00:46, UCF 2nd-00:27. Largest lead - ILS None, UCF by 29 2nd-14:40. ILS led for 00:00. UCF led for 37:33. Game was tied for 01:59.

In Off 2nd Fast Paint T/O Chance Break Bench 18 8 7 14 23 38 22 14 9 23

Official Basketball Box Score -- Game Totals -- Final Statistics

01/02/19 7:00 pm at Orlando, Fla. (CFE Arena)

Temple 73 • 10-3

		Total	3-Ptr		Rel	bour	ıds							
##	Player	FG-FG	A FG-FGA	FT-FTA	Off	Def	Tot	PF	TP	Α	TO	Blk	Stl	Min
01	Quinton Rose	7-13	3-5	0-0	0	4	4	2	17	4	4	0	4	38
22	De'Vondre Perry	2-2	1-1	0-0	0	0	0	4	5	2	3	1	2	27
24	Ernest Aflakpui	1-3	0-0	0-0	1	3	4	2	2	0	2	1	4	32
10	Shizz Alston, Jr.	4-15	4-12	6-6	1	2	3	4	18	3	2	0	1	37
15	Nate Pierre-Louis	7-11	3-4	4-7	0	1	1	3	21	4	0	0	0	28
00	Alani Moore II	1-4	1-2	0-0	1	0	1	3	3	4	1	0	1	16
04	J.P. Moorman II	1-3	1-3	2-2	0	3	3	3	5	2	0	0	0	13
21	Justyn Hamilton	1-2	0-0	0-0	1	2	3	0	2	0	0	1	0	9
	Team				3	1	4				2			
	Totals	24-53	3 13-27	12-15	7	16	23	21	73	19	14	3	12	200

FG % 1st Half: 10-28 55.7% 2nd half: 14-25 56.0% Game: 24-53 45.3% 3FG % 1st Half: 6-13 46.2% 2nd half: 7-14 50.0% Game: 13-27 48.1% FT % 1st Half: 2-2 100.0 2nd half: 10-13 76.9% Game: 12-15 80.0%

UCF 78 • 11-2

		lotai	. 3-Ptr		. Ke	bour	ıas .							
##	Player	FG-FGA	FG-FGA	FT-FTA	Off	Def	Tot	PF	TP	Α	TO	Blk	Stl	Min
35	Smith,Collin f	5-8	0-1	2-2	0	4	4	3	12	1	1	0	2	24
24	Fall,Tacko d	7-9	0-0	2-6	6	5	11	3	16	2	1	3	0	31
01	Taylor,B.J.	7-12	3-7	7-12	0	1	1	2	24	2	3	0	0	36
02	Allen,Terrell g	3-4	1-1	4-5	1	4	5	0	11	7	4	0	1	34
15	Dawkins, Aubrey g	5-9	0-2	0-2	0	3	3	3	10	3	0	0	0	35
04	DeJesus,Ceasar	0-0	0-0	0-0	0	0	0	1	0	1	3	0	1	14
10	Griffin,Dayon	1-1	0-0	0-0	0	2	2	1	2	1	1	0	0	10
20	Bertz,Frank	0-0	0-0	0-0	0	0	0	1	0	0	1	0	0	3
21	Brown,Chad	1-5	0-0	1-1	0	2	2	1	3	0	0	0	0	13
	Team				1	2	3							
	Totals	29-48	4-11	16-28	8	23	31	15	78	17	14	3	4	200

FG % 1st Half: 16-26 15.5% 2nd half: 13-22 59.1% Game: 29-48 60.4% 3FG % 1st Half: 2-6 33.3% 2nd half: 2-5 40.0% Game: 4-11 36.4% FT % 1st Half: 3-6 50.0% 2nd half: 13-22 59.1% Game: 16-28 57.1% Deadball Rebounds 7,1

Officials: Chuck Jones,Clarence Armstrong,Anthony Jordan Technical fouls: Temple-None. UCF-None. Attendance: 3884

1	_	
) 4.	5	73
7 4	1	78
	7 4	7 41

Last FG - TEM 2nd-00:09, UCF 2nd-02:21. Largest lead - TEM by 3 1st-07:16, UCF by 13 2nd-08:41. TEM led for 04:32. UCF led for 34:30. Game was tied for 00:26.

Official Basketball Box Score -- Game Totals -- Final Statistics 01/05/19 12:00 pm at Storrs, Conn.

UCF 65 • 12-2

			Total	3-Ptr		Rel	bour	ıds							
##	Player		FG-FGA	FG-FGA	FT-FTA	Off	Def	Tot	PF	TP	Α	TO	Blk	Stl	Min
35	Smith,Collin	f	1-2	0-1	1-1	0	2	2	2	3	1	2	0	1	18
24	Fall,Tacko	С	1-1	0-0	1-3	0	5	5	4	3	1	4	2	1	28
01	Taylor,B.J.	g	2-7	1-2	7-12	0	2	2	1	12	3	5	0	1	38
02	Allen,Terrell	g	1-5	0-2	6-6	0	3	3	1	8	4	1	0	3	30
15	Dawkins, Aubrey	g	9-13	2-4	3-4	0	4	4	1	23	1	2	0	0	38
04	DeJesus,Ceasar		1-1	1-1	0-0	0	0	0	0	3	0	1	0	0	7
10	Griffin,Dayon		3-3	1-1	2-3	0	1	1	1	9	0	1	0	4	20
20	Bertz,Frank		0-0	0-0	0-0	0	0	0	0	0	1	0	0	0	5
21	Brown,Chad		2-3	0-0	0-0	0	3	3	2	4	0	0	1	2	16
	Team					0	3	3							
	Totals		20-35	5-11	20-29	0	23	23	12	65	11	16	3	12	200

FG % 1st Half: 11-18 61.1% 2nd half: 9-17 52.9% Game: 20-35 57.1% 3FG % 1st Half: 3-7 42.9% 2nd half: 2-4 50.0% Game: 5-11 45.5% FT% 1st Half: 8-11 27.7% 2nd half: 18-18 66.7% Game: 20-29 69.0%

UConn 53 • 9-6

		Total	3-Ptr		Rel	bour	ıds							
##	Player	FG-FGA	FG-FGA	FT-FTA	Off	Def	Tot	PF	TP	Α	TO	Blk	Stl	Min
12	Tyler Polley f	1-5	0-3	0-2	2	3	5	2	2	2	0	0	1	22
25	Josh Carlton f	1-2	0-0	0-0	2	0	2	3	2	0	1	0	1	16
01	Christian Vital	7-13	1-5	0-0	2	3	5	3	15	0	5	0	2	34
03	Alterique Gilbert	6-19	4-8	2-2	1	3	4	4	18	1	3	0	0	33
04	Jalen Adams g	2-10	1-1	3-3	3	0	3	3	8	4	3	0	1	37
00	Eric Cobb	1-3	0-0	2-2	2	6	8	4	4	2	4	0	0	22
02	Tarin Smith	1-5	0-2	0-0	0	0	0	3	2	0	0	0	0	21
10	Brendan Adams	0-1	0-1	0-0	0	0	0	0	0	0	0	0	0	1
15	Sidney Wilson	0-1	0-0	2-2	1	1	2	2	2	0	1	0	0	14
	Team				4	4	8				1			
	Totals	19-59	6-20	9-11	17	20	37	24	53	9	18	0	5	200

FG % 1st Half: 11-26 42.3% 2nd half: 8-33 24.2% Game: 19-59 32.2% 3FG % 1st Half: 4-9 44.4% 2nd half: 2-11 18.2% Game: 6-20 30.0% FT % 1st Half: 4-4 10.0.0 2nd half: 5-7 71.4% Game: 9-11 81.8%

Officials: Peter Juzenas,Byron Jarrett,Terry Wymer Technical fouls: UCF-None. UConn-None. Attendance: 10541

Score by periods	1st	2nd	Total
UCF	33	32	65
UConn	30	23	53

Last FG - UCF 2nd-05:11, UCONN 2nd-00:45. Largest lead - UCF by 14 2nd-02:40, UCONN by 7 1st-16:17. UCF led for 30:46. UCONN led for 06:22. Game was tied for 02:38.

UCF vs Wichita St. 01/16/19 9:00 pm at Wichita, Kan. (Koch Arena)

Official Basketball Box Score -- Game Totals -- Final Statistics

Points Paint UCF 22 UCONN 18

Score tied - 4 times. Lead changed - 7 times.

Official Basketball Box Score -- Game Totals -- Final Statistics East Carolina vs UCF 01/13/19 4:00 pm at Orlando, Fla. (CFE Arena)

East Carolina 65 • 8-8; 1-3

		· IOCai	. J-ru			ooui	ius .							
##	Player	FG-FGA	FG-FGA	FT-FTA	Off	Def	Tot	PF	TP	Α	TO	Blk	Stl	Min
01	Jayden Gardner	12-21	1-2	10-16	7	13	20	3	35	1	2	0	1	38
03	Seth LeDay	0-3	0-1	3-6	1	3	4	3	3	1	2	0	0	24
00	Isaac Fleming	2-4	0-1	0-0	0	1	1	5	4	4	4	0	2	25
02	K.J. Davis	1-8	1-5	0-0	0	4	4	4	3	1	1	0	0	25
55	Shawn Williams	4-12	3-8	1-1	0	1	1	5	12	2	2	0	1	31
05	Tyler Foster	2-5	0-1	0-1	0	2	2	4	4	1	0	0	1	32
10	Tae Hardy	0-0	0-0	0-0	0	0	0	1	0	1	0	0	0	5
32	Dimitri Spasojevic	2-4	0-0	0-0	0	3	3	3	4	0	2	0	0	13
41	Addison Hill	0-0	0-0	0-0	0	0	0	1	0	1	1	0	0	2
52	Justice Obasohan	0-1	0-1	0-0	0	0	0	2	0	0	0	0	0	5
	Team				2	1	3							
	Totals	23-58	5-19	14-24	10	28	38	31	65	12	14	0	5	200

FG % 1st Half: 10-28 35.7% 2nd half: 13-30 43.3% Game: 23-58 39.7% 3FG % 1st Half: 2-10 20.0% 2nd half: 3-9 33.3% Game: 5-19 26.3% FT % 1st Half: 4-6 66.7% 2nd half: 10-18 55.6% Game: 14-24 S5.4%

UCF 67 • 13-3

		Total	. 3-PU		Rei	Journ	us .							
##	Player	FG-FGA	FG-FGA	FT-FTA	Off	Def	Tot	PF	TP	Α	TO	Blk	Stl	Min
35	Smith,Collin	3-8	1-3	0-0	2	3	5	4	7	2	1	1	0	20
24	Fall,Tacko	2-4	0-0	2-4	2	5	7	0	6	0	0	2	1	32
01	Taylor,B.J.	4-10	2-3	5-9	0	0	0	3	15	2	3	0	0	33
02	Allen,Terrell	1-4	1-1	0-0	0	2	2	3	3	3	1	0	0	35
15	Dawkins, Aubrey	8-16	3-6	3-3	0	2	2	4	22	1	3	0	1	28
04	DeJesus,Ceasar	1-2	0-1	0-0	0	0	0	1	2	1	0	0	0	11
10	Griffin,Dayon	3-6	2-5	2-2	0	1	1	2	10	1	0	0	3	27
20	Bertz,Frank	0-1	0-1	0-0	0	0	0	0	0	0	0	0	0	7
21	Brown,Chad	0-1	0-0	2-2	0	2	2	2	2	0	0	0	0	7
	Team				2	1	3							
	Totals	22-52	9-20	14-20	6	16	22	19	67	10	8	3	5	200

FG % 1st Half: 9-26 34.6% 2nd half: 13-26 50.0% Game: 22-52 42.3% 3FG % 1st Half: 3-11 27.3% 2nd half: 6-9 66.7% Game: 9-20 45.0% FT% 1st Half: 4-8 50.0% 2nd half: 10-12 83.3% Game: 14-20 70.0%

UCF 76 • 13-2; 3-0

		Total	3-Ptr		Reb	oour	ıds							
##	Player	FG-FGA	FG-FGA	FT-FTA	Off	Def	Tot	PF	TP	Α	TO	Blk	Stl	Min
35	Smith,Collin	5-7	2-3	0-0	1	7	8	5	12	1	2	0	1	21
24	Fall,Tacko	4-5	0-0	2-10	4	3	7	2	10	0	1	2	0	30
01	Taylor,B.J.	2-12	0-6	10-12	1	1	2	4	14	6	2	0	3	33
02	Allen,Terrell	3-5	1-2	2-6	0	8	8	2	9	3	3	0	4	30
15	Dawkins, Aubrey	6-14	2-8	4-5	1	5	6	4	18	3	1	1	1	29
04	DeJesus,Ceasar	0-1	0-0	0-0	0	0	0	0	0	0	1	0	0	5
10	Griffin,Dayon	1-5	1-4	1-2	2	1	3	0	4	0	0	0	1	16
20	Bertz,Frank	0-2	0-2	0-0	0	0	0	1	0	0	1	0	0	11
21	Brown,Chad	3-7	0-0	3-6	5	3	8	1	9	0	0	0	1	25
	Team				2	1	3							
	Totals	24-58	6-25	22-41	16	20	45	10	76	12	11	3	11	200

FG % 1st Half: 14-29 48.3% 2nd half: 10-29 34.5% Game: 24-58 41.4% 3FG % 1st Half: 3-13 23.1% 2nd half: 3-12 25.0% Game: 6-25 24.0% FT % 1st Half: 7-15 46.7% 2nd half: 15-26 57.7% Game: 22-41 53.7%

Officials: Keith Kimble Michael Roberts Ted Valentine Technical fouls: East Carolina-None. UCF-None. Attendance: 4692

 Score by periods
 1st
 2nd
 Total

 East Carolina
 26
 39
 65

 UCF
 38
 38
 76

Last FG - ECU 2nd-00:14, UCF 2nd-01:06. Largest lead - ECU None, UCF by 21 2nd-16:26. ECU led for 00:00. UCF led for 38:53. Game was tied for 00:44.

Off 2nd Fast T/O Chance Break Bench 14 9 12 8 12 17 24 13

Wichita St. 75 • 8-8

			Total	3-Ptr		Reb	ooun	ds							
##	Player		FG-FGA	FG-FGA	FT-FTA	Off	Def	Tot	PF	TP	Α	TO	Blk	Stl	Min
01	Markis McDuffie	f	9-15	2-4	3-3	2	3	5	2	23	0	1	0	1	36
21	Jaime Echenique	С	2-5	0-2	1-2	0	4	4	5	5	1	1	4	0	27
00	Dexter Dennis	g	2-6	0-1	4-4	3	6	9	3	8	1	2	0	0	31
02	Jamarius Burton	g	3-4	1-1	5-5	0	4	4	2	12	1	3	0	0	28
04	Samajae Haynes-Jones	g	6-13	0-5	2-2	0	3	3	1	14	2	2	0	1	35
03	Ricky Torres		0-2	0-1	0-0	0	1	1	0	0	2	0	0	0	5
05	Rod Brown		0-1	0-0	2-2	0	1	1	2	2	1	0	0	0	7
10	Erik Stevenson		2-2	1-1	0-0	0	0	0	2	5	4	1	0	0	12
33	Asbjorn Midtgaard		3-4	0-0	0-0	1	3	4	3	6	1	1	1	0	17
44	Isaiah Poor Bear-Cha		0-0	0-0	0-0	0	0	0	0	0	0	0	0	0	2
	Team					2	2	4							
	Totals		27-52	4-15	17-18	8	27	35	20	75	13	11	- 5	- 2	200

FG % 1st Half: 12-25 48.0% 2nd half: 15-27 55.6% Game: 27-52 51.9% 3FG % 1st Half: 3-10 30.0% 2nd half: 11-5 20.0% Game: 4-15 26.7% FT % 1st Half: 6-7 85.7% 2nd half: 11-11 100.0 Game: 17-18 94.4%

Officials: Jerry Heater,Byron Jarrett,Joe Lindsay Technical fouls: UCF-None. Wichita St.-None. Attendance:

Score by periods	1st	2nd	Total
UCF	25	42	67
Wichita St.	33	42	75

Last FG - UCF 2nd-00:04, WSU 2nd-00:27. Largest lead - UCF by 3 1st-15:31, WSU by 12 2nd-18:40. UCF led for 03:50. WSU led for 32:02. Game was tied for 03:44.

Deadball Rebounds 1,1