

GAME 5 • UCF VS. WESTERN KENTUCKY

Director, Strategic Communications: Daniel Forcella | Cell: (207) 650-6790 | Email: dforcella@athletics.ucf.edu **Assistant Director, Strategic Communications:** Kelly Cartner | Cell: (248) 978-5201 | Email: kcartner@athletics.ucf.edu

GAME INFORMATION

Date	Sunday, Nov. 18
Time	6:30 p.m. ET
Site	Conway, S.C.
Stadium	The HTC Center
Capacity	3,212
TV	ESPN2
Play-by-Play	TBA
Analyst	TBA
Radio	FM96.9/AM740 The Game
Play-by-Play	Scott Adams
Twitter	@UCF_MBB
Hashtag	#ChargeOn

SCHEDULE/RESULTS

30	HEDULE/RESULTS		
029	Flagler&		W, 86-69
N6	Rider	ESPN3	W, 84-70
N11	FAU	ESPN3	L, 80-79
N15	vs. Cal State Fullerton#	ESPN3	W, 68-52
N16	vs. Saint Joseph's#	ESPN2	W, 77-57
N18	vs. Western Kentucky#	ESPN2	6:30 p.m.
N24	Northern Kentucky	ESPN3	6 p.m.
N29	Alabama	ESPNU	7 p.m.
D2	at Missouri	ESPNU	3 p.m.
D8	Grambling	ESPN3	1 p.m.
D11	Georgia Southern	ESPN3	7 p.m.
D16	Stetson	ESPN3	3 p.m.
D21	Illinois State	ESPN3	7 p.m.
J2	Temple*	ESPNews	7 p.m.
J5	at UConn*	ESPNews	12 p.m.
J13	ECU*	ESPNU	4 p.m.
J16	at Wichita State*	CBSSN	10 p.m.
J19	Tulsa*	ESPNU	12 p.m.
J23	at Tulane*	ESPN3	8 p.m.
J27	at Memphis*	CBSSN	4 p.m.
J31	UConn*	ESPN2/U	9 p.m.
F7	Houston*	CBSSN	7 p.m.
F10	at SMU*	ESPNews	2 p.m.
F13	S. Florida*	ESPNews	7 p.m.
F16	Memphis*	ESPN2/U	6 p.m.
F21	at Cincinnati*	ESPN/2	7 p.m.
F24	SMU*	CBSSN	12 p.m.
F27	at S. Florida*	ESPN3	7 p.m.
M2	at Houston*	ESPN/2/U	4 p.m.
M7	Cincinnati*	ESPN/2	7 p.m.
M9	at Temple*	ESPN2/Ne	ws 4 p.m.
M14	AAC First Round%	TBD	TBD
M15	AAC Quarterfinals%	TBD	TBD
M16	AAC Semifinals%	TBD	TBD
M17	AAC Finals%	TBD	TBD
* Ame	erican Athletic Conference con	test	

^{*} American Athletic Conference contest

(-/rv) UCF KNIGHTS (3-1)

Head Coach: Johnny Dawkins (Duke, 1986) Record at UCF: 46-26 (3rd Season) Overall Record: 202-141 (11th Season)



WESTERN KENTUCKY (3-1)

Head Coach: Rick Stansbury (Campbellsville, 1981)

Record at WKU: 45-29 (3rd Season)

Overall Record: 338-195 (17th Season)

UCFACTS

SETTING THE SCENE

- After splitting a pair of home games to start the 2018-19 season, the Knights have looked solid away from home, winning the first two rounds of the Myrtle Beach Invitational.
- UCF defeated Cal State Fullerton, 68-52, before taking care of Saint Joseph's 77-57.
- The Knights are holding their opponents to just 54.5 points and 36.4 percent shooting from the floor here in South Carolina.

TACKO IN THE TOURNEY

- Tacko Fall has been a solid force in Myrtle Beach, averaging 12.0 points, 9.5 rebounds and 3.5 blocked shots per game.
- Fall recorded his first double-double of the season in the win over Cal state Fullerton.

ALLEN ALL OVER THE HAWKS

- Terrell Allen had a career day in the win over Saint Joseph's in the semifinals, scoring a career high 22 points on a career best four three-pointers.
- In all, Allen went 8-of-11 from the floor and 4-of-5 from three-point range.
- The points guard had six assists and just one turnover, giving him 19 assists and only three turnovers on the season.

SEASON NUMBER THREE

- The UCF men's basketball team is in year three under head coach Johnny Dawkins.
- The Knights have gone 43-25 in their first two seasons with Dawkins, the most wins in consecutive seasons for the program since winning back-to-back ASUN Championships in 2003-04 and 2004-05.
- Before Dawkins got to UCF, the Knights endured three straight losing seasons.

TALKIN' DAWKINS

- After the win on opening night, Johnny Dawkins now has over 200 wins in his career, having spent eight seasons at the helm of the Stanford Cardinal before arriving in Orlando.
- The former Naismith Player of the Year at Duke also coached under his former Coach, Mike Krzyzewski, from 1998 to 2008.
- After his first season at UCF, Dawkins was named a finalist for both the Ben Jobe and Jim Phelan National Coach of the Year awards.

A UCF WIN WOULD R

RECORD BREAKDOWN

- Be better than a loss.
- Give the Knights three straight wins.
- Be the first win for the Black and Gold over the Hilltoppers in four all-time meetings.
- Give the Knights their first in-season tournament championship away from home since winning the BP Top of the World Classic in 2004-05.
- Make for a nice trip home to Orlando.

Overall3-1
The American0-0
Non-Conference 3-1
Home1-1
Away0-0
Neutral2-0

Twitter: @UCF_MBB | Instagram: UCF.MBB | Facebook: /UCFMensBasketball

[&]amp; Exhibition contest

[#] Myrtle Beach Invitational

[%] American Athletic Conference Tournament All times Eastern



BY THE NUMBERS

KNIGHTS				WKU
77.0	*	POINTS		71.8
64.8	44	DEFENSE		68.0
+12.2	44	MARGIN		+3.8
48.5	44	FG%		43.8
38.6	44	FG% DEFENSE		38.9
6.3	*	THREES		5.3
32.1		3FG%	>>	37.5
34.4		3FG% DEFENSE	>>	26.4
60.6		FT%	>>	67.3
+6.3	44	REB MARGIN		+2.0
13.5	44	ASSISTS		11.8
12.0	*	TO s		14.0
1.1	*	AST-TO		0.8
6.3		STEALS	>>	8.8
5.3		BLOCKS	*	5.5

SERIES INFORMATION

Overall:	WKU, 3-0
in Bowling Green:	WKU, 1-0
in Orlando:	WKU, 1-0
at Neutral location:	WKU, 1-0
Streak:	WKU won 3
Last meeting:	WKU 73, UCF 68
	Dec. 19, 2005
Last UCF win:	

UCF and Western Kentucky have met three times in the all-time series between the two teams, with the Hilltoppers coming out on top on all three occasions.

The first meeting was on Feb. 10, 1992 when Western Kentucky won 81-78 in overtime in Orlando. The Hilltoppers then won 83-47 in Bowling Green 19 days later.

In the last meeting, WKU won 73-68 in the Fiesta Bowl Classic back on Dec. 19, 2005.

KNIGHT NOTES

DOMINATING DEFENSE

- The Knights have been dominant on defense the last two seasons under Johnny Dawkins, holding opponents to a combined 38.10 percent from the floor, which led the nation during
- Only two teams in the nation were ranked in the top six in scoring defense in both 2016-17 and 2017-18, UCF and Virginia.
- The Knights led the nation in defensive field goal percentage in 2016-17, holding opponents to 36.5 percent, and in 2017-18 they ranked ranked third in the nation in scoring defense at 61.7.
- So far in 2018-19, the Knights haven't had similar success, allowing 75.0 point per game.

HIGH EXPECTATIONS

- With B.J. Taylor and Tacko Fall sidelined for half the season each (playing one total game together), and Aubrey Dawkins missing the entire season in 2017-18, the Knights fought their way to a 19-13 record in 2017-18.
- With those three back and healthy, and every integral piece aside from A.J. Davis returning, the expectations for UCF were extremely high in the preseason.
- The Knights were picked to win The American by the league's coaches, a first for the program in its Division I history. Even after four ASUN Championships, UCF had never before been picked to win the league by the coaches.

NATIONAL RECOGNITION

- For the first time in program history, UCF was receiving votes in both national polls heading into the season, garnering 15 votes in the AP Top 25 Poll and five votes in the USA Today
- Last season was the first time the Knights had been receiving votes in any national poll during the preseason, collecting one vote in the AP Poll.
- NCAA.com ranked UCF 23rd in its preseason power rankings, while CBS Sports has ranked the Knights 31st overall heading into the 2018-19 season.

BIG SHOT BARRY

- B.J. Taylor has led UCF in scoring each of his three seasons on the court, including his 15.9 points per game during an injury-riddled 2017-18 campaign.
- Taylor missed 16 games and played 16 games as a junior, suffering a broken foot.
- The Orlando native was named the Preseason Player of the Year and Preseason First Team All-Conference in The American.
- With a knack of getting to the line, Taylor ranks ninth all-time at UCF with 293 free throws.
- He has started 2018-19 hot, averaging 25.5 points per game and earning American Athletic Conference Weekly Honor Roll accolades after week one.

TAYLOR ALREADY IN THE CLUB

- Taylor became the 19th player in UCF history to join the 1,000-Point Club when he achieved the feat Feb. 21, 2018 at Tulsa.
- Taylor scored 1,000 points in just 66 games, believed to be the third fastest in UCF's Division I history behind Ken Leeks (1988-92) and Darryl Davis (1991-95).
- With 51 points in his first two games of 2018-19, he now has 1,162 in his career, passing former teammate Matt Williams for 17th place in program history.

TACKO TIME

- Tacko Fall missed 16 of UCF's 32 games last season after undergoing surgery to repair a torn labrum midway through the year.
- The former American Athletic Conference Defensive Player of the Year is back and healthy for his senior season.
- Fall was named to The American's Preseason Second Team All-Conference and is on the Preseason Kareem Abdul-Jabbar Award Watch List for the best center in the nation.

CENTER OF ATTENTION

- Fall, the Knights' 7-foot-6 center, averaged a career-best 11.3 points per game, while grabbing 7.3 boards per contest as a junior.
- Fall owns the program record for career field goal percentage at 73.9, recording the three best single season marks ever at UCF, 76.7 (2017-18), 75.0 (2015-6), and 71.5 (2016-17).
- With five blocked shots in the opener, Fall now has 200 in his career, just 28 shy of breaking Keith Clanton's program record.
- His 649 career rebounds are the seventh most in program history and the fifth best in UCF's Division I era.



QUICK FACTS

UCF INF	ORM	ATION
---------	-----	-------

Location	Orlando, Fla.
Founded	1963
Enrollment	67,000+
Nickname	Knights
Colors	Black and Gold
Conference	American Athletic
President	Dr. Dale Whittaker
Director of Athletics	Dr. Daniel J. White
Athletics Phone	(407) 823-2261
Ticket Office Phone	(407) 823-1000

CFE ARENA

Capacity	10,000
Year Opened	2007
Press Row Phone	(407) 823-2477

BASKETBALL HISTORY

First Year of Basketball	1969-70
First Year in Division I	1984-85
First Year in AAC	2013-14
All-Time Record	742-614/795-614*
NCAA Tournaments/Last	Four/2005

^{*2008-09 (17-14), 2009-10 (15-17), 2010-11 (21-12)} victories were vacated due to NCAA sanctions

TEAM INFORMATION

2017-18 Record	19-13
Conference Record/Finish	9-9/6th
Home Record	12-4
Road Record	5-7
Neutral Record	2-2
Conference Tournament	Quarterfinals
Postseason	
Postseason Starters Returning/Lost	4/1
	4/1 9/2
Starters Returning/Lost	,

STRATEGIC COMMUNICATIONS

Director (MBB, Primary)	Daniel Forcella
Office Phone	(407) 823-2142
Cell Phone	(207) 650-6790
Email	d forcella@athletics.ucf.edu
Assistant Director (MBB, Seco	ondary) Kelly Cartner
Office Phone	(407) 823-6489
Email	kcartner@athletics.ucf.edu
Mailing Address	Spectrum Stadium

s Spectrum Stadium 4465 Knights Victory Way Orlando, FL 32816

Website www.UCFKnights.com
Twitter @UCF_MBB
Instagram UCF.MBB

Facebook /UCFMensBasketball

KNIGHT NOTES

FALL FACTS

- Among the 40 tallest living human beings in the world.
- At 7-foot-6, he is the tallest player in NCAA Division I basketball and taller than any NBA player.
- Hand Length: 10.5 inches | Wingspan: 8 feet, 4 inches | Shoe Size: 22

DAWKINS DOUBLE

- This season there is double the Dawkins for UCF, as Coach Dawkins' son Aubrey is healthy and available to play for the 2018-19 campaign.
- A transfer from Michigan, where he started 22 games over two years, averaging 6.7 points per game, Dawkins sat out 2016-17 and then missed all of 2017-18 due to injury.
- Dawkins has been named among the best players in the American Athletic Conference heading into this season and one of the best transfer players in the nation.
- He has scored in double figures in his first four games as a Knight, the first UCF player to ever do

KNIGHTS SAY NO

- In the season opener, UCF recorded 10 blocked shots against Rider.
- It marked the first time the Knights have recorded 10 or more blocks in a game since having 13 on Dec. 5, 2015 against Illinois-Chicago.
- Fall had five himself, while Dawkins, Collin Smith and Chad Brown each had two.

MR. SMITH GOES TO THE HOLE

- A transfer from George Washington, Collin Smith also recorded a double-double in his first game as a Knight, scoring 14 points and grabbing a career high 13 rebounds against Rider.
- Smith was 4-of-10 from the floor and just 6-of-15 from the line, marking the first time a Knight has taken 15 free throws since B.J. Taylor did so on Jan. 17, 2015 at Memphis.
- Smith added a blocked shot and three assists in his debut.

DOUBLE THE DOUBLE-DOUBLE

- Both Dawkins and Smith recorded double-doubles in their first game as Knights.
- It was the first time a UCF player had a double-double in his first game as a Knight since Nick Banyard did it to start the 2016-17 season.
- It marked the first time ever that a pair of new Knights both recorded double-doubles in their first game as a member of the UCF men's basketball team.

SEASON OF FIRSTS

- While the Knights didn't have quite as much success in season two as season one under Dawkins, there were still a number of momentous occasions to celebrate.
- Last year UCF earned its first home win over UConn and its first over the Huskies since joining The American.
- The Knights also enjoyed their first victory over SMU since joining the league, setting a program record by holding the Mustangs to just 37 points.
- UCF also won for the first time at Memphis
- Finally, the team won its first game over a ranked opponent in a true road game, defeating then
 No. 24 Alabama in Tuscaloosa.

HOLDING TO LESS THAN 40 POINTS

- The Knights held a total of 13 opponents to less than 60 points last season, five to less than 50 and three to less than 40 points.
- Coming into last year, UCF had held its opponent to less than 40 points twice in its 33-year modern era. The Knights did it three times this year alone.
- No team in the nation achieved the feat more times than UCF (SMU and Rutgers also did it three times. Only two of Rutgers' outings were against Division I opponents).

RECORD BY LINEUP

GUARD	GUARD	GUARD	FORWARD	CENTER	RECORD
Terrell Allen	B.J. Taylor	Aubrey Dawkins	Collin Smith	Tacko Fall	3-1



NUMERICAL ROSTER

No	. Name	CI.	Pos.	Ht.	Wt.	Hometown/High School/Last College
1	BJ Taylor	G	6-2	195	r-Sr.	Orlando, Fla. (Boone)
2	Terrell Allen	G	6-3	185	r-Jr.	Upper Marlboro, Md. (DeMatha Catholic/Drexel)
3	Dre Fuller Jr.	G	6-5	210	Fr.	Fayetteville, N.C. (Admiral Farragut [Fla.])
4	Ceasar DeJesus	G	6-2	190	r-So.	West New York, N.J. (Mt. Zion Prep [Md.])
5	Myles Douglas	F	6-8	215	So.	Edgewood, Md. (Aberdeen)
10	Dayon Griffin	G	6-4	210	r-Sr.	St. Petersburg, Fla. (St. Petersburg/Louisiana Tech)
11	Rokas Ulvydas	F	6-11	245	r-Jr.	Kaunas, Lithuania (Mt. Zion Prep [Md.]/Texas Tech)
12	Xavier Grant	G	6-3	180	Fr.	Fort Lauderdale, Fla. (American Heritage)
13	Levy Renaud	G	6-2	180	Fr.	Fort Lauderdale, Fla. (NSU University School)
14	Ibrahim Famouke Doumbia*	۶ F	6-7	205	So.	Bamako, Mali (Miami Country Day/South Carolina)
15	Aubrey Dawkins	G	6-6	205	r-Jr.	Durham, N.C. (New Hampton Prep [N.H.]/Michigan)
20	Frank Bertz	G	6-5	180	Jr.	Hesperia, Calif. (Sultana/East Los Angeles College)
21	Chad Brown	F	6-9	245	Sr.	Deltona, Fla. (Deltona)
22	Chance McSpadden	G	6-4	185	r-Jr.	Winter Haven, Fla. (Winter Haven)
24	Tacko Fall	С	7-6	310	Sr.	Dakar, Senegal (Liberty Christian Prep [Fla.])
25	Ryan Anders	F	6-6	220	Fr.	Tampa, Fla. (Wharton)
31	Anthony Catotti	G	6-4	200	r-Sr.	Oviedo, Fla. (Seminole)
35	Collin Smith	F	6-11	240	r-So.	Jacksonville, Fla. (Bolles School/George Washington)

^{*}ineligible for 2018-19 due to NCAA transfer rules

Head Coach: Johnny Dawkins (Duke, 1986), Third Year Assistant Coach: Kevin Norris (Miami, 1998), Third Year Assistant Coach: Vince Taylor (Duke, 1982), Second Year Assistant Coach: Robbie Laing (Troy, 1982), Third Year


Director of Operations: Jimmy Drew (DePaul, 2011), Third Year

Director of Player Development: Kelvin Johnson (Richmond, 1985), Second Year

Video Coordinator: Jaycob Ammerman (Flagler, 2013), Third Year Director of Sports Performance: Alex Parr (Maryland, 2006), Third Year

Athletic Trainer: Jarrett Schweim (Florida, 2006), Fifth Year


Equipment Manager: John Whitford (Manchester, 1995), 16th Year



B.J. TAYLOR Orlando, Fla.



TERRELL ALLEN Upper Marlboro, Md.




DRE FULLER JR. Fayetteville, N.C.



CEASAR DEJESUS West New York, N.J.



MYLES DOUGLAS Edgewood, Md.



DAYON GRIFFIN St. Petersburg, Fla.




CHANCE MCSPADDEN **TACKO FALL** #24 • C • Sr. • 7-6 #22 • G • r-Jr. • 6-4 Winter Haven, Fla. Dakar, Senegal



#20 • G • Jr. • 6-5 Hesperia, Calif.



COLLIN SMITH #35 • F • r-So. • 6-11 Jacksonville, Fla.



Deltona, Fla.



JOHNNY DAWKINS Head Coach

ALPHABETICAL

No.	Name	Yr.
2	Terrell Allen	r-Jr.
25	Ryan Anders	Fr.
20	Frank Bertz	Jr.
21	Chad Brown	Sr.
31	Anthony Catotti	r-Sr.
15	Aubrey Dawkins	r-Jr.
4	Ceasar DeJesus	r-So.
5	Myles Douglas	So.
24	Tacko Fall	Sr.
14	Ibrahim Famouke Doumbia	So.
3	Dre Fuller Jr.	Fr.
12	Xavier Grant	Fr.
10	Dayon Griffin	r-Sr.
22	Chance McSpadden	r-Jr.
13	Levy Renaud	Fr.
35	Collin Smith	r-So.
1	B.J. Taylor	r-Sr.
11	Rokas Ulvydas	r-Jr.

PRONUNCIATIONS

tuh - RELL. Allen Anthony, cuh - tah - dee SEE - zurr, duh - HAY - zeus TACO, Fall

EE - bruh - heem, fuh - MOO - kay, DOOM - bee - uh DAY - on, Griffin LEV - ee, RAY - no

ROH - kiss, ULL - vee - dahs

BY LOCATION

Califo	rnia	
20	Frank Bertz	Jr.
Florid	a	
25	Ryan Anders	Fr.
21	Chad Brown	Sr.
30	Anthony Catotti	r-Sr.
12	Xavier Grant	Fr.
10	Dayon Griffin	r-Sr.
22	Chance McSpadden	r-Jr.
13	Levy Renaud	Fr.
35	Collin Smith	r-So.
1	B.J. Taylor	r-Sr.
Intern	ational	
24	Tacko Fall	Sr.
14	Ibrahim Famouke Doumbia	So.
11	Rokas Ulvydas	r-Jr.
Maryl	and	
2	Terrell Allen	r-Jr.
5	Myles Douglas	So.
New J	ersey	
4	Ceasar DeJesus	r-So.
North	Carolina	
15	Aubrey Dawkins	r-Jr.
3	Dre Fuller Jr.	Fr.

BY CLASS

Freshn	nan (4)	
25	Ryan Anders	Fr.
3	Dre Fuller Jr.	Fr.
12	Xavier Grant	Fr.
13	Levy Renaud	Fr.
Sopho	mores (4)	
4	Ceasar DeJesus	r-So.
5	Myles Douglas	So.
14	Ibrahim Famouke Doumbia	So.
35	Collin Smith	r-So.
Junior		
2	Terrell Allen	r-Jr.
15	Aubrey Dawkins	r-Jr.
22	Chance McSpadden	r-Jr.
20	Frank Bertz	Jr.
11	Rokas Ulvydas	r-Jr.
Senior	s (5)	
21	Chad Brown	Sr.
30	Anthony Catotti	r-Sr.
24	Tacko Fall	Sr.
10	Dayon Griffin	r-Sr.
1	B.J. Taylor	r-Sr.



THE AMERICAN

STANDINGS			
School	AAC	Overall	Streak
Temple	0-0	4-0	W4
Tulsa	0-0	3-0	W3
USF	0-0	3-0	W3
Houston	0-0	2-0	W2
UCF	0-0	3-1	W2
UConn	0-0	3-1	L1
Cincinnati	0-0	2-1	W2
SMU	0-0	2-1	W1
ECU	0-0	2-2	L1
Wichita State	0-0	2-2	W1
Memphis	0-0	1-1	L1
Tulane	0-0	1-1	W1
*through games pl	ayed 11/16/2	18	

STATISTICAL LEADERS

Scoring	Team	PPG
 Kyvon Davenport 	Memphis	30.0
2. B.J. Taylor	UCF	25.5
Kevin Zhang	Tulane	24.0
Armoni Brooks	Houston	24.0
5. Jarron Cumberland	Cincinnati	22.0
Corey Davis Jr.	Houston	22.0
7. Shizz Alston Jr.	Temple	21.5
8. Markis McDuffie	Wichita	20.0
9. Samir Sehic	Tulane	19.0
10. Jalen Adams	UConn	18.0
Jeremiah Martin	Memphis	18.0

Rebounding	Team	RPG
1. Kyvon Davenport	Memphis	10.0
2. Christian Vital	UConn	9.0
Alexis Yetna	USF	9.0
4. Nate Pierre-Louis	Temple	8.5
Ethan Chargois	SMU	8.5
6. Ernest Aflakpui	Temple	8.0
7. Jayden Gardner	ECU	7.7
8. Aubrey Dawkins	UCF	7.5
Collin Smith	UCF	7.5

Assists	Team	APG
1. Laquincy Rideau	USF	10.0
2. Galen Robinson Jr.	Houston	9.0
3. Sterling Taplin	Tulsa	7.5
4. DeJon Jarreau	Houston	7.0
5. Samajae Haynes-Jones	Wichita	6.0
Shizz Alston Jr.	Temple	6.0

n SPG
his 5.0
4.0
3.3
ita 3.0
J 3.0
)

Blocked Shots	Team	BPG
1. Tacko Fall	UCF	2.5
2. Jaime Echenique	Wichita	2.0
Chad Brown	UCF	2.0
Tre Scott	Cincinnati	2.0
Logan Johnson	Cincinnati	2.0
Jeremiah Martin	Memphis	2.0
Nysier Brooks	Cincinnati	2.0
Samire Sehic	Tulane	2.0

 $^{^*}$ through games played 11/11/18

PRESEASON HONORS

FIRST TEAM				
Jalen Adams	Sr.	Guard	UConn	
Jarron Cumberland	Jr.	Guard	Cincinnati	
Jeremiah Martin	Sr.	Guard	Memphis	
Quinton Rose	Jr.	Guard	Temple	
B.J. Taylor	r-Sr.	Guard	UCF	
SECOND TEAM				
Corey Davis Jr.	Sr.	Guard	Houston	
Tacko Fall	Sr.	Center	UCF	
Jarrey Foster	Sr.	Guard	SMU	
Markis McDuffie	Sr.	Forward	Wichita State	
Jahmal McMurray	Sr.	Guard	SMU	
Sterling Taplin	Sr.	Guard	Tulsa	
PLAYER OF THE YEA	R			
B.J. Taylor	r-Sr.	Guard	UCF	
FRESHMAN OF THE	YEAR			
Nate Hinton	Fr.	Guard	Houston	

Rank	Team (First Place Votes)	Points
1.	UCF (6)	114
2.	Cincinnati (3)	107
3.	Houston (2)	103
4.	Memphis (1)	85
5.	UConn	75
6.	Temple	74
7.	SMU	63
8.	Wichita State	60
9.	Tulsa	48
10.	Tulane	23
11.	ECU	22
12.	S. Florida	18

WEEKLY HONORS

Player of the Week			
Shizz Alston Jr.	Senior	Guard	Temple
Markis McDuffie	Senior	Forward	Wichita State
Rookie of the Week			
Jayden Gardner	Freshman	Forward	ECU
UCF on the Honor Roll			
B.J. Taylor	Senior	Guard	Nov. 12



TRENDS

Win the tin
Win the tip3-1
Lose the tip0-0
Home games 1-1
_
Away games 0-0
Neutral site games2-0
vs. Top 25 teams 0-0
· · · · · · · · · · · · · · · · · · ·
Lead at Halftime3-1
Trail at Halftime0-0
Tied at Halftime0-0
In Overtime 0-0
Lead with 10:00 remaining 3-1
Trail with 10:00 remaining0-0
Tied with 10:00 remaining0-0
Lead with 5:00 remaining
S .
Trail with 5:00 remaining0-0
Tied with 5:00 remaining0-0
Lead with 2:00 remaining3-0
<u> </u>
Trail with 2:00 remaining0-1
Tied with 2:00 remaining0-0
Score Fewer than 50 Points0-0
Score 50-59 Points0-0
Score 60-69 Points1-0
Score 70-79 Points1-1
Score 80-89 Points 1-0
Score 90+ Points
Opponent Scores Fewer than 50 Points 0-0
Opponent Scores 50-59 Points2-0
Opponent Scores 60-69 Points 0-0
Opponent Scores 70-79 Points 1-0
• •
Opponent Scores 80-89 Points 0-1
Opponent Scores 90+ Points0-0
Shoot Under 30 Percent0-0
Shoot 30-39 Percent0-0
Shoot 40-49 Percent 2-0
Shoot 40-49 Percent
Shoot 50+ Percent1-1
Shoot 50+ Percent 1-1 Opponent Shoots Under 30 Percent 0-0
Shoot 50+ Percent 1-1 Opponent Shoots Under 30 Percent 0-0 Opponent Shoots 30-39 Percent 3-0
Shoot 50+ Percent 1-1 Opponent Shoots Under 30 Percent 0-0 Opponent Shoots 30-39 Percent 3-0 Opponent Shoots 40-49 Percent 0-1
Shoot 50+ Percent 1-1 Opponent Shoots Under 30 Percent 0-0 Opponent Shoots 30-39 Percent 3-0 Opponent Shoots 40-49 Percent 0-1
Shoot 50+ Percent 1-1 Opponent Shoots Under 30 Percent 0-0 Opponent Shoots 30-39 Percent 3-0 Opponent Shoots 40-49 Percent 0-1 Opponent Shoots 50+ Percent 0-0
Shoot 50+ Percent 1-1 Opponent Shoots Under 30 Percent 0-0 Opponent Shoots 30-39 Percent 3-0 Opponent Shoots 40-49 Percent 0-1 Opponent Shoots 50+ Percent 0-0 Outrebound Opponent 2-0
Shoot 50+ Percent 1-1 Opponent Shoots Under 30 Percent 0-0 Opponent Shoots 30-39 Percent 3-0 Opponent Shoots 40-49 Percent 0-1 Opponent Shoots 50+ Percent 0-0 Outrebound Opponent 2-0 Outrebounded by Opponent 0-1
Shoot 50+ Percent 1-1 Opponent Shoots Under 30 Percent 0-0 Opponent Shoots 30-39 Percent 3-0 Opponent Shoots 40-49 Percent 0-1 Opponent Shoots 50+ Percent 0-0 Outrebound Opponent 2-0
Shoot 50+ Percent 1-1 Opponent Shoots Under 30 Percent 0-0 Opponent Shoots 30-39 Percent 3-0 Opponent Shoots 40-49 Percent 0-1 Opponent Shoots 50+ Percent 0-0 Outrebound Opponent 2-0 Outrebounded by Opponent 0-1
Shoot 50+ Percent 1-1 Opponent Shoots Under 30 Percent 0-0 Opponent Shoots 30-39 Percent 3-0 Opponent Shoots 40-49 Percent 0-1 Opponent Shoots 50+ Percent 0-0 Outrebound Opponent 2-0 Outrebounded by Opponent 0-1 Rebounds equal 1-0 Commit fewer turnovers 2-1
Shoot 50+ Percent 1-1 Opponent Shoots Under 30 Percent 0-0 Opponent Shoots 30-39 Percent 3-0 Opponent Shoots 40-49 Percent 0-1 Opponent Shoots 50+ Percent 0-0 Outrebound Opponent 2-0 Outrebounded by Opponent 0-1 Rebounds equal 1-0 Commit fewer turnovers 2-1 Commit more turnovers 1-0
Shoot 50+ Percent 1-1 Opponent Shoots Under 30 Percent 0-0 Opponent Shoots 30-39 Percent 3-0 Opponent Shoots 40-49 Percent 0-1 Opponent Shoots 50+ Percent 0-0 Outrebound Opponent 2-0 Outrebounded by Opponent 0-1 Rebounds equal 1-0 Commit fewer turnovers 2-1 Commit more turnovers 1-0 Turnovers equal 0-0
Shoot 50+ Percent 1-1 Opponent Shoots Under 30 Percent 0-0 Opponent Shoots 30-39 Percent 3-0 Opponent Shoots 40-49 Percent 0-1 Opponent Shoots 50+ Percent 0-0 Outrebound Opponent 2-0 Outrebounded by Opponent 0-1 Rebounds equal 1-0 Commit fewer turnovers 2-1 Commit more turnovers 1-0 Turnovers equal 0-0 Outscore opponents bench 1-0
Shoot 50+ Percent 1-1 Opponent Shoots Under 30 Percent 0-0 Opponent Shoots 30-39 Percent 3-0 Opponent Shoots 40-49 Percent 0-1 Opponent Shoots 50+ Percent 0-0 Outrebound Opponent 2-0 Outrebounded by Opponent 0-1 Rebounds equal 1-0 Commit fewer turnovers 2-1 Commit more turnovers 1-0 Turnovers equal 0-0
Shoot 50+ Percent 1-1 Opponent Shoots Under 30 Percent 0-0 Opponent Shoots 30-39 Percent 3-0 Opponent Shoots 40-49 Percent 0-1 Opponent Shoots 50+ Percent 0-0 Outrebound Opponent 2-0 Outrebounded by Opponent 0-1 Rebounds equal 1-0 Commit fewer turnovers 2-1 Commit more turnovers 1-0 Turnovers equal 0-0 Outscore opponents bench 1-0 Games Decided by 1-5 Points 0-1
Shoot 50+ Percent. 1-1 Opponent Shoots Under 30 Percent 0-0 Opponent Shoots 30-39 Percent 3-0 Opponent Shoots 40-49 Percent 0-1 Opponent Shoots 50+ Percent 0-0 Outrebound Opponent 2-0 Outrebounded by Opponent 0-1 Rebounds equal 1-0 Commit fewer turnovers 2-1 Commit more turnovers 1-0 Turnovers equal 0-0 Outscore opponents bench 1-0 Games Decided by 1-5 Points 0-1 Games Decided by 6-10 Points 0-0
Shoot 50+ Percent. 1-1 Opponent Shoots Under 30 Percent 0-0 Opponent Shoots 30-39 Percent 3-0 Opponent Shoots 40-49 Percent 0-1 Opponent Shoots 50+ Percent 0-0 Outrebound Opponent 2-0 Outrebounded by Opponent 0-1 Rebounds equal 1-0 Commit fewer turnovers 2-1 Commit more turnovers 1-0 Turnovers equal 0-0 Outscore opponents bench 1-0 Games Decided by 1-5 Points 0-1 Games Decided by 6-10 Points 0-0 Games Decided by 11-19 Points 2-0
Shoot 50+ Percent. 1-1 Opponent Shoots Under 30 Percent 0-0 Opponent Shoots 30-39 Percent 3-0 Opponent Shoots 40-49 Percent 0-1 Opponent Shoots 50+ Percent 0-0 Outrebound Opponent 2-0 Outrebounded by Opponent 0-1 Rebounds equal 1-0 Commit fewer turnovers 2-1 Commit more turnovers 1-0 Turnovers equal 0-0 Outscore opponents bench 1-0 Games Decided by 1-5 Points 0-1 Games Decided by 11-19 Points 2-0 Games Decided by 20+ Points 1-0
Shoot 50+ Percent. 1-1 Opponent Shoots Under 30 Percent 0-0 Opponent Shoots 30-39 Percent 3-0 Opponent Shoots 40-49 Percent 0-1 Opponent Shoots 50+ Percent 0-0 Outrebound Opponent 2-0 Outrebounded by Opponent 0-1 Rebounds equal 1-0 Commit fewer turnovers 2-1 Commit more turnovers 1-0 Turnovers equal 0-0 Outscore opponents bench 1-0 Games Decided by 1-5 Points 0-1 Games Decided by 6-10 Points 0-0 Games Decided by 11-19 Points 2-0
Shoot 50+ Percent. 1-1 Opponent Shoots Under 30 Percent 0-0 Opponent Shoots 30-39 Percent 3-0 Opponent Shoots 40-49 Percent 0-1 Opponent Shoots 50+ Percent 0-0 Outrebound Opponent 2-0 Outrebounded by Opponent 0-1 Rebounds equal 1-0 Commit fewer turnovers 2-1 Commit more turnovers 1-0 Turnovers equal 0-0 Outscore opponents bench 1-0 Games Decided by 1-5 Points 0-1 Games Decided by 6-10 Points 0-0 Games Decided by 11-19 Points 2-0 Games Decided by 20+ Points 1-0 Wearing white 2-1
Shoot 50+ Percent. 1-1 Opponent Shoots Under 30 Percent 0-0 Opponent Shoots 30-39 Percent 3-0 Opponent Shoots 40-49 Percent 0-1 Opponent Shoots 50+ Percent 0-0 Outrebound Opponent 2-0 Outrebounded by Opponent 0-1 Rebounds equal 1-0 Commit fewer turnovers 2-1 Commit more turnovers 1-0 Turnovers equal 0-0 Outscore opponents bench 1-0 Games Decided by 1-5 Points 0-1 Games Decided by 5-10 Points 0-0 Games Decided by 11-19 Points 2-0 Games Decided by 20+ Points 1-0 Wearing white 2-1 Wearing black 1-0
Shoot 50+ Percent. 1-1 Opponent Shoots Under 30 Percent 0-0 Opponent Shoots 30-39 Percent 3-0 Opponent Shoots 40-49 Percent 0-1 Opponent Shoots 50+ Percent 0-0 Outrebound Opponent 2-0 Outrebounded by Opponent 0-1 Rebounds equal 1-0 Commit fewer turnovers 2-1 Commit more turnovers 1-0 Turnovers equal 0-0 Outscore opponents bench 1-0 Games Decided by 1-5 Points 0-1 Games Decided by 6-10 Points 0-0 Games Decided by 11-19 Points 2-0 Games Decided by 20+ Points 1-0 Wearing white 2-1 Wearing black 1-0 November 3-1
Shoot 50+ Percent. 1-1 Opponent Shoots Under 30 Percent 0-0 Opponent Shoots 30-39 Percent 3-0 Opponent Shoots 40-49 Percent 0-1 Opponent Shoots 50+ Percent 0-0 Outrebound Opponent 2-0 Outrebounded by Opponent 0-1 Rebounds equal 1-0 Commit fewer turnovers 2-1 Commit more turnovers 1-0 Turnovers equal 0-0 Outscore opponents bench 1-0 Games Decided by 1-5 Points 0-1 Games Decided by 6-10 Points 0-0 Games Decided by 11-19 Points 2-0 Games Decided by 20+ Points 1-0 Wearing white 2-1 Wearing black 1-0 November 3-1 December 0-0
Shoot 50+ Percent. 1-1 Opponent Shoots Under 30 Percent 0-0 Opponent Shoots 30-39 Percent 3-0 Opponent Shoots 40-49 Percent 0-1 Opponent Shoots 50+ Percent 0-0 Outrebound Opponent 2-0 Outrebounded by Opponent 0-1 Rebounds equal 1-0 Commit fewer turnovers 2-1 Commit more turnovers 1-0 Turnovers equal 0-0 Outscore opponents bench 1-0 Games Decided by 1-5 Points 0-1 Games Decided by 6-10 Points 0-0 Games Decided by 11-19 Points 2-0 Games Decided by 20+ Points 1-0 Wearing white 2-1 Wearing black 1-0 November 3-1
Shoot 50+ Percent. 1-1 Opponent Shoots Under 30 Percent 0-0 Opponent Shoots 30-39 Percent 3-0 Opponent Shoots 40-49 Percent 0-1 Opponent Shoots 50+ Percent 0-0 Outrebound Opponent 2-0 Outrebounded by Opponent 0-1 Rebounds equal 1-0 Commit fewer turnovers 2-1 Commit more turnovers 1-0 Turnovers equal 0-0 Outscore opponents bench 1-0 Games Decided by 1-5 Points 0-1 Games Decided by 6-10 Points 0-0 Games Decided by 11-19 Points 2-0 Games Decided by 20+ Points 1-0 Wearing white 2-1 Wearing black 1-0 November 3-1 December 0-0 January 0-0
Shoot 50+ Percent. 1-1 Opponent Shoots Under 30 Percent 0-0 Opponent Shoots 30-39 Percent 3-0 Opponent Shoots 40-49 Percent 0-1 Opponent Shoots 50+ Percent 0-0 Outrebound Opponent 2-0 Outrebounded by Opponent 0-1 Rebounds equal 1-0 Commit fewer turnovers 2-1 Commit more turnovers 1-0 Turnovers equal 0-0 Outscore opponents bench 1-0 Games Decided by 1-5 Points 0-1 Games Decided by 6-10 Points 0-0 Games Decided by 11-19 Points 2-0 Games Decided by 20+ Points 1-0 Wearing white 2-1 Wearing black 1-0 November 3-1 December 0-0 January 0-0 February 0-0
Shoot 50+ Percent. 1-1 Opponent Shoots Under 30 Percent 0-0 Opponent Shoots 30-39 Percent 3-0 Opponent Shoots 40-49 Percent 0-1 Opponent Shoots 50+ Percent 0-0 Outrebound Opponent 2-0 Outrebounded by Opponent 0-1 Rebounds equal 1-0 Commit fewer turnovers 2-1 Commit more turnovers 1-0 Turnovers equal 0-0 Outscore opponents bench 1-0 Games Decided by 1-5 Points 0-1 Games Decided by 6-10 Points 0-0 Games Decided by 11-19 Points 2-0 Games Decided by 20+ Points 1-0 Wearing white 2-1 Wearing black 1-0 November 3-1 December 0-0 January 0-0 February 0-0 March 0-0
Shoot 50+ Percent. 1-1 Opponent Shoots Under 30 Percent 0-0 Opponent Shoots 40-49 Percent 0-1 Opponent Shoots 50+ Percent 0-0 Outrebound Opponent 2-0 Outrebounded by Opponent 0-1 Rebounds equal 1-0 Commit fewer turnovers 2-1 Commit more turnovers 1-0 Turnovers equal 0-0 Outscore opponents bench 1-0 Games Decided by 1-5 Points 0-1 Games Decided by 6-10 Points 0-0 Games Decided by 11-19 Points 2-0 Games Decided by 20+ Points 1-0 Wearing white 2-1 Wearing black 1-0 November 3-1 December 0-0 January 0-0 February 0-0 Monday 0-0
Shoot 50+ Percent. 1-1 Opponent Shoots Under 30 Percent 0-0 Opponent Shoots 30-39 Percent 3-0 Opponent Shoots 40-49 Percent 0-1 Opponent Shoots 50+ Percent 0-0 Outrebound Opponent 2-0 Outrebounded by Opponent 0-1 Rebounds equal 1-0 Commit fewer turnovers 2-1 Commit more turnovers 1-0 Turnovers equal 0-0 Outscore opponents bench 1-0 Games Decided by 1-5 Points 0-1 Games Decided by 6-10 Points 0-0 Games Decided by 11-19 Points 2-0 Games Decided by 20+ Points 1-0 Wearing white 2-1 Wearing black 1-0 November 3-1 December 0-0 January 0-0 February 0-0 March 0-0
Shoot 50+ Percent. 1-1 Opponent Shoots Under 30 Percent 0-0 Opponent Shoots 40-49 Percent 0-1 Opponent Shoots 50+ Percent 0-0 Outrebound Opponent 2-0 Outrebounded by Opponent 0-1 Rebounds equal 1-0 Commit fewer turnovers 2-1 Commit more turnovers 1-0 Turnovers equal 0-0 Outscore opponents bench 1-0 Games Decided by 1-5 Points 0-1 Games Decided by 6-10 Points 0-0 Games Decided by 11-19 Points 2-0 Games Decided by 20+ Points 1-0 Wearing white 2-1 Wearing black 1-0 November 3-1 December 0-0 January 0-0 February 0-0 March 0-0 Monday 0-0 Tuesday 1-0
Shoot 50+ Percent. 1-1 Opponent Shoots Under 30 Percent 0-0 Opponent Shoots 40-49 Percent 0-1 Opponent Shoots 50+ Percent 0-0 Outrebound Opponent 2-0 Outrebounded by Opponent 0-1 Rebounds equal 1-0 Commit fewer turnovers 2-1 Commit more turnovers 1-0 Turnovers equal 0-0 Outscore opponents bench 1-0 Games Decided by 1-5 Points 0-1 Games Decided by 6-10 Points 0-0 Games Decided by 11-19 Points 2-0 Games Decided by 20+ Points 1-0 Wearing white 2-1 Wearing black 1-0 November 3-1 December 0-0 January 0-0 February 0-0 March 0-0 Monday 0-0 Tuesday 1-0 Wednesday 0-0
Shoot 50+ Percent 1-1 Opponent Shoots Under 30 Percent 0-0 Opponent Shoots 40-49 Percent 0-1 Opponent Shoots 50+ Percent 0-0 Outrebound Opponent 2-0 Outrebounded by Opponent 0-1 Rebounds equal 1-0 Commit fewer turnovers 2-1 Commit more turnovers 1-0 Turnovers equal 0-0 Outscore opponents bench 1-0 Games Decided by 1-5 Points 0-1 Games Decided by 5-10 Points 0-0 Games Decided by 11-19 Points 2-0 Games Decided by 20+ Points 1-0 Wearing white 2-1 Wearing black 1-0 November 3-1 December 0-0 January 0-0 February 0-0 Monday 0-0 Tuesday 1-0 Wednesday 0-0 Thursday 1-0
Shoot 50+ Percent 1-1 Opponent Shoots Under 30 Percent 0-0 Opponent Shoots 40-49 Percent 0-1 Opponent Shoots 50+ Percent 0-0 Outrebound Opponent 2-0 Outrebounded by Opponent 0-1 Rebounds equal 1-0 Commit fewer turnovers 2-1 Commit more turnovers 1-0 Turnovers equal 0-0 Outscore opponents bench 1-0 Games Decided by 1-5 Points 0-1 Games Decided by 6-10 Points 0-0 Games Decided by 11-19 Points 2-0 Games Decided by 20+ Points 1-0 Wearing white 2-1 Wearing black 1-0 November 3-1 December 0-0 January 0-0 February 0-0 Monday 0-0 Tuesday 1-0 Wednesday 0-0 Thursday 1-0 Friday 1-0
Shoot 50+ Percent 1-1 Opponent Shoots Under 30 Percent 0-0 Opponent Shoots 40-49 Percent 0-1 Opponent Shoots 50+ Percent 0-0 Outrebound Opponent 2-0 Outrebounded by Opponent 0-1 Rebounds equal 1-0 Commit fewer turnovers 2-1 Commit more turnovers 1-0 Turnovers equal 0-0 Outscore opponents bench 1-0 Games Decided by 1-5 Points 0-1 Games Decided by 5-10 Points 0-0 Games Decided by 11-19 Points 2-0 Games Decided by 20+ Points 1-0 Wearing white 2-1 Wearing black 1-0 November 3-1 December 0-0 January 0-0 February 0-0 Monday 0-0 Tuesday 1-0 Wednesday 0-0 Thursday 1-0
Shoot 50+ Percent 1-1 Opponent Shoots Under 30 Percent 0-0 Opponent Shoots 40-49 Percent 0-1 Opponent Shoots 50+ Percent 0-0 Outrebound Opponent 2-0 Outrebounded by Opponent 0-1 Rebounds equal 1-0 Commit fewer turnovers 2-1 Commit more turnovers 1-0 Turnovers equal 0-0 Outscore opponents bench 1-0 Games Decided by 1-5 Points 0-1 Games Decided by 6-10 Points 0-0 Games Decided by 11-19 Points 2-0 Games Decided by 20+ Points 1-0 Wearing white 2-1 Wearing black 1-0 November 3-1 December 0-0 January 0-0 February 0-0 Monday 0-0 Tuesday 1-0 Wednesday 0-0 Thursday 1-0 Friday 1-0

Category	UCF	Opponent		
Scored 100	101 vs. Bethune (12/22/15)	100 vs. Tulane (1/14/15)		
Scored 110	115 vs. West Florida (11/12/10)	127 vs. Southern (2/24/93)		
Scored 120	130 vs. Florida Tech (1/23/80)	127 vs. Southern (2/24/93)		
Scored under 40	38 vs. #11 Cincinnati (1/16/18)	37 vs. SMU (2/17/18)		
Scored under 50	40 at #6 Cincinnati (2/6/18)	37 vs. SMU (2/17/18)		
Non by 30	30 vs. Memphis (3/10/17)	37 at #6 Cincinnati (2/6/18)		
Won by 40	40 vs. Jacksonville (12/17/13)	42 at Coll. of Charles. (2/1/96)		
Won by 50	54 vs. West Florida (11/12/10)	50 at North Carolina (12/2/89)		
Made 40 FG	40 at Marshall (2/27/10)	41 at Florida State (12/6/14)		
Attempted 80 FG	88 at Marshall (2/27/10)	80 vs. Tulane (1/14/15)		
Made 12 3-pt FG	12 vs. Colorado (3/15/17)	12 vs. FAU (11/11/18)		
Made 15 3-pt FG	15 vs. East Carolina (2/20/08)	16 vs. Tulane (1/14/15)		
Attempted 30 3-pt FG	32 at Houston (2/1/17)	34 vs. FAU (11/11/18)		
Made 30 FT	30 at Tulane (12/28/16)	43 at Marshall (2/27/10)		
Made 35 FT	36 vs. Bethune (12/22/15)	43 at Marshall (2/27/10)		
Attempted 40 FT	45 vs. Rider (11/6/18)	67 at Marshall (2/27/10)		
Attempted 50 FT	56 vs. FAU (12/15/93)	67 at Marshall (2/27/10)		
Had 50 rebounds	51 vs. Temple (12/31/16)	50 vs. Memphis (2/22/15)		
Had 60 rebounds	69 vs. West Florida (12/17/93)	61 at Georgia (12/19/95)		
Had 25 assists	27 vs. Florida A&M (1/5/13)	28 vs. Louisville (12/31/13)		
Had 30 assists	30 vs. Campbell (2/28/04)	43 at Dayton (12/3/88)		
Had 15 steals	15 vs. Marshall (2/20/13)	15 at UMass (12/3/16)		
Had 20 steals	22 vs. Navy (12/6/03)	22 at Centenary (1/11/93)		
Had 10 blocks	10 vs. Rider (11/6/18)	15 vs. St. John's (11/26/17)		
Had 14 blocks	14 vs. Temple (3/12/14)	15 vs. St. John's (11/26/17)		
Didn't hit a 3-pt FG	0-14 at #6 Cincinnati (2/6/18)	0-23 vs. UAB (1/9/13)		
Won an OT game	80-73 vs. Miami Ohio (12/18/16)	75-71 vs. #11 Wichita St. (3/1/18		
Lost an OT game	75-71 vs. #11 Wichita St. (3/1/18)	80-73 vs. Miami Oh (12/18/16)		
Multiple OT game	103-100 vs. Tulane (1/14/15)	100-103 vs. Tulane (1/14/15)		
Category	UCF Player			
Scored 30 pts	31, A.J. Davis vs. #11 Wichita	31, A.J. Davis vs. #11 Wichita State (3/1/18)		
Scored 35 pts	38, Matt Williams vs. USF (1/	38, Matt Williams vs. USF (1/17/17)		
Scored 40 pts	45, Jermaine Taylor vs. Rice (2	2/25/09)		
Two players score 20 pts	vs. #11 Wichita State (3/1/18)			
	A.J. Davis (31), B.J. Taylor (23))		
ive players score 10 pts	vs. South Carolina State (12/2	21/17)		
	Tacko Fall (18), A.J. Davis (11)	, Dayon Griffin (11),		
	Chad Brown (10), Chance Mc	Spadden (10)		
Three reserves score 10 pt	s vs. South Carolina State (12/2	vs. South Carolina State (12/21/17)		
	Dayon Griffin (11), Chad Brov	vn (10), Chance McSpadden (10)		
Made 20 FG	23, Bo Clark vs. Florida Tech	23, Bo Clark vs. Florida Tech (1/17/79)		
Attempted 20 FG	21, B.J. Taylor vs. #11 Wichita	State (2/1/19)		

Category	UCF Player
Scored 30 pts	31, A.J. Davis vs. #11 Wichita State (3/1/18)
Scored 35 pts	38, Matt Williams vs. USF (1/17/17)
Scored 40 pts	45, Jermaine Taylor vs. Rice (2/25/09)
Two players score 20 pts	vs. #11 Wichita State (3/1/18)
	A.J. Davis (31), B.J. Taylor (23)
Five players score 10 pts	vs. South Carolina State (12/21/17)
	Tacko Fall (18), A.J. Davis (11), Dayon Griffin (11),
	Chad Brown (10), Chance McSpadden (10)
Three reserves score 10 pts	vs. South Carolina State (12/21/17)
	Dayon Griffin (11), Chad Brown (10), Chance McSpadden (10)
Made 20 FG	23, Bo Clark vs. Florida Tech (1/17/79)
Attempted 20 FG	21, B.J. Taylor vs. #11 Wichita State (3/1/18)
Attempted 30 FG	31, Jermaine Taylor vs. ECU (3/7/09)
Made 5 3-point FG	6, A.J. Davis vs. #11 Wichita State (3/1/18)
Made 7 3-point FG	11, Matt Williams vs. USF (1/17/17)
Made 10 3-point FG	11, Matt Williams vs. USF (1/17/17)
Attempted 15 3-pt FG	21, Matt Williams vs. USF (1/17/17)
Attempted 20 3-pt FG	21, Matt Williams vs. USF (1/17/17)
Made 10 FT	10, B.J. Taylor vs. FAU (11/11/18)
Made 15 FT	15, Bennie Shaw vs. Medgar Evers (12/18/75)
Attempted 15 FT	15, Collin Smith vs. Rider (11/6/18)
Attempted 17 FT	17, Isaiah Sykes at Rutgers (1/15/14)
Had 15 rebounds	15, A.J. Davis vs. Mercer (11/10/17)
Had 20 rebounds	20, Paul Reed at Marist (12/22/01)
Had 10 assists	10, B.J. Taylor vs. Mississippi State (11/17/16)
Had 12 assists	13, Brandon Goodwin at Tulane (2/19/15)
Had 6 blocks	6, Tacko Fall vs. TCU (3/28/17)
Had 8 blocks	8, Tom Herzog vs. Bethune-Cookman (12/11/10)
Had 7 steals	9, Isaiah Sykes vs. Georgia Southwestern (2/26/13)
Had a triple-double	Isaiah Sykes vs. East Carolina - 20 pts/16 reb/11 ast (2/9/13)



RECORDS WATCH

	in. 200 attempts) Tacko Fall (2015-present)	720 /260 407
<u>1.</u> 2.	Willie Edison (1980-82)	. 739 (360-487 .617 (246-399
2. 3.	Tyrone Sparrow (1975-77)	.598 (158-264
4.	Jerry Prather (1974-78)	.584 (757-1,297
5.	Staphon Blair (2012-16)	.583 (215-369
6.	Dean Rossin (1979-81)	.575 (202-352
7.	Justin McBride (2013-16)	.565 (170-302
8.	Gerald Jones (1978-80)	.563 (365-648
9.	Ken Leeks (1988-92)	.559 (673-1,204
10.	Isaac McKinnon (1979-83)	.540 (230-426
Ca	reer Rebound Average	
<u>1.</u>	Ed Fluitt (1971-73)	12.
2.	Ed Smith (1972-74)	9.
3.	Ruben Cotton (1979-81) Ken Leeks (1988-92)	9.
<u>4.</u> 5.	Jerry Prather (1974-78)	8.
5. 6.	Keith Clanton (2009-13)	7.
υ.	Tacko Fall (2015-present)	7.
8.	Lee Riley (1974-77)	7.
9.	Dan Faison (1983-85)	7.
	Don Mathis (1970-72)	7.
Cal	roor Placks	
1.	reer Blocks Keith Clanton (2009-13)	22
2.	Tacko Fall (2015-present)	20
3.	Ken Leeks (1988-92)	14
4.	Paul Reed (2001-02)	12
5.	Issac McKinnon (1979-83)	10
6.	Staphon Blair (2012-16)	9
7.	John Friday (1984-85, 86-87)	9
8.	Josh Bodden (2000-04)	8
9.	Anthony Williams (2004-06) Jeff Dorschner (1980-82)	8
	reer Rebounds	
1.	Keith Clanton (2009-13)	1,00
2.	Ken Leeks (1988-92)	94
3.	Jerry Prather (1974-78)	84
4.	Isaiah Sykes (2010-14)	76
5.	Willy Belotte (1972-76)	69
6.	Paul Reed (1999-02)	68
7.	Tacko Fall (2015-present)	66
8.	A.J. Davis (2015-18)	63
9.	Dan Faison (1982-85) Mario Lovett (1996-01)	62
10.		
	r eer Free Throws Bo Clark (1975-77, 78-80)	45
Ca	reer Free Throws Bo Clark (1975-77, 78-80) Ken Leeks (1988-92)	45 41
C a	Bo Clark (1975-77, 78-80)	
1. 2. 3.	Bo Clark (1975-77, 78-80) Ken Leeks (1988-92)	41
1. 2. 3.	Bo Clark (1975-77, 78-80) Ken Leeks (1988-92) Mike Clark (1969-73)	41 41
1. 2. 3. 4.	Bo Clark (1975-77, 78-80) Ken Leeks (1988-92) Mike Clark (1969-73) Keith Clanton (2009-13)	41 41 39
1. 2. 3. 4.	Bo Clark (1975-77, 78-80) Ken Leeks (1988-92) Mike Clark (1969-73) Keith Clanton (2009-13) Marcus Jordan (2009-12) Isaiah Sykes (2010-14) A.J. Davis (2015-18)	41 41 39 35 33 33
1. 2. 3. 4. 5. 6. 7.	Bo Clark (1975-77, 78-80) Ken Leeks (1988-92) Mike Clark (1969-73) Keith Clanton (2009-13) Marcus Jordan (2009-12) Isaiah Sykes (2010-14) A.J. Davis (2015-18) Jermaine Taylor (2005-09)	41 41 39 35 33
1. 2. 3. 4. 5. 6. 7. 8.	Bo Clark (1975-77, 78-80) Ken Leeks (1988-92) Mike Clark (1969-73) Keith Clanton (2009-13) Marcus Jordan (2009-12) Isaiah Sykes (2010-14) A.J. Davis (2015-18) Jermaine Taylor (2005-09) B.J. Taylor (2014-present)	41 41 39 35 33 31 30 29
1. 2. 3. 4. 5. 6. 7. 8.	Bo Clark (1975-77, 78-80) Ken Leeks (1988-92) Mike Clark (1969-73) Keith Clanton (2009-13) Marcus Jordan (2009-12) Isaiah Sykes (2010-14) A.J. Davis (2015-18) Jermaine Taylor (2005-09) B.J. Taylor (2014-present)	41 41 39 35 33 31 30 29
Ca 1. 2. 3. 4. 5. 6. 7. 8. 9.	Bo Clark (1975-77, 78-80) Ken Leeks (1988-92) Mike Clark (1969-73) Keith Clanton (2009-13) Marcus Jordan (2009-12) Isaiah Sykes (2010-14) A.J. Davis (2015-18) Jermaine Taylor (2005-09) B.J. Taylor (2014-present) Paul Reed (1999-02)	41 41 39 35 33 31 30 29 27
Ca: 1. 2. 3. 4. 5. 6. 7. 8. 9. 10. Ca: 1.	Bo Clark (1975-77, 78-80) Ken Leeks (1988-92) Mike Clark (1969-73) Keith Clanton (2009-13) Marcus Jordan (2009-12) Isaiah Sykes (2010-14) A.J. Davis (2015-18) Jermaine Taylor (2005-09) B.J. Taylor (2014-present) Paul Reed (1999-02) reer Points Bo Clark (1975-77, 78-80)	41 41 39 35 33 31 30 29 27
1. 2. 3. 4. 5. 6. 7. 8. 9. 10. Ca	Bo Clark (1975-77, 78-80) Ken Leeks (1988-92) Mike Clark (1969-73) Keith Clanton (2009-13) Marcus Jordan (2009-12) Isaiah Sykes (2010-14) A.J. Davis (2015-18) Jermaine Taylor (2005-09) B.J. Taylor (2014-present) Paul Reed (1999-02) reer Points Bo Clark (1975-77, 78-80) Mike Clark (1969-73)	41 41 39 35 33 31 30 29 27 2,86 2,08
Cai 1. 2. 3. 4. 5. 6. 7. 8. 9. 10. Cai 1. 2.	Bo Clark (1975-77, 78-80) Ken Leeks (1988-92) Mike Clark (1969-73) Keith Clanton (2009-13) Marcus Jordan (2009-12) Isaiah Sykes (2010-14) A.J. Davis (2015-18) Jermaine Taylor (2005-09) B.J. Taylor (2014-present) Paul Reed (1999-02) reer Points Bo Clark (1975-77, 78-80) Mike Clark (1969-73) Jermaine Taylor (2005-09)	41 41 39 35 33 31 30 29 27 2,86 2,08
Cai 1. 2. 3. 4. 5. 6. 7. 8. 9. 10. 2. 3. 4.	Bo Clark (1975-77, 78-80) Ken Leeks (1988-92) Mike Clark (1969-73) Keith Clanton (2009-13) Marcus Jordan (2009-12) Isaiah Sykes (2010-14) A.J. Davis (2015-18) Jermaine Taylor (2005-09) B.J. Taylor (2014-present) Paul Reed (1999-02) reer Points Bo Clark (1975-77, 78-80) Mike Clark (1969-73) Jermaine Taylor (2005-09) Jerny Prather (1974-78)	41 41 39 35 33 31 30 29 27 2,86 2,08 1,97
Cai 1. 2. 3. 4. 5. 6. 7. 8. 9. 10. 2. 3. 4. 2. 3. 4. 5. 6. 3. 4. 5. 5. 5. 5. 6. 7. 8. 9. 9. 9. 9. 9. 9. 9. 9. 9. 9. 9. 9. 9.	Bo Clark (1975-77, 78-80) Ken Leeks (1988-92) Mike Clark (1969-73) Keith Clanton (2009-13) Marcus Jordan (2009-12) Isaiah Sykes (2010-14) A.J. Davis (2015-18) Jermaine Taylor (2005-09) B.J. Taylor (2014-present) Paul Reed (1999-02) reer Points Bo Clark (1975-77, 78-80) Mike Clark (1969-73) Jermaine Taylor (2005-09) Jerry Prather (1974-78) Ken Leeks (1988-92)	41 41 39 35 33 31 30 29 27 2,86 2,08 1,97 1,77
Cai 1. 2. 3. 4. 5. 6. 7. 8. 9. 10. 2. 3. 4. 5. 6. 7. 6. 7. 6. 6. 7. 6. 7. 6. 7. 6. 7. 6. 7. 7. 7. 7. 7. 7. 7. 7. 7. 7. 7. 7. 7.	Bo Clark (1975-77, 78-80) Ken Leeks (1988-92) Mike Clark (1969-73) Keith Clanton (2009-13) Marcus Jordan (2009-12) Isaiah Sykes (2010-14) A.J. Davis (2015-18) Jermaine Taylor (2005-09) B.J. Taylor (2014-present) Paul Reed (1999-02) reer Points Bo Clark (1975-77, 78-80) Mike Clark (1969-73) Jermaine Taylor (2005-09) Jerry Prather (1974-78) Ken Leeks (1988-92) Keith Clanton (2009-13)	41 41 39 35 33 31 30 29 27 2,86 2,08 1,97 1,77 1,76
Cai 1. 2. 3. 4. 5. 6. 7. 8. 9. 10. 4. 5. 6. 7. 2. 3. 4. 5. 6. 7. 7. 7. 7. 7. 7. 7. 7. 7. 7. 7. 7. 7.	Bo Clark (1975-77, 78-80) Ken Leeks (1988-92) Mike Clark (1969-73) Keith Clanton (2009-13) Marcus Jordan (2009-12) Isaiah Sykes (2010-14) A.J. Davis (2015-18) Jermaine Taylor (2005-09) B.J. Taylor (2014-present) Paul Reed (1999-02) reer Points Bo Clark (1975-77, 78-80) Mike Clark (1969-73) Jermaine Taylor (2005-09) Jerry Prather (1974-78) Ken Leeks (1988-92) Keith Clanton (2009-13) Isaiah Sykes (2010-14)	41 41 39 35 33 31 30 29 27 2,86 2,08 1,97 1,77 1,76 1,71 1,54
Cai 1. 2. 3. 4. 5. 6. 7. 8. 9. 10. Cai 1. 2. 3. 4. 5. 6. 7. 8. 9. 10. 5. 6. 7. 8. 8. 8. 8. 8. 8. 8. 8. 8. 8. 8. 8. 8.	Bo Clark (1975-77, 78-80) Ken Leeks (1988-92) Mike Clark (1969-73) Keith Clanton (2009-13) Marcus Jordan (2009-12) Isaiah Sykes (2010-14) A.J. Davis (2015-18) Jermaine Taylor (2005-09) B.J. Taylor (2014-present) Paul Reed (1999-02) reer Points Bo Clark (1975-77, 78-80) Mike Clark (1969-73) Jermaine Taylor (2005-09) Jerry Prather (1974-78) Ken Leeks (1988-92) Keith Clanton (2009-13) Isaiah Sykes (2010-14) Darryl Davis (1991-95)	41 41 39 35 33 31 30 29 27 2,86 2,08 1,97 1,77 1,76 1,71 1,54
Cai 1. 2. 3. 4. 5. 6. 7. 8. 9. 10. 2. 3. 4. 5. 6. 7. 8. 9. 10. 5. 6. 7. 8. 9. 9. 9. 9. 9. 9. 9. 9. 9. 9. 9. 9. 9.	Bo Clark (1975-77, 78-80) Ken Leeks (1988-92) Mike Clark (1969-73) Keith Clanton (2009-13) Marcus Jordan (2009-12) Isaiah Sykes (2010-14) A.J. Davis (2015-18) Jermaine Taylor (2005-09) B.J. Taylor (2014-present) Paul Reed (1999-02) reer Points Bo Clark (1975-77, 78-80) Mike Clark (1969-73) Jermaine Taylor (2005-09) Jerry Prather (1974-78) Ken Leeks (1988-92) Keith Clanton (2009-13) Isaiah Sykes (2010-14) Darryl Davis (1991-95) D'Quarius Stewart (1996-00)	41 41 39 35 33 31 30 29 27 2,86 2,08 1,97 1,77 1,76 1,71 1,54 1,54 1,38
Cai 1. 2. 3. 4. 5. 6. 7. 8. 9. 10. Cai 1. 2. 3. 4. 5. 6. 7. 8. 9. 10. 5. 6. 7. 8. 8. 8. 8. 8. 8. 8. 8. 8. 8. 8. 8. 8.	Bo Clark (1975-77, 78-80) Ken Leeks (1988-92) Mike Clark (1969-73) Keith Clanton (2009-13) Marcus Jordan (2009-12) Isaiah Sykes (2010-14) A.J. Davis (2015-18) Jermaine Taylor (2005-09) B.J. Taylor (2014-present) Paul Reed (1999-02) reer Points Bo Clark (1975-77, 78-80) Mike Clark (1969-73) Jermaine Taylor (2005-09) Jerry Prather (1974-78) Ken Leeks (1988-92) Keith Clanton (2009-13) Isaiah Sykes (2010-14) Darryl Davis (1991-95) D'Quarius Stewart (1996-00)	41 41 39 35 33 31 30 29 27 2,86 2,08 1,97 1,77 1,76 1,71 1,54

l C:	la Casana Field Carl Barrantana	
_	le-Season Field Goal Percentage on 100 attempts)	
	Tacko Fall (2017-18)	.767 (79-103)
2.	Tacko Fall (2015-16)	.750 (96-128)
3.	Tacko Fall (2016-17)	.715 (168-235)
4	Davin Granberry (1997-98)	.672 (88-131)
5.	Willie Edison (1981-82)	.668 (195-292)
6. 7.	Larry Gowins (1982-83) Staphon Blair (2014-15)	.618 (94-154)
8.	Tyrone Sparrow (1976-77)	.603 (135-224)
9.	Gerald Jones (1979-80)	.597 (225-337)
10.	Justin McBride (2015-16)	.595 (72-121)
Sing	le-Season Free Throws	
1.	Marcus Jordan (2010-11)	165
2.	Mike Clark (1970-71)	158
3.	Bo Clark (1976-77)	144
4.	Jermaine Taylor (2008-09)	138
5.	Mike Clark (1971-72)	134
6.	Ray Abellard (2002-03)	130
7	Bo Clark (1979-80)	129
8.	B.J. Taylor (2016-17)	126
10.	Cleveland Jackson (1978-79) Willie Edison (1981-82)	126 124
10.	Willie Edison (1901-02)	124
_	le-Season Free Throw Attempts	
1	Mike Clark (1970-71)	225
2	Marcus Jordan (2010-11)	213
3.	Isaiah Sykes (2013-14)	198
4.	Isaiah Sykes (2012-13)	188
5.	Ken Leeks (1991-92)	186
6.	Mike Clark (1971-72)	185 177
7. 8.	Keith Clanton (2012-13) Keith Clanton (2010-11)	177
9.	B.J. Taylor (2016-17)	175
10.	Bo Clark (1976-77)	173
_	le-Season Rebounds	
1	Ed Fluitt (1971-72)	364
2.	Tacko Fall (2016-17)	343
3. 4.	Ruben Cotton (1979-80) Dean Rossin (1980-81)	320 299
5.	Ken Leeks (1990-91)	268
6.	Keith Clanton (2011-12)	266
7.	Keith Clanton (2012-13)	263
8.	Wil Nix (1978-79)	258
9.	Keith Clanton (2010-11)	254
10.	Lee Riley (1976-77)	251
_	le-Season Rebound Average Ed Fluitt (1971-72)	14.0
2.	Ruben Cotton (1979-80)	11.0
3.	Dean Rossin (1980-81)	10.7
4.	Ken Leeks (1990-91)	9.9
	Wil Nix (1978-79)	9.9
6.	Tacko Fall (2016-17)	9.5
7.	Ed Smith (1973-74)	9.3
8.	Ken Leeks (1989-90)	9.0
9.	Paul Reed (2001-02)	8.9
	Willy Belotte (1973-74)	8.9
Sing	le-Season Blocks	
1.	Tacko Fall (2016-17)	94
2.	John Friday (1986-87)	74
3.	Tacko Fall (2015-16)	70
4.	Keith Clanton (2012-13)	63
5.	Keith Clanton (2010-11)	60
6.	Keith Clanton (2011-12)	59
	Tom Herzog (2010-11)	59
	Isaac McKinnon (1983-84)	59
9.	Paul Reed (2000-01)	56
10.	Anthony Williams (2004-05)	53
I		

	gle-Game Field Goal	Percentage	
•	min. 10 attempts)		
1.	Tacko Fall	1.000 (1	
_		vs. Villanova (11/2	<u> </u>
	Eddie Rhodes	1.000 (2	/
_	1 0 11	vs. Florida International (12,	
	Jerry Prather	1.000 (2	,
4.	Keith Clanton	vs. Dickinson (1/1	
4.	Keith Clanton	.933 (2	,
5.	Tacko Fall	vs. Bethune-Cookman (12/1	
5.	таско ған	.917 (2	•
6.	Tacko Fall	vs. Miami-Ohio (12/1	
ь.	таско ған	.917 (2 at Stetson (12/	•
7.	Tacko Fall	.909 (12)	<u> </u>
/.	Iacko Fall	vs. Bethune-Cookman (12/2	•
_	Pat Crocklin	.909 (2	
	rat Crockiiii	vs. Mercer (2/2	
9.	A.J. Davis		(9-10)
٥.	71.3. Davis	at Memphis (2/1	. ,
	Keith Clanton		(9-10)
	neren olanton	vs. Alabama State (11/1	. ,
_	Josh Peppers		(9-10)
		at East Carolina (2,	. ,
_	Anthony Williams		(9-10)
	,	vs. Campbell (12/1	٠,
	Ken Leeks		(9-10)
		vs. UW-Milwaukee (12/1	15/90)
Sin	gle-Game Free Throv	vs	
1.	Bennie Shaw vs. Me	edger Evers (12/18/75)	15
2.	Jermaine Taylor vs.	Sam Houston St. (1/3/09)	14
	Stacey Castle vs. Ge	orgia State (1/20/96)	14
	Victor Saxton vs. M	ercer (2/15/93)	14
	Mike Clark vs. Gree	nsboro (12/19/70)	14

Sing	gle-Game Free Throws	
1.	Bennie Shaw vs. Medger Evers (12/18/75)	15
2.	Jermaine Taylor vs. Sam Houston St. (1/3/09)	14
	Stacey Castle vs. Georgia State (1/20/96)	14
	Victor Saxton vs. Mercer (2/15/93)	14
	Mike Clark vs. Greensboro (12/19/70)	14
6.	B.J. Taylor at Memphis (1/17/15)	13
	Lavell Payne at Houston (1/24/07)	13
	Brad Traina vs. Stetson (2/14/98)	13
	Fred Crawford vs. FIU (2/12/88)	13
10.	A.J. Davis at USF (1/20/16)	12
	Isaiah Sykes at Rutgers (1/15/14)	12
	Jermaine Taylor vs. Rice (2/25/09)	12
	Ray Abellard vs. Chicago State (12/18/02)	12
	Ochiel Swaby vs. Samford (2/5/94)	12
	Ken Leeks vs. Florida A&M (1/11/90)	12
	Bennie Shaw vs. Rio Grande (12/16/75)	12

Sin	gle-Game Blocks	
1.	Tom Herzog vs. Bethune-Cookman (12/11/10)	8
	Keith Clanton vs. SE Louisiana (12/4/10)	8
	Tony Davis at USF (12/1/07)	8
4.	Staphon Blair vs. USC Upstate (11/23/14)	7
	Keith Clanton vs. Southern Miss (2/6/13)	7
	John Friday vs. Delaware State (1/10/87)	7
	John Friday vs. Western Illinois (1/5/87)	7
8.	Tacko Fall vs. TCU (3/28/17)	6
	Tacko Fall vs. Florida Atlantic (12/12/15)	6
	Keith Clanton vs. Saint Thomas (11/12/11)	6
	Anthony Williams vs. South Dakota St. (2/21/05)	6
	Paul Reed vs. Stetson (1/2/02)	6
	Dean Rossin vs. Florida Southern (2/9/80)	6

NATIONAL POLLS

Associated Press Poll

USA Today Coaches Poll

WEEK-BY-WEEK

Rk	Team	Record	Points	Rk	Team	Record	Points
1	Duke (48)	2-0	1,606	1	Kansas (14)	0-0	771
2	Kansas (14)	1-0	1,571	2	Kentucky (12)	0-0	761
3	Gonzaga	2-0	1,478	3	Duke (4)	0-0	743
4	Virginia (2)	2-0	1.326	4	Gonzaga (1)	0-0	699
5	Tennessee (1)	2-0	1,306	5	Virginia (1)	0-0	656
6	Nevada	2-0	1,277	6	Tennessee	0-0	613
7	North Carolina	2-0	1,260	7	North Carolina	0-0	610
8	Villanova	2-0	1,139	8	Villanova	0-0	543
9	Auburn	2-0	1,132	9	Nevada	0-0	521
10	Kentucky	1-1	1,054	10	Michigan St	0-0	486
11	Michigan State	1-1	919	11	Kansas St	0-0	469
12	Kansas State	1-0	892	12	Auburn	0-0	432
13		1-0 2-0	739	13		0-0 0-0	432 343
	Oregon				West Virginia		
14	Florida State	2-0	731	14	Syracuse	0-0	297
15	Syracuse	2-0	673	15	Florida St	0-0	287
16	Virginia Tech	1-0	664	16	Oregon	0-0	280
17	Mississippi State	2-0	549	17	Virginia Tech	0-0	272
18	Michigan	2-0	486	18	Michigan	0-0	265
19	Clemson	2-0	350	19	Mississippi St	0-0	213
20	UCLA	2-0	340	20	UCLA	0-0	202
21	TCU	2-0	323	21	TCU	0-0	153
22	LSU	2-0	248	22	Purdue	0-0	107
23	Purdue	2-0	218	23	Clemson	0-0	106
24	Marguette	2-0	155	24	Washington	0-0	75
25	Buffalo	2-0	154	25	Nebraska	0-0	67
							<i>3,</i>

Week	AP	Coaches	RPI
Preseason	RV (15)	RV (5)	
Week 2		RV (5)	
Week 3			
Week 4			
Week 5			
Week 6			
Week 7			
Week 8			
Week 9			
Week 10			
Week 11			
Week 12			
Week 13			
Week 14			
Week 15			
Week 16			
Week 17			
Week 18			

Others receiving votes: West Virginia 145, Indiana 131, Nebraska 41, Wisconsin 32, Washington 29, Maryland 28, Notre Dame 24, Miami 16, Ohio State 14, Alabama 11, Florida 9, Iowa State 9, Louisville 8, Texas 6, Texas Tech 5, Butler 4, Vanderbilt 4, Arizona State 4, Loyola-Chicago 3, Xavier 2, St. John's 2, Arizona 2, Marshall 2, Southern Illinois 1, Pennsylvania 1, Furman 1, Davidson 1

Others receiving votes: LSU 65, Loyola (Chi) 61, Florida 52, Indiana 34, Marquette 34, NC State 30, Cincinnati 30, Alabama 28, Maryland 26, Louisville 10, Providence 10, Buffalo 7, USC 6, Arizona 5, Butler 5, UCF 5, Wisconsin 4, Notre Dame 4, Texas 4, Missouri 3, Baylor 2, Miami 2, St. John's 1, Vanderbilt 1

MISCELLANEOUS STATS

Points in Paint Pts Off TOs 2nd Chance Pts Fast Break Pts UCF Opp Diff UCF Opp Diff Date Opp. W/L UCF Opp Diff UCF Opp Diff N6 Rider W 42 30 +12 21 12 +9 9 22 -13 17 6 +11 N11 FAU 40 24 +16 17 13 +4 15 12 +3 11 12 -1 N15 vs. Fullerton W 34 28 +6 11 +4 19 8 +11 8 13 -5 N16 W vs. Saint Joe's 18 +20 12 N18 vs. WKU NKU N24 N29 Alabama D2 at Missouri D8 Grambling D11 Ga. Southern D16 Stetson Illinois State D21 <u>J2</u> Temple at UConn J13 at Wichita State J16 J19 Tulsa J23 at Tulane J27 at Memphis J31 UConn Houston F10 at SMU F13 S. Florida F16 Memphis F21 at Cincinnati at S. Florida F27 M2 at Houston M7 Cincinnati M9 at Temple

DUNK COUNTER

Player	Dunks
Terrell Allen	
Frank Bertz	
Chad Brown	1
Aubrey Dawkins	3
Ceasar DeJesus	
Myles Douglas	
Tacko Fall	10
Dre Fuller Jr.	
Dayon Griffin	
Chance McSpadden	
Collin Smith	
BJ Taylor	

HNNYDAWKINS — head coach | third season



Johnny Dawkins was named UCF's seventh head men's basketball coach on Mar. 23, 2016 and has had immediate success in his first two seasons with the Knights.

Dawkins took over a 12-18 squad that hadn't finished above .500 since 2012-13 and led the Knights to a 24-12 record in his first season at the helm, the sixth best turnaround in the nation. With just seven scholarship players due to transfers and injuries, the Knights earned the fourth seed – their highest ever - in the American Athletic Conference Tournament, eventually falling to league champion

SMU in the semifinals.

A season full of firsts, UCF hosted its first NIT game in 2016-17, defeating Colorado for the program's first ever win in an NIT or NCAA Tournament game. The Knights went on to defeat top seeded Illinois State on the road, before coming home to the first ever sell-out crowd at CFE Arena and winning 68-58 over Illinois to earn a spot in the NIT Final Four.

Under Dawkins' leadership, UCF led all of NCAA Division I in defensive field goal percentage in 2016-17, holding opponents to just 36.5 percent from the floor. The Knights were also sixth in the nation, allowing only 61.2 points per game, and gave up 45 or less points in four games over the course of the year.

Dawkins was named a finalist for both the Jim Phelan and Ben Jobe National Coach of the Year awards his first season at UCF, but he also guided a number of his players to accomplishments along the way.

2016-17 Individual Honors

- Tacko Fall was named The American Defensive Player of the Year, Lefty Driesell Defensive All-America, and finalist for Kareem Abdul-Jabbar Award
- B.J. Taylor earned Second Team All-Conference honors from The American after leading UCF with 17.4 points per game
- Matt Williams set new UCF records for three-pointers in a career, in a season and in a game, before signing a professional contract with the Miami Heat

In year two at the helm, Dawkins had to deal with significant injuries to his three best players. His son, Aubrey Dawkins, missed the entire season with a shoulder injury, B.J. Taylor missed the first half of the season, and Tacko Fall missed the second half of the year. Taylor and Fall only played one game together.

Through the injuries, Dawkins led the Knights to a 19-13 record, second only to his first season record in the last five years of UCF Basketball.

The team also had a number of firsts in year two under Dawkins.

Firsts in 2017-18

- First win over UConn at home and first since joining The American
- First win over SMU since joining The American
- First win over Memphis on the road
- First win over a ranked opponent in a true road game, defeating No. 24 Alabama

And the defense was as good as ever in Dawkins' second year coaching the Black and Gold.

Defensive Accomplishments in 2017-18

- Held three opponents under 40 points o Before the season, UCF had only held two opponents to less than 40 points in 33-year Division I history
- Set new school record, holding SMU to 37 points
- Ranked third in the nation, holding opponents to 61.7 points per game
- Ranked 10th in the nation, holding opponents to 40.1 percent from the field

COACHING EXPERIENCE

2016-present	UCF	Head Coach
2008-16	Stanford	Head Coach
2000-08	Duke	Associate Head Coach
2006-08	USA Basketball	Player Personnel
1998-99	Duke	Assistant Coach

NBA EXPERIENCE

1994-95	Detroit Pistons
1989-94	Philadelphia 76ers
1986-89	San Antonio Spurs
1986	Drafted, Spurs - 10th Overall

In two years, Johnny Dawkins has led UCF to new heights on the basketball court, but he has done an even better job with his players in the classroom. With Dawkins at the helm, the Knights men's basketball program recorded an average semester team GPA over 3.0 for the first time in recorded history. They then did it again, setting a new program record with an average semester GPA of 3.03 this spring.

STANFORD STINT

Stanford put together four 20-win seasons in Dawkins' tenure as head coach. He is only the second coach in Stanford history with at least four 20-win seasons. Stanford's success on the court came against some of the toughest schedules in the nation. During the 2015-16 season, the Cardinal faced the sixth-most difficult slate in the country. A nation-leading 17 of Stanford's 30 games came against RPI Top 50 squads. Stanford's strength of schedule was rated in the top 50 each of the past four seasons, including two in the top 20, with an average rank of 27.75.

The Cardinal basketball program also excelled in the classroom during Dawkins' tenure, earning at least three Pac-12 All-Academic selections for five consecutive seasons and producing back-to-back Pac-12 Scholar-Athlete of the Year recipients (2014, 2015). Stanford also received annual national academic recognition, with three players earning National Association of Basketball Coaches (NABC) Honors Court status in 2015. The Cardinal was one of 20 NCAA Division I teams to earn an NABC Team Academic Excellence Award last season.

In 2012, Dawkins mentored Chasson Randle to become the consummate student-athlete. Randle finished that season as Stanford's all-time leading scorer and earned the program's first Academic All-America First Team selection since 2006. Under Dawkins, Stanford recorded back-to-back perfect Academic Progress Rate scores of 1000 in both the 2012-13 and 2013-14 reports, the two most recent to be released by the NCAA.

Player development was also markedly improved at Stanford under Dawkins' tutelage. Four Cardinal players were selected in the NBA Draft following their collegiate careers.

LEARNING FROM A LEGEND

The Washington, D.C. native coached for 10 years under the legendary Mike Krzyzewski at Duke. During Dawkins' decade as a coach at Duke, the Blue Devils won a national championship (2001), tallied six ACC regular season championships, recorded seven ACC Tournament titles and posted a 330-60 record. In four consecutive seasons from 1999-2002, Duke finished the regular season ranked No. 1 in both national polls, a first in college basketball history. Duke reached a No. 1 national ranking in seven of the 10 seasons with Dawkins on the coaching staff.

While at Duke, he also served as the Player Personnel Director for the USA Basketball Senior National Team from 2006-08.



DECORATED DUKIE

Following a prolific high school career at Mackin Catholic in Washington, D.C., Dawkins made his way to Duke, where he would become one of the most decorated players to step foot in Durham, North Carolina.

He played for the Blue Devils from 1983-86, earning Consensus All-America honors twice (1985, 1986). Dawkins was also voted as the 1986 Naismith National Player of the Year and named a Freshman All-American in 1983. During his collegiate career, he helped lead Duke to three NCAA Tournament berths, including an NCAA National Championship Game appearance in 1986. He was listed as an All-ACC honoree in all four seasons as a Blue Devil.

Dawkins finished his career as the school's all-time leading scorer and held that honor until 2006 when J.J. Redick surpassed his mark of 2,556 points. He recorded double-figure point totals in 129-of-133 collegiate games. Dawkins led the Blue Devils in scoring all four years, recording the fourth-highest season point total in school history with 809 in 1986. Dawkins remains Duke's career record-holder in field goals (1,026) and field goals attempted (2,019) while also owning the school's best single-season mark for field goals (331) during the 1986 campaign.

Dawkins was inducted into the Duke Sports Hall of Fame in September 1996. His jersey number 24 was retired by the school.

PROFESSIONAL EXPERIENCE

A 1986 first-round draft pick (10th overall) by San Antonio, Dawkins saw action in nine NBA seasons with the Spurs, Philadelphia 76ers and Detroit Pistons. He averaged 11.1 points and 5.5 assists over 541 career NBA games.

GIVING BACK TO THE GAME

Dawkins has served as a member of the National Association of Basketball Coaches Board of Directors since 2012. He also currently serves on the NCAA Division I Men's Basketball Ethics Coalition, an independent committee of current and former coaches, charged with promoting ethical conduct through leadership, education and mentoring opportunities, while identifying key issues challenging the coaching community.

COACHING RECORD

Year	School	Record	Pct
2008-09	Stanford	20-14	.588
2009-10	Stanford	14-18	.438
2010-11	Stanford	15-16	.484
2011-12	Stanford	26-11	.703
2012-13	Stanford	19-15	.559
2013-14	Stanford	23-13	.639
2014-15	Stanford	24-13	.649
2015-16	Stanford	15-15	.500
2016-17	UCF	24-12	.667
2017-18	UCF	19-13	.594
2018-19	UCF	3-1	.750
Total	10 Seasons	202-141	.589

COACHING HIGHLIGHTS

2008-09	CBI Semifinals
2011-12	NIT Champions
2012-13	NIT Second Round
2013-14	NCAA Sweet 16
2014-15	NIT Champions
2015-16	NIT Semifinals
	Finalist for Jim Phelan National Coach of the Year
	Finalist for Ben Jobe National Coach of the Year

COLLEGIATE CAREER

1982-86	Duke University
1985-86	Naismith National Player of the Year
	Consensus First Team All-America
	First Team All-ACC
	NCAA East Regional MVP
	ACC Tournament MVP
	Duke Team MVP
	Duke Co-Captain
1984-85	Consensus First Team All-America
	First Team All-ACC
_	Duke Team MVP
1983-84	Second Team All-ACC
	Duke Team MVP
1982-83	Freshman All-America
	Second Team All-ACC
	Duke Team MVP

THE DAWKINS FILE

Hometown	Washington, D.C.
High School	Mackin Catholic
College	Duke, 1986



BJTAYLOR

6-2 | 195 | r-senior | quard orlando, fla. | boone hs



2018-19 HIGHS

Points	29	FAU (11/11/18)
Rebounds	2	4x, last vs. Saint Joe's (11/16/18)
Assists	4	Rider (11/6/18)
Steals	1	3x, last vs. Fullerton (11/15/18)
Blocks		
FG made	9	FAU (11/11/18)
FG attempts	14	FAU (11/11/18)
3FG made	2	2x, last vs. Fullerton (11/15/18)
3FG attempts	4	2x, last vs. Saint Joe's (11/16/18)
FT made	10	2x, last FAU (11/11/18)
FT attempts	14	Rider (11/6/18)

CAREER HIGHS

Points	33	Tulane (1/14/15)
Rebounds	9	Stetson (11/16/14)
Assists	10	vs. Miss State (11/17/16)
Steals	4	Seattle (11/26/16)
Blocks	1	3x, last USF (1/17/17)
FG made	11	Tulane (1/14/15)
FG attempts	21	#11 Wichita St. (3/1/18)
3FG made	6	USC Upstate (11/23/14)
3FG attempts	10	Memphis (2/22/15)
FT made	13	at Memphis (1/17/15)
FT attempts	15	at Memphis (1/17/15)

MISCELLANEOUS GAME STATS

Led team in scoring	37
Led team in rebounds	1
Led team in assists	37
Double Figure Points	59
Double Figure Rebounds	
Double-Doubles	1
20-Point Games	22
30-Point Games	1
3+ Three Pointers	18
5+ Assists	16
3+ Steals	3
3+ Blocks	

KNIGHT NOTES

2018-19

- Named to The American Weekly Honor Roll after averaging 25.5 points per game last week
- Fullerton 11/15: Led UCF with 14 points in first round win
- FAU 11/11: Scored 29 points on 9-of-14 from the field
- Rider 11/6: Led the Knights with 22 points and four assists
- Passed former teammate Matt Williams for 17th all-time in program history with 1,143 career points
- With 289 career free throws made, he's now ninth in UCF history.
- Named Preseason Player of the Year in The American
- Also named Preseason First Team All-Conference by the league's coaches
- · Additionally, named Preseason First Team All-Conference by FanRag Sports, NCAA.com, Blue Ribbon Yearbook, NBC Sports
- NCAA.com named Taylor the #5 best senior heading into 2018-19 season
- Became the 19th member of UCF's 1,000-Point Club, the third fastest to 1,000 points in UCF's Division I era.
- Named Preseason First Team All-Conference by The American.
- Injured during first game of the season and missed 16 straight games with foot injury.
- Had seven 20-point performances in final 14 games of the season.
- Led UCF with 15.9 points per game and would have ranked fifth in The American if qualified due to games played.
- One of three Knights in the last 20 years to score 15+ ppg in back-to-back seasons.
- Also led the Knights with 3.2 assists per game.
- Knocked down 26 threes, shooting a team and career high 38.8 percent from long distance.

GAME-BY-GAME

				Total		3-Point	ers	Free th	rows		Rebou	ınds	1						
Opponent	Date	gs	m in	fg-fga	pct	3fg-fga	pct	ft-fta	pct	off	def	tot	avg	pf	а	t/o	blk	stl	pts avg
RIDER	11/06/	*	33	5-13	.38	2-4	.50	10-14	.71	1	1	2	2.0	1	4	2	0	1	22 22.0
FLA. ATLANTIC	11/11/	*	36	9-14	.64	1-3	.33	10-12	.83	- 1	1	2	2.0	2	0	0	0	1	29 25.5
vs Cal St. Fullerton	11/15/	*	31	4-12	.33	2-3	.66	4-4	1.00	0	2	2	2.0	2	2	1	0	1	14 21.7
vs Saint Joseph's	11/16/	*	33	2-7	.28	1-4	.25	0-0	.00	0	2	2	2.0	3	2	2	0	0	5 17.5
Totals		4	133	20-46	.43	6-14	.42	24-30	.80	2	6	8	2.0	8	8	5	0	3	70 17.5
Games played: 4 Minutes/game: 33.2								ebound ssists/g											

Turnovers/game: 1.3 Assist/turnover ratio: 1.6 Steals/game: 0.8

Points/game: 17.5 FG Pct: 43.5 3FG Pct: 42.9

FT Pct: 80.0



TERRELLALLEN

6-3 | 185 | r-junior | guard upper marlboro, md. | dematha catholic



2018-19 HIGHS

Points	22	vs. Saint Joe's (11/16/18)
Rebounds	5	Rider (11/6/18)
Assists	6	vs. Saint Joe's (11/16/18)
Steals	3	vs. Saint Joe's (11/16/18)
Blocks		
FG made	8	vs. Saint Joe's (11/16/18)
FG attempts	11	vs. Saint Joe's (11/16/18)
3FG made	4	vs. Saint Joe's (11/16/18)
3FG attempts	5	vs. Saint Joe's (11/16/18)
FT made .	4	Rider (11/6/18)
FT attempts	5	Rider (11/6/18)
•		

CAREER HIGHS

Points	22	vs. Saint Joe's (11/16/18)
Rebounds	8	at Hofstra (1/14/16)
Assists	9	at Stetson (12/19/17)
Steals	5	2x, last vs. ECU (3/8/18)
Blocks	1	4x, last vs. Hofstra (3/5/16)
FG made	8	2x, last vs. Saint Joe's (11/16/18)
FG attempts	13	3x, last at JMU (1/21/16)
3FG made	4	vs. Saint Joe's (11/16/18)
3FG attempts	5	4x, last vs. Saint Joe's (11/16/18)
FT made	10	Delaware (2/25/16)
FT attempts	15	High Point (11/18/15)

MISCELLANEOUS GAME STATS

Led team in scoring	9
Led team in rebounds	2
Led team in assists	33
Double Figure Points	20
Double Figure Rebounds	
Double-Doubles	
20-Point Games	2
30-Point Games	
3+ Three Pointers	1
5+ Assists	17
3+ Steals	15
3+ Blocks	

KNIGHT NOTES

2018-19

- Through four games has 19 assists to only three turnovers
- Saint Joe's 11/16: Led UCF with career-high 22 points on career-high four three-pointers
- FAU 11/11: Had eight points with five assists and just one turnover
- Rider 11/6: Scored 13 points, had five rebounds and dished out four assists with just one turnover 2017-18
- Played in all 32 games, starting 22 in first season on the court with the Knights.
- Led the Knights with 88 assists and 43 steals.
- Finished 10th in the The American with 1.3 steals per game.
- Recorded multiple assists in 23 of 32 games.
- Averaged 5.5 points and 3.0 rebounds in 30.0 minutes per game.
- Named to American Athletic Conference Honor Roll once.
- ECU (3/8): Recorded a season high and tied a career best with five steals in the First Round win.
- Tulane (3/4): Had three steals, including one in the final moments to seal the victory.
- UConn (1/10): Scored 12 points on 4-of-7 shooting.
- ECU (12/31): Grabbed a season high six rebounds.
- Stetson (12/19): Dished out a career high nine assists.
- Southern (12/9): Had eight points, six assists, four rebounds and two steals.
- Alabama (12/3): Led UCF to win with 16 points, eight assists and four steals.
- Missouri (11/30): Scored nine points and had four rebounds.
- Gardner-Webb (11/15): Scored 12 points on perfect 4-for-4 shooting, with three assists and three steals in first start with the Knights.
- Mercer (11/10): Scored six points, had three rebounds and three steals in debut as a Knight.

GAME-BY-GAME

				1 -					- 1											
				Total		3-Point	ers	Free th	rows		Rebou	ınds								
Opponent	Date	gs	min	fg-fga	pct	3fg-fga	pct	ft-fta	pct	off	def	tot	avg	pf	а	t/o	blk	stl	pts	avg
RIDER	11/06/	*	30	4-6	.66	1-2	.50	4-5	.80	1	4	5	5.0	2	4	1	0	0	13 ′	13.0
FLA. ATLANTIC	11/11/	*	28	3-7	.42	2-4	.50	0-0	.00	0	2	2	3.5	2	5	1	0	0	8 ′	10.5
vs Cal St. Fullerton	11/15/	*	33	3-7	.42	1-2	.50	0-0	.00	0	3	3	3.3	1	4	0	0	2	7	9.3
vs Saint Joseph's	11/16/	*	38	8-11	.72	4-5	.80	2-2	1.00	0	3	3	3.3	3	6	1	0	3	22 ′	12.5
Totals		4	129	18-31	.58	8-13	.61	6-7	.85	1	12	13	3.3	8	19	3	0	5	50 1	12.5
Games played: 4	Rebounds/game: 3.3																			

Minutes/game: 32.2 Points/game: 12.5 FG Pct: 58.1 3FG Pct: 61.5 FT Pct: 85.7

Assists/game: 4.8 Turnovers/game: 0.8 Assist/turnover ratio: 6.3 Steals/game: 1.3



CEASARDEJESUS

6-2 | 190 | r-sophomore | guard west new york, n.j. | mt. zion prep (md.)



2018-19 HIGHS

Points	7	vs. Saint Joe's (11/16/18)
Rebounds	3	2x, last vs. Saint Joe's (11/16/18)
Assists	4	FAU (11/11/18)
Steals	2	FAU (11/11/18)
Blocks -		
FG made	3	2x, last vs. Saint Joe's (11/16/18)
FG attempts	5	2x, last vs. Saint Joe's (11/16/18)
3FG made	1	2x, last vs. Saint Joe's (11/16/18)
3FG attempts	2	2x, last vs. Saint Joe's (11/16/18)
FT made -		
FT attempts	1	Rider (11/6/18)

CAREER HIGHS

Points	16	Mercer (11/10/17)
Rebounds	6	at Stetson (12/19/17)
Assists	4	3x, last FAU (11/11/18)
Steals	3	2x, last Temple (1/7/18)
Blocks		
FG made	6 2x, la	ast vs. Nebraska (11/23/17)
FG attempts	13	at ECU (12/31/17)
3FG made	3	at ECU (12/31/17)
3FG attempts	5	at ECU (12/31/17)
FT made	5	4x, last Houston (2/3/18)
FT attempts	7	Mercer (11/10/17)

MISCELLANEOUS GAME STATS

Led team in scoring	4
Led team in rebounds	1
Led team in assists	6
Double Figure Points	10
Double Figure Rebounds	
Double-Doubles	
20-Point Games	
30-Point Games	
3+ Three Pointers	1
5+ Assists	
3+ Steals	2
3+ Blocks	

KNIGHT NOTES

2018-19

- Saint Joe's 11/16: Scored seven points with three rebounds
- FAU 11/11: Had five points, four assists and two steals
- Rider 11/6: Scored six points in 15 minutes off the bench

- Played in and started all 32 games as a redshirt freshman, the most games started by a UCF freshman in program history.
- Named The American Rookie of the Week three times.
- Fifth on the team with 8.6 points per game.
- Also averaged 2.3 rebounds and was fourth on the team with 1.8 assists per game.
- Scored in double figures 10 times, leading the team in scoring in four games.
- Was fourth on the team with 24 steals, recording three steals in a game twice.
- Was 12th in The American with a .742 free throw percentage and improved that to second during league play with an .872 mark.
- Houston (3/9): Scored 10 points and grabbed three rebounds.
- ECU (3/8): Went 2-for-2 from beyond the arc for nine points.
- Houston (2/3): Scored 10 points and went 5-of-6 from the free throw line.
- UConn (1/10): Led the Knights with 13 points.
- Temple (1/7): Had 13 points and a season high with three steals.
- Memphis (1/3): Scored 14 points on 4-of-9 shooting.
- ECU (12/31): Scored 15 points in the road win.
- Stetson (12/19): Grabbed a season high six rebounds.
- Nebraska (11/23): Had 15 points on 6-of-10 shoot in win.
- William & Mary (11/18): Scored 11 points, had three assists and recorded two steals.

GAME-BY-GAME

				Tota		3-Point	ers	Free th	rows		Rebou	ınds								
Opponent	Date	gs	min	fg-fga	pct	3fg-fga	pct	ft-fta	pct	off	def	tot	avg	pf	а	t/o	blk	stl	pts	avg
RIDER	11/06/		15	3-5	.60	0-1	.00	0-1	.00	1	1	2	2.0	- 1	1	1	0	1	6	6.0
FLA. ATLANTIC	11/11/		20	2-3	.66	1-2	.50	0-0	.00	0	2	2	2.0	- 1	4	- 1	0	2	5	5.5
vs Cal St. Fullerton	11/15/		24	1-4	.25	0-1	.00	0-0	.00	0	3	3	2.3	- 1	0	- 1	0	0	2	4.3
vs Saint Joseph's	11/16/		20	3-5	.60	1-2	.50	0-0	.00	2	1	3	2.5	- 1	1	- 1	0	0	7	5.0
Totals		0	79	9-17	.52	2-6	.33	0-1	.00	3	7	10	2.5	4	6	4	0	3	20	5.0
							_		,											

Games played: 4 Minutes/game: 19.8 Points/game: 5.0 FG Pct: 52.9 3FG Pct: 33.3

Rebounds/game: 2.5 Assists/game: 1.5 Turnovers/game: 1.0 Assist/turnover ratio: 1.5 Steals/game: 0.8



AUBREY DAWKINS

6-6 | 205 | r-junior | guard durham, n.c. | new hampton prep (n.h.)



2018-19 HIGHS

Points	16	2x, last FAU (11/11/18)
Rebounds	10	Rider (11/6/18)
Assists	1	FAU (11/11/18)
Steals	2	2x, last vs. Fullerton (11/15/18)
Blocks	2	Rider (11/6/18)
FG made	6	2x, last vs. Fullerton (11/15/18)
FG attempts	16	FAU (11/11/18)
3FG made	2	vs. Saint Joe's (11/16/18)
3FG attempts	8	Rider (11/6/18)
FT made	5	Rider (11/6/18)
FT attempts	7	Rider (11/6/18)
•		

CAREER HIGHS

Points	31	Rutgers (3/7/15)
Rebounds	10	Rider (11/6/18)
Assists	3	2x, last Michigan St. (2/6/16)
Steals	2 5	x, last vs. Fullerton (11/15/18)
Blocks	2	2x, last Rider (11/6/18)
FG made	10	Rutgers (3/7/15)
FG attempts	16	FAU (11/11/18)
3FG made	8	Rutgers (3/7/15)
3FG attempts	11	Rutgers (3/7/15)
FT made	6	Michigan State (2/6/16)
FT attempts	8	Michigan State (2/6/16)

MISCELLANEOUS GAME STATS

Led team in scoring Led team in rebounds Led team in assists Double Figure Points Double Figure Rebounds Double-Doubles 20-Point Games 30-Point Games 3+ Three Pointers 5+ Assists	5 3 1 22 1 1 3 1 10
3+ Steals	
3+ Blocks	

KNIGHT NOTES

2018-19

- Has scored in double figures in all four games this season
- Saint Joe's 11/16: Had 13 on two threes with six rebounds
- Fullerton 11/15: Scored 13 points
- FAU 11/11: Scored 16 points for second straight game
- Rider 11/6: Recorded first career double-double with 16 points and a career high 10 rebounds

2016-18 at UCF

- Sat out the 2016-17 season due to NCAA transfer rules
- Missed all of the 2017-18 season after suffering shoulder injury during preseason

2014-16 at MICHIGAN

- As a sophomore, played in all 36 games with nine starts, averaging 15.8 minutes per game.
- Averaged 6.5 points and 2.5 rebounds in 2015-16.
- Scored in double figures 10 times with a season-best 19 points against Youngstown State (12/19).
- Named Michigan's "Sixth Man of the Year", producing five double-digit performance off the bench.
- Shot 50 percent fromt he field and 44 percent from behind the arc.
- As a freshman, played in 30 games with 13 starts, averaging 7.0 points and 20.7 minutes of action.
- Recorded eight double figure scoring games, inlcuding three 20-point performances.
- Scored a career-best 31 points against Rutgers (3/7).
- Shot 47.8 percent from the field and 43.8 percent from three-point range.
- Shot 87.0 percent from the free throw line.

GAME-BY-GAME

				Total		3-Point	ters	Free th	rows		Rebou	ınds								
Opponent	Date	gs	m in	fg-fga	pct	3fg-fga	pct	ft-fta	pct	off	def	tot	avg	pf	а	t/o	blk	stl	pts	avg
RIDER	11/06/	*	31	5-14	.35	1-8	.12	5-7	.71	1	9	10	10.0	2	0	3	2	2	16	16.0
FLA. ATLANTIC	11/11/	*	31	6-16	.37	1-6	.16	3-3	1.00	2	3	5	7.5	2	1	1	0	0	16	16.0
vs Cal St. Fullerton	11/15/	*	32	6-12	.50	1-6	.16	0-0	.00	1	3	4	6.3	2	0	2	0	2	13	15.0
vs Saint Joseph's	11/16/	*	34	5-11	.45	2-6	.33	1-2	.50	0	6	6	6.3	2	0	1	0	1	13	14.5
Totals		4	128	22-53	.41	5-26	.19	9-12	.75	4	21	25	6.3	8	1	7	2	5	58	14.5
Games played: 4							R	ebound	ls/game	e: 6.3										

Minutes/game: 32.0 Points/game: 14.5 FG Pct: 41.5 3FG Pct: 19.2 FT Pct: 75.0

Assists/game: 0.3 Turnovers/game: 1.8 Assist/turnover ratio: 0.1 Steals/game: 1.3 Blocks/game: 0.5



FRANK**BERTZ**

6-5 | 180 | junior | guard hesperia, calif. | sultana hs



KNIGHT NOTES

2018-19

- Saint Joe's 11/16: Scored 10 points on two three-pointers
- Rider 11/6: Made UCF debut

Prior to UCF

- A two-year starter at East Los Angeles College
- As a sophomore, shot 79-of-166 (48%) from three-point range
- Also averaged 13.2 points and 3.6 rebounds per game, while shooting 88 percent from the free
- Led ELAC to a 24-6 overall record and a 9-1 league mark
- His squad won the South Coast Conference Championship
- Earned First Team All-Conference honors

2018-19 HIGHS

Points	10	Saint Joe's (11/16/18)
Rebounds	5	Fullerton (11/15/18)
Assists	2	Saint Joe's (11/16/18)
Steals	2	Saint Joe's (11/16/18)
Blocks		<u></u>
FG made	4	Saint Joe's (11/16/18)
FG attempts	6	Saint Joe's (11/16/18)
3FG made	2	Saint Joe's (11/16/18)
3FG attempts	4	Saint Joe's (11/16/18)
FT made	2	FAU (11/11/18)
FT attempts	2	FAU (11/11/18)

CAREER HIGHS

Points	10	Saint Joe's (11/16/18)
Rebounds	5	Fullerton (11/15/18)
Assists	2	Saint Joe's (11/16/18)
Steals	2	Saint Joe's (11/16/18)
Blocks		<u></u>
FG made	4	Saint Joe's (11/16/18)
FG attempts	6	Saint Joe's (11/16/18)
3FG made	2	Saint Joe's (11/16/18)
3FG attempts	4	Saint Joe's (11/16/18)
FT made	2	FAU (11/11/18)
FT attempts	2	FAU (11/11/18)

MISCELLANEOUS GAME STATS

Led team in scoring	
Led team in rebounds	
Led team in assists	
Double Figure Points	1
Double Figure Rebounds	
Double-Doubles	
20-Point Games	
30-Point Games	
3+ Three Pointers	
5+ Assists	
3+ Steals	
3+ Blocks	

GAME-BY-GAME

				Total		3-Point	ers	Free th	rows		Rebou	ınds	1							
Opponent	Date	gs	m in	fg-fga	pct	3fg-fga	pct	ft-fta	pct	off	def	tot	avg	pf	а	t/o	blk	stl	pts	avg
RIDER	11/06/		2	0-1	.00	0-1	.00	0-0	.00	0	0	0	0.0	2	1	0	0	0	0	0.0
FLA. ATLANTIC	11/11/		10	0-4	.00	0-3	.00	2-2	1.00	0	3	3	1.5	2	0	2	0	- 1	2	1.0
vs Cal St. Fullerton	11/15/		11	0-2	.00	0-1	.00	0-0	.00	1	4	5	2.7	1	0	- 1	0	- 1	0	0.7
vs Saint Joseph's	11/16/		20	4-6	.66	2-4	.50	0-0	.00	1	3	4	3.0	0	2	0	0	2	10	3.0
Totals		0	43	4-13	.30	2-9	.22	2-2	1.00	2	10	12	3.0	5	3	3	0	4	12	3.0

Games played: 4 Minutes/game: 10.8 Points/game: 3.0 FG Pct: 30.8 3FG Pct: 22.2 FT Pct: 100.0

Rebounds/game: 3.0 Assists/game: 0.8 Turnovers/game: 0.8 Assist/turnover ratio: 1.0 Steals/game: 1.0



CHADBROWN

6-9 | 245 | senior | forward deltona, fla. | deltona hs



KNIGHT NOTES

2018-19

- Has had two blocked shots in three of the first four games this season
- Fullerton 11/15: Scored eight points, with five boards and two blocks

- Played in all 32 games, starting 15 times.
- Averaged 5.2 points and was third on the team with 4.6 rebounds per game.
- Led the Knights with 34 blocked shots, ranking eighth in the league with 1.1 blocks per game.
- Was 11th in the league with 1.8 offensive rebounds per game during conference games.
- ECU (3/8): Had eight points and tied a career high with 10 boards.
- Memphis (2/11): Had seven points, eight rebounds and three blocks.
- USF (1/20): Matched career highs with 13 points and 10 rebounds.
- St. John's (11/26): Led the Knights in scoring for the first time with 12 points
- Gardner-Webb (11/15): Scored 10 points, had a career high 10 rebounds and blocked a career best five shots for first career double-double.

2018-19 HIGHS

Points	8	vs. Fullerton (11/15/18)
Rebounds	5	2x, last vs. Fullerton (11/15/18)
Assists	2	vs. Fullerton (11/15/18)
Steals	1	FAU (11/11/18)
Blocks	2	3x, last vs. Fullerton (11/15/18)
FG made	3	2x, last vs. Saint Joe's (11/16/18)
FG attempts	7	vs. Saint Joe's (11/16/18)
3FG made		<u></u>
3FG attempts		
FT made	2	vs. Fullerton (11/15/18)
FT attempts	2	2x, last vs. Fullerton (11/15/18)

CAREER HIGHS

Points	13	2x, last at USF (1/20/18)
Rebounds	10	3x, last vs. ECU (3/8/18)
Assists	2	2x, last vs. Fullerton (11/15/18)
Steals	3	vs. ECU (3/8/18)
Blocks	5	G-WU (11/15/17)
FG made	6	at USF (1/20/18)
FG attempts	8	2x, last at USF (1/20/18)
3FG made	-	<u></u>
3FG attempts	-	
FT made	8	2x, last vs. St. John's (11/26/17)
FT attempts	13	vs. St. John's (11/26/17)

MISCELLANEOUS GAME STATS

Led team in scoring	1
Led team in rebounds	9
Led team in assists	1
Double Figure Points	9
Double Figure Rebounds	3
Double-Doubles	2
20-Point Games	
30-Point Games	
3+ Three Pointers	
5+ Assists	
3+ Steals	1
3+ Blocks	6

GAME-BY-GAME

				Tota	al	3-Point	ers	Free th	rows		Rebou	ınds	1							
Opponent	Date	gs	m in	fg-fga	pct	3fg-fga	pct	ft-fta	pct	off	def	tot	avg	pf	а	t/o	blk	stl	pts	avg
RIDER	11/06/		14	1-1	1.00	0-0	.00	0-0	.00	0	2	2	2.0	5	0	0	2	0	2	2.0
FLA. ATLANTIC	11/11/		19	1-2	.50	0-0	.00	1-2	.50	3	2	5	3.5	0	0	0	2	1	3	2.5
vs Cal St. Fullerton	11/15/		20	3-5	.60	0-0	.00	2-2	1.00	2	3	5	4.0	2	2	0	2	0	8	4.3
vs Saint Joseph's	11/16/		16	3-7	.42	0-0	.00	0-0	.00	2	2	4	4.0	1	1	1	0	0	6	4.8
Totals		0	69	8-15	.53	0-0	.00	3-4	.75	7	9	16	4.0	8	3	1	6	1	19	4.8


Games played: 4 Minutes/game: 17.3 Points/game: 4.8

Rebounds/game: 4.0 Assists/game: 0.8 Turnovers/game: 0.3 Assist/turnover ratio: 3.0 Steals/game: 0.3 Blocks/game: 1.5



CHANCEMCSPADDEN

6-4 | 185 | r-junior | guard winter haven, fla. | winter haven hs



KNIGHT NOTES

2018-19

- FAU 11/11: Knocked down one three-pointer
- Rider 11/6: Scored two points in eight minutes off the bench

2017-18

- Played in 18 games, starting three, missing 14 contests due to injury.
- Averaged 5.3 points and 2.9 rebounds per game.
- Added 10 assists and 13 steals.
- SC State (12/21): Scored 10 points, with four rebounds, three assists, two blocks and three steals.
- William & Mary (11/18): Led UCF with 18 points, five rebounds and four assists.
- Gardner-Webb (11/15): Grabbed a career high eight rebounds to go with nine points.
- Mercer (11/10): Scored 13 points in first game back after season-long knee injury.

2018-19 HIGHS

Points	3	FAU (11/11/18)
Rebounds	2	2x, last vs. Fullerton (11/15/18)
Assists	1	vs. Fullerton (11/15/18)
Steals	1	vs. Fullerton (11/15/18)
Blocks		
FG made	1	2x, last FAU (11/11/18)
FG attempts	3	Rider (11/6/18)
3FG made	1	FAU (11/11/18)
3FG attempts	2	Rider (11/6/18)
FT made .		
FT attempts	2	vs. Fullerton (11/15/18)

CAREER HIGHS

Points	21	at Stetson (12/2/15)
Rebounds	8	G-WU (11/15/17)
Assists	7	Houston (2/24/16)
Steals	5	Illinois-Chicago (12/5/15)
Blocks	2	SC State (12/21/17)
FG made	7	2x, last W&M (11/18/17)
FG attempts	12	Houston (2/24/16)
3FG made	3	at Stetson (12/2/15)
3FG attempts	6	at Stetson (12/2/15)
FT made	7	at USF (1/20/16)
FT attempts	8	2x, last G-WU (11/15/17)

MISCELLANEOUS GAME STATS

Led team in scoring	2
Led team in rebounds	2
Led team in assists	4
Double Figure Points	10
Double Figure Rebounds	
Double-Doubles	
20-Point Games	1
30-Point Games	
3+ Three Pointers	1
5+ Assists	3
3+ Steals	2
3+ Blocks	

GAME-BY-GAME

				Tota	al	3-Poin	ters	Free th	rows	F	Rebou	ınds	I							
Opponent	Date	gs	min	fg-fga	pct	3fg-fga	pct	ft-fta	pct	off	def	tot	avg	pf	а	t/o	blk	stl	pts	avg
RIDER	11/06/		8	1-3	.33	0-2	.00	0-1	.00	0	2	2	2.0	0	0	1	0	0	2	2.0
FLA. ATLANTIC	11/11/		11	1-1	1.00	1-1	1.00	0-1	.00	1	0	- 1	1.5	2	0	- 1	0	0	3	2.5
vs Cal St. Fullerton	11/15/		2	0-0	.00	0-0	.00	0-2	.00	1	1	2	1.7	0	1	0	0	- 1	0	1.7
vs Saint Joseph's	11/16/		3	0-0	.00	0-0	.00	0-0	.00	0	1	1	1.5	0	0	0	0	0	0	1.3
Totals		0	24	2-4	.50	1-3	.33	0-4	.00	2	4	6	1.5	2	1	2	0	1	5	1.3

Games played: 4 Minutes/game: 6.0 Points/game: 1.3 FG Pct: 50.0 3FG Pct: 33.3 FT Pct: 0.0

Rebounds/game: 1.5 Assists/game: 0.3 Turnovers/game: 0.5 Assist/turnover ratio: 0.5 Steals/game: 0.3



TACKOFALL

7-6 | 310 | senior | center dakar, senegal | liberty christian prep



2018-19 HIGHS

Points	12	2x, last vs. Saint Joe's (11/16/18)
Rebounds	10	vs. Fullerton (11/15/18)
Assists	2	vs. Fullerton (11/15/18)
Steals	1	vs. Saint Joe's (11/16/18)
Blocks	5	Rider (11/6/18)
FG made	6	vs. Saint Joe's (11/16/18)
FG attempts	8	vs. Saint Joe's (11/16/18)
3FG made		<u></u>
3FG attempts		
FT made	2	vs. Fullerton (11/15/18)
FT attempts	4	2x, last vs. Fullerton (11/15/18)

CAREER HIGHS

Points	31	Miami (OH) (12/18/16)
Rebounds	17	Penn (12/12/16)
Assists	3	Md. ES (12/10/16)
Steals	2	Penn (12/12/16)
Blocks	6	2x, last vs. TCU (3/28/17)
FG made	13	vs. Miss State (11/17/16)
FG attempts	17	vs. Miss State (11/17/16)
3FG made	-	<u></u>
3FG attempts	1	ECU (1/3/17)
FT made	9	Miami (OH) (12/18/16)
FT attempts	12	Miami (OH) (12/18/16)

MISCELLANEOUS GAME STATS

Led team in scoring	17
Led team in rebounds	40
Led team in assists	
Double Figure Points	40
Double Figure Rebounds	25
Double-Doubles	19
20-Point Games	5
30-Point Games	1
3+ Three Pointers	
5+ Assists	
3+ Steals	
3+ Blocks	37

KNIGHT NOTES

2018-19

- Saint Joe's 11/16: Scored 12 points on 6-of-8 shooting with nine rebounds and four blocks
- Fullerton 11/15: Scored 12 points and had 10 rebounds for first double-double of the season
- FAU 11/11: Scored nine points and had a team high seven rebounds
- Rider 11/6: Scored four points with six rebounds and five blocks in 17 minutes
- Named Preseason Second Team All-Conference by The American
- Also named to the Kareem Abdul-Jabbar Award Preseason Watch List

- Shot .736 from the field (343-466), setting a new UCF single-season record.
- Now has 636 career rebounds, ranking seventh all-time in UCF history.
- His rebound average of 7.8 boards per game is the sixth best in UCF history.
- With 195 career blocks, he is second all-time at UCF and needs 33 to be the all-time leader.
- Played in 16 games, starting 15 and missing 16 contests due to injury.
- Was third on the team with 11.3 points per game and second with 7.3 rebounds per outing.
- Also second on the team with 31 blocked shots.
- SC State (12/21): Third straight double-double, recording 18 points and 11 rebounds with 4 blocks.
- Stetson (12/19): Had 18 points and 11 rebounds in just 16 minutes for second double-double.
- SELA (12/12): Recorded season highs of 19 points, 11 rebounds and five blocked shots.
- Southern (12/9): Scored 18 points and had nine boards in the win.
- Nebraska (11/23): Scored 11 points, had eight rebounds and blocked four shots.
- Twice named to The American's Weekly Honor Roll.

GAME-BY-GAME

						3-Point														
Opponent	Date	gs	min	fg-fga	pct	3fg-fga	pct	ft-fta	pct	off	def	tot	avg	pf	а	t/o	blk	stl	pts	avg
RIDER	11/06/	*	17	2-2	1.00	0-0	.00	0-2	.00	0	6	6	6.0	4	0	1	5	0	4	4.0
FLA. ATLANTIC	11/11/	*	23	4-4	1.00	0-0	.00	1-4	.25	1	6	7	6.5	3	1	3	0	0	9	6.5
vs Cal St. Fullerton	11/15/	*	20	5-7	.71	0-0	.00	2-4	.50	2	8	10	7.7	4	2	1	3	0	12	8.3
vs Saint Joseph's	11/16/	*	21	6-8	.75	0-0	.00	0-0	.00	3	6	9	8.0	1	1	3	4	1	12	9.3
Totals		4	81	17-21	.81	0-0	.00	3-10	.30	6	26	32	8.0	12	4	8	12	1	37	9.3

Games played: 4 Minutes/game: 20.3 Points/game: 9.3 FT Pct: 30.0

Rebounds/game: 8.0 Assists/game: 1.0 Turnovers/game: 2.0 Assist/turnover ratio: 0.5 Steals/game: 0.3 Blocks/game: 3.0



COLLINSMITH

6-11 | 245 | r-sophomore | forward jacksonville, fla. | the bolles school



KNIGHT NOTES

2018-19

- FAU 11/11: Struggled through foul trouble
- Rider 11/6: Recorded second career double-double with 14 points and a career high 13 rebounds
- Sat out due to NCAA transfer rules

2016-17 at GW

- Started 17 of 34 games as a freshman at George Washington
- Ranked third on the team in rebounds with 4.4 per game
- Was second on the team in blocked shots with 29
- Scored in double figures in six games
- Recorded first career double-double with 12 points and a career-high 11 rebounds against Saint Joseph's (12/30)
- Scored career-high of 22 points on 8-of-13 shooting against South Florida (12/3)
- Also hit the game-winning three-pointer with 3.5 seconds left against the Bulls

2018-19 HIGHS

Points	14	Rider (11/6/18)
Rebounds	13	Rider (11/6/18)
Assists	3	2x, last FAU (11/11/18)
Steals	1	vs. Saint Joe's (11/16/18)
Blocks	1	Rider (11/6/18)
FG made	4	2x, last vs. Fullerton (11/15/18)
FG attempts	11	vs. Fullerton (11/15/18)
3FG made		
3FG attempts	2	vs. Fullerton (11/15/18)
FT made	6	Rider (11/6/18)
FT attempts	15	Rider (11/6/18)

CAREER HIGHS

Points	22	USF (12/3/16)
Rebounds	13	Rider (11/6/18)
Assists	3	2x, last (11/11/18)
Steals	4	USF (12/3/16)
Blocks	4	Penn State (11/26/16)
FG made	8	USF (12/3/16)
FG attempts	13	USF (12/3/16)
3FG made	2	2x, last at St. Joe's (12/30/16)
3FG attempts	3	2x, last at UIC (3/20/17)
FT made	6	Rider (11/6/18)
FT attempts	15	Rider (11/6/18)

MISCELLANEOUS GAME STATS

Led team in scoring	1
Led team in rebounds	5
Led team in assists	
Double Figure Points	8
Double Figure Rebounds	2
Double-Doubles	2
20-Point Games	1
30-Point Games	
3+ Three Pointers	
5+ Assists	
3+ Steals	1
3+ Blocks	4

GAME-BY-GAME

				Tota	1	3-Point	ers	Free thr	ows	F	Rebou	ınds	I							
Opponent	Date	gs	m in	fg-fga	pct	3fg-fga	pct	ft-fta	pct	off	def	tot	avg	pf	а	t/o	blk	stl	pts	avg
RIDER	11/06/	*	30	4-10	.40	0-1	.00	6-15	.40	6	7	13	13.0	3	3	1	1	0	14	14.0
FLA. ATLANTIC	11/11/	*	21	2-5	.40	0-1	.00	0-2	.00	1	1	2	7.5	5	3	3	0	0	4	9.0
vs Cal St. Fullerton	11/15/	*	27	4-11	.36	0-2	.00	4-7	.57	2	3	5	6.7	4	1	4	0	0	12	10.0
vs Saint Joseph's	11/16/	*	15	1-3	.33	0-0	.00	0-0	.00	1	2	3	5.8	2	1	2	0	1	2	8.0
Totals		4	93	11-29	.37	0-4	.00	10-24	.41	10	13	23	5.8	14	8	10	1	1	32	8.0

Games played: 4 Minutes/game: 23.3 Points/game: 8.0 FG Pct: 37.9 3FG Pct: 0.0 FT Pct: 41.7

Rebounds/game: 5.8 Assists/game: 2.0 Turnovers/game: 2.5 Assist/turnover ratio: 0.8 Steals/game: 0.3 Blocks/game: 0.3



OVERALL STATISTICS

Orlando's Hometown Team Statistics UCF Combined Team Statistics (as of Nov 17, 2018) All games

RECORD:	OVERALL	HOME	AWAY	NEUTRAL
ALL GAMES	3-1	1-1	0-0	2-0
CONFERENCE	0-0	0-0	0-0	0-0
NON-CONFERENCE	3-1	1-1	0-0	2-0

				Tota		3-Poi	nt	F-Thr	OW	F	Reboi	unds									
##	Player	gp-gs	min avg	fg-fga	fg%	3fg-fga	3fg%	ft-fta	ft%	off	def	tot	avg	pf	dq	а	to	blk	stl	pts	avg
01	Taylor,B.J.	4-4	133 33.2	20-46	.43	6-14	.42	24-30	.80	2	6	8	2.0	8	0	8	5	0	3	70	17.5
15	Dawkins, Aubrey	4-4	128 32.0	22-53	.41	5-26	.19	9-12	.75	4	21	25	6.3	8	0	1	7	2	5	58	14.5
02	Allen,Terrell	4-4	129 32.2	18-31	.58	8-13	.61	6-7	.85	1	12	13	3.3	8	0	19	3	0	5	50	12.5
24	Fall,Tacko	4-4	81 20.3	17-21	.81	0-0	.00	3-10	.30	6	26	32	8.0	12	0	4	8	12	1	37	9.3
35	Smith,Collin	4-4	93 23.3	11-29	.37	0-4	.00	10-24	.41	10	13	23	5.8	14	1	8	10	1	1	32	8.0
04	DeJesus,Ceasar	4-0	79 19.8	9-17	.52	2-6	.33	0-1	.00	3	7	10	2.5	4	0	6	4	0	3	20	5.0
10	Griffin,Dayon	1-0	20 20.0	2-4	.50	1-3	.33	0-0	.00	1	1	2	2.0	2	0	1	1	0	1	5	5.0
21	Brown,Chad	4-0	69 17.3	8-15	.53	0-0	.00	3-4	.75	7	9	16	4.0	8	1	3	1	6	1	19	4.8
20	Bertz,Frank	4-0	43 10.8	4-13	.30	2-9	.22	2-2	1.000	2	10	12	3.0	5	0	3	3	0	4	12	3.0
22	McSpadden,Chanc	4-0	24 6.0	2-4	.50	1-3	.33	0-4	.00	2	4	6	1.5	2	0	1	2	0	1	5	1.3
	Team									10	13	23					4				
	Total	4	799	113-233	.48	25-78	.32	57-94	.60	48	122	170	42.5	71	2	54	48	21	25	308	77.0
	Opponents	4	796	95-246	.38	32-93	.34	37-73	.50	51	94	145	36.2	88	-	53	53	9	24	259	64.8

TEAM STATISTICS	UCF	OPP
SCORING	308	259
Points per game	77.0	64.8
Scoring margin	+12.3	-
FIELD GOALS-ATT	113-233	95-246
Field goal pct	.485	.386
3 POINT FG-ATT	25-78	32-93
3-point FG pct	.321	.344
3-pt FG made per gam	6.3	8.0
FREE THROWS-ATT	57-94	37-73
Free throw pct	.606	.507
F-Throws made per ga	14.3	9.3
REBOUNDS	170	145
Rebounds per game	42.5	36.2
Rebounding margin	+6.3	-

54

13.5

12.0

+1.3

1.1

25

6.3

21

5.3

9174

2-4587

48

53

53

1.0

24

6.0

2367

2-1184

0-0

9 2.3

13.3

13.3

Date	Opponent		Score	Att.
11/06/18	RIDER	W	84-70	4870
11/11/18	FLA. ATLANTIC	L	79-80	4304
11/15/18	vs Cal St. Fullerton	W	68-52	1317
11/16/18	vs Saint Joseph's	W	77-57	1050

^{* =} Conference game

Score by Periods	1st	2nd	Totals
UCF	152	156	308
0	447	110	250

ASSISTS

STEALS

BLOCKS

TURNOVERS

Assists per game

Turnover margin

Steals per game

Blocks per game

Home games-Avg/Gam

Neutral site-Avg/Game

ATTENDANCE

Turnovers per game

Assist/turnover ratio

Score by Periods	1st	2nd	lotals
UCF	152	156	308
Opponents	117	142	259

GAME-BY-GAME STATISTICS

Orlando's Hometown Team Statistics UCF Team Game-by-Game (as of Nov 17, 2018) All games

TEAM STATISTICS

				Tota	I	3-Point	ters	Free th	rows		Rebou	ınds						
Opponent	Date	Score		fg-fga	pct	3fg-fga	pct	ft-fta	pct	off	def	tot avg	pf	а	t/o	blk	stl	pts avg
RIDER	11/06/	84-70	W	27-59	.45	5-22	.22	25-45	.55	12	35	47 47.0	22	14	11	10	5	84 84.0
FLA. ATLANTIC	11/11/	79-80	L	28-56	.50	6-20	.30	17-26	.65	12	26	38 42.5	19	14	13	2	5	79 81.5
vs Cal St. Fullerton	11/15/	68-52	W	26-60	.43	4-15	.26	12-19	.63	13	32	45 43.3	17	12	11	5	7	68 77.0
vs Saint Joseph's	11/16/	77-57	W	32-58	.55	10-21	.47	3-4	.75	11	29	40 42.5	13	14	13	4	8	77 77.0
UCF		308		113-233	.485	25-78	.321	57-94	.606	48	122	170 42.5	71	54	48	21	25	308 77.0
Opponents		259		95-246	.386	32-93	.344	37-73	.507	51	94	145 36.2	88	53	53	9	24	259 64.8

Games played: 4 Points/game: 77.0 FG Pct: 48.5 3FG Pct: 32.1 FT Pct: 60.6 Rebounds/game: 42.5 Assists/game: 13.5 Turnovers/game: 12.0 Assist/turnover ratio: 1.1 Steals/game: 6.3 Blocks/game: 5.3

OPPONENT GAME-BY-GAME STATISTICS

Orlando's Hometown Team Statistics UCF Opponent Game-by-Game (as of Nov 17, 2018) All games

OPPONENT STATISTICS

				Tota	I	3-Point	ers	Free th	rows		Rebou	unds							
Opponent	Date	Score		fg-fga	pct	3fg-fga	pct	ft-fta	pct	off	def	tot avg	pf	а	t/o	blk	stl	pts	avg
RIDER	11/06/	84-70	W	27-69	.39	7-17	.41	9-24	.37	16	31	47 47.0	32	15	17	1	6	70	70.0
FLA. ATLANTIC	11/11/	79-80	L	28-67	.41	12-34	.35	12-18	.66	17	23	40 43.5	27	14	13	1	6	80	75.0
vs Cal St. Fullerton	11/15/	68-52	W	19-55	.34	4-17	.23	10-18	.55	8	25	33 40.0	20	12	12	4	6	52	67.3
vs Saint Joseph's	11/16/	77-57	W	21-55	.38	9-25	.36	6-13	.46	10	15	25 36.2	9	12	11	3	6	57	64.8
Opponents		259		95-246	.386	32-93	.344	37-73	.507	51	94	145 36.2	88	53	53	9	24	259	64.8
UCF		308		113-233	.485	25-78	.321	57-94	.606	48	122	170 42.5	71	54	48	21	25	308	77.0

Games played: 4 Points/game: 64.8 FG Pct: 38.6 3FG Pct: 34.4 FT Pct: 50.7 Rebounds/game: 36.2 Assists/game: 13.3 Turnovers/game: 13.3 Assist/turnover ratio: 1.0 Steals/game: 6.0 Blocks/game: 2.3



CATEGORY LEADERS

Orlando's Hometown Team Statistics UCF Category Leaders (as of Nov 17, 2018) All games

Points	G	Pts	Pts/G	Scoring Average	G	Pts	Avg/G
Taylor,B.J.	4	70	17.5	Taylor,B.J.	4	70	17.5
Dawkins, Aubrey	4	58	14.5	Dawkins, Aubrey	4	58	14.5
Allen,Terrell	4	50	12.5	Allen,Terrell	4	50	12.5
Fall,Tacko	4	37	9.3	Fall,Tacko	4	37	9.3
Smith,Collin	4	32	8.0	Smith,Collin	4	32	8.0
DeJesus,Ceasar	4	20	5.0	Griffin,Dayon	1	5	5.0
Brown,Chad	4	19	4.8	DeJesus,Ceasar	4	20	5.0
Bertz,Frank	4	12	3.0	Brown,Chad	4	19	4.8
McSpadden,Chance	4	5	1.3	Bertz,Frank	4	12	3.0
Griffin,Dayon	1	5	5.0	McSpadden,Chance	4	5	1.3
FG Percentage	FG	Att	Pct	Field Goal Attempts	G	Att	Att/G
Fall,Tacko	17	21	.810	Dawkins, Aubrey	4	53	13.3
Allen,Terrell	18	31	.581	Taylor,B.J.	4	46	11.5
Brown,Chad	8	15	.533	Allen,Terrell	4	31	7.8
DeJesus,Ceasar	9	17	.529	Smith,Collin	4	29	7.3
McSpadden,Chance	2	4	.500	Fall,Tacko	4	21	5.3
Griffin,Dayon	2	4	.500				
Taylor,B.J.	20	46	.435	Field Goals Made	G	Made	Made/G
Dawkins, Aubrey	22	53	.415	Dawkins, Aubrey	4	22	5.5
Smith,Collin	11	29	.379	Taylor,B.J.	4	20	5.0
Bertz,Frank	4	13	.308	Allen,Terrell	4	18	4.5
				Fall,Tacko	4	17	4.3
				Smith,Collin	4	11	2.8
3-Point Percentage	3FG	Att	Pct	3-Point FG Attempts	G	Att	Att/G
Allen,Terrell	8	13	.615	Dawkins, Aubrey	4	26	6.5
Taylor,B.J.	6	14	.429	Taylor,B.J.	4	14	3.5
Griffin,Dayon	1	3	.333	Allen,Terrell	4	13	3.3
McSpadden,Chance	1	3	.333	Bertz,Frank	4	9	2.3
DeJesus,Ceasar	2	6	.333	DeJesus,Ceasar	4	6	1.5
Bertz,Frank	2	9	.222				
Dawkins, Aubrey	5	26	.192	3-Point FG Made	G	Made	Made/G
Smith,Collin	0	4	.000	Allen,Terrell	4	8	2.0
				Taylor,B.J.	4	6	1.5
				Dawkins, Aubrey	4	5	1.3
				Bertz,Frank	4	2	0.5
				DeJesus,Ceasar	4	2	0.5
Free Throw Percent	FG	Att	Pct	Free Throw Attempts	G	Att	Att/G
Bertz,Frank	2	2	1.000	Taylor,B.J.	4	30	7.5
Allen,Terrell	6	7	.857	Smith,Collin	4	24	6.0
Taylor,B.J.	24	30	.800	Dawkins, Aubrey	4	12	3.0
Brown,Chad	3	4	.750	Fall,Tacko	4	10	2.5
Dawkins, Aubrey	9	12	.750	Allen,Terrell	4	7	1.8
Smith,Collin	10	24	.417				
Fall,Tacko	3	10	.300	Free Throws Made	G	Made	Made/G
DeJesus,Ceasar	0	1	.000	Taylor,B.J.	4	24	6.0
McSpadden,Chance	0	4	.000	Smith, Collin	4	10	2.5
				Dawkins,Aubrey	4	9	2.3
				Allen,Terrell	4	6	1.5
				Fall,Tacko	4	3	0.8
				Brown,Chad	4	3	0.8



CATEGORY LEADERS

Orlando's Hometown Team Statistics UCF Category Leaders (as of Nov 17, 2018) All games

Rebounds	G	Reb	Reb/G	Assists	G	No.	Ast/G
Fall,Tacko	4	32	8.0	Allen,Terrell	4	19	4.8
Dawkins, Aubrey	4	25	6.3	Taylor,B.J.	4	8	2.0
Smith,Collin	4	23	5.8	Smith,Collin	4	8	2.0
Brown,Chad	4	16	4.0	DeJesus,Ceasar	4	6	1.5
Allen,Terrell	4	13	3.3	Fall,Tacko	4	4	1.0
Rebound Average	G	Reb	Avg/G	Steals	G	No.	StI/G
Fall,Tacko	4	32	8.0	Allen,Terrell	4	5	1.3
Dawkins, Aubrey	4	25	6.3	Dawkins, Aubrey	4	5	1.3
Smith,Collin	4	23	5.8	Bertz,Frank	4	4	1.0
Brown,Chad	4	16	4.0	DeJesus,Ceasar	4	3	0.8
Allen,Terrell	4	13	3.3	Taylor,B.J.	4	3	0.8
Offensive Rebounds	G	No.	Avg/G	Blocked Shots	G	No.	Blk/G
Smith,Collin	4	10	2.5	Fall,Tacko	4	12	3.0
Brown,Chad	4	7	1.8	Brown,Chad	4	6	1.5
Fall,Tacko	4	6	1.5	Dawkins, Aubrey	4	2	0.5
Dawkins, Aubrey	4	4	1.0	Smith,Collin	4	1	0.3
DeJesus,Ceasar	4	3	0.8				
				Minutes	G	No.	Min/G
Defensive Rebounds	G	No.	Avg/G	Taylor,B.J.	4	133	33.2
Fall,Tacko	4	26	6.5	Allen,Terrell	4	129	32.2
Dawkins, Aubrey	4	21	5.3	Dawkins, Aubrey	4	128	32.0
Smith,Collin	4	13	3.3	Smith,Collin	4	93	23.3
Allen,Terrell	4	12	3.0	Fall,Tacko	4	81	20.3
Bertz,Frank	4	10	2.5				
Fouls	G	No.	Per/G	Turnovers	G	No.	TO/G
Smith,Collin	4	14	3.5	Smith,Collin	4	10	2.5
Fall,Tacko	4	12	3.0	Fall,Tacko	4	8	2.0
Dawkins, Aubrey	4	8	2.0	Dawkins, Aubrey	4	7	1.8
Taylor,B.J.	4	8	2.0	Taylor,B.J.	4	5	1.3
Allen,Terrell	4	8	2.0	DeJesus,Ceasar	4	4	1.0
Brown,Chad	4	8	2.0				
Foulouts	G	No.					
Smith,Collin	4	1					
Brown,Chad	4	1					

UCF TEAM HIGHS

Orlando's Hometown Team Statistics UCF Team High/Low Analysis (as of Nov 17, 2018) All games

UCF - TEAM GAME HIGHS

POINTS	84 79		RIDER (11/06/18) FLA. ATLANTIC (11/11/18)
	77 68		vs Saint Joseph's (11/16/18)
FIELD GOALS MADE	32		vs Cal St. Fullerton (11/15/18) vs Saint Joseph's (11/16/18)
TILLD GOALS MADE	28		FLA. ATLANTIC (11/11/18)
FIELD GOAL ATTEMPTS	60		vs Cal St. Fullerton (11/15/18)
TIELD GOAL ATTEMITS	59		RIDER (11/06/18)
FIELD GOAL PERCENTAGE	.552	(32-58)	vs Saint Joseph's (11/16/18)
TIELD GOMET ENCEIVIMOL	.500	(28-56)	FLA. ATLANTIC (11/11/18)
3 PT FIELD GOALS MADE	10	(20 00)	vs Saint Joseph's (11/16/18)
	6		FLA. ATLANTIC (11/11/18)
3 PT FG ATTEMPTS	22		RIDER (11/06/18)
	21		vs Saint Joseph's (11/16/18)
3 PT FG PERCENTAGE	.476	(10-21)	vs Saint Joseph's (11/16/18)
	.300	(6-20)	FLA. ATLANTIC (11/11/18)
FREE THROWS MADE	25	,	RIDER (11/06/18)
	17		FLA. ATLANTIC (11/11/18)
FREE THROW ATTEMPTS	45		RIDER (11/06/18)
	26		FLA. ATLANTIC (11/11/18)
FREE THROW PERCENTAGE	.750	(3-4)	vs Saint Joseph's (11/16/18)
	.654	(17-26)	FLA. ATLANTIC (11/11/18)
REBOUNDS	47		RIDER (11/06/18)
	45		vs Cal St. Fullerton (11/15/18)
ASSISTS	14		vs Saint Joseph's (11/16/18)
	14		FLA. ATLANTIC (11/11/18)
	14		RIDER (11/06/18)
STEALS	8		vs Saint Joseph's (11/16/18)
DI GOVED GUIGEG	7		vs Cal St. Fullerton (11/15/18)
BLOCKED SHOTS	10		RIDER (11/06/18)
TUDNIO / EDC	5		vs Cal St. Fullerton (11/15/18)
TURNOVERS	13		vs Saint Joseph's (11/16/18)
FOULC	13		FLA. ATLANTIC (11/11/18)
FOULS	22 19		RIDER (11/06/18)
	19		FLA. ATLANTIC (11/11/18)

OPPONENT TEAM HIGHS

Orlando's Hometown Team Statistics UCF High/Low Analysis (as of Nov 17, 2018) All games

Opponent - GAME HIGHS

POINTS	80		FLA. ATLANTIC (11/11/18)
	70		RIDER (11/06/18)
	57		vs Saint Joseph's (11/16/18)
FIELD COALC MADE	52		vs Cal St. Fullerton (11/15/18)
FIELD GOALS MADE	28		FLA. ATLANTIC (11/11/18)
FIELD COAL ATTEMPTS	27		RIDER (11/06/18)
FIELD GOAL ATTEMPTS	69		RIDER (11/06/18)
	67	(00.67)	FLA. ATLANTIC (11/11/18)
FIELD GOAL PERCENTAGE	.418	(28-67)	FLA. ATLANTIC (11/11/18)
	.391	(27-69)	RIDER (11/06/18)
3 PT FIELD GOALS MADE	12		FLA. ATLANTIC (11/11/18)
	9		vs Saint Joseph's (11/16/18)
3 PT FG ATTEMPTS	34		FLA. ATLANTIC (11/11/18)
	25		vs Saint Joseph's (11/16/18)
3 PT FG PERCENTAGE	.412	(7-17)	RIDER (11/06/18)
	.360	(9-25)	vs Saint Joseph's (11/16/18)
FREE THROWS MADE	12		FLA. ATLANTIC (11/11/18)
	10		vs Cal St. Fullerton (11/15/18)
FREE THROW ATTEMPTS	24		RIDER (11/06/18)
	18		vs Cal St. Fullerton (11/15/18)
	18		FLA. ATLANTIC (11/11/18)
FREE THROW PERCENTAGE	.667	(12-18)	FLA. ATLANTIC (11/11/18)
	.556	(10-18)	vs Cal St. Fullerton (11/15/18)
REBOUNDS	47		RIDER (11/06/18)
	40		FLA. ATLANTIC (11/11/18)
ASSISTS	15		RIDER (11/06/18)
	14		FLA. ATLANTIC (11/11/18)
STEALS	6		vs Saint Joseph's (11/16/18)
	6		vs Cal St. Fullerton (11/15/18)
	6		FLA. ATLANTIC (11/11/18)
	6		RIDER (11/06/18)
BLOCKED SHOTS	4		vs Cal St. Fullerton (11/15/18)
	3		vs Saint Joseph's (11/16/18)
TURNOVERS	17		RIDER (11/06/18)
	13		FLA. ATLANTIC (11/11/18)
FOULS	32		RIDER (11/06/18)
. 5 5 25	27		FLA. ATLANTIC (11/11/18)
	_,		(11/11/10/

UCF TEAM LOWS

Orlando's Hometown Team Statistics UCF High/Low Analysis (as of Nov 17, 2018) All games

UCF - GAME LOWS

POINTS	68 77		vs Cal St. Fullerton (11/15/18) vs Saint Joseph's (11/16/18)
	79		FLA. ATLANTIC (11/11/18)
	84		RIDER (11/06/18)
FIELD GOALS MADE	26		vs Cal St. Fullerton (11/15/18)
	27		RIDER (11/06/18)
FIELD GOAL ATTEMPTS	56		FLA. ATLANTIC (11/11/18)
	58		vs Saint Joseph's (11/16/18)
FIELD GOAL PERCENTAGE	.433	(26-60)	vs Cal St. Fullerton (11/15/18)
	.458	(27-59)	RIDER (11/06/18)
3 PT FIELD GOALS MADE	4		vs Cal St. Fullerton (11/15/18)
	5		RIDER (11/06/18)
3 PT FG ATTEMPTS	15		vs Cal St. Fullerton (11/15/18)
	20		FLA. ATLANTIC (11/11/18)
3 PT FG PERCENTAGE	.227	(5-22)	RIDER (11/06/18)
	.267	(4-15)	vs Cal St. Fullerton (11/15/18)
FREE THROWS MADE	3		vs Saint Joseph's (11/16/18)
	12		vs Cal St. Fullerton (11/15/18)
FREE THROW ATTEMPTS	4		vs Saint Joseph's (11/16/18)
	19		vs Cal St. Fullerton (11/15/18)
FREE THROW PERCENTAGE	.556	(25-45)	RIDER (11/06/18)
	.632	(12-19)	vs Cal St. Fullerton (11/15/18)
REBOUNDS	38		FLA. ATLANTIC (11/11/18)
	40		vs Saint Joseph's (11/16/18)
ASSISTS	12		vs Cal St. Fullerton (11/15/18)
	14		RIDER (11/06/18)
	14		FLA. ATLANTIC (11/11/18)
	14		vs Saint Joseph's (11/16/18)
STEALS	5		RIDER (11/06/18)
	5		FLA. ATLANTIC (11/11/18)
BLOCKED SHOTS	2		FLA. ATLANTIC (11/11/18)
	4		vs Saint Joseph's (11/16/18)
TURNOVERS	11		RIDER (11/06/18)
	11		vs Cal St. Fullerton (11/15/18)
FOULS	13		vs Saint Joseph's (11/16/18)
	17		vs Cal St. Fullerton (11/15/18)

OPPONENT TEAM LOWS

Orlando's Hometown Team Statistics UCF High/Low Analysis (as of Nov 17, 2018) All games

Opponent - GAME LOWS

POINTS	52		vs Cal St. Fullerton (11/15/18)
	57		vs Saint Joseph's (11/16/18)
	70		RIDER (11/06/18)
	80		FLA. ATLANTIC (11/11/18)
FIELD GOALS MADE	19		vs Cal St. Fullerton (11/15/18)
	21		vs Saint Joseph's (11/16/18)
FIELD GOAL ATTEMPTS	55		vs Cal St. Fullerton (11/15/18)
11225 33/12/11/2/11/3	55		vs Saint Joseph's (11/16/18)
FIELD GOAL PERCENTAGE	.345	(19-55)	vs Cal St. Fullerton (11/15/18)
TIEB COMETERCENTAGE	.382	(21-55)	vs Saint Joseph's (11/16/18)
3 PT FIELD GOALS MADE	4	(21 33)	vs Cal St. Fullerton (11/15/18)
31111223 337(23117(32	7		RIDER (11/06/18)
3 PT FG ATTEMPTS	17		RIDER (11/06/18)
	17		vs Cal St. Fullerton (11/15/18)
3 PT FG PERCENTAGE	.235	(4-17)	vs Cal St. Fullerton (11/15/18)
3 T T G T ERGENTAGE	.353	(12-34)	FLA. ATLANTIC (11/11/18)
FREE THROWS MADE	6	(12 31)	vs Saint Joseph's (11/16/18)
TREE THROWS TIRBE	9		RIDER (11/06/18)
FREE THROW ATTEMPTS	13		vs Saint Joseph's (11/16/18)
TREE THROW ATTERN 13	18		FLA. ATLANTIC (11/11/18)
	18		vs Cal St. Fullerton (11/15/18)
FREE THROW PERCENTAGE	.375	(9-24)	RIDER (11/06/18)
TREE THROW TERCENTAGE	.462	(6-13)	vs Saint Joseph's (11/16/18)
REBOUNDS	25	(0 15)	vs Saint Joseph's (11/16/18)
REDOUNDS	33		vs Cal St. Fullerton (11/15/18)
ASSISTS	12		vs Cal St. Fullerton (11/15/18)
A331313	12		vs Saint Joseph's (11/16/18)
STEALS	6		RIDER (11/06/18)
STEALS	6		FLA. ATLANTIC (11/11/18)
	6		vs Cal St. Fullerton (11/15/18)
	6		vs Saint Joseph's (11/16/18)
BLOCKED SHOTS	1		RIDER (11/06/18)
BLOCKED SHOTS	1		FLA. ATLANTIC (11/11/18)
TURNOVERS	11		vs Saint Joseph's (11/16/18)
IONIVOVENS	12		vs Cal St. Fullerton (11/15/18)
FOULS	9		vs Saint Joseph's (11/16/18)
IOULJ	20		vs Cal St. Fullerton (11/15/18)
	20		vs Cai St. i uliei (011/13/10)

GAME 5 • UCF VS. WESTERN KENTUCKY



Rider at UCF 11/06/18 OFE Arena, Orl Rider vs. UCF



FAU at UCF

Ride	r	Red	ord: 0	-1															
			FG	3P	FT	Re	ebou	ınds	Fo	uls		AS			Blo	cks	+/-	Γ	
NO.	Name	Min	M-A	M-A	M-A	OR	DR	TOT	PF	FD	IP	AS	10	51	BS	BA	+/-	Г	15
14	VAUGHN Dimencio F	17:32	6-9	1-2	1-4	2	3	5	5	3	14	0	1	0	0	1	-5	ı	•
20	MARSHALL Tyere F	21:05	4-11	0-0	3-5	3	2	5	3	5	11	2	3	1	0	4	0	ı	
2	ALLEN Jordan G	26:53	2-6	1-5	0-0	0	4	4	2	0	5	1	2	0	0	0	-10	H	_
12	DURHAM Anthony G	24:03	2-5	0-0	1-1	0	2	2	4	2	5	2	0	0	0	1	-10	ŀ	2r
23	JORDAN Stevie C	31:54	3-8	1-2	1-2	0	3	3	2	1	8	4	6	1	0	0	-18	ı	
10	OGEMUNO-JOHNSON Ajiri	06:33	0-2	0-0	1-2	1	0	1	0	2	1	0	0	0	0	0	-13	L	
15	CISSE Karamoko	04:23	0-1	0-0	0-0	1	1	2	4	1	0	1	0	0	0	1	1	ı	G
13	SCOTT Frederick	20:01	4-9	2-2	1-5	1	5	6	2	4	11	0	2	1	0	2	2	ı	
11	EKE Devine	07:40	1-1	0-0	0-2	1	0	1	5	1	2	1	0	1	0	0	9	ı	
32	GILBERT Ahmad	17:22	3-9	2-6	1-3	1	2	3	1	2	9	0	3	0	1	0	-16	L	-
22	WILLIAMS Kimar	22:34	2-8	0-0	0-0	0	3	3	4	1	4	4	0	2	0	1	-10		
Tean	n					6	6	12			0		0						
Tota	ls		27-69	7-17	9-24	16	31	47	33	22	70	15	17	6	1	10	-14		

Shooting By Period 1st FG% 12-30 (40)% 3PT% 5-9 (55.6)% FT% 5-11 (45.5)% nd FG% 15-39 (38.5)% 3PT% 2-8 (25)% FT% 4-13 (30.8)% GM FG% 27-69 (39.1)% 3PT% 7-17 (41.2)% FT% 9-24 (37.5)% Dead Ball Rebounds: 5. 0

FAU				Reco	d: 1-0													
				FG	3P	FT	R	ebou	ınds	Fo	uls	TP	AS	то		Blo	cks	+/-
NO.	Name		Min	M-A	M-A	M-A	OR	DR	TOT	PF	FD	IP	AS	10	51	BS	BA	+/-
4	STAPLETON Xavian	F	28:50	6-13	2-7	0-0	6	4	10	2	1	14	2	4	2	0	1	-13
15	INGRAM Jailyn	F	22:50	5-6	2-3	0-0	1	0	1	5	0	12	2	1	1	1	0	-2
25	SILINS Karlis	F	09:17	3-4	1-2	4-5	0	1	1	4	3	11	2	0	0	0	0	21
3	ADGER Anthony	G	29:54	7-12	4-6	1-2	1	1	2	3	3	19	0	0	1	0	0	5
11	FORREST Michael	G	25:52	2-11	1-5	1-2	1	1	2	3	1	6	4	3	2	0	1	-2
24	JACKSON Cedric		02:29	0-0	0-0	0-0	0	0	0	0	0	0	0	0	0	0	0	1
12	ZECEVIC Aleksandar		10:55	0-1	0-0	0-0	1	3	4	2	2	0	0	1	0	0	0	0
1	NIANG Madiaw		09:20	0-4	0-3	2-2	3	0	3	3	1	2	0	0	0	0	0	1
10	ELLIS Kevaughn		00:11	0-0	0-0	0-0	0	0	0	0	0	0	0	0	0	0	0	0
0	SEBREE Jaylen		23:40	2-5	1-3	2-3	0	7	7	2	2	7	1	1	0	0	0	8
21	LEPICHEV Simeon		19:11	2-5	0-3	0-2	2	2	4	1	2	4	0	1	0	0	0	-15
23	MAITRE Richardson		17:31	1-6	1-2	2-2	0	2	2	2	4	5	3	2	0	0	0	1
Team	ı						2	2	4			0		1				
Total	s			28-67	12-34	12-18	17	23	40	27	19	80	14	14	6	1	2	1
										•			1	ech	nica	l Fou	ıls: N	ION
UCF				Reco	d: 1-0													
				FG	3P	FT	Re	bou	nds	Fo	uls	TP	AS	то	СТ	Blo	cks	+/-
NO.	Name		Min	M-A	M-A	M-A	OR	DR	TOT	PF	FD	ייי	AS	10	o i	BS	BA	+/-
35	SMITH Collin	F	21:26	2-5	0-1	0-2	1	1	2	5	6	4	3	3	0	0	0	0
24	FALL Tacko	(23:36	4-4	50	1-4	1	6	7	3	6	q	1	3	0	0	0	13

21:26 2-5 0-1 0-2 1 1 2 5 6 23:36 4-4 0-0 1-4 1 6 7 3 6

35:44 9-14 1.3 10-12 1 1 2 2 6 27:56 3-7 2-4 0-0 0 2 2 2 2 0 31:09 6-16 1-6 3-3 2 3 5 2 4

10:01 04 0-3 2-2 0 3 3 2 0 11:14 1-1 1-1 0-1 1 0 1 2 4 20:37 2-3 1-2 0-0 0 2 2 1 1 0

18:17 1-2 0-0 1-2 3 2 5 0 1

	Shooting By Period
	1st FG% 9-30 (30)%
3	3PT% 5-18 (27.8)%
4	FT% 8-11 (72.7)%
-	2nd FG% 19-37 (51.4)%
+	3PT% 7-16 (43.8)%
1	FT% 4-7 (57.1)%
1	GM FG% 28-67 (41.8)%
	3PT% 12-34 (35.3)%
1	FT% 12-18 (66.7)%
-	Dead Ball Rebounds: 2, 0

Tota	is			21	-09:7-	-17 9-2	4 : 10	9 9 9	4/	- 33	: 22	70	15	17	О		: 10	-14
											T	echn	ical	Fou	ls: B	ench	2 nd	17:35
JCF				Record	l: 1-0													
				FG	3P	FT	R	ebou	ınds	Fo	uls	ТР	AS	т .	СТ	Blo	cks	+/-
NO.	Name		Min	M-A	M-A	M-A	OR	DR	TOT	PF	FD	IP	AS	10	31	BS	BA	T/-
35	SMITH Collin	F	29:14	4-10	0-1	6-15	6	7	13	3	10	14	3	1	0	1	1	12
24	FALL Tacko	С	16:59	2-2	0-0	0-2	0	6	6	4	3	4	0	1	0	5	0	1
1	TAYLOR B.J.	G	32:50	5-13	2-4	10-14	1	1	2	1	9	22	4	2	1	0	0	9
2	ALLEN Terrell	G	30:09	4-6	1-2	4-5	1	4	5	2	4	13	4	1	0	0	0	21
15	DAWKINS Aubrey	G	30:36	5-14	1-8	5-7	1	9	10	2	4	16	0	3	2	2	0	11
20	BERTZ Frank		02:09	0-1	0-1	0-0	0	0	0	2	0	0	1	0	0	0	0	2
22	MCSPADDEN Chance		08:34	1-3	0-2	0-1	0	2	2	0	1	2	0	1	0	0	0	3
21	BROWN Chad		14:02	1-1	0-0	0-0	0	2	2	5	0	2	0	0	0	2	0	-2
10	GRIFFIN Dayon		20:25	2-4	1-3	0-0	1	1	2	2	0	5	1	1	1	0	0	6
4	DEJESUS Ceasar		15:02	3-5	0-1	0-1	1	1	2	1	1	6	1	1	1	0	0	7
Tean	1						1	2	3			0		0				
Tota	ls			27-59	5-22	25-45	12	35	47	22	32	84	14	11	5	10	1	14
													Т	ech	nical	Fou	ıls: N	ONE

3PT% 4-13 (30.8)% FT% 5-15 (33.3)% 2nd FG% 10-23 (43.5)% 3PT% 1-9 (11.1)% FT% 20-30 (66.7)% GM FG% 27-59 (45.8)% 3PT% 5-22 (22.7)% FT% 25-45 (55.6)% Dead Ball Rebounds: 9,

Shooting By Period

1st FG% 17-36 (47.2)9

	Shootin	g By Period
1	st FG%	12-26 (46.2)%
11	3PT%	2-10 (20)%
11	FT%	11-16 (68.8)%
21	nd FG%	16-30 (53.3)%
11	3PT%	4-10 (40)%
11	FT%	6-10 (60)%
G	M FG%	28-56 (50)%
	3PT%	6-20 (30)%
	FT%	17-26 (65.4)%
1	Dead Bal	Rebounds: 2, 0

	Rider	UCF
Biggest lead	7 (1 st 15:33)	24 (2 nd 11:02)
Best Scoring Run	6 (1 st 18:51)	16 (2 nd 19:43)
Lead Changes		1
Times Tied		1
Time with Lead	17:07	21:38

Points from	Rider	UCF	Period by Period Scorie					
Turnovers	12	21		1st	2nd	TOT		
Paint	30	42	Rider	34	36	70		
Second Chance	22	9	Rider	34	30	70		
Fast Breaks	6	17	UCF	43	41	84		
Bench	27	15	UCF	43	41	84		

	FAU	UCF
Biggest lead	2 (2 nd 12:25)	20 (1st 8:38)
Best Scoring Run	11 (2 nd 3:03)	12 (1 st 15:44)
Lead Changes	1	13
Times Tied		4
Time with Lead	01:25	36:42

NO. Name
35 SMITH Collin
24 FALL Tacko

DAWKINS Aubrey

20 BERTZ Frank 22 MCSPADDEN Chance 4 DEJESUS Ceasar

21 BROWN Chad

			recillical ro					3.
Points from	FAU	UCF	Ī	Period	by P	eriod S	coring	
Turnovers	13	17	Ī		1st	2nd	TOT	
Paint	24	40	Ī	FAU	31	49	80	
Second Chance	12	15	Ī	FAU	31	49	00	
Fast Breaks	12	11	Ī	UCF	37	42	79	
Bench	18	13	Ī	UCF	31	42	79	

9 1 3 0 0 0 1

Official Basketball Box Score -- Game Totals -- Final Statistics UCF vs Cal St. Fullerton 11/15/18 1:30 pm at HTC Center (Conway, SC)

UCF 68 • 2-1

			lotal	3-Ptr		. Re	boun	ds .							
##	Player		FG-FGA	FG-FGA	FT-FTA	Off	Def	Tot	PF	TP	Α	TO	Blk	StI	Min
35	Smith,Collin	f	4-11	0-2	4-7	2	3	5	4	12	1	4	0	0	27
24	Fall,Tacko	С	5-7	0-0	2-4	2	8	10	4	12	2	1	3	0	20
01	Taylor,B.J.	g	4-12	2-3	4-4	0	2	2	2	14	2	1	0	1	31
02	Allen,Terrell	g	3-7	1-2	0-0	0	3	3	1	7	4	0	0	2	33
15	Dawkins, Aubrey	g	6-12	1-6	0-0	1	3	4	2	13	0	2	0	2	32
04	DeJesus,Ceasar		1-4	0-1	0-0	0	3	3	1	2	0	1	0	0	24
20	Bertz,Frank		0-2	0-1	0-0	1	4	5	1	0	0	1	0	1	11
21	Brown,Chad		3-5	0-0	2-2	2	3	5	2	8	2	0	2	0	20
22	McSpadden,Chance		0-0	0-0	0-2	1	1	2	0	0	1	0	0	1	2
	Team					4	2	6				1			
	Totals		26-60	4-15	12-19	13	32	45	17	68	12	11	5	7	200
	FG % 1st Half: 13-32 40.6% 3FG % 1st Half: 3-9 33.3% FT % 1st Half: 3-6 50.0%	2r	d half: 1	-28 46.4 -6 16.1	7% Gai	me:	26-60 4-15 12-19	2	3.3% 6.7% 3.2%						Deadball ebounds 3

Official Box Score Saint Joseph's vs UCF Game Totals -- Final Statistics November 16, 2018 at HTC Center - Conway, SC

Saint	t Joseph's 57															
No.	Player	S	Pts	FG	3FG	FT	OR	DR	TR	PF	Α	TO	Blk	Stl	Min	+/-
0	Kimble, Lamarr		0	0-5	0-1	0-0	0	0	0	2	3	5	0	0	29	
2	Brown, Charlie		28	10-17	4-8	4-7	4	2	6	2	2	3	0	0	37	
3	Bynum, Jared		6	3-8	0-2	0-0	0	2	2	0	4	0	0	1	34	
12	Longpre, Anthony		6	2-6	1-3	1-2	0	2	2	0	1	1	0	0	23	
33	Funk, Taylor		16	6-11	4-5	0-0	2	4	6	2	1	0	1	4	30	
10	Holston, Troy		0	0-1	0-1	0-0	0	0	0	0	0	1	0	0	5	
15	Clover, Chris		0	0-4	0-3	0-0	0	0	0	0	0	0	0	0	10	
21	Edwards, Lorenzo		0	0-1	0-1	0-0	1	1	2	0	0	0	1	0	10	
23	Lodge, Markell		0	0-1	0-0	0-2	0	0	0	1	0	0	0	1	3	
24	Oliva, Pierfrancesco		1	0-1	0-1	1-2	1	4	5	2	1	1	1	0	18	
	Team						2	0	2	0		0				
	TOTALS		57	21-55	9-25	6-13	10	15	25	9	12	11	3	6	199	

	Shooting By Pe	riod						
	Period	FG	FG%	3FG	3FG%	FT	FT%	E
	1st Half	11-30	37%	8-17	47%	0-2	00%	L
Min	2nd Half	10-25	40%	1-8	13%	6-11	55%	В
28	Game	21-55	38.2%	9-25	36.0%	6-13	46.2%] L
20								- 1
7								

Deadhall Rehounds:
Last FG: 2nd-02:34
Biggest Run: 6-0
Largest lead: By 3 at 1-16:50
Technical Fouls: None.

OR DR TR PF A TO Blk Stl Min 0 2 2 3 2 2 0 0 33 0 3 3 3 6 1 0 3 37

0 33

0 0 20

Cal St. Fullerton 52 • 1-2

			Total	3-Ptr		Re	boun	ds							
#	# Player		FG-FGA	FG-FGA	FT-FTA	Off	Def	Tot	PF	TP	Α	TO	Blk	StI	Min
0	5 Clare, Davon	f	1-4	0-2	0-0	1	2	3	3	2	2	1	1	1	28
2	24 Pitts, Josh	f	0-0	0-0	0-0	1	0	1	2	0	0	1	0	0	7
0	o Allman, Kyle	g	3-12	1-3	4-5	0	1	1	2	11	1	2	0	0	34
- 1	Awosika, Austen	g	0-3	0-1	3-6	0	4	4	1	3	4	1	0	0	27
- 1	4 Ahmad, Khalil	g	6-18	2-7	1-1	2	2	4	1	15	1	3	0	4	30
0	on Smith, Jamal		0-3	0-1	0-0	0	3	3	5	0	3	2	1	0	23
- 1	1 Arnold, Wayne		2-4	1-3	0-0	1	1	2	0	5	0	0	0	0	6
2	1 Heinzl, Dominik		0-0	0-0	0-0	0	1	1	0	0	0	1	1	0	11
2	2 Kuljuhovic, Amel		0-3	0-0	0-2	0	0	0	0	0	0	0	0	0	5
3	3 Wang, Johnny		2-2	0-0	2-4	0	4	4	2	6	0	0	1	0	18
3	Rowe, Jackson		5-6	0-0	0-0	0	2	2	4	10	1	1	0	- 1	11
	Team					3	5	8							
	Totals		19-55	4-17	10-18	8	25	33	20	52	12	12	4	6	200
	FG % 1st Half: 7-28 25.0% 3FG % 1st Half: 2-9 22.2% FT % 1st Half: 6-12 50.0%	2n	d half: 2	1-27 44.4 1-8 25.0 1-6 66.1	0% Gai	me:	19-55 4-17 10-18	2	4.5% 3.5% 5.6%						Deadball debounds 4

Officials: Mike Eades, Bret Smith, Kevin Mathis Technical fouls: UCF-None. Cal St. Fullerton-None

Attendance: 1317
2018-19 Men's Basketball. Round: 0. Cal St. Fullerton vs UCF. Played at ...

Score by periods	1st	2nd	Total
UCF	32	36	68
Cal St. Fullerton	22	30	52
Last FG - UCF 2nd-01:37, CSF 2nd Largest lead - UCF by 26 2nd-08:1	7, CSF by 3		

Points Pa	aint T/O	Chance	Break	Bench
UCF 3	4 15	19	8	10
CSF 2	8 11	8	13	21

Score tied - 2 times. Lead changed - 4 times.

st Half 17-33 52% 6-1		6-13	46	% 0	-0 0'	%	Last FG: 2nd-00:34										
eriod	FG	FG%	3FG	3F(-T F1		Deadb	all Re	boun	ds:						
hooting By Period																	
	TOTALS			77	32-58	10-21	3-4	11	29	40	13	14	13	4	8	199	Ī
	Team							2	3	5	0		2				
22	Mcspadden, Chance			0	0-0	0-0	0-0	0	1	1	0	0	0	0	0	3	
21	21 Brown, Chad			6	3-7	0-0	0-0	2	2	4	1	1	1	0	0	16	
20) Bertz, Frank			10	4-6	2-4	0-0	1	3	4	0	2	0	0	2	20	
4	Dejesus, Ceasar			/	3-5	1-2	0-0	2	1	3	- 1	- 1	- 1	U	0	20	

10-21

5 2-7

13 5-11

12 6-8

1-3 0-0

22 8-11 4-5

2-6

0-0

50%	3-4	75%	Biggest Run: 10-0
47.6%	3-4	75.0%	Largest lead: By 23 at 2-09:14 Technical Fouls: None.

0-0

2-2

1-2 0 6 6 2 0

3 6

Game Notes: Officials: Mike Roberts, Kelly Se Attendance: 1050	elf,Lee Cassell
	Ford Torres

32-58

55.2%

UCF 77 No. Player

2nd Half

Taylor, B.J.

15 Dawkins, Aubrev

Smith, Collin

2 Allen, Terrell

24 Fall, Tacko

	active by Ferrou	151	ziiu	101				
	SJU	30	27	57				
	UCF	40	37	77				

U	30	27	57	18	38	
F	40	37	77	11	19	
				2nd Chance	8	14
ed for 1:52. UCF led	d for	33:59.		Fast Break	12	14
was tied for 3:54. tied: 8 Lead 0	hono	on: 4		Bench	1	23
tieu. 6 Leau C	ilaliy	as. •				