

Director, Strategic Communications: Daniel Forcella | Cell: (207) 650-6790 | Email: dforcella@athletics.ucf.edu Assistant Director, Strategic Communications: Kelly Cartner | Cell: (248) 978-5201 | Email: kcartner@athletics.ucf.edu

## **GAME INFORMATION**

-	
Date	Saturday, Jan. 5
Time	12 p.m. ET
Site	Hartford ,Conn.
Stadium	XL Center
Capacity	
TV	ESPNews
Play-by-Play	Jon Meterparel
Analyst	Tim Welsh
Radio	FM96.9/AM740 The Game
Play-by-Play	Marc Daniels
Twitter	@UCF_MBB
Hashtag	#ChargeOn

## SCHEDULE/RESULTS

	/		
029	Flagler&		W, 86-69
N6	Rider	ESPN3	W, 84-70
N11	FAU	ESPN3	L, 80-79
N15	vs. Cal State Fullerton#	ESPN3	W, 68-52
N16	vs. Saint Joseph's#	ESPN2	W, 77-57
N18	vs. Western Kentucky#	ESPN2	W, 78-62
N24	Northern Kentucky	ESPN3	W, 66-53
N29	Alabama	ESPNU	W, 70-64
D2	at Missouri	ESPNU L,	64-62 (ot)
D8	Grambling	ESPN3	W, 70-45
D11	Georgia Southern	ESPN3	W, 95-88
D16	Stetson	ESPN3	W, 90-65
D21	Illinois State	ESPN3	W, 77-56
J2	Temple*	ESPNews	W, 78-73
J5	at UConn*	ESPNews	12 p.m.
J13	ECU*	ESPNU	4 p.m.
J16	at Wichita State*	CBSSN	10 p.m.
J19	Tulsa*	ESPNU	12 p.m.
J23	at Tulane*	ESPN3	8 p.m.
J27	at Memphis*	CBSSN	4 p.m.
J31	UConn*	ESPN2/U	9 p.m.
F7	Houston*	CBSSN	7 p.m.
F10	at SMU*	ESPNews	2 p.m.
F13	S. Florida*	ESPNews	7 p.m.
F16	Memphis*	ESPN2/U	6 p.m.
F21	at Cincinnati*	ESPN/2	7 p.m.
F24	SMU*	CBSSN	12 p.m.
F27	at S. Florida*	ESPN3	7 p.m.
M2	at Houston*	ESPN/2/U	4 p.m.
M7	Cincinnati*	ESPN/2	7 p.m.
M9	at Temple*	ESPN2/Ne	ws 4 p.m.
M14	AAC First Round%	TBD	TBD
M15	AAC Quarterfinals%	TBD	TBD
M16	AAC Semifinals%	TBD	TBD
M17	AAC Finals%	TBD	TBD
	rican Athletic Conference con ibition contest	test	

& EXHIBILION CONLESL

# Myrtle Beach Invitational

% American Athletic Conference Tournament

All times Eastern



(-/rv) **UCF KNIGHTS** (11-2, 1-0) Head Coach: Johnny Dawkins (Duke, 1986) Record at UCF: 54-27 (3rd Season) Overall Record: 210-142 (11th Season)

## UCONN HUSKIES (9-5, 0-1)

Head Coach: Dan Hurley (Seton Hall, 1996) Record at UConn: 9-5 (1st Season) Overall Record: 168-113 (9th Season)

## UCFACTS

## SETTING THE SCENE

- The Knights have won five in a row after taking down Temple in the American Athletic Conference opener on Wednesday.
- UCF, however, won all five of those games at home and has lost its only true road game of the season, an overtime defeat at Missouri.
- At 11-2, the Knights are off to the program's best start since going 14-0 to start 2010-11.
- UConn had a strong non-conference season, at 9-4, in the first season under Dan Hurley, but lost in the league opener at USF.

## HOUNDED BY HUSKIES

- The storied UConn program has held a staggaring advantage over UCF in the young all-time series between the two programs, winning 11-of-13 contests.
- The first time the two teams met was in the 2005 NCAA Tournament when second-seeded UConn defeated 15-seeded UCF 77-71 in Worcestor.
- The Knights first win was in the Battle 4 Atlantis in 2011, winning 68-63 over the then No. 4 and defending national champion Huskies.
- After losing the next eight outings, UCF earned its first home victory over UConn, a 70-61 triumph on Jan. 31, 2018.
- A win on Saturday would be the Knights' first ever victory on the road at UConn.

## **RISING IN THE RANKINGS**

- Winners of their last five and 10 of their last 11, the Knights gained another vote in the most recent USA Today Coaches Poll, totaling nine which equates to 34th in the nation.
- The Knights also continue to climb in the NCAA NET Rankings, currently at 34th.
- UCF is also at 24th in the KenPom Rankings and 31st in the Sagarin Ratings.

## BEATEN BY BUZZER

- The Knights are 11-2 and receiving votes in the USA Today Coaches Poll, but UCF is just two buzzer-beaters away from being 13-0 and one of just five undefeated teams in the nation.
- The Black and Gold's first loss was to FAU as an airball led to a buzzer-beating putback with no time on the clock.
- The team's only other defeat was on the road at Missouri, who needed a three-pointer with no time left to send the game into overtime.

## A UCF WIN WOULD

## **RECORD BREAKDOWN**

- Be better than a loss
- Give the Knights six straight wins
- Be the program's first victory at UConn
- Cut UConn's lead in the all-time series to 11-3
- Be the second straight against the Huskies
- Continue UCF's best start to a season since
- starting 14-0 back in 2010-11
- Be the 3rd 2-0 start to AAC play in last four years

Overall	
The American	1-0
Non-Conference	
Home	8-1
Away	0-1
Neutral	

Twitter: @UCF\_MBB | Instagram: UCF.MBB | Facebook: /UCFMensBasketball



## **BY THE NUMBERS**

KNIGHTS				HUSKIES
76.5		POINTS	••	80.4
63.8	••	DEFENSE		71.7
+12.7	•	MARGIN		+8.6
48.7	*	FG%		47.1
38.5	••	FG% defense		43.4
7.1		THREES	••	7.6
37.1	••	3FG%		35.0
32.8		3FG% DEFENSE	••	31.4
62.8		FT%	••	68.3
+5.2	••	<b>REB</b> MARGIN		+1.6
14.4	••	ASSISTS		13.9
11.2	*	TOS		14.1
1.3	*	AST-TO		1.0
5.2		STEALS	••	7.7
5.4	••	BLOCKS		5.3

## SERIES INFORMATION

Overall:	UConn, 11-2
in Connecticut:	UConn, 6-0
in Orlando:	UConn, 4-1
at Neutral location:	Tied, 1-1
Streak:	UCF won 1
Last meeting:	UCF 70, UConn 61
	Jan. 31, 2018
Last UConn win:	UConn 62, UCF 53
	Jan. 10, 2018

UConn has held a staggaring advantage over UCF in the all-time series between the two teams, winning 11 of the 13 games since 2005.

The first ever meeting was in the 2005 NCAA Tournament, as the second-seeded Huskies defeated then 15-seeded UCF out of the Atlantic Sun by a score of 77-71 in Worcestor.

Three seasons later the two teams met in Orlando for the first time, as UConn won 85-82, before UCF made a return trip to Connecticut in 2009 and lost 60-51.

The Knights earned their first win over UConn in 2011 at the Battle 4 Atlantis, winning 68-63 over the then No. 4 and defending National Champion Huskies.

UConn won the next eight meetings as the two teams joined the American Athletic Conference, before UCF earned its first home victory over the Huskies, winning 70-61 in late January of last season.

## KNIGHT NOTES

## DOMINATING DEFENSE

- The Knights have been dominant on defense the last two seasons under Johnny Dawkins, holding opponents to a combined 38.10 percent from the floor, which led the nation during that period.
- Only two teams in the nation were ranked in the top six in scoring defense in both 2016-17 and 2017-18, UCF and Virginia.
- The Knights led the nation in defensive field goal percentage in 2016-17, holding opponents to 36.5 percent, and in 2017-18 they ranked ranked third in the nation in scoring defense at 61.7.
- Since Nov. 11, the Knights have given up more than 65 points just twice and rank second in The American in field goal percentage defense (38.5) and third in scoring defense (63.8).
- UCF has held its opponents to less than 60 points five times on the year.

## AGAINST THE AMERICAN

- The Knights are 36-55 all-time in American Athletic Conference play since joining the league prior to the start of the 2013-14 season.
- During the two seasons with Johnny Dawkins at the helm, UCF is 20-16, finishing a programbest fourth in the league at 11-7 during the 2016-17 season.
- The Knights are now 3-3 in conference openers in The American after defeating Temple.

## **BIG SHOT BARRY**

- BJ Taylor has led UCF in scoring each of his three seasons on the court, and now his 18.0 points per game leads the Knights in 2018-19.
- Taylor ranks fifth in The American in scoring after putting up 24 in the win over Temple.
   The Orlando native was named the Preseason Player of the Year and Preseason First Team All-Conference in The American.
- With a knack of getting to the line, Taylor is tied for fifth all-time at UCF with 350 free throws.
- He also ranks in the top 10 in the league in both free throw and three-point percentage.

## TAYLOR ALREADY IN THE CLUB

- Taylor became the 19th player in UCF history to join the 1,000-Point Club when he achieved the feat Feb. 21, 2018 at Tulsa.
- Taylor scored 1,000 points in just 66 games, believed to be the third fastest in UCF's Division I history behind Ken Leeks (1988-92) and Darryl Davis (1991-95).
- He now has 1,326 in his career, passing former teammate Matt Williams, Marcus Jordan and most recently Pat Crocklin for 11th place in program history.
- Taylor needs just 50 more points to crack the UCF Top 10.

## AWESOME AUBREY

- Aubrey has already been named the MVP of the Myrtle Beach Invitational and the American Athletic Conference Player of the Week once this season.
- He is currently second on the team and 11th in The American with 15.2 points per game.
- Dawkins is also second on the team and 17th in the league with 5.8 rebounds per game.
- His 81.8 percent mark from the free throw line leads the Knights and ranks fifth in the AAC.
- Dawkins has scored in double figures in each of his first 13 games as a Knight, the first player to do so in UCF's Division I era.
- He also has two double-doubles, most recently going for 19 points and 13 rebounds in the win over Stetson.

## TACKO TIME

- Tacko Fall leads The American and ranks fourth in the nation with 3.31 blocked shots per game
- The 7-foot-6 center was named to the Myrtle Beach Invitational's All-Tournament Team
- He also leads the league with a 79.7 field goal percentage and would lead the nation if he made enough field goals per game to qualify.
- Accumulating 238 blocks in his career, Fall has taken over the all-time lead in career blocks at UCF, passing Keith Clanton (227).
- Named to the Kareem Abdul-Jabbar Award Preseason Watch List for the nation's best center.
- The Knights are 9-0 this season when Fall scores in double figures.

## FALL FACTS

- Among the 40 tallest living human beings in the world.
- At 7-foot-6, he is the tallest player in NCAA Division I basketball and taller than any NBA player.
- Hand Length: 10.5 inches | Wingspan: 8 feet, 4 inches | Shoe Size: 22



## QUICK FACTS

UCF INFORMATION	
Location	Orlando, Fla.
Founded	1963
Enrollment	67,000+
Nickname	Knights
Colors	Black and Gold
Conference	American Athletic
President	Dr. Dale Whittaker
Director of Athletics	Dr. Daniel J. White
Athletics Phone	(407) 823-2261
Ticket Office Phone	(407) 823-1000

## CFE ARENA

Capacity	10,000
Year Opened	2007
Press Row Phone	(407) 823-2477

## BASKETBALL HISTORY

First Year of Basketball	1969-70
First Year in Division I	1984-85
First Year in AAC	2013-14
All-Time Record	750-615/803-615*
NCAA Tournaments/Last	Four/2005
*2008-09 (17-14), 2009-10 (15-17), 2010-1	1 (21-12)
victories were vacated due to NCAA sanction	ons

## TEAM INFORMATION

2017-18 Record	19-13
Conference Record/Finish	9-9/6th
Home Record	12-4
Road Record	5-7
Neutral Record	2-2
Conference Tournament	Quarterfinals
Postseason	
Starters Returning/Lost	4/1
Letterwinners Returning/Lost	9/2
Newcomers	6

## STRATEGIC COMMUNICATIONS

Director (MBB, Primary)	Daniel Forcella
Office Phone	(407) 823-2142
Cell Phone	(207) 650-6790
Email	dforcella@athletics.ucf.edu
Assistant Director (MBB, Seco	ondary) Kelly Cartner
Office Phone	(407) 823-6489
Email	kcartner@athletics.ucf.edu
Mailing Address	Spectrum Stadium
	4465 Knights Victory Way
	Orlando, FL 32816
Website	www.UCFKnights.com
Twitter	@UCF_MBB
Instagram	UCF.MBB
Facebook	/UCFMensBasketball

## **KNIGHT NOTES**

## FASTEST TO FIFTY

- With the win over Grambling State, Johnny Dawkins eclipsed 50 victories as the head coach at the University of Central Florida.
- He is the fastest head coach to 50 wins in UCF's Division I era.
- Dawkins has won 210 games in his career overall.

## LIVING IN THE 90S

- UCF scored 90 or more points in back-to-back wins over Georgia Southern and Stetson, putting up 95 against Georgia Southern and 90 in the victory over Stetson.
- It marked the first time the Knights had put up 90 points in back-to-back games since the 2013-14 season.
- The 95 points against Georgia Southern were the most ever for a Johnny Dawkins coached UCF team and the most by any Knights team since putting up 101 against Bethune-Cookman on Dec. 22, 2015.

## TERRELL TERRIFIC

- Terrell Allen has had a stellar start to the 2018-19 campaign, averaging 8.6 points and ranking fifth in The American with 4.8 assists per game.
- Allen also ranks second in the league with a 3.5 assist-to-turnover ratio.
- He has had at least four assists in all but one game this season.
- The point guard had a career day in the win over Saint Joseph's in the semifinal of the Myrtle Beach Invitational, scoring a career-high 22 points on a career-best four three-pointers.

## DAWKINS DOUBLE

- This season there is double the Dawkins for UCF, as Coach Dawkins' son Aubrey is healthy and available to play for the 2018-19 campaign.
- A transfer from Michigan, where he started 22 games over two years, averaging 6.7 points per game, Dawkins sat out 2016-17 and then missed all of 2017-18 due to injury.
- Dawkins has been named among the best players in the American Athletic Conference heading into this season and one of the best transfer players in the nation.

## BEATING BAMA

- Last year's win over Alabama was the Knights' first ever true road victory over a ranked opponent and just the fifth ever win over a ranked team in program history.
- On Nov. 29, UCF won the back half of the home-and-home series against the Crimson Tide, earning a 70-64 victory in Orlando.
- It was Terrell Allen leading the way for UCF in the win back on Dec. 3, 2017, scoring 16 points and dishing out six assists in the victory.
- This year it was Taylor, scoring 24 points to lead the way.

## SEASON NUMBER THREE

- The UCF men's basketball team is in year three under head coach Johnny Dawkins.
- The Knights went 43-25 in their first two seasons with Dawkins, the most wins in consecutive seasons for the program since winning back-to-back ASUN Championships in 2003-04 and 2004-05.
- Before Dawkins got to UCF, the Knights endured three straight losing seasons.

## TALKIN' DAWKINS

- After the win on opening night, Johnny Dawkins now has over 200 wins in his career, having spent eight seasons at the helm of the Stanford Cardinal before arriving in Orlando.
- The former Naismith Player of the Year at Duke also coached under his former Coach, Mike Krzyzewski, from 1998 to 2008.
- After his first season at UCF, Dawkins was named a finalist for both the Ben Jobe and Jim Phelan National Coach of the Year awards.

## **RECORD BY LINEUP**

GUARD	GUARD	GUARD	FORWARD	CENTER	RECORD
Terrell Allen	B.J. Taylor	Aubrey Dawkins	Collin Smith	Tacko Fall	10-2
Terrell Allen	B.J. Taylor	Aubrey Dawkins	Chad Brown	Tacko Fall	1-0

## NUMERICAL ROSTER


No	. Name	CI.	Pos.	Ht.	Wt.	Hometown/High School/Last College	No.
1	BJ Taylor	G	6-2	195	r-Sr.	Orlando, Fla. (Boone)	2
2	Terrell Allen	G	6-3	185	r-Jr.	Upper Marlboro, Md. (DeMatha Catholic/Drexel)	25
3	Dre Fuller Jr.	G	6-5	210	Fr.	Fayetteville, N.C. (Admiral Farragut [Fla.])	20
4	Ceasar DeJesus	G	6-2	190	r-So	. West New York, N.J. (Mt. Zion Prep [Md.])	21
5	Myles Douglas	F	6-8	215	So.	Edgewood, Md. (Aberdeen)	15
10	Dayon Griffin	G	6-4	210	r-Sr.	St. Petersburg, Fla. (St. Petersburg/Louisiana Tech)	4
11	Rokas Ulvydas	F	6-11	245	r-Jr.	Kaunas, Lithuania (Mt. Zion Prep [Md.]/Texas Tech)	5
12	Xavier Grant	G	6-3	180	Fr.	Fort Lauderdale, Fla. (American Heritage)	24
13	Levy Renaud	G	6-2	180	Fr.	Fort Lauderdale, Fla. (NSU University School)	3
14	Ibrahim Famouke Doumbia	* F	6-7	205	So.	Bamako, Mali (Miami Country Day/South Carolina)	12
15	Aubrey Dawkins	G	6-6	205	r-Jr.	Durham, N.C. (New Hampton Prep [N.H.]/Michigan)	10
20	Frank Bertz	G	6-5	180	Jr.	Hesperia, Calif. (Sultana/East Los Angeles College)	22
21	Chad Brown	F	6-9	245	Sr.	Deltona, Fla. (Deltona)	35
22	Chance McSpadden	G	6-4	185	r-Jr.	Winter Haven, Fla. (Winter Haven)	1
24	Tacko Fall	С	7-6	310	Sr.	Dakar, Senegal (Liberty Christian Prep [Fla.])	11
25	Ryan Anders	F	6-6	220	Fr.	Tampa, Fla. (Wharton)	F
31	Anthony Catotti	G	6-4	200	r-Sr.	Oviedo, Fla. (Seminole)	
35	Collin Smith	F	6-11	240	r-So	. Jacksonville, Fla. (Bolles School/George Washington)	tuh
*:	-1:-: 1.1. (	A +		1			Ant

\*ineligible for 2018-19 due to NCAA transfer rules


Head Coach: Johnny Dawkins (Duke, 1986), Third Year Assistant Coach: Kevin Norris (Miami, 1998), Third Year Assistant Coach: Vince Taylor (Duke, 1982), Second Year Assistant Coach: Robbie Laing (Troy, 1982), Third Year Director of Operations: Jimmy Drew (DePaul, 2011), Third Year Director of Player Development: Kelvin Johnson (Richmond, 1985), Second Year Video Coordinator: Jaycob Ammerman (Flagler, 2013), Third Year Director of Sports Performance: Alex Parr (Maryland, 2006), Third Year Athletic Trainer: Jarrett Schweim (Florida, 2006), Fifth Year Equipment Manager: John Whitford (Manchester, 1995), 16th Year



**B.J. TAYLOR** #1 • G • r-Sr. • 6-2 Orlando, Fla.



**DAYON GRIFFIN** #10 • G • r-Sr. • 6-4 St. Petersburg, Fla.



**CHANCE MCSPADDEN** #22 • G • r-Jr. • 6-4 Winter Haven, Fla.



**TERRELL ALLEN** #2 • G • r-Jr. • 6-3 Upper Marlboro, Md.



#15 • G • r-Jr. • 6-6 Durham, N.C.



**TACKO FALL** #24 • C • Sr. • 7-6 Dakar, Senegal



**DRE FULLER JR.** #3 • G • Fr. • 6-5 Fayetteville, N.C.



**FRANK BERTZ** #20 • G • Jr. • 6-5 Hesperia, Calif.



COLLIN SMITH #35 • F • r-So. • 6-11 Jacksonville, Fla.



**CEASAR DEJESUS** #4 • G • r-So. • 6-2 West New York, N.J.



**CHAD BROWN** #21 • F • Sr. • 6-9 Deltona, Fla.



JOHNNY DAWKINS Head Coach Third Season



. Name	Yr.
Terrell Allen	r-Jr.
Ryan Anders	Fr.
Frank Bertz	Jr.
Chad Brown	Sr.
Anthony Catotti	r-Sr.
Aubrey Dawkins	r-Jr.
Ceasar DeJesus	r-So.
Myles Douglas	So.
Tacko Fall	Sr.
Ibrahim Famouke Doumbia	So.
Dre Fuller Jr.	Fr.
Xavier Grant	Fr.
Dayon Griffin	r-Sr.
Chance McSpadden	r-Jr.
Levy Renaud	Fr.
Collin Smith	r-So.
B.J. Taylor	r-Sr.
Rokas Ulvydas	r-Jr.

## PRONUNCIATIONS

tuh - RELL, Allen Anthony, cuh - tah - dee SEE - zurr, duh - HAY - zeus TACO, Fall EE - bruh - heem, fuh - MOO - kay, DOOM - bee - uh DAY - on, Griffin LEV - ee, RAY - no ROH - kiss, ULL - vee - dahs

## **BY LOCATION**

Californi	a	
20	Frank Bertz	Jr.
Florida		
25	Ryan Anders	Fr.
21	Chad Brown	Sr.
30	Anthony Catotti	r-Sr.
12	Xavier Grant	Fr.
10	Dayon Griffin	r-Sr.
22	Chance McSpadden	r-Jr.
13	Levy Renaud	Fr.
35	Collin Smith	r-So.
1	B.J. Taylor	r-Sr.
Internati	ional	
24	Tacko Fall	Sr.
14	Ibrahim Famouke Doumbia	So.
11	Rokas Ulvydas	r-Jr.
Marylan		
2	Terrell Allen	r-Jr.
5	Myles Douglas	So.
New Jers	sey	
4	Ceasar DeJesus	r-So.
North Ca	arolina	
15	Aubrey Dawkins	r-Jr.
3	Dre Fuller Jr.	Fr.
-		
BY	CLASS	

## Frachman (4)

**MYLES DOUGLAS** #5 • F • So. • 6-8

Edgewood, Md.

I	Freshma	in (4)	
I	25	Ryan Anders	Fr.
I	3	Dre Fuller Jr.	Fr.
I	12	Xavier Grant	Fr.
I	13	Levy Renaud	Fr.
I	Sophom	ores (4)	
I	4	Ceasar DeJesus	r-So.
I	5	Myles Douglas	So.
I	14	Ibrahim Famouke Doumbia	So.
I	35	Collin Smith	r-So.
I	Juniors (	5)	
I	2	Terrell Allen	r-Jr.
I	15	Aubrey Dawkins	r-Jr.
I	22	Chance McSpadden	r-Jr.
I	20	Frank Bertz	Jr.
I	11	Rokas Ulvydas	r-Jr.
I	Seniors (	(5)	
I	21	Chad Brown	Sr.
I	30	Anthony Catotti	r-Sr.
I	24	Tacko Fall	Sr.
I	10	Dayon Griffin	r-Sr.
ļ	1	B.J. Taylor	r-Sr.

4 8 2018-19 UCF GAME NOTES



## THE AMERICAN

STANDINGS			
School	AAC	Overall	Streak
Houston	1-0	14-0	W14
Cincinnati	1-0	12-2	W3
UCF	1-0	11-2	W5
USF	1-0	11-2	W7
SMU	1-0	9-4	W3
Memphis	0-0	8-5	W3
Wichita State	0-0	7-5	L1
Temple	0-1	10-3	L1
Tulsa	0-1	10-4	L1
UConn	0-1	9-5	L2
ECU	0-1	7-6	L1
Tulane	0-1	4-9	L3
*through games pl	aved 1/2/10		

\*through games played 1/2/19

## STATISTICAL LEADERS

Scoring	Team	PPG
1. Shizz Alston Jr.	Temple	19.2
2. Jayden Gardner	ECU	18.8
<ol><li>Markis McDuffie</li></ol>	Wichita	18.8
4. Jahmal McMurray	SMU	18.5
5. BJ Taylor	UCF	18.0
6. Jalen Adams	UConn	17.2
7. Jarron Cumberland	Cincinnati	16.6
8. Quinton Rose	Temple	16.4
9. Caleb Daniels	Tulane	15.8
10. Corey Davis Jr.	Houston	15.8
Field Goal Percentage	Team	Per.
1. Tacko Fall	UCF	79.7
2. Mike Parks	Memphis	67.3
3. Jaime Echenique	Wichita	61.3
4. Martins Igbanu	Tulsa	60.2
5. Jayden Gardner	ECU	56.6
5. Jayach Garaner	LCO	50.0
Assists	Team	APG
1. Laquincy Rideau	USF	5.5
2. Galen Robinson Jr.	Houston	5.4
3. Shizz Alston Jr.	Temple	5.2
4. Sterling Taplin	Tulsa	5.0
5. Terrell Allen	UCF	4.8
5. Terren Anen	001	4.0
Free Throw Percentage	Team	Per.
1. Corey Davis Jr.	Houston	94.7
2. Tyler Harris	Memphis	92.5
3. Shizz Alston Jr.	Temple	91.1
4. Jalen Adams	UConn	82.1
5. Aubrey Dawkins	UCF	81.8
J. Aubicy Dawkins	001	01.0
Blocked Shots	Team	BPG
1. Tacko Fall	UCF	3.3
<ol> <li>Tacko Fall</li> <li>Brison Gresham</li> </ol>	UCF Houston	<b>3.3</b> 2.0
2. Brison Gresham	Houston	2.0
<ol> <li>2. Brison Gresham</li> <li>3. Josh Carlton</li> <li>4. Chad Brown</li> </ol>	Houston UConn <b>UCF</b>	2.0 1.6 <b>1.3</b>
<ol> <li>2. Brison Gresham</li> <li>3. Josh Carlton</li> </ol>	Houston UConn	2.0 1.6
<ol> <li>Brison Gresham</li> <li>Josh Carlton</li> <li>Chad Brown</li> <li>Nysier Brooks</li> </ol> Assist-to-Turnover	Houston UConn <b>UCF</b> Cincinnati <b>Team</b>	2.0 1.6 <b>1.3</b>
<ol> <li>Brison Gresham</li> <li>Josh Carlton</li> <li>Chad Brown</li> <li>Nysier Brooks</li> </ol>	Houston UConn <b>UCF</b> Cincinnati	2.0 1.6 <b>1.3</b> 1.3
2. Brison Gresham 3. Josh Carlton 4. Chad Brown 5. Nysier Brooks Assist-to-Turnover 1. Justin Jenifer 2. Terrell Allen	Houston UConn <b>UCF</b> Cincinnati <b>Team</b>	2.0 1.6 <b>1.3</b> 1.3 <b>Ratio</b>
2. Brison Gresham 3. Josh Carlton 4. Chad Brown 5. Nysier Brooks Assist-to-Turnover 1. Justin Jenifer 2. Terrell Allen	Houston UConn <b>UCF</b> Cincinnati <u>Team</u> Cincinnati	2.0 1.6 <b>1.3</b> 1.3 <b>Ratio</b> 9.7
<ol> <li>Brison Gresham</li> <li>Josh Carlton</li> <li>Chad Brown</li> <li>Nysier Brooks</li> </ol> Assist-to-Turnover <ol> <li>Justin Jenifer</li> </ol>	Houston UConn UCF Cincinnati <u>Team</u> Cincinnati UCF	2.0 1.6 <b>1.3</b> 1.3 <b>Ratio</b> 9.7 <b>3.5</b>
<ol> <li>Brison Gresham</li> <li>Josh Carlton</li> <li>Chad Brown</li> <li>Nysier Brooks</li> <li>Assist-to-Turnover</li> <li>Justin Jenifer</li> <li>Terrell Allen Jimmy Whitt Jr.</li> <li>Galen Robinson Jr.</li> </ol>	Houston UConn UCF Cincinnati Cincinnati UCF SMU Houston	2.0 1.6 <b>1.3</b> 1.3 <b>Ratio</b> 9.7 <b>3.5</b> 3.5 3.3
<ol> <li>Brison Gresham</li> <li>Josh Carlton</li> <li>Chad Brown</li> <li>Nysier Brooks</li> <li>Assist-to-Turnover</li> <li>Justin Jenifer</li> <li>Terrell Allen Jimmy Whitt Jr.</li> </ol>	Houston UConn UCF Cincinnati <u>Team</u> Cincinnati UCF SMU Houston Temple	2.0 1.6 <b>1.3</b> 1.3 <b>Ratio</b> 9.7 <b>3.5</b> 3.5

## **PRESEASON HONORS**

Jalen Adams	Sr.	Guard	UConn		
Jarron Cumberland		Guard Guard	Cincinnati		
	Jr. Sr.				
Jeremiah Martin		Guard	Memphis		
Quinton Rose	Jr.	Guard	Temple		
B.J. Taylor	r-Sr.	Guard	UCF		
SECOND TEAM					
Corey Davis Jr.	Sr.	Guard	Houston		
Tacko Fall	Sr.	Center	UCF		
Jarrey Foster	Sr.	Guard	SMU		
Markis McDuffie	Sr.	Forward	Wichita State		
lahmal McMurray	Sr.	Guard	SMU		
Sterling Taplin	Sr.	Guard	Tulsa		
PLAYER OF THE YEA	R				
B.J. Taylor	r-Sr.	Guard	UCF		
FRESHMAN OF THE	YEAR				
Nate Hinton	Fr.	Guard	Houston		
Rank Team (First Pla	ace Voi	tes) Points			
1. UCF (6)		114			
<ol> <li>Cincinnati (3)</li> </ol>		107			
<ol><li>Houston (2)</li></ol>		103			
<ol> <li>Memphis (1)</li> </ol>		85			
5. UConn		75			
5. Temple		74			
7. SMU		63			
8. Wichita State		60			
- ····································		00			
		48			
9. Tulsa 10. Tulane 11. ECU		48			
9. Tulsa 10. Tulane		48 23			
9. Tulsa 10. Tulane 11. ECU 12. S. Florida		48 23 22 18			
9. Tulsa 10. Tulane 11. ECU	YI	48 23 22 18	ORS		
9. Tulsa 10. Tulane 11. ECU 12. S. Florida	Y I	48 23 22 18	ORS		
<ul> <li>Tulsa</li> <li>Tulane</li> <li>ECU</li> <li>S. Florida</li> <li>WEEKL</li> <li>Player of the Week</li> </ul>		48 23 22 18		Gued	
9. Tulsa 10. Tulane 11. ECU 12. S. Florida WEEKL Player of the Week Nov. 12 - Shizz Alsto	on Jr.	48 23 22 18	Senior	Guard	
9. Tulsa 10. Tulane 11. ECU 12. S. Florida WEEEKL Player of the Week Nov. 12 - Shizz Alsto Nov. 12 - Markis Mo	on Jr. Duffie	48 23 22 18	Senior Senior	Forward	Wichita Stat
9. Tulsa 10. Tulane 11. ECU 12. S. Florida WEEEKL Player of the Week Nov. 12 - Markis Mo Nov. 12 - Markis Mo Nov. 19 - Aubrey Da	on Jr. Duffie awkins	48 23 22 18	Senior Senior <b>Junior</b>	Forward Guard	Wichita Stat UC
9. Tulsa 10. Tulane 11. ECU 12. S. Florida WEEEKL Player of the Week Nov. 12 - Shizz Alsto Nov. 19 - Aubrey D Nov. 26 - Jarron Cur	on Jr. Duffie awkins nberla	48 23 22 18	Senior Senior <b>Junior</b> Junior	Forward <b>Guard</b> Guard	Wichita Stat UC Cincinna
9. Tulsa 10. Tulane 11. ECU 12. S. Florida WEEEKL Player of the Week Nov. 12 - Shizz Alsto Nov. 12 - Markis Mo Nov. 12 - Jarron Cur Dec. 3 - Armoni Bro	on Jr. Duffie awkins nberla oks	48 23 22 18	Senior Senior <b>Junior</b>	Forward <b>Guard</b> Guard Guard	Wichita Stat UC Cincinna
9. Tulsa 10. Tulane 11. ECU 12. S. Florida WEEEKL Player of the Week Nov. 12 - Shizz Alsto Nov. 12 - Markis Mo Nov. 12 - Jarron Cur Dec. 3 - Armoni Bro	on Jr. Duffie awkins nberla oks	48 23 22 18	Senior Senior <b>Junior</b> Junior	Forward <b>Guard</b> Guard	Wichita Stat UC Cincinna Housto
9. Tulsa 10. Tulane 11. ECU 12. S. Florida WEEKL Player of the Week	on Jr. Duffie <b>awkins</b> nberla oks effries	48 23 22 18	Senior Senior <b>Junior</b> Junior Junior	Forward <b>Guard</b> Guard Guard	Wichita Stat UC Cincinna Housto Tuls
<ul> <li>Tulsa</li> <li>Tulsa</li> <li>Tulane</li> <li>ECU</li> <li>S. Florida</li> </ul> WEEEKL Player of the Week Nov. 12 - Shizz Alsto Nov. 12 - Markis Mo Nov. 19 - Aubrey Da Nov. 26 - Jarron Cur Dec. 3 - Armoni Bro Dec. 10 - DaQuan Je	on Jr. Duffie <b>awkins</b> nberla oks effries on Jr.	48 23 22 18	Senior Senior <b>Junior</b> Junior Junior Senior	Forward <b>Guard</b> Guard Guard Guard	Wichita Stat UC Cincinna Housto Tuls Templ
<ul> <li>Tulsa</li> <li>Tulane</li> <li>ECU</li> <li>S. Florida</li> </ul> Player of the Week Nov. 12 - Shizz Alsto Nov. 12 - Markis Mo Nov. 26 - Jarron Cur Dec. 10 - DaQuan JB Dec. 17 - Shizz Alsto Not. 21 - Shizz Alsto	on Jr. Duffie awkins nberla oks effries on Jr. inson J	48 23 22 18 <b>HONG</b> nd	Senior Senior Junior Junior Junior Senior Junior	Forward <b>Guard</b> Guard Guard Guard Guard	Templ Wichita Stat Cincinnai Housto Tuls Templ Housto Cincinnai
9. Tulsa 10. Tulane 11. ECU 12. S. Florida <b>WEEEKL</b> Player of the Week Nov. 12 - Shizz Alsto Nov. 12 - Markis Mo Nov. 12 - Aubrey D Nov. 26 - Jarron Cur Dec. 3 - Armoni Bro Dec. 10 - DaQuan Je Dec. 17 - Shizz Alsto Dec. 17 - Galen Rob	on Jr. Duffie <b>awkins</b> oberla oks effries on Jr. inson J nberla	48 23 22 18 <b>HONG</b> nd	Senior Senior Junior Junior Junior Senior Junior Junior	Forward Guard Guard Guard Guard Guard Guard	Wichita Stat UC Cincinna Housto Tuls Templ Housto
<ul> <li>Tulsa</li> <li>Tulsa</li> <li>Tulane</li> <li>ECU</li> <li>S. Florida</li> </ul> Player of the Week Nov. 12 - Shizz Alsto Nov. 12 - Markis Mo Nov. 26 - Jarron Cur Dec. 10 - DaQuan Ja Dec. 17 - Shizz Alsto Dec. 17 - Galen Rob Dec. 24 - Jarron Cur Rookie of the Week	on Jr. Duffie <b>awkins</b> oberla oks effries on Jr. inson J nberla	48 23 22 18 <b>HONG</b> nd	Senior Senior Junior Junior Junior Junior Junior Junior	Forward Guard Guard Guard Guard Guard Guard	Wichita Stat UC Cincinna Housto Tuls Templ Housto Cincinna
<ul> <li>Tulsa</li> <li>Tulane</li> <li>Tulane</li> <li>ECU</li> <li>S. Florida</li> </ul> Player of the Week Nov. 12 - Shizz Alstc Nov. 19 - Aubrey D2 Nov. 26 - Jarron Cur Dec. 10 - DaQuan Je Dec. 17 - Shizz Alstc Dec. 17 - Salen Rob Dec. 24 - Jarron Cur Rookie of the Week Nov. 12 - Jayden Ga	on Jr. Duffie awkins nberla oks effries on Jr. inson J nberla rdner	48 23 22 18 <b>HONG</b> nd	Senior Senior Junior Junior Senior Junior Junior Junior Freshman	Forward Guard Guard Guard Guard Guard Guard Guard	Wichita Stat UC Cincinna Housto Tuls Templ Housto Cincinna
<ul> <li>Tulsa</li> <li>Tulane</li> <li>Tulane</li> <li>ECU</li> <li>S. Florida</li> </ul> Player of the Week Nov. 12 - Shizz Alsto Nov. 12 - Markis Mo Nov. 19 - Aubrey D Nov. 26 - Jarron Cur Dec. 17 - Shizz Alsto Dec. 17 - Shizz Alsto Dec. 17 - Galen Rob Dec. 24 - Jarron Cur Rookie of the Week Nov. 12 - Jayden Ga Nov. 12 - Jayden Ga Nov. 12 - Jayden Ga Nov. 12 - Jayden Faranov	on Jr. Duffie awkins nberla oks effries on Jr. inson J nberla rdner	48 23 22 18 <b>HONG</b> nd	Senior Senior Junior Junior Junior Junior Junior Junior Freshman Freshman	Forward Guard Guard Guard Guard Guard Guard Guard Forward Guard	Wichita Stat UC Cincinna Housto Tuls Templ Housto Cincinna EC Memphi
9. Tulsa 10. Tulane 11. ECU 12. S. Florida <b>WEEEKL</b> Player of the Week Nov. 12 - Shizz Alsto Nov. 12 - Markis MG Nov. 12 - Markis MG Nov. 12 - Aubrey Da Nov. 26 - Jarron Cur Dec. 3 - Armoni Bro Dec. 3 - Armoni Bro Dec. 17 - Shizz Alsto Dec. 17 - Shizz Alsto Dec. 17 - Galen Rob Dec. 24 - Jarron Cur Rookie of the Week Nov. 12 - Jayden Ga Nov. 19 - Cyler Harri Nov. 26 - Cedrick Al	on Jr. Duffie <b>awkins</b> nberla oks effries on Jr. inson J nberla rdner is ley Jr.	48 23 22 18 <b>HONG</b> nd	Senior Senior Junior Junior Junior Junior Junior Junior Freshman Freshman Freshman	Forward Guard Guard Guard Guard Guard Guard Forward Guard Forward	Wichita Stat UC Cincinna Housto Tuls Templ Housto Cincinna ECI Memphi Housto
<ul> <li>Tulsa</li> <li>Tulsa</li> <li>Tulane</li> <li>ECU</li> <li>S. Florida</li> <li>EEEKL</li> <li>Player of the Week</li> <li>Nov. 12 - Shizz Alsto</li> <li>Nov. 12 - Markis MG</li> <li>Nov. 26 - Jarron Cur</li> <li>Dec. 17 - Shizz Alsto</li> <li>Dec. 17 - Shizz Alsto</li> <li>Dec. 17 - Galen Rob</li> <li>Dec. 24 - Jarron Cur</li> <li>Rookie of the Week</li> <li>Nov. 12 - Jayden Ga</li> <li>Nov. 26 - Cedrick Al</li> <li>Dec. 3 - Jayden Gar</li> </ul>	on Jr. Duffie <b>awkins</b> nberla oks effries on Jr. inson J nberla rdner is ley Jr. dner	48 23 22 18 <b>HONG</b> nd	Senior Senior Junior Junior Junior Junior Junior Junior Freshman Freshman Freshman Freshman	Forward Guard Guard Guard Guard Guard Guard Forward Forward Forward Forward	Wichita Stat UC Cincinna Housto Tuls Templ Housto Cincinna ECI Memphi Housto ECI
<ul> <li>Tulsa</li> <li>Tulsa</li> <li>Tulane</li> <li>ECU</li> <li>S. Florida</li> <li>ECU</li> <li>ECU</li> <li>S. Florida</li> <li>ECU</li> <li>ECU</li> <li>Player of the Week</li> <li>Nov. 12 - Shizz Alstc</li> <li>Nov. 12 - Markis Mc</li> <li>Nov. 19 - Aubrey D2</li> <li>Nov. 26 - Jarron Cur</li> <li>Dec. 17 - Galen Rob</li> <li>Dec. 17 - Shizz Alstc</li> <li>Dec. 17 - Galen Rob</li> <li>Dec. 24 - Jarron Cur</li> <li>Rookie of the Week</li> <li>Nov. 12 - Jayden Gar</li> <li>Nov. 12 - Jayden Gar</li> <li>Dec. 3 - Jayden Gard</li> <li>Dec. 10 - Tyler Harri</li> <li>Dec. 10 - Tyler Harri</li> </ul>	on Jr. Duffie <b>awkins</b> oks effries on Jr. inson J mberla rdner is ley Jr. dner is	48 23 22 18 <b>HONG</b> nd	Senior Senior Junior Junior Senior Junior Junior Junior Junior Freshman Freshman Freshman Freshman Freshman	Forward Guard Guard Guard Guard Guard Guard Forward Forward Forward Guard	Wichita Stat UC Cincinna Housto Tuls Templ Housto Cincinna EC Memphi Housto EC Memphi
<ul> <li>Tulsa</li> <li>Tulsa</li> <li>Tulane</li> <li>ECU</li> <li>S. Florida</li> <li>ECU</li> <li>ECU</li> <li>S. Florida</li> <li>ECU</li> <li>ECU</li> <li>ECU</li> <li>Player of the Week</li> <li>Nov. 12 - Shizz Alstc</li> <li>Nov. 19 - Aubrey D</li> <li>Nov. 26 - Jarron Cur</li> <li>Dec. 17 - Shizz Alstc</li> <li>Dec. 17 - Galen Rob</li> <li>Dec. 24 - Jarron Cur</li> <li>Rookie of the Week</li> <li>Nov. 19 - Tyler Harri</li> <li>Nov. 26 - Cedrick Al</li> <li>Dec. 10 - Jyler Harri</li> <li>Dec. 10 - Jyler Harri</li></ul>	on Jr. Duffie <b>awkins</b> mberla oks effries on Jr. inson J nberla is ley Jr. dner is ley Jr. dner	48 23 22 18 <b>HONG</b> nd	Senior Senior Junior Junior Junior Junior Junior Junior Freshman Freshman Freshman Freshman Freshman Freshman	Forward Guard Guard Guard Guard Guard Guard Forward Forward Forward Guard Forward Forward Forward	Wichita Stat UC Cincinna Housto Tulls Templ Housto Cincinna EC Memphi Housto EC Memphi South Florid
<ul> <li>Tulsa</li> <li>Tulsa</li> <li>Tulane</li> <li>ECU</li> <li>S. Florida</li> <li>ECU</li> <li>ECU</li> <li>S. Florida</li> <li>ECU</li> <li>ECU</li> <li>Player of the Week</li> <li>Nov. 12 - Shizz Alstc</li> <li>Nov. 12 - Markis Mc</li> <li>Nov. 19 - Aubrey D2</li> <li>Nov. 26 - Jarron Cur</li> <li>Dec. 17 - Galen Rob</li> <li>Dec. 17 - Shizz Alstc</li> <li>Dec. 17 - Galen Rob</li> <li>Dec. 24 - Jarron Cur</li> <li>Rookie of the Week</li> <li>Nov. 12 - Jayden Gar</li> <li>Nov. 12 - Jayden Gar</li> <li>Dec. 3 - Jayden Gard</li> <li>Dec. 10 - Tyler Harri</li> <li>Dec. 10 - Tyler Harri</li> </ul>	on Jr. Duffie <b>awkins</b> mberla oks effries on Jr. inson J nberla is ley Jr. dner is ley Jr. dner	48 23 22 18 <b>HONG</b> nd	Senior Senior Junior Junior Senior Junior Junior Junior Junior Freshman Freshman Freshman Freshman Freshman	Forward Guard Guard Guard Guard Guard Guard Forward Forward Forward Guard	Wichita Stat UC Cincinna Housto Tuls Templ Housto
<ul> <li>Tulsa</li> <li>Tulsa</li> <li>Tulane</li> <li>ECU</li> <li>S. Florida</li> <li>ECU</li> <li>ECU</li> <li>S. Florida</li> <li>ECU</li> <li>ECU</li> <li>Player of the Week</li> <li>Nov. 12 - Shizz Alstc</li> <li>Nov. 12 - Markis Mc</li> <li>Nov. 26 - Jarron Cur</li> <li>Dec. 10 - DaQuan Je</li> <li>Dec. 17 - Shizz Alstc</li> <li>Dec. 17 - Shizz Alstc</li> <li>Dec. 17 - Galen Rob</li> <li>Dec. 24 - Jarron Cur</li> <li>Rookie of the Week</li> <li>Nov. 12 - Jayden Ga</li> <li>Nov. 12 - Jayden Gar</li> <li>Dec. 10 - Tyler Harri</li> <li>Dec. 17 - Alexis Yetr</li> <li>UCF on the Honor R</li> </ul>	on Jr. Duffie awkins mberlai oks effries on Jr. inson J mberlai rdner is ley Jr. dner is a a	48 23 22 18 <b>HONG</b> nd	Senior Senior Junior Junior Junior Junior Junior Junior Junior Freshman Freshman Freshman Freshman Freshman Freshman Freshman	Forward Guard Guard Guard Guard Guard Guard Forward Forward Forward Guard Forward Forward Forward Forward	Wichita Stat UC Cincinna Housto Tulis Templ Housto Cincinna EC Memph Housto EC Memph South Florid South Florid
<ul> <li>Tulsa</li> <li>Tulsa</li> <li>Tulane</li> <li>ECU</li> <li>S. Florida</li> <li>ECU</li> <li>ECU</li> <li>S. Florida</li> <li>ECU</li> <li>E</li></ul>	on Jr. Duffie awkins mberlai oks effries on Jr. inson J mberlai rdner is ley Jr. dner is a a	48 23 22 18 <b>HONG</b> nd	Senior Senior Junior Junior Junior Junior Junior Junior Freshman Freshman Freshman Freshman Freshman Freshman	Forward Guard Guard Guard Guard Guard Guard Forward Forward Forward Guard Forward Forward Forward	Wichita Stat UC Cincinna Housto Tulis Templ Housto Cincinna EC Memphi Housto EC Memphi South Florid South Florid
<ul> <li>Tulsa</li> <li>Tulsa</li> <li>Tulane</li> <li>ECU</li> <li>S. Florida</li> <li>ECU</li> <li>ECU</li> <li>S. Florida</li> <li>ECU</li> <li>ECU</li> <li>Player of the Week</li> <li>Nov. 12 - Shizz Alstc</li> <li>Nov. 12 - Markis Mc</li> <li>Nov. 26 - Jarron Cur</li> <li>Dec. 10 - DaQuan Je</li> <li>Dec. 17 - Shizz Alstc</li> <li>Dec. 17 - Shizz Alstc</li> <li>Dec. 17 - Galen Rob</li> <li>Dec. 24 - Jarron Cur</li> <li>Rookie of the Week</li> <li>Nov. 12 - Jayden Ga</li> <li>Nov. 12 - Jayden Gar</li> <li>Dec. 10 - Tyler Harri</li> <li>Dec. 17 - Alexis Yetr</li> <li>UCF on the Honor R</li> </ul>	on Jr. Duffie awkins mberlai oks effries on Jr. inson J mberlai rdner is ley Jr. dner is a a	48 23 22 18 <b>HONG</b> nd	Senior Senior Junior Junior Junior Junior Junior Junior Junior Freshman Freshman Freshman Freshman Freshman Freshman Freshman	Forward Guard Guard Guard Guard Guard Guard Forward Forward Forward Guard Forward Forward Forward Forward	Wichita Stat UC Cincinna Housto Tulls Templ Housto Cincinna EC Memphi Housto EC Memphi South Florid



## TRENDS

Win the tip
Lose the tip0-0
Home games
Away games0-1
Neutral site games
vs. Top 25 teams0-0
Lead at Halftime
Trail at Halftime         1-0           Tied at Halftime         0-0
In Overtime
Lead with 10:00 remaining
Trail with 10:00 remaining0-0
Tied with 10:00 remaining0-0
Lead with 5:00 remaining 10-1
Trail with 5:00 remaining1-1
Tied with 5:00 remaining0-0
Lead with 2:00 remaining
Trail with 2:00 remaining0-1
Tied with 2:00 remaining0-1 Score Fewer than 50 Points0-0
Score 50-59 Points
Score 60-69 Points
Score 70-79 Points
Score 80-89 Points1-0
Score 90+ Points
Opponent Scores Fewer than 50 Points 1-0
Opponent Scores 50-59 Points
Opponent Scores 60-69 Points
Opponent Scores 70-79 Points
Opponent Scores 90+ Points
Shoot Under 30 Percent
Shoot 30-39 Percent0-0
Shoot 40-49 Percent
Shoot 50+ Percent
Opponent Shoots Under 30 Percent1-0
Opponent Shoots 30-39 Percent7-1
Opponent Shoots 40-49 Percent2-1 Opponent Shoots 50+ Percent1-0
Outrebound Opponent
Outrebound opponent
Rebounds equal
Commit fewer turnovers
Commit more turnovers5-1
Turnovers equal0-0
Outscore opponents bench 4-0
Games Decided by 1-5 Points1-2
Games Decided by 6-10 Points
Games Decided by 11-19 Points
Wearing white
Wearing black
November
December4-1
January1-0
February0-0
March
Monday0-0 Tuesday
Wednesday         1-0
Thursday
Friday
Saturday
Sunday2-2

## THE LAST TIME

Category Scored 100 Scored 110 Scored 120 Scored under 40 Scored under 50 Won by 30 Won by 40 Won by 50 Made 40 FG Attempted 80 FG Made 12 3-pt FG Made 15 3-pt FG Attempted 30 3-pt FG Made 30 FT Made 35 FT Attempted 40 FT Attempted 50 FT Had 50 rebounds Had 60 rebounds Had 25 assists Had 30 assists Had 15 steals Had 20 steals Had 10 blocks Had 14 blocks Didn't hit a 3-pt FG Won an OT game Lost an OT game Multiple OT game

Category Scored 30 pts

Scored 35 pts

Scored 40 pts

Made 20 FG

Made 10 FT

Made 15 FT

Attempted 15 FT

Attempted 17 FT

Had 15 rebounds

Had 20 rebounds

Had 10 assists

Had 12 assists

Had 6 blocks

Had 8 blocks

Had 7 steals

Attempted 20 FG

Attempted 30 FG

## UCF 101 vs. Bethune (12/22/15) 115 vs. West Florida (11/12/10) 130 vs. Florida Tech (1/23/80) 38 vs. #11 Cincinnati (1/16/18) 40 at #6 Cincinnati (2/6/18) 30 vs. Memphis (3/10/17) 40 vs. Jacksonville (12/17/13) 54 vs. West Florida (11/12/10) 40 at Marshall (2/27/10) 88 at Marshall (2/27/10) 12 vs. Georgia Southern (12/11/18) 15 vs. East Carolina (2/20/08) 32 at Houston (2/1/17) 30 at Tulane (12/28/16) 36 vs. Bethune (12/22/15) 45 vs. Rider (11/6/18) 56 vs. FAU (12/15/93) 51 vs. NKU (11/24/18) 69 vs. West Florida (12/17/93) 27 vs. Florida A&M (1/5/13) 30 vs. Campbell (2/28/04) 15 vs. Marshall (2/20/13) 22 vs. Navy (12/6/03) 10 vs. Rider (11/6/18) 14 vs. Temple (3/12/14) 0-14 at #6 Cincinnati (2/6/18) 80-73 vs. Miami Ohio (12/18/16) 64-62 at Missouri (12/2/18) 103-100 vs. Tulane (1/14/15)

## Opponent 100 vs. Tulane (1/14/15) 127 vs. Southern (2/24/93) 127 vs. Southern (2/24/93) 37 vs. SMU (2/17/18) 45 vs. Grambling (12/8/18) 37 at #6 Cincinnati (2/6/18) 42 at Coll. of Charles. (2/1/96) 50 at North Carolina (12/2/89) 41 at Florida State (12/6/14) 80 vs. Tulane (1/14/15) 13 vs. Temple (1/2/19) 16 vs. Tulane (1/14/15) 31 vs. NKU (11/24/18) 43 at Marshall (2/27/10) 43 at Marshall (2/27/10) 67 at Marshall (2/27/10) 67 at Marshall (2/27/10) 50 vs. Memphis (2/22/15) 61 at Georgia (12/19/95) 28 vs. Louisville (12/31/13) 43 at Dayton (12/3/88) 15 at UMass (12/3/16) 22 at Centenary (1/11/93) 15 vs. St. John's (11/26/17) 15 vs. St. John's (11/26/17) 0-23 vs. UAB (1/9/13) 64-62 at Missouri (12/2/18) 80-73 vs. Miami Oh (12/18/16) 100-103 vs. Tulane (1/14/15)

## **UCF** Player

35, BJ Taylor vs. Georgia Southern (12/11/18) 35, BJ Taylor vs. Georgia Southern (12/11/18) 45, Jermaine Taylor vs. Rice (2/25/09) Two players score 20 pts vs. #11 Wichita State (3/1/18) A.J. Davis (31), B.J. Taylor (23) Five players score 10 pts vs. Temple (1/2/19) BJ Taylor (24), Tacko Fall (16), Collin Smith (12) Terrell Allen (11), Aubrey Dawkins (10) Three reserves score 10 pts vs. South Carolina State (12/21/17) Dayon Griffin (11), Chad Brown (10), Chance McSpadden (10) 23, Bo Clark vs. Florida Tech (1/17/79) 21, B.J. Taylor vs. #11 Wichita State (3/1/18) 31, Jermaine Taylor vs. ECU (3/7/09) 5, Aubrey Dawkins vs. Illinois State (12/21/18) Made 5 3-point FG 6, BJ Taylor vs. Georgia Southern (12/11/18) Made 6 3-point FG Made 7 3-point FG 11, Matt Williams vs. USF (1/17/17) Made 10 3-point FG 11, Matt Williams vs. USF (1/17/17) Attempted 15 3-pt FG 21, Matt Williams vs. USF (1/17/17) Attempted 20 3-pt FG 21, Matt Williams vs. USF (1/17/17) 10, Aubrey Dawkins vs. Alabama (11/29/18) 15, Bennie Shaw vs. Medgar Evers (12/18/75) 15, Tacko Fall vs. NKU (11/24/18) 17, Isaiah Sykes at Rutgers (1/15/14) 15, A.J. Davis vs. Mercer (11/10/17) 20, Paul Reed at Marist (12/22/01) 10, B.J. Taylor vs. Mississippi State (11/17/16) 13, Brandon Goodwin at Tulane (2/19/15) 6, Tacko Fall at Missouri (12/2/18) 8, Tom Herzog vs. Bethune-Cookman (12/11/10) 9, Isaiah Sykes vs. Georgia Southwestern (2/26/13) Had a triple-double Isaiah Sykes vs. East Carolina - 20 pts/16 reb/11 ast (2/9/13)



## **RECORDS WATCH**

## **Career Field Goal Percentage**

(min. 200 attempts)				
1.	Tacko Fall (2015-present)	.745 (406-545)		
2.	Willie Edison (1980-82)	.617 (246-399)		
3.	Tyrone Sparrow (1975-77)	.598 (158-264)		
4.	Jerry Prather (1974-78)	.584 (757-1,297)		
5.	Staphon Blair (2012-16)	.583 (215-369)		
6.	Dean Rossin (1979-81)	.575 (202-351)		
7.	Justin McBride (2013-16)	.565 (170-301)		
8.	Gerald Jones (1978-80)	.563 (365-648)		
9.	Ken Leeks (1988-92)	.559 (673-1,204)		
10.	Isaac McKinnon (1979-83)	.540 (230-426)		

### **Career Rebound Average**

1.	Ed Fluitt (1971-73)	12.0
2.	Ed Smith (1972-74)	9.9
3.	Ruben Cotton (1979-81)	9.6
4.	Ken Leeks (1988-92)	8.8
5.	Jerry Prather (1974-78)	8.2
6.	Keith Clanton (2009-13)	7.8
7.	Lee Riley (1974-77)	7.7
	Tacko Fall (2015-present)	7.7
9.	Dan Faison (1983-85)	7.5
	Don Mathis (1970-72)	7.5

### **Career Blocks**

1.	Tacko Fall (2015-present)	238
2.	Keith Clanton (2009-13)	227
3.	Ken Leeks (1988-92)	141
4.	Paul Reed (2001-02)	127
5.	Issac McKinnon (1979-83)	106
6.	Staphon Blair (2012-16)	99
7.	John Friday (1984-85, 86-87)	94
8.	Josh Bodden (2000-04)	88
9.	Anthony Williams (2004-06)	86
10.	Jeff Dorschner (1980-82)	83
	Chad Brown (2015-present)	80

### **Career Rebounds**

1.	Keith Clanton (2009-13)	1,000
2.	Ken Leeks (1988-92)	942
3.	Jerry Prather (1974-78)	849
4.	Isaiah Sykes (2010-14)	764
5.	Tacko Fall (2015-present)	730
6.	Willy Belotte (1972-76)	698
7.	Paul Reed (1999-02)	685
8.	A.J. Davis (2015-18)	633
9.	Dan Faison (1982-85)	626
10.	Mario Lovett (1996-01)	608

### **Career Free Throws**

1.	Bo Clark (1975-77, 78-80)	456
2.	Ken Leeks (1988-92)	413
3.	Mike Clark (1969-73)	410
4.	Keith Clanton (2009-13)	399
5.	Marcus Jordan (2009-12)	350
	B.J. Taylor (2014-present)	350
7.	Isaiah Sykes (2010-14)	335
8.	A.J. Davis (2015-18)	319
9.	Jermaine Taylor (2005-09)	308
10.	Paul Reed (1999-02)	279

### **Career Points**

1.	Bo Clark (1975-77, 78-80)	2,866
2.	Mike Clark (1969-73)	2,085
3.	Jermaine Taylor (2005-09)	1,979
4.	Jerry Prather (1974-78)	1,778
5.	Ken Leeks (1988-92)	1,763
6.	Keith Clanton (2009-13)	1,718
7.	Isaiah Sykes (2010-14)	1,545
8.	Darryl Davis (1991-95)	1,540
9.	D'Quarius Stewart (1996-00)	1,387
10.	Josh Peppers (2003-07)	1,376
	BJ Taylor (2014-present)	1,326

### Single-Season Field Goal Percentage

	(min. 100 attempts)			
1.	Tacko Fall (2017-18)	.767 (79-103)		
2.	Tacko Fall (2015-16)	.750 (96-128)		
3.	Tacko Fall (2016-17)	.715 (168-235)		
4.	Davin Granberry (1997-98)	.672 (88-131)		
5.	Willie Edison (1981-82)	.668 (195-292)		
6.	Larry Gowins (1982-83)	.618 (94-154)		
7.	Staphon Blair (2014-15)	.609 (95-156)		
8.	Tyrone Sparrow (1976-77)	.603 (135-224)		
9.	Gerald Jones (1979-80)	.597 (225-337)		
10.	Justin McBride (2015-16)	.595 (72-121)		

### Single-Season Free Throws

10.	Willie Edison (1981-82)	124
	Cleveland Jackson (1978-79)	126
8.	B.J. Taylor (2016-17)	126
7.	Bo Clark (1979-80)	129
6.	Ray Abellard (2002-03)	130
5.	Mike Clark (1971-72)	134
4.	Jermaine Taylor (2008-09)	138
3.	Bo Clark (1976-77)	144
2.	Mike Clark (1970-71)	158
1.	Marcus Jordan (2010-11)	165

### **Single-Season Free Throw Attempts**

JIIIE	sie-season free fillow Attempts	
1.	Mike Clark (1970-71)	225
2.	Marcus Jordan (2010-11)	213
3.	Isaiah Sykes (2013-14)	198
4.	Isaiah Sykes (2012-13)	188
5.	Ken Leeks (1991-92)	186
6.	Mike Clark (1971-72)	185
7.	Keith Clanton (2012-13)	177
8.	Keith Clanton (2010-11)	176
9.	B.J. Taylor (2016-17)	175
10.	Bo Clark (1976-77)	172

### Sir le-Sesson Rehounds

Sing	gie-Season Rebounds	
1.	Ed Fluitt (1971-72)	364
2.	Tacko Fall (2016-17)	343
3.	Ruben Cotton (1979-80)	320
4.	Dean Rossin (1980-81)	299
5.	Ken Leeks (1990-91)	268
6.	Keith Clanton (2011-12)	266
7.	Keith Clanton (2012-13)	263
8.	Wil Nix (1978-79)	258
9.	Keith Clanton (2010-11)	254
10.	Lee Riley (1976-77)	251

Sin	gle-Season Rebound Average	
1.	Ed Fluitt (1971-72)	14.0
2.	Ruben Cotton (1979-80)	11.0
3.	Dean Rossin (1980-81)	10.7
4.	Ken Leeks (1990-91)	9.9
	Wil Nix (1978-79)	9.9
6.	Tacko Fall (2016-17)	9.5
7.	Ed Smith (1973-74)	9.3
_		
8.	Ken Leeks (1989-90)	9.0
<u>8.</u> 9.	Ken Leeks (1989-90) Paul Reed (2001-02)	9.0
	· · · · ·	

### Single-Season Blocks

· · · · · ·	Bie beuberi Bietito	
1.	Tacko Fall (2016-17)	94
2.	John Friday (1986-87)	74
3.	Tacko Fall (2015-16)	70
4.	Keith Clanton (2012-13)	63
5.	Keith Clanton (2010-11)	60
6.	Keith Clanton (2011-12)	59
	Tom Herzog (2010-11)	59
	Isaac McKinnon (1983-84)	59
9.	Paul Reed (2000-01)	56
10.	Anthony Williams (2004-05)	53

## Single-Game Field Goal Percentage

(m	in. 10 attempts)				
1.	Tacko Fall	1.000 (10-10)			
		vs. Villanova (11/20/16)			
	Eddie Rhodes	1.000 (10-10)			
		vs. Florida International (12/4/80)			
	Jerry Prather	1.000 (10-10)			
		vs. Dickinson (1/10/76)			
4.	Keith Clanton	.933 (14-15)			
		vs. Bethune-Cookman (12/12/12)			
5.	Tacko Fall	.917 (11-12)			
		vs. Miami-Ohio (12/18/16)			
6.	Tacko Fall	.917 (11-12)			
		at Stetson (12/2/15)			
7.	Tacko Fall	.909 (10-11)			
		vs. Bethune-Cookman (12/21/16)			
	Pat Crocklin	.909 (10-11)			
		vs. Mercer (2/22/86)			
9.	A.J. Davis	.900 (9-10)			
		at Memphis (2/11/18)			
	Keith Clanton	.900 (9-10)			
		vs. Alabama State (11/13/12)			
	Josh Peppers	.900 (9-10)			
		at East Carolina (2/7/07)			
	Anthony Williams	.900 (9-10)			
		vs. Campbell (12/16/04)			
	Ken Leeks	.900 (9-10)			
		vs. UW-Milwaukee (12/15/90)			

### Single-Game Free Throws

1.	Bennie Shaw vs. Medger Evers (12/18/75)	15
2.	Jermaine Taylor vs. Sam Houston St. (1/3/09)	14
	Stacey Castle vs. Georgia State (1/20/96)	14
	Victor Saxton vs. Mercer (2/15/93)	14
	Mike Clark vs. Greensboro (12/19/70)	14
6.	B.J. Taylor at Memphis (1/17/15)	13
	Lavell Payne at Houston (1/24/07)	13
	Brad Traina vs. Stetson (2/14/98)	13
	Fred Crawford vs. FIU (2/12/88)	13
10.	A.J. Davis at USF (1/20/16)	12
	Isaiah Sykes at Rutgers (1/15/14)	12
	Jermaine Taylor vs. Rice (2/25/09)	12
	Ray Abellard vs. Chicago State (12/18/02)	12
	Ochiel Swaby vs. Samford (2/5/94)	12
	Ken Leeks vs. Florida A&M (1/11/90)	12
	Bennie Shaw vs. Rio Grande (12/16/75)	12

### Single-Game Blocks

	-	
1.	Tom Herzog vs. Bethune-Cookman (12/11/10)	8
	Keith Clanton vs. SE Louisiana (12/4/10)	8
	Tony Davis at USF (12/1/07)	8
4.	Staphon Blair vs. USC Upstate (11/23/14)	7
	Keith Clanton vs. Southern Miss (2/6/13)	7
	John Friday vs. Delaware State (1/10/87)	7
	John Friday vs. Western Illinois (1/5/87)	7
8.	Tacko Fall at Missouri (12/2/18)	6
_	Tacko Fall vs. TCU (3/28/17)	6
	Tacko Fall vs. Florida Atlantic (12/12/15)	6
	Keith Clanton vs. Saint Thomas (11/12/11)	6
	Anthony Williams vs. South Dakota St. (2/21/05)	6
	Paul Reed vs. Stetson (1/2/02)	6
	Dean Rossin vs. Florida Southern (2/9/80)	6

## NATIONAL POLLS

## **Associated Press Poll**

Rk	Team	Record	Points
1	Duke (35)	11-1	1,530
2	Michigan (9)	13-0	1,478
3	Tennessee (12)	11-1	1,469
4	Virginia (4)	11-0	1,428
5	Kansas (4)	11-1	1,378
6	Nevada	13-0	1,317
7	Gonzaga	12-2	1,200
8	Michigan State	11-2	1,146
9	Florida State	11-1	1,063
10	Virginia Tech	11-1	934
11	Texas Tech	11-1	893
12	Auburn	11-2	820
13	Kentucky	10-2	799
14	Ohio State	12-1	769
15	North Carolina	9-3	744
16	Marquette	11-2	595
17	Mississippi State	12-1	572
18	North Carolina State	12-1	424
19	Houston	13-0	368
20	Buffalo	12-1	353
21	Indiana	11-2	330
22	Wisconsin	10-3	250
23	Oklahoma	11-1	244
24	Nebraska	11-2	204
25	Iowa	11-2	182

*Others receiving votes:* Arizona St 116, Kansas St 61, Villanova 43, Seton Hall 24, TCU 20, **Cincinnati 14**, Iowa St. 10, Florida 6, Purdue 6, Toledo 5, Louisville 3, St. John's 1, North Texas 1.

Rk	Team	Rec.	Pts	1st	Pr	Ch	Hi/Lo
1	Duke	11-1	759	10	2	+1	1/3
2	Virginia	11-0	757	11	1	-1	1/5
3	Tennessee	11-1	734	7	3	-	3/7
4	Michigan	13-0	729	4	4	-	4/18
5	Nevada	13-0	655	0	6	+1	5/9
6	Kansas	11-1	643	0	5	-1	1/6
7	Michigan State	11-2	593	0	7	-	7/11
8	Gonzaga	12-2	577	0	8	-	1/9
9	Florida State	11-1	518	0	9	-	9/15
10	Virginia Tech	11-1	490	0	10	-	10/17
11	Texas Tech	11-1	442	0	13	+2	11/NR
12	Ohio State	12-1	413	0	11	-1	11/23
13	Auburn	11-2	403	0	11	-2	7/13
14	Kentucky	10-2	391	0	15	+1	2/18
15	North Carolina	9-3	374	0	14	-1	6/15
16	Mississippi State	12-1	299	0	17	+1	15/25
17	Houston	13-0	233	0	19	+2	17/NR
18	Marquette	11-2	211	0	20	+2	18/NR
19	North Carolina St	12-1	179	0	24	+5	19/NR
20	lowa	11-2	134	0	21	+1	15/22
20	Buffalo	12-1	134	0	22	+2	15/NR
22	Indiana	11-2	128	0	25	+3	22/NR
23	Nebraska	11-2	117	0	23	-	22/NR
23	Wisconsin	10-3	117	0	16	-7	16/NR
25	Oklahoma	11-1	96	0	NR	+1	25/NR

USA Today Coaches Poll

Others receiving votes: Arizona State 71; Villanova 37; Cincinnati 34; Texas Christian 27; Kansas State 26; Iowa State 23; Seton Hall 18; Florida 12; Central Florida 9; Purdue 7; Furman 5; North Texas 3; St. John's 1; Toledo 1.

## WEEK-BY-WEEK

I	Week	AP	Coaches	NET
l	Preseason	RV (15)	RV (5)	
l	Week 2		RV (5)	
l	Week 3		RV (2)	
l	Week 4	RV (3)	RV (9)	49
l	Week 5		RV (5)	71
l	Week 6		RV (7)	61
l	Week 7		RV (7)	56
l	Week 8		RV (8)	46
l	Week 9		RV (9)	34
l	Week 10			
l	Week 11			
l	Week 12			
l	Week 13			
l	Week 14			
l	Week 15			
l	Week 16			
l	Week 17			
l	Week 18			

## MISCELLANEOUS STATS

			Point	ts in Pa	int	Pts C	off TOs		2nd	Chance	e Pts	Fast	Break	Pts
Date	Орр.	W/L	UCF	Орр	Diff	UCF	Орр	Diff	UCF	Орр	Diff	UCF	Орр	Diff
N6	Rider	W	42	30	+12	21	12	+9	9	22	-13	17	6	+11
N11	FAU	L	40	24	+16	17	13	+4	15	12	+3	11	12	-1
N15	vs. Fullerton	W	34	28	+6	15	11	+4	19	8	+11	8	13	-5
N16	vs. Saint Joe's	W	38	18	+20	19	11	+8	14	6	+8	14	12	+2
N18	vs. WKU	W	30	24	+6	23	12	+11	11	10	+1	11	14	-3
N24	NKU	W	30	18	+12	2	3	-1	14	5	+9	8	1	+7
N29	Alabama	W	28	34	-6	8	8		7	18	-11	13	6	+7
D2	at Missouri	L	18	20	-2	9	22	-13	7	16	-9	4	0	+4
D8	Grambling	W	20	24	-4	10	11	-1	13	14	-1	11	4	+7
D11	Ga. Southern	W	32	48	-16	8	18	-10	13	7	+6	7	20	-13
D16	Stetson	W	36	28	+8	15	8	+7	15	12	+3	26	10	+16
D21	Illinois State	W	38	18	+20	22	8	+14	14	7	+7	9	14	-5
J2	Temple	W	44	16	+28	19	9	+10	12	13	-1	14	15	-1
J5	at UConn													
J13	ECU													
J16	at Wichita State													
J19	Tulsa													
J23	at Tulane													
J27	at Memphis													
J31	UConn													
F7	Houston													
F10	at SMU													
F13	S. Florida													
F16	Memphis													
F21	at Cincinnati													
F24	SMU													
F27	at S. Florida													
M2	at Houston		-		-	-		-	-		-	-		
M7	Cincinnati													
M9	at Temple													

## **DUNK COUNTER**

Player	Dunks	
Terrell Allen		
Frank Bertz	2	
Chad Brown	12	
Aubrey Dawkins	5	
Ceasar DeJesus		
Myles Douglas		
Tacko Fall	38	
Dre Fuller Jr.		
Dayon Griffin	1	
Chance McSpadden		
Collin Smith	2	
BJ Taylor		



# JOHNNY DAWKINS ------



Johnny Dawkins was named UCF's seventh head men's basketball coach on Mar. 23, 2016 and has had immediate success in his first two seasons with the Knights.

Dawkins took over a 12-18 squad that hadn't finished above .500 since 2012-13 and led the Knights to a 24-12 record in his first season at the helm, the sixth best turnaround in the nation. With just seven scholarship players due to transfers and injuries, the Knights earned the fourth seed – their highest ever – in the American Athletic Conference Tournament, eventually falling to league champion

SMU in the semifinals.

A season full of firsts, UCF hosted its first NIT game in 2016-17, defeating Colorado for the program's first ever win in an NIT or NCAA Tournament game. The Knights went on to defeat top seeded Illinois State on the road, before coming home to the first ever sell-out crowd at CFE Arena and winning 68-58 over Illinois to earn a spot in the NIT Final Four.

Under Dawkins' leadership, UCF led all of NCAA Division I in defensive field goal percentage in 2016-17, holding opponents to just 36.5 percent from the floor. The Knights were also sixth in the nation, allowing only 61.2 points per game, and gave up 45 or less points in four games over the course of the year.

Dawkins was named a finalist for both the Jim Phelan and Ben Jobe National Coach of the Year awards his first season at UCF, but he also guided a number of his players to accomplishments along the way.

## 2016-17 Individual Honors

- Tacko Fall was named The American Defensive Player of the Year, Lefty
- Driesell Defensive All-America, and finalist for Kareem Abdul-Jabbar Award • B.J. Taylor earned Second Team All-Conference honors from The American
- after leading UCF with 17.4 points per game

• Matt Williams set new UCF records for three-pointers in a career, in a season and in a game, before signing a professional contract with the Miami Heat

In year two at the helm, Dawkins had to deal with significant injuries to his three best players. His son, Aubrey Dawkins, missed the entire season with a shoulder injury, B.J. Taylor missed the first half of the season, and Tacko Fall missed the second half of the year. Taylor and Fall only played one game together.

Through the injuries, Dawkins led the Knights to a 19-13 record, second only to his first season record in the last five years of UCF Basketball.

The team also had a number of firsts in year two under Dawkins.

## Firsts in 2017-18

- First win over UConn at home and first since joining The American
- First win over SMU since joining The American
- First win over Memphis on the road
- First win over a ranked opponent in a true road game, defeating No. 24 Alabama

And the defense was as good as ever in Dawkins' second year coaching the Black and Gold.

### Defensive Accomplishments in 2017-18

- Held three opponents under 40 points
- o Before the season, UCF had only held two opponents to less than 40 points in 33-year Division I history
- Set new school record, holding SMU to 37 points
- Ranked third in the nation, holding opponents to 61.7 points per game
  Ranked 10th in the nation, holding opponents to 40.1 percent from the field

COACHING EXPERIENCE

2016-present	UCF	Head Coach
2008-16	Stanford	Head Coach
2000-08	Duke	Associate Head Coach
2006-08	USA Basketball	Player Personnel
1998-99	Duke	Assistant Coach

head coach | third season

## NBA EXPERIENCE

1994-95	Detroit Pistons
1989-94	Philadelphia 76ers
1986-89	San Antonio Spurs
1986	Drafted, Spurs - 10th Overall

In two years, Johnny Dawkins has led UCF to new heights on the basketball court, but he has done an even better job with his players in the classroom. With Dawkins at the helm, the Knights men's basketball program recorded an average semester team GPA over 3.0 for the first time in recorded history. They then did it again, setting a new program record with an average semester GPA of 3.03 this spring.

## **STANFORD STINT**

Stanford put together four 20-win seasons in Dawkins' tenure as head coach. He is only the second coach in Stanford history with at least four 20-win seasons. Stanford's success on the court came against some of the toughest schedules in the nation. During the 2015-16 season, the Cardinal faced the sixth-most difficult slate in the country. A nation-leading 17 of Stanford's 30 games came against RPI Top 50 squads. Stanford's strength of schedule was rated in the top 50 each of the past four seasons, including two in the top 20, with an average rank of 27.75.

The Cardinal basketball program also excelled in the classroom during Dawkins' tenure, earning at least three Pac-12 All-Academic selections for five consecutive seasons and producing back-to-back Pac-12 Scholar-Athlete of the Year recipients (2014, 2015). Stanford also received annual national academic recognition, with three players earning National Association of Basketball Coaches (NABC) Honors Court status in 2015. The Cardinal was one of 20 NCAA Division I teams to earn an NABC Team Academic Excellence Award last season.

In 2012, Dawkins mentored Chasson Randle to become the consummate student-athlete. Randle finished that season as Stanford's all-time leading scorer and earned the program's first Academic All-America First Team selection since 2006. Under Dawkins, Stanford recorded back-to-back perfect Academic Progress Rate scores of 1000 in both the 2012-13 and 2013-14 reports, the two most recent to be released by the NCAA.

Player development was also markedly improved at Stanford under Dawkins' tutelage. Four Cardinal players were selected in the NBA Draft following their collegiate careers.

## **LEARNING FROM A LEGEND**

The Washington, D.C. native coached for 10 years under the legendary Mike Krzyzewski at Duke. During Dawkins' decade as a coach at Duke, the Blue Devils won a national championship (2001), tallied six ACC regular season championships, recorded seven ACC Tournament titles and posted a 330-60 record. In four consecutive seasons from 1999-2002, Duke finished the regular season ranked No. 1 in both national polls, a first in college basketball history. Duke reached a No. 1 national ranking in seven of the 10 seasons with Dawkins on the coaching staff.

While at Duke, he also served as the Player Personnel Director for the USA Basketball Senior National Team from 2006-08.





## DECORATED DUKIE

Following a prolific high school career at Mackin Catholic in Washington, D.C., Dawkins made his way to Duke, where he would become one of the most decorated players to step foot in Durham, North Carolina.

He played for the Blue Devils from 1983-86, earning Consensus All-America honors twice (1985, 1986). Dawkins was also voted as the 1986 Naismith National Player of the Year and named a Freshman All-American in 1983. During his collegiate career, he helped lead Duke to three NCAA Tournament berths, including an NCAA National Championship Game appearance in 1986. He was listed as an All-ACC honoree in all four seasons as a Blue Devil.

Dawkins finished his career as the school's all-time leading scorer and held that honor until 2006 when J.J. Redick surpassed his mark of 2,556 points. He recorded double-figure point totals in 129-of-133 collegiate games. Dawkins led the Blue Devils in scoring all four years, recording the fourth-highest season point total in school history with 809 in 1986. Dawkins remains Duke's career record-holder in field goals (1,026) and field goals attempted (2,019) while also owning the school's best single-season mark for field goals (331) during the 1986 campaign.

Dawkins was inducted into the Duke Sports Hall of Fame in September 1996. His jersey number 24 was retired by the school.

### **PROFESSIONAL EXPERIENCE**

A 1986 first-round draft pick (10th overall) by San Antonio, Dawkins saw action in nine NBA seasons with the Spurs, Philadelphia 76ers and Detroit Pistons. He averaged 11.1 points and 5.5 assists over 541 career NBA games.

### **GIVING BACK TO THE GAME**

Dawkins has served as a member of the National Association of Basketball Coaches Board of Directors since 2012. He also currently serves on the NCAA Division I Men's Basketball Ethics Coalition, an independent committee of current and former coaches, charged with promoting ethical conduct through leadership, education and mentoring opportunities, while identifying key issues challenging the coaching community.

## COACHING RECORD

Year	School	Record	Pct
2008-09	Stanford	20-14	.588
2009-10	Stanford	14-18	.438
2010-11	Stanford	15-16	.484
2011-12	Stanford	26-11	.703
2012-13	Stanford	19-15	.559
2013-14	Stanford	23-13	.639
2014-15	Stanford	24-13	.649
2015-16	Stanford	15-15	.500
2016-17	UCF	24-12	.667
2017-18	UCF	19-13	.594
2018-19	UCF	11-2	.846
Total	11th Season	210-142	.597

## COACHING HIGHLIGHTS

CBI Semifinals
NIT Champions
NIT Second Round
NCAA Sweet 16
NIT Champions
NIT Semifinals
Finalist for Jim Phelan National Coach of the Year
Finalist for Ben Jobe National Coach of the Year

## COLLEGIATE CAREER

1982-86	Duke University
1985-86	Naismith National Player of the Year
	Consensus First Team All-America
	First Team All-ACC
	NCAA East Regional MVP
	ACC Tournament MVP
	Duke Team MVP
	Duke Co-Captain
1984-85	Consensus First Team All-America
	First Team All-ACC
	Duke Team MVP
1983-84	Second Team All-ACC
	Duke Team MVP
1982-83	Freshman All-America
	Second Team All-ACC
	Duke Team MVP

## THE DAWKINS FILE

Hometown	Washington, D.C.
High School	Mackin Catholic
College	Duke, 1986



# **BJ<b>TAYLOR**

6-2 | 195 | r-senior | guard orlando, fla. | boone hs



## 2018-19 HIGHS

Points	35	Ga. Southern (12/11/18)
Rebounds	5	2x, last Grambling (12/8/18)
Assists	5	2x, last Illinois St (12/21/18)
Steals	1	9x, last Stetson (12/16/18)
Blocks		
FG made	10	Ga. Southern (12/11/18)
FG attempts	17	Ga. Southern (12/11/18)
3FG made	6	Ga. Southern (12/11/18)
3FG attempts	9	Ga. Southern (12/11/18)
FT made	10	2x, last FAU (11/11/18)
FT attempts	14	Rider (11/6/18)

## **CAREER HIGHS**

Points	35	Ga. Southern (12/11/18)
Rebounds	9	Stetson (11/16/14)
Assists	10	vs. Miss State (11/17/16)
Steals	4	Seattle (11/26/16)
Blocks	1	3x, last USF (1/17/17)
FG made	11	Tulane (1/14/15)
FG attempts	21	#11 Wichita St. (3/1/18)
3FG made	6	2x, last Ga. Southern (12/11/18)
3FG attempts	10	Memphis (2/22/15)
FT made	13	at Memphis (1/17/15)
FT attempts	15	at Memphis (1/17/15)

## **MISCELLANEOUS GAME STATS**

Led team in scoring	41
Led team in rebounds	1
Led team in assists	39
Double Figure Points	68
Double Figure Rebounds	
Double-Doubles	1
20-Point Games	26
30-Point Games	2
3+ Three Pointers	22
5+ Assists	18
3+ Steals	3
3+ Blocks	

## KNIGHT NOTES

### 2018-19

- Named to The American Weekly Honor Roll three times
- 11th all-time in program history with 1,326 career points
- With 350 career free throws made, he's now tied for fifth in UCF history
- Has led UCF in scoring in 41 of 84 games played in career
- Ranks fifth in The American with 18.0 points per game
- Also ranks in the top 10 in the league in free throw percentage, three-point percentage and threepointers made per game
- Temple 1/2: Led Knights with 24 points in conference opener
- Ga. Southern 12/11: Scored a career-high 35 points on six three-pointers
- Grambling 12/8: Led UCF with 21 points on three three-pointers
- Alabama 11/29: Led the Knights with 24 points on 3-of-5 from three and 9-of-11 from the line
- FAU 11/11: Scored 29 points on 9-of-14 from the field
- Rider 11/6: Led the Knights with 22 points and four assists
- Named Preseason Player of the Year in The American
- Also named Preseason First Team All-Conference by the league's coaches
- Additionally, named Preseason First Team All-Conference by FanRag Sports, NCAA.com, Blue Ribbon Yearbook, NBC Sports
- NCAA.com named Taylor the #5 best senior heading into 2018-19 season

### 2017-18

• Became the 19th member of UCF's 1,000-Point Club, the third fastest to 1,000 points in UCF's Division I era.

- Named Preseason First Team All-Conference by The American.
- Injured during first game of the season and missed 16 straight games with foot injury.

## GAME-BY-GAME

				Total		3-Point	ers	Free thr	ows	F	lebou	nds							
Opponent	Date	gs	m in	fg-fga	pct	3fg-fga	pct	ft-fta	pct	off	def	tot	avg	pf	а	t/o	blk	stl	pts avo
RIDER	11/06/	*	33	5-13	.38	2-4	.50	10-14	.71	1	1	2	2.0	1	4	2	0	1	22 22.0
FLA. ATLANTIC	11/11/	*	36	9-14	.64	1-3	.33	10-12	.83	1	1	2	2.0	2	0	0	0	1	29 25.5
vs Cal St. Fullerton	11/15/	*	31	4-12	.33	2-3	.66	4-4	1.00	0	2	2	2.0	2	2	1	0	1	14 21.7
vs Saint Joseph's	11/16/	*	33	2-7	.28	1-4	.25	0-0	.00	0	2	2	2.0	3	2	2	0	0	5 17.5
vs Western Ky.	11/18/	*	37	3-11	.27	2-4	.50	5-7	.71	1	0	1	1.8	0	4	2	0	1	13 16.6
NORTHERN KY.	11/24/	*	34	1-8	.12	1-4	.25	7-11	.63	0	5	5	2.3	1	3	1	0	1	10 15.5
ALABAMA	11/29/	*	37	6-11	.54	3-5	.60	9-11	.81	0	0	0	2.0	2	2	3	0	1	24 16.7
at Mizzou	12/02/	*	32	2-10	.20	1-7	.14	7-7	1.00	0	2	2	2.0	4	4	3	0	0	12 16.1
GRAMBLING	12/08/	*	35	5-13	.38	3-7	.42	8-9	.88	2	3	5	2.3	0	0	2	0	1	21 16.7
GA. SOUTHERN	12/11/	*	38	10-17	.58	6-9	.66	9-11	.81	1	3	4	2.5	0	5	1	0	1	35 18.5
STETSON	12/16/	*	26	3-8	.37	1-5	.20	3-3	1.00	0	2	2	2.5	1	2	0	0	1	10 17.7
ILLINOIS ST.	12/21/	*	32	6-13	.46	1-6	.16	2-2	1.00	0	3	3	2.5	0	5	0	0	2	15 17.5
TEMPLE	01/02/	*	36	7-12	.58	3-7	.42	7-12	.58	0	1	1	2.4	2	2	3	0	0	24 18.0
Totals		13	440	63-149	.42	27-68	.39	81-103	.78	6	25	31	2.4	18	35	20	0	11	234 18.0

Games played: 13 Minutes/game: 33.8 Points/game: 18.0 FG Pct: 42.3 3FG Pct: 39.7 FT Pct: 78.6 Rebounds/game: 2.4 Assists/game: 2.7 Turnovers/game: 1.5 Assist/turnover ratio: 1.8 Steals/game: 0.8



# TERRELLALLEN

6-3 | 185 | r-junior | guard

upper marlboro, md. | dematha catholic



## KNIGHT NOTES

## 2018-19

- Second in the league and 15th in the nation with a 3.5 assist-to-turnover ratio
- Has had at least four assists in all but one game, ranking 5th in The American with 4.8 apg
- Has made 15-of-28 attempts from three-point range (54%)
- Temple 1/2: Scored 11 points and tied a season high with seven assists
- Ga. Southern 12/11: Scored 12 points and had six assists
- WKU 11/18: Had eight points with seven assists and just one turnover
- Saint Joe's 11/16: Led UCF with career-high 22 points on career-high four three-pointers
- FAU 11/11: Had eight points with five assists and just one turnover

• Rider 11/6: Scored 13 points, had five rebounds and dished out four assists with just one turnover 2017-18

- Played in all 32 games, starting 22 in first season on the court with the Knights.
- Led the Knights with 88 assists and 43 steals.
- Finished 10th in the The American with 1.3 steals per game.
- Recorded multiple assists in 23 of 32 games.
- Averaged 5.5 points and 3.0 rebounds in 30.0 minutes per game.
- Named to American Athletic Conference Honor Roll once.
- Stetson (12/19): Dished out a career high nine assists.
- Alabama (12/3): Led UCF to win with 16 points, eight assists and four steals.
- Gardner-Webb (11/15): Scored 12 points on perfect 4-for-4 shooting, with three assists and three steals in first start with the Knights.
- Mercer (11/10): Scored six points, had three rebounds and three steals in debut as a Knight.

1-2 2-4 1-2 4-5 0-0 0-0

0-0 1-3 1-1

.42 .42 .72 .40 .33

.50 .40

1.00

.55 2-5 2-3 0-2

.16

.50

8-11

2-5

2-6

2-5

1-1

5-9

1-6

## **GAME-BY-GAME**

11/06

11/11/

11/15

11/16/

11/18/

11/24/

11/29/

12/02/

12/08/

12/16/

12/21/

01/02/

12/11/ \*

30 4-6 66 1-2 50 4-5

26

34 2-4

38 29 33

25 23 3-6

34

406 39-77

## 2018-19 HIGHS

Points	22	vs. Saint Joe's (11/16/18)
Rebounds	5	3x, last Temple (1/2/19)
Assists	7	2x, last Temple (1/2/19)
Steals	4	vs. WKU (11/18/18)
Blocks		
FG made	8	vs. Saint Joe's (11/16/18)
FG attempts	11	vs. Saint Joe's (11/16/18)
3FG made	4	vs. Saint Joe's (11/16/18)
3FG attempts	5	2x, last Ga. Southern (12/11/18)
FT made	4	3x, last Temple (1/2/19)
FT attempts	6	vs. WKU (11/18/18)

## CAREER HIGHS

Points	22	vs. Saint Joe's (11/16/18)
Rebounds	8	at Hofstra (1/14/16)
Assists	9	at Stetson (12/19/17)
Steals	5	2x, last vs. ECU (3/8/18)
Blocks	1	4x, last vs. Hofstra (3/5/16)
FG made	8	2x, last vs. Saint Joe's (11/16/18)
FG attempts	13	3x, last at JMU (1/21/16)
3FG made	4	vs. Saint Joe's (11/16/18)
3FG attempts	5	4x, last vs. Saint Joe's (11/16/18)
FT made	10	Delaware (2/25/16)
FT attempts	15	High Point (11/18/15)

## **MISCELLANEOUS GAME STATS**

Led team in scoring	9
Led team in rebounds	2
Led team in assists	41
Double Figure Points	22
Double Figure Rebounds	
Double-Doubles	
20-Point Games	2
30-Point Games	
3+ Three Pointers	1
5+ Assists	20
3+ Steals	16
3+ Blocks	

Totals Games played: 13 Minutes/game: 31.2 Points/game: 8.6 EG Pct: 50.6 3FG Pct: 53.6 FT Pct: 65.5

Opponent RIDER

FLA. ATLANTIC vs Cal St. Fullerton

vs Saint Joseph's vs Western Ky. NORTHERN KY.

ALABAMA at Mizzou GRAMBLING

GA. SOUTHERN STETSON ILLINOIS ST. TEMPLE

Rebounds/game: 3.5 Assists/game: 4.8 Turnovers/game: 1.4 Assist/turnover ratio: 3.5 Steals/game: 1.1

4-5 0-0 2-2 4-6 1-4

0-0 .00

0-0

0-1

19-29

.00

.66

.25

50

.00 .00

.80

0 2 2 3.1 2 6 0 0 2

0 0

.00 1.00 0

.50

.50

.80

.00

.00 1-2 1-2 50

1.00

.40 .66

.00 2-2

1.00

5.0

3.5 3.3 2

3.2

3.3

3.2

3.3 04

3.3

45 3.5 28 63 18

3 3 3.3 3 6 8 10.5

22 12.5

5 10.5

3 0.0 12 8.9 8 8.8 4 8.4

6

9.7 9.3

8.6

0

0

0 0

0

2

3



# CEASAR **DEJESUS**

6-2 | 190 | r-sophomore | guard west new york, n.j. | mt. zion prep (md.)



## 2018-19 HIGHS

Points	9	3x, last Illinois St (12/21/18)
Rebounds	3	3x, last at Missouri (12/2/18)
Assists	4	FAU (11/11/18)
Steals	2	FAU (11/11/18)
Blocks	1	Stetson (12/16/18)
FG made	4	Illinois St (12/21/18)
FG attempts	9	Illinois St (12/21/18)
3FG made	1	4x, last Illinois St (12/21/18)
3FG attempts	2	4x, last Illinois St (12/21/18)
FT made	5	Stetson (12/16/18)
FT attempts	5	Stetson (12/16/18)

## **CAREER HIGHS**

Points	16	Mercer (11/10/17)
Rebounds	6	at Stetson (12/19/17)
Assists	4	3x, last FAU (11/11/18)
Steals	3	2x, last Temple (1/7/18)
Blocks	1	Stetson (12/16/18)
FG made	6 2x, l	ast vs. Nebraska (11/23/17)
FG attempts	13	at ECU (12/31/17)
3FG made	3	at ECU (12/31/17)
3FG attempts	5	at ECU (12/31/17)
FT made	5	5x, last Stetson (12/16/18)
FT attempts	7	Mercer (11/10/17)

## **MISCELLANEOUS GAME STATS**

Led team in scoring Led team in rebounds Led team in assists Double Figure Points Double Figure Rebounds Double-Doubles 20-Point Games 30-Point Games 3+ Three Pointers	4 1 6 10   1
3+ Three Pointers 5+ Assists	1
3+ Steals 3+ Blocks	2
J+ DIOCKS	

## **KNIGHT NOTES**

## 2018-19

- Has scored at least eight points in four of the last five games
- Illinois St 12/21: Had nine points for third straight game
- Stetson 12/16: Scored nine points with three assists
- Ga. Southern 12/11: Scored a season high nine points with one three-pointer
- Grambling 12/8: Scored eight points off the bench, going 4-for-4 from the free throw line
- Saint Joe's 11/16: Scored seven points with three rebounds
- FAU 11/11: Had five points, four assists and two steals
- Rider 11/6: Scored six points in 15 minutes off the bench
- 2017-18

• Played in and started all 32 games as a redshirt freshman, the most games started by a UCF freshman in program history.

- Named The American Rookie of the Week three times.
- Fifth on the team with 8.6 points per game.
- Also averaged 2.3 rebounds and was fourth on the team with 1.8 assists per game.
- Scored in double figures 10 times, leading the team in scoring in four games.
- Was fourth on the team with 24 steals, recording three steals in a game twice.
- Was 12th in The American with a .742 free throw percentage and improved that to second during league play with an .872 mark.
- UConn (1/10): Led the Knights with 13 points.
- Temple (1/7): Had 13 points and a season high three steals.
- Memphis (1/3): Scored 14 points on 4-of-9 shooting.
- ECU (12/31): Scored 15 points in the road win.
- Nebraska (11/23): Had 15 points on 6-of-10 shoot in win.

## GAME-BY-GAME

Games played: 12

Minutes/game: 15.5 Points/game: 5.0 FG Pct: 50.0

3FG Pct: 33.3 FT Pct: 87.5

				Tota	I	3-Point	ers	Free th	rows	F	Rebou	nds								
Opponent	Date	gs	min	fg-fga	pct	3fg-fga	pct	ft-fta	pct	off	def	tot	avg	pf	а	t/o	blk	stl	pts	avo
RIDER	11/06/		15	3-5	.60	0-1	.00	0-1	.00	1	1	2	2.0	1	1	1	0	1	6	6.1
FLA. ATLANTIC	11/11/		20	2-3	.66	1-2	.50	0-0	.00	0	2	2	2.0	1	4	1	0	2	5	5.
vs Cal St. Fullerton	11/15/		24	1-4	.25	0-1	.00	0-0	.00	0	3	3	2.3	1	0	1	0	0	2	4.
vs Saint Joseph's	11/16/		20	3-5	.60	1-2	.50	0-0	.00	2	1	3	2.5	1	1	1	0	0	7	5.
vs Western Ky.	11/18/		17	2-3	.66	0-0	.00	0-0	.00	0	2	2	2.4	0	2	2	0	1	4	4.
ALABAMA	11/29/		8	0-0	.00	0-0	.00	0-0	.00	0	0	0	2.0	0	0	0	0	0	0	4.
at Mizzou	12/02/		6	0-0	.00	0-0	.00	1-2	.50	0	3	3	2.1	0	0	0	0	0	1	3.
GRAMBLING	12/08/		9	2-3	.66	0-1	.00	4-4	1.00	0	0	0	1.9	1	1	1	0	0	8	4.
GA. SOUTHERN	12/11/		18	2-5	.40	1-2	.50	4-4	1.00	1	1	2	1.9	1	1	1	0	0	9	4.
STETSON	12/16/		18	2-5	.40	0-1	.00	5-5	1.00	0	1	1	1.8	3	3	0	1	0	9	5.
ILLINOIS ST.	12/21/		17	4-9	.44	1-2	.50	0-0	.00	0	0	0	1.6	1	2	1	0	0	9	5.
TEMPLE	01/02/		14	0-0	.00	0-0	.00	0-0	.00	0	0	0	1.5	1	1	3	0	1	0	5.
Totals		0	186	21-42	.50	4-12	.33	14-16	.87	4	14	18	1.5	11	16	12	1	5	60	5.

Rebounds/game: 1.5 Assist/game: 1.3 Turnovers/game: 1.0 Assist/furnover ratio: 1.3 Steals/game: 0.4 Blocks/game: 0.1



# DAYONGRIFFIN

6-4 | 210 | r-senior | guard

st. petersburg, fla. | st. petersburg hs

## **KNIGHT NOTES**

## 2018-19

- Stetson 12/16: Scored seven points on 2-of-3 from beyond the arc
- NKU 11/24: Scored four points on 2-of-4 from the field after missing four games
- Rider 11/6: Scored five points on 2-of-4 shooting in 20 minutes off the bench

## 2017-18

- Played in all 32 games, starting four in first season on the court for the Knights.
- Fourth on the team with 8.7 points per game.
- Also averaged 4.1 rebounds per game, dished out 38 assists and picked up 26 steals.
- Led the Knights with 56 three-pointers.
- Made a three in 26 out of 32 games, recording multiple three-pointers 19 times.
- Scored in double figures in 16 games during the season.
- First UCF player to score in double figures in first three games as a Knight since 2000-01.
- UConn (1/31): Grabbed a career high eight rebounds to go with 12 points and two threes.
- Wichita (1/25): Led UCF with 15 points on three 3-pointers.
- Temple (1/7): Led the Knights with 15 points on 3-of-5 from beyond the arc.
- Mercer (11/10): Led the Knights with 16 points in debut as a Knight.



## 2018-19 HIGHS

Points	7	Stetson (12/16/18)
Rebounds	2	3x, last Temple (1/2/19)
Assists	2	2x, last Alabama (11/29/18)
Steals	1	2x, last at Missouri (12/2/18)
Blocks	1	Grambling (12/8/18)
FG made	2	3x, last Stetson (12/16/18)
FG attempts	4	4x, last Grambling (12/8/18)
3FG made	2	Stetson (12/16/18)
3FG attempts	3	4x, last Stetson (12/16/18)
FT made		
FT attempts		

## **CAREER HIGHS**

Points	29	vs. ETSU (3/28/16)
Rebounds	8	UConn (1/31/18)
Assists	6	Rice (2/27/16)
Steals	4	3x, last vs. ETSU (3/28/16)
Blocks	2	4x, last SC State (12/21/17)
FG made	12	vs. ETSU (3/28/16)
FG attempts	20	vs. ETSU (3/28/16)
3FG made	7	Charlotte (1/9/16)
3FG attempts	10	2x, last at Tulsa (2/21/18)
FT made	6	Mercer (11/10/17)
FT attempts	9	Mercer (11/10/17)

## **MISCELLANEOUS GAME STATS**

Led team in scoring	8
Led team in rebounds	3
Led team in assists	4
Double Figure Points	34
Double Figure Rebounds	
Double-Doubles	
20-Point Games	3
30-Point Games	
3+ Three Pointers	15
5+ Assists	3
3+ Steals	8
3+ Blocks	

## **GAME-BY-GAME**

				Tota	a I	3-Point		Free th	rows		Rebou	inds	1							
Opponent	Date	qs	min	fg-fga		3fq-fqa	pct	ft-fta	pct	off	def	tot	avq	pf	а	t/o	blk	stl	pts	avo
RIDER	11/06/		20	2-4	.50	1-3	.33	0-0	.00	1	1	2	2.0	2	1	1	0	1	5	5.0
NORTHERN KY.	11/24/		13	2-4	.50	0-1	.00	0-0	.00	0	1	1	1.5	0	2	0	0	0	4	4.
ALABAMA	11/29/		15	1-4	.25	1-3	.33	0-0	.00	0	1	1	1.3	0	2	0	0	0	3	4.
at Mizzou	12/02/		19	1-3	.33	0-2	.00	0-0	.00	0	2	2	1.5	1	1	1	0	1	2	3.
GRAMBLING	12/08/		9	0-4	.00	0-3	.00	0-0	.00	0	0	0	1.2	1	1	0	1	0	0	2.
GA. SOUTHERN	12/11/		4	0-2	.00	0-2	.00	0-0	.00	0	0	0	1.0	0	0	0	0	0	0	2.
STETSON	12/16/		8	2-3	.66	2-3	.66	1-2	.50	0	1	1	1.0	0	0	0	0	0	7	3.
TEMPLE	01/02/		10	1-1	1.00	0-0	.00	0-0	.00	0	2	2	1.1	1	1	1	0	0	2	2.
Totals		0	98	9-25	.36	4-17	.23	1-2	.50	1	8	9	1.1	5	8	3	1	2	23	2.

Games played: 8 Minutes/game: 12.3 Points/game: 2.9 FG Pct: 36.0 3FG Pct: 23.5 FT Pct: 50.0

Rebounds/game: 1.1 Assists/game: 1.0 Turnovers/game: 0.4 Assist/turnover ratio: 2.7 Steals/game: 0.3 Blocks/game: 0.1

# AUBREY**DAWKINS**

SAME 14 · UCF AT UCONN

6-6 | 205 | r-junior | guard durham, n.c. | new hampton prep (n.h.)

## 2018-19 HIGHS

Points	22	at Missouri (12/2/18)
Rebounds	13	Stetson (12/16/18)
Assists	4	vs. WKU (11/18/18)
Steals	2	6x, last Stetson (12/16/18)
Blocks	2	Rider (11/6/18)
FG made	8	vs. WKU (11/18/18)
FG attempts	16	FAU (11/11/18)
3FG made	5	2x, last Illinois St (12/21/18)
3FG attempts	9	vs. WKU (11/18/18)
FT made	10	Alabama (11/29/18)
FT attempts	10	Alabama (11/29/18)

## **CAREER HIGHS**

Points	31	Rutgers (3/7/15)
Rebounds	13	Stetson (12/16/18)
Assists	4	vs. WKU (11/18/18)
Steals	2	9x, last Stetson (12/16/18)
Blocks	2	2x, last Rider (11/6/18)
FG made	10	Rutgers (3/7/15)
FG attempts	16	FAU (11/11/18)
3FG made	8	Rutgers (3/7/15)
3FG attempts	11	Rutgers (3/7/15)
FT made	10	Alabama (11/29/18)
FT attempts	10	Alabama (11/29/18)

## **MISCELLANEOUS GAME STATS**

Led team in scoring Led team in rebounds Led team in assists Double Figure Points Double Figure Rebounds Double-Doubles 20-Point Games 30-Point Games 3+ Three Pointers 5+ Assists	9 5 1 31 2 2 5 1 13
3+ Steals 3+ Blocks	

## **KNIGHT NOTES**

## 2018-19

- Has scored in double figures in all 13 games this season, the first Knight to score in double figures in his first 13 career games at UCF in the program's D1 era
- Ranks fifth in the conference with an 81.8 free throw percentage
- Also 11th in The American with 15.2 points per game
- Named American Athletic Conference Player of the Week (Nov. 19)
- Earned Myrtle Beach Invitational MVP honors
- Illinois St 12/21: Led Knights with 18 points on 5-of-7 from beyond the arc
- Stetson 12/16: Scored 19 points and had career-high 13 rebounds for second ever double-double
- Missouri 12/2: Led UCF with 22 points on 6-of-9 from the field and 4-of-7 from three
- Alabama 11/29: Scored 16 points on a career-high 10 free throws made
- WKU 11/18: Led UCF with 21 points on five three-pointers
- FAU 11/11: Scored 16 points for second straight game
- Rider 11/6: Recorded first career double-double with 16 points and 10 rebounds

## 2016-18 at UCF

- Sat out the 2016-17 season due to NCAA transfer rules
- Missed all of the 2017-18 season after suffering shoulder injury during preseason

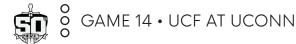
## 2014-16 at MICHIGAN

- As a sophomore, played in all 36 games with nine starts, averaging 15.8 minutes per game.
- Averaged 6.5 points and 2.5 rebounds in 2015-16.
- Scored in double figures 10 times with a season-best 19 points against Youngstown State (12/19).
- Named Michigan's "Sixth Man of the Year", producing five double-digit performance off the bench.
  Shot 50 percent from the field and 44 percent from behind the arc.
- As a freshman, played in 30 games with 13 starts, averaging 7.0 points and 20.7 minutes of action.

## GAME-BY-GAME

				Total		3-Point	ers	Free th	rows	F	Rebou	nds	1						
Opponent	Date	gs	m in	fg-fga	pct	3fg-fga	pct	ft-fta	pct	off	def	tot	avg	pf	а	t/o	blk	stl	pts avo
RIDER	11/06/	*	31	5-14	.35	1-8	.12	5-7	.71	1	9	10	10.0	2	0	3	2	2	16 16.0
FLA. ATLANTIC	11/11/	*	31	6-16	.37	1-6	.16	3-3	1.00	2	3	5	7.5	2	1	1	0	0	16 16.
vs Cal St. Fullerton	11/15/	*	32	6-12	.50	1-6	.16	0-0	.00	1	3	4	6.3	2	0	2	0	2	13 15.0
vs Saint Joseph's	11/16/	*	34	5-11	.45	2-6	.33	1-2	.50	0	6	6	6.3	2	0	1	0	1	13 14.
vs Western Ky.	11/18/	*	38	8-13	.61	5-9	.55	0-0	.00	0	4	4	5.8	3	4	0	0	0	21 15.
NORTHERN KY.	11/24/	*	34	5-9	.55	2-5	.40	0-0	.00	0	5	5	5.7	3	1	4	1	0	12 15.3
ALABAMA	11/29/	*	36	3-10	.30	0-4	.00	10-10	1.00	0	2	2	5.1	1	3	1	1	2	16 15.
at Mizzou	12/02/	*	39	6-9	.66	4-7	.57	6-6	1.00	1	3	4	5.0	4	0	3	0	2	22 16.
GRAMBLING	12/08/	*	29	3-10	.30	1-2	.50	4-4	1.00	2	6	8	5.3	2	1	3	0	2	11 15.
GA. SOUTHERN	12/11/	*	35	4-13	.30	1-4	.25	1-2	.50	1	5	6	5.4	1	1	3	0	0	10 15.
STETSON	12/16/	*	27	6-13	.46	2-5	.40	5-6	.83	4	9	13	6.1	2	1	0	0	2	19 15.
ILLINOIS ST.	12/21/	*	33	6-10	.60	5-7	.71	1-2	.50	1	4	5	6.0	3	3	0	1	0	18 15.
TEMPLE	01/02/	*	35	5-9	.55	0-2	.00	0-2	.00	0	3	3	5.8	3	3	0	0	0	10 15.
Totals		13	434	68-149	.45	25-71	.35	36-44	.81	13	62	75	5.8	30	18	21	5	13	197 15.3

Games played: 13 Minutes/game: 33.4 Points/game: 15.2 FG Pct: 45.6 3FG Pct: 35.2 FT Pct: 81.8 Rebounds/game: 5.8 Assists/game: 1.4 Turnovers/game: 1.6 Assist/turnover ratio: 0.9 Steals/game: 1.0 Blocks/game: 0.4



# FRANK**BERTZ**

6-5 | 180 | junior | guard hesperia, calif. | sultana hs

## **KNIGHT NOTES**

## 2018-19

- Stetson 12/16: Had nine points on a trio of three-pointers
- Grambling 12/8: Scored eight points and went 2-of-2 from beyond the arc
- WKU 11/18: Scored 11 points on three three-pointers
- Saint Joe's 11/16: Scored 10 points on two three-pointers
- Rider 11/6: Made UCF debut
- Prior to UCF
- A two-year starter at East Los Angeles College
- As a sophomore, shot 79-of-166 (48%) from three-point range
- Also averaged 13.2 points and 3.6 rebounds per game, while shooting 88 percent from the free throw line
- Led ELAC to a 24-6 overall record and a 9-1 league mark
- His squad won the South Coast Conference Championship
- Earned First Team All-Conference honors

## 2018-19 HIGHS

Points	11	WKU (11/18/18)
Rebounds	5	2x, last Grambling (12/8/18)
Assists	2	2x, last Stetson (12/16/18)
Steals	2	2x, last Illinois St (12/21/18)
Blocks		
FG made	4	Saint Joe's (11/16/18)
FG attempts	9	2x, last Stetson (12/16/18)
3FG made	3	2x, last Stetson (12/16/18)
3FG attempts	7	WKU (11/18/18)
FT made	2	2x, last WKU (11/18/18)
FT attempts	2	2x, last WKU (11/18/18)

## GAME-BY-GAME

				Tota	1	3-Poin	ters	Free th	rows	F	Rebou	nds								
Opponent	Date	gs	min	fg-fga	pct	3fg-fga	pct	ft-fta	pct	off	def	tot	avg	pf	а	t/o	blk	stl	pts	av
RIDER	11/06/		2	0-1	.00	0-1	.00	0-0	.00	0	0	0	0.0	2	1	0	0	0	0	0.
FLA. ATLANTIC	11/11/		10	0-4	.00	0-3	.00	2-2	1.00	0	3	3	1.5	2	0	2	0	1	2	1.
vs Cal St. Fullerton	11/15/		11	0-2	.00	0-1	.00	0-0	.00	1	4	5	2.7	1	0	1	0	1	0	0.
vs Saint Joseph's	11/16/		20	4-6	.66	2-4	.50	0-0	.00	1	3	4	3.0	0	2	0	0	2	10	3.
vs Western Ky.	11/18/		18	3-9	.33	3-7	.42	2-2	1.00	1	2	3	3.0	1	1	1	0	1	11	4.
NORTHERN KY.	11/24/		14	1-4	.25	1-3	.33	0-1	.00	2	2	4	3.2	0	0	0	0	0	3	4.
ALABAMA	11/29/		5	1-2	.50	1-2	.50	0-0	.00	0	1	1	2.9	0	0	0	0	0	3	4
at Mizzou	12/02/		2	0-0	.00	0-0	.00	0-0	.00	0	0	0	2.5	0	0	0	0	0	0	3.
GRAMBLING	12/08/		16	3-4	.75	2-2	1.00	0-0	.00	3	2	5	2.8	2	0	1	0	1	8	4
GA. SOUTHERN	12/11/		9	1-3	.33	0-1	.00	0-0	.00	0	0	0	2.5	3	1	0	0	0	2	3
STETSON	12/16/		23	3-9	.33	3-8	.37	0-0	.00	0	1	1	2.4	2	2	0	0	1	9	4
ILLINOIS ST.	12/21/		13	1-1	1.00	0-0	.00	0-0	.00	1	0	1	2.3	1	0	0	0	2	2	4
TEMPLE	01/02/		3	0-0	.00	0-0	.00	0-0	.00	0	0	0	2.1	1	0	1	0	0	0	3
Totals		0	146	17-45	.37	12-32	.37	4-5	.80	9	18	27	2.1	15	7	6	0	9	50	3

## **CAREER HIGHS**

Points Rebounds	11 5	WKU (11/18/18) 2x, last Grambling (12/8/18)	Games played: 13 Minutes/game: 11.2
Assists	2	2x, last Stetson (12/16/18)	Points/game: 3.8
Steals	2	2x, last Illinois St (12/21/18)	FG Pct: 37.8 3FG Pct: 37.5
Blocks			FT Pct: 80.0
FG made	4	Saint Joe's (11/16/18)	
FG attempts	9	2x, last Stetson (12/16/18)	
3FG made	3	2x, last Stetson (12/16/18)	
3FG attempts	7	WKU (11/18/18)	
FT made	2	2x, last WKU (11/18/18)	
FT attempts	2	2x, last WKU (11/18/18)	

## **MISCELLANEOUS GAME STATS**

Led team in scoring	
Led team in rebounds	
Led team in assists	
Double Figure Points	2
Double Figure Rebounds	
Double-Doubles	
20-Point Games	
30-Point Games	
3+ Three Pointers	2
5+ Assists	
3+ Steals	
3+ Blocks	

Rebounds/game: 2.1 Assists/game: 0.5 Turnovers/game: 0.5 Assist/turnover ratio: 1.2 Steals/game: 0.7



# CHAD**BROWN**

6-9 | 245 | senior | forward deltona, fla. | deltona hs



## **KNIGHT NOTES**

### 2018-19

• Ranks fourth in The American with 1.3 blocked shots per game

• Illinois St 12/21: Made first start of the season, scoring six points with four boards, two steals and two blocked shots

- Stetson 12/16: Had nine points and six rebounds
- Missouri 12/2: Led UCF with eight rebounds and had two blocked shots
- Alabama 11/29: Scored eight points and led the Knights with eight rebounds
- NKU 11/24: Totaled season highs of three blocks and seven rebounds
- WKU 11/18: Had six points on 3-of-3 from the field with five rebounds
- Fullerton 11/15: Scored eight points, with five boards and two blocks
- 2017-18
- Played in all 32 games, starting 15 times.
- Averaged 5.2 points and was third on the team with 4.6 rebounds per game.
- Led the Knights with 34 blocked shots, ranking eighth in the league with 1.1 blocks per game.
- Was 11th in the league with 1.8 offensive rebounds per game during conference games.
- ECU (3/8): Had eight points and tied a career high with 10 boards.
- Memphis (2/11): Had seven points, eight rebounds and three blocks.
- USF (1/20): Matched career highs with 13 points and 10 rebounds.
- St. John's (11/26): Led the Knights in scoring for the first time with 12 points
- Gardner-Webb (11/15): Scored 10 points, had a career high 10 rebounds and blocked a career best five shots for first career double-double.

## **GAME-BY-GAME**

2	0	1	8	-'	19	ŀ	1	G	Н	S	

Points	9	Stetson (12/16/18)
Rebounds	8	2x, last at Missouri (12/2/18)
Assists	2	2x, last Illinois St (12/21/18)
Steals	2	2x, last Illinois St (12/21/18)
Blocks	3	NKU (11/24/18)
FG made	4	Stetson (12/16/18)
FG attempts	7	vs. Saint Joe's (11/16/18)
3FG made		
3FG attempts	1	Stetson (12/16/18)
FT made	3	Grambling (12/8/18)
FT attempts	8	Alabama (11/29/18)

				Tota	al I	3-Point	ers	Free th	rows	F	Rebou	inds								
Opponent	Date	gs	m in	fg-fga	pct	3fg-fga	pct	ft-fta	pct	off	def	tot	avg	pf	а	t/o	blk	stl	pts	avg
RIDER	11/06/		14	1-1	1.00	0-0	.00	0-0	.00	0	2	2	2.0	5	0	0	2	0	2	2.0
FLA. ATLANTIC	11/11/		19	1-2	.50	0-0	.00	1-2	.50	3	2	5	3.5	0	0	0	2	1	3	2.5
vs Cal St. Fullerton	11/15/		20	3-5	.60	0-0	.00	2-2	1.00	2	3	5	4.0	2	2	0	2	0	8	4.3
vs Saint Joseph's	11/16/		16	3-7	.42	0-0	.00	0-0	.00	2	2	4	4.0	1	1	1	0	0	6	4.8
vs Western Ky.	11/18/		13	3-3	1.00	0-0	.00	0-0	.00	1	4	5	4.2	4	0	1	1	0	6	5.0
NORTHERN KY.	11/24/		21	2-4	.50	0-0	.00	1-1	1.00	0	7	7	4.7	1	0	0	3	0	5	5.0
ALABAMA	11/29/		27	3-4	.75	0-0	.00	2-8	.25	1	7	8	5.1	1	0	0	1	2	8	5.4
at Mizzou	12/02/		24	1-3	.33	0-0	.00	0-0	.00	2	6	8	5.5	1	0	1	2	0	2	5.0
GRAMBLING	12/08/		16	1-4	.25	0-0	.00	3-6	.50	1	3	4	5.3	2	1	1	1	0	5	5.0
GA. SOUTHERN	12/11/		17	1-2	.50	0-0	.00	0-0	.00	1	4	5	5.3	0	1	1	0	0	2	4.7
STETSON	12/16/		15	4-6	.66	0-1	.00	1-2	.50	2	4	6	5.4	1	1	1	1	0	9	5.1
ILLINOIS ST.	12/21/	*	26	2-4	.50	0-0	.00	2-2	1.00	1	3	4	5.3	0	2	2	2	2	6	5.2
TEMPLE	01/02/		13	1-5	.20	0-0	.00	1-1	1.00	0	2	2	5.0	1	0	0	0	0	3	5.0
Totals		1	241	26-50	.52	0-1	.00	13-24	.54	16	49	65	5.0	19	8	8	17	5	65	5.0

## **CAREER HIGHS**

Points	13	2x, last at USF (1/20/18)
Rebounds	10	3x, last vs. ECU (3/8/18)
Assists	2	3x, last Illinois St (12/21/18)
Steals	3	vs. ECU (3/8/18)
Blocks	5	G-WU (11/15/17)
FG made	6	at USF (1/20/18)
FG attempts	8	2x, last at USF (1/20/18)
3FG made	-	
3FG attempts	1	Stetson (12/16/18)
FT made	8 2>	, last vs. St. John's (11/26/17)
FT attempts	13	vs. St. John's (11/26/17)

## **MISCELLANEOUS GAME STATS**

3+ Blocks 7	Led team in scoring Led team in rebounds Led team in assists Double Figure Points Double-Figure Rebounds Double-Doubles 20-Point Games 30-Point Games 3+ Three Pointers 5+ Assists 3+ Steals 3+ Blocks	1 11 9 3 2   1 7
-------------	---	--

Games played: 13 Minutes/game: 18.5 Points/game: 5.0 FG Pct: 52.0 3FG Pct: 0.0 FT Pct: 54.2

Rebounds/game: 5.0 Assists/game: 0.6 Turnovers/game: 0.6 Assist/turnover ratio: 1.0 Steals/game: 0.4 Blocks/game: 1.3



# CHANCE MCSPADDEN KNIGHT NOTES

6-4 | 185 | r-junior | guard winter bayen, fla | winter bayen

winter haven, fla. | winter haven hs

## 2018-19

- NKU 11/24: Played a season high 12 minutes, grabbing four rebounds
- FAU 11/11: Knocked down one three-pointer
- Rider 11/6: Scored two points in eight minutes off the bench

## 2017-18

- Played in 18 games, starting three, missing 14 contests due to injury.
- Averaged 5.3 points and 2.9 rebounds per game.
- Added 10 assists and 13 steals.
- SC State (12/21): Scored 10 points, with four rebounds, three assists, two blocks and three steals.
- William & Mary (11/18): Led UCF with 18 points, five rebounds and four assists.
- Gardner-Webb (11/15): Grabbed a career high eight rebounds to go with nine points.
- Mercer (11/10): Scored 13 points in first game back after season-long knee injury.



## 2018-19 HIGHS

Points	3	FAU (11/11/18)
Rebounds	4	NKU (11/24/18)
Assists	1	3x, last Stetson (12/16/18)
Steals	1	vs. Fullerton (11/15/18)
Blocks		
FG made	1	2x, last FAU (11/11/18)
FG attempts	3	Rider (11/6/18)
3FG made	1	FAU (11/11/18)
3FG attempts	2	Rider (11/6/18)
FT made	1	Stetson (12/16/18)
FT attempts	2	2x, last Stetson (12/16/18)

## GAME-BY-GAME

				Tota	il I	3-Poin	ters	Free th	rows	1	Rebou	nds								
Opponent	Date	gs	min	fg-fga	pct	3fg-fga	pct	ft-fta	pct	off	def	tot	avg	pf	а	t/o	blk	stl	pts	av
RIDER	11/06/		8	1-3	.33	0-2	.00	0-1	.00	0	2	2	2.0	0	0	1	0	0	2	2.
FLA. ATLANTIC	11/11/		11	1-1	1.00	1-1	1.00	0-1	.00	1	0	1	1.5	2	0	1	0	0	3	2
vs Cal St. Fullerton	11/15/		2	0-0	.00	0-0	.00	0-2	.00	1	1	2	1.7	0	1	0	0	1	0	1
vs Saint Joseph's	11/16/		3	0-0	.00	0-0	.00	0-0	.00	0	1	1	1.5	0	0	0	0	0	0	1.
NORTHERN KY.	11/24/		12	0-1	.00	0-0	.00	0-0	.00	1	3	4	2.0	2	1	0	0	0	0	1.
at Mizzou	12/02/		dnp	-	-	-	-	-	-	-	-	-	-	-	-	-	-	-	-	
GRAMBLING	12/08/		5	0-0	.00	0-0	.00	0-0	.00	0	1	1	1.8	1	0	1	0	0	0	0
STETSON	12/16/		8	0-2	.00	0-1	.00	1-2	.50	0	2	2	1.9	0	1	0	0	0	1	0
Totals		0	49	2-7	.28	1-4	.25	1-6	.16	3	10	13	1.9	5	3	3	0	1	6	0

Rebounds/game: 1.9 Assists/game: 0.4 Turnovers/game: 0.4

Assist/turnover ratio: 1.0 Steals/game: 0.1

Games played: 7 Minutes/game: 7.0 Points/game: 0.9 FG Pct: 28.6 3FG Pct: 25.0 FT Pct: 16.7

CAREER HIGHS

21	at Stetson (12/2/15)
8	G-WU (11/15/17)
7	Houston (2/24/16)
5	Illinois-Chicago (12/5/15)
2	SC State (12/21/17)
7	2x, last W&M (11/18/17)
12	Houston (2/24/16)
3	at Stetson (12/2/15)
6	at Stetson (12/2/15)
7	at USF (1/20/16)
8	2x, last G-WU (11/15/17)
	8 7 5 2 7 12 3 6 7

## MISCELLANEOUS GAME STATS

Led to an in constant	2
Led team in scoring	2
Led team in rebounds	2
Led team in assists	4
Double Figure Points	10
Double Figure Rebounds	
Double-Doubles	
20-Point Games	1
30-Point Games	
3+ Three Pointers	1
5+ Assists	3
3+ Steals	2
3+ Blocks	

# 

7-6 | 310 | senior | center dakar, senegal | liberty christian prep

## 2018-19 HIGHS

Points	20	NKU (11/24/18)
Rebounds	12	Illinois St (12/21/18)
Assists	2	3x, last Temple (1/2/19)
Steals	1	2x, last Illinois St (12/21/18)
Blocks	6	at Missouri (12/2/18)
FG made	7	2x, last Temple (1/2/19)
FG attempts	9	Temple (1/2/19)
3FG made		
3FG attempts		
FT made	6	NKU (11/24/18)
FT attempts	15	NKU (11/24/18)

## **CAREER HIGHS**

Points	31	Miami (OH) (12/18/16)
Rebounds	17	Penn (12/12/16)
Assists	3	Md. ES (12/10/16)
Steals	2	Penn (12/12/16)
Blocks	6	3x, last at Missouri (12/2/18)
FG made	13	vs. Miss State (11/17/16)
FG attempts	17	vs. Miss State (11/17/16)
3FG made	-	
3FG attempts	1	ECU (1/3/17)
FT made	9	Miami (OH) (12/18/16)
FT attempts	15	NKU (11/24/18)

## **MISCELLANEOUS GAME STATS**

18 44  47 27 21 6 1  	
 43	
	44  47 27 21 6 1  

## KNIGHT NOTES

## 2018-19

- With 238 career blocks, he is the all-time leader at UCF in blocked shots.
- Leads The American with a 79.7 field goal percentage and would lead the nation if he qualified due to NCAA minimum field goals made
- Also leads The American and ranks fourth in the nation with 3.31 blocked shots per game
- Now has 730 career rebounds and is fifth all-time in UCF history.
- Has had four or more blocks seven times this season
- The Knights are 9-0 when Fall scores in double figures this season
- Temple 1/2: Second straight double-double and third of the year with 16 points and 11 boards
- Illinois St 12/21: Recorded second double-double of the season with 11 points and 12 boards
- Ga. Southern 12/11: Scored 14 points to with four blocked shots
- NKU 11/24: Had a season high 20 points to go with nine rebounds
- Named to Myrtle Beach Invitational All-Tournament Team
- Saint Joe's 11/16: Scored 12 points on 6-of-8 shooting with nine rebounds and four blocks
- Fullerton 11/15: Scored 12 points and had 10 rebounds for first double-double of the season
- Named Preseason Second Team All-Conference by The American
- Also named to the Kareem Abdul-Jabbar Award Preseason Watch List

## 2017-18

- Shot .736 from the field (343-466), setting a new UCF single-season record.
- Played in 16 games, starting 15 and missing 16 contests due to injury.
- Was third on the team with 11.3 points per game and second with 7.3 rebounds per outing.
- Also second on the team with 31 blocked shots.
- Twice named to The American's Weekly Honor Roll.

## GAME-BY-GAME

				Tota	al I	3-Point	ers	Free thr	OWS	F	Rebou	nds								
Opponent	Date	gs	min	fg-fga	pct	3fg-fga	pct	ft-fta	pct	off	def	tot	avg	pf	а	t/o	blk	stl	pts	avo
RIDER	11/06/	*	17	2-2	1.00	0-0	.00	0-2	.00	0	6	6	6.0	4	0	1	5	0	4	4.
FLA. ATLANTIC	11/11/	*	23	4-4	1.00	0-0	.00	1-4	.25	1	6	7	6.5	3	1	3	0	0	9	6.
vs Cal St. Fullerton	11/15/	*	20	5-7	.71	0-0	.00	2-4	.50	2	8	10	7.7	4	2	1	3	0	12	8.
vs Saint Joseph's	11/16/	*	21	6-8	.75	0-0	.00	0-0	.00	3	6	9	8.0	1	1	3	4	1	12	9.
vs Western Ky.	11/18/	*	25	6-8	.75	0-0	.00	1-9	.11	2	4	6	7.6	3	2	2	2	0	13	10.
NORTHERN KY.	11/24/	*	23	7-8	.87	0-0	.00	6-15	.40	3	6	9	7.8	3	0	1	1	0	20	11.
ALABAMA	11/29/	*	19	5-8	.62	0-0	.00	0-3	.00	2	0	2	7.0	4	0	2	4	0	10	11.
at Mizzou	12/02/	*	37	3-3	1.00	0-0	.00	0-3	.00	2	2	4	6.6	2	0	3	6	0	6	10.
GRAMBLING	12/08/	*	24	3-5	.60	0-0	.00	1-6	.16	0	8	8	6.8	2	0	2	5	0	7	10.
GA. SOUTHERN	12/11/	*	27	6-7	.85	0-0	.00	2-3	.66	3	1	4	6.5	3	0	2	4	0	14	10.
STETSON	12/16/	*	23	4-5	.80	0-0	.00	2-6	.33	2	4	6	6.5	1	0	0	5	0	10	10.
ILLINOIS ST.	12/21/	*	27	5-5	1.00	0-0	.00	1-4	.25	5	7	12	6.9	2	0	1	1	1	11	10.
TEMPLE	01/02/	*	31	7-9	.77	0-0	.00	2-6	.33	6	5	11	7.2	3	2	1	3	0	16	11.
Totals		13	317	63-79	.79	0-0	.00	18-65	.27	31	63	94	7.2	35	8	22	43	2	144	11.

Games played: 13 Minutes/game: 24.4 Points/game: 11.1 FG Pct: 79.7 FT Pct: 27.7 Rebounds/game: 7.2 Assists/game: 0.6 Turnovers/game: 1.7 Assist/turnover ratio: 0.4 Steals/game: 0.2 Blocks/game: 3.3



# COLLINSMITH

6-11 | 245 | r-sophomore | forward jacksonville, fla. | the bolles school



## **KNIGHT NOTES**

## 2018-19

- Temple 1/2: Scored 12 points with four rebounds and two steals in conference opener
- Illinois St 12/21: Came off the bench to score in double figures for the fifth time this season
- $\bullet$  Ga. Southern 12/11: Had second double-double of the season with 11 points and 10 boards
- Missouri 12/2: Scored 11 points with four rebounds
- NKU 11/24: Had seven points and tied for the team lead with nine rebounds
- WKU 11/18: Led the Knights with eight rebounds
- FAU 11/11: Struggled through foul trouble
- Rider 11/6: Recorded second career double-double with 14 points and a career high 13 rebounds 2017-18
- Sat out due to NCAA transfer rules

## 2016-17 at GW

- Started 17 of 34 games as a freshman at George Washington
- Ranked third on the team in rebounds with 4.4 per game
- Was second on the team in blocked shots with 29
- Scored in double figures in six games
- Recorded first career double-double with 12 points and a career-high 11 rebounds against Saint Joseph's (12/30)
- Scored career-high of 22 points on 8-of-13 shooting against South Florida (12/3)
- Also hit the game-winning three-pointer with 3.5 seconds left against the Bulls

## 2018-19 HIGHS

14	Rider (11/6/18)
13	Rider (11/6/18)
3	5x, last Stetson (12/16/18)
2	Temple (1/2/19)
1	3x, last Illinois St (12/21/18)
5	2x, last Temple (1/2/19)
11	vs. Fullerton (11/15/18)
2	Ga. Southern (12/11/18)
4	Ga. Southern (12/11/18)
6	Rider (11/6/18)
15	Rider (11/6/18)
	13 3 2 1 5 11 2 4 6

## GAME-BY-GAME

				Tota	1	3-Poin	ters	Free th	rows	F	Rebou	nds								
Opponent	Date	gs	min	fg-fga	pct	3fg-fga	pct	ft-fta	pct	off	def	tot	avg	pf	а	t/o	blk	stl	pts	avg
RIDER	11/06/	*	30	4-10	.40	0-1	.00	6-15	.40	6	7	13	13.0	3	3	1	1	0	14	14.0
FLA. ATLANTIC	11/11/	*	21	2-5	.40	0-1	.00	0-2	.00	1	1	2	7.5	5	3	3	0	0	4	9.
vs Cal St. Fullerton	11/15/	*	27	4-11	.36	0-2	.00	4-7	.57	2	3	5	6.7	4	1	4	0	0	12	10.
vs Saint Joseph's	11/16/	*	15	1-3	.33	0-0	.00	0-0	.00	1	2	3	5.8	2	1	2	0	1	2	8.
vs Western Ky.	11/18/	*	17	1-3	.33	0-0	.00	0-0	.00	2	6	8	6.2	4	0	2	0	0	2	6.
NORTHERN KY.	11/24/	*	23	2-6	.33	1-1	1.00	2-4	.50	2	7	9	6.7	3	2	2	0	0	7	6.
ALABAMA	11/29/	*	19	0-2	.00	0-1	.00	1-2	.50	0	6	6	6.6	2	1	1	0	0	1	6.
at Mizzou	12/02/	*	28	4-7	.57	0-1	.00	3-3	1.00	1	3	4	6.3	3	0	1	0	1	11	6.
GRAMBLING	12/08/	*	23	1-3	.33	0-0	.00	2-2	1.00	0	4	4	6.0	3	3	1	0	0	4	6.
GA. SOUTHERN	12/11/	*	19	4-8	.50	2-4	.50	1-3	.33	2	8	10	6.4	4	3	1	1	0	11	6.
STETSON	12/16/	*	19	2-3	.66	0-0	.00	4-4	1.00	0	3	3	6.1	3	3	2	0	0	8	6.
ILLINOIS ST.	12/21/		23	5-10	.50	0-1	.00	2-3	.66	2	2	4	5.9	3	0	3	1	1	12	7
TEMPLE	01/02/	*	24	5-8	.62	0-1	.00	2-2	1.00	0	4	4	5.8	3	1	1	0	2	12	7
Totals		12	288	35-79	44	3-13	23	27-47	57	19	56	75	5.8	42	21	24	3	5	100	7

## **CAREER HIGHS**

Points	22	USF (12/3/16)
Rebounds	13	Rider (11/6/18)
Assists	3	5x, last Stetson (12/16/18)
Steals	4	USF (12/3/16)
Blocks	4	Penn State (11/26/16)
FG made	8	USF (12/3/16)
FG attempts	13	USF (12/3/16)
3FG made	2 3x, la	st Ga. Southern (12/11/18)
3FG attempts	4	Ga. Southern (12/11/18)
FT made	6	Rider (11/6/18)
FT attempts	15	Rider (11/6/18)

## **MISCELLANEOUS GAME STATS**

Led team in scoring Led team in rebounds Led team in assists Double Figure Points Double Figure Rebounds Double-Doubles 20-Point Games 30-Point Games	1 7  12 4 3 1
30-Point Games	1 
3+ Three Pointers 5+ Assists	
3+ Steals 3+ Blocks	1 4

Games played: 13 Minutes/game: 22.2 Points/game: 7.7 FG Pct: 44.3 3FG Pct: 23.1 FT Pct: 57.4 Rebounds/game: 5.8 Assists/game: 1.6 Turnovers/game: 1.8 Assist/turnover ratio: 0.9 Steals/game: 0.4 Blocks/game: 0.2



## **OVERALL STATISTICS**

## Orlando's Hometown Team Statistics UCF Combined Team Statistics (as of Jan 02, 2019) All games

ALL GAMES         11-2         8-1         0-1         3-0           Intervention         Intervention         Intervention         Intervention         Intervention           ALL GAMES         10-2         7-1         0-1         3-0           Intervention         Intervention         Recounds         Intervention         Recounds           Intervention         Intervention         Intervention         Recounds         Intervention         Intervention           Intervention         Intervention         Intervention         Recounds         Intervention         Recounds           Intervention         Intervention         Intervention         Recounds         Intervention         Intervention         Intervention           Intervention         Intervention         Intervention         Intervention         Intervention         Intervention         Intervention           Intervention         Intervention         Intervention         Intervention         Intervention         Intervention         Intervention         Intervention         Intervention           Intervention         Intervention         Intervention         Intervention         Intervention         Intervention         Intervention           Interventin         Intervention         Interventin <th>CONFERENCE NON-CONFERENCE         1-0 10-2           Total           ## Player         qp-qs         min         avg         fq-fqa         fq%           01         Taylor,B.J.         13-13         440         33.8         63-149         .42           15         Dawkins,Aubrey         13-13         317         24.4         63.79         .79           02         Allen,Terrell         13-13         317         24.4         63.79         .79           02         Allen,Terrell         13-13         406         31.2         39-77         .50           35         Smith,Collin         13-12         248         22.2         35-79         .44           21         Brown,Chad         13-12         241         18.5         26-50         .52           04         DeJesus,Ceasar         12-0         186         15.5         21-42         .50           20         Bertz,Frank         13-0         146         11.2         17-45         .37           10         Griffin,Dayon         &amp;-0         9         7.0         2-7         .28           13         Renaud,Levy         3-0         6         2.0         &lt;</th> <th>3-Point           3fg-fga         3fg%           27-68         .39           25-71         .35           0-0         .00           15-28         .53           3-13         .23           0-1         .00           4-12         .33           12-32         .37           4-17         .23           1-1         1.000           1-4         .25           0-0         .00</th> <th>1-0 7-1 F-Thr fg% ft-fta .39 81-103 .35 36-44 .00 18-65 .53 19-29 .23 27-47 .00 13-24 .33 14-16 .37 4-5 .23 1-2 .000 0-0 .25 1-6 .00 0-0</th> <th>ft% 3 .78 .81 .27 .65 .57 .54 .87 .80 .50 .00 .16</th> <th>R off 6 13 31 4 19 16 4 9 1 0</th> <th>0-0 0-1 25 62 63 41 56 49 14 18 8</th> <th>tot 31 75 94 45 75 65 18 27</th> <th>2.4 5.8 7.2 3.5 5.8 5.0 1.5</th> <th>0- 3- 18 30 35 28 42 19</th> <th>-0 -0 0 0 0 0 1</th> <th>35 18 8 63</th> <th>20 21 22</th> <th>0 5 43</th> <th>11 13 2</th> <th>234 197</th> <th>18.0</th>	CONFERENCE NON-CONFERENCE         1-0 10-2           Total           ## Player         qp-qs         min         avg         fq-fqa         fq%           01         Taylor,B.J.         13-13         440         33.8         63-149         .42           15         Dawkins,Aubrey         13-13         317         24.4         63.79         .79           02         Allen,Terrell         13-13         317         24.4         63.79         .79           02         Allen,Terrell         13-13         406         31.2         39-77         .50           35         Smith,Collin         13-12         248         22.2         35-79         .44           21         Brown,Chad         13-12         241         18.5         26-50         .52           04         DeJesus,Ceasar         12-0         186         15.5         21-42         .50           20         Bertz,Frank         13-0         146         11.2         17-45         .37           10         Griffin,Dayon         &-0         9         7.0         2-7         .28           13         Renaud,Levy         3-0         6         2.0         <	3-Point           3fg-fga         3fg%           27-68         .39           25-71         .35           0-0         .00           15-28         .53           3-13         .23           0-1         .00           4-12         .33           12-32         .37           4-17         .23           1-1         1.000           1-4         .25           0-0         .00	1-0 7-1 F-Thr fg% ft-fta .39 81-103 .35 36-44 .00 18-65 .53 19-29 .23 27-47 .00 13-24 .33 14-16 .37 4-5 .23 1-2 .000 0-0 .25 1-6 .00 0-0	ft% 3 .78 .81 .27 .65 .57 .54 .87 .80 .50 .00 .16	R off 6 13 31 4 19 16 4 9 1 0	0-0 0-1 25 62 63 41 56 49 14 18 8	tot 31 75 94 45 75 65 18 27	2.4 5.8 7.2 3.5 5.8 5.0 1.5	0- 3- 18 30 35 28 42 19	-0 -0 0 0 0 0 1	35 18 8 63	20 21 22	0 5 43	11 13 2	234 197	18.0
NON-CONFERENCE         10-2         7-1         0-1         3-0           Total         3 Point         F Throw         Rebounds           17         10-1         13-13         440         33.8         61.3         39.8         11.3         78.6         62.5         31.2.4         18.0         35.2         10.5         10.8         11.234         18.0         35.2         10.0         18.2         15.1         13.13         440         32.5         38.41         31.3         12.7         15.0         35.2         10.0         13.2         12.7         15.0         35.2         10.0         13.42         12.41         11.234	NON-CONFERENCE         Total           Total           ##         Player         gp-gs         min         avg         fg-fga         fg%           01         Taylor,B.J.         13-13         440         33.8         63-149         .42           15         Dawkins,Aubrey         13-13         4140         33.4         68-149         .45           24         Fall,Tacko         13-13         317         2.4.4         63-79         .79           02         Allen,Terrell         13-13         406         31.2         39-77         .50           35         Smith,Collin         13-12         288         22.2         35-79         .44           21         Brown,Chad         13-1         241         18.5         26-50         .52           04         DeJesus,Ceasar         12-0         186         15.5         21-42         .50           20         Bertz,Frank         13-0         146         11.2         17-45         .37           10         Griffin,Dayon         8-0         98         12.3         9-25         .36           12         Grant,Xavier         3-0         6	3-Point           3fg-fga         3fg%           27-68         .39           25-71         .35           0-0         .00           15-28         .53           3-13         .23           0-1         .00           4-12         .33           12-32         .37           4-17         .23           1-1         1.000           1-4         .25           0-0         .00	7-1           fg%         ft-fta           .39         81-103           .35         36-44           .00         18-65           .53         19-29           .23         27-47           .00         13-24           .33         14-16           .37         4-5           .23         1-2           .000         0-0           .25         1-6           .00         0-0	ft% 3 .78 .81 .27 .65 .57 .54 .87 .80 .50 .00 .16	R off 6 13 31 4 19 16 4 9 1 0	D-1 def 25 62 63 41 56 49 14 18 8	tot 31 75 94 45 75 65 18 27	2.4 5.8 7.2 3.5 5.8 5.0 1.5	23. pf 18 30 35 28 42 19	-0 0 0 0 0 1	35 18 8 63	20 21 22	0 5 43	11 13 2	234 197	18.0
Total         3-Point         F-Throw         Rebounds           #* Player         op qs min avg fa fas         fg% 3fg fas 3fg	##       Player       gp-qs       min       avg       fq-fqa       fq%         01       Taylor,B.J.       13-13       440       33.8       63-149       42         15       Dawkins,Aubrey       13-13       434       33.4       68-149       45         24       Fall,Tacko       13-13       317       24.4       63-79       .79         02       Allen,Terrell       13-13       406       31.2       39-77       .50         35       Smith,Collin       13-12       288       22.2       35-79       .44         21       Brown,Chad       13-1       24.1       18.5       26-50       .52         04       DeJesus,Ceasar       12-0       186       15.5       21-42       .50         20       Bertz,Frank       13-0       146       11.2       17-45       .37         10       Griffin,Dayon       8-0       98       12.3       9-25       .36         12       Grant,Xavier       3-0       6       2.0       0-2       .00         25       Anders,Ryan       3-0       6       2.0       0-2       .00         26       Anders,Ryan       3-0 <t< td=""><td>3-Point           3fg-fga         3fg%           27-68         .39           25-71         .35           0-0         .00           15-28         .53           3-13         .23           0-1         .00           4-12         .33           12-32         .37           4-17         .23           1-1         1.000           1-4         .25           0-0         .00</td><td>F-Thr           fg%         ft-fta           .39         81-103           .35         36-44           .00         18-65           .53         19-29           .23         27-47           .00         13-24           .33         14-16           .37         4-5           .23         1-2           .000         0-0           .25         1-6           .00         0-0</td><td>ft% 3 .78 .81 .27 .65 .57 .54 .87 .80 .50 .00 .16</td><td>R off 13 31 4 19 16 4 9 1 0</td><td>debou 25 62 63 41 56 49 14 18 8</td><td>tot 31 75 94 45 75 65 18 27</td><td>2.4 5.8 7.2 3.5 5.8 5.0 1.5</td><td>pf 18 30 35 28 42 19</td><td>d q 0 0 0 0 1</td><td>35 18 8 63</td><td>20 21 22</td><td>0 5 43</td><td>11 13 2</td><td>234 197</td><td>18.0</td></t<>	3-Point           3fg-fga         3fg%           27-68         .39           25-71         .35           0-0         .00           15-28         .53           3-13         .23           0-1         .00           4-12         .33           12-32         .37           4-17         .23           1-1         1.000           1-4         .25           0-0         .00	F-Thr           fg%         ft-fta           .39         81-103           .35         36-44           .00         18-65           .53         19-29           .23         27-47           .00         13-24           .33         14-16           .37         4-5           .23         1-2           .000         0-0           .25         1-6           .00         0-0	ft% 3 .78 .81 .27 .65 .57 .54 .87 .80 .50 .00 .16	R off 13 31 4 19 16 4 9 1 0	debou 25 62 63 41 56 49 14 18 8	tot 31 75 94 45 75 65 18 27	2.4 5.8 7.2 3.5 5.8 5.0 1.5	pf 18 30 35 28 42 19	d q 0 0 0 0 1	35 18 8 63	20 21 22	0 5 43	11 13 2	234 197	18.0
# Player         op.gs         min         sourd         figs         figs         off         def         for         and         off         def         figs         off         def         for         and         off         def         figs         off         def         for         and         as         off         def         for         a         in bik sith         pis         and         a         in bik sith         pis         and         a         in bik sith         pis         and         a         in bik sith         pis         a         a         bit         a         in bik sith         pis         a         a         in bik sith         pis         a </td <td>##         Player         gp-gs         min         avg         fg-fga         fg%           01         Taylor,B.J.         13-13         440         33.8         63-149         .42           15         Dawkins,Aubrey         13-13         440         33.4         68-149         .42           15         Dawkins,Aubrey         13-13         317         24.4         63-79         .79           24         Fall,Tacko         13-13         317         24.4         63-79         .79           02         Allen,Terrell         13-13         406         31.2         39-77         .50           35         Smith,Collin         13-12         248         22.2         35-79         .44           21         Brown,Chad         13-1         241         18.5         26-50         .52           04         DeJesus,Ceasar         12-0         186         15.5         21-42         .50           20         Bertz,Frank         13-0         146         11.2         17-45         .37           10         Griffin,Dayon         8-0         98         12.3         9-25         .36           12         Grant,Xavier         3-0</td> <td>3fg-fga         3fg%           27-68         .39           25-71         .35           0-0         .00           15-28         .53           3-13         .23           0-1         .00           4-12         .33           12-32         .37           4-17         .23           1-1         1.000           1-4         .25           0-0         .00</td> <td>fg%         ft-fta           .39         81-103           .35         36-44           .00         18-65           .53         19-29           .23         27-47           .00         13-24           .33         14-16           .37         4-5           .23         1-2           .000         0-0           .25         1-6           .00         0-0</td> <td>ft% 3 .78 .81 .27 .65 .57 .54 .87 .80 .50 .00 .16</td> <td>off 6 13 31 4 19 16 4 9 1 0</td> <td>def 25 62 63 41 56 49 14 18 8</td> <td>tot 31 75 94 45 75 65 18 27</td> <td>2.4 5.8 7.2 3.5 5.8 5.0 1.5</td> <td>18 30 35 28 42 19</td> <td>0 0 0 0</td> <td>35 18 8 63</td> <td>20 21 22</td> <td>0 5 43</td> <td>11 13 2</td> <td>234 197</td> <td>18.0</td>	##         Player         gp-gs         min         avg         fg-fga         fg%           01         Taylor,B.J.         13-13         440         33.8         63-149         .42           15         Dawkins,Aubrey         13-13         440         33.4         68-149         .42           15         Dawkins,Aubrey         13-13         317         24.4         63-79         .79           24         Fall,Tacko         13-13         317         24.4         63-79         .79           02         Allen,Terrell         13-13         406         31.2         39-77         .50           35         Smith,Collin         13-12         248         22.2         35-79         .44           21         Brown,Chad         13-1         241         18.5         26-50         .52           04         DeJesus,Ceasar         12-0         186         15.5         21-42         .50           20         Bertz,Frank         13-0         146         11.2         17-45         .37           10         Griffin,Dayon         8-0         98         12.3         9-25         .36           12         Grant,Xavier         3-0	3fg-fga         3fg%           27-68         .39           25-71         .35           0-0         .00           15-28         .53           3-13         .23           0-1         .00           4-12         .33           12-32         .37           4-17         .23           1-1         1.000           1-4         .25           0-0         .00	fg%         ft-fta           .39         81-103           .35         36-44           .00         18-65           .53         19-29           .23         27-47           .00         13-24           .33         14-16           .37         4-5           .23         1-2           .000         0-0           .25         1-6           .00         0-0	ft% 3 .78 .81 .27 .65 .57 .54 .87 .80 .50 .00 .16	off 6 13 31 4 19 16 4 9 1 0	def 25 62 63 41 56 49 14 18 8	tot 31 75 94 45 75 65 18 27	2.4 5.8 7.2 3.5 5.8 5.0 1.5	18 30 35 28 42 19	0 0 0 0	35 18 8 63	20 21 22	0 5 43	11 13 2	234 197	18.0
1       13.13       440.33.8       63.149       42       27.68       39.81.103       78.6       25.7       13.6       27.5       58.8       0.0       18       21.5       19.7       15.2         24       Fall, Tacko       13.13       317.24.4       65.79       79.0       0.00       18.65       27.7       15.7       15.7       15.7       15.7       15.2       15.3       19.29       65.7       14.41       45.8       16.8       24.7       11.1       24.1       12.1       24.3       14.1       12.1       24.8       14.1       28.7       15.0       15.2       14.1       14.1       15.7       14.1       14.1       14.1       14.1       14.1       14.1       14.1       14.1       15.0       14.1       14.1       16.0       12.1       15.0       16.0       10.0       14.1       14.1       16.0       16.0       12.1       15.0       16.0       10.0       10.0       10.0       11.0       16.0       10.0       10.0       10.0       10.0       10.0       10.0       10.0       10.0       10.0       10.0       10.0       10.0       10.0       10.0       10.0       10.0       10.0       10.0       10.0       <	01       Taylor,B.J.       13-13       440       33.8       63-149       .42         15       Dawkins,Aubrey       13-13       434       33.4       68-149       .45         24       Fall,Tacko       13-13       317       24.4       63-79       .79         02       Allen,Terrell       13-13       406       31.2       39-77       .50         35       Smith,Collin       13-12       288       22.2       35-79       .44         21       Brown,Chad       13-1       241       18.5       26-50       .52         04       DeJesus,Ceasar       12-0       186       15.5       21-42       .50         20       Bertz,Frank       13-0       146       11.2       17-45       .37         10       Griffin,Dayon       8-0       98       12.3       9-25       .36         12       Grant,Xavier       3-0       6       2.0       1-1       1.000         22       McSpadden,Chanc       7-0       49       7.0       2-7       .28         13       Renaud,Levy       3-0       7       2.3       0-2       .00         Team       Total       13 <td>27-68         .39           25-71         .35           0-0         .00           15-28         .53           3-13         .23           0-1         .00           4-12         .33           12-32         .37           4-17         .23           1-1         1.000           1-4         .25           0-0         .00</td> <td>.39         81-103           .35         36-44           .00         18-65           .53         19-29           .23         27-47           .00         13-24           .33         14-16           .37         4-5           .23         1-2           .000         0-0           .25         1-6           .00         0-0</td> <td>3 .78 .81 .27 .65 .57 .54 .87 .80 .50 .00 .16</td> <td>6 13 31 4 19 16 4 9 1 0</td> <td>25 62 63 41 56 49 14 18 8</td> <td>31 75 94 45 75 65 18 27</td> <td>2.4 5.8 7.2 3.5 5.8 5.0 1.5</td> <td>18 30 35 28 42 19</td> <td>0 0 0 0</td> <td>35 18 8 63</td> <td>20 21 22</td> <td>0 5 43</td> <td>11 13 2</td> <td>234 197</td> <td>18.0</td>	27-68         .39           25-71         .35           0-0         .00           15-28         .53           3-13         .23           0-1         .00           4-12         .33           12-32         .37           4-17         .23           1-1         1.000           1-4         .25           0-0         .00	.39         81-103           .35         36-44           .00         18-65           .53         19-29           .23         27-47           .00         13-24           .33         14-16           .37         4-5           .23         1-2           .000         0-0           .25         1-6           .00         0-0	3 .78 .81 .27 .65 .57 .54 .87 .80 .50 .00 .16	6 13 31 4 19 16 4 9 1 0	25 62 63 41 56 49 14 18 8	31 75 94 45 75 65 18 27	2.4 5.8 7.2 3.5 5.8 5.0 1.5	18 30 35 28 42 19	0 0 0 0	35 18 8 63	20 21 22	0 5 43	11 13 2	234 197	18.0
15       Darkins Aubrey       13       13       42       78       36       36       44       13       62       76       83       0       18       21       51       13       17       15.2         24       Fall,Tacko       13-13       317244       63-79       .79       0-0       00       18-65       .27       31       63       94       7.2       35       0       8       22       32       144       11.1         02       Allen,Terrell       13-13       317244       63       77       50       15.2       53       19-29       65       4       14       15       10       16       12       14       12       6       65       50       00       10       17       16       0       16       12       17       5       65       1       10       16       12       17       5       65       1       10       16       12       17       5       13       17       23       17       7       18       0       1       1       10       16       12       15       0       1       1       12       12       11       10       0       0 <td>15       Dawkins,Aubrey       13-13       434 33.4       68-149       .45         24       Fall,Tacko       13-13       317 24.4       63-79       .79         02       Allen,Terrell       13-13       406 31.2       39-77       .50         35       Smith,Collin       13-12       288 22.2       35-79       .44         21       Brown,Chad       13-1       241 18.5       26-50       .52         04       DeJesus,Ceasar       12-0       186 15.5       21-42       .50         20       Bertz,Frank       13-0       146 11.2       17-45       .37         10       Griffin,Dayon       8-0       98 12.3       9-25       .36         12       Grant,Xavier       3-0       6       2.0       1-1       1.000         22       McSpadden,Chanc       7-0       49       7.0       2-7       .28         13       Renaud,Levy       3-0       7       2.3       0-2       .00         25       Anders,Ryan       3-0       6       2.0       0-2       .00         26       Anders,Ryan       3-0       6       2.0       0-2       .00         26       Anders,Ry</td> <td>25-71         .35           0-0         .00           15-28         .53           3-13         .23           0-1         .00           4-12         .33           12-32         .37           4-17         .23           1-1         1.000           1-4         .25           0-0         .00</td> <td>.35         36-44           .00         18-65           .53         19-29           .23         27-47           .00         13-24           .33         14-16           .37         4-5           .23         1-2           .000         0-0           .25         1-6           .00         0-0</td> <td>.81 .27 .65 .57 .54 .87 .80 .50 .00 .16</td> <td>13 31 4 19 16 4 9 1 0</td> <td>62 63 41 56 49 14 18 8</td> <td>75 94 45 75 65 18 27</td> <td>5.8 7.2 3.5 5.8 5.0 1.5</td> <td>30 35 28 42 19</td> <td>0 0 0 1</td> <td>18 8 63</td> <td>21 22</td> <td>5 43</td> <td>13 2</td> <td>197</td> <td></td>	15       Dawkins,Aubrey       13-13       434 33.4       68-149       .45         24       Fall,Tacko       13-13       317 24.4       63-79       .79         02       Allen,Terrell       13-13       406 31.2       39-77       .50         35       Smith,Collin       13-12       288 22.2       35-79       .44         21       Brown,Chad       13-1       241 18.5       26-50       .52         04       DeJesus,Ceasar       12-0       186 15.5       21-42       .50         20       Bertz,Frank       13-0       146 11.2       17-45       .37         10       Griffin,Dayon       8-0       98 12.3       9-25       .36         12       Grant,Xavier       3-0       6       2.0       1-1       1.000         22       McSpadden,Chanc       7-0       49       7.0       2-7       .28         13       Renaud,Levy       3-0       7       2.3       0-2       .00         25       Anders,Ryan       3-0       6       2.0       0-2       .00         26       Anders,Ryan       3-0       6       2.0       0-2       .00         26       Anders,Ry	25-71         .35           0-0         .00           15-28         .53           3-13         .23           0-1         .00           4-12         .33           12-32         .37           4-17         .23           1-1         1.000           1-4         .25           0-0         .00	.35         36-44           .00         18-65           .53         19-29           .23         27-47           .00         13-24           .33         14-16           .37         4-5           .23         1-2           .000         0-0           .25         1-6           .00         0-0	.81 .27 .65 .57 .54 .87 .80 .50 .00 .16	13 31 4 19 16 4 9 1 0	62 63 41 56 49 14 18 8	75 94 45 75 65 18 27	5.8 7.2 3.5 5.8 5.0 1.5	30 35 28 42 19	0 0 0 1	18 8 63	21 22	5 43	13 2	197	
24       Fail, Tacko       13-3       312       24/8       379       79       0-0       00       18-65       27       31       63       72       35       0       8       22       42       14       11.1         02       Allen, Terrell       13-13       406 31.2       39-77       .50       15-28       53       19-29       .65       4       41       45       3.5       20       0       18       0       14       12       2       12       12       2       12       12       2       3       10       16       15       52       -1       .00       13-24       54       16       49       65       15       11       0       16       12       15       0       6       0       50       0       12       15       0       16       12       15       0       16       12       15       0       16       12       15       0       16       12       15       0       16       12       15       0       0       0       0       0       0       0       0       0       0       0       0       0       0       0       0       0	24       Fall, Tacko       13-13       317       24.4       63.79       .79         02       Allen, Terrell       13-13       406       31.2       39-77       .50         35       Smith, Collin       13-12       288       22.2       35-79       .44         21       Brown, Chad       13-1       241       18.5       26-50       .52         04       DeJesus, Ceasar       12-0       186       15.5       21-42       .50         20       Bertz, Frank       13-0       146       11.2       17-45       .37         10       Griffin, Dayon       8-0       98       12.3       9-25       .36         12       Grant, Xavier       3-0       6       2.0       1-1       1.000         22       McSpadden, Chanc       7-0       49       7.0       2-7       .28         13       Renaud, Levy       3-0       7       2.3       0-2       .00         25       Anders, Ryan       3-0       6       2.0       0-2       .00         14       Total       13       2621       304-790       .38         7       Total       13       2621	0-0         .00           15-28         .53           3-13         .23           0-1         .00           4-12         .33           12-32         .37           4-17         .23           1-1         1.000           1-4         .25           0-0         .00	.00         18-65           .53         19-29           .23         27-47           .00         13-24           .33         14-16           .37         4-5           .23         1-2           .000         0-0           .25         1-6           .00         0-0	.27 .65 .57 .54 .87 .80 .50 .00 .16	31 4 19 16 4 9 1 0	63 41 56 49 14 18 8	94 45 75 65 18 27	7.2 3.5 5.8 5.0 1.5	35 28 42 19	0 0 1	8 63	22	43	2		
02       Allen, Terrell       13-13       406 31.2       39-77       50       15-28       53       19-29       65       4       41       41       112       8.6         35       Smith, Collin       13-12       2882.2       35-79       .44       3-13       23       27-47       .57       19       56       5.8       42       1       21       24       3       51       0       65       50       10       15       16       15       5       10       17.5       50       16       5       50       10       16       12       17       50       16       15       17       23       14       14       18       18       11       0       16       12       1       5       60       50       0       0       0       10       16       12       1       5       60       50       0 <t< td=""><td>02       Allen, Terrell       13-13       406 31.2       39-77       .50         35       Smith, Collin       13-12       288 22.2       35-79       .44         21       Brown, Chad       13-1       241 18.5       26-50       .52         04       De Jesus, Ceasar       12-0       186 15.5       21-42       .50         20       Bertz, Frank       13-0       146 11.2       17-45       .37         10       Griffin, Dayon       8-0       98 12.3       9-25       .36         12       Grant, Xavier       3-0       6       2.0       1-1       1.000         22       McSpadden, Chanc       7-0       49       7.0       2-7       .28         13       Renaud, Levy       3-0       7       2.3       0-2       .00         25       Anders, Ryan       3-0       6       2.0       0-2       .00         26       Anders, Ryan       3-0       6       2.0       0-2       .00         7       13       2621       304-790       .38         7       Total       13       2621       304-790       .38         Scoring margin       +12.7       -<td>15-28         .53           3-13         .23           0-1         .00           4-12         .33           12-32         .37           4-17         .23           1-1         1.000           1-4         .25           0-0         .00</td><td>.5319-29.2327-47.0013-24.3314-16.374-5.231-2.0000-0.251-6.000-0</td><td>.65 .57 .54 .87 .80 .50 .00 .16</td><td>4 19 16 4 9 1 0</td><td>41 56 49 14 18 8</td><td>45 75 65 18 27</td><td>3.5 5.8 5.0 1.5</td><td>28 42 19</td><td>0 1</td><td>63</td><td></td><td></td><td></td><td>111</td><td>15.2</td></td></t<>	02       Allen, Terrell       13-13       406 31.2       39-77       .50         35       Smith, Collin       13-12       288 22.2       35-79       .44         21       Brown, Chad       13-1       241 18.5       26-50       .52         04       De Jesus, Ceasar       12-0       186 15.5       21-42       .50         20       Bertz, Frank       13-0       146 11.2       17-45       .37         10       Griffin, Dayon       8-0       98 12.3       9-25       .36         12       Grant, Xavier       3-0       6       2.0       1-1       1.000         22       McSpadden, Chanc       7-0       49       7.0       2-7       .28         13       Renaud, Levy       3-0       7       2.3       0-2       .00         25       Anders, Ryan       3-0       6       2.0       0-2       .00         26       Anders, Ryan       3-0       6       2.0       0-2       .00         7       13       2621       304-790       .38         7       Total       13       2621       304-790       .38         Scoring margin       +12.7       - <td>15-28         .53           3-13         .23           0-1         .00           4-12         .33           12-32         .37           4-17         .23           1-1         1.000           1-4         .25           0-0         .00</td> <td>.5319-29.2327-47.0013-24.3314-16.374-5.231-2.0000-0.251-6.000-0</td> <td>.65 .57 .54 .87 .80 .50 .00 .16</td> <td>4 19 16 4 9 1 0</td> <td>41 56 49 14 18 8</td> <td>45 75 65 18 27</td> <td>3.5 5.8 5.0 1.5</td> <td>28 42 19</td> <td>0 1</td> <td>63</td> <td></td> <td></td> <td></td> <td>111</td> <td>15.2</td>	15-28         .53           3-13         .23           0-1         .00           4-12         .33           12-32         .37           4-17         .23           1-1         1.000           1-4         .25           0-0         .00	.5319-29.2327-47.0013-24.3314-16.374-5.231-2.0000-0.251-6.000-0	.65 .57 .54 .87 .80 .50 .00 .16	4 19 16 4 9 1 0	41 56 49 14 18 8	45 75 65 18 27	3.5 5.8 5.0 1.5	28 42 19	0 1	63				111	15.2
35       Smith, Collin       13-12       288       22.2       35-79       .44       3-13       23       27-47       .57       19       56       75       5.8       42       1       21       24       3       5       100       7.7         12       Town, Chad       13-1       241       18.5       26-50       1.2       1.1       16       45       1.4       14       18       1.5       1       1.6       6       5.0       19       1       8       8       17       5       6       5.0       10       1       1.0       1.0       1       1.0       1.0       1.0       1.0       1.0       1.0       1.0       1.0       0.0	35       Smith,Collin       13-12       288       22.2       35-79       .44         21       Brown,Chad       13-1       241       18.5       26-50       .52         04       DeJesus,Ceasar       12-0       186       15.5       21-42       .50         20       Bertz,Frank       13-0       146       11.2       17-45       .37         10       Griffin,Dayon       8-0       98       12.3       9-25       .36         12       Grant,Xavier       3-0       6       2.0       1-1       1.000         22       McSpadden,Chanc       7-0       49       7.0       2-7       .28         13       Renaud,Levy       3-0       7       2.3       0-2       .00         25       Anders,Ryan       3-0       6       2.0       0-2       .00         Team       13       2624       344-707       .48         Opponents       13       2621       304-790       .38         TEAM STATISTICS       UCF       OPP         SCORING       994       829       Points per game       76.5       63.8         Scoring margin       +12.7       -       - <td>3-13         .23           0-1         .00           4-12         .33           12-32         .37           4-17         .23           1-1         1.000           1-4         .25           0-0         .00</td> <td>.23         27-47           .00         13-24           .33         14-16           .37         4-5           .23         1-2           .000         0-0           .25         1-6           .00         0-0</td> <td>.57 .54 .87 .80 .50 .00 .16</td> <td>19 16 4 9 1</td> <td>56 49 14 18 8</td> <td>75 65 18 27</td> <td>5.8 5.0 1.5</td> <td>42 19</td> <td>1</td> <td></td> <td>18</td> <td>0</td> <td></td> <td>144</td> <td>11.1</td>	3-13         .23           0-1         .00           4-12         .33           12-32         .37           4-17         .23           1-1         1.000           1-4         .25           0-0         .00	.23         27-47           .00         13-24           .33         14-16           .37         4-5           .23         1-2           .000         0-0           .25         1-6           .00         0-0	.57 .54 .87 .80 .50 .00 .16	19 16 4 9 1	56 49 14 18 8	75 65 18 27	5.8 5.0 1.5	42 19	1		18	0		144	11.1
21       Brown,Chad       13-1       241       18.5       26-50       .52       0-1       00       13-24       .54       16       49       65       5.0       19       1       8       8       17       5       65       5.0         04       DeJesus, Ceasar       12-0       18615, 5       21-42       .50       4-12       .33       14-16       .87       4       14       18       1.5       1       0       16       12       1       5       0       8.0       9.8       3       1       2.3       1.2       .50       1       8       9       1.1       1.6       0 <td>21       Brown,Chad       13-1       241 18.5       26-50       .52         04       DeJesus,Ceasar       12-0       186 15.5       21-42       .50         20       Bertz,Frank       13-0       146 11.2       17-45       .37         10       Griffin,Dayon       8-0       98 12.3       9-25       .36         12       Grant,Xavier       3-0       6       2.0       1-1       1.000         22       McSpadden,Chanc       7-0       49       7.0       2-7       .28         13       Renaud,Levy       3-0       7       2.3       0-2       .00         25       Anders,Ryan       3-0       6       2.0       0-2       .00         146       11.2       304-790       .38       .38         Tetam         Total       13       2624       344-707       .48         Opponents       13       2621       304-790       .38         Tetam         Total       13       2624       344-707       .48         Opponents       13       2621       304-790       .38         Scoring margin       +12.7</td> <td>0-1         .00           4-12         .33           12-32         .37           4-17         .23           1-1         1.000           1-4         .25           0-0         .00</td> <td>.0013-24.3314-16.374-5.231-2.0000-0.251-6.000-0</td> <td>.54 .87 .80 .50 .00 .16</td> <td>16 4 9 1 0</td> <td>49 14 18 8</td> <td>65 18 27</td> <td>5.0 1.5</td> <td>19</td> <td></td> <td>21</td> <td></td> <td>0</td> <td>14</td> <td>112</td> <td>8.6</td>	21       Brown,Chad       13-1       241 18.5       26-50       .52         04       DeJesus,Ceasar       12-0       186 15.5       21-42       .50         20       Bertz,Frank       13-0       146 11.2       17-45       .37         10       Griffin,Dayon       8-0       98 12.3       9-25       .36         12       Grant,Xavier       3-0       6       2.0       1-1       1.000         22       McSpadden,Chanc       7-0       49       7.0       2-7       .28         13       Renaud,Levy       3-0       7       2.3       0-2       .00         25       Anders,Ryan       3-0       6       2.0       0-2       .00         146       11.2       304-790       .38       .38         Tetam         Total       13       2624       344-707       .48         Opponents       13       2621       304-790       .38         Tetam         Total       13       2624       344-707       .48         Opponents       13       2621       304-790       .38         Scoring margin       +12.7	0-1         .00           4-12         .33           12-32         .37           4-17         .23           1-1         1.000           1-4         .25           0-0         .00	.0013-24.3314-16.374-5.231-2.0000-0.251-6.000-0	.54 .87 .80 .50 .00 .16	16 4 9 1 0	49 14 18 8	65 18 27	5.0 1.5	19		21		0	14	112	8.6
04       DeJesus, Ceasar       12-0       186 15.5       21-42       .50       4-12       .33       14-16       .87       4       14       18       1.5       11       0       16       12       1       5       60       5.0         20       Bertz, Frank       13-0       146 11.2       17 + 45       .37       12-2       .37       4-5       .80       9       18       27       1.1       15       0       8       1       2.2       2.2       .2       .1       1.5       0       8       1       2.2       2.2       .2       .2       .1       1.0       0	04       DeJesus,Ceasar       12-0       186       15.5       21-42       .50         20       Bertz,Frank       13-0       146       11.2       17-45       .37         10       Griffin,Dayon       8-0       98       12.3       9-25       .36         12       Grant,Xavier       3-0       6       2.0       1-1       1.000         22       McSpadden,Chanc       7-0       49       7.0       2-7       .28         13       Renaud,Levy       3-0       7       2.3       0-2       .00         25       Anders,Ryan       3-0       6       2.0       0-2       .00         25       Anders,Ryan       3-0       6       2.0       0-2       .00         7       Total       13       2624       344-707       .48         0pponents       13       2621       304-790       .38         Total       13       2624       344-707       .48         0pponents       13       2621       304-790       .38         Total	4-12         .33           12-32         .37           4-17         .23           1-1         1.000           1-4         .25           0-0         .00	.3314-16.374-5.231-2.0000-0.251-6.000-0	.87 .80 .50 .00 .16	4 9 1 0	14 18 8	18 27	1.5		1	21	24	3	5	100	7.7
20       Bertz, Frank       13-0       146 11.2       17-45       37       12-32       37       4-5       80       9       18       27       2.1       15       0       7       6       0       9       50       3.8         10       Griffin, Dayon       8-0       98 12.3       9-25       3.6       4.17       23       1-2       5.0       1       8       9       1.1       5       0       8       3       1       2       2.3       2.9       2.9         12       Grant, Xavier       3-0       6       2.0       1.1       1.000       1.0       0	20       Bertz,Frank       13-0       146 11.2       17-45       .37         10       Griffin,Dayon       8-0       98 12.3       9-25       .36         12       Grant,Xavier       3-0       6       2.0       1-1       1.000         22       McSpadden,Chanc       7-0       49       7.0       2-7       .28         13       Renaud,Levy       3-0       7       2.3       0-2       .00         25       Anders,Ryan       3-0       6       2.0       0-2       .00         25       Anders,Ryan       3-0       6       2.0       0-2       .00         26       Anders,Ryan       3-0       6       2.0       0-2       .00         14       Total       13       2621       304-790       .38         Total       13       2621       304-790       .38         Total       13       2621       304-790       .38         Total	12-32         .37           4-17         .23           1-1         1.000           1-4         .25           0-0         .00	.374-5.231-2.0000-0.251-6.000-0	.80 .50 .00 .16	9 1 0	18 8	27		11		8	8	17	5	65	5.0
10       Griffin,Dayon       8-0       9812.3       9-25       .36       4-17       .23       1-2       .50       1       8       9       1.1       5       0       8       3       1       2       23       2.9         12       Grant,Xavier       3-0       6       2.0       1-1       1.000       0-0       0.0       0	10       Griffin,Dayon       8-0       98 12.3       9-25       .36         12       Grant,Xavier       3-0       6       2.0       1-1       1.000         22       McSpadden,Chanc       7-0       49       7.0       2-7       .28         13       Renaud,Levy       3-0       7       2.3       0-2       .00         25       Anders,Ryan       3-0       6       2.0       0-2       .00         Team	4-17.231-11.0001-4.250-0.00	.23 1-2 .000 0-0 .25 1-6 .00 0-0	.50 .00 .16	1 0	8		2.1		0	16	12	1	5	60	5.0
10       Griffin,Dayon       8-0       98 12.3       9-25       .36       4-17       .23       1-2       .50       1       8       9       1.1       5       0       8       3       1       2       2.3       2.9         12       Grant,Xavier       3-0       6       2.0       1-1       1.000       1-1       1.000       0	10       Griffin,Dayon       8-0       98 12.3       9-25       .36         12       Grant,Xavier       3-0       6       2.0       1-1       1.000         22       McSpadden,Chanc       7-0       49       7.0       2-7       .28         13       Renaud,Levy       3-0       7       2.3       0-2       .00         25       Anders,Ryan       3-0       6       2.0       0-2       .00         Team	1-1 1.000 1-4 .25 0-0 .00	.000 0-0 .25 1-6 .00 0-0	.00 .16	0		٥		15	0	7	6	0	9	50	3.8
12       Grant,Xavier       3-0       6       2.0       1-1       1.000       1-1       1.000       0-0       0.0       0       1       1       0.3       0	12       Grant,Xavier       3-0       6       2.0       1-1       1.000         22       McSpadden,Chanc       7-0       49       7.0       2-7       .28         13       Renaud,Levy       3-0       7       2.3       0-2       .00         25       Anders,Ryan       3-0       6       2.0       0-2       .00         Team	1-4 .25 0-0 .00	.25 1-6 .00 0-0	.16		1	3	1.1	5	0	8	3	1	2	23	2.9
22       McSpadden, Chanc       7-0       49       7.0       2-7       .28       1-4       .25       1-6       .16       3       10       13       1.9       5       0       3       3       0       1       6       0.9         13       Renaud,Levy       3-0       6       2.0       0-2       .00       0-0       0.0       0	22       McSpadden,Chanc       7-0       49       7.0       2-7       .28         13       Renaud,Levy       3-0       7       2.3       0-2       .00         25       Anders,Ryan       3-0       6       2.0       0-2       .00         Team         Total       13       2624       344-707       .48         Opponents       13       2621       304-790       .38         TEAM STATISTICS       UCF       OPP         SCORING       994       829       Points per game       76.5       63.8         Scoring margin       +12.7       -       -       FIELD GOALS-ATT       344-707       304-790         Field goal pct       .487       .385       3       POINT FG-ATT       92-248       99-302         3-point FG pct       .371       .328       3-pt FG made per gam       7.1       7.6         FREE THROWS-ATT       214-341       122-210       Free throw pct       .628       .581         F-Throws made per ga       16.5       9.4       REBOUNDS       517       449         Rebounds per game       39.8       34.5       Reboundig margin       +5.2       -     <	1-4 .25 0-0 .00	.00 0-0		3		1	0.3	0	0	0	0	0	0	3	1.0
13       Renaud, Levy       3-0       7       2.3       0-2       0.0       0-0       0.0       0       0       0.0       1       0	13       Renaud,Levy       3-0       7       2.3       0-2       .00         25       Anders,Ryan       3-0       6       2.0       0-2       .00         Tetam         Total       13       2624       344-707       .48         Opponents       13       2621       304-790       .38         TEAM STATISTICS       UCF       OPP         SCORING       994       829       Points per game       76.5       63.8         Scoring margin       +12.7       -       -       -         FIELD GOALS-ATT       344-707       304-790       -         Field goal pct       .487       .385       3       POINT FG-ATT       92-248       99-302         3-point FG pct       .371       .328       3-pt FG made per gam       7.1       7.6         FREE THROWS-ATT       214-341       122-210       Free throw pct       .628       .581         F-Throws made per ga       16.5       9.4       REBOUNDS       517       449         Rebounds per game       39.8       34.5       Rebounds per game       39.8       34.5         Rebounds per game       14.4       13.0       10	0-0 .00	.00 0-0			10	13	1.9	5	0	3	3	0	1	6	0.9
25       Anders,Ryan       3-0       6       2.0       0-2       0.0       0-1       1.0       0.0       0       1       1       0.3       0 <th< td=""><td>25 Anders,Ryan       3-0       6       2.0       0-2       .00         Team         Total       13       2624       344-707       .48         Opponents       13       2621       304-790       .38         TEAM STATISTICS       UCF       OPP         SCORING       994       829         Points per game       76.5       63.8         Scoring margin       +12.7       -         FIELD GOALS-ATT       344-707       304-790         Field goal pct       .487       .385         3 POINT FG-ATT       92-248       99-302         3-point FG pct       .371       .328         3-pt FG made per gam       7.1       7.6         FREE THROWS-ATT       214-341       122-210         Free throw pct       .628       .581         F-Throws made per ga       16.5       9.4         REBOUNDS       517       449         Rebounds per game       39.8       34.5         Rebounding margin       +5.2       -         ASSISTS       187       169         Assists per game       14.4       13.0         TURNOVERS       145</td><td></td><td></td><td>.00</td><td>0</td><td></td><td></td><td></td><td>2</td><td>0</td><td>0</td><td></td><td>0</td><td>0</td><td>0</td><td></td></th<>	25 Anders,Ryan       3-0       6       2.0       0-2       .00         Team         Total       13       2624       344-707       .48         Opponents       13       2621       304-790       .38         TEAM STATISTICS       UCF       OPP         SCORING       994       829         Points per game       76.5       63.8         Scoring margin       +12.7       -         FIELD GOALS-ATT       344-707       304-790         Field goal pct       .487       .385         3 POINT FG-ATT       92-248       99-302         3-point FG pct       .371       .328         3-pt FG made per gam       7.1       7.6         FREE THROWS-ATT       214-341       122-210         Free throw pct       .628       .581         F-Throws made per ga       16.5       9.4         REBOUNDS       517       449         Rebounds per game       39.8       34.5         Rebounding margin       +5.2       -         ASSISTS       187       169         Assists per game       14.4       13.0         TURNOVERS       145			.00	0				2	0	0		0	0	0	
Team         29         34         63         7           Total         13         2624         344-707         48         92-248         37214-341         62         135         382         517         39.8         210         2         187         145         70         7994         76.5           Opponents         13         2621         304-790         38         99-302         32122-210         58         153         296         449         34.5         295         -         169         157         32         72         829         63.8           TEAM STATISTICS         UCF         OPP         Opponent         Score         Att.           Scoring margin         +12.7         -         11/16/18         vs Cal St. Fullerton         w         68-52         1317           Field goal pct         .487         .385         11/16/18         vs Saint Joseph's         w         77-57         1050           3 POINT FG-ATT         92-248         99-302         11/24/18         NORTHERN KY.         w         66-53         3374           3-pti FG made pergam         7.1         7.6         12/08/18         GRAMBLING         w         70-45         3798<	Team           Total         13         2624         344-707         .48           Opponents         13         2621         304-790         .38           TEAM STATISTICS         UCF         OPP           SCORING         994         829           Points per game         76.5         63.8           Scoring margin         +12.7         -           FIELD GOALS-ATT         344-707         304-790           Field goal pct         .487         .385           3 POINT FG-ATT         92-248         99-302           3-point FG pct         .371         .328           3-pt FG made per gam         7.1         7.6           FREE THROWS-ATT         214-341         122-210           Free throw pct         .628         .581           F-Throws made per ga         16.5         9.4           REBOUNDS         517         449           Rebounds per game         39.8         34.5           Rebounding margin         +5.2         -           ASSISTS         187         169           Assists per game         14.4         13.0           TURNOVERS         145         157 <t< td=""><td></td><td>.00 0-0</td><td>.00</td><td>0</td><td>1</td><td>1</td><td></td><td>0</td><td>0</td><td>0</td><td>0</td><td>0</td><td>0</td><td>0</td><td></td></t<>		.00 0-0	.00	0	1	1		0	0	0	0	0	0	0	
Total         13         2624         344-707         48         92-248         .37214-341         .62         135         325         517         39.8         210         2         187         145         70         67         994         76.5           Opponents         13         2621         304-790         38         99-302         .32122-210         .58         153         296         449         34.5         295         -         169         157         32         72         829         63.8           TEAM STATISTICS         UCF         OPP         Date         Opponent         Score         Att           Scoring margin         +12.7         -         11/16/18         RIDER         W         84-70         4870           Spoint FG ATT         344-707         304-790         11/16/18         vs Cai St. Fullerton         w         68-52         1317           Field goal pct         .487         .385         11/18/18         vs Saint Joseph's         w         77-57         1050           Field goal pct         .371         .328         11/29/18         ALBAMA         w         70-64         4449           3-point FG pct         .371	Total         13         2624         344-707         .48           Opponents         13         2621         304-790         .38           TEAM STATISTICS         UCF         OPP           SCORING         994         829           Points per game         76.5         63.8           Scoring margin         +12.7         -           FIELD GOALS-ATT         344-707         304-790           Field goal pct         .487         .385           3 POINT FG-ATT         92-248         99-302           3-point FG pct         .371         .328           3-pt FG made per gam         7.1         7.6           FREE THROWS-ATT         214-341         122-210           Free throw pct         .628         .581           F-Throws made per ga         16.5         9.4           REBOUNDS         517         449           Rebounds per game         39.8         34.5           Rebounds per game         39.8         34.5           Rebounding margin         +5.2         -           ASSISTS         187         169           Assists per game         14.4         13.0           TURNOVERS         14				29	34	63					7				
Opponents         13         2621         304-790         .38         99-302         .32122-210         .58         153         296         449         34.5         295         - 169         157         32         72         829         63.8           TEAM STATISTICS         UCF         OPP         Optimes         Date         Opponent         Score         Att.           SCORING         994         829         11/06/18         RIDER         W         84-70         4870           Scoring margin         +12.7         -         11/16/18         vs Cal St. Fullerton         W         68-52         1317           Field Goal pct         .487         .385         11/16/18         vs Sait Joseph's         W         77-57         1050           3 POINT FG-ATT         92-248         99-302         11/24/18         NORTHERN KY.         W         66-53         3374           3-point FG pct         .371         .328         11/29/18         ALABAMA         W         70-64         44449           12/08/18         GRAMBLING         W         70-45         3798           Free throw pct         .628         .581         12/16/18         GRAMBLING         W         70-45	Opponents         13         2621         304-790         .38           TEAM STATISTICS         UCF         OPP           SCORING         994         829           Points per game         76.5         63.8           Scoring margin         +12.7         -           FIELD GOALS-ATT         344-707         304-790           Field goal pct         .487         .385           3 POINT FG-ATT         92-248         99-302           3-point FG pct         .371         .328           3-pt FG made per gam         7.1         7.6           FREE THROWS-ATT         214-341         122-210           Free throw pct         .628         .581           F-Throws made per ga         16.5         9.4           REBOUNDS         517         449           Rebounds per game         39.8         34.5           Rebounding margin         +5.2         -           ASSISTS         187         169           Assists per game         14.4         13.0           TURNOVERS         145         157           Turnovers per game         11.2         12.1           Turnover margin         +0.9         -      <	92-248 .37	.37214-34	1.62				39.8	210	2	187		70	67	994	76.5
TEAM STATISTICS         UCF         OPP           SCORING         994         829           Points per game         76.5         63.8           Scoring margin         +12.7         -           FIELD GOALS-ATT         344-707         304-790           Field goal pct         .487         .385           3 POINT FG-ATT         92-248         99-302           11/16/18         vs Saint Joseph's         w           3-point FG pct         .371         .328           3-point FG made per gam         7.1         7.6           FEE THROWS-ATT         214-341         122-210           Free throw pct         .628         .581           F-Throws made per ga         16.5         9.4           REBOUNDS         517         449           Assists per game         14.4         13.0           TURNOVERS         145         157           Turnover margin         4.9         -           Assists per game         5.2         5.5           BLOCKS         70         32           BLOCKS         70         32           BLOCKS         70         32           BLOCKS         70         32 </td <td>TEAM STATISTICS         UCF         OPP           SCORING         994         829           Points per game         76.5         63.8           Scoring margin         +12.7         -           FIELD GOALS-ATT         344-707         304-790           Field goal pct         .487         .385           3 POINT FG-ATT         92-248         99-302           3-point FG pct         .371         .328           3-pt FG made per gam         7.1         7.6           FREE THROWS-ATT         214-341         122-210           Free throw pct         .628         .581           F-Throws made per ga         16.5         9.4           REBOUNDS         517         449           Rebounds per game         39.8         34.5           Rebounding margin         +5.2         -           ASSISTS         187         169           Assists per game         14.4         13.0           TURNOVERS         145         157           Turnovers per game         11.2         12.1           Turnover margin         +0.9         -           Assist/turnover ratio         1.3         1.1  <td></td><td></td><td></td><td></td><td></td><td></td><td></td><td></td><td></td><td></td><td></td><td></td><td></td><td></td><td></td></td>	TEAM STATISTICS         UCF         OPP           SCORING         994         829           Points per game         76.5         63.8           Scoring margin         +12.7         -           FIELD GOALS-ATT         344-707         304-790           Field goal pct         .487         .385           3 POINT FG-ATT         92-248         99-302           3-point FG pct         .371         .328           3-pt FG made per gam         7.1         7.6           FREE THROWS-ATT         214-341         122-210           Free throw pct         .628         .581           F-Throws made per ga         16.5         9.4           REBOUNDS         517         449           Rebounds per game         39.8         34.5           Rebounding margin         +5.2         -           ASSISTS         187         169           Assists per game         14.4         13.0           TURNOVERS         145         157           Turnovers per game         11.2         12.1           Turnover margin         +0.9         -           Assist/turnover ratio         1.3         1.1 <td></td>															
	BLOCKS         70         32           Blocks per game         5.4         2.5           ATTENDANCE         35856         15452		11/06/ 11/11/ 11/15/ 11/16/ 11/18/ 11/24/ 11/29/ 12/02/ 12/08/ 12/11/ 12/16/ 12/21/ * 01/02/	18 R 18 FL 18 vs 18 vs 18 vs 18 AI 18 AI 18 G 18 G 18 S 18 IL 19 TE	IDER LA. A s Cal s Sair s Wes ORTI LABA t Mizz RAM A. SC TETS LINO EMPL	TLAI St. F stern HER MA cou BLIN OUTH OUTH ON IS S -E	ulleri seph' Ky. N KY G IERN	s			L W W W W W W W	ot	84-7 79-8 68-5 77-5 78-6 66-5 70-6 62-6 70-4 95-8 90-6 77-5	0 0 2 7 2 3 4 4 5 8 5 6	48 43 10 30 30 44 100 37 36 38	370 304 317 050 018 374 449 067 798 532 560 385

000100	 0110 0 0	101	2110	0.	101010
UCF		466	523	5	994



## GAME-BY-GAME STATISTICS

## Orlando's Hometown Team Statistics UCF Team Game-by-Game (as of Jan 02, 2019) All games

TEAM STATISTICS

				Tota		3-Point	ers	Free thr	ows		Rebou	unds						
Opponent	Date	Score		fg-fga	pct	3fg-fga	pct	ft-fta	pct	off	def	tot avg	pf	а	t/o	blk	stl	pts avg
RIDER	11/06/	84-70	W	27-59	.45	5-22	.22	25-45	.55	12	35	47 47.0	22	14	11	10	5	84 84.0
FLA. ATLANTIC	11/11/	79-80	L	28-56	.50	6-20	.30	17-26	.65	12	26	38 42.5	19	14	13	2	5	79 81.5
vs Cal St. Fullerton	11/15/	68-52	W	26-60	.43	4-15	.26	12-19	.63	13	32	45 43.3	17	12	11	5	7	68 77.0
vs Saint Joseph's	11/16/	77-57	W	32-58	.55	10-21	.47	3-4	.75	11	29	40 42.5	13	14	13	4	8	77 77.0
vs Western Ky.	11/18/	78-62	W	28-55	.50	10-20	.50	12-24	.50	11	25	36 41.2	17	20	11	3	7	78 77.2
NORTHERN KY.	11/24/	66-53	W	22-50	.44	5-14	.35	17-36	.47	10	41	51 42.8	17	14	9	5	1	66 75.3
ALABAMA	11/29/	70-64	W	21-45	.46	5-15	.33	23-36	.63	4	25	29 40.9	14	12	9	6	5	70 74.6
at Mizzou	12/02/	62-64	Lot	19-40	.47	6-20	.30	18-23	.78	7	25	32 39.8	18	9	15	8	5	62 73.0
GRAMBLING	12/08/	70-45	W	20-49	.40	8-17	.47	22-31	.71	13	34	47 40.6	15	11	14	7	6	70 72.7
GA. SOUTHERN	12/11/	95-88	W	33-66	.50	12-27	.44	17-23	.73	12	27	39 40.4	14	18	11	5	1	95 74.9
STETSON	12/16/	90-65	W	29-62	.46	10-28	.35	22-31	.71	11	36	47 41.0	15	18	6	7	4	90 76.3
ILLINOIS ST.	12/21/	77-56	W	30-59	.50	7-18	.38	10-15	.66	11	24	35 40.5	14	14	8	5	9	77 76.3
TEMPLE	01/02/	78-73	W	29-48	.60	4-11	.36	16-28	.57	8	23	31 39.8	15	17	14	3	4	78 76.5
UCF		994		344-707	.487	92-248	.371	214-341	.628	135	382	517 39.8	210	187	145	70	67	994 76.5
Opponents		829		304-790	.385	99-302	.328	122-210	.581	153	296	449 34.5	295	169	157	32	72	829 63.8

Games played: 13 Points/game: 76.5 FG Pct: 48.7 3FG Pct: 37.1 FT Pct: 62.8 Rebounds/game: 39.8 Assists/game: 14.4 Turnovers/game: 11.2 Assist/turnover ratio: 1.3 Steals/game: 5.2 Blocks/game: 5.4



## **OPPONENT GAME-BY-GAME STATISTICS**

## Orlando's Hometown Team Statistics UCF Opponent Game-by-Game (as of Jan 02, 2019) All games

OPPONENT ST	ATISTICS
-------------	----------

				Tota		3-Point	ters	Free thr	OWS		Rebou	unds						
Opponent	Date	Score		fg-fga	pct	3fg-fga	pct	ft-fta	pct	off	def	tot avg	pf	а	t/o	blk	stl	pts avg
RIDER	11/06/	84-70	W	27-69	.39	7-17	.41	9-24	.37	16	31	47 47.0	32	15	17	1	6	70 70.0
FLA. ATLANTIC	11/11/	79-80	L	28-67	.41	12-34	.35	12-18	.66	17	23	40 43.5	27	14	13	1	6	80 75.0
vs Cal St. Fullerton	11/15/	68-52	W	19-55	.34	4-17	.23	10-18	.55	8	25	33 40.0	20	12	12	4	6	52 67.3
vs Saint Joseph's	11/16/	77-57	W	21-55	.38	9-25	.36	6-13	.46	10	15	25 36.2	9	12	11	3	6	57 64.8
vs Western Ky.	11/18/	78-62	W	22-55	.40	4-12	.33	14-21	.66	11	23	34 35.8	24	15	15	4	7	62 64.2
NORTHERN KY.	11/24/	66-53	W	19-59	.32	8-31	.25	7-17	.41	7	28	35 35.7	28	14	6	3	2	53 62.3
ALABAMA	11/29/	70-64	W	25-66	.37	5-24	.20	9-14	.64	19	27	46 37.1	24	14	14	5	3	64 62.6
at Mizzou	12/02/	62-64	Lot	23-63	.36	12-29	.41	6-11	.54	17	16	33 36.6	21	7	10	0	6	64 62.8
GRAMBLING	12/08/	70-45	W	17-58	.29	3-16	.18	8-18	.44	12	21	33 36.2	27	6	12	3	5	45 60.8
GA. SOUTHERN	12/11/	95-88	W	37-68	.54	7-16	.43	7-12	.58	6	24	30 35.6	19	17	9	3	7	88 63.5
STETSON	12/16/	90-65	W	23-69	.33	7-26	.26	12-16	.75	12	25	37 35.7	24	10	8	1	6	65 63.6
ILLINOIS ST.	12/21/	77-56	W	19-53	.35	8-28	.28	10-13	.76	11	22	33 35.5	19	14	16	1	0	56 63.0
TEMPLE	01/02/	78-73	W	24-53	.45	13-27	.48	12-15	.80	7	16	23 34.5	21	19	14	3	12	73 63.8
Opponents		829		304-790	.385	99-302	.328	122-210	.581	153	296	449 34.5	295	169	157	32	72	829 63.8
UCF		994		344-707	.487	92-248	.371	214-341	.628	135	382	517 39.8	210	187	145	70	67	994 76.5

Games played: 13 Points/game: 63.8 FG Pct: 38.5 3FG Pct: 32.8 FT Pct: 58.1 Rebounds/game: 34.5 Assists/game: 13.0 Turnovers/game: 12.1 Assist/turnover ratio: 1.1 Steals/game: 5.5 Blocks/game: 2.5



## **CATEGORY LEADERS**

## Orlando's Hometown Team Statistics UCF Category Leaders (as of Jan 02, 2019) All games

Points	G	Pts	Pts/G
Taylor,B.J.	13	234	18.0
Dawkins,Aubrey	13	197	15.2
Fall,Tacko	13	144	11.1
Allen,Terrell	13	112	8.6
Smith,Collin	13	100	7.7
Brown,Chad	13	65	5.0
DeJesus,Ceasar	12	60	5.0
Bertz,Frank	13	50	3.8
Griffin,Dayon	8	23	2.9
McSpadden,Chance	7	6	0.9
Grant,Xavier	3	3	1.0

FG Percentage         FG         Att         Pct           Grant,Xavier         1         1         1.000           Fall,Tacko         63         79         .797           Brown,Chad         26         50         .520           Allen,Terrell         39         77         .506           DeJesus,Ceasar         21         42         .500           Dawkins,Aubrey         68         149         .456           Smith,Collin         35         79         .443           Taylor,B.J.         63         149         .423           Bertz,Frank         17         45         .378           Griffin,Dayon         9         25         .360           McSpadden,Chance         2         7         .286           Renaud,Levy         0         2         .000           Anders,Ryan         0         2         .000           Allen,Terrell         15         28         .536           Taylor,B.J.         27         68         .397           Bertz,Frank         12         .322         .375           Dawkins,Aubrey         25         71         .352           DeJesus,Ceasar
Fall,Tacko       63       79       .797         Brown,Chad       26       50       .520         Allen,Terrell       39       77       .506         DeJesus,Ceasar       21       42       .500         Dawkins,Aubrey       68       149       .456         Smith,Collin       35       79       .443         Taylor,B.J.       63       149       .423         Bertz,Frank       17       45       .378         Griffin,Dayon       9       25       .360         McSpadden,Chance       2       7       .286         Renaud,Levy       0       2       .000         Anders,Ryan       0       2       .000         Allen,Terrell       15       28       .536         Taylor,B.J.       27       68       .397         Bertz,Frank       12       32       .375         Dawkins,Aubrey       25       71       .352         DeJesus,Ceasar       4       12       .333         McSpadden,Chance       1       4       .250         Griffin,Dayon       4       17       .235
Brown,Chad       26       50       .520         Allen,Terrell       39       77       .506         DeJesus,Ceasar       21       42       .500         Dawkins,Aubrey       68       149       .456         Smith,Collin       35       79       .443         Taylor,B.J.       63       149       .423         Bertz,Frank       17       45       .378         Griffin,Dayon       9       25       .360         McSpadden,Chance       2       7       .286         Renaud,Levy       0       2       .000         Anders,Ryan       0       2       .000         Allen,Terrell       15       28       .536         Taylor,B.J.       27       68       .397         Bertz,Frank       12       32       .375         Dawkins,Aubrey       25       71       .352         DeJesus,Ceasar       4       12       .333         McSpadden,Chance       1       4       .250         Griffin,Dayon       4       17       .235
Allen, Terrell       39       77       .506         DeJesus, Ceasar       21       42       .500         Dawkins, Aubrey       68       149       .456         Smith, Collin       35       79       .443         Taylor, B.J.       63       149       .423         Bertz, Frank       17       45       .378         Griffin, Dayon       9       25       .360         McSpadden, Chance       2       7       .286         Renaud, Levy       0       2       .000         Anders, Ryan       0       2       .000         Allen, Terrell       15       28       .536         Taylor, B.J.       27       68       .397         Bertz, Frank       12       32       .375         Dawkins, Aubrey       25       71       .352         DeJesus, Ceasar       4       12       .333         McSpadden, Chance       1       4       .250         Griffin, Dayon       4       17       .235
DeJesus,Ceasar         21         42         .500           Dawkins,Aubrey         68         149         .456           Smith,Collin         35         79         .443           Taylor,B.J.         63         149         .423           Bertz,Frank         17         45         .378           Griffin,Dayon         9         25         .360           McSpadden,Chance         2         7         .286           Renaud,Levy         0         2         .000           Anders,Ryan         0         2         .000           Allen,Terrell         15         28         .536           Taylor,B.J.         27         68         .397           Bertz,Frank         12         32         .375           Dawkins,Aubrey         25         71         .352           DeJesus,Ceasar         4         12         .333           McSpadden,Chance         1         4         .250           Griffin,Dayon         4         17         .235
Dawkins, Aubrey         68         149         .456           Smith, Collin         35         79         .443           Taylor, B.J.         63         149         .423           Bertz, Frank         17         45         .378           Griffin, Dayon         9         25         .360           McSpadden, Chance         2         7         .286           Renaud, Levy         0         2         .000           Anders, Ryan         0         2         .000           Allen, Terrell         15         28         .536           Taylor, B.J.         27         68         .397           Bertz, Frank         12         32         .375           Dawkins, Aubrey         25         71         .352           DeJesus, Ceasar         4         12         .333           McSpadden, Chance         1         4         .250           Griffin, Dayon         4         17         .235
Smith,Collin         35         79         .443           Taylor,B.J.         63         149         .423           Bertz,Frank         17         45         .378           Griffin,Dayon         9         25         .360           McSpadden,Chance         2         7         .286           Renaud,Levy         0         2         .000           Anders,Ryan         0         2         .000 <b>3-Point Percentage 3FG Att Pct</b> Grant,Xavier         1         1         1.000           Allen,Terrell         15         28         .536           Taylor,B.J.         27         68         .397           Bertz,Frank         12         32         .375           Dawkins,Aubrey         25         71         .352           DeJesus,Ceasar         4         12         .333           McSpadden,Chance         1         4         .250           Griffin,Dayon         4         17         .235
Taylor,B.J.       63       149       .423         Bertz,Frank       17       45       .378         Griffin,Dayon       9       25       .360         McSpadden,Chance       2       7       .286         Renaud,Levy       0       2       .000         Anders,Ryan       0       2       .000 <b>3-Point Percentage 3FG Att Pct</b> Grant,Xavier       1       1       1.000         Allen,Terrell       15       28       .536         Taylor,B.J.       27       68       .397         Bertz,Frank       12       32       .375         Dawkins,Aubrey       25       71       .352         DeJesus,Ceasar       4       12       .333         McSpadden,Chance       1       4       .250         Griffin,Dayon       4       17       .235
Bertz,Frank         17         45         .378           Griffin,Dayon         9         25         .360           McSpadden,Chance         2         7         .286           Renaud,Levy         0         2         .000           Anders,Ryan         0         2         .000 <b>3-Point Percentage 3FG Att Pct</b> Grant,Xavier         1         1         1.000           Allen,Terrell         15         28         .536           Taylor,B.J.         27         68         .397           Bertz,Frank         12         32         .375           Dawkins,Aubrey         25         71         .352           DeJesus,Ceasar         4         12         .333           McSpadden,Chance         1         4         .250           Griffin,Dayon         4         17         .235
Griffin,Dayon         9         25         .360           McSpadden,Chance         2         7         .286           Renaud,Levy         0         2         .000           Anders,Ryan         0         2         .000           3-Point Percentage         3FG         Att         Pct           Grant,Xavier         1         1         1.000           Allen,Terrell         15         28         .536           Taylor,B.J.         27         68         .397           Bertz,Frank         12         32         .375           Dawkins,Aubrey         25         71         .352           DeJesus,Ceasar         4         12         .333           McSpadden,Chance         1         4         .250           Griffin,Dayon         4         17         .235
McSpadden,Chance         2         7         .286           Renaud,Levy         0         2         .000           Anders,Ryan         0         2         .000 <b>3-Point Percentage 3FG Att Pct</b> Grant,Xavier         1         1         1.000           Allen,Terrell         15         28         .536           Taylor,B.J.         27         68         .397           Bertz,Frank         12         32         .375           Dawkins,Aubrey         25         71         .352           DeJesus,Ceasar         4         12         .333           McSpadden,Chance         1         4         .250           Griffin,Dayon         4         17         .235
Renaud,Levy         0         2         .000           Anders,Ryan         0         2         .000 <b>3-Point Percentage 3FG Att Pct</b> Grant,Xavier         1         1         1.000           Allen,Terrell         15         28         .536           Taylor,B.J.         27         68         .397           Bertz,Frank         12         32         .375           Dawkins,Aubrey         25         71         .352           DeJesus,Ceasar         4         12         .333           McSpadden,Chance         1         4         .250           Griffin,Dayon         4         17         .235
Anders,Ryan02.000 <b>3-Point Percentage3FG</b> AttPctGrant,Xavier111.000Allen,Terrell1528.536Taylor,B.J.2768.397Bertz,Frank1232.375Dawkins,Aubrey2571.352DeJesus,Ceasar412.333McSpadden,Chance14.250Griffin,Dayon417.235
<b>3-Point Percentage 3FG Att Pct</b> Grant,Xavier         1         1         1.000           Allen,Terrell         15         28         .536           Taylor,B.J.         27         68         .397           Bertz,Frank         12         32         .375           Dawkins,Aubrey         25         71         .352           DeJesus,Ceasar         4         12         .333           McSpadden,Chance         1         4         .250           Griffin,Dayon         4         17         .235
Grant,Xavier111.000Allen,Terrell1528.536Taylor,B.J.2768.397Bertz,Frank1232.375Dawkins,Aubrey2571.352DeJesus,Ceasar412.333McSpadden,Chance14.250Griffin,Dayon417.235
Grant,Xavier       1       1       1.000         Allen,Terrell       15       28       .536         Taylor,B.J.       27       68       .397         Bertz,Frank       12       32       .375         Dawkins,Aubrey       25       71       .352         DeJesus,Ceasar       4       12       .333         McSpadden,Chance       1       4       .250         Griffin,Dayon       4       17       .235
Taylor,B.J.       27       68       .397         Bertz,Frank       12       32       .375         Dawkins,Aubrey       25       71       .352         DeJesus,Ceasar       4       12       .333         McSpadden,Chance       1       4       .250         Griffin,Dayon       4       17       .235
Bertz,Frank         12         32         .375           Dawkins,Aubrey         25         71         .352           DeJesus,Ceasar         4         12         .333           McSpadden,Chance         1         4         .250           Griffin,Dayon         4         17         .235
Dawkins,Aubrey         25         71         .352           DeJesus,Ceasar         4         12         .333           McSpadden,Chance         1         4         .250           Griffin,Dayon         4         17         .235
DeJesus,Ceasar412.333McSpadden,Chance14.250Griffin,Dayon417.235
McSpadden,Chance14.250Griffin,Dayon417.235
Griffin,Dayon 4 17 .235
Smith,Collin 3 13 .231
Anders,Ryan 0 1 .000
Brown,Chad 0 1 .000
Free Throw Percent FG Att Pct
DeJesus,Ceasar 14 16 .875
Dawkins, Aubrey 36 44 .818
Bertz,Frank 4 5 .800

81

19

27

13

1

18

1

103

29

47

24

2

65

6

.786

.655

.574

.542

.500

.277

.167

Scoring Average	G	Pts	Avg/G
Taylor,B.J.	13	234	18.0
Dawkins, Aubrey	13	197	15.2
Fall,Tacko	13	144	11.1
Allen,Terrell	13	112	8.6
Smith,Collin	13	100	7.7
	13	65	
Brown,Chad			5.0
DeJesus,Ceasar	12	60	5.0
Bertz,Frank	13	50	3.8
Griffin,Dayon	8	23	2.9
Grant,Xavier	3	3	1.0
McSpadden,Chance	7	6	0.9
Anders,Ryan	3	0	0.0
Renaud,Levy	3	0	0.0
Field Goal Attempts	G	Att	Att/G
Dawkins,Aubrey	13	149	11.5
Taylor, B.J.	13	149	11.5
Smith,Collin	13	79	6.1
Fall,Tacko	13	79	6.1
Allen,Terrell	13	77	5.9
Field Goals Made	G	Made	Made/G
Dawkins,Aubrey	13	68	5.2
Taylor,B.J.	13	63	4.8
Fall,Tacko	13	63	4.8
Allen, Terrell	13	39	3.0
Smith,Collin	13	35	2.7
3-Point FG Attempts	G	Att	Att/G
Dawkins,Aubrey	13	71	5.5
Taylor,B.J.	13	68	5.2
Bertz,Frank	13	32	2.5
Allen, Terrell	13	28	2.2
Griffin,Dayon	8	17	2.1
	_		
3-Point FG Made	G	Made	Made/G
Taylor,B.J.	13	27	2.1
Dawkins, Aubrey	13	25	1.9
Allen,Terrell	13	15	1.2
Bertz,Frank	13	12	0.9
Griffin,Dayon	8	4	0.5
DeJesus,Ceasar	12	4	0.3
Free Throw Attempts	G	Att	Att/G
Taylor,B.J.	13	103	7.9
Fall,Tacko	13	65	5.0
Smith,Collin	13	47	3.6
Dawkins,Aubrey	13	44	3.4
Allen,Terrell	13	29	2.2
Free Throws Made	G	Made	Made/G
Taylor,B.J.	13	81	6.2
Dawkins, Aubrey	13	36	2.8
Smith,Collin	13	27	2.1
		<b>L</b> ,	

Taylor, B.J.

Allen,Terrell

Smith,Collin

Brown,Chad

Fall,Tacko

Griffin,Dayon

McSpadden,Chance

## **CATEGORY LEADERS**

## Orlando's Hometown Team Statistics UCF Category Leaders (as of Jan 02, 2019) All games

Rebounds	G	Reb	Reb/G
Fall,Tacko	13	94	7.2
Dawkins,Aubrey	13	75	5.8
Smith,Collin	13	75	5.8
Brown,Chad	13	65	5.0
Allen,Terrell	13	45	3.5
Rebound Average	G	Reb	Avg/G
Fall,Tacko	13	94	7.2
Dawkins,Aubrey	13	75	5.8
Smith,Collin	13	75	5.8
Brown,Chad	13	65	5.0
Allen,Terrell	13	45	3.5
Offensive Rebounds	G	No.	Avg/G
Fall,Tacko	13	31	2.4
Smith,Collin	13	19	1.5
Brown,Chad	13	16	1.2
Dawkins,Aubrey	13	13	1.0
Bertz,Frank	13	9	0.7
Defensive Rebounds	G	No.	Avg/G
Fall,Tacko	13	63	4.8
Dawkins,Aubrey	13	62	4.8
Smith,Collin	13	56	4.3
Brown,Chad	13	49	3.8
Allen,Terrell	13	41	3.2
Fouls	c	No	Por/G
Fouls Smith,Collin	<b>G</b> 13	<u>No.</u> 42	Per/G 3.2
Fall,Tacko	13	35	2.7
Dawkins, Aubrey	13	30	2.3
Allen,Terrell	13	28	2.2
Brown,Chad	13	19	1.5
Foulouts	G	No.	
Smith,Collin	13	1	
Brown,Chad	13	1	

Assists	G	No.	Ast/G
Allen,Terrell	13	63	4.8
Taylor,B.J.	13	35	2.7
Smith,Collin	13	21	1.6
Dawkins,Aubrey	13	18	1.4
DeJesus,Ceasar	12	16	1.3
Steals	G	No.	Stl/G
Allen,Terrell	13	14	1.1
Dawkins,Aubrey	13	13	1.0
Taylor,B.J.	13	11	0.8
Bertz,Frank	13	9	0.7
DeJesus,Ceasar	12	5	0.4
Brown,Chad	13	5	0.4
Smith,Collin	13	5	0.4
Blocked Shots	G	No.	Blk/G
Fall,Tacko	13	43	3.3
Brown,Chad	13	17	1.3
Dawkins, Aubrey	13	5	0.4
Smith,Collin	13	3	0.2
DeJesus,Ceasar	12	1	0.1
Griffin,Dayon	8	1	0.1
Minutes	G	No.	Min/G
Taylor,B.J.	13	440	33.8
Dawkins, Aubrey	13	434	33.4
Allen,Terrell	13	406	31.2
Fall,Tacko	13	317	24.4
Smith,Collin	13	288	22.2
Turnovers	G	No.	TO/G
Smith,Collin	13	24	1.8
Fall,Tacko	13	22	1.7
Dawkins, Aubrey	13	21	1.6
Taylor, B.J.	13	20	1.5
Allen, Terrell	13	18	1.4



## **UCF TEAM HIGHS**

## Orlando's Hometown Team Statistics UCF Team High/Low Analysis (as of Jan 02, 2019) All games

## **UCF - TEAM GAME HIGHS**

POINTS         95         GA. SOUTHERN (12/11/18)           90         STETSON (12/16/18)           84         RIDER (11/06/18)           79         FLA. ATLANTIC (11/11/18)           78         TEMPLE (01/02/19)           78         VS Western Ky, (11/18/18)           FIELD GOALS MADE         33         GA. SOUTHERN (12/11/18)           78         vs Western Ky, (11/18/18)           79         FLA. ATLANTIC (11/11/18)           78         vs Western Ky, (11/18/18)           79         FLA. ATLANTIC (11/11/18)           79         FLA. ATLANTIC (11/11/18)           79         FLA. ATLANTIC (11/11/18)           79         FLA. ATLANTIC (11/11/18)           70         STETSON (12/16/18)           71         FGA. SOUTHERN (12/11/18)           72         GA. SOUTHERN (12/11/18)           73         TFG ATTEMPTS           74         GA. SOUTHERN (12/11/18)           75         GA. SOUTHERN (12/11/18)           74         GA. SOUTHERN (12/11/18)           75         GA. SOUTHERN (12/11/18)           75         GA. SOUTHERN (12/11/18)           76         GA. SOUTHERN (12/11/18)           77         GA. SOUTHERN (12/11/16/18)
79         FLA. ATLANTIC (11/11/18)           78         TEMPLE (01/02/19)           78         VS Western Ky. (11/18/18)           FIELD GOALS MADE         33         GA. SOUTHERN (12/11/18)           32         vs Saint Joseph's (11/16/18)           FIELD GOAL ATTEMPTS         66         GA. SOUTHERN (12/11/18)           62         STETSON (12/16/18)           FIELD GOAL PERCENTAGE         .604         (29-48)           .552         (32-58)         vs Saint Joseph's (11/16/18)           3 PT FIELD GOALS MADE         12         GA. SOUTHERN (12/11/18)           10         STETSON (12/16/18)         10           3 PT FIELD GOALS MADE         12         GA. SOUTHERN (12/11/18)           10         vs Western Ky. (11/18/18)         10           10         vs Western Ky. (11/18/18)           10         vs Western Ky. (11/18/18)           3 PT FG ATTEMPTS         28         STETSON (12/16/18)           3 PT FG PERCENTAGE         .500         (10-20)           .76         GA. SOUTHERN (12/11/18)           3 PT FG PERCENTAGE         .500         (10-21)           .75         GA. SOUTHERN (12/11/18)           FREE THROWS MADE         25         RIDER (11/06/18)           <
78         TEMPLE (01/02/19)           78         vs Western Ky. (11/18/18)           FIELD GOALS MADE         33         GA. SOUTHERN (12/11/18)           32         vs Saint Joseph's (11/16/18)         Ga. SOUTHERN (12/11/18)           FIELD GOAL ATTEMPTS         66         GA. SOUTHERN (12/11/18)           62         STETSON (12/16/18)         Ga. SOUTHERN (12/11/18)           FIELD GOAL PERCENTAGE         .604 (29-48)         TEMPLE (01/02/19)           .552         (32-58)         vs Saint Joseph's (11/16/18)           3 PT FIELD GOALS MADE         12         GA. SOUTHERN (12/11/18)           10         Vs Western Ky. (11/18/18)         10           10         vs Western Ky. (11/18/18)         10           10         vs Western Ky. (11/18/18)         10           3 PT FG ATTEMPTS         28         STETSON (12/16/18)           3 PT FG PERCENTAGE         .500         (10-20)           .70         GA. SOUTHERN (12/11/18)         10           3 PT FG PERCENTAGE         .500         (10-20)           .71         GA. SOUTHERN (12/11/18)         11           3 PT FG PERCENTAGE         .500         (10-21)           .72         GA. SOUTHERN (12/11/18)         11           FREE THROWS MADE
78         TEMPLE (01/02/19)           78         vs Western Ky. (11/18/18)           FIELD GOALS MADE         33         GA. SOUTHERN (12/11/18)           32         vs Saint Joseph's (11/16/18)           FIELD GOAL ATTEMPTS         66         GA. SOUTHERN (12/11/18)           62         STETSON (12/16/18)           FIELD GOAL PERCENTAGE         .604 (29-48)         TEMPLE (01/02/19)           .552         (32-58)         vs Saint Joseph's (11/16/18)           3 PT FIELD GOALS MADE         12         GA. SOUTHERN (12/11/18)           10         STETSON (12/16/18)         10           10         vs Western Ky. (11/18/18)           10         vs Saint Joseph's (11/16/18)           3 PT FG ATTEMPTS         28         STETSON (12/16/18)           3 PT FG PERCENTAGE         .500         (10-20)           .70         GA. SOUTHERN (12/11/18)           3 PT FG PERCENTAGE         .500         (10-21)           .77         GA. SOUTHERN (12/11/18)           3 PT FG PERCENTAGE         .500         (10-20)           .70         GA. SOUTHERN (12/11/18)           3 PT FG PERCENTAGE         .500         (10-21)           .73         ALABAMA (11/29/18)           FREE THROW SMADE
FIELD GOALS MADE       33       GA. SOUTHERN (12/11/18)         32       vs Saint Joseph's (11/16/18)         FIELD GOAL ATTEMPTS       66       GA. SOUTHERN (12/11/18)         62       STETSON (12/16/18)         FIELD GOAL PERCENTAGE       .604       (29-48)         7       SAINt Joseph's (11/16/18)         8       STETSON (12/16/18)         9       .552       (32-58)         9       vs Saint Joseph's (11/16/18)         10       STETSON (12/16/18)         10       vs Western Ky. (11/18/18)         10       vs Saint Joseph's (11/16/18)         10       vs Western Ky. (11/18/18)         10       vs Saint Joseph's (11/16/18)         11       vs Saint Joseph's (11/16/18)         11       vs Saint Joseph's (11/16/18)         11       vs Saint Joseph's (11/16/18)         12       GA. SOUTHERN (12/11/18)         3 PT FG ATTEMPTS       28         27       GA. SOUTHERN (12/11/18)         3 PT FG PERCENTAGE       .500       (10-20)         27       GA. SOUTHERN (12/11/18)         58       RIDER (11/06/18)         60       NORTHERN KY. (11/16/18)         59       RIDER (11/06/18)
32         vs Saint Joseph's (11/16/18)           FIELD GOAL ATTEMPTS         66         GA. SOUTHERN (12/11/18)           62         STETSON (12/16/18)           FIELD GOAL PERCENTAGE         .604         (29-48)           .552         (32-58)         vs Saint Joseph's (11/16/18)           3 PT FIELD GOALS MADE         12         GA. SOUTHERN (12/11/18)           10         STETSON (12/16/18)         10           10         vs Western Ky. (11/18/18)           10         vs Western Ky. (11/18/18)           11         vs Saint Joseph's (11/16/18)           10         vs Western Ky. (11/18/18)           10         vs Western Ky. (11/18/18)           11         vs Saint Joseph's (11/16/18)           3 PT FG ATTEMPTS         28           3 PT FG PERCENTAGE         .500           .500         (10-20)           vs Western Ky. (11/18/18)           .476         (10-21)           vs Saint Joseph's (11/16/18)           FREE THROWS MADE         25           .23         ALABAMA (11/29/18)           .64         NORTHERN KY. (11/24/18)           .64         NORTHERN KY. (11/24/18)           .750         (3-4)         vs Saint Joseph's (11/16/18)
32         vs Saint Joseph's (11/16/18)           FIELD GOAL ATTEMPTS         66         GA. SOUTHERN (12/11/18)           62         STETSON (12/16/18)           FIELD GOAL PERCENTAGE         .604         (29-48)           .552         (32-58)         vs Saint Joseph's (11/16/18)           3 PT FIELD GOALS MADE         12         GA. SOUTHERN (12/11/18)           10         STETSON (12/16/18)         10           10         vs Western Ky. (11/18/18)           10         vs Saint Joseph's (11/16/18)           3 PT FG ATTEMPTS         28         STETSON (12/16/18)           3 PT FG ATTEMPTS         28         STETSON (12/16/18)           3 PT FG PERCENTAGE         .500         (10-20)         vs Western Ky. (11/18/18)           .27         GA. SOUTHERN (12/11/18)
62         STETSON (12/16/18)           FIELD GOAL PERCENTAGE         .604         (29-48)         TEMPLE (01/02/19)           .552         (32-58)         vs Saint Joseph's (11/16/18)           3 PT FIELD GOALS MADE         12         GA. SOUTHERN (12/11/18)           10         STETSON (12/16/18)         10           10         vs Western Ky. (11/18/18)           10         vs Saint Joseph's (11/16/18)           3 PT FG ATTEMPTS         28         STETSON (12/16/18)           3 PT FG PERCENTAGE         .500         (10-20)         vs Western Ky. (11/18/18)           3 PT FG PERCENTAGE         .500         (10-20)         vs Western Ky. (11/16/18)           FREE THROWS MADE         25         RIDER (11/06/18)           FREE THROW ATTEMPTS         45         RIDER (11/06/18)           FREE THROW ATTEMPTS         45         RIDER (11/06/18)           FREE THROW PERCENTAGE         .783         (18-23)         at Mizzou (12/02/18)           FREE THROW PERCEN
62         STETSON (12/16/18)           FIELD GOAL PERCENTAGE         .604         (29-48)         TEMPLE (01/02/19)           .552         (32-58)         vs Saint Joseph's (11/16/18)           3 PT FIELD GOALS MADE         12         GA. SOUTHERN (12/11/18)           10         STETSON (12/16/18)         10           10         vs Western Ky. (11/18/18)           10         vs Saint Joseph's (11/16/18)           3 PT FG ATTEMPTS         28         STETSON (12/16/18)           3 PT FG PERCENTAGE         .500         (10-20)         vs Western Ky. (11/18/18)           3 PT FG PERCENTAGE         .500         (10-20)         vs Western Ky. (11/16/18)           FREE THROWS MADE         25         RIDER (11/06/18)           FREE THROW ATTEMPTS         45         RIDER (11/06/18)           FREE THROW ATTEMPTS         45         RIDER (11/06/18)           FREE THROW PERCENTAGE         .783         (18-23)         at Mizzou (12/02/18)           FREE THROW PERCEN
.552       (32-58)       vs Saint Joseph's (11/16/18)         3 PT FIELD GOALS MADE       12       GA. SOUTHERN (12/11/18)         10       STETSON (12/16/18)         10       vs Western Ky. (11/18/18)         10       vs Saint Joseph's (11/16/18)         3 PT FG ATTEMPTS       28         27       GA. SOUTHERN (12/11/18)         3 PT FG ATTEMPTS       28         27       GA. SOUTHERN (12/11/18)         3 PT FG PERCENTAGE       .500         .476       (10-20)         vs Western Ky. (11/18/18)         .476       (10-21)         vs Saint Joseph's (11/16/18)         FREE THROWS MADE       25         23       ALABAMA (11/29/18)         FREE THROW ATTEMPTS       45         36       ALABAMA (11/29/18)         37       G3-01 vs Saint Joseph's (11/16/18)         FREE THROW PERCENTAGE       .783         .750       (3-4)       vs Saint Joseph's (11/16/18)         REBOUNDS       51       NORTHERN KY. (11/24/18)         REBOUNDS       51       NORTHERN KY. (11/24/18)         47       STETSON (12/16/18)       47         47       GRAMBLING (12/08/18)       47         47       RIDER (1
3 PT FIELD GOALS MADE       12       GA. SOUTHERN (12/11/18)         10       STETSON (12/16/18)         10       vs Western Ky. (11/18/18)         10       vs Saint Joseph's (11/16/18)         3 PT FG ATTEMPTS       28         27       GA. SOUTHERN (12/11/18)         3 PT FG ATTEMPTS       28         27       GA. SOUTHERN (12/11/18)         3 PT FG PERCENTAGE       .500       (10-20)         .476       (10-21)       vs Saint Joseph's (11/16/18)         FREE THROWS MADE       25       RIDER (11/06/18)         .70       .476       (10-21)         Vs Saint Joseph's (11/16/18)
3 PT FIELD GOALS MADE       12       GA. SOUTHERN (12/11/18)         10       STETSON (12/16/18)         10       vs Western Ky. (11/18/18)         10       vs Saint Joseph's (11/16/18)         3 PT FG ATTEMPTS       28         27       GA. SOUTHERN (12/11/18)         3 PT FG ATTEMPTS       28         27       GA. SOUTHERN (12/11/18)         3 PT FG PERCENTAGE       .500       (10-20)         .476       (10-21)       vs Saint Joseph's (11/16/18)         FREE THROWS MADE       25       RIDER (11/06/18)         .70       .476       (10-21)         Vs Saint Joseph's (11/16/18)
10         vs Western Ky. (11/18/18)           10         vs Saint Joseph's (11/16/18)           3 PT FG ATTEMPTS         28         STETSON (12/16/18)           3 PT FG PERCENTAGE         .500         (10-20)         vs Western Ky. (11/18/18)           .476         (10-21)         vs Saint Joseph's (11/16/18)           .476         (10-21)         vs Western Ky. (11/18/18)           .476         (10-21)         vs Saint Joseph's (11/16/18)           FREE THROWS MADE         25         RIDER (11/06/18)           FREE THROW ATTEMPTS         45         RIDER (11/06/18)           FREE THROW ATTEMPTS         45         RIDER (11/06/18)           FREE THROW PERCENTAGE         .783         (18-23)         at Mizzou (12/02/18)           .750         (3-4)         vs Saint Joseph's (11/16/18)         47           REBOUNDS         51         NORTHERN KY. (11/24/18)         47           AT         STETSON (12/16/18)         47         GRAMBLING (12/08/18)           ASSISTS         20         vs Western Ky. (11/18/18)         48           ASSISTS         18         STETSON (12/16/18)         18           ASSISTS         18         GA. SOUTHERN (12/11/18)
10         vs Saint Joseph's (11/16/18)           3 PT FG ATTEMPTS         28         STETSON (12/16/18)           27         GA. SOUTHERN (12/11/18)           3 PT FG PERCENTAGE         .500         (10-20)           .476         (10-21)         vs Saint Joseph's (11/16/18)           .7         GA. SOUTHERN (12/11/18)           .476         (10-21)         vs Saint Joseph's (11/16/18)           FREE THROWS MADE         25         RIDER (11/06/18)           FREE THROW ATTEMPTS         45         RIDER (11/06/18)           FREE THROW ATTEMPTS         45         RIDER (11/06/18)           6         NORTHERN KY. (11/24/18)         36           750         (3-4)         vs Saint Joseph's (11/16/18)           REBOUNDS         51         NORTHERN KY. (11/24/18)           47         STETSON (12/16/18)         47           47         GRAMBLING (12/08/18)           47         RIDER (11/06/18)           47 <td< td=""></td<>
3 PT FG ATTEMPTS       28       STETSON (12/16/18)         3 PT FG PERCENTAGE       .500       (10-20)       vs Western Ky. (11/18/18)         .476       (10-21)       vs Saint Joseph's (11/16/18)         FREE THROWS MADE       25       RIDER (11/06/18)         FREE THROW ATTEMPTS       45       RIDER (11/06/18)         FREE THROW ATTEMPTS       45       RIDER (11/06/18)         FREE THROW PERCENTAGE       .783       (18-23) at Mizzou (12/02/18)         .750       (3-4)       vs Saint Joseph's (11/16/18)         REBOUNDS       51       NORTHERN KY. (11/24/18)         47       STETSON (12/16/18)       47         ASSISTS       20       vs Western Ky. (11/18/18)         ASSISTS       18       STETSON (12/16/18)
27       GA. SOUTHERN (12/11/18)         3 PT FG PERCENTAGE       .500       (10-20)       vs Western Ky. (11/18/18)         .476       (10-21)       vs Saint Joseph's (11/16/18)         FREE THROWS MADE       25       RIDER (11/06/18)         23       ALABAMA (11/29/18)         FREE THROW ATTEMPTS       45       RIDER (11/06/18)         36       ALABAMA (11/29/18)         36       NORTHERN KY. (11/24/18)         36       NORTHERN KY. (11/24/18)         FREE THROW PERCENTAGE       .783       (18-23)         .750       (3-4)       vs Saint Joseph's (11/16/18)         REBOUNDS       51       NORTHERN KY. (11/24/18)         47       STETSON (12/16/18)       47         47       GRAMBLING (12/08/18)       47         45       Vs Western Ky. (11/18/18)       48         ASSISTS       20       vs Western Ky. (11/18/18)         18       GA. SOUTHERN (12/11/18)       18
3 PT FG PERCENTAGE       .500       (10-20)       vs Western Ky. (11/18/18)         .476       (10-21)       vs Saint Joseph's (11/16/18)         FREE THROWS MADE       25       RIDER (11/06/18)         23       ALABAMA (11/29/18)         FREE THROW ATTEMPTS       45       RIDER (11/06/18)         36       ALABAMA (11/29/18)         36       ALABAMA (11/29/18)         36       NORTHERN KY. (11/24/18)         FREE THROW PERCENTAGE       .783       (18-23)         .750       (3-4)       vs Saint Joseph's (11/16/18)         REBOUNDS       51       NORTHERN KY. (11/24/18)         .750       (3-4)       vs Saint Joseph's (11/16/18)         AFT       STETSON (12/16/18)         47       GRAMBLING (12/08/18)         47       RIDER (11/06/18)         ASSISTS       20       vs Western Ky. (11/18/18)         18       GA. SOUTHERN (12/11/18)
.476       (10-21)       vs Saint Joseph's (11/16/18)         FREE THROWS MADE       25       RIDER (11/06/18)         23       ALABAMA (11/29/18)         FREE THROW ATTEMPTS       45       RIDER (11/06/18)         36       ALABAMA (11/29/18)         36       NORTHERN KY. (11/24/18)         FREE THROW PERCENTAGE       .783       (18-23)         36       NORTHERN KY. (11/24/18)         FREE THROW PERCENTAGE       .770       (3-4)         .750       (3-4)       vs Saint Joseph's (11/16/18)         REBOUNDS       51       NORTHERN KY. (11/24/18)         47       STETSON (12/16/18)         47       GRAMBLING (12/08/18)         47       RIDER (11/06/18)         ASSISTS       20       vs Western Ky. (11/18/18)         18       GA. SOUTHERN (12/11/18)
FREE THROWS MADE       25       RIDER (11/06/18)         23       ALABAMA (11/29/18)         FREE THROW ATTEMPTS       45       RIDER (11/06/18)         36       ALABAMA (11/29/18)         36       NORTHERN KY. (11/24/18)         FREE THROW PERCENTAGE       .783       (18-23)         750       (3-4)       vs Saint Joseph's (11/16/18)         REBOUNDS       51       NORTHERN KY. (11/24/18)         47       STETSON (12/16/18)         47       GRAMBLING (12/08/18)         47       RIDER (11/06/18)         ASSISTS       20       vs Western Ky. (11/18/18)         18       GA. SOUTHERN (12/11/18)
23       ALABAMA (11/29/18)         FREE THROW ATTEMPTS       45       RIDER (11/06/18)         36       ALABAMA (11/29/18)         36       NORTHERN KY. (11/24/18)         5       NORTHERN KY. (11/24/18)         6       NORTHERN KY. (11/24/18)         750       (3-4)         750       (3-4)         750       (3-4)         750       (3-4)         750       (11/16/18)         8       STETSON (12/16/18)         47       GRAMBLING (12/08/18)         47       RIDER (11/06/18)         47       RIDER (11/06/18)         45       STETSON (12/16/18)         45       STETSON (12/16/18)         47       RIDER (11/06/18)         48       STETSON (12/16/18)         18       GA. SOUTHERN (12/11/18)
FREE THROW ATTEMPTS       45       RIDER (11/06/18)         36       ALABAMA (11/29/18)         36       NORTHERN KY. (11/24/18)         FREE THROW PERCENTAGE       .783       (18-23)         .750       (3-4)       vs Saint Joseph's (11/16/18)         REBOUNDS       51       NORTHERN KY. (11/24/18)         47       STETSON (12/16/18)         47       GRAMBLING (12/08/18)         47       RIDER (11/06/18)         ASSISTS       20       vs Western Ky. (11/18/18)         18       STETSON (12/16/18)
36       ALABAMA (11/29/18)         36       NORTHERN KY. (11/24/18)         FREE THROW PERCENTAGE       .783 (18-23) at Mizzou (12/02/18)         .750       (3-4)       vs Saint Joseph's (11/16/18)         REBOUNDS       51       NORTHERN KY. (11/24/18)         47       STETSON (12/16/18)         47       GRAMBLING (12/08/18)         47       RIDER (11/06/18)         47       RIDER (11/06/18)         48       STETSON (12/16/18)         18       GA. SOUTHERN (12/11/18)
36       NORTHERN KY. (11/24/18)         FREE THROW PERCENTAGE       .783 (18-23) at Mizzou (12/02/18)         .750       (3-4) vs Saint Joseph's (11/16/18)         REBOUNDS       51         47       STETSON (12/16/18)         47       GRAMBLING (12/08/18)         47       RIDER (11/06/18)         47       NORTHERN KY. (11/18/18)         48       STETSON (12/16/18)         18       GA. SOUTHERN (12/11/18)
FREE THROW PERCENTAGE       .783       (18-23)       at Mizzou (12/02/18)         .750       (3-4)       vs Saint Joseph's (11/16/18)         REBOUNDS       51       NORTHERN KY. (11/24/18)         47       STETSON (12/16/18)         47       GRAMBLING (12/08/18)         47       RIDER (11/06/18)         ASSISTS       20       vs Western Ky. (11/18/18)         18       STETSON (12/16/18)         18       GA. SOUTHERN (12/11/18)
.750       (3-4)       vs Saint Joseph's (11/16/18)         REBOUNDS       51       NORTHERN KY. (11/24/18)         47       STETSON (12/16/18)         47       GRAMBLING (12/08/18)         47       RIDER (11/06/18)         47       Vs Western Ky. (11/18/18)         18       STETSON (12/16/18)         18       GA. SOUTHERN (12/11/18)
REBOUNDS       51       NORTHERN KY. (11/24/18)         47       STETSON (12/16/18)         47       GRAMBLING (12/08/18)         47       RIDER (11/06/18)         47       RIDER (11/06/18)         48       STETSON (12/16/18)         18       STETSON (12/16/18)         18       GA. SOUTHERN (12/11/18)
47       STETSON (12/16/18)         47       GRAMBLING (12/08/18)         47       RIDER (11/06/18)         47       RIDER (11/06/18)         ASSISTS       20       vs Western Ky. (11/18/18)         18       STETSON (12/16/18)         18       GA. SOUTHERN (12/11/18)
47       GRAMBLING (12/08/18)         47       RIDER (11/06/18)         ASSISTS       20       vs Western Ky. (11/18/18)         18       STETSON (12/16/18)         18       GA. SOUTHERN (12/11/18)
47       RIDER (11/06/18)         ASSISTS       20       vs Western Ky. (11/18/18)         18       STETSON (12/16/18)         18       GA. SOUTHERN (12/11/18)
ASSISTS 20 vs Western Ky. (11/18/18) 18 STETSON (12/16/18) 18 GA. SOUTHERN (12/11/18)
18         STETSON (12/16/18)           18         GA. SOUTHERN (12/11/18)
18 GA. SOUTHERN (12/11/18)
STEALS 9 ILLINOIS ST. (12/21/18)
8 vs Saint Joseph's (11/16/18)
BLOCKED SHOTS 10 RIDER (11/06/18)
8 at Mizzou (12/02/18)
TURNOVERS 15 at Mizzou (12/02/18)
14 TEMPLE (01/02/19)
14 GRAMBLING (12/08/18)
FOULS 22 RIDER (11/06/18)
19 FLA. ATLANTIC (11/11/18)



## OPPONENT TEAM HIGHS

## Orlando's Hometown Team Statistics UCF High/Low Analysis (as of Jan 02, 2019) All games

## **Opponent - GAME HIGHS**

POINTS	88		GA. SOUTHERN (12/11/18)
	80		FLA. ATLANTIC (11/11/18)
	73		TEMPLE (01/02/19)
	70		RIDER (11/06/18)
	65		STETSON (12/16/18)
FIELD GOALS MADE	37		GA. SOUTHERN (12/11/18)
	28		FLA. ATLANTIC (11/11/18)
FIELD GOAL ATTEMPTS	69		STETSON (12/16/18)
	69		RIDER (11/06/18)
FIELD GOAL PERCENTAGE	.544	(37-68)	GA. SOUTHERN (12/11/18)
	.453	(24-53)	TEMPLE (01/02/19)
3 PT FIELD GOALS MADE	13		TEMPLE (01/02/19)
	12		at Mizzou (12/02/18)
	12		FLA. ATLANTIC (11/11/18)
3 PT FG ATTEMPTS	34		FLA. ATLANTIC (11/11/18)
	31		NORTHERN KY. (11/24/18)
3 PT FG PERCENTAGE	.481	(13-27)	TEMPLE (01/02/19)
	.438	(7-16)	GA. SOUTHERN (12/11/18)
FREE THROWS MADE	14	. ,	vs Western Ky. (11/18/18)
	12		TEMPLE (01/02/19)
	12		STETSON (12/16/18)
	12		FLA. ATLANTIC (11/11/18)
FREE THROW ATTEMPTS	24		RIDER (11/06/18)
	21		vs Western Ky. (11/18/18)
FREE THROW PERCENTAGE	.800	(12-15)	TEMPLE (01/02/19)
	.769	(10-13)	ILLINOIS ST. (12/21/18)
REBOUNDS	47	( )	RIDER (11/06/18)
	46		ALABAMA (11/29/18)
ASSISTS	19		TEMPLE (01/02/19)
	17		GA. SOUTHERN (12/11/18)
STEALS	12		TEMPLE (01/02/19)
	7		GA. SOUTHERN (12/11/18)
	7		vs Western Ky. (11/18/18)
BLOCKED SHOTS	5		ALABAMA (11/29/18)
	4		vs Western Ky. (11/18/18)
	4		vs Cal St. Fullerton (11/15/18)
TURNOVERS	17		RIDER (11/06/18)
	16		ILLINOIS ST. (12/21/18)
FOULS	32		RIDER (11/06/18)
	28		NORTHERN KY. (11/24/18)
	20		



## UCF TEAM LOWS

## Orlando's Hometown Team Statistics UCF High/Low Analysis (as of Jan 02, 2019) All games

## **UCF - GAME LOWS**

POINTS	62		at Mizzou (12/02/18)
	66		NORTHERN KY. (11/24/18)
	68		vs Cal St. Fullerton (11/15/18)
	70		ALABAMA (11/29/18)
	70		GRAMBLING (12/08/18)
FIELD GOALS MADE	19		at Mizzou (12/02/18)
	20		GRAMBLING (12/08/18)
FIELD GOAL ATTEMPTS	40		at Mizzou (12/02/18)
	45		ALABAMA (11/29/18)
FIELD GOAL PERCENTAGE	.408	(20-49)	GRAMBLING (12/08/18)
	.433	(26-60)	vs Cal St. Fullerton (11/15/18)
3 PT FIELD GOALS MADE	4		vs Cal St. Fullerton (11/15/18)
	4		TEMPLE (01/02/19)
3 PT FG ATTEMPTS	11		TEMPLE (01/02/19)
	14		NORTHERN KY. (11/24/18)
3 PT FG PERCENTAGE	.227	(5-22)	RIDER (11/06/18)
	.267	(4-15)	vs Cal St. Fullerton (11/15/18)
FREE THROWS MADE	3		vs Saint Joseph's (11/16/18)
	10		ILLINOIS ST. (12/21/18)
FREE THROW ATTEMPTS	4		vs Saint Joseph's (11/16/18)
	15		ILLINOIS ST. (12/21/18)
FREE THROW PERCENTAGE	.472	(17-36)	NORTHERN KY. (11/24/18)
	.500	(12-24)	vs Western Ky. (11/18/18)
REBOUNDS	29	. ,	ALABAMA (11/29/18)
	31		TEMPLE (01/02/19)
ASSISTS	9		at Mizzou (12/02/18)
	11		GRAMBLING (12/08/18)
STEALS	1		NORTHERN KY. (11/24/18)
	1		GA. SOUTHERN (12/11/18)
BLOCKED SHOTS	2		FLA. ATLANTIC (11/11/18)
	3		vs Western Ky. (11/18/18)
	3		TEMPLE (01/02/19)
TURNOVERS	6		STETSON (12/16/18)
	8		ILLINOIS ST. (12/21/18)
FOULS	13		vs Saint Joseph's (11/16/18)
	14		ALABAMA (11/29/18)
	14		GA. SOUTHERN (12/11/18)
	14		ILLINOIS ST. (12/21/18)



## OPPONENT TEAM LOWS

## Orlando's Hometown Team Statistics UCF High/Low Analysis (as of Jan 02, 2019) All games

## **Opponent - GAME LOWS**

POINTS	45		GRAMBLING (12/08/18)
101113	52		vs Cal St. Fullerton (11/15/18)
	53		NORTHERN KY. (11/24/18)
	56		ILLINOIS ST. (12/21/18)
	57		vs Saint Joseph's (11/16/18)
FIELD GOALS MADE	17		GRAMBLING (12/08/18)
	19		vs Cal St. Fullerton (11/15/18)
	19		NORTHERN KY. (11/24/18)
	19		ILLINOIS ST. (12/21/18)
FIELD GOAL ATTEMPTS	53		ILLINOIS ST. (12/21/18)
	53		TEMPLE (01/02/19)
FIELD GOAL PERCENTAGE	.293	(17-58)	GRAMBLING (12/08/18)
	.322	(19-59)	NORTHERN KY. (11/24/18)
3 PT FIELD GOALS MADE	3		GRAMBLING (12/08/18)
	4		vs Cal St. Fullerton (11/15/18)
	4		vs Western Ky. (11/18/18)
3 PT FG ATTEMPTS	12		vs Western Ky. (11/18/18)
	16		GRAMBLING (12/08/18)
	16		GA. SOUTHERN (12/11/18)
3 PT FG PERCENTAGE	.188	(3-16)	
	.208	(5-24)	ALABAMA (11/29/18)
FREE THROWS MADE	6		vs Saint Joseph's (11/16/18)
	6		at Mizzou (12/02/18)
FREE THROW ATTEMPTS	11		at Mizzou (12/02/18)
	12		GA. SOUTHERN (12/11/18)
FREE THROW PERCENTAGE	.375	(9-24)	RIDER (11/06/18)
	.412	(7-17)	NORTHERN KY. (11/24/18)
REBOUNDS	23		TEMPLE (01/02/19)
1001070	25		vs Saint Joseph's (11/16/18)
ASSISTS	6		GRAMBLING (12/08/18)
	7		at Mizzou (12/02/18)
STEALS	0		ILLINOIS ST. (12/21/18)
	2		NORTHERN KY. (11/24/18)
BLOCKED SHOTS	0		at Mizzou (12/02/18)
	1		RIDER (11/06/18)
	1		FLA. ATLANTIC (11/11/18)
	1		STETSON (12/16/18)
TURNOVERS	1 6		ILLINOIS ST. (12/21/18)
	8		NORTHERN KY. (11/24/18) STETSON (12/16/18)
FOULS	8 9		vs Saint Joseph's (11/16/18)
10013	19		GA. SOUTHERN (12/11/18)
	19		ILLINOIS ST. (12/21/18)
	Ţ		

Official Basketball Box Score -- Game Totals -- Final Statistics Rider vs UCF 11/06/18 6:30 pm at Orlando, Fla. (CFE Arena)

Rider 70 • 0-1

			Total 3-Ptr Rebounds													
#	##	Player		FG-FGA	FG-FGA	FT-FTA	Off	Def	Tot	PF	TP	Α	то	Blk	Stl	Min
1	4	Dimencio Vaughn	f	6-9	1-2	1-4	2	3	5	5	14	0	1	0	0	17
2	20	Tyere Marshall	f	4-11	0-0	3-5	3	2	5	3	11	2	3	0	1	21
C	)2	Jordan Allen	g	2-6	1-5	0-0	0	4	4	2	5	1	2	0	0	26
1	2	Anthony Durham	g	2-5	0-0	1-1	0	2	2	4	5	2	0	0	0	24
2	23	Stevie Jordan	g	3-8	1-2	1-2	0	3	3	2	8	4	6	0	1	32
1	0	Ajiri Ogemuno-Johnso		0-2	0-0	1-2	1	0	1	0	1	0	0	0	0	7
1	1	Devine Eke		1-1	0-0	0-2	1	0	1	5	2	1	0	0	1	8
1	3	Frederick Scott		4-9	2-2	1-5	1	5	6	2	11	0	2	0	1	20
1	5	Karamoko Cisse		0-1	0-0	0-0	1	1	2	4	0	1	0	0	0	4
2	22	Kimar Williams		2-8	0-0	0-0	0	3	3	4	4	4	0	0	2	23
3	32	Ahmad Gilbert		3-9	2-6	1-3	1	2	3	1	9	0	3	1	0	17
		Team					6	6	12							
		Totals		27-69	7-17	9-24	16	31	47	32	70	15	17	1	6	199
FG % 1st Half:         12-30         40.0%         2nd half:         15-39         38.5%         Game:         27-69         39.1%         Deadbe           3FG % 1st Half:         5-9         55.6%         2nd half:         2-8         25.0%         Game:         7-17         41.2%         Reboun           FT % 1st Half:         5-11         45.5%         2nd half:         4-3         8.8%         Game:         9-24         37.5%         5																

S GAME 14 • UCF AT UCONN

### UCF 84 • 1-0

			Total 3-Ptr Rebounds												
##	Player		FG-FGA	FG-FGA	FT-FTA	Off I	Def	Tot	PF	TP	Α	то	Blk	Stl	Min
35	Smith,Collin	f	4-10	0-1	6-15	6	7	13	3	14	3	1	1	0	30
24	Fall,Tacko	с	2-2	0-0	0-2	0	6	6	4	4	0	1	5	0	17
01	Taylor,B.J.	g	5-13	2-4	10-14	1	1	2	1	22	4	2	0	1	33
02	Allen,Terrell	g	4-6	1-2	4-5	1	4	5	2	13	4	1	0	0	30
15	Dawkins,Aubrey	g	5-14	1-8	5-7	1	9	10	2	16	0	3	2	2	31
04	DeJesus,Ceasar		3-5	0-1	0-1	1	1	2	1	6	1	1	0	1	15
10	Griffin,Dayon		2-4	1-3	0-0	1	1	2	2	5	1	1	0	1	20
20	Bertz,Frank		0-1	0-1	0-0	0	0	0	2	0	1	0	0	0	2
21	Brown,Chad		1-1	0-0	0-0	0	2	2	5	2	0	0	2	0	14
22	McSpadden,Chance		1-3	0-2	0-1	0	2	2	0	2	0	1	0	0	8
	Team					1	2	3							
	Totals		27-59	5-22	25-45	12	35	47	22	84	14	11	10	5	200
FG % 1st Half: 17-36 47.2% 2nd half: 10-23 43.5% Game: 27-59 45.8% Dead: 3FG % 1st Half: 4-13 30.8% 2nd half: 1-9 11.1% Game: 5-22 22.7% Rebou											Deadball ebounds 9,1				

Officials: Sean Casady, Bill Jacobson, Josue Nieves Technical fouls: Rider-None. UCF-None. Attendance: 4870

core by periods	1st	2nd	Total		In	Off	2nd	Fast	
Rider	34	36	70	Points	Paint	T/0	Chance	Break	
UCF	43	41	84	RIDER UCF	30 42	15 22	21	17	

Largest lead - RIDER by 7 1st-15:33, UCF by 24 2nd-11:02. RIDER led for 17:07. UCF led for 21:53. Game was tied for 01:00.

## Official Basketball Box Score -- Game Totals -- Final Statistics UCF vs Cal St. Fullerton 11/15/18 1:30 pm at HTC Center (Conway, SC)

### UCF 68 • 2-1

00	F 00 • 2-1														
			Total	3-Ptr		Rel	boun	ds							
##	Player		FG-FGA	FG-FGA	FT-FTA	Off	Def	Tot	PF	TP	Α	то	Blk	Stl	Min
35	Smith,Collin	f	4-11	0-2	4-7	2	3	5	4	12	1	4	0	0	27
24	Fall,Tacko	с	5-7	0-0	2-4	2	8	10	4	12	2	1	3	0	20
01	Taylor,B.J.	g	4-12	2-3	4-4	0	2	2	2	14	2	1	0	1	31
02	Allen,Terrell	g	3-7	1-2	0-0	0	3	3	1	7	4	0	0	2	33
15	Dawkins,Aubrey	g	6-12	1-6	0-0	1	3	4	2	13	0	2	0	2	32
04	DeJesus,Ceasar		1-4	0-1	0-0	0	3	3	1	2	0	1	0	0	24
20	Bertz,Frank		0-2	0-1	0-0	1	4	5	1	0	0	1	0	1	11
21	Brown,Chad		3-5	0-0	2-2	2	3	5	2	8	2	0	2	0	20
22	McSpadden,Chance		0-0	0-0	0-2	1	1	2	0	0	1	0	0	1	2
	Team					4	2	6				1			
	Totals		26-60	4-15	12-19	13	32	45	17	68	12	11	5	7	200
31	FG % 1st Half: 13-32 40.6% FG % 1st Half: 3-9 33.3% FT % 1st Half: 3-6 50.0%	2n	d half: 1	-28 46. -6 16. -13 69.2	7% Gai	me:	26-60 4-15 12-19	2	3.3% 6.7% 3.2%						Deadball Rebound: 3

### Cal St. Fullerton 52 • 1-2

ua	St. Fullerto	1 52 •	1-2		Total	3-Ptr		Po	boun	de							
					1	1											
##	Player				FG-FGA	FG-FGA	FT-FTA	Off	Def	Tot	PF	TP	A	TO	Blk	Stl	Min
05	Clare, Davo	n		f	1-4	0-2	0-0	1	2	3	3	2	2	1	1	1	28
24	Pitts, Josh			f	0-0	0-0	0-0	1	0	1	2	0	0	1	0	0	7
00	Allman, Kyle	•		g	3-12	1-3	4-5	0	1	1	2	11	1	2	0	0	34
10	Awosika, Au	isten		g	0-3	0-1	3-6	0	4	4	1	3	4	1	0	0	27
14	Ahmad, Kha	dil		g	6-18	2-7	1-1	2	2	4	1	15	1	3	0	4	30
01	Smith, Jama	al			0-3	0-1	0-0	0	3	3	5	0	3	2	1	0	23
11	Arnold, Way	ne			2-4	1-3	0-0	1	1	2	0	5	0	0	0	0	6
21	Heinzl, Dom	inik			0-0	0-0	0-0	0	1	1	0	0	0	1	1	0	11
22	Kuljuhovic, /	Amel			0-3	0-0	0-2	0	0	0	0	0	0	0	0	0	5
33	Wang, John	ny			2-2	0-0	2-4	0	4	4	2	6	0	0	1	0	18
34	Rowe, Jacks	son			5-6	0-0	0-0	0	2	2	4	10	1	1	0	1	11
	Team							3	5	8							
	Totals				19-55	4-17	10-18	8	25	33	20	52	12	12	4	6	200
	FG % 1st Half:	7-28	25.0%	2r	id half: 12	2-27 44.	4% Gai	me:	19-55	3	4.5%						Deadball
3	FG % 1st Half:	2-9	22.2%	2r	id half: 2	2-8 25.	0% Gai	me:	4-17	2	3.5%					F	tebounds
	FT % 1st Half:	6-12	50.0%	2r	id half: 4	1-6 66.	7% Gai	me:	10-18	5	5.6%						4
Offic	ials: Mike Eades	Brot	mith Kowi	- M	athic												
	nical fouls: UCF																
	dance: 1317		54. 5t. Tu		an reone.												

### Attendance: 1317 2018-19 Men's Basketball. Round: 0. Cal St. Fullerton vs UCF. Played at .

 
 Score by periods
 1st
 2nd
 Total

 UCF
 32
 36
 68

 Cal St. Fullerton
 22
 30
 52
 In Off 2nd Fast Paint T/O Chance Break 34 15 19 8 28 11 8 13 Points UCF CSF

## Last FG - UCF 2nd-01:37, CSF 2nd-01:31. Largest lead - UCF by 26 2nd-08:17, CSF by 3 1st-06:15. UCF led for 35:31. CSF led for 02:02. Game was tied for 02:27. Score tied - 2 times. Lead changed - 4 times.

Official Basketball Box Score -- Game Totals -- Final Statistics Fla. Atlantic vs UCF 11/11/18 3:00 pm at Orlando, Fla. (CFE ARENA)

### Fla. Atlantic 80 • 2-0

			Total	3-Ptr	Rebounds										
##	Player		FG-FGA	FG-FGA	FT-FTA	Off I	Def	Tot	PF	TP	А	то	Blk	Stl	Min
04	Xavian Stapleton	f	6-13	2-7	0-0	6	4	10	2	14	2	4	0	2	29
15	Jailyn Ingram	f	5-6	2-3	0-0	1	0	1	5	12	2	1	1	1	22
25	Karlis Silins	f	3-4	1-2	4-5	0	1	1	4	11	2	0	0	0	10
03	Anthony Adger	g	7-12	4-6	1-2	1	1	2	3	19	0	0	0	1	30
11	Michael Forrest	g	2-11	1-5	1-2	1	1	2	3	6	4	3	0	2	25
00	Jaylen Sebree		2-5	1-3	2-3	0	7	7	2	7	1	1	0	0	24
01	Madiaw Niang		0-4	0-3	2-2	3	0	3	3	2	0	0	0	0	9
10	Kevaughn Ellis		0-0	0-0	0-0	0	0	0	0	0	0	0	0	0	0+
12	Aleksandar Zecevic		0-1	0-0	0-0	1	3	4	2	0	0	1	0	0	10
21	Simeon Lepichev		2-5	0-3	0-2	2	2	4	1	4	0	1	0	0	19
23	Richardson Maitre		1-6	1-2	2-2	0	2	2	2	5	3	2	0	0	17
24	Cedric Jackson		0-0	0-0	0-0	0	0	0	0	0	0	0	0	0	2
	Team					2	2	4							
	Totals		28-67	12-34	12-18	17	23	40	27	80	14	13	1	6	197
3FG FT	%         1st Half:         9-30         30.0%           %         1st Half:         5-18         27.8%           %         1st Half:         8-11         72.7%	2nd	l half: 19 I half: 7-		% Gan % Gan	ne: 2 ne: 1 ne: 1	2-34	41	.8% .3% .7%						Deadball ebounds 2
110	E 70 a 1-1														

UCF 79 • 1-1

			Total	3-Ptr											
##	Player		FG-FGA	FG-FGA	FT-FTA	Off	Def	Tot	PF	TP	Α	то	Blk	Stl	Min
35	Smith,Collin	f	2-5	0-1	0-2	1	1	2	5	4	3	3	0	0	21
24	Fall,Tacko	с	4-4	0-0	1-4	1	6	7	3	9	1	3	0	0	23
01	Taylor,B.J.	g	9-14	1-3	10-12	1	1	2	2	29	0	0	0	1	36
02	Allen,Terrell	g	3-7	2-4	0-0	0	2	2	2	8	5	1	0	0	28
15	Dawkins, Aubrey	g	6-16	1-6	3-3	2	3	5	2	16	1	1	0	0	31
04	DeJesus,Ceasar		2-3	1-2	0-0	0	2	2	1	5	4	1	0	2	20
20	Bertz,Frank		0-4	0-3	2-2	0	3	3	2	2	0	2	0	1	10
21	Brown,Chad		1-2	0-0	1-2	3	2	5	0	3	0	0	2	1	19
22	McSpadden,Chance		1-1	1-1	0-1	1	0	1	2	3	0	1	0	0	11
	Team					3	6	9				1			
	Totals		28-56	6-20	17-26	12	26	38	19	79	14	13	2	5	199
3FG	% 1st Half: 2-10 20.0%	2nc		-30 53.3 -10 40.0 -10 60.0	% Gan	ne:	28-56 6-20 17-26	30	.0% .0% .4%						Deadball ebounds 2

Officials: Ron Groover, R.B. Clyburn, Rodrick Dixon Technical fouls: Fla. Atlantic-None. UCF-None. Attendance: 4304

ore by periods	1st	2nd	Total		In	Off	2nd	Fast	
a. Atlantic	31	49	80	Points	Paint	T/0	Chance		Be
CF	37	42	79	FAU UCF	24 40	14 18	12	12	

Largest lead - FAU by 2 2nd-12:25, UCF by 20 1st-08:38. FAU led for 01:12, UCF led for 36:56, Game was tied for 01:52.

## Official Basketball Box Score -- Game Totals -- Final Statistics

Saint Joseph's vs UCF 11/16/18 1:30 pm at HTC Center (Conway, SC)

1

Bench 10 21

Sai	nt Joseph's 57 • 3-0														
			Total	3-Ptr		Rel	bound	ds							
##	Player		FG-FGA	FG-FGA	FT-FTA	Off	Def	Tot	PF	TP	А	то	Blk	Stl	Min
02	Brown.Charlie	f	10-17	4-8	4-7	4	2	6	2	28	2	3	0	0	37
12	Longpre, Anthony	f	2-6	1-3	1-2	0	2	2	0	6	1	1	0	o	24
33	Funk,Taylor	f	6-11	4-5	0-0	2	4	6	2	16	1	Ó	1	4	30
00	Kimble.Lamarr	g	0-5	0-1	0-0	0	Ó	ō	2	0	3	5	Ó	ol	29
03	Bynum, Jared	g	3-8	0-2	0-0	Ō	2	2	0	6	4	ō	ō	1	34
10	Holston, Troy	0	0-1	0-1	0-0	0	0	0	Ó	0	0	1	0	ol	5
15	Clover, Chris		0-4	0-3	0-0	Ō	0	0	ō	ō	0	0	0	ō	10
21	Edwards.Lorenzo		0-1	0-1	0-0		1	2	ō	ō	0	ō	1	ō	10
23	Lodge,Markell		0-1	0-0	0-2	l o	0	0	1	ő	õ	õ	0	1	3
24	Oliva, Pierfrancesco		0-1	0-1	1-2		4	5	2	1	1	1	1	o.	18
24	Team		0-1	0-1	1-2	2	ō	2	2	· '				Ĭ	10
	Totals		21-55	9-25	6-13	10	15	25	9	57	12	11	3	6	200
	-G % 1st Half: 11-30 36.7%		d half: 10	)-25 40.(		ne: 2	21-55	20	3.2%						Deadball
	-G % 1st Half: 8-17 47.1%			-8 12.			9-25		5.0%						ebounds
	FT % 1st Half: 0-2 0.0%	6 2r	id half: 6-	-11 54.	5% Gai	me:	6-13	46	6.2%						2
UC	F 77 • 2-1														
			Total	3-Ptr			bound								
##	Player		FG-FGA	FG-FGA	FT-FTA	Off	Def		PF	TP	Α	TO	Blk	Stl	Min
35	Smith,Collin	f	1-3	0-0	0-0	1	2	3	2	2	1	2	0	1	15
24	Fall,Tacko	с	6-8	0-0	0-0	3	6	9	1	12	1	3	4	1	21
01	Taylor,B.J.	g	2-7	1-4	0-0	0	2	2	3	5	2	2	0	0	33
02	Allen,Terrell	g	8-11	4-5	2-2	0	3	3	3	22	6	1	0	3	38
15	Dawkins,Aubrey	g	5-11	2-6	1-2	0	6	6	2	13	0	1	0	1	34
04	DeJesus,Ceasar		3-5	1-2	0-0	2	1	3	1	7	1	1	0	0	20
20	Bertz,Frank		4-6	2-4	0-0	1	3	4	0	10	2	0	0	2	20
21	Brown,Chad		3-7	0-0	0-0	2	2	4	1	6	1	1	0	0	16
22	McSpadden,Chance		0-0	0-0	0-0	0	1	1	0	0	0	0	0	0	3
	Team					2	3	5				2			
	Totals		32-58	10-21	3-4	11	29	40	13	77	14	13	4	8	200
,	-G % 1st Half: 17-33 51.5%	6 2r	d half: 15	5-25 60.0	1% Gai	me: 3	32-58	54	5.2%					r	Deadball
	G % 1st Half: 6-13 46.2%			-8 50.0			10-21		7.6%						ebounds
	FT % 1st Half: 0-0 0.0%	6 2r	id half: 3	8-4 75.0	0% Gai	me:	3-4	75	5.0%						1
01															
	ials: Lee Cassell,Kelly Self,Mike nical fouls: Saint Joseph's-Non														
	idance: 1050	0.001	140110.												
Myrtl	e Beach Invitational Game 6.														
Sco	re by periods	1st	2nd Te	otal					In	0	ff	2nd	Fa	st	
	it Joseph's	30		57			Point	5	Paint	T/	ö c	Chance	Bre	ak	Bench
UCF		40		77			SJU UCF		18 38	1		6 14	1		1 23
1001							UCF		38	1	9	14	1.	*	23
	FG - SJU 2nd-02:34, UCF 2nd-00:3										d - 4 1				
	est lead - SJU by 3 1st-17:44, UCF t ed for 01:52, UCF led for 34:18, Ga			50.					Le	ad cha	anged	- 4 tim	ies.		

Last FG - SJU 2nd-02:34, UCF 2nd-00:34. Largest lead - SJU by 3 1st-17:44, UCF by 23 2nd-09:14. SJU led for 01:52. UCF led for 34:18. Game was tied for 03:50.

Official Basketball Box Score -- Game Totals -- Final Statistics

UCF 78 • 4-1

ΞT

## UCF vs Western Ky. 11/18/18 6:30 pm at HTC Center (Conway, SC)

### Rebounds Total 3-Ptr FG-FGA FG-FGA FT-FTA Off Def Tot PF TP A TO Blk Stl ## Player Min 35 Smith,Collin 6 4 0 2 13 13 8 21 4 11 6 0 2 0 f 1-3 0-0 0-0 2 2 1 0 0 1 1 8 6 1 2 4 2 3 5 4 3 2 3 0 1 4 0 2 4 7 4 2 1 0 2 2 1 0 2 1 1 0 1 4 0 1 17 0-0 0-0 2-4 0-0 5-9 0-0 Fall,Tacko Taylor,B.J. 6-8 3-11 2-5 1-9 5-7 4-6 24 25 37 35 38 17 01 g 02 Allen Terrell g 2 4 2 2 4 0 0 0 1 Dawkins,Aubrey 8-13 0-0 0-0 15 g 04 DeJesus.Ceasar 2-3 Bertz,Frank Brown,Chad 3-9 3-3 3-7 0-0 2-2 0-0 1 0 18 13 20 21 Team Totals 5 28-55 10-20 12-24 25 36 17 78 20 11 3 7 200 FG % 1st Half: 12-27 3FG % 1st Half: 3-9 FT % 1st Half: 1-6 44.4% 33.3% 16.7% 2nd half: 16-28 2nd half: 7-11 2nd half: 11-18 57.1% 63.6% 61.1% Game: 28-55 Game: 10-20 Game: 12-24 50.9% 50.0% 50.0% Deadball Rebounds Western Ky. 62 • 2-1

			Total	3-Ptr		Re	boun	ds							
##	Player		FG-FGA	FG-FGA	FT-FTA	Off	Def	Tot	PF	TP	Α	то	Blk	Stl	Min
02	SAVAGE, Jared	f	5-11	2-6	0-0	0	1	1	5	12	2	1	0	0	36
13	MURRAY, Desean	f	0-1	0-0	4-4	2	1	3	3	4	1	2	0	1	16
23	BASSEY, Charles	с	10-18	1-1	4-9	5	5	10	3	25	1	3	1	2	33
04	ANDERSON, Josh	g	0-5	0-1	0-0	0	2	2	4	0	5	2	1	2	26
11	HOLLINGSWORTH, T.	g	4-13	1-3	5-6	0	2	2	2	14	1	1	0	1	38
00	SMITH, Tolu		0-0	0-0	0-0	0	2	2	3	0	0	0	0	0	7
14	NELSON, Marek		1-3	0-0	1-2	1	0	1	1	3	0	1	1	1	15
20	BANTON, Dalano		2-4	0-1	0-0	0	7	7	3	4	4	3	1	0	23
21	OHMER, Jake		0-0	0-0	0-0	0	0	0	0	0	1	2	0	0	6
	Team					3	3	6							
	Totals		22-55	4-12	14-21	11	23	34	24	62	15	15	4	7	200
3	FG % 1st Half: 13-34 38.2% FG % 1st Half: 3-7 42.9% FT % 1st Half: 3-6 50.0%	21	nd half: 1	-21 42.9 -5 20.0 -15 73.3	0% Gai	me:	22-55 4-12 14-21	3	0.0% 3.3% 6.7%						Deadball Rebounds 4

Officials: Mike Eades, Mike Roberts, Gerry Pollard Technical fouls: UCF-Smith, Collin. Western Ky.-ANDERSON, Josh. Attendance: 3018 Myrtle Beach Invitational Championship Game

Score by periods	1st	2nd	Total
UCF	28	50	78
Western Ky.	32	30	62

## Official Basketball Box Score -- Game Totals -- Final Statistics Northern Ky. vs UCF 11/24/18 6:00 pm at Orlando, Fla. (CFE Arena)

### Northern Kv. 53 • 6-1

Total 3-Ptr Rebounds ## Player  FG-FGA FG-FGA FT-FTA Off Def Tot  PF TP  A TO Blk St  Min_
## Player FG-FGA FG-FGA FT-FTA Off Def Tot PF TP A TO Blk Stl Min
32         Dantez Walton         f         4-7         2-4         1-2         1         4         5         11         1         2         0         28
34 Drew McDonald f 8-16 3-7 3-6 1 7 8 2 22 2 1 1 0 36
2 Paul Djoko g 0-3 0-2 0-0 0 1 1 1 0 2 0 1 1 28
os Zaynaĥ Robinson g 1-12 0-4 0-0 0 3 3 4 2 4 1 0 1 36
15 Tyler Sharpe g 4-12 3-8 2-4 0 5 5 4 13 3 0 0 0 30
00 Silas Adheke 0-0 0-0 0-0 0 0 0 3 0 1 1 0 0 4
04 Adrian Nelson 0-0 0-0 0-0 1 0 1 0 0 1 0 0 3
12 Trevon Faulkner 1-5 0-3 1-3 3 2 5 3 3 0 0 0 0 18
25 Bryant Mocaby 0-3 0-3 0-0 0 0 0 1 0 0 0 0 9
33 Chris Vogt   1-1   0-0   0-2   0 2 2 5 2 0 0 1 0 8
Team 1 4 5 1
Totals 19-59 8-31 7-17 7 28 35 28 53 14 6 3 2 200
FG % 1st Half: 11-29 37.9% 2nd half: 8-30 26.7% Game: 19-59 32.2% Deadball
FG % 1st Half: 6-16 37.5% 2nd half: 2-15 13.3% Game: 8-31 25.8% Rebounds
FT % 1st Half: 4-10 40.0% 2nd half: 3-7 42.9% Game: 7-17 41.2% 2
UCF 66 • 5-1
Total 3-Ptr Rebounds
## Player FG-FGA FG-FGA FT-FTA Off Def Tot PF TP A TO Blk Stl Min
35         Smith,Collin         f         2-6         1-1         2-4         2         7         9         3         7         2         2         0         0         23
24 Fall,Tacko c 7-8 0-0 6-15 3 6 9 3 20 0 1 1 0 23
D1 Taylor,B.J. g 1-8 1-4 7-11 0 5 5 1 10 3 1 0 1 34
p2         Allen, Terrell         g         2-6         0-0         1-4         1         3         4         4         5         5         0         0         26
15 Dawkins,Aubrey g 5-9 2-5 0-0 0 5 5 3 12 1 4 1 0 34
10 Griffin,Dayon 2-4 0-1 0-0 0 1 1 0 4 2 0 0 0 13
20 Bertz,Frank 1-4 1-3 0-1 2 2 4 0 3 0 0 0 0 14
21 Brown,Chad 2-4 0-0 1-1 0 7 7 1 5 0 0 3 0 21
22         McSpadden,Chance         0-1         0-0         0-0         1         3         4         2         0         1         0         0         12
Team 1 2 3 1
Totals 22-50 5-14 17-36 10 41 51 17 66 14 9 5 1 200
FG % 1st Half: 9-24 37.5% 2nd half: 13-26 50.0% Game: 22-50 44.0% Deadball
3FG % 1st Half: 3-8 37.5% 2nd half: 2-6 33.3% Game: 5-14 35.7% Rebounds
FT % 1st Half: 13-22 59.1% 2nd half: 4-14 28.6% Game: 17-36 47.2% 9
Officials: Wesley Ford, Bill Jacobson, Doug Simmons
echnical fouls: Northern KyNone. UCF-None.
ttendance: 3374

 
 1st
 2nd
 Total

 32
 21
 53

 34
 32
 66
 Northern Ky. UCF

Last FG - NKU 2nd-02:21, UCF 2nd-02:45. Largest lead - NKU by 1 1st-17:05, UCF by 19 2nd-10:16. NKU led for 00:59. UCF led for 36:28. Game was tied for 02:33.

## Official Basketball Box Score -- Game Totals -- Final Statistics UCF vs Mizzou 12/02/18 2 PM at Mizzou Arena

## UCF 62 • 6-2

Score by periods

			Total	3-Ptr		Reb	ound	s						
##	Player		FG-FGA	FG-FGA	FT-FTA	Off I	Def T	ot	PF TP	Α	то	Blk	Stl	Min
01	Taylor, B.J.	*	2-10	1-7	7-7	0	2	2	4 12	4	3	0	0	32
02	Allen, Terrell	*	2-5	1-3	1-2	1	2	3	3 6	4	1	0	1	38
15	Dawkins, Aubrey	*	6-9	4-7	6-6	1	3	4	4 22	0	3	0	2	39
24	Fall,Tacko	*	3-3	0-0	0-3	2	2	4	2 6	0	3	6	0	37
35	Smith,Collin	*	4-7	0-1	3-3	1	3	4	3 11	0	1	0	1	28
04	DeJesus,Ceasar		0-0	0-0	1-2	0	3	3	0 1	0	0	0	0	6
10	Griffin,Dayon		1-3	0-2	0-0	0	2	2	1 2	1	1	0	1	19
20	Bertz, Frank		0-0	0-0	0-0	0	0	0	0 0	0	0	0	0	2
21	Brown,Chad		1-3	0-0	0-0	2	6	8	1 2	0	1	2	0	24
	Team					0	2	2			2			
	Totals		19-40	6-20	18-23	7	25 3	32	18 62	9	15	8	5	225
3FG	6 % 1st Half: 0-5	0.0% 2nd		-20 55.0 -10 50.0 -3 100	% OT:	1-5 1-5 2-2	20.	.0% .0% )0.0	Game Game Game	6-2	20 3	47.5% 30.0% 78.3%	b R	Deadball ebounds 3

### Mizzou 64 • 4-3

Miz	zzou 64 • 4-3														
			Total	3-Ptr		Reb	oun	ds							
##	Player		FG-FGA	FG-FGA	FT-FTA	Off I	Def	Tot	PF	TP	Α	то	Blk	Stl	Min
04	PICKETT, Javon	*	6-15	1-5	0-1	3	1	4	2	13	3	2	0	2	39
13	SMITH, Mark	*	2-8	2-7	2-4	2	1	3	3	8	1	3	0	0	40-
15	GEIST, Jordan	*	6-12	5-8	1-2	2	3	5	2	18	1	0	0	3	40-
23	TILMON, Jeremiah	*	4-6	0-0	2-2	0	1	1	2	10	1	1	0	0	29
24	PURYEAR, Kevin	*	0-6	0-2	0-0	1	3	4	1	0	1	0	0	0	26
00	WATSON, Torrence		0-0	0-0	0-0	1	0	1	1	0	0	1	0	0	2
01	PINSON, Xavier		2-3	2-3	0-0	2	2	4	3	6	0	0	0	0	6
03	SUGGS, Ronnie		0-4	0-2	0-0	0	0	0	1	0	0	0	0	0	8
05	SMITH, Mitchell		3-8	2-2	1-2	4	3	7	5	9	0	1	0	1	23
14	NIKKO, Reed		0-1	0-0	0-0	0	1	1	1	0	0	2	0	0	12
	Team					2	1	3							
	Totals		23-63	12-29	6-11	17	16	33	21	64	7	10	0	6	225
FG	6 % 1st Half: 7-30 23.3%	2nc	half: 14	-26 53.8	3% OT:	2-7	2	8.6%	6 (	Game:	23-	63	36.5%	6 1	Deadball
				12 58.3		1-4		5.0%		Game:			41.4%		Rebounds
FT	% 1st Half: 3-6 50.0%	2nc	I half: 1	-2 50.0	0% OT:	2-3	6	6.7%	6 (	Game:	6-1	11	54.5%	6	3
0.00															

Officials: Doug Shows, Pat Adams, Lee Cassell Technical fouls: UCF-None. Mizzou-None. Attendance:

Score by periods	1st	2nd	ОТ	Total
UCF	27	30	5	62
Mizzou	21	36	7	64

Last FG - UCF OT-03:32, MIZ OT-01:35. Largest lead - UCF by 8 1st-00:18, MIZ by 8 1st-12:01. UCF led for 18:32. MIZ led for 18:01. Game was tied for 08:20.

Points UCF MIZ	In Paint 18 20	Off T/O 9 22	2nd Chance 7 16	Fast Break 4 0	Bench 5 15
			- 8 times ged - 10 f		

 Off
 2nd
 Fast

 T/O
 Chance
 Break
 Bench

 3
 5
 1
 5

 3
 14
 8
 12

Score tied - 3 times. Lead changed - 4 times.

In Paint 18 30

Points NKU UCF

## Official Basketball Box Score -- Game Totals -- Final Statistics Alabama vs UCF 11/29/18 7:00 pm at Orlando, Fla. (CFE Arena)

### Alabama 64 • 5-2

AIC	iballia 04 • 5-2														
			Total	3-Ptr		Reb	oun	ds							
##	Player		FG-FGA	FG-FGA	FT-FTA	Off	Def	Tot	PF	TP	А	то	Blk	Stl	Min
00	Donta Hall	f	5-10	0-0	1-2	6	3	9	4	11	0	3	2	0	27
30	Galin Smith	f	0-1	0-0	1-2	0	1	1	3	1	0	1	1	0	10
02	Kira Lewis Jr.	g	6-11	2-5	0-0	0	2	2	4	14	2	2	0	0	32
10	Herbert Jones	g	3-9	0-1	1-2	2	4	6	3	7	1	3	0	0	28
23	John Petty	g	2-10	1-7	0-0	4	4	8	1	5	1	3	0	1	31
03	Alex Reese		5-14	2-7	2-2	2	1	3	2	14	2	1	0	0	28
04	Daniel Giddens		0-3	0-0	1-2	1	0	1	1	1	1	0	0	0	4
05	Avery Johnson Jr.		1-1	0-0	0-0	0	0	0	0	2	1	0	0	0	8
12	Dazon Ingram		1-1	0-0	3-4	0	6	6	5	5	4	1	1	2	18
34	Tevin Mack		2-6	0-4	0-0	1	2	3	1	4	2	0	1	0	14
	Team					3	4	7							
	Totals		25-66	5-24	9-14	19	27	46	24	64	14	14	5	3	200
3FG	6 % 1st Half:         9-29         31.0%           6 % 1st Half:         1-8         12.5%           7 % 1st Half:         6-10         60.0%	2nc		-37 43.2 -16 25.0 -4 75.0	% Gan		5-66 5-24 9-14	20	.9% .8% .3%						eadba ebound 2

UCF 70 • 6-1

			Total	3-Ptr		Ret	ooun	ds							
##	Player		FG-FGA	FG-FGA	FT-FTA	Off	Def	Tot	PF	TP	Α	то	Blk	Stl	Min
35	Smith,Collin	f	0-2	0-1	1-2	0	6	6	2	1	1	1	0	0	19
24	Fall,Tacko	с	5-8	0-0	0-3	2	0	2	4	10	0	2	4	0	19
01	Taylor,B.J.	g	6-11	3-5	9-11	0	0	0	2	24	2	3	0	1	37
02	Allen,Terrell	g	2-4	0-0	1-2	0	4	4	4	5	4	2	0	0	34
15	Dawkins,Aubrey	g	3-10	0-4	10-10	0	2	2	1	16	3	1	1	2	36
04	DeJesus,Ceasar		0-0	0-0	0-0	0	0	0	0	0	0	0	0	0	8
10	Griffin,Dayon		1-4	1-3	0-0	0	1	1	0	3	2	0	0	0	15
20	Bertz,Frank		1-2	1-2	0-0	0	1	1	0	3	0	0	0	0	5
21	Brown,Chad		3-4	0-0	2-8	1	7	8	1	8	0	0	1	2	27
	Team					1	4	5							
	Totals		21-45	5-15	23-36	4	25	29	14	70	12	9	6	5	200
										Deadball ebounds 6					

Officials: Garrick Shanno,Ron Groover,Michael Stephens Technical fouls: Alabama-None. UCF-None. Attendance: 4449

ore by periods	1st	2nd	Total
ibama	25	39	64
F	29	41	70
FG - ALA 2nd-00:14, U est lead - ALA by 2 2nd			st-10:32.

Largest lead - ALA by 2 2nd-16:57, UCF by 12 1st-10:32. ALA led for 00:29. UCF led for 37:29. Game was tied for 02:02.

31 0 2018-19 UCF GAME NOTES



Official Basketball Box Score -- Game Totals -- Final Statistics Grambling vs UCF 12/08/18 1:00 pm at Orlando, Fla. (CFE Arena)

### Grambling 45 • 4-5

••••			Total	3-Ptr		R۵	ooun	de							
##	Player				FT-FTA		Def		PF	тр	^	то	Blk	C+I	Min
11	Axel Mpoyo	f	2-6	0-2	1-2	3	3	6	4	5	0	1	0	1	23
11	Shaq Athie		0-1	0-2	0-0	0	1	1	2	0	1	2	0	0	13
00	Dallas Polk-Hillard	g	4-12	1-6	2-3	1	2	3	2	11	1	2	0	1	36
03	Lasani Johnson	g	2-16	0-5	3-3	1	2	6	2	7	0	0	0	0	36
24	Travon BUNCH	g *	1-1	0-0	0-2	1	2	3	5	2	1	0	2	0	10
24 02	Nigel Riberio	•	3-6	1-1	0-2	0	2	2	1	7	1	1	0	2	32
	Zavier Peart		0-4	0-0	0-2	1	2	2	4	0	1	2	1	2	13
21 22	Prince Moss		2-4	1-2	0-0	0	1	1	2	5	0	3	0	1	14
22	Devante Jackson		3-8	0-0	2-6	4	0	4	4	8	1	2	0	0	23
25	Team		5-0	0-0	2-0	4	3	4	4	0	T	2	0	0	25
	Totals		17-58	3-16	8-18	12	21	33	27	45	6	12	3	F	200
	Totals		11/-30	3-10	0-10	112	21	22	27	45	0	12	5	5	200
3FG FT	i % 1st Half: 9-23 39.1% i % 1st Half: 3-8 37.5% i % 1st Half: 2-4 50.0% F 70 ● 7-2	6 2nd		-35 22.9 -8 0.0 -14 42.9	)% Gar	ne: 1 ne: ne:	3-16	18	.3% .8% .4%						Deadball ebounds 5
			Total	3-Ptr		Rel	ooun	ds							
##	Player		FG-FGA	FG-FGA	FT-FTA	Off	Def	Tot	PF	TP	А	то	Blk	Stl	Min
35	Smith,Collin	f	1-3	0-0	2-2	0	4	4	3	4	3	1	0	0	23
24	Fall,Tacko	c	3-5	0-0	1-6	0	8	8	2	7	Õ	2	5	0	24
01	Taylor, B.J.	q	5-13	3-7	8-9	2	3	5	0	21	Õ	2	0	1	35
02	Allen, Terrell	q	1-1	1-1	0-0	0	3	3	1	3	4	1	0	2	29
15	Dawkins, Aubrey	a	3-10	1-2	4-4	2	6	8	2	11	1	3	Õ	2	29
04			2-3	0-1	4-4	0	0	0	1	8	1	1	0	0	9
10	Griffin, Dayon		0-4	0-3	0-0	0	0	0	1	0	1	0	1	0	9
12	Grant, Xavier		1-1	1-1	0-0	0	0	0	0	3	0	0	0	0	2
13	Renaud, Levy		0-1	0-0	0-0	0	0	0	0	0	0	1	0	0	2
20	Bertz, Frank		3-4	2-2	0-0	3	2	5	2	8	0	1	0	1	16
21	Brown,Chad		1-4	0-0	3-6	1	3	4	2	5	1	1	1	0	16
22	McSpadden,Chance		0-0	0-0	0-0	0	1	1	1	0	0	1	0	0	5
25	Anders, Ryan		0-0	0-0	0-0	0	1	1	0	0	0	0	0	0	1
	Team					5	3	8							
	Totals		20-49	8-17	22-31	13	34	47	15	70	11	14	7	6	200
3FG FT Offic Tech	6 % 1st Half: 8-21 38.1% 6 % 1st Half: 4-7 57.1% 7 % 1st Half: 10-16 62.5% cials: Sean Casady,Jason Ba nnical fouls: Grambling-Non- ndance: 3798	6 2nd 6 2nd 6 ker,Ze		-10 40.0 -15 80.0	)% Gan	ne: 2 ne: ne: 2	8-17	47	.8% .1% .0%						Deadball ebounds 4
Sco	re by periods	1st	2nd To	otal					In	0	ff	2nd	Fa	ast	
	mbling	23		15			Point		Paint	Τ/	Ö d	hanc	e Bri	eak	Bench
UCF		30		70			GRAI	ммв	8	4		2		2	7
oci		50	10				UCF		6	7		2		3	3

Last FG - GRAMMBB 1st-05:32, UCF 1st-07:36. Largest lead - GRAMMBB by 1 1st-12:04, UCF by 8 1st-05:40. GRAMMBB led for 00:23. UCF led for 18:38. Game was tied for 00:59.

## Official Basketball Box Score -- Game Totals -- Final Statistics Stetson vs UCF 12/16/18 1:00 pm at Orlando, Fla. (CFE Arena)

Total 3-Ptr

### Stetson 65 • 2-10

			iotai	510		, iteb	oun	143							
##	Player		FG-FGA	FG-FGA	FT-FTA	Off I	Def	Tot	PF	TP	Α	то	Blk	Stl	Min
23	Abayomi Iyiola	f	2-6	0-2	0-0	0	0	0	2	4	0	0	0	0	12
00	Christiaan Jones	g	0-6	0-5	0-0	0	3	3	0	0	1	1	0	0	20
05	Marques Sumner	g	0-3	0-2	0-0	0	2	2	1	0	0	1	0	0	11
10	Kenny Aninye	g	3-9	1-3	3-4	0	2	2	1	10	5	0	0	1	26
35	Leo Goodman	g	3-7	2-4	0-0	2	2	4	2	8	0	0	0	0	13
01	Keith Matthews		1-7	0-1	0-0	0	2	2	2	2	1	1	0	0	13
02	Raine McKeython		3-4	1-2	4-4	2	4	6	2	11	0	0	0	0	14
04	Jahlil Rawley		3-6	0-0	0-1	0	2	2	5	6	1	2	0	1	17
12	Jalen Crutchfield		0-4	0-2	0-0	0	4	4	1	0	0	0	0	0	18
13	Ricardo Lynch		4-10	2-4	3-5	2	4	6	3	13	1	0	0	1	27
15	Clay Verk		1-2	1-1	0-0	0	0	0	2	3	1	0	0	2	12
21	Ricky Gouety		3-5	0-0	0-0	2	0	2	3	6	0	1	0	1	11
32	Adam Webb		0-0	0-0	2-2	2	0	2	0	2	0	1	1	0	6
	Team					2	0	2				1			
	Totals		23-69	7-26	12-16	12	25	37	24	65	10	8	1	6	200
FG	6 % 1st Half: 10-34	29.4% 20	d half: 13	-35 37.1	% Gan	ne: 2	3-69	33	.3%					ſ	Deadball
3FG	% 1st Half: 3-14			12 33.3			7-26		.9%						ebounds
FT	% 1st Half: 3-4	75.0% 2n	d half: 9-	12 75.0	9% Gan	ne: 1	2-16	5 75	.0%						2
υc	F 90 • 9-2														

Rebounds

Score tied - 2 times. Lead changed - 2 times

Total 3-Ptr Rebounds 
 TP
 A TO Bik Sti
 Min

 8
 3
 2
 0
 0
 19

 10
 0
 0
 5
 0
 23

 10
 2
 0
 0
 1
 26

 8
 5
 3
 0
 0
 25

 9
 3
 0
 1
 0
 18

 7
 0
 0
 0
 2
 2

 0
 0
 0
 0
 2
 2

 0
 0
 0
 0
 2
 2

 9
 3
 0
 1
 0
 18

 7
 0
 0
 0
 2
 2

 9
 2
 0
 0
 1
 2

 9
 2
 0
 0
 1
 2

 ##
 Player

 35
 Smith,Collin

 24
 Fall,Tacko

 01
 Taylor,B.J.

 02
 Allen,Terrell

 15
 Dawkins,Aubrey

 04
 DeJesus,Ceasar

 16
 Criffin Davkon
 FG-FGA FG-FGA FT-FTA Off Def Tot PF 2-3 4-5 3-8 3-6 6-13 2-5 2-3 0-0 0-1 3-9 4-6 0-2 0-1 0-0 0-0 1-5 2-3 2-5 0-1 2-3 0-0 0-0 3-8 0-1 0-1 0-1 4-4 2-6 3-3 0-1 5-6 5-5 1-2 0-0 0-0 0-0 1-2 1-2 1-2 0-0 0 2 0 4 0 0 0 0 0 0 2 0 0 0 3 1 0 2 3 0 0 2 2 1 0 0 0 8 10 10 8 19 9 7 0 0 0 9 9 9 1 3 0 2 5 1 3 0 0 0 0 2 1 1 0 2 0 3 0 0 0 0 0 0 0 0 1 0 0 0 0 5 0 0 1 0 0 0 0 0 3 4 2 5 9 1 3 6 2 5 13 1 1 0 0 1 6 2 0 7 10 12 Griffin,Dayon Grant,Xavier 1 0 1 4 2 0 13 Renaud, Levy 23 15 8 3 20 Bertz, Frank 21 22 Brown,Chad McSpadden,Chance 1 0 0 25 Anders,Ryan Team 0 29-62 10-28 22-31 11 36 47 15 Totals 4 200 90 18 6 
 FG % 1st Half:
 13-27
 48.1%
 2nd half:
 16-35
 45.7%

 3FG % 1st Half:
 4-11
 36.4%
 2nd half:
 6-17
 35.3%

 FT % 1st Half:
 14-16
 87.5%
 2nd half:
 8-15
 53.3%
 Game: 29-62 46.8% Game: 10-28 35.7% Game: 22-31 71.0% Deadball Rebounds 6 Officials: Nathan Bemis, Jason Baker, Byron Jarrett Technical fouls: Stetson-None. UCF-None. Attendance: 3660 1st 2nd Total Score by periods

### Off 2nd Fast T/O Chance Break 8 12 10 15 15 26 In Paint 28 36 Points STET UCF Bench 43 35 26 39 65 44 46 90 Stetson UCF Last FG - STET 2nd-00:32, UCF 2nd-02:56. Largest lead - STET None, UCF by 32 2nd-02:56. STET led for 00:00. UCF led for 39:41. Game was tied for 00:19. Score tied - 0 times. Lead changed - 0 times.

## Official Basketball Box Score -- Game Totals -- Final Statistics Ga. Southern vs UCF 12/11/18 7:00 pm at Orlando, Fla. (CFE Arena)

### Ga. Southern 88 • 6-3

			Total	3-Ptr		Ret	ooun	ds							
##	Player		FG-FGA	FG-FGA	FT-FTA	Off	Def	Tot	PF	TP	A	то	Blk	Stl	Min
00	Montae Glenn	f	1-3	0-0	2-2	1	3	4	4	4	1	0	0	0	22
53	Isaiah Crawley	f	8-12	0-1	2-5	0	2	2	3	18	1	1	1	2	23
03	Ike Smith	q	7-14	2-4	0-0	0	2	2	2	16	0	1	0	0	33
04	Tookie Brown	a	8-16	3-6	1-3	0	6	6	3	20	7	1	0	1	35
13	Ouan Jackson	a	6-9	0-1	0-0	0	2	2	2	12	3	0	1	4	32
02	Elijah McCadden		1-3	0-0	0-0	0	2	2	0	2	1	2	0	0	18
23	Simeon Carter		4-8	0-1	0-0	3	3	6	3	8	1	1	1	0	18
24	David-Lee Jones Jr.		2-3	2-3	2-2	0	1	1	2	8	3	3	0	0	19
	Team					2	3	5		Ĩ					
	Totals		37-68	7-16	7-12	6	24	30	19	88	17	9	3	7	200
υc	F 95 • 8-2		Total	3-Ptr		Pok	วดมก	de							
	-														
##	Player			FG-FGA			Def			TP			Blk		
35	Smith,Collin	f		2-4	1-3	2	8	10	4	11	3	1	1	0	19
24	Fall,Tacko	c	6-7	0-0	2-3	3	1	4	3	14	0	2		0	27
01	Taylor,B.J.	g	10-17	6-9	9-11	1	3 2	4	0	35 12	5	1	0	1	38
02	Allen,Terrell	g	5-9	2-5	0-0	0	2	6	2		6	2		0	33 35
15	Dawkins, Aubrey	g	4-13 2-5	1-4	4-4	1	1	2	1	10	1	1		0	
04 10	DeJesus,Ceasar Griffin,Dayon		0-2	0-2	0-0	0	0	2	0	0	0	0	0	0	4
20	Bertz,Frank		1-3	0-1	0-0	0	0	0	3	2	1	0	0	0	9
20	Brown,Chad		1-2	0-0	0-0	1	4	5	0	2	1	1	0	0	17
21	Team		12	00	0.0	3	3	6	0	-	-	-	0	0	17
	Totals		33-66	12-27	17-23	12	27	39	14	95	18	11	5	1	200
3FG FT Offic	6 % 1st Half: 16-37 43.2 6 % 1st Half: 5-17 29.4 7 % 1st Half: 5-7 71.4 cials: Josue Nieves,Brian Sl	% 2n % 2n ney,Pat	rick Evan	-10 70.0 2-16 75.0 s	% Gan	ne: 3 ne: 1 ne: 1	2-27	44	.4%						Deadba Rebound 3
Atte	nnical fouls: Ga. Southern- ndance: 3632														
	ore by periods	1st	2nd T	otal											
	Southern	31		88			Point		In Paint	0 T/		2nd	ra Br	ast	Bench

31	57	88
42	53	95
	42	42 53

Largest lead - GS by 5 2nd-08:36, UCF by 17 1st-02:09. GS led for 06:11. UCF led for 30:41. Game was tied for 03:08.

18 8 20 7 GS UCF 48 32 13 18 13 Score tied - 5 times. Lead changed - 7 times

### Official Basketball Box Score -- Game Totals -- Final Statistics Illinois St. vs UCF 12/21/18 7:00 pm at Orlando, Fla. (CFE Arena)

Illinois St. 56 . 7-6

1111	Inois St. 50 • 7-0														
			Total	3-Ptr		Rebounds									
**	Player		FG-FGA	FG-FGA	FT-FTA	Off Def Tot		PF	TP	Α	то	Blk	Stl	Min	
10	Phil Fayne	f	4-7	0-0	2-4	4	2	6	4	10	1	2	0	0	31
52	Milik Yarbrough	f	0-3	0-1	2-2	1	2	3	2	2	2	6	1	0	11
02	Zach Copeland	g	3-11	1-8	1-1	0	3	3	4	8	3	5	0	0	31
03	Keyshawn Evans	g	3-8	3-6	1-2	0	1	1	0	10	2	0	0	0	27
23	William Tinsley g		1-5	1-4	0-0	0	4	4	1	3	1	0	0	0	22
00	Isaac Gassman		1-2	1-1	2-2	0	4	4	1	5	0	0	0	0	15
05	Matt Hein		3-6	1-2	0-0	0	0	0	0	7	2	1	0	0	19
11	Josh Jefferson		1-5 1-5		0-0	0	0	0	1	3	1	1	0	0	17
13	Rey Idowu		3-4	0-0	0-0	1	0	1	3	6	1	0	0	0	13
22	Matt Chastain		0-2	0-1	2-2	3	2	5	3	2	1	1	0	0	14
	Team					2	4	6							
	Totals		19-53	8-28	10-13	11	22	33	19	56	14	16	1	0	200
3FC	FG % 1st Half: 7-24 29.2% 2nd 3FG % 1st Half: 2-12 16.7% 2nd FT % 1st Half: 2-2 100.0 2nd			-29 41.4 -16 37.5 -11 72.7	% Gan	ne: 1 ne: 8 ne: 1	3-28	28	.8% .6% .9%						Deadball ebounds 2
UC	F 77 • 10-2		<b>-</b>												
			Total	3-Ptr			oun								
##	Player			FG-FGA						TP			Blk		
21	Brown,Chad	f	2-4	0-0	2-2	1	3	4	0	6	2	2	2	2	26

21 Brown, chad
24 Fall, Tacko
01 Taylor, B.J.
02 Allen, Terrell 11 15 4 18 9 0 0 0 2 0 5 2 3 2 0 0 0 0 0 0 0 0 1 0 1 0 1 0 0 0 27 32 23 33 17 2 2 13 2 4 3 1 0 0 1 0 3 1 2 1 0 0 0 0 2 0 1 7 3 4 4 0 6-13 1-6 6-10 4-9 0-0 0-0 1-1 0-1 5-10 0 0 0 1 0 0 0 0 0 2-2 2-2 1-2 0-0 0-0 0-0 0-0 0-0 3 4 5 0 1-6 0-2 5-7 1-2 0-0 0-0 0-0 Dawkins, Aubrey 15 04 1 0 0 DeJesus,Ceasar Grant,Xavier Renaud,Levy 1 1 0 0 0 1 0 0 2 4 12 13 20 Bertz, Frank 1 25 35 Anders,Ryan Smith,Collin 0-0 0-1 0-0 2-3 0 2 0 0 0 
 1
 0
 1

 30-59
 7-18
 10-15
 11
 24
 35
 14
 Team Totals 77 14 9 200 8 5 
 FG %
 1st Half:
 16-34
 47.1%
 2nd half:
 14-25
 56.0%

 3FG %
 1st Half:
 3-11
 27.3%
 2nd half:
 4-7
 57.1%

 FT %
 1st Half:
 8-10
 80.0%
 2nd half:
 2-5
 40.0%
 Game: 30-59 50.8% Game: 7-18 38.9% Game: 10-15 66.7% Deadball Rebounds 1 Officials: Robert Felder,K.B. Burdett Jr.,Kelly Self Technical fouls: Illinois St.-None. UCF-None. Attendance: 3885

Score by periods	1st	2nd	Total
Illinois St.	18	38	56
UCF	43	34	77
Last FG - ILS 2nd-00:46, UCF 2nd- Largest lead - ILS None, UCF by 29 ILS led for 00:00. UCF led for 37:3	2nd-1	4:40.	s tied for 0



# Official Basketball Box Score -- Game Totals -- Final Statistics Temple vs UCF 01/02/19 7:00 pm at Orlando, Fla. (CFE Arena)

## Temple 73 • 10-3

Те	mple 73 • 10-3														
			Total	3-Ptr			boun	ds							
##	Player		FG-FGA	FG-FGA	FT-FTA	Off	Def	Tot	PF	TP	A	то	Blk	Stl	Min
01	Quinton Rose	f	7-13	3-5	0-0	0	4	4	2	17	4	4	0	4	38
22	De'Vondre Perry	f	2-2	1-1	0-0	0	0	0	4	5	2	3	1	2	27
24	Ernest Aflakpui	с	1-3	0-0	0-0	1	3	4	2	2	0	2	1	4	32
10	Shizz Alston, Jr.	q	4-15	4-12	6-6	1	2	3	4	18	3	2	0	1	37
15	Nate Pierre-Louis	g	7-11	3-4	4-7	0	1	1	3	21	4	0	0	0	28
00	Alani Moore II		1-4	1-2	0-0	1	0	1	3	3	4	1	0	1	16
04	J.P. Moorman II		1-3	1-3	2-2	0	3	3	3	5	2	0	0	0	13
21	Justyn Hamilton		1-2	0-0	0-0	1	2	3	0	2	0	0	1	0	9
	Team					3	1	4				2			
	Totals		24-53	13-27	12-15	7	16	23	21	73	19	14	3	12	200
FG % 1st Half:         10-28         35.7%         2 nd half:         14-25         56.0%         Game:         24-53         45.3%         Deadball           3FG % 1st Half:         6-13         46.2%         2 nd half:         7-14         50.0%         Game:         13-27         48.1%         Rebounds           FT % 1st Half:         2-2         100.0         2 nd half:         10-13         76.9%         Game:         12-15         80.0%         1           UCF 78 ◆ 11-2															
			Total	3-Ptr		Re	boun	ds							
##	Player				FT-FTA		Def		PF	ΤР		то	Blk	Sti	Min
35	Smith,Collin	f	5-8	0-1	2-2	0	4	4	3	12	1	1	0	2	24
24	Fall,Tacko	c	7-9	0-0	2-6	6	5	11	3	16	2	1	3	Õ	31
01	Taylor, B.J.	q	7-12	3-7	7-12	Ő	1	1	2	24	2	3	0	Ő	36
02	Allen, Terrell	q	3-4	1-1	4-5	1	4	5	0	11	7	4	Ő	1	34
15	Dawkins, Aubrey	q	5-9	0-2	0-2	0	3	3	3	10	3	0	0	0	35
04	DeJesus,Ceasar	5	0-0	0-0	0-0	0	0	0	1	0	1	3	0	1	14
10	Griffin,Dayon		1-1	0-0	0-0	0	2	2	1	2	1	1	0	0	10
20	Bertz, Frank		0-0	0-0	0-0	0	0	0	1	0	0	1	0	0	3
21	Brown,Chad		1-5	0-0	1-1	0	2	2	1	3	0	0	0	0	13
	Team					1	2	3							
	Totals		29-48	4-11	16-28	8	23	31	15	78	17	14	3	4	200
FG % 1st Half: 16-26         61.5%         2nd half: 13-22         59.1%         Game: 29-48         60.4%         Deadball           3FG % 1st Half: 2-6         33.3%         2nd half: 2-5         40.0%         Game: 4-11         36.4%         Rebounds           FT % 1st Half: 3-6         50.0%         2nd half: 13-22         59.1%         Game: 16-28         57.1%         7.1           Officials: Chuck Jones, Clarence Armstrong, Anthony Jordan Technical fouls: Temple-None. UCF-None.         Attendance: 3864         Attendance: 3864 </td															
Sco	re by periods	1st	2nd Te	otal					In	0	ff	2nd	Fa	ast	
	ple	28		73			Point	ts	Paint				e Br		Bench
UCF		37		78			TEM UCF		16 44	2	9 10	13 12		5 4	10 5
							001			2		-2	-		2

Last FG - TEM 2nd-00:09, UCF 2nd-02:21. Largest lead - TEM by 3 1st-07:16, UCF by 13 2nd-08:41. TEM led for 04:32. UCF led for 34:30. Game was tied for 00:26.

Score tied - 1 time. Lead changed - 6 times.