

Director, Strategic Communications: Daniel Forcella | Cell: (207) 650-6790 | Email: dforcella@athletics.ucf.edu Assistant Director, Strategic Communications: Kelly Cartner | Cell: (248) 978-5201 | Email: kcartner@athletics.ucf.edu

## **GAME INFORMATION**

•	
Date	Saturday, Dec. 8
Time	1 p.m. ET
Site	Orlando, Fla.
Stadium	CFE Arena
Capacity	
τν	ESPN3
Play-by-Play	Ari Shanok
Analyst	Mike O'Donnell
Radio	FM96.9/AM740 The Game
Play-by-Play	Marc Daniels
Analyst	Taylor Young
Twitter	@UCF_MBB
Hashtag	#ChargeOn

## SCHEDULE/RESULTS

	,		
029	Flagler&		W, 86-69
N6	Rider	ESPN3	W, 84-70
N11	FAU	ESPN3	L, 80-79
N15	vs. Cal State Fullerton#	ESPN3	W, 68-52
N16	vs. Saint Joseph's#	ESPN2	W, 77-57
N18	vs. Western Kentucky#	ESPN2	W, 78-62
N24	Northern Kentucky	ESPN3	W, 66-53
N29	Alabama	ESPNU	W, 70-64
D2	at Missouri	ESPNU L,	64-62 (ot)
D8	Grambling	ESPN3	1 p.m.
D11	Georgia Southern	ESPN3	7 p.m.
D16	Stetson	ESPN3	3 p.m.
D21	Illinois State	ESPN3	7 p.m.
J2	Temple*	ESPNews	7 p.m.
J5	at UConn*	ESPNews	12 p.m.
J13	ECU*	ESPNU	4 p.m.
J16	at Wichita State*	CBSSN	10 p.m.
J19	Tulsa*	ESPNU	12 p.m.
J23	at Tulane*	ESPN3	8 p.m.
J27	at Memphis*	CBSSN	4 p.m.
J31	UConn*	ESPN2/U	9 p.m.
F7	Houston*	CBSSN	7 p.m.
F10	at SMU*	ESPNews	2 p.m.
F13	S. Florida*	ESPNews	7 p.m.
F16	Memphis*	ESPN2/U	6 p.m.
F21	at Cincinnati*	ESPN/2	7 p.m.
F24	SMU*	CBSSN	12 p.m.
F27	at S. Florida*	ESPN3	7 p.m.
M2	at Houston*	ESPN/2/U	4 p.m.
M7	Cincinnati*	ESPN/2	7 p.m.
M9	at Temple*	ESPN2/Ne	ws 4 p.m.
M14	AAC First Round%	TBD	TBD
M15	AAC Quarterfinals%	TBD	TBD
M16	AAC Semifinals%	TBD	TBD
M17	AAC Finals%	TBD	TBD
	erican Athletic Conference con	test	
& EXh	ibition contest		

# Mvrtle Beach Invitational

% American Athletic Conference Tournament

All times Eastern



### (-/rv) UCF KNIGHTS (6-2) Head Coach: Johnny Dawkins (Duke, 1986) Record at UCF: 49-27 (3rd Season) Overall Record: 205-142 (11th Season)

## **GRAMBLING STATE TIGERS** (4-4)

Head Coach: Donte' Jackson (Central State, 2003) Record at Missouri: 21-18 (2nd Season) Overall Record: 147-91 (8th Season)

## UCFACTS

#### SETTING THE SCENE

- The Knights had their five-game win streak snapped on Sunday when they lost in overtime at Missouri, 64-62.
- Saturday marks the first of four straight home games to conclude UCF's non-conference schedule.
- The Knights are still receiving votes in the USA Today Coaches Poll at 6-2 on the season.
- . Grambling owns a 1-0 advantage over UCF in the all-time series, winning back in 1992.

### DOMINATING DEFENSE

- The Knights have been dominant on defense the last two seasons under Johnny Dawkins, holding opponents to a combined 38.10 percent from the floor, which led the nation during that period.
- Only two teams in the nation were ranked in the top six in scoring defense in both 2016-17 and 2017-18, UCF and Virginia.
- The Knights led the nation in defensive field goal percentage in 2016-17, holding opponents to 36.5 percent, and in 2017-18 they ranked ranked third in the nation in scoring defense at 61.7.
- For the majority of this season, the Knights have been solid defensively, ranking 20th in the nation in defensive field goal percentage (37.6) and 35th in scoring defense (62.8).

### DAWKINS DOUBLE

- This season there is double the Dawkins for UCF, as Coach Dawkins' son Aubrey is healthy and available to play for the 2018-19 campaign.
- A transfer from Michigan, where he started 22 games over two years, averaging 6.7 points per game, Dawkins sat out 2016-17 and then missed all of 2017-18 due to injury.
- Dawkins has been named among the best players in the American Athletic Conference heading into this season and one of the best transfer players in the nation.

### AWESOME AUBREY

- Aubrey has already been named the MVP of the Myrtle Beach Invitational and the American Athletic Conference Player of the Week once this season.
- He is currently ninth in the league with 16.1 points per game and fourth with a free throw percentage of 89.3.
- Dawkins has scored in double figures in each of his first eight games as a Knight, the first player to do so in UCF's Division I era.

## **A UCF WIN WOULD**

## **RECORD BREAKDOWN**

- Be better than a loss
- Get the Knights back in the win column
- Be the first ever over Grambling, who topped the
- Knights in the only meeting back in 1992
- Give the Knights three straight wins at home • Make them 7-2 for the second time in the last
- three seasons
- Give the fans something to come back for Dec 11
- The American .....0-0 Away.....0-1

Twitter: @UCF\_MBB | Instagram: UCF.MBB | Facebook: /UCFMensBasketball



## **BY THE NUMBERS**

Ô

KNIGHTS				TIGERS
73.0		POINTS	••	78.4
62.8	••	DEFENSE		71.9
+10.3	••	MARGIN		+6.5
48.0		FG%	••	48.4
37.6	••	FG% defense		39.7
6.4	••	THREES		6.0
34.7		3FG%	••	43.2
32.3		3FG% DEFENSE	••	30.2
59.6		FT%	••	63.4
+3.1		REB MARGIN	••	+3.4
13.6		ASSISTS	••	14.1
11.5	••	TOS		15.5
1.2	••	AST-TO		0.9
5.4		STEALS	••	6.3
5.4	••	BLOCKS		4.8

## SERIES INFORMATION

Overall:	Grambling, 1-0
in Grambling:	
in Orlando:	Grambling, 1-0
at Neutral location:	
Streak:	Grambling won 1
Last meeting:	Grambling 85, UCF 81
	Dec. 21, 1992
Last UCF win:	

UCF and Grambling State have met just once in men's basketball, an 84-81 Tigers win back in December of 1992.

## **KNIGHT NOTES**

### **BIG SHOT BARRY**

- BJ Taylor has led UCF in scoring each of his three seasons on the court, including his 15.9 points per game during an injury-riddled 2017-18 campaign.
  - Taylor missed 16 games and played 16 games as a junior, suffering a broken foot.
- The Orlando native was named the Preseason Player of the Year and Preseason First Team All-Conference in The American.
- With a knack of getting to the line, Taylor ranks seventh all-time at UCF with 321 free throws.
- Taylor leads UCF again in 2018-19, currently averaging 16.1 points per game, ranking ninth in The American.

### TAYLOR ALREADY IN THE CLUB

- Taylor became the 19th player in UCF history to join the 1,000-Point Club when he achieved the feat Feb. 21, 2018 at Tulsa.
- Taylor scored 1,000 points in just 66 games, believed to be the third fastest in UCF's Division I history behind Ken Leeks (1988-92) and Darryl Davis (1991-95).
- He now has 1,221 in his career, passing former teammate Matt Williams, Marcus Jordan and most recently Brad Traina for 14th place in program history.

#### **BEATING BAMA**

- Last year's win over Alabama was the Knights' first ever true road victory over a ranked opponent and just the fifth ever win over a ranked team in program history.
- On Nov. 29, UCF won the back half of the home-and-home series against the Crimson Tide, earning a 70-64 victory in Orlando.
- It was Terrell Allen leading the way for UCF in the win back on Dec. 3, 2017, scoring 16 points and dishing out six assists in the victory.
- This year it was Taylor, scoring 24 points to lead the way.

### ТАСКО ТІМЕ

- Tacko Fall leads The American and ranks seventh in the nation with 3.1 blocked shots per game
- The 7-foot-6 center was named to the Myrtle Beach Invitational's All-Tournament Team
- He also leads the league with a 79.2 field goal percentage and would lead the nation if he took enough field goal attempts to qualify.
- Tying a career-best six blocks at Missouri, Fall has 220 in his career to rank second all-time at UCF. He needs just eight more to become the program's all-time leader (Keith Clanton, 227).
- Named to the Kareem Abdul-Jabbar Award Preseason Watch List for the nation's best center.

#### TERRELL TERRIFIC

- Allen has had a stellar start to the 2018-19 campaign, averaging 9.3 points and ranking fifth in The American with 4.9 assists per game.
- With 39 assists and just seven turnovers, Allen also ranks third in the nation with a 5.57 assistto-turnover ratio.
- He had a career day in the win over Saint Joseph's in the semifinal of the Myrtle Beach Invitational, scoring a career-high 22 points on a career-best four three-pointers.

#### SEASON NUMBER THREE

- The UCF men's basketball team is in year three under head coach Johnny Dawkins.
- The Knights went 43-25 in their first two seasons with Dawkins, the most wins in consecutive seasons for the program since winning back-to-back ASUN Championships in 2003-04 and 2004-05.
- Before Dawkins got to UCF, the Knights endured three straight losing seasons.

#### TALKIN' DAWKINS

- After the win on opening night, Johnny Dawkins now has over 200 wins in his career, having spent eight seasons at the helm of the Stanford Cardinal before arriving in Orlando.
- The former Naismith Player of the Year at Duke also coached under his former Coach, Mike Krzyzewski, from 1998 to 2008.
- After his first season at UCF, Dawkins was named a finalist for both the Ben Jobe and Jim Phelan National Coach of the Year awards.



## QUICK FACTS

UCF INFORMATION	
Location	Orlando, Fla.
Founded	1963
Enrollment	67,000+
Nickname	Knights
Colors	Black and Gold
Conference	American Athletic
President	Dr. Dale Whittaker
Director of Athletics	Dr. Daniel J. White
Athletics Phone	(407) 823-2261
Ticket Office Phone	(407) 823-1000

#### CFE ARENA

Capacity	10,000
Year Opened	2007
Press Row Phone	(407) 823-2477

#### BASKETBALL HISTORY

First Year of Basketball	1969-70
First Year in Division I	1984-85
First Year in AAC	2013-14
All-Time Record	745-615/798-615*
NCAA Tournaments/Last	Four/2005
*2008-09 (17-14), 2009-10 (15-17), 2010-1	1 (21-12)
victories were vacated due to NCAA sanction	ons

### TEAM INFORMATION

2017-18 Record	19-13
Conference Record/Finish	9-9/6th
Home Record	12-4
Road Record	5-7
Neutral Record	2-2
Conference Tournament	Quarterfinals
Postseason	
Starters Returning/Lost	4/1
Letterwinners Returning/Lost	9/2
Newcomers	6
STRATEGIC COMMUNICATIO	NS
Director (MBB, Primary)	Daniel Forcella
Office Phone	(407) 823-2142
Cell Phone	(207) 650-6790
Email	dforcella@athletics.ucf.edu
Assistant Director (MBB, Seco	ondary) Kelly Cartner
Office Phone	(407) 823-6489
Email	kcartner@athletics.ucf.edu
Mailing Address	Spectrum Stadium
	4465 Knights Victory Way
	Orlando, FL 32816
Website	www.UCFKnights.com
Twitter	@UCF_MBB

## **KNIGHT NOTES**

### HIGH EXPECTATIONS

- With B.J. Taylor and Tacko Fall sidelined for half the season each (playing one total game together), and Aubrey Dawkins missing the entire season in 2017-18, the Knights fought their way to a 19-13 record in 2017-18.
- With those three back and healthy, and every integral piece aside from A.J. Davis returning, the expectations for UCF were extremely high in the preseason.
- The Knights were picked to win The American by the league's coaches, a first for the program in its Division I history. Even after four ASUN Championships, UCF had never before been picked to win the league by the coaches.

#### NATIONAL RECOGNITION

- For the first time in program history, UCF was receiving votes in both national polls heading into the season, garnering 15 votes in the AP Top 25 Poll and five votes in the USA Today Coaches Poll.
- Last season was the first time the Knights had been receiving votes in any national poll during the preseason, collecting one vote in the AP Poll.
- NCAA.com ranked UCF 23rd in its preseason power rankings, while CBS Sports has ranked the Knights 31st overall heading into the 2018-19 season.

### CENTER OF ATTENTION

- Fall, the Knights' 7-foot-6 center, averaged a career-best 11.3 points per game, while grabbing 7.3 boards per contest as a junior.
- Fall owns the program record for career field goal percentage at 74.0, recording the three best single season marks ever at UCF, 76.7 (2017-18), 75.0 (2015-6), and 71.5 (2016-17).
- Fall now has 214 in his career, and is just 14 shy of breaking Keith Clanton's program record.
- His 685 career rebounds are tied for the sixth most in program history.

### FALL FACTS

- Among the 40 tallest living human beings in the world.
- At 7-foot-6, he is the tallest player in NCAA Division I basketball and taller than any NBA player.
- Hand Length: 10.5 inches | Wingspan: 8 feet, 4 inches | Shoe Size: 22

### DOUBLE THE DOUBLE-DOUBLE

- Both Dawkins and Collin Smith recorded double-doubles in their first game as Knights.
- It was the first time a UCF player had a double-double in his first game as a Knight since Nick Banyard did it to start the 2016-17 season.
- It marked the first time ever that a pair of new Knights both recorded double-doubles in their first game as a member of the UCF men's basketball team.

## **RECORD BY LINEUP**

GUARD	GUARD	GUARD	FORWARD	CENTER	RECORD
Terrell Allen	B.J. Taylor	Aubrey Dawkins	Collin Smith	Tacko Fall	6-2

UCF.MBB

/UCFMensBasketball



Instagram Facebook

## NUMERICAL ROSTER


-							
No	. Name	CI.	Pos.	Ht.	Wt.	Hometown/High School/Last College	No.
1	BJ Taylor	G	6-2	195	r-Sr.	Orlando, Fla. (Boone)	2
2	Terrell Allen	G	6-3	185	r-Jr.	Upper Marlboro, Md. (DeMatha Catholic/Drexel)	25
3	Dre Fuller Jr.	G	6-5	210	Fr.	Fayetteville, N.C. (Admiral Farragut [Fla.])	20
4	Ceasar DeJesus	G	6-2	190	r-So	. West New York, N.J. (Mt. Zion Prep [Md.])	21
5	Myles Douglas	F	6-8	215	So.	Edgewood, Md. (Aberdeen)	15
10	Dayon Griffin	G	6-4	210	r-Sr.	St. Petersburg, Fla. (St. Petersburg/Louisiana Tech)	4
11	Rokas Ulvydas	F	6-11	245	r-Jr.	Kaunas, Lithuania (Mt. Zion Prep [Md.]/Texas Tech)	5
12	Xavier Grant	G	6-3	180	Fr.	Fort Lauderdale, Fla. (American Heritage)	24
13	Levy Renaud	G	6-2	180	Fr.	Fort Lauderdale, Fla. (NSU University School)	3
14	Ibrahim Famouke Doumbia	* F	6-7	205	So.	Bamako, Mali (Miami Country Day/South Carolina)	12
15	Aubrey Dawkins	G	6-6	205	r-Jr.	Durham, N.C. (New Hampton Prep [N.H.]/Michigan)	10
20	Frank Bertz	G	6-5	180	Jr.	Hesperia, Calif. (Sultana/East Los Angeles College)	22
21	Chad Brown	F	6-9	245	Sr.	Deltona, Fla. (Deltona)	35
22	Chance McSpadden	G	6-4	185	r-Jr.	Winter Haven, Fla. (Winter Haven)	1
24	Tacko Fall	С	7-6	310	Sr.	Dakar, Senegal (Liberty Christian Prep [Fla.])	11
25	Ryan Anders	F	6-6	220	Fr.	Tampa, Fla. (Wharton)	P
31	Anthony Catotti	G	6-4	200	r-Sr.	Oviedo, Fla. (Seminole)	
35	Collin Smith	F	6-11	240	r-So	. Jacksonville, Fla. (Bolles School/George Washington)	tuh
¥* .	-1: :1.1. (	A	(	1			Anth

\*ineligible for 2018-19 due to NCAA transfer rules


Head Coach: Johnny Dawkins (Duke, 1986), Third Year Assistant Coach: Kevin Norris (Miami, 1998), Third Year Assistant Coach: Vince Taylor (Duke, 1982), Second Year Assistant Coach: Robbie Laing (Troy, 1982), Third Year Director of Operations: Jimmy Drew (DePaul, 2011), Third Year Director of Player Development: Kelvin Johnson (Richmond, 1985), Second Year Video Coordinator: Jaycob Ammerman (Flagler, 2013), Third Year Director of Sports Performance: Alex Parr (Maryland, 2006), Third Year Athletic Trainer: Jarrett Schweim (Florida, 2006), Fifth Year Equipment Manager: John Whitford (Manchester, 1995), 16th Year



**B.J. TAYLOR** #1 • G • r-Sr. • 6-2 Orlando, Fla.



**DAYON GRIFFIN** #10 • G • r-Sr. • 6-4 St. Petersburg, Fla.



**CHANCE MCSPADDEN** #22 • G • r-Jr. • 6-4 Winter Haven, Fla.



**TERRELL ALLEN** #2 • G • r-Jr. • 6-3 Upper Marlboro, Md.



#15 • G • r-Jr. • 6-6 Durham, N.C.




TACKO FALL #24 • C • Sr. • 7-6 Dakar, Senegal



**DRE FULLER JR.** #3 • G • Fr. • 6-5 Fayetteville, N.C.



**FRANK BERTZ** #20 • G • Jr. • 6-5 Hesperia, Calif.



COLLIN SMITH #35 • F • r-So. • 6-11 Jacksonville, Fla.



**CEASAR DEJESUS** #4 • G • r-So. • 6-2 West New York, N.J.



**CHAD BROWN** #21 • F • Sr. • 6-9 Deltona, Fla.



JOHNNY DAWKINS Head Coach Third Season



Name	Yr.
Terrell Allen	r-Jr.
Ryan Anders	Fr.
Frank Bertz	Jr.
Chad Brown	Sr.
Anthony Catotti	r-Sr.
Aubrey Dawkins	r-Jr.
Ceasar DeJesus	r-So.
Myles Douglas	So.
Tacko Fall	Sr.
Ibrahim Famouke Doumbia	So.
Dre Fuller Jr.	Fr.
Xavier Grant	Fr.
Dayon Griffin	r-Sr.
Chance McSpadden	r-Jr.
Levy Renaud	Fr.
Collin Smith	r-So.
B.J. Taylor	r-Sr.
Rokas Ulvydas	r-Jr.

## PRONUNCIATIONS

tuh - RELL, Allen Anthony, cuh - tah - dee SEE - zurr, duh - HAY - zeus TACO, Fall EE - bruh - heem, fuh - MOO - kay, DOOM - bee - uh DAY - on, Griffin LEV - ee, RAY - no ROH - kiss, ULL - vee - dahs

## **BY LOCATION**

21       Chad Brown         30       Anthony Catotti         12       Xavier Grant         10       Dayon Griffin         12       Chance McSpadden         13       Levy Renaud         35       Collin Smith         1       B.J. Taylor         International       International         24       Tacko Fall         14       Ibrahim Famouke Doumbia         15       International         14       Ibrahim Famouke Doumbia         15       Maryland	Jr. Fr. Sr. Sr. Fr. Sr. -Jr. Fr. So. Sr.
25       Ryan Anders         21       Chad Brown         30       Anthony Catotti         12       Xavier Grant         10       Dayon Griffin         12       Chance McSpadden         13       Levy Renaud         35       Collin Smith         1       B.J. Taylor         14       Ibrahim Famouke Doumbia         21       Rokas Ulvydas         11       Rokas Ulvydas	Sr. Sr. Fr. Sr. Sr. Jr. Fr. So.
21       Chad Brown         30       Anthony Catotti         12       Xavier Grant         10       Dayon Griffin         12       Chance McSpadden         13       Levy Renaud         35       Collin Smith       r-5         1       B.J. Taylor       r-         International       International       International         24       Tacko Fall       International       International         11       Rokas Ulvydas       r       International         12       Maryland       International       International	Sr. Sr. Fr. Sr. Sr. Jr. Fr. So.
30       Anthony Catotti       r-         12       Xavier Grant       10         10       Dayon Griffin       r-         12       Chance McSpadden       r-         13       Levy Renaud       35         55       Collin Smith       r-5         1       B.J. Taylor       r-         International       11         24       Tacko Fall       11         14       Ibrahim Famouke Doumbia       5         11       Rokas Ulvydas       r         Maryland       11       11	Sr. Fr. Sr. Jr. Fr. So.
12     Xavier Grant       10     Dayon Griffin     r-       22     Chance McSpadden     r-       13     Levy Renaud     35       35     Collin Smith     r-       1     B.J. Taylor     r-       International     1       24     Tacko Fall       14     Ibrahim Famouke Doumbia     5       11     Rokas Ulvydas     r-       Maryland     1	Fr. Sr. Jr. Fr. So.
10     Dayon Griffin     r-       22     Chance McSpadden     r-       13     Levy Renaud     35       35     Collin Smith     r-       1     B.J. Taylor     r-       International     1       24     Tacko Fall       14     Ibrahim Famouke Doumbia       21     Rokas Ulvydas       r     Maryland	Sr. -Jr. Fr. So.
22     Chance McSpadden     r.       13     Levy Renaud     35       35     Collin Smith     r.       1     B.J. Taylor     r.       International     24     Tacko Fall       14     Ibrahim Famouke Doumbia     5       11     Rokas Ulvydas     r.       Maryland     7	-Jr. Fr. 50.
13       Levy Renaud         35       Collin Smith       r-5         1       B.J. Taylor       r-         International       1         24       Tacko Fall         14       Ibrahim Famouke Doumbia       5         11       Rokas Ulvydas       r         Maryland       1	Fr. 50.
35     Collin Smith     r-5       1     B.J. Taylor     r-       International     24     Tacko Fall       14     Ibrahim Famouke Doumbia     S       11     Rokas Ulvydas     r       Maryland     5	50.
1     B.J. Taylor     r-       International     7       24     Tacko Fall       14     Ibrahim Famouke Doumbia       11     Rokas Ulvydas       r     Maryland	
International       24     Tacko Fall       14     Ibrahim Famouke Doumbia       11     Rokas Ulvydas       Maryland	Cr
24     Tacko Fall       14     Ibrahim Famouke Doumbia       11     Rokas Ulvydas       Maryland	·JI.
14         Ibrahim Famouke Doumbia         S           11         Rokas Ulvydas         r           Maryland         r	
11 Rokas Ulvydas r- Maryland	Sr.
Maryland	50.
	-Jr.
2 Terrell Allen r-	
	-Jr.
5 Myles Douglas S	50.
New Jersey	
	50.
North Carolina	
10 / 100/07 201/10/10	-Jr.
3 Dre Fuller Jr.	Fr.
BY CLASS	

Erochman (4)

**MYLES DOUGLAS** #5 • F • So. • 6-8

Edgewood, Md.

Freshm	an (4)	
25	Ryan Anders	Fr.
3	Dre Fuller Jr.	Fr.
12	Xavier Grant	Fr.
13	Levy Renaud	Fr.
Sophon	nores (4)	
4	Ceasar DeJesus	r-So.
5	Myles Douglas	So.
14	Ibrahim Famouke Doumbia	So.
35	Collin Smith	r-So.
Juniors	(5)	
2	Terrell Allen	r-Jr.
15	Aubrey Dawkins	r-Jr.
22	Chance McSpadden	r-Jr.
20	Frank Bertz	Jr.
11	Rokas Ulvydas	r-Jr.
Seniors	(5)	
21	Chad Brown	Sr.
30	Anthony Catotti	r-Sr.
24	Tacko Fall	Sr.
10	Dayon Griffin	r-Sr.
1	B.J. Taylor	r-Sr.

4 O 2018-19 UCF GAME NOTES



## THE AMERICAN

STANDINGS			
School	AAC	Overall	Streak
Houston	0-0	7-0	W7
Cincinnati	0-0	8-1	W8
Temple	0-0	7-2	L1
UConn	0-0	7-2	W1
UCF	0-0	6-2	L1
USF	0-0	6-2	W2
Tulsa	0-0	6-3	W1
SMU	0-0	6-4	L1
ECU	0-0	6-4	W2
Wichita State	0-0	4-3	W2
Memphis	0-0	4-4	W1
Tulane	0-0	3-5	W1
*+brough gamos pl	auga 12/5/10	2	

\*through games played 12/5/18

#### STATISTICAL LEADERS

Scoring	Team	PPG
1. Markis McDuffie	Wichita	19.6
2. Jayden Gardner	ECU	19.0
Jalen Adams	UConn	19.0
4. Jahmal McMurray	SMU	18.7
5. Shizz Alston Jr.	Temple	16.9
6. Corey Davis Jr.	Houston	16.9
7. David Collins	USF	16.8
8. Quinton Rose		
-	Temple UCF	16.7 <b>16.1</b>
9. Aubrey Dawkins BJ Taylor	UCF	16.1
DJ Taylor	UCF	10.1
Rebounding	Team	RPG
1. Alexis Yetna	USF	9.1
2. Jayden Gardner	ECU	8.6
3. Samir Sehic	Tulane	7.5
Seth Leday	ECU	7.5
5. Ernest Aflakpui	Temple	7.2
Field Goal Percentage	Team	Per.
1. Tacko Fall	UCF	79.2
2. Breaon Brady	Houston	71.0
3. Eric Cobb	UConn	67.5
4. Josh Carlton	UConn	62.2
5. Martins Igbanu	Tulsa	59.1
Ū		
Assists	Team	APG
1. Laquincy Rideau	USF	6.0
2. Galen Robinson Jr.	Houston	5.9
3. Sterling Taplin	Tulsa	5.6
4. Shizz Alston Jr.	Temple	5.4
5. Terrell Allen	UCF	4.9
Free Throw Percentage	Team	Per.
1. Shizz Alston Jr.	Temple	90.6
2. Corey Davis Jr.	Houston	90.0
3. Justin Brown	USF	89.5
4. Aubrey Dawkins	UCF	89.3
5. Tyler Harris	Memphis	88.9
Blocked Shots	Team	BPG
1. Tacko Fall	UCF	3.1
2. Brison Gresham	Houston	2.1
3. Chad Brown	UCF	1.6
4. Josh Carlton	UConn	1.6
A. Josh Canton Nysier Brooks	Cincinnati	1.6
INVSIEL DIOUKS	CIIICIIIIdu	1.0
Assist-to-Turnover	Team	Ratio
1. Justin Jenifer	Cincinnati	7.5
2. Terrell Allen	UCF	5.6
3. Galen Robinson Jr.	Houston	3.7
*through games played 12/5		

## **PRESEASON HONORS**

FIRST TEAM					
Jalen Adams	Sr.	Guard	UConn		
Jarron Cumberland	Jr.	Guard	Cincinnati		
Jeremiah Martin	Sr.	Guard	Memphis		
Quinton Rose	Jr.	Guard	Temple		
B.J. Taylor	r-Sr.	Guard	UCF		
SECOND TEAM					
Corey Davis Jr.	Sr.	Guard	Houston		
Tacko Fall	Sr.	Center	UCF		
Jarrey Foster	Sr.	Guard	SMU		
Markis McDuffie	Sr.	Forward	Wichita State		
Jahmal McMurray	Sr.	Guard	SMU		
Sterling Taplin	Sr.	Guard	Tulsa		
PLAYER OF THE YEA	R				
B.J. Taylor	r-Sr.	Guard	UCF		
FRESHMAN OF THE					
Nate Hinton	Fr.	Guard	Houston		
Rank Team (First Pla	ace Vo				
1. UCF (6)		114			
<ol><li>Cincinnati (3)</li></ol>		107			
3. Houston (2)		103			
<ol><li>Memphis (1)</li></ol>		85			
5. UConn		75			
6. Temple		74			
7. SMU		63			
8. Wichita State		60			
9. Tulsa		48			
10. Tulane		23			
11. ECU		22			
12. S. Florida		18			
WEEKL	YI		DRS		
Player of the Week Nov. 12 - Shizz Alsto	n le		Conier	Guard	Tamala
Nov. 12 - Shizz Aisto Nov. 12 - Markis Mo			Senior Senior	Forward	Temple Wichita State
Nov. 19 - Aubrey Da			Junior	Guard	UCF
Nov. 26 - Jarron Cur		nd	Junior	Guard	Cincinnat
Dec. 3 - Armoni Bro	oks		Junior	Guard	Houstor
Rookie of the Week					
Nov. 12 - Jayden Ga			Freshman	Forward	ECU
Nov. 19 - Tyler Harri			Freshman	Guard	Memphis
Nov. 26 - Cedrick Al	ley Jr.		Freshman	Forward	Houstor
Dec. 3 - Jayden Garo	dner		Freshman	Forward	ECU
UCF on the Honor R	oll				
B.J. Taylor			Senior	Guard	Nov. 12
B.J. Taylor			Senior	Guard	Dec. 3
2.000101			Senior	60010	Dec. s

5 0 2018-19 UCF GAME NOTES



## TRENDS

Win the tip6-2
Lose the tip0-0
Home games
Away games0-1
Neutral site games
vs. Top 25 teams
Lead at Halftime
Trail at Halftime
Tied at Halftime0-0
In Overtime0-1
Lead with 10:00 remaining 6-2
Trail with 10:00 remaining0-0
Tied with 10:00 remaining0-0
Lead with 5:00 remaining
Trail with 5:00 remaining0-1
-
Tied with 5:00 remaining0-0
Lead with 2:00 remaining
Trail with 2:00 remaining0-1
Tied with 2:00 remaining0-1
Score Fewer than 50 Points0-0
Score 50-59 Points
Score 60-69 Points
Score 70-79 Points
Score 80-89 Points
Score 90+ Points
Opponent Scores Fewer than 50 Points0-0
Opponent Scores 50-59 Points
Opponent Scores 60-69 Points2-1
Opponent Scores 70-79 Points 1-0
Opponent Scores 80-89 Points0-1
Opponent Scores 90+ Points0-0
Shoot Under 30 Percent0-0
Shoot 30-39 Percent
Shoot 40-49 Percent
Shoot 50+ Percent
Opponent Shoots Under 30 Percent
Opponent Shoots 30-39 Percent
Opponent Shoots 40-49 Percent1-1
Opponent Shoots 50+ Percent0-0
Outrebound Opponent
Outrebounded by Opponent1-2
Rebounds equal1-0
Commit fewer turnovers
Commit more turnovers2-1
Turnovers equal0-0
Outscore opponents bench
Games Decided by 1-5 Points0-2
Games Decided by 1-5 Points
Games Decided by 11-19 Points
Games Decided by 20+ Points
Wearing white4-1
Wearing black
November
December0-1
January0-0
February0-0
March
Monday0-0
-
Tuesday
Wednesday0-0
Thursday2-0
Friday
Saturday1-0
Sunday1-2

## THE LAST TIME

Category	UCF
Scored 100	101 vs. Bethune (12/22/15)
Scored 110	115 vs. West Florida (11/12/10)
Scored 120	130 vs. Florida Tech (1/23/80)
Scored under 40	38 vs. #11 Cincinnati (1/16/18)
Scored under 50	40 at #6 Cincinnati (2/6/18)
Won by 30	30 vs. Memphis (3/10/17)
Won by 40	40 vs. Jacksonville (12/17/13)
Won by 50	54 vs. West Florida (11/12/10)
Made 40 FG	40 at Marshall (2/27/10)
Attempted 80 FG	88 at Marshall (2/27/10)
Made 12 3-pt FG	12 vs. Colorado (3/15/17)
Made 15 3-pt FG	15 vs. East Carolina (2/20/08)
Attempted 30 3-pt FG	32 at Houston (2/1/17)
Made 30 FT	30 at Tulane (12/28/16)
Made 35 FT	36 vs. Bethune (12/22/15)
Attempted 40 FT	45 vs. Rider (11/6/18)
Attempted 50 FT	56 vs. FAU (12/15/93)
Had 50 rebounds	51 vs. NKU (11/24/18)
Had 60 rebounds	69 vs. West Florida (12/17/93)
Had 25 assists	27 vs. Florida A&M (1/5/13)
Had 30 assists	30 vs. Campbell (2/28/04)
Had 15 steals	15 vs. Marshall (2/20/13)
Had 20 steals	22 vs. Navy (12/6/03)
Had 10 blocks	10 vs. Rider (11/6/18)
Had 14 blocks	14 vs. Temple (3/12/14)
Didn't hit a 3-pt FG	0-14 at #6 Cincinnati (2/6/18)
Won an OT game	80-73 vs. Miami Ohio (12/18/16)
Lost an OT game	64-62 at Missouri (12/2/18)
Multiple OT game	103-100 vs. Tulane (1/14/15)
Category	UCF Player
Scored 30 pts	31, A.J. Davis vs. #11 Wich
Scored 35 pts	38, Matt Williams vs. USF (
Coorad 10 pts	4E Jarmaina Taularus Dia

Opponent 100 vs. Tulane (1/14/15) 127 vs. Southern (2/24/93) 127 vs. Southern (2/24/93) 37 vs. SMU (2/17/18) 37 vs. SMU (2/17/18) 37 at #6 Cincinnati (2/6/18) 42 at Coll. of Charles. (2/1/96) 50 at North Carolina (12/2/89) 41 at Florida State (12/6/14) 80 vs. Tulane (1/14/15) 12 at Missouri (12/2/18) 16 vs. Tulane (1/14/15) 31 vs. NKU (11/24/18) 43 at Marshall (2/27/10) 43 at Marshall (2/27/10) 67 at Marshall (2/27/10) 67 at Marshall (2/27/10) 50 vs. Memphis (2/22/15) 61 at Georgia (12/19/95) 28 vs. Louisville (12/31/13) 43 at Dayton (12/3/88) 15 at UMass (12/3/16) 22 at Centenary (1/11/93) 15 vs. St. John's (11/26/17) 15 vs. St. John's (11/26/17) 0-23 vs. UAB (1/9/13) 64-62 at Missouri (12/2/18) 80-73 vs. Miami Oh (12/18/16) 100-103 vs. Tulane (1/14/15)

Category	UCF Player
Scored 30 pts	31, A.J. Davis vs. #11 Wichita State (3/1/18)
Scored 35 pts	38, Matt Williams vs. USF (1/17/17)
Scored 40 pts	45, Jermaine Taylor vs. Rice (2/25/09)
Two players score 20 pts	vs. #11 Wichita State (3/1/18)
	A.J. Davis (31), B.J. Taylor (23)
Five players score 10 pts	vs. South Carolina State (12/21/17)
	Tacko Fall (18), A.J. Davis (11), Dayon Griffin (11),
	Chad Brown (10), Chance McSpadden (10)
Three reserves score 10 pts	vs. South Carolina State (12/21/17)
	Dayon Griffin (11), Chad Brown (10), Chance McSpadden (10)
Made 20 FG	23, Bo Clark vs. Florida Tech (1/17/79)
Attempted 20 FG	21, B.J. Taylor vs. #11 Wichita State (3/1/18)
Attempted 30 FG	31, Jermaine Taylor vs. ECU (3/7/09)
Made 5 3-point FG	6, A.J. Davis vs. #11 Wichita State (3/1/18)
Made 7 3-point FG	11, Matt Williams vs. USF (1/17/17)
Made 10 3-point FG	11, Matt Williams vs. USF (1/17/17)
Attempted 15 3-pt FG	21, Matt Williams vs. USF (1/17/17)
Attempted 20 3-pt FG	21, Matt Williams vs. USF (1/17/17)
Made 10 FT	10, Aubrey Dawkins vs. Alabama (11/29/18)
Made 15 FT	15, Bennie Shaw vs. Medgar Evers (12/18/75)
Attempted 15 FT	15, Tacko Fall vs. NKU (11/24/18)
Attempted 17 FT	17, Isaiah Sykes at Rutgers (1/15/14)
Had 15 rebounds	15, A.J. Davis vs. Mercer (11/10/17)
Had 20 rebounds	20, Paul Reed at Marist (12/22/01)
Had 10 assists	10, B.J. Taylor vs. Mississippi State (11/17/16)
Had 12 assists	13, Brandon Goodwin at Tulane (2/19/15)
Had 6 blocks	6, Tacko Fall at Missouri (12/2/18)
Had 8 blocks	8, Tom Herzog vs. Bethune-Cookman (12/11/10)
Had 7 steals	9, Isaiah Sykes vs. Georgia Southwestern (2/26/13)
Had a triple-double	Isaiah Sykes vs. East Carolina - 20 pts/16 reb/11 ast (2/9/13)



## **RECORDS WATCH**

#### **Career Field Goal Percentage**

(min. 200 attempts)			
1.	Tacko Fall (2015-present)	.741 (381-514)	
2.	Willie Edison (1980-82)	.617 (246-399)	
3.	Tyrone Sparrow (1975-77)	.598 (158-264)	
4.	Jerry Prather (1974-78)	.584 (757-1,297)	
5.	Staphon Blair (2012-16)	.583 (215-369)	
6.	Dean Rossin (1979-81)	.575 (202-351)	
7.	Justin McBride (2013-16)	.565 (170-301)	
8.	Gerald Jones (1978-80)	.563 (365-648)	
9.	Ken Leeks (1988-92)	.559 (673-1,204)	
10.	Isaac McKinnon (1979-83)	.540 (230-426)	

#### **Career Rebound Average**

1.	Ed Fluitt (1971-73)	12.0
2.	Ed Smith (1972-74)	9.9
3.	Ruben Cotton (1979-81)	9.6
4.	Ken Leeks (1988-92)	8.8
5.	Jerry Prather (1974-78)	8.2
6.	Keith Clanton (2009-13)	7.8
7.	Tacko Fall (2015-present)	7.7
	Lee Riley (1974-77)	7.7
9.	Dan Faison (1983-85)	7.5
	Don Mathis (1970-72)	7.5

#### **Career Blocks**

1.	Keith Clanton (2009-13)	227
2.	Tacko Fall (2015-present)	220
3.	Ken Leeks (1988-92)	141
4.	Paul Reed (2001-02)	127
5.	Issac McKinnon (1979-83)	106
6.	Staphon Blair (2012-16)	99
7.	John Friday (1984-85, 86-87)	94
8.	Josh Bodden (2000-04)	88
9.	Anthony Williams (2004-06)	86
10.	Jeff Dorschner (1980-82)	83

#### Career Rebounds

1.	Keith Clanton (2009-13)	1,000
2.	Ken Leeks (1988-92)	942
3.	Jerry Prather (1974-78)	849
4.	Isaiah Sykes (2010-14)	764
5.	Willy Belotte (1972-76)	698
6.	Tacko Fall (2015-present)	689
7.	Paul Reed (1999-02)	685
8.	A.J. Davis (2015-18)	633
9.	Dan Faison (1982-85)	626
10.	Mario Lovett (1996-01)	608
9.	Dan Faison (1982-85)	626

#### **Career Free Throws**

1.	Bo Clark (1975-77, 78-80)	456
2.	Ken Leeks (1988-92)	413
3.	Mike Clark (1969-73)	410
4.	Keith Clanton (2009-13)	399
5.	Marcus Jordan (2009-12)	350
6.	Isaiah Sykes (2010-14)	335
7.	B.J. Taylor (2014-present)	321
8.	A.J. Davis (2015-18)	319
9.	Jermaine Taylor (2005-09)	308
10.	Paul Reed (1999-02)	279

#### **Career Points**

1.	Bo Clark (1975-77, 78-80)	2,866
2.	Mike Clark (1969-73)	2,085
3.	Jermaine Taylor (2005-09)	1,979
4.	Jerry Prather (1974-78)	1,778
5.	Ken Leeks (1988-92)	1,763
6.	Keith Clanton (2009-13)	1,718
7.	Isaiah Sykes (2010-14)	1,545
8.	Darryl Davis (1991-95)	1,540
9.	D'Quarius Stewart (1996-00)	1,387
10.	Josh Peppers (2003-07)	1,376
	BJ Taylor (2014-present)	1,221

#### Single-Season Field Goal Percentage

	n. 100 attempts)	
1.	Tacko Fall (2017-18)	.767 (79-103)
2.	Tacko Fall (2015-16)	.750 (96-128)
3.	Tacko Fall (2016-17)	.715 (168-235)
4.	Davin Granberry (1997-98)	.672 (88-131)
5.	Willie Edison (1981-82)	.668 (195-292)
6.	Larry Gowins (1982-83)	.618 (94-154)
7.	Staphon Blair (2014-15)	.609 (95-156)
8.	Tyrone Sparrow (1976-77)	.603 (135-224)
9.	Gerald Jones (1979-80)	.597 (225-337)
10.	Justin McBride (2015-16)	.595 (72-121)

#### Single-Season Free Throws

·····e		
1.	Marcus Jordan (2010-11)	165
2.	Mike Clark (1970-71)	158
3.	Bo Clark (1976-77)	144
4.	Jermaine Taylor (2008-09)	138
5.	Mike Clark (1971-72)	134
6.	Ray Abellard (2002-03)	130
7.	Bo Clark (1979-80)	129
8.	B.J. Taylor (2016-17)	126
	Cleveland Jackson (1978-79)	126
10.	Willie Edison (1981-82)	124

#### **Single-Season Free Throw Attempts**

Jing	Sie-Season free finow Attempts	
1.	Mike Clark (1970-71)	225
2.	Marcus Jordan (2010-11)	213
3.	Isaiah Sykes (2013-14)	198
4.	Isaiah Sykes (2012-13)	188
5.	Ken Leeks (1991-92)	186
6.	Mike Clark (1971-72)	185
7.	Keith Clanton (2012-13)	177
8.	Keith Clanton (2010-11)	176
9.	B.J. Taylor (2016-17)	175
10.	Bo Clark (1976-77)	172

#### Sir gle-Season Rebounds

Sing	gie-Season Rebounds	
1.	Ed Fluitt (1971-72)	364
2.	Tacko Fall (2016-17)	343
3.	Ruben Cotton (1979-80)	320
4.	Dean Rossin (1980-81)	299
5.	Ken Leeks (1990-91)	268
6.	Keith Clanton (2011-12)	266
7.	Keith Clanton (2012-13)	263
8.	Wil Nix (1978-79)	258
9.	Keith Clanton (2010-11)	254
10.	Lee Riley (1976-77)	251

#### Concer Daha

3111	gie-Season Rebound Average	
1.	Ed Fluitt (1971-72)	14.0
2.	Ruben Cotton (1979-80)	11.0
3.	Dean Rossin (1980-81)	10.7
4.	Ken Leeks (1990-91)	9.9
	Wil Nix (1978-79)	9.9
6.	Tacko Fall (2016-17)	9.5
<b>6.</b> 7.	<b>Tacko Fall (2016-17)</b> Ed Smith (1973-74)	<b>9.5</b> 9.3
	· · · ·	
7.	Ed Smith (1973-74)	9.3
7. 8.	Ed Smith (1973-74) Ken Leeks (1989-90)	9.3 9.0

#### Single-Season Blocks

1.	Tacko Fall (2016-17)	94
2.	John Friday (1986-87)	74
3.	Tacko Fall (2015-16)	70
4.	Keith Clanton (2012-13)	63
5.	Keith Clanton (2010-11)	60
6.	Keith Clanton (2011-12)	59
	Tom Herzog (2010-11)	59
	Isaac McKinnon (1983-84)	59
9.	Paul Reed (2000-01)	56
10.	Anthony Williams (2004-05)	53

### Single-Game Field Goal Percentage

(m	in. 10 attempts)	
1.	Tacko Fall	1.000 (10-10)
		vs. Villanova (11/20/16)
	Eddie Rhodes	1.000 (10-10)
		vs. Florida International (12/4/80)
_	Jerry Prather	1.000 (10-10)
		vs. Dickinson (1/10/76)
4.	Keith Clanton	.933 (14-15)
		vs. Bethune-Cookman (12/12/12)
5.	Tacko Fall	.917 (11-12)
		vs. Miami-Ohio (12/18/16)
6.	Tacko Fall	.917 (11-12)
		at Stetson (12/2/15)
7.	Tacko Fall	.909 (10-11)
		vs. Bethune-Cookman (12/21/16)
	Pat Crocklin	.909 (10-11)
		vs. Mercer (2/22/86)
9.	A.J. Davis	.900 (9-10)
		at Memphis (2/11/18)
	Keith Clanton	.900 (9-10)
		vs. Alabama State (11/13/12)
	Josh Peppers	.900 (9-10)
		at East Carolina (2/7/07)
	Anthony Williams	.900 (9-10)
		vs. Campbell (12/16/04)
	Ken Leeks	.900 (9-10)
		vs. UW-Milwaukee (12/15/90)

#### Single-Game Free Throws

1.	Bennie Shaw vs. Medger Evers (12/18/75)	15
2.	Jermaine Taylor vs. Sam Houston St. (1/3/09)	14
	Stacey Castle vs. Georgia State (1/20/96)	14
	Victor Saxton vs. Mercer (2/15/93)	14
	Mike Clark vs. Greensboro (12/19/70)	14
6.	B.J. Taylor at Memphis (1/17/15)	13
	Lavell Payne at Houston (1/24/07)	13
	Brad Traina vs. Stetson (2/14/98)	13
	Fred Crawford vs. FIU (2/12/88)	13
10.	A.J. Davis at USF (1/20/16)	12
	Isaiah Sykes at Rutgers (1/15/14)	12
	Jermaine Taylor vs. Rice (2/25/09)	12
	Ray Abellard vs. Chicago State (12/18/02)	12
	Ochiel Swaby vs. Samford (2/5/94)	12
	Ken Leeks vs. Florida A&M (1/11/90)	12
	Bennie Shaw vs. Rio Grande (12/16/75)	12

#### Single-Game Blocks

1.	Tom Herzog vs. Bethune-Cookman (12/11/10)	8
_	Keith Clanton vs. SE Louisiana (12/4/10)	8
	Tony Davis at USF (12/1/07)	8
4.	Staphon Blair vs. USC Upstate (11/23/14)	7
	Keith Clanton vs. Southern Miss (2/6/13)	7
	John Friday vs. Delaware State (1/10/87)	7
	John Friday vs. Western Illinois (1/5/87)	7
8.	Tacko Fall at Missouri (12/2/18)	6
	Tacko Fall vs. TCU (3/28/17)	6
	Tacko Fall vs. Florida Atlantic (12/12/15)	6
	Keith Clanton vs. Saint Thomas (11/12/11)	6
	Anthony Williams vs. South Dakota St. (2/21/05)	6
	Paul Reed vs. Stetson (1/2/02)	6
_	Dean Rossin vs. Florida Southern (2/9/80)	6

Rk

1

2

3

4

5

6

7

8

9

10

11

12

13

14

15

16

17

18

19

20

21

22

23

24

25

Team

Duke

Virginia

Nevada

Tennesse

Kentucky

Michigan State

North Carolina

Florida State

Texas Tech

Virginia Tech

Kansas State

Wisconsin

Ohio State

Arizona State

Mississippi State

Villanova

Maryland

Purdue

Nebraska

Buffalo

lowa

Auburn

Gonzaga (21)

Kansas (10)

Michigan (1)

## NATIONAL POLLS

### Associated Press Poll

Rk	Team	Record	Points
1	Gonzaga (43)	8-0	1,578
2	Kansas (19)	6-0	1,539
3	Duke (1)	7-1	1,463
4	Virginia (1)	7-0	1,367
5	Michigan	8-0	1,339
6	Nevada	8-0	1,300
7	Tennesse	6-1	1,238
8	Auburn	6-1	1,154
9	Kentucky	7-1	1,070
10	Michigan State	6-2	915
11	Florida State	6-1	871
12	Wisconsin	7-1	809
13	Texas Tech	7-0	783
14	North Carolina	6-2	782
15	Virginia Tech	6-1	675
16	Kansas State	6-1	629
17	Buffalo	7-0	515
18	lowa	6-1	417
19	Ohio State	7-1	385
20	Arizona State	7-0	384
21	Villanova	6-2	356
22	Mississippi State	6-1	243
23	Maryland	7-1	204
24	Nebraska	7-1	176
25	Furman	8-0	101

Others receiving votes: Purdue 100, Syracuse 62, Marquette 47, Iowa State 46, Texas 44, Creighton 42, St. John's 39, **Houston 30**, NC State 14, Indiana 13, Arizona 12, Louisville 11, Clemson 11, TCU 9, Radford 9, Oregon 3, Arkansas 3, UCLA 3, Notre Dame 3, Florida 2, Boston College 2, Oklahoma 1, Davidson 1

### **MISCELLANEOUS STATS**

			Point	ts in Pa	aint	Pts C	Pts Off TOs			Chance	e Pts	Fast	Break	Pts
Date	Орр.	W/L	UCF	Орр	Diff	UCF	Орр	Diff	UCF	Орр	Diff	UCF	Орр	Diff
N6	Rider	W	42	30	+12	21	12	+9	9	22	-13	17	6	+11
N11	FAU	L	40	24	+16	17	13	+4	15	12	+3	11	12	-1
N15	vs. Fullerton	W	34	28	+6	15	11	+4	19	8	+11	8	13	-5
N16	vs. Saint Joe's	W	38	18	+20	19	11	+8	14	6	+8	14	12	+2
N18	vs. WKU	W	30	24	+6	23	12	+11	11	10	+1	11	14	-3
N24	NKU	W	30	18	+12	2	3	-1	14	5	+9	8	1	+7
N29	Alabama	W	28	34	-6	8	8		7	18	-11	13	6	+7
D2	at Missouri	L	18	20	-2	9	22	-13	7	16	-9	4	0	+4
D8	Grambling													
D11	Ga. Southern													
D16	Stetson													
D21	Illinois State													
J2	Temple													
J5	at UConn													
J13	ECU													
J16	at Wichita State													
J19	Tulsa													
J23	at Tulane													
J27	at Memphis													
J31	UConn													
F7	Houston													
F10	at SMU													
F13	S. Florida													
F16	Memphis													
F21	at Cincinnati													
F24	SMU													
F27	at S. Florida													
M2	at Houston													
M7	Cincinnati													
M9	at Temple			-			-							

USA Today Coaches Poll

Record

8-0

6-0

7-1

7-0

8-0

8-0

6-1

7-1

6-1

6-2

6-1

6-2

7-0

6-1

6-1

7-1

7-1

7-0

6-1

7-0

6-2

6-1

7-1

5-3

7-1

Poi

124

120

89

73

## WEEK-BY-WEEK

oints	Week	AP	Coaches	NET
788	Preseason	RV (15)	RV (5)	
771	Week 2		RV (5)	
712	Week 3		RV (2)	
704	Week 4	RV (3)	RV (9)	49
680	Week 5		RV (5)	71
629	Week 6			
618	Week 7			
547	Week 8			
534	Week 9			
483	Week 10			
405	Week 11			
389	Week 12			
387	Week 13			
359	Week 14			
346	Week 15			
322	Week 16			
249	Week 17			
241	Week 18			
185				
156				
143				

*Others receiving votes:* **Houston 58**, Iowa State 33, St. John's 33, Creighton 32, Furman 30, UCLA 28, Clemson 24, Texas 24, Syracuse 22, NC State 11, Oregon 9, Indiana 8, **Cincinnati 8**, West Virginia 5, **UCF 5**, LSU 5, Pittsburgh 5, Florida 2, North Texas 2, Marquette 1, Radford 1

## **DUNK COUNTER**

Player	Dunks	
Terrell Allen		
Frank Bertz		
Chad Brown	4	
Aubrey Dawkins	3	
Ceasar DeJesus		
Myles Douglas		
Tacko Fall	26	
Dre Fuller Jr.		
Dayon Griffin	1	
Chance McSpadden		
Collin Smith	1	
BJ Taylor		



# 



Johnny Dawkins was named UCF's seventh head men's basketball coach on Mar. 23, 2016 and has had immediate success in his first two seasons with the Knights.

Dawkins took over a 12-18 squad that hadn't finished above .500 since 2012-13 and led the Knights to a 24-12 record in his first season at the helm, the sixth best turnaround in the nation. With just seven scholarship players due to transfers and injuries, the Knights earned the fourth seed – their highest ever – in the American Athletic Conference Tournament, eventually falling to league champion

SMU in the semifinals.

A season full of firsts, UCF hosted its first NIT game in 2016-17, defeating Colorado for the program's first ever win in an NIT or NCAA Tournament game. The Knights went on to defeat top seeded Illinois State on the road, before coming home to the first ever sell-out crowd at CFE Arena and winning 68-58 over Illinois to earn a spot in the NIT Final Four.

Under Dawkins' leadership, UCF led all of NCAA Division I in defensive field goal percentage in 2016-17, holding opponents to just 36.5 percent from the floor. The Knights were also sixth in the nation, allowing only 61.2 points per game, and gave up 45 or less points in four games over the course of the year.

Dawkins was named a finalist for both the Jim Phelan and Ben Jobe National Coach of the Year awards his first season at UCF, but he also guided a number of his players to accomplishments along the way.

#### 2016-17 Individual Honors

- Tacko Fall was named The American Defensive Player of the Year, Lefty
- Driesell Defensive All-America, and finalist for Kareem Abdul-Jabbar Award • B.J. Taylor earned Second Team All-Conference honors from The American
- after leading UCF with 17.4 points per game

• Matt Williams set new UCF records for three-pointers in a career, in a season and in a game, before signing a professional contract with the Miami Heat

In year two at the helm, Dawkins had to deal with significant injuries to his three best players. His son, Aubrey Dawkins, missed the entire season with a shoulder injury, B.J. Taylor missed the first half of the season, and Tacko Fall missed the second half of the year. Taylor and Fall only played one game together.

Through the injuries, Dawkins led the Knights to a 19-13 record, second only to his first season record in the last five years of UCF Basketball.

The team also had a number of firsts in year two under Dawkins.

#### Firsts in 2017-18

- First win over UConn at home and first since joining The American
- First win over SMU since joining The American
- First win over Memphis on the road
- First win over a ranked opponent in a true road game, defeating No. 24 Alabama

And the defense was as good as ever in Dawkins' second year coaching the Black and Gold.

#### Defensive Accomplishments in 2017-18

- Held three opponents under 40 points
- o Before the season, UCF had only held two opponents to less than 40 points in 33-year Division I history
- Set new school record, holding SMU to 37 points
- Ranked third in the nation, holding opponents to 61.7 points per gameRanked 10th in the nation, holding opponents to 40.1 percent from the field

## COACHING EXPERIENCE

2016-present	UCF	Head Coach
2008-16	Stanford	Head Coach
2000-08	Duke	Associate Head Coach
2006-08	USA Basketball	Player Personnel
1998-99	Duke	Assistant Coach

## NBA EXPERIENCE

1994-95	Detroit Pistons
1989-94	Philadelphia 76ers
1986-89	San Antonio Spurs
1986	Drafted, Spurs - 10th Overall

In two years, Johnny Dawkins has led UCF to new heights on the basketball court, but he has done an even better job with his players in the classroom. With Dawkins at the helm, the Knights men's basketball program recorded an average semester team GPA over 3.0 for the first time in recorded history. They then did it again, setting a new program record with an average semester GPA of 3.03 this spring.

### **STANFORD STINT**

Stanford put together four 20-win seasons in Dawkins' tenure as head coach. He is only the second coach in Stanford history with at least four 20-win seasons. Stanford's success on the court came against some of the toughest schedules in the nation. During the 2015-16 season, the Cardinal faced the sixth-most difficult slate in the country. A nation-leading 17 of Stanford's 30 games came against RPI Top 50 squads. Stanford's strength of schedule was rated in the top 50 each of the past four seasons, including two in the top 20, with an average rank of 27.75.

The Cardinal basketball program also excelled in the classroom during Dawkins' tenure, earning at least three Pac-12 All-Academic selections for five consecutive seasons and producing back-to-back Pac-12 Scholar-Athlete of the Year recipients (2014, 2015). Stanford also received annual national academic recognition, with three players earning National Association of Basketball Coaches (NABC) Honors Court status in 2015. The Cardinal was one of 20 NCAA Division I teams to earn an NABC Team Academic Excellence Award last season.

In 2012, Dawkins mentored Chasson Randle to become the consummate student-athlete. Randle finished that season as Stanford's all-time leading scorer and earned the program's first Academic All-America First Team selection since 2006. Under Dawkins, Stanford recorded back-to-back perfect Academic Progress Rate scores of 1000 in both the 2012-13 and 2013-14 reports, the two most recent to be released by the NCAA.

Player development was also markedly improved at Stanford under Dawkins' tutelage. Four Cardinal players were selected in the NBA Draft following their collegiate careers.

#### **LEARNING FROM A LEGEND**

The Washington, D.C. native coached for 10 years under the legendary Mike Krzyzewski at Duke. During Dawkins' decade as a coach at Duke, the Blue Devils won a national championship (2001), tallied six ACC regular season championships, recorded seven ACC Tournament titles and posted a 330-60 record. In four consecutive seasons from 1999-2002, Duke finished the regular season ranked No. 1 in both national polls, a first in college basketball history. Duke reached a No. 1 national ranking in seven of the 10 seasons with Dawkins on the coaching staff.

While at Duke, he also served as the Player Personnel Director for the USA Basketball Senior National Team from 2006-08.





#### DECORATED DUKIE

Following a prolific high school career at Mackin Catholic in Washington, D.C., Dawkins made his way to Duke, where he would become one of the most decorated players to step foot in Durham, North Carolina.

He played for the Blue Devils from 1983-86, earning Consensus All-America honors twice (1985, 1986). Dawkins was also voted as the 1986 Naismith National Player of the Year and named a Freshman All-American in 1983. During his collegiate career, he helped lead Duke to three NCAA Tournament berths, including an NCAA National Championship Game appearance in 1986. He was listed as an All-ACC honoree in all four seasons as a Blue Devil.

Dawkins finished his career as the school's all-time leading scorer and held that honor until 2006 when J.J. Redick surpassed his mark of 2,556 points. He recorded double-figure point totals in 129-of-133 collegiate games. Dawkins led the Blue Devils in scoring all four years, recording the fourth-highest season point total in school history with 809 in 1986. Dawkins remains Duke's career record-holder in field goals (1,026) and field goals attempted (2,019) while also owning the school's best single-season mark for field goals (331) during the 1986 campaign.

Dawkins was inducted into the Duke Sports Hall of Fame in September 1996. His jersey number 24 was retired by the school.

#### **PROFESSIONAL EXPERIENCE**

A 1986 first-round draft pick (10th overall) by San Antonio, Dawkins saw action in nine NBA seasons with the Spurs, Philadelphia 76ers and Detroit Pistons. He averaged 11.1 points and 5.5 assists over 541 career NBA games.

#### **GIVING BACK TO THE GAME**

Dawkins has served as a member of the National Association of Basketball Coaches Board of Directors since 2012. He also currently serves on the NCAA Division I Men's Basketball Ethics Coalition, an independent committee of current and former coaches, charged with promoting ethical conduct through leadership, education and mentoring opportunities, while identifying key issues challenging the coaching community.

## COACHING RECORD

Year	School	Record	Pct
2008-09	Stanford	20-14	.588
2009-10	Stanford	14-18	.438
2010-11	Stanford	15-16	.484
2011-12	Stanford	26-11	.703
2012-13	Stanford	19-15	.559
2013-14	Stanford	23-13	.639
2014-15	Stanford	24-13	.649
2015-16	Stanford	15-15	.500
2016-17	UCF	24-12	.667
2017-18	UCF	19-13	.594
2018-19	UCF	6-2	.750
Total	11th Season	205-142	.591

## COACHING HIGHLIGHTS

2008-09	CBI Semifinals
2011-12	NIT Champions
2012-13	NIT Second Round
2013-14	NCAA Sweet 16
2014-15	NIT Champions
2015-16	NIT Semifinals
	Finalist for Jim Phelan National Coach of the Year
	Finalist for Ben Jobe National Coach of the Year

## COLLEGIATE CAREER

1982-86	Duke University
1985-86	Naismith National Player of the Year
	Consensus First Team All-America
	First Team All-ACC
	NCAA East Regional MVP
	ACC Tournament MVP
	Duke Team MVP
	Duke Co-Captain
1984-85	Consensus First Team All-America
	First Team All-ACC
	Duke Team MVP
1983-84	Second Team All-ACC
	Duke Team MVP
1982-83	Freshman All-America
	Second Team All-ACC
	Duke Team MVP

## THE DAWKINS FILE

Hometown	Washington, D.C.
High School	Mackin Catholic
College	Duke, 1986



# BJ**TAYLOR**

6-2 | 195 | r-senior | guard orlando, fla. | boone hs



### 2018-19 HIGHS

Points	29	FAU (11/11/18)
Rebounds	5	NKU (11/24/18)
Assists	4	3x, last at Missouri (12/2/18)
Steals	1	6x, last Alabama (11/29/18)
Blocks		
FG made	9	FAU (11/11/18)
FG attempts	14	FAU (11/11/18)
3FG made	3	Alabama (11/29/18)
3FG attempts	7	at Missouri (12/2/18)
FT made	10	2x, last FAU (11/11/18)
FT attempts	14	Rider (11/6/18)

#### **CAREER HIGHS**

Points	33	Tulane (1/14/15)
Rebounds	9	Stetson (11/16/14)
Assists	10	vs. Miss State (11/17/16)
Steals	4	Seattle (11/26/16)
Blocks	1	3x, last USF (1/17/17)
FG made	11	Tulane (1/14/15)
FG attempts	21	#11 Wichita St. (3/1/18)
3FG made	6	USC Upstate (11/23/14)
3FG attempts	10	Memphis (2/22/15)
FT made	13	at Memphis (1/17/15)
FT attempts	15	at Memphis (1/17/15)

### **MISCELLANEOUS GAME STATS**

Led team in scoring Led team in rebounds Led team in assists	38 1 38
Double Figure Points	63
Double Figure Rebounds	
Double-Doubles	1
20-Point Games	23
30-Point Games	1
3+ Three Pointers	19
5+ Assists	16
3+ Steals	3
3+ Blocks	

## KNIGHT NOTES

#### 2018-19

- Alabama 11/29: Led the Knights with 24 points on 3-of-5 from three and 9-of-11 from the line
- WKU 11/18: Scored 13 points and had four assists with two three-pointers
- Fullerton 11/15: Led UCF with 14 points in first round win at Myrtle Beach Invitational
- FAU 11/11: Scored 29 points on 9-of-14 from the field
- Rider 11/6: Led the Knights with 22 points and four assists
- Named to The American Weekly Honor Roll twice
- 14th all-time in program history with 1,221 career points
- With 321 career free throws made, he's now seventh in UCF history.
- Named Preseason Player of the Year in The American
- Also named Preseason First Team All-Conference by the league's coaches
- Additionally, named Preseason First Team All-Conference by FanRag Sports, NCAA.com, Blue Ribbon Yearbook, NBC Sports
- NCAA.com named Taylor the #5 best senior heading into 2018-19 season

#### 2017-18

• Became the 19th member of UCF's 1,000-Point Club, the third fastest to 1,000 points in UCF's Division I era.

- Named Preseason First Team All-Conference by The American.
- Injured during first game of the season and missed 16 straight games with foot injury.
- Had seven 20-point performances in final 14 games of the season.
- Led UCF with 15.9 points per game and would have ranked fifth in The American if qualified due to games played.
- One of three Knights in the last 20 years to score 15+ ppg in back-to-back seasons.
- Also led the Knights with 3.2 assists per game.

## GAME-BY-GAME

				Tota	.	3-Point	ters	Free th	rows	F	Rebou	inds								
Opponent	Date	gs	m in	fg-fga	pct	3fg-fga	pct	ft-fta	pct	off	def	tot	avg	pf	а	t/o	blk	stl	pts	avo
RIDER	11/06/	*	33	5-13	.38	2-4	.50	10-14	.71	1	1	2	2.0	1	4	2	0	1	22	22.0
FLA. ATLANTIC	11/11/	*	36	9-14	.64	1-3	.33	10-12	.83	1	1	2	2.0	2	0	0	0	1	29 3	25.5
vs Cal St. Fullerton	11/15/	*	31	4-12	.33	2-3	.66	4-4	1.00	0	2	2	2.0	2	2	1	0	1	14 3	21.7
vs Saint Joseph's	11/16/	*	33	2-7	.28	1-4	.25	0-0	.00	0	2	2	2.0	3	2	2	0	0	5	17.5
vs Western Ky.	11/18/	*	37	3-11	.27	2-4	.50	5-7	.71	1	0	1	1.8	0	4	2	0	1	13	16.6
NORTHERN KY.	11/24/	*	34	1-8	.12	1-4	.25	7-11	.63	0	5	5	2.3	1	3	1	0	1	10	15.5
ALABAMA	11/29/	*	37	6-11	.54	3-5	.60	9-11	.81	0	0	0	2.0	2	2	3	0	1	24	16.7
at Mizzou	12/02/	*	32	2-10	.20	1-7	.14	7-7	1.00	0	2	2	2.0	4	4	3	0	0	12	16.1
Totals		8	273	32-86	.37	13-34	.38	52-66	.78	3	13	16	2.0	15	21	14	0	6	129	16.1

Games played: 8 Minutes/game: 34.1 Points/game: 16.1 FG Pct: 37.2 3FG Pct: 38.2 FT Pct: 78.8 Rebounds/game: 2.0 Assists/game: 2.6 Turnovers/game: 1.8 Assist/turnover ratio: 1.5 Steals/game: 0.8



## TERRELLALLEN

6-3 | 185 | r-junior | guard

upper marlboro, md. | dematha catholic

## **KNIGHT NOTES**

#### 2018-19

• Ranks third in the nation with a 5.57 assist-to-turnover ratio, totaling 39 assists to just seven turnovers.

#2

## • Has had at least four assists in every game and ranks fifth in The American with 4.9 assts per game.

- WKU 11/18: Had eight points with seven turnovers and just one turnover
  Saint Joe's 11/16: Led UCF with career-high 22 points on career-high four three-pointers
- FAU 11/11: Had eight points with five assists and just one turnover
- Rider 11/6: Scored 13 points, had five rebounds and dished out four assists with just one turnover 2017-18
- Played in all 32 games, starting 22 in first season on the court with the Knights.
- Led the Knights with 88 assists and 43 steals.
- Finished 10th in the The American with 1.3 steals per game.
- Recorded multiple assists in 23 of 32 games.
- Averaged 5.5 points and 3.0 rebounds in 30.0 minutes per game.
- Named to American Athletic Conference Honor Roll once.
- Stetson (12/19): Dished out a career high nine assists.
- Alabama (12/3): Led UCF to win with 16 points, eight assists and four steals.
- Gardner-Webb (11/15): Scored 12 points on perfect 4-for-4 shooting, with three assists and three steals in first start with the Knights.
- Mercer (11/10): Scored six points, had three rebounds and three steals in debut as a Knight.

### 2018-19 HIGHS

Points	22	vs. Saint Joe's (11/16/18)
Rebounds	5	Rider (11/6/18)
Assists	7	vs. WKU (11/18/18)
Steals	4	vs. WKU (11/18/18)
Blocks		
FG made	8	vs. Saint Joe's (11/16/18)
FG attempts	11	vs. Saint Joe's (11/16/18)
3FG made	4	vs. Saint Joe's (11/16/18)
3FG attempts	5	vs. Saint Joe's (11/16/18)
FT made	4	2x, last vs. WKU (11/18/18)
FT attempts	6	vs. WKU (11/18/18)

### **CAREER HIGHS**

Points	22	vs. Saint Joe's (11/16/18)
Rebounds	8	at Hofstra (1/14/16)
Assists	9	at Stetson (12/19/17)
Steals	5	2x, last vs. ECU (3/8/18)
Blocks	1	4x, last vs. Hofstra (3/5/16)
FG made	8	2x, last vs. Saint Joe's (11/16/18)
FG attempts	13	3x, last at JMU (1/21/16)
3FG made	4	vs. Saint Joe's (11/16/18)
3FG attempts	5	4x, last vs. Saint Joe's (11/16/18)
FT made	10	Delaware (2/25/16)
FT attempts	15	High Point (11/18/15)

### **MISCELLANEOUS GAME STATS**

Led team in scoring Led team in rebounds Led team in assists	9 2 37
Double Figure Points	20
Double Figure Rebounds	
Double-Doubles	
20-Point Games	2
30-Point Games	
3+ Three Pointers	1
5+ Assists	19
3+ Steals	16
3+ Blocks	

## GAME-BY-GAME

				Tota		3-Point	ers	Free th	rows	F	Rebou	inds	1							
Opponent	Date	gs	min	fg-fga	pct	3fg-fga	pct	ft-fta	pct	off	def	tot	avg	pf	а	t/o	blk	stl	pts	avo
RIDER	11/06/	*	30	4-6	.66	1-2	.50	4-5	.80	1	4	5	5.0	2	4	1	0	0	13	13.0
FLA. ATLANTIC	11/11/	*	28	3-7	.42	2-4	.50	0-0	.00	0	2	2	3.5	2	5	1	0	0	8	10.
vs Cal St. Fullerton	11/15/	*	33	3-7	.42	1-2	.50	0-0	.00	0	3	3	3.3	1	4	0	0	2	7	9.3
vs Saint Joseph's	11/16/	*	38	8-11	.72	4-5	.80	2-2	1.00	0	3	3	3.3	3	6	1	0	3	22	12.
vs Western Ky.	11/18/	*	35	2-5	.40	0-0	.00	4-6	.66	0	2	2	3.0	2	7	1	0	4	8	11.0
NORTHERN KY.	11/24/	*	26	2-6	.33	0-0	.00	1-4	.25	1	3	4	3.2	4	5	0	0	0	5	10.
ALABAMA	11/29/	*	34	2-4	.50	0-0	.00	1-2	.50	0	4	4	3.3	4	4	2	0	0	5	9.1
at Mizzou	12/02/	*	38	2-5	.40	1-3	.33	1-2	.50	1	2	3	3.3	3	4	1	0	1	6	9.3
Totals		8	262	26-51	.51	9-16	.56	13-21	.61	3	23	26	3.3	21	39	7	0	10	74	9.:

Games played: 8 Minutes/game: 32.8 Points/game: 9.3 FG Pct: 51.0 3FG Pct: 56.3 FT Pct: 61.9 Rebounds/game: 3.3 Assists/game: 4.9 Turnovers/game: 0.9 Assist/turnover ratio: 5.6 Steals/game: 1.3



## CEASAR **DEJESUS**

6-2 | 190 | r-sophomore | guard

west new york, n.j. | mt. zion prep (md.)

## **KNIGHT NOTES**

#### 2018-19

- Saint Joe's 11/16: Scored seven points with three rebounds
- FAU 11/11: Had five points, four assists and two steals
- Rider 11/6: Scored six points in 15 minutes off the bench

#### 2017-18

• Played in and started all 32 games as a redshirt freshman, the most games started by a UCF freshman in program history.

- Named The American Rookie of the Week three times.
- Fifth on the team with 8.6 points per game.
- Also averaged 2.3 rebounds and was fourth on the team with 1.8 assists per game.
- Scored in double figures 10 times, leading the team in scoring in four games.
- Was fourth on the team with 24 steals, recording three steals in a game twice.

• Was 12th in The American with a .742 free throw percentage and improved that to second during league play with an .872 mark.

- UConn (1/10): Led the Knights with 13 points.
- Temple (1/7): Had 13 points and a season high three steals.
- Memphis (1/3): Scored 14 points on 4-of-9 shooting.
- ECU (12/31): Scored 15 points in the road win.
- Nebraska (11/23): Had 15 points on 6-of-10 shoot in win.
- Mercer (11/10): Led UCF with a season high 16 points and three steals in collegiate debut.



### 2018-19 HIGHS

Points	7	vs. Saint Joe's (11/16/18)
Rebounds	3	3x, last at Missouri (12/2/18)
Assists	4	FAU (11/11/18)
Steals	2	FAU (11/11/18)
Blocks		
FG made	3	2x, last vs. Saint Joe's (11/16/18)
FG attempts	5	2x, last vs. Saint Joe's (11/16/18)
3FG made	1	2x, last vs. Saint Joe's (11/16/18)
3FG attempts	2	2x, last vs. Saint Joe's (11/16/18)
FT made	1	at Missouri (12/2/18)
FT attempts	2	at Missouri (12/2/18)

### **CAREER HIGHS**

Points	16	Mercer (11/10/17)
Rebounds	6	at Stetson (12/19/17)
Assists	4	3x, last FAU (11/11/18)
Steals	3	2x, last Temple (1/7/18)
Blocks		
FG made	6 2x, la	st vs. Nebraska (11/23/17)
FG attempts	13	at ECU (12/31/17)
3FG made	3	at ECU (12/31/17)
3FG attempts	5	at ECU (12/31/17)
FT made	5	4x, last Houston (2/3/18)
FT attempts	7	Mercer (11/10/17)

#### **MISCELLANEOUS GAME STATS**

Led team in scoring	4
Led team in rebounds	1
Led team in assists	6
Double Figure Points	10
Double Figure Rebounds	
Double-Doubles	
20-Point Games	
30-Point Games	
3+ Three Pointers	1
5+ Assists	
3+ Steals	2
3+ Blocks	

## **GAME-BY-GAME**

				Tota		3-Point	ers	Free th	rows	F	Rebou	inds	I							
Opponent	Date	gs	min	fg-fga	pct	3fg-fga	pct	ft-fta	pct	off	def	tot	avg	pf	а	t/o	blk	stl	pts	avo
RIDER	11/06/		15	3-5	.60	0-1	.00	0-1	.00	1	1	2	2.0	1	1	1	0	1	6	6.0
FLA. ATLANTIC	11/11/		20	2-3	.66	1-2	.50	0-0	.00	0	2	2	2.0	1	4	1	0	2	5	5.5
vs Cal St. Fullerton	11/15/		24	1-4	.25	0-1	.00	0-0	.00	0	3	3	2.3	1	0	1	0	0	2	4.3
vs Saint Joseph's	11/16/		20	3-5	.60	1-2	.50	0-0	.00	2	1	3	2.5	1	1	1	0	0	7	5.0
vs Western Ky.	11/18/		17	2-3	.66	0-0	.00	0-0	.00	0	2	2	2.4	0	2	2	0	1	4	4.4
ALABAMA	11/29/		8	0-0	.00	0-0	.00	0-0	.00	0	0	0	2.0	0	0	0	0	0	0	4.0
at Mizzou	12/02/		6	0-0	.00	0-0	.00	1-2	.50	0	3	3	2.1	0	0	0	0	0	1	3.
Totals		0	110	11-20	.55	2-6	.33	1-3	.33	3	12	15	2.1	4	8	6	0	4	25	3.

Games played: 7 Minutes/game: 15.7 Points/game: 3.6 FG Pct: 55.0 3FG Pct: 33.3 FT Pct: 33.3

Rebounds/game: 2.1 Assists/game: 1.1 Turnovers/game: 0.9 Assist/turnover ratio: 1.3 Steals/game: 0.6

13 8 2018-19 UCF GAME NOTES



## DAYONGRIFFIN

6-4 | 210 | r-senior | guard st. petersburg, fla. | st. petersburg hs

## **KNIGHT NOTES**

#### 2018-19

- NKU 11/24: Scored four points on 2-of-4 from the field after missing four games
- Rider 11/6: Scored five points on 2-of-4 shooting in 20 minutes off the bench 2017-18
- Played in all 32 games, starting four in first season on the court for the Knights.
- Fourth on the team with 8.7 points per game.
- Also averaged 4.1 rebounds per game, dished out 38 assists and picked up 26 steals.
- Led the Knights with 56 three-pointers.
- Made a three in 26 out of 32 games, recording multiple three-pointers 19 times.
- Scored in double figures in 16 games during the season.
- First UCF player to score in double figures in first three games as a Knight since 2000-01.
- UConn (1/31): Grabbed a career high eight rebounds to go with 12 points and two threes.
- Wichita (1/25): Led UCF with 15 points on three 3-pointers.
- Temple (1/7): Led the Knights with 15 points on 3-of-5 from beyond the arc.
- Mercer (11/10): Led the Knights with 16 points in debut as a Knight.

## 2018-19 HIGHS

Points	5	Rider (11/6/18)
Rebounds	2	2x, last at Missouri (12/2/18)
Assists	2	2x, last Alabama (11/29/18)
Steals	1	2x, last at Missouri (12/2/18)
Blocks		
FG made	2	2x, last NKU (11/24/18)
FG attempts	4	3x, last Alabama (11/29/18)
3FG made	1	2x, last Alabama (11/29/18)
3FG attempts	3	2x, last Alabama (11/29/18)
FT made		
FT attempts		

## GAME-BY-GAME

Opponent	Date	as	min	fa-faa	pct	3fg-fga	pct	ft-fta	pct	off	def	tot	avo	D f	а	t/o	blk	stl	pts	av
RIDER	11/06/	3	20	2-4	.50	1-3	.33	0-0	.00	1	1	2	2.0	2	1	1	0	1	5	5.
NORTHERN KY.	11/24/		13	2-4	.50	0-1	.00	0-0	.00	0	1	1	1.5	0	2	0	0	0	4	4
ALABAMA	11/29/		15	1-4	.25	1-3	.33	0-0	.00	0	1	1	1.3	0	2	0	0	0	3	4
at Mizzou	12/02/		19	1-3	.33	0-2	.00	0-0	.00	0	2	2	1.5	1	1	1	0	1	2	3
Totals		0	67	6-15	.40	2-9	.22	0-0	.00	1	5	6	1.5	3	6	2	0	2	14	3
Games played: 4 Minutes/game: 16.8 Points/game: 3.5 FG Pct: 40.0 3FG Pct: 22.2							As Ti As	ebounds ssists/ga urnovers ssist/turn eals/gan	ame: 1 s/game nover r	.5 :0.5 atio:										

### **CAREER HIGHS**

Points	29	vs. ETSU (3/28/16)
Rebounds	8	UConn (1/31/18)
Assists	6	Rice (2/27/16)
Steals	4	3x, last vs. ETSU (3/28/16)
Blocks	2	4x, last SC State (12/21/17)
FG made	12	vs. ETSU (3/28/16)
FG attempts	20	vs. ETSU (3/28/16)
3FG made	7	Charlotte (1/9/16)
3FG attempts	10	2x, last at Tulsa (2/21/18)
FT made	6	Mercer (11/10/17)
FT attempts	9	Mercer (11/10/17)

## MISCELLANEOUS GAME STATS

Led team in scoring	8
Led team in rebounds	3
Led team in assists	4
Double Figure Points	34
Double Figure Rebounds	
Double-Doubles	
20-Point Games	3
30-Point Games	
3+ Three Pointers	15
5+ Assists	3
3+ Steals	8
3+ Blocks	

## AUBREY DAWKINS

6-6 | 205 | r-junior | guard durham, n.c. | new hampton prep (n.h.)

22

10

4

2

2

8

16

5

9

10

10

at Missouri (12/2/18)

vs. WKU (11/18/18)

vs. WKU (11/18/18)

vs. WKU (11/18/18)

vs. WKU (11/18/18)

Alabama (11/29/18)

Alabama (11/29/18)

4x, last at Missouri (12/2/18)

Rider (11/6/18)

Rider (11/6/18)

FAU (11/11/18)

## **KNIGHT NOTES**

#### 2018-19

• Has scored in double figures in all eight games this season, the first Knight to score in double

figures in his first eight games at UCF in the program's D1 era. • Ranks ninth in the conference with 16.1 points per game and fourth in the league with an 89.3 free

throw percentage

- Missouri 12/2: Led UCF with 22 points on 6-of-9 from the field and 4-of-7 from three
- Alabama 11/29: Scored 16 points on a career-high 10 free throws made
- NKU 11/24: Scored 12 points on 5-of-9 shooting and had five rebounds
- Named American Athletic Conference Player of the Week (Nov. 19)
- Named Myrtle Beach Invitational MVP
- WKU 11/18: Led UCF with 21 points on five three-pointers
- Saint Joe's 11/16: Had 13 on two threes with six rebounds
- Fullerton 11/15: Scored 13 points
- FAU 11/11: Scored 16 points for second straight game
- Rider 11/6: Recorded first career double-double with 16 points and a career high 10 rebounds 2016-18 at UCF
- Sat out the 2016-17 season due to NCAA transfer rules
- Missed all of the 2017-18 season after suffering shoulder injury during preseason

#### 2014-16 at MICHIGAN

- As a sophomore, played in all 36 games with nine starts, averaging 15.8 minutes per game.
- Averaged 6.5 points and 2.5 rebounds in 2015-16.
- Scored in double figures 10 times with a season-best 19 points against Youngstown State (12/19).
- Named Michigan's "Sixth Man of the Year", producing five double-digit performance off the bench.
- Shot 50 percent from the field and 44 percent from behind the arc.

## GAME-BY-GAME

				Tota	1	3-Point	ers	Free th	rows	F	Rebou	inds							
Opponent	Date	gs	m in	fg-fga	pct	3fg-fga	pct	ft-fta	pct	off	def	tot	avg	pf	а	t/o	blk	stl	pts av
RIDER	11/06/	*	31	5-14	.35	1-8	.12	5-7	.71	1	9	10	10.0	2	0	3	2	2	16 16.
FLA. ATLANTIC	11/11/	*	31	6-16	.37	1-6	.16	3-3	1.00	2	3	5	7.5	2	1	1	0	0	16 16.
vs Cal St. Fullerton	11/15/	*	32	6-12	.50	1-6	.16	0-0	.00	1	3	4	6.3	2	0	2	0	2	13 15
vs Saint Joseph's	11/16/	*	34	5-11	.45	2-6	.33	1-2	.50	0	6	6	6.3	2	0	1	0	1	13 14.
vs Western Ky.	11/18/	*	38	8-13	.61	5-9	.55	0-0	.00	0	4	4	5.8	3	4	0	0	0	21 15.
NORTHERN KY.	11/24/	*	34	5-9	.55	2-5	.40	0-0	.00	0	5	5	5.7	3	1	4	1	0	12 15.
ALABAMA	11/29/	*	36	3-10	.30	0-4	.00	10-10	1.00	0	2	2	5.1	1	3	1	1	2	16 15.
at Mizzou	12/02/	*	39	6-9	.66	4-7	.57	6-6	1.00	1	3	4	5.0	4	0	3	0	2	22 16
Totals		8	275	44-94	.46	16-51	.31	25-28	.89	5	35	40	5.0	19	9	15	4	9	129 16

Games played: 8 Minutes/game: 34.4 Points/game: 16.1 FG Pct: 46.8 3FG Pct: 31.4 FT Pct: 89.3 Rebounds/game: 5.0 Assists/game: 1.1 Turnovers/game: 1.9 Assist/turnover ratio: 0.6 Steals/game: 1.1 Blocks/game: 0.5

#### 3FG attempts FT made

CADEED LUCUS

2018-19 HIGHS

Points

Assists

Steals

Blocks

FG made

FG attempts

3FG made

FT attempts

Rebounds

CAREER HIGH	2	
Points	31	Rutgers (3/7/15)
Rebounds	10	Rider (11/6/18)
Assists	4	vs. WKU (11/18/18)
Steals	2	7x, last at Missouri (12/2/18)
Blocks	2	2x, last Rider (11/6/18)
FG made	10	Rutgers (3/7/15)
FG attempts	16	FAU (11/11/18)
3FG made	8	Rutgers (3/7/15)
3FG attempts	11	Rutgers (3/7/15)
FT made	10	Alabama (11/29/18)
FT attempts	10	Alabama (11/29/18)

### **MISCELLANEOUS GAME STATS**

Led team in scoring	7
Led team in rebounds	3
Led team in assists	1
Double Figure Points	26
Double Figure Rebounds	1
Double-Doubles	1
20-Point Games	5
30-Point Games	1
3+ Three Pointers	12
5+ Assists	
3+ Steals	
3+ Blocks	



## FRANK**BERTZ**

6-5 | 180 | junior | guard hesperia, calif. | sultana hs

## **KNIGHT NOTES**

#### 2018-19

- WKU 11/18: Scored 11 points on three three-pointers
- Saint Joe's 11/16: Scored 10 points on two three-pointers
- Rider 11/6: Made UCF debut

#### Prior to UCF

- A two-year starter at East Los Angeles College
- As a sophomore, shot 79-of-166 (48%) from three-point range

• Also averaged 13.2 points and 3.6 rebounds per game, while shooting 88 percent from the free throw line

- Led ELAC to a 24-6 overall record and a 9-1 league mark
- His squad won the South Coast Conference Championship
- Earned First Team All-Conference honors



### 2018-19 HIGHS

Points	11	WKU (11/18/18)
Rebounds	5	Fullerton (11/15/18)
Assists	2	Saint Joe's (11/16/18)
Steals	2	Saint Joe's (11/16/18)
Blocks		
FG made	4	Saint Joe's (11/16/18)
FG attempts	9	WKU (11/18/18)
3FG made	3	WKU (11/18/18)
3FG attempts	7	WKU (11/18/18)
FT made	2	2x, last WKU (11/18/18)
FT attempts	2	2x, last WKU (11/18/18)

#### **CAREER HIGHS**

Points	11	WKU (11/18/18)
Rebounds	5	Fullerton (11/15/18)
Assists	2	Saint Joe's (11/16/18)
Steals	2	Saint Joe's (11/16/18)
Blocks		
FG made	4	Saint Joe's (11/16/18)
FG attempts	9	WKU (11/18/18)
3FG made	3	WKU (11/18/18)
3FG attempts	7	WKU (11/18/18)
FT made	2	2x, last WKU (11/18/18)
FT attempts	2	2x, last WKU (11/18/18)

### **MISCELLANEOUS GAME STATS**

Led team in scoring	
Led team in rebounds	
Led team in assists	
Double Figure Points	2
Double Figure Rebounds	
Double-Doubles	
20-Point Games	
30-Point Games	
3+ Three Pointers	1
5+ Assists	
3+ Steals	
3+ Blocks	

## **GAME-BY-GAME**

				Tota	i j	3-Point	ers	Free th	rows	F	Rebou	nds	I							
Opponent	Date	gs	m in	fg-fga	pct	3fg-fga	pct	ft-fta	pct	off	def	tot	avg	pf	а	t/o	blk	stl	pts	avo
RIDER	11/06/		2	0-1	.00	0-1	.00	0-0	.00	0	0	0	0.0	2	1	0	0	0	0	0.0
FLA. ATLANTIC	11/11/		10	0-4	.00	0-3	.00	2-2	1.00	0	3	3	1.5	2	0	2	0	1	2	1.0
vs Cal St. Fullerton	11/15/		11	0-2	.00	0-1	.00	0-0	.00	1	4	5	2.7	1	0	1	0	1	0	0.7
vs Saint Joseph's	11/16/		20	4-6	.66	2-4	.50	0-0	.00	1	3	4	3.0	0	2	0	0	2	10	3.0
vs Western Ky.	11/18/		18	3-9	.33	3-7	.42	2-2	1.00	1	2	3	3.0	1	1	1	0	1	11	4.6
NORTHERN KY.	11/24/		14	1-4	.25	1-3	.33	0-1	.00	2	2	4	3.2	0	0	0	0	0	3	4.3
ALABAMA	11/29/		5	1-2	.50	1-2	.50	0-0	.00	0	1	1	2.9	0	0	0	0	0	3	4.1
at Mizzou	12/02/		2	0-0	.00	0-0	.00	0-0	.00	0	0	0	2.5	0	0	0	0	0	0	3.6
Totals		0	82	9-28	.32	7-21	.33	4-5	.80	5	15	20	2.5	6	4	4	0	5	29	3.

Games played: 8 Minutes/game: 10.3 Points/game: 3.6 FG Pct: 32.1 3FG Pct: 33.3 FT Pct: 80.0 Rebounds/game: 2.5 Assists/game: 0.5 Turnovers/game: 0.5 Assist/turnover ratio: 1.0 Steals/game: 0.6



## CHAD**BROWN**

6-9 | 245 | senior | forward deltona, fla. | deltona hs



## **KNIGHT NOTES**

#### 2018-19

- Ranks third in The American with 1.6 blocked shots in just 19.3 minutes per game
  Missouri 12/2: Led UCF with eight rebounds and had two blocked shots
- Alabama 11/29: Scored eight points and led the Knights with eight rebounds
- NKU 11/24: Totaled season highs of three blocks and seven rebounds
- WKU 11/18: Had six points on 3-of-3 from the field with five rebounds
- Fullerton 11/15: Scored eight points, with five boards and two blocks
- 2017-18
- Played in all 32 games, starting 15 times.
- Averaged 5.2 points and was third on the team with 4.6 rebounds per game.
- Led the Knights with 34 blocked shots, ranking eighth in the league with 1.1 blocks per game.
- Was 11th in the league with 1.8 offensive rebounds per game during conference games.
- ECU (3/8): Had eight points and tied a career high with 10 boards.
- Memphis (2/11): Had seven points, eight rebounds and three blocks.
- USF (1/20): Matched career highs with 13 points and 10 rebounds.
- St. John's (11/26): Led the Knights in scoring for the first time with 12 points
- Gardner-Webb (11/15): Scored 10 points, had a career high 10 rebounds and blocked a career best five shots for first career double-double.

## 2018-19 HIGHS

Points	8	2x, last Alabama (11/29/18)
Rebounds	8	2x, last at Missouri (12/2/18)
Assists	2	vs. Fullerton (11/15/18)
Steals	2	Alabama (11/29/18)
Blocks	3	NKU (11/24/18)
FG made	3	4x, last Alabama (11/29/18)
FG attempts	7	vs. Saint Joe's (11/16/18)
3FG made		
3FG attempts		
FT made	2	2x, last Alabama (11/29/18)
FT attempts	8	Alabama (11/29/18)

## GAME-BY-GAME

				Tota	il 🛛	3-Point	ers	Free th	rows	F	Rebou	inds								
Opponent	Date	gs	min	fg-fga	pct	3fg-fga	pct	ft-fta	pct	off	def	tot	avg	pf	а	t/o	blk	stl	pts	avo
RIDER	11/06/		14	1-1	1.00	0-0	.00	0-0	.00	0	2	2	2.0	5	0	0	2	0	2	2.0
FLA. ATLANTIC	11/11/		19	1-2	.50	0-0	.00	1-2	.50	3	2	5	3.5	0	0	0	2	1	3	2.
vs Cal St. Fullerton	11/15/		20	3-5	.60	0-0	.00	2-2	1.00	2	3	5	4.0	2	2	0	2	0	8	4.
vs Saint Joseph's	11/16/		16	3-7	.42	0-0	.00	0-0	.00	2	2	4	4.0	1	1	1	0	0	6	4.
vs Western Ky.	11/18/		13	3-3	1.00	0-0	.00	0-0	.00	1	4	5	4.2	4	0	1	1	0	6	5.
NORTHERN KY.	11/24/		21	2-4	.50	0-0	.00	1-1	1.00	0	7	7	4.7	1	0	0	3	0	5	5.
ALABAMA	11/29/		27	3-4	.75	0-0	.00	2-8	.25	1	7	8	5.1	1	0	0	1	2	8	5.
at Mizzou	12/02/		24	1-3	.33	0-0	.00	0-0	.00	2	6	8	5.5	1	0	1	2	0	2	5.
Totals		0	154	17-29	.58	0-0	.00	6-13	.46	11	33	44	5.5	15	3	3	13	3	40	5.

Games played: 8 Minutes/game: 19.3 Points/game: 5.0 FG Pct: 58.6 FT Pct: 46.2 Rebounds/game: 5.5 Assists/game: 0.4 Turnovers/game: 0.4 Assist/turnover ratio: 1.0 Steals/game: 0.4 Blocks/game: 1.6

### **CAREER HIGHS**

Points	13	2x, last at USF (1/20/18)
Rebounds	10	3x, last vs. ECU (3/8/18)
Assists	2 2x,	last vs. Fullerton (11/15/18)
Steals	3	vs. ECU (3/8/18)
Blocks	5	G-WU (11/15/17)
FG made	6	at USF (1/20/18)
FG attempts	8	2x, last at USF (1/20/18)
3FG made	-	
3FG attempts	-	
FT made	8 2x,	ast vs. St. John's (11/26/17)
FT attempts	13	vs. St. John's (11/26/17)

### **MISCELLANEOUS GAME STATS**

Led team in scoring Led team in rebounds Led team in assists Double Figure Points Double Figure Rebounds Double-Doubles 20-Point Games 30-Point Games	1 11 9 3 2
	-
Double-Doubles	2
30-Point Games 3+ Three Pointers	
5+ Assists	
3+ Steals	1
3+ Blocks	7



## CHANCE MCSPADDEN KNIGHT NOTES

6-4 | 185 | r-junior | guard winter bayen, fla | winter bayen

winter haven, fla. | winter haven hs

#### 2018-19

- NKU 11/24: Played a season high 12 minutes, grabbing four rebounds
- FAU 11/11: Knocked down one three-pointer
- Rider 11/6: Scored two points in eight minutes off the bench

#### 2017-18

- Played in 18 games, starting three, missing 14 contests due to injury.
- Averaged 5.3 points and 2.9 rebounds per game.
- Added 10 assists and 13 steals.
- SC State (12/21): Scored 10 points, with four rebounds, three assists, two blocks and three steals.
- William & Mary (11/18): Led UCF with 18 points, five rebounds and four assists.
- Gardner-Webb (11/15): Grabbed a career high eight rebounds to go with nine points.
- Mercer (11/10): Scored 13 points in first game back after season-long knee injury.



## 2018-19 HIGHS

Points	3	FAU (11/11/18)
Rebounds	4	NKU (11/24/18)
Assists	1	2x, last NKU (11/24/18)
Steals	1	vs. Fullerton (11/15/18)
Blocks		
FG made	1	2x, last FAU (11/11/18)
FG attempts	3	Rider (11/6/18)
3FG made	1	FAU (11/11/18)
3FG attempts	2	Rider (11/6/18)
FT made		
FT attempts	2	vs. Fullerton (11/15/18)
•		

## GAME-BY-GAME

				Tota	al	3-Poin	ters	Free th	rows	F	Rebou	inds	I							
Opponent	Date	gs	min	fg-fga	pct	3fg-fga	pct	ft-fta	pct	off	def	tot	avg	pf	а	t/o	blk	stl	pts	а
RIDER	11/06/		8	1-3	.33	0-2	.00	0-1	.00	0	2	2	2.0	0	0	1	0	0	2	2
FLA. ATLANTIC	11/11/		11	1-1	1.00	1-1	1.00	0-1	.00	1	0	1	1.5	2	0	1	0	0	3	2
vs Cal St. Fullerton	11/15/		2	0-0	.00	0-0	.00	0-2	.00	1	1	2	1.7	0	1	0	0	1	0	1
vs Saint Joseph's	11/16/		3	0-0	.00	0-0	.00	0-0	.00	0	1	1	1.5	0	0	0	0	0	0	1
NORTHERN KY.	11/24/		12	0-1	.00	0-0	.00	0-0	.00	1	3	4	2.0	2	1	0	0	0	0	1
Totals		0	36	2-5	.40	1-3	.33	0-4	.00	3	7	10	2.0	4	2	2	0	1	5	1
Games played: 5 Minutes/game: 7.2 Points/game: 1.0 FG Pct: 40.0 3FG Pct: 33.3 FT Pct: 0.0							A: Ti A:	ssists/g urnover ssist/tur	s/game ame: 0 s/game nover r ime: 0.2	.4 : 0.4 atio:										

### **CAREER HIGHS**

Points	21	at Stetson (12/2/15)
Rebounds	8	G-WU (11/15/17)
Assists	7	Houston (2/24/16)
Steals	5	Illinois-Chicago (12/5/15)
Blocks	2	SC State (12/21/17)
FG made	7	2x, last W&M (11/18/17)
FG attempts	12	Houston (2/24/16)
3FG made	3	at Stetson (12/2/15)
3FG attempts	6	at Stetson (12/2/15)
FT made	7	at USF (1/20/16)
FT attempts	8	2x, last G-WU (11/15/17)

### **MISCELLANEOUS GAME STATS**

Led team in scoring Led team in rebounds Led team in assists Double Figure Points Double Figure Rebounds Double-Doubles 20-Point Games 30-Point Games 3+ Three Pointers 5+ Assists 3+ Steals	2 2 4 10  1 3 2
3+ Steals 3+ Blocks	2

# 

7-6 | 310 | senior | center dakar, senegal | liberty christian prep



## **KNIGHT NOTES**

### 2018-19

• Leads The American with a 79.2 field goal percentage and would lead the nation if he took enough attempts per game to qualify

- Also leads The American with 3.1 blocked shots per game and leads UCF with 6.6 rpg
- Now has 689 career rebounds and is sixth all-time in UCF history.
- His rebound average of 7.7 boards per game is the seventh best in UCF history.
- With 220 career blocks, he is second all-time at UCF and needs eight to be the all-time leader.
- NKU 11/24: Had a season high 20 points to go with nine rebounds
- Named to Myrtle Beach Invitational All-Tournament Team
- WKU 11/18: Scored 13 points with six rebounds
- Saint Joe's 11/16: Scored 12 points on 6-of-8 shooting with nine rebounds and four blocks
- Fullerton 11/15: Scored 12 points and had 10 rebounds for first double-double of the season
- Named Preseason Second Team All-Conference by The American
- Also named to the Kareem Abdul-Jabbar Award Preseason Watch List

#### 2017-18

- Shot .736 from the field (343-466), setting a new UCF single-season record.
- Played in 16 games, starting 15 and missing 16 contests due to injury.
- Was third on the team with 11.3 points per game and second with 7.3 rebounds per outing.
- Also second on the team with 31 blocked shots.
- Twice named to The American's Weekly Honor Roll.

### 2018-19 HIGHS

Points	20	NKU (11/24/18)
Rebounds	10	vs. Fullerton (11/15/18)
Assists	2	2x, last vs. WKU (11/18/18)
Steals	1	vs. Saint Joe's (11/16/18)
Blocks	6	at Missouri (12/2/18)
FG made	7	NKU (11/24/18)
FG attempts	8	4x, last Alabama (11/29/18)
3FG made		
3FG attempts		
FT made	6	NKU (11/24/18)
FT attempts	15	NKU (11/24/18)

### **CAREER HIGHS**

Points	31	Miami (OH) (12/18/16)
Rebounds	17	Penn (12/12/16)
Assists	3	Md. ES (12/10/16)
Steals	2	Penn (12/12/16)
Blocks	6	3x, last at Missouri (12/2/18)
FG made	13	vs. Miss State (11/17/16)
FG attempts	17	vs. Miss State (11/17/16)
3FG made	-	
3FG attempts	1	ECU (1/3/17)
FT made	9	Miami (OH) (12/18/16)
FT attempts	15	NKU (11/24/18)

## **MISCELLANEOUS GAME STATS**

Led team in scoring Led team in rebounds	18 41
Led team in assists Double Figure Points	43
Double Figure Rebounds	25
Double-Doubles	19
20-Point Games	6
30-Point Games	1
3+ Three Pointers	
5+ Assists	
3+ Steals 3+ Blocks	 39

## GAME-BY-GAME

				Tota	al	3-Point	ers	Free thr	ows	F	Rebou	nds								
Opponent	Date	gs	min	fg-fga	pct	3fg-fga	pct	ft-fta	pct	off	def	tot	avg	pf	а	t/o	blk	stl	pts	avo
RIDER	11/06/	*	17	2-2	1.00	0-0	.00	0-2	.00	0	6	6	6.0	4	0	1	5	0	4	4.1
FLA. ATLANTIC	11/11/	*	23	4-4	1.00	0-0	.00	1-4	.25	1	6	7	6.5	3	1	3	0	0	9	6.
vs Cal St. Fullerton	11/15/	*	20	5-7	.71	0-0	.00	2-4	.50	2	8	10	7.7	4	2	1	3	0	12	8.
vs Saint Joseph's	11/16/	*	21	6-8	.75	0-0	.00	0-0	.00	3	6	9	8.0	1	1	3	4	1	12	9.
vs Western Ky.	11/18/	*	25	6-8	.75	0-0	.00	1-9	.11	2	4	6	7.6	3	2	2	2	0	13	10.
NORTHERN KY.	11/24/	*	23	7-8	.87	0-0	.00	6-15	.40	3	6	9	7.8	3	0	1	1	0	20	11.
ALABAMA	11/29/	*	19	5-8	.62	0-0	.00	0-3	.00	2	0	2	7.0	4	0	2	4	0	10	11.
at Mizzou	12/02/	*	37	3-3	1.00	0-0	.00	0-3	.00	2	2	4	6.6	2	0	3	6	0	6	10.
Totals		8	185	38-48	.79	0-0	.00	10-40	.25	15	38	53	6.6	24	6	16	25	1	86	10.

Games played: 8
Minutes/game: 23.1
Points/game: 10.8
FG Pct: 79.2
FT Pct: 25.0

Rebounds/game: 6.6 Assists/game: 0.8 Turnovers/game: 2.0 Assist/turnover ratio: 0.4 Steals/game: 0.1 Blocks/game: 3.1



## COLLINSMITH

6-11 | 245 | r-sophomore | forward jacksonville, fla. | the bolles school

## **KNIGHT NOTES**

#### 2018-19

- Second on the team with 6.3 rebounds per game
- Missouri 12/2: Scored 11 points with four rebounds
- NKU 11/24: Had seven points and tied for the team lead with nine rebounds
- WKU 11/18: Led the Knights with eight rebounds
- FAU 11/11: Struggled through foul trouble
- Rider 11/6: Recorded second career double-double with 14 points and a career high 13 rebounds 2017-18
- Sat out due to NCAA transfer rules

#### 2016-17 at GW

- Started 17 of 34 games as a freshman at George Washington
- Ranked third on the team in rebounds with 4.4 per game
- Was second on the team in blocked shots with 29
- Scored in double figures in six games

**GAME-BY-GAME** 

12/02/

19 28 0-2 .00 .57 0-1

- Recorded first career double-double with 12 points and a career-high 11 rebounds against Saint Joseph's (12/30)
- Scored career-high of 22 points on 8-of-13 shooting against South Florida (12/3)
- Also hit the game-winning three-pointer with 3.5 seconds left against the Bulls

### 2018-19 HIGHS

Points	14	Rider (11/6/18)
Rebounds	13	Rider (11/6/18)
Assists	3	2x, last FAU (11/11/18)
Steals	1	2x, last at Missouri (12/2/18)
Blocks	1	Rider (11/6/18)
FG made	4	3x, last at Missouri (12/2/18)
FG attempts	11	vs. Fullerton (11/15/18)
3FG made	1	NKU (11/24/18)
3FG attempts	2	vs. Fullerton (11/15/18)
FT made	6	Rider (11/6/18)
FT attempts	15	Rider (11/6/18)

Opponent	Date	as	min	Total fo-foa	pct	3-Poin 3fa-faa	ters pct	Free th ft-fta	nrows pct	off	Rebou def	inds tot	avo	pf	a	t/o	hlk	stl	D
RIDER	11/06/	*	30	4-10	.40		.00	6-15	.40	6	7		13.0	3	3	1	1	0	-
FLA. ATLANTIC	11/11/	*	21	2-5	.40		.00	0-2	.00	1	1	2	7.5	5	3	3	0	0	
vs Cal St. Fullerton	11/15/	*	27	4-11	.36	0-2	.00	4-7	.57	2	3	5	6.7	4	1	4	0	0	1
vs Saint Joseph's	11/16/	*	15	1-3	.33	0-0	.00	0-0	.00	1	2	3	5.8	2	1	2	0	1	
vs Western Ky.	11/18/	*	17	1-3	.33	0-0	.00	0-0	.00	2	6	8	6.2	4	0	2	0	0	
NORTHERN KY.	11/24/	*	23	2-6	.33	1-1	1.00	2-4	.50	2	7	9	6.7	3	2	2	0	0	
ALABAMA	11/29/	*	19	0-2	.00	0-1	.00	1-2	.50	0	6	6	6.6	2	1	1	0	0	

.00

Games played: 8 Minutes/game: 22.5 Points/game: 6.6 FG Pct: 38.3 3FG Pct: 14.3 FT Pct: 48.5

at Mizzou Totals

Rebounds/game: 6.3 Assists/game: 1.4 Turnovers/game: 2.0 Assist/turnover ratio: 0.7 Steals/game: 0.3 Blocks/game: 0.1

.50 .50 1.00

10.0 6.8

6.8 6.0

### CAREER HIGHS

Points	22	USF (12/3/16)
Rebounds	13	Rider (11/6/18)
Assists	3	2x, last (11/11/18)
Steals	4	USF (12/3/16)
Blocks	4	Penn State (11/26/16)
FG made	8	USF (12/3/16)
FG attempts	13	USF (12/3/16)
3FG made	2	2x, last at St. Joe's (12/30/16)
3FG attempts	3	2x, last at UIC (3/20/17)
FT made	6	Rider (11/6/18)
FT attempts	15	Rider (11/6/18)

### **MISCELLANEOUS GAME STATS**

Led team in scoring Led team in rebounds	1
Led team in assists	
Double Figure Points	9
Double Figure Rebounds	3
Double-Doubles	2
20-Point Games	1
30-Point Games	
3+ Three Pointers	
5+ Assists	
3+ Steals	1
3+ Blocks	4



## **OVERALL STATISTICS**

## Orlando's Hometown Team Statistics UCF Combined Team Statistics (as of Dec 02, 2018) All games

RECO	RD:		ov	ERA	LL	н	HOME AWAY				NEUTRAL									
ALL GA				6-2			3-1			0-1				-0		_				
CONFE				0-0			0-0			0-0				-0						
NON-C	ONFE	RENCE		6-2			3-1			0-1			3	-0						
			Tota		3-Poi	int	F-Thro	W	F	Rebou	inds									
## Player	gp-gs	min avg	fg-fga	fg%	3fg-fga	3fg%	ft-fta	ft%	off	def	tot	avg	pf	dq	а	to	blk	stl	pts	avg
01 Taylor, B.J.	8-8	273 34.1	32-86		13-34		52-66	.78	3	13	16	2.0	15	0	21	14	0	6	129	16.1
15 Dawkins, Aubrey	8-8	275 34.4	44-94	.46	16-51	.31	25-28	.89	5	35	40	5.0	19	0	9	15	4	9	129	16.1
24 Fall,Tacko	8-8	185 23.1		.79	0-0	.00	10-40	.25	15	38		6.6	24	0	6	16	25	1	86	10.8
02 Allen,Terrell	8-8	262 32.8		.51	9-16		13-21	.61	3	23		3.3	21	0	39	7		10	74	9.3
35 Smith,Collin	8-8	180 22.5		.38	1-7		16-33	.48	15	35		6.3	26	1	11	16	1	2	53	6.6
21 Brown,Chad	8-0	154 19.3		.58	0-0	.00	6-13	.46	11	33		5.5	15	1	3		13	3	40	5.0
20 Bertz,Frank	8-0	82 10.3		.32	7-21	.33	4-5	.80	5	15		2.5	6	0	4	4	0	5	29	3.6
04 DeJesus,Ceasar	7-0	110 15.7		.55	2-6	.33	1-3	.33	3	12		2.1	4	0	8	6	0	4	25	3.6
10 Griffin,Dayon	4-0	67 16.8		.33	2-9	.22	0-0	.00	1	5	6	1.5	3	0	6	2	0	2	14	3.5
22 McSpadden,Chanc		36 7.2		.40	1-3	.22	0-4	.00	3	7		2.0	4	0	2	2	0	1	5	1.0
	5-0	30 1.2	2-0	.40	1-5	.55	0-4	.00				2.0	4	0	2		U	1	5	1.0
Team	•	1001	000 400	4.0		2.4		<b>F</b> 0	16	22	38	20.0	407	0	400	7	10	40	<b>F 0 4</b>	70.0
Total	8		203-423				27-213	.59		238					109					73.0
Opponents	8	1621	184-489	.37	61-189	.32	73-136	.53	105	188	293	36.6	185	-	103	98	21	42	502	62.8
TEAM STATISTICS		UCF	OP	P			Date	0	ppor	nent						C	Scor	e.	4	Att.
SCORING		584	50				11/06/18		IDER						W		34-7			370
Points per game		73.0	62				11/11/18			TLAI	NTIC	;			L		79-8			304
Scoring margin		+10.3		-			11/15/18		s Cal	St. F	uller	ton			W		58-5			317
FIELD GOALS-ATT		203-423	184-48				11/16/18			nt Jo:					W	-	77-5	7	10	)50
Field goal pct		.480	.37				11/18/18			stern					W	-	78-6	2	30	)18
3 POINT FG-ATT		51-147	61-18				11/24/18			HER	ΝΚΥ	′.			W		6-5			374
3-point FG pct		.347	.32				11/29/18		LABA						W		70-6		44	149
3-pt FG made per gai	m	6.4 127-213	7. 73-13				12/02/18	3 at	Mizz	zou					Lo	ot (	62-6	4		0
FREE THROWS-ATT Free throw pct		.596	.53			*	0			_										
F-Throws made per g	a	15.9	.55			<b>-</b> -	Confere	ence	game	Э										
REBOUNDS	u	318	29																	
Rebounds per game		39.8	36																	
Rebounding margin		+3.1		-																
ASSISTS		109	10	3																
Assists per game		13.6	12																	
TURNOVERS		92		8																
Turnovers per game		11.5	12	3																
Turnover margin		+0.8	1	-																
Assist/turnover ratio STEALS		1.2 43	1.	2																
Steals per game		5.4	5																	
BLOCKS		43	2																	
Blocks per game		5.4	2																	
ATTENDANCE		16997	538																	
Home games-Avg/Ga	am	4-4249	1-																	
Neutral site-Avg/Gam		-	3-179	5																
UCF 27	<u>st 2n</u> 0 30 7 26	95	<u>tals</u> 584 502																	



## GAME-BY-GAME STATISTICS

### Orlando's Hometown Team Statistics UCF Team Game-by-Game (as of Dec 02, 2018) All games

TEAM STATISTICS

				Tota		3-Point	ers	Free thr	OWS		Rebou	unds							
Opponent	Date	Score		fg-fga	pct	3fg-fga	pct	ft-fta	pct	off	def	tot	avg	pf	а	t/o	blk	stl	pts avg
RIDER	11/06/	84-70	W	27-59	.45	5-22	.22	25-45	.55	12	35	47	47.0	22	14	11	10	5	84 84.0
FLA. ATLANTIC	11/11/	79-80	L	28-56	.50	6-20	.30	17-26	.65	12	26	38	42.5	19	14	13	2	5	79 81.5
vs Cal St. Fullerton	11/15/	68-52	W	26-60	.43	4-15	.26	12-19	.63	13	32	45	43.3	17	12	11	5	7	68 77.0
vs Saint Joseph's	11/16/	77-57	W	32-58	.55	10-21	.47	3-4	.75	11	29	40	42.5	13	14	13	4	8	77 77.0
vs Western Ky.	11/18/	78-62	W	28-55	.50	10-20	.50	12-24	.50	11	25	36	41.2	17	20	11	3	7	78 77.2
NORTHERN KY.	11/24/	66-53	W	22-50	.44	5-14	.35	17-36	.47	10	41	51	42.8	17	14	9	5	1	66 75.3
ALABAMA	11/29/	70-64	W	21-45	.46	5-15	.33	23-36	.63	4	25	29	40.9	14	12	9	6	5	70 74.6
at Mizzou	12/02/	62-64	Lot	19-40	.47	6-20	.30	18-23	.78	7	25	32	39.8	18	9	15	8	5	62 73.0
UCF		584		203-423	.480	51-147	.347	127-213	.596	80	238	318	39.8	137	109	92	43	43	584 73.0
Opponents		502		184-489	.376	61-189	.323	73-136	.537	105	188	293	36.6	185	103	98	21	42	502 62.8

Games played: 8 Points/game: 73.0 FG Pct: 48.0 3FG Pct: 34.7 FT Pct: 59.6 Rebounds/game: 39.8 Assists/game: 13.6 Turnovers/game: 11.5 Assist/turnover ratio: 1.2 Steals/game: 5.4 Blocks/game: 5.4



## **OPPONENT GAME-BY-GAME STATISTICS**

## Orlando's Hometown Team Statistics UCF Opponent Game-by-Game (as of Dec 02, 2018) All games

				Tota		3-Point	ers	Free thr	ows	I	Rebou	unds						
Opponent	Date	Score		fg-fga	pct	3fg-fga	pct	ft-fta	pct	off	def	tot avg	pf	а	t/o	blk	stl	pts avg
RIDER	11/06/	84-70	W	27-69	.39	7-17	.41	9-24	.37	16	31	47 47.0	32	15	17	1	6	70 70.0
FLA. ATLANTIC	11/11/	79-80	L	28-67	.41	12-34	.35	12-18	.66	17	23	40 43.5	27	14	13	1	6	80 75.0
vs Cal St. Fullerton	11/15/	68-52	W	19-55	.34	4-17	.23	10-18	.55	8	25	33 40.0	20	12	12	4	6	52 67.3
vs Saint Joseph's	11/16/	77-57	W	21-55	.38	9-25	.36	6-13	.46	10	15	25 36.2	9	12	11	3	6	57 64.8
vs Western Ky.	11/18/	78-62	W	22-55	.40	4-12	.33	14-21	.66	11	23	34 35.8	24	15	15	4	7	62 64.2
NORTHERN KY.	11/24/	66-53	W	19-59	.32	8-31	.25	7-17	.41	7	28	35 35.7	28	14	6	3	2	53 62.3
ALABAMA	11/29/	70-64	W	25-66	.37	5-24	.20	9-14	.64	19	27	46 37.1	24	14	14	5	3	64 62.6
at Mizzou	12/02/	62-64	Lot	23-63	.36	12-29	.41	6-11	.54	17	16	33 36.6	21	7	10	0	6	64 62.8
Opponents		502		184-489	.376	61-189	.323	73-136	.537	105	188	293 36.6	185	103	98	21	42	502 62.8
UCF		584		203-423	.480	51-147	.347	127-213	.596	80	238	318 39.8	137	109	92	43	43	584 73.0

Games played: 8 Points/game: 62.8 FG Pct: 37.6 3FG Pct: 32.3 FT Pct: 53.7 Rebounds/game: 36.6 Assists/game: 12.9 Turnovers/game: 12.3 Assist/turnover ratio: 1.1 Steals/game: 5.3 Blocks/game: 2.6



## **CATEGORY LEADERS**

### Orlando's Hometown Team Statistics UCF Category Leaders (as of Dec 02, 2018) All games

Scoring Average

Dawkins, Aubrey

Points	G	Pts	Pts/G
Dawkins, Aubrey	8	129	16.1
Taylor, B.J.	8	129	16.1
Fall,Tacko	8	86	10.8
Allen,Terrell	8	74	9.3
Smith,Collin	8	53	6.6
Brown,Chad	8	40	5.0
Bertz,Frank	8	29	3.6
DeJesus,Ceasar	7	25	3.6
Griffin, Dayon	4	14	3.5
McSpadden,Chance	5	5	1.0
FG Percentage	FG	Att	Pct
Fall,Tacko	38	48	.792
Brown,Chad	17	29	.586
DeJesus,Ceasar	11	20	.550
Allen,Terrell	26	51	.510
Dawkins, Aubrey	44	94	.468
Griffin,Dayon	6	15	.400
McSpadden,Chance	2	5	.400
Smith,Collin	18	47	.383
Taylor,B.J.	32	86	.372
Bertz,Frank	9	28	.321
2 Deint Deveentees	350		Det
3-Point Percentage	3FG	Att	Pct
Allen,Terrell	9	16 34	.563
Taylor, B.J.	13 2	34 6	.382 .333
DeJesus,Ceasar McSpadden,Chance	2	3	.333
Bertz,Frank	7	21	.333
Dawkins, Aubrey	, 16	51	.314
Griffin,Dayon	2	9	.222
Smith,Collin	1	7	.143
	-	,	11.10
Free Throw Percent	FG	Att	Pct
Dawkins, Aubrey	25	28	.893
Bertz,Frank	4	5	.800
Taylor,B.J.	52	66	.788

13

16

6

1

10

0

21

33

13

3

40

4

.619

.485

.462

.333

.250

.000

Dawkins,Aubrey	ð	129	10.1
Taylor,B.J.	8	129	16.1
Fall,Tacko	8	86	10.8
Allen, Terrell	8	74	9.3
Smith,Collin	8	53	6.6
Brown,Chad	8	40	5.0
Bertz,Frank	8	29	3.6
	7		
DeJesus,Ceasar		25	3.6
Griffin,Dayon	4	14	3.5
McSpadden,Chance	5	5	1.0
Field Goal Attempts	G	Att	Att/G
Dawkins, Aubrey	8	94	11.8
Taylor,B.J.	8	86	10.8
Allen, Terrell	8	51	6.4
Fall,Tacko	8	48	6.0
Smith,Collin	8	47	5.9
Field Goals Made	G	Made	Made/G
Dawkins, Aubrey	8	44	5.5
			4.8
Fall,Tacko	8	38	
Taylor, B.J.	8	32	4.0
Allen,Terrell	8	26	3.3
Smith,Collin	8	18	2.3
3-Point FG Attempts	G	Att	Att/G
Dawkins,Aubrey	8	51	6.4
Taylor,B.J.	0	24	4.3
Taylol, D.J.	8	34	4.5
	8 8	34 21	2.6
Bertz,Frank			
	8	21	2.6
Bertz, Frank Allen, Terrell Griffin, Dayon	8 8 4	21 16 9	2.6 2.0 2.3
Bertz,Frank Allen,Terrell Griffin,Dayon <b>3-Point FG Made</b>	8 8 4 <b>G</b>	21 16 9 <b>Made</b>	2.6 2.0 2.3 Made/G
Bertz,Frank Allen,Terrell Griffin,Dayon <b>3-Point FG Made</b> Dawkins,Aubrey	8 8 4 <b>G</b> 8	21 16 9 <b>Made</b> 16	2.6 2.0 2.3 Made/G 2.0
Bertz,Frank Allen,Terrell Griffin,Dayon <b>3-Point FG Made</b> Dawkins,Aubrey Taylor,B.J.	8 8 4 <b>G</b> 8 8	21 16 9 <b>Made</b> 16 13	2.6 2.0 2.3 <b>Made/G</b> 2.0 1.6
Bertz,Frank Allen,Terrell Griffin,Dayon <b>3-Point FG Made</b> Dawkins,Aubrey Taylor,B.J. Allen,Terrell	8 8 4 <b>G</b> 8 8 8 8	21 16 9 <b>Made</b> 16 13 9	2.6 2.0 2.3 <b>Made/G</b> 2.0 1.6 1.1
Bertz,Frank Allen,Terrell Griffin,Dayon <b>3-Point FG Made</b> Dawkins,Aubrey Taylor,B.J. Allen,Terrell Bertz,Frank	8 8 4 <b>G</b> 8 8 8 8 8 8	21 16 9 <b>Made</b> 16 13 9 7	2.6 2.0 2.3 <b>Made/G</b> 2.0 1.6 1.1 0.9
Bertz,Frank Allen,Terrell Griffin,Dayon <b>3-Point FG Made</b> Dawkins,Aubrey Taylor,B.J. Allen,Terrell Bertz,Frank DeJesus,Ceasar	8 8 4 <b>G</b> 8 8 8 8 8 8 7	21 16 9 <b>Made</b> 16 13 9 7 2	2.6 2.0 2.3 <b>Made/G</b> 2.0 1.6 1.1 0.9 0.3
Bertz,Frank Allen,Terrell Griffin,Dayon <b>3-Point FG Made</b> Dawkins,Aubrey Taylor,B.J. Allen,Terrell Bertz,Frank	8 8 4 <b>G</b> 8 8 8 8 8 8	21 16 9 <b>Made</b> 16 13 9 7	2.6 2.0 2.3 <b>Made/G</b> 2.0 1.6 1.1 0.9
Bertz,Frank Allen,Terrell Griffin,Dayon 3-Point FG Made Dawkins,Aubrey Taylor,B.J. Allen,Terrell Bertz,Frank DeJesus,Ceasar Griffin,Dayon Free Throw Attempts	8 8 4 8 8 8 8 8 7 4 <b>G</b>	21 16 9 16 13 9 7 2 2 2 <b>Att</b>	2.6 2.0 2.3 <b>Made/G</b> 2.0 1.6 1.1 0.9 0.3 0.5 <b>Att/G</b>
Bertz,Frank Allen,Terrell Griffin,Dayon 3-Point FG Made Dawkins,Aubrey Taylor,B.J. Allen,Terrell Bertz,Frank DeJesus,Ceasar Griffin,Dayon Free Throw Attempts Taylor,B.J.	8 8 4 <b>G</b> 8 8 8 8 8 7 4 <b>G</b> 8	21 16 9 16 13 9 7 2 2 2 <b>Att</b> 66	2.6 2.0 2.3 <b>Made/G</b> 2.0 1.6 1.1 0.9 0.3 0.5 <b>Att/G</b> 8.3
Bertz,Frank Allen,Terrell Griffin,Dayon 3-Point FG Made Dawkins,Aubrey Taylor,B.J. Allen,Terrell Bertz,Frank DeJesus,Ceasar Griffin,Dayon Free Throw Attempts Taylor,B.J. Fall,Tacko	8 8 4 8 8 8 8 8 7 4 <b>G</b>	21 16 9 16 13 9 7 2 2 2 <b>Att</b>	2.6 2.0 2.3 <b>Made/G</b> 2.0 1.6 1.1 0.9 0.3 0.5 <b>Att/G</b> 8.3 5.0
Bertz,Frank Allen,Terrell Griffin,Dayon 3-Point FG Made Dawkins,Aubrey Taylor,B.J. Allen,Terrell Bertz,Frank DeJesus,Ceasar Griffin,Dayon Free Throw Attempts Taylor,B.J.	8 8 4 <b>G</b> 8 8 8 8 8 7 4 <b>G</b> 8	21 16 9 16 13 9 7 2 2 2 <b>Att</b> 66	2.6 2.0 2.3 <b>Made/G</b> 2.0 1.6 1.1 0.9 0.3 0.5 <b>Att/G</b> 8.3 5.0 4.1
Bertz,Frank Allen,Terrell Griffin,Dayon 3-Point FG Made Dawkins,Aubrey Taylor,B.J. Allen,Terrell Bertz,Frank DeJesus,Ceasar Griffin,Dayon Free Throw Attempts Taylor,B.J. Fall,Tacko	8 8 4 8 8 8 8 8 7 4 <b>G</b> 8 8 8 8	21 16 9 16 13 9 7 2 2 2 <b>Att</b> 66 40	2.6 2.0 2.3 <b>Made/G</b> 2.0 1.6 1.1 0.9 0.3 0.5 <b>Att/G</b> 8.3 5.0
Bertz,Frank Allen,Terrell Griffin,Dayon 3-Point FG Made Dawkins,Aubrey Taylor,B.J. Allen,Terrell Bertz,Frank DeJesus,Ceasar Griffin,Dayon Free Throw Attempts Taylor,B.J. Fall,Tacko Smith,Collin	8 8 8 8 8 8 8 7 4 <b>G</b> 8 8 8 8 8	21 16 9 16 13 9 7 2 2 2 2 <b>Att</b> 66 40 33	2.6 2.0 2.3 <b>Made/G</b> 2.0 1.6 1.1 0.9 0.3 0.5 <b>Att/G</b> 8.3 5.0 4.1
Bertz,Frank Allen,Terrell Griffin,Dayon <b>3-Point FG Made</b> Dawkins,Aubrey Taylor,B.J. Allen,Terrell Bertz,Frank DeJesus,Ceasar Griffin,Dayon <b>Free Throw Attempts</b> Taylor,B.J. Fall,Tacko Smith,Collin Dawkins,Aubrey Allen,Terrell	8 8 8 8 8 8 8 7 4 <b>G</b> 8 8 8 8 8 8 8 8 8	21 16 9 16 13 9 7 2 2 2 <b>Att</b> 66 40 33 28 21	2.6 2.0 2.3 <b>Made/G</b> 2.0 1.6 1.1 0.9 0.3 0.5 <b>Att/G</b> 8.3 5.0 4.1 3.5 2.6
Bertz,Frank Allen,Terrell Griffin,Dayon 3-Point FG Made Dawkins,Aubrey Taylor,B.J. Allen,Terrell Bertz,Frank DeJesus,Ceasar Griffin,Dayon Free Throw Attempts Taylor,B.J. Fall,Tacko Smith,Collin Dawkins,Aubrey Allen,Terrell Free Throws Made	8 8 8 8 8 8 7 4 <b>G</b> 8 8 8 8 8 8 8 8 8 8 8 8 8 8 8 8 8 8 8	21 16 9 16 13 9 7 2 2 2 2 <b>Att</b> 66 40 33 28 21 <b>Made</b>	2.6 2.0 2.3 <b>Made/G</b> 2.0 1.6 1.1 0.9 0.3 0.5 <b>Att/G</b> 8.3 5.0 4.1 3.5 2.6 <b>Made/G</b>
Bertz,Frank Allen,Terrell Griffin,Dayon 3-Point FG Made Dawkins,Aubrey Taylor,B.J. Allen,Terrell Bertz,Frank DeJesus,Ceasar Griffin,Dayon Free Throw Attempts Taylor,B.J. Fall,Tacko Smith,Collin Dawkins,Aubrey Allen,Terrell Free Throws Made Taylor,B.J.	8 8 8 8 8 8 7 4 <b>G</b> 8 8 8 8 8 8 8 8 8 8 8 8 8 8 8 8 8 8 8	21 16 9 16 13 9 7 2 2 2 2 <b>Att</b> 66 40 33 28 21 <b>Made</b> 52	2.6 2.0 2.3 <b>Made/G</b> 2.0 1.6 1.1 0.9 0.3 0.5 <b>Att/G</b> 8.3 5.0 4.1 3.5 2.6 <b>Made/G</b> 6.5
Bertz,Frank Allen,Terrell Griffin,Dayon 3-Point FG Made Dawkins,Aubrey Taylor,B.J. Allen,Terrell Bertz,Frank DeJesus,Ceasar Griffin,Dayon Free Throw Attempts Taylor,B.J. Fall,Tacko Smith,Collin Dawkins,Aubrey Allen,Terrell Free Throws Made Taylor,B.J. Dawkins,Aubrey	8 8 8 8 8 8 7 4 <b>G</b> 8 8 8 8 8 8 8 8 8 8 8 8 8 8 8 8 8 8 8	21 16 9 16 13 9 7 2 2 2 2 <b>Att</b> 66 40 33 28 21 <b>Made</b> 52 25	2.6 2.0 2.3 <b>Made/G</b> 2.0 1.6 1.1 0.9 0.3 0.5 <b>Att/G</b> 8.3 5.0 4.1 3.5 2.6 <b>Made/G</b> 6.5 3.1
Bertz,Frank Allen,Terrell Griffin,Dayon 3-Point FG Made Dawkins,Aubrey Taylor,B.J. Allen,Terrell Bertz,Frank DeJesus,Ceasar Griffin,Dayon Free Throw Attempts Taylor,B.J. Fall,Tacko Smith,Collin Dawkins,Aubrey Allen,Terrell Free Throws Made Taylor,B.J. Dawkins,Aubrey Smith,Collin	8 8 8 8 8 8 7 4 <b>G</b> 8 8 8 8 8 8 8 8 8 8 8 8 8 8 8 8 8 8 8	21 16 9 16 13 9 7 2 2 2 2 <b>Att</b> 66 40 33 28 21 <b>Made</b> 52 25 16	2.6 2.0 2.3 <b>Made/G</b> 2.0 1.6 1.1 0.9 0.3 0.5 <b>Att/G</b> 8.3 5.0 4.1 3.5 2.6 <b>Made/G</b> 6.5 3.1 2.0
Bertz,Frank Allen,Terrell Griffin,Dayon 3-Point FG Made Dawkins,Aubrey Taylor,B.J. Allen,Terrell Bertz,Frank DeJesus,Ceasar Griffin,Dayon Free Throw Attempts Taylor,B.J. Fall,Tacko Smith,Collin Dawkins,Aubrey Allen,Terrell Free Throws Made Taylor,B.J. Dawkins,Aubrey	8 8 8 8 8 8 7 4 <b>G</b> 8 8 8 8 8 8 8 8 8 8 8 8 8 8 8 8 8 8 8	21 16 9 16 13 9 7 2 2 2 2 <b>Att</b> 66 40 33 28 21 <b>Made</b> 52 25	2.6 2.0 2.3 <b>Made/G</b> 2.0 1.6 1.1 0.9 0.3 0.5 <b>Att/G</b> 8.3 5.0 4.1 3.5 2.6 <b>Made/G</b> 6.5 3.1

G

8

Pts

129

Avg/G

16.1

Allen,Terrell

Smith,Collin

Brown,Chad

Fall,Tacko

DeJesus,Ceasar

McSpadden,Chance

## **CATEGORY LEADERS**

### Orlando's Hometown Team Statistics UCF Category Leaders (as of Dec 02, 2018) All games

Rebounds	G	Reb	Reb/G
Fall,Tacko	8	53	6.6
Smith,Collin	8	50	6.3
Brown,Chad	8	44	5.5
Dawkins,Aubrey	8	40	5.0
Allen,Terrell	8	26	3.3
Rebound Average	G	Reb	Avg/G
Fall,Tacko	8	53	6.6
Smith,Collin	8	50	6.3
Brown,Chad	8	44	5.5
Dawkins,Aubrey	8	40	5.0
Allen,Terrell	8	26	3.3
Offensive Rebounds	G	No.	Avg/G
Fall,Tacko	8	15	1.9
Smith,Collin	8	15	1.9
Brown,Chad	8	11	1.4
Dawkins, Aubrey	8	5	0.6
Bertz,Frank	8	5	0.6
Defensive Rebounds	G	No.	Avg/G
Fall,Tacko	8	38	4.8
Smith,Collin	8	35	4.4
Dawkins, Aubrey	8	35	4.4
Brown,Chad	8	33	4.1
Allen, Terrell	8	23	2.9
Fouls	G	No.	Per/G
Smith,Collin	8	26	3.3
Fall,Tacko	8	24	3.0
Allen,Terrell	8	21	2.6
Dawkins, Aubrey	8	19	2.4
Taylor,B.J.	8	15	1.9
Brown,Chad	8	15	1.9
Foulouts	G	No.	
Smith,Collin	8	1	
Brown,Chad	8	1	

Assists	G	No.	Ast/G
Allen,Terrell	8	39	4.9
Taylor,B.J.	8	21	2.6
Smith,Collin	8	11	1.4
Dawkins,Aubrey	8	9	1.1
DeJesus,Ceasar	7	8	1.1
Steals	G	No.	Stl/G
Allen,Terrell	8	10	1.3
Dawkins,Aubrey	8	9	1.1
Taylor,B.J.	8	6	0.8
Bertz,Frank	8	5	0.6
DeJesus,Ceasar	7	4	0.6
Blocked Shots	G	No.	Blk/G
Fall,Tacko	8	25	3.1
Brown,Chad	8	13	1.6
Dawkins,Aubrey	8	4	0.5
Smith,Collin	8	1	0.1
Minutes	G	No.	Min/G
Dawkins,Aubrey	8	275	34.4
Taylor,B.J.	8	273	34.1
Allen,Terrell	8	262	32.8
Fall,Tacko	8	185	23.1
Smith,Collin	8	180	22.5
Turnovers	G	No.	TO/G
Smith,Collin	8	16	2.0
Fall,Tacko	8	16	2.0
Dawkins,Aubrey	8	15	1.9
Taylor,B.J.	8	14	1.8
Allen,Terrell	8	7	0.9



## **UCF TEAM HIGHS**

## Orlando's Hometown Team Statistics UCF Team High/Low Analysis (as of Dec 02, 2018) All games

## **UCF - TEAM GAME HIGHS**

POINTS	84		RIDER (11/06/18)
	79		FLA. ATLANTIC (11/11/18)
	78		vs Western Ky. (11/18/18)
	77		vs Saint Joseph's (11/16/18)
	70		ALABAMA (11/29/18)
FIELD GOALS MADE	32		vs Saint Joseph's (11/16/18)
	28		vs Western Ky. (11/18/18)
	28		FLA. ATLANTIC (11/11/18)
FIELD GOAL ATTEMPTS	60		vs Cal St. Fullerton (11/15/18)
	59		RIDER (11/06/18)
FIELD GOAL PERCENTAGE	.552	(32-58)	vs Saint Joseph's (11/16/18)
	.509	(28-55)	vs Western Ky. (11/18/18)
3 PT FIELD GOALS MADE	10	(_0 00)	vs Western Ky. (11/18/18)
	10		vs Saint Joseph's (11/16/18)
3 PT FG ATTEMPTS	22		RIDER (11/06/18)
	21		vs Saint Joseph's (11/16/18)
3 PT FG PERCENTAGE	.500	(10-20)	vs Western Ky. (11/18/18)
STITIOTERCENTAGE	.476	(10-21)	vs Saint Joseph's (11/16/18)
FREE THROWS MADE	25	(10 21)	RIDER (11/06/18)
TREE THROWS MADE	23		ALABAMA (11/29/18)
FREE THROW ATTEMPTS	45		RIDER (11/06/18)
TREE THROW ATTEMPTS	36		ALABAMA (11/29/18)
	36		NORTHERN KY. (11/24/18)
FREE THROW PERCENTAGE	.783	(18-23)	at Mizzou (12/02/18)
TREE THROW PERCENTAGE	.750	(3-4)	vs Saint Joseph's (11/16/18)
REBOUNDS	.750	(3-4)	NORTHERN KY. (11/24/18)
REBOUNDS	47		
ASSISTS	20		RIDER (11/06/18)
A551515			vs Western Ky. (11/18/18)
	14		NORTHERN KY. (11/24/18)
	14		vs Saint Joseph's (11/16/18)
	14		FLA. ATLANTIC (11/11/18)
o==o	14		RIDER (11/06/18)
STEALS	8		vs Saint Joseph's (11/16/18)
	7		vs Western Ky. (11/18/18)
	7		vs Cal St. Fullerton (11/15/18)
BLOCKED SHOTS	10		RIDER (11/06/18)
	8		at Mizzou (12/02/18)
TURNOVERS	15		at Mizzou (12/02/18)
	13		vs Saint Joseph's (11/16/18)
	13		FLA. ATLANTIC (11/11/18)
FOULS	22		RIDER (11/06/18)
	19		FLA. ATLANTIC (11/11/18)



## OPPONENT TEAM HIGHS

## Orlando's Hometown Team Statistics UCF High/Low Analysis (as of Dec 02, 2018) All games

### **Opponent - GAME HIGHS**

POINTS	80		FLA. ATLANTIC (11/11/18)
	70		RIDER (11/06/18)
	64		at Mizzou (12/02/18)
	64		ALABAMA (11/29/18)
	62		vs Western Ky. (11/18/18)
FIELD GOALS MADE	28		FLA. ATLANTIC (11/11/18)
	27		RIDER (11/06/18)
FIELD GOAL ATTEMPTS	69		RIDER (11/06/18)
	67		FLA. ATLANTIC (11/11/18)
FIELD GOAL PERCENTAGE	.418	(28-67)	
	.400	(22-55)	
3 PT FIELD GOALS MADE	12		at Mizzou (12/02/18)
	12		FLA. ATLANTIC (11/11/18)
3 PT FG ATTEMPTS	34		FLA. ATLANTIC (11/11/18)
	31		NORTHERN KY. (11/24/18)
3 PT FG PERCENTAGE	.414	(12-29)	at Mizzou (12/02/18)
	.412	(7-17)	RIDER (11/06/18)
FREE THROWS MADE	14		vs Western Ky. (11/18/18)
	12		FLA. ATLANTIC (11/11/18)
FREE THROW ATTEMPTS	24		RIDER (11/06/18)
	21		vs Western Ky. (11/18/18)
FREE THROW PERCENTAGE	.667	(14-21)	
	.667	(12-18)	FLA. ATLANTIC (11/11/18)
REBOUNDS	47	. ,	RIDER (11/06/18)
	46		ALABAMA (11/29/18)
ASSISTS	15		vs Western Ky. (11/18/18)
	15		RIDER (11/06/18)
STEALS	7		vs Western Ky. (11/18/18)
	6		at Mizzou (12/02/18)
	6		vs Saint Joseph's (11/16/18)
	6		vs Cal St. Fullerton (11/15/18)
	6		FLA. ATLANTIC (11/11/18)
	6		RIDER (11/06/18)
BLOCKED SHOTS	5		ALABAMA (11/29/18)
	4		vs Western Ky. (11/18/18)
	4		vs Cal St. Fullerton (11/15/18)
TURNOVERS	17		RIDER (11/06/18)
	15		vs Western Ky. (11/18/18)
FOULS	32		RIDER (11/06/18)
	28		NORTHERN KY. (11/24/18)
	_0		



## **UCF TEAM LOWS**

## Orlando's Hometown Team Statistics UCF High/Low Analysis (as of Dec 02, 2018) All games

## **UCF - GAME LOWS**

POINTS       62       at Mizzou (12/02/18)         66       NORTHERN KY. (11/24/18)         68       vs Cal St. Fullerton (11/15/18)         70       ALABAMA (11/29/18)         77       vs Saint Joseph's (11/16/18)         FIELD GOALS MADE       19         21       ALABAMA (11/29/18)         FIELD GOAL ATTEMPTS       40
68       vs Cal St. Fullerton (11/15/18)         70       ALABAMA (11/29/18)         77       vs Saint Joseph's (11/16/18)         FIELD GOALS MADE       19         21       ALABAMA (11/29/18)
70         ALABAMA (11/29/18)           77         vs Saint Joseph's (11/16/18)           FIELD GOALS MADE         19         at Mizzou (12/02/18)           21         ALABAMA (11/29/18)
77         vs Saint Joseph's (11/16/18)           FIELD GOALS MADE         19         at Mizzou (12/02/18)           21         ALABAMA (11/29/18)
FIELD GOALS MADE         19         at Mizzou (12/02/18)           21         ALABAMA (11/29/18)
21 ALABAMA (11/29/18)
45 ALABAMA (11/29/18)
FIELD GOAL PERCENTAGE .433 (26-60) vs Cal St. Fullerton (11/15/18)
.440 (22-50) NORTHERN KY. (11/24/18)
3 PT FIELD GOALS MADE 4 vs Cal St. Fullerton (11/15/18)
5 RIDER (11/06/18)
5 NORTHERN KY. (11/24/18)
5 ALABAMA (11/29/18)
3 PT FG ATTEMPTS 14 NORTHERN KY. (11/24/18)
15 vs Cal St. Fullerton (11/15/18)
15 ALABAMA (11/29/18)
3 PT FG PERCENTAGE .227 (5-22) RIDER (11/06/18)
.267 (4-15) vs Cal St. Fullerton (11/15/18)
FREE THROWS MADE 3 vs Saint Joseph's (11/16/18)
12 vs Cal St. Fullerton (11/15/18)
12 vs Western Ky. (11/18/18)
FREE THROW ATTEMPTS 4 vs Saint Joseph's (11/16/18)
19 vs Cal St. Fullerton (11/15/18)
FREE THROW PERCENTAGE .472 (17-36) NORTHERN KY. (11/24/18)
.500 (12-24) vs Western Ky. (11/18/18)
REBOUNDS 29 ALABAMA (11/29/18)
32 at Mizzou (12/02/18)
ASSISTS 9 at Mizzou (12/02/18)
12 vs Cal St. Fullerton (11/15/18)
12 ALABAMA (11/29/18)
STEALS         1         NORTHERN KY. (11/24/18)
5 RIDER (11/06/18)
5 FLA. ATLANTIC (11/11/18)
5 ALABAMA (11/29/18)
5 at Mizzou (12/02/18)
BLOCKED SHOTS 2 FLA. ATLANTIC (11/11/18)
3 vs Western Ky. (11/18/18)
TURNOVERS9NORTHERN KY. (11/24/18)
9 ALABAMA (11/29/18)
FOULS 13 vs Saint Joseph's (11/16/18)
14 ALABAMA (11/29/18)



## OPPONENT TEAM LOWS

## Orlando's Hometown Team Statistics UCF High/Low Analysis (as of Dec 02, 2018) All games

## **Opponent - GAME LOWS**

POINTS	52		vs Cal St. Fullerton (11/15/18)
FOINTS	53		NORTHERN KY. (11/24/18)
	57		vs Saint Joseph's (11/16/18)
	62		vs Western Ky. (11/18/18)
	64		ALABAMA (11/29/18)
	64		at Mizzou (12/02/18)
FIELD GOALS MADE	19		vs Cal St. Fullerton (11/15/18)
	19		NORTHERN KY. (11/24/18)
FIELD GOAL ATTEMPTS	55		vs Cal St. Fullerton (11/15/18)
	55		vs Saint Joseph's (11/16/18)
	55		vs Western Ky. (11/18/18)
FIELD GOAL PERCENTAGE	.322	(19-59)	NORTHERN KY. (11/24/18)
	.345	(19-55)	
3 PT FIELD GOALS MADE	4	,	vs Cal St. Fullerton (11/15/18)
	4		vs Western Ky. (11/18/18)
3 PT FG ATTEMPTS	12		vs Western Ky. (11/18/18)
	17		RIDER (11/06/18)
	17		vs Cal St. Fullerton (11/15/18)
3 PT FG PERCENTAGE	.208	(5-24)	ALABAMA (11/29/18)
	.235	(4-17)	vs Cal St. Fullerton (11/15/18)
FREE THROWS MADE	6		vs Saint Joseph's (11/16/18)
	6		at Mizzou (12/02/18)
FREE THROW ATTEMPTS	11		at Mizzou (12/02/18)
	13		vs Saint Joseph's (11/16/18)
FREE THROW PERCENTAGE	.375	(9-24)	RIDER (11/06/18)
	.412	(7-17)	NORTHERN KY. (11/24/18)
REBOUNDS	25		vs Saint Joseph's (11/16/18)
	33		vs Cal St. Fullerton (11/15/18)
	33		at Mizzou (12/02/18)
ASSISTS	7		at Mizzou (12/02/18)
	12		vs Cal St. Fullerton (11/15/18)
	12		vs Saint Joseph's (11/16/18)
STEALS	2		NORTHERN KY. (11/24/18)
	3		ALABAMA (11/29/18)
BLOCKED SHOTS	0		at Mizzou (12/02/18)
	1		RIDER (11/06/18)
TURNOVERS	1 6		FLA. ATLANTIC (11/11/18)
IUKINUVEKS	6 10		NORTHERN KY. (11/24/18)
FOULS	10		at Mizzou (12/02/18) vs Saint Joseph's (11/16/18)
FUULS	20		vs Cal St. Fullerton (11/15/18)
	20		$v_{3}$ car 3t. 1 uller toll (11/13/10)

Official Basketball Box Score -- Game Totals -- Final Statistics Rider vs UCF 11/06/18 6:30 pm at Orlando, Fla. (CFE Arena)

### Rider 70 • 0-1

			Total	3-Ptr		Rel	ooun	ıds							
##	Player		FG-FGA	FG-FGA	FT-FTA	Off	Def	Tot	PF	TP	A	то	Blk	Stl	Min
14	Dimencio Vaughn	f	6-9	1-2	1-4	2	3	5	5	14	0	1	0	0	17
20	Tyere Marshall	f	4-11	0-0	3-5	3	2	5	3	11	2	3	0	1	21
02	Jordan Allen	g	2-6	1-5	0-0	0	4	4	2	5	1	2	0	0	26
12	Anthony Durham	g	2-5	0-0	1-1	0	2	2	4	5	2	0	0	0	24
23	Stevie Jordan	g	3-8	1-2	1-2	0	3	3	2	8	4	6	0	1	32
10	Ajiri Ogemuno-Johnso		0-2	0-0	1-2	1	0	1	0	1	0	0	0	0	7
11	Devine Eke		1-1	0-0	0-2	1	0	1	5	2	1	0	0	1	8
13	Frederick Scott		4-9	2-2	1-5	1	5	6	2	11	0	2	0	1	20
15	Karamoko Cisse		0-1	0-0	0-0	1	1	2	4	0	1	0	0	0	4
22	Kimar Williams		2-8	0-0	0-0	0	3	3	4	4	4	0	0	2	23
32	Ahmad Gilbert		3-9	2-6	1-3	1	2	3	1	9	0	3	1	0	17
	Team					6	6	12							
	Totals		27-69	7-17	9-24	16	31	47	32	70	15	17	1	6	199
3FG	i % 1st Half: 5-9 55.6%	2nc		-39 38.5 -8 25.0	% Gan		27-69 7-17 9-24	41	.1% .2% .5%						Deadbal ebound 5

6 GAME 9 • UCF VS GRAMBLING

#### UCF 84 • 1-0

			Total	3-Ptr		Reb	oun	ds							
##	Player		FG-FGA	FG-FGA	FT-FTA	Off I	Def	Tot	PF	TP	А	то	Blk	Stl	Min
35	Smith,Collin	f	4-10	0-1	6-15	6	7	13	3	14	3	1	1	0	30
24	Fall,Tacko	с	2-2	0-0	0-2	0	6	6	4	4	0	1	5	0	17
01	Taylor,B.J.	g	5-13	2-4	10-14	1	1	2	1	22	4	2	0	1	33
02	Allen,Terrell	g	4-6	1-2	4-5	1	4	5	2	13	4	1	0	0	30
15	Dawkins, Aubrey	g	5-14	1-8	5-7	1	9	10	2	16	0	3	2	2	31
04	DeJesus,Ceasar		3-5	0-1	0-1	1	1	2	1	6	1	1	0	1	15
10	Griffin,Dayon		2-4	1-3	0-0	1	1	2	2	5	1	1	0	1	20
20	Bertz,Frank		0-1	0-1	0-0	0	0	0	2	0	1	0	0	0	2
21	Brown,Chad		1-1	0-0	0-0	0	2	2	5	2	0	0	2	0	14
22	McSpadden,Chance		1-3	0-2	0-1	0	2	2	0	2	0	1	0	0	8
	Team					1	2	3							
	Totals		27-59	5-22	25-45	12	35	47	22	84	14	11	10	5	200
3FC	6 % 1st Half:         17-36         47.2%           6 % 1st Half:         4-13         30.8%           7 % 1st Half:         5-15         33.3%	2nc	l half: 10 I half: 1 I half: 20	-9 11.1	% Gan	ne: 2 ne: 5 ne: 2	5-22	22	.8% .7% .6%						Deadball ebounds 9,1

Officials: Sean Casady, Bill Jacobson, Josue Nieves Technical fouls: Rider-None. UCF-None. Attendance: 4870

Score by periods	1st	2nd	Total		In	Off	2nd	Fast	
Rider	34	36	70	Points	Paint	T/O	Chance	Break	В
UCF	43	41	84	RIDER UCF	30 42	15 22	21 9	6 17	
ast FG - RIDER 2nd-00:36,					Sco	ore tied	- 1 time.		
Largest lead - RIDER by 7 1:					Lea	id chan	iged - 1 ti	me.	

Largest lead - RIDER by 7 1st-15:33, UCF by 24 2nd-11:02. RIDER led for 17:07. UCF led for 21:53. Game was tied for 01:00.

### Official Basketball Box Score -- Game Totals -- Final Statistics UCF vs Cal St. Fullerton 11/15/18 1:30 pm at HTC Center (Conway, SC)

#### UCF 68 • 2-1

	00 1-1														
			Total	3-Ptr		Re	boun	ds							
##	Player		FG-FGA	FG-FGA	FT-FTA	Off	Def	Tot	PF	TP	Α	то	Blk	Stl	Min
35	Smith,Collin	f	4-11	0-2	4-7	2	3	5	4	12	1	4	0	0	27
24	Fall,Tacko	с	5-7	0-0	2-4	2	8	10	4	12	2	1	3	0	20
01	Taylor,B.J.	g	4-12	2-3	4-4	0	2	2	2	14	2	1	0	1	31
02	Allen,Terrell	g	3-7	1-2	0-0	0	3	3	1	7	4	0	0	2	33
15	Dawkins,Aubrey	g	6-12	1-6	0-0	1	3	4	2	13	0	2	0	2	32
04	DeJesus,Ceasar		1-4	0-1	0-0	0	3	3	1	2	0	1	0	0	24
20	Bertz,Frank		0-2	0-1	0-0	1	4	5	1	0	0	1	0	1	11
21	Brown,Chad		3-5	0-0	2-2	2	3	5	2	8	2	0	2	0	20
22	McSpadden,Chance		0-0	0-0	0-2	1	1	2	0	0	1	0	0	1	2
	Team					4	2	6				1			
	Totals		26-60	4-15	12-19	13	32	45	17	68	12	11	5	7	200
3	FG % 1st Half: 13-32 40.6% FG % 1st Half: 3-9 33.3% FT % 1st Half: 3-6 50.0%	2n	d half: 1	3-28 46.4 1-6 16.1 -13 69.1	7% Ga	me:	26-60 4-15 12-19	2	3.3% 6.7% 3.2%						Deadball Rebounds 3

Cal St. Fullerton 52 • 1-2

$\begin{array}{c c c c c c c c c c c c c c c c c c c $					Total	3-Ptr		Re	boun	ds							
24       Pitts, Josh       r       0-0       0-0       0-0       1       0       1       2       0       0       1       0       0       7         00       Allman, Kyle       g       3-12       1-3       4-5       0       1       1       2       1       0       0       3         10       Awosika, Austen       g       0-3       0-1       3-6       0       4       1       3       4       1       0       0       2         14       Ahmad, Khalil       g       6-18       2-7       1-1       2       2       4       1       1       3       0       4       3         11       Armad, Khalil       g       6-18       2-7       1-1       2       2       4       1       5       0       0       2       2         11       Armad, Wayne       2-4       1-3       0-0       1       1       0 </td <td>##</td> <td>Player</td> <td></td> <td></td> <td>FG-FGA</td> <td>FG-FGA</td> <td>FT-FTA</td> <td>Off</td> <td>Def</td> <td>Tot</td> <td>PF</td> <td>TP</td> <td>Α</td> <td>то</td> <td>Blk</td> <td>Stl</td> <td>Min</td>	##	Player			FG-FGA	FG-FGA	FT-FTA	Off	Def	Tot	PF	TP	Α	то	Blk	Stl	Min
O         Allman, Kyle         g         3-12         1-3         4-5         0         1         1         2         11         1         2         0         0         34           10         Awosika, Austen         g         0-3         0-1         3-6         0         4         4         1         3         4         1         0         0         32           11         Amad, Khalil         g         6-18         2-7         1-1         2         2         4         1         3         4         1         0         0         22         4         1         5         0         3         2         1         0         0         2         1         1         2         0         0         4         3         4         1         0         0         4         3         2         1         0         0         3         2         1         0         2         2         1         1         2         0         4         3         5         0         0         0         0         0         0         0         0         0         0         0         0         0         0 <td>05</td> <td>Clare, Davon</td> <td></td> <td>f</td> <td>1-4</td> <td>0-2</td> <td>0-0</td> <td>1</td> <td>2</td> <td>3</td> <td>3</td> <td>2</td> <td>2</td> <td>1</td> <td>1</td> <td>1</td> <td>28</td>	05	Clare, Davon		f	1-4	0-2	0-0	1	2	3	3	2	2	1	1	1	28
10         Awosika, Austen         g         0-3         0-1         3-6         0         4         1         3         4         1         0         0         27           14         Ahmad, Khalil         g         6-18         2-7         1-1         2         2         4         1         15         1         3         0         4         3         0         1         2         2         4         1         15         1         3         0         4         3         0         1         2         2         4         1         15         1         3         0         4         3         0         1         1         2         2         3         0         1         0         2         1<	24	Pitts, Josh		f	0-0	0-0	0-0	1	0	1	2	0	0	1	0	0	7
$ \begin{array}{c ccccccccccccccccccccccccccccccccccc$	00	Allman, Kyle		g	3-12	1-3	4-5	0	1	1	2	11	1	2	0	0	34
O1         Smith, Jamal         0-3         0-1         0-0         0         3         3         5         0         3         2         1         0         23           11         Arnold, Wayne         2-4         1-3         0-0         1         1         2         0         5         0         0         0         0         22           21         Heinz, Dominik         0-0         0-0         0         1         1         0         0         0         0         0         0         0         1	10	Awosika, Austen		g	0-3	0-1	3-6	0	4	4	1	3	4	1	0	0	27
$ \begin{array}{c ccccccccccccccccccccccccccccccccccc$	14	Ahmad, Khalil		g	6-18	2-7	1-1	2	2	4	1	15	1	3	0	4	30
21         Heinzl, Dominik         0-0         0-0         0-0         0         1         1         0         0         0         1         1         0         1         1         0         1         1         0         1         1         0         1         1         0         1         1         0         1         1         0         1         1         0         1         1         0         1         1         0         1         1         0         1         1         0         1         1         0         1         1         0         1         1         1         0         1	01	Smith, Jamal			0-3	0-1	0-0	0	3	3	5	0	3	2	1	0	23
22     Kuljuhovic, Amel     0-3     0-0     0-2     0     1     1     1     <	11	Arnold, Wayne			2-4	1-3	0-0	1	1	2	0	5	0	0	0	0	6
33     Wang, Johnny     2-2     0-0     2-4     0     4     2     6     0     0     1     0     1       4     Rowe, Jackson     5-6     0-0     0-0     0     2     2     4     10     1     1     0     1     1       Team     19-55     4-17     10-18     8     25     33     20     52     12     12     4     6     20       FG % 1st Haif:     7-28     25.0%     2nd half:     12-27     44.4%     Game:     19-55     34.5%     Deadb       FG % 1st Haif:     2-9     222%     2nd half:     2-26     20%     Game:     4-17     23.5%     Deadb	21	Heinzl, Dominik			0-0	0-0	0-0	0	1	1	0	0	0	1	1	0	11
34         Rowe, Jackson         5-6         0-0         0-0         0         2         2         4         10         1         1         0         1         1           Team         Totals         19-55         4-17         10-18         8         25         33         20         52         12         12         4         6         200           FG % 1st Half:         2-9         22.2%         2nd half:         12-27         44.4%         Game:         19-55         34.5%         Deadb         Deadb         76-9%         151 Half:         2-9         22.2%         Robey         Rebour         Reb	22	Kuljuhovic, Amel			0-3	0-0	0-2	0	0	0	•		0	0	0	0	5
Team         3         5         8           Totals         19-55         4-17         10-18         8         25         32         052         12         12         4         6         200           FG % 1st Haif:         7-28         25.0%         2nd haif:         12-27         44.4%         Game:         19-55         34.5%         Deadb           FG % 1st Haif:         2-9         22.2%         2nd haif:         2-82         25.0%         Game:         4-17         23.5%         Rebour	33	Wang, Johnny			2-2	0-0	2-4	0	4	4	2	6	0	0	1	0	18
Totals         19-55         4-17         10-18         8         25         33         20         52         12         12         4         6         200           FG % 1st Half:         7-28         25.0%         2nd half:         12-27         44.4%         Game:         19-55         34.5%         Deadb           3FG % 1st Half:         2-9         22.2%         2nd half:         2-8         25.0%         Game:         4-17         23.5%         Rebour	34	Rowe, Jackson			5-6	0-0	0-0			2	4	10	1	1	0	1	11
FG % 1st Half: 7-28 25.0% 2nd half: 12-27 44.4% Game: 19-55 34.5% Deadb 3FG % 1st Half: 2-9 22.2% 2nd half: 2-8 25.0% Game: 4-17 23.5% Rebour		Team						3	5								
3FG % 1st Half: 2-9 22.2% 2nd half: 2-8 25.0% Game: 4-17 23.5% Rebour		Totals			19-55	4-17	10-18	8	25	33	20	52	12	12	4	6	200
		FG % 1st Half: 7-28	25.0%	2r	id half: 12	-27 44.4	4% Gai	me:	19-55	3	4.5%						Deadball
FT % 1st Half: 6-12 50.0% 2nd half: 4-6 66.7% Game: 10-18 55.6%																F	Rebounds
		FT % 1st Half: 6-12	50.0%	2r	id half: 4	-6 66.	7% Gai	me:	10-18	5	5.6%						4

#### 2018-19 Men's Basketball. Round: 0. Cal St. Fullerton vs UCF. Played at .

 
 Score by periods
 1st
 2nd
 Total

 UCF
 32
 36
 68

 Cal St. Fullerton
 22
 30
 52
 In Off 2nd Fast Paint T/O Chance Break 34 15 19 8 28 11 8 13 Points UCF CSF

Fla. Atlantic vs UCF 11/11/18 3:00 pm at Orlando, Fla. (CFE ARENA) Fla. Atlantic 80 • 2-0

Official Basketball Box Score -- Game Totals -- Final Statistics

			Total	3-Ptr		Reb	oun	ds							
## Pla	yer		FG-FGA	FG-FGA	FT-FTA	Off I	Def	Tot	PF	TP	Α	то	Blk	Stl	Min
04 Xa	vian Stapleton	f	6-13	2-7	0-0	6	4	10	2	14	2	4	0	2	29
15 Jai	lyn Ingram	f	5-6	2-3	0-0	1	0	1	5	12	2	1	1	1	22
25 Ka	rlis Silins	f	3-4	1-2	4-5	0	1	1	4	11	2	0	0	0	10
03 An	thony Adger	g	7-12	4-6	1-2	1	1	2	3	19	0	0	0	1	30
11 Mio	chael Forrest	g	2-11	1-5	1-2	1	1	2	3	6	4	3	0	2	25
00 Jay	/len Sebree		2-5	1-3	2-3	0	7	7	2	7	1	1	0	0	24
01 Ma	diaw Niang		0-4	0-3	2-2	3	0	3	3	2	0	0	0	0	9
	vaughn Ellis		0-0	0-0	0-0	0	0	0	0	0	0	0	0	0	0+
12 Ale	eksandar Zecevic		0-1	0-0	0-0	1	3	4	2	0	0	1	0	0	10
	neon Lepichev		2-5	0-3	0-2	2	2	4	1	4	0	1	0	0	19
23 Ric	hardson Maitre		1-6	1-2	2-2	0	2	2	2	5	3	2	0	0	17
24 Ce	dric Jackson		0-0	0-0	0-0	0	0	0	0	0	0	0	0	0	2
Te	am					2	2	4							
To	tals		28-67	12-34	12-18	17	23	40	27	80	14	13	1	6	197
FG %	1st Half: 9-30 30.0%	200	i half: 19	-37 51.4	% Gar	ne: 2	8-67	41	.8%					ſ	Deadball
	1st Half: 5-18 27.8%			16 43.8		ne: 1			.3%						ebounds
FT %	1st Half: 8-11 72.7%	2nc	i half: 4	-7 57.1	% Gan	ne: 1	2-18	66	.7%						2
UCF 7	9•1-1														

			Total	3-Ptr		Reb	oun	ds							
##	Player		FG-FGA	FG-FGA	FT-FTA	Off I	Def	Tot	PF	TP	Α	то	Blk	Stl	Min
35	Smith,Collin	f	2-5	0-1	0-2	1	1	2	5	4	3	3	0	0	21
24	Fall,Tacko	с	4-4	0-0	1-4	1	6	7	3	9	1	3	0	0	23
01	Taylor,B.J.	g	9-14	1-3	10-12	1	1	2	2	29	0	0	0	1	36
02	Allen,Terrell	g	3-7	2-4	0-0	0	2	2	2	8	5	1	0	0	28
15	Dawkins, Aubrey	g	6-16	1-6	3-3	2	3	5	2	16	1	1	0	0	31
04	DeJesus,Ceasar		2-3	1-2	0-0	0	2	2	1	5	4	1	0	2	20
20	Bertz,Frank		0-4	0-3	2-2	0	3	3	2	2	0	2	0	1	10
21	Brown,Chad		1-2	0-0	1-2	3	2	5	0	3	0	0	2	1	19
22	McSpadden,Chance		1-1	1-1	0-1	1	0	1	2	3	0	1	0	0	11
	Team					3	6	9				1			
	Totals		28-56	6-20	17-26	12	26	38	19	79	14	13	2	5	199
3FG	% 1st Half: 2-10 20.0%	2nc		-30 53.3 10 40.0 10 60.0	% Gan	ne: 2 ne: 6 ne: 1	5-20	30	.0% .0% .4%						Deadball ebounds 2

Officials: Ron Groover, R.B. Clyburn, Rodrick Dixon Technical fouls: Fla. Atlantic-None. UCF-None. Attendance: 4304

core by periods	1st	2nd	Total		In	Off	2nd	Fast	
la. Atlantic	31	49	80	Points	Paint	T/0	Chance		E
UCF	37	42	79	FAU UCF	24 40	14 18	12	12 11	
ast FG - FAU 2nd-00:01, UCF							- 4 times		
argest lead - FAU by 2 2nd-1					Lea	id chan	ged - 13	times.	

Largest lead - FAU by 2 2nd-00:07, OCF 2nd-00:07, Largest lead - FAU by 2 2nd-12:25, UCF by 20 1st-08:38. FAU led for 01:12, UCF led for 36:56. Game was tied for 01:52.

### Official Basketball Box Score -- Game Totals -- Final Statistics

Saint Joseph's vs UCF 11/16/18 1:30 pm at HTC Center (Conway, SC)

Bench 10 21

Score tied - 2 times. Lead changed - 4 times.

r n, Charlie pre, Anthony , Taylor le, Lamarr m, Jared on, Troy ar, Chris ards, Lorenzo e, Markell , Pierfrancesco 1 s st Half: 11-30 36.7. st Half: 0-2 0.0 2-1 r n, Collin Facko v, B, J.	1% 2r	10-17 2-6 6-11 0-5 3-8 0-1 0-4 0-1 0-1 0-1 21-55 dd half: 1 dd half: 1 dd half: 6 Total FG-FGA 1-3 6-8	FG-FGA           4-8           1-3           4-5           0-1           0-2           0-1           0-3           0-1           0-3           0-1           9-25           1-8           3-Ptr           FG-FGA           0-0           0-0	4-7 1-2 0-0 0-0 0-0 0-0 0-0 0-0 0-2 1-2 6-13 0% Gat 5% Gat	4 0 2 0 0 0 0 1 0 1 2 10 10 10 me: 2 Rel Off 1	Def 2 2 4 0 2 0 0 0 1 0 4 0 0 1 5 9-25 6-13 bound Def 2	36 46 ds	PF 2 0 2 2 2 0 0 0 0 0 0 0 1 2 2 9 9 9 9 9 8.2% 5.2% PF 2	TP 28 6 16 0 0 0 0 0 0 0 1 57 TP 2	A 2 1 1 3 4 0 0 0 0 0 1 1 12 A 1	TO 3 1 0 5 0 1 0 0 1 1 11 TO 2	Blk 0 1 0 0 0 0 0 1 0 1 0 1 3 3		Deadball Rebound 2 Min 15
pre,Anthony ,Taylor le,Lamarr m,Jared on,Troy ar,Chris ards,Lorenzo e,Markell ,Pierfrancesco n st Haif: 11-30 367, st Haif: 0-2 0.0 2-1 r n,Collin facko r,B.J.	7% 2r 7% 2r 7% 2r 1% 2r 0% 2r	2-6 6-11 0-5 3-8 0-1 0-4 0-1 0-1 0-1 21-55 ad half: 1 d half: 6 FG-FGA 1-3 6-8	1-3 4-5 0-1 0-2 0-1 0-3 0-1 0-0 0-1 9-25 0-25 40. 1-8 12. 5-11 54. <b>S-Ptr</b> <b>FG-FGA</b> 0-0	1-2 0-0 0-0 0-0 0-0 0-0 0-2 1-2 1-2 6-13 0% Gai 5% Gai 5% Gai	0 2 0 0 0 0 0 0 1 1 0 1 2 10 10 me: Rel Off 1	2 4 0 2 0 1 0 4 0 15 21-55 9-25 6-13 bound	2 6 0 2 0 0 2 0 5 2 2 5 2 25 38 36 46 36 46 5 70t	0 2 2 0 0 0 0 0 0 0 1 2 9 3.2% 6.0% 5.2%	6 16 0 0 0 0 0 1 57	1 1 3 4 0 0 0 0 0 1 1 2 2 4 8 4 0 0 0 0 1 1 2	1 0 5 0 1 0 0 0 1 1 11	0 1 0 0 0 1 0 1 3 8	0 4 0 1 0 0 0 1 0 0 6 5 5 tt	24 30 29 34 5 10 10 3 18 200 Deadbal Rebound 2 Min 15
Taylor le,Lamarr m,Jared on,Troy er,Chris ards,Lorenzo e,Markell ,Pierfrancesco 1 s st Half: 11-30 36.7. st Half: 0-2 0.0 2-1 r n,Collin ackoo r,B.J.	f g g 7% 2r 7% 2r 0% 2r f c	6-11 0-5 3-8 0-1 0-4 0-1 0-1 21-55 ad half: 1 d half: 6 FG-FGA 1-3 6-8	4-5 0-1 0-2 0-1 0-3 0-1 0-0 0-1 9-25 0-25 40. 1-8 12. 5-11 54. 3-Ptr FG-FGA 0-0	0-0 0-0 0-0 0-0 0-0 0-2 1-2 6-13 0% Gau 5% Gau 5% Gau	2 0 0 0 1 1 2 10 10 me: me: Rel Off 1	4 0 2 0 1 0 4 0 21-55 9-25 6-13 bound	6 0 2 0 0 2 0 5 2 25 36 36 46 36 46 36 46	2 0 0 0 1 2 9 3.2% 5.0% 5.2%	16 0 0 0 0 1 57	1 3 4 0 0 0 0 0 1 1 12	0 5 0 1 0 0 0 1 1 11	1 0 0 0 1 0 1 3 8	4 0 1 0 0 0 1 0 6 5 5 tt	30 29 34 5 10 10 3 18 200 2 Deadbal 2 Bebound 2 Min 15
le,Lamarr m,Jared on,Troy r,Chris urds,Lorenzo e,Markell ,Pierfrancesco 1 s st Haff: 11-30 36.7 st Haff: 0-2 0.0 2-1 r n,Collin facko r,B.J.	9 9 7% 2r 1% 2r 0% 2r f c	0-5 3-8 0-1 0-4 0-1 0-1 21-55 d half: 1 d half: 6 FG-FGA 1-3 6-8	0-1 0-2 0-1 0-3 0-1 0-0 0-1 9-25 0-25 40 1-8 12 3-Ptr FG-FGA 0-0	0-0 0-0 0-0 0-0 0-2 1-2 6-13 0% Gai 5% Gai 5% Gai	0 0 0 1 0 1 2 10 10 10 10 Rel Off 1	0 2 0 1 0 4 0 15 21-55 9-25 6-13 bound	0 2 0 2 2 2 5 2 25 38 36 46 ds Tot	2 0 0 1 2 9 3.2% 5.2% PF	0 6 0 0 0 1 57	3 4 0 0 0 0 1 1 12	5 0 1 0 0 1 1 11	0 0 0 1 0 1 3 <u>Blk</u>	0 1 0 0 1 0 6 5 5 tt	29 34 5 10 10 3 18 200 2 Deadbal 2 Bebound 2 Min 15
le,Lamarr m,Jared on,Troy r,Chris urds,Lorenzo e,Markell ,Pierfrancesco 1 s st Haff: 11-30 36.7 st Haff: 0-2 0.0 2-1 r n,Collin facko r,B.J.	g 7% 2r 1% 2r 0% 2r 1 6 c	3-8 0-1 0-4 0-1 0-1 21-55 d half: 1 d half: 6 Total FG-FGA 1-3 6-8	0-2 0-1 0-3 0-1 0-0 0-1 9-25 0-25 40. 1-8 12. 5-11 54. 3-Ptr FG-FGA 0-0	0-0 0-0 0-0 0-2 1-2 6-13 0% Gai 5% Gai 5% Gai	0 0 1 0 1 2 10 me: 2 me: me: Rel Off	2 0 1 0 4 0 15 21-55 9-25 6-13 bound	2 0 2 0 5 2 25 38 36 46 ds Tot	0 0 0 1 2 9 3.2% 5.0% 5.2%	6 0 0 1 57	4 0 0 1 12	0 1 0 0 1 1 11	0 0 1 0 1 3 Blk	1 0 0 1 0 6 5 5 tt	34 5 10 10 3 18 200 Deadbal Rebound 2 Min 15
on, Troy pr, Chris yr, Chris yr, Chris e, Markell yr, Pierfrancesco t s st Haif: 11-30 36.7. st Haif: 0-2 0.0 2-1 r n, Collin acko yr, B. J.	7% 2r 1% 2r 0% 2r f c	0-1 0-4 0-1 0-1 0-1 21-55 nd half: 1 nd half: 6 Total FG-FGA 1-3 6-8	0-1 0-3 0-1 0-0 0-1 9-25 0-25 40. 1-8 12. 5-11 54. 3-Ptr FG-FGA 0-0	0-0 0-0 0-0 0-2 1-2 6-13 5% Gai 5% Gai 5% Gai	0 0 1 0 1 2 10 me: 2 me: me: Rel Off	0 1 0 4 0 15 21-55 9-25 6-13 bound	0 2 0 5 2 25 38 36 46 ds Tot	0 0 1 2 9 3.2% 5.0% 5.2%	0 0 1 57	0 0 0 1 12	1 0 0 1 11	0 0 1 0 1 3 8	0 0 1 0 6 5	5 10 10 3 18 200 Deadbal Rebound 2 Min 15
er, Chris ards, Lorenzo e, Markell ,Pierfrancesco s st Haff: 11-30 36.7 st Haff: 0-2 0.0 2-1 r n, Collin Tacko y, B.J.	1% 2r 0% 2r f c	0-4 0-1 0-1 0-1 21-55 nd half: 1 nd half: 6 Total FG-FGA 1-3 6-8	0-3 0-1 0-0 0-1 9-25 0-25 40. 1-8 12. 3-Ptr FG-FGA 0-0	0-0 0-0 0-2 1-2 6-13 0% Gai 5% Gai 5% Gai FT-FTA 0-0	0 1 0 1 2 10 me: 2 me: me: me: Rel Off 1	0 1 0 4 0 15 21-55 9-25 6-13 bound	0 2 0 5 2 25 38 46 ds Tot	0 0 1 2 9 3.2% 5.0% 5.2% PF	0 0 1 57	0 0 1 12	0 0 1 11 TO	0 1 0 1 3 Blk	0 0 1 0 6 5	10 10 3 18 200 Deadbal Rebound 2 Min 15
ards,Lorenzo e,Markell Prierfrancesco s st Haif: 11-30 36.7. st Haif: 8-17 47.1 st Haif: 0-2 0.0 2-1 r n,Collin Facko r,B.J.	1% 2r 0% 2r f c	0-1 0-1 0-1 21-55 ad half: 1 d half: 6 Total FG-FGA 1-3 6-8	0-1 0-0 0-1 9-25 0-25 40. 1-8 12. 3-Ptr FG-FGA 0-0	0-0 0-2 1-2 6-13 0% Gai 5% Gai 5% Gai	1 0 1 2 10 me: 2 me: me: Rel Off 1	1 0 4 0 15 21-55 9-25 6-13 bound	2 0 5 2 25 38 36 46 ds Tot	0 1 2 9 3.2% 5.0% 5.2% PF	0 0 1 57	0 0 1 12	0 0 1 11	1 0 1 3 Blk	0 1 0 6 F	10 3 18 200 Deadbal Rebound 2 Min 15
e,Markell ,Pierfrancesco 1 s st Haif: 11-30 36.7. st Haif: 0-2 0.0 2-1 r n,Collin racko r,B.J.	1% 2r 0% 2r f c	0-1 0-1 21-55 d half: 1 d half: 0 Total FG-FGA 1-3 6-8	0-0 0-1 9-25 0-25 40. 1-8 12. 5-11 54. 3-Ptr FG-FGA 0-0	0-2 1-2 6-13 0% Gai 5% Gai 5% Gai	0 1 2 10 me: 2 me: me: Rel Off 1	0 4 0 15 21-55 9-25 6-13 bound Def	0 5 2 25 38 36 46 ds Tot	1 2 9 3.2% 5.0% 5.2% PF	0 1 57 TP	0 1 12	0 1 11	0 1 3 Blk	1 0 6 F	3 18 200 Deadbal Rebound 2 Min 15
Pierfrancesco 1 5 st Haif: 11-30 36.7 st Haif: 8-17 47.1 st Haif: 0-2 0.0 2-1 r 1,Collin Tacko v, B.J.	1% 2r 0% 2r f c	0-1 21-55 ad half: 1 ad half: 6 Total FG-FGA 1-3 6-8	0-1 9-25 0-25 40. 1-8 12. 5-11 54. 3-Ptr .FG-FGA 0-0	1-2 6-13 0% Gai 5% Gai 5% Gai	1 2 10 me: 2 me: me: Rel Off 1	4 0 15 21-55 9-25 6-13 bound Def	5 2 25 36 46 ds Tot	2 9 3.2% 5.0% 5.2% PF	1 57 TP	1 12 A	1 11 TO	1 3 Blk	0 6 F	18 200 Deadbal Rebound 2 Min 15
n s st Haif: 11-30 36.7. st Haif: 8-17 47.1 st Haif: 0-2 0.0 <b>2-1</b> r n,Collin Facko r, B.J.	1% 2r 0% 2r f c	21-55 nd half: 1 nd half: 6 Total FG-FGA 1-3 6-8	9-25 0-25 40. 1-8 12. 3-11 54. 3-Ptr FG-FGA 0-0	6-13 0% Gai 5% Gai 5% Gai FT-FTA 0-0	2 10 me: 2 me: me: Rel Off 1	0 15 21-55 9-25 6-13 bound	2 25 38 46 ds Tot	9 3.2% 5.0% 5.2% PF	57 TP	12 A	11 TO	3 Blk	6 F Stl	200 Deadbal Rebound 2 Min 15
n s st Haif: 11-30 36.7. st Haif: 8-17 47.1 st Haif: 0-2 0.0 <b>2-1</b> r n,Collin Facko r, B.J.	1% 2r 0% 2r f c	nd half: 1 nd half: nd half: 6 Total FG-FGA 1-3 6-8	0-25 40. 1-8 12. 5-11 54. 3-Ptr FG-FGA 0-0	0% Gai 5% Gai 5% Gai FT-FTA 0-0	10 me: 2 me: Rel Off 1	15 21-55 9-25 6-13 bound	25 36 46 ds Tot	3.2% 5.0% 5.2%	TP	A	ТО	Blk	Stl	Deadbal Rebound 2 Min 15
st Half: 11-30 36.7 st Half: 8-17 47.1 st Half: 0-2 0.0 <b>2-1</b> n,Collin <sup>7</sup> acko 7,B.J.	1% 2r 0% 2r f c	nd half: 1 nd half: nd half: 6 Total FG-FGA 1-3 6-8	0-25 40. 1-8 12. 5-11 54. 3-Ptr FG-FGA 0-0	0% Gai 5% Gai 5% Gai FT-FTA 0-0	me: 2 me: me: Rel Off	21-55 9-25 6-13 bound	38 36 46 ds Tot	3.2% 5.0% 5.2%	TP	A	ТО	Blk	Stl	Deadbal Rebound 2 Min 15
st Half: 8-17 47.1 st Half: 0-2 0.0 <b>2-1</b> n,Collin racko r, B.J.	1% 2r 0% 2r f c	Total FG-FGA 1-3 6-8	1-8 12. 5-11 54. 3-Ptr FG-FGA 0-0	5% Gai 5% Gai FT-FTA 0-0	me: me: Rel Off 1	9-25 6-13 bound	36 46 ds Tot	5.0% 5.2% PF					F	2 2 Min 15
r n,Collin Facko or,B.J.	с	FG-FGA 1-3 6-8	FG-FGA	0-0	Off 1	Def	Tot						_	15
n,Collin Tacko pr,B.J.	с	FG-FGA 1-3 6-8	FG-FGA	0-0	Off 1	Def	Tot						_	15
n,Collin Tacko pr,B.J.	с	1-3 6-8	0-0	0-0	1								_	15
acko or,B.J.	с	6-8												
or,B.J.			0-0		3	6	9	1	12	1	2	0 4	1	21
		2-7	1-4	0-0		2	2	3	5	2	2	0	ó	33
Terrell	g	8-11	4-5	2-2	lõ	3	3	3	22	6	1	ő	3	38
kins,Aubrey	a	5-11	2-6	1-2	lõ	6	6	2	13	ŏ	1	ŏ	1	34
sus,Ceasar	9	3-5	1-2	0-0	2	1	3	1	7	1	1	ő	ö	20
Frank		4-6	2-4	0-0	1	3	4	ò	10	2	ò	ő	2	20
n.Chad		3-7	0-0	0-0	2	2	4	1	6	1	1	õ	ō	16
adden,Chance		0-0	0-0	0-0	lo	1	1	0	ō	0	Ó	0	ō	3
1					2	3	5	Ũ	Ĭ	Ŭ	2	Ũ	ĭ	ı õ
s		32-58	10-21	3-4	11	29	40	13	77	14	13	4	8	200
	2% 2r	nd half:		0% Gai	me: '	32-58 10-21 3-4	47							Deadbal Rebound 1
uls: Saint Joseph's-No 1050 h Invitational Game 6. eriods	one. UCF	2nd T					s	In Paint	T/	0 0		e Bre	eak	Bench
h's						SJU		18			6			1 23
s e u	t Half: 0-0 0.1 Cassell,Kelly Self,M Ils: Saint Joseph's-No 1050 Invitational Game 6. <b>riods</b>	t Half: 0-0 0.0% 2r Cassell,Kelly Self,Mike Robe Is: Saint Joseph's-None. UCF 1050 Invitational Game 6. riods 1st ris 30	t Half: 0-0 0.0% 2nd half: Cassell Kelly Self.Mike Roberts Is: Saint Joseph's-None. UCF-None. 1050 Invitational Game 6. riods 1st 2nd 17 rs 30 27	t Half: 0-0 0.0% 2nd half: 3-4 75: Cassell/Kelly Self.Mike Roberts lis: Saint Joseph's-None. UCF-None. 1050 Invitational Game 6. riods 1st 2nd Total Ys 30 27 57	t Half: 0-0 0.0% 2nd half: 3-4 75.0% Ga Cassell,Kelly Self,Mike Roberts Is: Saint Joseph's-None. UCF-None. 1050 Invitational Game 6. riods 1st 2nd Total Ys 30 27 57	t Half: 0-0 0.0% 2nd half: 3-4 75.0% Game: Casself,Kelly Self,Mike Roberts INS Saint Joseph's-None. UCF-None. 1050 Invitational Game 6. riods 1st 2nd Total 1s 30 27 57	t Half: 0-0 0.0% 2nd half: 3-4 75.0% Game: 3-4 Cassell,Kelly Self,Mike Roberts lis: Saint Joseph's-None. UCF-None. 1050 Invitational Game 6. riods 1st 2nd Total vs 30 27 57 SJU	t Half: 0-0 0.0% 2nd half: 3-4 75.0% Game: 3-4 75 Cassell,Kelly Self,Mike Roberts Is: Saint Joseph's-None. UCF-None. 1050 Invitational Game 6. riods 1st 2nd Total rs 30 27 57 SJU Points SJU	t Haff: 0-0 0.0% 2nd half: 3-4 75.0% Game: 3-4 75.0% Cassell,Kelly Self,Mike Roberts lis: Saint Joseph's-None. UCF-None. 1050 Invitational Game 6. riods 1st 2nd Total rs 30 27 57 Points Paint	t Half: 0-0 0.0% 2nd half: 3-4 75.0% Game: 3-4 75.0% Cassell,Kelly,Self,Mike Roberts lis:Saint Joseph's-None. UCF-None. 1050 Invitational Game 6. riods 1st 2nd Total Ys 300 27 57 SJU 18 1	t Half: 0-0 0.0% 2nd half: 3-4 75.0% Game: 3-4 75.0% Cassell,Kelly,Self,Mike Roberts lis:Saint Joseph's-None. UCF-None. 1050 Invitational Game 6. riods <u>1st 2nd Total</u> vs <u>300 27 57</u> SJU 18 11	t Half: 0-0 0.0% 2nd half: 3-4 75.0% Game: 3-4 75.0% Cassell,Kelly,Self,Mike Roberts lis: Saint Joseph's-None. UCF-None. 1050 Invitational Game 6. riods <u>1st 2nd Total</u> vs <u>300 27 57</u> SJU 18 11 6 11	t Half: 0-0 0.0% 2nd half: 3-4 75.0% Game: 3-4 75.0% Cassell,Kelly,Self,Mike Roberts lis: Saint Joseph's-None. UCF-None. 1050 Invitational Game 6. riods <u>1st 2nd Total</u> rs <u>30 27 57</u> SJU 18 11 6 1	t Haff: 0-0 0.0% 2nd half: 3-4 75.0% Game: 3-4 75.0% Cassell,Kelly,Self,Mike Roberts lis: Saint Joseph's-None. UCF-None. 1050 Invitational Game 6. riods <u>1st 2nd Total</u> vs <u>300 27 57</u> SJU 16 11 6 12

Last FG - SJU 2nd-02:34, UCF 2nd-00:34. Largest lead - SJU by 3 1st-17:44, UCF by 23 2nd-09:14. SJU led for 01:52. UCF led for 34:18. Game was tied for 03:50.

Last FG - UCF 2nd-01:37, CSF 2nd-01:31. Largest lead - UCF by 26 2nd-08:17, CSF by 3 1st-06:15. UCF led for 35:31. CSF led for 02:02. Game was tied for 02:27.

Official Basketball Box Score -- Game Totals -- Final Statistics

## UCF vs Western Ky. 11/18/18 6:30 pm at HTC Center (Conway, SC)

UCF 78 • 4-1

ΞT

#### Rebounds Total 3-Ptr FG-FGA FG-FGA FT-FTA Off Def Tot PF TP A TO Blk Stl ## Player Min 35 Smith,Collin 6 4 0 2 13 13 8 21 4 11 6 0 2 0 f 1-3 0-0 0-0 2 2 1 0 0 1 1 8 6 1 2 4 2 3 5 4 3 2 3 0 1 4 0 2 4 7 4 2 1 0 2 2 1 0 2 1 1 0 1 4 0 1 17 0-0 0-0 2-4 0-0 5-9 0-0 Fall,Tacko Taylor,B.J. 6-8 3-11 2-5 1-9 5-7 4-6 24 25 37 35 38 17 01 g 02 Allen Terrell g 2 4 2 2 4 0 0 0 1 Dawkins,Aubrey 8-13 0-0 0-0 15 g 04 DeJesus.Ceasar 2-3 Bertz,Frank Brown,Chad 3-9 3-3 3-7 0-0 2-2 0-0 1 0 18 13 20 21 Team Totals 5 28-55 10-20 12-24 25 36 17 78 20 11 3 7 200 FG % 1st Half: 12-27 3FG % 1st Half: 3-9 FT % 1st Half: 1-6 44.4% 33.3% 16.7% 2nd half: 16-28 57.1% 2nd half: 7-11 63.6% 2nd half: 11-18 61.1% Game: 28-55 Game: 10-20 Game: 12-24 50.9% 50.0% 50.0% Deadball Rebounds

GAME 9 • UCF VS GRAMBLING

#### Western Ky. 62 • 2-1

	Cotoning. OL L-I														
			Total	3-Ptr		Re	boun	ds							
##	Player		FG-FGA	FG-FGA	FT-FTA	Off	Def	Tot	PF	TP	Α	то	Blk	Stl	Min
02	SAVAGE, Jared	f	5-11	2-6	0-0	0	1	1	5	12	2	1	0	0	36
13	MURRAY, Desean	f	0-1	0-0	4-4	2	1	3	3	4	1	2	0	1	16
23	BASSEY, Charles	с	10-18	1-1	4-9	5	5	10	3	25	1	3	1	2	33
04	ANDERSON, Josh	g	0-5	0-1	0-0	0	2	2	4	0	5	2	1	2	26
11	HOLLINGSWORTH, T.	g	4-13	1-3	5-6	0	2	2	2	14	1	1	0	1	38
00	SMITH, Tolu		0-0	0-0	0-0	0	2	2	3	0	0	0	0	0	7
14	NELSON, Marek		1-3	0-0	1-2	1	0	1	1	3	0	1	1	1	15
20	BANTON, Dalano		2-4	0-1	0-0	0	7	7	3	4	4	3	1	0	23
21	OHMER, Jake		0-0	0-0	0-0	0	0	0	0	0	1	2	0	0	6
	Team					3	3	6							
_	Totals		22-55	4-12	14-21	11	23	34	24	62	15	15	4	7	200
:	FG % 1st Half:         13-34         38.2%           3FG % 1st Half:         3-7         42.9%           FT % 1st Half:         3-6         50.0%	2r	d half: 1	-21 42.9 -5 20.0 -15 73.3	0% Gar	ne:	22-55 4-12 14-21	3	0.0% 3.3% 6.7%						Deadball tebounds 4

Officials: Mike Eades, Mike Roberts, Gerry Pollard Technical fouls: UCF-Smith, Collin. Western Ky.-ANDERSON, Josh. Attendance: 3018 Myrtle Beach Invitational Championship Game

Score by periods	1st	2nd	Total
UCF	28	50	78
Western Ky.	32	30	62

#### Official Basketball Box Score -- Game Totals -- Final Statistics Northern Ky. vs UCF 11/24/18 6:00 pm at Orlando, Fla. (CFE Arena)

#### Northern Ky. 53 • 6-1

	rthern Ky. 53 • 6-1														
			Total	3-Ptr		Rel	ooun	ıds							
##	Player		FG-FGA	FG-FGA	FT-FTA	Off	Def	Tot	PF	TP	Α	то	Blk	Stl	Min
32	Dantez Walton	f	4-7	2-4	1-2	1	4	5	5	11	1	2	0	0	28
34	Drew McDonald	f	8-16	3-7	3-6	1	7	8	2	22	2	1	1	0	36
02	Paul Djoko	g	0-3	0-2	0-0	0	1	1	1	0	2	0	1	1	28
05	Zaynah Robinson	g	1-12	0-4	0-0	0	3	3	4	2	4	1	0	1	36
15	Tyler Sharpe	g	4-12	3-8	2-4	0	5	5	4	13	3	0	0	0	30
00	Silas Adheke		0-0	0-0	0-0	0	0	0	3	0	1	1	0	0	4
04	Adrian Nelson		0-0	0-0	0-0	1	0	1	0	0	1	0	0	0	3
12	Trevon Faulkner		1-5	0-3	1-3	3	2	5	3	3	0	0	0	0	18
25	Bryant Mocaby		0-3	0-3	0-0	0	0	0	1	0	0	0	0	0	9
33	Chris Vogt		1-1	0-0	0-2	0	2	2	5	2	0	0	1	0	8
	Team					1	4	5				1			
	Totals		19-59	8-31	7-17	7	28	35	28	53	14	6	3	2	200
3FG FT	% 1st Half: 6-16 37.5% 2	nd	half: 2- half: 3	-30 26.7 -15 13.3 -7 42.9	% Gan	ne:	8-31 7-17	25 41	.2% .8% .2%						Deadball ebounds 2
			Total	3-Ptr			ooun								
##	Player		FG-FGA	EC ECA			Dof	Tot	PF	TD					
		_								TP	A		Blk		
35	Smith,Collin	f	2-6	1-1	2-4	2	7	9	3	7	2	2	0	0	23
35 24	Smith,Collin Fall,Tacko	f c	2-6 7-8	1-1 0-0	2-4 6-15	2 3	7 6	9 9	3 3	7 20	2 0	2 1	0 1	0	23 23
	Smith,Collin Fall,Tacko Taylor,B.J.		2-6 7-8 1-8	1-1 0-0 1-4	2-4 6-15 7-11	2 3 0	7 6 5	9 9 5	3 3 1	7 20 10	2 0 3	2 1 1	0 1 0	0 0 1	23 23 34
24	Smith,Collin Fall,Tacko Taylor,B.J. Allen,Terrell	с	2-6 7-8 1-8 2-6	1-1 0-0 1-4 0-0	2-4 6-15 7-11 1-4	2 3 0 1	7 6 5 3	9 9 5 4	3 3 1 4	7 20 10 5	2 0 3 5	2 1 1 0	0 1	0 0 1 0	23 23 34 26
24 01	Smith,Collin Fall,Tacko Taylor,B.J. Allen,Terrell Dawkins,Aubrey	c g	2-6 7-8 1-8 2-6 5-9	1-1 0-0 1-4 0-0 2-5	2-4 6-15 7-11 1-4 0-0	2 3 0 1 0	7 6 5 3 5	9 9 5 4 5	3 3 1 4 3	7 20 10 5 12	2 0 3 5 1	2 1 1 0 4	0 1 0 0 1	0 0 1 0 0	23 23 34 26 34
24 01 02	Smith,Collin Fall,Tacko Taylor,B.J. Allen,Terrell	c g g	2-6 7-8 1-8 2-6	1-1 0-0 1-4 0-0 2-5 0-1	2-4 6-15 7-11 1-4 0-0 0-0	2 3 0 1 0 0	7 6 5 3 5 1	9 9 5 4 5 1	3 3 1 4 3 0	7 20 10 5 12 4	2 0 3 5 1 2	2 1 1 0 4 0	0 1 0 0 1 0	0 1 0 0 0	23 23 34 26 34 13
24 01 02 15	Smith, Collin Fall, Tacko Taylor, B.J. Allen, Terrell Dawkins, Aubrey Griffin, Dayon Bertz, Frank	c g g	2-6 7-8 1-8 2-6 5-9 2-4 1-4	1-1 0-0 1-4 0-0 2-5 0-1 1-3	2-4 6-15 7-11 1-4 0-0 0-0 0-1	2 3 0 1 0 0 2	7 6 5 3 5 1 2	9 9 5 4 5 1 4	3 1 4 3 0 0	7 20 10 5 12 4 3	2 0 3 5 1 2 0	2 1 1 0 4 0 0	0 1 0 1 1 0 0	0 1 0 0 0 0	23 23 34 26 34 13 14
24 01 02 15 10	Smith,Collin Fall,Tacko Taylor,B.J. Allen,Terrell Dawkins,Aubrey Griffin,Dayon	c g g	2-6 7-8 1-8 2-6 5-9 2-4	1-1 0-0 1-4 0-0 2-5 0-1	2-4 6-15 7-11 1-4 0-0 0-0	2 3 0 1 0 0	7 6 5 3 5 1 2 7	9 9 5 4 5 1 4 7	3 3 4 3 0 0 1	7 20 10 5 12 4 3 5	2 0 3 5 1 2 0 0	2 1 0 4 0 0 0	0 1 0 1 0 0 3	0 1 0 0 0 0 0	23 23 34 26 34 13 14 21
24 01 02 15 10 20	Smith, Collin Fall, Tacko Taylor, B.J. Allen, Terrell Dawkins, Aubrey Griffin, Dayon Bertz, Frank Brown, Chad McSpadden, Chance	c g g	2-6 7-8 1-8 2-6 5-9 2-4 1-4	1-1 0-0 1-4 0-0 2-5 0-1 1-3	2-4 6-15 7-11 1-4 0-0 0-0 0-1	2 3 0 1 0 0 2 0 1	7 6 5 3 5 1 2 7 3	9 9 5 4 5 1 4 7 4	3 1 4 3 0 0	7 20 10 5 12 4 3	2 0 3 5 1 2 0	2 1 1 0 4 0 0	0 1 0 1 1 0 0	0 1 0 0 0 0	23 23 34 26 34 13 14
24 01 02 15 10 20 21	Smith, Collin Fall, Tacko Taylor, B.J. Allen, Terrell Dawkins, Aubrey Griffin, Dayon Bertz, Frank Brown, Chad McSpadden, Chance Team	c g g	2-6 7-8 1-8 2-6 5-9 2-4 1-4 2-4 0-1	1-1 0-0 1-4 0-0 2-5 0-1 1-3 0-0 0-0	2-4 6-15 7-11 1-4 0-0 0-0 0-1 1-1 0-0	2 3 0 1 0 0 2 0 1 1	7 6 5 3 5 1 2 7 3 2	9 9 5 4 5 1 4 7 4 3	3 3 1 4 3 0 0 1 2	7 20 10 5 12 4 3 5 0	2 0 3 5 1 2 0 0 1	2 1 0 4 0 0 0 0 0 1	0 1 0 1 0 0 3 0	0 1 0 0 0 0 0	23 23 34 26 34 13 14 21 12
24 01 02 15 10 20 21	Smith, Collin Fall, Tacko Taylor, B.J. Allen, Terrell Dawkins, Aubrey Griffin, Dayon Bertz, Frank Brown, Chad McSpadden, Chance	c g g	2-6 7-8 1-8 2-6 5-9 2-4 1-4 2-4	1-1 0-0 1-4 0-0 2-5 0-1 1-3 0-0	2-4 6-15 7-11 1-4 0-0 0-0 0-1 1-1	2 3 0 1 0 0 2 0 1	7 6 5 3 5 1 2 7 3	9 9 5 4 5 1 4 7 4	3 3 4 3 0 0 1	7 20 10 5 12 4 3 5	2 0 3 5 1 2 0 0 1	2 1 0 4 0 0 0 0 0	0 1 0 1 0 0 3	0 1 0 0 0 0 0	23 23 34 26 34 13 14 21
24 01 02 15 10 20 21 22 FG 3FG FT Offic	Smith, Collin Fall, Tacko Taylor, B.J. Allen, Terrell Dawkins, Aubrey Griffin, Dayon Bertz, Frank Brown, Chad McSpadden, Chance Team Totals % 1st Half: 9-24 37.5% 2 % 1st Half: 3-8 37.5% 2	c g g g ind	2-6 7-8 1-8 2-6 5-9 2-4 1-4 2-4 0-1 22-50 half: 13 half: 2 half: 4- ug Simm	1-1 0-0 1-4 0-0 2-5 0-1 1-3 0-0 0-0 5-14 -26 50.0 -6 33.3 -14 28.6	2-4 6-15 7-11 1-4 0-0 0-1 1-1 0-0 17-36 % Gan % Gan	2 3 0 1 0 0 2 0 1 1	7 6 5 1 2 7 3 2 41 22-50 5-14	9 9 5 4 5 1 4 7 4 3 51 9 44 35	3 3 1 4 3 0 0 1 2 17 .0% .7%	7 20 10 5 12 4 3 5 0	2 0 3 5 1 2 0 0 1	2 1 0 4 0 0 0 0 0 1	0 1 0 1 0 0 3 0	0 0 1 0 0 0 0 0 0 1	23 23 34 26 34 13 14 21 12

 
 1st
 2nd
 Total

 32
 21
 53

 34
 32
 66
 Score by periods Northern Ky. UCF

Last FG - NKU 2nd-02:21, UCF 2nd-02:45. Largest lead - NKU by 1 1st-17:05, UCF by 19 2nd-10:16. NKU led for 00:59. UCF led for 36:28. Game was tied for 02:33.

### Official Basketball Box Score -- Game Totals -- Final Statistics UCF vs Mizzou 12/02/18 2 PM at Mizzou Arena

## UCF 62 • 6-2

			Total	3-Ptr		Reb	ounds							
##	Player		FG-FGA	FG-FGA	FT-FTA	Off I	Def Tot	PF	TP	А	то	Blk	Stl	Min
01	Taylor, B.J.	*	2-10	1-7	7-7	0	2 2	4	12	4	3	0	0	32
02	Allen, Terrell	*	2-5	1-3	1-2	1	2 3	3	6	4	1	0	1	38
15	Dawkins, Aubrey	*	6-9	4-7	6-6	1	3 4	4	22	0	3	0	2	39
24	Fall,Tacko	*	3-3	0-0	0-3	2	2 4	2	6	0	3	6	0	37
35	Smith,Collin	*	4-7	0-1	3-3	1	3 4	3	11	0	1	0	1	28
04	DeJesus,Ceasar		0-0	0-0	1-2	0	3 3	0	1	0	0	0	0	6
10	Griffin, Dayon		1-3	0-2	0-0	0	2 2	1	2	1	1	0	1	19
20	Bertz, Frank		0-0	0-0	0-0	0	0 0	0	0	0	0	0	0	2
21	Brown,Chad		1-3	0-0	0-0	2	68	1	2	0	1	2	0	24
	Team					0	2 2				2			
	Totals		19-40	6-20	18-23	7	25 32	18	62	9	15	8	5	225
3FG	% 1st Half: 0-5	0.0% 2n		-20 55.0 -10 50.0 -3 100	% OT:	1-5 1-5 2-2	20.0	%	Game: Game: Game:	6-2	20	47.5% 30.0% 78.3%	6 R	Deadball ebounds 3

#### Mizzou 64 • 4-3

			Total	3-Ptr		Reb	oun	ds							
##	Player		FG-FGA	FG-FGA	FT-FTA	Off I	Def	Tot	PF	TP	Α	то	Blk	Stl	Min
04	PICKETT, Javon	*	6-15	1-5	0-1	3	1	4	2	13	3	2	0	2	39
13	SMITH, Mark	*	2-8	2-7	2-4	2	1	3	3	8	1	3	0	0	40-
15	GEIST, Jordan	*	6-12	5-8	1-2	2	3	5	2	18	1	0	0	3	40-
23	TILMON, Jeremiah	*	4-6	0-0	2-2	0	1	1	2	10	1	1	0	0	29
24	PURYEAR, Kevin	*	0-6	0-2	0-0	1	3	4	1	0	1	0	0	0	26
00	WATSON, Torrence		0-0	0-0	0-0	1	0	1	1	0	0	1	0	0	2
01	PINSON, Xavier		2-3	2-3	0-0	2	2	4	3	6	0	0	0	0	6
03	SUGGS, Ronnie		0-4	0-2	0-0	0	0	0	1	0	0	0	0	0	8
05	SMITH, Mitchell		3-8	2-2	1-2	4	3	7	5	9	0	1	0	1	23
14	NIKKO, Reed		0-1	0-0	0-0	0	1	1	1	0	0	2	0	0	12
	Team					2	1	3							
	Totals		23-63	12-29	6-11	17	16	33	21	64	7	10	0	6	225
3FG	6 % 1st Half: 7-30 23.3% 6 % 1st Half: 4-13 30.8% 7 % 1st Half: 3-6 50.0%	2nd		-26 53.8 -12 58.3 -2 50.0	% OT:	2-7 1-4 2-3	2	8.6% 5.0% 6.7%	6	Game: Game: Game:		29	36.5% 41.4% 54.5%	6 R	Deadball ebounds 3
	dela Deve Change Det Adams			-2 50.0	01.	2-3	U	0.77	0	Jame.	0-1		J4.J7	0	-

Officials: Doug Shows, Pat Adams, Lee Cassell Technical fouls: UCF-None. Mizzou-None. Attendance:

Score by periods	1st	2nd	ОТ	Total
UCF	27	30	5	62
Mizzou	21	36	7	64

Points UCF MIZ	In Paint 18 20	Off T/O 9 22	2nd Chance 7 16	Fast Break 4 0	Bench 5 15
			- 8 times ged - 10 f		

 Off
 2nd
 Fast

 T/O
 Chance
 Break
 Bench

 3
 5
 1
 5

 3
 14
 8
 12

Score tied - 3 times. Lead changed - 4 times.

In Paint 18 30

Points NKU UCF

#### **Official Basketball Box Score -- Game Totals -- Final Statistics** Alabama vs UCF 11/29/18 7:00 pm at Orlando, Fla. (CFE Arena)

#### Alabama 64 • 5-2

AI.	abailia 04 • 5-2														
			Total	3-Ptr		Rel	ooun	ds							
##	Player		FG-FGA	FG-FGA	FT-FTA	Off	Def	Tot	PF	TP	Α	то	Blk	Stl	Min
00	Donta Hall	f	5-10	0-0	1-2	6	3	9	4	11	0	3	2	0	27
30	Galin Smith	f	0-1	0-0	1-2	0	1	1	3	1	0	1	1	0	10
02	Kira Lewis Jr.	g	6-11	2-5	0-0	0	2	2	4	14	2	2	0	0	32
10	Herbert Jones	g	3-9	0-1	1-2	2	4	6	3	7	1	3	0	0	28
23	John Petty	g	2-10	1-7	0-0	4	4	8	1	5	1	3	0	1	31
03	Alex Reese		5-14	2-7	2-2	2	1	3	2	14	2	1	0	0	28
04	Daniel Giddens		0-3	0-0	1-2	1	0	1	1	1	1	0	0	0	4
05	Avery Johnson Jr.		1-1	0-0	0-0	0	0	0	0	2	1	0	0	0	8
12	Dazon Ingram		1-1	0-0	3-4	0	6	6	5	5	4	1	1	2	18
34	Tevin Mack		2-6	0-4	0-0	1	2	3	1	4	2	0	1	0	14
	Team					3	4	7							
	Totals		25-66	5-24	9-14	19	27	46	24	64	14	14	5	3	200
3F0	6 % 1st Half: 9-29 31.0% 6 % 1st Half: 1-8 12.5% 7 % 1st Half: 6-10 60.0%	2nd		-37 43.2 -16 25.0 -4 75.0	% Gan		25-66 5-24 9-14	20	.9% .8% .3%						eadba ebound 2

UCF 70 • 6-1

			Total	3-Ptr		Reb	oun	ds							
##	Player		FG-FGA	FG-FGA	FT-FTA	Off	Def	Tot	PF	TP	Α	то	Blk	Stl	Min
35	Smith,Collin	f	0-2	0-1	1-2	0	6	6	2	1	1	1	0	0	19
24	Fall,Tacko	0	5-8	0-0	0-3	2	0	2	4	10	0	2	4	0	19
01	Taylor, B.J.	ç	6-11	3-5	9-11	0	0	0	2	24	2	3	0	1	37
02	Allen, Terrell	ç	2-4	0-0	1-2	0	4	4	4	5	4	2	0	0	34
15	Dawkins, Aubrey	ç	3-10	0-4	10-10	0	2	2	1	16	3	1	1	2	36
04	DeJesus,Ceasar		0-0	0-0	0-0	0	0	0	0	0	0	0	0	0	8
10	Griffin,Dayon		1-4	1-3	0-0	0	1	1	0	3	2	0	0	0	15
20	Bertz, Frank		1-2	1-2	0-0	0	1	1	0	3	0	0	0	0	5
21	Brown,Chad		3-4	0-0	2-8	1	7	8	1	8	0	0	1	2	27
	Team					1	4	5							
	Totals		21-45	5-15	23-36	4	25	29	14	70	12	9	6	5	200
3FC F1	6 % 1st Half: 2-7 2 F % 1st Half: 11-15 7	8.6% 2r 3.3% 2r	id half: 12	-8 37.5 -21 57.1	% Gan	ne: 2 ne: ! ne: 2	5-15	33	.7% .3% .9%						Deadball ebounds 6
Offic	cials: Garrick Shanno,R	on Groove	r,Michael S	Stephens											

Officials: Garrick Shanno, Ron Groover, Mich Technical fouls: Alabama-None. UCF-None. Attendance: 4449

ore by periods	1st	2nd	Total
ibama	25	39	64
F	29	41	70
FG - ALA 2nd-00:14, U est lead - ALA by 2 2nd			st-10:32.

Largest lead - ALA by 2 2nd-16:57, UCF by 12 1st-10:32. ALA led for 00:29. UCF led for 37:29. Game was tied for 02:02.

Last FG - UCF OT-03:32, MIZ OT-01:35. Largest lead - UCF by 8 1st-00:18, MIZ by 8 1st-12:01. UCF led for 18:32. MIZ led for 18:01. Game was tied for 08:20.