

MEN'S BASKETBALL



GAME 11 | THURSDAY, DECEMBER 21, 2023 | 7 P.M.

Johnny Daukins

HEAD COACH / DUKE, 1986

N-N

138-90

AT UCF, 8TH SEASON

NET RANKING

294-205

OVERALL, 16TH SEASON

N-N

Robert McCullum

63-117

147-238

HEAD COACH / BIRMINGHAM SO., 1976 AT FAMU, 7TH SEASON OVERALL, 14TH SEASON

FLORIDA A&M RATTLERS Orlando. Fla. Addition Financial Árena (10,000)

ESPN BPI - **358** KenPom - **332**

UCF KNIGHTS

ESPN BPI - 51

SCHEDULE & RESULTS

Overall Record: 7-3

Big 12 Conference: 0-0 | Non-Conference: 7-3 Home: 5-2 | Away: 0-1 | Neutral: 2-0

Nov. 6	FIU	ESPN+	W, 85-62
Nov. 10	at #13/13 Miami	ACCNX	Ĺ, 88-72
Nov. 16	Cal St. Fullerton	ESPN+	W, 72-44
Nov. 19	vs. South Dakota State^	PassThaBall Live	W, 83-80
Nov. 20	vs. Charlotte^	PassThaBall Live	W, 74-71 (OT)
Nov. 26	Stetson	ESPN+	L, 85-82
Dec. 2	Lipscomb	ESPN+	W, 72-57
Dec. 6	Jacksonville	ESPN+	W, 94-52
Dec. 10	Ole Miss	ESPN+	L, 70-68
Dec. 18	Maine	ESPN+	W, 74-51
Dec. 21	Florida A&M	ESPN+	7 p.m.
Dec. 29	Bethune-Cookman	ESPN+	7 p.m.
Jan. 6	at Kansas State *	ESPN2/ESPNU	6 p.m.
Jan. 10	#2/2 Kansas *	ESPN+	7 p.m.
Jan. 13	#17/15 BYU *	ESPN+	4 p.m.
Jan. 17	at #19/22 Texas *	Longhorn Network	8 p.m.
Jan. 20	at #3/3 Houston *	ESPN+	2 p.m.
Jan. 23	West Virginia *	ESPN+	7 p.m.
Jan. 27	at Cincinnati *	ESPN+	7 p.m.
Jan. 31	#10/10 Baylor *	ESPN+	7 p.m.
Feb. 3	#7/8 Oklahoma *	ESPN+	4 p.m.
Feb. 10	at Texas Tech *	ESPN+	4 p.m.
Feb. 13	at #17/15 BYU *	ESPN+	9 p.m.
Feb. 17	Cincinnati *	ESPN+	4 p.m.
Feb. 20	at West Virginia *	ESPN2/ESPNU	7 p.m.
Feb. 24	Texas Tech *	ESPN+	4 p.m.
Feb. 28	at Oklahoma State *	ESPN+	8 p.m.
Mar. 2	Iowa State *	ESPN+	4 p.m.
Mar. 6	#3/3 Houston *	ESPN+	7 p.m.
Mar. 9	at TCU *	ESPN+	5 p.m.
Mar. 12-16	2024 Phillips 66 Big 12 Mer	n's Basketball Champio	onship

- ^ Jacksonville Classic hosted in St. Augustine, Fla.
- * Big 12 Conference contest

Home games are in **bold**

Rankings listed are AP/Coaches polls

All times Eastern

SOCIAL KNIGHTS	
▼ Twitter/X	@UCF_MBB
O Instagram	@UCF.MBB
Facebook	/UCFMensBasketball
UCF Athletics (Twitter/	X) @UCFKniahts
Hashtags	#ChargeOn
Website	www.ucfknights.com

BROADCAST INFORMATION

Media	Channel	PxP	Analyst
ΓV	BIG 12 NOW ESPN+	Austin Lyon	Mike O'Donnell
Radio	FM 96.9 The Game	Eric Lopez	Taylor Young

SERIES AT A GLANCE				
Overall	UCF leads 8–6			
In Orlando	6-1			
Overall In Orlando Last Meeting	Jan. 5, 2013; UCF won 99-69			

UCFACTS - KNIGHT NOTES

BIG 12 BLOCK PARTY!

- As a team, UCF is approaching a top-10 national ranking in blocks per game, currently sitting 14th with 5.9 per game. According to KenPom, the Knights rank sixth in the nation in block percentage, which is the amount of blocked shots
- divided by the amount of two-point attempts an opponent takes.

 Ibrahima Diallo is currently averaging 2.50 blocks p/game which stands as the top mark in the Big 12 and ninth nationally. He has led the Big 12 in blocks since Nov. 17 after his five block performance against Cal St. Fullerton. He has led the Knights in shots blocked in eight games thus far and has five games with three or more blocks.
- Diallo is ranked as KenPom's No. 1 player in block percentage with a clip of 16.87%, nearly a whole percent higher than the next player on the list.
- Omar Payne has averaged 1.40 blocks per game, a mark that ranks eighth in the Big 12 with 14 total blocks.

- Darius Johnson has been on a roll as of late, scoring a career-high 25 points on 11/20/23 against Charlotte and then matching that point total four games later against Ole Miss on 12/10/23. Johnson has averaged 17.7 points per game over the last five games. In total, he has tallied double-digit points in eight of UCF's games so far.
- The junior guard is currently ranked 53rd in the nation in steals per game, averaging 2.1 steals a contest. He has at least
- In the Julion guard is Currently failiked 35rd if the lation in steads per garlie, 2.1 steads a Context. He has at least one stead in all but one context so far this year and has snatched three of more steads in three games.
 Johnson tallied his 200th career assist at Miami, passing the ball to Nils Machowski for a three-pointer. Johnson recorded 106 of his now 230 assists last season in 25 games played, a 4.24 assist per game mark in 2022-23.
 Johnson is 38 assists away from a tie of 10th place on UCF's career assists leaderboard, a spot currently held by Daiquan Walker (2012-16) who recorded 268. The all-time assists leader at UCF is Sinua Phillips (1990-94) who tallied 531.

JAYLIN'S HOT START

- Jaylin Sellers has been one of the nation's most prolific scorers to begin 2023-24, averaging 18.9 points per game which is
- * Jaylini series has been one of the hation's most points scotes to begin 2023-24, averaging loss points or the hation and third in the Big 12. He led the Big 12 in scoring from Nov. 27-Dec. 18.
 * Sellers scored 15 points or more in UCF's first eight games and has scored double-digit points in each game so far. The last UCF newcomer to score double digits in their first 10 games was Aubrey Dawkins, who helped lead the Knights to an NCAA Tournament appearance in 2018-19. Dawkins went on to score 10 or more points in 18 consecutive contests to begin his redshirt junior campaign and tallied 20 or more points on four occasions during the streak.
- Sellers had a career-high 34-point outing against Stetson on Nov. 26. It was the first 30-point outing of his career and the
- fourth 20+ point performance of the season, bringing his career tally to 10. He registered six 20-point outings in 62 career games with Ball State and has four in just 10 contests with the Black and Gold.

 The 34 points scored against Stetson were the most by a Knight since Brandon Mahan filled up the basket with 32 points against No. 15 Florida State on Dec. 19, 2020. Since then, only C.J. Kelly (Jan. 4, 2023 at ECU) and Ithiel Horton (Jan. 11, 2023 vs. Memphis) had reached the 30-point threshold, accomplishing exactly 30 one time each last season.
- Sellers' efforts against Charlotte and Stetson earned him a nod as the Big 12 Conference's Co-Newcomer of the Week. He averaged 26.5 points, pulling in 7.0 rebounds and shooting 59.4% from the field and 46.2% from the three-point arc. • Sellers scored 23 points in his Knights debut in the season opener. He followed that up with a 22-point, 11-rebound doubledouble at Miami. His first two games as a Knight were eerily similar to that of UCF's 2023 NBA Draft first-round pick Taylor Hendricks, who scored 23 points in the 2022-23 opener and had a 16-point, 12-rebound double-double in his second game.

GP-GS

6-4

GP-GS

10_10

Pts. Reb. Ast. FG%

2.7 1.7

Pts.

1Q Q 17 12 160 2/1 700

LAST GAME'S STARTING FIVE

12 DeMarr	Langford Jr.
SRG Pulled in a season-	high five rebounds vs. Maine
24 Jaylin S	iellers
JRG Led the Big 12 in sc	oring from Nov. 27-Dec. 18
2 Shemar	
STH-G Posted nine points	, nine rebounds and five assists vs
31 Thierno	Sylla Sylla

FD.-F Posted first career double-double vs. Jacksonville: 20 pts., 1. 5 Omar Payne TH-F Swatted a season-high three blocks vs. Maine

	10-10	10.9	4.7	1.2	.400	.241	./09
	GP-GS	Pts.	Reb.	Ast.	FG%	3P%	FT%
Maine	10-9	7.3	3.9	2.5	.406	.154	.577
	GP-GS	Pts.	Reb.	Ast.	FG%	3P%	FT%
11 reb.	10-7	6.0	5.3	0.7	.367	.300	.583
	GP-GS	Pts.	Reb.	Ast.	FG%	3P%	FT%
	10-10	5.2	4.3	0.6	.720	1.000	.778

Reb. Ast.

0.7 .389

> FG% 3P% FT%

FT%

.333





14

SEDIES INFORMATION

UCF. NOT CENTRAL FLORIDA

A warm Sunshine State hello to all our new conference-mates in the Big 12 and to others we may not have crossed paths with before. The 2023-24 season is our first in our new conference, and we'd like to make sure we are referred to correctly on all accounts.

Please refer to the University of Central Florida as UCF, not Central Florida, on all references. Also, it is not "Golden Knights," instead, we are simply known as the "Knights."

TEAM COMPARISON Stat Category SWAC Big 12 Nat'l Value Value Nat'l 123 77.6 Points per Game 66.4 319 65 66.0 Scoring Defense 84.0 347 10 57 +11.6 Scoring Margin -17.6 347 305 233 43.8 Field Goal % 41.3 Opponent Field Goal % 47.1 322 31 39.0 215 33.3 189 32.8 3-Point % 329 172 7.5 3-Point Makes per Game 5.2 135 31.7 Opponent 3-Point % 40.4 346 12 276 67.4 Free Throw % 73.4 88 57 +6.7 Rebound Margin -4.7 319 270 12.2 194 14 Assists per Game 13.4 9 186 12.5 Turnovers per Game 15.0 325 35 15.80 Turnovers Forced per Game 12.00 227 Assist-to-Turnover Ratio 14 256 0.90 291 0.98 214 37 91 Steals per Game 6.6

1	14	5.9	Blocks per Game	2.8	269	
bold & itali	old & italic indicates top 50 national ranking - updated to include all games through Mon., Dec. 18					

RECO	RD BY	STARTI	NG LIN	EUP	
GUARD	GUARD	GUARD/FWD	FORWARD	FORWARD	RECORD/PPG
Johnson	Sellers	Allen	Langford Jr.	Payne	2-1 / 76.3
Johnson	Sellers	Allen	Sylla	Payne	3-2 / 80.2
Johnson	Sellers	Avery	Sylla	Payne	1-0 / 72.0
Langford Jr.	Sellers	Allen	Sylla	Payne	1-0 / 74.0
PPG represents points scored by UCF in games with starting lineup, not the starters' combined stats					

CONSECUTIVE STARTS				
Player	Active UCF Streak	Longest UCF Streak	Longest Career Streak	
Omar Payne	10	10	10*	
Jaylin Sellers	10	10	40*	
Thierno Sylla	7	7	7*	
Shemarri Allen	3	6	25	
Darius Johnson	0	24	24	
C.J. Walker	0	13	13	
DeMarr Langford Jr.	0	3	25	
Marchelus Avery	0	1	5	
Ibrahima Diallo	0	0	39	
Antwann Jones *indicates active longest career streak	0	0	2	

SERIES INFORMALI	ON
Total Meetings	14
Series	UCF leads 8-6
in Orlando / Tallahassee / Neutral	6-1 / 2-5 / N/A
Last Meeting	Jan. 5, 2013; UCF wins 99-69 in Orlando
Last UCF Win	Jan. 5, 2013; 99-69
Last Home Win	Jan. 5, 2013; 99-69
Last Road Win	Dec. 16, 1992; 68-66
Last Neutral Win	N/A
Last Loss	Dec. 7, 2002; 55-54 in Tallahassee
Last Home Loss	Jan. 20, 1986; 105-91
Last Road Loss	Dec. 7, 2002; 55-54
Last Neutral Loss	N/A
Largest Margin of Victory	30; Jan. 5, 2013; 99-69
Largest Margin of Defeat	17; Jan. 11, 1990; 99-82
Streak	UCF, W1

	Previous Meet	ings	
Date	H/A/N	W/L	Result
Jan. 5, 2013	Н	W	99-69
Dec. 7, 2002	A	L	55-54
Dec. 8, 2001	Н	W	101-76
Jan. 13, 1993	Н	W	62-52
Dec. 16, 1992	A	W	68-66
Feb. 15, 1990	Н	W	55-49
Jan. 11, 1990	A	L	99-82
Jan. 20, 1986	Н	L	105-91
Jan. 7, 1986	A	L	84-75
Jan. 17, 1985	Н	W	70-63

UCFACTS - KNIGHT NOTES (CONT.)

WELCOME BACK, COACH BROWN

• Florida A&M assistant coach Craig Brown returns to Orlando after serving as a UCF assistant coach from 2000-2010 and as the director of operations from 2012-15.

 As an assistant coach, Brown helped lead the Knights to some of their best years in program history, winning two conference championship titles, one regular season crown and two NCAA Tournament appearances in 2004 and 2005. The Knights were members of the Atlantic Sun Conference at the time.

• Brown helped lead UCF to four 20+ win seasons during his tenure as an assistant and helped coach 10 student-athletes who garnered all-conference recognition.

• Brown served as a mentor for Jermaine Taylor, who went on to be UCF's first NBA draft pick of the modern era after earning the Conference USA Player of the Year award in 2008-09.

• Sophomore forward Thierno Sylla had a breakout game against Jacksonville on 12/6, scoring 20 points and hauling in 11 rebounds and added two blocked shots and an assist. The points, rebounds, field goals made (seven) and attempted (11), as well as free throws made (four) and attempted (five) were all career highs.

• UCF is currently averaging 15.80 forced turnovers per game, a mark that is ranked 35th in the nation and fourth in the Big 12. The Knights also rank in the top 50 in steals and blocks per game, sitting 14th in blocks per game with a 5.9 average and 37th in steals per game with a mark of 9.1.

• The Knights defense impressed on opening night, generating 24 turnovers and 16 steals. The turnovers were the most since forcing 24 turnovers at Memphis on Feb. 16, 2023. The 16 steals marked the first time the Knights recorded 16 steals since facing Cincinnation Feb. 19, 2020. UCF added 18 forced turnovers and 11 steals at then-No. 13 Miami on Nov. 10, 2023.

UCF has forced double-digit turnovers in nine games thus far and have forced 15 or more in seven games.

ANTWANN'S DEBUT

• Fifth year transfer guard Antwann Jones made his UCF debut in the team's contest against Ole Miss on 12/10/23, playing in nearly 16 minutes, scoring three points while tallying four rebounds and three assists. The three assists were tied for the team lead on the evening.

• Jones was previously with Louisiana (2021-22), Creighton (2020-21) and Memphis (2018-19).

BEATING FLORIDA FOES

269

2.8

• UCF has found success against in-state opponents under head coach Johnny Dawkins, going 24-10 against teams from Florida since his arrival. The Knights finished 3-3 against Florida foes last season with wins over Florida. Florida State and

Stetson. UCF is 2-2 against Sunshine State opponents this year, beating FIU and Jacksonville.

• The Knights opened the season with back-to-back in-state opponents, hosting FIU and winning 85-62 and traveling to No.

13 Miami with an 88-72 final in favor of the Hurricanes. In total, UCF will face six teams from the state of Florida this season.

• The Black and Gold have already beat Florida, Florida State, Miami, Stetson, South Florida, Jacksonville and Bethune-Cookman under Johnny Dawkins' remarkable run through the state. FIU was added to that list this season.

DEFENDING DECEMBER

• UCF is 36-12 in the month of December under Johnny Dawkins, never losing more than two games in any December while he has been at the helm. Two of Dawkins' five victories over top-25 teams at UCF have come in the month of December.

• The Black and Gold are 27-4 at home in December during Dawkins' tenure.

• The Knights have averaged 71.8 points per game in December under Dawkins while holding foes to just 61.6 points per game, a double-digit margin of 10.2 points per contest.

BUCKETS IN BUNCHES

• UCF's streak of eight consecutive games of scoring 72 or more points in each contest to start a season was snapped after scoring 68 against Ole Miss. The Knights averaged 79.2 points per game over the streak to start the 2023-24 campaign, which averaged 7.7 points per contest better than the 71.5 posted last season.

• The last time a UCF team began the first eight games of a season with 72 or more points scored in each game was during the 1979-80 season, a year in which the Knights went 24-4 and made a run to the Division II NCAA Tournament Sweet 16. That team pieced together 17 straight 72+ point outings to begin the year and averaged 101.2 points per game on the run.

• The 72+ point streak was the longest under Dawkins, besting a previous run of five in a row in the 2019-20 season.

PROTECTING HOME COURT

• UCF has made a habit of protecting Addition Financial Arena under head coach Johnny Dawkins, going 87-29 at home. Dawkins has won seven of eight season-opening contests, stringing together six consecutive to begin his Knights career. UCF is now 7-1 in home openers under Dawkins after the FIU win this year. The Knights are 12-2 in home-openers played inside Addition Financial Arena and 25-12 in home-openers in the DI era. The 23-point victory over FIU was the secondhighest margin of victory on opening night, just one point shy of the Knights' 80-56 win over Nicholls in 2016. UCF boasts 42, 28, and 23 point wins at home this year, beating Jacksonville, Cal St. Fullerton and Maine.

STAYING IN THE SUNSHINE STATE

• For the first time in program history, the Knights won't leave the state of Florida during their non-conference schedule.
• UCF left home just twice in the 2023-24 non-conference slate, visiting No. 13 Miami on Nov. 10 and taking part in the

Jacksonville Classic in St. Augustine, Florida, where it faced South Dakota State and Charlotte. • The Knights have a total of nine home contests in the non-conference schedule, hosting five teams from in-state.

JACKSONVILLE CLASSIC CHAMPS!

• UCF earned a pair of hard-fought victories at the Jacksonville Classic hosted in St. Augustine, Fla., fending off a late South Dakota State rally to win 83-80 and then overcoming a deficit of eight in the second half and erasing a six-point deficit with just 1:14 remaining in overtime to power to a 74-71 victory over Charlotte. Darius Johnson was named tournament MVP.

• The trip was the Knights' last road trip in non-conference play, as they won't hit the road until their Big 12 Conference opener at Kansas State on Jan. 6.

• The Knights have earned three non-conference tournament titles under head coach Johnny Dawkins. Last season, UCF won the Baha Mar Hoops Bahamas Championship with a 60-56 overtime victory over Oklahoma State and a 57-50 win over Santa Clara. The Knights were winners of the Myrtle Beach Invitational during the 2018-19 campaign, beating Cal St. Fullerton, Saint Joseph's and Western Kentucky.

• The Jacksonville Classic was hosted by Flagler, whose court is dubbed Clark Family Court after former UCF great Bo Clark who played with the Knights from 1975-80. He came to talk with the team prior to the tournament's start and attended both games. Clark still leads the Black and Gold in all-time points, scoring average, field goals made and attempted and free throws made and is eighth in assists and 10th in steals. His number, 23, is retired high above Addition Financial Arena. UCF was a part of NCAA Division II during Clark's playing days.

2



QUICK FACTS UCF INFORMATION Location Orlando, Fla. Founded 1963 68,442 Enrollment Nickname Knights Colors Black and Gold Big 12 Conference Conference University President Alexander Cartwright Director of Athletics Terry Mohajir (407) 823-2261 Athletics Phone (407) 823-1000 Ticket Office Phone

ADDITION FINANCIAL ARENA

Capacity	10,000
Year Opened	Fall 2007
Press Row Phone	(954) 531-4322

BASKETBALL HISTORY

First Year of Basketball	1969-70 (55th season)
First Year in Division I	1984-85 (40th season)
First Year in Big 12	2023-24 (1st season)
All-Time Record	834-678/887-678*
NCAA Tournaments/Last	Five/2019

^{* 2008-09 (17-14), 2009-10 (15-17), 2010-11 (21-12)} victories vacated due to NCAA sanctions

2023-24 TEAM INFORMATION

2023 24 ILAN INI OKNATION	
2022-23 Record	19-15
Conference Record/Finish	8-10/7th
Home Record	11-6
Road Record	5-7
Neutral Record	3-2
Conference Tournament	Quarterfinals
Postseason	NIT Second Round
Starters Returning/Lost	1/4
Total Returning/Lost	7/9
Newcomers	10

STRATEGIC COMMUNICATIONS

Primary Contact	Ken Landis
Cell Phone	(954) 531-4322
Email	klandis@athletics.ucf.edu
Secondary Contact	Ryan Ladika
Email	rjladika@athletics.ucf.edu
Mailing Address	Roth Athletics Center
	4192 North Orion Blvd.
	Orlando, FL 32816
Website	www.UCFKnights.com
Twitter	@UCF_MBB
Instagram	UCF.MBB
Facebook	/UCFMensBasketball

CONFERENCE AFFILIATION HISTORY



UCFACTS - KNIGHT NOTES (CONT.)

AVERY'S TRANSFER WAIVER APPROVED

- Marchelus Avery, who arrived at UCF over the offseason from New Mexico State, had his NCAA transfer waiver approved on Nov. 15, making him eligible to play in the team's Nov. 16 contest against Cal St. Fullerton.
- After sitting out for the team's first two games. Avery made an instant impact, scoring nine points and collecting four rebounds and an assist in 14 minutes on the floor. He followed up his debut with 22 points and a career-high four threepoint makes against South Dakota St. on Nov. 19.

RANKED MATCHUPS ON TAP

- As of the Week 7 AP and Coaches Polls, UCF is set to face six more ranked opponents across eight total contests during the 2023-24 season. The Knights already faced Miami, who was ranked No. 13 in both polls back on Nov. 10 and also faced Ole
- Miss, who have crept into the top 25 of both polls following the two teams meeting.

 The ranked foes remaining, according to the AP poll, are: No. 2 Kansas, No. 3 Houston (twice), No. 7 Oklahoma, No. 10 Baylor, No. 17 BYU (twice) and No. 19 Texas. Additionally, lowa State and TCU are receiving votes in both polls, adding an additional two high-level matchups to UCF's schedule. Ole Miss was receiving votes when the Black and Gold met them.

 As it stands now, the Knights will have a total of nine matchups against foes in the top 25 this season. That would tie the
- program record for most contests against ranked teams in a single season, matching the 2013-14 campaign. Other years with a high number of ranked foes include seven in 2017-18 and five in the 2018-19 season.
- The Big 12 Conference leads the country with six teams ranked in the latest AP Poll and four teams in the top 10.
- Twenty percent of the AP Poll's Preseason Top 25 was on the Knights' schedule heading into 2023-24 as five opponents were featured in the preseason rankings while an additional two were receiving votes. UCF's opposition began the year in the AP poll as follows: No. 1 Kansas, No. 7 Houston, No. 13 Miami, No. 18 Texas and No. 20 Baylor. TCU and Kansas State began the year receiving votes. Additionally, I houston, No. 13 Miami, No. 18 Texas and No. 20 Baylor. TCU and Kansas State began the year receiving votes. Additionally, I houston, No. 13 Miami, No. 18 Texas and No. 20 Baylor. TCU and Kansas State began the year receiving votes. Additionally, I have been supported by the first pollocity of the state of the sta
- UCF is in search of its first ranked win since Jan. 19, 2020 when the Knights visited No. 15 Florida State and came away with a 86-74 victory. The Black and Gold have been edged in seven straight meetings with ranked foes.

NEW KIDS ON THE BLOCK MAKE AN IMMEDIATE IMPACT OPENING NIGHT

- Ten of the 13 Knights who saw minutes against FIU were making their debuts for UCF. The newcomers combined for 61 points, 12 assists, and 31 rebounds. Of the 10 who made their Knight debuts, eight were not on the roster last season while the other two redshirted with the Black and Gold last season.
- UCF was one of just 16 teams in NCAA Division I with a completely different starting five in the 2023-24 season opener when compared to the 2022-23 starting five. Darius Johnson was the lone returner from the previous year to be in the starting lineup in 2023-24, but he missed the 2022-23 opener with an injury.

- UCF has 10 newcomers on this year's roster. Of the newcomers, four are fifth-year players, two are seniors, one is a junior and three are freshmen. UCF's newcomers for the 2023-24 season that played collegiately during 2022-23 combined for 56.5 points per game last year
- According to KenPom, UCF is bottom 35 in continuity ranking, ranked No. 334. However, UCF is in the top 45% of teams in KenPom's experience category, sitting at No. 156.
- esheriente Category, Sitting at No. 150.

 Shemarri Allen, a transfer from UMKC, was named to the All-Summit League Second Team and All-Defensive Team last season, all while scoring 17 points per game. Jaylin Sellers was named All-MAC Third Team at Ball State last year, scoring 13.5 points per game and shooting 45% from three-point land.

 Freshmen Mintautas Mockus and Nils Machowski come to UCF after playing basketball in Lithuania and Germany,
- respectively, while rookie Comeh Emuobor was a consensus top 200 recruit entering the college scene.
- Other transfers rostered are Omar Payne (transferred in from Jacksonville), Ibrahima Diallo (San Jose State), DeMarr Langford Jr. (Boston College), Marchelus Avery (New Mexico State) and Antwann Jones, who was inactive last season but was on Louisiana's roster in 2021-22.

TALL GUYS

- UCF ranks as the 80th tallest team in the country when counting players that have played in a game, according to KenPom.com and is ranked 33rd in effective height and 21st at the center position. "Effective height" according to KenPom is the average of the center and power forward position.
- All of UCF's forwards are 6'7" or taller and three of them are 6'10" or higher (Ibrahima Diallo, 7'0": Thierno Sylla. 6'11": Omar Pavne, 6'10").

KNIGHTS WORLDWIDE

- UCF is one of 13 teams in NCAA Division I that has six or more countries represented on the 2023-24 roster.
 Outside of the 12 players on the roster from the U.S., the UCF have a player from Lithuania, Senegal, Thailand, Germany and Guinea. Overall, four continents are represented on this year's squad (North America, 12; Africa, 2; Europe, 2; Asia, 1)
- Arizona, Hawaii and Portland lead the nation with the most diverse rosters, having eight countries represented. UCLA and Sacramento State have seven while UCF, Oregon State, Georgia Tech, Stetson, Albilene Christian, Utah, Southern Miss and Campbell each have six.
- Of the eight teams with six or more countries represented, the country most represented on a single team outside the United States was Australia, which had four players represented on Sacramento State.

COACH DAWKINS - ONE OF ONE

- UCF's Johnny Dawkins is the only Big 12 Conference head coach to play in the NBA and be a first round draft pick. BYU's
- Acres John My Dawkins as the only other Big 12 head coach to play in the league.
 Dawkins was honored as the Naismith College Player of the Year in 1986 and is the only current head coach in NCAA Division I who has won the award. There are two former winners of the honor that served as head coaches as Patrick Ewing (1988 winner) was the Georgetown head coach from 2017-2023 while Danny Manning (1988 winner) was the head coach at Twist from 2018-20 and in the plant of the National Coache and Coache at Coache and Coache and Coache are two former winners of the honor that served as head coaches as Patrick Ewing (1988 winner) was the Georgetown head coach from 2017-2023 while Danny Manning (1988 winner) was the head coach at Coache and Coac Tulsa from 2012-14 and Wake Forest from 2014-20 and is now an associate head coach at Louisville.
- Dawkins is one of 13 coaches in the Power 5 and Big East who played in the NBA and is one of just five coaches who averaged double-digit points while in The Association. Dawkins averaged 11.1 points per game in nine seasons.

DOMINANT DEFENSE

- UCF teams under Dawkins have traditionally been outstanding defensively, finishing ranked in the top 50 nationally in scoring defense in four of his seven seasons, including two top 10 finishes.
- Last season, UCF was ranked top 50 in multiple defensive categories, ranking 29th in opponent three-point percentage (30.7%), 38th in turnovers forced per game (14.82) and 47th in scoring defense (65.5).
- The Knights held opponents to 60 points or less in five straight contests at one point during the 2022-23 season. It was a historic streak, marking the first time in Dawkins' 15-year coaching career that any of his teams had accomplished the feat. Prior to the Black and Gold's historic streak, the last time UCF had accomplished the feat of holding teams to less than 60 points in five straight games was during 2003-04, which was part of a 14-game winning streak that helped fuel an NCAA Tournament run.



BIG 12 CONFERENCE



Standings	Big	1 2	0ve	erall				
School	W-L	Pct.	W-L	Pct.	Н	Α	N	Streak
Houston	0-0	.000	11-0	1.000	6-0	1-0	4-0	W11
Oklahoma	0-0	.000	10-0	1.000	7-0	0-0	3-0	W10
BYU	0-0	.000	10-1	.909	7-0	0-1	3-0	W2
Kansas	0-0	.000	10-1	.909	6-0	1-0	3-1	W6
Baylor	0-0	.000	9-1	.900	6-0	0-0	3-1	L1
TCU	0-0	.000	8-1	.889	6-0	1-0	1-1	W1
Iowa State	0-0	.000	9-2	.818	7-0	1-0	1-2	W4
Cincinnati	0-0	.000	8-2	.800	7-0	1-1	0-1	L1
Texas	0-0	.000	8-2	.800	6-0	0-1	2-1	W2
Texas Tech	0-0	.000	8-2	.800	5-0	0-1	3-1	W3
Kansas State	0-0	.000	8-3	.727	6-1	1-0	1-2	L1
UCF	0-0	.000	7-3	.700	5-2	0-1	2-0	W1
Oklahoma State	0-0	.000	5-5	.500	4-2	0-1	1-2	W2
West Virginia	0-0	.000	4-6	.400	4-3	0-0	0-3	L1
Standings updated w	ith comp	leted game	s through	Mon., Dec.	18			

Preseason Coaches Poll

1.	Kansas (12)	168
2.	Houston (2)	
3.	Texas	143
4.	Baylor	137
5.	TCÚ	
6.	Kansas State	
7.	Iowa State	
8.	Texas Tech	
9.	West Virginia	
10.	Oklahoma State	
11.	Cincinnati	
12.	Oklahoma	
13	BYU	79
14.	UCF	14

Preseason Player of the Year Hunter Dickinson, C, Sr., Kansas

Preseason Newcomer of the Year Hunter Dickinson, C, Sr., Kansas

Preseason Freshman of the Year Ja'Kobe Walter, F, Baylor

Preseason All-Big 12 Team L.J. Cryer, G, Sr., Houston Hunter Dickinson, C, Sr., Kansas Dejuan Harris Jr., G, Kansas Emanuel Miller, F, Sr., TCU Max Abmams, G, Gr., Texas

Honorable Mention

Jalen Bridges, Baylor Ray J Dennis, Baylor Ja'Kobe Walter, Baylor Jamal Shead, Houston Kevin McCullar Jr., Kansas Arthur Kaluma, Kansas State Tylor Perry, Kansas State Dylan Disu, Texas Tyrese Hunter, Texas Dillon Mitchell, Texas Jesse Edwards, West Virginia listed alphabetically by school

Weekly Honors Player of the Week

Week 2 Week 3	Hunter Dickinson, Kansas, C, Sr. Kevin McCullar Jr., KU. G. Gr.
Week 4 Week 5 Week 6	Emanuel Miller, TCU, F, Sr. Arthur Kaluma, Kansas State, F, Ji Micah Peavy, TCU, G, Sr.
Week 7	riidai reavy, ico, d, si.
Week 8 Week 9	
Week 10 Week 11	

Ja'Kobe Walter, Baylor, G. Fr.

Newcomer of the Week Hunter Dickinson, Kansas, C, Sr. Hunter Dickinson, Kansas, C, Sr. Jaylin Sellers, UCF, G, Jr. RayJ Dennis, Baylor, G, Sr. Chance McMillian, Texas Tech, G, Sr. Keshon Gilbert, Iowa State, G, Jr. Max Abmas, Texas, G. Gr.

UCFACTS - KNIGHT NOTES (CONT.)

A SUMMER TO REMEMBER

• There were many memorable moments for UCF over the summer. The program had its first lottery pick at the NBA Draft, officially moved to the Big 12 Conference, took a 10-day trip to Italy and saw head coach Johnny Dawkins enshrined in the National Collegiate Basketball Hall of Fame.

• June 22 - Taylor Hendricks became UCF's first lottery pick and first rounder, going ninth overall to the Utah Jazz in the 2023 NBA Draft. He became the Knights' fifth former student-athlete to play in the NBA when he participated in Utah's season opener against Sacramento, Hendricks was also UCF's first one-and-done.

• July 1 - UCF officially became a part of the Big 12 after spending 10 seasons in the American Athletic Conference. Before that, the Knights were a part of Conference USA (2005-13), Atlantic Sun (1993-05), Sun Belt (1991-92) and American South (1990-91) in their Division I era. UCF won all four of its conference titles in the Atlantic Sun. A full breakdown of UCF's conference affiliation can be found on page three.

• Aug. 6-16 - UCF took a tour of Italy, playing four games over the course of the 10-day trip and winning all four, giving a squad with 10 newcomers and 17 total student-athletes time to gel on and off the court.

• Aug. 30 - UCF head coach Johnny Dawkins is enshrined in the National Collegiate Basketball Hall of Fame for his days as a player at Duke. He was inducted alongside his legendary coach, Mike Krzyzewski. Dawkins played for the Blue Devils from 1982-83 through 1985-86, earning consensus All-America honors twice and was named the 1986 Naismith National Player of the Year and was named All-American as a freshman in 1983. Dawkins later went on to coach with "Coach K" for 10 seasons, winning a national championship in the process.

• The Knights schedule featured nine teams that made the 2022-23 NCAA Tournament with seven of the nine winning at least one tournament game. They are Miami (Final Four), Kansas State (Elite Eight), Texas (Elite Eight), Houston (Sweet 16), Kansas (Second Rd.), Baylor (Second Rd.), TCU (Second Rd.), West Virginia (First Rd.) and Iowa State (First Rd.).

• According to ESPN's Joe Lunardi's offseason 2024 NCAA Tournament Bracketology (published Oct. 10), 10 teams on UCF's

schedule are projected to make The Big Dance. They are Kansas (top overall seed), Houston (2-seed), Texas (3-seed), Baylor (5-seed), TCU (7-seed), Miami (8-seed), Iowa State (9-seed), West Virginia (9-seed), Kansas State (11-seed, last four bye), Texas Tech (11-seed, last team in) and South Dakota State (16-seed).

• Taylor Hendricks became UCF's first lottery pick and first round selection, getting drafted by the Utah Jazz with the ninth pick in the 2023 NBA Draft.

 Hendricks became the third Knight selected in the NBA Draft and second in the modern era, joining Jermaine Taylor (2009, Round 2, Pick 32) and Bennie Shaw (1976, Round 9, Pick 146). Hendricks became the fifth Knight to ever play in the NBA, joining Taylor (Houston, Sacramento), Tacko Fall (Boston, Cleveland), Mark Jones (Orlando) and Matt Williams (Miami).

• The Big 12 Conference has 57 players on NBA rosters as of the beginning of the 2023-24 season. UCF is one of 12 teams in the conference to have at least one player represented on an NBA roster. Hendricks is joined on the Jazz by four other alumni from Big 12 institutions; Keyonte George (Baylor), Talen Horton-Tucker (Iowa State), Ochai Agbaji (Kańsas) and Udoka Azubuike (Kansas).

• While at UCF, Hendricks shattered the American Athletic Conference record for most rookie of the week honors won, tallying nine with the previous record being six. He was unanimously named to the league's all-freshman team and received a nod to the all-conference second team.

• Hendricks led the team in scoring, averaging 15.1 points per game (515 total points) and also in rebounding, averaging 7.0 boards per contest (237 total rebounds, 80 offensive). He started all 34 of UCF's games, one of two Knights to do so on the 2022-23 roster and played 1,179 minutes, the second most in a single season in program history.

Hendricks was the only in the country to finish the season with 60+ three pointers, 55+ blocks and 35+ dunks.

• When all was said and done, Hendricks had shattered UCF rookie records. He finished with the most single-season points (515), scoring average (15.1), rebounds (237), offensive rebounds (80), rebound average (7.0) field goal makes and attempts (184-for-385), free throw makes and attempts (86-for-110) and minutes (1,179), all tops of UCF's freshman leaderboards. He was second in blocks (59), fourth in steals (31) and three-point field-goals (61). He also finished 10th on UCF's all-time three-point percentage list.

DAWKINS ERA AT UCF

• Johnny Dawkins picked up career win No. 100 in the Knights' win over N.C. A&T on Dec. 11, 2022, becoming just the third coach in UCF history to reach the milestone. Dawkins is 138-90 since starting with the Knights in 2016, a win percentage of .605, the second best of any UCF coach (Torchy Clark, .754 from 1969-83).

He has the third-most wins of any UCF coach, trailing only Clark's 274 and Kirk Speraw's 247 from 1993-2010.
Dawkins is the fastest coach to earn 100 wins in program history in the Division I era, needing only 162 games to do so.
Dawkins had his squad off to a 4-0 start to begin the 2021-22 season, tying 2017-18 for his best start to a season at UCF.
Dawkins led UCF to its first NIT Final Four (2017), first at-large berth to the NCAA Tournament (2019) and first NCAA Tournament win (2019)

 Prior to Dawkins' arrival at UCF, the program had won three games against ranked opponents from 1984-2016. Since Dawkins has taken over, the Knights have won five contests against ranked foes, bringing the program total to eight.

	NA	TIONA	LLY RA	ANKED KNIGH	ITS		
Jaylin Sellers				Darius Johnson			
Category	Value	NCAA Rk.	Big 12 Rk.	Category	Value	NCAA Rk.	Big 12 Rk.
Points per Game	18.9	49	3	Assists per Game	3.5	228	20
Points	189	99	4	Assists	35	280	19
Field Goals	65	118	7	Steals per Game	2.10	53	5
Field Goal Attempts	139	133	6	Steals	21	76	7
Field Goal Percentage	46.8	234	14	Free Throw Percentage	76.9	308	14
Free Throw Percentage	78.9	257	11	Minutes per Game	31:04	345	16
Free Throws	45	87	4				
Free Throw Attempts	57	104	5	Omar Payne			
Offensive Reb. per Game	2.10	278	18	Category	Value	NCAA Rk.	Big 12 Rk.
Steals per Game	1.60	203	14	Blocks	14	141	9
Minutes per Game	32:18	201	10	Blocks per Game	1.40	123	8
Ibrahima Diallo							
Category Blocks Blocks per Game Offensive Reb. per Game	Value 25 2.50 2.00	NCAA Rk. 15 9 310	Big 12 Rk. 1 1 20		h M D	- 10	
offensive new her dame	2.00	310	20	updated to include all games the	rougn Mon., De	C. 18	

4

Week 12 Week 13 Week 14 Week 15 Week 16 Week 17



POLLS & RANKINGS

	AP PC)LL	COACHES POLL				
We	ek 7 – Dec. 18			We	ek 7 – Dec. 18		
Rk. Team (1st Votes)		Record	Pts.	Rk.	Team (1st Votes)	Record	Pts.
1	Purdue (48)	10-1	1534	1	Purdue (20)	10-1	785
2	Kansas (6)	10-1	1457	2	Kansas (3)	10-1	750
3	Houston (8)	11-0	1394	3	Houston (9)	11-0	732
4	Arizona	8-1	1372	4	Arizona	8-1	707
5	UConn	10-1	1367	5	UConn	10-1	704
6	Marquette	9-2	1235	6	Marquette	9-2	628
7	Oklahoma	10-0	1062	7	Tennessee	8-3	541
8	Tennessee	8-3	983	8	Oklahoma	10-0	533
9	Kentucky	8-2	981	9	Kentucky	8-2	485
10	Baylor	9-1	896	10	Baylor	9-1	431
11	North Carolina	7-3	773	11	Illinois	8-2	422
12	Creighton	9-2	734	12	Florida Atlantic	9-2	403
13	Illinois	8-2	727	13	North Carolina	7-3	371
14	Florida Atlantic	9-2	716	14	Creighton	9-2	354
15	Gonzaga	8-3	642	15	BYU	10-1	332
16	Colorado State	10-1	588	16	Gonzaga	8-3	307
17	BYU	10-1	569	17	Colorado State	10-1	264
18	Clemson	9-1	501	18	Clemson	9-1	254
19	Texas	8-2	449	19	Duke	7-3	211
20	James Madison	10-0	442	20	Virginia	9-1	184
21	Duke	7-3	311	21	James Madison	10-0	165
22	Virginia	9-1	287	22	Texas	8-2	156
23	Memphis	8-2	274	23	Memphis	8-2	146
24	Wisconsin	8-3	269	24	Wisconsin	8-3	141
25	Ole Miss	10-0	180	25	Ole Miss	10-0	132

RECEIVING VOTES: *Miami 97*, Auburn 87, Colorado 84, Utah 37, *Iowa St. 24*, Ohio St. 12, Michigan St. 10, TCU 10, Texas A&M 9, San Diego St. 8, Northwestern 5, Providence 5, Alabama 3, Dayton 3, Nevada 3, New Mexico 2, Grand Canyon 2, Washington 2, Saint Joseph's 2, South Carolina 1, Mississippi St. 1. * UCF opponents listed in bold italics.

RECEIVING VOTES: Auburn 60; Miami (FL) **41;** Colorado 36; **TCU 26;** Michigan State 18; Ohio State 17; Grand Canyon 13; *Iowa State* 12; Utah 7; Texas A&M 7; South Carolina 5; New Mexico 4; Nebraska 4; Princeton 3; Nevada 3; San Diego State 2; Alabama 2; Indiana State 1; Dayton 1;

UCF WEEK-BY-WEEK COACHES ESPN BPI KENPOM RECORD 0-0 Week 2 Week 3 NR NR Week 5 Week 6 Week : 6-3 Week 8 Week 9 Week 10 Week 11 Week 12 Week 13 Week 14 Week 15 Week 1 Week 17 Week 18 Week 19 Final All rankings are updated on Monday of each respective week. First NET rankings debuted in Week 5.

UCFACTS - KNIGHT NOTES (CONT.)

• UCF had never won two games against ranked teams in a single season until the Knights did it in a span of five days, taking down No. 6 Houston and No. 19 Cincinnati late in 2018-19.

- The Knights have made the postseason in three of Johnny Dawkins' seven years at the helm of the UCF program. It's an unprecedented stretch, the first of its kind in Knights history.

 • UCF experienced immediate postseason success by making the NIT in the first year under Dawkins' new leadership,
- reaching the NIT Semifinal in Madison Square Garden in 2016-17.
- The Black and Gold returned to the NCAA Tournament for the first time since 2005 when they earned an at-large bid into the 2019 bracket as a No. 9 seed. Dawkins led the Knights to their first NCAA Tournament victory in program history, beating VCU 73-58 in the first round. The Black and Gold were narrowly defeated in the next round, falling to top-seeded Duke 77-76.

 • UCF returned to the postseason by making the NIT in 2022-23 and earning a first round victory over in-state foe Florida.
- The Knights were the only team to hold Florida below 50 points during 2022-23 while the 49 Gator points were the least they've scored at home since Jan. 13, 1962 when they beat Auburn 43-40. Taylor Hendricks led the way with 17 points and eight rebounds in the victory.
- The Knights have been to five total NCAA DI Tournaments and three NITs, totaling eight postseason appearances.

CHECK OUT THE CHECK!

- UCF Athletics has renewed its contract with Nike. A new five-year deal keeps Nike as the official apparel and footwear provider of the Knights through the 2028-29 academic year.
- UCF will continue to work directly with Nike as the official supplier of uniforms, equipment and apparel for UCF Athletics.
- "As a Nike school since 2010, UCF has experienced tremendous growth with this partnership, and we will continue to elevate in the Big 12 Conference," says UCF vice president and director of athletics Terry Mohajir. "Nike has allowed us to innovate and enhance our brand among some of the best in the country. We look forward to our direct collaboration with our partners at Nike and their renewed commitment and belief in UCF Athletics."

LEONARD LEADING THE WAY

• UCF's assistant director of operations, Morgan Leonard, is one of 37 women on a Division I men's basketball staff. She is a 2018 UCF graduate and was named a recipient of the 2023 UCF Alumni 30 Under 30 Award.

				BIG 12	CONF	ERENC	E TEAI	MS IN N	ATION	AL POL	LS			
Week	Baylor	BYU	UCF	Cincinnati	Houston	Iowa State	Kansas	Kansas State	Oklahoma	Okla. State	TCU	Texas	Texas Tech	West Virginia
Preseason	20/17	-	-	-	7/6	-/RV	1/1	RV/RV	-	-	RV/RV	18/18	-	-
Week 2	15/13	RV/RV	-	-	6/6	RV/RV	1/1	-	-	-	RV/RV	19/17	-	-
Week 3	13/12	RV/RV	-	-	6/6	RV/RV	1/1	-/RV	RV/-	-	RV/RV	15/17	-	-
Week 4	9/9	19/19	-	RV/RV	6/5	RV/RV	5/6	RV/-	25/RV	-	RV/RV	16/18	-	-
Week 5	6/6	14/T13	-	RV/RV	2/3	-/RV	2/3	-	19/22	-	RV/RV	12/16	-	-
Week 6	6/6	18/17	-	-/RV	4/3	RV/RV	2/2	RV/-	11/12	-	RV/RV	19/22	-	-
Week 7	10/10	17/15	-	-	3/3	RV/RV	2/2	-	7/8	-	RV/RV	19/22	-	-
Week 8	-	-	-	-	-	-	-	-	-	-	-	-	-	-
Week 9	-	-	-	-	-	-	-	-	-	-	-	-	-	-
Week 10	-	-	-	-	-	-	-	-	-	-	-	-	-	-
Week 11	-	-	-	-	-	-	-	-	-	-	-	-	-	-
Week 12	-	-	-	-	-	-	-	-	-	-	-	-	-	-
Week 13	-	-	-	-	-	-	-	-	-	-	-	-	-	-
Week 14	-	-	-	-	-	-	-	-	-	-	-	-	-	-
Week 15	-	-	-	-	-	-	-	-	-	-	-	-	-	-
Week 16	-	-	-	-	-	-	-	-	-	-	-	-	-	-
Week 17	-	-	-	-	-	-	-	-	-	-	-	-	-	-
Week 18	-	-	-	-	-	-	-	-	-	-	-	-	-	-
Week 19	-	-	-	-	-	-	-	-	-	-	-	-	-	-
FINAL	-	-	-	-	-	-	-	-	-	-	-	-	-	-
Rankings are lis	isted as AP/US	A Today												

5





ON THIS DAY IN UCF MBB HISTORY

DECEMBER

2022 - UCF 73, Stetson 58 - Orlando, Fla.

UCF fans were seeing double, as Taylor Hendricks and Darius Johnson both recorded double-doubles in a double-digit win over the Hatters. Hendricks finished with 16 points and 10 rebounds for his third double-double of the season while Johnson recorded 16 points and added a career-high 10 assists.

QUICK GLANCE - GAME LEADERS

Points
Darius Johnson - 4
Jaylin Sellers - 4
Marchelus Avery - 1
Thierno Sylla - 1
Assists
Darius Johnson - 7
Shomarri Allon - 1

Omar Payne - 2 Thierno Sylla - 1 **Blocks** Jaylin Sellers - 2 Omar Payne - 2 Ibrahima Diallo - 1 Antwann Jones -Nils Machowski - 1 Thierno Sylla - 1 Omar Payne - 1

Ibrahima Diallo - 4 Jaylin Sellers - 4 Shemarri Allen - 1 Ibrahima Diallo - 8 Shemarri Allen - 1 Marchelus Avery - 1 **Double Digit Points** Jaylin Sellers - 10 Darius Johnson - 8 Marchelus Avery - 4 Shemarri Allen - 2 Nils Machowski - 1 20-Point Games Jaylin Sellers - 4 Darius Johnson - 2

Ibrahima Diallo - 1 Jaylin Sellers - 1 Thierno Sylla - 1

Darius Johnson - 5 Shemarri Allen - 3 Jaylin Sellers - 2 Marchelus Avery - 1 DeMarr Langford Jr. - 1

Thierno Sylla - 1 **30-Point Games Double Digit Rebs.** Ibrahima Diallo - 1 Omar Payne - 1 Jaylin Sellers -Thierno Sylla - 1

Marchelus Avery -

IN	UCF	WINS	VS.	LOSSES
----	-----	------	-----	--------

	IN UCF WINS	IN UCF LOSSES
Field Goal Percentage	45.2%	40.6%
Three-Point Percentage	35.5%	25.0%
Free Throw Percentage	66.2%	69.9%
Rebounds per Game	42.3	37.3
Offensive Rebounds per Game	12.0	15.7
Rebound Margin	+6.4	+5.6
Assists per Game	13.0	10.3
Turnovers per Game	11.4	15.0
Points per Game	79.1	74.0
Opponent Points per Game	59.6	81.0
Opponent Field Goal Percentage	35.8%	47.7%
Opponent Three-Point Percentage	26.1%	43.9%
Opponent Free Throw Percentage	66.7%	81.8%
Opponent Turnovers per Game	15.4	16.7

DO	JBLE-DOI	UBLE TRAC	CKER	
Date	Opponent	Player	Pts.	Reb
Nov 10	at #13/13 Miami	lavlin Sellers	22	11

Date	Opponent	Player	Pts.	Reb.	Ast.	Stl.
Nov. 10	at #13/13 Miami	Jaylin Sellers	22	11	1	2
Nov. 20	vs. Charlotte	Ibrahima Diallo	10	14	0	3
Dec. 6	Jacksonville	Thierno Sylla	20	11	1	0

2023-24 SUPERLATIVES

Largest UCF Lead

44, vs. Jacksonville (12/6/23)

Largest UCF Deficit in a Win 8, vs. Charlotte (11/20/23)

Largest UCF Halftime Lead 30, vs. Jacksonville (12/6/23)

Highest UCF First Half FG% 51.7%, vs. Maine (12/18/23)

Highest UCF Second Half FG% 61.5%, vs. South Dakota St. (11/19/23)

Most Points by UCF in First Half 48, vs. Jacksonville (12/6/23)

Fewest Points by Opponent in First Half 18, vs. Maine (12/18/23)

18, vs. Jacksonville (12/6/23) 18, vs. Cal St. Fullerton (11/16/23)

Most Points by UCF in Second Half 51, vs. South Dakota St. (11/19/23)

Fewest Points by Opponent in Second Half 26. vs. Cal St. Fullerton

Largest Halftime Deficit Erased 4, vs. Charlotte (11/20/23)

Largest Margin of Victory 42, vs. Jacksonville (12/6/23) **Biggest UCF Deficit**

20, at #13/13 Miami (11/10/23)

Biggest UCF Lead in a Loss 13, vs. Stetson (11/26/23)

Biggest Halftime Deficit 14, at #13/13 Miami (11/10/23)

Lowest UCF First Half FG% 29.0%, vs. Charlotte (11/20/23)

Lowest UCF Second Half FG% 35.3%, vs. Ole Miss (12/10/23)

Fewest Points by UCF in First Half 22, vs. Charlotte (11/20/23)

Most Points by Opponent in First Half 41, at #13/13 Miami (11/10/23)

Fewest Points by UCF in Second Half 33, vs. Maine (12/18/23)

33, vs. Lipscomb (12/2/23) Most Points by Opponent in Second Half

Largest Halftime Lead Blown 6, vs. Stetson (11/26/23)

55, vs. Stetson (11/26/23)

Largest Margin of Defeat 16, at #13/13 Miami (11/10/23)



OA!	IL-DI-OA	I'IL LLA		•			
Date	Opponent	Result	Largest Lead	Largest Deficit	Time Led	Time Trailed	Lead Changes
Nov. 6	FIU	W, 85-62	30 (2nd half, 16:11)	2 (1st half, 19:08)	38:25	0:22	1
Nov. 10	at #13/13 Miami	L, 88-72	Never Led	20 (2nd half, 0:54)	0:00	39:44	None
Nov. 16	Cal St. Fullerton	W, 72-44	32 (2nd half, 3:03)	5 (1st half, 16:43)	31:23	7:25	2
Nov. 19	South Dakota St.	W, 83-80	8 (2nd half, 17:06)	7 (1st half, 10:15)	28:27	8:08	5
Nov. 20	Charlotte	W, 74-71 (OT)	9 (1st half, 12:20)	8 (2nd half, 11:03)	14:22	25:40	8
Nov. 26	Stetson	L, 85-82	13 (1st haf, 11:31)	6 (2nd half, 3:03)	32:41	6:21	3
Dec. 2	Lipscomb	W, 72-57	18 (2nd half, 18:54)	3 (1st half, 16:44)	34:57	3:29	3
Dec. 6	Jacksonville	W, 94-52	44 (2nd half, 1:16)	Never Trailed	38:29	0:00	None
Dec. 10	Ole Miss	L, 70-68	3 (1st half, 15:33)	9 (1st half, 0:39)	8:22	24:21	10

32 (2nd half, 11:55) 1 (1st half, 16:59)

36:39

Dec. 18 Maine W, 74-51 Florida A&M Dec. 21 Bethune-Cookman Dec. 29 at Kansas State lan 6 Jan. 10 Kansas Jan. 13 BYU Jan. 17 at Texas at Houston Jan. 20 West Virginia Jan. 23 Jan. 27 at Cincinnati Jan. 31 Baylor Feb. 3 Oklahoma Feb. 10 at Texas Tech Feb. 13 at BYU Feb. 17 Cincinnati at West Virginia Feb. 20 Feb. 24 Texas Tech at Oklahoma State Feb. 28 Mar. 2 Iowa State Mar. 6 Houston

Mar. 9

TCU

2023-24 Game Notes

6

6



MEDIA QUICK GLANCE SHEET





































HEMARRI ALLEN											
ith • G • 6-4 • 190 • Arden, N.C. • UMKC/Cowley CC											
	GP/GS	PPG	APG	RPG	FG%	3FG%	FT%				
3-24	10/9	7.3	2.5	3.9	40.6%	15.4%	57.7%				
areer	69/44	10.3	2.4	3.9	44.0%	26.5%	66.4%				
Career Highs Pts: 34 Ast: 9 Reb: 9 Stl: 6											
eason l	liah	Ptc· 14	Act: 5	Reh: 9	Stl· 4						

	DARIUS JOHNSON r. • G • 6-1 • 200 • Boyds, Md.										
	GP/GS	PPG	APG	RPG	FG%	3FG%	FT%				
23-24	10/9	14.8	3.5	3.3	43.1%	37.5%	76.9%				
areer	65/44	9.1	3.5	3.2	37.5%	30.1%	78.9%				
areer H	ighs	Pts: 25	Ast: 10	Reb: 8	Stl: 7						

	-										
OMEH EMUOBOR											
r. • G •	6-5 • 205	 Raleigh 	, N.C.								
	GP/GS	PPG	APG	RPG	FG%	3FG%	FT%				
23-24	7/0	2.3	0.1	1.0	33.3%	33.3%	100%				
areer	7/0	2.3	0.1	1.0	33.3%	33.3%	100%				
areer H	iahs	Pts: 5	Ast: 1	Reb: 3	Stl: 1						
oacon L		Dtc - 5	Act+1	Doh: 7	C+I-1						

OMAR I	PAYNE									
5th • F • 6-10 • 228 • Kissimmee, Fla. • Jacksonville/Illinois/Florida										
	GP/GS	PPG	APG	RPG	FG%	3FG%	FT%			
23-24	10/10	5.2	0.6	4.2	72.0%	100%	77.8%			
Career	121/37	3.6	0.3	3.0	64.4%	100%	53.9%			
Career H	liahs	Pts: 19	Ast: 3	Reb: 11	Stl: 3	Blk: 5				
Season	High	Pts: 10	Ast: 3	Reb: 10	Stl: 3	Blk: 3				

MINTAL	MINTAUTAS MOCKUS											
Fr. • G/F • 6-7 • 191 • Klaipeda, Lithuania												
	GP/GS	PPG	APG	RPG	FG%	3FG%	FT%					
23-24	6/0	0.8	0.0	0.8	25.0%	16.7%	0.0%					
Career	6/0	0.8	0.0	0.8	25.0%	16.7%	0.0%					
Career H	lighs	Pts: 3	Ast: 0	Reb: 1	Stl: 1							
Season	High	Pts: 3	Ast: 0	Reb: 1	Stl: 1							

IBRAHI	IBRAHIMA DIALLO											
5th • F • 7-0 • 246 • Saly, Senegal • San Jose State/Ohio State												
	GP/GS	PPG	APG	RPG	FG%	3FG%	FT%					
23-24	10/0	5.8	0.4	5.8	60.5%	-	44.4%					
Career	71/47	5.4	0.3	5.4	55.0%	0.0%	44.9%					
Career H	lighs	Pts: 16	Ast: 3	Reb: 15	Stl: 3	Blk: 8						
Season High Pts: 10 Ast: 1 Reb: 14 Stl: 3 Blk: 5												

	-									
DEMARR LANGFORD JR.										
Sr. • G • 6-5 • 230 • Worcester, Mass. • Boston College										
	GP/GS	PPG	APG	RPG	FG%	3FG%	FT%			
23-24	6/4	2.7	0.7	1.7	38.9%	-	33.3%			
Career	79/58	8.3	1.8	3.9	44.3%	25.8%	68.8%			
Career H	ighs	Pts: 23	Ast: 8	Reb: 11	StI: 4					
Season I	ligh	Pts: 7	Ast: 3	Reb: 5	Stl: 3					

MARCHELUS AVERY												
Sr. • F • 6-7 • 210 • Richmond, Va. • New Mexico State / NW Florida State												
	GP/GS	PPG	APG	RPG	FG%	3FG%	FT%	ı				
23-24	8/1	11.1	1.3	4.8	41.9%	45.5%	66.7%	١				
Career	52/10	6.8	8.0	3.6	45.3%	40.0%	64.9%					
Career H	ighs	Pts: 26	Ast: 3	Reb: 10	Stl: 3							
Season I	ligh	Pts: 22	Ast: 3	Reb: 7	Stl: 3							

	-										
TYLER HENDRICKS											
R-Fr. • G	• 6-6 • 19	10 • Fort I	Lauderda	le, Fla.							
	GP/GS	PPG	APG	RPG	FG%	3FG%	FT%				
23-24	8/0	3.9	0.3	1.4	50.0%	38.5%	80.0%				
Career	8/0	3.9	0.3	1.4	50.0%	38.5%	80.0%				
Career H	ighs	Pts: 7	Ast: 1	Reb: 4	StI: 1						
Season High Pts: 7 Ast: 1 Reb: 4 Stl: 1											

C.J. WA	ALKER						
5th • F •	6-8 • 215	 Sanford 	d, Fla. • C)regon			
	GP/GS	PPG	APG	RPG	FG%	3FG%	FT%
23-24	-/-	-	-	-	-	-	-
Career	83/41	6.4	0.7	4.3	43.9%	30.2%	56.2%
Career H	liahs	Pts: 19	Ast: 3	Reb: 16	Stl: 3	Blk: 4	
Season	High	Pts: -	Ast: -	Reb: -	Stl: -	Blk: -	

NILS MA	IILS MACHOWSKI						
r. • G • 6-3 • 180 • Berlin, Germany							
	GP/GS	PPG	APG	RPG	FG%	3FG%	FT%
23-24	10/0	3.1	1.1	1.3	33.3%	37.5%	87.5%
areer	10/0	3.1	1.1	1.3	33.3%	37.5%	87.5%
areer H	ighs	Pts: 13	Ast: 3	Reb: 3	Stl:1		
Season F	ligh	Pts: 13	Ast: 3	Reb: 3	Stl: 1		

JAYLIN SELLERS								
Jr. • G •	Jr. • G • 6-4 • 196 • Columbus. Ga. • Ball State							
	GP/GS	PPG	APG	RPG	FG%	3FG%	FT%	
23-24	10/10	18.9	1.2	4.7	46.8%	24.1%	78.9%	
Career	72/45	11.3	0.8	3.0	50.0%	39.7%	75.0%	
Career H	lighs	Pts: 34	Ast: 5	Reb: 14	StI: 4			
Season High		Pts: 34	Ast: 5	Reb: 11	StI: 4			

THIERN	THIERNO SYLLA							
So. • F •	So. • F • 6-11 • 216 • Conakry, Guinea							
	GP/GS	PPG	APG	RPG	FG%	3FG%	FT%	
23-24	10/7	6.0	0.7	5.3	36.7%	30.0%	58.3%	
Career	37/7	3.2	0.3	2.2	41.3%	33.3%	50.0%	
Career H	ighs	Pts: 20	Ast: 2	Reb: 11	Stl: 2	Blk: 2		
Season I	ligh	Pts: 20	Ast: 2	Reb: 11	StI: 2	Blk: 2		

- Scored a season-high 14 points against Ole Miss, followed that up with nine points, nine rebounds and five assists vs. Maine
- Led the Knights in steals against Cal St. Fullerton with a season-high four swipes.
- Began his UCF campaign by leading the team in assists and tied for the team lead in steals in the '23-'24 opener
- Led the Summit League in steals in 2022-23 with 59: Ranked top 10 in conference in FG% (6th), free throws made (5th). minutes per game (6th) and points per game (6th). Named All-Defensive Team and Second Team All-Conference.
- Scored double-digit points in 25 games in 2022-23, including 10 games of 20 or more points
- Scored a career-high 25 points against Charlotte in the Jacksonville Classic, earning him MVP of the tournament. Tied _ that career-high four games laster against Ole Miss on 12/10/23.
- Tallied his 200th career assist in the team's contest against Miami (11/10/23)
- Scored double digit points in 14 games, including five with 15 or more in 2022-23
- Tallied two games with 10 assists (vs. Stetson, 12/21/22; vs. Tulsa 2/11/23), resulting in two double-doubles on the year
- Snatched a steal in all but four of his 25 games in 2022-23, started the year with 10 straight games with a steal
- Scored his first points with a three-ball against Cal St. Fullerton in UCF's third game, added two more on a free throw
- Made his collegiate debut in UCF's '23-'24 opener, pulling in one rebound in 6:18 of action
- A three-star small forward recruit ranked No. 7 in North Carolina and No. 41 at his position according to 247 Sports
 A top 200 national recruit according to 247 Sports' composite ranking
- Transferred to Brewster Academy for his senior season in high school
- Was North Carolina All-State in his sophomore and junior seasons, spending both at Ravenscroft High in Raleigh
- Grabbed a season-high 10 rebounds against Ole Miss before swatting away a season-high three blocks vs. Maine
- Scored seven points and grabbed nine rebounds with three assists and two steals against former team Jacksonville
- Snatched a career-high three steals in UCF's win over South Dakota St.
- Scored four points with six rebounds in 15 minutes of game time in his first game as a Knight.
- Led Jacksonville in field goal percentage (.598) and blocks (26) last season
- Was on NCAA Tournament teams with Illinois (2021-22) and Florida (2020-21)
- Made his collegiate debut in UCF's '23-'24 opener, scoring two points and grabbing a rebound
- Was the leading scorer among all attendees at the NBA Academy Games in July 2023 in Atlanta, Ga.
- Played in international basketball leagues from 2020-23 in Lithuania and Spain
- Played in the top two leagues in Lithuania, playing 25 games in the Lithuanian Basketball League with Prienai and 40 in the second tier for Kretingos Kretinga and Klaipedos Neptunas-Akvaservis. He remained in his home country into 2023 and made the jump to the third tier of Spanish basketball, LEB Plata, and played in nine contests
- Has led the Big 12 in blocks per game since Nov. 17, averaging 2.50 per contest while totaling 25 rejections
- Has led UCF in blocks in eight contests so far in 2023-24, blocking three or more shots in five games
- Recorded his first UCF double-double and fourth of his career with 10 points and 14 rebounds against Charlotte
- Was one of the nation's best players in blocking shots at 1.66 per game last year, ranking 51st nationally; was also ranked 40th in total blocks, tallying 58
- Arrived in the United States from Senegal in 2016, while he was in high school
- Pulled in a season-high five rebounds his last time out vs. Maine on 12/18/23
- Earned a start for his first appearance as a Knight, scoring five points, three assists, two steals and a rebound
- Played in 23 games, starting in 15 and playing 651 minutes with Boston College in 2022-23; averaged 7.0 points per game and shot 44.2% (65-for-147) from the field
- Scored a season-high 20 points on the road at No. 16 Miami on 1/11/23
- · Had seven games in which he scored double-digit points
- Snatched a career-high three steals against Ole Miss (12/10/23)
- Impressed in his second game as a Knight, scoring 22 points and making a career-high four three pointers against South Dakota State
- Made his Knights debut with nine points, four rebounds, a block and an assist in 14 minutes against Cal St. Fullerton
- Missed the first two games of 2023-24 due to the NCAA reviewing his transfer waiver, was approved 11/15/23
- Made his collegiate debut in UCF's '23-'24 season opener, scoring seven points and pulling in four rebounds
- Did not see game action during the 2022-23 season, earning a redshirt
- Was one of 12 sets of twins and one of 33 sets of brothers in NCAA Division I college basketball along with Taylor Hendricks, UCF's first lottery and first round NBA Draft pick, going ninth overall to the Utah Jazz in 2023.
- Played for Calvary Christian Academy in Fort Lauderdale, Fla. and helped lead them to a Florida 3A state championship as a junior and senior in 2020-21 and 2021-22
- Set to miss the beginning of the '23-'24 season with an injury
- Battled injuries throughout the '22-'23 season; the team announced he was out for the remainder of the season on 1/8
- Played in four games; finished the 2022-23 campaign averaging 19.5 minutes, 5.0 points and 3.5 rebounds per game • Finished the 2021-22 campaign strong as he averaged 15 points per game over the last three games of the regular
- season, as opposed to 8.6 on the year. Started in 19 games, playing in 30
- Was second on the team in rebounds in 2021-22, pulling in 170 total for a 5.7 per game clip
- Tallied 13 points on five-of-seven shooting, including three-for-three from three-point land against Miami (11/10/23)
- Made his collegiate debut on opening night for UCF, scoring five points with an assist, steal and rebound
- Spent time in the top tier of German basketball with Alba Berlin
- Won back-to-back U19 championships with Alba Berlin in 2022 and 2023
- Was the starting point guard on the 2022 German National Team in the U18 European Championship
- Led the Big 12 in points per game from Nov. 27-Dec. 18, now sitting third in the league with a mark of 18.9
- Posted a career-high 34 pts. against Stetson (11/26/23), helping him earn the Big 12's Co-Newcomer of the Week nod
- Impressed in his UCF debut on opening night, scoring 23 points, and earned 22-point, 11-rebound next outing at Miami • Named to the All-MAC Third Team in 2022-23 after being named to the MAC All-Freshman Team in 2021-22
- Shot 45% from the three point line in 2022-23 (54-for-120) and was 49% from the field (144-for-249)
- Had 23 games in which he scored double-digit points, including six where he scored 20+ points in 2022-23
- Had a career night vs. Jacksonville (12/6/23), scoring 20 points and 11 rebounds, his first career double-double • Recorded his first two collegiate starts at the Jacksonville Classic, starting against South Dakota St. and Charlotte
- Earned a career-high two steals in UCF's '23-'24 opener, also cashed in nine points, one shy of tying a career high
- Appeared in 27 games, coming off the bench in all of them and playing in 167 minutes in 2022-23 • Scored a 2022-23 season-high 10 points twice (11/23 vs. Evansville, 2/11 vs. Tulsa)
- Played at Royal Crown Academic School in Ontario, Canada prior to collegiate basketball



UCF'S RECORD WHEN
Win the tip5-2
Lose the tip2-1
Home games 5-2
Away games0-1
Neutral site games2-0
vs. Top 25 teams 0-1
Lead at Halftime6-1
Trail at Halftime 1-2
Tied at Halftime0-0
In Overtime 1-0
Lead with 10:00 remaining 6-1
Trail with 10:00 remaining 1-2
Tied with 10:00 remaining0-0
Lead with 5:00 remaining6-0
Trail with 5:00 remaining1-3
Tied with 5:00 remaining0-0
Lead with 2:00 remaining7-0
Trail with 2:00 remaining0-3
Tied with 2:00 remaining 0-0
Score Fewer than 50 Points0-0
Score 50-59 Points 0-0
Score 60-69 Points 0-1
Score 70-79 Points 4-1
Score 80-89 Points2-1
Score 90+ Points1-0
Opponent Scores Fewer than 50 Points1-0
Opponent Scores 50-59 Points
Opponent Scores 60-69 Points1-0
Opponent Scores 70-79 Points1-1
Opponent Scores 80-89 Points1-2
Opponent Scores 90+ Points0-0
Shoot Under 30 Percent0-0
Shoot 30-39 Percent1-1
Shoot 40-49 Percent5-2
Shoot 50+ Percent 1-0
Opponent Shoots Under 30 Percent1-0 Opponent Shoots 30-39 Percent4-0
Opponent Shoots 40-49 Percent2-2
Opponent Shoots 50+ Percent
Outrebound Opponent6-3 Outrebounded by Opponent1-0
Rebounds equal0-0
Commit fewer turnovers5-2
Commit more turnovers 1-0
Turnovers equal1-1
Outscore opponent's bench7-1
Opponent bench scores more
Games Decided by 1-5 Points2-2
Games Decided by 6-10 Points0-0
Games Decided by 11-19 Points1-1
Games Decided by 20+ Points4-0
Wearing white3-2
Wearing black 4-1
Wearing Citronauts0-0
November4-2
December 3-1
January0-0
February 0-0
March0-0
Monday 3-0
Tuesday0-0
Wednesday 1-0
Thursday 1-0
Friday 0-1
Saturday1-0
Sunday 1-2

8

THE LACT TIME		
THE LAST TIME	Her	Omnoment
Category Scored 100	UCF 107 vs. Memphis (1/11/23)	Opponent 104 vs. Memphis (1/11/23)
Scored 110	115 vs. West Florida (11/12/10)	127 vs. Southern (2/24/93)
Scored 120	130 vs. Florida Tech (1/23/80)	127 vs. Southern (2/24/93)
Scored under 40	38 vs. #11 Cincinnati (1/16/18)	37 vs. Western Illinois (11/14/22)
Scored under 50 Won by 30	49 vs. #7 Houston (1/29/22) 42 vs. Jacksonville (12/6/23)	44 vs. Cal St. Fullerton (11/16/23) 37 at #6 Cincinnati (2/6/18)
Won by 40	42 vs. Jacksonville (12/6/23)	42 at Coll. of Charles. (2/1/96)
Won by 50	54 vs. West Florida (11/12/10)	50 at North Carolina (12/2/89)
Scored 50 in the 1st half	51 vs. Tulsa (2/11/23)	52 at Memphis (2/1/21)
Scored 50 in the 2nd half	51 vs. South Dakota State (11/19/23) 52-45 vs. Wichita State (12/28/22)	55 vs. Stetson (11/26/23)
Scored 60 points or fewer in win Scored 90 points or more in loss	98-95 vs. UNC Asheville (11/7/22)	57-55 at Temple (3/2/23) 107-104 vs. Memphis (1/11/23)
Made 40 FG	40 at Marshall (2/27/10)	41 at Florida State (12/6/14)
Attempted 80 FG	81 vs. UNC Asheville (11/7/22)	80 vs. Tulane (1/14/15)
Shot under 30% from the field Made 12 3-pt FG	28.33% at Houston (2/17/22) 15 vs. Jacksonville (12/6/23)	23.5% vs. Cal St. Fullerton (11/16/23) 13 vs. Stetson (11/26/23)
Made 15 3-pt FG	15 vs. Jacksonville (12/6/23)	16 vs. Tulane (1/14/15)
Didn't make a 3-pt FG	0-14 at #6 Cincinnati (2/6/18)	0-23 vs. UAB (1/9/13)
Attempted 30 3-pt FG	33 vs. Jacksonville (12/6/23)	30 vs. Stetson (11/26/23)
Made 30 FT Made 35 FT	33 vs. Memphis (1/11/23) 36 vs. Bethune (12/22/15)	30 at Houston (1/3/20) 43 at Marshall (2/27/10)
Attempted 40 FT	44 vs. South Florida (2/13/19)	40 at Wichita State (1/26/22)
Attempted 50 FT	56 vs. FAU (12/15/93)	67 at Marshall (2/27/10)
Made 5 or less free throws	3-for-4, at Florida (3/15/23)	3-for-5, vs. Stetson (12/21/22)
Shot 100% on FTs (min. 10 att.) Shot 40% or worse on FTs	11-for-11, at Michigan (12/6/20) 4-for-10, vs. Temple (12/31/19)	16-for-16, vs. SMU (3/4/20) 6-for-18, vs. Memphis (1/12/22)
Had 50 rebounds	52 vs. Jacksonville (12/6/23)	53 at South Florida (1/15/22)
Had 60 rebounds	69 vs. West Florida (12/17/93)	61 at Georgia (12/19/95)
Had 20+ offensive rebounds	24, vs. FSU (11/11/22)	21, at South Florida (1/15/22)
Had 5 or less offensive rebounds Had 25 assists	5, vs. South Dakota State (11/19/23) 28 vs. Tulsa (2/11/23)	5, at Oregon (3/19/23) 28 vs. Louisville (12/31/13)
Had 30 assists	30 vs. Campbell (2/28/04)	43 at Dayton (12/3/88)
Had 15 steals	16 vs. FIU (11/6/23)	16 at Cincinnati (2/4/23)
Had 20 steals	22 vs. Navy (12/6/03)	20 at Memphis (2/1/21)
Had 10 blocks Had 14 blocks	10 vs. Charlotte (11/20/23)	11 at Miami (11/10/23)
Didn't record a block	14 vs. Temple (3/12/14) vs. Temple (1/28/23)	15 vs. St. John's (11/26/17) vs. Jacksonville (12/6/23)
Committed 5 or less turnovers	5, vs. South Dakota State (11/19/23)	4, vs. SMU (2/24/19)
Committed 20+ turnovers	24, at Cincinnati (2/4/23)	20, vs. Lipscomb (12/2/23)
Won an OT game Lost an OT game	74-71 vs. Charlotte (11/20/23)	77-70 vs. Temple (1/28/23)
Multiple OT game	77-70 vs. Temple (1/28/23) 107-104 vs. Memphis (1/11/23)	74-71 vs.j Charlotte (11/20/23) 98-95 vs. UNC Asheville (11/7/22)
Made Game-Winning Buzzer Beater	69-66 vs. ECU (2/20/22)	68-66 vs. Missouri (12/17/22)
Category	UCF Player	
Scored 25 pts	25, Darius Johnson vs. Ole Miss (12/10/23)	
Scored 30 pts	34, Jaylin Sellers vs. Stetson (11/26/23)	
Scored 35 pts Scored 40 pts	36, Aubrey Dawkins at Temple (3/9/19) 45, Jermaine Taylor vs. Rice (2/25/09)	
Two players score 20 pts	vs. South Dakota State (11/19/23)	
	Marchelus Avery (22), Jaylin Sellers (20)	
Two players score 25 pts	vs. Michigan (12/30/21)	
Three players score 20 pts	Darin Green Jr. (27), Brandon Mahan (26) at #15 Florida State (12/19/20)	
Timee players score 20 pts	Brandon Mahan (32), Isaiah Adams (22), Darin Gree	en Jr. (20)
Five players score 10 pts	vs. Tulsa (2/11/23)	
	Ithiel Horton (20), Taylor Hendricks (18), Darius Joh	inson (13),
Three reserves score 10 pts	C.J. Kelly (12), Thierno Sylla (10) at Illinois State (11/17/19)	
·····ce reserves seeme to pis	Brandon Mahan (17), Darin Green Jr. (13), Avery Dig	gs (10)
Made 20 FG	23, Bo Clark vs. Florida Tech (1/17/79)	
Attempted 20 FG Attempted 30 FG	20, Darius Johnson vs. Charlotte (11/20/23) 31, Jermaine Taylor vs. ECU (3/7/09)	
Made 5 3-point FG	5, Ithiel Horton vs. ECU (3/5/23)	
Made 6 3-point FG	7, Ithiel Horton vs. South Florida (2/22/23)	
Made 73-point FG	7, Ithiel Horton vs. South Florida (2/22/23)	
Made 10 3-point FG Attempted 15 3-pt FG	11, Matt Williams vs. South Florida (1/17/17) 15, Darin Green Jr. vs. South Florida (2/3/22)	
Attempted 13 3-pt FG	21, Matt Williams vs. South Florida (1/17/17)	
Made 10 FT	10, Darius Johnson vs. Charlotte (11/20/23)	
Made 15 FT	15, Bennie Shaw vs. Medgar Evers (12/18/75)	
Attempted 15 FT Attempted 20 FT	15, Collin Smith vs. Cincinnati (1/11/20) 21, Tacko Fall vs. South Florida (2/13/19)	
Had 15 rebounds	21, 18CKO Fall VS. 30001 Florida (2/13/19) 16, CJ Walker at Tulane (3/6/22)	
Had 20 rebounds	20, Tacko Fall vs. SMU (2/24/19)	
Had 10 assists	10, Darius Johnson vs. Tulsa (2/11/23)	
Had 12 assists Had 6 blocks	13, Brandon Goodwin at Tulane (2/19/15) 6, Tacko Fall at Missouri (12/2/18)	
Had 8 blocks	8, Tom Herzog vs. Bethune-Cookman (12/11/10)	
Had 7 steals	7, Darius Johnson at Wichita State (2/8/23)	-
Had a double-double	Thierno Sylla vs. Jacksonville - 20 pts/11 reb (12/6/2	
Two players had double-doubles	Taylor Hendricks vs. Stetson - 16 pts/10 reb (12/21/2 Darius Johnson vs. Stetson - 16 pts/10 ast (12/21/22	
Had a triple-double	Isaiah Sykes vs. East Carolina - 20 pts/16 reb/11 ast	
	,	** * *

South Florida (J/15/2)
Dregon (3/19/23)
Louisville (12/31/13)
Dayton (12/3/88)
Cincinnati (2/4/23)
Memphis (2/1/21)
diami (11/10/23)
St. John's (11/26/17)
cksonville (12/6/23)
SMU (2/24/19) sin (2/24/15) s. Lipscomb (12/2/23) vs. Temple (1/28/23) vs. J Charlotte (11/20/23) vs. UNC Asheville (11/7/22) vs. Missouri (12/17/22) **2023-24** Game Notes

ADDITION FINANCIAL ARENA



The UCF men's and women's basketball programs have called the beautiful 10,000-seat Addition Financial Arena their home since the start of the 2007-08 season. Located in the heart of Knights Plaza on the expansive north side of campus, the state-of-the-art facility opened in the fall of 2007 to packed crowds at multiple events.

Addition Financial Arena's unique design provides an intimate atmosphere for all students, alumni, fans and supporters, while creating an intimidating environment for opponents. With a raucous student section, dubbed the "Knightmare," Addition Financial Arena has quickly become one of the more formidable basketball facilities in the entire southeast. The design offers perfect sight lines for all fans, giving every fan a spectacular view.

Approximately 7,000 seats make up the lower bowl, with an additional 3,000 seats situated in the upper level. Club level seating is on the east side of the arena, with exclusive access to the regal Black and Gold Club before, during and after each game.

The facility features 16 luxury boxes and suites, a club lounge, open concourse areas and numerous concession options. Fans benefit from a state-of-the-art audio and video system. The scoreboard located at center court features four video screens that show replays and player information with an LED ribbon board stretching around the bottom.

Patrons enter the building through a spacious lobby that has conveniently located concession and apparel stands.

Addition Financial Arena sits on the northern side of campus and is nestled in with UCF's other athletics facilities, including FBC Mortgage Stadium, The Venue, John Euliano Park and the UCF Soccer/Track Complex. FBC Mortgage Stadium also opened up during the same September week in 2007.

The arena is the centerpiece of an area that includes apartment-style dormitories with 2,000 total beds and about 100,000-square feet of retail space. Before and after games, fans can dine and shop at establishments like Barnes & Noble Bookstore, Burger U, Gringos Locos, Domino's, The Pop Parlour, Dunkin', Jimmy John's, Subway and Knightro's.

The neighboring retail area has room for 24 shops.

Addition Financial Arena also hosts premiere concerts along with UCF commencement ceremonies. The Central Florida Crusaders, expansion members of the National Indoor Soccer League, began fielding men's and women's teams in the venue for the 2022-23 season.

The arena is located directly in front of UCF's old home, The Venue, which re-opened following a year of massive renovations to create a new home for the women's volleyball program as well as dedicated practice facilities for both the men's and women's basketball programs. The Knights played in the former 5,100-seat building from 1991-2007.

Construction on the new facility began in November of 2005. The arena was designed by HOK Sports and constructed by KUD International.

The arena officially opened on Sept. 8, 2007, with a Reba McEntire concert. The first UCF event at the new arena occurred on Sept. 28, 2007, when the UCF volleyball team hosted East Carolina.



Capacity 10.000 Construction Began November 2005 Construction Completed August 2007 **HOK Sports** Design Construction **KUD** International Cost \$80 million **Luxury Suites** 16 Lower Level Seats 5.598 **Upper Level Seats** 3,365 Club Seats 502 Concession Stands Points of Sale 28 Video Boards First UCF Game UCF 63, Nevada 60 (11/11/07)

Highest Single-Game Home Attendance Records

	tenaan	ice Records
1.	10,011	Illinois (3/22/17)
2 . 3 .	9,825	Memphis (1/10/09)
3.	9,460	Marshall (1/13/10)
4. 5. 6.	9,383	Houston (1/25/23)
5.	9,358	Michigan (12/30/21)
6.	9,347	Rice (1/22/11)
7. 8. 9.	9,343	Florida State (11/13/13)
8.	9,141	Cincinnati (3/7/19)
	9,094	Marshall (1/5/11)
10.	8,734	Memphis (1/18/12)
11.	8,727	Massachusetts (11/13/09)
12.	8,142	Houston (1/29/22)
13.	8,044	East Carolina (1/19/11)
14.	7,862	Houston (1/11/12)
15.	7,760	Southern Miss (1/28/12)
16.	7,653	USF (11/18/10)
17.	7,565	Cincinnati (1/16/18)
18.	7,514	Miami (11/12/19)

Single-Season Home Attendance

1.	121,036 (6,370/19 games)	2010-11
2.	97,297 (5,723/17 games)	2011-12
	90,466 (4,523/20 games)	2012-13
4.	90,067 (5,298/17 games)	2013-14
5.		2022-23
6.	88,378 (4,651/19 games)	2016-17

Addition Financial Arena Record by Coaches					
Coach	Seasons	Addition Financial Record	Win Pct.		
Kirk Speraw	3	34-13 / 12-13*	.723 / .480*		
Donnie Jones	6	74-33 / 59-33*	.692 / .641*		
Johnny Dawkins	8	87-29	.750		
*2008-09 2009-10 2010-11 victories varated due to NCAA canctions					

Season-by-Season Record in Addition Financial Arena

		.722 / .678 Win %
17 Seasons	3 Head Coaches	195-75 / 158-75*
2023-24	Johnny Dawkins	5-2
2022-23	Johnny Dawkins	11-6
2021-22	Johnny Dawkins	13-3
2020-21	Johnny Dawkins	6-3
2019-20	Johnny Dawkins	10-6
2018-19	Johnny Dawkins	15-2
2017-18	Johnny Dawkins	12-4
2016-17	Johnny Dawkins	15-3
2015-16	Donnie Jones	8-8
2014-15	Donnie Jones	10-8
2013-14	Donnie Jones	10-7
2012-13	Donnie Jones	15-5
2011-12	Donnie Jones	16-1
2010-11	Donnie Jones	15-4 / 0-4 *
2009-10	Kirk Speraw	9-6 / 0-6 *
2008-09	Kirk Speraw	13-3 / 0-3 *
2007-08	Kirk Speraw	12-4
Season	Head Coach	Home Record

*2008-09, 2009-10, 2010-11 victories vacated due to NCAA sanctions

UCF's	UCF's Addition Financial Arena Winning Streaks						
G	Began	Ended	Coach	Team to End Streak			
14*	2/12/11	1/28/12	Donnie Jones	Southern Miss, 78-65			
12**	2/6/08	1/10/09	Kirk Speraw	Memphis, 73-66			
10	11/24/18	2/7/19	Johnny Dawkins	No. 12 Houston, 77-68			
10^	11/12/10	1/19/11	Donnie Jones	East Carolina, 68-61			
7	2/14/17	11/30/17	Johnny Dawkins	Missouri, 62-59			
7	1/30/12	11/20/12	Donnie Jones	Middle Tennessee, 75-61			
7^	3/7/09	12/30/09	Kirk Speraw	Jacksonville, 61-51			
6	12/4/22	1/25/23	Johnny Dawkins	No. 3 Houston, 82-71			
6	1/5/13	2/20/13	Donnie Jones	Marshall, 82-70			
6	11/17/13	12/31/13	Donnie Jones	No. 10 Louisville, 90-65			
** Streat	k is actually four i		itive home wins to begin the 200	110-11 season being vacated via to NCAA sanctions 18-09 season being vacated via to NCAA sanctions			







Johnny Daukins Head Coach | Eighth Season

UCF head men's coach Johnny Dawkins has built a particularly glossy college basketball playing and coaching catalogue—most recently including 2023 induction into the National Collegiate Basketball Hall of Fame and selection of a UCF player in the first round of the 2023 NBA Draft—as he joins the Knights in heading into Big 12 Conference play

Dawkins' resume showcases:

- 15 seasons as a major-college head coach (the last seven at UCF), including eight postseason berths and a pair of National Invitation Tournament titles
- Extensive player development, highlighted by Taylor Hendricks' selection in the first round of the 2023 NBA Draft after only a single season at UCF
- 10 additional previous seasons of experience as an assistant coach at Duke, including NCAA Championship appearances every year, an NCAA title in 2001 and seven Atlantic Coast Conference Tournament crowns
- A nine-year NBA career that included a career double-figure scoring average
- A collegiate playing career at Duke that featured national player-of-the-year recognition as a senior as the school's all-time top career scorer, later culminating with his 2023 National Collegiate Basketball Hall of Fame selection In seven seasons at UCF, Dawkins has led the program to unprecedented heights, in the only seven-year stretch with three or more postseason appearances. He led the Knights to their first NCAA Championship victory in 2019. He's also responsible for producing UCF's first lottery pick after Taylor Hendricks was selected by the Utah Jazz with the ninth overall pick in the 2023 NBA Draft. Now, Dawkins will look to bring the Knights to even greater achievements as UCF beginning in 2023-24 begins participation in one of the deepest, most challenging conferences in college basketball, the Big 12.

Dawkins boasts five wins over ranked opponents in his time at the helm of the Knights, accounting for the majority of UCF's wins over Associated Press top-25 teams in the program's history. Most recently, the Knights toppled in-state rival and 15th-ranked Florida State in Tallahassee in 2020, the program's first victory over the Seminoles. The Knights ripped off consecutive victories over No. 6 Houston and No. 19 Cincinnati during the 2018-19 regular-season run to the NCAA Championship, solidifying themselves in the field of 64. UCF defeated No. 24 Alabama in December 2017, after earning the first ranked win under Dawkins on Feb. 26, 2017, beating No. 15 Cincinnati 53-49. UCF cracked the AP poll on Mar. 4, 2019, for the first time since 2011, earning a ranking of 25th late in the regular season. It was the latest into a season that the Knights had been ranked. The home finale against Cincinnati in 2019 marked the first matchup of ranked teams at Addition Financial Arena.

Dawkins was named UCF's seventh head men's basketball coach on Mar. 23, 2016.

The 2019 NCAA Championship Run

The 2018-19 season was Dawkins' best to date with the Knights as he guided UCF to a number-nine seed in the NCAA Championship bracket, its highest seed in five all-time NCAA Championship appearances, and defeated eighthseeded VCU 73-58 in first-round action

UCF then came inches away from upsetting top overall seed Duke in the second round, ultimately falling 77-76 to Mike Krzyzewski. Zion Williamson and RJ Barrett as BJ Taylor's floater rimmed out and Aubrey Dawkins' tip-in barely missed at the buzzer.

The Knights were stellar down the stretch to secure their at-large NCAA Championship berth, winning on the road at No. 6/8 Houston to snap the Cougars' 33-game home win streak and topping No. 19/20 Cincinnati in Orlando. It marked the first time UCF had earned multiple victories over ranked opponents in the same season, and the Knights did it in back-to-back games.

Dawkins led UCF back to the NCAA Championship for the first time since 2005, and the first time as an at-large selection (with the previous four NCAA Championships as champions of the Atlantic Sun Conference Tournament in 1994, 1996, 2004 and 2005). He helped three individuals earn all-conference accolades from the American Athletic Conference in 2018-19, as UCF led the league with three honorees. BJ Taylor became the first Knight to earn first-team AAC honors, while Aubrey Dawkins was named second team and Tacko Fall added third-team honors. It marked just the second time that the Knights put multiple student-athletes on the AAC all-conference teams and the ninth time in the program's Division I history that multiple Knights earned all-conference honors in the same season (dating back to the 1993-94 season). With two players on the three all-conference teams, only Houston had more players earn all-conference honors

Following the end of the 2018-19 regular season, Dawkins was named a finalist for the Skip Prosser Man of the Year Award and the Ben Jobe National Coach of the Year Award.

UCF finished the year 24-9, tied for the fourth most wins in a season in program history. The Knights' 23 regularseason wins marked a record in UCF's Division I era. The team went 13-5 in AAC play, the team's most league wins since joining that conference, and earned the number-four seed in the conference tournament for the second time in three seasons.

Dominant Defense

Known for their defense under Dawkins, the Knights ranked 11th in the nation in field-goal percentage defense, holding opponents to just 39.4 percent shooting in the 2018-19 NCAA Championship run. UCF was also 27th in scoring defense, allowing 64.5 points per game that season.

Defense always has been a priority with UCF teams, as four of Dawkins' seven seasons with the Knights have seen the team finish inside the top 50 nationally in scoring defense, including two top-10 finishes. UCF ranked third in the nation in scoring defense in 2017-18, holding teams to 61.7 points per game and 40.1% shooting, slotting the team at the No. 10 spot in the country. Dawkins' first season with UCF in 2016-17 saw the team finish No. 1 in field-goal percentage defense, limiting foes to 36.5% from the field, and No. 6 in scoring defense, with opponents averaging 61.2 points per contest.

Highly-Touted Hendricks

Taylor Hendricks qualifies as UCF's top recruit in program history. He came into college as a top-100 player in two of

COACHING EXPERIENCE

2016-present	UCF	Head Coach
2008-16	Stanford	Head Coach
2000-08	Duke	Associate Head Coach
2006-08	USA Basketball	Player Personnel
1998-99	Duke	Assistant Coach

NBA EXPERIENCE

1994-95	Detroit Pistons
1989-94	Philadelphia 76ers
1986-89	San Antonio Spurs
1986	Drafted, Spurs - 10th Overall

the three major recruit rankings as ESPN pinned him No. 54 and Rivals had him at No. 87. Hendricks lived up to the hype on opening night, dropping a team-best 23 points in his collegiate debut and finishing with averages of 15.3 points and 6.9 rebounds.

Through plenty of work and coaching throughout the season, Hendricks quietly began to creep into mock drafts across the country. At season's end, Hendricks had achieved two career-high marks of 25 points and recorded five double-doubles. He was the nation's only player to make 60 or more three-pointers, tally 55 or more blocks and record 35 or more dunks. He was honored with a unanimous selection to the American Athletic Conference All-Rookie Team and was named second-team All-AAC.

Hendricks announced his intent to enter the NBA Draft on Mar. 22, 2023, making him UCF's first one-and-done player. The freshman phenom later went on to become the Knights' first lottery pick as well as a first-round selection, going ninth to the Utah Jazz in the 2023 NBA Draft.

Enshrined in the College Basketball Hall of Fame

Dawkins was honored Aug. 30, 2023, as an inductee in the 18th class of the National Collegiate Basketball Hall of Fame. He was joined by former Duke coach Mike Kryzyzewski, who was officially honored in the class of 2023 after initially being among the Hall of Fame's Founding Class in 2006.

Dawkins was inducted for his playing days as a Blue Devil and is one of the most decorated players in Duke history. He is regarded as a key early figure in the program's ascent to becoming a national power. From 1982-86, Dawkins piled up 2,556 points – a mark that stood as the school's scoring record until 2006 and remains second all-time. He was a two-time consensus All-American, a four-time All-ACC selection--and was recipient of the 1986 Naismith National Player of the Year award.

As a senior, Dawkins led Duke to the ACC regular-season and tournament titles, and an appearance in the NCAA national championship game. The 10th overall pick by the Spurs in the 1986 NBA Draft. Dawkins saw action in nine professional seasons with the Spurs, 76ers and Pistons. He averaged 11.1 points and 5.5 assists through 541 career NBA

UCF Player Honors

Multiple players have earned conference and national honors under Dawkins' tenure. Tacko Fall earned a spot on the Lefty Driesell Defensive All-America team in 2016-17 and was named the American Athletic Conference Defensive Player of the Year. B.J. Taylor earned first-team All-AAC and NABC first-team All-District honors in 2018-19.

Seven nods to the All-AAC Team were awarded while the Knights were members of that league. An additional three All-Rookie Team honors were earned, all over the last three seasons. Taylor Hendricks earned second-team All-Conference honors as well as a unanimous nod to the All-Rookie Team in 2022-23, as well as tallying a record nine conference rookie-of-the-week accolades. Darius Johnson and Isaiah Adams preceded Hendricks in earning All-Rookie Team nods in 2021-22 and 2020-21, respectively. Aubrey Dawkins (2018-19) and Taylor (2016-17) are the other Knights who received All-AAC second-team honors, while Darin Green Jr. (2021-22), Brandon Mahan (2020-21), Darius Perry (2020-21) and Fall (2018-19) all were members of an AAC third team.

Postseason Pushes

On top of the NCAA Championship run in 2018-19, the Knights have punched two tickets to the NIT under Dawkins' direction. In the most recent trip in 2023, the Knights travelled to Gainesville, Florida, and handily beat Florida 67-49, UCF's first road victory against the Gators in program history. The Knights were the only team to hold Florida under 50 points all season. It was the sixth time that season UCF limited an opponent to 50 points or fewer. The Knights' run came to an end in their inaugural meeting with top-seeded Oregon in Eugene.

The 2016-17 season took UCF to New York's Madison Square Garden in Dawkins' first year at the helm of the Knights. UCF hosted its first NIT game, defeating Colorado for the program's first postseason win in an NIT or NCAA game. The Knights went on to defeat top-seeded Illinois State on the road, before coming home to the first sell-out crowd at Addition Financial Arena and winning 68-58 over Illinois to earn a spot in the NIT semifinals. Under Dawkins' leadership. UCF led all NCAA Division I teams in defensive field-goal percentage, holding opponents to just 36.5 percent from the floor. The Knights were also sixth in the nation, allowing only 61.2 points per game, and gave up 45 or fewer points in four games over the course of the year. Dawkins was a finalist for both the Jim Phelan and Ben Jobe National Coach of the Year awards in his first season at UCF. Matt Williams set UCF records for three-pointers in a career, season and game, before signing a professional contract with the Miami Heat

Notable Notes

In UCF's Dec. 11, 2021, win over North Carolina A&T, Dawkins picked up his 100th victory with the Knights, becoming the fastest coach in program history and just the third one to do so. Following the end of the 2022-23 season, Dawkins stands 131-87 all-time as head coach of the Knights, a winning percentage of .600, currently the second-highest in program history, trailing only Torchy Clark's .755 mark.







In seven years, Dawkins has done a similarly successful job with his players in the classroom. With Dawkins at the helm, the Knights men's basketball program recorded an average semester team grade-point average over 3.0 for the first time in recorded history in 2018. Then the Knights did it again, setting a new program record with an average semester GPA of 3.03 in spring 2019. Under Dawkins' watch, more than 45 nods have been earned by Knights on the AAC All-Academic team.

When Dawkins took over at UCF, the Knights had gone 12-18 the season before and hadn't finished above .500 since 2012-13. He led UCF to a 24-12 record in his first season at the helm, the sixth-best turnaround in the nation. With just seven scholarship players due to transfers and injuries, the Knights earned the fourth seed – their highest ever – in the American Athletic Conference Tournament, eventually falling to league champion SMU in the semifinals.

Stanford Stint

Stanford put together four 20-win seasons in Dawkins' tenure as head coach. He is only the second coach in Stanford history with at least four 20-win seasons. Stanford's success on the court came against some of the toughest schedules in the nation. During the 2015-16 season, the Cardinal faced the sixth-most difficult slate in the country—with a nationleading 17 of Stanford's 30 games against RPI top-50 squads. Stanford's strength of schedule was rated in the top 50 each of his final four seasons, including two in the top 20, with an average rank of 27.75.

The Cardinal basketball program also excelled in the classroom during Dawkins' tenure, earning at least three Pac-12 All-Academic selections for five consecutive seasons and producing back-to-back Pac-12 Scholar-Athlete of the Year recipients (2014, 2015). Stanford also received annual national academic recognition, with three players earning National Association of Basketball Coaches (NABC) Honors Court status in 2015. The Cardinal was one of 20 NCAA Division I teams to earn an NABC Team Academic Excellence Award in 2016.

In 2012, Dawkins mentored Chasson Randle to become the consummate student-athlete. Randle finished that season as Stanford's all-time leading scorer and earned the program's initial first-team Academic All-America selection since 2006. Under Dawkins, Stanford recorded back-to-back perfect Academic Progress Rate (APR) scores of 1,000 in both the 2012-13 and 2013-14 reports.

Player development was also markedly improved at Stanford under Dawkins' tutelage. Four Cardinal players were selected in the NBA Draft following their collegiate careers—including 2014 first-round pick Josh Huestis.

Learning from a Legend

The Washington, D.C., native coached for 10 years under the legendary Mike Krzyzewski at Duke, During Dawkins' decade as a coach at Duke, the Blue Devils won a national championship (2001), tallied six ACC regular-season championships, recorded seven ACC Tournament titles and posted a 330-60 (.846) record. In four consecutive seasons from 1999-2002. Duke finished the regular season ranked No. 1 in both national polls, a first in college basketball history. Duke reached a No. 1 national ranking in seven of 10 seasons with Dawkins on the coaching staff.

While at Duke, he also served as the player personnel director for the USA Basketball Senior National Team from 2006-08.

Decorated at Duke

Following a prolific high school career at Mackin Catholic High School in Washington, D.C. (McDonald's All-American and third-team Parade All-American), Dawkins made his way to Duke, where he would become one of the most decorated players to set foot in Durham. North Carolina.

He played for the Blue Devils from 1982-83 through 1985-86, earning consensus All-America honors twice (1985, 1986). Dawkins was also voted the 1986 Naismith National Player of the Year and named a Freshman All-American in 1983. During his collegiate career, he helped lead Duke to three NCAA Championship berths, including an NCAA title-game appearance in 1986. He was an All-ACC honoree all four seasons as a Blue Devil. Dawkins helped Duke win the 1986 ACC Tournament title in his senior season, claiming the MVP award in the process.

Dawkins finished his career as the school's all-time leading scorer and held that honor until 2006 when J.J. Redick surpassed his mark of 2,556 points. He recorded double-figure point totals in 129 of 133 collegiate games. Dawkins led the Blue Devils in scoring all four years, recording the fourth-highest season point total in school history with 809 in 1986. Dawkins remains Duke's career record-holder in field goals (1,026) and field goals attempted (2,019) while also setting the school's single-season mark for field goals (331) during the 1986 campaign.

Dawkins was inducted into the Duke Sports Hall of Fame in September 1996. His jersey number 24 was retired by the school



Year	School	Record	Pct
2008-09	Stanford	20-14	.588
2009-10	Stanford	14-18	.438
2010-11	Stanford	15-16	.484
2011-12	Stanford	26-11	.703
2012-13	Stanford	19-15	.559
2013-14	Stanford	23-13	.639
2014-15	Stanford	24-13	.649
2015-16	Stanford	15-15	.500
2016-17	UCF	24-12	.667
2017-18	UCF	19-13	.594
2018-19	UCF	24-9	.742
2019-20	UCF	16-14	.533
2020-21	UCF	11-12	.478
2021-22	UCF	18-12	.600
2022-23	UCF	19-15	.559
2023-24	UCF	7-3	.700
At UCF	7 Seasons	138-90	.605
Total	15 Seasons	294-205	.589

COACHING HIGHLIGHTS

2008-09	CBI Semifinals
2011-12	NIT Champions
2012-13	NIT Second Round
2013-14	NCAA Sweet 16
2014-15	NIT Champions
2016-17	NIT Semifinals
	Finalist for Jim Phelan National Coach of the Year
	Finalist for Ben Jobe National Coach of the Year
2018-19	Finalist for Skip Prosser Man of the Year
	Finalist for Ben Jobe National Coach of the Year
	NCAA Tournament
2022-23	NIT Second Round

COLLEGIATE CAREER

1982-86	Duke University
1985-86	Naismith National Player of the Year
	Consensus First Team All-America
	First Team All-ACC
	NCAA East Regional MVP
	ACC Tournament MVP
	Duke Team MVP
	Duke Co-Captain
1984-85	Consensus First Team All-America
	First Team All-ACC
	Duke Team MVP
1983-84	Second Team All-ACC
	Duke Team MVP
1982-83	Freshman All-America
	Second Team All-ACC
	Duke Team MVP

THE DAWKINS FILE

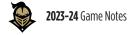
Hometown	Washington, D.C.
High School	Mackin Catholic
College	Duke, 1986

Professional Experience

A 1986 first-round NBA Draft pick (10th overall) by San Antonio, Dawkins saw action in nine NBA seasons with the Spurs (1986-89), Philadelphia 76ers (1989-94) and Detroit Pistons (1994-95). He averaged 11.1 points, 2.5 rebounds and 5.5 assists over 541 career NBA games.

Giving Back to the Game

Dawkins has served as a member of the National Association of Basketball Coaches Board of Directors since 2012. He currently serves on the NCAA Division I Men's Basketball Ethics Coalition, an independent committee of current and former coaches, charged with promoting ethical conduct through leadership, education and mentoring opportunities, while identifying key issues challenging the coaching community.









Guard | Redshirt Freshman | 6-5 | 183 Boca Raton, Fla. | St. Andrew's School

MAY NOTEBOOK

- Made his collegiate debut in the final minute of UCF's 2023-24 season opener in an 85-62 victory over FIU
- Did not see game action during the 2022-23 season.
- Helped St. Andrews to a state championship in his high school sophomore season.
- May and St. Andrews earned three district titles from his freshman to junior years.
- Was the team captain of his St. Andrews squad in his senior season.

• His father, Dusty May, is entering his sixth season head coach of the Florida Atlantic's men's basketball team and led the program to its first NCAA Final Four during the 2022-23 season. His brother, Jack May, is on Florida's men's basketball roster as a redshirt junior guard for the 2023-24 season.

22-23: Freshman - UCF 23-24: Redshirt Freshman - UCF

SOCIAL MEDIA

@charlie.may12 @charlie12may

Did You Know?

Major: Communications Favorite pro athlete: Paul George Favorite pro team: Indiana Pacers Pre-game ritual: Listen to Youngboy Favorite movie: Step Brothers Favorite TV show: The Office Favorite music artist: NBA Youngboy Favorite food: Pizza Second favorite sport: Football Favorite off-day activity: Playing video games Fun fact: His dog has one eye Hidden talent: Good at Wii bowling

MISCELLANEOUS

Situation	<u> </u>
Led team in scoring	-
Led team in rebounds	-
Led team in assists	-
Led team in blocks	-
Led team in steals	-
Double-Doubles	-
Double Figure Points	-
5+ Rebounds	-
Double Figure Rebounds	-
20-Point Games	-
30-Point Games	-
3+ Three Pointers	-
5+ Assists	-
3+ Steals	-
3+ Blocks	-

GAME-BY-GAME STATS

				Tota	al	3-Pointers		Free throws		Rebounds										
Opponent	Date	GS	MIN	FG-FGA	PCT	3FG-3FGA	PCT	FT-FTA	PCT	OFF	DEF	тот	AVG	PF	Α	TO E	3LK	STL	PTS	AVG
FIU	11/06/2023		00:38	0-0	.000	0-0	.000	0-0	.000	0	0	0	0.0	0	0	0	0	0	0	0.0
Cal St. Fullerton	11/16/2023		00:31	0-0	.000	0-0	.000	0-0	.000	0	0	0	0.0	0	0	0	0	0	0	0.0
Lipscomb	12/02/2023		01:37	0-1	.000	0-0	.000	0-0	.000	0	1	1	0.3	0	0	0	0	0	0	0.0
Jacksonville	12/06/2023		02:03	0-0	.000	0-0	.000	0-0	.000	0	1	1	0.5	0	0	0	0	0	0	0.0
Maine	12/18/2023		02:17	0-0	.000	0-0	.000	0-0	.000	0	1	1	0.6	2	0	0	0	0	0	0.0
Totals		0	07:06	0-1	.000	0-0	.000	0-0	.000	0	3	3	0.6	2	0	0	0	0	0	0.0

Player Averages

	i luyel A	verages										
Games Played		Minutes/ game	Points/ game	FG Pct	3FG Pct	FT Pct	Rebounds/ game	Assists/ game	Turnovers/ game	Assist/Turnover ratio	Steals/ game	Blocks/ game
	5	1.4	0.0	0.0	0.0	0.0	0.6	0.0	0.0	0.0	0.0	0.0

2023-24 GAME HIGHS

Politis	N/A	-
Rebounds	1	3x, last vs. Maine (12/18/23)
Assists	N/A	-
Steals	N/A	-
Blocks	N/A	-
FGs Made	N/A	-
FGs Attempted	1	Lipscomb (12/2/23)
3-Pt. FGs Made	N/A	-
3-Pt. FGs Attempted	N/A	-
FTs Made	N/A	-
FTs Attempted	N/A	-

NI/A


SINGLE-GAME CAREER HIGHS

Points	N/A	=
Rebounds	ĺ	3x, last vs. Maine (12/18/23)
Assists	N/A	-
Steals	N/A	-
Blocks	N/A	-
FGs Made	N/A	-
FGs Attempted	1	Lipscomb (12/2/23)
3-Pt. FGs Made	N/A	-
3-Pt. FGs Attempted	N/A	-
FTs Made	N/A	-
FTs Attempted	N/A	-

CAREER STATS

			Field G	oals	3-Poi	nt	F-Thr	ows	F	Rebo	unds						Scoring	
SEASON	TEAM	GP-GS	MIN/AVG	FG-FGA	FG%	3FG-3FGA	3FG%	FT-FTA	FT%	OFF	DEF	TOT A	VG	PF-FO A	TO	BLK	STL	PTS AVG
2023-24	UCF	5-0	7/1.4	0-1	.000	0-0	.000	0-0	.000	0	3	3 0).6	2-0 0	0	0	0	0.0
TOTAL		5-0	7/1.4	0-1	.000	0-0	.000	0-0	.000	0	3	3 0	.6	2-0 0	0	0	0	0.0





1 Antwann Jones

Guard | 5th Year | 6-6 | 215 Orlando, Fla. | Oak Ridge | Louisiana/Creighton/Memphis

JONES NOTEBOOK

GAME-BY-GAME STATS

Date

12/10/2023

12/18/2023

- Made his UCF debut on 12/10/23, playing in almost 16 minutes against 0le Miss.
 Played in eight games in 2021-22 with Louisiana, including one start against Jackson State, shooting 40% from the field on the season
- Recorded nine assists and added one block with the Rajin Cajuns
- Played in 30 games in 2020-21 with Creighton, including one start, while averaging 3.4 points, 2.2 rebounds and 1.3 assists per contest in 10.9 minutes per game
- Made his Creighton debut with 11 points, 5 rebounds and 4 assists vs. North Dakota State (Nov. 29), then had 12 points and 6 assists vs. Omaha (Dec. 1)

GS MIN

15:55

14:36

0 30:31

Total

0-2

1-3

1-5

FG-FGA PCT 3FG-3FGA

.000

.333

.200

- Scored a season-high 13 points in 13 minutes with the Bluejays, adding four rebounds and two assists to lead comeback from 13 down vs. No. 22 Xavier (Dec. 73)
- Was able to practice, but redshirted and did not play for Creighton's BIG EAST champion team in 2019-20.
- Averaged 4.7 points and 3.0 rebounds in 16.7 minutes per game during his lone season at Memphis; saw action in 35-of-36 games, with six starts
- Shot 42.4 percent from the field, 34.1 percent from three-point range and 84.4 percent at the line; scored in double-figures seven times, with a high of 16 points vs. Wichita State (Jan. 3); Compiled a streak of four straight games with 11 points or more from Dec. 22-Jan. 3, averaging 12.8 points in that span

PCT OFF DEF TOT AVG PF A TO BLK STL PTS AVG

4 4.0 1 3 0

2 3.0 2 1 1 0

0 0

6 3.0 3 4 1 0 0 5 2.5

0

2 2.5

13

Rebounds

2

0

2 4

COLLEGE PATH

18-19: Freshman - Memphis 19-20: Sophomore - Creighton 20-21: R-Sophomore - Creighton 21-22: R-Junior - Louisiana 22-23: R-Senior - Did Not Play 23-24: 5th Year - UCF

SOCIAL MEDIA

② @_twannnnn**y** @j5_twann

Did You Know?

Major: Marketing
Favorite pro athlete: Shaquille O'Neal
Favorite pro team: Baltimore Ravens
Pre-game ritual: Pray, drink Starbucks,
stretch, practice shooting, meditate
Favorite movie(s): Iron Man
Favorite TV show: Power
Favorite music artist: Kodak Black
Favorite food: Penne pasta alla vodka
Second favorite sport: UFC
Favorite off-day activity: Sleeping
Fun fact: He and his mom share the same
birthday
Hidden talent: Can rap

Totals

Opponent

Ole Miss

Maine

	Player <i>A</i>	verages										
Games N Played		Minutes/ game	Points/ game	FG Pct	3FG Pct	FT Pct	Rebounds/ game	Assists/ game	Turnovers/ game	Assist/Turnover ratio	Steals/ game	Blocks/ game
	2	15.3	2.5	20.0	0.0	37.5	3.0	2.0	0.5	4.0	0.0	0.0

.000

.000

.000

Free throws

.500

.000

.375

PCT FT-FTA

3-6

0-2

3-8

3-Pointers

0-1

0-1

0-2

MISCELLANEOUS

Situation	<u> </u>
Led team in scoring	-
Led team in rebounds	-
Led team in assists	1
Led team in blocks	-
Led team in steals	-
Double-Doubles	-
Double Figure Points	-
5+ Rebounds	-
Double Figure Rebounds	-
20-Point Games	-
30-Point Games	-
3+ Three Pointers	-
5+ Assists	-
3+ Steals	-
3+ Blocks	-

2023-24 GAM	IE HIG	HS
Points	3	Ole Miss (12/10/23)
Rebounds	4	Ole Miss (12/10/23)
Assists	3	Ole Miss (12/10/23)
Steals	N/A	-
Blocks	N/A	-
FGs Made	1	Maine (12/18/23)
FGs Attempted	3	Maine (12/18/23)
3-Pt. FGs Made	N/A	-
3-Pt. FGs Attempted	1	2x, last vs. Maine (12/18/23)
FTs Made	3	Ole Miss (12/10/23)
FTs Attempted	6	Ole Miss (12/10/23)


|--|

Points	16	Wichita State (1/3/19)
Rebounds	7	2x, last vs. Kennesaw St. (12/4/20)
Assists	6	Little Rock (12/19/18)
Steals	3	3x, last at Creighton (3/22/19)
Blocks	3	UCF (1/27/19)
FGs Made	7	Wichita State (1/3/19)
FGs Attempted	14	Canisius (11/23/18)
3-Pt. FGs Made	2	7x, last vs. Butler (3/11/21)
3-Pt. FGs Attempted	5	ECU (1/10/19)
FTs Made	7	Kennesaw St. (12/4/20)
FTs Attempted	8	Kennesaw St. (12/4/20)

CAREE	R STA	ΓS																		
				Field G	ioals	3-Poi	F-Thr		Rebo	unds							Scoring			
SEASON	TEAM	GP-GS	MIN/AVG	FG-FGA	FG%	3FG-3FGA	3FG%	FT-FTA	FT%	OFF	DEF	TOT	AVG	PF-FO	Α	то	BLK	STL	PTS	AVG
2018-19	Mem	35-6	580/16.6	56-132	.424	15-44	.341	38-45	.844	18	86	104	3.0	59-2	64	51	14	23	165	4.7
2020-21	CU	30-1	326/10.9	34-91	.374	12-37	.324	22-32	.688	15	52	67	2.2	36-0	39	22	6	7	102	3.4
2021-22	LA	8-1	65/8.1	6-15	.400	2-7	.286	3-7	.429	4	8	12	1.5	6-0	9	4	1	0	17	2.1
2023-24	UCF	2-0	31/15.3	1-5	.200	0-2	.000	3-8	.375	2	4	6	3.0	3-0	4	1	0	0	5	2.5
TOTAL FO	R UCF	2-0	31/15.3	1-5	.200	0-2	.000	3-8	.375	2	4	6	3.0	3-0	4	1	0	0	5	2.5
TOTA	AL .	75-8	1002/13.4	97-243	.399	29-90	.322	66-92	.717	39	150	189	2.5	104-2	116	78	21	30	289	3.9







19-20: Freshman - Cowley CC 20-21: Sophomore - Cowley CC **21-22:** Junior - UMKC **22-23:** Senior - UMKC

SOCIAL MEDIA

@ @shemarriallen **y** @shemarriallen23

23-24: 5th Year - UCF

CAREER HONORS

- Second Team All-Summit League 2022-23
- Summit League All-Defensive Team

Did You Know?

Major: Liberal Arts/Business Favorite pro athlete: LeBron James Favorite pro team: Dallas Mavericks Favorite movie: Love and Basketball Favorite TV show: Power Favorite music artist: NBA Youngboy Favorite food: Soul Food Second favorite sport: Football Favorite off-day activity: Stream video games Fun fact: Played soccer in high school

MISCELLANEOUS

Hidden talent: Can juggle

Situation	'23-'24
Led team in scoring	-
Led team in rebounds	1
Led team in assists	4
Led team in blocks	1
Led team in steals	3
Double-Doubles	-
Double Figure Points	2
5+ Rebounds	2
Double Figure Rebounds	-
20-Point Games	-
30-Point Games	-
3+ Three Pointers	-
5+ Assists	2
3+ Steals	3
3+ Blocks	1

Shemarri Allen

Guard | 5th Year | 6-4 | 190 Arden, N.C. | T.C. Roberson | UMKC / Cowley CC

• Played 30 minutes in his UCF debut on opening night against FIU, earning the start while posting eight points, five rebounds, five assists and three steals. • Earned Second Team All-Summit League and Summit League All-Defensive Team honors in 2022-23 in his senior season at UMKC, a year in which he appeared in 29 games, making 28 starts

 Averaged 17.0 points on 41.4% shooting in 2022-23, adding 5.0 rebounds, 2.7 assists and 2.0 steals per game. He finished the year ranked top-10 in the Summit in FG% (6th), free throws made (5th), minutes per game (6th), points per game (6th) and steals per game (1st); finished the campaign ranked top-100 in the NCAA in free throw attempts (70th), minutes per game (96th), steals (57th) and steals per game (28th)

• Scored in double-digits in 25 games, including 10 games above 20 points

• Notched season-high 34 points in triple-OT game at Denver on Dec. 29, including game-tying three at end of regulation

• Suffered season-ending arm injury against North Dakota on Feb. 18

- Appeared in 30 games in 2021-22, starting in seven and averaged 23.5 minutes per game, sixth-best on team. His 57.9% field goal percentage was second-best
- Earned first-career start against Morehead State on Nov. 27, 2021, notching six points, five rebounds and three assists

GAME-BY-G	SAME S	TΑ	TS																	
				Total 3-Pointers Free throws Re					Rebo	;										
Opponent	Date	GS	MIN	FG-FGA	PCT	3FG-3FGA	PCT	FT-FTA	PCT	OFF	DEF	тот	AVG	PF	Α	то	BLK	STL	PTS	AVG
FIU	11/06/2023	*	29:16	3-7	.429	0-1	.000	2-3	.667	2	3	5	5.0	2	5	2	0	3	8	8.0
at Miami (FL)	11/10/2023	*	18:03	1-6	.167	0-0	.000	0-2	.000	2	2	4	4.5	4	1	4	0	0	2	5.0
Cal St. Fullerton	11/16/2023	*	29:24	3-9	.333	2-5	.400	1-2	.500	1	2	3	4.0	2	2	2	1	4	9	6.3
vs South Dakota St.	11/19/2023	*	34:00	3-5	.600	0-0	.000	1-2	.500	1	3	4	4.0	3	3	1	0	1	7	6.5
vs Charlotte	11/20/2023	*	39:00	1-5	.200	0-0	.000	0-0	.000	1	3	4	4.0	4	2	2	3	0	2	5.6
Stetson	11/26/2023	*	34:08	4-9	.444	0-0	.000	3-3	1.000	0	1	1	3.5	4	0	3	0	1	11	6.5
Lipscomb	12/02/2023		23:34	2-3	.667	0-1	.000	0-0	.000	0	2	2	3.3	1	2	3	0	1	4	6.1
Jacksonville	12/06/2023	*	24:46	3-9	.333	0-3	.000	1-4	.250	1	3	4	3.4	4	3	0	1	3	7	6.3
Ole Miss	12/10/2023	*	26:14	5-10	.500	0-2	.000	4-4	1.000	0	3	3	3.3	5	2	1	0	0	14	7.1
Maine	12/18/2023	*	20:57	3-6	.500	0-1	.000	3-6	.500	1	8	9	3.9	0	5	0	0	0	9	7.3
Totals		9	279:22	28-69	.406	2-13	.154	15-26	.577	9	30	39	3.9	29	25	18	5	13	73	7.3

Player Averages

Games Played	Minutes/ game	Points/ game	FG Pct	3FG Pct	FT Pct	Rebounds/ game	Assists/ game	Turnovers/ game	Assist/Turnover ratio	Steals/ game	Blocks/ game
10	27.9	7.3	40.6	15.4	57.7	3.9	2.5	1.8	1.4	1.3	0.5

2023-24 GAME HIGHS

Points	14	Ole Miss (12/10/23)
Rebounds	9	Maine (12/18/23)
Assists	5	2x, last vs. Maine (12/18/23)
Steals	4	Cal St. Fullerton (11/16/23)
Blocks	3	vs. Charlotte (11/20/23)
FGs Made	5	Ole Miss (12/10/23)
FGs Attempted	10	Ole Miss (12/10/23)
3-Pt. FGs Made	2	Cal St. Fullerton (11/16/23)
3-Pt. FGs Attempted	5	Cal St. Fullerton (11/16/23)
FTs Made	4	Ole Miss (12/10/23)
FTs Attempted	6	Maine (12/18/23)


SINGLE-GAME CAREER HIGHS

Points	34	at Denver (12/29/22)
Rebounds	9	2x, last vs. Maine (12/18/23)
Assists	9	Calvary (12/4/21)
Steals	6	at North Dakota (1/19/23)
Blocks	3	2x, last vs. Charlotte (11/20/23)
FGs Made	12	at Denver (12/29/22)
FGs Attempted	29	at Denver (12/29/22)
3-Pt. FGs Made	3	at Denver (12/29/22)
3-Pt. FGs Attempted	8	at Denver (12/29/22)
FTs Made	11	Idaho St. (11/29/22)
FTs Attempted	16	at North Dakota St. (1/21/23)

CAREE	R STA	\TS																		
				Field G	oals	3-Poii	nt	F-Throws Rebounds								Scoring				
SEASON	TEAM	GP-GS	MIN/AVG	FG-FGA	FG%	3FG-3FGA	3FG%	FT-FTA	FT%	OFF	DEF	TOT	AVG	PF-FO	Α	то	BLK	STL	PTS	AVG
2021-22	KC	30-7	702/23.4	55-95	.579	0-15	.000	34-62	.548	22	65	87	2.9	107-9	65	30	14	26	144	4.8
2022-23	KC	29-28	1006/34.7	172-415	.414	24-70	.343	125-174	.718	50	95	145	5.0	83-1	77	71	13	59	493	17.0
2023-24	UCF	10-9	279/27.9	28-69	.406	2-13	.154	15-26	.577	9	30	39	3.9	29-1	25	18	5	13	73	7.3
TOTAL FO	R UCF	10-9	279/27.9	28-69	.406	2-13	.154	15-26	.577	9	30	39	3.9	29-1	25	18	5	13	73	7.3
TOTA	AL.	69-44	1987/28.8	255-579	.440	26-98	.265	174-262	.664	81	190	271	3.9	219-11	167	119	32	98	710	10.3

14





21-22: Freshman - UCF 22-23: Sophomore - UCF 23-24: Junior - UCF

SOCIAL MEDIA

© @dariussjohnson3

CAREER HONORS

All Freshman Team
2021-22

2x Rookie of the Week Jan. 24, 2022, Feb. 21, 2022

2x Weekly Honor Roll Dec. 26, Feb. 13

Did You Know?

Major: Hospitality

Favorite pro athlete(s): Damian Lillard, Kevin Durant, Steph Curry

Favorite pro team: Washington Commanders

Pre-game ritual: Nap Favorite movie(s): Rush Hour

Favorite TV show: Power

Favorite music artist: Youngboy Favorite food: Chicken

Second favorite sport: Football

Favorite off-day activity: Sleep

Fun fact: Used to play lacrosse

Hidden talent: Can sing

3 Darius Johnson

Guard | Junior | 6-1 | 200 Boyds, Md. | Episcopal (Va.)

JOHNSON NOTEBOOK

- Posted a career-high 25 points against Charlotte in the Jacksonville Classic championship game, also tallied career high marks in free throws made (10), free throw attempts (12), and field goals attempted (20)
- Later tied his career-high 25 points four games later against Ole Miss
- Reached 200 career assists with an assist against Miami on 11/10/23
- Posted 15 points, four rebounds and four assists in UCF's 2023-24 season opening victory over FIU
- Scored double digits in 14 games in 2022-23, including five with 15 or more.
- Posted a then-career high 24 points in just his second game of the 2022-23 season after missing the first five games due to injury
- Tallied two games with 10 assists (vs. Stetson, 12/21/22; vs. Tulsa 2/11/23), resulting in two double-doubles on the year
- Snatched a steal in all but four of his 25 games in 2022-23, started the year with 10 straight games with a steal
- Named to the AAC All-Freshman Team and earned a pair of AAC Freshman of the Week honors during his rookie campaign.
- Saw action in all 30 games for the Knights in 2021-22, the only freshman and one of four players to do so.
- Prior to arriving at UCF, he earned a four-star ranking by both ESPN and Rivals.
- Was ranked as the 108th best player in his recruiting class by Rivals, along with the 18th best poing guard in the nation and the fourth best player from Virginia.
- Son of UCF Director of Player Development Kelvin Johnson.
- Brother Xavier plays at Southern Illinois, is currently a fifth-year guard and will be playing in his second season with the Salukis after spending three seasons at George Mason. Xavier was named to the MVC All-Defensive Team in 2022-23.

GAME-BY-GAME STATS

_	Tota	ıl	3-Point	ers	Free ti	nrows		Rebo	unds	5										
Opponent	Date	GS	MIN	FG-FGA	PCT	3FG-3FGA	PCT	FT-FTA	PCT	OFF	DEF	тот	AVG	PF	Α	то	BLK	STL	PTS	AVG
FIU	11/06/2023	*	31:19	5-12	.417	3-8	.375	2-4	.500	1	3	4	4.0	3	4	6	0	2	15	15.0
at Miami (FL)	11/10/2023	*	36:37	6-16	.375	1-6	.167	0-0	.000	1	1	2	3.0	2	1	5	0	1	13	14.0
Cal St. Fullerton	11/16/2023	*	31:51	1-6	.167	1-2	.500	0-0	.000	0	4	4	3.3	1	3	2	0	1	3	10.3
vs South Dakota St.	11/19/2023	*	34:00	4-10	.400	0-3	.000	3-5	.600	0	3	3	3.3	4	4	2	0	4	11	10.5
vs Charlotte	11/20/2023	*	40:00	7-20	.350	1-6	.167	10-12	.833	0	6	6	3.8	2	4	5	0	3	25	13.4
Stetson	11/26/2023	*	36:33	4-13	.308	1-4	.250	6-6	1.000	1	4	5	4.0	4	7	4	0	2	15	13.7
Lipscomb	12/02/2023	*	30:30	7-12	.583	3-6	.500	2-2	1.000	0	5	5	4.1	2	3	3	0	2	19	14.4
Jacksonville	12/06/2023	*	11:47	2-5	.400	2-4	.500	0-0	.000	0	1	1	3.8	4	3	0	0	0	6	13.4
Ole Miss	12/10/2023	*	35:41	9-16	.563	2-5	.400	5-8	.625	0	1	1	3.4	2	3	4	1	5	25	14.7
Maine	12/18/2023		22:25	5-6	.833	4-4	1.000	2-2	1.000	0	2	2	3.3	1	3	2	0	1	16	14.8
Totals		9	310:43	50-116	.431	18-48	.375	30-39	.769	3	30	33	3.3	25	35	33	1	21	148	14.8

Player Averages

Games Played	Minutes/ game	Points/ game	FG Pct	3FG Pct	FT Pct	Rebounds/ game	Assists/ game	Turnovers/ game	Assist/Turnover ratio	Steals/ game	Blocks/ game
10	31.1	14.8	43.1	37.5	76.9	3.3	3.5	3.3	1.1	2.1	0.1

MISCELLANEOUS

Situation	'23-'24
Led team in scoring	4
Led team in rebounds	-
Led team in assists	7
Led team in blocks	-
Led team in steals	5
Double-Doubles	-
Double Figure Points	8
5+ Rebounds	3
Double Figure Rebounds	-
20-Point Games	2
30-Point Games	-
3+ Three Pointers	3
5+ Assists	1
3+ Steals	3
3+ Blocks	-

2023-24 GAME HIGHS

Points	25	2x, last vs. Ole Miss (12/10/23)
Rebounds	6	vs. Charlotte (11/20/23)
Assists	7	Stetson (11/26/23)
Steals	5	Ole Miss (12/10/23)
Blocks	1	Ole Miss (12/10/23)
FGs Made	9	Ole Miss (12/10/23)
FGs Attempted	20	vs. Charlotte (11/20/23)
3-Pt. FGs Made	4	Maine (12/18/23)
3-Pt. FGs Attempted	8	FIU (11/6/23)
FTs Made	10	vs. Charlotte (11/20/23)
FTs Attempted	12	vs. Charlotte (11/20/23)

SINGLE-GAME CAREER HIGHS

Points	25	2x, last vs. Ole Miss (12/10/23)
Rebounds	8	ECU (02/20/22)
Assists	10	2x, last vs. Tulsa (2/11/23)
Steals	7	at Wichita State (2/8/23)
Blocks	1	3x, last vs. Ole Miss (12/10/23)
FGs Made	9	2x, last vs. Ole Miss (12/10/23)
FGs Attempted	20	vs. Charlotte (11/20/23)
3-Pt. FGs Made	4	2x, last vs. Maine (12/18/23)
3-Pt. FGs Attempted	9	at Tulane (03/03/22)
FTs Made	10	vs. Charlotte (11/20/23)
FTs Attempted	12	vs. Charlotte (11/20/23)

CAREER STATS

				Field G	oals	3-Poi	nt	F-Thro		Rebo	unds								ring	
SEASON	TEAM	GP-GS	MIN/AVG	FG-FGA	FG%	3FG-3FGA	3FG%	FT-FTA	FT%	OFF	DEF	TOT	AVG	PF-FO	Α	то	BLK	STL	PTS	AVG
2021-22	UCF	30-13	709/23.6	64-195	.328	26-87	.299	39-53	.736	16	84	100	3.3	62-2	89	59	1	30	193	6.4
2022-23	UCF	25-22	773/30.9	89-231	.385	28-104	.269	43-50	.860	17	59	76	3.0	65-4	106	61	2	55	249	10.0
2023-24	UCF	10-9	311/31.1	50-116	.431	18-48	.375	30-39	.769	3	30	33	3.3	25-0	35	33	1	21	148	14.8
TOT	AL	65-44	1793/27.6	203-542	.375	72-239	.301	112-142	.789	36	173	209	3.2	152-6	230	153	4	106	590	9.1







23-24: Freshman - UCF

SOCIAL MEDIA

@ @comeh5

y @comeh_emuobor

Did You Know?

Major: Undecided Favorite pro athlete: Victor Oladipo Favorite pro team: Los Angeles Lakers Pre-game ritual: Nap Favorite movie: Madagascar Favorite TV show: Martin Favorite music artist: Drake Favorite food: Pasta

Favorite off-day activity: Sleep Fun fact: Likes animals Hidden talent: Can dance

Second favorite sport: Soccer

MISCELLANEOUS

Situation	'23-'24
Led team in scoring	-
Led team in rebounds	-
Led team in assists	-
Led team in blocks	-
Led team in steals	-
Double-Doubles	-
Double Figure Points	-
5+ Rebounds	-
Double Figure Rebounds	-
20-Point Games	-
30-Point Games	-
3+ Three Pointers	-
5+ Assists	-
3+ Steals	-
3+ Blocks	-

Comeh Emuobor Guard | Freshman | 6-5 | 205 Raleigh, N.C. | Brewster Academy

EMUOBOR NOTEBOOK

• Scored his first collegiate points on a three-pointer against Cal St. Fullerton on 11/16/23, added two free throws to tally five points in his third collegiate game.

- Made his collegiate debut in UCF's 2023-24 season opening win over FIU on 11/6/23, seeing 6:18 of game action and grabbing a rebound.
- A three-star small forward recruit ranked No. 7 in North Carolina and No. 41 at his position according to 247 Sports
- A top 200 national recruit according to 247 Sports' composite ranking
- Transferred to Brewster Academy in New Hampshire for his senior season
- Was North Carolina All-State in his sophomore and junior seasons, spending both at Ravenscroft High in Raleigh.
- Averaged 17.1 points, 8.0 rebounds and 3.5 assists per game in his junior year at Ravenscroft.
- Was named TISAC (Triangle Independent School Athletic Conference) MVP after his sophomore campaign
- Saw time on varsity his freshman season at Enloe High School, located in Raleigh, North Carolina.

GAME-BY-GAME STATS

				Total		3-Pointers		Free throws			Rebo	und	s						
Opponent	Date	GS	MIN	FG-FGA	PCT	3FG-3FGA	PCT	FT-FTA	PCT	OFF	DEF	тот	AVG	PF /	A TO	BLK	STL	PTS	AVG
FIU	11/06/2023		06:18	0-2	.000	0-1	.000	0-0	.000	0	1	1	1.0	1	0 0	0	0	0	0.0
at Miami (FL)	11/10/2023		02:06	0-1	.000	0-0	.000	0-0	.000	0	0	0	0.5	0	0 0	0	0	0	0.0
Cal St. Fullerton	11/16/2023		03:41	1-1	1.000	1-1	1.000	2-2	1.000	0	1	1	0.7	1	0 0	0	0	5	1.7
vs Charlotte	11/20/2023		04:00	0-1	.000	0-1	.000	0-0	.000	0	0	0	0.5	0	0 0	0	0	0	1.3
Lipscomb	12/02/2023		12:21	2-5	.400	1-1	1.000	0-0	.000	1	1	2	0.8	0) 1	0	0	5	2.0
Jacksonville	12/06/2023		12:21	1-4	.250	0-1	.000	0-0	.000	0	3	3	1.2	2	1 0	0	1	2	2.0
Maine	12/18/2023		09:29	2-4	.500	0-1	.000	0-0	.000	0	0	0	1.0	2	0 0	0	0	4	2.3
Totals		0	50:16	6-18	.333	2-6	.333	2-2	1.000	1	6	7	1.0	6	l 1	0	1	16	2.3

Player Averages

i luyel r	verages										
Games Played	Minutes/ game	Points/ game	FG Pct	Pct	FT Pct	Rebounds/ game	Assists/ game	Turnovers/ game	Assist/Turnover ratio	Steals/ game	Blocks/ game
7	7.2	2.3	33.3	33.3	100.0	1.0	0.1	0.1	1.0	0.1	0.0

2023-24 GAME HIGHS

Points	5	2x, last vs. Lipscomb (12/2/23)
Rebounds	3	Jacksonville (12/6/23)
Assists	1	Jacksonville (12/6/23)
Steals	1	Jacksonville (12/6/23)
Blocks	N/A	-
FGs Made	2	2x, last vs. Maine (12/18/23)
FGs Attempted	5	Lipscomb (12/2/23)
3-Pt. FGs Made	1	2x, last vs. Lipscomb (12/2/23)
3-Pt. FGs Attempted	1	6x, last vs. Maine (12/18/23)
FTs Made	2	Cal St. Fullerton (11/16/23)
FTs Attempted	2	Cal St. Fullerton (11/16/23)

SINGLE-GAME CAREER HIGHS

Points	5	2x, last vs. Lipscomb (12/2/23)
Rebounds	3	Jacksonville (12/6/23)
Assists	1	Jacksonville (12/6/23)
Steals	1	Jacksonville (12/6/23)
Blocks	N/A	-
FGs Made	2	2x, last vs. Maine (12/18/23)
FGs Attempted	5	Lipscomb (12/2/23)
3-Pt. FGs Made	1	2x, last vs. Lipscomb (12/2/23)
3-Pt. FGs Attempted	1	6x, last vs. Maine (12/18/23)
FTs Made	2	Cal St. Fullerton (11/16/23)
FTs Attempted	2	Cal St. Fullerton (11/16/23)

CAREER	STA	NTS																		
					ioals	3-Point		F-Throws		Rebounds									Sco	ring
SEASON	ГЕАМ	GP-GS	MIN/AVG	FG-FGA	FG%	3FG-3FGA	3FG%	FT-FTA	FT%	OFF	DEF	TOT	AVG	PF-FO	Α	то	BLK	STL	PTS	AVG
2023-24	UCF	7-0	50/7.2	6-18	.333	2-6	.333	2-2	1.000	1	6	7	1.0	6-0	1	1	0	1	16	2.3
TOTA	L	7-0	50/7.2	6-18	.333	2-6	.333	2-2	1.000	1	6	7	1.0	6-0	1	1	0	1	16	2.3

16





5 Omar Paune Forward | Fifth Year | 6-10 | 228 Kissimmee, Fla. | Montverde Academy | Jacksonville/Illinois/Florida

Forward | Fifth Year | 6-10 | 228

PAYNE NOTEBOOK

- Snatched a career-high three steals against South Dakota St. (11/19/23)
- Played 15 minutes in his UCF debut on 11/6/23, snagging a team-leading six rebounds, sinking four points, swatting two blocks and adding a steal
 • Led Jacksonville in field goal percentage (.598) and blocks (26) last season
- Played in 25 games with Jacksonville last season, starting nine
- Scored double-digits twice last season with Jacksonville
- Recorded second career double-double, with 17 points and 10 rebounds vs. Voorhees
- Was on NCAA Tournament teams with Illinois (2021-22) and Florida (2020-21)
- Three points in NCAA Tournament first-round win over Chattanooga (3/18/22) with Illinois
- Helped Montverde to a 22-3 record and a semifinal appearance in the GEICO Nationals in the 2018-19 season
- Prior to enrolling at Montverde Academy for his senior year, played at Osceola High School in Kissimmee, Florida for three years and helped the team to the 2017 Class 9A state championship and a 28-2 record
- Top-50 recruit in Class of 2019 ranked No. 44 by ESPN and No. 45 by 247Sports Composite

COLLEGE PATH

19-20: Freshman - Florida 20-21: Sophomore - Florida 21-22: Junior - Illinois 22-23: Senior - Jacksonville 23-24: 5th Year - UCF

SOCIAL MEDIA

@ @ogomarpayne **y** @ogomarpayne

Did You Know?

Major: Communications Favorite pro athlete: LeBron James Favorite pro team: Miami Heat Pre-game ritual: Listen to music Favorite movie: The Conjuring Favorite TV show: Family Guy Favorite music artist: Kodak Black Favorite food: Lasagna Second favorite sport: Football Favorite off-day activity: Playing NBA 2K Fun fact: Elite NBA 2K player Hidden talent: Excellent chef

GAME-BY-GAME STATS

					Total		3-Pointers		Free throws											
Opponent	Date	GS	MIN	FG-FGA	PCT	3FG-3FGA	PCT	FT-FTA	PCT	OFF	DEF	тот	AVG	PF	Α	то	BLK	STL	PTS	AVG
FIU	11/06/2023	*	15:05	1-2	.500	0-0	.000	2-2	1.000	2	4	6	6.0	5	0	0	2	1	4	4.0
at Miami (FL)	11/10/2023	*	15:43	2-2	1.000	0-0	.000	0-0	.000	1	4	5	5.5	5	0	0	1	0	4	4.0
Cal St. Fullerton	11/16/2023	*	13:26	1-2	.500	0-0	.000	2-4	.500	1	2	3	4.7	3	0	1	0	1	4	4.0
vs South Dakota St.	11/19/2023	*	20:00	4-4	1.000	0-0	.000	2-2	1.000	1	2	3	4.3	1	0	0	2	3	10	5.5
vs Charlotte	11/20/2023	*	13:00	2-5	.400	0-0	.000	2-2	1.000	1	1	2	3.8	3	0	1	2	2	6	5.6
Stetson	11/26/2023	*	17:39	1-1	1.000	0-0	.000	2-2	1.000	0	1	1	3.3	3	0	0	1	0	4	5.3
Lipscomb	12/02/2023	*	04:20	1-1	1.000	0-0	.000	0-0	.000	0	0	0	2.9	4	0	0	0	0	2	4.9
Jacksonville	12/06/2023	*	17:59	2-4	.500	1-1	1.000	2-2	1.000	2	7	9	3.6	2	3	3	1	2	7	5.1
Ole Miss	12/10/2023	*	23:48	2-2	1.000	0-0	.000	2-4	.500	4	6	10	4.3	3	2	0	2	0	6	5.2
Maine	12/18/2023	*	12:56	2-2	1.000	1-1	1.000	0-0	.000	1	2	3	4.2	2	1	2	3	0	5	5.2
Totals		10	153:56	18-25	.720	2-2	1.000	14-18	.778	13	29	42	4.2	31	6	7	14	9	52	5.2

Player Averages

l	Games Played	Minutes/ game	Points/ game	FG Pct	3FG Pct FT Pct		Rebounds/ game	Assists/ game	Turnovers/ game	Assist/Turnover ratio	Steals/ game	Blocks/ game
ı	10	15.4	5.2	72.0	100.0	77.8	4.2	0.6	0.7	0.9	0.9	1.4

MISCELLANEOUS

Situation	<u> </u>
Led team in scoring	-
Led team in rebounds	2
Led team in assists	1
Led team in blocks	2
Led team in steals	-
Double-Doubles	-
Double Figure Points	1
5+ Rebounds	4
Double Figure Rebounds	1
20-Point Games	-
30-Point Games	-
3+ Three Pointers	-
5+ Assists	-
3+ Steals	1
3+ Blocks	1

2023-24 GAME HIGHS

Points	10	vs. South Dakota St. (11/19/23)
Rebounds	10	Ole Miss (12/10/23)
Assists	3	Jacksonville (12/6/23)
Steals	3	vs. South Dakota St. (11/19/23)
Blocks	3	Maine (12/18/23)
FGs Made	4	vs. South Dakota St. (11/19/23)
FGs Attempted	5	vs. Charlotte (11/20/23)
3-Pt. FGs Made	1	2x, last vs. Maine (12/18/23)
3-Pt. FGs Attempted	1	2x, last vs. Maine (12/18/23)
FTs Made	2	7x, last vs. Ole Miss (12/10/23)
FTs Attempted	4	2x, last vs. Ole Miss (12/10/23)

SINGLE-GAME CAREER HIGHS

Points	19	Auburn (1/18/20)
Rebounds	11	Auburn (1/18/20)
Assists	3	2x, last vs. Jacksonville (12/6/23)
Steals	3	vs. South Dakota St. (11/19/23)
Blocks	5	Tennessee (1/19/21)
FGs Made	9	Auburn (1/18/20)
FGs Attempted	10	Voorhees (11/20/22)
3-Pt. FGs Made	1	3x, last vs. Maine (12/18/23)
3-Pt. FGs Attempted	1	3x, last vs. Maine (12/18/23)
FTs Made	4	at Nebraska (1/11/22)
FTs Attempted	6	Voorhees (11/20/22)

17

CAREER STATS

				Field G	oals	3-Poi	3-Point		F-Throws		Rebo	unds							Scoring	
SEASON	TEAM	GP-GS	MIN/AVG	FG-FGA	FG%	3FG-3FGA	3FG%	FT-FTA	FT%	OFF	DEF	TOT	AVG	PF-FO	Α	то	BLK	STL	PTS	AVG
2019-20	UF	30-7	452/15.1	51-83	.614	0-0	.000	13-35	.371	54	53	107	3.6	66-1	7	18	34	8	115	3.8
2020-21	UF	24-8	375/15.6	39-52	.750	0-0	.000	12-21	.571	29	47	76	3.2	58-0	9	14	29	10	90	3.8
2021-22	Illini	32-3	240/7.5	21-34	.618	0-0	.000	15-28	.536	19	34	53	1.7	58-1	5	18	24	3	57	1.8
2022-23	JVille	25-9	424/17.0	52-87	.598	1-1	1.000	15-26	.577	23	57	80	3.2	41-0	13	20	26	8	120	4.8
2023-24	UCF	10-10	154/15.4	18-25	.720	2-2	1.000	14-18	.778	13	29	42	4.2	31-2	6	7	14	9	52	5.2
TOTAL FO	OR UCF	10-10	154/15.4	18-25	.720	2-2	1.000	14-18	.778	13	29	42	4.2	31-2	6	7	14	9	52	5.2
TOTAL		121-37	1645/13.6	181-281	.644	3-3	1.000	69-128	.539	138	220	358	3.0	254-4	40	77	127	38	434	3.6









Mintautas Mockus Guard/Forward | Freshman | 6-7 | 191 Klaipeda, Lithuania | Klaipeda Vetrunges Gym

- Made his UCF debut in the team's 11/6/23 season opener against FIU, playing seven minutes, scoring two points while grabbing a rebound and steal
- Was the leading scorer among all attendees at the NBA Academy Games in July 2023 in Atlanta, Georgia
- Played in international basketball leagues from 2020-23 in Lithuania and Spain • Played in the top two leagues in Lithuania, playing 25 games in the Lithuanian
- Basketball League with Prienai and 40 in the second tier for Kretingos Kretinga and Klaipedos Neptunas-Akvaservis

• Remained in his home country into 2023 and made the jump to the third tier of

Spanish basketball, LEB Plata, and played in nine contests for Clinica Ponferrada • Was a member of the U18 Lithuania national team for the 2021 FIBA U18 European Challengers tournament; playing in five games, averaging 9.0 points, 6.8 rebounds and 4.4 assists while averaging nearly 22.5 minutes while shooting 40.6% from the field

COLLEGE PATH

23-24: Freshman - UCF

SOCIAL MEDIA

@mintas12 **y** @MintasMoc

Did You Know?

Major: Communications Favorite pro athlete: Luka Doncic Favorite pro team: Milwaukee Bucks Pre-game ritual: Listen to music Favorite movie: The Batman Favorite TV show: Stranger Things Favorite music artist: Tyler the Creator Favorite food: Chinese Food Second favorite sport: Soccer Favorite off-day activity: Video games Fun fact: Likes to swim Hidden talent: Can speak four languages

GAME-BY-GAME STATS

						3-Point	3-Pointers		Free throws		Rebounds								
Opponent	Date	GS	MIN	FG-FGA	PCT	3FG-3FGA	PCT	FT-FTA	PCT	OFF	DEF	тот	AVG	PF	ΑТ	O BLK	STL	PTS /	AVG
FIU	11/06/2023		07:00	1-4	.250	0-3	.000	0-0	.000	1	0	1	1.0	2	0	0 0	1	2	2.0
at Miami (FL)	11/10/2023		01:38	0-0	.000	0-0	.000	0-0	.000	0	0	0	0.5	1	0	1 0	0	0	1.0
Cal St. Fullerton	11/16/2023		03:41	0-1	.000	0-1	.000	0-0	.000	0	1	1	0.7	0	0	0 0	0	0	0.7
vs Charlotte	11/20/2023		02:00	0-1	.000	0-1	.000	0-0	.000	0	1	1	0.8	0	0	0 0	0	0	0.5
Lipscomb	12/02/2023		02:46	0-1	.000	0-0	.000	0-0	.000	0	1	1	0.8	0	0	1 0	0	0	0.4
Jacksonville	12/06/2023		03:16	1-1	1.000	1-1	1.000	0-1	.000	0	1	1	0.8	0	0	0 0	0	3	0.8
Totals		0	20:21	2-8	.250	1-6	.167	0-1	.000	1	4	5	0.8	3	0	2 0	1	5	8.0

Player Averages

. ,											
Games Played					FG PCT		Assist/Turnover ratio	Steals/ game	Blocks/ game		
6	3.4	0.8	25.0	16.7	0.0	0.8	0.0	0.3	0.0	0.2	0.0

MISCELLANEOUS

MISCELLANEO	00
Situation	<u> </u>
Led team in scoring	-
Led team in rebounds	-
Led team in assists	-
Led team in blocks	-
Led team in steals	-
Double-Doubles	-
Double Figure Points	-
5+ Rebounds	-
Double Figure Rebounds	-
20-Point Games	-
30-Point Games	-
3+ Three Pointers	-
5+ Assists	-
3+ Steals	-
3+ Blocks	-

2023-24 GAME HIGHS

Points	3	Jacksonville (12/6/23)
Rebounds	1	5x, last vs. Jacksonville (12/6/23)
Assists	N/A	-
Steals	1	FIU (11/6/23)
Blocks	N/A	-
FGs Made	1	2x, last vs. Jacksonville (12/6/23)
FGs Attempted	4	FIU (11/6/23)
3-Pt. FGs Made	1	Jacksonville (12/6/23)
3-Pt. FGs Attempted	3	FIU (11/6/23)
FTs Made	N/A	-
FTs Attempted	1	Jacksonville (12/6/23)

SINGLE-GAME CAREER HIGHS

Points	3	Jacksonville (12/6/23)
Rebounds	1	5x, last vs. Jacksonville (12/6/23)
Assists	N/A	-
Steals	1	FIU (11/6/23)
Blocks	N/A	=
FGs Made	1	2x, last vs. Jacksonville (12/6/23)
FGs Attempted	4	FIU (11/6/23)
3-Pt. FGs Made	1	Jacksonville (12/6/23)
3-Pt. FGs Attempted	3	FIU (11/6/23)
FTs Made	N/A	-
FTs Attempted	1	lacksonville (12/6/23)

CAREER STATS

				Field G	ioals	3-Point		F-Throws		Rebounds									Scoring
SEASON	TEAM	GP-GS	MIN/AVG	FG-FGA	FG%	3FG-3FGA	3FG%	FT-FTA	FT%	OFF	DEF	тот	AVG	PF-FO	Α	то	BLK	STL	PTS AVG
2023-24	UCF	6-0	20/3.4	2-8	.250	1-6	.167	0-1	.000	1	4	5	0.8	3-0	0	2	0	1	5 0.8
TOTA	۱L	6-0	20/3.4	2-8	.250	1-6	.167	0-1	.000	1	4	5	0.8	3-0	0	2	0	1	5 0.8





19-20: Freshman - Ohio State 20-21: Sophomore - Ohio State 21-22: Junior - San Jose State 22-23: Senior - San Jose State 23-24: 5th Year - UCF

SOCIAL MEDIA

@ibrahimaa diallo

Did You Know?

Major: Communications Favorite pro athlete: Joel Embiid Favorite pro team: Los Angeles Lakers Pre-game ritual: Pray, talk to parents, nap, eat and listen to music Favorite movie: Black Panther Favorite TV show: Money Heist Favorite music artist: Burna Boy

Second favorite sport: Soccer Favorite off-day activity: Sleeping and watching Disney+

Favorite food: Jollof Rice

Hidden talent: Very good at soccer

MISCELLANEOUS

Situation	<u> </u>
Led team in scoring	-
Led team in rebounds	4
Led team in assists	1
Led team in blocks	8
Led team in steals	-
Double-Doubles	1
Double Figure Points	1
5+ Rebounds	5
Double Figure Rebounds	1
20-Point Games	-
30-Point Games	-
3+ Three Pointers	-
5+ Assists	-
3+ Steals	1
3+ Blocks	5

Ibrahima Diallo Forward | 5th Year | 7-0 | 246 Saly, Senegal | Prolific Prep (Calif.) | San Jose State/Ohio State

DIALLO NOTEBOOK

• Earned his first double-double as a Knight with 10 points and 14 rebounds against Charlotte in the Jacksonville Classic; added three blocks and three steals.

 Led UCF in rebounding and blocks with eight and five respectively against Cal St. Fullerton on 11/16/23, a game where UCF held the Titans to 44 points.

• Played in 11 minutes in UCF's 11/6/23 season opener, leading the team with three blocks, tallying seven points and three rebounds

• Started all 35 games at center in 2022-23 and averaged 6.0 points and 6.0 rebounds per game

• One of the nation's best players in blocking shots at 1.66 pg, ranking 51st in the

• Set the Provident Credit Union Event Center (San Jose State's home arena)

record with eight blocks in the win over Alabama State

• Third on San Jose State's single-season blocked shots list with 58, a mark that ranked him 40th nationally

• Ranked seventh in all-time blocked shots prior to leaving San Jose State with 78 in 48 games played

• His eight blocks against Alabama State were tied for the second-highest total in a game in 2022-23

• Played a total of 13 games, seeing 51 minutes of action in his freshman and sophomore seasons at Ohio State

• Arrived in the United States from Senegal in 2016, while he was in high school

GAME-BY-GAME STATS

				Total		3-Pointers		Free throws		s Rebounds										
Opponent	Date	GS	MIN	FG-FGA	PCT	3FG-3FGA	PCT	FT-FTA	PCT	OFF	DEF	тот	AVG	PF	Α	то	BLK	STL	PTS	AVG
FIU	11/06/2023		10:37	3-4	.750	0-0	.000	1-1	1.000	1	2	3	3.0	0	0	0	3	1	7	7.0
at Miami (FL)	11/10/2023		24:17	4-5	.800	0-0	.000	1-2	.500	2	2	4	3.5	2	1	0	1	0	9	8.0
Cal St. Fullerton	11/16/2023		22:53	4-7	.571	0-0	.000	0-0	.000	1	7	8	5.0	2	1	0	5	1	8	8.0
vs South Dakota St.	11/19/2023		15:00	3-4	.750	0-0	.000	0-0	.000	0	5	5	5.0	5	0	1	3	0	6	7.5
vs Charlotte	11/20/2023		29:00	4-7	.571	0-0	.000	2-4	.500	6	8	14	6.8	2	0	1	3	3	10	8.0
Stetson	11/26/2023		16:19	1-3	.333	0-0	.000	2-8	.250	1	4	5	6.5	1	0	2	2	0	4	7.3
Lipscomb	12/02/2023		21:06	2-3	.667	0-0	.000	1-4	.250	4	5	9	6.9	2	0	3	1	1	5	7.0
Jacksonville	12/06/2023		07:46	1-1	1.000	0-0	.000	1-2	.500	2	2	4	6.5	2	1	1	2	0	3	6.5
Ole Miss	12/10/2023		13:09	0-2	.000	0-0	.000	1-2	.500	3	0	3	6.1	3	0	2	1	1	1	5.9
Maine	12/18/2023		15:19	1-2	.500	0-0	.000	3-4	.750	0	3	3	5.8	0	1	0	4	0	5	5.8
Totals		0	175:26	23-38	.605	0-0	.000	12-27	.444	20	38	58	5.8	19	4	10	25	7	58	5.8

Player Averages

•	_										
Games Played	Minutes/ game	Points/ game	FG Pct	3FG Pct	FT Pct	Rebounds/ game	Assists/ game	Turnovers/ game	Assist/Turnover ratio	Steals/ game	Blocks/ game
10	17.5	5.8	60.5	0.0	44.4	5.8	0.4	1.0	0.4	0.7	2.5

2023-24 GAME HIGHS

Points	10	vs. Charlotte (11/20/23)
Rebounds	14	vs. Charlotte (11/20/23)
Assists	1	4x, last vs. Maine (12/18/23)
Steals	3	vs. Charlotte (11/20/23)
Blocks	5	Cal St. Fullerton (11/16/23)
FGs Made	4	3x, last vs. Charlotte (11/20/23)
FGs Attempted	7	2x, last vs. Charlotte (11/20/23)
3-Pt. FGs Made	N/A	-
3-Pt. FGs Attempted	N/A	-
FTs Made	3	Maine (12/18/23)
FTs Attempted	8	Stetson (11/26/23)

SINGLE-GAME CAREER HIGHS

PUIILS	10	at California Daptist (11/10/21)
Rebounds	15	Boise State (2/25/23)
Assists	3	at Santa Clara (12/10/22)
Steals	3	2x, last vs. Charlotte (11/20/23)
Blocks	8	Alabama State (11/15/22)
FGs Made	7	2x, last vs. New Mexico (2/20/22)
FGs Attempted	11	New Mexico (2/20/22)
3-Pt. FGs Made	N/A	-
3-Pt. FGs Attempted	1	at Utah State (1/21/23)
FTs Made	7	Northern Colorado (11/23/21)
FTs Attempted	8	2x, last vs. Stetson (11/26/23)

at California Rantist (11/18/21)


19

CAREER STATS

				Field Goals		3-Point		F-Throws		Rebounds									Scoring	
SEASON	TEAM	GP-GS	MIN/AVG	FG-FGA	FG%	3FG-3FGA	3FG%	FT-FTA	FT%	OFF	DEF	TOT	AVG	PF-FO	Α	то	BLK	STL	PTS	AVG
2019-20	OSU	8-0	41/5.2	5-13	.385	0-0	.000	0-2	.000	8	7	15	1.9	6-0	0	4	3	0	10	1.3
2020-21	OSU	5-0	10/2.1	0-2	.000	0-0	.000	1-4	.250	3	1	4	0.8	0-0	0	0	1	0	1	0.2
2021-22	SJSU	13-12	287/22.1	44-88	.500	0-0	.000	13-36	.361	35	59	94	7.2	44-3	2	31	20	11	101	7.8
2022-23	SJSU	35-35	609/17.4	88-150	.587	0-1	.000	35-67	.522	77	133	210	6.0	89-1	16	41	58	12	211	6.0
2023-24	UCF	10-0	175/17.5	23-38	.605	0-0	.000	12-27	.444	20	38	58	5.8	19-1	4	10	25	7	58	5.8
TOTAL FO	R UCF	10-0	175/17.5	23-38	.605	0-0	.000	12-27	.444	20	38	58	5.8	19-1	4	10	25	7	58	5.8
TOTA	AL.	71-47	1123/15.8	160-291	.550	0-1	.000	61-136	.449	143	238	381	5.4	158-5	22	86	107	30	381	5.4







20-21: Freshman - Boston College **21-22:** Sophomore - Boston College 22-23: Junior - Boston College 23-24: Senior - UCF

SOCIAL MEDIA

@demarrlangford ir **y** @langford demarr

Did You Know?

Maior: Communications Favorite pro athlete: Russell Westbrook Favorite pro team: Baltimore Ravens Pre-game ritual: Listen to music and eat

Favorite movie: The SpongeBob Movie Favorite TV show: Family Guy Favorite music artist: Juice Wrld Favorite food: His mom's mac and cheese Second favorite sport: Football Favorite off-day activity: Sleeping Fun fact: Thinks if he grew up in a warmer state he'd be playing football Hidden talent: Enjoys fishing

MISCELLANEOUS

Situation	<u> </u>
Led team in scoring	-
Led team in rebounds	-
Led team in assists	-
Led team in blocks	-
Led team in steals	1
Double-Doubles	-
Double Figure Points	-
5+ Rebounds	-
Double Figure Rebounds	-
20-Point Games	-
30-Point Games	-
3+ Three Pointers	-
5+ Assists	-
3+ Steals	1
3+ Blocks	-

12 DeMarr Langford Jr. Guard | Senior | 6-5 | 230 Worcester, Mass. | Brewster Academy | Boston College

LANGFORD NOTEBOOK

- Made his UCF debut in the team's 11/6/23 season opening victory over FIU. getting the start and playing in 27 minutes, earning five points and two steals • Played in 23 games, starting in 15 and playing 651 minutes in 2022-23 for
- Averaged 7.0 points per game and shot 44.2% (65-for-147) from the field and added 2.8 rebounds and 1.8 assists per game
- Scored a season-high 20 points on the road at No. 16 Miami on 1/11/23 Had seven games in which he scored double-digit points in 2022-23
- Played in 32 games, starting in 30 and averaging 34.7 minutes per game in
- 2021-22 for Boston College; had 19 games in double-digit scoring.
- Averaged 11.3 points per game and shot 45.6% (140-for-307) from the field, both career highs; also averaged 4.8 rebounds and 2.3 assists per game
- Scored a career-high 23 points against Notre Dame on 2/16/22
- Was a consensus top-100 rated recruit; ranked 97th on ESPN 100 list, ranking third among all players in New Hampshire
- Younger brother of former Providence and Boston Colloge guard Makai Ashton-Langford, spending two seasons with Providence from 2017-19 and four with Boston College from 2019-23, finishing his career with 142 games played and a 39.7% clip from the field, averaging 8.3 points per game

GAME-BY-GAME STATS

				Total		3-Pointers		Free throws		s Rebounds										
Opponent	Date	GS	MIN	FG-FGA	PCT	3FG-3FGA	PCT	FT-FTA	PCT	OFF	DEF	тот	AVG	PF	Α	TO E	3LK	STL	PTS	AVG
FIU	11/06/2023	*	26:06	2-4	.500	0-0	.000	1-4	.250	0	1	1	1.0	3	3	0	0	2	5	5.0
at Miami (FL)	11/10/2023	*	25:21	2-8	.250	0-0	.000	0-0	.000	0	2	2	1.5	1	1	2	0	3	4	4.5
Cal St. Fullerton	11/16/2023	*	07:21	0-0	.000	0-0	.000	0-0	.000	0	0	0	1.0	0	0	1	0	0	0	3.0
Jacksonville	12/06/2023		11:50	3-4	.750	0-0	.000	1-2	.500	1	0	1	1.0	1	0	0	0	0	7	4.0
Ole Miss	12/10/2023		05:24	0-0	.000	0-0	.000	0-0	.000	0	1	1	1.0	1	0	2	0	0	0	3.2
Maine	12/18/2023	*	17:07	0-2	.000	0-0	.000	0-0	.000	3	2	5	1.7	0	0	0	0	0	0	2.7
Totals		4	93:09	7-18	.389	0-0	.000	2-6	.333	4	6	10	1.7	6	4	5	0	5	16	2.7

Player Averages

Games Played	Minutes/ game	Points/ game	FG Pct	3FG Pct	FT Pct	Rebounds/ game	Assists/ game	Turnovers/ game	Assist/Turnover ratio	Steals/ game	Blocks/ game
6	15.5	2.7	38.9	0.0	33.3	1.7	0.7	0.8	0.8	0.8	0.0

2023-24 GAME HIGHS

Points

5	Maine (12/18/23)
3	FIU (11/6/23)
3	at Miami (11/10/23)
N/A	-
3	Jacksonville (12/6/23)
8	at Miami (11/10/23)
N/A	-
N/A	-
1	2x, last vs. Jacksonville (12/6/23)
4	FIU (11/6/23)
	3 N/A 3 8 N/A N/A

SINGLE-GAME CAREER HIGHS

Points Rebounds	23 11	at Notre Dame (2/16/22) Clemson (2/26/22)
Assists	8	Notre Dame (1/3/23)
Steals	4	2x, last at NC State (2/23/22)
Blocks	3	at Clemson (1/15/22)
FGs Made	10	2x, last at Miami (1/11/23)
FGs Attempted	15	Pittsburgh (1/30/22)
3-Pt. FGs Made	1	16x, last vs. Virginia (2/22/23)
3-Pt. FGs Attempted	5	Villanova (12/20/22)
FTs Made	9	Notre Dame (2/27/21)
FTs Attempted	11	Notre Dame (2/27/21)

CARFER STATS

	, in zero o i , i i o																					
				Field Goals		3-Point		F-Throws		Rebounds						Scoring						
SEASON	TEAM	GP-GS	MIN/AVG	FG-FGA	FG%	3FG-3FGA	3FG%	FT-FTA	FT%	OFF	DEF	TOT	AVG	PF-FO	Α	то	BLK	STL	PTS	AVG		
2020-21	ВС	18-9	459/25.5	39-95	.411	4-17	.235	39-52	.750	27	49	76	4.2	24-0	25	35	0	20	121	6.7		
2021-22	ВС	32-30	1110/34.7	140-307	.456	7-26	.269	75-112	.670	48	107	155	4.8	40-0	73	49	16	35	362	11.3		
2022-23	ВС	23-15	651/28.3	65-147	.442	5-19	.263	25-35	.714	21	43	64	2.8	32-1	42	36	6	10	160	7.0		
2023-24	UCF	6-4	93/15.5	7-18	.389	0-0	.000	2-6	.333	4	6	10	1.7	6-0	4	5	0	5	16	2.7		
TOTAL FO	R UCF	6-4	93/15.5	7-18	.389	0-0	.000	2-6	.333	4	6	10	1.7	6-0	4	5	0	5	16	2.7		
TOTA	AL	79-58	2313/29.3	251-567	.443	16-62	.258	141-205	.688	100	205	305	3.9	102-1	144	125	22	70	659	8.3		

Jacksonville (12/6/23)







13 Marchelus Avery Forward | Setilor | 0-7 | 210 Richmond, Va. | Central Pointe Post Grad New Mexico State/Northwest Florida State

Forward | Senior | 6-7 | 210 New Mexico State/Northwest Florida State

AVERY NOTEBOOK

- Impressed in his second outing as a Knight, scoring 22 points while making a career-high four three pointers; added two assists and a block
- Made his UCF debut on 11/16/23 against Cal St. Fullerton, scoring nine points while tallying four rebounds and a block in 14 minutes.
- Started seven games for New Mexico State in 2022-23, including five straight contests between December 18-31
- Averaged 8.2 points per game and 4.5 rebounds per game for the Aggies in 2022-23
- Poured in a career-high 26 points versus Northern New Mexico on 11-14 (78.6%)

shooting from the floor

- Finished with double-digits in the scoring column on seven occasions
- Posted double-doubles versus North Carolina A&T (20 points, 10 rebounds) and at Stephen F. Austin (16 points, 10 rebounds)
- Took part in 23 games in 2021-22 and averaged 4.1 points, 2.5 rebounds and 0.6 assists in 11.1 minutes per game; finished season with shooting splits of .446/.313/.667

20-21: Freshman - NW Florida State 21-22: Sophomore - New Mexico State 22-23: Junior - New Mexico State 23-24: Senior - UCF

SOCIAL MEDIA

@chiaveryy **y** @Ballout chii

Did You Know?

Major: Interdisciplinary Studies Favorite pro athlete: Derrick Rose Favorite pro team: Los Angeles Lakers **Pre-game ritual:** Listen to music, eat, stretch Favorite movie: How High Favorite TV show: SpongeBob Favorite music artist: Babyface Ray Favorite food: Chicken nuggets Second favorite sport: Football Favorite off-day activity: Video games Fun fact: Knows how to play the piano Hidden talent: Playing football

MISCELLANEOUS

Situation	<u> </u>
Led team in scoring	1
Led team in rebounds	-
Led team in assists	-
Led team in blocks	1
Led team in steals	1
Double-Doubles	-
Double Figure Points	4
5+ Rebounds	4
Double Figure Rebounds	-
20-Point Games	1
30-Point Games	-
3+ Three Pointers	3
5+ Assists	-
3+ Steals	1
3+ Blocks	-

GAME-BY-GAME STATS

				Tota	al	3-Point	ers	Free tl	nrows		Rebo	unds	5							
Opponent	Date	GS	MIN	FG-FGA	PCT	3FG-3FGA	PCT	FT-FTA	PCT	OFF	DEF	тот	AVG	PF	Α	то	BLK	STL	PTS	AVG
Cal St. Fullerton	11/16/2023		14:01	4-8	.500	1-3	.333	0-2	.000	1	3	4	4.0	1	1	0	1	0	9	9.0
vs South Dakota St.	11/19/2023		30:00	7-16	.438	4-9	.444	4-4	1.000	0	2	2	3.0	2	2	1	1	0	22	15.5
vs Charlotte	11/20/2023		26:00	3-7	.429	0-2	.000	1-2	.500	1	6	7	4.3	1	1	1	1	0	7	12.7
Stetson	11/26/2023		24:51	2-10	.200	1-2	.500	2-2	1.000	3	2	5	4.5	2	3	1	0	0	7	11.3
Lipscomb	12/02/2023	*	25:06	4-9	.444	3-6	.500	1-1	1.000	0	6	6	4.8	1	1	0	2	1	12	11.4
Jacksonville	12/06/2023		18:38	4-7	.571	3-4	.750	1-2	.500	2	2	4	4.7	0	1	0	0	1	12	11.5
Ole Miss	12/10/2023		28:22	2-8	.250	2-6	.333	2-2	1.000	3	1	4	4.6	3	0	0	0	3	8	11.0
Maine	12/18/2023		17:12	5-9	.556	1-1	1.000	1-3	.333	2	4	6	4.8	2	1	0	0	2	12	11.1
Totals		1	184:10	31-74	.419	15-33	.455	12-18	.667	12	26	38	4.8	12	10	3	5	7	89	11.1

Player Averages

,	.re.ages										
Games Played	Minutes/ game	Points/ game	FG Pct	3FG Pct	FT Pct	Rebounds/ game	Assists/ game	Turnovers/ game	Assist/Turnover ratio	Steals/ game	Blocks/ game
8	23.0	11.1	41.9	45.5	66.7	4.8	1.3	0.4	3.3	0.9	0.6

2023-24 GAME HIGHS

Points	22	vs. South Dakota St. (11/19/23)
Rebounds	7	vs. Charlotte (11/20/23)
Assists	3	Stetson (11/26/23)
Steals	3	Ole Miss (12/10/23)
Blocks	2	Lipscomb (12/2/23)
FGs Made	7	vs. South Dakota St. (11/19/23)
FGs Attempted	16	vs. South Dakota St. (11/19/23)
3-Pt. FGs Made	4	vs. South Dakota St. (11/19/23)
3-Pt. FGs Attempted	9	vs. South Dakota St. (11/19/23)
FTs Made	4	vs. South Dakota St. (11/19/23)
FTs Attempted	4	vs. South Dakota St. (11/19/23)

SINGLE-GAME CAREER HIGHS

Points	26	Northern N.M. (12/18/22)
Rebounds	10	2x, last at SFA (1/4/23)
Assists	3	2x, last at Seattle (1/12/23)
Steals	3	Ole Miss (12/10/23)
Blocks	2	4x, last vs. Lipscomb (12/2/23)
FGs Made	11	Northern N.M. (12/18/22)
FGs Attempted	16	vs. South Dakota St. (11/19/23)
3-Pt. FGs Made	4	vs. South Dakota St. (11/19/23)
3-Pt. FGs Attempted	9	vs. South Dakota St. (11/19/23)
FTs Made	5	Texas Permian Basin (12/20/21)
FTs Attempted	7	Texas Permian Basin (12/20/21)

21

CAREER STATS

				Field G	oals	3-Poir	nt	F-Thr	ows		Rebo	unds	,						Sco	ring
SEASO	I TEAM	GP-GS	MIN/AVG	FG-FGA	FG%	3FG-3FGA	3FG%	FT-FTA	FT%	OFF	DEF	TOT	AVG	PF-FO	Α	то	BLK	STL	PTS	AVG
2021-22	NMSU	23-2	257/11.2	33-74	.446	10-32	.313	18-27	.667	21	36	57	2.5	20-0	13	13	7	11	94	4.1
2022-23	NMSU	21-7	388/18.5	65-137	.474	23-55	.418	20-32	.625	36	58	94	4.5	33-0	19	24	5	11	173	8.2
2023-24	UCF	8-1	184/23.0	31-74	.419	15-33	.455	12-18	.667	12	26	38	4.8	12-0	10	3	5	7	89	11.1
TOTAL	FOR UCF	8-1	184/23.0	31-74	.419	15-33	.455	12-18	.667	12	26	38	4.8	12-0	10	3	5	7	89	11.1
ТО	TAL	52-10	829/15.9	129-285	.453	48-120	.400	50-77	.649	69	120	189	3.6	65-0	42	40	17	29	356	6.8









14 Michael Kalina

Guard | Redshirt Freshman | 6-1 | 174 Boca Raton, Fla. | North Broward Prep

KALINA NOTEBOOK

- Scored his first collegiate points against Jacksonville on 12/6/23, a three-pointer in the corner.
- Made his collegiate debut against Cal St. Fullerton, subbing in at the end of UCF's 72-44 victory.
- Played at North Broward Prep in Coconut Grove, Fla.
- Helped Eagles to 28-3 record, best in school history, as senior in 2021-22
- Helped North Broward Prep to #5 state ranking and regional semifinals of Florida 4A state tournament (before loss to Calgary Christian Academy and fellow UCF redshirt freshmen Tyler Hendricks and twin brother Taylor)
- Averaged 10.6 points, 4.1 rebounds, 4.6 assists, 1.9 steals as senior in 2021-22 • Earned first-team all-county and first-team all-district honors as junior in
- Played for coach Casey Wohlleb

COLLEGE PATH

22-23: Freshman - UCF 23-24: Redshirt Freshman - UCF

GAME-BY-GAME STATS

				Tot	al	3-Point	ers	Free th	rows	Re	boun	ds						
Opponent	Date	GS	MIN	FG-FGA	PCT	3FG-3FGA	PCT	FT-FTA	PCT	OFF DE	F TO	T AVG	ΡF	ΑТ	O BLI	(STL	PTS	AVG
Cal St. Fullerton	11/16/2023		00:31	0-0	.000	0-0	.000	0-0	.000	0	0	0.0	0	0	0 (0	0	0.0
Lipscomb	12/02/2023		01:37	0-1	.000	0-0	.000	0-0	.000	0	0	0.0	0	0	0 (0	0	0.0
Jacksonville	12/06/2023		02:03	1-1	1.000	1-1	1.000	0-0	.000	0	0	0.0	0	0	1 1	. 0	3	1.0
Maine	12/18/2023		02:17	0-1	.000	0-0	.000	0-0	.000	0	0	0.0	0	0	0 (0	0	0.8
Totals		0	06:28	1-3	.333	1-1	1.000	0-0	.000	0	0	0.0	0	0	1 1	. 0	3	0.8

SOCIAL MEDIA

@michaelkalinaa **y** @michaelkalina9

Did You Know?

Major: Business Favorite pro athlete: Allen Iverson Favorite pro team: Philadelphia Eagles Pre-game ritual: Nap Favorite movie: Like Mike Favorite TV show: Prison Break Favorite music artist: Bryson Tiller Favorite food: Steak and mac & cheese Second favorite sport: Football Favorite off-day activity: Clothes shopping Fun fact: Tyler and Taylor Hendricks put an end to Michael's high school basketball

Hidden talent: Can do a backflip **MISCELLANEOUS**

Situation	<u> </u>
Led team in scoring	-
Led team in rebounds	-
Led team in assists	-
Led team in blocks	-
Led team in steals	-
Double-Doubles	-
Double Figure Points	-
5+ Rebounds	-
Double Figure Rebounds	-
20-Point Games	-
30-Point Games	-
3+ Three Pointers	-
5+ Assists	-
3+ Steals	-
3+ Blocks	-

Player Averages

i layer z	trei ages										
Games Played	Minutes/ game	Points/ game	FG Pct	3FG Pct	FT Pct	Rebounds/ game	Assists/ game	Turnovers/ game	Assist/Turnover ratio	Steals/ game	Blocks/ game
4	1.6	0.8	33.3	100.0	0.0	0.0	0.0	0.3	0.0	0.0	0.3

2023-24 GAME HIGHS

Free Throws Attempted

Points 3 Jacksonville (12/6/23) Rebounds N/A N/A Assists Steals N/A **Blocks** Jacksonville (12/6/23) Field Goals Made Jacksonville (12/6/23) Field Goals Attempted 3x, last vs. Maine (12/18/23) 3-Point Field Goals Made Jacksonville (12/6/23) 3-Point Field Goals Attempted Jacksonville (12/6/23) Free Throws Made N/A

N/A

SINGLE-GAME CAREER HIGHS

Points

Rebounds N/A N/A Assists Steals N/A Blocks Jacksonville (12/6/23) Field Goals Made Jacksonville (12/6/23) 3x, last vs. Maine (12/18/23) Field Goals Attempted 3-Point Field Goals Made Jacksonville (12/6/23) 3-Point Field Goals Attempted Jacksonville (12/6/23) Free Throws Made N/A Free Throws Attempted N/A

3

Jacksonville (12/6/23)

CAREER STATS

				Field G	ioals	3-Poi	nt	F-Thre	ows	Re	ebou	ınds						Scoring
SEASON TI	EAM GF	P-GS	MIN/AVG	FG-FGA	FG%	3FG-3FGA	3FG%	FT-FTA	FT%	OFF D	EF 1	TOT AVG	PF-FO	Α	то в	LK S	STL	PTS AVG
2023-24 l	JCF 4	1-0	6/1.6	1-3	.333	1-1	1.000	0-0	.000	0	0	0.0	0-0	0	1	1	0	3 0.8
TOTAL	. 4	1-0	6/1.6	1-3	.333	1-1	1.000	0-0	.000	0	0	0.0	0-0	0	1	1	0	3 0.8







Tyler Hendricks Guard | Redshirt Freshman | 6-6 | 190 Fort Lauderdale, Fla. | Calvary Christian Academy

HENDRICKS NOTEBOOK

- Made his collegiate debut in UCF's 11/6/23 season opener, playing 14 minutes. tallying seven points and four rebounds
- Did not see game action during the 2022-23 season, earning a redshirt
- Was one of 12 sets of twins and one of 33 sets of brothers in NCAA Division I college basketball along with Taylor Hendricks in 2022-23
- ESPN and Rivals three-star prospect
- Played for Calvary Christian Academy in Fort Lauderdale, Fla.
- Led Calvary Christian to Florida 3A state championship as a junior and senior in 2020-21 and 2021-22
- Averaged 6.7 points and 3.3 rebounds as senior in 2021-22
- Averaged 5.3 points and 2.7 rebounds as junior in 2020-21
- Played for coach Cilk McSweeney

COLLEGE

22-23: Freshman - UCF 23-24: Redshirt Freshman - UCF

SOCIAL MEDIA

@tylerxhendricks1

Did You Know?

Major: Business Favorite pro athlete: Russell Westbrook Favorite pro team: Utah Jazz Pre-game ritual: Pray Favorite movie: Transformers Favorite TV show: Breaking Bad Favorite music artist: Drake Favorite food: Pizza

Second favorite sport: Football Favorite off-day activity: Watching Netflix Fun fact: Football was the first sport he

played Hidden talent: Can play piano

GAME-BY-GAME STATS

				Tota	al	3-Pointe	ers	Free ti	nrows	ı	Rebo	und	5							
Opponent	Date	GS	MIN	FG-FGA	PCT	3FG-3FGA	PCT	FT-FTA	PCT	OFF	DEF	тот	AVG	PF	Α	то	BLK	STL	PTS	AVG
FIU	11/06/2023		14:16	3-4	.750	1-2	.500	0-0	.000	1	3	4	4.0	2	1	2	0	0	7	7.0
at Miami (FL)	11/10/2023		11:07	0-3	.000	0-1	.000	2-2	1.000	0	0	0	2.0	4	0	0	0	1	2	4.5
Cal St. Fullerton	11/16/2023		11:07	2-4	.500	0-2	.000	2-2	1.000	0	0	0	1.3	4	0	1	0	0	6	5.0
vs South Dakota St.	11/19/2023		12:00	2-3	.667	1-2	.500	0-0	.000	0	0	0	1.0	0	1	0	0	0	5	5.0
vs Charlotte	11/20/2023		07:00	0-0	.000	0-0	.000	0-0	.000	0	1	1	1.0	1	0	1	0	0	0	4.0
Stetson	11/26/2023		03:03	0-1	.000	0-1	.000	0-0	.000	0	0	0	0.8	2	0	1	0	0	0	3.3
Lipscomb	12/02/2023		09:51	2-4	.500	1-2	.500	0-0	.000	2	1	3	1.1	1	0	0	0	0	5	3.6
Jacksonville	12/06/2023		10:00	2-3	.667	2-3	.667	0-1	.000	1	2	3	1.4	0	0	1	0	1	6	3.9
Totals		0	78:24	11-22	.500	5-13	.385	4-5	.800	4	7	11	1.4	14	2	6	0	2	31	3.9

Player Averages

Games Played	Minutes/ game	Points/ game	FG Pct	3FG Pct	FT Pct	Rebounds/ game	Assists/ game	Turnovers/ game	Assist/Turnover ratio	Steals/ game	Blocks/ game
8	9.8	3.9	50.0	38.5	80.0	1.4	0.3	0.8	0.3	0.3	0.0

MISCELLANEOUS

Situation	'23-'24
Led team in scoring	-
Led team in rebounds	-
Led team in assists	-
Led team in blocks	-
Led team in steals	-
Double-Doubles	-
Double Figure Points	-
5+ Rebounds	-
Double Figure Rebounds	-
20-Point Games	-
30-Point Games	-
3+ Three Pointers	-
5+ Assists	-
3+ Steals	-
3+ Blocks	-

2023-24 GAME HIGHS

3-Point Field Goals Made

Points FIU (11/6/23) Rebounds FIU (11/6/23) 4 Assists 2x, last vs. South Dakota St. (11/19/23) 2x, last vs. Jacksonville (12/6/23) Steals Blocks N/A Field Goals Made FIU (11/6/23) Field Goals Attempted 3x, last vs. Lipscomb (12/2/23)

Jacksonville (12/6/23) 3-Point Field Goals Attempted 3 Free Throws Made 2x, last vs. Cal St. Fullerton (11/16/23) Free Throws Attempted 2x, last vs. Cal St. Fullerton (11/16/23)

SINGLE-GAME CAREER HIGHS

Points FIU (11/6/23) Rebounds 4 FIU (11/6/23) Assists 2x, last vs. South Dakota St. (11/19/23) 2x, last vs. Jacksonville (12/6/23) Steals Blocks N/A

Field Goals Made FIU (11/6/23)

Field Goals Attempted 3x, last vs. Lipscomb (12/2/23) 3-Point Field Goals Made Jacksonville (12/6/23) 3-Point Field Goals Attempted Jacksonville (12/6/23)

Free Throws Made 2 2x. last vs. Cal St. Fullerton (11/16/23) 2x, last vs. Cal St. Fullerton (11/16/23) Free Throws Attempted

23

CAREER STATS

				oals	3-Poi	3-Point		3-Point		ows	R	eboı	unds	5						Sco	ring
SEASON TEAM	GP-GS	MIN/AVG	FG-FGA	FG%	3FG-3FGA	3FG%	FT-FTA	FT%	OFF D	EF 1	ГОТ	AVG	PF-FO	Α	TO I	BLK	STL	PTS	AVG		
2023-24 UCF	8-0	78/9.8	11-22	.500	5-13	.385	4-5	.800	4	7	11	1.4	14-0	2	6	0	2	31	3.9		
TOTAL	8-0	78/9.8	11-22	.500	5-13	.385	4-5	.800	4	7	11	1.4	14-0	2	6	0	2	31	3.9		

Jacksonville (12/6/23)









22-23: R-Freshman - UCF 23-24: R-Sophomore - UCF

SOCIAL MEDIA

@poohphaw **y** @PoohphaW10

Did You Know?

Major: Mechanical Engineering / Math Favorite pro athlete: Steve Nash Favorite pro team: San Antonio Spurs Pre-game ritual: Listen to slow music Favorite movie: Whiplash Favorite TV show: Breaking Bad Favorite music artist: Elliott Smith Favorite food: Thai Food Second favorite sport: Soccer Favorite off-day activity: Sleeping Fun fact: Has a black belt in taekwondo Hidden talent: Can play the guitar and sing

MISCELLANEOUS

Situation	<u> </u>
Led team in scoring	-
Led team in rebounds	-
Led team in assists	-
Led team in blocks	-
Led team in steals	-
Double-Doubles	-
Double Figure Points	-
5+ Rebounds	-
Double Figure Rebounds	-
20-Point Games	-
30-Point Games	-
3+ Three Pointers	-
5+ Assists	-
3+ Steals	-
3+ Blocks	-

Poohpha Uarakulnukroh Guard | Redshirt Sophomore | 5-11 | 177 Bangkok, Thailand | Montverde Academy

WARAKULNUKROH NOTEBOOK

- Was a student manager on the 2021-22 UCF squad before becoming a member of the 2022-23 roster as a student-athlete
- Played in seven games, coming off the bench in each and playing a combined 14 minutes in 2022-23
- Made his collegiate debut in the final 3:34 of gameplay against Western Illinois on 11/14/22. He missed his first free throw and made the second
- · Made his first career shot on his first attempt from the floor, a three pointer that rattled in and sent the crowd to their feet
- Was the team MVP and leading scoer on the Varsity/Post Grade Team as a senior at Montverde Academy
- Joined the varsity team in his junior year after moving from Thailand.
- Was a 3x3 National Tournament Champion in Thailand for U-16 as a sophomore
- Was a top 10 tennis player in Thailand and played competitevely in golf and soccer as well
- Born in Bangkok, Thailand, came to the U.S. when he was 15 in August 2019

GAME-BY-	SAME-BY-GAME STATS																			
			Tota	ıl	3-Point	ers	Free th	rows		Rebo	unds	5								
Opponent	Date	GS	MIN	FG-FGA	PCT	3FG-3FGA	PCT	FT-FTA	PCT	OFF	DEF	тот	AVG	ΡF	ΑT	ОВ	LK S	TL P	TS /	٩VG
FIU	11/06/2023		00:38	0-0	.000	0-0	.000	0-0	.000	0	0	0	0.0	0	0	0	0	0	0	0.0
Cal St. Fullerton	11/16/2023		00:31	0-0	.000	0-0	.000	0-0	.000	0	0	0	0.0	0	0	0	0	0	0	0.0
Lipscomb	12/02/2023		01:37	0-2	.000	0-1	.000	0-0	.000	0	0	0	0.0	0	0	0	0	0	0	0.0
Jacksonville	12/06/2023		02:03	0-0	.000	0-0	.000	0-0	.000	0	0	0	0.0	0	1	0	1	0	0	0.0
Maine	12/18/2023		02:17	0-1	.000	0-0	.000	0-0	.000	0	0	0	0.0	1	0	0	0	0	0	0.0
Totals		0	07:06	0-3	.000	0-1	.000	0-0	.000	0	0	0	0.0	1	1	0	1	0	0	0.0

Playor Avoragos

riayei <i>F</i>	werages										
Games	Minutes/	Points/	FG	3FG	FT	Rebounds/	Assists/	Turnovers/	Assist/Turnover	Steals/	Blocks/
Played	game	game	Pct	Pct	Pct	game	game	game	ratio	game	game
5	1 /	0.0	0.0	0.0	0.0	0.0	0.2	0.0	1.0	0.0	0.2

2023-24 GAME HIGHS

Points	N/A	-
Rebounds	N/A	-
Assists	1	Jacksonville (12/6/23)
Steals	N/A	-
Blocks	1	Jacksonville (12/6/23)
FGs Made	N/A	-
FGs Attempted	2	Lipscomb (12/2/23)
3-Pt. FGs Made	N/A	-
3-Pt. FGs Attempted	1	Lipscomb (12/2/23)
FTs Made	N/A	-
FTs Attempted	N/A	-

Points	4	2x, last vs. ECU (3/5/23)
Rebounds	N/A	-
Assists	1	3x, last vs. Jacksonville (12/6/23)
Steals	N/A	-
Blocks	1	Jacksonville (12/6/23)
Field Goals Made	1	3x, last vs. ECU (3/5/23)
Field Goals Attempted	2	2x, last vs. Lipscomb (12/2/23)
3-Point Field Goals Made	1	2x, last vs. ECU (3/5/23)
3-Point Field Goals Attempted	1	3x, last vs. Lipscomb (12/2/23)
Free Throws Made	1	2x, last vs. ECU (3/5/23)
Free Throws Attempted	2	2x last vs F(11 (3/5/23)

CAREE	R STA	ATS																		
				Field G	ioals	3-Poi	nt	F-Thr	ows	ı	Rebo	und	s						Sco	ring
SEASON	TEAM	GP-GS	MIN/AVG	FG-FGA	FG%	3FG-3FGA	3FG%	FT-FTA	FT%	OFF	DEF	тот	AVG	PF-FO	Α	то	BLK	STL	PTS	AVG
2022-23	UCF	7-0	14/2.0	4-6	.667	2-2	1.000	2-4	.500	0	0	0	0.0	3-0	2	1	0	0	12	1.7
2023-24	UCF	4-0	5/1.2	0-2	.000	0-1	.000	0-0	.000	0	0	0	0.0	0-0	1	0	1	0	0	0.0
TOTA	AL	11-0	19/1.7	4-8	.500	2-3	.667	2-4	.500	0	0	0	0.0	3-0	3	1	1	0	12	1.1

24





19-20: Freshman - Oregon 20-21: Sophomore - UCF

21-22: Junior - UCF 22-23: Senior - UCF

23-24: 5th Year - UCF

SOCIAL MEDIA

@cjwalker_14 **y** @cjwalker_14

Did You Know?

Major: Communications Favorite pro athlete: Vince Carter Favorite pro team: Orlando Magic Pre-game ritual: Hot tub, stretch, eat a big meal

Favorite movie: Friday Favorite TV show: The Boondocks Favorite music artist: Kodak Black

Favorite food: Sushi Second favorite sport: Boxing Favorite off-day activity: Nap

Hidden talent: Knows magic tricks

Fun fact: Can beatbox

MISCELLANEOUS

Situation	<u>'23-'24</u>
Led team in scoring	-
Led team in rebounds	-
Led team in assists	-
Led team in blocks	-
Led team in steals	-
Double-Doubles	-
Double Figure Points	-
5+ Rebounds	-
Double Figure Rebounds	-
20-Point Games	-
30-Point Games	-
3+ Three Pointers	-
5+ Assists	-
3+ Steals	-
3+ Blocks	-

21 C.J. Walker

Forward | 5th Year | 6-8 | 215 Sanford, Fla. | Oak Ridge | Oregon

WALKER NOTEBOOK

- Will miss some time to begin the 2023-24 season with an injury
- Battled injuries throughout the 2022-23 season; the team announced he was out for the remainder of the season on 1/8
- Played in all 30 games for UCF during the 2021-22 season, starting in 19. He finished the regular season strong, averaging 15 points per game over the last three contests as opposed to 8.6 points per game on the year.
- Finished second in rebounding among Knights on the 2021-22 squad.
- Appeared in 21 of UCF's 23 games in 202-21, starting in 15 of them. Was tied for the team lead with five rebounds a game; increased his season total to 5.1 per game during league contests which was 15th among AAC players.
- Led the AAC with 1.7 blocked shots per game during the 2020-21 season; ranked 47th in the country in blockd shots per game.
- Transferred to UCF from Oregon after one year in Euguene (2019-20).
- Appeared in 28 games, starting in seven as a Duck, averaging four points per game his freshman season.
- Made his first career start against Boise State on 11/9/19, just after playing 11 minutes off the bench in his collegiate debut againt Fresno State on 11/15/19.
- Was a five-star recruit with a scout grade of 92 according to ESPN.com. Was ranked 19th in ESPN's Top 100 of the 2019 recruiting class.

GAME-BY-GAME STATS

Has not played during the 2023-24 season.

N/A **Points** Rebounds N/A N/A **Assists** N/A Steals **Blocks** N/A FGs Made N/A FGs Attempted N/A

N/A

N/A

N/A

N/A

2023-24 GAME HIGHS

3-Pt. FGs Made

FTs Attempted

FTs Made

3-Pt. FGs Attempted

Rebounds
Assists
Steals
Blocks
Field Goals Made
Field Goals Attempted
3-Point Field Goals Made
3-Point Field Goals Attempte
Free Throws Made

SINGLE-GA	ME CAR	EER HIGHS
Points	19	at Tulsa (03/06/22)
Dohounde	16	at Tulano (07/07/22)

25

at Tulane (03/03/22) 2x, last vs N.C. A&T (12/11/21) 2x, last at Memphis (2/1/21) 3x, last vs. Tulane (2/12/21) 8 2x, last Tulsa (3/6/22) 14 at Tulsa (3/6/22) Hawaii (12/7/19)


3 i dilitticia adalstiaac	_	11411411 (12/1/13)
3-Point Field Goals Attempted	4	vs. South Florida (03/10/22)
Free Throws Made	6	2x, last vs Memphis (01/12/22)
Free Throws Attempted	10	Memphis (01/12/22)

CARE	R STA	TS																		
				Field G	oals	3-Poii	nt	F-Thro	ws		Rebo	unds							Sco	ring
SEASON	TEAM	GP-GS	MIN/AVG	FG-FGA	FG%	3FG-3FGA	3FG%	FT-FTA	FT%	OFF	DEF	TOT	AVG	PF-FO	Α	то	BLK	STL	PTS	AVG
2019-20	Oregon	28-7	417/14.9	43-113	.381	9-31	.290	17-35	.486	22	49	71	2.5	58-2	8	23	15	11	112	4.0
2020-21	UCF	21-15	540/25.7	55-124	.444	2-14	.143	36-62	.581	34	70	104	5.0	46-1	19	28	36	19	148	7.0
2021-22	UCF	30-19	758/25.3	90-188	.479	13-35	.371	57-98	.582	47	123	170	5.7	49-0	29	29	26	8	250	8.3
2022-23	UCF	4-0	76/19.1	7-19	.368	2-6	.333	4-8	.500	4	10	14	3.5	12-0	2	8	3	3	20	5.0
TOTAL F	OR UCF	55-34	1374/25.0	152-331	.459	17-55	.309	97-168	.577	85	203	288	5.2	107-1	50	65	65	30	418	7.6
ТОТ	ΓAL	83-41	1792/21.6	195-444	.439	26-86	.302	114-203	.562	107	252	359	4.3	165-3	58	88	80	41	530	6.4









22 Nils Machouski

Guard | Freshman | 6-3 | 180 Berlin, Germany | Paul-Natorp Gymnasium

MACHOWSKI NOTEBOOK

GAME-BY-GAME STATS

- Went 3-of-3 from three-point land and tallied 13 points against No. 13 Miami • Made his collegiate debut in UCF's season opener on 11/6/23, playing nine
- minutes, scoring five points while tallying an assist and steal
- Spent time in the top tier of German basketball with Alba Berlin
- Won back-to-back U19 championships with Alba Berlin in 2022 and 2023
- Hit a game-winning, buzzer-beating, three-point shot to win the 2023 U19
- Was the starting point guard on the 2022 German National Team in the U18 European Championship
- Spent time with the third division of German basketball with Bernau, where he averaged 38.5% from three-point land across 18 contests
- Nils' father, Sebastian Machowski, was a professional basketball player for 17 years, playing small forward in six different countries. One of his stops was Alba Berlin, the same club that his son went on to play for two and a half decades later. Sebastian is currently in his 17th year of coaching and is at the helm of PGE Spojnia Stargard, a team in the first division of Polish basketball.

COLLEGE PATH

23-24: Freshman - UCF

SOCIAL MEDIA

@ @Nils.21

Did You Know?

Major: Communications / Minor in Sports

Favorite pro athlete: Mike James, Lorenzo Brown

Favorite pro team: Berlin

Pre-game ritual: Listen to music, meditate Favorite movie: Pirates of the Carribean Favorite TV show: Prison Break Favorite music artist: Rod Wave

Favorite food: Indian Food Second favorite sport: Soccer Favorite off-day activity: Go shopping

Fun fact: Can speak three languages Hidden talent: Can play piano

				100	dl	3-Point	ers	rree u	irows	r	reno	unus	•							
Opponent	Date	GS	MIN	FG-FGA	PCT	3FG-3FGA	PCT	FT-FTA	PCT	OFF	DEF	тот	AVG	PF	Α	то	BLK S	STL	PTS	AVG
FIU	11/06/2023		08:41	1-2	.500	1-2	.500	2-2	1.000	1	0	1	1.0	0	1	2	0	1	5	5.0
at Miami (FL)	11/10/2023		22:13	5-7	.714	3-3	1.000	0-0	.000	0	1	1	1.0	1	1	1	0	0	13	9.0
Cal St. Fullerton	11/16/2023		13:12	1-3	.333	1-2	.500	1-2	.500	1	2	3	1.7	0	1	0	0	0	4	7.3
vs South Dakota St.	11/19/2023		06:00	0-0	.000	0-0	.000	0-0	.000	1	0	1	1.5	0	1	0	0	0	0	5.5
vs Charlotte	11/20/2023		08:00	0-2	.000	0-1	.000	0-0	.000	0	2	2	1.6	0	0	0	1	0	0	4.4
Stetson	11/26/2023		08:23	0-1	.000	0-1	.000	0-0	.000	0	1	1	1.5	1	2	1	0	0	0	3.7
Lipscomb	12/02/2023		14:02	1-2	.500	0-0	.000	2-2	1.000	0	2	2	1.6	0	1	0	0	0	4	3.7
Jacksonville	12/06/2023		19:31	0-5	.000	0-3	.000	2-2	1.000	0	2	2	1.6	1	3	0	0	1	2	3.5
Ole Miss	12/10/2023		02:59	0-0	.000	0-0	.000	0-0	.000	0	0	0	1.4	0	0	0	0	0	0	3.1
Maine	12/18/2023		15:01	1-5	.200	1-4	.250	0-0	.000	0	0	0	1.3	0	1	1	0	1	3	3.1
Totals		0	118:02	9-27	.333	6-16	.375	7-8	.875	3	10	13	1.3	3	11	5	1	3	31	3.1
				,				,												

Player Averages

	Games Played	Minutes/ game	Points/ game	FG Pct	3FG Pct	FT Pct	Rebounds/ game	Assists/ game	Turnovers/ game	Assist/Turnover ratio	Steals/ game	Blocks/ game
l	10	11.8	3.1	33.3	37.5	87.5	1.3	1.1	0.5	2.2	0.3	0.1

MISCELLANEOUS

Situation	<u> </u>
Led team in scoring	-
Led team in rebounds	-
Led team in assists	1
Led team in blocks	-
Led team in steals	-
Double-Doubles	-
Double Figure Points	1
5+ Rebounds	-
Double Figure Rebounds	-
20-Point Games	-
30-Point Games	-
3+ Three Pointers	1
5+ Assists	-
3+ Steals	-
3+ Blocks	-

2023-24 GAME HIGHS

Points

Rebounds Cal St. Fullerton (11/16/23) Assists Jacksonville (12/6/23) 3x, last vs. Maine (12/18/23) Steals 2x, last vs. Jacksonville (12/6/23) **Blocks** Field Goals Made at Miami (11/10/23) Field Goals Attempted at Miami (11/10/23) 3-Point Field Goals Made at Miami (11/10/23) 3-Point Field Goals Attempted Maine (12/18/23) 4 3x, last vs. Jacksonville (12/6/23) Free Throws Made

13

SINGLE-GAME CAREER HIGHS

Points 13 at Miami (11/10/23) Cal St. Fullerton (11/16/23) Rebounds **Assists** Jacksonville (12/6/23) 3x, last vs. Maine (12/18/23) Steals **Blocks** 2x, last vs. Jacksonville (12/6/23) Field Goals Made at Miami (11/10/23) at Miami (11/10/23) Field Goals Attempted 3-Point Field Goals Made at Miami (11/10/23) 3-Point Field Goals Attempted Maine (12/18/23) 4 Free Throws Made 3x, last vs. Jacksonville (12/6/23)

Free Throws Attempted 4x, last vs. Jacksonville (12/6/23) 4x, last vs. Jacksonville (12/6/23) Free Throws Attempted

CAREE	K 51/	115																		
				Field G	ioals	3-Poi	nt	F-Thr	ows	I	Rebo	unds	;						Sco	ring
SEASON	TEAM	GP-GS	MIN/AVG	FG-FGA	FG%	3FG-3FGA	3FG%	FT-FTA	FT%	OFF	DEF	тот	AVG	PF-FO	Α	то	BLK	STL	PTS	AVG
2023-24	UCF	10-0	118/11.8	9-27	.333	6-16	.375	7-8	.875	3	10	13	1.3	3-0	11	5	1	3	31	3.1
TOT	4L	10-0	118/11.8	9-27	.333	6-16	.375	7-8	.875	3	10	13	1.3	3-0	11	5	1	3	31	3.1

at Miami (11/10/23)





21-22: Freshman - Ball State **22-23:** Sophomore - Ball State **23-24: Junior - UCF**

SOCIAL MEDIA

@rtsjaylin@JaylinSellers

CAREER HONORS

Big 12 Newcomer of the Week Co-Newcomer: Nov. 27, 2023



MAC All-Freshman Team 2021-22

Did You Know?

Major: General Studies Favorite pro athlete: Anthony Edwards Favorite pro team: Atlanta Hawks Pre-game ritual: Workout and pray before

the game
Favorite movie: Love and Basketball
Favorite TV show: Martin
Favorite music artist: Rod Wave
Favorite food: Hot lemon pepper wings
Second favorite sport: Football
Hidden talent: Good at playing football

MISCELLANEOUS

Situation	<u>'23-'24</u>
Led team in scoring	4
Led team in rebounds	4
Led team in assists	2
Led team in blocks	-
Led team in steals	2
Double-Doubles	1
Double Figure Points	10
5+ Rebounds	4
Double Figure Rebounds	1
20-Point Games	4
30-Point Games	1
3+ Three Pointers	3
5+ Assists	1
3+ Steals	2
3+ Blocks	-

24 Jaylin Sellers

Guard | Junior | 6-4 | 196 Columbus, Ga. | Carver Montgomery | Ball State

SELLERS NOTEBOOK

- Was the first player in UCF basketball history to earn a Big 12 Conference honor, earning a Co-Newcomer of the Week nod on 11/27/23
- Scored a career-high 34 points aginst Stetson on 11/26/23
- Earned a career-high five assists against Cal St. Fullerton on 11/16/23
- Tallied his first double-double as a Knight with 22 points and 11 rebounds at No.
 13 Miami. the third double-double of his career
- Had a remarkable UCF debut, scoring a team-high 23 points on 11/6/23 against FIU; added six rebounds, three assists and two steals on 5-of-12 shooting. The 23 points matched that of UCF's first lottery pick, Taylor Hendricks, in his debut in 2022-23.
- Named to the All-MAC Third Team in 2022-23 after being named to the MAC All-Freshman Team in 2021-22
- Was second on the team in scoring in 2022-23, averaging 13.5 points per game while pulling in 3.7 rebounds per contest and totaling 26 assists
- \bullet Shot 49% (144-for-294) from the field and 45% (54–for-120) from the three point line, ranking second in the MAC
- Snagged 21 steals which ranked him third on the team and added 16 blocks, also third on the team
- Had 23 games in which he scored double-digit points, including five where he scored over 20 points
- Recorded two double-doubles last season, scoring 18 points and 14 rebounds against Ind.-South Bend and 15 points and 11 rebounds at Toledo

GAME-BY-GAME STATS

				Tota	al	3-Point	ers	Free t	hrows		Rebo	unds	5							
Opponent	Date	GS	MIN	FG-FGA	PCT	3FG-3FGA	PCT	FT-FTA	PCT	OFF	DEF	тот	AVG	PF	Α	то	BLK	STL	PTS	AVG
FIU	11/06/2023	*	32:06	8-15	.533	1-4	.250	6-7	.857	2	4	6	6.0	1	2	2	0	3	23	23.0
at Miami (FL)	11/10/2023	*	34:03	9-21	.429	0-7	.000	4-5	.800	6	5	11	8.5	4	1	3	0	2	22	22.5
Cal St. Fullerton	11/16/2023	*	29:43	7-12	.583	1-2	.500	0-1	.000	3	2	5	7.3	1	5	2	0	0	15	20.0
vs South Dakota St.	11/19/2023	*	34:00	5-13	.385	2-7	.286	8-11	.727	1	2	3	6.3	2	1	0	0	2	20	20.0
vs Charlotte	11/20/2023	*	37:00	7-16	.438	3-7	.429	2-2	1.000	5	1	6	6.2	2	0	2	0	0	19	19.8
Stetson	11/26/2023	*	38:38	12-16	.750	3-6	.500	7-7	1.000	2	6	8	6.5	2	2	1	0	1	34	22.2
Lipscomb	12/02/2023	*	29:42	6-15	.400	1-8	.125	3-3	1.000	0	0	0	5.6	3	0	2	0	2	16	21.3
Jacksonville	12/06/2023	*	27:32	4-10	.400	3-8	.375	5-8	.625	0	2	2	5.1	0	0	1	0	2	16	20.6
Ole Miss	12/10/2023	*	32:19	3-12	.250	0-5	.000	5-7	.714	2	2	4	5.0	3	1	3	0	4	11	19.6
Maine	12/18/2023	*	28:01	4-9	.444	0-4	.000	5-6	.833	0	2	2	4.7	2	0	0	0	0	13	18.9
Totals		10	323:04	65-139	.468	14-58	.241	45-57	.789	21	26	47	4.7	20	12	16	0	16	189	18.9

Plaver Averages

, ,											
Games Played	Minutes/ game	Points/ game	FG Pct	3FG Pct	FT Pct	Rebounds/ game	Assists/ game	Turnovers/ game	Assist/Turnover ratio	Steals/ game	Blocks/ game
10	32.3	18.9	46.8	24.1	78.9	4.7	1.2	1.6	0.8	1.6	0.0

2023-24 GAME HIGHS

Points	34	Stetson (11/26/23)
Rebounds	11	at Miami (11/10/23)
Assists	5	Cal St. Fullerton (11/16/23)
Steals	4	Ole Miss (12/10/23)
Blocks	N/A	-
FGs Made	12	Stetson (11/26/23)
FGs Attempted	21	at Miami (11/10/23)
3-Pt. FGs Made	3	3x, last vs. Jacksonville (12/6/23)
3-Pt. FGs Attempted	8	2x, last vs. Jacksonville (12/6/23)
FTs Made	8	vs. South Dakota St. (11/19/23)
FTs Attempted	11	vs. South Dakota St. (11/19/23)

SINGLE-GAME CAREER HIGHS

Poin	ts	34	Stetson (11/26/23)
Rebo	ounds	14	IndSouth Bend (11/19/22)
Assis	its	5	Cal St. Fullerton (11/16/23)
Stea	2	4	2x, last vs. Ole Miss (12/10/23)
Block	(S	3	Akron (1/6/23)
FGs N	Made	12	Stetson (11/26/23)
FGs A	Attempted	21	at Miami (11/10/23)
3-Pt.	FGs Made	5	Bowling Green (2/11/23)
3-Pt.	FGs Attempted	9	at Western Mich. (2/18/23)
FTs M	lade	8	2x, last vs. South Dakota St. (11/19/23)
FTs A	ttempted	11	vs. South Dakota St. (11/19/23)

27

CAREER STATS

				Field G	oals	3-Poi	nt	F-Thro	ws		Rebo	unds							Sco	ring
SEASON	TEAM	GP-GS	MIN/AVG	FG-FGA	FG%	3FG-3FGA	3FG%	FT-FTA	FT%	OFF	DEF	TOT	AVG	PF-FO	Α	то	BLK	STL	PTS	AVG
2021-22	BSU	31-5	588/19.0	81-147	.551	24-54	.444	21-32	.656	15	42	57	1.8	53-0	16	28	7	24	207	6.7
2022-23	BSU	31-30	929/30.0	144-294	.490	54-120	.450	78-103	.757	33	82	115	3.7	78-3	26	49	16	21	420	13.5
2023-24	UCF	10-10	323/32.3	65-139	.468	14-58	.241	45-57	.789	21	26	47	4.7	20-0	12	16	0	16	189	18.9
TOTAL FO	OR UCF	10-10	323/32.3	65-139	.468	14-58	.241	45-57	.789	21	26	47	4.7	20-0	12	16	0	16	189	18.9
TOTA	ΔL	72-45	1839/25.5	290-580	.500	92-232	.397	144-192	.750	69	150	219	3.0	151-3	54	93	23	61	816	11.3









31 Thierno Sylla

Forward | Sophomore | 6-11 | 216 Conakry, Guinea | Royal Crown Academic School

SYLLA NOTEBOOK

- Recorded the first double-double of his career against Jacksonville on 12/6/23, scoring 20 points while pulling in 11 rebounds and adding two blocks
- Made his first two career starts at the Jacksonville Classic in St. Augustine, Fla., helping UCF to a pair of wins and the tournament title
- Earned a career-high seven rebounds and two assists against Cal St. Fullerton
- Appeared in 27 games, coming off the bench in all of them and playing in 167 minutes in 2022-23, averaging 2.2 points and 1.1 rebounds per game
- Was 23-for-49 (46.9%) from the field, including going 12-of-33 (36.4%) from beyond the three-point arc
- Tallied 11 blocks, four assists and three steals on the season
- Scored a season-high 10 points twice (11/23/22 vs. Evansville, 2/11/23 vs. Tulsa)
- Had four games with two blocks
- Played in a season-high 19:32 of game time vs. Tulsa (2/11)
- Prior to UCF, played at Royal Crown Academic School in Ontario, Canada
- Named Defensive player of the year of the OSBA league along with a 1st team all-star nod as a senior
- Also played soccer, starting as a striker on varsity

22-23: Freshman - UCF 23-24: Sophomore - UCF

SOCIAL MEDIA

@itsthierno_13

Did You Know?

Major: Business Favorite pro athlete: Kevin Durant Favorite pro team: Brooklyn Nets Pre-game ritual: Meditate Favorite movie: How High Favorite TV show: Boondocks Favorite music artist: Burna Boy Favorite food: Rice and plantains Second favorite sport: Soccer Favorite off-day activity: Going to the movies

GAME-BY-GAME STATS

				Tota	al	3-Point	ers	Free th	hrows	ı	Rebo	unds	6							
Opponent	Date	GS	MIN	FG-FGA	PCT	3FG-3FGA	PCT	FT-FTA	PCT	OFF	DEF	тот	AVG	PF	Α	то	BLK	STL	PTS	AVG
FIU	11/06/2023		18:00	4-6	.667	1-3	.333	0-0	.000	1	1	2	2.0	2	0	3	0	2	9	9.0
at Miami (FL)	11/10/2023		08:52	1-4	.250	1-3	.333	0-0	.000	0	1	1	1.5	0	0	2	0	0	3	6.0
Cal St. Fullerton	11/16/2023		18:07	3-5	.600	2-3	.667	1-3	.333	0	7	7	3.3	0	2	0	1	0	9	7.0
vs South Dakota St.	11/19/2023	*	15:00	1-4	.250	0-3	.000	0-0	.000	0	5	5	3.8	4	1	0	0	2	2	5.8
vs Charlotte	11/20/2023	*	20:00	1-3	.333	1-2	.500	2-2	1.000	2	4	6	4.2	1	0	1	0	0	5	5.6
Stetson	11/26/2023	*	20:28	3-8	.375	1-4	.250	0-0	.000	1	3	4	4.2	2	0	0	0	0	7	5.8
Lipscomb	12/02/2023	*	21:51	0-8	.000	0-3	.000	0-1	.000	3	5	8	4.7	1	2	0	0	2	0	5.0
Jacksonville	12/06/2023	*	28:25	7-11	.636	2-4	.500	4-5	.800	3	8	11	5.5	2	1	1	2	0	20	6.9
Ole Miss	12/10/2023	*	16:09	0-5	.000	0-3	.000	0-1	.000	1	1	2	5.1	1	0	1	2	0	0	6.1
Maine	12/18/2023	*	20:06	2-6	.333	1-2	.500	0-0	.000	3	4	7	5.3	2	1	2	1	0	5	6.0
Totals		7	186:59	22-60	.367	9-30	.300	7-12	.583	14	39	53	5.3	15	7	10	6	6	60	6.0

Player Averages

Games Played	Minutes/ game	Points/ game	FG Pct	3FG Pct	FT Pct	Rebounds/ game	Assists/ game	Turnovers/ game	Assist/Turnover ratio	Steals/ game	Blocks/ game
10	18.7	6.0	36.7	30.0	58.3	5.3	0.7	1.0	0.7	0.6	0.6

Hidden talent: Nice at playing soccer **MISCELLANEOUS**

Situation	<u>'23-'24</u>
Led team in scoring	1
Led team in rebounds	1
Led team in assists	-
Led team in blocks	2
Led team in steals	-
Double-Doubles	1
Double Figure Points	1
5+ Rebounds	5
Double Figure Rebounds	1
20-Point Games	1
30-Point Games	-
3+ Three Pointers	-
5+ Assists	-
3+ Steals	-
3+ Blocks	-

2023-24 GAME HIGHS

Points	20	Jacksonville (12/6/23)
Rebounds	11	Jacksonville (12/6/23)
Assists	2	2x, last vs. Lipscomb (12/2/23)
Steals	2	3x, last vs. Lipscomb (12/2/23)
Blocks	2	2x, last vs. Ole Miss (12/10/23)
FGs Made	7	Jacksonville (12/6/23)
FGs Attempted	11	Jacksonville (12/6/23)
3-Pt. FGs Made	2	2x, last vs. Jacksonville (12/6/23)
3-Pt. FGs Attempted	4	2x, last vs. Jacksonville (12/6/23)
FTs Made	4	Jacksonville (12/6/23)
FTs Attempted	5	Jacksonville (12/6/23)

SINGLE-GAME CAREER HIGHS

Points	20	Jacksonville (12/6/23)
Rebounds	11	Jacksonville (12/6/23)
Assists	2	2x, last vs. Lipscomb (12/2/23)
Steals	2	3x, last vs. Lipscomb (12/2/23)
Blocks	2	6x, last vs. Ole Miss (12/10/23)
Field Goals Made	7	Jacksonville (12/6/23)
Field Goals Attempted	11	Jacksonville (12/6/23)
3-Point Field Goals Made	2	5x, last vs. Jacksonville (12/6/23)
3-Point Field Goals Attempted	4	2x, last vs. Jacksonville (12/6/23)
Free Throws Made	4	Jacksonville (12/6/23)
Free Throws Attempted	5	Jacksonville (12/6/23)

CAREER STATS

					Field G	ioals	3-Poiı	nt	F-Thr	ows	I	Rebo	unds	5						Sco	ring
SEA	ASON	TEAM	GP-GS	MIN/AVG	FG-FGA	FG%	3FG-3FGA	3FG%	FT-FTA	FT%	OFF	DEF	тот	AVG	PF-FO	Α	то	BLK	STL	PTS	AVG
202	22-23	UCF	27-0	168/6.2	23-49	.469	12-33	.364	2-6	.333	10	20	30	1.1	38-1	4	10	11	3	60	2.2
202	23-24	UCF	10-7	187/18.7	22-60	.367	9-30	.300	7-12	.583	14	39	53	5.3	15-0	7	10	6	6	60	6.0
	TOT	٩L	37-7	355/9.6	45-109	.413	21-63	.333	9-18	.500	24	59	83	2.2	53-1	11	20	17	9	120	3.2



OVERALL STATISTICS

Game Records	Game Records														
Record	Overall	Home	Away	Neutral											
ALL GAMES	7-3	5-2	0-1	2-0											
CONFERENCE	0-0	0-0	0-0	0-0											
NON-CONFERENCE	7-3	5-2	0-1	2-0											

	Score by Periods				
4	Team	1st	2nd	ОТ	тот
l	UCF	349	412	15	776
١	Opponents	262	386	12	660

Team Box Score

NI.	Diaman				Tota	ıl	3-Poi	nt	F-Thr	ow		Rebo	unds									
NO.	Player	GP-GS	MIN	AVG	FG-FGA	FG%	3FG-3FGA	3FG%	FT-FTA	FT%	OFF	DEF	TOT	AVG	PF	DQ	Α	то	BLK	STL	PTS	AVG
24	SELLERS, Jaylin	10-10	323:04	32.3	65-139	.468	14-58	.241	45-57	.789	21	26	47	4.7	20	0	12	16	0	16	189	18.9
3	JOHNSON, Darius	10-9	310:43	31.1	50-116	.431	18-48	.375	30-39	.769	3	30	33	3.3	25	0	35	33	1	21	148	14.8
13	AVERY, Marchelus	8-1	184:10	23.0	31-74	.419	15-33	.455	12-18	.667	12	26	38	4.8	12	0	10	3	5	7	89	11.1
2	ALLEN, Shemarri	10-9	279:22	27.9	28-69	.406	2-13	.154	15-26	.577	9	30	39	3.9	29	1	25	18	5	13	73	7.3
31	SYLLA, Thierno	10-7	186:59	18.7	22-60	.367	9-30	.300	7-12	.583	14	39	53	5.3	15	0	7	10	6	6	60	6.0
11	DIALLO, Ibrahima	10-0	175:26	17.5	23-38	.605	0-0	.000	12-27	.444	20	38	58	5.8	19	1	4	10	25	7	58	5.8
5	PAYNE, Omar	10-10	153:56	15.4	18-25	.720	2-2	1.000	14-18	.778	13	29	42	4.2	31	2	6	7	14	9	52	5.2
15	HENDRICKS, Tyler	8-0	78:24	9.8	11-22	.500	5-13	.385	4-5	.800	4	7	11	1.4	14	0	2	6	0	2	31	3.9
22	MACHOWSKI, Nils	10-0	118:02	11.8	9-27	.333	6-16	.375	7-8	.875	3	10	13	1.3	3	0	11	5	1	3	31	3.1
12	LANGFORD JR., DeMarr	6-4	93:09	15.5	7-18	.389	0-0	.000	2-6	.333	4	6	10	1.7	6	0	4	5	0	5	16	2.7
1	JONES, Antwann	2-0	30:31	15.3	1-5	.200	0-2	.000	3-8	.375	2	4	6	3.0	3	0	4	1	0	0	5	2.5
4	EMUOBOR, Comeh	7-0	50:16	7.2	6-18	.333	2-6	.333	2-2	1.000	1	6	7	1.0	6	0	1	1	0	1	16	2.3
10	MOCKUS, Mintautas	6-0	20:21	3.4	2-8	.250	1-6	.167	0-1	.000	1	4	5	0.8	3	0	0	2	0	1	5	0.8
14	KALINA, Michael	4-0	06:28	1.6	1-3	.333	1-1	1.000	0-0	.000	0	0	0	0.0	0	0	0	1	1	0	3	0.8
20	WARAKULNUKROH, Poohpha	5-0	07:06	1.4	0-3	.000	0-1	.000	0-0	.000	0	0	0	0.0	1	0	1	0	1	0	0	0.0
0	MAY, Charlie	5-0	07:06	1.4	0-1	.000	0-0	.000	0-0	.000	0	3	3	0.6	2	0	0	0	0	0	0	0.0
Tea	im										24	19	43					7				
Tot	tal	10	2025		274-626	.438	75-229	.328	153-227	.674	131	277	408	40.8	189	4	122	125	59	91	776	77.6
Op	ponents	10	2025		214-549	.390	66-208	.317	166-229	.725	90	256	346	34.6	192	8	112	158	33	75	660	66.0

	UCF	OPF
Scoring	776	660
Points per game	77.6	66.0
Scoring margin	+11.6	-
Field goals-att	274-626	214-549
Field goal pct	.438	.390
3 point fg-att	75-229	66-208
3-point FG pct	.328	.317
3-pt FG made per game	7.5	6.6
Free throws-att	153-227	166-229
Free throw pct	.674	.725
F-Throws made per game	15.3	16.6
Rebounds	408	346
Rebounds per game	40.8	34.6
Rebounding margin	+6.2	-
Assists	122	112
Assists per game	12.2	11.2
Turnovers	125	158
Turnovers per game	12.5	15.8
Turnover margin	+3.3	-
Assist/turnover ratio	1.0	0.7
Steals	91	75
Steals per game	9.1	7.5
Blocks	59	33
Blocks per game	5.9	3.3
Winning streak	1	
Home win streak	1	-
Attendance	38147	7972
Home games-Avg/Game	7-5450	1-7972
Neutral site-Avg/Game	-	2-469

Team Results

i caiii itcsaits				
Date	Opponent		Score	Att.
11/06/2023	FIU	W	85-62	6225
11/10/2023	at Miami (FL)	L	72-88	7972
11/16/2023	Cal St. Fullerton	w	72-44	5322
11/19/2023	vs South Dakota St.	w	83-80	609
11/20/2023	vs Charlotte	Wot	74-71	329
11/26/2023	Stetson	L	82-85	5089
12/02/2023	Lipscomb	W	72-57	5152
12/06/2023	Jacksonville	w	94-52	5278
12/10/2023	Ole Miss	L	68-70	6067
12/18/2023	Maine	W	74-51	5014



UCF GAME-BY-GAME STATISTICS

			Tota	Total		ers	Free thi	rows		Rebo	ounds									
Opponent	Date	Score		FG-FGA	PCT	3FG-3FGA	PCT	FT-FTA	PCT	OFF	DEF	TOT	AVG	PF	Α	то	BLK	STL	PTS	AVG
FIU	11/06/2023	85-62	W	31-62	.500	7-24	.292	16-23	.696	13	24	37	37.0	21	16	18	5	16	85	85.0
at Miami (FL)	11/10/2023	72-88	L	30-73	.411	5-20	.250	7-11	.636	17	21	38	37.5	24	6	18	2	7	72	78.5
Cal St. Fullerton	11/16/2023	72-44	W	27-58	.466	9-21	.429	9-18	.500	8	32	40	38.3	15	15	10	8	7	72	76.3
vs South Dakota St.	11/19/2023	83-80	W	29-59	.492	7-24	.292	18-24	.750	5	24	29	36.0	21	13	5	6	12	83	78.0
vs Charlotte	11/20/2023	74-71	Wot	25-67	.373	5-20	.250	19-24	.792	17	34	51	39.0	16	7	14	10	8	74	77.2
Stetson	11/26/2023	82-85	L	27-62	.435	6-18	.333	22-28	.786	12	23	35	38.3	21	14	13	3	4	82	78.0
Lipscomb	12/02/2023	72-57	W	27-67	.403	9-28	.321	9-13	.692	14	30	44	39.1	15	9	16	3	9	72	77.1
Jacksonville	12/06/2023	94-52	W	31-65	.477	15-33	.455	17-29	.586	17	35	52	40.8	18	17	8	8	11	94	79.3
Ole Miss	12/10/2023	68-70	L	21-57	.368	4-22	.182	22-34	.647	18	21	39	40.6	22	11	14	6	13	68	78.0
Maine	12/18/2023	74-51	W	26-56	.464	8-19	.421	14-23	.609	10	33	43	40.8	16	14	9	8	4	74	77.6
Total		776		274-626	.438	75-229	.328	153-227	.674	131	277	408	40.8	189	122	125	59	91	776	77.6
Opponents		660		214-549	.390	66-208	.317	166-229	.725	90	256	346	34.6	192	112	158	33	75	660	66.0

UCF Averages

Games Played	Points/ game	FG Pct	3FG Pct	FT Pct	Rebounds/ game	Assists/ game	Turnovers/ game	Assist/Turnover ratio	Steals/ game	Blocks/ game
10	77.6	43.8	32.8	67.4	40.8	12.2	12.5	1.0	9.1	5.9

MISCELLANEOUS GAME-BY-GAME STATISTICS																		
			Po	ints in P	aint		Pts Off	TOs	2n	d Chano	e Pts	Fa	st Break	Pts		Bench		
Date	Opp.	W/L, Score	UCF	Opp.	Diff.	UCF	Opp.	. Diff.	UCF	Opp.	Diff.	UCF	Opp.	Diff.	UCF	Opp.	Diff.	
Nov. 6	FIU	W, 85-62	46	26	+20	22	18	+4	20	5	+15	21	24	-3	30	29	+1	
Nov. 10	at #13 Miami	L, 88-72	46	30	+16	10	23	-13	18	9	+9	2	29	-27	27	8	+19	
Nov. 16	Cal St. Fullerton	W, 72-44	30	18	+12	13	13	0	8	2	+6	11	11	0	41	7	+34	
Nov. 19	vs. South Dakota St.	W, 83-80	32	18	+14	25	6	+19	2	10	-8	2	7	-5	33	17	+16	
Nov. 20	vs. Charlotte	W, 74-71; OT	36	38	-2	12	15	-3	15	7	+8	8	10	-2	17	15	+2	
Nov. 26	Stetson	L, 85-82	40	22	+18	21	12	+9	8	4	+4	17	24	-7	11	17	-6	
Dec. 2	Lipscomb	W, 72-57	34	14	+20	24	12	+12	11	0	+11	13	10	+3	23	4	+19	
Dec. 6	Jacksonville	W, 94-52	28	20	+8	19	4	+15	23	15	+8	14	4	+10	38	22	+16	
Dec. 10	Ole Miss	L, 70-68	32	20	+12	14	15	-1	12	7	+5	15	15	0	12	22	-10	
Dec. 18	Maine	W, 74-51	34	36	-2	11	7	+4	8	16	-8	16	11	+5	42	31	+11	
Dec. 21	Florida A&M																	
Dec. 29	Bethune-Cookman																	
Jan. 6	at Kansas State																	
Jan. 10	Kansas																	
Jan. 13	BYU																	
<u>Jan. 17</u>	at Texas																	
Jan. 20	at Houston																	
Jan. 23	West Virginia																	
Jan. 27	at Cincinnati																	
Jan. 31	Baylor																	
Feb. 3	Oklahoma																	
Feb. 10	at Texas Tech																	
Feb. 13	at BYU																	
Feb. 17	Cincinnati																	
Feb. 20 Feb. 24	at West Virginia Texas Tech																	
Feb. 28	at Oklahoma State																	
Mar. 2	lowa State																	
Mar. 6 Mar. 9	Houston at TCU																	
TOTALS	at ICU	6-3	358	242	+116	171	125	+46	125	75	+50	119	145	-26	274	172	+102	
IUIALS		0-3	220	444	±110	1/1	123	+40	123	15	マンリ	119	140	-20	214	1/4	±102	



				OPPO	NEN	IT GAM	E-BY	/-GAM	ST	ATI:	STIC	S					OPPONENT GAME-BY-GAME STATISTICS												
				Tota	I	3-Point	ers	Free thi	ows		Rebo	ounds	5																
Opponent	Date	Score		FG-FGA	PCT	3FG-3FGA	PCT	FT-FTA	PCT	OFF	DEF	TOT	AVG	PF	Α	то	BLK	STL	PTS	AVG									
FIU	11/06/2023	85-62	W	17-47	.362	4-18	.222	24-32	.750	9	21	30	30.0	18	10	24	2	11	62	62.0									
at Miami (FL)	11/10/2023	72-88	L	26-51	.510	10-21	.476	26-30	.867	6	28	34	32.0	16	13	18	11	14	88	75.0									
Cal St. Fullerton	11/16/2023	72-44	W	12-51	.235	3-19	.158	17-21	.810	9	26	35	33.0	18	6	15	1	6	44	64.7									
vs South Dakota St.	11/19/2023	83-80	W	24-54	.444	12-28	.429	20-29	.690	12	28	40	34.8	20	12	16	3	3	80	68.5									
vs Charlotte	11/20/2023	74-71	Wot	28-66	.424	4-14	.286	11-16	.688	8	28	36	35.0	21	13	10	4	6	71	69.0									
Stetson	11/26/2023	82-85	L	25-53	.472	13-30	.433	22-24	.917	6	26	32	34.5	22	17	17	2	6	85	71.7									
Lipscomb	12/02/2023	72-57	W	20-52	.385	9-24	.375	8-15	.533	4	27	31	34.0	14	13	20	2	9	57	69.6									
Jacksonville	12/06/2023	94-52	W	20-66	.303	4-20	.200	8-16	.500	16	24	40	34.8	21	7	14	0	5	52	67.4									
Ole Miss	12/10/2023	68-70	L	20-45	.444	6-15	.400	24-34	.706	7	22	29	34.1	23	11	15	6	8	70	67.7									
Maine	12/18/2023	74-51	W	22-64	.344	1-19	.053	6-12	.500	13	26	39	34.6	19	10	9	2	7	51	66.0									
Total		660		214-549	.390	66-208	.317	166-229	.725	90	256	346	34.6	192	112	158	33	75	660	66.0									
UCF		776		274-626	.438	75-229	.328	153-227	.674	131	277	408	40.8	189	122	125	59	91	776	77.6									

Opponents Averages

Games Played	Points/ game	FG Pct	3FG Pct	FT Pct	Rebounds/ game	Assists/ game	Turnovers/ game	Assist/Turnover ratio	Steals/ game	Blocks/ game
10	66.0	39.0	31.7	72.5	34.6	11.2	15.8	0.7	7.5	3.3







LEADERS

Poir	Points											
##	Player	G	Pts	Pts/G								
24	Sellers, Jaylin	10	189	18.9								
3	Johnson, Darius	10	148	14.8								
13	Avery, Marchelus	8	89	11.1								
2	Allen, Shemarri	10	73	7.3								
31	Sylla, Thierno	10	60	6.0								
11	Diallo, Ibrahima	10	58	5.8								
5	Payne, Omar	10	52	5.2								
15	Hendricks, Tyler	8	31	3.9								
22	Machowski, Nils	10	31	3.1								
12	Langford Jr., DeMarr	6	16	2.7								
4	Emuobor, Comeh	7	16	2.3								
1	Jones, Antwann	2	5	2.5								
10	Mockus, Mintautas	6	5	0.8								
14	Kalina, Michael	4	3	0.8								

Sco	Scoring Average										
##	Player	G	Pts	Pts/G							
24	Sellers, Jaylin	10	189	18.9							
3	Johnson, Darius	10	148	14.8							
13	Avery, Marchelus	8	89	11.1							
2	Allen, Shemarri	10	73	7.3							
31	Sylla, Thierno	10	60	6.0							
11	Diallo, Ibrahima	10	58	5.8							
5	Payne, Omar	10	52	5.2							
15	Hendricks, Tyler	8	31	3.9							
22	Machowski, Nils	10	31	3.1							
12	Langford Jr., DeMarr	6	16	2.7							
1	Jones, Antwann	2	5	2.5							
4	Emuobor, Comeh	7	16	2.3							
10	Mockus, Mintautas	6	5	0.8							
14	Kalina, Michael	4	3	0.8							

Field Goal Percentage ## Player FG Att Pct											
Player	FG	Att	Pct								
Payne, Omar	18	25	.720								
Diallo, Ibrahima	23	38	.605								
Hendricks, Tyler	11	22	.500								
Sellers, Jaylin	65	139	.468								
Johnson, Darius	50	116	.431								
Avery, Marchelus	31	74	.419								
Allen, Shemarri	28	69	.406								
Langford Jr., DeMarr	7	18	.389								
Sylla, Thierno	22	60	.367								
Machowski, Nils	9	27	.333								
Emuobor, Comeh	6	18	.333								
Kalina, Michael	1	3	.333								
Mockus, Mintautas	2	8	.250								
Jones, Antwann	1	5	.200								
	Payne, Omar Diallo, Ibrahima Hendricks, Tyler Sellers, Jaylin Johnson, Darius Avery, Marchelus Allen, Shemarri Langford Jr., DeMarr Sylla, Thierno Machowski, Nils Emuobor, Comeh Kalina, Michael Mockus, Mintautas	Payne, Omar 18 Diallo, Ibrahima 23 Hendricks, Tyler 11 Sellers, Jaylin 65 Johnson, Darius 50 Avery, Marchelus 31 Allen, Shemarri 28 Langford Jr., DeMarr 7 Sylla, Thierno 22 Machowski, Nils 9 Emuobor, Comeh 6 Kalina, Michael 1 Mockus, Mintautas 2	Payne, Omar 18 25 Diallo, Ibrahima 23 38 Hendricks, Tyler 11 22 Sellers, Jaylin 65 139 Johnson, Darius 50 116 Avery, Marchelus 31 74 Allen, Shemarri 28 69 Langford Jr., DeMarr 7 18 Sylla, Thierno 22 60 Machowski, Nils 9 27 Emuobor, Comeh 6 18 Kalina, Michael 1 3 Mockus, Mintautas 2 8								

Field Goal Attempts

##	Player	G	Att	Att/G
24	Sellers, Jaylin	10	139	13.9
3	Johnson, Darius	10	116	11.6
13	Avery, Marchelus	8	74	9.3
2	Allen, Shemarri	10	69	6.9
31	Sylla, Thierno	10	60	6.0

Field Goals Made

##	Player	G	Made	Made/G
24	Sellers, Jaylin	10	65	6.5
3	Johnson, Darius	10	50	5.0
13	Avery, Marchelus	8	31	3.9
2	Allen, Shemarri	10	28	2.8
11	Diallo, Ibrahima	10	23	2.3

LEADERS

3-Point FG Percentage

3-P	oint FG Percentage			
##	Player	3FG	Att	Pct
5	Payne, Omar	2	2	1.000
14	Kalina, Michael	1	1	1.000
13	Avery, Marchelus	15	33	.455
15	Hendricks, Tyler	5	13	.385
3	Johnson, Darius	18	48	.375
22	Machowski, Nils	6	16	.375
4	Emuobor, Comeh	2	6	.333
31	Sylla, Thierno	9	30	.300
24	Sellers, Jaylin	14	58	.241
10	Mockus, Mintautas	1	6	.167
2	Allen, Shemarri	2	13	.154

3-Point FG Attempts

##	Player	G	Att	Att/G
24	Sellers, Jaylin	10	58	5.8
3	Johnson, Darius	10	48	4.8
13	Avery, Marchelus	8	33	4.1
31	Sylla, Thierno	10	30	3.0
22	Machowski, Nils	10	16	1.6

3-Point FG Made

##	Player	G	Made	Made/G
3	Johnson, Darius	10	18	1.8
13	Avery, Marchelus	8	15	1.9
24	Sellers, Jaylin	10	14	1.4
31	Sylla, Thierno	10	9	0.9
22	Machowski, Nils	10	6	0.6

Free Throw Percentage

1100	illiow Percentage	,		
##	Player	Made	Att	Pct
4	Emuobor, Comeh	2	2	1.000
22	Machowski, Nils	7	8	.875
15	Hendricks, Tyler	4	5	.800
24	Sellers, Jaylin	45	57	.789
5	Payne, Omar	14	18	.778
3	Johnson, Darius	30	39	.769
13	Avery, Marchelus	12	18	.667
31	Sylla, Thierno	7	12	.583
2	Allen, Shemarri	15	26	.577
11	Diallo, Ibrahima	12	27	.444
1	Jones, Antwann	3	8	.375
12	Langford Jr., DeMarr	2	6	.333

Free Throw Attempts

##	Player	G	Att	Att/G
24	Sellers, Jaylin	10	57	5.7
3	Johnson, Darius	10	39	3.9
11	Diallo, Ibrahima	10	27	2.7
2	Allen, Shemarri	10	26	2.6
13	Avery, Marchelus	8	18	2.3

Rebounds

##	Player	G	Reb	Reb/G
11	Diallo, Ibrahima	10	58	5.8
31	Sylla, Thierno	10	53	5.3
24	Sellers, Jaylin	10	47	4.7
5	Payne, Omar	10	42	4.2
2	Allen, Shemarri	10	39	3.9

Free Throws Made

##	Player	G	Made	Made/G
24	Sellers, Jaylin	10	45	4.5
3	Johnson, Darius	10	30	3.0
2	Allen, Shemarri	10	15	1.5
5	Payne, Omar	10	14	1.4
13	Avery, Marchelus	8	12	1.5

Rebounds Average

##	Player	G	Reb	Reb/G
11	Diallo, Ibrahima	10	58	5.8
31	Sylla, Thierno	10	53	5.3
13	Avery, Marchelus	8	38	4.8
24	Sellers, Jaylin	10	47	4.7
5	Payne, Omar	10	42	4.2

Assists

##	Player	G	Ast	Ast/G
3	Johnson, Darius	10	35	3.5
2	Allen, Shemarri	10	25	2.5
24	Sellers, Jaylin	10	12	1.2
22	Machowski, Nils	10	11	1.1
13	Avery, Marchelus	8	10	1.3

Steals

Stee	715			
##	Player	G	Stl	StI/G
3	Johnson, Darius	10	21	2.1
24	Sellers, Jaylin	10	16	1.6
2	Allen, Shemarri	10	13	1.3
5	Payne, Omar	10	9	0.9
13	Avery, Marchelus	8	7	0.9







LEADERS

Offensive Rebounds

##	Player	G	OReb	OReb/G	
24	Sellers, Jaylin	10	21	2.1	
11	Diallo, Ibrahima	10	20	2.0	
31	Sylla, Thierno	10	14	1.4	
5	Payne, Omar	10	13	1.3	
13	Avery, Marchelus	8	12	1.5	

Defensive Rebounds

##	Player	G	DReb	DReb/G
31	Sylla, Thierno	10	39	3.9
11	Diallo, Ibrahima	10	38	3.8
3	Johnson, Darius	10	30	3.0
2	Allen, Shemarri	10	30	3.0
5	Payne, Omar	10	29	2.9

Fouls

##	Player	G	PF	PF/G
5	Payne, Omar	10	31	3.1
2	Allen, Shemarri	10	29	2.9
3	Johnson, Darius	10	25	2.5
24	Sellers, Jaylin	10	20	2.0
11	Diallo, Ibrahima	10	19	1.9

Foul Outs

##	Player	G	FO
5	Payne, Omar	10	2
2	Allen, Shemarri	10	1
11	Diallo, Ibrahima	10	1

Blocked Shots

	Diocked Dilots				
##	Player	G	Blk	Blk/G	
11	Diallo, Ibrahima	10	25	2.5	
5	Payne, Omar	10	14	1.4	
31	Sylla, Thierno	10	6	0.6	
13	Avery, Marchelus	8	5	0.6	
2	Allen, Shemarri	10	5	0.5	

Minutes

##	Player	G	Min	Min/G
24	Sellers, Jaylin	10	323	32:18
3	Johnson, Darius	10	311	31:04
2	Allen, Shemarri	10	279	27:56
31	Sylla, Thierno	10	187	18:42
13	Avery, Marchelus	8	184	23:01

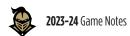
Turnovers

##	Player	G	то	TO/G
3	Johnson, Darius	10	33	3.3
2	Allen, Shemarri	10	18	1.8
24	Sellers, Jaylin	10	16	1.6
31	Sylla, Thierno	10	10	1.0
11	Diallo, Ibrahima	10	10	1.0

34



	JCF GAI	1E HIGH	łS
POINTS	94		Jacksonville (12/06/2023)
	85		FIU (11/06/2023)
	83		vs South Dakota St. (N) (11/19/2023)
	82		Stetson (11/26/2023)
	74		Maine (12/18/2023)
	74		vs Charlotte (N) (11/20/2023)
FIELD GOALS MADE	31		Jacksonville (12/06/2023)
	31		FIU (11/06/2023)
FIELD GOAL ATTEMPTS	73		at Miami (FL) (11/10/2023)
	67		Lipscomb (12/02/2023)
	67		vs Charlotte (N) (11/20/2023)
FIELD GOAL PERCENTAGE	.500	(31-62)	FIU (11/06/2023)
	.492	(29-59)	vs South Dakota St. (N) (11/19/2023)
3 PT FG MADE	15		Jacksonville (12/06/2023)
	9		Lipscomb (12/02/2023)
	9		Cal St. Fullerton (11/16/2023)
3 PT FG ATTEMPTS	33		Jacksonville (12/06/2023)
	28		Lipscomb (12/02/2023)
3 PT FG PERCENTAGE	.455	(15-33)	Jacksonville (12/06/2023)
	.429	(9-21)	Cal St. Fullerton (11/16/2023)
FREE THROWS MADE	22		Ole Miss (12/10/2023)
	22		Stetson (11/26/2023)
FREE THROW ATTEMPTS	34		Ole Miss (12/10/2023)
	29		Jacksonville (12/06/2023)
FREE THROW PERCENTAGE	.792	(19-24)	vs Charlotte (N) (11/20/2023)
	.786	(22-28)	Stetson (11/26/2023)
REBOUNDS	52		Jacksonville (12/06/2023)
	51		vs Charlotte (N) (11/20/2023)
ASSISTS	17		Jacksonville (12/06/2023)
	16		FIU (11/06/2023)
STEALS	16		FIU (11/06/2023)
	13		Ole Miss (12/10/2023)
BLOCKED SHOTS	10		vs Charlotte (N) (11/20/2023)
	8		Maine (12/18/2023)
	8		Jacksonville (12/06/2023)
	8		Cal St. Fullerton (11/16/2023)
TURNOVERS	18		at Miami (FL) (11/10/2023)
	18		FIU (11/06/2023)
FOULS	24		at Miami (FL) (11/10/2023)
	22		Ole Miss (12/10/2023)



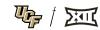


FOULS

	OPPONENT	GAME I	HIGHS
POINTS	88		at Miami (FL) (11/10/2023)
	85		Stetson (11/26/2023)
	80		vs South Dakota St. (N) (11/19/2023)
	71		vs Charlotte (N) (11/20/2023)
	70		Ole Miss (12/10/2023)
FIELD GOALS MADE	28		vs Charlotte (N) (11/20/2023)
	26		at Miami (FL) (11/10/2023)
FIELD GOAL ATTEMPTS	66		Jacksonville (12/06/2023)
	66		vs Charlotte (N) (11/20/2023)
FIELD GOAL PERCENTAGE	.510	(26-51)	at Miami (FL) (11/10/2023)
	.472	(25-53)	Stetson (11/26/2023)
3 PT FG MADE	13		Stetson (11/26/2023)
	12		vs South Dakota St. (N) (11/19/2023)
3 PT FG ATTEMPTS	30		Stetson (11/26/2023)
	28		vs South Dakota St. (N) (11/19/2023)
3 PT FG PERCENTAGE	.476	(10-21)	at Miami (FL) (11/10/2023)
	.433	(13-30)	
FREE THROWS MADE	26		at Miami (FL) (11/10/2023)
	24		Ole Miss (12/10/2023)
	24		FIU (11/06/2023)
FREE THROW ATTEMPTS	34		Ole Miss (12/10/2023)
	32		FIU (11/06/2023)
FREE THROW PERCENTAGE	.917	(22-24)	
	.867	(26-30)	
REBOUNDS	40		Jacksonville (12/06/2023)
	40		vs South Dakota St. (N) (11/19/2023)
ASSISTS	17		Stetson (11/26/2023)
	13		Lipscomb (12/02/2023)
	13		vs Charlotte (N) (11/20/2023)
	13		at Miami (FL) (11/10/2023)
STEALS	14		at Miami (FL) (11/10/2023)
	11		FIU (11/06/2023)
BLOCKED SHOTS	11		at Miami (FL) (11/10/2023)
	6		Ole Miss (12/10/2023)
TURNOVERS	24		FIU (11/06/2023)
	20		Lipscomb (12/02/2023)

23 22 Ole Miss (12/10/2023)

Stetson (11/26/2023)



	JCF GAI	ME LOW	/S
POINTS	68		Ole Miss (12/10/2023)
	72		Lipscomb (12/02/2023)
	72		Cal St. Fullerton (11/16/2023)
	72		at Miami (FL) (11/10/2023)
	74		Maine (12/18/2023)
	74		vs Charlotte (N) (11/20/2023)
FIELD GOALS MADE	21		Ole Miss (12/10/2023)
	25		vs Charlotte (N) (11/20/2023)
FIELD GOAL ATTEMPTS	56		Maine (12/18/2023)
	57		Ole Miss (12/10/2023)
FIELD GOAL PERCENTAGE	.368	(21-57)	Ole Miss (12/10/2023)
	.373	(25-67)	vs Charlotte (N) (11/20/2023)
3 PT FG MADE	4		Ole Miss (12/10/2023)
	5		vs Charlotte (N) (11/20/2023)
	5		at Miami (FL) (11/10/2023)
3 PT FG ATTEMPTS	18		Stetson (11/26/2023)
	19		Maine (12/18/2023)
3 PT FG PERCENTAGE	.182	(4-22)	Ole Miss (12/10/2023)
	.250	(5-20)	vs Charlotte (N) (11/20/2023)
	.250	(5-20)	at Miami (FL) (11/10/2023)
FREE THROWS MADE	7		at Miami (FL) (11/10/2023)
	9		Lipscomb (12/02/2023)
	9		Cal St. Fullerton (11/16/2023)
FREE THROW ATTEMPTS	11		at Miami (FL) (11/10/2023)
	13		Lipscomb (12/02/2023)
FREE THROW PERCENTAGE	.500	(9-18)	Cal St. Fullerton (11/16/2023)
	.586	(17-29)	Jacksonville (12/06/2023)
REBOUNDS	29		vs South Dakota St. (N) (11/19/2023)
	35		Stetson (11/26/2023)
ASSISTS	6		at Miami (FL) (11/10/2023)
	7		vs Charlotte (N) (11/20/2023)
STEALS	4		Maine (12/18/2023)
	4		Stetson (11/26/2023)
BLOCKED SHOTS	2		at Miami (FL) (11/10/2023)
	3		Lipscomb (12/02/2023)
	3		Stetson (11/26/2023)
TURNOVERS	5		vs South Dakota St. (N) (11/19/2023)
	8		Jacksonville (12/06/2023)
FOULS	15		Lipscomb (12/02/2023)
	15		Cal St. Fullerton (11/16/2023)





FOULS

OPP	ONENT	GAME I	LOWS
POINTS	44		Cal St. Fullerton (11/16/2023)
	51		Maine (12/18/2023)
	52		Jacksonville (12/06/2023)
	57		Lipscomb (12/02/2023)
	62		FIU (11/06/2023)
FIELD GOALS MADE	12		Cal St. Fullerton (11/16/2023)
	17		FIU (11/06/2023)
FIELD GOAL ATTEMPTS	45		Ole Miss (12/10/2023)
	47		FIU (11/06/2023)
FIELD GOAL PERCENTAGE	.235	(12-51)	Cal St. Fullerton (11/16/2023)
	.303	(20-66)	Jacksonville (12/06/2023)
3 PT FG MADE	1		Maine (12/18/2023)
	3		Cal St. Fullerton (11/16/2023)
3 PT FG ATTEMPTS	14		vs Charlotte (N) (11/20/2023)
	15		Ole Miss (12/10/2023)
3 PT FG PERCENTAGE	.053	(1-19)	Maine (12/18/2023)
	.158	(3-19)	Cal St. Fullerton (11/16/2023)
FREE THROWS MADE	6		Maine (12/18/2023)
	8		Jacksonville (12/06/2023)
	8		Lipscomb (12/02/2023)
FREE THROW ATTEMPTS	12		Maine (12/18/2023)
	15		Lipscomb (12/02/2023)
FREE THROW PERCENTAGE	.500	(8-16)	Jacksonville (12/06/2023)
	.500	(6-12)	Maine (12/18/2023)
REBOUNDS	29		Ole Miss (12/10/2023)
	30		FIU (11/06/2023)
ASSISTS	6		Cal St. Fullerton (11/16/2023)
	7		Jacksonville (12/06/2023)
STEALS	3		vs South Dakota St. (N) (11/19/2023)
	5		Jacksonville (12/06/2023)
BLOCKED SHOTS	0		Jacksonville (12/06/2023)
	1		Cal St. Fullerton (11/16/2023)
TURNOVERS	9		Maine (12/18/2023)
	10		vs Charlotte (N) (11/20/2023)

14

16

Lipscomb (12/02/2023)

at Miami (FL) (11/10/2023)





UCE PLAYER GAME HIGHS

UCF	PLAYER	GAME	niuns
POINTS	34		Jaylin Sellers vs Stetson (11/26/2023)
	25		Darius Johnson vs Ole Miss (12/10/2023)
	25		Darius Johnson vs Charlotte (N) (11/20/2023)
	23		Jaylin Sellers vs FIU (11/06/2023)
	22		Marchelus Avery vs South Dakota St. (N) (11/19/2023)
	22		Jaylin Sellers at Miami (FL) (11/10/2023)
FIELD GOALS MADE	12		Jaylin Sellers vs Stetson (11/26/2023)
	9		Darius Johnson vs Ole Miss (12/10/2023)
	9		Jaylin Sellers at Miami (FL) (11/10/2023)
FIELD GOAL ATTEMPTS	21		Jaylin Sellers at Miami (FL) (11/10/2023)
	20		Darius Johnson vs Charlotte (N) (11/20/2023)
FIELD GOAL PERCENTAGE (min 5 made)	.833	(5-6)	Darius Johnson vs Maine (12/18/2023)
	.750		Jaylin Sellers vs Stetson (11/26/2023)
3 PT FG MADE	4		Darius Johnson vs Maine (12/18/2023)
	4		Marchelus Avery vs South Dakota St. (N) (11/19/2023)
3 PT FG ATTEMPTS	9		Marchelus Avery vs South Dakota St. (N) (11/19/2023)
	8		Jaylin Sellers vs Jacksonville (12/06/2023)
	8		Jaylin Sellers vs Lipscomb (12/02/2023)
	8		Darius Johnson vs FIU (11/06/2023)
3 PT FG PERCENTAGE (min 2 made)	1.000	(4-4)	Darius Johnson vs Maine (12/18/2023)
, ,	1.000	(3-3)	Nils Machowski at Miami (FL) (11/10/2023)
FREE THROWS MADE	10	(/	Darius Johnson vs Charlotte (N) (11/20/2023)
	8		Jaylin Sellers vs South Dakota St. (N) (11/19/2023)
FREE THROW ATTEMPTS	12		Darius Johnson vs Charlotte (N) (11/20/2023)
	11		Jaylin Sellers vs South Dakota St. (N) (11/19/2023)
FREE THROW PERCENTAGE (min 3 made)	1.000	(7-7)	Jaylin Sellers vs Stetson (11/26/2023)
,,,,,,	1.000	(6-6)	Darius Johnson vs Stetson (11/26/2023)
	1.000	(4-4)	Shemarri Allen vs Ole Miss (12/10/2023)
	1.000	(4-4)	Marchelus Avery vs South Dakota St. (N) (11/19/2023)
	1.000	(3-3)	Jaylin Sellers vs Lipscomb (12/02/2023)
	1.000	(3-3)	Shemarri Allen vs Stetson (11/26/2023)
REBOUNDS	14	, ,	Ibrahima Diallo vs Charlotte (N) (11/20/2023)
	11		Thierno Sylla vs Jacksonville (12/06/2023)
	11		Jaylin Sellers at Miami (FL) (11/10/2023)
ASSISTS	7		Darius Johnson vs Stetson (11/26/2023)
	5		Shemarri Allen vs Maine (12/18/2023)
	5		Jaylin Sellers vs Cal St. Fullerton (11/16/2023)
	5		Shemarri Allen vs FIU (11/06/2023)
STEALS	5		Darius Johnson vs Ole Miss (12/10/2023)
	4		Jaylin Sellers vs Ole Miss (12/10/2023)
	4		Darius Johnson vs South Dakota St. (N) (11/19/2023)
	4		Shemarri Allen vs Cal St. Fullerton (11/16/2023)
BLOCKED SHOTS	5		Ibrahima Diallo vs Cal St. Fullerton (11/16/2023)
	4		Ibrahima Diallo vs Maine (12/18/2023)
TURNOVERS	6		Darius Johnson vs FIU (11/06/2023)
	5		Darius Johnson vs Charlotte (N) (11/20/2023)
	5		Darius Johnson at Miami (FL) (11/10/2023)
FOULS	5		Shemarri Allen vs Ole Miss (12/10/2023)
	5		Ibrahima Diallo vs South Dakota St. (N) (11/19/2023)
	5		Omar Payne at Miami (FL) (11/10/2023)
	5		Omar Payne vs FIU (11/06/2023)





1		-	11	$\mathbf{A} \mathbf{V}$	\sim \wedge		 GHS

	NI PLA	ER GA	ME HIGHS
POINTS	26		Jalen Blackmon vs Stetson (11/26/2023)
	23		Wooga Poplar at Miami (FL) (11/10/2023)
	22		Derrin Boyd vs Lipscomb (12/02/2023)
	21		Lu'cye Patterson vs Charlotte (N) (11/20/2023)
	21		Charlie Easley vs South Dakota St. (N) (11/19/2023)
FIELD GOALS MADE	8		Lu'cye Patterson vs Charlotte (N) (11/20/2023)
	8		Charlie Easley vs South Dakota St. (N) (11/19/2023)
FIELD GOAL ATTEMPTS	14		Igor Milicic Jr. vs Charlotte (N) (11/20/2023)
	14		Lu'cye Patterson vs Charlotte (N) (11/20/2023)
FIELD GOAL PERCENTAGE (min 5 made)	1.000	(5-5)	Vincent Lee vs Cal St. Fullerton (11/16/2023)
	.750	(6-8)	Wooga Poplar at Miami (FL) (11/10/2023)
3 PT FG MADE	6		Jalen Blackmon vs Stetson (11/26/2023)
	5		Wooga Poplar at Miami (FL) (11/10/2023)
3 PT FG ATTEMPTS	9		Jalen Blackmon vs Stetson (11/26/2023)
	7		A.J. McGinnis vs Lipscomb (12/02/2023)
3 PT FG PERCENTAGE (min 2 made)	1.000	(5-5)	Wooga Poplar at Miami (FL) (11/10/2023)
	1.000	(3-3)	Luke Appel vs South Dakota St. (N) (11/19/2023)
	1.000	(3-3)	Javaunte Hawkins vs FIU (11/06/2023)
FREE THROWS MADE	9		TJ Caldwell vs Ole Miss (12/10/2023)
	8		Stephan Swenson vs Stetson (11/26/2023)
FREE THROW ATTEMPTS	11		TJ Caldwell vs Ole Miss (12/10/2023)
	9		Moussa Cisse vs Ole Miss (12/10/2023)
	9		Max Jones vs Cal St. Fullerton (11/16/2023)
	9		Norchad Omier at Miami (FL) (11/10/2023)
FREE THROW PERCENTAGE (min 3 made)	1.000	(8-8)	Stephan Swenson vs Stetson (11/26/2023)
	1.000	(6-6)	Jalen Blackmon vs Stetson (11/26/2023)
	1.000	(6-6)	Wooga Poplar at Miami (FL) (11/10/2023)
	1.000	(4-4)	Grayson Carper vs Cal St. Fullerton (11/16/2023)
	1.000	(4-4)	Dashon Gittens vs FIU (11/06/2023)
	1.000	(4-4)	George Pridgett Jr. vs FIU (11/06/2023)
REBOUNDS	12		Norchad Omier at Miami (FL) (11/10/2023)
	10		Igor Milicic Jr. vs Charlotte (N) (11/20/2023)
ASSISTS	9		Stephan Swenson vs Stetson (11/26/2023)
	5		Bensley Joseph at Miami (FL) (11/10/2023)
STEALS	5		Allen Flanigan vs Ole Miss (12/10/2023)
	5		Bensley Joseph at Miami (FL) (11/10/2023)
BLOCKED SHOTS	4		Moussa Cisse vs Ole Miss (12/10/2023)
	4		Bensley Joseph at Miami (FL) (11/10/2023)
TURNOVERS	8		Zeke Mayo vs South Dakota St. (N) (11/19/2023)
	7		Javaunte Hawkins vs FIU (11/06/2023)
FOULS	5		Jaylen Murray vs Ole Miss (12/10/2023)
	5		DeeJuan Pruitt vs Jacksonville (12/06/2023)
	5		Alec Oglesby vs Stetson (11/26/2023)
	5		Aubin Gateretse vs Stetson (11/26/2023)
	5		Stephan Swenson vs Stetson (11/26/2023)
	•		
	5		Lu'cye Patterson vs Charlotte (N) (11/20/2023)
	_		Lu'cye Patterson vs Charlotte (N) (11/20/2023) Luke Appel vs South Dakota St. (N) (11/19/2023)





NUMERICAL ROSTER Hometown / High School (Previous Schools) Name Pos. Ht. Wt. Yr. Charlie May 6-5 183 R-Fr. Boca Raton, Fla. / St. Andrews School G Orlando, Fla. / Oak Ridge (Louisiana/Creighton/Memphis Arden, N.C. / T.C. Roberson (UMKC/Cowley CC) Antwann Jones G 6-6 215 5th 6-4 190 5th Shemarri Allen G Boyds, Md. / Episcopal [Va.] 3 6-1 200 **Darius Johnson** G Jr. Raleigh, N.C. / Brewster Academy 6-5 205 4 Comeh Emuobor G Fr. 5 **Omar Payne** 6-10 228 5th Kissimmee, Fla. / Montverde Academy (Jacksonville/Illinois/Florid G/F 10 Mintautas Mockus 6-7 191 Fr. Klaipeda, Lithuania / Klaipeda Vetrunges Gymnasium Salv, Senegal / Prolific Prep [Calif.] (San Jose State/Ohio State 11 Ibrahima Diallo 7-0 246 5th 12 DeMarr Langford Jr. 6-5 230 Worcester, Mass. / Brewster Academy (Boston College) G Sr. 13 Marchelus Avery 6-7 210 Sr. Richmond, Va./Central Pointe (New Mexico State/NW Florida State) 14 Michael Kalina 174 R-Fr. Boca Raton, Fla. / North Broward Prep G 6-1 15 190 Fort Lauderdale, Fla. / Calvary Christian Academy Tyler Hendricks 6-6 R-Fr. Bangkok, Thailand / Montverde Academy 20 Poohpha Warakulnukroh 5-11 177 R-So. Sanford, Fla. / Oak Ridge (Oregon) 21 215 C.J. Walker 6-8 5th 22 Berlin, Germany / Paul-Natorp Gymnasium Nils Machowski 6-3 180 Fr. 24 **Javlin Sellers** 196 Columbus, Ga. / Carver Montgomery (Ball State) 6-4 Jr. 31 Thierno Sylla 6-11 216 Conakry, Guinea / Royal Crown Academic School ALDHARETICAL POST

AL	PHABETICAL R	OSIE	R			
No.	Name	Pos.	Ht.	Wt.	Yr.	Hometown / High School (Previous Schools)
2	Shemarri Allen	G	6-4	190	5th	Arden, N.C. / T.C. Roberson (UMKC/Cowley CC)
13	Marchelus Avery	F	6-7	210	Sr.	Richmond, Va./Central Pointe (New Mexico State/NW Florida State)
11	Ibrahima Diallo	F	7-0	246	5th	Saly, Senegal / Prolific Prep [Calif.] (San Jose State/Ohio State)
4	Comeh Emuobor	G	6-5	205	Fr.	Raleigh, N.C. / Brewster Academy
15	Tyler Hendricks	G	6-6	190	R-Fr.	Fort Lauderdale, Fla. / Calvary Christian Academy
1	Antwann Jones	G	6-6	215	5th	Orlando, Fla. / Oak Ridge (Louisiana/Creighton/Memphis)
3	Darius Johnson	G	6-1	200	Jr.	Boyds, Md. / Episopal [Va.]
14	Michael Kalina	G	6-1	174	R-Fr.	Boca Raton, Fla. / North Broward Prep
12	DeMarr Langford Jr.	G	6-5	230	Sr.	Worcester, Mass. / Brewster Academy (Boston College)
22	Nils Machowski	G	6-3	180	Fr.	Berlin, Germany / Paul-Natorp Gymnasium
0	Charlie May	G	6-5	183	R-Fr.	Boca Raton, Fla. / St. Andrews School
10	Mintautas Mockus	G/F	6-7	191	Fr.	Klaipeda, Lithuania / Klaipeda Vetrunges Gymnasium
5	Omar Payne	F	6-10	228	5th	Kissimmee, Fla. / Montverde Academy (Jacksonville/Illinois/Florida)
24	Jaylin Sellers	G	6-4	196	Jr.	Columbus, Ga. / Carver Montgomery (Ball State)
31	Thierno Sylla	F	6-11	216	So.	Conakry, Guinea / Royal Crown Academic School
21	C.J. Walker	F	6-8	215	5th	Sanford, Fla. / Oak Ridge (Oregon)
20	Poohpha Warakulnukroh	G	5-11	177	R-So.	Bangkok, Thailand / Montverde Academy

COACHING STAFF

Head Coach: Johnny Dawkins (Duke, 1986) - Eighth Season Assistant Coach: Kevin Norris (Miami, 1998) - Eighth Season Assistant Coach: Robbie Laing (Troy, 1982) - Eighth Season Assistant Coach: Mamadou N'Diaye (Auburn, 2000) - Third Season

Assistant Coach/Recruiting Coordinator: Tyson Waterman (Winthrop, 2000) - First Season

Assistant Coach: Ben Witherspoon (Embry-Riddle, 2006) - Second Season Director of Player Development: Kelvin Johnson (Richmond, 1985) - Seventh Season Director of Operations: Jaycob Ammerman (Flagler, 2013) - Eighth Season Assistant Director of Operations: Morgan Leonard (UCF, 2018) - Fifth Season

Athletic Trainer: Raymond Chiu (Texas, 2015) - Fifth Season

Head Strength Coach: Charles Stephenson (Virginia, 1989) - Third Season Assoc. Director of Equipment: John Whitford (Manchester, 1995) - 21st Season

#	Player Name	First Name	Last Name	Notes
4	Comeh Emuobor	Comb-AY	Eh-mo-bor	
5	Omar Payne		Pain	
10	Mintautas Mockus	Min-toe-tuss	Motz-kuss	
11	Ibrahima Diallo	EE-bruh-heem-uh		
13	Marchelus Avery	Mar-chell-us		
14	Michael Kalina		Kuh-leen-uh	
20	Poohpha Warakulnukroh	Pooh-pa	War-uh-COOL-nuh-crow	
22	Nils Machowski	Kneels	Mah-hov-ski	
31	Thierno Sylla	Tee-air-no	Sill-uh	
AC	Robbie Laing		Lang	Hard A
AC	Mamadou N'Diaye	Mom-uh-doo	N-jai	Rhymes with try and dry
D0B0	Jaycob Ammerman	Jacob	Am-err-man	Like hammer, but without "H"
ΑT	Raymond Chiu		Chew	

	BREAKDOWN	BY CLASS
	5th Year	Sophomore
	Shemarri Allen (G)	Thierno Sylla (F)
s)	Ibrahima Diallo (F)	Poohpha Warakulnukroh
3)	Antwann Jones (G)	(G) ^
	Omar Payne (F)	.,
	C.J. Walker (F)	Freshman
		Comeh Emuobor (G)
da)	Senior	Tyler Hendricks (G) ^
	Marchelus Avery (F)	Michael Kalina (G) ^
e)	DeMarr Langford Jr. (G)	Nils Machowski (G)
,		Charlie May (G) ^
te)	Junior	Mintautas Mockus (G/F)
)	Darius Johnson (G)	

BREAKDOWN BY LOCATION

^ - Have utilized a redshirt

HUHMU
C.J. Walker (Sanford)
Michael Kalina (Boca Raton)
Tyler Hendricks (Fort Lauderdale)
Charlie May (Boca Raton)
Antwann Jones (Orlando)
Omar Payne (Kissimmee)

Jaylin Sellers (G)

Florida

	North Carolina	2
)	Shemarri Allen (Arden) Comeh Emuobor (Raleigh)	
	Georgia	1

Jayım Seilers (Columbus)
Maryland
Darius Johnson (Boyds)

Massachusetts
DeMarr Langford Jr. (Worcester)

<u>Virginia</u>
Marchelus Avery (Richmond)

ocrinium y	
Nils Machowski (Berlin)	
Guinea	1
Thierno Sylla (Conakry)	

International Knights

<u> Lithuania</u>	1
Mintautas Mockus (Klaipeda)	
Icnono	1

Thailand		1
Poohpha Wa	arakulnukroh (Bangkok)	

Ibrahima Diallo (Saly)

BREAKDOWN BY HEIGHT	
Ibrahima Diallo	7'0"
Thierno Sylla	6'11"
Omar Payne	6'10"
C.J. Walker	6'8"
Marchelus Avery	6'7"
Mintautas Mockus	6'7"
Tyler Hendricks	6'6"
Antwann Jones	6'6"
Comeh Emuobor	6'5"
DeMarr Langford Jr.	6'5"
Charlie May	6'5"
Shemarri Allen	6'4"
Jaylin Sellers	6'4"
Nils Machowski	6'3"
<u>Darius Johnson</u>	6'1"
Michael Kalina	6'1"
Poohpha Warakulnukroh	5'11"
	Ibrahima Diallo Thierno Sylla Omar Payne C.J. Walker Marchelus Avery Mintautas Mockus Tyler Hendricks Antwann Jones Comeh Emuobor DeMarr Langford Jr. Charlie May Shemarri Allen Jaylin Sellers Nils Machowski Darius Johnson Michael Kalina






TV ROSTER



#0 - Charlie May G • R-Fr. • 6-5 Boca Raton, Fla.



#1 - Antwann Jones G • 5th • 6-6 Orlando, Fla.



#2 - Shemarri Allen G • 5th • 6-4 Arden, N.C.



#3 - Darius Johnson G • Jr. • 6-1 Boyds, Md.



#4 - Comeh Emuobor G • Fr. • 6-5 Raleigh, N.C.



#5 - Omar Payne F • 5th • 6-10 Kissimmee, Fla.



#10 - Mintautas Mockus G/F • Fr. • 6-7 Klaipeda, Lithuania



#11 - Ibrahima Diallo F • 5th • 7-0 Saly, Senegal



#12 - DeMarr Langford Jr. G • Sr. • 6-5 Worcester, Mass.



#13 - Marchelus Avery F • Sr. • 6-7 Richmond, Va.



#14 - Michael Kalina G • R-Fr. • 6-1 Boca Raton, Fla.



#15 - Tyler Hendricks G • R-Fr. • 6-6 Fort Lauderdale, Fla.



#20 - Poohpha Warakulnukroh G • R-So. • 5-11 Bangkok, Thailand



#21 - C.J. Walker F • 5th. • 6-8 Sanford, Fla.



#22 - Nils Machowski G • Fr. • 6-3 Berlin, Germany



#24 - Jaylin Sellers G • Jr. • 6-4 Columbus, Ga.



#31 - Thierno Sylla F • So. • 6-11 Conakry, Guinea

Coaching Staff



Johnny Dawkins Head Coach Eighth Season



Kevin Norris Assistant Coach Eighth Season



Robbie Laing Assistant Coach Eighth Season



Mamadou N'Diaye Assistant Coach Third Season



Tyson Waterman Assistant Coach/ Recruiting Coordinator First Season



Ben Witherspoon Assistant Coach Second Season

