TEXAS TECH BASKETBALL NOTES

19 ncaa tournament appearances

NCAA Elite Eight: 2018, 2019 NCAA Sweet 16: 1976, 1996, 2005, 2018, 2019, 2022

UCF KNIGHTS (13-8, 4-5) AT NO. 23 TEXAS TECH (16-6, 5-4)

AY. FEBRUARY 10. 2024 • 3 P.M. • UNITED SUPERMARKETS ARENA • LUBBOCK

ONLINE: TEXASTECH.COM | SOCIAL MEDIA: @TEXASTECHMBB | TV: ESPN+ | RADIO: DOUBLE T 97.3 FM



Overall: 16-6 • Home: 11-1 • Road: 2-4 • Neutral Court: 3-1 • Big 12: 5-4 • Non-Conference: 11-2 • Against Ranked Opponents: 3-3 • When Ranked: 2-4

SERIES HISTORY: First meeting IN LUBBOCK: First meeting

LAST TIME: Once again, first meeting

NOTE: The Red Raiders are currently 1-2 against new members of the Big 12 after earning a home new members of the Big 12 after earning a home
• Isaacs has scored in double figures in 13 straight after scoring 11 points at Baylor
win over BYU but falling to Cincinnati last Saturday
• 22 games/6 leading scorers: Toussaint led Tech with 18 points at Baylor - the 5th game he's led team and also at Houston. Texas Tech will make its first

**Devan Cambridge suffered season-ending knee injury in the 8th game... Averaged 10.5 ppg., 4.5 rpg.

24. In football, the Red Raiders earned a 24-23 win

**Devan Cambridge suffered season-ending knee injury in the 8th game... Averaged 10.5 ppg., 4.5 rpg.

**Tech leads Big 12 at the free-throw line with a 77.5 percentage... Was 12-for-16 at Baylor

**Tech advanced to Standing Scores. Toussaint ted 1eCH with 17 bonnts at Baylor - tile 5th gaine he's red team and also at Houston. Texas Tech will make its first

**McMillian named Big 12 Player of the Week on Jan. 2 for his 28 points against Sam Houston

**Devan Cambridge suffered season-ending knee injury in the 8th game... Averaged 10.5 ppg., 4.5 rpg.

**1,000-points milestone: Toussaint (1,072), Washington (1,057), Cambridge (983), McMillian (900)

**Tech leads Big 12 at the free-throw line with a 77.5 percentage... Was 12-for-16 at Baylor

Tech advanced to 3018 Filito 8, 2019 (February 18 in Justiced toursaint 18 february 18 in Justiced 18 february 18 in Justiced toursaint 18 february 18 in Justiced 18 over UCF on November 18 in Lubbock.

TOP STORYLINES FOR THE TEXAS TECH RED RAIDERS

1954 • 1956 • 1961 • 1962 • 1973 • 1976 • 1985 • 1986 • 1993 • 1996 • 2002 • 2004 • 2005 • 2007 • 2016 • 2018 • 2019 • 2021 • 2022

- First season under head coach Grant McCasland 19th head coach in program history
- Tech in rankings: AP Top 25 (23), USA TODAY Coaches Poll (23), NET (36), Kenpom (35)
- Stat leaders: Pop Isaacs (17.3 ppg.), Warren Washington (7.6 rpg., 1.6 blocks), Toussaint (4.3 assists)
 Isaacs leads the Big 12 at 19.4 points per game in conference play, including career-high 32 against BYU

- Tech advanced to 2018 Elite 8, 2019 Championship, 2022 Sweet 16... Missed tournament last season



everything we do. We believe in each other and are or typing we our hearts to each other. In the toughest of times, I always believe we are going to win."

- Grant McCasland #TTW

2023-24 SCHEDULE - 16-6 Overall Record

NOVEMBER (5-2 RECORD)

- 8 Texas A&M-Commerce W, 73-46 Lubbock
- 12 San Jose State W, 56-42 Lubbock
- 16 Texas A&M-Corpus Christi W. 73-64 Lubbock
- 22 Villanova L, 85-69 Bahamas
- 23 vs. Northern Iowa W, 72-70 Bahamas
- 24 vs. Michigan W, 73-57 Bahamas
- 30 at Butler L, 103-95 (OT) Indianapolis

DECEMBER (5-0 RECORD)

- 6 Omaha W, 87-58 Lubbock
- 12 Oral Roberts W, 82-76 Lubbock
- 16 vs. Vanderbilt W. 76-54 Fort Worth
- 21 Texas-Arlington W, 77-66 Lubbock
- 28 Sam Houston W, 96-60 Lubbock

JANUARY (6-2 RECORD)

- 1 North Alabama W, 85-57 Lubbock
- at No. 20 Texas W. 78-67 Austin
- Oklahoma State W, 90-73 Lubbock
- 13 Kansas State W. 60-59 Lubbock
- 17 at No. 5 Houston L, 77-54 Houston
- 20 No. 20 BYU W, 85-78 Lubbock
- 27 at No. 11 Oklahoma W, 85-84 Norman
- 30 at No. 25 TCU L, 85-78 Fort Worth

FEBRUARY (0-2 RECORD)

- 3 Cincinnati L, 75-72 Lubbock
- at No. 13 Baylor L, 79-73 Waco
- 10 UCF · 3 p.m. · Lubbock
- 12 No. 4 Kansas 8 p.m. Lubbock
- 17 at No. 14 Iowa State 11 a.m. Ames
- 20 TCU · 8 p.m. · Lubbock
- 24 at UCF 3 p.m. Orlando
- 27 Texas 8 p.m. Lubbock

MARCH (0-0 RECORD)

- 2 at West Virginia 5 p.m. Morgantown
- at Oklahoma State 7 p.m. Stillwater
- Baylor 5 p.m. Lubbock
- 12-16 Big 12 Championship TBD Kansas City 19-20 NCAA First Four • Dayton, Ohio
- NCAA First/Second Rounds TBD
- 28-31 NCAA Sweet 16 & Elite 8 TBD

APRIL (NCAA CHAMPIONSHIP)

- 6 Final Four Glendale, Arizona (Statefarm Stadium)
- Championship Glendale, Arizona (Statefarm Stadium)

TWITTER & INSTAGRAM: @TexasTechMBB | FACEBOOK.COM/TexasTechMBB COMMUNICATIONS: Wes Bloomquist (512.966.6971 - wes.bloomquist@ttu.edu)



HC GRANT MCCASLAND | 1ST SEASON AT TECH - 10TH SEASON AS NCAA HEAD COACH | IRVING, TEXAS | BAYLOR (1999)

16-6 TTU • 227-95 Overall in NCAA • 171-83 in Division I • Led Midland College to 2007 NJCAA National Championship • Led UNT to 2023 NIT Championship O CHANCE MCMILLIAN | G | 6-3 | 185 | SENIOR | VALLEJO, CALIFORNIĂ (PLAYED LAST 3 SEASONS AT GRAND CANYON)

Sitting on 900 career points after going for 15 at Baylor... Had 19 points at TCU after career-high 27 points at Oklahoma - earned second Big 12 Newcomer of the Week honor... Has scored in double figures in 11 games, including 3 in a row before having 8 against Cincy... Led Tech with 24 at Butler on 8-10 shooting on 3s... Earned Big 12 Newcomer of Week on Dec. 4 and Jan. 29... Has 900 points, team-best 156 career 3s... Has played in two NCAA Tournaments.

1 LAMAR WASHINGTON | G | 6-4 | 205 | SOPHOMORE | PORTLAND, OREGON (COMPASS PREP)

Scored season-high 8 points against Omaha... Averaging 2.6 points and 1.6 rebounds this season... Career-high 13 points & 5 steals against Kansas State last season... Had career-high 7 rebounds last season against Nicholls and Louisville... 2021 Oregon Gatorade POY... Has 163 points, 90 rebounds, 74 assists in career POP ISAACS | G | 6-2 | 180 | SOPHOMORE | LÁS VEGAS, NEVADA (CORONADO HS)

Leads Big 12 with 19.4 ppg. in conference games after scoring 11 at Baylor and 22 against Cincy in past two games... Career-high 32 points against BYU... Has scored in double-figures 19 times this season with a career-best 13 straight... Averaging 17.3 ppg; 3.6 assists... Big 12 Player of the Week (1/2) after 28 points with five 3-pointers against Sam Houston... Tech's leading returner in scoring at 11.5 points with 62 3-pointers as a freshman... 668 career points, 118 career 3s

3 D'MAURIAN WILLIAMS | G | G-3 | 195 | SENIOR | PHOENIX, ARIZONA (PLAYED TWO SEASONS AT GARDNER-WEBB)

Has 816 points, 256 rebounds, 149 assists and 70 steals in 91 career games... Second season at Tech... Played in 27 games last season with one start

5 DARRÍON WILLIAMS | F | 6-6 | 225 | SOPHOMORE | SACRAMENTO, CALIFORNIA (PLAYED AT NÉVADA LÁST SEASON) Coming off career-high 17 points at Baylor... Led Tech with 11 rebounds at Oklahoma along with five assists... Has 5 double-figure rebounding games..

Recorded 4th double-double of season (5th in career) with 14 points and 10 rebounds against Oklahoma State... Averaging 9.3 ppg., 6.7 rebounds, 2.5 assists this season... Earned Mountain West Freshman of the Year after having 7.6 points, 7.3 rebounds, 47 steals, and 90 assists at Nevada last season

<mark>6 JOE TOUSSAINT</mark> | G | 6-0 | 190 | 5TH-YEAR SENIOR | BRONX, NEW YORK (PLAYED AT WVU LAST SEASON AFTER 3 AT IOWA)

Led Tech with 18 points and 6 assists at Baylor... Also led Tech with 12 points against K-State, including basket and game-winning free throw with 30 seconds remaining... Leads Tech with 4.3 apg. along with scoring 12.7 ppg... Recorded a career-high 12 assists and also 18 points at Butler for 2nd career doubledouble... Scored season-high 21 points against UNI... Averaged 9.4 points at WVU last season... Is 4th nationally with 154 career games played 10 JACK FRANCIS | G | 6-3 | 190 | SOPHOMORE | AUSTIN, TEXAS (ANDERSON HS)

Walk-on this season after serving as a practice player last year at Tech... Scored over 1,000 points at Anderson HS where he earned District 17-5A MVP
21 KYERON LINDSAY | F | 6-8 | 215 | SOPHOMORE | DENTON, TEXAS (PLAYED AT GEORGIA LAST SEASON - TRANSFERRED MIDTERM)

Transferred to Tech at midterm last season and practiced with team... Played in 10 games with 8 starts at Georgia... Averaged 6.2 points and 5.2 rebounds.

22 WARREN WASHINGTON | F | 7-0 | 230 | 5TH-YEAR SENIOR | ESCONDIDO, CALIFORNIA (PLAYED AT ARIZONA STATE LAST SEASON)

Second in Big 12 by shooting 64.5% and 1.6 blocks in conference games... Had a season-high 19 points against BYU and produced 14 points and 6 rebounds at TCU... Recorded 1st double-double of season and 10th of career with season-high 18 points and 12 rebounds against ORU... Has 3 games with 12 rebounds this season... CAREER: 1,057 points, 728 rebounds and 146 blocked shots in 130 games... Also played at Oregon State, Nevada, and Arizona State

23 EEMELI YALAHO | F | 6-8 | 240 | FRESHMAN | JYVÄSKYLÄ, FINLANĎ (WESTERN RÉSERVE AČADEMY - OHIO)

International player who finished high school at Western Reserve Academy in Hudson, Ohio... Averaged 15.2 points, 7.6 rebounds, and 3.5 assists as a senior 24 KERWIN WALTON | G | 6-5 | 210 | SENIOR | HOPKINS, MINNESOTA (NORTH CAROLINA)

Led Tech with 18 points and matched career-best with 63-pointers at Houston... Starter in past 14 games... Scored 16 points against OSU by going 7-for-8 from field... Went for a career-high 22 points by going 6-for-7 on 3s against Omaha... Has 609 points, 141 3-pointers in 108 career games... Is 37-for-71 (52.1%) on 3s this season... Has 23 double-figure scoring performances in career... Is averaging 8.0 points this season after scoring 7 points at Baylor

25 ROBERT JENNINGS | F | 6-7 | 230 | SOPHMORE | DESOTO, TEXAS (ALLIANCE OF CHRISTIAN ATHLETES)

Scored career-high 14 points against Cincy... Averaging 2.9 ppg, 2.3 rpg. this season... Played in 30 games with 4 starts as a true freshman
35 DEVAN CAMBRIDGE | F | 6-6 | 210 | 5TH-YEAR SENIOR | NASHVILLE, TENNESSEE (PLAYED AT ARIZONA STATE LAST SEASON)

Will miss remainer of the season after suffering season-ending knee injury in game on Dec. 6 against Omaha... Led Tech with 17 points against Michigan where he also had 7 rebounds... Starter in all eight games before his injury, was averaging 10.5 ppg. and 4.5 rpg... Career stats: 983 points, 511 rebounds (135 games)



0	Chance McMillian	G	6-3	185	SENIOR-TRANSFER	Vallejo, California (Grand Canyon)
1	Lamar Washington	G	6-4	205	SOPHOMORE-1L	Portland, Oregon (Arizona Compass)
2	Pop Isaacs	G	6-2	180	SOPHOMORE-1L	Las Vegas, Nevada (Coronado HS)
3	D'Maurian Williams	G	6-3	200	SENIOR-1L	Phoenix, Arizona (Gardner-Webb)
5	Darrion Williams	G	6-6	225	SOPHOMORE-TRANSFER	Sacramento, California (Nevada)
6	Joe Toussaint	G	6-0	190	5th-SENIOR-TRANSFER	Bronx, New York (West Virginia)
10	Jack Francis	G	6-3	190	SOPHOMORE-HS	Austin, Texas (Anderson HS)
21	KyeRon Lindsay	F	6-8	215	SOPHOMORE-TRANSFER	Denton, Texas (Georgia)
22	Warren Washington	F	7-0	230	5th-SENIOR-TRANSFER	Escondido, California (Arizona State)
23	Eemeli Yalaho	F	6-8	240	FRESHMAN-HS	Jyväskylä, Finland (Western Reserve)
24	Kerwin Walton	G	6-5	210	SENIOR-1L	Hopkins, Minnesota (North Carolina)
25	Robert Jennings	F	6-7	230	SOPHOMORE-1L	Desoto, Texas (Alliance of Christian Athletes)
35	Devan Cambridge	F	6-6	215	5th-SENIOR-TRANSFER	Nashville, Tennessee (Arizona State)

COACHING STAFF

HEAD COACH: Grant McCasland

ASSISTANT COACHES: Dave Smart, Matt Braeuer, Achoki Moikobu, Luke Barnwell

STRENGTH & CONDITIONING: Andrew Wright, Christian Hosley DIRECTOR OF ADMINISTRATION AND OPERATIONS: Jardon Powell ASSISTANT COORDINATOR OF OPERATIONS: Cooper Anderson

ATHLETIC TRAINING: Mike Neal

DIRECTOR OF PLAYER DEVELOPMENT: Clay Wilson

VIDEO COORDINATOR: Chris Nottingham ACADEMIC ADVISOR: Reagan Foster

STUDENT MANAGERS: Beau Martin, Marlei Burrowes, Tyreke Shanklin, Tyler Benedict, Jake Hirst

PRONUNCIATION GUIDE

- 0 Chance Mick-mill-Ann
- 3 D-Mar-E-Ann Williams
- 5 Dare-E-on Williams
- 6 Joe Two-saunt
- 21. Ki-Ron Lindsay
- 23 · Emily Yah-La-ho
- 35 · Dev-Ann Came-Bridge







CAREER HIGHS
Scoring: 27 (1/27/2024)
Rebounds: 8 (2/24/2023)
Assists: 6 (twice)
Steals: 3 (three times)
3-pointers made: 8 (11/30/2023)

] **CHANCE MCMILLIAN** senior | Guard | Vallejo, California | Transfer from Grand Canyon

				Field G	oals	3-Poir	nt	F-Thre	ows		Rebo	unds							Sco	ring
SEASON	TEAM	GP-GS	MIN/AVG	FG-FGA	FG%	3FG-3FGA	3FG%	FT-FTA	FT%	OFF	DEF	TOT	AVG	PF-FO	Α	то	BLK	STL	PTS	AVG
2020-21	GCU	24-0	307/12.8	39-82	.476	19-47	.404	4-6	.667	4	36	40	1.7	26-0	22	13	1	5	101	4.2
2021-22	GCU	31-3	555/17.9	60-162	.370	30-86	.349	27-31	.871	20	57	77	2.5	50-1	47	33	2	23	177	5.7
2022-23	GCU	36-24	1045/29.0	147-303	.485	60-135	.444	38-54	.704	22	91	113	3.1	81-3	78	60	5	26	392	10.9
2023-24	TTU	22-0	589/26.8	82-167	.491	47-107	.439	19-21	.905	19	59	78	3.5	29-0	20	14	3	16	230	10.5
TOTAL FO	OR TTU	22-0	589/26.8	82-167	.491	47-107	.439	19-21	.905	19	59	78	3.5	29-0	20	14	3	16	230	10.5
TOTA	4L	113-27	2496/22.1	328-714	.459	156-375	.416	88-112	.786	65	243	308	2.7	186-4	167	120	11	70	900	8.0



CAREER HIGHS
Scoring: 13 (2/11/2023)
Rebounds: 7 (twice)
Assists: 5 (three times)
Steals: 5 (2/11/2023)

LAMAR WASHINGTON SOPHOMORE | GUARD | PORTLAND, OREGON | 2nd SEASON AT TECH

				Field G	ioals	3-Poir	nt	F-Thr	ows		Rebo	unds	5						Sco	ring
SEASO	N TEAM	GP-GS	MIN/AVG	FG-FGA	FG%	3FG-3FGA	3FG%	FT-FTA	FT%	OFF	DEF	тот	AVG	PF-FO	Α	то	BLK	STL	PTS	AVG
2022-2	3 TTU	32-3	491/15.4	34-80	.425	7-30	.233	33-45	.733	7	49	56	1.8	47-0	57	45	6	29	108	3.4
2023-2	4 TTU	21-0	210/10.0	18-43	.419	4-15	.267	15-22	.682	9	25	34	1.6	26-0	17	15	1	8	55	2.6
то	TAL	53-3	701/13.2	52-123	.423	11-45	.244	48-67	.716	16	74	90	1.7	73-0	74	60	7	37	163	3.1





CAREER HIGHS
Scoring: 32 (1/20/2024)
Rebounds: 7 (11/12/2023)
Assists: 9 (1/30/2024)
Steals: 4 (12/21/2022)
3-pointers made: 6 (1/20/2024)

POP ISAACS SOPHOMORE | GUARD | LAS VEGAS, NEVADA | 2nd SEASON AT TECH

l					Field G	oals	3-Poir	nt	F-Thro	ws		Rebo	unds							Sco	ring
l	SEASON	TEAM	GP-GS	MIN/AVG	FG-FGA	FG%	3FG-3FGA	3FG%	FT-FTA	FT%	OFF	DEF	TOT	AVG	PF-FO	Α	TO	BLK	STL	PTS	AVG
l	2022-23	TTU	25-24	718/28.7	91-247	.368	62-164	.378	43-48	.896	3	48	51	2.0	40-0	67	57	0	27	287	11.5
]	2023-24	TTU	22-22	715/32.5	120-322	.373	56-169	.331	85-104	.817	8	58	66	3.0	29-0	79	55	3	24	381	17.3
	TOTA	٩L	47-46	1433/30.5	211-569	.371	118-333	.354	128-152	.842	11	106	117	2.5	69-0	146	112	3	51	668	14.2

3



CAREER HIGHS
Scoring: 27 (11/24/2021)
Rebounds: 10 (11/10/2021)
Assists: 6 (twice)
Steals: 3 (seven times)
3-pointers made: 6 (11/27/2021)

D'MAURIAN WILLIAMS SENIOR | GUARD | PHOENIX, ARIZONA | 2nd SEASON AT TECH

					riela d	uais	3-P01	IIL	F-IIIIC	ws		renc	unus	1						300	ring
SEA	SON	TEAM	GP-GS	MIN/AVG	FG-FGA	FG%	3FG-3FGA	3FG%	FT-FTA	FT%	OFF	DEF	TOT	AVG	PF-FO	Α	то	BLK	STL	PTS	AVG
202	0-21	GW	26-5	624/24.0	93-228	.408	53-139	.381	41-60	.683	6	69	75	2.9	59-0	53	42	2	28	280	10.8
202	1-22	GW	31-29	982/31.7	149-363	.410	79-201	.393	74-92	.804	13	131	144	4.6	60-0	78	55	5	29	451	14.5
202	2-23	TTU	27-1	291/10.8	25-59	.424	14-39	.359	19-24	.792	2	32	34	1.3	31-0	17	18	1	12	83	3.1
202	3-24	TTU	7-0	19/2.8	1-3	.333	0-1	.000	0-0	.000	0	3	3	0.4	4-0	1	1	0	1	2	0.3
тот	AL FO	R TTU	34-1	310/9.1	26-62	.419	14-40	.350	19-24	.792	2	35	37	1.1	35-0	18	19	1	13	85	2.5
	TOTA	۱L	91-35	1916/21.1	268-653	.410	146-380	.384	134-176	.761	21	235	256	2.8	154-0	149	116	8	70	816	9.0



CAREER HIGHS
Scoring: 18 (2/6/2024)
Rebounds: 14 (11/16/2023)
Assists: 7 (2/23/2023)
Steals: 4 (1/10/2023)
Blocks: 2 (three times)
3-pointers made: 4 (3/15/2023)

DARRION WILLIAMS SOPH. | FORWARD | SACRAMENTO, CALIFORNIA | TRANSFER FROM NEVADA

				Field G	oals	3-Poir	nt	F-Thr	ows		Rebo	ounds							Sco	ring
SEASON	TEAM	GP-GS	MIN/AVG	FG-FGA	FG%	3FG-3FGA	3FG%	FT-FTA	FT%	OFF	DEF	TOT	AVG	PF-FO	Α	то	BLK	STL	PTS	AVG
2022-23	Nevada	33-30	1006/30.5	91-220	.414	35-98	.357	35-44	.795	40	200	240	7.3	85-3	90	30	11	47	252	7.6
2023-24	TTU	22-22	690/31.3	68-156	.436	25-62	.403	43-50	.860	43	104	147	6.7	46-2	55	36	9	21	204	9.3
TOTAL F	OR TTU	22-22	690/31.3	68-156	.436	25-62	.403	43-50	.860	43	104	147	6.7	46-2	55	36	9	21	204	9.3
тот	ΓAL	55-52	1696/30.8	159-376	.423	60-160	.375	78-94	.830	83	304	387	7.0	131-5	145	66	20	68	456	8.3





CAREER HIGHS
Scoring: 22 (1/25/2023)
Rebounds: 8 (11/24/2019)
Assists: 12 (11/30/2023)
Steals: 6 (1/7/2021)
3-pointers made: 3 (twice)

JOE TOUSSAINT 5TH-YEAR SENIOR | GUARD | BRONX, NEW YORK | TRANSFER FROM WEST VIRGINIA

				Field G	oals	3-Poi	nt	F-Thro	ws		Rebo	unds							Scor	ing
SEASON	TEAM	GP-GS	MIN/AVG	FG-FGA	FG%	3FG-3FGA	3FG%	FT-FTA	FT%	OFF	DEF	TOT	AVG	PF-FO	Α	то	BLK	STL	PTS	AVG
2019-20	Iowa	31-20	553/17.9	68-180	.378	11-37	.297	54-65	.831	20	42	62	2.0	62-1	90	62	2	36	201	6.5
2020-21			349/11.2	42-99	.424	3-11	.273	28-45	.622	10	27	37	1.2	49-0	75	45	1	24	115	3.7
2021-22	Iowa	36-21	625/17.4	60-142	.423	9-35	.257	26-31	.839	16	45	61	1.7	55-0	114	49	1	51	155	4.3
2022-23	WVU	34-1	739/21.7	96-257	.374	33-101	.327	96-122	.787	22	74	96	2.8	82-2	89	54	1	29	321	9.4
2023-24	TTU	22-22	722/32.8	87-201	.433	23-74	.311	83-97	.856	11	53	64	2.9	52-2	95	48	1	23	280	12.7
TOTAL FO	R TTU	22-22	722/32.8	87-201	.433	23-74	.311	83-97	.856	11	53	64	2.9	52-2	95	48	1	23	280	12.7
TOTA	TOTAL 154-64 2988/1			353-879	.402	79-258	.306	287-360	.797	79	241	320	2.1	300-5	463	258	6	163	1072	7.0

10



JACK FRANCIS SOPHOMORE | GUARD | AUSTIN, TEXAS | 2nd SEASON AT TECH

				Field (Goals	3-Poi	nt	F-Thi	ows		Rebo	und	s						Sco	ring
SEASO	N TEAM	GP-GS	MIN/AVG	FG-FGA	FG%	3FG-3FGA	3FG%	FT-FTA	FT%	OFF	DEF	тот	AVG	PF-FO	Α	то	BLK	STL	PTS	AVG
2023-2	4 TTU	3-0	4/1.3	0-0	.000	0-0	.000	2-2	1.000	0	1	1	0.3	0-0	0	0	0	0	2	0.7
то	TAL	3-0	4/1.3	0-0	.000	0-0	.000	2-2	1.000	0	1	1	0.3	0-0	0	0	0	0	2	0.7

21



CAREER HIGHS
Scoring: 14 (11/14/2022)
Rebounds: 10 (11/14/2022)
Assists: 2 (11/18/2022)
Steals: 2 (twice)

KYERON LINDSAY SOPHOMORE | FORWARD | DENTON, TEXAS | TRANSFER FROM GEORGIA

				Field (Goals	3-Poi	nt	F-Th	ows		Rebo	und	5						Sco	ring
SEASON	TEAM	GP-GS	MIN/AVG	FG-FGA	FG%	3FG-3FGA	3FG%	FT-FTA	FT%	OFF	DEF	тот	AVG	PF-FO	Α	то	BLK	STL	PTS	AVG
2022-23	UGa	10-8	202/20.2	26-48	.542	1-2	.500	9-17	.529	22	30	52	5.2	18-1	3	15	3	9	62	6.2
2023-24	TTU	4-0	19/4.7	3-3	1.000	0-0	.000	2-2	1.000	0	1	1	0.3	4-0	0	1	2	0	8	2.0
TOTAL FO	R TTU	4-0	19/4.7	3-3	1.000	0-0	.000	2-2	1.000	0	1	1	0.3	4-0	0	1	2	0	8	2.0
TOTA	AL	14-8	220/15.7	29-51	.569	1-2	.500	11-19	.579	22	31	53	3.8	22-1	3	16	5	9	70	5.0

22



CAREER HIGHSScoring: 21 (twice)
Rebounds: 14 (11/13/2022)
Assists: 4 (four times)
Steals: 3 (2/26/2021)
Blocks: 5 (12/18/2022)

WARREN WASHINGTON 5TH-SR | FORWARD | ESCONDIDO, CAL. | TRANSFER FROM ARIZONA STATE

				Field G	oals	3-Poir	nt	F-Thro	ws		Rebo	unds							Scor	ring
SEASON	TEAM	GP-GS	MIN/AVG	FG-FGA	FG%	3FG-3FGA	3FG%	FT-FTA	FT%	OFF	DEF	TOT	AVG	PF-FO	Α	то	BLK	STL	PTS	AVG
2018-19	OSU	27-0	209/7.8	15-28	.536	0-1	.000	6-12	.500	15	23	38	1.4	54-0	6	7	8	0	36	1.3
2020-21	Nevada	26-26	566/21.8	91-157	.580	0-1	.000	77-118	.653	45	108	153	5.9	78-5	19	38	17	10	259	10.0
2021-22	Nevada	22-20	525/23.9	90-148	.608	0-0	.000	52-71	.732	51	94	145	6.6	57-1	19	29	27	8	232	10.5
2022-23	ASU	34-34	915/26.9	121-215	.563	0-0	.000	72-108	.667	69	164	233	6.9	84-4	53	50	60	17	314	9.2
2023-24	TTU	21-21	590/28.1	91-147	.619	0-0	.000	34-58	.586	49	110	159	7.6	49-0	38	29	34	18	216	10.3
TOTAL F	OR TTU	21-21	590/28.1	91-147	.619	0-0	.000	34-58	.586	49	110	159	7.6	49-0	38	29	34	18	216	10.3
TOT	AL	130-101	2805/21.6	408-695	.587	0-2	.000	241-367	.657	229	499	728	5.6	322-10	135	153	146	53	1057	8.1

23



EEMELI YALAHO FRESHMAN | FORWARD | FINLAND | 1st SEASON AT TECH

	ON TEAM GP-GS MIN			Field G	ioals	3-Poi	nt	F-Thr	ows		Rebo	unds	5						Sco	ring
SEASON	TEAM	GP-GS	MIN/AVG	FG-FGA	FG%	3FG-3FGA	3FG%	FT-FTA	FT%	OFF	DEF	тот	AVG	PF-FO	Α	то	BLK	STL	PTS	AVG
2023-24	TTU	9-0	41/4.5	1-6	.167	0-3	.000	1-5	.200	1	1	2	0.2	4-0	1	2	0	1	3	0.3
TOT	AL	9-0	41/4.5	1-6	.167	0-3	.000	1-5	.200	1	1	2	0.2	4-0	1	2	0	1	3	0.3

24



CAREER HIGHS
Scoring: 22 (12/6/2023)
Rebounds: 5 (twice)
Assists: 4 (four times)
Steals: 2 (four times)
3-pointers made: 6 (12/6/2023)

KERWIN WALTON SR. | GUARD | HOPKINS, MINNESOTA | 2nd SEASON AT TECH

ı	SEASON	TEAM	GP-GS	MIN/AVG	FG-FGA	FG%	3FG-3FGA	3FG%	FT-FTA	FT%	OFF	DEF	TOT	AVG	PF-FO	Α	то	BLK	STL	PTS	AVG
	2020-21	UNC	29-20	607/20.9	79-178	.444	58-138	.420	21-25	.840	8	42	50	1.7	30-0	53	34	5	15	237	8.2
	2021-22	UNC	31-1	414/13.4	38-102	.373	23-65	.354	7-7	1.000	7	31	38	1.2	33-0	13	18	4	7	106	3.4
ĺ	2022-23	TTU	27-7	346/12.8	34-75	.453	23-56	.411	7-8	.875	6	18	24	0.9	39-1	12	12	5	5	98	3.6
	2023-24	TTU	21-14	458/21.8	60-107	.561	37-71	.521	11-14	.786	12	34	46	2.2	29-1	12	5	4	9	168	8.0
	TOTAL FO	R TTU	48-21	804/16.8	94-182	.516	60-127	.472	18-22	.818	18	52	70	1.5	68-2	24	17	9	14	266	5.5
	TOTA	\L	108-42	1826/16.9	211-462	.457	141-330	.427	46-54	.852	33	125	158	1.5	131-2	90	69	18	36	609	5.6

25



CAREER HIGHS
Scoring: 14 (2/3/2024)
Rebounds: 8 (12/6/2023)
Assists: 2 (1/1/2024)
Steals: 2 (three times)

ROBERT JENNINGS SOPHOMORE | FORWARD | DESOTO, TEXAS | 2nd SEASON AT TECH

					Field G	oals	3-Poir	nt	F-Thr	ows		Rebo	ounds	3						Scor	ring
ı	SEASON	TEAM	GP-GS	MIN/AVG	FG-FGA	FG%	3FG-3FGA	3FG%	FT-FTA	FT%	OFF	DEF	TOT	AVG	PF-FO	A	то	BLK	STL	PTS	AVG
	2022-23	TTU	30-4	262/8.7	26-61	.426	3-9	.333	26-40	.650	30	28	58	1.9	28-0	4	10	6	8	81	2.7
	2023-24	TTU	19-1	161/8.5	24-48	.500	0-0	.000	8-12	.667	22	22	44	2.3	23-0	5	12	1	4	56	2.9
ı	TOTA	۸L	49-5	423/8.6	50-109	.459	3-9	.333	34-52	.654	52	50	102	2.1	51-0	9	22	7	12	137	2.8

35



CAREER HIGHS
Scoring: 26 (1/22/2020)
Rebounds: 11 (12/18/2022)
Assists: 3 (four times)
Slocks: 5 (1/13/2021)
3-pointers made: 7 (2/8/2020)

DEVAN CAMBRIDGE 5TH-SENIOR | FORWARD | NASHVILLE | TRANSFER FROM ARIZONA STATE

																			_	
SEASON	TEAM	GP-GS	MIN/AVG	FG-FGA	FG%	3FG-3FGA	3FG%	FT-FTA	FT%	OFF	DEF	TOT	AVG	PF-FO	Α	TO	BLK	STL	PTS	AVG
2019-20	AUB	31-0	408/13.2	49-115	.426	27-79	.342	5-18	.278	20	51	71	2.3	34-0	4	22	11	12	130	4.2
2020-21	AUB	27-19	683/25.3	86-229	.376	41-143	.287	28-48	.583	28	69	97	3.6	46-0	20	37	15	24	241	8.9
2021-22	AUB	33-14	646/19.6	66-164	.402	19-86	.221	24-36	.667	56	62	118	3.6	55-0	21	23	10	18	175	5.3
2022-23	ASU	36-35	962/26.7	130-258	.504	28-84	.333	65-100	.650	79	114	193	5.4	97-5	30	50	28	22	353	9.8
2023-24	TTU	8-8	208/26.0	29-55	.527	1-11	.091	25-36	.694	13	23	36	4.5	19-1	9	9	7	5	84	10.5
TOTAL FO	R TTU	8-8	208/26.0	29-55	.527	1-11	.091	25-36	.694	13	23	36	4.5	19-1	9	9	7	5	84	10.5
TOTA	AL.	135-76	2907/21.5	360-821	.438	116-403	.288	147-238	.618	196	319	515	3.8	251-6	84	141	71	81	983	7.3



TEXAS TECH UNIVERSITY INFORMAT	ION
Location	Lubbock, Texas
Founded	1923
Enrollment	40,666
Nickname	Red Raiders
Colors	Scarlet (PMS 485c) and Black (Process Black)
Official Mascot	Masked Rider
Unofficial Mascot	Raider Red
Facility • Capacity	United Supermarkets Arena • 15,098
Conference	Big 12 • Charter Member
Chancellor	Tedd L. Mitchell, M.D.
President	Dr. Lawrence Schovanec
Director of Athletics	Kirby Hocutt
Deputy Director of Athletics • Men's Basketball Sport Adm	ninistrator Jonathan Botros
NCAA Faculty Representative	Brian Shannon

TEAM INFURMATION	
2022-23 Record	16-16 (Home: 11-6 • Away: 3-7 • Neutral: 2-3)
2022-23 Big 12 Record • Finish	5-13 • 9th
2022 Big 12 Tournament	0-1 • Quarterfinals
2022 Postseason	NA
Letterwinners Returning/Lost	5/9
Starters Returning/Lost	1/4
Newcomers/Transfers	3/6

CONCILING STALL	
Head Coach (Alma Mater • Year • Season at Tech)	Grant McCasland (Baylor • 1999 • 1st)
Career Record • Texas Tech Record	227-95 (10th NCAA) • 16-6
Assistant Coach	Dave Smart (Queens University • 1st)
Assistant Coach	Matt Braeuer (Wichita State • 1st)
Assistant Coach	Achoki Moikobu (Fort Hays • 1st)
Assistant Coach	Luke Barnwell (Newman • 1st)
General Manager	Kellen Buffington (Paul Quinn • 1st)
Director of Player Development	Clay Wilson (Princeton • 1st)
Director of Operations and Administration	Jardon Powell (Baylor • 1st)
Coordinator of Operations	Cooper Anderson (Texas Tech • 7th)
Head Strength & Conditioning Coach	Andrew Wright (TCU • 1st)
Head Athletic Trainer	Mike Neal (Little Rock • 5th)
Video Coordinator	Chris Nottingham (Baylor • 1st)

PRODUMNI HISTORI	
All-Time Record (Seasons)	1520-1170 (99th)
All-Time Big 12 Record (Seasons)	185-261 (27)
Big 12 Tournament Record (Appearances)	16-25 (25)
NCAA Tournament Record (Appearances)	20-21 (19)
Conference Regular Season Titles	1 • Big 12 • 2019
	6 • SWC • 1961 • 1962 • 1973 • 1985 • 1995 • 1996
	6 • Border • 1933 • 1934 • 1935 • 1954 • 1955 • 1956
Conference Tournament Titles	5 • SWC • 1976 • 1985 • 1986 • 1993 • 1996
NCAA Tournament Appearances (19) 1954	• 1956 • 1961 • 1962 • 1973 • 1976 • 1985 • 1986 •1993 • 1996
2002 • 2004 • 2005 • 2007 • 2016 • 2018 • 2019 • 20	021 • 2022
(*2020 NCAA Tournament Canceled)	
NIT Appearances	4
••	1979 • 1995 • 2003 • 2010

(*2020 Tournaments Canceled due to Covid)

DROGRAM HISTORY

FEAM INFORMATION

COACHING STAFF

ATHLETIC COMMUNICATIONS • RADIO STATION/NETWORK

Senior Associate AD • External Operations & Strategie	Robert Giovannetti	
Men's Basketball SID • Email Address	Wes Bloomquist • v	ves.bloomquist@ttu.edu
Wes Bloomquist Cell		(512) 966-6971

Mailing • Overnight Address

TV • Radio Information

Texas Tech Athletics Communications 2526 South 6th Street, Room 117 Lubbock, TX 79409 Texas Tech Sports Network: KTTU-FM • 97.3 FM Radio Play-by-Play • Geoff Haxton • Analyst: Chris Level/Clark Lammert TV Play-by-Play • Analyst: John Harris • Chris Level

	2023-24 ROSTI	ER				TexasTech.com
0	Chance McMillian	G	6-3	185	SR-TR	Vallejo, California (Grand Canyon)
1	Lamar Washington	G	6-4	205	SO-1L	Portland, Oregon (Arizona Compass)
2	Pop Isaacs	G	6-2	180	SO-1L	Las Vegas, Nevada (Coronado HS)
3	D'Maurian Williams	G	6-3	200	SR-1L	Phoenix, Arizona (Gardner-Webb)
5	Darrion Williams	G	6-6	210	SO-TR	Sacramento, California (Nevada)
6	Joe Toussaint	G	6-0	190	SR-TR	Bronx, New York (West Virginia)
10	Jack Francis	G	6-3	190	SO-RS	Austin (Anderson HS)
21	KyeRon Lindsay	F	6-8	210	SO-TR	Denton (Georgia)
22	Warren Washington	F	7-0	225	SR-TR	Escondido, California (Arizona State)
23	Eemeli Yalaho	F	6-8	240	FR-HS	Jyväskylä, Finland (Western Reserve)
24	Kerwin Walton	G	6-5	210	SR-1L	Hopkins, Minnesota (North Carolina)
25	Robert Jennings	F	6-7	230	SO-1L	Desoto (Alliance of Christian Athletes)
35	Devan Cambridge	F	6-6	215	SR-TR	Nashville, Tennessee (Arizona State)

2022-23 STATS

Returners: Lamar Washington (3.4 ppg., 1.8 rpg., 57 assists, 29 steals - 32 games); Pop Isaacs (11.5 ppg., 2.0 rpg., 67 assists, 27 steals - 25 games); D'Maurian Williams (3.1 ppg., 1.3 rpg., 17 assists, 12 steals - 27 games); Kerwin Walton (3.6 ppg., 0.9 rpg., 12 assists, 5 steals - 27 games); Robert Jennings (2.7 ppg., 1.9 rpg., 4 assists, 8 steals, 6 blocks - 30 games)

Transfers: Chance McMillian (10.4 ppg., 3.1 rpg., 78 assists, 26 steals) - 36 games at Grand Canyon; Darrion Williams (7.6 ppg., 7.3 rpg., 90 assists, 47 steals, 11 blocks) - 33 games at Nevada; Joe Toussaint (9.4 ppg., 2.8 rpg., 89 assists, 29 steals) - 34 games at West Virginia; KyeRon Lindsay (6.2 ppg., 5.2 rpg., 9 steals) - 10 games at Georgia; Warren Washington (9.2 ppg., 6.9 rpg., 60 blocks, 53 assists, 17 steals) - 34 games at Arizona State; Devan Cambridge (9.8 ppg., 5.4 rpg., 30 assists, 28 blocks, 22 steals) - 36 games at Arizona State

Newcomers from High School: Jack Francis; Eemeli Yalaho

ROSTER BREAKDOWN

3 seniors in final year: Devan Cambridge, Joe Toussaint, Warren Washington
3 seniors with 2 more years: D'Maurian Williams, Kerwin Walton, Chance McMillian
6 sophomores: Lamar Washington, Pop Isaacs, Darrion Williams, Jack Francis, KyeRon Lindsay, Robert Jennings

1 freshman: Eemeli Yalaho

5 from transfer portal: Devan Cambridge (Arizona State), Joe Toussaint (West Virginia), Chance McMillian (Grand Canyon), Warren Washington (Arizona State), Darrion Williams (Nevada)

* Drew Steffe entered tranfer portal on January 4, 2023



TEXAS TECH • CURRENT SEASON STATS

Game Records

Record	Overall	Home	Away	Neutral
ALL GAMES	16-6	11-1	2-4	3-1
CONFERENCE	5-4	3-1	2-3	0-0
NON-CONFERENCE	11-2	8-0	0-1	3-1

Score by Periods

Team	1st	2nd	ОТ	тот
Texas Tech	786	891	12	1689
Opponents	707	788	20	1515

Team Box Score

NI a	Diaman				Tota	l	3-Poir	nt	F-Thr	ow		Rebo	unds	;								
NO.	Player	GP-GS	MIN	AVG	FG-FGA	FG%	3FG-3FGA	3FG%	FT-FTA	FT%	OFF	DEF	TOT	AVG	PF	DQ	Α	то	BLK	STL	PTS	AVG
2	ISAACS, Pop	22-22	715:14	32.5	120-322	.373	56-169	.331	85-104	.817	8	58	66	3.0	29	0	79	55	3	24	381	17.3
6	TOUSSAINT, Joe	22-22	721:58	32.8	87-201	.433	23-74	.311	83-97	.856	11	53	64	2.9	52	2	95	48	1	23	280	12.7
35	CAMBRIDGE, Devan	8-8	207:54	26.0	29-55	.527	1-11	.091	25-36	.694	13	23	36	4.5	19	1	9	9	7	5	84	10.5
0	MCMILLIAN, Chance	22-0	589:01	26.8	82-167	.491	47-107	.439	19-21	.905	19	59	78	3.5	29	0	20	14	3	16	230	10.5
22	WASHINGTON, Warren	21-21	589:31	28.1	91-147	.619	0-0	.000	34-58	.586	49	110	159	7.6	49	0	38	29	34	18	216	10.3
5	WILLIAMS, Darrion	22-22	689:41	31.3	68-156	.436	25-62	.403	43-50	.860	43	104	147	6.7	46	2	55	36	9	21	204	9.3
24	WALTON, Kerwin	21-14	458:06	21.8	60-107	.561	37-71	.521	11-14	.786	12	34	46	2.2	29	1	12	5	4	9	168	8.0
25	JENNINGS, Robert	19-1	161:07	8.5	24-48	.500	0-0	.000	8-12	.667	22	22	44	2.3	23	0	5	12	1	4	56	2.9
1	WASHINGTON, Lamar	21-0	209:49	10.0	18-43	.419	4-15	.267	15-22	.682	9	25	34	1.6	26	0	17	15	1	8	55	2.6
21	LINDSAY, KyeRon	4-0	18:40	4.7	3-3	1.000	0-0	.000	2-2	1.000	0	1	1	0.3	4	0	0	1	2	0	8	2.0
10	FRANCIS, Jack	3-0	03:54	1.3	0-0	.000	0-0	.000	2-2	1.000	0	1	1	0.3	0	0	0	0	0	0	2	0.7
23	YALAHO, Eemeli	9-0	40:39	4.5	1-6	.167	0-3	.000	1-5	.200	1	1	2	0.2	4	0	1	2	0	1	3	0.3
3	WILLIAMS, D'Maurian	7-0	19:27	2.8	1-3	.333	0-1	.000	0-0	.000	0	3	3	0.4	4	0	1	1	0	1	2	0.3
Tea	ım										31	44	75					10				
Tot	al	22	4425		584-1258	.464	193-513	.376	328-423	.775	218	538	756	34.4	314	6	332	237	65	130	1689	76.8
Op	ponents	22	4425		556-1298	.428	176-517	.340	227-328	.692	247	490	737	33.5	368	6	256	266	82	128	1515	68.9

Team Statistics

	TTU	OPI
Scoring	1689	1515
Points per game	76.8	68.9
Scoring margin	+7.9	-
Field goals-att	584-1258	556-1298
Field goal pct	.464	.428
3 point fg-att	193-513	176-517
3-point FG pct	.376	.340
3-pt FG made per game	8.8	8.0
Free throws-att	328-423	227-328
Free throw pct	.775	.692
F-Throws made per game	14.9	10.3
Rebounds	756	737
Rebounds per game	34.4	33.5
Rebounding margin	+0.9	-
Assists	332	256
Assists per game	15.1	11.6
Turnovers	237	266
Turnovers per game	10.8	12.1
Turnover margin	+1.3	-
Assist/turnover ratio	1.4	1.0
Steals	130	128
Steals per game	5.9	5.8
Blocks	65	82
Blocks per game	3.0	3.7
Winning streak	0	
Home win streak	0	-
Attendance	146302	51413
Home games-Avg/Game	12-12192	6-8569
Neutral site-Avg/Game	-	4-2258

Team Results

Date	Opponent		Score	Att.
11/08/2023	Tex. A&M-Commerce	73-46	12930	
11/12/2023	San Jose St.	W	56-42	10443
11/16/2023	A&M-Corpus Christi	w	73-64	11336
11/22/2023	vs Villanova	L	69-85	612
11/23/2023	vs UNI	w	72-70	400
11/24/2023	vs Michigan	W	73-57	802
11/30/2023	at Butler	Lot	95-103	7893
12/06/2023	Omaha	W	87-58	10640
12/12/2023	Oral Roberts	w	82-76	10280
12/16/2023	vs Vanderbilt	W	76-54	7219
12/21/2023	UT Arlington	w	77-66	8940
12/28/2023	Sam Houston	W	96-60	12271
01/01/2024	North Ala.	w	85-57	10048
01/06/2024	at Texas	W	78-67	10641
01/09/2024	Oklahoma St.	w	90-73	14362
01/13/2024	Kansas St.	W	60-59	14856
01/17/2024	at Houston	L	54-77	7586
01/20/2024	BYU	W	85-78	15098
01/27/2024	at Oklahoma	w	85-84	10890
01/30/2024	at TCU	L 78-85		
02/03/2024	Cincinnati	L	72-75	15098
02/06/2024	at Baylor	L	73-79	7500

TEXAS TECH - BIG 12 STATS

Game Records				
Record	Overall	Home	Away	Neutral
ALL GAMES	5-4	3-1	2-3	0-0
CONFERENCE	5-4	3-1	2-3	0-0
NON-CONFERENCE	0-0	0-0	0-0	0-0

Score by Periods												
Team	1st	2nd	ОТ	тот								
Texas Tech	301	374	0	675								
Opponents	329	348	0	677								

Team Box Score

Na	Player			Tota	al	3-Poi	nt	F-Thre	ow		Rebo	ounds	;									
NO.	riayei	GP-GS	MIN	AVG	FG-FGA	FG%	3FG-3FGA	3FG%	FT-FTA	FT%	OFF	DEF	тот	AVG	PF	DQ	Α	то	BLK	STL	PTS	AVG
2	ISAACS, Pop	9-9	304:40	33.9	54-137	.394	28-72	.389	39-46	.848	3	25	28	3.1	12	0	35	23	1	10	175	19.4
22	WASHINGTON, Warren	8-8	255:48	32.0	40-62	.645	0-0	.000	18-29	.621	12	38	50	6.3	21	0	14	9	12	8	98	12.3
0	MCMILLIAN, Chance	9-0	260:29	28.9	39-71	.549	19-42	.452	12-13	.923	11	22	33	3.7	17	0	6	6	0	8	109	12.1
6	TOUSSAINT, Joe	9-9	285:49	31.8	29-76	.382	5-19	.263	31-38	.816	5	17	22	2.4	26	2	42	23	1	11	94	10.4
5	WILLIAMS, Darrion	9-9	297:05	33.0	28-68	.412	7-19	.368	17-20	.850	17	39	56	6.2	20	0	24	12	3	6	80	8.9
24	WALTON, Kerwin	9-9	246:31	27.4	30-53	.566	17-34	.500	2-3	.667	5	21	26	2.9	17	1	2	5	0	5	79	8.8
25	JENNINGS, Robert	9-1	77:44	8.6	13-23	.565	0-0	.000	3-7	.429	9	7	16	1.8	12	0	3	6	0	1	29	3.2
21	LINDSAY, KyeRon	1-0	11:38	11.6	1-1	1.000	0-0	.000	0-0	.000	0	1	1	1.0	4	0	0	1	1	0	2	2.0
1	WASHINGTON, Lamar	8-0	49:48	6.2	3-6	.500	1-1	1.000	1-4	.250	1	4	5	0.6	7	0	1	1	1	2	8	1.0
23	YALAHO, Eemeli	2-0	06:55	3.5	0-1	.000	0-1	.000	1-2	.500	0	0	0	0.0	1	0	0	0	0	1	1	0.5
3	WILLIAMS, D'Maurian	2-0	03:33	1.8	0-0	.000	0-0	.000	0-0	.000	0	1	1	0.5	1	0	0	0	0	0	0	0.0
Tea	am										10	18	28					4				
Tot	tal	9	1800		237-498	.476	77-188	.410	124-162	.765	73	193	266	29.6	138	3	127	90	19	52	675	75.0
Op	ponents	9	1800		246-536	.459	80-206	.388	105-146	.719	113	208	321	35.7	152	2	116	103	29	49	677	75.2

TEXAS TECH - LAST 5 GAMES STATS

Game Records

Record	Overall	Home	Away	Neutra
ALL GAMES	2-3	1-1	1-2	0-0
CONFERENCE	2-3	1-1	1-2	0-0
NON-CONFERENCE	0-0	0-0	0-0	0-0

Score by Periods	i			
Team	1st	2nd	ОТ	T01
Texas Tech	173	220	0	393
	194	207	_	401

Feam Box Score																						
N.	Player				Tota	al	3-Poi	nt	F-Thi	ow	Rebounds			5								
NO.	riayei	GP-GS	MIN	AVG	FG-FGA	FG%	3FG-3FGA	3FG%	FT-FTA	FT%	OFF	DEF	TOT	AVG	PF	DQ	Α	то	BLK	STL	PTS	AVG
2	ISAACS, Pop	5-5	180:52	36.2	32-79	.405	17-42	.405	27-32	.844	1	16	17	3.4	8	0	24	16	0	6	108	21.6
0	MCMILLIAN, Chance	5-0	152:27	30.5	30-50	.600	15-28	.536	8-8	1.000	8	14	22	4.4	9	0	3	3	0	4	83	16.6
22	WASHINGTON, Warren	4-4	125:31	31.4	21-34	.618	0-0	.000	8-9	.889	4	23	27	6.8	13	0	5	4	4	3	50	12.5
6	TOUSSAINT, Joe	5-5	153:47	30.8	13-37	.351	2-11	.182	17-20	.850	4	7	11	2.2	15	2	30	15	1	7	45	9.0
5	WILLIAMS, Darrion	5-5	171:12	34.2	14-34	.412	5-10	.500	11-13	.846	11	22	33	6.6	13	0	14	7	1	3	44	8.8
24	WALTON, Kerwin	5-5	128:11	25.6	15-25	.600	8-16	.500	2-2	1.000	1	10	11	2.2	14	1	1	1	0	2	40	8.0
25	JENNINGS, Robert	5-1	48:01	9.6	9-19	.474	0-0	.000	0-3	.000	7	4	11	2.2	7	0	2	5	0	1	18	3.6
21	LINDSAY, KyeRon	1-0	11:38	11.6	1-1	1.000	0-0	.000	0-0	.000	0	1	1	1.0	4	0	0	1	1	0	2	2.0
1	WASHINGTON, Lamar	4-0	17:52	4.5	1-2	.500	0-0	.000	0-2	.000	0	3	3	0.8	3	0	1	0	1	1	2	0.5
23	YALAHO, Eemeli	2-0	06:55	3.5	0-1	.000	0-1	.000	1-2	.500	0	0	0	0.0	1	0	0	0	0	1	1	0.5
3	WILLIAMS, D'Maurian	2-0	03:33	1.8	0-0	.000	0-0	.000	0-0	.000	0	1	1	0.5	1	0	0	0	0	0	0	0.0
Tea	m										4	9	13					2				
Tot	al	5	1000		136-282	.482	47-108	.435	74-91	.813	40	110	150	30.0	88	3	80	54	8	28	393	78.6
Op	ponents	5	1000		139-305	.456	47-123	.382	76-103	.738	68	114	182	36.4	83	1	75	56	15	31	401	80.2

Team Statistics

	TTU	OPP
Scoring	393	401
Points per game	78.6	80.2
Scoring margin	-1.6	-
Field goals-att	136-282	139-305
Field goal pct	.482	.456
3 point fg-att	47-108	47-123
3-point FG pct	.435	.382
3-pt FG made per game	9.4	9.4
Free throws-att	74-91	76-103
Free throw pct	.813	.738
F-Throws made per game	14.8	15.2
Rebounds	150	182
Rebounds per game	30.0	36.4
Rebounding margin	-6.4	-
Assists	80	75
Assists per game	16.0	15.0
Turnovers	54	56
Turnovers per game	10.8	11.2
Turnover margin	+0.4	-
Assist/turnover ratio	1.5	1.3

Team Results

	ream Resuits				
	Date	Opponent		Score	Att.
	01/20/2024	BYU	W	85-78	15098
1	01/27/2024	at Oklahoma	W	85-84	10890
	01/30/2024	at TCU	L	78-85	6903
1	02/03/2024	Cincinnati	L	72-75	15098
	02/06/2024	at Baylor	L	73-79	7500

Game Records

Record	Overall	Home	Away	Neutral	Team
ALL GAMES	13-8	10-4	1-4	2-0	
CONFERENCE	4-5	3-2	1-3	0-0	UCF
NON-CONFERENCE	9-3	7-2	0-1	2-0	Opponents

1st	2nd	ОТ	тот
685	809	15	1509
587	766	12	1365
	685	685 809	685 809 15

Team Box Score

NI.	Player				Tota		3-Poi	nt	F-Thr	ow		Rebo	unds	i								
NO.	Player	GP-GS	MIN	AVG	FG-FGA	FG%	3FG-3FGA	3FG%	FT-FTA	FT%	OFF	DEF	тот	AVG	PF	DQ	Α	то	BLK	STL	PTS	AVG
24	SELLERS, Jaylin	21-20	678:11	32.3	114-268	.425	35-119	.294	98-114	.860	35	53	88	4.2	35	0	25	27	1	28	361	17.2
3	JOHNSON, Darius	21-20	682:23	32.5	88-221	.398	39-102	.382	61-77	.792	8	56	64	3.0	57	2	83	69	2	42	276	13.1
13	AVERY, Marchelus	19-2	393:15	20.7	58-149	.389	28-76	.368	27-40	.675	27	58	85	4.5	23	0	13	16	8	14	171	9.0
2	ALLEN, Shemarri	19-18	551:37	29.0	52-138	.377	7-32	.219	27-45	.600	20	61	81	4.3	45	1	49	36	15	37	138	7.3
21	WALKER, C.J.	8-5	175:13	21.9	19-57	.333	2-14	.143	15-23	.652	11	29	40	5.0	12	0	7	11	5	4	55	6.9
11	DIALLO, Ibrahima	21-8	389:30	18.5	47-84	.560	0-0	.000	37-65	.569	45	85	130	6.2	47	3	10	22	41	13	131	6.2
1	JONES, Antwann	12-2	160:54	13.4	22-44	.500	8-17	.471	7-13	.538	9	14	23	1.9	14	0	16	9	2	8	59	4.9
31	SYLLA, Thierno	20-9	310:31	15.5	35-96	.365	14-47	.298	14-23	.609	23	53	76	3.8	24	0	7	15	10	8	98	4.9
5	PAYNE, Omar	21-13	331:03	15.8	36-62	.581	3-9	.333	18-26	.692	28	51	79	3.8	59	3	12	19	28	13	93	4.4
15	HENDRICKS, Tyler	11-0	98:30	9.0	11-24	.458	5-13	.385	7-8	.875	5	10	15	1.4	15	0	2	7	0	2	34	3.1
4	EMUOBOR, Comeh	9-0	56:20	6.3	7-20	.350	2-6	.333	3-4	.750	1	8	9	1.0	6	0	1	1	0	1	19	2.1
22	MACHOWSKI, Nils	19-0	177:34	9.3	11-34	.324	7-22	.318	7-9	.778	4	13	17	0.9	6	0	18	8	1	8	36	1.9
12	LANGFORD JR., DeMarr	15-8	161:02	10.7	10-24	.417	0-1	.000	6-14	.429	9	11	20	1.3	11	0	10	11	1	9	26	1.7
10	MOCKUS, Mintautas	8-0	29:32	3.7	3-9	.333	1-6	.167	0-1	.000	1	5	6	0.8	4	0	1	2	0	1	7	0.9
14	KALINA, Michael	5-0	09:24	1.9	1-3	.333	1-1	1.000	0-0	.000	0	0	0	0.0	0	0	0	2	1	0	3	0.6
20	WARAKULNUKROH, Poohpha	6-0	10:02	1.7	0-3	.000	0-1	.000	2-2	1.000	0	1	1	0.2	1	0	2	0	1	0	2	0.3
0	MAY, Charlie	6-0	10:02	1.7	0-1	.000	0-0	.000	0-0	.000	0	3	3	0.5	2	0	0	1	0	1	0	0.0
Tea	im										41	35	76					19				
Tot	al	21	4225		514-1237	.416	152-466	.326	329-464	.709	267	546	813	38.7	361	9	256	275	116	189	1509	71.9
Op	ponents	21	4225		460-1142	.403	143-432	.331	302-416	.726	188	523	711	33.9	382	13	269	314	75	158	1365	65.0

Team Statistics

	UCF	OPF
Scoring	1509	1365
Points per game	71.9	65.0
Scoring margin	+6.9	-
Field goals-att	514-1237	460-1142
Field goal pct	.416	.403
3 point fg-att	152-466	143-432
3-point FG pct	.326	.331
3-pt FG made per game	7.2	6.8
Free throws-att	329-464	302-416
Free throw pct	.709	.726
F-Throws made per game	15.7	14.4
Rebounds	813	711
Rebounds per game	38.7	33.9
Rebounding margin	+4.9	-
Assists	256	269
Assists per game	12.2	12.8
Turnovers	275	314
Turnovers per game	13.1	15.0
Turnover margin	+1.9	-
Assist/turnover ratio	0.9	0.9
Steals	189	158
Steals per game	9.0	7.5
Blocks	116	75
Blocks per game	5.5	3.6
Winning streak	1	-
Home win streak	1	-
Attendance	93959	48201
Home games-Avg/Game	14-6711	5-9640
Neutral site-Avg/Game	-	2-469

Team Results

Date	Opponent		Score	Att.
11/06/2023	FIU	W	85-62	6225
11/10/2023	at Miami (FL)	L	72-88	7972
11/16/2023	Cal St. Fullerton	w	72-44	5322
11/19/2023	vs South Dakota St.	W	83-80	609
11/20/2023	vs Charlotte	Wot	74-71	329
11/26/2023	Stetson	L	82-85	5089
12/02/2023	Lipscomb	w	72-57	5152
12/06/2023	Jacksonville	W	94-52	5278
12/10/2023	Ole Miss	L	68-70	6067
12/18/2023	Maine	W	74-51	5014
12/21/2023	Florida A&M	W	69-56	5066
12/29/2023	Bethune-Cookman	W	98-54	5188
01/06/2024	at Kansas St.	L	52-77	9698
01/10/2024	Kansas	W	65-60	9469
01/13/2024	BYU	L	58-63	9137
01/17/2024	at Texas	W	77-71	11235
01/20/2024	at Houston	L	42-57	7184
01/23/2024	West Virginia	w	72-59	8882
01/27/2024	at Cincinnati	L	57-68	12112
01/31/2024	Baylor	L	69-77	8683
02/03/2024	Oklahoma	W	74-63	9387

RESULTS & GAME HIGH PERFORMERS

Game Records

Record	Overall	Home	Away	Neutral			
ALL GAMES	16-6	11-1	2-4	3-1			
CONFERENCE	5-4	3-1	2-3	0-0			
NON-CONFERENCE	11-2	8-0	0-1	3-1			

Team Results

			_			
Date	Opponent		Score		High Points	High Rebounds
11/08/2023	Tex. A&M-Commerce	W	73-46	12930	(19) ISAACS, Pop	(12) WASHINGTON, Warren
11/12/2023	San Jose St.	W	56-42	10443	(15) CAMBRIDGE, Devan	(7) ISAACS, Pop
11/16/2023	A&M-Corpus Christi	w	73-64	11336	(17) MCMILLIAN, Chance	(14) WILLIAMS, Darrion
11/22/2023	vs Villanova	L	69-85	612	(16) ISAACS, Pop	(8) WASHINGTON, Warren
11/23/2023	vs UNI	w	72-70	400	(21) TOUSSAINT, Joe	(9) WILLIAMS, Darrion
11/24/2023	vs Michigan	W	73-57	802	(17) TOUSSAINT, Joe	(10) WILLIAMS, Darrion
					(17) CAMBRIDGE, Devan	
11/30/2023	at Butler	Lot	95-103	7893	(24) MCMILLIAN, Chance	(7) MCMILLIAN, Chance
12/06/2023	Omaha	W	87-58	10640	(22) WALTON, Kerwin	(12) WASHINGTON, Warren
12/12/2023	Oral Roberts	W	82-76	10280	(18) WASHINGTON, Warren	(12) WASHINGTON, Warren
12/16/2023	vs Vanderbilt	w	76-54	7219	(19) ISAACS, Pop	(7) TOUSSAINT, Joe
						(7) WASHINGTON, Warren
12/21/2023	UT Arlington	W	77-66	8940	(19) TOUSSAINT, Joe	(10) WASHINGTON, Warren
12/28/2023	Sam Houston	W	96-60	12271	(28) ISAACS, Pop	(8) WASHINGTON, Warren
01/01/2024	North Ala.	W	85-57	10048	(21) ISAACS, Pop	(7) JENNINGS, Robert
01/06/2024	at Texas	W	78-67	10641	(21) ISAACS, Pop	(5) TOUSSAINT, Joe
						(5) MCMILLIAN, Chance
01/09/2024	Oklahoma St.	W	90-73	14362	(24) ISAACS, Pop	(10) WILLIAMS, Darrion
01/13/2024	Kansas St.	W	60-59	14856	(12) TOUSSAINT, Joe	(8) WASHINGTON, Warren
01/17/2024	at Houston	L	54-77	7586	(18) WALTON, Kerwin	(9) WASHINGTON, Warren
01/20/2024	BYU	W	85-78	15098	(32) ISAACS, Pop	(9) WASHINGTON, Warren
01/27/2024	at Oklahoma	W	85-84	10890	(27) MCMILLIAN, Chance	(11) WILLIAMS, Darrion
01/30/2024	at TCU	L	78-85	6903	(25) ISAACS, Pop	(6) WASHINGTON, Warren
02/03/2024	Cincinnati	L	72-75	15098	(22) ISAACS, Pop	(7) WILLIAMS, Darrion
02/06/2024	at Baylor	L	73-79	7500	(18) TOUSSAINT, Joe	(5) MCMILLIAN, Chance

Attendance Summary

	Games	Attend	Avg/Game
Home	12	146302	12192
Away	6	51413	8569
Neutral	4	9033	2258
Total	22	206748	9398

RECORD BY STARTING LINEUP

1. Isaacs • Cambridge • Toussaint • W. Washington • Darrion Willian	ns (6-2)
2. Isaacs • Toussaint • W. Washington • Darrion Williams • Walton	(10-3)
2. Isaacs • Toussaint • Darrion Williams • Walton • Jennings	(0-1)

RECORD BREAKDOWN

At Home	11-1
On Road	2-4
At Neutral Sites	3-1
Against Top-10 Opponent	0-1
Top-25 Matchup	3-3
Overtime Games	0-1
Double-Figure Margins	10-2
Games Decided by 10 Pts or Less	6-3
Games Decided by 5 Pts or Less	3-1

12-1
4-5
0-0
1-1
1-1
7-3
5-0
2-1
2-0
6-0
4-0
3-3
1-2
0-1

HIGH/LOW SEASON PERFORMANCES

TTU High Scoring	96 vs. Sam Houston; 95 at Butler
TTU Low Scoring	56 vs San Jose
Opponent High Scoring	103 - Butler
Opponent Low Scoring	42 - San Jose
Largest Halftime Lead	24, vs Commerce
Largest Halftime Deficit	16 vs. BYU; 11 vs. K-State; 9 vs. UN
Highest Halftime Points	48 vs. Sam Houston
Lowest Halftime Points	22, vs. K-State & San Jose
1	

McCasland selected to USA Basketball position

LUBBOCK, Texas – Texas Tech head coach Grant McCasland has been selected to join the 2024 USA Basketball Men's Junior National Team coaching staff. USA Basketball announced on Feb. 2 the 2024 USA Men's U18 National Team will be led by Arizona head coach Tommy Lloyd who will be assisted by McCasland and Notre Dame head coach Micah Shrewsberry.

"Being a part of USA Basketball is something you dream about growing up," McCasland said. "To represent our country coaching basketball is humbling and a great honor."

Coaching staff selections for the USA Men's U18 National Team were made by the USA Basketball Junior National Team Committee. All selections were approved by the USA Basketball Board of Directors.

Lloyd, McCasland and Shrewsberry will lead the Americans at the 2024 FIBA U18 Men's AmeriCup. The date and location of the tournament will be announced by FIBA at a later date.

McCasland is in his first season at Texas Tech. Previously, while the head coach at UNT, he led the Mean Green to three Conference USA titles (2020, 2021, 2022), their first NCAA Tournament victory and two postseason tournament championships (2018 CBI, 2023 NIT). He enters his first USA Basketball coaching assignment after serving as a court coach for the 2021 U19 National Team.

Lloyd took the reins at Arizona in 2021 and has led the Wildcats to record-breaking success. His 61 victories during his first two seasons set the NCAA record. In his first season with Arizona in 2022, Lloyd was named National Coach of the Year by NABC, USBWA and Associated Press. Lloyd was previously an assistant at Gonzaga University for 22 seasons. He will be serving his first USA Basketball head coaching assignment as he was a court coach for the 2022 USA Men's U18 National Team. He has previously served USA Basketball as a committee member.

"I can't imagine getting to work with better coaches than Tommy Lloyd and Micah Shrewsberry," McCasland said. "Both are amazing basketball minds and great leaders that genuinely care about people."

Shrewsberry is in his first season at Notre Dame after an accomplished career spanning the NBA and college ranks. Shrewsberry's coaching resume includes being the head coach at Pennsylvania State University (2021-23) and Indiana University South Bend (2005-07); and an assistant coach at Purdue (2019-21, 2011-13), Boston Celtics (2013-19), Butler University (2008-11), DePauw University (2001-03) and Wabash College (1999-00). He will also make his USA Basketball coaching debut but was previously a court coach for the 2023 U19 National Team.

The FIBA U18 Men's AmeriCup takes place every two years with the USA winning 10 gold medals, including six straight.

TEXAS TECH • NOTES

ASSOC	ASSOCIATED PRESS TOP 25 - FEBRUARY 5, 2024						
RANK	TEAM	REC.	POINTS	PREV.			
1	UConn (45)	20-2	1509	1			
2	Purdue (16)	21-2	1479	2			
3	North Carolina	18-4	1352	3			
4	Kansas	18-4	1322	8			
5	Houston	19-3	1273	4			
6	Tennessee	16-5	1211	5			
7	Marquette	17-5	1173	9			
8	Arizona	17-5	1077	11			
9	Duke	16-5	924	7			
10	Illinois	17-5	893	14			
11	Wisconsin	16-6	838	6			
12	Auburn	18-4	818	16			
13	Baylor	16-5	730	18			
14	Iowa State	16-5	700	12			
15	South Carolina	19-3	564	NR			
16	Alabama	16-6	520	24			
17	Kentucky	15-6	513	10			
18	Dayton	18-3	493	21			
19	Creighton	16-6	484	13			
20	Florida Atlantic	18-4	431	20			
21	BYU	16-5	425	22			
22	Utah State	19-3	286	17			
23	Texas Tech	16-5	156	15			
24	San Diego State	17-5	141	NR			
25	New Mexico	18-4	123	19			

Others receiving votes: Saint Mary's 73, TCU 72, Indiana St. 53, Boise St. 49, Colorado St. 43, Virginia 32, Texas 22, Oklahoma 17, Mississippi 10, Washington St 6, Memphis 5, Appalachian St 4, Gonzaga 2, Grand Canyon 1, Michigan St. 1.



Big 12 Players of the Week

Player:

Nov. 13: Ja'Kobe Walter, BU, G, Fr. Nov. 20: Hunter Dickinson, KU, C, Sr.

Nov. 27: Kevin McCullar Jr., KU, G, Gr. Dec. 4: Emanuel Miller, TCU, F, Sr.

Dec. 11: Arthur Kaluma, K-State, F, Jr.

Dec. 18: Micah Peavy, TCU, G, Sr.

Dec. 28: RaeQuan Battle, WVU, G, Sr.

Jan. 2: Pop Isaacs, TTU, G, So. & RaeQuan Battle, WVU, G, Sr.

Jan. 8: Hunter Dickinson, KU, C, Sr.

Jan. 15: Emanuel Miller, TCU, F, Sr.

Jan. 22: Jamal Shead, UH, G, Sr.

Jan. 29: Emanuel Miller, TCU, F, Sr.

Newcomer:

Nov. 13: Hunter Dickinson, KU, C, Sr.

Nov. 20: Hunter Dickinson, KU, C, Sr.

Nov. 27: RayJ Dennis, BU, G, Sr. & Jaylin Sellers, UCF, G, Jr.

Dec. 4: Chance McMillian, TTU, G, Sr.

Dec. 11: Keshon Gilbert, ISU, G, Jr.

Dec. 18: Max Abmas, UT, G, Gr.

Dec. 28: RaeQuan Battle, WVU, G, Sr.

Jan. 2: Keshon Gilbert, ISU, G, Jr. Jan. 8: Hunter Dickinson, KU, C, Sr.

Jan. 15: Max Abmas, UT, G, Gr.

Jan. 22: Arthur Kaluma, K-State, F, Jr.

Jan. 29: Chance McMillian, TTU, G, Sr.

2023-24 BIG	12 PRESEASON POLL
DAMIV	TEAM

RANK	TEAM				POI	NTS	
1.	Kansas (12)				168		
2.	Houston (2)				153		
3.	Texas				143		
4.	Baylor				137		
5.	TCÜ				113		
6.	Kansas State				106		
7.	Iowa State				95		
8.	Texas Tech				80		
9.	West Virginia				70		
10.	Oklahoma Stat	te			57		
11.	Cincinnati				55		
12.	Oklahoma				54		
13.	BYU				29		
14.	UCF				14		
BIG 12 PRE	SEASON AWARDS	5					
Preseason P	layer of the Year: H	lunter	Dickinsor	ı, Kansas			
Preseason N	ewcomer of the Ye	ar: Hu	nter Dicki	nson, Kan	sas		
Preseason		of	the	Year:	Ja′Kobe	Walter,	Baylor
	All-Big 12 Team						
L.J. Cryer, H							
	inson, Kansas						
	is Jr., Kansas						
Emanuel Mi							
Max Abman	rs, Texas						
	Mention (listed a						
	s (Baylor), RayJ De						
Kevin McCu	lar Jr. (Kansas), A	rthur K	aluma (k	ansas Sta	te) Tylor Perr	v (Kansas Sta	te), Dylan
	, Tyrese Hunter (Te						

GAME INFORMATION

Matchup: UCF Knights (13-8, 4-5) at No. 23 Texas Tech (16-6, 5-4)

Location: Lubbock, Texas

Venue: United Supermarkets Arena

Tip: 3 p.m., Saturday, February 10, 2024

TV: ESPN+

TV CALL: Ted Emrich (play-by-play), Bryndon Manzer (analyst)

RADIO (Texas Tech Sports Network): 97.3 Double T FM

RADIO CALL: Geoff Haxton (play-by-play), Chris Level (analyst)



LUBBOCK, Texas – No. 23 Texas Tech begins the second half of Big 12 play with a two-game home stand that starts against UCF at 3 p.m. on Saturday before hosting No. 4 Kansas at 8 p.m. on Monday at United Supermarkets Arena. The Red Raiders (16-6, 5-4 Big 12) are 11-1 on their home court but will be looking to snap a three-game losing streak that was extended with a 79-73 loss at No. 13 Baylor on Tuesday night. The Knights (13-8, 4-5 Big 12) make their first trip to Lubbock after knocking off Oklahoma with a 74-63 win last Saturday in Orlando. The Jayhawks (18-5, 6-4 Big 12) host Baylor on Saturday night before the ESPN Big Monday matchup.

Tech is currently third in home attendance in Big 12 games this season where it averages 14,853 fans through four conference games at the USA with sellouts in the past two games.

Texas Tech is currently at No. 23 in the AP Top 25 and USA TODAY Coaches Poll, No. 36 in the NCAA NET Rankings and 35 overall in Kenpom. UCF is at No. 66 in the NCAA NET Rankings. Tech was at No. 15 last week in the AP Top 25 and USA TODAY Coaches Poll after the team was unranked in the preseason and through the first 10 weeks. The Red Raiders are 3-3 against ranked opponents this season with wins over Oklahoma (then No. 11) after beating BYU and Texas when both were at No. 20. The losses came against Houston which was at No. 5, at (then-No. 25) TCU, and No. 13 Baylor. Tech comes into its game against UCF with a 2-4 record as a ranked team this season.

Pop Isaacs leads Tech and the Big 12 with 19.4 points per game in conference games after recording his 13th straight game in double figures with 11 points at Baylor following games where he had 22 against Cincinnati and 25 at TCU. Joe Toussaint led the Red Raiders in scoring for the fifth time this season with an 18-point performance at Baylor where he was 7-for-8 at the free-throw line and also added six assists to take his team-leading assist average to 4.3 for the season. Darrion Williams recorded a career-high 17 points against the Bears after scoring in single-digits in the previous five games, while Chance McMillian continued to shine off the bench with 15 points. McMillian was 3-for-6 on 3-pointers at Baylor and comes into the matchup against UCF with 900 points in his career. Warren Washington, who missed the game at Baylor due to illness, is second in the Big 12 with a 64.5% shooting percentage in conference-only games and in the overall stats is third with 7.6 rebounds and 1.6 blocks per game. Williams leads Tech with four double-doubles this season and is seventh in the Big 12 overall stats with 7.0 rebounds per game.

Texas Tech is averaging 75.0 points per game through nine Big 12 games which is the most for the program since 2001-02 when that team averaged 79.4 in conference play. The Red Raiders are currently the fourth best scoring offense in the Big 12 within conference games, while they are at the top of the Big 12 stats by shooting 41.0 percent on 3-pointers and 76.5 on free throws. Tech is also second with a 46.7 shooting percentage from the field (237-for-498) and is third in the conference by averaging just 10 turnovers per conference game.

UCF has had the week off after its win over the Sooners where Jaylin Sellers went off for 20 points, Antwann Jones had 15, and Darius Jackson scored 14. Sellers was 13-for-14 at the free-throw line in the win and comes into the first matchup against the Red Raiders leading the Knights with 17.2 points per game this season. He is now 40-for-44 (90.9%) at the line in Big 12 games. Omar Payne had four blocks in the game while Shemarri Allen had eight rebounds and nine points. Johnson is averaging 13.1 points per game this season and also added eight assists in the win over 0U. He now has 83 assists this season. Ibrahima Diallo leads the Big 12 with 1.6 blocks and is sixth with 6.3 rebounds per game in conference games after he had three blocks against the Sooners. UCF is led by head coach Johnny Dawkins who played nine seasons in the NBA after playing at Duke. Dawkins is a 2023 National Collegiate Basketball Hall of Fame selection.

The Red Raiders will be playing UCF for the first time in program history with the Knights joining the Big 12 this season. Tech makes the return trip to Orlando on Saturday, Feb. 24.

RED RAIDER REPORT

- Grant McCasland's inaugural roster at Texas Tech has 13 players on it with five returners and eight newcomers... McCasland was named the 19th head coach in program history on March 31, 2023, after leading North Texas for six season, culminating in winning the 2023 NIT Championship... He is currently in his 10th season as an NCAA head coach and has a 227-95 overall record with head coaching experiences at Midwestern State, Arkansas State, and North Texas... He was also an assistant at Baylor from 2011-16 and won the 2007 NJCAA National Championship in his first head coaching role leading Midland College... McCasland matched Bob Knight for the best 20-game start for a Tech head coach... Knight finished that 2001-02 season with a 23-9 overall record
- Isaacs leads the Big 12 with 19.4 ppg. in conference-only games after his 11 points at Baylor and 22 points against Cincinnati in the past two games... Isaacs is followed in the Big 12-only stats by KU's Hunter Dickinson (19.3), Max Abmas who is at 18.3 for Texas, and former Red Raider turned Jayhawk, Kevin McCullar (18.1)... McCullar leads the Big 12 overall with 19.5 ppg. for the season while Isaacs is fourth going into this week at 17.3 ppg. through 22 games
- Texas Tech is now 3-2 following a loss this season after falling at No. 13 Baylor... The Red Raiders started with a 3-0 record following losses, most recently beating BYU at home after its loss at Houston... For the program, the 2022-23 team went the entire season without back-to-back losses
- Texas Tech leads the Big 12 and is 18th nationally with a 77.5 percentage at the free-throw line after going 12-for-16 in Waco and 19-for-24 against Cincinnati in the past two games... Tech has shot over 80 percent at

TEXAS TECH • NOTES

- the line in 10-of-22 games this season... Tech has made 10 or more free throws in 20 of 22 games
 Tech has made 9 or more 3-pointers in 12 of 22 games this season after going 9-for-22 at No. 13 Baylor following a 5-for-15 performance against Cincinnati last Saturday... The Red Raiders were 14-for-28 at TCU for their best 3-point shooting in Big 12 play so far... The Red Raiders had a season-high 15 against Sam Houston in non-conference play... The 15 3-pointers against Sam Houston matched the second most in program history and fell just one shy of the program record of 16 3-pointers which has happened three times most recently against Kansas in 2019... The Red Raiders are now 193-for-513 (37.6%) for the season on 3-pointers which ranks second in the Big 12 and are currently the conference leaders at 41.0% in-conference games 77-for-188... The team is third in the Big 12 by making 8.8 3-pointers per game this season
- Tech is second in the Big 12 with only 10.8 turnovers per game (14 at Baylor; 11 vs. Cincinnati)
- Historically, the 20-game start with a 16-4 record was the best for the program since starting the 2003-04 season with the same record... The 1995-96 team was 19-1 for the best start and went 30-2 overall... The James Dickey team was 30-1 before falling to Georgetown in the 1996 Sweet 16 in Atlanta
- Texas Tech is currently 11-1 at home, 3-1 in neutral-court games, and 2-4 in true road games with road wins at No. 11 Oklahoma and No. 20 Texas on January 6 to begin Big 12 play... For the program, the 2022-23 team went 18-0 at home to establish the best home record in program history
- Comebacks: Texas Tech trailed by as many as 17 points against BYU and was down 48-32 at halftime before storming back for the win... The comeback followed the team fighting back from an 11-point halftime deficit against Kansas State for a win and a nine-point hole in the second half at Oklahoma to give them three second-half comebacks in Big 12 play where they were down at least nine points... In non-conference play in the Bahamas, Tech trailed by 15 against Northern Iowa before coming back for a win... The 16-point halftime comeback against BYU was the largest for the program since coming back from a 17-point halftime deficit (and as many as 23 points) against lowa State last season... This season, Tech trailed UNI by as much as 15, Kansas State by 12, and BYU by 17 in games the Red Raiders have fought back and won
- Tech is 2-0 in one-point decisions with the 85-84 win at Oklahoma following its 60-59 win over K-State on Jan.
 13 which was its first one-point win of the season... The Red Raiders are 3-1 in games decided by five points or less after falling by three to Cincinnati
- In Big 12 weekly awards, McMillian was named the Big 12 Newcomer of the Week for the second time this
 season after his 27 points at Oklahoma last Saturday... He earned the honor for the first time on December 4
 after his 24-point performance at Butler where he made eight 3-pointers... Isaacs was named the Big 12 Player
 of the Week on January 2 for his 28-point performance against Sam Houston
- Tech has been led in scoring by six different players in its 22 games after Toussaint had a team-high 18 points at Baylor... Isaacs led the team for the 10th time this season with his 22 against Cincinnati after 25 points at TCU last week... Isaacs had a streak of four straight game-high scoring games before Toussaint's team-high 12 points against K-State... McMillian has led Tech in scoring in three games after his career-high 27 points at Oklahoma... He also led Tech with 24 points at Butler and 17 points in the win over Texas A&M-Corpus Christi... Warren Washington was the sixth different leading scorer after he had his game-high 18 points against Oral Roberts in non-conference play following Walton scoring his career-high 22 points against Omaha a game... Toussaint has now led Tech in scoring four times including scoring his final three points with the game-winning points against K-State
- The Red Raider's returned Lamar Washington, Pop Isaacs, D'Maurian Williams, Kerwin Walton, and Robert Jennings who are each in their second season in the program... Tech returned only 25.4 percent of its scoring from last season with eight departures from last year's roster... Isaacs is Tech's leading returning scorer after going for 11.5 points per game as a true freshman in 25 games played last season
- The list of newcomers includes five players from the transfer portal in Devan Cambridge (Arizona State), Chance
 McMillian (Grand Canyon), Joe Toussaint (West Virginia), Darrion Williams (Nevada), and Warren Washington
 (Arizona State)... All five players signed out of the transfer portal played on teams that advanced to the 2023
 NCAA Tournament... The transfer portal additions had a combined 492 games of experience and 3,454 points
 scored coming into the season
- Cambridge suffered a season-ending knee injury in the win over Omaha on December 6 and will miss the
 remainder of the year... A starter in all eight games before the injury, Cambridge will have the option after the
 season to file a medical hardship through the Big 12... He averaged 10.5 points and 4.5 rebounds for the Red
 Raiders and is currently at 983 points and 515 rebounds in his career
- Tech has had only three different starting lineups this season... The starting lineup for the opening eight
 games was: Cambridge, Isaacs, Toussaint, Warren Washington, Darrion Williams... Kerwin Walton has started
 since Cambridge's injury, making his first start this season against Vanderbilt... The starting lineup of Isaacs,
 Toussaint, Warren Washington, Darrion Williams, and Walton is currently 10-3 together with their only losses
 coming in Big 12 road games at Houston and TCU before the home defeat to Cincinnati... Robert Jennings
 started in place of Warren Washington who was sick at the Baylor game
- Toussaint scored in double figures in the first eight games of the season before finishing with nine points
 against ORU for his longest double-figure scoring streak of the season... Jarrett Culver began the 2018-19
 season with 13 straight double-figure scoring games for the previous long to start a season
- Showing team balance, Tech matched a season-best with five players in double-figures against Oklahoma
 State with Isaacs (24), Washington (16), Walton (16), Williams (14), Toussaint (13) it was the first time all five
 starters scored in double figures... Tech established a season-high with five players in double-figure scoring
 for the first time at Butler with McMillian (24), Isaacs (18), Toussaint (18), Cambridge (16), Warren Washington
 (10)... The Red Raiders had four score in double figures at Oklahoma, at Texas, against K-State, and at Baylor.
- A season-high 11 players scored in the opener against Texas A&M-Commerce... Tech had eight players score
 against K-State
- Eight players have made their Texas Tech debut this season, including most recently with Jack Francis and KyeRon Lindsay who played for their first time this season against Omaha

Double-Figure Scoring	2023-24	NCAA
Warren Washington	10	54
Devan Cambridge	4	44
Joe Toussaint	16	42
Chance McMillian	11	41
D'Maurian Williams	0	40
Pop Isaacs	19	35
Kerwin Walton	7	23
Darrion Williams	9	20
Lamar Washington	0	2
KyeRon Lindsay	0	2
Robert Jennings	1	1
Eemelie Yalaho	0	0
Jack Francis	0	0
Juck Hullels	v	
Double-Figure Rebounding	2023-24	NCAA
Warren Washington	4	17
Darrion Williams	5	16
Devan Cambridge	0	7
D'Maurian Williams	0	1
KyeRon Lindsay	0	1
Chance McMillian	0	0
Joe Toussaint	0	0
Pop Isaacs	0	0
Kerwin Walton	0	0
Lamar Washington	0	0
Robert Jennings	0	0
Eemelie Yalaho	0	0
Jack Francis	0	0
Double-Doubles		
Warren Washington	1	10
Darrion Williams	4	5
Devan Cambridge	0	5
D'Maurian Williams	0	1
KyeRon Lindsay	0	1
Chance McMillian	0	0
Joe Toussaint	1	2
Pop Isaacs	0	0
Kerwin Walton	0	0
Lamar Washington	0	0
Robert Jennings	0	0
Eemelie Yalaho	0	0
Jack Francis	0	0
20 Scoring		
20+ Scoring Pop Isaacs	7	9
Joe Toussaint	2	4
Chance McMillian	2	4
Warren Washington	0	3
1 -	0	2
Devan Cambridge Kerwin Walton	0 1	1
Darrion Williams	0	1
D'Maurian Williams	0	1
	0	•
KyeRon Lindsay	0	0
Lamar Washington	0	0
Robert Jennings Eemelie Yalaho	0	0
Jack Francis	-	-
Jack Fidiicis	0	0

- Darrion Williams was McCasland's first signee on April 21, 2023, followed by Chance McMillian (April 25, 2023), Warren Washington (May 15, 2023), Eemeli Yalaho (May 23, 2023), Devan Cambridge (July 6, 2023), Joe Toussaint (July 6, 2023)
- Cambridge and Toussaint were both officially announced on July 6, 2023, to complete the roster... Six players
 were signed by McCasland and staff in the off-season
- Tech is a team comprised of 5th-year seniors (3), seniors (3), sophomores (6), and freshmen (1)
- Tech has players from Texas (3), California (3), Arizona (1), Minnesota (1), Nevada (1), New York (1), Oregon (1), Tennessee (1), Finland (1)

POP ISAACS has scored in a career-best 13 straight games and leads the Big 12 with 19.4 points per game midway through the conference schedule after going for 25 points at TCU, 22 against Cincinnati, and 11 at Baylor... The streak started with 19 points against Vanderbilt on December 16 and has seven games of 20-plus point performances in it . . . Along with his 25 points at TCU, he also had a career-high nine assists in a game in Fort Worth where he was on the court for all but 31 seconds... A 6-foot-2 guard, Isaacs scored a career-high 32 points against BYU where he went 6-for-9 on 3-pointers and leads Tech with 17.3 points per game overall this season to go along with 3.6 assists and 1.1 steals... In conference-only games, Isaacs is fifth in the Big 12 by shooting 38.9% on 3-pointers (28-for-72)... At the free-throw line, he's currently 85-for-104 (81.7%) which ranks 10th in the Big 12... His career percentage is at 84.2 with him going 128-for-152 at the line in his two seasons... He also has a 1.44 assist-toturnover ratio which is 20th in the Big 12... The 13-game streak of double-figure scoring is his best after having a streak of seven last season as a freshman... For the program, Jarrett Culver had two streaks in his sophomore season — one of 13 games before finishing the year with 24 straight double-figure scoring performances...lsaacs currently has scored in double figures in 19 games this season and in 35 of his 47 career games... Isaacs went off for 24 points with four 3-pointers in the win over Oklahoma State for his fourth straight game with 20 points or more points before scoring 10 points in the win over K-State to break that 20+ streak... A starter in all 22 games, he has 15 games with three assists or more with his highest production coming with nine assists at TCU after seven assists against Vanderbilt... He also led Tech with 21 points at Texas in its Big 12 opener where he surpassed the 500-point career milestone after going 7-for-15 from the field, 3-for-5 on 3-pointers, and shooting 4-for-4 at the free-throw line... A sophomore from Las Vegas, Isaacs was named the Big 12 Player of the Week for the first time in his career after going off for his previous career-high 28 points in the win over Sam Houston on December 28 before also leading Tech with 21 points on New Year's Day against North Alabama to conclude non-conference play... Against Sam Houston, Isaacs made five 3-pointers for the fourth time in his career — including last season at Texas when he scored 23 points as a freshman against the Longhorns... In his second season at Tech, Isaacs also had 18 points and four assists at Butler, including hitting the game-tying layup as time expired in regulation to force overtime.. Proving to be a clutch player for the Red Raiders, Isaacs also hit the game-winner against UNI with 0.8 on the clock and finished with 18 points and four 3-pointers for the second straight game in the Bahamas... In the preseason, Isaacs also went off for 30 points after going 6-for-10 on 3-pointers in the exhibition win over Texas A&M where he also led the team with three steals... Last season, he made 62 3-pointers (37.8%), including making five 3-pointers in games against Nicholls, TCU, and Texas... Isaacs scored a previous career-high 24 points in the non-conference game against Nicholls and also had 23 points at Texas after he went off by making 5-of-9 3-pointers against the Longhorns... Isaacs made 24 starts last year and earned Big 12 All-Freshman Team honors during his first season at Tech where he averaged 11.5 points, 2.7 assists, 1.1 steals and 2.0 rebounds per game... He finished third in scoring among freshmen in the Big 12 and was fourth throughout the conference by averaging 2.5 made 3-pointers per game... Isaacs has led the Red Raiders in scoring 10 times this season and goes into the game against UCF with 668 points and 118 3-pointers made through 47 career games

JOE TOUSSAINT is averaging 12.7 points, 4.3 assists, and 1.0 steals per game this season after he led Tech with 18 points and six assists at Baylor... A fifth-year senior from the Bronx, he has 1,072 points and 463 assists in his career. . . Toussaint was coming off games where he had four assists against Cincinnati and nine at TCU. . . He is currently eighth in the Big 12 with a 1.93 assist-to-turnover ratio... At Oklahoma, Toussaint had 14 points, six assists and four steals... His four steals against the Sooners and two more against Cincy now has him with 41 games in his career with two or more steals... A clutch player for the Red Raiders, Toussaint made a tough inside shot and added a free throw with 30 seconds remaining for the game-winning points against K-State in a game where he led the Red Raiders in scoring with 12 points... Toussaint reached the 1,000-point milestone against Oklahoma State where he finished with 13 points... A starter in all 22 games and leading the team at 32.8 minutes per game, Toussaint is 83for-97 (85.6%) at the free-throw line which is fifth in the Big 12 after he went 7-for-8 at Baylor. . . He is also 12th in the Big 12 with 95 total assists... Toussaint has scored in double figures in 16 of 22 games this season, including the first eight of the season and then the first three Big 12 games... Toussaint had a career-high 12 assists and scored 18 points for his first double-double of the season in the overtime loss at Butler in the Big 12-Big East Battle... To begin the season, he scored the first four points of Tech's season in the opener against Texas A&M-Commerce and finished with 10 points to go along with three rebounds and an assists in his Tech debut... A 6-foot guard, he is in his fifth and final season of college basketball after playing his first three seasons at lowa and then last year at West Virginia . . . The New Yorker played against Texas Tech four times as an opponent in his career, including three times last season while at WVU and once while at lowa in 2019... He scored his career-high 22 points against the Red Raiders in Lubbock after making a career-high 12 free throws and has now scored 20 or more four times in his career (two times this season) . . . He had his first career double-double with 11 assists and 11 points against Alabama State back on Nov. 18, 2021, while playing at lowa... His 152 games are the most experience on this year's Tech roster and the fifth most among all active players in the nation... Toussaint is coming off a season at WVU were he averaged 9.4 points and had 89 assists... He started against Texas A&M in the exhibition game, finishing with a team-high seven assists and having six points and three rebounds in 36 minutes of play... Toussaint's 16 games this season in double figures is only behind Isaacs and now has him with 42 double-figure scoring games in his career... His points-assist double-double at Butler was the first for Tech since John Roberson had 12 points and 12 assists against lowa State in 2011... Toussaint has had four or more assists in five straight games

DARRION WILLIAMS is coming off a career-high 17 points at Baylor where he went 6-for-9 from the field, 2-for-3 on 3-pointers, and 3-of-4 at the free-throw line in his 55th career game... A sophomore from California, Williams



LBK to LA: Texas Tech legend Darvin Ham was named the Los Angeles Lakers head coach on June 3, 2022 after he had helped lead Milwaukee to the 2021 NBA Championship the previous season. Ham, who became an iconic Red Raider nationally by ripping down a rim in the 1996 NCAA Tournament and winning the 1996 NCAA Slam Dunk Contest, played in the NBA from 1996-2005 and was on the Detroit Pistons' 2004 NBA Championship team. Ham was an Atlanta Hawks assistant coach from 2013-18 and had been on the Bucks sideline since the 2018 season where he was the lead assistant. He recently completed his bachelor's degree, earning his Texas Tech degree in 2019 – 23 years after beginning his professional basketball career.



Mac McClung is presented the trophy by Julius Erving after he won the 2023 NBA Dunk Contest. McClung played at Tech during the 2020-21 season.



RED RAIDERS IN THE NBA / G-LEAGUE

Adonis Arms — Memphis Hustle Chris Clarke — Delaware Blue Coats Jarrett Culver — Rio Grande Valley Vipers De'Vion Harmon — Westchester Knicks Mac McClung — Osceola Magic Kevin Obanor — Toronto 905 Jahmi'us Ramsey — Oklahoma City Blue Zhaire Smith — Cleveland Charge Davion Warren — Long Island Bryson Williams — Ontario Clippers leads Texas Tech with four double-doubles and comes into the matchup against UCF averaging 9.3 points, 6.7 rebounds, 2.5 assists, and 1.0 steals per game... Williams led Tech with 11 rebounds at Oklahoma which gave him five games this season with double-figure rebounding performances and 16 through 55 career games... A 6-foot-6, 225-pound sophomore starter, Williams currently ranks eighth in the Big 12 in rebounding - his 11 rebounds against OU were the eighth game this season he's had eight rebounds or more, including a career-high 14 against Texas A&M-Corpus Christi... A transfer from Nevada, Williams has 456 points, 387 rebounds, 145 assists, and 68 steals through those 55 career games... A Sacramento, California native, he recorded his fourth double-double of the season after going for 14 points, 10 rebounds, and four assists in the win over Oklahoma State after his third doubledouble with 15 points and 10 rebounds in the win over ORU... His four doubledoubles are the third most in the Big 12, behind Hunter Dickinson of Kansas who has 13... At the free-throw line, Williams is 43-for-50 (86.0%) this season after also going 3-for-3 against Cincinnati... Williams had recorded his second double-double of the season and third of his career after going for 13 points and 10 rebounds in the win over Michigan... Against Michigan, he had a season-high three 3-pointers which was just shy of his career-best of four 3-pointers in a game last season against Arizona State in the NCAA Tournament... He matched his season-high when he went 3-for-3 on 3-pointers against UTA and is currently 25-for-62 (40.3%) for the season from beyond the arc and 60-for-160 (37.5%) for his career after his two 3s at Baylor... He recorded the first double-double of the season for Texas Tech and the second in his career by going for a career-high 14 rebounds and adding 10 points in the win over Corpus Christi... Williams began his Tech career by going for 14 points and seven rebounds in the season-opening win over Commerce... He earned Mountain West Freshman of the Year last season while playing at the University of Nevada after earning Nevada Gatorade Player of the Year following his senior year of high school at Bishop Gorman... McCasland's first signee, he transferred to Tech during the summer after averaging 7.6 points and 7.3 rebounds per game as a freshman... He also had 90 assists, 47 steals, and 11 blocks in his first collegiate season... Darrion scored a careerhigh 16 points in a game against Fresno State last season while playing for Nevada and had a previous-best of 13 rebounds in his first-ever double-double against New Mexico... His freshman-year report saw him record 11 games with double-figure rebounds, 11 games with double-figure scoring, and one double-double... Williams started against Texas A&M in Tech's exhibition game and finished with six points and two rebounds in 17 minutes... In the scrimmage against UTEP, Darrion had 14 points... Last season, Williams was 91-for-220 (41.4%) from the field and 35-of-98 (35.7%) on 3-pointers... The Athletic had Williams as the 14th best available transfer while ESPN put him at No. 43 on its 2023-24 transfer list

WARREN WASHINGTON missed his first game of the season at Baylor due to illness... He is averaging 12.7 points and 6.3 rebounds per game in Big 12 play where he is second in the conference with a 64.5 shooting percentage to go along with 1.6 blocks per game... Washington had seven points and five rebounds against Cincinnati... For the season, Washington is at 10.3 points, 7.6 rebounds, 1.8 assists, and 1.6 blocks after also producing 14 points and six rebounds at TCU last Tuesday. In the road win at Oklahoma, he went for 10 points, three blocks, and seven rebounds in the win over the Sooners after producing a season-high 19 points and added nine rebounds in the win over BYU... A starter in 21 games who has led Tech in rebounding 11 times after TCU... A 7-foot senior from California, his three blocks at Oklahoma were the eighth time this season and 35th in his career he's had two or more blocks in a game and gave him 34 total blocks this season... He did not have a block at TCU or Cincinnati, which was only the third and fourth times this season he did not have a block... He also led Tech with nine rebounds and three blocked shots at Houston... Washington went for 11 points and eight rebounds in the win over K-State, reaching the 1,000-point career milestone and boosting his season average to 10.0 ppg. for the first time this season... Washington had scored in double-figures for a season-best four straight games before falling four short in Houston but has now had 10 double-figures scoring performances this season and 54 in his career. . . He now has 1,057 points, 728 rebounds, and 146 blocked shots in 130 games played... The tallest Red Raider on the roster, he had made 11 straight shots — dating back to a dunk against Sam Houston midway through the second half before going 5-for-5 from the field in the games against North Alabama and Texas — before shooting 7-for-10 against Oklahoma State and going 5-for-8 against K-State... He's currently shooting 91-for-147 (61.9%) from the field for the season and 408-for-695 (58.7%) for his career. . . McCasland's third signee, he recorded his first double-double of the season and 10th of his career with a season-high 18 points and 12 rebounds in the win over Oral Roberts... His 12 rebounds against ORU were the third time this season he had 12 rebounds in a game, including in the season-opener against Commerce and then against Omaha... Washington recorded a season-high four blocked shots for the first time against Villanova at Battle 4 Atlantis where he also had eight rebounds... In his sixth year of college, he has also played at Oregon State, Nevada, and Arizona State before making Texas Tech his final destination in his collegiate career... An Escondido,

California native, he has 17 double-figure rebounding games, and a team-best 10 double-doubles through 130 games in his career. . . He is coming off a season at Arizona State where he averaged 9.2 points and 6.9 rebounds and earned Pac-12 All-Defensive Team honors... Washington started for the Red Raiders in the exhibition win over Texas A&M, finishing with a team-high seven rebounds but not scoring... In a scrimmage against UTEP, Washington led Tech with 16 points after going 7-for-9 from the field... His career resume includes a career-high 21 points in games against Wyoming and Southern Cal and a 14-rebound performance against Texas Southern last season while at ASU... Washington has 146 career blocks with at least one in every game this season except against Commerce, K-State, TCU, and Cincinnati Kerwin Walton is averaging 8.8 points in Big 12 play where he is 17-for-34 on 3-pointers after scoring seven points at Baylor. . . A starter in the past 14 games, he went 6-for-9 on 3-pointers and led Tech with 18 points at Houston for his top Big 12 performance this season... He is currently shooting 37-for-71 (52.1%) from beyond the arc this season after also going 2-for-4 at TCU. . . He was 2-for-2 on 3-pointers and finished with 16 points against Oklahoma State and is currently averaging 8.0 points per game overall this season with seven double-figure scoring performances... In the win over OSU, he was 7-for-8 from the field and is shooting 55.9 percent overall this season... A senior from Hopkins, Minnesota, he has played in 108 career games and is 141-for-330 (42.7%) on 3-pointers and has scored 609 points for his career... Walton made his first start of the season against ORU, finishing with 17 points on 4-for-7 shooting from beyond the arc after he had scored a career-high 22 points as a reserve by going 6-for-7 on 3-pointers in the win over Omaha... Last season, Walton started seven games for the Red Raiders after he had started 21 in his first two years at North Carolina... In the Bahamas, he hit a 3-pointer to cut UNI's lead to 62-59 at Battle 4 Atlantis and finished with those three points and then played a season-high 15:48 against Michigan... A senior with another year of eligibility remaining after this season, he is in his second season at Texas Tech after playing two years at North Carolina... He averaged 3.6 points with 23 3-pointers made in 27 games played last year for the Red Raiders with seven starts... As a freshman at North Carolina, Walton made 58 3-pointers, averaged 8.2 points, started 20 games, and set the UNC freshman percentage record at 42.0 percent. . . Walton had a previous career-high 19 points against Louisville as a freshman at UNC where he made a career-high five 3-pointers... He was a sophomore on the 2022 North Carolina team that advanced to the NCAA National Championship game... Walton is averaging 1.8 3-pointers per game this season

CHANCE MCMILLIAN is only 100 points away from 1,000 in his career after he went for 15 points with three 3-pointers at Baylor. . . In his fourth season of college but first at Tech, he is now averaging 12.1 points per game in Big 12 play where he is currently 19-for-42 (45.2%) on 3-pointers... McMillian, who was named the Big 12 Newcomer of the Week last Monday, went off for a career-high 27 points at Oklahoma where he was 6-for-8 on 3-pointers and also added eight rebounds to earn the award... It was the fourth game in his career with 20-plus points and the third time this season he's led Tech in scoring... A 6-foot-3, senior guard, McMillian leads the Tech reserves with 10.5 points per game for the season after also contributing 14 points and five rebounds in the win over BYU... Averaging 26.8 minutes per game as the team's sixth man, McMillian scored a previous season-high 24 points with eight 3-pointers in the road game at Butler. . . His 47 total 3-pointers put him 8th in the Big 12 and he's also 7th in the conference with 2.13-pointers per game this season... A prolific scorer, he currently has 11 games in double-figures scoring this season and in 41 during his career... His six 3-pointers at OU, five at TCU, and three at Baylor gives him nine games this season with three or more 3-pointers... McMillian transferred to Tech during the summer after playing three seasons at Grand Canyon and currently has 156 3-pointers made and 167 assists through 113 career games played... McMillian matched a previous career-high with 24 points at Butler where he established a new career-best with eight 3-pointers and also led the team with seven rebounds in 36 minutes as a reserve... A Vallejo, California native, he earned Big 12 Newcomer of the Week for the first time with a performance at Butler where his eight 3-pointers were just one back of the program record set by Alan Voskuil against Kansas back in 2009... It was the first time a Tech player has made six or more 3-pointers since Toddrick Gotcher made six in 2015 against UT Martin... He also led the Red Raiders in scoring with 17 points in the win over Texas A&M-Corpus Christi in 25 minutes as a reserve before having nine points with three 3-pointers against Villanova in the first game in the Bahamas... In his first year at Tech, he is a senior with another year of eligibility after this year following playing at Grand Canyon in Phoenix, Arizona where he advanced to the 2021 and 2023 NCAA Tournaments... Against Texas A&M in Tech's exhibition, McMillian scored 17 points with four 3-pointers as a reserve in 23 minutes... McMillian is 153-for-369 (41.5%) on 3-pointers in his career including a game last season against SFA in February where he made six 3-pointers for GCU... He scored 24 points for the first time in his career in that game against SFA on Feb. 24, 2023... McMillian joins former Texas Tech players Bryson Williams (2021-22), Jahmi'us Ramsey (2019-20), John Roberson (2007-08), and Rayford Young (199697) who have been named Big 12 Newcomer of the Week two times in a season... No Red Raider has been three times... McMillian is coming off a season at Grand Canyon where he averaged 10.9 points per game and had $\overline{7}8$ assists... His 156 career 3-pointers are the most on the Tech roster and he is currently at 900 points **LAMAR WASHINGTON** missed the game against Cincinnati with illness after playing the first 20 games this season as a reserve... He scored a season-high eight points against Omaha and had played all 20 games this season where he is averaging 2.6 points, 0.9 assists, and 1.7 rebounds per game... At Texas, Washington had four points and one rebound in 7:35 and contributed two points in the one-point win over K-State and two against BYU... He had matched a previous season-high with seven points and added three assists against Villanova after he had scored a season-high seven points in just under 30 minutes of play as a reserve against Corpus Christi... A sophomore with 53 games of experience, he has three games this season with three or more assists and 12 in his career. . . In the season opener, he led Tech with four assists and also added five points and four rebounds in the win over Commerce and then had four points and four rebounds against San Jose State... Washington is in his second season at Tech after averaging 3.4 points and 1.8 rebounds per game as a freshman... He finished with 13 points and two steals in the exhibition win over Texas A&M where he played 24 minutes as a reserve... Washington had a career-high 13 points and five steals last season in a win over Kansas State at home... He played in 32 games and made three starts during the 2022-23 season... A 6-foot-4, 200-pound guard, Washington is a Portland, Oregon native who was named the 2021 Oregon Gatorade Player of the Year before finishing prep school in Arizona... Washington has 163 points, 74 assists, and 37 steals through his 52 career games

ROBERT JENNINGS made his first start of the season at Baylor after he had scored a career-high 14 points on 7-for-10 shooting against Cincinnati along with adding six rebounds... Jennings had two points and four rebounds at Baylor... He is now averaging 2.9 points and 2.3 rebounds per game in 19 games... A 6-foot-7 sophomore forward, Jennings produced a career-high eight rebounds and previous season-best six points in the win over ORU... In his second season at Tech, Jennings has played in 48 games in his career and is currently at 135 points and 98 rebounds... Against ORU, he secured seven offensive rebounds in the game in just under 10 minutes on the court... A Desoto, Texas native who is listed at 6-foot-7, 230-pounds, Jennings started four games last season as a true freshman... He had a previous career-high eight points in games against Houston Christian, Oklahoma, and Louisville last season... Jennings played in 30 games with those four starts last season as a true freshman where he averaged 2.7 points and 1.9 rebounds per game Cambridge suffered his season-ending injury with 983 points and 515 rebounds in his career... He was averaging a career-high 10.5 points this season after he scored a season-high 17 points in the win over Michigan in a game where he was 6-for-10 from the field before going for 16 points at Butler on 6-for-11 shooting... He scored in double figures in five of eight games this season and in 45 games through 135 games in his career. . . Cambridge got into double figure scoring for the second time this season with 11 points against Villanova and was shooting 52.7 percent which was second on the team... He led Tech in scoring for the first time this season with 15 points in the win over San Jose State before his 17 against Michigan... A 6-foot-6 fifth-year senior from Nashville, Tennessee, he averaged 4.5 rebounds, 1.1 assists, and 0.9 blocks per game to go along with his scoring. . . Cambridge began his career with three seasons at Auburn before playing last season at Arizona State... He averaged 9.8 points and 5.4 rebounds per game last season for the Sun Devils and helped ASU to the second round of the NCAA Tournament... Cambridge has made 116 3-pointers and is 360-for-821 (43.8%) from the field in his career. . . He scored a career-high 26 points against South Carolina as a freshman on January 22, 2020, and had a careerbest 11 rebounds against San Diego on December 18, 2022... Cambridge started against Texas A&M in Tech's exhibition win, scoring 14 points on 5-for-8 shooting from the field and 2-of-3 on 3-pointers... For his career, Cambridge has recorded five double-doubles and has scored 20 or more points in two games

D'MAURIAN WILLIAMS has 816 points and 146 3-pointers made through 91 games played in his career... He scored two points in four minutes of play against Commerce in the opener but has not scored in another game this season... A senior with another year of eligibility remaining after this season, D'Maurian is in his second season at Tech after playing his first two years at Gardner Webb where he averaged 14.5 points per game as a sophomore after 10.8 as a freshman... He played 27 games with one start last season for the Red Raiders, averaging 3.1 points per game and with 14 3-pointers... For his career, Williams is 146-for-380 (38.4%) from beyond the arc... He had a career-high 27 points against Columbia International while playing at Gardner Webb and also had a 10-rebound performance against UNLV... Last season, Williams scored a season-high 17 points against Jackson State after going 5-for-7 on 3-pointers... He's scored in double-figures 40 times in his career and has one double-double

Tech's roster has one true freshman on it with **EEMELI YALAHO** who scored two points in six minutes of play in the opener against Commerce to make his collegiate debut

and played in his first Big 12 game against Cincinnati and scored his first conference point with a free throw at Baylor. . . An international player from Jyväskylä, Finland, he completed high school with his senior season at Western Reserve Academy (Hudson, Ohio) where he averaged 15.2 points, 7.6 rebounds and 3.5 assists per game. . . Yalaho is listed as a 6-foot-8, 240-pound forward and has currently played in nine games Two of the newcomers made their debut in the win over Omaha after they were with the Red Raiders last season but not on the active roster... KYERON LINDSAY transferred to Tech at midterm last December after starting his career at the University of Georgia where he started eight games and played in 10 as a true freshman... He was 2-for-2 at the free-throw line against Omaha for his first points as a Red Raider and scored four points against UNA by going 2-for-2 from the field in the final three minutes of the game... A Denton, Texas native, Lindsay averaged 6.2 points and 5.2 rebounds per game at Georgia including recording a double-double with a career-high 14 points and 10 rebounds against Miami (Ohio) on November 14, 2022... Lindsay played in his first Big 12 game at Baylor, scoring two points and having one rebound in 11:38 on the court... **JACK FRANCIS** is a sophomore from Austin who was on the practice squad last season and earned his spot on this season's roster. . . Francis is the team's only walk-on and is an accomplished player who scored over 1,000 points at Anderson High School... Francis scored for the first time in his career by going 2-for-2 on free throws against Sam Houston... Lindsay and Francis both practiced with the Red Raiders throughout the 2023 Spring semester

McCasland's staff includes assistant coaches Dave Smart, Matt Braeuer, Achoki Moikobu, and Luke Barnwell along with Kellen Buffington (general manager), Andrew Wright (strength & conditioning), Clay Wilson (player development), Jardon Powell (director of administration and operations), Cooper Anderson (operations), Chris Nottingham (video coordinator), and Christian Hosley (assistant strength & conditioning). Braeuer, Moikobu, Wright, Wilson, and Hosley worked with McCasland at UNT

RECENT PROGRAM NOTES

The Red Raiders are a proud program that has experienced great success with 19 overall NCAA Tournament appearances and advancement to the 2018 Elite 8, 2019 National Championship Final, and 2022 Sweet 16. This is the 99th season in program history and includes recent appearances in the NCAA Tournament in 2016, 2018, 2019, 2021, and 2022, a 2019 Big 12 regular-season championship, 25 NBA Draft selections, and over 1,500 wins. Recently in the NBA Draft, selections of Zhaire Smith (R1-P16), Jarrett Culver (R1-P6), and Jahmi'us Ramsey (R2-P43) were made. Mac McClung represented the program by winning the 2023 NBA Slam Dunk Contest and will once again compete in the 2024 NBA Slam Dunk Contest. Tech went 18-0 at home during the 2021-22 season for the best record nationally two years ago. Last season, the program ranked No. 21 in average attendance with 13,222 per game.

RANKINGS

- At No. 23 nationally, Texas Tech is ranked for the fourth straight week after entering in the Week 11 poll at No. 25 in the AP Top 25 and USA TODAY Coaches Poll (January 15, 2024)... Tech was at No. 15 last week for its highest ranking of the season
- Tech came into the 2023-24 season unranked AP Preseason Poll and had remained unranked in the Nov. 13, Nov. 20, Nov. 27, Dec. 4, Dec. 11, Dec. 18, Dec. 25, Jan. 1, and Jan. 8 polls
- Tech received votes for the first time this season with 62 in the January 8 poll
 after the Texas win
- Tech is now 3-2 against ranked opponents this season with wins over Oklahoma
 (11) after beating BYU and Texas when both were at No. 20... The losses came
 at Houston which was at No. 5 and at No. 25 TCU on Monday
- UConn (18-2) remains at No. 1 in the nation followed by No. 2 Purdue (19-2), No. 3 North Carolina (17-3), No. 4 Houston (18-2, 4-2 Big 12), and No. 5 Tennessee (15-4). Along with Tech and UH, the Big 12 is also represented by No. 8 Kansas (16-4, 4-3), No. 12 Iowa State (16-4, 5-2), No. 18 Baylor (14-5, 3-3), No. 22 BYU (15-5, 3-4), No. 23 Oklahoma (15-5, 3-4), and No. 25 TCU (15-5, 4-3)
- The No. 15 national ranking was the highest since the program was No. 12 in the AP Top 25 at the end of the 2022 season
- The Red Raiders were at No. 25 to begin the 2022-23 season following advancing to the 2022 NCAA Sweet 16... Tech was in the first three polls last season and rose as high as No. 21 before falling out and not returning
- Tech was picked 8th in the 2024 Big 12 Preseason Poll
- Kansas was picked first in the 2024 Big 12 Preseason Poll followed by Houston, Texas, Baylor, and TCU to round out the Top-5
- Texas Tech did not have a player selected in the 2024 preseason awards
- Tech's highest AP ranking in program history came at No. 6 in February of 2018 (16th Week Poll)... The 2018-19 team was No. 8 in the final week of the regular season and No. 7 throughout the postseason that led to the 2019 National





CAREER SUPERLATIVES	2023-24	NCAA
Double-Figure Scoring	11	41
Double-Figure Rebounding	0	0
Double-Doubles	0	0
20+ Scoring	2	4
3+ Assists	0	16
2+ Steals	3	13

Led team in scoring (3 times) against: Oklahoma (27),

Butler (24), Corpus Christi (17)

Highlight: Season-high 8-for-10 on 3-pointers against

Butler... 4-for-4 on 3-pointers in 2nd half

Awards: Big 12 Newcomer of the Week (2 times)

	-			Field G	oals	3-Point F-Throws			Rebounds										Scoring		
SEASON	TEAM	GP-GS	MIN/AVG	FG-FGA	FG%	3FG-3FGA	3FG%	FT-FTA	FT%	OFF	DEF	TOT	AVG	PF-FO	Α	то	BLK	STL	PTS	AVG	
2020-21	GCU	24-0	307/12.8	39-82	.476	19-47	.404	4-6	.667	4	36	40	1.7	26-0	22	13	1	5	101	4.2	
2021-22	GCU	31-3	555/17.9	60-162	.370	30-86	.349	27-31	.871	20	57	77	2.5	50-1	47	33	2	23	177	5.7	
2022-23	GCU	36-24	1045/29.0	147-303	.485	60-135	.444	38-54	.704	22	91	113	3.1	81-3	78	60	5	26	392	10.9	
2023-24	TTU	22-0	589/26.8	82-167	.491	47-107	.439	19-21	.905	19	59	78	3.5	29-0	20	14	3	16	230	10.5	
TOTAL FO	OR TTU	22-0	589/26.8	82-167	.491	47-107	.439	19-21	.905	19	59	78	3.5	29-0	20	14	3	16	230	10.5	
тоти	AL	113-27	2496/22.1	328-714	.459	156-375	.416	88-112	.786	65	243	308	2.7	186-4	167	120	11	70	900	8.0	

Single Game Highs

Siligle Gaille Highs		
Statistic	Value	
Points	27	at Oklahoma 01/27/24
Rebounds	8	vs Seattle U 02/24/23, at Oklahoma 01/27/24
Assists	6	vs Park (AZ) 02/21/23, vs Southern Utah 03/11/23
Steals	3	4 times
Blocks	2	vs A&M-Corpus Christi 11/16/23
FG Made	10	at Oklahoma 01/27/24
FG Attempts	15	vs Gonzaga 03/17/23, at Butler 11/30/23
3FG Made	8	at Butler 11/30/23
3FG Attempts	10	at Butler 11/30/23
FT Made	6	at Chicago St. 02/23/22
FT Attempts	7	at Southern Utah 03/01/23

SEASON STATS

						OLAUUN	•													
				Tota	al	3-Point	ers	Free th	irows		Rebo	unds	5							
Opponent	Date	GS	MIN	FG-FGA	PCT	3FG-3FGA	PCT	FT-FTA	PCT	OFF	DEF	тот	AVG	PF	Α	то	BLK	STL	PTS	AVG
Tex. A&M-Commerce	11/08/2023		25:14	2-4	.500	0-2	.000	2-2	1.000	0	6	6	6.0	1	2	0	0	0	6	6.0
San Jose St.	11/12/2023		25:51	1-5	.200	0-3	.000	0-0	.000	2	4	6	6.0	1	1	0	0	2	2	4.0
A&M-Corpus Christi	11/16/2023		25:08	7-12	.583	3-8	.375	0-0	.000	0	2	2	4.7	1	0	2	2	1	17	8.3
vs Villanova	11/22/2023		24:48	3-7	.429	3-6	.500	0-1	.000	0	3	3	4.3	0	0	0	1	0	9	8.5
vs UNI	11/23/2023		21:30	1-4	.250	1-3	.333	0-0	.000	1	1	2	3.8	1	2	0	0	1	3	7.4
vs Michigan	11/24/2023		15:56	0-3	.000	0-3	.000	0-0	.000	0	1	1	3.3	1	2	2	0	0	0	6.2
at Butler	11/30/2023		36:04	8-15	.533	8-10	.800	0-0	.000	2	5	7	3.9	2	1	1	0	0	24	8.7
Omaha	12/06/2023		19:20	1-5	.200	1-4	.250	0-0	.000	0	3	3	3.8	0	1	1	0	0	3	8.0
Oral Roberts	12/12/2023		20:33	1-6	.167	1-4	.250	0-0	.000	2	2	4	3.8	1	0	1	0	0	3	7.4
vs Vanderbilt	12/16/2023		31:09	5-9	.556	2-3	.667	2-2	1.000	0	3	3	3.7	2	2	0	0	3	14	8.1
UT Arlington	12/21/2023		29:30	5-11	.455	3-7	.429	0-0	.000	0	3	3	3.6	0	1	1	0	1	13	8.5
Sam Houston	12/28/2023		24:55	3-5	.600	3-5	.600	2-2	1.000	0	2	2	3.5	1	1	0	0	0	11	8.8
North Ala.	01/01/2024		28:36	6-10	.600	3-7	.429	1-1	1.000	1	2	3	3.5	1	1	0	0	0	16	9.3
at Texas	01/06/2024		28:03	3-6	.500	2-4	.500	3-4	.750	1	4	5	3.6	1	1	1	0	0	11	9.4
Oklahoma St.	01/09/2024		24:42	2-2	1.000	1-1	1.000	0-0	.000	0	1	1	3.4	4	0	1	0	1	5	9.1
Kansas St.	01/13/2024		31:53	3-9	.333	1-7	.143	1-1	1.000	1	2	3	3.4	2	1	1	0	2	8	9.1
at Houston	01/17/2024		23:24	1-4	.250	0-2	.000	0-0	.000	1	1	2	3.3	1	1	0	0	1	2	8.6
BYU	01/20/2024		32:24	4-7	.571	1-2	.500	5-5	1.000	3	2	5	3.4	2	2	0	0	1	14	8.9
at Oklahoma	01/27/2024		31:42	10-13	.769	6-8	.750	1-1	1.000	3	5	8	3.6	2	0	1	0	0	27	9.9
at TCU	01/30/2024		29:54	7-13	.538	5-9	.556	0-0	.000	1	0	1	3.5	1	1	0	0	1	19	10.4
Cincinnati	02/03/2024		28:23	3-7	.429	0-3	.000	2-2	1.000	1	2	3	3.5	2	0	0	0	1	8	10.2
at Baylor	02/06/2024		30:04	6-10	.600	3-6	.500	0-0	.000	0	5	5	3.5	2	0	2	0	1	15	10.5
Totals		0	589:01	82-167	.491	47-107	.439	19-21	.905	19	59	78	3.5	29	20	14	3	16	230	10.5

Games Played	Minutes/ game	Points/ game	FG Pct	3FG Pct	FT Pct	Rebounds/ game	Assists/ game	Turnovers/ game	Assist/Turnover ratio	Steals/ game	Blocks/ game
22	26.8	10.5	49.1	43.9	90.5	3.5	0.9	0.6	1.4	0.7	0.1







CAREER SUPERLATIVES	2023-24	NCAA
Double-Figure Scoring	0	2
Double-Figure Rebounding	0	0
Double-Doubles	0	0
20+ Scoring	0	0
3+ Assists	3	12
2+ Steals	0	7
I		

				Field G	ioals	3-Poi	F-Throws Rebounds						Scoring							
SEASON	TEAM	GP-GS	MIN/AVG	FG-FGA	FG%	3FG-3FGA	3FG%	FT-FTA	FT%	OFF	DEF	тот	AVG	PF-FO	Α	то	BLK	STL	PTS	AVG
2022-23	TTU	32-3	491/15.4	34-80	.425	7-30	.233	33-45	.733	7	49	56	1.8	47-0	57	45	6	29	108	3.4
2023-24	TTU	21-0	210/10.0	18-43	.419	4-15	.267	15-22	.682	9	25	34	1.6	26-0	17	15	1	8	55	2.6
тот	AL	53-3	701/13.2	52-123	.423	11-45	.244	48-67	.716	16	74	90	1.7	73-0	74	60	7	37	163	3.1

Single Game Highs

Single dame mgi		
Statistic	Value	
Points	13	vs Kansas St. 02/11/23
Rebounds	7	vs Nicholls 12/07/22, vs Louisville 11/22/22
Assists	5	vs Nicholls 12/07/22, at Baylor 02/04/23, vs Oklahoma St. 03/04/23
Steals	5	vs Kansas St. 02/11/23
Blocks	2	vs Jackson St. 12/17/22
FG Made	4	vs South Carolina St. 12/27/22, vs Kansas St. 02/11/23
FG Attempts	8	vs A&M-Corpus Christi 11/16/23
3FG Made	2	vs Kansas St. 02/11/23, vs Oklahoma St. 03/04/23, vs Villanova 11/22/23
3FG Attempts	5	vs Villanova 11/22/23
FT Made	12	vs Nicholls 12/07/22
FT Attempts	17	vs Nicholls 12/07/22

SEASON STATS

				Tot	al	3-Point	ers	Free throws		ı	Rebo	unds	5							
Opponent	Date	GS	MIN	FG-FGA	PCT	3FG-3FGA	PCT	FT-FTA	PCT	OFF	DEF	тот	AVG	PF	Α	то	BLK	STL	PTS	AVG
Tex. A&M-Commerce	11/08/2023		21:16	1-5	.200	0-4	.000	3-4	.750	0	4	4	4.0	2	4	2	0	0	5	5.0
San Jose St.	11/12/2023		13:02	2-6	.333	0-1	.000	0-0	.000	1	3	4	4.0	1	0	1	0	0	4	4.5
A&M-Corpus Christi	11/16/2023		29:47	3-8	.375	0-1	.000	1-2	.500	0	3	3	3.7	4	2	1	0	1	7	5.3
vs Villanova	11/22/2023		18:54	2-5	.400	2-5	.400	1-2	.500	0	2	2	3.3	2	3	3	0	1	7	5.8
vs UNI	11/23/2023		05:27	0-0	.000	0-0	.000	0-0	.000	0	0	0	2.6	2	0	0	0	1	0	4.6
vs Michigan	11/24/2023		03:23	1-1	1.000	0-0	.000	1-1	1.000	0	0	0	2.2	0	1	1	0	0	3	4.3
at Butler	11/30/2023		04:07	0-1	.000	0-0	.000	0-0	.000	0	0	0	1.9	0	0	0	0	0	0	3.7
Omaha	12/06/2023		11:47	3-5	.600	0-0	.000	2-2	1.000	1	0	1	1.8	1	2	0	0	1	8	4.3
Oral Roberts	12/12/2023		05:18	1-1	1.000	1-1	1.000	2-2	1.000	1	1	2	1.8	0	0	0	0	0	5	4.3
vs Vanderbilt	12/16/2023		14:46	0-2	.000	0-1	.000	2-2	1.000	1	3	4	2.0	1	3	1	0	0	2	4.1
UT Arlington	12/21/2023		06:37	1-1	1.000	0-0	.000	0-0	.000	1	0	1	1.9	1	0	2	0	2	2	3.9
Sam Houston	12/28/2023		11:47	0-1	.000	0-1	.000	0-0	.000	2	1	3	2.0	2	0	0	0	0	0	3.6
North Ala.	01/01/2024		13:51	1-1	1.000	0-0	.000	2-3	.667	1	4	5	2.2	3	1	3	0	0	4	3.6
at Texas	01/06/2024		07:35	1-3	.333	1-1	1.000	1-2	.500	0	1	1	2.1	1	0	0	0	0	4	3.6
Oklahoma St.	01/09/2024		07:09	0-0	.000	0-0	.000	0-0	.000	0	0	0	2.0	2	0	1	0	0	0	3.4
Kansas St.	01/13/2024		07:14	1-1	1.000	0-0	.000	0-0	.000	1	0	1	1.9	0	0	0	0	1	2	3.3
at Houston	01/17/2024		09:58	0-0	.000	0-0	.000	0-0	.000	0	0	0	1.8	1	0	0	0	0	0	3.1
BYU	01/20/2024		06:16	1-1	1.000	0-0	.000	0-0	.000	0	0	0	1.7	0	1	0	0	1	2	3.1
at Oklahoma	01/27/2024		05:49	0-1	.000	0-0	.000	0-0	.000	0	1	1	1.7	1	0	0	0	0	0	2.9
at TCU	01/30/2024		04:36	0-0	.000	0-0	.000	0-2	.000	0	2	2	1.7	2	0	0	1	0	0	2.8
at Baylor	02/06/2024		01:11	0-0	.000	0-0	.000	0-0	.000	0	0	0	1.6	0	0	0	0	0	0	2.6
Totals		0	209:49	18-43	.419	4-15	.267	15-22	.682	9	25	34	1.6	26	17	15	1	8	55	2.6

Games Played	Minutes/ game	Points/ game	FG Pct	3FG Pct	FT Pct	Rebounds/ game	Assists/ game	Turnovers/ game	Assist/Turnover ratio	Steals/ game	Blocks/ game
21	10.0	2.6	41.9	26.7	68.2	1.6	0.8	0.7	1.1	0.4	0.0





CAREER SUPERLATIVES	2023-24	NCAA
Double-Figure Scoring	19	35
Double-Figure Rebounding	0	0
Double-Doubles	0	0
20+ Scoring	7	9
30+ Scoring	1	1
3+ Assists	15	25
2+ Steals	5	13

Led team in scoring (10 times) against: Commerce (19), Villanova (16), Vanderbilt (19), Sam Houston (28*), North Alabama (21), at No. 20 Texas (21), Oklahoma State (24), BYU (32), TCU (25), Cincinnati (22)

Highlight: Hit game-winning shot with 0.8 to play against UNI; Made

game-tying shot to force overtime at Butler **Awards:** Big 12 Player of the Week (Jan. 2)

				Field G	oals	3-Poii	nt	F-Thro	ws		Rebo	unds							Sco	ring
SEASON	TEAM	GP-GS	MIN/AVG	FG-FGA	FG%	3FG-3FGA	3FG%	FT-FTA	FT%	OFF	DEF	TOT	AVG	PF-FO	Α	то	BLK	STL	PTS	AVG
2022-23	TTU	25-24	718/28.7	91-247	.368	62-164	.378	43-48	.896	3	48	51	2.0	40-0	67	57	0	27	287	11.5
2023-24	TTU	22-22	715/32.5	120-322	.373	56-169	.331	85-104	.817	8	58	66	3.0	29-0	79	55	3	24	381	17.3
тот	AL	47-46	1433/30.5	211-569	.371	118-333	.354	128-152	.842	11	106	117	2.5	69-0	146	112	3	51	668	14.2

Single Game Highs

Single dame riigiis		
Statistic	Value	
Points	32	vs BYU 01/20/24
Rebounds	7	vs San Jose St. 11/12/23
Assists	9	at TCU 01/30/24
Steals	4	vs Houston Christian 12/21/22
Blocks	1	vs Oral Roberts 12/12/23, vs Kansas St. 01/13/24, vs UNI 11/23/23
FG Made	11	vs BYU 01/20/24
FG Attempts	19	4 times
3FG Made	6	vs BYU 01/20/24
3FG Attempts	13	vs Baylor 01/17/23
FT Made	9	at Oklahoma 01/27/24, vs Cincinnati 02/03/24
FT Attempts	12	vs Cincinnati 02/03/24

SEASON STATS

-				Tota	l	3-Point	ers	Free th	rows		Rebo	unds	5							
Opponent	Date	GS	MIN	FG-FGA	PCT	3FG-3FGA	PCT	FT-FTA	PCT	OFF	DEF	тот	AVG	PF	Α	то	BLK S	STL	PTS	AVG
Tex. A&M-Commerce	11/08/2023	*	29:02	5-15	.333	2-7	.286	7-9	.778	0	4	4	4.0	2	1	5	0	2	19	19.0
San Jose St.	11/12/2023	*	34:24	1-7	.143	1-4	.250	5-6	.833	2	5	7	5.5	0	5	1	0	2	8	13.5
A&M-Corpus Christi	11/16/2023	*	27:15	2-8	.250	1-5	.200	3-4	.750	0	2	2	4.3	0	4	3	0	0	8	11.7
vs Villanova	11/22/2023	*	29:12	4-14	.286	4-11	.364	4-6	.667	0	3	3	4.0	2	3	3	0	0	16	12.8
vs UNI	11/23/2023	*	38:15	7-17	.412	4-11	.364	0-0	.000	1	3	4	4.0	1	2	2	1	1	18	13.8
vs Michigan	11/24/2023	*	31:03	5-18	.278	0-7	.000	3-4	.750	2	2	4	4.0	1	1	5	0	1	13	13.7
at Butler	11/30/2023	*	41:41	7-16	.438	1-5	.200	3-4	.750	0	1	1	3.6	3	4	2	0	0	18	14.3
Omaha	12/06/2023	*	25:37	4-13	.308	1-8	.125	2-2	1.000	0	2	2	3.4	1	4	2	0	2	11	13.9
Oral Roberts	12/12/2023	*	30:21	2-12	.167	1-7	.143	4-6	.667	0	3	3	3.3	0	5	2	1	1	9	13.3
vs Vanderbilt	12/16/2023	*	33:00	6-16	.375	3-7	.429	4-4	1.000	0	2	2	3.2	1	7	1	0	1	19	13.9
UT Arlington	12/21/2023	*	33:40	7-18	.389	2-9	.222	2-2	1.000	0	1	1	3.0	1	3	4	0	2	18	14.3
Sam Houston	12/28/2023	*	29:29	10-19	.526	5-11	.455	3-5	.600	0	3	3	3.0	2	4	2	0	1	28	15.4
North Ala.	01/01/2024	*	27:34	6-12	.500	3-5	.600	6-6	1.000	0	2	2	2.9	3	1	0	0	1	21	15.8
at Texas	01/06/2024	*	28:43	7-15	.467	3-5	.600	4-4	1.000	0	3	3	2.9	0	1	2	0	2	21	16.2
Oklahoma St.	01/09/2024	*	33:35	9-17	.529	4-8	.500	2-3	.667	1	4	5	3.1	2	4	0	0	0	24	16.7
Kansas St.	01/13/2024	*	29:15	2-11	.182	1-7	.143	5-5	1.000	1	0	1	2.9	2	1	1	1	1	10	16.3
at Houston	01/17/2024	*	32:15	4-15	.267	3-10	.300	1-2	.500	0	2	2	2.9	0	5	4	0	1	12	16.1
BYU	01/20/2024	*	36:09	11-19	.579	6-9	.667	4-4	1.000	0	5	5	3.0	1	4	3	0	3	32	16.9
at Oklahoma	01/27/2024	*	36:13	4-11	.364	1-6	.167	9-10	.900	0	3	3	3.0	2	4	2	0	0	18	17.0
at TCU	01/30/2024	*	39:29	8-18	.444	5-11	.455	4-4	1.000	1	4	5	3.1	2	9	2	0	1	25	17.4
Cincinnati	02/03/2024	*	35:13	5-19	.263	3-9	.333	9-12	.750	0	1	1	3.0	1	2	5	0	1	22	17.6
at Baylor	02/06/2024	*	33:48	4-12	.333	2-7	.286	1-2	.500	0	3	3	3.0	2	5	4	0	1	11	17.3
Totals		22	715:14	120-322	.373	56-169	.331	85-104	.817	8	58	66	3.0	29	79	55	3	24	381	17.3

Games Played	Minutes/ game	Points/ game	FG Pct	3FG Pct	FT Pct	Rebounds/ game	Assists/ game	Turnovers/ game	Assist/Turnover ratio	Steals/ game	Blocks/ game
22	32.5	17.3	37.3	33.1	81.7	3.0	3.6	2.5	1.4	1.1	0.1



CAREER SUPERLATIVES	2023-24	NCAA
Double-Figure Scoring	0	40
Double-Figure Rebounding	0	1
Double-Doubles	0	1
20+ Scoring	0	1
3+ Assists	0	23
2+ Steals	0	16

					oals	3-Poi	nt	F-Thro	ws		Rebo	unds							Sco	ring
SEASON	TEAM	GP-GS	MIN/AVG	FG-FGA	FG%	3FG-3FGA	3FG%	FT-FTA	FT%	OFF	DEF	TOT	AVG	PF-FO	Α	то	BLK	STL	PTS	AVG
2020-21	GW	26-5	624/24.0	93-228	.408	53-139	.381	41-60	.683	6	69	75	2.9	59-0	53	42	2	28	280	10.8
2021-22	GW	31-29	982/31.7	149-363	.410	79-201	.393	74-92	.804	13	131	144	4.6	60-0	78	55	5	29	451	14.5
2022-23	TTU	27-1	291/10.8	25-59	.424	14-39	.359	19-24	.792	2	32	34	1.3	31-0	17	18	1	12	83	3.1
2023-24	TTU	7-0	19/2.8	1-3	.333	0-1	.000	0-0	.000	0	3	3	0.4	4-0	1	1	0	1	2	0.3
TOTAL FO	OR TTU	34-1	310/9.1	26-62	.419	14-40	.350	19-24	.792	2	35	37	1.1	35-0	18	19	1	13	85	2.5
TOTA	AL	91-35	1916/21.1	268-653	.410	146-380	.384	134-176	.761	21	235	256	2.8	154-0	149	116	8	70	816	9.0


Single Game Highs

Siligle Gaille Highs		
Statistic	Value	
Points	27	vs Columbia Int'l 11/24/21
Rebounds	10	at UNLV 11/10/21
Assists	6	at High Point 02/02/22, vs Charleston So. 02/12/22
Steals	3	7 times
Blocks	1	8 times
FG Made	11	vs Columbia Int'l 11/24/21
FG Attempts	17	vs UNC Asheville 02/23/22
3FG Made	6	vs Western Caro. 11/27/21
3FG Attempts	11	vs Western Caro. 11/27/21, vs Charleston So. 02/12/22
FT Made	6	vs USC Upstate 01/19/22
FT Attempts	8	at VMI 12/11/21

SEASON STATS

				Tot	al	3-Pointe	ers	Free th	rows		Rebo	unds								
Opponent	Date	GS	MIN	FG-FGA	PCT	3FG-3FGA	PCT	FT-FTA	PCT	OFF	DEF	TOT A	١VG	PF	ΑТ	O E	BLK S	STL	'TS	AVG
Tex. A&M-Commerce	11/08/2023		04:17	1-1	1.000	0-0	.000	0-0	.000	0	0	0	0.0	0	0	0	0	1	2	2.0
vs Villanova	11/22/2023		01:22	0-1	.000	0-0	.000	0-0	.000	0	0	0	0.0	0	0	0	0	0	0	1.0
Omaha	12/06/2023		03:55	0-1	.000	0-1	.000	0-0	.000	0	2	2	0.7	2	0	1	0	0	0	0.7
Sam Houston	12/28/2023		02:23	0-0	.000	0-0	.000	0-0	.000	0	0	0	0.5	0	1	0	0	0	0	0.5
North Ala.	01/01/2024		03:57	0-0	.000	0-0	.000	0-0	.000	0	0	0	0.4	1	0	0	0	0	0	0.4
Cincinnati	02/03/2024		02:45	0-0	.000	0-0	.000	0-0	.000	0	1	1	0.5	0	0	0	0	0	0	0.3
at Baylor	02/06/2024		00:48	0-0	.000	0-0	.000	0-0	.000	0	0	0	0.4	1	0	0	0	0	0	0.3
Totals		0	19:27	1-3	.333	0-1	.000	0-0	.000	0	3	3	0.4	4	1	1	0	1	2	0.3

Games Played	Minutes/ game	Points/ game	FG Pct	3FG Pct	FT Pct	Rebounds/ game	Assists/ game	Turnovers/ game	Assist/Turnover ratio	Steals/ game	Blocks/ game
7	2.8	0.3	33.3	0.0	0.0	0.4	0.1	0.1	1.0	0.1	0.0





CAREER SUPERLATIVES	2023-24	NCAA
Double-Figure Scoring	9	20
Double-Figure Rebounding	5	16
Double-Doubles	4	5
20+ Scoring	0	0
3+ Assists	8	25
2+ Steals	7	20
2+ Blocks	1	4

Highlight: Leads team with 4 double-doubles; First against Corpus with 14 rebounds/10 points; then against Michigan with 13 points and 10 rebounds; 15/10 vs. ORU; 14/10 against Oklahoma State

				Field G	oals	3-Poi	nt	F-Thr	ows		Rebo	unds							Sco	ring
SEASON	TEAM	GP-GS	MIN/AVG	FG-FGA	FG%	3FG-3FGA	3FG%	FT-FTA	FT%	OFF	DEF	TOT	AVG	PF-FO	Α	то	BLK	STL	PTS	AVG
2022-23	Nevada	33-30	1006/30.5	91-220	.414	35-98	.357	35-44	.795	40	200	240	7.3	85-3	90	30	11	47	252	7.6
2023-24	TTU	22-22	690/31.3	68-156	.436	25-62	.403	43-50	.860	43	104	147	6.7	46-2	55	36	9	21	204	9.3
TOTAL F	OR TTU	22-22	690/31.3	68-156	.436	25-62	.403	43-50	.860	43	104	147	6.7	46-2	55	36	9	21	204	9.3
TOT	ΓAL	55-52	1696/30.8	159-376	.423	60-160	.375	78-94	.830	83	304	387	7.0	131-5	145	66	20	68	456	8.3

Single Game Highs

Statistic	Value	
Statistic	value	
Points	17	at Baylor 02/06/24
Rebounds	14	vs A&M-Corpus Christi 11/16/23
Assists	7	vs Air Force 02/03/23
Steals	4	at San Diego St. 01/10/23
Blocks	3	vs UNI 11/23/23
FG Made	6	vs Oklahoma St. 01/09/24, at Baylor 02/06/24
FG Attempts	14	vs New Mexico 01/23/23
3FG Made	4	vs Arizona St. 03/15/23
3FG Attempts	7	at UNLV 01/28/23
FT Made	6	vs Fresno St. 02/10/23, vs A&M-Corpus Christi 11/16/23
FT Attempts	7	vs Fresno St. 02/10/23, vs A&M-Corpus Christi 11/16/23

SEASON STATS

				Tota	ıl	3-Point	ers	Free ti	irows		Rebo	unds								
Opponent	Date	GS	MIN	FG-FGA	PCT	3FG-3FGA	PCT	FT-FTA	PCT	OFF	DEF	TOT	AVG	PF	Α	то	BLK	STL	PTS	AVG
Tex. A&M-Commerce	11/08/2023	*	25:57	5-7	.714	2-4	.500	2-2	1.000	1	6	7	7.0	0	1	3	1	1	14	14.0
San Jose St.	11/12/2023	*	32:45	4-8	.500	1-2	.500	0-0	.000	3	3	6	6.5	1	2	1	0	2	9	11.5
A&M-Corpus Christi	11/16/2023	*	28:11	2-6	.333	0-4	.000	6-7	.857	4	10	14	9.0	2	0	1	1	1	10	11.0
vs Villanova	11/22/2023	*	28:25	2-5	.400	1-4	.250	0-0	.000	1	1	2	7.3	2	1	3	0	2	5	9.5
vs UNI	11/23/2023	*	32:20	3-9	.333	0-3	.000	4-4	1.000	2	7	9	7.6	5	1	1	3	2	10	9.6
vs Michigan	11/24/2023	*	37:55	5-9	.556	3-5	.600	0-0	.000	5	5	10	8.0	2	1	0	0	0	13	10.2
at Butler	11/30/2023	*	30:25	2-4	.500	2-2	1.000	0-0	.000	1	4	5	7.6	5	3	0	0	1	6	9.6
Omaha	12/06/2023	*	29:48	3-7	.429	2-4	.500	0-0	.000	3	3	6	7.4	2	3	2	0	0	8	9.4
Oral Roberts	12/12/2023	*	34:42	4-12	.333	2-6	.333	5-6	.833	3	7	10	7.7	1	2	1	0	0	15	10.0
vs Vanderbilt	12/16/2023	*	25:14	2-5	.400	0-1	.000	0-1	.000	0	5	5	7.4	1	1	5	0	1	4	9.4
UT Arlington	12/21/2023	*	33:23	4-6	.667	3-3	1.000	3-4	.750	2	7	9	7.5	1	6	5	0	1	14	9.8
Sam Houston	12/28/2023	*	27:22	3-6	.500	1-3	.333	2-2	1.000	1	3	4	7.3	3	6	0	1	2	9	9.8
North Ala.	01/01/2024	*	26:09	1-4	.250	1-2	.500	4-4	1.000	0	4	4	7.0	1	4	2	0	2	7	9.5
at Texas	01/06/2024	*	32:25	3-7	.429	0-1	.000	1-1	1.000	0	3	3	6.7	0	2	1	1	2	7	9.4
Oklahoma St.	01/09/2024	*	32:51	6-12	.500	0-1	.000	2-3	.667	3	7	10	6.9	1	4	0	0	0	14	9.7
Kansas St.	01/13/2024	*	32:46	3-6	.500	1-3	.333	3-3	1.000	3	3	6	6.9	2	2	2	0	1	10	9.7
at Houston	01/17/2024	*	27:51	2-9	.222	1-4	.250	0-0	.000	0	4	4	6.7	4	2	2	1	0	5	9.4
BYU	01/20/2024	*	33:44	2-5	.400	1-1	1.000	2-2	1.000	2	6	8	6.8	1	3	1	0	1	7	9.3
at Oklahoma	01/27/2024	*	34:11	2-10	.200	0-3	.000	3-4	.750	4	7	11	7.0	3	5	1	0	0	7	9.2
at TCU	01/30/2024	*	29:22	2-5	.400	2-3	.667	0-0	.000	1	4	5	6.9	4	2	0	1	0	6	9.0
Cincinnati	02/03/2024	*	37:15	2-5	.400	0-0	.000	3-3	1.000	4	3	7	6.9	1	2	3	0	2	7	8.9
at Baylor	02/06/2024	*	36:41	6-9	.667	2-3	.667	3-4	.750	0	2	2	6.7	4	2	2	0	0	17	9.3
Totals		22	689:41	68-156	.436	25-62	.403	43-50	.860	43	104	147	6.7	46	55	36	9	21	204	9.3

Games Played	Minutes/ game	Points/ game	FG Pct	3FG Pct	FT Pct	Rebounds/ game	Assists/ game	Turnovers/ game	Assist/Turnover ratio	Steals/ game	Blocks/ game
22	31.3	9.3	43.6	40.3	86.0	6.7	2.5	1.6	1.5	1.0	0.4





SENIOR - GUARD 6'0" - 195 LBS Bronx, New York



CAREER SUPERLATIVES	2023-24	NCAA
Double-Figure Scoring	16	42
Double-Figure Rebounding	0	0
Double-Doubles	1	2
20+ Scoring	2	4
3+ Assists	14	74
2+ Steals	4	40
l .		

Led team 5 times in scoring against: UNI (21), Michigan (17), UTA (19), K-State (12), at Baylor (18)

Highlight: Career-high 12 assists at Butler, Scored in double-figures in every game... Second career double-double at Butler with 18 points and 12 assists... First was 11 points and 11 assists for lowa vs. Alabama State on 11/18/2021

		-																		
				Field G	oals	3-Poi	nt	F-Thro	WS		Rebo	unds							Sco	ring
SEASON	TEAM	GP-GS	MIN/AVG	FG-FGA	FG%	3FG-3FGA	3FG%	FT-FTA	FT%	OFF	DEF	TOT	AVG	PF-FO	Α	то	BLK	STL	PTS	AVG
2019-20	lowa	31-20	553/17.9	68-180	.378	11-37	.297	54-65	.831	20	42	62	2.0	62-1	90	62	2	36	201	6.5
2020-21	lowa	31-0	349/11.2	42-99	.424	3-11	.273	28-45	.622	10	27	37	1.2	49-0	75	45	1	24	115	3.7
2021-22	lowa	36-21	625/17.4	60-142	.423	9-35	.257	26-31	.839	16	45	61	1.7	55-0	114	49	1	51	155	4.3
2022-23	WVU	34-1	739/21.7	96-257	.374	33-101	.327	96-122	.787	22	74	96	2.8	82-2	89	54	1	29	321	9.4
2023-24	TTU	22-22	722/32.8	87-201	.433	23-74	.311	83-97	.856	11	53	64	2.9	52-2	95	48	1	23	280	12.7
TOTAL F	OR TTU	22-22	722/32.8	87-201	.433	23-74	.311	83-97	.856	11	53	64	2.9	52-2	95	48	1	23	280	12.7
тот	AL	154-64	2988/19.4	353-879	.402	79-258	.306	287-360	.797	79	241	320	2.1	300-5	463	258	6	163	1072	7.0

Single Game Highs

Single Game Highs		
Statistic	Value	
Points	22	at Texas Tech 01/25/23
Rebounds	8	vs Cal Poly 11/24/19
Assists	12	at Butler 11/30/23
Steals	6	at Maryland 01/07/21
Blocks	1	6 times
FG Made	7	5 times
FG Attempts	18	at Nebraska 01/07/20
3FG Made	3	vs Penn 11/18/22, at Iowa St. 02/27/23, vs Villanova 11/22/23
3FG Attempts	7	vs Villanova 11/22/23
FT Made	12	at Texas Tech 01/25/23
FT Attempts	14	at Texas Tech 01/25/23

SEASON STATS

	-			Tota	.I	3-Point	orc	Free ti	rowc		Rebo	unde	_							
a	D-4-													DE			D1 1/	CT1	DTC	41/6
Opponent	Date	GS		FG-FGA		3FG-3FGA		FT-FTA	_	OFF			_			-				AVG
Tex. A&M-Commerce	11/08/2023	*	25:13	4-8	.500	0-3	.000	2-2	1.000	1	2	3	3.0	1	1	2	0	0	10	10.0
San Jose St.	11/12/2023	*	34:47	4-11	.364	1-5	.200	1-1	1.000	0	3	3	3.0	1	1	0	0	0	10	10.0
A&M-Corpus Christi	11/16/2023	*	30:17	4-9	.444	1-4	.250	5-7	.714	2	0	2	2.7	0	2	2	0	3	14	11.3
vs Villanova	11/22/2023	*	33:31	5-9	.556	3-7	.429	2-2	1.000	0	3	3	2.8	3	8	3	0	1	15	12.3
vs UNI	11/23/2023	*	34:23	6-13	.462	2-5	.400	7-7	1.000	0	1	1	2.4	3	2	1	0	1	21	14.0
vs Michigan	11/24/2023	*	39:18	4-8	.500	2-4	.500	7-7	1.000	0	4	4	2.7	0	4	1	0	0	17	14.5
at Butler	11/30/2023	*	42:47	7-13	.538	1-5	.200	3-3	1.000	0	1	1	2.4	4	12	2	0	3	18	15.0
Omaha	12/06/2023	*	29:32	6-9	.667	1-3	.333	7-8	.875	0	1	1	2.3	3	4	1	0	1	20	15.6
Oral Roberts	12/12/2023	*	34:22	4-10	.400	1-4	.250	0-0	.000	0	4	4	2.4	1	4	1	0	0	9	14.9
vs Vanderbilt	12/16/2023	*	33:14	3-5	.600	2-2	1.000	4-4	1.000	1	6	7	2.9	2	4	4	0	1	12	14.6
UT Arlington	12/21/2023	*	36:53	6-15	.400	2-6	.333	5-6	.833	1	5	6	3.2	4	2	3	0	1	19	15.0
Sam Houston	12/28/2023	*	32:21	2-6	.333	2-5	.400	7-10	.700	1	4	5	3.3	2	5	4	0	0	13	14.8
North Ala.	01/01/2024	*	29:31	3-9	.333	0-2	.000	2-2	1.000	0	2	2	3.2	2	4	1	0	1	8	14.3
at Texas	01/06/2024	*	34:59	7-13	.538	1-2	.500	0-0	.000	0	5	5	3.4	4	6	3	0	1	15	14.4
Oklahoma St.	01/09/2024	*	29:09	3-9	.333	0-1	.000	7-8	.875	1	1	2	3.3	4	2	0	0	2	13	14.3
Kansas St.	01/13/2024	*	33:26	4-13	.308	1-3	.333	3-3	1.000	0	1	1	3.1	2	2	1	0	1	12	14.1
at Houston	01/17/2024	*	34:27	2-4	.500	1-2	.500	4-7	.571	0	3	3	3.1	1	2	4	0	0	9	13.8
BYU	01/20/2024	*	26:21	1-10	.100	0-2	.000	3-4	.750	1	2	3	3.1	1	5	1	1	1	5	13.3
at Oklahoma	01/27/2024	*	33:42	5-11	.455	1-5	.200	3-4	.750	0	1	1	3.0	1	6	4	0	4	14	13.4
at TCU	01/30/2024	*	32:48	1-3	.333	0-1	.000	4-4	1.000	0	2	2	3.0	3	9	8	0	0	6	13.0
Cincinnati	02/03/2024	*	26:07	1-3	.333	0-0	.000	0-0	.000	1	1	2	2.9	5	4	0	0	2	2	12.5
at Baylor	02/06/2024	*	34:49	5-10	.500	1-3	.333	7-8	.875	2	1	3	2.9	5	6	2	0	0	18	12.7
Totals		22	721:58	87-201	.433	23-74	.311	83-97	.856	11	53	64	2.9	52	95	48	1	23	280	12.7

Games Played	Minutes/ game	Points/ game	FG Pct	3FG Pct	FT Pct	Rebounds/ game	Assists/ game	Turnovers/ game	Assist/Turnover ratio	Steals/ game	Blocks/ game
22	32.8	12.7	43.3	31.1	85.6	2.9	4.3	2.2	2.0	1.0	0.0





CAREER SUPERLATIVES	2023-24	NCAA
Double-Figure Scoring	0	2
Double-Figure Rebounding	0	1
Double-Doubles	0	1
20+ Scoring	0	2
3+ Assists	0	0
2+ Steals	0	2

				Field (Goals	3-Poi	nt	F-Th	rows	l	Rebo	und	s						Sco	ring
SEASON	TEAM	GP-GS	MIN/AVG	FG-FGA	FG%	3FG-3FGA	3FG%	FT-FTA	FT%	OFF	DEF	тот	AVG	PF-FO	Α	то	BLK	STL	PTS	AVG
2022-23	UGa	10-8	202/20.2	26-48	.542	1-2	.500	9-17	.529	22	30	52	5.2	18-1	3	15	3	9	62	6.2
2023-24	TTU	4-0	19/4.7	3-3	1.000	0-0	.000	2-2	1.000	0	1	1	0.3	4-0	0	1	2	0	8	2.0
TOTAL FO	R TTU	4-0	19/4.7	3-3	1.000	0-0	.000	2-2	1.000	0	1	1	0.3	4-0	0	1	2	0	8	2.0
TOTA	AL	14-8	220/15.7	29-51	.569	1-2	.500	11-19	.579	22	31	53	3.8	22-1	3	16	5	9	70	5.0

Single Game Highs

Single Gaine Highs		
Statistic	Value	
Points	14	vs Miami (OH) 11/14/22
Rebounds	10	vs Miami (OH) 11/14/22
Assists	2	vs Bucknell 11/18/22
Steals	2	vs Bucknell 11/18/22, vs ETSU 11/27/22
Blocks	2	vs Western Caro. 11/07/22
FG Made	6	vs Miami (OH) 11/14/22
FG Attempts	8	vs Miami (OH) 11/14/22
3FG Made	1	at Wake Forest 11/11/22
3FG Attempts	1	at Wake Forest 11/11/22, vs UAB 11/22/22
FT Made	2	vs Miami (OH) 11/14/22, vs Hampton 11/30/22, vs Omaha 12/06/23
FT Attempts	4	at Wake Forest 11/11/22

SEASON STATS

				Tot	al	3-Pointe	ers	Free t	nrows	I	Rebo	unds	5						
Opponent	Date	GS	MIN	FG-FGA	PCT	3FG-3FGA	PCT	FT-FTA	PCT	OFF	DEF	тот	AVG	PF A	\ TO	BLK	STL	PTS A	VG
Omaha	12/06/2023		02:56	0-0	.000	0-0	.000	2-2	1.000	0	0	0	0.0	0 (0 (0	0	2 2	2.0
vs Vanderbilt	12/16/2023		01:12	0-0	.000	0-0	.000	0-0	.000	0	0	0	0.0	0 (0 (0	0	0 3	1.0
North Ala.	01/01/2024		02:54	2-2	1.000	0-0	.000	0-0	.000	0	0	0	0.0	0 (0 (1	0	4 2	2.0
at Baylor	02/06/2024		11:38	1-1	1.000	0-0	.000	0-0	.000	0	1	1	0.3	4 () 1	1	0	2 2	2.0
Totals		0	18:40	3-3	1.000	0-0	.000	2-2	1.000	0	1	1	0.3	4 () 1	2	0	8 2	2.0

Games Played	Minutes/ game	Points/ game	FG Pct	3FG Pct	FT Pct	Rebounds/ game	Assists/ game	Turnovers/ game	Assist/Turnover ratio	Steals/ game	Blocks/ game
4	4.7	2.0	100.0	0.0	100.0	0.3	0.0	0.3	0.0	0.0	0.5



SENIOR - FORWARD 7'0" - 230 LBS Escondido, California



CAREER SUPERLATIVES	2023-24	NCAA
Double-Figure Scoring	10	54
Double-Figure Rebounding	4	17
Double-Doubles	1	10
20+ Scoring	0	3
3+ Assists	7	19
2+ Steals	2	6
2+ Blocks	8	35

Highlight: Led team in rebounding (10 times) against: ORU (12); Omaha (12), Commerce (12), UTA (10), BYU (9), at Houston (9), K-State (8), Sam Hosuton (8), Villanova (8), Vanderbilt (7) Led team in scoring for first time with 18 points in win over ORU (also first double-double)... Season-high 19 points against BYU

				Field G	oals	3-Poi	nt	F-Thro	ws		Rebo	unds							Sco	ring
SEASON	TEAM	GP-GS	MIN/AVG	FG-FGA	FG%	3FG-3FGA	3FG%	FT-FTA	FT%	OFF	DEF	TOT	AVG	PF-FO	Α	то	BLK	STL	PTS	AVG
2018-19	OSU	27-0	209/7.8	15-28	.536	0-1	.000	6-12	.500	15	23	38	1.4	54-0	6	7	8	0	36	1.3
2020-21	Nevada	26-26	566/21.8	91-157	.580	0-1	.000	77-118	.653	45	108	153	5.9	78-5	19	38	17	10	259	10.0
2021-22	Nevada	22-20	525/23.9	90-148	.608	0-0	.000	52-71	.732	51	94	145	6.6	57-1	19	29	27	8	232	10.5
2022-23	ASU	34-34	915/26.9	121-215	.563	0-0	.000	72-108	.667	69	164	233	6.9	84-4	53	50	60	17	314	9.2
2023-24	TTU	21-21	590/28.1	91-147	.619	0-0	.000	34-58	.586	49	110	159	7.6	49-0	38	29	34	18	216	10.3
TOTAL F	OR TTU	21-21	590/28.1	91-147	.619	0-0	.000	34-58	.586	49	110	159	7.6	49-0	38	29	34	18	216	10.3
тот	AL	130-101	2805/21.6	408-695	.587	0-2	.000	241-367	.657	229	499	728	5.6	322-10	135	153	146	53	1057	8.1

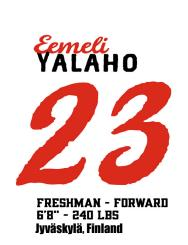
Single Game Highs

Single Game Highs		
Statistic	Value	
Points	21	at Wyoming 01/22/21, vs Southern California 01/21/23
Rebounds	14	at Texas Southern 11/13/22
Assists	5	vs North Ala. 01/01/24, vs Oklahoma St. 01/09/24
Steals	3	at Utah St. 02/26/21
Blocks	5	vs San Diego 12/18/22
FG Made	9	vs San Diego 11/12/21, vs Washington St. 01/05/23
FG Attempts	14	vs San Diego 11/12/21
3FG Attempts	1	vs Southern California 01/10/19, at Grand Canyon 12/11/20
FT Made	9	vs Washington 11/24/21
FT Attempts	11	vs San Diego St. 03/12/21, vs Washington 11/24/21

SEASON STATS

Total 3-Pointers Free throws Rebounds																				
				Tot	al	3-Point	ers	Free tl	hrows		Rebo	unds								
Opponent	Date	GS	MIN	FG-FGA	PCT	3FG-3FGA	PCT	FT-FTA	PCT	OFF	DEF	тот	AVG	PF	Α	то	BLK	STL	PTS	AVG
Tex. A&M-Commerce	11/08/2023	*	24:40	2-5	.400	0-0	.000	4-6	.667	5	7	12	12.0	2	0	2	0	0	8	8.0
San Jose St.	11/12/2023	*	24:30	4-8	.500	0-0	.000	0-3	.000	3	2	5	8.5	3	1	1	1	1	8	8.0
A&M-Corpus Christi	11/16/2023	*	27:23	4-7	.571	0-0	.000	5-7	.714	3	5	8	8.3	3	3	4	1	2	13	9.7
vs Villanova	11/22/2023	*	24:21	2-4	.500	0-0	.000	2-2	1.000	1	7	8	8.3	3	1	3	4	1	6	8.8
vs UNI	11/23/2023	*	20:43	3-6	.500	0-0	.000	1-2	.500	1	5	6	7.8	4	1	2	1	1	7	8.4
vs Michigan	11/24/2023	*	24:43	4-8	.500	0-0	.000	0-0	.000	2	7	9	8.0	4	0	0	1	0	8	8.3
at Butler	11/30/2023	*	27:03	5-6	.833	0-0	.000	0-0	.000	2	4	6	7.7	0	2	0	1	2	10	8.6
Omaha	12/06/2023	*	21:34	2-3	.667	0-0	.000	0-0	.000	3	9	12	8.3	2	0	1	1	0	4	8.0
Oral Roberts	12/12/2023	*	30:15	8-10	.800	0-0	.000	2-4	.500	7	5	12	8.7	1	1	3	1	0	18	9.1
vs Vanderbilt	12/16/2023	*	26:27	4-9	.444	0-0	.000	1-2	.500	3	4	7	8.5	2	3	1	1	1	9	9.1
UT Arlington	12/21/2023	*	32:20	4-7	.571	0-0	.000	0-0	.000	2	8	10	8.6	1	4	1	3	1	8	9.0
Sam Houston	12/28/2023	*	27:12	4-7	.571	0-0	.000	1-3	.333	2	6	8	8.6	2	3	1	3	1	9	9.0
North Ala.	01/01/2024	*	22:32	5-5	1.000	0-0	.000	0-0	.000	3	3	6	8.4	1	5	1	4	0	10	9.1
at Texas	01/06/2024	*	28:26	5-5	1.000	0-0	.000	5-8	.625	0	3	3	8.0	3	0	1	3	1	15	9.5
Oklahoma St.	01/09/2024	*	32:57	7-10	.700	0-0	.000	2-2	1.000	0	3	3	7.7	2	5	1	2	1	16	9.9
Kansas St.	01/13/2024	*	35:13	5-8	.625	0-0	.000	1-4	.250	3	5	8	7.7	2	1	2	0	1	11	10.0
at Houston	01/17/2024	*	33:41	2-5	.400	0-0	.000	2-6	.333	5	4	9	7.8	1	3	1	3	2	6	9.8
BYU	01/20/2024	*	36:41	8-12	.667	0-0	.000	3-3	1.000	1	8	9	7.8	3	1	0	1	1	19	10.3
at Oklahoma	01/27/2024	*	35:02	5-6	.833	0-0	.000	0-0	.000	0	7	7	7.8	3	2	0	3	1	10	10.3
at TCU	01/30/2024	*	31:14	6-7	.857	0-0	.000	2-2	1.000	0	6	6	7.7	4	1	2	0	0	14	10.5
Cincinnati	02/03/2024	*	22:34	2-9	.222	0-0	.000	3-4	.750	3	2	5	7.6	3	1	2	0	1	7	10.3
Totals		21	589:31	91-147	.619	0-0	.000	34-58	.586	49	110	159	7.6	49	38	29	34	18	216	10.3

Games Played	Minutes/ game	Points/ game	FG Pct	3FG Pct	FT Pct	Rebounds/ game	Assists/ game	Turnovers/ game	Assist/Turnover ratio	Steals/ game	Blocks/ game
21	28.1	10.3	61.9	0.0	58.6	7.6	1.8	1.4	1.3	0.9	1.6





2023-24	NCAA
0	0
0	0
0	0
0	0
0	0
0	0
0	0
	2023-24 0 0 0 0 0 0 0

			Field G	ioals	3-Poi	nt	F-Thr	ows	Re	bou	nds						Sco	ring
SEASON TEAM	GP-GS	MIN/AVG	FG-FGA	FG%	3FG-3FGA	3FG%	FT-FTA	FT%	OFF D	EF T	OT AVG	PF-FO	Α	то	BLK	STL	PTS	AVG
2023-24 TTU	9-0	41/4.5	1-6	.167	0-3	.000	1-5	.200	1	1	2 0.2	4-0	1	2	0	1	3	0.3
TOTAL	9-0	41/4.5	1-6	.167	0-3	.000	1-5	.200	1	1	2 0.2	4-0	1	2	0	1	3	0.3

Single Game Highs

Siligle Gaille niglis		
Statistic	Value	
Points	2	vs Tex. A&M-Commerce 11/08/23
Rebounds	2	vs Villanova 11/22/23
Assists	1	vs North Ala. 01/01/24
Steals	1	vs Cincinnati 02/03/24
FG Made	1	vs Tex. A&M-Commerce 11/08/23
FG Attempts	1	6 times
3FG Attempts	1	vs North Ala. 01/01/24, at Baylor 02/06/24, vs UNI 11/23/23
FT Made	1	at Baylor 02/06/24
FT Attempts	3	vs Villanova 11/22/23
		SEASON STATS

				Total		3-Point	ers	Free th	rows	F	Rebou	unds								
Opponent	Date	GS	MIN	FG-FGA	PCT	3FG-3FGA	PCT	FT-FTA	PCT	OFF	DEF 1	TOT A	VG	PF .	Α.	TO E	3LK S	STL	PTS	AVG
Tex. A&M-Commerce	11/08/2023		06:21	1-1	1.000	0-0	.000	0-0	.000	0	0	0 (0.0	0	0	0	0	0	2	2.0
San Jose St.	11/12/2023		04:35	0-1	.000	0-0	.000	0-0	.000	0	0	0 (0.0	0	0	1	0	0	0	1.0
A&M-Corpus Christi	11/16/2023		02:23	0-0	.000	0-0	.000	0-0	.000	0	0	0 (0.0	0	0	1	0	0	0	0.7
vs Villanova	11/22/2023		09:39	0-1	.000	0-0	.000	0-3	.000	1	1	2 ().5	3	0	0	0	0	0	0.5
vs UNI	11/23/2023		03:29	0-1	.000	0-1	.000	0-0	.000	0	0	0 ().4	0	0	0	0	0	0	0.4
Sam Houston	12/28/2023		03:20	0-0	.000	0-0	.000	0-0	.000	0	0	0 0).3	0	0	0	0	0	0	0.3
North Ala.	01/01/2024		03:57	0-1	.000	0-1	.000	0-0	.000	0	0	0 ().3	0	1	0	0	0	0	0.3
Cincinnati	02/03/2024		01:31	0-0	.000	0-0	.000	0-0	.000	0	0	0 ().3	0	0	0	0	1	0	0.3
at Baylor	02/06/2024		05:24	0-1	.000	0-1	.000	1-2	.500	0	0	0 ().2	1	0	0	0	0	1	0.3
Totals		0	40:39	1-6	.167	0-3	.000	1-5	.200	1	1	2 0	.2	4	1	2	0	1	3	0.3

Games Played	Minutes/ game	Points/ game	FG Pct	3FG Pct	FT Pct	Rebounds/ game	Assists/ game	Turnovers/ game	Assist/Turnover ratio	Steals/ game	Blocks/ game
9	4.5	0.3	16.7	0.0	20.0	0.2	0.1	0.2	0.5	0.1	0.0





SUPERLATIVES	2023-24	NCAA
Double-Figure Scoring	7	23
Double-Figure Rebounding	0	0
Double-Doubles	0	0
20+ Scoring	1	1
3+ Assists	0	8
2+ Steals	0	4

Highlight: Led Tech in scoring for the first time with 22 points against Omaha... Led Tech with 18 points at Houston... Previous career-high was 19 as a true freshman at North Carolina

				Field G	oals	3-Poi	nt	F-Thr	ows		Rebo	unds							Sco	ring
SEASON	TEAM	GP-GS	MIN/AVG	FG-FGA	FG%	3FG-3FGA	3FG%	FT-FTA	FT%	OFF	DEF	TOT	AVG	PF-FO	Α	то	BLK	STL	PTS	AVG
2020-21	UNC	29-20	607/20.9	79-178	.444	58-138	.420	21-25	.840	8	42	50	1.7	30-0	53	34	5	15	237	8.2
2021-22	UNC	31-1	414/13.4	38-102	.373	23-65	.354	7-7	1.000	7	31	38	1.2	33-0	13	18	4	7	106	3.4
2022-23	TTU	27-7	346/12.8	34-75	.453	23-56	.411	7-8	.875	6	18	24	0.9	39-1	12	12	5	5	98	3.6
2023-24	TTU	21-14	458/21.8	60-107	.561	37-71	.521	11-14	.786	12	34	46	2.2	29-1	12	5	4	9	168	8.0
TOTAL FO	R TTU	48-21	804/16.8	94-182	.516	60-127	.472	18-22	.818	18	52	70	1.5	68-2	24	17	9	14	266	5.5
TOTA	AL	108-42	1826/16.9	211-462	.457	141-330	.427	46-54	.852	33	125	158	1.5	131-2	90	69	18	36	609	5.6


Single Game Highs

Single Game Highs		
Statistic	Value	
Points	22	vs Omaha 12/06/23
Rebounds	5	4 times
Assists	4	4 times
Steals	2	5 times
Blocks	3	vs Vanderbilt 12/16/23
FG Made	8	vs Omaha 12/06/23
FG Attempts	13	at Florida St. 01/16/21
3FG Made	6	vs Omaha 12/06/23, at Houston 01/17/24
3FG Attempts	10	at Florida St. 01/16/21, vs Florida St. 02/27/21
FT Made	4	vs Kentucky 12/19/20, vs Florida St. 02/27/21
FT Attempts	6	vs Virginia Tech 03/11/21

SEASON STATS

				Tot	al	3-Point	ers	Free th	nrows	R	lebo	unds	5						
Opponent	Date	GS	MIN	FG-FGA	PCT	3FG-3FGA	PCT	FT-FTA	PCT	OFF I	DEF	тот	AVG	PF	Α	TO E	3LK S	L PT	S AVG
Tex. A&M-Commerce	11/08/2023		08:09	1-3	.333	1-1	1.000	0-0	.000	0	1	1	1.0	0	0	0	0	0	3 3.0
A&M-Corpus Christi	11/16/2023		03:27	0-2	.000	0-2	.000	0-0	.000	0	0	0	0.5	0	0	0	0	0	0 1.5
vs Villanova	11/22/2023		01:54	0-0	.000	0-0	.000	0-0	.000	0	1	1	0.7	0	0	0	0	0	0 1.0
vs UNI	11/23/2023		15:27	1-4	.250	1-3	.333	0-0	.000	0	0	0	0.5	0	0	0	0	0	3 1.5
vs Michigan	11/24/2023		15:48	0-1	.000	0-0	.000	2-2	1.000	1	2	3	1.0	1	0	0	0	0	2 1.6
at Butler	11/30/2023		09:10	1-2	.500	1-2	.500	0-0	.000	0	0	0	8.0	1	0	0	1	1	3 1.8
Omaha	12/06/2023		27:43	8-9	.889	6-7	.857	0-0	.000	1	2	3	1.1	1	2	0	0	1 2	2 4.7
Oral Roberts	12/12/2023	*	34:44	5-8	.625	4-7	.571	3-4	.750	1	3	4	1.5	2	3	0	0	0 1	7 6.3
vs Vanderbilt	12/16/2023	*	21:25	4-5	.800	2-2	1.000	2-2	1.000	2	2	4	1.8	3	2	0	3	1 1	2 6.9
UT Arlington	12/21/2023	*	19:57	0-3	.000	0-2	.000	0-0	.000	1	0	1	1.7	2	1	0	0	0	0 6.2
Sam Houston	12/28/2023	*	27:44	7-12	.583	4-8	.500	0-0	.000	1	1	2	1.7	1	1	0	0	1 1	8 7.3
North Ala.	01/01/2024	*	26:06	3-5	.600	1-3	.333	2-3	.667	0	1	1	1.7	1	1	0	0	0	9 7.4
at Texas	01/06/2024	*	28:15	0-2	.000	0-2	.000	0-0	.000	0	2	2	1.7	2	0	1	0	0	0 6.8
Oklahoma St.	01/09/2024	*	32:34	7-8	.875	2-2	1.000	0-1	.000	0	5	5	1.9	1	1	1	0	1 1	6 7.5
Kansas St.	01/13/2024	*	25:26	2-7	.286	1-5	.200	0-0	.000	2	3	5	2.1	0	0	1	0	2	5 7.3
at Houston	01/17/2024	*	32:05	6-11	.545	6-9	.667	0-0	.000	2	1	3	2.2	0	0	1	0	0 1	8.0
BYU	01/20/2024	*	25:06	2-6	.333	2-6	.333	0-0	.000	0	2	2	2.2	1	0	0	0	0	6 7.9
at Oklahoma	01/27/2024	*	18:23	3-3	1.000	1-1	1.000	0-0	.000	0	1	1	2.1	5	0	0	0	1	7 7.8
at TCU	01/30/2024	*	25:03	3-5	.600	2-4	.500	0-0	.000	0	4	4	2.2	4	0	0	0	1	8 7.8
Cincinnati	02/03/2024	*	30:17	4-6	.667	2-3	.667	2-2	1.000	1	2	3	2.3	2	0	0	0	0 1	2 8.1
at Baylor	02/06/2024	*	29:22	3-5	.600	1-2	.500	0-0	.000	0	1	1	2.2	2	1	1	0	0	7 8.0
Totals		14	458:06	60-107	.561	37-71	.521	11-14	.786	12	34	46	2.2	29	12	5	4	9 16	8 8.0

Games Played	Minutes/ game	Points/ game	FG Pct	3FG Pct	FT Pct	Rebounds/ game	Assists/ game	Turnovers/ game	Assist/Turnover ratio	Steals/ game	Blocks/ game
21	21.8	8.0	56.1	52.1	78.6	2.2	0.6	0.2	2.4	0.4	0.2





CAREER SUPERLATIVES	2023-24	NCAA
Double-Figure Scoring	1	1
Double-Figure Rebounding	0	0
Double-Doubles	0	0
20+ Scoring	0	0
3+ Assists	0	0
2+ Steals	0	2
2+ Blocks	0	1

-																				
				Field G	ioals	3-Poir	nt	F-Thr	ows		Rebo	ounds	5						Sco	ring
SEASON	TEAM	GP-GS	MIN/AVG	FG-FGA	FG%	3FG-3FGA	3FG%	FT-FTA	FT%	OFF	DEF	TOT	AVG	PF-FO	Α	то	BLK	STL	PTS	AVG
2022-23	TTU	30-4	262/8.7	26-61	.426	3-9	.333	26-40	.650	30	28	58	1.9	28-0	4	10	6	8	81	2.7
2023-24	TTU	19-1	161/8.5	24-48	.500	0-0	.000	8-12	.667	22	22	44	2.3	23-0	5	12	1	4	56	2.9
тот	AL	49-5	423/8.6	50-109	.459	3-9	.333	34-52	.654	52	50	102	2.1	51-0	9	22	7	12	137	2.8

Single Game Highs

Single Game Hi	gns	
Statistic	Value	
Points	14	vs Cincinnati 02/03/24
Rebounds	8	vs Oral Roberts 12/12/23
Assists	2	vs North Ala. 01/01/24
Steals	2	vs Jackson St. 12/17/22, vs Houston Christian 12/21/22, vs Omaha 12/06/23
Blocks	2	vs Kansas St. 02/11/23
FG Made	7	vs Cincinnati 02/03/24
FG Attempts	10	vs Cincinnati 02/03/24
3FG Made	1	vs Jackson St. 12/17/22, vs Oklahoma 01/07/23, vs Texas 02/13/23
3FG Attempts	2	vs Oklahoma 01/07/23
FT Made	3	vs South Carolina St. 12/27/22, vs Oklahoma 01/07/23, vs West Virginia 01/25/23
FT Attempts	5	vs Louisville 11/22/22

SEASON STATS

				Tot	al	3-Pointe	ers	Free th	irows	F	Rebo	unds								
Opponent	Date	GS	MIN	FG-FGA	PCT	3FG-3FGA	PCT	FT-FTA	PCT	OFF	DEF	TOT /	AVG	PF	A	то	BLK	STL	PTS	AVG
Tex. A&M-Commerce	11/08/2023		08:40	0-1	.000	0-0	.000	2-2	1.000	1	2	3	3.0	1	0	1	0	0	2	2.0
San Jose St.	11/12/2023		01:43	0-1	.000	0-0	.000	0-0	.000	0	0	0	1.5	0	0	1	0	0	0	1.0
A&M-Corpus Christi	11/16/2023		06:14	0-0	.000	0-0	.000	0-0	.000	1	0	1	1.3	2	0	1	0	0	0	0.7
vs Villanova	11/22/2023		02:12	0-0	.000	0-0	.000	0-0	.000	0	0	0	1.0	0	0	0	0	0	0	0.5
Omaha	12/06/2023		08:13	0-1	.000	0-0	.000	0-0	.000	0	1	1	1.0	2	0	1	0	2	0	0.4
Oral Roberts	12/12/2023		09:45	2-9	.222	0-0	.000	2-2	1.000	7	1	8	2.2	0	0	0	0	0	6	1.3
vs Vanderbilt	12/16/2023		13:33	2-2	1.000	0-0	.000	0-0	.000	0	4	4	2.4	2	0	0	0	0	4	1.7
UT Arlington	12/21/2023		07:40	1-1	1.000	0-0	.000	1-1	1.000	1	1	2	2.4	0	0	1	0	1	3	1.9
Sam Houston	12/28/2023		11:51	3-4	.750	0-0	.000	0-0	.000	1	1	2	2.3	4	0	0	0	0	6	2.3
North Ala.	01/01/2024		13:31	3-6	.500	0-0	.000	0-0	.000	2	5	7	2.8	0	2	1	1	0	6	2.7
at Texas	01/06/2024		11:34	2-2	1.000	0-0	.000	1-2	.500	1	0	1	2.6	2	0	0	0	0	5	2.9
Oklahoma St.	01/09/2024		07:03	1-1	1.000	0-0	.000	0-0	.000	0	0	0	2.4	2	1	0	0	0	2	2.8
Kansas St.	01/13/2024		04:47	0-0	.000	0-0	.000	2-2	1.000	0	1	1	2.3	0	0	1	0	0	2	2.8
at Houston	01/17/2024		06:19	1-1	1.000	0-0	.000	0-0	.000	1	2	3	2.4	1	0	0	0	0	2	2.7
BYU	01/20/2024		03:19	0-1	.000	0-0	.000	0-0	.000	0	0	0	2.2	0	0	0	0	0	0	2.5
at Oklahoma	01/27/2024		04:58	1-2	.500	0-0	.000	0-0	.000	0	0	0	2.1	2	0	1	0	0	2	2.5
at TCU	01/30/2024		07:34	0-1	.000	0-0	.000	0-2	.000	1	0	1	2.0	1	1	1	0	0	0	2.4
Cincinnati	02/03/2024		15:55	7-10	.700	0-0	.000	0-1	.000	4	2	6	2.2	0	1	1	0	0	14	3.0
at Baylor	02/06/2024	*	16:15	1-5	.200	0-0	.000	0-0	.000	2	2	4	2.3	4	0	2	0	1	2	2.9
Totals		1	161:07	24-48	.500	0-0	.000	8-12	.667	22	22	44	2.3	23	5	12	1	4	56	2.9

Games Played	Minutes/ game	Points/ game	FG Pct	3FG Pct	FT Pct	Rebounds/ game	Assists/ game	Turnovers/ game	Assist/Turnover ratio	Steals/ game	Blocks/ game
19	8.5	2.9	50.0	0.0	66.7	2.3	0.3	0.6	0.4	0.2	0.1



CAREER SUPERLATIVES	2023-24	NCAA
Double-Figure Scoring	5	45
Double-Figure Rebounding	0	7
Double-Doubles	0	5
20+ Scoring	0	2
3+ Assists	0	4
2+ Steals	1	17
2+ Blocks	0	9

Led team in scoring against: San Jose (15); Michigan (17) **Note:** Suffered season-ending injury in win over Omaha

				Field G	oals	3-Poi	nt	F-Thro	ws		Rebo	unds							Sco	ring
SEASON	TEAM	GP-GS	MIN/AVG	FG-FGA	FG%	3FG-3FGA	3FG%	FT-FTA	FT%	OFF	DEF	TOT	AVG	PF-FO	Α	то	BLK	STL	PTS	AVG
2019-20	AUB	31-0	408/13.2	49-115	.426	27-79	.342	5-18	.278	20	51	71	2.3	34-0	4	22	11	12	130	4.2
2020-21	AUB	27-19	683/25.3	86-229	.376	41-143	.287	28-48	.583	28	69	97	3.6	46-0	20	37	15	24	241	8.9
2021-22	AUB	33-14	646/19.6	66-164	.402	19-86	.221	24-36	.667	56	62	118	3.6	55-0	21	23	10	18	175	5.3
2022-23	ASU	36-35	962/26.7	130-258	.504	28-84	.333	65-100	.650	79	114	193	5.4	97-5	30	50	28	22	353	9.8
2023-24	TTU	8-8	208/26.0	29-55	.527	1-11	.091	25-36	.694	13	23	36	4.5	19-1	9	9	7	5	84	10.5
TOTAL FO	OR TTU	8-8	208/26.0	29-55	.527	1-11	.091	25-36	.694	13	23	36	4.5	19-1	9	9	7	5	84	10.5
тот	ΑL	135-76	2907/21.5	360-821	.438	116-403	.288	147-238	.618	196	319	515	3.8	251-6	84	141	71	81	983	7.3

Single Game Highs

Siligle Gaille Highs		
Statistic	Value	
Points	26	vs South Carolina 01/22/20
Rebounds	11	vs San Diego 12/18/22
Assists	3	4 times
Steals	3	vs Gonzaga 11/27/20, at Georgia 01/13/21, vs Georgia 02/02/21
Blocks	5	at Georgia 01/13/21
FG Made	10	vs South Carolina 01/22/20
FG Attempts	17	vs Tennessee 02/27/21
3FG Made	7	vs LSU 02/08/20
3FG Attempts	11	vs South Alabama 12/04/20
FT Made	5	4 times
FT Attempts	8	vs Saint Joseph's 11/26/20, at Butler 11/30/23

SEASON STATS

				Total		3-Point	ers	Free th	nrows	ı	Rebo	unds	5							
Opponent	Date	GS	MIN	FG-FGA	PCT	3FG-3FGA	PCT	FT-FTA	PCT	OFF	DEF	тот	AVG	PF	АΊ	ГΟ	BLK S	STL	PTS	AVG
Tex. A&M-Commerce	11/08/2023	*	21:11	0-3	.000	0-2	.000	2-2	1.000	2	2	4	4.0	0	2	1	1	1	2	2.0
San Jose St.	11/12/2023	*	28:23	7-12	.583	0-1	.000	1-1	1.000	2	3	5	4.5	4	0	2	1	0	15	8.5
A&M-Corpus Christi	11/16/2023	*	19:56	2-2	1.000	0-0	.000	0-0	.000	0	4	4	4.3	0	1	2	1	0	4	7.0
vs Villanova	11/22/2023	*	25:42	3-5	.600	1-3	.333	4-6	.667	0	2	2	3.8	4	1	0	1	0	11	8.0
vs UNI	11/23/2023	*	28:26	3-7	.429	0-0	.000	4-6	.667	5	3	8	4.6	1	2	1	0	0	10	8.4
vs Michigan	11/24/2023	*	31:54	6-10	.600	0-2	.000	5-7	.714	2	5	7	5.0	3	2	0	1	2	17	9.8
at Butler	11/30/2023	*	33:43	6-11	.545	0-2	.000	4-8	.500	1	1	2	4.6	5	1	2	2	1	16	10.7
Omaha	12/06/2023	*	18:39	2-5	.400	0-1	.000	5-6	.833	1	3	4	4.5	2	0	1	0	1	9	10.5
Totals		8	207:54	29-55	.527	1-11	.091	25-36	.694	13	23	36	4.5	19	9	9	7	5	84	10.5

Games Played	Minutes/ game	Points/ game	FG Pct	3FG Pct	FT Pct	Rebounds/ game	Assists/ game	Turnovers/ game	Assist/Turnover ratio	Steals/ game	Blocks/ game
8	26.0	10.5	52.7	9.1	69.4	4.5	1.1	1.1	1.0	0.6	0.9

TEXAS TECH - GAME STATS

				Total		3-Point	ers	Free thi	ows		Rebo	ounds	i							
Opponent	Date	Score		FG-FGA	PCT	3FG-3FGA	PCT	FT-FTA	PCT	OFF	DEF	TOT	AVG	PF	Α	то	BLK	STL	PTS	AVG
Tex. A&M-Commerce	11/08/2023	73-46	W	22-53	.415	5-23	.217	24-29	.828	11	37	48	48.0	9	11	18	2	5	73	73.0
San Jose St.	11/12/2023	56-42	W	23-59	.390	3-16	.188	7-11	.636	14	26	40	44.0	11	10	11	2	7	56	64.5
A&M-Corpus Christi	11/16/2023	73-64	W	24-54	.444	5-24	.208	20-27	.741	12	28	40	42.7	12	12	17	5	8	73	67.3
vs Villanova	11/22/2023	69-85	L	21-51	.412	14-36	.389	13-22	.591	6	25	31	39.8	19	17	15	6	5	69	67.8
vs UNI	11/23/2023	72-70	W	24-61	.393	8-26	.308	16-19	.842	11	21	32	38.2	17	10	8	5	7	72	68.6
vs Michigan	11/24/2023	73-57	W	25-58	.431	5-21	.238	18-21	.857	13	28	41	38.7	12	11	9	2	3	73	69.3
at Butler	11/30/2023	95-103	Lot	36-68	.529	13-26	.500	10-15	.667	7	17	24	36.6	20	23	7	4	8	95	73.0
Omaha	12/06/2023	87-58	W	29-58	.500	11-28	.393	18-20	.900	11	26	37	36.6	16	16	10	1	8	87	74.8
Oral Roberts	12/12/2023	82-76	W	27-68	.397	10-29	.345	18-24	.750	21	27	48	37.9	6	15	8	2	1	82	75.6
vs Vanderbilt	12/16/2023	76-54	W	26-53	.491	9-16	.563	15-17	.882	11	29	40	38.1	14	22	12	4	8	76	75.6
UT Arlington	12/21/2023	77-66	W	28-62	.452	10-27	.370	11-13	.846	11	26	37	38.0	10	17	17	3	9	77	75.7
Sam Houston	12/28/2023	96-60	W	32-60	.533	15-33	.455	17-24	.708	8	29	37	37.9	17	21	7	4	5	96	77.4
North Ala.	01/01/2024	85-57	W	30-55	.545	8-20	.400	17-19	.895	9	26	35	37.7	13	20	8	6	4	85	78.0
at Texas	01/06/2024	78-67	W	28-53	.528	7-15	.467	15-21	.714	4	23	27	36.9	13	10	9	4	6	78	78.0
Oklahoma St.	01/09/2024	90-73	W	35-59	.593	7-13	.538	13-17	.765	5	25	30	36.5	18	17	4	2	5	90	78.8
Kansas St.	01/13/2024	60-59	W	20-55	.364	5-25	.200	15-18	.833	14	17	31	36.1	10	7	9	1	9	60	77.6
at Houston	01/17/2024	54-77	L	18-49	.367	11-27	.407	7-15	.467	10	18	28	35.6	9	13	14	4	4	54	76.2
BYU	01/20/2024	85-78	W	29-61	.475	10-20	.500	17-18	.944	7	25	32	35.4	9	16	6	2	8	85	76.7
at Oklahoma	01/27/2024	85-84	W	30-57	.526	9-23	.391	16-19	.842	7	25	32	35.3	19	17	10	3	6	85	77.2
at TCU	01/30/2024	78-85	L	27-52	.519	14-28	.500	10-14	.714	4	23	27	34.9	21	23	13	2	3	78	77.2
Cincinnati	02/03/2024	72-75	L	24-59	.407	5-15	.333	19-24	.792	16	19	35	34.9	14	10	11	0	8	72	77.0
at Baylor	02/06/2024	73-79	L	26-53	.491	9-22	.409	12-16	.750	6	18	24	34.4	25	14	14	1	3	73	76.8
Total		1689		584-1258	.464	193-513	.376	328-423	.775	218	538	756	34.4	314	332	237	65	130	1689	76.8
Opponents		1515		556-1298	.428	176-517	.340	227-328	.692	247	490	737	33.5	368	256	266	82	128	1515	68.9

Texas Tech Averages

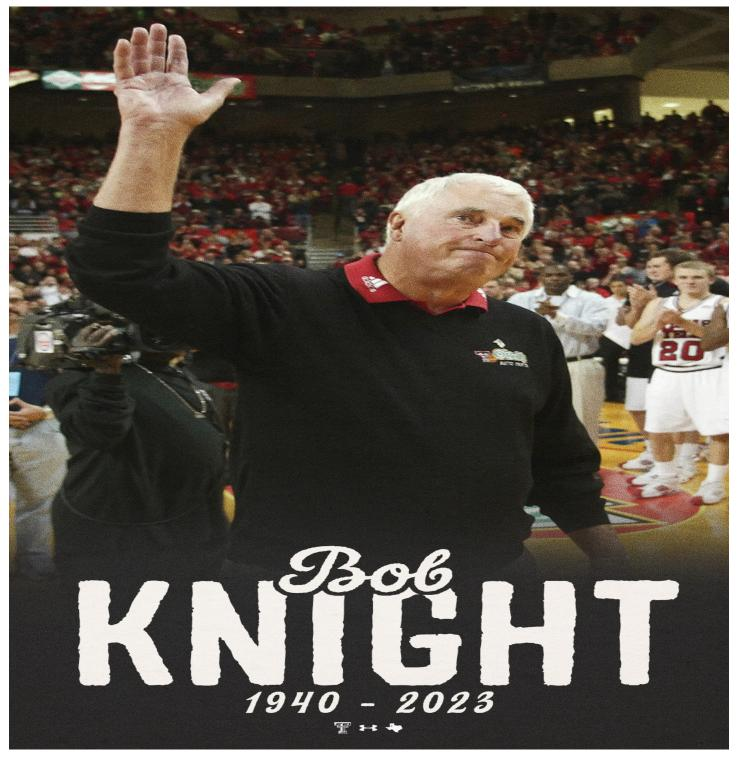
Games Played	Points/ game	FG Pct	3FG Pct	FT Pct	Rebounds/ game	Assists/ game	Turnovers/ game	Assist/Turnover ratio	Steals/ game	Blocks/ game
22	76.8	46.4	37.6	77.5	34.4	15.1	10.8	1.4	5.9	3.0

OPPONENTS - GAME STATS

				Total		3-Pointe	ers	Free th	rows		Rebo	unds								
Opponent	Date	Score		FG-FGA	PCT	3FG-3FGA	PCT	FT-FTA	PCT	OFF	DEF	TOT	AVG	PF	Α	то	BLK	STL	PTS	AVG
Tex. A&M-Commerce	11/08/2023	73-46	W	20-67	.299	5-35	.143	1-1	1.000	9	22	31	31.0	18	9	14	8	12	46	46.0
San Jose St.	11/12/2023	56-42	W	18-53	.340	4-25	.160	2-6	.333	9	19	28	29.5	16	6	16	7	2	42	44.0
A&M-Corpus Christi	11/16/2023	73-64	W	26-64	.406	7-17	.412	5-9	.556	13	20	33	30.7	26	8	17	5	11	64	50.7
vs Villanova	11/22/2023	69-85	L	25-58	.431	9-24	.375	26-32	.813	11	28	39	32.8	19	11	10	1	8	85	59.3
vs UNI	11/23/2023	72-70	W	24-51	.471	9-21	.429	13-19	.684	8	27	35	33.2	19	14	13	2	2	70	61.4
vs Michigan	11/24/2023	73-57	W	22-54	.407	6-20	.300	7-14	.500	9	21	30	32.7	14	8	8	5	4	57	60.7
at Butler	11/30/2023	95-103	Lot	36-66	.545	12-27	.444	19-25	.760	13	27	40	33.7	13	23	12	2	4	103	66.7
Omaha	12/06/2023	87-58	W	22-53	.415	6-22	.273	8-14	.571	9	18	27	32.9	18	9	15	1	4	58	65.6
Oral Roberts	12/12/2023	82-76	W	28-62	.452	16-36	.444	4-4	1.000	7	22	29	32.4	14	15	8	6	5	76	66.8
vs Vanderbilt	12/16/2023	76-54	W	21-59	.356	4-20	.200	8-15	.533	12	17	29	32.1	14	11	9	3	7	54	65.5
UT Arlington	12/21/2023	77-66	W	24-60	.400	8-28	.286	10-13	.769	11	21	32	32.1	13	13	17	6	13	66	65.5
Sam Houston	12/28/2023	96-60	W	22-57	.386	6-17	.353	10-19	.526	12	24	36	32.4	18	7	15	1	2	60	65.1
North Ala.	01/01/2024	85-57	W	22-58	.379	4-19	.211	9-11	.818	11	16	27	32.0	14	6	9	6	5	57	64.5
at Texas	01/06/2024	78-67	W	26-63	.413	6-18	.333	9-14	.643	15	23	38	32.4	18	12	14	4	5	67	64.6
Oklahoma St.	01/09/2024	90-73	W	26-55	.473	9-25	.360	12-19	.632	7	22	29	32.2	17	5	9	1	1	73	65.2
Kansas St.	01/13/2024	60-59	W	22-50	.440	10-23	.435	5-7	.714	11	23	34	32.3	19	10	18	7	3	59	64.8
at Houston	01/17/2024	54-77	L	33-63	.524	8-17	.471	3-3	1.000	12	26	38	32.6	15	14	6	2	9	77	65.5
BYU	01/20/2024	85-78	W	31-70	.443	13-39	.333	3-5	.600	16	26	42	33.2	16	15	12	0	4	78	66.2
at Oklahoma	01/27/2024	85-84	W	29-61	.475	11-26	.423	15-24	.625	12	22	34	33.2	18	17	11	4	6	84	67.2
at TCU	01/30/2024	78-85	L	25-58	.431	11-20	.550	24-32	.750	12	22	34	33.3	16	17	9	1	5	85	68.1
Cincinnati	02/03/2024	72-75	L	29-65	.446	7-20	.350	10-10	1.000	17	22	39	33.5	18	13	13	8	7	75	68.4
at Baylor	02/06/2024	73-79	L	25-51	.490	5-18	.278	24-32	.750	11	22	33	33.5	15	13	11	2	9	79	68.9
Total		1515		556-1298	.428	176-517	.340	227-328	.692	247	490	737	33.5	368	256	266	82	128	1515	68.9
Texas Tech		1689		584-1258	.464	193-513	.376	328-423	.775	218	538	756	34.4	314	332	237	65	130	1689	76.8

Opponents Averages

Games Played	Points/ game	FG Pct	3FG Pct	FT Pct	Rebounds/ game	Assists/ game	Turnovers/ game	Assist/Turnover ratio	Steals/ game	Blocks/ game
22	68.9	42.8	34.0	69.2	33.5	11.6	12.1	1.0	5.8	3.7



Bob Knight led the Red Raiders from 2001-08 where he had an impressive 138-82 record, including five seasons of 20-plus wins. He earned NABC District Coach of the Year during the 2001-02 season after leading Tech to a 23-9 record in his first season in Lubbock and led his 2004-05 to a 22-11 record and the NCAA Sweet 16. The Red Raiders advanced to the NCAA Tournament four times under Knight, reaching the 2005 Sweet 16 after earning wins over UCLA and Gonzaga to open the tournament. Knight passed former North Carolina coach Dean Smith as the then-winningest Division I men's coach Jan. 1, 2007, getting career win No. 880 with a 70-68 Red Raider win over New Mexico and the United Supermarkets Arena.

"Texas Tech joins college basketball fans across the country who mourn the passing of legendary head coach Bob Knight. Coach Knight, from his 902 career wins, three national titles and 24 NCAA Tournament appearances, will forever be remembered as one of the top coaches in not only Texas Tech history but all of college basketball. He truly changed the game with not only his motion offense but his insistence that his teams be defined by their defense. His impact was felt off the court, too, as he was a profound supporter of student-athletes receiving a quality education, which was evident by his teams annually producing a near-perfect graduation rate. Coach Knight's impact on our basketball program will forever be cherished as one of the greatest tenures in our history. Our thoughts and prayers are with the Knight family during this difficult time."

The Red Raiders are wearing a "BK" patch on their jerseys throughout the season to honor Knight.

Knight was among the winningest coaches in the sport, finishing his career with 902 victories in 42 seasons at Army, Indiana, and Tech. He also coached the U.S. Olympic team to a gold medal in 1984.

BOX SCORES

NC44

Official Basketball Box Score - Final
Cincinnati at Texas Tech
02/03/24 United Supermarkets Arena, Lubbock
2023-24 Men's Basketball

NC44

Official Basketball Box Score - Final **Texas Tech at Baylor** 02/06/24 Foster Pavilion, Waco, Texas 2023-24 Men's Basketball

Inci	nnati - 75		Re	cord: 15																	
				FG	3P	FT	Re	bou	nds	Fo	uls	ть	۸6	то	ет	Blo	cks	+/-	Shoot	ing By P	eriod
NO.	Name		Min	M-A	M-A	M-A	OR	DR	TOT	PF	FD	11-	AS	10	31	BS	BA	+/-	1st FG%	15-30	50.0%
30	Viktor Lakhin	F	16:51	1-6	0-1	2-2	3	1	4	0	1	4	1	2	1	1	0	-7	3PT%	4-11	36.4%
41	Simas Lukosius	F	35:21	6-12	4-7	0-0	1	3	4	0	2	16	2	5	2	0	0	8	FT%	2-2	100%
55	Aziz Bandaogo	С	26:53	3-6	0-0	4-4	5	5	10	0	5	10	0	1	0	2	0	1	2 nd FG%	14-35	40.0%
1	Day Day Thomas	G	25:34	3-8	1-3	2-2	0	3	3	2	1	9	4	2	1	2	0	12	3PT%	3-9	33.39
15	John Newman III	G	32:52	5-9	1-4	0-0	2	3	5	4	3	11	2	1	1	0	0	6	FT%	8-8	100%
0	Dan Skillings Jr.		28:45	6-14	0-3	2-2	5	2	7	3	2	14	2	2	1	3	0	7	GM FG%	29-65	44.69
13	Jamille Reynolds		10:24	2-3	0-0	0-0	0	3	3	3	0	4	1	0	0	0	0	4	3PT%	7-20	35.09
2	Jizzle James		14:26	3-7	1-2	0-0	0	1	1	2	0	7	1	0	1	0	0	-9	FT%	10-10	100.09
10	Josh Reed		08:54	0-0	0-0	0-0	0	0	0	4	0	0	0	0	0	0	0	-7	Dead	Ball Reb	ounds: 0,
Tean	n						1	1	2			0		0							
Tota	ls			29-65	7-20	10-10	17	22	39	18	14	75	13	13	7	8	0	3			

	Snooti	ng By P	erioa
1 st	FG%	15-30	50.0%
	зрт%	4-11	36.4%
	FT%	2-2	100%
2 ^{nc}	FG%	14-35	40.0%
	зрт%	3-9	33.3%
	FT%	8-8	100%
GM	FG%	29-65	44.6%
	3PT%	7-20	35.0%
	FT%	10-10	100.0%
	Dead	Ball Reb	ounds: 0, 0

2	•	٠	_	٠
chn	leni	Eoul	e··N/	JNE

				FG	3P	FT	Re	bou	ınds	Fo	uls		AS		~=	Blo	cks		Shooti	ng By Pe	riod
NO.	Name		Min	M-A	M-A	M-A	OR	DR	тот	PF	FD	IP	AS	10	SI	BS	ВА	+/-	1st FG%	13-27	48.1%
5	Darrion Williams	F	37:15	2-5	0-0	3-3	4	3	7	1	2	7	2	3	2	0	0	4	3PT%	4-7	57.1%
22	Warren Washington	F	22:34	2-9	0-0	3-4	3	2	5	3	3	7	1	2	1	0	1	-3	FT%	7-11	63.6%
2	Pop Isaacs	G	35:13	5-19	3-9	9-12	0	1	1	1	8	22	2	5	1	0	2	-5	2 nd FG%	11-32	34.4%
6	Joe Toussaint	G	26:07	1-3	0-0	0-0	1	1	2	5	2	2	4	0	2	0	0	0	3PT%	1-8	12.5%
24	Kerwin Walton	G	30:17	4-6	2-3	2-2	1	2	3	2	1	12	0	0	0	0	0	2	FT%	12-13	92.3%
0	Chance McMillian		28:23	3-7	0-3	2-2	1	2	3	2	1	8	0	0	1	0	3	-6	GM FG%	24-59	40.7%
25	Robert Jennings		15:55	7-10	0-0	0-1	4	2	6	0	1	14	1	1	0	0	2	2	3PT%	5-15	33.3%
3	D'Maurian Williams		02:45	0-0	0-0	0-0	0	1	1	0	0	0	0	0	0	0	0	-7	FT%	19-24	79.2%
23	Eemeli Yalaho		01:31	0-0	0-0	0-0	0	0	0	0	0	0	0	0	1	0	0	-2	Dead	Ball Rebo	unds: 2,
Tear	n						2	5	7			0		0							
Tota	ıls			24-59	5-15	19-24	16	19	35	14	18	72	10	11	8	0	8	-3			

10	11	8	0	8	-3	
Te	chn	ical	Foul	s::N	ONE	

								1	Technic	cal Foul
	CIN	TTU	Points from	CIN	TTU	l Te	Daviad	by D	oriod C	corina
Biggest lead	9 (1 st 13:59)	5 (1 st 5:48)	Turnovers	9	10	ľ	eriou	1st	2nd	TOT
Best Scoring Run	9(1 st 13:59)	9(1 st 5:48)	Paint	28	30	lt				
Lead Changes	1-	4	Second Chance	13	17		CIN	36	39	75
Times Tied	8	1	Fast Breaks	9	3	ır	TTU	37	35	72
Time with Lead	23:35	12:02	Bench	25	22		110	3/	35	12

Texas	Tech - 73		Re	cord: 16	-6 (5-4)																
				FG	3P	FT	Re	bou	nds	Fo	uls	TP	AS	то.	ОТ.	Blo	cks	+/-		Shootir	ng By Pe	riod
NO.	Name		Min	M-A	M-A	M-A	OR	DR	TOT	PF	FD	11-	АЗ	10	31	BS	BA	+/-	1 st	FG%	12-24	50.0%
5	Darrion Williams	F	36:41	6-9	2-3	3-4	0	2	2	4	3	17	2	2	0	0	0	0		3PT%	4-11	36.4%
25	Robert Jennings	F	16:15	1-5	0-0	0-0	2	2	4	4	1	2	0	2	1	0	1	-7		FT%	7-9	77.8%
2	Pop Isaacs	G	33:48	4-12	2-7	1-2	0	3	3	2	2	11	5	4	1	0	1	-10	2 nd	FG%	14-29	48.3%
6	Joe Toussaint	G	34:49	5-10	1-3	7-8	2	1	3	5	6	18	6	2	0	0	0	-1		3PT%	5-11	45.5%
24	Kerwin Walton	G	29:22	3-5	1-2	0-0	0	1	1	2	2	7	1	1	0	0	0	2		FT%	5-7	71.4%
0	Chance McMillian		30:04	6-10	3-6	0-0	0	5	5	2	0	15	0	2	1	0	0	-7	GM	FG%	26-53	49.1%
21	KyeRon Lindsay		11:38	1-1	0-0	0-0	0	1	1	4	0	2	0	1	0	1	0	1		3PT%	9-22	40.9%
1	Lamar Washington		01:11	0-0	0-0	0-0	0	0	0	0	0	0	0	0	0	0	0	-2		FT%	12-16	75.0%
23	Eemeli Yalaho		05:24	0-1	0-1	1-2	0	0	0	1	1	1	0	0	0	0	0	-5		Dead I	Ball Rebo	unds: 3, 1
3	D'Maurian Williams		00:48	0-0	0-0	0-0	0	0	0	1	0	0	0	0	0	0	0	-1				
Tear	n						2	3	5			0		0		•						
Tota	ils			26-53	9-22	12-16	6	18	24	25	15	73	14	14	3	1	2	-6				
													т.	oobn	iool	Eau	lau:NI	ONE				

Baylo	or - 79		Re	cord: 17	7-5 (6-3	3)															
				FG	3P	FT	Re	bou	nds	Fo	uls	ΤP	AS	то.	ОТ.	Blo	cks	+/-	Shoot	ing By P	eriod
NO.	Name		Min	M-A	M-A	M-A	OR	DR	тот	PF	FD	IP	AS	10	51	BS	BA	+/-	1 st FG%	12-31	38.7%
11	Jalen Bridges	F	26:06	3-5	1-2	0-0	2	2	4	0	0	7	2	1	0	0	0	-2	3PT%	3-13	23.1%
21	Yves Missi	F	25:50	5-7	0-0	7-8	2	5	7	3	7	17	1	1	1	1	1	15	FT%	9-12	75%
2	Jayden Nunn	G	31:52	5-10	1-4	3-4	1	4	5	3	4	14	2	2	1	0	0	6	2 nd FG%	13-20	65.0%
4	Ja'Kobe Walter	G	32:29	2-9	1-5	3-4	2	0	2	3	4	8	2	1	2	1	0	7	3PT%	2-5	40.0%
10	RayJ Dennis	G	35:30	5-9	2-5	9-12	0	4	4	3	7	21	5	3	4	0	0	8	FT%	15-20	75%
13	Langston Love		28:35	2-5	0-0	2-4	1	3	4	1	2	6	1	2	1	0	0	7	GM FG%	25-51	49.0%
15	Josh Ojianwuna		12:50	2-2	0-0	0-0	0	2	2	2	0	4	0	1	0	0	0	-11	3PT%	5-18	27.8%
1	Miro Little		02:04	0-1	0-1	0-0	0	2	2	0	1	0	0	0	0	0	0	-2	FT%	24-32	75.0%
33	Caleb Lohner		03:24	1-2	0-1	0-0	2	0	2	0	0	2	0	0	0	0	0	0	Dead	Ball Reb	ounds: 4.
23	Jonathan Tchamwa Tchatchoua		01:20	0-1	0-0	0-0	1	0	1	0	0	0	0	0	0	0	0	2			
Tear	n						0	0	0			0		0							
Tota	ıls			25-51	5-18	24-32	11	22	33	15	25	79	13	11	9	2	1	6			
													Te	echn	ical	Fou	ls::N	ONE			

							Τe	chnic	al Fouls
	TTU	BAY	Points from	TTU	BAY	Dariod	hy D	ariad S	Scoring
Biggest lead	6 (1st 3:28)	15 (2 nd 3:40)	Turnovers	11	16	1 61100	1st	2nd	TOT
Best Scoring Run	7(1st 13:20)	13(2 nd 6:38)	Paint	20	36				
Lead Changes		4	Second Chance	2	6	TTU	35	38	73
Times Tied		9	Fast Breaks	5	8	BAY	36	43	79
Time with Lead	09:32	24:44	Bench	18	12	BAT	36	43	79
Time With Lead	00.0L	24.44	Denon	.0		-	-		ļ

BYU TTU



Official Basketball Box Score - BYU at Texas Tech Supermarkets Arena, Lubbock

Official Basketball Box Score - Firmai Texas Tech at Houston NC44

Texas	Tech - 54	Re	cord: 14	I-3 (3-1)											Omc	ials: N
			FG	3P	FT	Re	bοι	ınds	Fo	uls	TP		то	ОТ.	Blo	cks
NO.	Name	Min	M-A	M-A	M-A	OR	DR	TOT	PF	FD	IP	AS	10	51	BS	BA
5	Darrion Williams F	27:51	2-9	1-4	0-0	0	4	4	4	1	5	2	2	0	1	0
22	Warren Washington	33:41	2-5	0-0	2-6	5	4	9	1	6	6	3	1	2	3	1
2	Pop Isaacs C	32:15	4-15	3-10	1-2	0	2	2	0	1	12	5	4	1	0	0
6	Joe Toussaint C	34:27	2-4	1-2	4-7	0	3	3	1	3	9	2	4	0	0	0
24	Kerwin Walton	32:05	6-11	6-9	0-0	2	1	3	0	0	18	0	1	0	0	1
0	Chance McMillian	23:24	1-4	0-2	0-0	1	1	2	1	3	2	1	0	1	0	0
25	Robert Jennings	06:19	1-1	0-0	0-0	1	2	3	1	1	2	0	0	0	0	0
1	Lamar Washington	09:58	0-0	0-0	0-0	0	0	0	1	0	0	0	0	0	0	0
Tear	n	•	•	•	•	1	1	2			Λ		2		•	

\$\$\text{Shooting By Pe}\$

1st FG% 10-26
3PT% 6-14
FT% 3-7
2nd FG% 8-23
3PT% 5-13
FT% 4-8
GM FG% 18-49
3PT% 11-27
FT% 7-15
Deaf Bill Behov 38.5% 42.9% 42.9% 34.8% 38.5% 50% 36.7% 40.7%

Shooting By Period

nds: 0. 0	Team
105.0,0	Totals

BYU -	- 78		Re	cord: 14	-4 (2-3)																
				FG	3P	FT	Re	bοι	ınds	Fo	uls	TP	AS	то.	ОТ.	Blo	cks	+/-	Shoot	ing By Pe	eriod
NO.	Name		Min	M-A	M-A	M-A	OR	DR	TOT	PF	FD	IP	AS	10	51	BS	BA	+/-	1st FG%	18-33	54.59
50	Aly Khalifa	С	27:42	9-17	2-8	1-2	1	6	7	1	2	21	3	1	0	0	0	6	3PT%	10-20	50.09
2	Jaxson Robinson	G	32:15	3-12	2-10	0-0	1	0	1	3	1	8	4	2	0	0	0	-6	FT%	2-3	66.79
15	Richie Saunders	G	33:20	6-9	2-2	2-3	2	2	4	1	2	16	1	0	1	0	0	-14	2 nd FG%	13-37	35.1%
20	Spencer Johnson	G	35:19	2-9	0-5	0-0	2	4	6	2	1	4	0	2	3	0	2	-7	3PT%	3-19	15.8%
30	Dallin Hall	G	33:41	4-9	4-8	0-0	2	5	7	5	0	12	6	3	0	0	0	0	FT%	1-2	50%
21	Trevin Knell		17:27	2-4	2-4	0-0	0	2	2	3	0	6	0	0	0	0	0	-8	GM FG%	31-70	44.39
45	Fousseyni Traore		12:18	4-8	0-0	0-0	3	5	8	1	2	8	1	4	0	0	0	-13	3PT%	13-39	33.3%
12	Townsend Tripple		07:58	1-2	1-2	0-0	2	0	2	0	1	3	0	0	0	0	0	7	FT%	3-5	60.09
Tear	n		•				3	2	5			0		0					Dead	Ball Rebo	ounds: 0,
Tota	ls			31-70	13-39	3-5	16	26	42	16	9	78	15	12	4	0	2	-7			
													Т	echr	nical	Fou	ls::N	ONE			
exas	Tech - 85		Re	cord: 15	-3 (4-1)																
				FG	3P	FT	F	Reb	ounds	s F	oul	s _,	AS			. Ble	ocks		Shoot	ing By Pe	eriod
NO.	Name		Min	M-A	M-A	M-A	c	R D	R TO	T PI	FE	۱۱۱ د	AS	110	181	BS	ВА	+/-	1st FG%	12-34	35.3%
5	Darrion Williams	F	33:44	2-5	1-1	2-2	: :	2 6	8 6	1	- 1	7	3	1	1	0	0	7	3PT%	4-11	36.49
22	Warren Washington	F	36:41	8-12	0-0	3-3		1 8	3 9	3	2	15	1	0	1	1	0	4	FT%	4-4	1009
		_									-			-			-	-			

			FG	3P	FT	Re	bou	nds	Fo	uls	TP	40	то	ет	Blo	cks	+/-
NO.	Name	Min	M-A	M-A	M-A	OR	DR	TOT	PF	FD	IP	AS	10	51	BS	ВА	+/-
5	Darrion Williams F	33:44	2-5	1-1	2-2	2	6	8	1	1	7	3	1	1	0	0	7
22	Warren Washington F	36:41	8-12	0-0	3-3	1	8	9	3	2	19	1	0	1	1	0	4
2	Pop Isaacs G	36:09	11-19	6-9	4-4	0	5	5	1	3	32	4	3	3	0	0	3
6	Joe Toussaint G	26:21	1-10	0-2	3-4	1	2	3	1	5	5	5	1	1	1	0	7
24	Kerwin Walton G	25:06	2-6	2-6	0-0	0	2	2	1	0	6	0	0	0	0	0	4
0	Chance McMillian	32:24	4-7	1-2	5-5	3	2	5	2	4	14	2	0	1	0	0	7
25	Robert Jennings	03:19	0-1	0-0	0-0	0	0	0	0	0	0	0	0	0	0	0	3
1	Lamar Washington	06:16	1-1	0-0	0-0	0	0	0	0	1	2	1	0	1	0	0	0
Tear	m	•				0	0	0			0		1				
Tota	nis		29-61	10-20	17-18	7	25	32	9	16	85	16	6	8	2	0	7
_						_			_		_	_					

: 15	5-3 (4-1)																	
à	3P	FT	Re	bou	nds	Fo	uls	TD	AS	Τ0		Blo	cks	+/-		Shooti	ng By Pe	riod
A	M-A	M-A	OR	DR	тот	PF	FD	IP	AS	10	51	BS	ВА	+/-	1 st	FG%	12-34	35.3%
5	1-1	2-2	2	6	8	1	1	7	3	1	1	0	0	7		3PT%	4-11	36.4%
2	0-0	3-3	1	8	9	3	2	19	1	0	1	1	0	4		FT%	4-4	100%
19	6-9	4-4	0	5	5	1	3	32	4	3	3	0	0	3	2 ^{nc}	FG%	17-27	63.0%
0	0-2	3-4	1	2	3	1	5	5	5	1	1	1	0	7		3PT%	6-9	66.7%
ŝ	2-6	0-0	0	2	2	1	0	6	0	0	0	0	0	4		FT%	13-14	92.9%
7	1-2	5-5	3	2	5	2	4	14	2	0	1	0	0	7	GM	IFG%	29-61	47.5%
1	0-0	0-0	0	0	0	0	0	0	0	0	0	0	0	3		3PT%	10-20	50.0%
1	0-0	0-0	0	0	0	0	1	2	1	0	1	0	0	0		FT%	17-18	94.4%
			0	0	0			0		1						Dead	Ball Rebo	unds: 0, 0
61	10-20	17-18	7	25	32	9	16	85	16	6	8	2	0	7				
									Te	chni	cal	Foul	s::N	ONE				
1	Points	from	Ti	BYU	TTI	ı	D		D			orin	_					
1 1	Turnov		T	4	22		rei	iou	1st	-		TOT						
	Paint		+	32	32				ısı	2n	a	101	-					
		d Chan	се	18	7	+	В١	ľU	48	30)	78						
11	Fast B	reaks	1	2	12	ı	-		32	50		85	1					
] [Bench			17	16		Т	U	32	50	,	85	_					

rear	n						_ 1	1	2			0		2				
Tota	ls			18-49	11-27	7-1	5 10) 18	3 28	9	15	54	13	14	4	4	2	-23
													Т	echr	ical	Fou	ls::N	ONE
Houst	ton - 77		Red	cord: 15	-2 (2-2)													
				FG	3P	FT	Re	bou	nds	Fo	uls	TP	AS	то	ет	Blo	cks	+/-
NO.	Name		Min	M-A	M-A	M-A		DR	TOT	PF	FD		2	2	5	BS	BA	
5	Ja'Vier Francis	F	24:52	3-7	0-0	0-0	2	4	6	1	0	6	0	0	1	2	1	31
13	J'Wan Roberts	F	29:16	6-9	0-0	0-0	3	4	7	2	2	12	2	1	2	0	0	16
1	Jamal Shead	G	33:38	12-16	2-3	3-3	0	4	4	1	2	29	10	2	2	0	1	30
4	LJ Cryer	G	34:22	3-8	2-4	0-0	0	2	2	2	0	8	2	0	1	0	1	24
21	Emanuel Sharp	G	20:57	3-8	2-5	0-0	0	3	3	3	1	8	0	1	0	0	1	9
11	Damian Dunn		28:06	2-6	1-2	0-0	2	2	4	0	2	5	0	0	2	0	0	16
25	Joseph Tugler		12:40	1-2	0-0	0-0	0	5	5	4	0	2	0	1	1	0	0	-4
3	Ramon Walker Jr.		10:06	1-4	1-3	0-0	3	1	4	0	2	3	0	0	0	0	0	-1
8	Mylik Wilson		02:57	1-2	0-0	0-0	0	0	0	2	0	2	0	1	0	0	0	-4
20	Ryan Elvin		01:50	0-0	0-0	0-0	0	0	0	0	0	0	0	0	0	0	0	-2
2	Cedric Lath		01:16	1-1	0-0	0-0	1	0	1	0	0	2	0	0	0	0	0	0
Tear	n						1	1	2			0		0				
Tota	ls			33-63	8-17	3-3	12	26	38	15	9	77	14	6	9	2	4	23
				•	•								т	oobr	iool	Ear	lau Ni	ONE

	Shooti	ng By P	eriod
1 st	FG%	15-35	42.9%
	3PT%	6-10	60.0%
	FT%	2-2	100%
2 nd	FG%	18-28	64.3%
	3PT%	2-7	28.6%
	FT%	1-1	100%
GM	FG%	33-63	52.4%
	3PT%	8-17	47.1%
1	FT%	3-3	100.0%

chr	ical	Foul	ls::N	ONE	

	TTU	HOU	n		HOU				
Biggest lead	2 (481 44:46)	27 (2 nd 2:58)	Points from	110	HOU	Period	by Pe	eriod S	
			Turnovers	7	17		1st	2nd	TOT
Best Scoring Run	5(1st 6:29)	13(1st 7:24)	Paint	8	40				
Lead Changes		4	Second Chance	7	10	TTU	29	25	54
Times Tied		2	Fast Breaks	2	10	HOU	38	39	77
Time with Lead	05:08	32:17	Bench	4	14	ноо	38	39	//

NC44

Official Basketball Box Score - Final **Texas Tech at Oklahoma** 01/27/24 Lloyd Noble Center, Norman 2023-24 Men's Basketball

12-32 4-13 5-6

18-25 5-10 11-13 30-57 9-23

Shooting By Period

1st FG% 13-30 43.3%
3PT% 5-13 38.5%
FT% 3-6 50%
2nd FG% 16-31 46.2%
FT% 12-18 66.7%
GM FG% 29-61 47.5%
3PT% 11-26 42.3%
FT% 15-24 62.5%
Dead Ball Rebounds: 3,0

37.5% 30.8% 83.3% 72.0% 50.0% 84.6% 52.6% 39.1%

84.2%

NC44

Official Basketball Box Score - Final **Texas Tech at TCU**01/30/24 Ed and Rae Scholmaier Arena, Fort Worth 2023-24 Men's Basketbal

Game Time: 6:00 PM Game Duration: 2:18 Attendance: 6.903

54.2% 50.0% 50% 50.0% 50.0% 100% 51.9% 50.0% 71.4%

Texas	Tech - 85		Re	cord: 16	-3 (5-1)														
				FG	3P	FT	Re	bou	nds	Fo	uls	TP	AS	то	от	Blo	cks	+/-		Shootin
NO.	Name		Min	M-A	M-A	M-A	OR	DR	TOT	PF	FD	11-	АЗ	10	31	BS	BA	+/-	1 st	FG%
5	Darrion Williams	F	34:11	2-10	0-3	3-4	4	7	11	3	4	7	5	1	0	0	0	-6		3PT%
22	Warren Washington	F	35:02	5-6	0-0	0-0	0	7	7	3	3	10	2	0	1	3	1	10		FT%
2	Pop Isaacs	G	36:13	4-11	1-6	9-10	0	3	3	2	6	18	4	2	0	0	1	-7	2 ^{no}	FG%
6	Joe Toussaint	G	33:42	5-11	1-5	3-4	0	1	1	1	4	14	6	4	4	0	2	7		3PT%
24	Kerwin Walton	G	18:23	3-3	1-1	0-0	0	1	1	5	0	7	0	0	1	0	0	-1		FT%
0	Chance McMillian		31:42	10-13	6-8	1-1	3	5	8	2	1	27	0	1	0	0	0	4	GN	IFG%
25	Robert Jennings		04:58	1-2	0-0	0-0	0	0	0	2	0	2	0	1	0	0	0	-9		3PT%
1	Lamar Washington		05:49	0-1	0-0	0-0	0	1	1	1	0	0	0	0	0	0	0	7		FT%
Tear	n						0	0	0			0		1					_	Dead B
Tota	ls			30-57	9-23	16-19	7	25	32	19	18	85	17	10	6	3	4	1		
													Te	chn	ical	Foul	s::N	ONE		

													Te	echn	ical	Fou	ls::N	ONE
Oklah	noma - 84		Re	cord: 1	5-5 (3-4)													
				FG	3P	FT	Re	bou	ınds	Fo	uls	TD	AS	то.	от.	Blo	ocks	
NO.	Name		Min	M-A	M-A	M-A	OR	DR	TOT	PF	FD	IP	AS	10	51	BS	BA	+/-
10	Sam Godwin	Т	24:42	3-3	0-0	7-8	2	6	8	3	5	13	1	1	0	0	0	-2
14	Jalon Moore	F	25:52	3-4	1-1	0-0	0	1	1	2	0	7	0	2	1	1	0	8
2	Javian McCollum	G	24:29	2-11	2-7	1-1	0	1	1	3	1	7	3	0	0	0	0	-5
3	Otega Oweh	G	31:42	6-12	0-2	2-5	3	3	6	2	6	14	2	3	3	2	- 1	7
12	Milos Uzan	G	30:14	5-14	2-5	1-2	1	1	2	4	1	13	5	0	0	0	1	3
0	Le'Tre Darthard		21:16	1-4	1-4	0-0	0	1	1	3	0	3	0	2	1	0	0	-7
5	Rivaldo Soares		26:40	6-10	3-5	4-6	2	8	10	1	4	19	4	0	1	1	1	-10
1	John Hugley IV		15:01	3-3	2-2	0-2	1	0	1	0	2	8	1	2	0	0	0	-2
45	Luke Northweather		00:04	0-0	0-0	0-0	0	0	0	0	0	0	1	0	0	0	0	3
Tear	n						3	1	4			0		1				
Tota	ile			29,61	11-26	15,24	12	22	34	18	19	84	17	11	6	4	3	-1

O)	urnove		_	17	17		rei	iou	15		nd	TO			
_ F	oints f	rom	Т	TU	OKL	Α	Do	riod	hu D	lorio	40	corin			
_									Te	echn	ical	Fou	ls::N	ONE	
29-61	11-26	15-24	12	22	34	18	19	84	17	11	6	4	3	-1	
			3	1	4			0		1					
0-0	0-0	0-0	0	0	0	0	0	0	1	0	0	0	0	3	
3-3	2-2	0-2	1	0	1	0	2	8	1	2	0	0	0	-2	
6-10	3-5	4-6	2	8	10	1	4	19	4	0	1	1	1	-10	
1-4	1-4	0-0	0	1	1	3	0	3	0	2	1	0	0	-7	
5-14	2-5	1-2	1	1	2	4	1	13	5	0	0	0	1	3	
6-12	0-2	2-5	3	3	6	2	6	14	2	3	3	2	1	7	

Texas	Tech - 78	Re	cord: 1	6-4 (5-2)													
			FG	3P	FT	Re	bou	nds	Fo	uls	TP	40	то	от	Blo	cks	+/-
NO.	Name	Min	M-A	M-A	M-A	OR	DR	TOT	PF	FD	11-	AS	10	31	BS	BA	+/-
5	Darrion Williams F	29:22	2-5	2-3	0-0	1	4	5	4	2	6	2	0	0	1	0	2
22	Warren Washington F	31:14	6-7	0-0	2-2	0	6	6	4	1	14	1	2	0	0	0	-1
2	Pop Isaacs G	39:29	8-18	5-11	4-4	1	4	5	2	4	25	9	2	1	0	0	-7
6	Joe Toussaint G	32:48	1-3	0-1	4-4	0	2	2	3	6	6	9	8	0	0	0	4
24	Kerwin Walton G	25:03	3-5	2-4	0-0	0	4	4	4	0	8	0	0	1	0	0	-9
0	Chance McMillian	29:54	7-13	5-9	0-0	1	0	1	1	1	19	1	0	1	0	0	-12
25	Robert Jennings	07:34	0-1	0-0	0-2	1	0	1	1	1	0	1	1	0	0	1	-8
1	Lamar Washington	04:36	0-0	0-0	0-2	0	2	2	2	1	0	0	0	0	1	0	-4
Tear	n					0	1	1			0		0				
Tota	ls		27-52	14-28	10-14	4	23	27	21	16	78	23	13	3	2	1	-7
										т.	ohn	iool	Eaul	مارما	0000	and-	11.00

ais	L, 0L	17 20	10-14	-	20	21	21	10	70	20	2	5	2		-/			
								Te	chni	cal F	oul	s:lsa	acs	2 nd 1	1:26			
- 85 F	ecord: 1	6-5 (5-3)																
	FG	3P	FT	Re	bou	ınds	Fo	uls	TD	AS	то	ет	Blo	cks	+/-	Shooti	ng By Pe	riod
). Name Min	M-A	M-A	M-A	OR	DR	TOT	PF	FD	11-	AS	10	31	BS	BA	+/-	1st FG%	13-31	41.9%
Emanuel Miller F 30:0	2-7	0-2	7-10	3	2	5	3	6	11	3	2	0	0	0	2	3PT%	4-10	40.0%
Ernest Udeh Jr. C 14:3	1-2	0-0	2-2	3	4	7	1	2	4	1	0	0	0	0	12	FT%	10-11	90.9%
Micah Peavy G 32:1	7-14	4-4	0-2	2	3	5	1	2	18	4	2	1	0	0	14	2 nd FG%	12-27	44.4%
Avery Anderson III G 16:3	1-5	1-4	0-0	0	3	3	3	0	3	3	0	0	0	0	0	3PT%	7-10	70.0%
Trevian Tennyson G 34:5	7-13	4-8	5-5	0	3	3	2	2	23	2	2	1	0	0	4	FT%	14-21	66.7%
Jameer Nelson Jr. 25:1	2-9	2-2	4-7	1	3	4	2	6	10	3	0	2	0	2	5	GM FG%	25-58	43.1%
Xavier Cork 16:1	1-1	0-0	0-0	1	0	1	0	0	2	0	2	0	0	0	-9	3PT%	11-20	55.0%
Chuck O'Bannon 13:2	0-2	0-0	2-2	1	2	3	1	1	2	1	0	0	0	0	6	FT%	24-32	75.0%
JaKobe Coles 13:3	4-5	0-0	4-4	0	0	0	3	2	12	0	1	1	1	0	6	Dead	Ball Rebo	unds: 5, 1
Essam Mostafa 03:0	0-0	0-0	0-0	1	0	1	0	0	0	0	0	0	0	0	-5			
am				0	2	2			0		0							
als	25-58	11-20	24-32	12	22	34	16	21	85	17	9	5	1	2	7			
										Te	chni	cal l	Foul	s::N	ONE			

	TTU	TCU	T							
	110	100	Į.	Points from	TTU	TCU	Dovio	d by D	oriod C	corina
Biggest lead	11 (1st 7-26)	12 (2nd 12:12)					Fello			,
	,	, ,	ł	Turnovers	13	13		1st	2nd	TOT
Best Scoring Run	8(1 st 7:26)	11(1 st 4:33)		Paint	24	22				70
Lead Changes		2	Ī	Second Chance	0	14	TTU	36	42	78
Times Tied		6	1	Fast Breaks	13	17	TCU	40	45	85
Time with Lead	11:11	26:00	Ī	Bench	19	26	100	40	45	85

	TTU	OKLA
Biggest lead	8 (1 st 12:53)	9 (1 st 3:23)
Best Scoring Run	8(1 st 12:53)	12(1st 7:26)
Lead Changes	10	3
Times Tied	1	1

	TTU	OKLA
liggest lead	8 (1 st 12:53)	9 (1st 3:23)
est Scoring Run	8(1 st 12:53)	12(1st 7:26)
ead Changes	10	3
imes Tied	1	1
ime with Lead	14:02	20:41

KLA								
1 st 3:23)	Points from	TTU	OKLA	Ī	Period b	y Pei	riod S	coring
/	Turnovers	17	17	П		1st	2nd	TOT
1 st 7:26)		38	34	П	TTU	33	52	85
	Second Chance	9	14	Ш	110	33	32	65
	Fast Breaks	6	6	П	OKLA	34	50	84
20:41	Bench	29	30	Ш	UKLA	54	50	

TTU TEX

26:45 09:50

13 (2nd 0:25) 7 (1st 11:59)

| Best Scoring Run | 10(1st 8:20) | 8(2nd 18:17) | | Lead Changes | 5

Biggest lead

Texas Tech at Texas

NC44 North Ala. - 57

NO. Name
23 Tim Smith, Jr.
34 Dallas Howell
15 Eoin Nelson
5 Jacari Lane
2 Josiah Fulcher
0 Will Soucie
35 Jamal Albritton
12 Detalian Brown
4 Canin Jefferson
Team

Min F 19:57 F 23:04 C 23:48 G 23:20 G 27:52 23:18 19:35 08:13 19:00 11:53 FG M-A 0-3 4-8 2-7 1-9 7-12 2-5 4-5 0-1 1-5 1-3 Official Basketball Box Score - Final North Ala. at Texas Tech

TP AS TO ST

FT M-A 0-0 0-0 2-2 5-7 0-0 0-0 2-2 0-0 0-0

37.0% 28.6% 83.3% 38.7% 16.7% 80% 37.9% 21.1% 81.8%

Shooting By Per Fig. 10-27
3PT% 2-7
5FT% 5-6
10 FG% 12-31
3PT% 2-12
FT% 4-5
M FG% 22-58
3PT% 4-19
FT% 9-11

																Offic	ials: (Serry P	ollaro	i, Marques	Pettigrew,	Amy Bonner
Texas	Tech - 78		Re	cord: 12	-2 (1-0)																
				FG	3P	FT	Re	bou	nds	Fo	uls	TD	•	то	ОТ.	Blo	cks	+/-		Shootii	ng By Pe	riod
NO.	Name		Min	M-A	M-A	M-A	OR	DR	TOT	PF	FD	IP	AS	10	51	BS	ВА	+/-	15	FG%	15-30	50.0%
5	Darrion Williams	F	32:25	3-7	0-1	1-1	0	3	3	0	3	7	2	1	2	1	0	14		3PT%	3-7	42.9%
22	Warren Washington	F	28:26	5-5	0-0	5-8	0	3	3	3	4	15	0	1	1	3	0	-4		FT%	4-6	66.7%
2	Pop Isaacs	G	28:43	7-15	3-5	4-4	0	3	3	0	2	21	1	2	2	0	1	1	2 ⁿ	d FG%	13-23	56.5%
6	Joe Toussaint	G	34:59	7-13	1-2	0-0	0	5	5	4	4	15	5	3	1	0	1	17		3PT%	4-8	50.0%
24	Kerwin Walton	G	28:15	0-2	0-2	0-0	0	2	2	2	0	0	0	1	0	0	0	4		FT%	11-15	73.3%
0	Chance McMillian		28:03	3-6	2-4	3-4	1	4	5	1	2	11	0	1	0	0	1	11	GI	M FG%	28-53	52.8%
25	Robert Jennings		11:34	2-2	0-0	1-2	1	0	1	2	2	5	0	0	0	0	0	15		3PT%	7-15	46.7%
1	Lamar Washington		07:35	1-3	1-1	1-2	0	1	1	1	1	4	0	0	0	0	1	-3		FT%	15-21	71.4%
Tear	n						2	2	4			0		0						Dead	Ball Rebo	unds: 4, 0
Tota	ls			28-53	7-15	15-21	4	23	27	13	18	78	8	9	6	4	4	11				
													Τe	echni	ical	Foul	s::N	ONE				

- 67		Re	cord: 11	-3 (0-1))															
			FG	3P	FT	Re	bou	nds	Fo	uls	TD	40	то	ет	Blo	cks	.,	Shooti	ng By Pe	erio
Name		Min	M-A	M-A	M-A	OR	DR	TOT	PF	FD	11-	AS	10	31	BS	BA	+/-	1 st FG%	12-29	
Kadin Shedrick	F	28:31	1-7	0-1	0-0	2	3	5	2	0	2	0	1	1	2	0	-8	3PT%	3-8	
Dillon Mitchell	F	33:46	7-14	0-0	2-4	4	7	11	2	2	16	4	2	0	0	1	-10	FT%	6-8	
Brock Cunningham	F	31:30	0-2	0-2	0-0	2	3	5	5	0	0	0	1	0	0	0	-11	2 nd FG%	14-34	
Max Abmas	G	36:56	6-12	4-7	2-2	0	4	4	1	3	18	5	4	1	0	0	-10	3PT%	3-10	
Tyrese Hunter	G	34:04	8-16	1-3	3-5	0	2	2	2	4	20	3	3	1	0	3	-13	FT%	3-6	
Dylan Disu		16:59	3-9	1-3	2-3	1	1	2	4	4	9	0	3	2	2	0	-3	GM FG%	26-63	-
Ithiel Horton		09:00	0-1	0-1	0-0	0	0	0	1	0	0	0	0	0	0	0	1	3PT%	6-18	
Chendall Weaver		09:14	1-2	0-1	0-0	1	2	3	1	0	2	0	0	0	0	0	-1	FT%	9-14	
1						5	1	6			0		0					Dead	Ball Rebo	oun
s			26-63	6-18	9-14	15	23	38	18	13	67	12	14	5	4	4	-11			
	Kadin Shedrick Dillon Mitchell Brock Cunningham Max Abmas Tyrese Hunter Dylan Disu Ithiel Horton Chendall Weaver	Kadin Shedrick F Dillon Mitchell F Brock Cunningham F Max Abmas G Tyrese Hunter G Dylan Disu Ithiel Horton Chendall Weaver	Name Min Kadin Shedrick F 28:31 Dillon Mitchell F 33:46 Brock Curningham F 31:20 Max Abmas G 36:56 Tyrese Hunter G 34:04 Dylan Disu 18:59 Intel Horton 09:00 Chendall Weaver 09:14	Name Min M Kadin Shedrick F 28:31 1.7 Blond Mitchell F 33:46 7:14 Brock Cunningham F 31:30 0:2 Max Abmas G 34:56 6:12 Dylan Disu 16:59 8:16 9:16 Dylan Disu 16:59 3:90 0:1 Chendall Weaver 09:14 1:2 1:2	Name Min F6 3P Kadin Shedrick F 28231 1,7 0.1 Dillon Milchell F 33346 7.14 0.0 Brock Cunningham F 313.0 0.2 0.2 0.2 Max Abmas G 3656 6.12 4.7 1.9 Tyrese Hunter G 3404 8.16 1.3 1.3 Dylan Disu 16.59 3.9 1.3 1.3 Intel Horton 0.90.0 0.1 0.1 1.0 Chendall Weaver 0.9:14 1.2 0.1 1.2	Name	Name Min FG 3P FT R Kadin Shedrick F 28:31 1.7 0:1 0.0 2 4 Brock Cunningham F 33:46 7:14 0:0 2.4 4 Brock Cunningham F 31:50 0:2 0:2 0:0 2 Max Abmas G 36:56 6:12 4:7 2:2 0 2 Dylan Disu 16:59 3:9 1:3 3:5 1 Intel Horton 09:00 0:1 0:1 0:0 1 Ohendall Weaver 09:14 1:2 0:1 0:0 1	Name	Name Min FG 3P FT Rebounds Kadin Shedrick F 28:31 1.7 0.1 0.0 2.2 3 5 Ultion Mitchell F 33:46 7.14 0.0 2.4 4 7 1 1 Brock Curningham F 31:30 0.2 0.2 0.0 2 3 5 1 1 1 1 1 1 1 1 1 1 1 1 1 1 1 2 0.0 2 3 5 0 2 2 0 0 2 4 4 7 1 1 1 1 1 1 1 2 1 3 1 2 0 1 3 1 2 1 1 2 3 1 1 2 1 1 1 2 3 1 1 2 1 1 1 2	Name	Name Min FG 3P FT Rebounds Founds Kadin Shedrick F 28231 1.7 0.1 0.0 2.2 3 5 2.0 Birock Cunningham F 33:46 7:14 0.0 2.4 4 7 1.1 2 2 Max Abmas G 36:56 6:12 4.7 2.2 0 4 4 7 1.1 2 2 Max Abmas G 36:56 6:12 4.7 2.2 0 4 4 1 3 5 0 2 3 5 5 0 Max Abmas G 36:56 6:12 4.7 2.2 0 4 4 1 3 3 5 0 2 2 2 4 4 1 3 3 1 1 2 4 4 1 3 3 1 1 2 4 4 1	Name Min R Min MA MA	Name	Name	Name Min FG 3P FT Rebounds Fouls TP AS TO ST	Name Min FG 3P FT Rebounds Foundation Rebounds Foundation Telegram AS To ST Blc Kadin Shedrick F 28:31 1.7 0.1 0.0 2.4 3 5 2 0 2 0 1 1 2 Birock Curningham F 31:30 0.2 0.2 0 2 3 5 5 0 0 0 1 1 2 Max Abmas G 36:56 6:12 4.7 2:2 0 4 4 1 0 0 1 1 0 0 Max Abmas G 36:56 6:12 4.7 2:2 0 4 4 1 0 0 1 0 0 1 0 0 0 1 0 0 0 0 0 0 0 0 0 0 0 0 0 0<	Name Mn FG 3P FT Rebounds Founds To ST Blocks Kadin Shedrick F 28:31 1.7 0.1 0.0 2.3 5 2.0 2 0.1 1 1.2 2.0 1 1 2 0 0 1 1 2 0 0 1 1 2 0 0 1 1 2 0 0 1 1 2 0 0 1 1 2 0 0 1 1 2 0 0 1 1 2 0 0 1 1 2 0 0 1 1 2 0 0 1 1 2 0 0 1 1 0 <td> Name</td> <td> Name</td> <td>Name Min FG branch 3P branch FT branch Rebounds Founds FV branch Shooting By P. Shooting B</td>	Name	Name	Name Min FG branch 3P branch FT branch Rebounds Founds FV branch Shooting By P. Shooting B

| Points from | TTU | TEX | Turnovers | 23 | 12 | Paint | 30 | 32 | Second Chance | 5 | 21 | Fast Breaks | 9 | 13 | Bench | 20 | 11 | TEX | 33 |

Period by Period Scoring

TTU 37 41

1st 2nd TOT

78

Shooti	ng By Pe	riod
1 st FG%	12-29	41.4%
3PT%	3-8	37.5%
FT%	6-8	75%
2 nd FG%	14-34	41.2%
3PT%	3-10	30.0%
FT%	3-6	50%
GM FG%	26-63	41.3%
3PT%	6-18	33.3%
FT%	9-14	64.3%

_														
exas Tech - 85 Record: 11-2 FG 3P FT Rebounds Fouls Blocks														
TP	Т	ъ л	S TO	ет	Blo	ocks	+/-							
	ч.		.5	7	BS	BA	T/-							
7	7	7 4	4 2	2	0	0	17							
10	1	10 5	5 1	0	4	0	24							
21	2	21 1	1 0	1	0	2	24							
8	8	8 4	4 1	1	0	2	19							
9	9	9 1	1 0	0	0	0	24							
16	1	16	1 0	0	0	0	26							
6	6	6 2	2 1	0	1	2	5							
4	4	4 '	1 3	0	0	0	11							
0	0	0 (0 0	0	0	0	-1							
0	0	0 1	1 0	0	0	0	-1							
4	4	4 (0 0	0	1	0	-2							
0	C	0 (0 0	0	0	0	-6							
0	C	0	0											
85	- 8	35 2	20 8	4	6	6	28							
			0	0 0 0 0 0 85 20 8	0 0 0 0 0 0 0 85 20 8 4	0 0 0 0 0 0 0 0 85 20 8 4 6	0 0 0 0 0 0							

+/-	Shootii	ng By Pe	eriod
+/-	1st FG%	17-30	56.7%
17	3PT%	6-11	54.5%
24	FT%	4-5	80%
24	2 nd FG%	13-25	52.0%
19	3PT%	2-9	22.2%
24	FT%	13-14	92.9%
26	GM FG%	30-55	54.5%
5	3PT%	8-20	40.0%
11	FT%	17-19	89.5%
-1	Dead	Ball Rebo	unds: 2, 0

	UNA	TTU	Points from	ныл	TTU				
Biggest lead	0 (1st 20:00)	34 (2 nd 1:37)	Turnovers	6	11	Period	1st	2nd	TOT
Best Scoring Run	6(2 nd 13:30)	9(2 nd 17:15)	Paint	30	34				
Lead Changes		0	Second Chance	9	14	UNA	27	30	57
Times Tied		0	Fast Breaks	6	6	TTU	44	44	85
Time with Lead	00:00	39:39	Bench	19	30	110	44	*1	85

NC44

Official Basketball Box Score - Final Oklahoma St. at Texas Tech 01/09/24 United Supermarkets Arena, Lubbock 2023-24 Men's Basketball

NC44

Official Basketball Box Score - Final Kansas St. at Texas Tech 13/24 United Supermarkets Arena, Lubbo 2023-24 Men's Basketball

Game Time: 3:00 PM Game Duration: 2:05 Attendance: 14 856

Oklahoma St. - 73

FG M-A 3-6 2-3 7-11 2-8 5-13 2-3 1-2 3-8 0-0 1-1 0-0 | Rebounds | Fouls | F TP AS TO ST TO ST BIOCKS
BS BA
0 0 0 0 0 0
1 0 0 0 0
3 0 1 0 1
2 0 0 0 0
0 0 0 0
0 0 0 1
1 0 0 0 0
0 0 0 0
0 0 0 0
0 0 0 0
0 0 0 0 NO. Name
2 Eric Dailey Jr.
23 Brandon Garrison Min F 19:32 C 32:45 G 38:46 G 25:21 G 34:57 16:45 07:15 18:01 02:32 03:10 00:56 **M-A** 0-0 0-0 1-3 0-2 2-7 2-3 0-0 3-6 0-0 1-1 0-0 23 Brandon Garrison
1 Bryce Thompson
2 Quion Williams
12 Javon Small
4 Jarius Hicklen
32 Mike Marsh
51 John-Michael Wright
21 Justin McBride
13 Connor Dow
14 Jamyron Keller
Team 0-1 2-4 1-4 3-3 0-0 1-1 5-6 0-0 0-0 -19 -15 -10 -11 -9 2 -9 -7 3

1 st	FG%	13-30	43.3%
	зрт%	3-12	25.0%
	FT%	2-2	100%
2 nd	FG%	13-25	52.0%
	3PT%	6-13	46.2%
	FT%	10-17	58.8%
GM	FG%	26-55	47.3%
	3PT%	9-25	36.0%
	FT%	12-19	63.2%

Cansa	as St 59		Red	ord: 12	-4 (2-1)													
				FG	3P	FT	Rebounds			Fouls		TP	AS	то	от	Blo	cks	ľ
NO.	Name		Min	M-A	M-A	M-A	OR	DR	TOT	PF	FD	11-	AS	10	31	BS	BA	
1	David N'Guessan	Ŧ	33:29	2-3	1-1	0-0	2	2	4	2	1	5	0	1	0	1	0	
24	Arthur Kaluma	F	36:16	4-10	2-5	0-0	1	5	6	3	0	10	3	3	1	0	0	
13	Will McNair Jr.	C	32:24	3-6	0-0	3-5	2	7	9	3	4	9	0	5	0	5	0	
2	Tylor Perry	G	37:11	5-15	4-11	2-2	1	1	2	3	4	16	4	4	1	0	0	
5	Cam Carter	G	37:34	6-11	3-5	0-0	1	3	4	4	0	15	2	1	1	1	1	
3	Dorian Finister		17:39	2-4	0-1	0-0	0	3	3	3	0	4	0	2	0	0	0	
8	RJ Jones		03:52	0-0	0-0	0-0	0	1	1	0	0	0	0	0	0	0	0	
20	Jerrell Colbert		01:35	0-1	0-0	0-0	2	0	2	1	0	0	1	0	0	0	0	
Tear	n						2	1	3			0		2				
Tota	ls			22-50	10-23	5-7	11	23	34	19	9	59	10	18	3	7	1	ı
											_			-			- 00	١

	- 01										
./-	Sn	Shooting By Period									
T /-	1 st FG	% 12-23	52.2%								
2	3P	T% 8-13	61.5%								
-2	FT	% 1-1	100%								
-1	2 nd FG	% 10-27	37.0%								
-3	3P	T% 2-10	20.0%								
-1	FT	% 4-6	66.7%								
-5	GM FG	% 22-50	44.0%								
2	3P	T% 10-23	43.5%								
3	FT	% 5-7	71.4%								
	D	ead Ball Re	bounds: 2, 0								

	22-50	10-23	5-7	11	23	34	19	9	59	10	18	з	7	1	-1
Technical Fouls: McNair Jr. 2 nd 9:22															

T	Tech - 90		n-	cord: 13															
	Name		Min	FG M-A	3P M-A	FT M-A			inds TOT	Fo PF	uls FD	TP	AS	то	ST	Blo	cks BA	+/-	l
5	Darrion Williams	F	32:51	6-12	0-1	2-3	3	7	10	1	2	14	4	0	0	0	0	16	
22	Warren Washington	F	32:57	7-10	0-0	2-2	0	3	3	2	2	16	5	1	1	2	0	16	ı
2	Pop Isaacs	G	33:35	9-17	4-8	2-3	1	4	5	2	4	24	4	0	0	0	1	14	ı
6	Joe Toussaint	G	29:09	3-9	0-1	7-8	1	1	2	4	7	13	2	0	2	0	0	11	ı
24	Kerwin Walton	G	32:34	7-8	2-2	0-1	0	5	5	1	1	16	1	1	1	0	0	12	ı
0	Chance McMillian		24:42	2-2	1-1	0-0	0	1	1	4	0	5	0	1	1	0	0	14	ı
25	Robert Jennings		07:03	1-1	0-0	0-0	0	0	0	2	0	2	1	0	0	0	0	1	ı
1	Lamar Washington		07:09	0-0	0-0	0-0	0	0	0	2	1	0	0	1	0	0	0	1	ı
Tear	n						0	4	4			0		0					ı
Tota	ls			35-59	7-13	13-17	5	25	30	18	17	90	17	4	5	2	1	17	

Shooti	ng By Pe	riod
1 st FG%	14-25	56.0%
3PT%	3-6	50.0%
FT%	9-11	81.8%
2 nd FG%	21-34	61.8%
3PT%	4-7	57.1%
FT%	4-6	66.7%
GM FG%	35-59	59.3%
3PT%	7-13	53.8%
FT%	13-17	76.5%

Texas	Tech - 60	Re	cord: 14	-2 (3-0)												
			FG	3P	FT	Re	bou	ınds	Fo	uls	TP	AS	то	ет	Blo	cks	+/-
NO.	Name	Min	M-A	M-A	M-A	OR	DR	TOT	PF	FD	11-	AS	10	31	BS	BA	+/-
5	Darrion Williams F	32:46	3-6	1-3	3-3	3	3	6	2	2	10	2	2	1	0	1	5
22	Warren Washington F	35:13	5-8	0-0	1-4	3	5	8	2	2	11	1	2	1	0	2	-2
2	Pop Isaacs G	29:15	2-11	1-7	5-5	1	0	1	2	5	10	1	1	1	1	0	14
6	Joe Toussaint G	33:26	4-13	1-3	3-3	0	1	1	2	6	12	2	1	1	0	2	-2
24	Kerwin Walton G	25:26	2-7	1-5	0-0	2	3	5	0	0	5	0	1	2	0	2	-8
0	Chance McMillian	31:53	3-9	1-7	1-1	1	2	3	2	2	8	1	1	2	0	0	-1
25	Robert Jennings	04:47	0-0	0-0	2-2	0	1	1	0	1	2	0	1	0	0	0	3
1	Lamar Washington	07:14	1-1	0-0	0-0	1	0	1	0	0	2	0	0	1	0	0	-4
Tear	n	•		•		3	2	5			0		0				
Tota	ls		20-55	5-25	15-18	14	17	31	10	18	60	7	9	9	1	7	1

s	. /	Shoot	Shooting By Period								
Α	+/-	1st FG%	7-25	28.0%							
	5	3PT%	3-13	23.1%							
2	-2	FT%	5-7	71.4%							
)	14	2 nd FG%	13-30	43.3%							
2	-2	3PT%	2-12	16.7%							
2	-8	FT%	10-11	90.9%							
)	-1	GM FG%	20-55	36.4%							
)	3	3PT%	5-25	20.0%							
)	-4	FT%	15-18	83.3%							
Ξ		Dead	Ball Rebo	unds: 1, 0							
7	1										

chnical	Fouls:W	/ashi	ngton	2 nd	9:22

			Dead Ball Rebounds: 1, 0		KSU	TTU							
	5 2	1 17	7				Points from	KSU	TTU	Period	by Pe	eriod S	coring
_	-		<u></u>	Biggest lead	12 (2 nd 19:07)	9 (1 st 13:12)	Turnovers	10	12		1st	2nd	TOT
IC	al Fouls	::NON	IE .	Best Scoring Run	20(1st 0:50)	9(1st 15:26)	Paint	18	28	-			
d	Scoring	7		Lead Changes	3		Second Chance	5	14	KSU	33	26	59
nd		4		Times Tied	4		Fast Breaks	5	2	TTU	22	38	60
_		1		Time with Lead	22:57	13:50	Bench	4	12	110	22	38	60
2	73			,									

	00	0	 2	٥	 00	ċ	.,	9	•		,	-
									т,	echn	iool	Eaul
										CIIII	ICai	roui
0011	7771	_										

	OSU	TTU
Biggest lead	9 (1 st 14:51)	21 (2 nd 9:49)
Best Scoring Run	7(1st 17:24)	11(1 st 5:21)
Lead Changes		1
Times Tied		0
Time with Lead	12:53	26:40

osu	TTU		Period	by Pe	eriod S	coring
4	11			1st	2nd	TOT
24	46					73
10	7		OSU	31	42	/3
4	6		****	40		90
26	7		110	40	50	90
	4 24 10 4	10 7 4 6	4 11 24 46 10 7 4 6	4 11 24 46 10 7 4 6	4 11 1st OSU 31 4 6 TIL 40	4 11 24 46 10 7 4 6 TIL 40 50

04:45

31:27

Official Basketball Box Score - Final Oral Roberts at Texas Tech

Biggest lead

NC44

Best Scoring Rur Lead Changes Times Tied Time with Lead

Official Basketball Box Score - Final Vanderbilt at Texas Tech

Oral	Roberts - 76		Re	cord: 4-5	5																	
				FG	3P	FT	Re	bou	ınds	Fo	uls	Τ.	AS	то.	ОТ.	Blo	cks	. ,	Г	Shootii	ng By P	eriod
NO.	Name		Min	M-A	M-A	M-A	OR	DR	TOT	PF	FD	IP	AS	10	51	BS	BA	+/-	15	t FG%	13-30	43.3%
14	DeShang Weaver	F	29:31	3-10	1-8	0-0	0	3	3	4	0	7	0	1	1	2	0	-12		3PT%	8-16	50.0%
22	Josh Jones	С	18:02	1-2	0-0	0-0	2	3	5	3	0	2	2	3	0	1	1	-8		FT%	0-0	0%
2	Kareem Thompson	G	40:00	7-13	5-7	2-2	2	3	5	2	2	21	6	0	1	0	0	-6	2r	d FG%	15-32	46.9%
10	Issac McBride	G	40:00	3-14	3-11	0-0	0	1	1	1	1	9	4	1	1	0	0	-6		3PT%	8-20	40.0%
35	Jailen Bedford	G	35:54	9-16	6-8	2-2	1	5	6	1	1	26	1	1	0	0	0	1		FT%	4-4	100%
23	Sir Issac Herron		21:58	4-5	0-1	0-0	1	4	5	2	1	8	1	1	1	3	0	2	G	M FG%	28-62	45.2%
20	Trey Phipps		14:35	1-2	1-1	0-0	0	1	1	1	1	3	1	0	1	0	1	-1		3PT%	16-36	44.4%
Tear	n					•	1	2	3			0		1						FT%	4-4	100.0%
Tota	ls			28-62	16-36	4-4	7	22	29	14	6	76	15	8	5	6	2	-6		Dead	Ball Reb	ounds: 0, 0
						•							Т	echr	nical	Fou	ls::N	ONE				

exa	s Tech - 82		Re	cord: 7-	2																	
				FG	3P	FT	Re	bou	nds	Fo	uls	TD	AS	то	от	Blo	cks	+/-	Sh	ootir	g By Pe	riod
NO.	. Name		Min	M-A	M-A	M-A	OR	DR	TOT	PF	FD	11-	AS	10	31	BS	BA	+/-	1 st FG	1%	15-38	39.5%
5	Darrion Williams	F	34:42	4-12	2-6	5-6	3	7	10	1	3	15	1	1	0	0	1	3	3P	T%	5-14	35.7%
22	Warren Washington	F	30:15	8-10	0-0	2-4	7	5	12	1	4	18	1	3	0	1	0	15	FT	%	3-4	75%
2	Pop Isaacs	G	30:21	2-12	1-7	4-6	0	3	3	0	2	9	5	2	1	1	1	12	2 nd FG	1%	12-30	40.0%
6	Joe Toussaint	G	34:22	4-10	1-4	0-0	0	4	4	1	1	9	4	1	0	0	1	-9	3P	T%	5-15	33.3%
24	Kerwin Walton	G	34:44	5-8	4-7	3-4	1	3	4	2	2	17	3	0	0	0	0	9	FT	%	15-20	75%
0	Chance McMillian		20:33	1-6	1-4	0-0	2	2	4	1	0	3	0	1	0	0	1	6	GM FG	1%	27-68	39.7%
25	Robert Jennings		09:45	2-9	0-0	2-2	7	1	8	0	1	6	0	0	0	0	2	-9	3P	T%	10-29	34.5%
1	Lamar Washington		05:18	1-1	1-1	2-2	1	1	2	0	1	5	0	0	0	0	0	3	FT	%	18-24	75.0%
Tea	m						0	1	1			0		0					-	ead E	Ball Rebo	unds: 4, I
Tota	als			27-68	10-29	18-24	21	27	48	6	14	82	14	8	1	2	6	6				

0-0 1-1	2-2 2-2 18-24	7 1 0	1	8 2 1	0	1 1	6 5 0	0 0	0 0	0	0	0	-9 3	3PT% FT% Dead	10-29 18-24 Ball Re
1	nts fron		ORU		TTU) (E		Те	chn	riod	oul	s::N			
	novers		8	I	11	lĖ	0.10		st	2nd		OT			
Pair	nt ond Ch	ance	16	+	32 25	łſ	ORL	J	14	42	1	76			
_	t Break	s	5	1	5][TTU	1 3	88	44	8	32			
Ben	ich		11		14	IJL									

√and	erbilt - 54		Re	cord: 4-6	5																
				FG	3P	FT	Re	bou	nds	Fo	uls	TD	AS	то	ет	Blo	cks	+/-	Shooti	ng By Pe	riod
NO.	Name		Min	M-A	M-A	M-A	OR	DR	TOT	PF	FD	11-	AS	10	31	BS	BA	+/-	1st FG%	9-27	33.3%
1	Colin Smith	F	04:08	0-2	0-2	0-0	1	0	1	0	0	0	0	1	0	0	0	-7	3PT%	3-11	27.3%
2	Ven-Allen Lubin	F	31:26	5-8	0-0	5-6	1	3	4	1	4	15	1	1	0	0	2	-22	FT%	4-5	80%
0	Tyrin Lawrence	G	29:28	3-12	1-6	1-3	0	3	3	1	3	8	2	1	4	1	0	-20	2 nd FG%	12-32	37.5%
5	Ezra Manjon	G	30:53	3-7	0-0	0-2	0	2	2	3	3	6	5	2	0	0	0	-17	3PT%	1-9	11.1%
12	Evan Taylor	G	30:41	3-11	1-6	0-0	2	2	4	2	1	7	1	2	0	0	1	-14	FT%	4-10	40%
21	Tasos Kamateros		04:06	0-0	0-0	0-0	1	0	1	1	0	0	0	0	0	0	0	-2	GM FG%	21-59	35.6%
35	Carter Lang		08:34	1-2	0-0	0-0	0	1	1	0	0	2	0	1	0	1	1	0	3PT%	4-20	20.0%
23	Jason Rivera-Torres		11:33	3-6	1-2	0-0	0	1	1	1	0	7	0	0	0	0	0	-14	FT%	8-15	53.3%
3	Paul Lewis		05:57	0-3	0-1	0-0	0	2	2	0	0	0	1	0	0	1	0	-5	Dead	Ball Rebo	unds: 4, 0
24	JaQualon "JQ" Roberts		10:29	0-2	0-1	1-2	1	0	1	1	2	1	1	0	0	0	0	-5			
4	Isaiah West		09:47	2-2	1-1	0-0	0	0	0	3	0	5	0	1	0	0	0	3			
13	Malik Presley		19:31	1-3	0-0	1-2	3	2	5	1	1	3	0	0	3	0	0	-7			
10	Jordan Williams		03:27	0-1	0-1	0-0	0	1	1	0	0	0	0	0	0	0	0	0			
Tear	n						3	0	3			0		0							
Tota	ls			21-59	4-20	8-15	12	17	29	14	14	54	11	9	7	3	4	-22			

TOta	15			21-39	4-20	0-13	12	17	29	14	14	54	11	9	/	٥	4	-22			
													Te	chn	ical	Foul	s::N	ONE			
Texas	Tech - 76		Re	cord: 8-	2																
				FG	3P	FT	Re	bou	nds	Fo	uls	тв	AS	то	ет	Blo	cks	+/-	Shooti	ng By Pe	riod
NO.	Name		Min	M-A	M-A	M-A	OR	DR	TOT	PF	FD		70	١.٠	٥.	BS	BA	T /-	1 st FG%	14-32	43.8%
5	Darrion Williams	F	25:14	2-5	0-1	0-1	0	5	5	1	1	4	1	5	1	0	0	9	3PT%	4-7	57.1%
22	Warren Washington	F	26:27	4-9	0-0	1-2	3	4	7	2	1	9	3	1	1	1	0	19	FT%	1-2	50%
2	Pop Isaacs	G	33:00	6-16	3-7	4-4	0	2	2	1	3	19	7	1	1	0	1	26	2 nd FG%	12-21	57.1%
6	Joe Toussaint	G	33:14	3-5	2-2	4-4	1	6	7	2	4	12	4	4	1	0	1	17	3PT%	5-9	55.6%
24	Kerwin Walton	G	21:25	4-5	2-2	2-2	2	2	4	3	2	12	2	0	1	3	0	11	FT%	14-15	93.3%
25	Robert Jennings		13:33	2-2	0-0	0-0	0	4	4	2	0	4	0	0	0	0	0	3	GM FG%	26-53	49.1%
0	Chance McMillian		31:09	5-9	2-3	2-2	0	3	3	2	1	14	2	0	3	0	1	14	3PT%	9-16	56.3%
1	Lamar Washington		14:46	0-2	0-1	2-2	1	3	4	1	2	2	3	1	0	0	0	13	FT%	15-17	88.2%
21	KyeRon Lindsay		01:12	0-0	0-0	0-0	0	0	0	0	0	0	0	0	0	0	0	-2	Dead	Ball Rebo	unds: 1,
Tear	n				•		4	0	4			0		0							
Tota	ls			26-53	9-16	15-17	11	29	40	14	14	76	22	12	8	4	3	22			
					•								T	chn	leal	Foul	e··N	ONE			

Vandy TTU

0 (1st 20:00) 24 (2nd 5:57) n 5(1st 5:04) 9(1st 17:07)

00:00

M	J_1	Д	

UT Arlington at Texas Tech

Official Basketball Box Score - Final Sam Houston at Texas Tech 12/28/23 United Supermarkets Arena, Lubbock 2023-24 Men's Basketball

FT Rebounds Fouls TP AS TO AS

47.8% 50.0% 37.5% 32.4% 22.2% 63.6% 38.6% 35.3% 52.6%

\$\text{Shooting By Per}\$

\$\frac{1}{2} \text{FG\%} & 11-23 \\
\$\text{3PT\%} & 4-8 \\
\$\text{FT\%} & 3-8 \\
\$\text{3PT\%} & 2-9 \\
\$\text{FT\%} & 7-11 \\
\$\text{GM FG\%} & 22-57 \\
\$\text{3PT\%} & 6-17 \\
\$\text{Dead Ball Rebout}\$

\$\text{Dead Ball Rebout}\$

JT A	lington - 66		Re	cord: 6-	5														_		
				FG	3P	FT	Re	bou	nds	Fo	uls	TD	AS	-	ОТ.	Blo	cks	+/-	Shoo	ting By Pe	eriod
NO.	Name		Min	M-A	M-A	M-A	OR	DR	TOT	PF	FD	IP	AS	10	51	BS	BA	+/-	1st FG%	10-28	35.79
11	Dwayne Koroma	F	18:38	2-2	0-0	0-0	4	0	4	2	1	4	1	1	0	0	0	-7	3PT%	5-17	29.49
22	Shemar Wilson	F	37:28	4-8	0-0	0-1	4	7	11	1	1	8	0	1	3	5	1	-8	FT%	0-0	09
1	Phillip Russell	G	34:37	5-18	0-7	8-10	0	0	0	4	6	18	7	4	3	0	1	-1	2nd FG%	14-32	43.89
2	Makaih Williams	G	16:22	1-5	1-4	0-0	0	0	0	1	1	3	0	1	0	0	0	-20	3PT%	3-11	27.39
3	DaJuan Gordon	G	18:19	3-5	1-3	0-0	1	1	2	2	0	7	1	2	2	0	0	-17	FT%	10-13	76.99
00	Aaron Cash		20:29	1-1	0-0	0-0	1	2	3	2	0	2	0	2	4	0	0	1	GM FG%	24-60	40.09
4	Akili Vining		32:05	5-11	4-6	2-2	0	8	8	0	1	16	3	3	1	1	1	-3	3PT%	8-28	28.69
13	Kade Douglas		20:48	3-9	2-8	0-0	0	2	2	1	0	8	1	1	0	0	0	3	FT%	10-13	76.99
30	Fabio Basili		01:16	0-1	0-0	0-0	0	0	0	0	0	0	0	0	0	0	0	-3	Dea	Ball Rebo	unds: 2
Tear	n						1	1	2			0		2							
Tota	ls			24-60	8-28	10-13	11	21	32	14	10	66	13	17	13	6	3	-11			
								Tec	chnic	al F	oul	s:Co	ach :	2nd9	:53R	usse	ell 2 ⁿ	d9:53			
	Took - 77		n-	cord: 0	•																

				FG	3P	FT	Re	bou	nds	Fo	uls	-				Blo	cks	
NO.	Name		Min	M-A	M-A	M-A	OR	DR	тот	PF	FD	IP	AS	10	SI	BS	ВА	+/-
5	Darrion Williams	F	33:23	4-6	3-3	3-4	2	7	9	1	3	14	6	5	1	0	0	14
22	Warren Washington	F	32:20	4-7	0-0	0-0	2	8	10	1	1	8	4	1	1	3	0	5
2	Pop Isaacs	G	33:40	7-18	2-9	2-2	0	1	1	1	1	18	3	4	2	0	1	2
6	Joe Toussaint	G	36:53	6-15	2-6	5-6	1	5	6	4	5	19	2	3	1	0	4	11
24	Kerwin Walton	G	19:58	0-3	0-2	0-0	1	0	1	2	1	0	1	0	0	0	0	5
0	Chance McMillian		29:30	5-11	3-7	0-0	0	3	3	0	0	13	1	1	1	0	1	15
25	Robert Jennings		07:40	1-1	0-0	1-1	1	1	2	0	1	3	0	1	1	0	0	6
1	Lamar Washington		06:37	1-1	0-0	0-0	1	0	1	1	0	2	0	2	2	0	0	-3
Tear	n						3	1	4			0		0				_
Tota	ls			28-62	10-27	11-13	11	26	37	10	12	77	17	17	9	3	6	11

	3-4	2	7	9	1	3	14	6	5	1	0	0	14	3PT% 5-13
	0-0	2	8	10	1	1	8	4	1	1	3	0	5	FT% 0-0
	2-2	0	1	1	1	1	18	3	4	2	0	1	2	2 nd FG% 11-33
	5-6	1	5	6	4	5	19	2	3	1	0	4	11	3PT% 5-14
	0-0	1	0	1	2	1	0	1	0	0	0	0	5	FT% 11-13
	0-0	0	3	3	0	0	13	1	1	1	0	1	15	GM FG% 28-62
	1-1	1	1	2	0	1	3	0	1	1	0	0	6	3PT% 10-27
	0-0	1	0	1	1	0	2	0	2	2	0	0	-3	FT% 11-13
		3	1	4			0		0					Dead Ball Reboun
,	11-13	11	26	37	10	12	77	17	17	9	3	6	11	
								Te	chni	cal	Foul	s::N	ONE	-

Shooti	ng By Pe	riod
1st FG%	17-29	58.6%
3PT%	5-13	38.5%
FT%	0-0	0%
2 nd FG%	11-33	33.3%
3PT%	5-14	35.7%
FT%	11-13	84.6%
GM FG%	28-62	45.2%
3PT%	10-27	37.0%
FT%	11-13	84.6%

		T		FG	3P	FT			Fouls		TP	AS	то	ST	Blo		+/-	
NO.	Name		Min	M-A	M-A	M-A	OR	DR	TOT	PF	FD	"	мЭ	10	31	BS	BA	
2	Davon Barnes		34:57	6-14	2-7	4-5	1	3	4	1	2	18	0	1	0	0	0	-29
25	Cameron Huefner		07:37	0-1	0-1	0-1	0	1	1	0	2	0	0	0	1	0	0	-8
31	Souleymane Doumbia	С	18:07	0-3	0-0	1-2	2	2	4	2	1	1	0	4	0	0	2	-22
10	Damon Nicholas Jr.	G	27:58	3-7	1-2	0-2	3	2	5	2	3	7	0	2	0	0	1	-26
13	Jaden Ray	G	27:08	3-11	0-0	1-1	2	2	4	2	1	7	5	1	0	0	0	-17
5	Marcus Boykin		21:30	3-5	2-2	2-5	0	3	3	4	4	10	1	2	0	1	0	-27
40	Kian Scroggins		19:44	2-4	0-0	0-1	1	5	6	2	2	4	1	3	0	0	0	-14
4	Anthony Wrzeszcz		27:55	3-9	1-4	2-2	1	2	3	2	1	9	0	1	1	0	1	-24
1	CJ Beaumont		07:13	0-1	0-1	0-0	0	1	1	0	0	0	0	0	0	0	0	-8
0	Owen McGlashan		03:19	0-0	0-0	0-0	0	1	1	2	0	0	0	1	0	0	0	-5
11	Bryce cook		02:23	1-1	0-0	0-0	0	0	0	1	0	2	0	0	0	0	0	0
21	Lewis Rowe		02:09	1-1	0-0	0-0	1	0	1	0	0	2	0	0	0	0	0	0
Tear	n						1	2	3			0		0				
i edi				00 57	6-17	10-19	12	24	36	18	16	60	7	15	2	1	4	-36
Tota	ls			22-57	6-17	10-19	12	24	30		10	00	•		_	Foul	-	ONE
Tota	Is : Tech - 96		Re	cord: 10)-2				-			1	Te	chn	ical		ls::N	ONE
Tota	Tech - 96			cord: 10)-2 3P	FT	R	ebo	unds	Fo	ouls	TP	•	chn	ical		ls::N	
Tota Texas	Tech - 96	F	Min	cord: 10 FG M-A)-2 3P M-A	FT M-A	R	ebo	unds	Fo	ouls	TP	AS	TO	ical	Blo	ls::N	+/-
Texas	Tech - 96 Name Darrion Williams			cord: 10)-2 3P	FT	R	ebo	unds	Fo PF	ouls FD	1	Te	chn	ical	BIG BS	ls::N	ONE
Tota Texas	Name Darrion Williams Warren Washington	F	Min 27:22	FG M-A	3P M-A	FT M-A 2-2	R or	ebo	unds TOT	Fo	ouls	TP	AS 6	TO 0	ST 2	Blo	Is::No	+/- 32
Tota Texas NO. 5 22 2	Name Darrion Williams Warren Washington Pop Isaacs	F :	Min 27:22 27:12 29:29	FG M-A 3-6 4-7 10-19	3P M-A 1-3 0-0	FT M-A 2-2 1-3	Ri OF	ebo B DR 3	unds TOT 4 8 3	FC PF	FD 2	TP 9 9	AS 6 3	TO 0 1	ST 2 1	Blo BS 1 3 0	Is::No	+/- 32 21 34
Tota Texas NO. 5 22	Name Darrion Williams Warren Washington Pop Isaacs Joe Toussaint	F :	Min 27:22 27:12	FG M-A 3-6 4-7	3P M-A 1-3 0-0 5-11	FT M-A 2-2 1-3 3-5	1 2 0	ebo 3 6 3	unds TOT 4	FC PF 3 2 2	FD 2 3 5	TP 9 9 28	AS 6 3 4	TO 0 1 2	ST 2	BIG BS 1	DCKS BA 0 0	+/- 32 21
Tota Texas NO. 5 22 2 6	Name Darrion Williams Warren Washington Pop Isaacs Joe Toussaint	F G G	Min 27:22 27:12 29:29 32:21	GORD 10 FG M-A 3-6 4-7 10-19 2-6	3P M-A 1-3 0-0 5-11 2-5	FT M-A 2-2 1-3 3-5 7-10	R OF 1 2 0 1	ebo 3 6 3 4	unds 1 TOT 4 8 3	FC PF 3 2 2 2	puls FD 2 3 5	TP 9 9 28 13	AS 6 3 4 5	TO 0 1 2 4	ST 2 1 1 0	BIC BS 1 3 0	DCKS BA 0 0 0	+/- 32 21 34 42
Texas NO. 5 22 2 6 24	Name Darrion Williams Warren Washington Pop Isaacs Joe Toussaint Kerwin Walton	G G	Min 27:22 27:12 29:29 32:21 27:44	GORD 10 FG M-A 3-6 4-7 10-19 2-6 7-12	3P M-A 1-3 0-0 5-11 2-5 4-8	FT M-A 2-2 1-3 3-5 7-10 0-0	R OF 1 2 0 1 1 1	8 DR 3 6 3 4	unds 1 TOT 4 8 3 5	3 2 2 2	5 5 0	TP 9 9 28 13 18	AS 6 3 4 5	TO 0 1 2 4 0	ST 2 1 1 0 1	BIC BS 1 3 0 0	DCKS BA 0 0 0 1	+/- 32 21 34 42 1
Texas NO. 5 22 2 6 24 0	Name Darrion Williams Warren Washington Pop Isaacs Joe Toussaint Kerwin Walton Chance McMillian Robert Jennings	G G	Min 27:22 27:12 29:29 32:21 27:44 24:55	Geord: 10 FG M-A 3-6 4-7 10-19 2-6 7-12 3-5	3P M-A 1-3 0-0 5-11 2-5 4-8 3-5	FT M-A 2-2 1-3 3-5 7-10 0-0 2-2	1 2 0 1 1 0	ebo 3 6 3 4 1	unds 101 4 8 3 5 2	FC PF 3 2 2 2 1 1	5 5 0 1	TP 9 9 28 13 18 11	AS 6 3 4 5 1	TO 0 1 2 4 0 0	ST 2 1 1 0 1 0	BIC BS 1 3 0 0 0	0 0 0 1 0	+/- 32 21 34 42 1 38
Texas NO. 5 22 2 6 24 0 25	Tech - 96 Name Darrion Williams Warren Washington Pop Isaacs Joe Toussaint Kerwin Walton Chance McMillian	F G G G	Min 27:22 27:12 29:29 32:21 27:44 24:55 11:51	GOODS: 10 FG M-A 3-6 4-7 10-19 2-6 7-12 3-5 3-4	3P M-A 1-3 0-0 5-11 2-5 4-8 3-5 0-0	FT M-A 2-2 1-3 3-5 7-10 0-0 2-2 0-0	1 2 0 1 1 0 1	3 6 3 4 1 2	unds TOT 4 8 3 5 2 2	FC PF 3 2 2 2 1 1 4	5 5 0 1	TP 9 9 28 13 18 11 6	AS 6 3 4 5 1 1	TO 0 1 2 4 0 0	ST 2 1 1 0 1 0 0	BIC BS 1 3 0 0 0 0	0 0 0 0 0 0 0 0	+/- 32 21 34 42 1 38 10
Tota NO. 5 22 2 6 24 0 25 1	Name Darrion Williams Warren Washington Pop Isaacs Joe Toussaint Kerwin Walton Chance McMillian Robert Jennings Lamar Washington	G G	Min 27:22 27:12 29:29 32:21 27:44 24:55 11:51 11:47	GOORD 10 FG M-A 3-6 4-7 10-19 2-6 7-12 3-5 3-4 0-1	0-2 3P M-A 1-3 0-0 5-11 2-5 4-8 3-5 0-0 0-1	FT M-A 2-2 1-3 3-5 7-10 0-0 2-2 0-0 0-0	R 0F 1 2 0 1 1 1 0 1 2	3 6 3 4 1 2	unds 1 TOT 4 8 3 5 2 2 2 3	3 2 2 2 1 1 4 2	2 3 5 5 0 1 0	TP 9 9 28 13 18 11 6 0	AS 6 3 4 5 1 1 0	TO 0 1 2 4 0 0 0	ST 2 1 1 0 0 0 0 0	BIC BS 1 3 0 0 0 0 0	0 0 0 1 0 0 0 0	+/- 32 21 34 42 1 38 10 -1
Tota NO. 5 22 2 6 24 0 25 1 23	Tech - 96 Name Darrion Williams Warren Washington Pop Isaacs Joe Toussaint Kerwin Walton Chance McMillian Robert Jennings Lamar Washington Eemeli Yalaho	F G G	Min 27:22 27:12 29:29 32:21 27:44 24:55 11:51 11:47 03:20	3-6 4-7 10-19 2-6 7-12 3-5 3-4 0-1 0-0	0-2 3P M-A 1-3 0-0 5-11 2-5 4-8 3-5 0-0 0-1 0-0	FT M-A 2-2 1-3 3-5 7-10 0-0 2-2 0-0 0-0 0-0	R OFF 1 2 0 1 1 1 0 1 1 2 0 0	3 6 3 4 1 2 1 1 0	4 8 3 5 2 2 2 2	FC PF 3 2 2 2 1 1 4 2 0	5 5 0 1 0 1 0 0	TP 9 9 28 13 18 11 6 0 0	AS 6 3 4 5 1 1 0 0 0 0	TO 0 1 2 4 0 0 0 0 0 0 0	ST 2 1 1 0 1 0 0 0 0 0 0	BIC BS 1 3 0 0 0 0 0 0	0 0 0 0 1 0 0 0 0	+/- 32 21 34 42 1 38 10 -1 5
Tota NO. 5 22 2 6 24 0 25 1 23 3	Tech - 96 Name Darrion Williams Waren Washington Pop Isaacs Joe Tousaint Kerwin Walton Chance McMillian Robert Jennings Lamar Washington Eemell Yalaho D'Maurian Williams Jack Francis	F G G	Min 27:22 27:12 29:29 32:21 27:44 24:55 11:51 11:47 03:20 02:23	GOORD : 10 FG M-A 3-6 4-7 10-19 2-6 7-12 3-5 3-4 0-1 0-0 0-0	3P M-A 1-3 0-0 5-11 2-5 4-8 3-5 0-0 0-1 0-0	FT M-A 2-2 1-3 3-5 7-10 0-0 2-2 0-0 0-0 0-0	R OFF 1 2 0 1 1 1 0 1 2 0 0 0	3 6 3 4 1 2 1 1 0 0	unds 1 TOT 4 8 3 5 2 2 2 2 3 0	FC PF 3 2 2 2 1 1 4 2 0 0	5 5 0 1 0 0	TP 9 9 28 13 18 11 6 0 0 0	AS 6 3 4 5 1 1 0 0 0 1 1	TO 0 1 2 4 0 0 0 0 0 0 0 0 0	ST 2 1 1 0 0 0 0 0 0 0 0	BIC BS 1 3 0 0 0 0 0 0 0	0 0 0 0 1 0 0 0 0 0	+/- 32 21 34 42 1 38 10 -1 5

-			
-/-	Shoo	ting By Po	eriod
	1st FG%	15-29	51.7%
32	3PT%	6-16	37.5%
21	FT%	12-19	63.2%
34	2 nd FG%	17-31	54.8%
12	3PT%	9-17	52.9%
1	FT%	5-5	100%
38	GM FG%	32-60	53.3%
10	3PT%	15-33	45.5%
-1	FT%	17-24	70.8%
5	Dear	d Ball Rebo	ounds: 3, 0
0			

Ï	UTA	TTU
Biggest lead	1 (1st 19:09)	20 (2 nd 15:27)
Best Scoring Run	13(2 nd 12:17)	8(1 st 1:27)
Lead Changes		4
Times Tied		0
Time with Lead	00:43	38:44

				recni	nicai F	ouis::N
oints from	UTA	TTU	Period	by Pe	eriod S	coring
urnovers	20	18		1st	2nd	TOT
aint	24	30	UTA	25	41	00
econd Chance	16	8	UIA	25	41	66
ast Breaks	4	13	TTU	39	38	77
ench	26	18	110	39	38	//

18	96	21	/	ი	4	- 1	36
chr	nical	Eou	ıle •\/	lach	inata	n 1 ^{Sl}	1.16

	SAM	TTU	Points from	CAM	TTU	-			
Biggest lead	0 (1st 20:00) 38 (2nd 1:47)			SAIN	_	Period	by Pe	riod S	coring
	, ,		Turriovers	3	15		1st	2nd	TOT
Best Scoring Run	6(2 nd 10:26)	14(2 nd 4:47)	Paint	18	26				
ead Changes		0	Second Chance	8	13	SAM	29	31	60
Times Tied	0		Fast Breaks	0	16	TTU	48	48	96
Time with Lead	00:00	39:43	Bench	27	19	110	40	40	90

32:34

Time with Lead 04:04

NC44

Michigan - 57

Official Basketball Box Score - Final Michigan at Texas Tech

34.8% 22.2% 37.5% 45.2% 36.4% 66.7% 40.7% 30.0% 50.0%

	Officials: Paul Szelc, Jeb Hartness, Owen Shortt																				
Texas	Tech - 72		Re	cord: 4-	1																
				FG	3P	FT Rebounds		Fo	uls	TD	40	то	от	Blo	cks	+/-	Shooti	ng By Pe	eriod		
NO.	Name		Min	M-A	M-A	M-A	OR	DR	TOT	PF	FD	11-	AS	10	31	BS	BA	+/-	1st FG%	9-28	32.1%
5	Darrion Williams	F	32:20	3-9	0-3	4-4	2	7	9	5	4	10	1	1	2	3	1	10	3PT%	5-14	35.7%
22	Warren Washington	F	20:43	3-6	0-0	1-2	1	5	6	4	3	7	1	2	1	1	0	-7	FT%	8-9	88.9%
2	Pop Isaacs	38:15	7-17	4-11	0-0	1	3	4	1	0	18	2	2	1	1	0	2	2 nd FG%	15-33	45.5%	
6	Joe Toussaint	G	34:23	6-13	2-5	7-7	0	1	1	3	4	21	2	1	1	0	0	8	3PT%	3-12	25.0%
35	Devan Cambridge	G	28:26	3-7	0-0	4-6	5	3	8	1	6	10	2	1	0	0	1	4	FT%	8-10	80%
0	Chance McMillian		21:30	1-4	1-3	0-0	1	1	2	1	0	3	2	0	1	0	0	-11	GM FG%	24-61	39.3%
1	Lamar Washington		05:27	0-0	0-0	0-0	0	0	0	2	2	0	0	0	1	0	0	-6	3PT%	8-26	30.8%
23	Eemeli Yalaho		03:29	0-1	0-1	0-0	0	0	0	0	0	0	0	0	0	0	0	-3	FT%	16-19	84.2%
24	24 Kerwin Walton 15:27 1-4 1-3							0	0	0	0	3	0	0	0	0	0	13	Dead	Ball Rebo	unds: 2, 1
Tear	eam								2			0		1							
Tota	ls		24-61	8-26	16-19	11	21	32	17	19	72	10	8	7	5	2	2				

Technical Fouls::NONE																					
II -	70	Re	cord: 1-	4																	
			FG	3P	FT	Re	bou	nds	Fo	uls	TD	40	то	от	Blo	cks	+/-		Shootin	ng By Pe	riod
Ю.	Name	Min	M-A	M-A	M-A	OR	DR	TOT	PF	FD	11-	AS	10	31	BS	ВА	+/-	1 st	FG%	14-29	48.3%
11	Jacob Hutson C	23:25	3-5	0-0	1-4	1	3	4	5	7	7	3	3	0	0	0	-11		3PT%	5-12	41.7%
0	Nate Heise G	36:59	5-10	3-5	5-6	0	8	8	1	3	18	3	2	0	2	0	-2		FT%	7-9	77.8%
4	Trey Campbell G	29:46	4-10	1-4	0-0	0	4	4	1	0	9	0	0	1	0	2	-12	2 ^{no}	FG%	10-22	45.5%
13	Bowen Born G	29:29	4-8	2-6	1-1	0	4	4	2	1	11	2	0	0	0	0	-13		3PT%	4-9	44.4%
32	Tytan Anderson G	26:10	4-8	1-2	5-6	1	3	4	4	4	14	2	3	0	0	1	0		FT%	6-10	60%
1	Cole Henry	12:06	1-1	0-0	0-0	0	1	1	0	0	2	1	2	1	0	0	11	GN	IFG%	24-51	47.1%
3	Landon Wolf	06:02	0-2	0-0	0-0	2	0	2	1	0	0	0	2	0	0	1	-1		3PT%	9-21	42.9%
15	Michael Duax	18:33	1-2	1-1	1-2	2	1	3	3	2	4	0	1	0	0	1	2		FT%	13-19	68.4%
10	RJ Taylor	10:31	1-2	1-1	0-0	0	0	0	2	0	3	3	0	0	0	0	11		Dead I	Ball Rebo	unds: 3, 0
22	Kyle Pock	06:59	1-3	0-2	0-0	1	1	2	0	0	2	0	0	0	0	0	5				

Period by Period Scoring
1st 2nd TOT

72

TTU 31 41

UNI 40 30 70

1 2 3 0 24-51 9-21 13-19 8 27 35 19 17 70

s from TTU UNI overs 18 6 26 26 nd Chance 7 7 Breaks 2 2 h 6 11

Points from Turnovers Paint Second Chan Fast Breaks Bench

hn	ical	Eau	lau:N	ONE		
3	2	2	5	-2		
0						
0	0	0	0	5		
0	0	0	0	11	Dead Ball Rebound	ds: 3, 0
1	0	0	1	2	FT% 13-19 6	8.4%
2	0	0	1	-1	3PT% 9-21 4	12.9%
2	1	0	0	11	GM FG% 24-51 4	17.1%
3	0	0	1	0	FT% 6-10	60%
0	0	0	0	-13	3PT% 4-9 4	14.4%
0	1	0	2	-12	2 nd FG% 10-22	15.5%
2	0	2	0	-2	FT% 7-9 7	77.8%
3	0	0	0	-11	3PT% 5-12 4	11.7%

Michi	gan - 57	R	ecord: 4-	3																	
			FG	3P	FT	Re	bοι	ınds	Fo	uls	TD	AS	то.	ОТ	Blo	cks	+/-		Shooti	ng By Pe	eriod
NO.	Name	Min	M-A	M-A	M-A	OR	DR	TOT	PF	FD	IP	AS	10	51	BS	BA	+/-	15	# FG%	8-23	34.89
5	Terrance Williams II	33:49	4-8	1-5	1-2	3	2	5	2	1	10	0	1	1	0	0	-11		3PT%	2-9	22.29
13	Olivier Nkamhoua	35:0	7-10	2-2	0-0	1	4	5	1	0	16	2	4	0	0	0	-16		FT%	3-8	37.59
32	Tarris Reed Jr.	17:19	0-2	0-0	4-6	2	4	6	4	4	4	1	0	0	2	0	-5	2 ^r	nd FG%	14-31	45.29
0	Dug McDaniel G	38:36	5-12	2-5	0-0	0	3	3	0	0	12	3	2	3	0	1	-16		3PT%	4-11	36.49
4	Nimari Burnett G	26:3	1-10	0-4	0-1	1	4	5	3	1	2	1	0	0	2	1	-5		FT%	4-6	66.79
2	Tray Jackson	22:54	2-6	0-2	1-1	0	3	3	1	2	5	0	1	0	1	0	-9	G	M FG%	22-54	40.79
42	Will Tschetter	14:19	2-3	0-0	1-4	0	0	0	2	4	5	1	0	0	0	0	-9		3PT%	6-20	30.09
40	George Washington III	04:4	0-1	0-0	0-0	0	0	0	0	0	0	0	0	0	0	0	-7		FT%	7-14	50.09
24	Youssef Khayat	06:44	1-2	1-2	0-0	0	0	0	1	0	3	0	0	0	0	0	-2	_	Dead	Ball Rebo	ounds: 2.
Tear	n					2	1	3			0		0								
Tota	ls		22-54	6-20	7-14	9	21	30	16	12	57	8	8	4	5	2	-16				
			Tec	chnica	l Foul	s:C	oacl	n 2 nd 2	20:0	0Co	ach :	2 nd 2(/00:C	Villia	ms I	I 2 nd 1	10:01				
Texas	Tech - 73	В	ecord: 5-	1														_			
			FG	3P	FT	R	ebo	unds	F	ouls	тп	AS	то	ет	Ble	ocks	+/-		Shooti	ng By Pe	eriod
NO.	Name	Min	M-A	M-A	M-A	OF	R DF	R TOT	PF	FD	1	AS	110	131	BS	BA	+/-	15	# FG%	14-35	40.09
5	Darrion Williams	37:55	5-9	3-5	0-0	5	- 5	10	2	1	13	1	0	0	0	0	11		3PT%	2-11	18.29
00	Manage Management C	04.40	4.0	0.0	0.0	0	- 7			^		^	0	0	4	0	0	111	ETO/		1000

NO.	Name		ı	Min	M-A	M-A	M-A	OR	DR	TOT	PF	FD	IP	AS	10	SI	BS	BA	+/-	150	FG%	14-35	40.0%
5	Darrion Willian	ns	F	37:55	5-9	3-5	0-0	5	5	10	2	1	13	1	0	0	0	0	11		3PT%	2-11	18.2%
22	Warren Wash	ington	F	24:43	4-8	0-0	0-0	2	7	9	4	0	8	0	0	0	1	3	8		FT%	5-5	100%
2	Pop Isaacs		3	31:03	5-18	0-7	3-4	2	2	4	1	2	13	1	5	1	0	1	14	2 ⁿ	FG%	11-23	47.8%
6	Joe Toussaint	1 (3	39:18	4-8	2-4	7-7	0	4	4	0	4	17	4	1	0	0	0	15		3PT%	3-10	30.0%
35	Devan Cambi	ridge (Э	31:54	6-10	0-2	5-7	2	5	7	3	4	17	2	0	2	1	0	17		FT%	13-16	81.3%
0	Chance McM	illian		15:56	0-3	0-3	0-0	0	1	1	1	0	0	2	2	0	0	0	6	GN	IFG%	25-58	43.1%
24	Kerwin Waltor	1		15:48	0-1	0-0	2-2	1	2	3	1	1	2	0	0	0	0	1	2		3PT%	5-21	23.8%
1	Lamar Washir	ngton	ı	03:23	1-1	0-0	1-1	0	0	0	0	1	3	1	1	0	0	0	7		FT%	18-21	85.7%
Tear	n							1	2	3			0		0						Dead I	Ball Reb	ounds: 1, 0
Tota	ıls				25-58	5-21	18-21	13	28	41	12	13	73	11	9	3	2	5	16				
														Τe	chn	ical	Foul	s::N	ONE				
		MIC		TTU	J	Doin	ts from	_	М	СТ	TU	1 =						_					
Bigg	jest lead	0 (1 st 20:00)	23	3 (2 nd 1	10:01)	_	overs	•	101		12	P	erio	by			TO						
Best	Scoring Run	8(2 nd 7:53)		9(1 st 8	:04)	Paint			2		28	╁		15		nd		_					
Leac	d Changes		0		-	Seco	nd Ch	ance	1	1	15	,	ИIC	21	1	36	57	'					
Time	es Tied		1			Fast	Breaks	3	2	2	9	It,	TU	35		38	73						
Time	with Lead	00:00		39:2	.0	Bend	ch		1	3	5	11'	10	35	1 3	38	/3	,					
_																							

Technical Fouls:Marshall 1st12:22



e: 7,893	2.10
	MC
Chiarra	

Totals

Official Basketball Box Score - Final
Omaha at Texas Tech
12/06/23 United Supermarkets Arena, Lubbock
2023-24 Men's Basketball

ICAG	5 I ECII - 33		ne	coiu. J	~																
				FG	3P	FT	Re	bou	nds	Fo	uls	TP	AS	то	от	Blo	cks	+/-	Shoo	ting By Pe	eriod
NO.	Name		Min	M-A	M-A	M-A	OR	DR	TOT	PF	FD	11-	AS	10	31	BS	BA	+/-	1st FG%	14-33	42.4%
5	Darrion Williams	F	30:25	2-4	2-2	0-0	1	4	5	5	1	6	3	0	1	0	0	-2	3PT9	7-15	46.7%
22	Warren Washington	F	27:03	5-6	0-0	0-0	2	4	6	0	0	10	2	0	2	1	0	-6	FT%	3-4	75%
2	Pop Isaacs	G	41:41	7-16	1-5	3-4	0	1	1	3	4	18	4	2	0	0	1	-1	2 nd FG%	17-26	65.4%
6	Joe Toussaint	G	42:47	7-13	1-5	3-3	0	1	1	4	3	18	12	2	3	0	0	-6	3PT9	6-9	66.7%
35	Devan Cambridge	G	33:43	6-11	0-2	4-8	1	1	2	5	4	16	1	2	1	2	1	0	FT%	5-7	71.4%
0	Chance McMillian		36:04	8-15	8-10	0-0	2	5	7	2	0	24	1	1	0	0	0	-8	:OTFG%	5-9	55.6%
24	Kerwin Walton		09:10	1-2	1-2	0-0	0	0	0	1	0	3	0	0	1	1	0	-10	3PT9	0-2	0.0%
1	Lamar Washington		04:07	0-1	0-0	0-0	0	0	0	0	0	0	0	0	0	0	0	-7	FT%	2-4	50%
Tea	m						1	1	2			0		0					GM FG%	36-68	52.9%
Tota	ıls			36-68	13-26	10-15	7	17	24	20	12	95	23	7	8	4	2	-8	3PT%	13-26	50.0%
										т	ach	nica	I Eo	ule:	Four	e ain	and.	15:38	FT%	10-15	66.7%

Butle	r - 103		Re	cord: 6	-2															Jeau	Dall Neu
				FG	3P	FT	Re	bοι	ınds	Fo	uls	ТР	AS	то	ет	Blo	cks	+/-	SI	nooti	ng By P
NO.	Name		Min	M-A	M-A	M-A	OR	DR	TOT	PF	FD	115	AS	10	31	BS	BA	+/-	1 st F	3%	17-31
1	Jalen Thomas	С	24:59	1-4	0-1	0-0	2	6	8	5	1	2	2	1	0	1	0	-5	38	РТ%	4-12
4	DJ Davis	G	36:50	6-12	3-8	10-10	0	4	4	2	5	25	2	3	0	0	0	10	F	۲%	7-9
5	Posh Alexander	G	39:09	2-10	1-2	5-6	4	6	10	2	5	10	11	3	3	0	2	7	2 nd F	3%	15-29
11	Jahmyl Telfort	G	42:50	10-16	3-6	3-3	1	4	5	1	4	26	7	2	0	0	1	6	38	РТ%	6-13
21	Pierre Brooks	G	35:45	7-11	3-6	1-4	1	1	2	0	3	18	1	1	0	0	0	10	F.	Г%	2-6
23	Andre Screen		19:22	7-8	0-0	0-2	3	3	6	1	1	14	0	1	0	1	1	11	:OTF	3%	4-6
14	Landon Moore		12:27	2-4	1-3	0-0	0	0	0	1	0	5	0	0	0	0	0	0	31	РТ%	2-2
22	Connor Turnbull		11:25	1-1	1-1	0-0	0	1	1	1	0	3	0	1	1	0	0	0	F	Γ%	10-10
13	Finley Bizjack		02:13	0-0	0-0	0-0	0	0	0	0	0	0	0	0	0	0	0	1	GM F	3%	36-66
Tear	m						2	2	4			0		0		•			31	РТ%	12-27
Tota	ıls			36-66	12-27	19-25	13	27	40	13	19	103	23	12	4	2	4	8	F	Г%	19-25

 Jalen Thor 	nas C	24:59	1-4	0-1	0-0	2	6	8	5	1	2	2	1	0	1	0	-5	3PT%	4-12	33.3%
4 DJ Davis	G	36:50	6-12	3-8	10-10	0	4	4	2	5	25	2	3	0	0	0	10	FT%	7-9	77.8%
5 Posh Alexa	inder G	39:09	2-10	1-2	5-6	4	6	10	2	5	10	11	3	3	0	2	7	2 nd FG%	15-29	51.7%
1 Jahmyl Te	fort G	42:50	10-16	3-6	3-3	1	4	5	1	4	26	7	2	0	0	1	6	3PT%	6-13	46.2%
1 Pierre Broo	iks G	35:45	7-11	3-6	1-4	1	1	2	0	3	18	1	1	0	0	0	10	FT%	2-6	33.3%
3 Andre Scre	en	19:22	7-8	0-0	0-2	3	3	6	1	1	14	0	1	0	1	1	11	:OTFG%	4-6	66.7%
4 Landon Mo	ore	12:27	2-4	1-3	0-0	0	0	0	1	0	5	0	0	0	0	0	0	3PT%	2-2	100.0%
2 Connor Tu		11:25	1-1	1-1	0-0	0	1	1	1	0	3	0	1	1	0	0	0	FT%	10-10	100%
3 Finley Bizja	ick	02:13	0-0	0-0	0-0	0	0	0	0	0	0	0	0	0	0	0	1	GM FG%	36-66	54.5%
eam						2	2	4			0		0					3PT%	12-27	44.4%
otals			36-66	12-27	19-25	13	27	40	13	19	103	23	12	4	2	4	8	FT%	19-25	76.0%
										Tec	chnic	al Fo	uls:	Tho	mas	2 nd 1	5:38	Dead	Ball Rebo	ounds: 6, 0
	TT	BU		D-1-4-	4	_		L		_						_				

Technical Fouls:Thomas 2 Technical Fouls:Tho	lotaio			00 00		10 20	?	_,	-10	2		.00	ì	·		-	-
Biggest lead 6 (2 nd 4.51) 10 (1 st 10.30) Turnovers 19 9 Period by Period Scoring	•										Tec	hnic	al Fo	uls:	Tho	mas 2	n
Biggest tead 6 (2" 4.51) 10 (1" 10.30) Turnovers 19 9	L	TT		_	Points	from		TT	В	U	Per	iod l	ον Ρε	erio	d Sc	orina	1
Lead Changes 11 Second Chance 9 15 TT 38 45 12 95					Turno	vers		19	9	,							i
Lead Changes II Second Chance 9 15	Best Scoring Run	8(2 nd 4:51)	9(1st OT	1:29)	Paint			38	4:	2				T.			i
Times Tied 7 East Breaks 21 4	Lead Changes		11		Secon	d Char	ice	9	15	5	П	38	45	1	12	95	l
7 BU 45 38 20 103	Times Tied		7		Fast B	reaks		21	4		ВП	45	20	,	20	102	1
Time with Lead 10:27 32:22 Bench 27 22 BU 43 38 20 103	Time with Lead	10:27	32:2	2	Bench	1		27	2	2	В	45	30	-	.0	103	J

																	0	
Omal	na - 58		Re	cord: 5-	5													
				FG	3P	FT	Re	bou	ınds	Fo	uls	TP	AS	то	ет	Blo	cks	+/-
NO.	Name		Min	M-A	M-A	M-A	OR	DR	TOT	PF	FD	11-	AS	10	31	BS	BA	+/-
10	Marquel Sutton	F	32:53	7-11	1-2	0-3	3	2	5	2	3	15	0	2	1	0	0	-26
21	Nick Davis	F	20:49	0-3	0-0	0-0	1	4	5	1	1	0	0	3	0	1	0	-9
23	Frankie Fidler	F	36:44	5-11	1-4	1-1	0	3	3	2	1	12	2	3	1	0	0	-26
3	Grant Stubblefield	G	22:59	1-2	1-2	2-2	1	2	3	1	1	5	0	0	0	0	0	-23
32	Tony Osburn	G	24:30	2-5	1-3	0-0	0	3	3	1	1	5	2	1	0	0	0	-15
1	JJ White		11:16	2-4	0-1	1-1	0	2	2	4	1	5	1	1	0	0	0	-11
2	Jaeden Marshall		15:33	3-7	1-4	3-5	1	1	2	2	2	10	1	1	0	0	0	1
45	Biko Johnson		14:38	1-5	1-3	1-2	1	0	1	3	2	4	2	2	1	0	0	-5
14	Marcel Bryant		05:05	0-3	0-2	0-0	1	0	1	2	0	0	0	1	1	0	1	-10
5	Ja'Sean Glover		15:33	1-2	0-1	0-0	1	0	1	0	4	2	1	0	0	0	0	-21
Tear	n						0	1	1			0		1				
Tota	ls			22-53	6-22	8-14	9	18	27	18	16	58	9	15	4	1	1	-29

	Shooti	ing By Pe	eriod
+/-	1st FG%	10-21	47.6%
26	3PT%	2-8	25.0%
-9	FT%	0-2	0%
26	2 nd FG%	12-32	37.5%
23	3PT%	4-14	28.6%
15	FT%	8-12	66.7%
11	GM FG%	22-53	41.5%
1	3PT%	6-22	27.3%
-5	FT%	8-14	57.1%
10	Dead	Ball Rebo	unds: 2, 0
21			

rexas	3 recn - 87	ne	cora: 6	-2													
			FG	3P	FT	Re	bou	nds	Fo	uls	TD	AS	то	от	Blo	cks	+/-
NO.	Name	Min	M-A	M-A	M-A	OR	DR	TOT	PF	FD	11-	AS	10	31	BS	BA	+/-
5	Darrion Williams F	29:48	3-7	2-4	0-0	3	3	6	2	2	8	3	2	0	0	1	22
22	Warren Washington F	21:34	2-3	0-0	0-0	3	9	12	2	2	4	0	1	0	1	0	35
2	Pop Isaacs G	25:37	4-13	1-8	2-2	0	2	2	1	1	11	4	2	2	0	0	26
6	Joe Toussaint G	29:32	6-9	1-3	7-8	0	1	1	3	7	20	4	1	1	0	0	27
35	Devan Cambridge G	18:39	2-5	0-1	5-6	1	3	4	2	3	9	0	1	1	0	0	9
0	Chance McMillian	19:20	1-5	1-4	0-0	0	3	3	0	0	3	1	1	0	0	0	12
24	Kerwin Walton	27:43	8-9	6-7	0-0	1	2	3	1	0	22	2	0	1	0	0	23
1	Lamar Washington	11:47	3-5	0-0	2-2	1	0	1	1	1	8	2	0	1	0	0	5
25	Robert Jennings	08:13	0-1	0-0	0-0	0	1	1	2	0	0	0	1	2	0	0	-4
3	D'Maurian Williams	03:55	0-1	0-1	0-0	0	2	2	2	0	0	0	1	0	0	0	-3
21	KyeRon Lindsay	02:56	0-0	0-0	2-2	0	0	0	0	1	2	0	0	0	0	0	-5
10	Jack Francis	00:56	0-0	0-0	0-0	0	0	0	0	0	0	0	0	0	0	0	-2
Tear	n					2	0	2			0		0				
_																	

29-58 11-28 18-20 11 26 37 16 17 87 16 10 8 1

Shooti	ng By Pe	riod
1st FG%	11-28	39.3%
3PT%	7-16	43.8%
FT%	13-14	92.9%
2 nd FG%	18-30	60.0%
3PT%	4-12	33.3%
FT%	5-6	83.3%
GM FG%	29-58	50.0%
3PT%	11-28	39.3%
FT%	18-20	90.0%
Dead	Ball Rebo	unds: 2, 0

							Tec	hnical	Fouls:
	OMA	TTU	Points from	ОМА	TTII				1
Biggest lead	3 (151 15:16)	38 (2 nd 2:26)		OWIA		Period			
	- , ,	(-,	Turriovers	11	24		1st	2nd	TOT
Best Scoring Run	9(2 nd 0:09)	14(2 nd 4:18)	Paint	22	26				
ead Changes		5	Second Chance	11	11	OMA	22	36	58
Times Tied		1	Fast Breaks	4	12	TTU	42	45	87
Time with Load	02:00	25:51	Rench	21	35	110	42	40	0/



Official Basketball Box Score - Final **Tex. A&M-Commerce at Texas Tech**11/08/23 United Supermarkets Arena, Lubbock 2023-24 Men's Basketball

NC44

San Jose St - 42

Official Basketball Box Score - Final San Jose St. at Texas Tech 11/12/23 United Supermarkets Arena, Lubbool 2023-24 Men's Basketball

Officials: Darron George, Chris Pacsi, James Duke

				FG	3P	FT	Re	bou	nds	Fo	uls	TP	AS	то	от	Blo	cks	+/-
NO.	Name		Min	M-A	M-A	M-A	OR	DR	TOT	PF	FD	11-	AS	10	31	BS	BA	+/-
24	Jerome Brewer, Jr.	F	33:50	5-13	1-6	0-0	3	6	9	2	4	11	0	1	2	4	0	-28
2	Kalen Williams	G	25:32	5-17	3-10	0-0	0	0	0	1	0	13	1	1	2	0	1	-24
3	Tommie Lewis	G	28:52	3-6	0-2	0-0	0	5	5	2	3	6	2	4	2	3	0	-17
10	Alonzo Dodd	G	21:52	2-6	0-3	1-1	1	2	3	1	1	5	0	1	1	0	0	-15
11	Khaliq Abdul-Mateen	G	24:41	1-7	1-6	0-0	1	5	6	2	0	3	1	2	1	0	1	-16
0	Zondrick Garrett		21:01	1-6	0-2	0-0	1	0	1	2	1	2	1	3	2	0	0	-15
1	James "Pop" Weathers		17:48	1-3	0-0	0-0	1	2	3	3	0	2	4	0	1	0	0	-10
30	Evan Phelps		16:25	0-5	0-4	0-0	1	1	2	3	0	0	0	1	1	0	0	-7
23	KC Ugwuakazi		08:10	2-4	0-2	0-0	0	1	1	1	0	4	0	0	0	1	0	-1
4	VJ Reeves		01:49	0-0	0-0	0-0	0	0	0	1	0	0	0	0	0	0	0	-2
Tean	n						1	0	1			0		1				
Tota	s			20-67	5-35	1-1	9	22	31	18	9	46	9	14	12	8	2	-27

Shooting By Period									
1st FG%	8-28	28.6%							
3PT%	0-13	0.0%							
FT%	1-1	100%							
2 nd FG%	12-39	30.8%							
3PT%	5-22	22.7%							
FT%	0-0	0%							
GM FG%	20-67	29.9%							
3PT%	5-35	14.3%							
FT%	1-1	100.0%							

3PT%	5-35	14.3
FT%	1-1	100.0
Dead	Ball Reb	ounds: 1

9	14	12	8	2	-27

,,,,,,	Tech - 73		ne	FG	3P	FT	De	hai	ınds	Ea	ulo					Blo	aka		Shoo
NO.	Name		Min	M-A	M-A	M-A			TOT	PF		TP	AS	то	ST	BS	BA	+/-	1st FG%
5	Darrion Williams	F	25:57	5-7	2-4	2-2	1	6	7	0	1	14	1	3	1	1	0	23	3PT ^q
22	Warren Washington	F	24:40	2-5	0-0	4-6	5	7	12	2	5	8	0	2	0	0	1	19	FT%
2	Pop Isaacs	G	29:02	5-15	2-7	7-9	0	4	4	2	4	19	1	5	2	0	3	19	2nd FG%
6	Joe Toussaint	G	25:13	4-8	0-3	2-2	1	2	3	1	1	10	1	2	0	0	1	28	3PT9
35	Devan Cambridge	G	21:11	0-3	0-2	2-2	2	2	4	0	3	2	2	1	1	1	1	18	FT%
0	Chance McMillian		25:14	2-4	0-2	2-2	0	6	6	1	1	6	2	0	0	0	0	10	GM FG%
1	Lamar Washington		21:16	1-5	0-4	3-4	0	4	4	2	2	5	4	2	0	0	0	10	3PT9
25	Robert Jennings		08:40	0-1	0-0	2-2	1	2	3	1	1	2	0	1	0	0	1	7	FT%
24	Kerwin Walton		08:09	1-3	1-1	0-0	0	1	1	0	0	3	0	0	0	0	1	2	Dea
23	Eemeli Yalaho		06:21	1-1	0-0	0-0	0	0	0	0	0	2	0	0	0	0	0	-1	
3	D'Maurian Williams		04:17	1-1	0-0	0-0	0	0	0	0	0	2	0	0	1	0	0	0	
Tean	n						1	3	4			0		2					
Total	ls			22-53	5-23	24-29	11	37	48	9	18	73	11	18	5	2	8	27	

AMC TTU 0 (1st 20:00) 31 (2nd 6:21)

Shooti	ng By Pe	riod
1st FG%	12-27	44.4%
3PT%	4-13	30.8%
FT%	13-16	81.3%
2 nd FG%	10-26	38.5%
3PT%	1-10	10.0%
FT%	11-13	84.6%
GM FG%	22-53	41.5%
3PT%	5-23	21.7%
FT%	24-29	82.8%

oan J	USE 31 42		nec	coru: 2-														
				FG	3P	FT	Re	bou	nds	Fo	uls	TP	40	то	ет	Blo	cks	+/-
NO.	Name		Min	M-A	M-A	M-A	OR	DR	TOT	PF	FD	IP	AS	10	51	BS	BA	+/-
5	Tibet Gorener	F	36:50	0-7	0-4	0-0	3	0	3	1	0	0	0	3	1	1	2	-12
15	Trey Anderson	F	35:41	4-9	1-5	0-2	2	3	5	2	2	9	0	1	0	1	0	-15
4	Adrame Diongue	С	20:27	3-3	0-0	1-2	3	3	6	5	4	7	1	4	0	2	0	1
0	Myron Amey Jr.	G	23:30	2-11	0-4	1-2	0	2	2	1	1	5	0	0	0	2	0	-10
13	Alvaro Cardenas	G	34:46	6-15	2-7	0-0	0	2	2	3	0	14	4	4	1	1	0	-14
6	Latrell Davis		08:44	1-2	1-2	0-0	1	0	1	1	0	3	0	2	0	0	0	-6
21	William Humer		19:34	1-3	0-2	0-0	0	3	3	2	2	2	0	1	0	0	0	-15
2	Rickey Mitchell Jr.		04:39	0-0	0-0	0-0	0	0	0	0	0	0	0	0	0	0	0	2
25	Ryen Perry		15:51	1-3	0-1	0-0	0	5	5	1	0	2	1	1	0	0	0	-1
Tear	n						0	1	1			0		0				
Tota	ls			18-53	4-25	2-6	9	19	28	16	9	42	6	16	2	7	2	-14
											1	Tech	nical	Fou	ls:D	ionai	ıe 2n	d6:F
																5		

Shootii	ng By Pe	eriod
1 st FG%	10-28	35.7%
3PT%	1-13	7.7%
FT%	0-2	0%
2 nd FG%	8-25	32.0%
3PT%	3-12	25.0%
FT%	2-4	50%
GM FG%	18-53	34.0%
3PT%	4-25	16.0%
FT%	2-6	33.3%
Dead	Ball Rebo	unds: 4, 0

hnical	Fouls:Diongu	e 2 nd 6:56
--------	--------------	------------------------

Texas	Tech - 56	Re	cord: 2-0	0													
NO.	Name	Min	FG M-A	3P M-A	FT M-A	Re or		nds тот	Fo PF	uls FD	TP	AS	то	ST	Blo BS	CKS BA	+/-
5	Darrion Williams	32:45	4-8	1-2	0-0	3	3	6	1	1	9	2	1	2	0	0	16
22	Warren Washington	24:30	4-8	0-0	0-3	3	2	5	3	2	8	1	1	1	1	0	5
2	Pop Isaacs C	34:24	1-7	1-4	5-6	2	5	7	0	3	8	5	1	2	0	3	17
6	Joe Toussaint C	34:47	4-11	1-5	1-1	0	3	3	1	5	10	1	0	0	0	1	14
35	Devan Cambridge C	28:23	7-12	0-1	1-1	2	3	5	4	2	15	0	2	0	1	1	7
1	Lamar Washington	13:02	2-6	0-1	0-0	1	3	4	1	1	4	0	1	0	0	0	-1
0	Chance McMillian	25:51	1-5	0-3	0-0	2	4	6	1	1	2	1	0	2	0	1	14
25	Robert Jennings	01:43	0-1	0-0	0-0	0	0	0	0	0	0	0	1	0	0	0	-2
23	Eemeli Yalaho	04:35	0-1	0-0	0-0	0	0	0	0	0	0	0	1	0	0	1	0
Tear	n				•	1	3	4			0		3				
Tota	ls		23-59	3-16	7-11	14	26	40	11	15	56	10	11	7	2	7	14
. 010			20 00	0 .0	_	_				_	-					one	_

Shooti	ng By Pe	riod
1st FG%	10-30	33.3%
3PT%	0-8	0.0%
FT%	2-4	50%
2 nd FG%	13-29	44.8%
3PT%	3-8	37.5%
FT%	5-7	71.4%
GM FG%	23-59	39.0%
3PT%	3-16	18.8%
FT%	7-11	63.6%

Technical Fouls: Cambridge 2nd8:01Washington 2nd6:56

	SJS	TTU							
			Points from	SJS	TTU	Period	l hy P	eriod S	Scoring
	4 (2 nd 18:00)	,	lulliovers	4	19		1st	2nd	TOT
Best Scoring Run	5(1st 11:59)	10(2 nd 0:23)	Paint	22	38	0.10			
Lead Changes	1	9	Second Chance	6	13	SJS	21	21	42
Times Tied		5	Fast Breaks	2	6	TTU	22	34	56
Time with Lead	18:31	18:20	Bench	7	6	.10	22	54	96



NC44

Official Basketball Box Score - Final **A&M-Corpus Christi at Texas Tech**

Game Duration: 2:08 Attendance: 11,336	NC44
Officials: Doug Sirmons Brooks Wells John Jenkins	

Official Basketball Box Score - Final **Texas Tech at Villanova** 11/22/23 Atlantis, Paradise Island 2023 Bad Moy Mowers Battle 4 Atlantis

A&M-	Corpus Christi - 64		Red	ord: 2-2	!													
				FG	3P	FT	Re	bou	nds	Fo	uls	ΤP	ΛC	то	ет	Blo	cks	+/-
NO.	Name		Min	M-A	M-A	M-A	OR	DR	TOT	PF	FD		73		٥.	BS	BA	T/-
12	Owen Dease	F	26:13	5-16	2-4	2-2	1	1	2	5	4	14	0	1	2	2	1	-2
33	Garry Clark	F	20:25	3-6	0-0	0-1	3	4	7	4	1	6	0	2	4	0	0	4
32	Stephen Giwa	С	20:35	3-4	0-0	0-2	3	1	4	4	1	6	0	1	0	1	0	3
0	Marion Humphrey	G	09:35	1-1	1-1	0-0	0	0	0	0	0	3	0	2	0	0	0	-2
2	Jordan Roberts	G	23:38	2-6	2-3	0-0	1	2	3	1	1	6	2	3	0	0	0	-11
40	Lance-Amir Paul		13:41	2-5	1-2	0-0	0	0	0	3	0	5	0	0	0	0	0	-15
44	Dayne Prim		24:20	1-4	0-2	0-0	0	7	7	4	1	2	1	0	1	0	0	-15
13	Shilo Jackson		16:01	2-4	0-0	0-0	0	0	0	1	0	4	0	2	0	1	2	-14
1	Dian Wright-Forde		23:33	6-14	1-3	3-4	3	1	4	2	3	16	2	3	2	1	1	5
4	Kam Parker		02:01	0-0	0-0	0-0	0	0	0	0	0	0	1	1	1	0	0	0
5	Amont'e Allen-Johnson		08:45	0-2	0-1	0-0	0	0	0	2	0	0	0	2	1	0	1	2
3	Christian Villegas		11:15	1-2	0-1	0-0	0	2	2	0	1	2	2	0	0	0	0	0
Tear	n						2	2	4			0		0				
Tota	ls			26-64	7-17	5-9	13	20	33	26	12	64	8	17	11	5	5	-9
												Та	chni	nal E	oule	··Pau	I 2nd	20.00

- 1		Shooti	ng By Pe	riod
	1 st	FG%	13-30	43.3%
11		3PT%	5-10	50.0%
Ш		FT%	0-2	0%
П	2 nd	FG%	13-34	38.2%
Ш		3PT%	2-7	28.6%
Ш		FT%	5-7	71.4%
	GM	FG%	26-64	40.6%
ш		3PT%	7-17	41.2%
Н		FT%	5-9	55.6%
Ι.		Dead	Ball Rebo	unds: 1, 0

NC44	
Texas Tech - 6	

Texas	Tech - 69	Re	cord: 3-	1													
			FG	3P	FT	Re	bou	ınds	Fo	uls	ΤP	•	то	ОТ.	Blo	cks	+/-
NO.	Name	Min	M-A	M-A	M-A	OR	DR	TOT	PF	FD	IP	AS	10	51	BS	BA	+/-
5	Darrion Williams F	28:25	2-5	1-4	0-0	1	1	2	2	0	5	1	3	2	0	0	-12
22	Warren Washington F	24:21	2-4	0-0	2-2	1	7	8	3	3	6	1	3	1	4	0	4
2	Pop Isaacs G	29:12	4-14	4-11	4-6	0	3	3	2	4	16	3	3	0	0	0	-14
6	Joe Toussaint G	33:31	5-9	3-7	2-2	0	3	3	3	2	15	8	3	1	0	0	-6
35	Devan Cambridge G	25:42	3-5	1-3	4-6	0	2	2	4	4	11	1	0	0	1	0	-9
0	Chance McMillian	24:48	3-7	3-6	0-1	0	3	3	0	2	9	0	0	0	1	0	-9
1	Lamar Washington	18:54	2-5	2-5	1-2	0	2	2	2	2	7	3	3	1	0	0	-14
23	Eemeli Yalaho	09:39	0-1	0-0	0-3	1	1	2	3	2	0	0	0	0	0	0	-12
24	Kerwin Walton	01:54	0-0	0-0	0-0	0	1	1	0	0	0	0	0	0	0	0	-1
25	Robert Jennings	02:12	0-0	0-0	0-0	0	0	0	0	0	0	0	0	0	0	0	-7
3	D'Maurian Williams	01:22	0-1	0-0	0-0	0	0	0	0	0	0	0	0	0	0	1	0
Tear	n	-	-			3	2	5			0		0				
Tota	ls		21-51	14-36	13-22	6	25	31	20	19	69	17	15	5	6	1	-16
	•		•							Te	echr	ical	Fou	ls:C	oach	2 nd	16:55

3PT% 7-19 36.8° FT% 4-6 66.7° 2nd FG% 10-26 38.5° 3PT% 7-17 41.2° FT% 9-16 56.3° GM FG% 21-51 41.2° 3PT% 14-36 38.9°	Shooting By Period									
FT% 4-6 66.7° 2nd FG% 10-26 38.5° 3PT% 7-17 41.2° FT% 9-16 56.3° GM FG% 21-51 41.2° 3PT% 14-36 38.9°	1 st	FG%	11-25	44.0%						
2 nd FG% 10-26 38.5° 3PT% 7-17 41.2° FT% 9-16 56.3° GM FG% 21-51 41.2° 3PT% 14-36 38.9°		3PT%	7-19	36.8%						
3PT% 7-17 41.29 FT% 9-16 56.39 GM FG% 21-51 41.29 3PT% 14-36 38.99		FT%	4-6	66.7%						
FT% 9-16 56.39 GM FG% 21-51 41.29 3PT% 14-36 38.99	2 nd	FG%	10-26	38.5%						
GM FG% 21-51 41.29 3PT% 14-36 38.99		3PT%	7-17	41.2%						
3PT% 14-36 38.99		FT%	9-16	56.3%						
	GM FG% 21-51 41.									
ET9/ 12:22 E0:10		3PT%	14-36	38.9%						
11/6 13-22 35.1		FT%	13-22	59.1%						

exas	Tech - 73		Re	cord: 3-	0													
				FG	3P	FT	Re	bou	nds	Fo	uls	TP		то	ОТ.	Blo	cks	+/-
NO.	Name		Min	M-A	M-A	M-A	OR	DR	TOT	PF	FD	11-	AS	10	31	BS	BA	+/-
5	Darrion Williams	T	28:11	2-6	0-4	6-7	4	10	14	2	5	10	0	1	1	1	0	3
22	Warren Washington	F	27:23	4-7	0-0	5-7	3	5	8	3	6	13	3	4	2	1	1	8
2	Pop Isaacs	G	27:15	2-8	1-5	3-4	0	2	2	0	4	8	4	3	0	0	1	4
6	Joe Toussaint	G	30:17	4-9	1-4	5-7	2	0	2	0	6	14	2	2	3	0	1	11
35	Devan Cambridge	G	19:56	2-2	0-0	0-0	0	4	4	0	0	4	1	2	0	1	0	8
0	Chance McMillian		25:08	7-12	3-8	0-0	0	2	2	1	2	17	0	2	1	2	0	5
1	Lamar Washington		29:47	3-8	0-1	1-2	0	3	3	4	2	7	2	1	1	0	2	9
25	Robert Jennings		06:14	0-0	0-0	0-0	1	0	1	2	0	0	0	1	0	0	0	2
24	Kerwin Walton		03:27	0-2	0-2	0-0	0	0	0	0	0	0	0	0	0	0	0	-1
23	Eemeli Yalaho		02:23	0-0	0-0	0-0	0	0	0	0	0	0	0	1	0	0	0	-4
Tear	n						2	2	4			0		0				
Tota	ls			24-54	5-24	20-27	12	28	40	12	25	73	12	17	8	5	5	9
													Τe	chn	ical	Foul	s::N	ONI

Shoo	ting By Pe	eriod									
1 st FG%	14-32	43.8%									
3PT%	2-17	11.8%									
FT% 11-15 73.3%											
2 nd FG% 10-22 45.5%											
3PT% 3-7 42.9%											
FT% 9-12 75%											
GM FG%	24-54	44.4%									
3PT%	5-24	20.8%									
FT% 20-27 74.1%											
	d Ball Rebo										

/illan	iova - 85		Record: 4-	-1													
			FG	3P	FT	Re	bou	nds	Fo	uls	TP	AS	то	ет	Blo	cks	+/-
NO.	Name	Mi	n M-A	M-A	M-A	OR	DR	TOT	PF	FD	IP	AS	10	51	BS	BA	+/-
23	Tyler Burton	F 21:0	9 2-4	1-1	0-5	2	3	5	2	2	5	0	1	1	0	1	4
43	Eric Dixon	F 27:4	6-13	2-5	5-6	3	3	6	1	3	19	1	2	3	0	1	6
0	TJ Bamba	G 17:4	19 2-6	1-3	4-4	0	2	2	3	2	9	1	1	1	0	1	13
2	Mark Armstrong	G 22:4	12 3-5	0-0	2-2	1	2	3	3	2	8	3	2	0	0	1	9
5	Justin Moore	G 28:4	12 6-15	2-6	4-4	1	5	6	3	1	18	5	0	2	0	1	12
13	Hakim Hart	24:2	29 1-3	1-2	4-4	0	3	3	1	2	7	0	1	0	0	0	5
15	Jordan Longino	25:1	18 3-4	0-1	3-3	2	3	5	4	4	9	1	1	0	0	0	9
1	Brendan Hausen	15:4	10 2-6	2-6	2-2	0	1	1	0	2	8	0	1	0	0	0	7
14	Lance Ware	13:4	10 0-2	0-0	2-2	0	5	5	1	1	2	0	0	1	0	1	14
4	Chris Arcidiacono	01:2	23 0-0	0-0	0-0	0	0	0	0	0	0	0	0	0	0	0	1
21	Nnanna Njoku	01:2	22 0-0	0-0	0-0	0	0	0	1	0	0	0	0	0	1	0	0
Tear	n					2	1	3			0		1				
Tota	ls		25-58	9-24	26-32	11	28	39	20	19	85	11	10	8	1	6	16

Shoo	oting By Pe	eriod
1 st FG%	11-29	37.9%
3PT9	6 4-14	28.6%
FT%	15-15	100%
2 nd FG%	14-29	48.3%
3PT9	6 5-10	50.0%
FT%	11-17	64.7%
GM FG%	25-58	43.1%
3PT9	6 9-24	37.5%
FT%	26-32	81.3%

Technical Fouls:Coach 2nd 15:54

	TTU	VIL							
E			Points from	TTU	VIL	Period	bv P	eriod S	Scor
	- (- ,	17 (2 nd 2:11)	Turnovers	7	15		1st	2nd	T
Best Scoring Run	9(2 nd 10:41)	12(1st 7:28)	Paint	14	26		33	36	١.
Lead Changes		5	Second Chance	3	6	TTU	33	36	6
Times Tied		4	Fast Breaks	2	2	VIL		44	8
Time with Lead	07:08	30:37	Bench	16	26	VIL	41	+4	

	AMC	TTU
Biggest lead	6 (1 st 17:37)	12 (1 st 2:08)
Best Scoring Run	7(2 nd 12:22)	7(1 st 12:51)
Lead Changes		3
Times Tied		2
Time with Lead	08:54	30:06

Points from	AMC	TTU	Period	by Pe	eriod S	coring
Turnovers	18	14		1st	2nd	TOT
Paint	34	34	AMC	31		
Second Chance	15	14	AMC	31	33	64
Fast Breaks	8	15			32	70
Bench	29	24	TTU	41	32	73

T	XAS TEC	H REC	ORDS •	YEAR	-BY-YE	AR & CO	ACHING	RECORI	OS											
SEASON	OVERALL	CONF.	CONF.	НОМЕ	AWAY	NEUTRAL	SEASON	OVERALL	CONF.	CONF.	HOME	AWAY	NEUTRAL	SEASON	OVERALL	CONF.	CONF.	HOME	AWAY	NEUTRAL
	W-L	W-L	FINISH	W-L	W-L	W-L		W-L	W-L	FINISH	W-L	W-L	W-L		W-L	W-L	FINISH	W-L	W-L	W-L
1925-26	6-8	_	_	5-4	1-4	0-0	1959-60	10-14	7-7	T-4th	6-5	4-7	0-2	1993-94	17-11	10-4	T-2nd	8-4	6-5	3-2
1926-27	8-10	_	_	6-3	2-7	0-0	1960-61	15-10	11-3	1st	9-4	5-5	1-1	1994-95	20-10	11-3	T-1st	13-0	4-8	3-2
1927-28	9-7	_	_	5-3	4-4	0-0	1961-62	19-8	11-3	T-1st	10-2	7-4	2-2	1995-96	30-2	14-0	1st	13-0	11-0	6-2
1928-29	9-8	_	_	6-4	3-4	0-0	1962-63	6-17	6-8	T-5th	4-8	2-9	0-0	1996-97	19-9	10-6	T-3rd	9-3	7-4	3-2
1929-30	13-6	_	_	10-2	3-4	0-0	1963-64	16-7	11-3	2nd	11-1	5-6	0-0	1997-98	13-14	7-9	T-7th	8-5	5-8	0-1
1930-31	11-9	_	_	7-3	4-6	0-0	1964-65	17-6	12-2	1st	10-1	6-4	1-1	1998-99	13-17	5-11	T-10th	10-5	2-9	1-3
1931-32	9-14	_	_	5-4	4-10	0-0	1965-66	13-11	8-6	3rd	10-3	3-8	0-0	1999-00	12-16	3-13	11th	8-7	4-8	0-1
1932-33	15-8	5-1	1st	6-4	9-4	0-0	1966-67	9-15	7-7	5th	7-5	2-10	0-0	2000-01	9-19	3-13	T-11th	6-8	2-9	1-2
1933-34	18-5	7-1	1st	9-3	9-2	0-0	1967-68	9-15	5-9	T-7th	7-5	2-10	0-0	2001-02	23-9	10-6	T-3rd	15-2	6-5	2-2
1934-35	14-10	9-1	1st	10-6	4-4	0-0	1968-69	11-13	6-8	T-4th	6-7	5-6	0-0	2002-03	22-13	6-10	T-7th	13-4	6-6	3-3
1935-36	10-10	8-6	3rd	4-4	6-6	0-0	1969-70	14-10	8-6	T-3rd	10-3	3-7	1-0	2003-04	23-11	9-7	T-5th	15-1	4-7	4-3
1936-37	18-7	11-5	2nd	10-1	5-5	3-1	1970-71	16-10	9-5	3rd	11-3	4-7	1-0	2004-05	22-11	10-6	4th	13-2	5-5	4-4
1937-38	9-13	7-7	T-4th	4-6	4-4	1-3	1971-72	14-12	8-6	5th	9-3	5-6	0-3	2005-06	15-17	6-10	T-7th	12-4	2-9	1-4
1938-39	13-6	13-5	2nd	8-2	5-3	0-1	1972-73	19-8	12-2	1st	11-2	7-5	1-1	2006-07	21-13	9-7	5th	13-3	6-5	2-5
1939-40	21-7	5-1	N/A	11-0	7-5	3-2	1973-74	17-9	10-4	T-2nd	10-3	7-6	0-0	2007-08	16-15	7-9	T-7th	13-2	2-10	1-3
1940-41	19-6	6-0	N/A	10-0	7-2	2-4	1974-75	18-8	11-3	T-2nd	11-2	7-5	0-1	2008-09	14-19	3-13	11th	12-6	0-11	2-2
1941-42	16-11	12-4	2nd	8-1	6-7	2-3	1975-76	25-6	13-3	2nd	12-1	7-3	6-2	2009-10	19-16	4-12	T-9th	14-5	4-10	1-1
1942-43	13-11	7-5	5th	6-3	6-4	1-4	1976-77	20-9	12-4	3rd	11-2	7-4	2-3	2010-11	13-19	5-11	T-10th	11-7	2-9	0-3
1943-44	5-18	_	_	4-9	0-7	1-2	1977-78	19-10	10-6	4th	11-3	6-3	2-4	2011-12	8-23	1-17	10th	7-8	1-11	0-4
1944-45	10-14			5-3	4-9	1-2	1978-79	19-11	9-7	T-4th	11-4	4-5	4-2	2012-13	11-20	3-15	9th	9-11	1-8	1-1
1945-46	15-10	7-4	3rd	10-2	4-7	1-1	1979-80	16-13	8-8	T-4th	11-2	4-7	1-4	2013-14	14-18	6-12	9th	11-6	2-10	1-2
1946-47	10-12	8-8	T-5th	8-1	1-9	1-2	1980-81	15-13	8-8	T-4th	12-2	2-10	1-1	2014-15	13-19	3-15	10th	13-6	0-10	0-3
1947-48	16-12	10-6	2nd	9-1	3-9	4-2	1981-82	17-11	8-8	6th	11-3	5-7	1-1	2015-16	19-13	9-9	7th	14-3	3-7	2-3
1948-49	21-9	11-5	2nd	10-0	6-6	5-3	1982-83	11-20	7-9	6th	8-5	3-9	0-6	2016-17	18-14	6-12	7th	16-3	1-9	1-2
1949-50	14-12	8-8	5th	8-4	6-7	0-1	1983-84	17-12	10-6	4th	9-3	7-5	1-4	2017-18	27-10	11-7	T-2nd	17-1	4-6	6-3
1950-51	14-15	10-6	3rd	8-3	5-10	1-2	1984-85	23-8	12-4	1st	12-3	7-4	4-1	2018-19	31-7	14-4	T-1st	17-1	6-3	8-3
1951-52	14-10	9-5	3rd	8-1	4-7	2-2	1985-86	17-14	9-7	5th	8-7	5-6	4-1	2019-20	18-13	9-9	T-3rd	13-4	3-7	2-2
1952-53	14-10	9-5	3rd	8-1	3-8	3-1	1986-87	15-14	9-7	T-3rd	10-3	3-10	2-1	2020-21	18-11	9-8	6th	11-4	5-4	2-3
1953-54	21-5	11-1	1st	8-0	9-4	4-1	1987-88	9-19	4-12	7th	8-4	0-14	1-1	2021-22	27-10	12-6	3rd	18-0	3-7	6-3
1954-55	18-7	9-3	T-1st	8-0	6-5	4-2	1988-89	13-15	8-8	T-4th	9-7	4-7	0-1	2022-23	16-16	5-13	9th	11-6	3-7	2-3
1955-56	13-12	8-4	1st	9-0	4-8	0-4	1989-90	5-22	0-16	9th	4-10	0-12	1-0	2023-24	16-6	5-4	TBD	11-1	2-4	3-1
1956-57	12-11			8-5	3-4	1-2	1990-91	8-23	4-12	T-7th	4-10	3-10	1-3							
1957-58	15-8	8-6	T-3rd	9-2	5-4	1-2	1991-92	15-14	6-8	5th	8-5	5-7	2-2							
1958-59	15-9	8-6	3rd	11-0	2-8	2-1	1992-93	18-12	6-8	5th	8-4	4-7	6-1							



		TOTAL	ALL GAMES		CONF. GAME	S	HOME		AWAY		NEUTRAL	
COACH	SEASONS	SEASONS	W-L	PCT.	W-L	PCT.	W-L	PCT	W-L	PCT	W-L	PCT
Grady Higgenbotham	1925-1927	2	14-18	.438	_	_	11-7	.611	3-11	.214	0-0	.000
Victor Payne	1927-1930	3	31-21	.596	_	_	21-9	.700	10-12	.455	0-0	.000
W.L. Golightly	1930-1931	1	11-9	.550	_	_	7-3	.700	4-6	.400	0-0	.000
Dell Morgan	1931-1934	3	42-27	.609	12-2	.857	20-11	.645	22-16	.579	0-0	.000
Virgil Ballard	1934-1935	1	14-10	.583	9-1	.900	10-6	.625	4-4	.500	0-0	.000
Berl Huffman	1935-42, 1946-47	8	116-72	.617	70-36	.660	63-15	.808	41-41	.500	12-16	.429
Polk Robison	1942-46, 1947-61	18	255-197	.564	133-74	.643	144-43	.770	79-119	.399	32-35	.478
Gene Gibson	1961-1969	8	100-92	.521	66-46	.589	65-32	.670	32-57	.360	3-3	.500
Bob Bass	1969-1971	1.5	22-15	.595	9-6	.600	16-5	.762	4-10	.286	2-0	1.000
Gerald Myers	1971-1991	20.5	325-262	.554	180-145	.554	197-80	.711	96-142	.403	32-40	.444
James Dickey ^	1991-2001	10	166-124	.574	75-75	.500	91-41	.689	50-65	.435	25-18	.581
Bob Knight	2001-2008	6.7	138-82	.627	53-49	.520	91-16	.850	30-43	.411	17-23	.425
Pat Knight	2008-2011	3.3	50-61	.450	16-42	.276	40-20	.667	7-34	.171	3-7	.300
Billy Gillispie	2011-2012	1	8-23	.258	1-17	.055	7-8	.467	1-11	.083	0-4	.000
Chris Walker	2012-13	1	11-20	.355	3-15	.167	9-11	.450	1-8	.111	1-1	.500
Tubby Smith	2013-15	3	46-50	.479	18-36	.333	38-15	.717	5-27	.156	3-8	.273
Chris Beard	2016-21	5	112-55	.681	49-40	.555	74-13	.875	19-29	.359	19-13	.629
Mark Adams	2021-23	2	43-26	.730	17-19	.666	29-6	.828	6-17	.300	8-6	.666
Grant McCasland	2023-24	1	16-6		5-4		11-1		2-4		3-1	
OVERALL		99	1520-1170		716-607		941-342		416-656		160-175	

^{^ —} Texas Tech vacated its 1995-96 NCAA Tournament appearance which adjusted the team's record from 30-2 (14-0 SWC) to 28-1 (14-0 SWC) for the use of an ineligible player. Texas Tech also forfeited 11 wins during the 1996-97 season which adjusted the team's record from (10-6 Big 12) to 8-20 (0-16 Big 12) for the use of an ineligible player. Actual totals are shown.

TEXAS TECH • UNITED SUPERMARKETS ARENA W-L RECORDS

		NON-CONFERENCE	BIG 12	OVERALL
SEASON	GAMES	RECORD	RECORD	RECORD
1999-2000	15	6-1	2-6	8-7
2000-01	14	3-3	3-5	6-8
2001-02	17	8-1	7-1	15-2
2002-03	17	9-0	4-4	13-4
2003-04	16	8-0	7-1	15-1
2004-05	15	7-0	6-2	13-2
2005-06	16	7-1	5-3	12-4
2006-07	16	7-1	6-2	13-3
2007-08	15	7-0	6-2	13-2
2008-09	18	9-1	3-5	12-6
2009-10	19	11-0	3-5	14-5
2010-11	18	8-2	3-5	11-7
2011-12	15	6-0	1-8	7-8
2012-13	20	7-4	2-7	9-11
2013-14	17	7-1	4-5	11-6
2014-15	19	10-0	3-6	13-6
2015-16	17	8-0	6-3	14-3
2016-17	19	10-0	6-3	16-3
2017-18 ^	17	8-0	8-1	16-1
2018-19*	17	8-0	8-1	16-1
2019-20	17	7-1	6-3	13-4
2020-21	15	6-0	5-4	11-4
2021-22	18	9-0	9-0	18-0
2022-23	17	8-0	3-6	11-6
2023-24	12	8-0	3-1	11-1



^{^ -} Texas Tech played Rice on 12/16/2017 at Lubbock Municipal Coliseun

^{* -} Texas Tech played ACU on 12/15/2018 at Lubbock Municipal Coliseum

TEXAS T	ECH • UNITED :	SUPERMAR	KETS ARENA	ATTENDANC	E RECORDS						
DATE	OPPONENT	RESULT	ATTENDANCE	01/03/2023	[3] Kansas	L• 75-72	14,385	01/23/2018	Oklahoma State	W • 75-70	12,585
02/01/2022	[23] Texas	W • 77-64	15,300	01/09/2024	Oklahoma State	W • 90-73	14,362	11/21/2019	Tennessee State	W • 72-57	12,584
01/26/2004	[16] Texas	L • 62-61 • 0T	15,250	01/04/2020	Oklahoma State	W • 85-50	14,325	01/06/2018	Kansas State	W • 74-58	12,531
02/22/2005	Texas	W • 69-65	15,152	01/08/2022	[6] Kansas	W • 75-67	14,320	01/02/2016	Texas	W • 82-74	12,491
02/03/2024	Cincinnati	L • 75-72	15,098	01/26/2019	Arkansas	W • 67-64	14,290	02/20/2010	[15] Texas	L • 71-67	12,481
01/20/2024	[20] BYU	W • 85-78	15,098	11/09/2021	North Florida	W • 89-71	14,245	12/15/2021	Arkansas State	W • 75-62	12,431
11/08/2022	Northwestern State	W • 73-49	15,098	02/20/2002	Missouri	W • 91-68	14,426	03/05/2014	Texas	W • 59-53	12,429
02/28/2022	Kansas State	W • 73-68	15,098	02/25/2023	[24] TCU	L • 83-82	14,410	11/15/2021	Prairie View A&M	W • 84-49	12,419
02/22/2022	Oklahoma	W • 66-42	15,098	01/15/2000	Texas A&M	L • 88-86	14,324	01/17/2009	[11] Texas	L • 71-49	12,382
01/29/2022	Mississippi State	W • 76-50	15,098	02/13/2023	[6] Texas	W • 74-67	14,241	03/02/2016	Kansas State	W • 80-71	12,359
01/18/2022	[15] Iowa State	W • 72-60	15,098	12/30/2001	Minnesota	W • 80-60	14,232	02/14/2005	[3] Kansas	W • 80-79 • 20T	12,298
11/05/2019	Eastern Illinois	W • 85-60	15,098	01/09/2016	[1] Kansas	L • 69-59	14,231	12/16/2019	Southern Miss	W • 71-65	12,290
11/09/2019	Bethune-Cookman	W • 79-44	15,098	11/12/2021	Grambling	W • 88-62	14,171	12/28/2023	Sam Houston	W • 96-60	12,271
01/07/2020	[4] Baylor	W • 57-52	15,098	01/17/2023	[21] Baylor	L • 81-74	14,152	02/27/2019	Oklahoma State	W • 84-80	12,248
01/18/2020	Iowa State	W • 72-52	15,098	01/8/2019	Oklahoma	W • 66-59	14,090	11/27/2021	Lamar	W • 89-58	12,233
02/29/2020	Texas	L•68-58	15,098	01/07/2023	Oklahoma	L • 68-63 (OT)	14,082	02/25/2014	Kansas State	L • 60-56	12,224
03/07/2020	[1] Kansas	L•66-62	15,098	12/29/2019	CSU Bakersfield	W • 73-58	14,055	02/21/2004	Texas A&M	W • 76-60	12,135
01/05/2019	Kansas State	W • 63-57	15,098	01/22/2000	[14] Texas	L • 72-59	14,045	12/22/2021	Eastern Washington	W • 78-46	12,133
01/16/2019	Iowa State	L • 68-64	15,098	01/01/2002	Wyoming	W • 90-84	13,956	12/28/2021	Alabama State	W • 75-53	12,059
02/23/2019	[12] Kansas	W • 91-62	15,098	03/04/2023	Oklahoma State	L• 71-68	13,885	02/22/2003	Texas A&M	W • 70-69	12,029
03/04/2019	Texas	W • 70-51	15,098	02/12/2002	Baylor	W • 90-65	13,856	01/06/2001	[7] Kansas	L • 94-82	11,820
02/24/2018	[8] Kansas	L•74-72	15,098	11/10/2022	Texas Southern	W • 70-69	13,835	01/25/2023	West Virginia	L • 76-61	11,802
02/13/2018	[23] Oklahoma	W • 88-78	15,098	12/01/2001	TCU	W • 99-86	13,811	12/13/2022	Eastern Washington	W • 77-70	11,627
01/31/2018	Texas	W • 73-71 • 0T	15,098	02/11/2017	[3] Kansas	L • 80-79	13,806	02/28/2009	[3] Oklahoma	L • 78-63	11,574
01/13/2018	[2] West Virginia	W • 72-71	15,098	01/06/2002	Kansas State	W • 74-49	13,791	12/23/2006	Bucknell	W • 72-60	11,561
02/08/2014	[19] Oklahoma State	W • 65-61	15,098	12/17/2001	Louisiana-Lafayette	W • 89-72	13,713	01/20/2007	[5] Kansas	W • 69-64	11,469
01/01/2007	New Mexico	W • 70-68	15,098	12/22/2009	Stanford	W • 100-87	13,617	01/08/2005	[7] Oklahoma State	L • 76-66	11,456
12/28/2006	UNLV	L • 74-66	15,098	12/22/2001	Stetson	W • 101-47	13,609	02/13/2010	Texas A&M	L • 67-65	11,453
02/23/2002	Texas A&M	W • 74-53	15,098	01/29/2020	No. 12 West Virginia	W • 89-81	13,586	12/28/2018	UTRGV	W • 71-46	11,418
02/15/2003	[5] Oklahoma	L • 63-58	15,098	11/24/2001	Sam Houston State	L • 69-65	13,567	01/21/2017	Oklahoma State	L • 83-64	11,360
02/02/2002	Iowa State	W • 69-43	15,098	12/21/2019	UTRGV	W • 68-58	13,516		Texas A&M-Corpus Chris		11,352
01/26/2002	[6] Oklahoma	W • 92-79	15,098	01/31/2007	[22] Texas	L • 76-64	13,498	11/17/2023T	exas A&M-Corpus Chr	isti W • 73-64	11,336
01/19/2002	[6] Oklahoma State	W • 94-70	15,098	11/24/2019	Long Island	W • 96-66	13,286	03/06/2004	Iowa State	W • 72-58	11,285
01/14/2002	Texas	L• 74-71•0T	15,098	02/07/2018	Iowa State	W • 76-58	13,221	01/16/2008	[10] Texas A&M	W • 68-53	11,268
03/05/2005	[20] Oklahoma	L• 74-54	15,078	11/26/2001	UTEP	W • 81-56	13,093	03/01/2008	[5] Texas	W • 83-80	11,184
11/19/1999	Indiana	L• 68-60	15,050	02/12/2020	TCU	W • 88-42	13,050	02/12/2000	Baylor	W • 79-68	11,161
01/15/2005	Texas A&M	W • 70-56	15,048	01/29/2005	Nebraska	W • 84-68	13,049	01/28/2017	LSU	W • 77-64	11,056
01/19/2004	[11] Oklahoma	W • 67-47	15,018	01/10/2004	Oklahoma State	W • 83-62	13,043	02/05/2003	Nebraska	W • 75-49	11,008
03/01/2003	[5] Texas	L• 76-71	15,018	11/15/2022	Louisiana Tech	W • 64-55	13,027	02/07/2009	Baylor	W • 83-76	10,962
01/24/2007	[6] Texas A&M	W • 70-68	15,011	02/11/2023	[12] Kansas State	W • 71-63	12,973	02/10/2001	Texas A&M	L • 72-70	10,931
02/16/2022	[7] Baylor	W • 83-73	14,923	11/08/2023	A&M-Commerce	W • 73-46	12,930	02/24/2007	Oklahoma State	W • 59-57	10,898
01/13/2024	Kansas State	W • 60-59	14,856	03/03/2018	TCU	W • 79-75	12,871	12/01/2012	[9] Arizona	L • 85-57	10,782
01/14/2022	Oklahoma State	W • 78-57	14,853	02/4/2019	West Virginia	W • 81-50	12,831	01/23/2016	[6] West Virginia	L • 80-76	10,732
02/12/2022	TCU	W • 82-69	14,810	12/29/2017	[18] Baylor	W • 77-53	12,827	12/27/2011	Cal State Bakersfield	W • 74-58	10,678
01/27/2020	[15] Kentucky	L • 76-74 (OT)	14,763	01/16/2016	[22] Baylor	L • 63-60	12,827	01/29/2000	[18] Oklahoma	L• 78-61	10,624
02/19/2020	Kansas State	W • 69-62	14,695	03/03/2003	[7] Kansas	L• 65-56	12,821	02/21/2009	Texas A&M	L • 79-73	10,551
11/30/2022	Georgetown	W • 79-65	14,649	12/7/2022	Nicholls	W • 78-71	12,682	01/06/2007	Oklahoma	W • 68-54	10,550
2/16/2019	Baylor	W • 86-61	14,598	11/24/2021	Omaha	W • 96-40	12,670	01/01/2004	Minnesota	W • 90-73	10,524
01/22/2022	West Virginia	W • 78-65	14,556	02/18/2014	[8] Kansas	L• 64-63	12,667	01/29/2003	Colorado	W • 66-56	10,485
02/17/2016	[3] Oklahoma	W • 65-63	14,471	03/01/2017	Texas	W • 67-57	12,643	11/16/2001	William & Mary	W • 75-55	10,444

HEAD COACH GRANT McCASLAND



A proven winner who began his career as the Texas Tech men's basketball Director of Operations from 1999-2001, Grant McCasland returned to Lubbock as the 19th head coach in Red Raider history after stacking success at various levels for nearly 25 years. Director of Athletics Kirby Hocutt announced the hiring on March 31, 2023 along with a six-year contract.

Most recently at the University of North Texas for six seasons, McCasland is 211-89 as a head coach after leading the Mean Green to a 31-7 record this season and the National Invitation Tournament Championship. His teams have led the nation in scoring defense the past two seasons after limiting opponents to just 55.7 points per game in both seasons. UNT held 27 of its 38 opponents under 60 points this season.

"We're excited to welcome in the next era of Red Raider Basketball under the leadership of Coach McCasland," Hocutt said. "This position received tremendous interest nationally as we firmly believe this program is one of the best jobs in college basketball. Our search committee was immediately impressed not only by Coach McCasland and his ability to win at every level of college basketball, all while creating a positive culture built upon toughness, but also his passion for Texas Tech and his vision for our basketball program. We are pleased to welcome Coach McCasland, his wife, Cece, and their entire family back home to Texas Tech."

McCasland started his coaching career as the Texas Tech Director of Operations for two seasons under head coach James Dickey and took his first head coaching job at Midland College where he would win a NJCAA National Championship in 2007. The Red Raiders will be the 46-year-old McCasland's fifth head coaching job in a journey back to Texas Tech which includes leading Midland College from 2004-09, two years as the head coach at Midwestern State (2009-11), five seasons as an assistant coach at Baylor (2011-16), and one as the head coach at Arkansas State (2016-17) before amassing an impressive 135-65 (.675) record at UNT.

An Irving, Texas native, McCasland is a Baylor graduate who played for the Bears from 1995-99 as a walk-on. He earned Academic All-Big 12 honorable-mention honors as a senior and graduated from Baylor in 1999 with a degree in entrepreneurship and management before getting his master's from Texas Tech in 2001.

At North Texas, McCasland led the Mean Green to three straight Conference USA titles (2020, 2021, 2022), their first NCAA Tournament

victory, first NIT victories, most single-season victories, and most single-season league victories in program history among other achievements. Along with leading the nation by limiting teams to only 55.7 points per game, UNT ranked seventh nationally by holding opponents to 39.2 percent shooting.

During his final season in Denton, McCasland led UNT to a program-record 31 wins after winning the 2023 NIT Championship with a 68-61 victory over UAB in Las Vegas. The Mean Green were second in the C-USA standings with a 16-4 conference record and a 14-2 record on their home court. The program advanced to the NIT Finals with wins over Alcorn State, Sam Houston, Oklahoma State and Wisconsin to set up its matchup against UAB. The Mean Green earned the postseason championship by jumping out to a 37-27 halftime lead and limiting UAB to only 35.6 shooting throughout the night — capping the season with another dominant defensive performance. The Mean Green reached the NIT finals with a 56-54 win over Wisconsin in the semifinals by holding the Badgers scoreless over the final nine minutes of play and to only 13 second-half points. UNT trailed 41-29 at halftime before locking down on defense and limiting Wisconsin to only 24.0 percent shooting in the second half with its final basket coming with 9:07 still on the clock.

McCasland was named the 2020 C-USA Coach of the Year and has recruited and led UNT men's basketball student-athletes to 19 all-league honors, including two Conference USA Player of the Year selections in Javion Hamlet (2020) and Tylor Perry (2023). The Mean Green won the C-USA regular-season championship in 2020 and 2022 along with winning the C-USA Tournament in 2021. He led UNT to a 12-3 record in postseason games with the program having never won a postseason game before his arrival.

Under McCasland, UNT won its first NCAA Tournament game in programhistory with a 78-69 overtime victory over Purdue on March 19, 2021. It was the program's fourth trip to the NCAA Tournament and its first since 2010. They earned their highest ever seeding in a NCAA Tournament with a No. 13 seed and their victory over the No. 20-ranked Boilermakers was their first AP Top 25 win since 1972. They earned the bid into the NCAA Tournament after securing the 2021 C-USA Tournament championship. The Mean Green won four games in four days to win their first league tournament title in 11 years and their first since joining C-USA.

FULL BIO ON TEXASTECH.com

PERSONAL

• Family: Wife Cece; daughters Amaris and Jersey; sons Jett and Beckett

EDUCATION

• College: Baylor, 1999 (B.S.); Texas Tech, 2001 (M.S.)

COACHING EXPERIENCE

- 1999-2001: Texas Tech, director of operations
- 2001-03: Northeastern JC, assistant coach
- 2004-09: Midland College, head coach
- 2009-11: Midwestern State, head coach
- 2011-16: Baylor, assistant coach
- 2016-17: Arkansas State, head coach
- 2017-23: North Texas, head coach
 2023-Current: Texas Tech, head coach

RECORD BY SEASON (227-95 overall)

2009-10: Midwestern State, 31-3, 10-2 LSC 2010-11: Midwestern State, 25-9, 9-5 LSC 2016-17: Arkansas State, 20-12, 11-7 SBC 2017-18: North Texas, 20-18, 8-10 C-USA 2018-19: North Texas, 21-12, 8-10 C-USA 2019-20: North Texas, 20-11, 14-4 C-USA 2020-21: North Texas, 18-10, 9-5 C-USA 2021-22: North Texas, 18-10, 9-5 C-USA 2021-22: North Texas, 31-7, 16-4 C-USA 2022-23: North Texas, 31-7, 16-4 C-USA 2023-24: Texas Tech, 16-6, 5-4 Big 12

POSTSEASON EXPERIENCE

- 2004-05 NJCAA, Elite Eight (Midland)
- 2006-07 NJCAA, National Champions (Midland)
- 2008-09 NJCAA, Finals (Midland)
- 2009-10 NCAA Division II, Elite Eight (Midwestern State)
- 2010-11 NCAA Division II, Elite Eight (Midwestern State)
- 2011-12 NCAA, Elite Eight (Baylor)
- 2012-13 NIT, champions (Baylor)
- 2013-14 NCAA, Sweet 16 (Baylor)
- 2014-15 NCAA, First Round (Baylor)
- 2015-16 NCAA, First Round (Baylor)
- 2017-18 CBI Champions (North Texas)
- 2020-21 NCAA Tournament, Round of 32 (North Texas)
- 2021-22 NIT Second Round (North Texas)
- 2022-23 NIT Champions (North Texas)





BIG 12 CONFERENCE

2023-24 MEN'S BASKETBALL

Conference Standings

Week I4, February 6 | Joni Lehmann | 469-524-1022 | joni@Bigl2Sports.com

	Confe	rence			O veral	I					Versus	Top 25
	W-L	Pct.	Home	Away	W-L	Pct.	Home	Away	Neutral	Streak	Top 10	Top 25
Houston	7-3	.700	5-0	2-3	20-3	.870	13-0	3-3	4-0	WI	0-1	2-1
Baylor	6-3	.667	4-1	2-2	17-5	.773	12-1	2-2	3-2	W3	-	3-1
Iowa State	6-3	.667	4-0	2-3	17-5	.773	13-0	3-3	1-2	WI	2-0	3-4
Kansas	6-4	.600	5-0	1-4	18-5	.783	12-0	2-4	4-1	LI	4-1	5-2
TCU	5-4	.556	3-2	2-2	16-6	.727	10-2	4-2	2-2	LI	2-2	4-3
Texas Tech	5-4	.556	3-1	2-3	16-6	.727	11-1	2-4	3-1	L3	0-1	3-3
Oklahoma	5-5	.500	3-2	2-3	17-6	.739	12-2	2-3	3-1	WI	0-1	2-3
Kansas State	5-5	.500	4-1	1-4	15-8	.652	12-2	2-4	1-2	WI	2-1	2-5
Cincinnati	4-5	.444	2-2	2-3	15-7	.682	12-2	3-4	0-1	WI	0-1	3-4
BYU	4-5	.444	2-2	2-3	16-6	.727	11-2	2-4	3-0	LI	0-1	2-3
UCF	4-5	.444	3-2	1-3	13-8	.619	10-4	1-4	2-0	WI	1-1	2-4
Texas	4-6	.400	1-4	3-2	15-8	.652	10-4	3-3	2-1	LI	1-3	3-5
West Virginia	3-6	.333	3-2	0-4	8-14	.364	8-6	0-4	0-4	LI	1-1	2-4
Oklahoma State	2-8	.200	2-3	0-5	10-13	.435	9-5	0-6	1-2	LI	0-3	0-5

Time

THIS WEEK'S SCHEDULE

Monday, February 5

at K-State 75, No. 4/4 Kansas 70 (OT) (ESPN)

Tuesday, February 6

at No. 5/5 Houston 79, Oklahoma State 63 (ESPN2) No. 14/14 Iowa State 70, at Texas 65 (LHN) at Oklahoma 82, No. 21/19 BYU 66 (Big I2 Now on ESPN+) at No. 13/13 Baylor 79, No. 23/23 Texas Tech 73 (ESPN)

Saturday, February 10

Saturday, February IU	
TCU at No. 14/14 Iowa State (ESPN2)	1:00 p.m. CT
West Virginia at Texas (LHN)	2:00 p.m. CT/3:00 p.m. ET
No. 5/5 Houston at Cincinnati (ESPN2)	3:00 p.m. CT/4:00 p.m. ET
UCF at No. 23/23 Texas Tech (Big I2 Now on ESPN+)	3:00 p.m. CT/4:00 p.m. ET
No. I3/I3 Baylor at No. 4/4 Kansas (ESPN)	5:00 p.m. CT
Oklahoma State at Oklahoma (Big I2 Now on ESPN+)	6:00 p.m. CT
K-State at No. 2I/I9 BYU (ESPN2)	9:00 p.m. CT/8:00 p.m. MT

Rankings listed as AP/Coaches

TEAM VS. TEAM RESULTS

		_		_			_		_					
	BU	BYU	UCF	UC	UH	ISU	KU	K-State	OU	OSU	TCU	UT	TTU	WVU
BU	-	W	W	W		W		L		W	L	L	W	
BYU	L	-	W	L	L	W			L			W	L	W
UCF	L	L	-	L	L		W	L	W			W		W
UC	L	W	W	-			L		L		W	L	W	L
UH		W	W		-	L	L	W		W	L	W	W	W
ISU	L	L			W	-	W	W	L	W	W	W		
KU			L	W	W	L	-	L	W	ww	W			L
K-State	W		W		L	L	W	-	L	WL			L	W
OU		W	L	W		W	L	W	-		L	L	L	W
OSU	L				L	L	LL	LW		-	L		L	W
TCU	W			L	W	L	L		W	W	-	L	W	
UT	W	L	L	W	L	L			W		W	-	L	L
TTU	L	W		L	L			W	W	W	L	W	-	
WVU		L	L	W	L		W	L	L	L		W		-

CONFERENCE NEWS & NOTES

- To celebrate the start of Black History Month, the Big I2 Conference is partnering with Muhammad Ali Enterprises to introduce an Ali-inspired shooting
 shirt. Each Big I2 men's and women's basketball team will don the shooting
 shirt during warmups of select games in February. Each shooting shirt prominently features Ali's celebrated mantra, "If your dreams don't scare you, they
 aren't big enough."
- College GameDay Covered by State Farm will broadcast live at Allen Fieldhouse on Saturday, Feb. IO in advance of the Baylor at Kansas matchup. This will mark the third-straight season and I2th time that ESPN's College GameDay will broadcast from historic Allen Fieldhouse. The one-hour basketball College GameDay show will begin at IO a.m. CT.
- The Big I2 has the lowest NET average ranking among conferences at 45.6, almost I7 points less than the second-best league.
- The Big I2 is the only conference with IO of the top 36 and I2 of the top 83 teams in the NET rankings: I. Houston, 7. BYU, IO. Kansas, II. Iowa State, I5. Baylor, 30. Cincinnati, 3I. Texas, 32. Oklahoma, 33. Texas Tech, 36. TCU, 67. UCF, 83. K-State, I39. Oklahoma State and I44. West Virginia.
- In Ken Pom ratings, the Big I2 has eight of the top 26 defensive teams: I. Houston, 5. Iowa State, 9. UCF, I6. Cincinnati, I9. Kansas, 22. Oklahoma, 23. BYU and 26. K-State.
- The Big I2 has I2 teams in the top 62 of ESPN's Power Index: I. Houston, 8. lowa State, I4. BYU, I5. Kansas, I6. Baylor, 2I. Texas, 23. TCU, 26. Cincinnati, 27. Oklahoma, 32. Texas Tech, 55. UCF and 62. K-State.
- The Big I2 has I0 of the top II teams and all in the top 28 for ESPN's Remaining Strength of Schedule: I. Oklahoma State, 2. Kansas, 3. Baylor, 4. K-State, 5. West Virginia, 7. UCF, 8. Oklahoma, 9. Houston, I0. Iowa State, II. Cincinnati, I5. Texas, I7. Texas Tech, 20. TCU and 28. BYU.
- The Big I2 leads the nation in ranked teams for the IIth consecutive week (since Nov. 27). The Feb. 4 rankings are No. 4/4 Kansas, No. 5/5 Houston, No. I3/I3 Baylor, No. I4/I4 Iowa State, No. 2I/I9 BYU and No. 23/23 Texas Tech. TCU, Oklahoma and Texas received votes. Kansas is one of just three teams nationally with at least five wins over top 25 teams.
- 27 of 6I conference games (44.3%) have been decided by 5 or fewer points, second nationally and the highest percentage of the six major leagues.

 Notes continued on page 5 -

Instagram.com/bigl2conference @Bigl2Conference #Bigl2MBB

TEXAS TECH • NATIONAL & BIG 12 STAT RANKINGS THROUGH FEB. 8, 2024

Statistic	National (Conference	Value National Leader	Value Londor	Value
Statistic	Rank	Rank	Value National Leader	Leader	value
Assist/Turnover Ratio (351 ranked)	61	5	1.40 Virginia	1.89 BYU	1.81
Assists Per Game (351 ranked)	78	8	15.1 Kansas	20.7 Kansas	20.7
Bench Points per game (351 ranked)	246	10	17.59 Cornell	37.90 BYU	31.68
Blocks Per Game (351 ranked)	240	12	3.0 App State	7.1 UCF	5.5
Effective FG pct (351 ranked)	60	5	0.541 Indiana St.	0.611 BYU	0.566
Fastbreak Points (351 ranked)	227	12	8.82 TCU	20.82 TCU	20.82
Field Goal Percentage (351 ranked)	83	8	46.4 Wright St.	53.6 Kansas	51.0
Field Goal Percentage Defense (351 ranked)	148	10	42.8 Houston	37.1 Houston	37.1
Fouls Per Game (351 ranked)	21	1	14.3 Creighton	11.3 Texas Tech	14.3
Free Throw Attempts Per Game (351 ranked)	177	8	19.2 High Point	27.3 lowa St.	23.5
Free Throw Percentage (351 ranked)	16	1	77.5 Villanova	81.6 Texas Tech	77.5
Free Throws Made Per Game (351 ranked)	112	7	14.9 High Point	21.2 Baylor	16.7
Rebound Margin (351 ranked)	188	13	0.9 Arizona	12.1 Cincinnati	9.7
Rebounds (Defensive) Per Game (351 ranked)	253	12	24.45 UT Martin	30.96 Kansas	28.78
Rebounds (Offensive) Per Game (351 ranked)	223	11	9.91 Texas A&M	18.27 Houston	14.70
Rebounds Per Game (351 ranked)	256	14	34.36 Florida	44.50 Cincinnati	41.36
Scoring Defense (351 ranked)	97	10	68.9 Houston	54.4 Houston	54.4
Scoring Margin (351 ranked)	73	9	7.9 Houston	19.5 Houston	19.5
Scoring Offense (351 ranked)	103	8	76.8 Kentucky	89.7 Baylor	83.7
Steals Per Game (351 ranked)	261	13	5.9 UTEP	11.7 lowa St.	11.0
Three Point Attempts Per Game (351 ranked)	128	4	23.3 North Florida	33.4 BYU	33.0
Three Point Percentage (351 ranked)	23	2	37.6 Kentucky	41.1 Baylor	40.3
Three Point Percentage Defense (351 ranked)	233	13	34.0 N.C. Central	25.8 Oklahoma	28.3
Three Pointers Per Game (351 ranked)	60	3	8.8 North Florida	12.1 BYU	12.0
Turnover Margin (351 ranked)	103	5	1.3 Houston	7.6 Houston	7.6
Turnovers Forced Per Game (351 ranked)	177	10	12.09 UTEP	19.13 lowa St.	18.09
Turnovers Per Game (350 ranked)	81	2	10.8 Virginia	8.4 Houston	8.9
Winning Percentage (350 ranked)	45	6	72.7 Grand Canyon	91.3 Houston	87.0
			Purdue	91.3	
			UConn	91.3	

e Toussaint op Isaacs e Toussaint op Isaacs e Toussaint op Isaacs e Toussaint op Isaacs arren Washington arren Washington	149 289 106 216 101 209	20 12 18 11	1.44	Bruce Thornton, Ohio St.	4.22	Conference Leader Aly Khalifa, BYU	3.48
e Toussaint pp Isaacs e Toussaint pp Isaacs arren Washington arren Washington	106 216 101 209	12 18 11	95				
pp Isaacs e Toussaint pp Isaacs arren Washington arren Washington	216 101 209	18 11					
e Toussaint op Isaacs arren Washington arren Washington	101 209	11	79	Isaiah Stevens, Colorado St.	168	Dajuan Harris Jr., Kansas	154
op Isaacs arren Washington arren Washington	209						
arren Washington arren Washington		17	4.3 3.6	Elijah Hawkins, Minnesota	7.7	Dajuan Harris Jr., Kansas	6.7
arren Washington		3		Isaiah Cozart, Eastern Ky.	95	Ibrahima Diallo, UCF	41
0	71	3		Isaiah Cozart, Eastern Ky.		Ibrahima Diallo, UCF	1.95
arrion Williams	146	3		Vonterius Woolbright, Western Caro.		Hunter Dickinson, Kansas	1.33
e Toussaint	486	24		Enrique Freeman, Akron	20		13
arren Washington	486	24	1	Limquo i rooman, riidon			
p Isaacs	53	1	322	Tommy Bruner, Denver	449	Pop Isaacs, Texas Tech	322
				Jonathan Mogbo, San Francisco	68.6	KJ Adams, Jr., Kansas	63.0
p Isaacs	246	8	120	Tommy Bruner, Denver	192	Hunter Dickinson, Kansas	184
p Isaacs	186	6	104	Zach Edey, Purdue	239	Kevin McCullar Jr., Kansas	138
e Toussaint	245	9	97	-			
e Toussaint	86	5		DJ Davis, Butler	96.2	Javian McCollum, Oklahoma	92.8
p Isaacs			-				
p Isaacs				Kezza Giffa, High Point	179	Kevin McCullar Jr., Kansas	111
		-					
				Kareem Thompson, Oral Roberts	38:33	Tylor Perry, Kansas St.	36:24
'				Tommy Bruner Denver	608	Hunter Dickinson, Kansas	434
	-	•		, ,			19.5
	- 1						256
arrion Williams		8	147	Ellique i Teeman, Akton	230	Fiunter Dickinson, Nansas	230
	I	- 1		Vonterius Woolbright, Western Caro.	9.88	Hunter Dickinson, Kansas	8.52
arrion Williams	231	7		romana rradiangm, rradiam dara	0.00	Transcor Brothingon, Harroad	0.02
arren Washington	179	9	2.33	Drew Cisse, Western III.	4.74	Sam Godwin, Oklahoma	3.14
arrion Williams	321	17	1.95				
arren Washington	118	3		Enrique Freeman, Akron	13.0	Hunter Dickinson, Kansas	11.1
arrion Williams	224	8	• • • •				
				,	1		65
				,			3.10
p Isaacs	44	4	169	Tyler Thomas, Hofstra		, ,,	194
p Isaacs		-		, ,	1	· '	38.7
p Isaacs		4		Tyler Thomas, Hofstra	3.70	LJ Cryer, Houston	2.96
	-	-					
p Isaacs		- 1		Jalen Blackmon, Stetson	86	LJ Cryer, Houston	68
iarice McMillian	222	8	47	Manakasi wa Marallasi alia Maraka		Karda MaQallan In IX	
							2
					2		
pp pe e pp pp aur aur aur aur aur	o Isaacs o Isaacs Toussaint Isaacs o Isaacs o Isaacs orren Washington rion Williams rren Washington rion Williams o Isaacs o Isaacs o Isaacs o Isaacs	Isaacs 246 Isaacs 186 Toussaint 245 Toussaint 245 Toussaint 245 Toussaint 150 Isaacs 137 Toussaint 211 Isaacs 238 Isaacs 116 Isaacs 117 Isaacs 118 Isaacs 119 Iren Washington 154 Iren Washington 179 Iren Washington 179 Iren Washington 179 Iren Washington 179 Iren Washington 18 Iren Washington 118 Iren Washington 118 Isaacs 44 Isaacs 44 Isaacs 44 Isaacs 10 Isaacs 10	Section Sect	Disaacs 246 8 120 Disaacs 186 6 104 Toussaint 245 9 97 Toussaint 245 9 97 Toussaint 245 9 97 Toussaint 245 9 97 Disaacs 174 10 81.7 Disaacs 137 6 85 Toussaint 150 8 83 Toussaint 211 8 32:49 Disaacs 238 10 32:31 Disaacs 116 4 381 Disaacs 116 4 381 Disaacs 110 4 17.3 Disaacs 110 4 17.3 Disaacs 179 9 2.33 Tren Washington 179 9 2.35 Tren Washington 118 3 7.6 Tren Washington 118 3 7.6 Tren Washington 118 3 7.6 Disaacs 44 4 169 Disaacs 44 4 169 Disaacs 93 3 33.1 Disaacs 89 4 2.55 Disaacs 89 4 2.55 Disaacs 101 4 56 Disaacs 101 4 56 Disaacs 101 4 56 Disaacs 101 4 56 Disaacs 101 7 2.14 Disaa	Jonathan Mogbo, San Francisco	Jonathan Mogbo, San Francisco 68.6 Jonathan Mogbo, San Francisco 69.2 Jonathan Mogbo, San Francisco 69.8 Jonathan Mogbo, San Fancisco 69.8 Jonathan Mogbo, San Fancisco 69.8 Jonathan Mogbo, Sance 69.8 Jonathan Mogbo, Sance 69.8 Jonathan Mogbo, Salte 69.9 Jonathan Mogbo, Salte 69.8 Jonathan Mogbo, Salte 69	Jonathan Mogbo, San Francisco 68.6 KJ Adams, Jr., Kansas Jonathan Mogbo, San Francisco 192 Hunter Dickinson, Kansas Jonathan Mogbo, San Francisco 192 Hunter Dickinson, Kansas Jonathan Mogbo, San Francisco 192 Hunter Dickinson, Kansas 193 Hunter Dickinson, Kansas 194 Hunter Dickinson, Kansas 194 Hunter Dickinson, Kansas 195 Hunter 196.2 Javian McCullar Jr., Kansas 195 Hunter 196.2 Javian McCullar Jr., Kansas 195 Hunter 196.2 Javian McCullar Jr., Kansas 195 Hunter Dickinson, Kansas 195

	TFΔM	POINTS • ALL GAME	\$		GAME - INI	DIVIDUAL • ASSISTS	ALL GAMES		GAM	AF . INIDI	VIDIIAI . DERAI	INDS • ALL GAMES	
AME •		OPPONENT	DATE	RESULT	GAME • INI ASST	PLAYER	OPPONENT	DATE	JAN	REB	PLAYER	OPPONENT	Di
12		Texas [SWC]	02/20/2004	W • 128-125	1. 14	Stan Bonewitz	vs. [21] Fresno State	12/21/1996	1.	27	Jim Reed	at Texas	الع 02/14/1
12		at Baylor [SWC]	02/11/1995	W • 122-91	2. 13	John Roberson	at Texas A&M • B12	01/28/2009	- ''	27	Jim Reed	at Eastern New Mexico	01/27/1
11		UNC Ashville	11/19/2004	W • 119-55	13	Stan Bonewitz	vs. New Mexico State	12/27/1996	3.	26	Jim Reed	at Furman	12/17/1
11		Texas Wesleyan	11/30/1981	W • 119-89	13	Mark Davis	TCU • SWC	02/04/1995	4.	24	Jim Reed	Hardin-Simmons • BC	02/28/1
11		Houston Baptist	01/29/1992	W • 118-53	5. 12	Joe Toussaint	at Butler	11/30/2023	5.	23	Jim Reed	New Mexico State • BC	02/13/1
11	17	Oral Roberts	02/15/1993	W • 117-99	12	John Roberson	at Iowa State • B12	01/26/2011		23	Jim Reed	Hardin-Simmons • BC	03/03/1
11	17	at Texas [SWC]	02/19/1966	W • 117-86	12	John Roberson	at Texas A&M • B12	01/30/2010		23	Eugene Carpen	ter Arizona State • BC	02/01/1
11	17	UTEP [BC]	02/27/1956	W • 117-90	12	Mark Davis	at Texas A&M • SWC	03/05/1994		23	Will Flemons	Houston • SWC	02/14/1
11	16	Houston Baptist	11/29/1994	W • 116-82	9. 11	Bryant Moore Chris Clarke	SMU • SWC vs. Houston Baptist	02/02/1991 11/13/2019	9.	22	Rick Bullock	Adams State	12/02/1
11	15	Baylor [SWC]	01/04/1966	W • 115-77	11	Drew Coffman	Northern Colorado	01/04/2005		22	Bob Glover	Arizona	12/06/19
11	14	McMurry	12/02/1965	W • 114-70	11	Nick Valdez	[6] Oklahoma State • B12	01/19/2002		22	Eugene Carpen	ter New Mexico State • BC	02/29/1
11	13	Arizona State [BC]	02/01/1956	W • 113-63	11	Jamal Brown	UTEP	12/05/2000		22	Eugene Carpen	ter vs. Loyola-New Orleans	12/29/1
11		Houston Christian	12/21/2022	W • 111-67	11	Jamal Brown	at Louisiana-Lafayette	11/25/2000		22	Jim Reed	McMurry	12/01/1
11		vs. [21] Fresno State	12/21/1996	W • 111-101	11	Rayford Young	New Mexico State	11/25/1998		21	Will Flemons	vs. Baylor • SWC	03/12/1
11	11	South Dakota State	12/01/1979	W • 111-75	11	Jason Martin	Nicholls State	01/25/1995		21	Rick Bullock	Arkansas • SWC	02/12/1
IGLE	GAME	• TOTAL POINTS • A	LL GAMES • FRESHMAN		11	Mark Davis	Texas • SWC	02/20/1994		21	William Johnso		01/26/1
AYER		PTS	OPPONENT	DATE	11	Bryant Moore	Houston • SWC	02/25/1992		21	Bob Glover	Baylor • SWC	01/04/1
on Sa		31	at Baylor • SWC	03/06/1993	11	Bryant Moore	at Baylor • SWC	02/09/1991					
	ıghes	31	at Rice • SWC	02/22/1992	11	Sean Gay	Houston • SWC	01/11/1989	GAM		M • REBOUNDS •		
	person		lorthwestern State	12/29/2007	11	Kent Williams	TCU • SWC-T at TCU	02/25/1980		REB		OPPONENT	D
	olbert		al State Bakersfield	12/27/2011	10 10	John Roberson John Roberson	at [2] Oklahoma • B12	12/08/2009 02/14/2009	1.	52		Missouri	01/13/2
	olbert	27	at TCU	12/06/2011	- 10 - 10	Kasib Powell	vs. [3] Texas • B12-T	03/14/2009	2.	49		at Nebraska	01/30/2
	Ramse		Long Island	11/24/2019	10	Kasib Powell	83. [5] Texas • B12-1 Baylor • B12	03/14/2003	3.	47		Iowa State	01/20/2
	Ramse ulver	<u> </u>	at No. 3 Kansas	02/01/2020	10	Jamal Brown	at TCU	12/28/2000	4.	46		Oklahoma	03/02/2
	ulver s Ramse	26 ey 25	at West Virginia rs. Houston Baptist	2/26/2018 11/13/2019	10	Jamal Brown	Texas A&M-Corpus Christi	12/18/2000		46		at Missouri	01/24/2
	s Kamse ulver	25 25	Oklahoma State	1/23/2019	10	Stan Bonewitz	at Kansas State • B12	01/18/1997		46	a	t Kansas State	01/18/
ett C Isaa		25	Nicholls	1/23/2018	10	Jason Martin	vs. [25] North Carolina • NCAA			46		Colorado	01/11/
			LL GAMES - SOPHOMORE	12/0//2022	10	Jason Martin	Texas • SWC	01/28/1996	8.	45		Baylor	01/11/
YER		PTS	OPPONENT	DATE	10	Jason Martin	BYU	12/22/1995		45		Nebraska	01/29/
	gletary		exas A&M • B12 Tourny	03/11/2009	- 10	Lenny Holly	TCU • SWC	01/30/1993		45		at [16] Texas	01/25/
Bull		41 43 VS. I	TCU • SWC	02/02/1974	- 10	Bryant Moore	SIU-Edwardsville	01/26/1991		45		Colorado	01/29/
	aise	40	Wyoming	12/12/1964	- 10	Bryant Moore	vs. Nevada	11/25/1990		45		Baylor	01/02/
Nol			Arizona State • BC	02/14/1951	CAME.TI	EAM • ASSISTS • ALL	CAMES			45		at Baylor	02/15/
	very	35	at Texas • SWC	02/07/1970	-		PPONENT	DATE					
	Mounts		Arkansas • SWC	02/02/1960	1. 35		ast Central	11/20/2008	GAM		E THROWS MADE		
			LL GAMES • JUNIOR	02/02/1700	2. 31		Rice	12/16/2018		FTM		OPPONENT	[
YER		PTS	OPPONENT	DATE	3. 30		ouston Baptist	11/13/2019	1.	42		Houston • SWC-T	03/10/1
e Rus		42	Texas A&M • SWC	01/18/1977	_ 3. 30		ouston baptist IC-Asheville	11/13/2019	2.	41		Arizona • BC	02/06/
	Young	41	[24] Kansas • B12	02/13/1999	_ 30		aylor • B12	02/12/2002		41	a	t Arizona • BC	01/11/
Reed		41	at Furman	12/17/1954	_ 30		cholls State	12/14/1995	4.	40		isiana-Lafayette	12/06/1
rius Ja	ackson		at Nebraska • B12	02/18/2006	- 30		COOIS STATE	02/04/1995	5.	38		Arizona • BC	02/22/1
on Sa	sser	36	at TCU • SWC	03/04/1995	- 29		Stetson	12/22/2001	- 6.	37		Texas • SWC	02/20/1
on Sa	sser	36	TCU • SWC	02/04/1995	- 28		Carolina State	12/22/2001	-	37		UTEP • BC	02/27/1
IGLE	GAME	• TOTAL POINTS • A	LL GAMES • SENIOR		28		ern Kentucky	11/22/2008		37		Howard Payne	12/10/1
AYER		PTS	OPPONENT	DATE	- 28		UTRGV	12/10/2005	9.	36		homa State • B12	02/06/2
b Mal		50	at Texas • SWC	02/19/1966	- 28		11 Fresno State	12/21/1996		36		Missouri • B12	01/23/2
l Flen		47	Oral Roberts	02/15/1993	- 28	-	w Mexico State	12/29/1984		36		t Baylor • SWC	02/11/1
k Bull			at Arkansas • SWC	01/28/1976	- 28		TCU • SWC	01/12/1980		36	[20] Oklahoma	12/06/
b Mal		43	TCU • SWC	02/01/1966	- 27		ston Christian	12/21/2022	-				
b Mal		40	Texas A&M • SWC	02/15/1966	- 27		wa State • B12	01/26/2011			E THROWS MAD		
		NT FIELD GOALS MA			27		hern Colorado	01/04/2005		FTM	PLAYER	FTA OPPONENT	
	3FGM		DNENT	DATE	_ 27		homa State • B12	01/19/2002	1.		Martin Zeno	24 Missouri • B12	01/23/2
	16		nsas	02/25/2019	27		rie View A&M	12/10/1994	2.		Keenan Evans	20 Texas • B12	01/31/
	16		sheville Javica Stata	11/19/2004	27		ral Roberts	02/15/1993	_		Rayford Young	18 [24] Kansas • B12	02/13/
	16 15		lexico State louston	12/27/1996 12/28/2023		DAINT PIPE	CHARE ALL CARES				Del Ray Mounts	19 Arkansas • SWC	02/02/
	15 15		sas • B12	03/04/2009			S MADE • ALL GAMES	DATE			ugene Carpenter	20 Hardin-Simmons • BC	01/07/
	15		n Baptist	03/04/2009	3FGM		OPPONENT	DATE	-	16	Rayford Young	18 Texas State	12/21/
	14		lanova	11/22/2023	_ <u>1. 9</u> 2. 8	Alan Voskuil Chance McMillian	[9] Kansas • B12	03/04/2009 11/30/2023		16	Mike Russell	17 Texas A&M • SWC	01/18/
	14		rolina State	12/27/2022			at Butler			16	Dub Malaise	18 Texas A&M • SWC	02/15/
	14		Atlantic	12/19/2018	8	Alan Voskuil	Eastern Kentucky	11/22/2008		16	Dub Malaise	18 Texas • SWC	02/16/
	14		Kentucky	11/22/2008		Devaughtah Williams	at [14] Baylor • B12	03/06/2015		16	Dub Malaise	21 Nebraska	12/19/
	13		utler	11/30/2023	_ 4. 7 -	Lance Hughes	Houston • SWC	02/15/1995					
	13		on State	12/17/2022	7	Cory Carr	Rice • SWC	03/02/1996	GAM		VIDUAL • STEALS		
	13		CU	02/10/2020	7	Cory Carr	vs. New Mexico State	12/27/1996	1	STL	PLAYER	OPPONENT	11/26/2
				•	7	Cory Carr	at Missouri • B12	02/25/1997	1.	7 7	Josh Gray Ronald Ross	Jackson State at UTEP	11/26/2 12/04/2
ME-	·INDIV	/IDUAL • BLOCKS • /	LL GAMES		7	Stan Bonewitz	at Texas A&M • B12	02/21/1998		7	Nick Valdez	at UTEP	12/04/2
В	LK	PLAYER	OPPONENT	DATE	7	Jayson Mitchell	North Texas	12/01/1999		6	De'Vion Harmo		12/13/2
	8	Tariq Owens	Memphis	12/01/2018	- 7 -	Nathan Doudney	vs. [3] Texas • B12-T	03/14/2003		6	Nimari Burnett	Grambling	12/06/2
	7	Will Flemons	Texas A&M • SWC	01/31/1990	CAME	TEAM . CTEALS ATT	CAMEC			6	Jarrett Culver	Rice	12/16/2
	6	Daniel Batcho	Louisiana Tech	11/14/2022		TEAM • STEALS • ALL		DATE		6	Jaye Crockett	at West Virginia • B12	02/16/2
	6	Tariq Owens	Incarnate Word	11/6/2018			OPPONENT	12/07/2002	-	6	Nick Okorie	at [3] Kansas • B12	01/16/2
	6	Jaye Crockett	Texas A&M-Corpus Christi	01/02/2011			licholls State	12/07/2002	-	6	Martin Zeno	at [17] Oklahoma State • B1	
	6	Dior Lowhorn	UTEP	01/01/2006			lassachusetts	11/21/2003	_	6	Jarrius Jackson	Texas-Pan American	12/10/2
	6	Devonne Giles	at UTEP	12/04/2004			entral • Oklahoma	11/20/2008		6 6	Ronald Ross	Baylor • B12 San Diego State	02/03/2 03/21/2
	6	Tony Battie	Texas • B12	02/22/1997		18	Davidson	11/18/2003	_	6	Ronald Ross Andre Emmett	at [16] Oklahoma State • B1	
	6	Tony Battie	vs. Texas A&M • SWC-T	03/07/1996			ambling State	11/20/2012	_	6	Will Chavis	at Iowa State • B12	02/12/2
	6	Tony Battie	TCU • SWC	02/07/1996			thwestern State	12/29/2007		6	Andre Emmett	Nicholls State	12/07/2
	-	• BLOCKS • ALL GAN					UC Riverside	11/10/2007		6	Jason Sasser	at BYU	12/17/1
	BLK		NENT	DATE		16	UTRGV	12/10/2005		6	Lance Hughes	[19] Wisconsin	12/11/1
		UPP			1	16	at UTEP	11/30/2002		6	Jeff Taylor	Arkansas • SWC	02/20/1
		Toyac	outhern	11/10/2012									
	12		outhern perdine	11/18/2013 12/22/1998	1	16 at 9	San Diego State	01/06/2003		6	Mike Édwards	vs. Houston • SWC-T	03/02/

SEASON - SO	CORING AVERAGE •	ALL GAME	s				CEA	SON • INDIVIDUAL •	BIOCKS - ALL CAM	FS			ANNIIAI	TEAM POINT	ΓS • Δ11	GAMES		SW	C ONI
PLAYE			CL	GAMES	PTS	AVG	JLA	PLAYER	SEASON	GAMES	BPG	BLK	SEASON	GAMES	PTS	PPG	GAMES	PTS	PP
l Greg Lo			Sr.	26	636	24.5	1	Tariq Owens	2018-19	38	2.40	92	1957-58	23	1653	71.9	14	975	69
2 Dub Ma			Jr.	23	547	23.8	2	Tony Battie	1996-97	28	2.54	71	1958-89	24	1600	66.7	14	896	64
3 Cory Ca 4 Cory Ca			Sr. Jr.	27 28	628 646	23.3	3	Brodney Kennard	1999-2000	28	2.46	69	1959-60	24	1589	66.2	14	925	66
Rick Bu			Sr.	31	708	22.8	- 4 5	Tony Battie Devonne Giles	1995-96 2004-05	30	2.27 1.70	68 56	1960-61 1961-62	25 27	1897 1919	75.9 71.1	14 14	983	78 70
5 Jim Ree			Jr.	25	558	22.3	6	Andy Ellis	2001-02	32	1.72	55	1962-63	23	1618	70.3	14	1032	
7 Mike Ru	ussell 1976-7	7 F	Jr.	29	643	22.2	7	Devonne Giles	2003-04	34	1.50	51	1963-64	23	1961	85.3	14	1189	
Gene Kı			Sr.	26	572	22.0	8	Zach Smith	2015-16	32	1.47	47	1964-65	23	2000	87.0	14	1242	88
	mmett 2002-0		Jr.	34	741	21.8	9	Zach Smith	2014-15	31	1.45	45	1965-66	24	2086	86.9	14	1251	89
10 Dub Ma 11 Rick Bu			Sr. So.	24 26	515 557	21.5	10	D'Walyn Roberts Zach Smith	2009-10 2016-17	34	1.29	44 43	1966-67 1967-68	24	1639 1674	68.3 69.8	14 14	984 981	70 70
12 Rick Bu			Jr.	23	480	20.9	. ''	Mark Davis	1993-94	28	1.54	43	1967-68	24	1821	75.9	14	997	71
Gene Kı			Jr.	24	501	20.9	13	Zhaire Smith	2017-18	37	1.14	42	1969-70	24	1771	73.8	14	1054	75
Jim Ree	ed 1955-5	6 F	Sr.	22	460	20.9		Rick Bullock	1974-75	23	1.83	42	1970-71	26	2065	79.4	14	1133	
15 Andre E			Sr.	34	701	20.6	15	Dejan Kravic	2013-14	32	1.28	41	1971-72	26	2082	80.1	14	1079	77
Jason S			So.	28	576	20.6		Dejan Kravic	2012-13	31	1.32	41	1972-73	27	1916	71.0	14	1002	
7 Jarrius .	Jackson 2005-0	6 G	Jr.	32	657	20.5		Rick Bullock	1973-74	26	1.58	41	1973-74	26	1994	76.7	14	1111	79
EASON • 3-	POINT FIELD GOAL	PERCENT	AGE • A	LL GAMES	;		SE/	SON - INDIVIDUAL -	ASSISTS PER GAM	E• ALL GAMES	5		1974-75 1975-76	26 31	1874 2379	72.1 76.7	14 16	995 1295	71 80
PCT	PLAYER		SON	GAMES		3FGA	_	PLAYER	SEASON	GAMES		ASSISTS	1976-77	29	2096	72.3	16	1142	
.500	Alan Voskuil		17-08	31	67	134	_ 1	John Roberson	2008-09	33	6.42	212	1977-78	29	2044	70.5	16	1085	
.477	Lance Hughes Stan Bonewitz		12-93 16-97	28 28	31 62	65 134	2	Jamal Brown Bryant Moore	2000-01	28 29	6.25	175	1978-79	30	2222	74.1	16	1172	73
.461	Todd Duncan		8-89	28	65	141	- 3	Jason Martin	1991-92 1995-96	32	6.17 5.69	179 182	1979-80	29	2007	69.2	16	1038	
.460	David Tairu		19-10	35	29	63	5	John Roberson	2009-10	35	5.43	190	1980-81	28	1781	63.6	16	968	60
.459	Davide Moretti	201	8-19	38	73	159	6	Stan Bonewitz	1996-97	28	5.39	151	1981-82 1982-83	28 31	2056 1953	73.4 63.0	16 16	1079 1048	
.459	Todd Duncan		7-88	28	67	146	7	Bryant Moore	1990-91	29	5.38	156	1983-84	29	1836	63.3	16	1090	
.458	Jarrius Jackson		14-05	33	44	96	8	Chris Clarke	2019-20	31	4.60	137	1984-85	31	2138	69.0	16	1059	
.448	Jarrius Jackson		15-06	32	73	163	9	Lenny Holly	1992-93	30	4.97	149	1985-86	31	1923	62.0	16	961	60
0 .440	James Ware	193	18-99	30	44	100	- 10 11	Kent Williams Paul Nolan	1979-80 1950-51	29 28	4.90 4.79	142	1986-87	29	1865	64.3	16	1008	
EASON • FI	REE THROW PERCE	NTAGE • AI	L GAM	ES • MIN:	100 FTA		12	Kasib Powell	2002-03	35	4.31	151	1987-88	28	1835	65.5	16	1031	64
PCT	PLAYER	SE/	SON	GAMES	FTM	FTA	13	Jarrett Culver	2018-19	38	3.70	142	1988-89	28 27	1946	69.5	16	1127	70
.924	Davide Moretti		8-19	38	97	105	14	Mark Davis	1994-95	30	4.73	142	1989-90 1990-91	31	1865 2058	69.1 66.4	16 16	1033	
.877	Rayford Young		8-99	25	100	114	SEA	SON • INDIVIDUAL •	STEALS • ALL GAMI	ES			1991-92	29	2186	75.4	14	1029	
.874	Aaron Ross		5-16	32 23	97	111		PLAYER	SEASON	GAMES	SPG	STL	1992-93	30	2405	80.2	14	1114	
.870	Gerald Myers Bubba Jennings		7-58 4-85	31	107	123 121	1	Ronald Ross	2004-05	33	2.61	86	1993-94	28	2336	83.4	14	1195	85
.861	Cory Carr		7-98	27	143	166	2	Matt Mooney	2018-19	38	1.84	70	1994-95	30	2664	88.8	14	1257	89
	Bubba Jennings		32-83	26	88	103	3	Andre Emmett	2002-03	34	1.88	64	1995-96	32	2629	82.2	14	1128	80
.854	bubba Jeninings	120				126	- 4	Jarrius Jackson	2003-04	34	1.82	62	ANNUIAL T	TEAM POINT	rs . All	GAMES		BIG 1	2 ON
.849	Keenan Evans		6-17	31	107		- 5		2012 12	21									
.849 .848	Keenan Evans Bubba Jennings	201 198	3-84	29	89	105	5	Josh Gray	2012-13	31		61 57					GAMES		PP
.849	Keenan Evans	201 198					5 6 7		2012-13 2018-19 2002-03	31 38 35	1.50	57	SEASON 1996-97	GAMES 28	PTS 2243	PPG 80.1	GAMES 16	PTS 1188	
.849 .848 0 .846	Keenan Evans Bubba Jennings Greg Lowery	201 198 197	3-84 70-71	29 26	89	105	6	Josh Gray Jarrett Culver	2018-19	38	1.50	57	SEASON	GAMES	PTS	PPG		PTS	
.849 .848 0 .846	Keenan Evans Bubba Jennings Greg Lowery	201 198 197 INDS • ALL	3-84 '0-71 . GAME	29 26	89 121	105 143	6 7 8 9	Josh Gray Jarrett Culver Ronald Ross Bryant Moore Sean Gay	2018-19 2002-03 1991-92 1985-86	38 35 29 31	1.50 1.60 1.90 1.74	57 56 55 54	1996-97 1997-98 1998-99	28 27 30	PTS 2243 2088 2109	PPG 80.1 77.3 70.3	16 16 16	PTS 1188 1194 1063	74 74 66
.849 .848 0 .846 EASON - IN PLAYEI	Keenan Evans Bubba Jennings Greg Lowery NDIVIDUAL • REBOT R SE	201 198 197 INDS • ALL	3-84 70-71 GAME	29 26 S SAMES	89 121 AVG	105 143 REB	6 7 8 9	Josh Gray Jarrett Culver Ronald Ross Bryant Moore Sean Gay Steve Smith	2018-19 2002-03 1991-92 1985-86 1981-82	38 35 29 31 28	1.50 1.60 1.90 1.74 1.89	57 56 55 54 53	SEASON 1996-97 1997-98 1998-99 1999-00	28 27 30 28	PTS 2243 2088 2109 1969	PPG 80.1 77.3 70.3 70.3	16 16 16 16	PTS 1188 1194 1063 1075	74 74 66 67
.849 .848 0 .846 EASON • IN PLAYEI	Keenan Evans Bubba Jennings Greg Lowery NDIVIDUAL • REBOU R SE Olen 19	201 198 197 INDS - ALL ASON I	3-84 '0-71 . GAME	29 26 S SAMES 28	89 121 AVG 17.57	105 143 REB 492	6 7 8 9 10 11	Josh Gray Jarrett Culver Ronald Ross Bryant Moore Sean Gay Steve Smith Jarrius Jackson	2018-19 2002-03 1991-92 1985-86 1981-82 2005-06	38 35 29 31 28 32	1.50 1.60 1.90 1.74 1.89 1.66	57 56 55 54 53	SEASON 1996-97 1997-98 1998-99 1999-00 2000-01	28 27 30 28 28	PTS 2243 2088 2109 1969 1918	PPG 80.1 77.3 70.3 70.3 68.5	16 16 16 16 16	PTS 1188 1194 1063 1075 1010	74 74 66 67 63
.849 .848) .846 EASON • IN PLAYEI	Keenan Evans Bubba Jennings Greg Lowery NDIVIDUAL - REBOI R SE Jelen 19 ed 19	201 198 197 INDS • ALL	3-84 70-71 GAME POS (29 26 S SAMES 28 25	89 121 AVG	105 143 REB	6 7 8 9	Josh Gray Jarrett Culver Ronald Ross Bryant Moore Sean Gay Steve Smith Jarrius Jackson Sean Gay	2018-19 2002-03 1991-92 1985-86 1981-82 2005-06 1987-88	38 35 29 31 28 32 27	1.50 1.60 1.90 1.74 1.89 1.66 1.89	57 56 55 54 53 53	SEASON 1996-97 1997-98 1998-99 1999-00 2000-01 2001-02	28 27 30 28 28 28 32	PTS 2243 2088 2109 1969 1918 2532	PPG 80.1 77.3 70.3 70.3 68.5 79.1	16 16 16 16 16 16	PTS 1188 1194 1063 1075 1010 1270	74 74 66 67 63 79
.849 .848 0 .846 EASON • IN PLAYEI Paul No Jim Ree Tony Ba Will Fle	Keenan Evans Bubba Jennings Greg Lowery NDIVIDUAL - REBOI R SE Jolen 19 ed 19 ettie 19 ettie 19 ettie 19	201 198 197 INDS • ALL ASON I 50-51 54-55 96-97	GAME CO-71 C GAME C C F C F	29 26 S SAMES 28 25 28 30	89 121 AVG 17.57 16.28 11.75 10.80	105 143 REB 492 407 329 324	6 7 8 9 10 11	Josh Gray Jarrett Culver Ronald Ross Bryant Moore Sean Gay Steve Smith Jarrius Jackson	2018-19 2002-03 1991-92 1985-86 1981-82 2005-06 1987-88 1999-00	38 35 29 31 28 32 27 28	1.50 1.60 1.90 1.74 1.89 1.66 1.89 1.82	57 56 55 54 53 53 51	SEASON 1996-97 1997-98 1998-99 1999-00 2000-01	28 27 30 28 28	PTS 2243 2088 2109 1969 1918	PPG 80.1 77.3 70.3 70.3 68.5	16 16 16 16 16	PTS 1188 1194 1063 1075 1010	74 74 66 67 63 79
.849 .848 D .846 EASON - IN PLAYEI Paul No Jim Ree Tony Ba Will Fle Jim Ree	Keenan Evans Bubba Jennings Greg Lowery NDIVIDUAL - REBOI R SE olen 19 ed 19 attie 19 amons 19 ed 19	201 198 197 1NDS • ALL ASON I 50-51 54-55 96-97 92-93 52-53	GAME CO-71 GAME COS (C F C F	29 26 SEAMES 28 25 28 30 24	89 121 AVG 17.57 16.28 11.75 10.80 13.46	105 143 REB 492 407 329 324 323	6 7 8 9 10 11	Josh Gray Jarrett Culver Ronald Ross Bryant Moore Sean Gay Steve Smith Jarrius Jackson Sean Gay Rayford Young	2018-19 2002-03 1991-92 1985-86 1981-82 2005-06 1987-88	38 35 29 31 28 32 27	1.50 1.60 1.90 1.74 1.89 1.66 1.89	57 56 55 54 53 53	\$EASON 1996-97 1997-98 1998-99 1999-00 2000-01 2001-02 2002-03	28 27 30 28 28 28 32 35	PTS 2243 2088 2109 1969 1918 2532 2543	PPG 80.1 77.3 70.3 70.3 68.5 79.1 72.7	16 16 16 16 16 16	PTS 1188 1194 1063 1075 1010 1270 1069	74 74 66 67 63 79 66 71
.849 .848 D .846 EASON • IN PLAYEI Paul No Jim Ree Tony Ba Will Fle Jim Ree Rick Bu	Keenan Evans Bubba Jennings Greg Lowery NDIVIDUAL - REBOI R SE olen 19 ed 19 mmons 19 ed 19 ed 19	201 198 197 201 201 202 203 203 204 204 205 205 205 205 205 205 205 205 205 205	GAME CO-71 GAME COS CO F C F C F	29 26 SS SAMES 28 25 28 30 24 31	89 121 AVG 17.57 16.28 11.75 10.80 13.46 10.39	105 143 REB 492 407 329 324 323 322	6 7 8 9 10 11	Josh Gray Jarrett Culver Ronald Ross Bryant Moore Sean Gay Steve Smith Jarrius Jackson Sean Gay Rayford Young Mark Davis	2018-19 2002-03 1991-92 1985-86 1981-82 2005-06 1987-88 1999-00 1994-95	38 35 29 31 28 32 27 28 30	1.50 1.60 1.90 1.74 1.89 1.66 1.89 1.82 1.70	57 56 55 54 53 53 51 51	SEASON 1996-97 1997-98 1998-99 1999-00 2000-01 2001-02 2002-03 2003-04	28 27 30 28 28 32 35 34	2243 2088 2109 1969 1918 2532 2543 2490 2535 2187	PPG 80.1 77.3 70.3 70.3 68.5 79.1 72.7 73.2 76.8 68.3	16 16 16 16 16 16 16 16	1188 1194 1063 1075 1010 1270 1069 1147	74 74 66 67 63 79 66 71
.849 .848 0 .846 EASON • IN PLAYEI Paul No Jim Ree Tony Ba Will Fle Jim Ree Rick Bu Eugene	Keenan Evans Bubba Jennings Greg Lowery NDIVIDUAL - REBOU R SE Jelen 19 ed 19	201 198 197 201 201 202 203 203 204 204 205 205 205 205 205 205 205 205 205 205	GAME CO-71 CGAME CGAME CGAME CGAME CGAME	29 26 S SAMES 28 25 28 30 24 31 25	89 121 AVG 17.57 16.28 11.75 10.80 13.46 10.39 12.84	105 143 REB 492 407 329 324 323 322 321	6 7 8 9 10 11 12	Josh Gray Jarrett Culver Ronald Ross Bryant Moore Sean Gay Steve Smith Jarrius Jackson Sean Gay Rayford Young Mark Davis Brad Reese	2018-19 2002-03 1991-92 1985-86 1981-82 2005-06 1987-88 1999-00 1994-95 2010-11	38 35 29 31 28 32 27 28 30 32	1.50 1.60 1.90 1.74 1.89 1.66 1.89 1.82 1.70 1.59	57 56 55 54 53 53 51 51 51	\$EASON 1996-97 1997-98 1998-99 1999-00 2000-01 2001-02 2002-03 2003-04 2004-05 2005-06 2006-07	28 27 30 28 28 32 35 34 33 32 34	2243 2088 2109 1969 1918 2532 2543 2490 2535 2187 2437	PPG 80.1 77.3 70.3 70.3 68.5 79.1 72.7 73.2 76.8 68.3 71.7	16 16 16 16 16 16 16 16 16 16 16	PTS 1188 1194 1063 1075 1010 1270 1069 1147 1180 1027 1102	74 74 66 67 63 79 66 71 73 64 68
.849 .848) .846 PLAYEI Paul No Jim Ree Tony Ba Will Fle Jim Ree Rick Bu Eugene Paul No	Keenan Evans Bubba Jennings Greg Lowery NDIVIDUAL - REBOI R SE Jelen 19 Jed 19	201 198 197 200 S ALL ASON F 50-51 54-55 96-97 92-93 52-53 75-76 64-55 51-52	GAME POS (F C F C F	29 26 S SAMES 28 25 28 30 24 31 25 24	89 121 AVG 17.57 16.28 11.75 10.80 13.46 10.39 12.84 13.25	105 143 REB 492 407 329 324 323 322 321 318	6 7 8 9 10 11 12	Josh Gray Jarrett Culver Ronald Ross Bryant Moore Sean Gay Steve Smith Jarrius Jackson Sean Gay Rayford Young Mark Davis Brad Reese Bryant Moore	2018-19 2002-03 1991-92 1985-86 1981-82 2005-06 1987-88 1999-00 1994-95 2010-11	38 35 29 31 28 32 27 28 30 32 29	1.50 1.60 1.90 1.74 1.89 1.66 1.89 1.82 1.70 1.59	57 56 55 54 53 53 51 51 51 51 51	\$EASON 1996-97 1997-98 1998-99 1999-00 2000-01 2001-02 2002-03 2003-04 2004-05 2005-06 2006-07 2007-08	28 27 30 28 28 28 32 35 34 33 32 34 31	2243 2088 2109 1969 1918 2532 2543 2490 2535 2187 2437 2166	PPG 80.1 77.3 70.3 70.3 68.5 79.1 72.7 73.2 76.8 68.3 71.7 69.9	16 16 16 16 16 16 16 16 16 16 16 16	PTS 1188 1194 1063 1075 1010 1270 1069 1147 1180 1027 1102 1098	74 74 66 67 63 79 66 71 73 64 68
.849 .848) .846 PLAYEI Paul No Jim Ree Tony Ba Will Fle Jim Ree Rick Bu Eugene Paul No Jim Ree	Keenan Evans Bubba Jennings Greg Lowery NDIVIDUAL - REBOUR R SE Bolen 19 ed 19	201 198 197 201 201 202 203 203 204 204 205 205 205 205 205 205 205 205 205 205	GAME CO-71 CGAME CGAME CGAME CGAME CGAME	29 26 SAMES 28 25 28 30 24 31 25 24 24	89 121 AVG 17.57 16.28 11.75 10.80 13.46 10.39 12.84	105 143 REB 492 407 329 324 323 322 321	6 7 8 9 10 11 12	Josh Gray Jarrett Culver Ronald Ross Bryant Moore Sean Gay Steve Smith Jarrius Jackson Sean Gay Rayford Young Mark Davis Brad Reese Bryant Moore	2018-19 2002-03 1991-92 1985-86 1981-82 2005-06 1987-88 1999-00 1994-95 2010-11	38 35 29 31 28 32 27 28 30 32 29	1.50 1.60 1.90 1.74 1.89 1.66 1.89 1.82 1.70 1.59	57 56 55 54 53 53 51 51 51 51 51	\$EASON 1996-97 1997-98 1998-99 1999-00 2000-01 2001-02 2002-03 2003-04 2004-05 2005-06 2006-07 2007-08 2008-09	28 27 30 28 28 32 35 34 33 32 34 31 33 33	2243 2088 2109 1969 1918 2532 2543 2490 2535 2187 2437 2166 2563	PPG 80.1 77.3 70.3 70.3 68.5 79.1 72.7 73.2 76.8 68.3 71.7 69.9	16 16 16 16 16 16 16 16 16 16 16 16	1188 1194 1063 1075 1010 1270 1069 1147 1180 1027 1102 1098 1167	744 666 677 797 797 797 797 797 797 797 797
.849 .848 0 .846 EASON • IN PLAYEI Paul No Jim Ree Tony Ba Will Fle Jim Ree Paul No Jim Ree	Keenan Evans Bubba Jennings Greg Lowery NDIVIDUAL - REBOIR R SE Delen 19 etch 19	201 198 197 200 S ALL ASON F 50-51 54-55 96-97 92-93 52-53 75-76 64-55 51-52 53-54	GAME POS (F C F C F C F	29 26 SAMES 28 25 28 30 24 31 25 24 24 24 22	89 121 AVG 17.57 16.28 11.75 10.80 13.46 10.39 12.84 13.25 12.75	105 143 REB 492 407 329 324 323 322 321 318 306	6 7 8 9 10 11 12	Josh Gray Jarrett Culver Ronald Ross Bryant Moore Sean Gay Steve Smith Jarrius Jackson Sean Gay Rayford Young Mark Davis Brad Reese Bryant Moore	2018-19 2002-03 1991-92 1985-86 1981-82 2005-06 1987-88 1999-00 1994-95 2010-11	38 35 29 31 28 32 27 28 30 32 29	1.50 1.60 1.90 1.74 1.89 1.66 1.89 1.82 1.70 1.59	57 56 55 54 53 53 51 51 51 51 51	\$EASON 1996-97 1997-98 1998-99 1999-00 2000-01 2001-02 2002-03 2003-04 2004-05 2005-06 2006-07 82008-09 2009-10	28 27 30 28 28 32 35 34 33 32 34 31 33 35	2243 2088 2109 1969 1918 2532 2543 2490 2535 2187 2437 2166 2563 2684	PPG 80.1 77.3 70.3 70.3 68.5 79.1 72.7 73.2 76.8 68.3 71.7 69.9 77.7	16 16 16 16 16 16 16 16 16 16 16 16 16	1188 1194 1063 1075 1010 1270 1069 1147 1180 1027 1102 1098 1167 1166	744 744 744 744 744 744 744 744 744 744
.849 .848 .846 .846 .846 .846 .846 .846 .846	Keenan Evans Bubba Jennings Greg Lowery IDIVIDUAL - REBOU R SE Jelen 19 Jed 1	201 198 197 201 201 201 201 201 201 201 201 201 201	GAME GAME GAME C F C F C F C F C C C C C	29 26 SAMES 28 25 28 30 24 31 25 24 24 24 22 24	89 121 AVG 17.57 16.28 11.75 10.80 13.46 10.39 12.84 13.25 12.75 13.50 12.25 12.25	105 143 REB 492 407 329 324 323 322 321 318 306 297 294	6 7 8 9 10 11 12	Josh Gray Jarrett Culver Ronald Ross Bryant Moore Sean Gay Steve Smith Jarrius Jackson Sean Gay Rayford Young Mark Davis Brad Reese Bryant Moore	2018-19 2002-03 1991-92 1985-86 1981-82 2005-06 1987-88 1999-00 1994-95 2010-11	38 35 29 31 28 32 27 28 30 32 29	1.50 1.60 1.90 1.74 1.89 1.66 1.89 1.82 1.70 1.59	57 56 55 54 53 53 51 51 51 51 51	\$EASON 1996-97 1997-98 1998-99 1999-00 2000-01 2001-02 2002-03 2003-04 2004-05 2005-06 2006-07 2007-08 2008-09	28 27 30 28 28 32 35 34 33 32 34 31 33 33	2243 2088 2109 1969 1918 2532 2543 2490 2535 2187 2437 2166 2563	PPG 80.1 77.3 70.3 70.3 68.5 79.1 72.7 73.2 76.8 68.3 71.7 69.9	16 16 16 16 16 16 16 16 16 16 16 16	1188 1194 1063 1075 1010 1270 1069 1147 1180 1027 1102 1098 1167	74 74 66 65 65 77 77 73 64 68 68 68 68 77 77 77
.849 .848 .846 .846 .846 .846 .846 .846 .846	Keenan Evans Bubba Jennings Greg Lowery NDIVIDUAL - REBOU R SE Jelen 19 Jed 19 Je	201 198 197 20NDS - ALL ASON I 50-51 54-55 96-97 22-93 52-53 75-76 54-55 51-52 53-54 55-56 55-56 55-56	GAME O-71 GAME O-71 C F C F C F C F C C F C C F C C F C C F C C F F C C F F C C F F F C C F F F C C F F F F C C C F F F F C C C F F F F C C C F F F F C C C F F F F C C C F F F F C C C F F F F C C C F F F F C C C F F F F C C C C C F F F F C C C C F F F F C C C C F F F F C C C C C F F F F C C C C C F F F F C C C C C F F F F C C C C C C F F F C	29 26 S SAMES 28 25 28 30 24 31 25 24 24 24 22 24 24 29	89 121 AVG 17.57 16.28 11.75 10.80 13.46 10.39 12.84 13.25 12.75 13.50 12.25 12.25 9.86	105 143 REB 492 407 329 324 323 322 321 318 306 297 294 294	6 7 8 9 10 11 12	Josh Gray Jarrett Culver Ronald Ross Bryant Moore Sean Gay Steve Smith Jarrius Jackson Sean Gay Rayford Young Mark Davis Brad Reese Bryant Moore	2018-19 2002-03 1991-92 1985-86 1981-82 2005-06 1987-88 1999-00 1994-95 2010-11	38 35 29 31 28 32 27 28 30 32 29	1.50 1.60 1.90 1.74 1.89 1.66 1.89 1.82 1.70 1.59	57 56 55 54 53 53 51 51 51 51 51	\$EASON 1996-97 1997-98 1998-99 1999-00 2000-10 2001-02 2002-03 2003-04 2004-05 2005-06 2006-07 2007-08 2008-09 2009-10 2010-11	28 27 30 28 28 32 35 34 33 32 34 31 33 35 32	2243 2088 2109 1969 1918 2532 2543 2490 2535 2187 2437 2166 2563 2684 2342	PPG 80.1 77.3 70.3 70.3 68.5 79.1 72.7 73.2 76.8 68.3 71.7 69.9 77.7 76.7	16 16 16 16 16 16 16 16 16 16 16 16 16 1	1188 1194 1063 1075 1010 1270 1069 1147 1180 1027 1102 1098 1167 1166 1113	74 74 66 63 63 79 77 77 73 64 68 68 68 68 65 77 77 77 77 77 77 77 77 77 77 77 77 77
.849 .848 .846 .846 .846 .846 .846 .846 .846	Keenan Evans Bubba Jennings Greg Lowery NDIVIDUAL - REBOI R SE Jelen 19 Jed 1	201 198 197 197 197 197 197 198 198 198 198 198 198 198 198 198 198	GAME O-71 GAME O-71 GAME O-71 C F C F C F C C F C F C C F F C C F F F C C F F F F C C F F F F C C F F F F C C F F F F C C C F F F F C C C F F F F C C C F F F F C C C F F F F C C C F F F F F C C C F F F F F C C C F F F F F C C C F F F F F C C C F F F F F C C C F F F F F C C C C F F F F F F C C C F	29 26 S SAMMES 28 25 28 30 24 31 25 24 24 22 24 24 22 24 29 29	89 121 AVG 17.57 16.28 11.75 10.80 13.46 10.39 12.84 13.25 12.75 13.50 12.25 12.25 9.86 9.83	105 143 REB 492 407 329 324 323 322 321 318 306 297 294 294 286 285	6 7 8 9 10 11 12	Josh Gray Jarrett Culver Ronald Ross Bryant Moore Sean Gay Steve Smith Jarrius Jackson Sean Gay Rayford Young Mark Davis Brad Reese Bryant Moore	2018-19 2002-03 1991-92 1985-86 1981-82 2005-06 1987-88 1999-00 1994-95 2010-11	38 35 29 31 28 32 27 28 30 32 29	1.50 1.60 1.90 1.74 1.89 1.66 1.89 1.82 1.70 1.59	57 56 55 54 53 53 51 51 51 51 51	\$EASON 1996-97 1997-98 1998-99 1999-00 2001-02 2002-03 2003-04 2004-05 2005-06 2006-07 2007-08 2008-09 2009-10 2010-11 2011-12 2012-13 2013-14	28 27 30 28 28 32 35 34 33 32 34 31 33 35 32 31 31 32	2243 2088 2109 1969 1918 2532 2543 2490 2535 2187 2437 2166 2563 2684 2342 1844 2026 2190	PPG 80.1 77.3 70.3 70.3 68.5 79.1 72.7 73.2 76.8 68.3 71.7 69.9 77.7 76.7 73.2 65.4 66.4	16 16 16 16 16 16 16 16 16 16 16 16 16 1	PTS 1188 1194 1063 1075 1010 1270 1069 1147 1180 1027 1102 1098 1167 1166 1113 970 1051 1161	7-4 66 66 67 77 77 66 66 66 67 77 7
.849 .848 .846 .846 .846 .846 .846 .846 .846	Keenan Evans Bubba Jennings Greg Lowery NDIVIDUAL - REBOIL R SE Jed 19 Jed	201 198 197 20NDS - ALL ASON I 50-51 54-55 96-97 92-93 52-53 75-76 54-55 511-52 63-54 55-56 65-66 51-52 76-77 91-92 73-74	GAME GOOS GF GC F CC F CC F CC F CC CC	29 26 S SAMES 28 25 28 30 24 31 25 24 24 24 22 24 22 24 29 29	89 121 AVG 17.57 16.28 11.75 10.80 13.46 10.39 12.84 13.25 12.75 13.50 12.25 12.25 12.25 9.86 9.83	105 143 REB 492 407 329 324 323 322 321 318 306 297 294 294 286 285 279	6 7 8 9 10 11 12	Josh Gray Jarrett Culver Ronald Ross Bryant Moore Sean Gay Steve Smith Jarrius Jackson Sean Gay Rayford Young Mark Davis Brad Reese Bryant Moore	2018-19 2002-03 1991-92 1985-86 1981-82 2005-06 1987-88 1999-00 1994-95 2010-11	38 35 29 31 28 32 27 28 30 32 29	1.50 1.60 1.90 1.74 1.89 1.66 1.89 1.82 1.70 1.59	57 56 55 54 53 53 51 51 51 51 51	\$EASON 1996-97 1997-98 1998-99 1999-00 2000-01 2001-02 2002-03 2003-04 2004-05 2005-06 2006-07 2007-08 2008-09 2009-10 2011-11 2011-12 20112-13 2013-14 2014-15	28 27 30 28 28 32 35 34 33 32 32 31 31 32 32 32	2243 2088 2109 1969 1918 2532 2543 2490 2535 2187 2166 2563 2684 2342 1844 2026 2190 1949	PPG 80.1 77.3 70.3 70.3 70.3 68.5 79.1 72.7 73.2 68.3 71.7 69.9 77.7 76.7 73.2 59.5 66.4 68.4 60.9	16 16 16 16 16 16 16 16 16 16 16 16 16 1	PTS 1188 1194 1063 1075 1010 1270 1069 1147 1180 1027 1106 1166 1113 970 1051 1161 999	7-4 66 66 67 77 77 77 77 77 77 77 77 77 77
.849 .848 .846 .846 .846 .846 .846 .846 .846	Keenan Evans Bubba Jennings Greg Lowery NDIVIDUAL - REBOIL R SE Jed 19 Jed	201 198 197 197 197 197 197 198 198 198 198 198 198 198 198 198 198	GAME O-71 GAME O-71 GAME O-71 C F C F C F C C F C F C C F F C C F F F C C F F F F C C F F F F C C F F F F C C F F F F C C C F F F F C C C F F F F C C C F F F F C C C F F F F C C C F F F F F C C C F F F F F C C C F F F F F C C C F F F F F C C C F F F F F C C C F F F F F C C C C F F F F F F C C C F	29 26 S SAMES 28 25 28 30 24 31 25 24 24 24 22 24 22 24 29 29	89 121 AVG 17.57 16.28 11.75 10.80 13.46 10.39 12.84 13.25 12.75 13.50 12.25 12.25 9.86 9.83	105 143 REB 492 407 329 324 323 322 321 318 306 297 294 294 286 285	6 7 8 9 10 11 12	Josh Gray Jarrett Culver Ronald Ross Bryant Moore Sean Gay Steve Smith Jarrius Jackson Sean Gay Rayford Young Mark Davis Brad Reese Bryant Moore	2018-19 2002-03 1991-92 1985-86 1981-82 2005-06 1987-88 1999-00 1994-95 2010-11	38 35 29 31 28 32 27 28 30 32 29	1.50 1.60 1.90 1.74 1.89 1.66 1.89 1.82 1.70 1.59	57 56 55 54 53 53 51 51 51 51 50	\$EASON 1996-97 1997-98 1998-99 1999-00 2000-01 2001-02 2002-03 2003-04 2004-05 2005-07 2007-08 2008-09 2009-10 2010-11 2011-12 2012-13 2013-14 2014-15 2015-16	28 27 30 28 32 35 34 33 35 32 31 31 32 32 32 32 32 32	PTS 2243 2088 2109 1969 1918 2532 2543 2490 2535 2187 2166 2563 2684 2342 2342 2190 1949 2305	PPG 80.1 77.3 70.3 70.3 70.3 68.5 79.1 72.7 73.2 76.8 68.3 71.7 69.9 77.7 76.7 73.2 59.5 65.4 68.4 60.9 72.0	16 16 16 16 16 16 16 16 16 16 16 16 16 1	PTS 1188 1194 1063 1075 1010 1270 1069 1147 1180 1027 1102 1069 1166 1113 970 1051 1161 999 1275	7.7 7.6 66 66 77 77 77 77 77 77 77 77 77 77 77
.849 .848 .846 .846 .846 .846 .846 .846 .846	Keenan Evans Bubba Jennings Greg Lowery NDIVIDUAL - REBOIL R SE Jed 19 Jed	201 198 197 20NDS - ALL ASON I 50-51 54-55 96-97 92-93 52-53 75-76 54-55 511-52 63-54 55-56 65-66 51-52 76-77 91-92 73-74	GAME GOOS GF GC F CC F CC F CC F CC CC	29 26 S SAMES 28 25 28 30 24 31 25 24 24 24 22 24 22 24 29 29	89 121 AVG 17.57 16.28 11.75 10.80 13.46 10.39 12.84 13.25 12.75 13.50 12.25 12.25 12.25 9.86 9.83	105 143 REB 492 407 329 324 323 322 321 318 306 297 294 294 286 285 279	6 7 8 9 10 11 12	Josh Gray Jarrett Culver Ronald Ross Bryant Moore Sean Gay Steve Smith Jarrius Jackson Sean Gay Rayford Young Mark Davis Brad Reese Bryant Moore	2018-19 2002-03 1991-92 1985-86 1981-82 2005-06 1987-88 1999-00 1994-95 2010-11	38 35 29 31 28 32 27 28 30 32 29	1.50 1.60 1.90 1.74 1.89 1.66 1.89 1.82 1.70 1.59	57 56 55 54 53 53 51 51 51 51 50	\$EASON 1996-97 1997-98 1998-99 1999-00 2000-01 2001-02 2002-03 2003-04 2004-05 2005-06 2006-07 2007-08 2008-10 2010-11 2011-12 2012-13 2013-14 2014-15 2015-16 2016-17	28 27 30 28 28 28 32 35 34 31 33 35 32 31 31 32 32 32 32 32 32 32 32 32 32	243 2088 2109 1969 1918 2532 2543 2490 2535 2187 2166 2563 2684 2342 2192 2199 1949 2305 2346	PPG 80.1 77.3 70.3 70.3 68.5 79.1 72.7 73.2 76.8 68.3 71.7 69.9 77.7 73.2 59.5 65.4 68.4 60.9 77.0 73.3	16 16 16 16 16 16 16 16 16 16 16 16 16 1	PTS 1188 1194 1063 1075 1010 1270 1069 1147 1180 1027 1102 1098 1167 1166 1113 970 1051 1161 999 1275 1233	74 74 74 74 74 74 74 74 74 74 74 74 74 7
.849 .848 .846 .846 .846 .846 .846 .846 .846	Keenan Evans Bubba Jennings Greg Lowery NDIVIDUAL - REBOIL R SE Jed 19 Jed	201 198 197 20NDS - ALL ASON I 50-51 54-55 96-97 92-93 52-53 75-76 54-55 511-52 63-54 55-56 65-66 51-52 76-77 91-92 73-74	GAME GOOS GF GC F CC F CC F CC F CC CC	29 26 S SAMES 28 25 28 30 24 31 25 24 24 24 22 24 22 24 29 29	89 121 AVG 17.57 16.28 11.75 10.80 13.46 10.39 12.84 13.25 12.75 13.50 12.25 12.25 12.25 9.86 9.83	105 143 REB 492 407 329 324 323 322 321 318 306 297 294 294 286 285 279	6 7 8 9 10 11 12	Josh Gray Jarrett Culver Ronald Ross Bryant Moore Sean Gay Steve Smith Jarrius Jackson Sean Gay Rayford Young Mark Davis Brad Reese Bryant Moore	2018-19 2002-03 1991-92 1985-86 1981-82 2005-06 1987-88 1999-00 1994-95 2010-11	38 35 29 31 28 32 27 28 30 32 29	1.50 1.60 1.90 1.74 1.89 1.66 1.89 1.82 1.70 1.59	57 56 55 54 53 53 51 51 51 51 50	\$EASON 1996-97 1997-98 1998-99 1999-00 2000-01 2001-02 2002-03 2003-04 2004-05 2005-06 2006-07 2007-08 2008-09 2009-10 2010-11 2011-12 2012-13 2013-14 2014-15 2015-16 2016-17 2017-18	28 27 30 28 28 28 32 35 34 33 32 32 31 31 32 32 32 32 36	PTS 2243 2088 2109 1969 1969 2532 2543 2490 2535 2187 2437 2436 2563 2684 2342 1844 2026 2190 2190 2305 2346 2759	PPG 80.1 77.3 70.3 70.3 70.3 68.5 79.1 72.7 73.2 68.3 71.7 69.9 77.7 76.7 76.7 73.2 59.5 65.4 68.4 60.9 72.0 73.3 74.6	16 16 16 16 16 16 16 16 16 16 16 16 16 1	PTS 1188 1194 1063 1075 1010 1270 1069 1147 1180 1027 1102 1098 1167 1166 1113 970 1051 1275 1233 1297	7.7 7.4 66 66 6.5 7.7 7.7 6.6 6.6 6.7 7.7 7.7 6.6 6.6 6.7 7.7 7
.849 .848 .846 .846 .846 .846 .846 .846 .846	Keenan Evans Bubba Jennings Greg Lowery NDIVIDUAL - REBOIL R SE Jed 19 Jed	201 198 197 20NDS - ALL ASON I 50-51 54-55 96-97 92-93 52-53 75-76 54-55 511-52 63-54 55-56 65-66 51-52 76-77 91-92 73-74	GAME GOOS GF GC F CC F CC F CC F CC CC	29 26 S SAMES 28 25 28 30 24 31 25 24 24 24 22 24 22 24 29 29	89 121 AVG 17.57 16.28 11.75 10.80 13.46 10.39 12.84 13.25 12.75 13.50 12.25 12.25 12.25 9.86 9.83	105 143 REB 492 407 329 324 323 322 321 318 306 297 294 294 286 285 279	6 7 8 9 10 11 12	Josh Gray Jarrett Culver Ronald Ross Bryant Moore Sean Gay Steve Smith Jarrius Jackson Sean Gay Rayford Young Mark Davis Brad Reese Bryant Moore	2018-19 2002-03 1991-92 1985-86 1981-82 2005-06 1987-88 1999-00 1994-95 2010-11	38 35 29 31 28 32 27 28 30 32 29	1.50 1.60 1.90 1.74 1.89 1.66 1.89 1.82 1.70 1.59	57 56 55 54 53 53 51 51 51 51 50	\$EASON 1996-97 1997-98 1998-99 1999-00 2000-01 2001-02 2002-03 2003-04 2004-05 2005-06 2006-07 2007-08 2008-10 2010-11 2011-12 2012-13 2013-14 2014-15 2015-16 2016-17	28 27 30 28 28 28 32 35 34 31 33 35 32 31 31 32 32 32 32 32 32 32 32 32 32	243 2088 2109 1969 1918 2532 2543 2490 2535 2187 2166 2563 2684 2342 2192 2199 1949 2305 2346	PPG 80.1 77.3 70.3 70.3 68.5 79.1 72.7 73.2 76.8 68.3 71.7 69.9 77.7 73.2 59.5 65.4 68.4 60.9 77.0 73.3	16 16 16 16 16 16 16 16 16 16 16 16 16 1	PTS 1188 1194 1063 1075 1010 1270 1069 1147 1180 1027 1102 1098 1167 1166 1113 970 1275 1233	74 74 74 74 74 74 74 74 74 74 74 74 74 7

29 37 32

2020-21 2021-22 2022-23

2103 72.5 2667 72.1 2347 73.3

17 18 18

1224 72.0 1231 68.4 1229 68.3

TEXAS TECH • ANNUAL LEADERS IN RECORD BOOK

	SCORING AVERAGE LEA		ALL G	AMES		
SEASON	PLAYER	POS	CL	GAMES	PTS	AVG
1947-48	Don Grove	(Jr.	26	347	13.3
1948-49 1949-50	Don Grove Chester "Jiggs" Jackson	C	Sr. Sr.	30 26	439 330	14.6
1950-51	Paul Nolen	(So.	28	538	19.2
1951-52	Paul Nolen	(Jr.	24	378	15.8
1952-53	Paul Nolen	C	Sr.	24	390	16.3
1953-54	Jim Reed	F	So.	24	377	15.7
1954-55	Jim Reed	F	Jr.	25	558	22.3
1955-56	Jim Reed	F	Sr.	22	460	20.9
1956-57	Leon "Podd" Hill	C	So.	23	298	13.0
1957-58	Leon "Podd" Hill	C	Jr.	23	386	16.8
1958-59	Leon "Podd" Hill	C	Sr.	24	374	15.6
1959-60 1960-61	Del Ray Mounts Del Ray Mounts	G	So. Jr.	24	393 497	16.4
1961-62	Del Ray Mounts	G	Sr.	27	456	16.9
1962-63	Harold Denney	C	So.	23	297	12.9
1993-64	Harold Denney	C	Jr.	23	403	17.5
1964-65	Dub Malaise	G	Jr.	23	547	23.8
1965-66	Dub Malaise	G	Sr.	24	515	21.5
1966-67	Billy Tapp	G	Sr.	24	302	12.6
1967-68	Vernon Paul	C	Sr.	24	365	15.2
1968-69	Steve Hardin	C	Jr.	24	305	12.7
1969-70 1970-71	Gene Knolle Gene Knolle	F	Jr. Sr.	24	501 572	20.9
1970-71		G	Sr.	26 26	636	22.0
1971-72	Greg Lowery Rick Bullock	C	Sr. Fr.	27	373	13.8
1973-74	Rick Bullock	(So.	26	557	21.4
1974-75	Rick Bullock	C	Jr.	23	480	20.9
1975-76	Rick Bullock	C	Sr.	31	708	22.8
1976-77	Mike Russell	F	Jr.	29	643	22.2
1977-78	Mike Russell	F	Sr.	29	568	19.6
1978-79	Kent Williams	G	Jr.	30	371	12.4
1979-80	Jeff Taylor	G	So.	29	390	13.4
1980-81	Jeff Taylor	G	Jr. Sr.	28 28	374 486	13.4
1981-82 1982-83	Clarence Swannegan Bubba Jennings	G	So.	26	486	17.4
1983-84	Bubba Jennings	G	Jr.	29	401	13.8
1984-85	Bubba Jennings	G	Sr.	31	605	19.5
1985-86	Tony Benford	G	Sr.	31	445	14.4
1986-87	Sean Gay	G	So.	29	434	15.0
1987-88	Sean Gay	G	Jr.	27	406	15.0
1988-89	Sean Gay	G	Sr.	28	440	15.7
1989-90	Derex Butts	G	Jr.	27	313	11.6
1990-91	Steve Miles	C	Sr.	31	505	16.3
1991-92	Will Flemons Will Flemons	F	Jr.	29 30	567 607	19.6
1992-93 1993-94	Jason Sasser	F	Sr. So.	28	576	20.2
1994-95	Jason Sasser	F	Jr.	30	602	20.0
1995-96	Jason Sasser	F	Sr.	31	605	19.5
1996-97	Cory Carr	G	Jr.	28	646	23.1
1997-98	Cory Carr	G	Sr.	27	628	25.3
1998-99	Rayford Young	G	Jr.	25	403	16.1
1999-00	Rayford Young	G	Sr.	28	497	17.8
2000-01	Andy Ellis	C	Jr.	27	391	14.5
2001-02	Andre Emmett	G	So.	32	599	18.7
2002-03	Andre Emmett	G	Jr.	34	741	21.8
2003-04 2004-05	Andre Emmett Ronald Ross	G	Sr. Sr.	34	701 578	20.6 17.5
2004-03	Jarrius Jackson	G	Jr.	32	657	20.5
2006-07	Jarrius Jackson	G	Sr.	34	677	19.9
2007-08	Martin Zeno	G	Sr.	31	497	16.0
2008-09	John Roberson	G	So.	33	460	13.9
2009-10	Mike Singletary	F	Jr.	35	525	15.0
2010-11	John Roberson	G	Sr.	30	422	14.1
2011-12	Jordan Tolbert	F	Fr.	31	357	11.5
2012-13	Jaye Crockett	F	Jr.	31	368	11.9
2013-14	Jaye Crockett	F	Sr.	32	446	13.9
2014-15 2015-16	Devaugntah Williams Toddrick Gotcher	G	Jr. Sr.	32 32	335 349	10.5
2015-16	Keenan Evans	G	Jr.	31	476	10.9
2010-17	Keenan Evans	G	Sr.	36	633	17.6
2017-10	Jarrett Culver	G	So.	37	704	18.5
2019-20	Jahmi'us Ramsey	G	Fr.	27	406	15.0
2020-21	Mac McClung	G	Jr.	29	450	15.5
					F22	
2021-22	Bryson Williams	F	Sr.	37	522	14.1

ANNUAL 3-POINT FIELD GOALS MADE • ALL GAMES • SWC ERA								
SEASON	PLAYER	POS	CL	GP	3FGM-FGA	PCT		
1986-87	Sean Gay	G	So.	29	52-127	.409		
1987-88	Todd Duncan	G	Jr.	28	67-146	.459		
1988-89	Todd Duncan	G	Sr.	28	65-141	.461		
1989-90	Derex Butts	G	Jr.	27	32-76	.421		
	Jerry Mason	G	Sr.	23	32-95	.337		
1990-91	Stacy Bailey	G	Jr.	28	50-128	.391		
1991-92	Stacy Bailey	G	Sr.	28	54-143	.378		
1992-93	Koy Smith	G	Fr.	30	63-152	.414		
1993-94	Koy Smith	G	So.	28	55-173	.318		
1994-95	Lance Hughes	G	Sr.	29	76-197	.386		
1995-96	Cory Carr	G	So.	32	92-235	.391		

ANNUAL	ANNUAL 3-POINT FIELD GOALS MADE • ALL GAMES • BIG 12 ERA									
SEASON	PLAYER	POS	CL	GP	3FGM-FGA	PCT				
1996-97	Cory Carr	G	Jr.	28	94-249	.378				
1997-98	Stan Bonewitz	G	Jr.	27	84-201	.418				
1998-99	Stan Bonewitz	G	Sr.	26	66-152	.434				
1999-00	James Ware	G	Sr.	28	63-158	.399				
2000-01	Jamal Brown	G	Jr.	28	33-124	.266				
2001-02	Nathan Doudney	G	Fr.	31	42-109	.385				
2002-03	Will Chavis	G	Sr.	35	46-121	.380				
2003-04	Jarrius Jackson	G	Fr.	34	36-114	.316				
2004-05	Jarrius Jackson	G	So.	33	44-96	.458				
2005-06	Jarrius Jackson	G	Jr.	32	73-163	.448				
2006-07	Jarrius Jackson	G	Sr.	34	79-181	.436				
2007-08	Alan Voskiul	G	Jr.	31	67-134	.500				
2008-09	Alan Voskuil	G	Sr.	33	91-209	.435				
2009-10	John Roberson	G	Jr.	35	71-172	.413				
2010-11	John Roberson	G	Sr.	30	78-191	.408				
2011-12	Ty Nurse	G	Jr.	30	47-121	.388				
2012-13	Dusty Hannahs	G	Fr.	31	46-123	.374				
2013-14	Dusty Hannahs	G	So.	32	41-111	.369				
2014-15	Devaugntah Williams	G	Jr.	32	54-138	.391				
2015-16	Toddrick Gotcher	G	Sr.	32	62-158	.392				
2016-17	Anthony Livingston	F	Sr.	32	55-138	.399				
2017-18	Jarrett Culver	G	Fr.	37	55-144	.382				
2018-19	Davide Moretti	G	So.	38	73-159	.489				
2019-20	Davide Moretti	G	Jr.	31	67-175	.383				
2020-21	Kyler Edwards	G	Jr.	29	56-134	.418				
2021-22	Kevin Obanor	F	Sr.	37	48-143	.336				
2022-23	Pop Isaacs	G	Fr.	32	62-164	.378				

SEASON	PLAYER	POS	CL	GAMES	ASST	AVG
1996-97	Stan Bonewitz	G	So.	28	151	5.39
1997-98	Rayford Young	G	So.	27	116	4.30
1998-99	Stan Bonewitz	G	Sr.	26	110	4.23
1999-00	Rayford Young	G	Sr.	28	117	4.18
2000-01	Jamal Brown	G	Jr.	28	175	6.25
2001-02	Kasib Powell	G	Jr.	32	123	3.84
2002-03	Kasib Powell	G	Sr.	35	151	4.31
2003-04	Ronald Ross	G	Jr.	34	106	3.12
2004-05	Jarrius Jackson	G	So.	33	114	3.45
2005-06	Jarrius Jackson	G	Jr.	32	93	2.91
2006-07	Martin Zeno	G	Jr.	34	109	3.21
2007-08	John Roberson	G	Fr.	31	101	3.26
2008-09	John Roberson	G	So.	33	212	6.42
2009-10	John Roberson	G	Jr.	35	190	5.43
2010-11	John Roberson	G	Sr.	30	133	4.43
2011-12	Javarez Willis	G	So.	31	58	1.87
2012-13	Josh Gray	G	Fr.	31	99	3.19
2013-14	Robert Turner	G	Jr.	32	84	2.63
2014-15	Robert Turner	G	Sr.	32	59	1.84
2015-16	Keenan Evans	G	So.	32	92	2.88
2016-17	Keenan Evans	G	Jr.	31	94	3.03
2017-18	Keenan Evans	G	Sr.	36	116	3.22
2018-19	Jarrett Culver	G	So.	38	142	3.71
2019-20	Chris Clarke	G	Sr.	37	137	4.60
2020-21	Kyler Edwards	G	Jr.	29	81	3.44
2021-22	Adonis Arms	G	Sr.	37	104	2.81
2022-23	De'Vion Harmon	G	Sr.	32	114	3.56

SEASON	PLAYER	POS	CL	GAMES	REB	AVG
1950-51	Paul Nolen	C	So.	28	492	17.57
1951-52	Paul Nolen	C	Jr.	24	318	13.25
1952-53	Jim Reed	F	Fr.	24	323	13.46
1953-54	Jim Reed	F	So.	24	306	12.75
1954-55	Jim Reed	F	Jr.	25	407	16.28
1955-56	Jim Reed	F	Sr.	22	297	13.50
1956-57	Leon Hill	(So.	23	195	8.48

SEASON	PLAYER	POS	CL	GAMES	REB	AVG
1957-58	Leon Hill	C	Jr.	23	189	8.22
1958-59	Leon Hill	C	Sr.	24	189	7.88
1959-60	Gene Arrington	F	Sr.	24	161	6.71
1960-61	Mac Percival	F	Jr.	25	238	9.52
1961-62	Harold Hudgens	C	Sr.	27	277	10.26
1962-63	Glen Hallum	F	So.	23	175	7.61
1963-64	Harold Denney	C	Jr.	23	204	8.87
1964-65	Harold Denney	C	Sr.	23	214	9.30
1965-66	Bob Glover	C	So.	24	294	12.25
1966-67	Vernon Paul	C	Jr.	20	175	8.75
1967-68	Vernon Paul	C	Sr.	24	223	9.29
1968-69	Jerry Turner	F	So.	24	279	11.63
1969-70	Jerry Turner	F	Jr.	24	221	9.21
1970-71	Gene Knolle	F	Sr.	26	215	8.27
1971-72	Ralph Palomar	(Jr.	26	223	8.58
1972-73	Rick Bullock	(Fr.	27	202	7.48
1973-74	Rick Bullock	(So.	26	279	10.73
1974-75	Rick Bullock	(Jr.	23	254	11.04
1975-76	Rick Bullock	(Sr.	31	322	10.39
1976-77	Mike Russell	F	Jr.	29	286	9.86
1977-78	Mike Russell	F	Sr.	29	235	8.10
1978-79	Ralph Brewster	C	So.	30	229	7.63
1979-80	Ralph Brewster	C	Jr.	29	207	7.14
1980-81	Clarence Swannegan	C	Jr.	28	195	6.96
1981-82	Clarence Swannegan	(Sr.	28	190	6.79
1982-83	Vince Taylor	F	So.	30	164	5.47
1983-84	Vince Taylor	F	Jr.	29	194	6.69
1984-85	Vince Taylor	F	Sr.	31	214	6.90
1985-86	Ray Irvin	C	Sr.	31	141	4.55
1986-87	Sean Gay	G	So.	29	143	4.93
1987-88	Wes Lowe	C	So.	28	145	5.18
1988-89	Sean Gay	G	Sr.	28	136	4.86
	James Johnson	F	So.	28	136	4.86
1989-90	Will Flemons	F	Fr.	25	251	10.04
1990-91	Steve Miles	C	Sr.	31	213	6.87
1991-92	Will Flemons	F	Jr.	29	285	9.83
1992-93	Will Flemons	F	Sr.	30	324	10.80
1993-94	Mark Davis	F	Jr.	28	227	8.11
1994-95	Mark Davis	F	Sr.	30	254	8.47
1995-96	Tony Battie	(So.	30	266	8.87

SEASON	PLAYER	POS	CL	GAMES	REB	AVG
1996-97	Tony Battie	C	Jr.	28	329	11.75
1997-98	Cliff Owens	F	So.	26	200	7.69
1998-99	Cliff Owens	F	Jr.	27	190	7.04
1999-00	Brodney Kennard	F	Sr.	28	195	6.96
2000-01	Cliff Owens	F	Sr.	27	198	7.36
2001-02	Andy Ellis	C	Sr.	32	223	6.97
2002-03	Andre Emmett	G	Jr.	34	226	6.65
2003-04	Andre Emmett	G	Sr.	34	225	6.62
2004-05	Devonne Giles	F	Sr.	33	215	6.52
2005-06	Martin Zeno	G	So.	32	171	5.34
2006-07	Martin Zeno	G	Jr.	34	179	5.26
2007-08	Martin Zeno	G	Sr.	31	140	4.52
2008-09	Mike Singletary	F	So.	33	192	5.82
2009-10	Mike Singletary	F	Jr.	35	239	6.83
2010-11	Mike Singletary	F	Sr.	31	180	5.81
2011-12	Jordan Tolbert	F	Fr.	31	177	5.71
2012-13	Jaye Crockett	F	Jr.	31	202	6.52
2013-14	Jaye Crockett	F	Sr.	32	206	6.44
2014-15	Zach Smith	F	Fr.	32	153	4.94
2015-16	Zach Smith	F	So.	32	234	7.31
2016-17	Zach Smith	F	Jr.	31	223	7.19
2017-18	Zhaire Smith	G	Fr.	37	185	5.00
2018-19	Jarrett Culver	G	So.	38	243	6.40
2019-20	Chris Clarke	G	Sr.	30	199	6.60
2020-21	Marcus Santos-Silva	F	Sr.	29	186	6.40
2021-22	Kevin Obanor	F	Sr.	37	205	5.50
2022-23	Kevin Obanor	F	S-Sr.	32	205	6.40

TOUGHEST TEAM WINS.

You've probably heard it when Texas Tech head coach Grant McCasland talks about his vision for the program and what it takes to win championships.

Toughest Team Wins

Each word has a purpose to convey a message of being strong and united. A culture with expectations to win. In our social media society, we can condense the three words into a hashtag of #TTW. But on the court, it can become the personality of a team that has no limitations when it's fully understood and embraced.

After two months of summer workouts, each player on the roster was interviewed for this article to discuss what toughness means to them. What is tough? What is a tough basketball player? As players and people, what made them tough? Is this going to be a tough team? What does Toughest Team Wins mean to them?

Their responses tell this story.

McCasland: "Our saying 'Toughest Team Wins' means a lot to us. We're going to win because we are competitive in everything we do. We believe in each other and are going to give our hearts to each other."

Lamar Washington, sophomore from Portland, Oregon: "Toughness is doing whatever it takes to win."

Kerwin Walton, senior from Hopkins, Minnesota: "Toughness is fighting through everything obstacle, whether it's a physical or mental challenge."

Joe Toussaint, senior from New York: "Toughness to me is being calm, cool, and collected. You have poise. Being an alpha. The head of the snake. You always have your head on straight."

Pop Isaacs, sophomore from Las Vegas: "You don't get phased by anything. You find a way."

Robert Jennings, sophomore from Desoto: "You don't let the circumstances determine who you are. You find ways to push through adversity."

Darrion Williams, sophomore from Sacramento, California: "Man, how do you describe it? Toughness is fighting through no matter what is going on. You have the ability to get through anything."

Chance McMillian, junior from Vallejo, California: "It's having that grit. An edge about you. Toughness gets you through any obstacle in your way."

Devan Cambridge, senior from Nashville, Tennessee: "You never take a rep off in practice. Never rest during a game. You're diving on the floor. Fighting. You put your nose in for every rebound and are always aggressive." Warren Washington, senior from Escondido, California: "When adversity hits, it doesn't change who you are. That's toughness. You're not affected by adversity."

Jack Francis, sophomore from Austin: "Toughness is being able to do what others aren't willing to do. The little things. Doing them correctly."

KyeRon Lindsay, sophomore from Denton: "You never give up. Even when things aren't going your way."

Eemeli Yalaho, freshman from Jyväskylä, Finland: "It's a mentality. How you pursue the game."

D'Maurian Williams, senior from Phoenix, Arizona: "Toughness is doing hard things for a better purpose."

Toussaint: "A tough basketball player is calm, cool, collected. You have to be very disciplined. A lot of things happen in a basketball game. Tons of ups and downs. Calls don't always go your way. A good, strong mindset, makes a tough basketball player because you can overcome anything."

Walton: "You're hardworking and are willing to do anything. Play anyone. Never back down from coaching or an opponent. Tough players will always do what it takes to win."

Yalaho: "Tough players give their heart out on the court. They do everything they can to win."

McMillian: "You have to be coachable. You have to listen and be ready to do anything to win. A tough player is willing to keep learning and not get distracted by anything."

D'Maurian Williams: "Tough teams play together. They're united. Those are the teams that have a great bond and move as one."

Lindsay: "Tough players live in the moment. They're never too high or too low."

Cambridge: "You hear the message."

Isaacs: "A tough player will do anything for their team to win. There's no ego. Scoring isn't what is the most important thing to them. They make the most sacrifices it takes to win."

Francis: "Someone who is mentally and physically tough. Tough players take coaching. They dive on the floor for 50/50 balls and block-out on every play."

McCasland: "You win in the margins and usually the tough things you do during the course of a game is what separates teams and creates championship culture."

D'Maurian Williams: "We were down 23 against lowa State last year and came back and won. They were a top-15 in the country but we fought back and beat them in overtime. We were tough in that game. It showed me that if a team never gives up and plays together you can win. We put our unselfishness aside and won. We were the tougher team in that game."

Toussaint: "During my sophomore year of high school I won a state championship. In the semifinals we played against Bishop Loughlin who had Markquis Nowell, Keith Williams, and Julian and Justin Champagnie. They were a pro team basically. No one thought we would win. I was having an awful game. We were down the entire game and I was like 1-for-12. It came down to the last couple possessions though and I hit a 3. My mindset was always straight. I kept positive and tough. I got a steal and a layup to end the game. That was a game when I felt like I could overcome anything to win."

Lamar Washington: "No doubt I'm a tough basketball player. I felt like I was tough as a younger kids too but really started feeling that way my junior and senior year. I had no hesitation to dive on the floor for loose balls. It was never about just scoring for me. I wanted to play defense and rebound. Do the tough things to help us win. That's all I've ever cared about."

Darrion Williams: "I had a sprained ankle last season. It was pretty bad. It happened in the first half and I thought I was done. I came back in the second half though and played. It showed me that I have the mental capacity to push through a limit that I didn't think I could before that."

Jennings: "Being a freshman last year and learning what it takes was tough. You have to break through a freshman barrier. I think last year made me tougher as a person and player. To come back this year with the lessons we learned last year is really going to help us."

Warren Washington: "I played in a game last season against Arizona. It was a big game, huge crowd. People didn't think we had a chance. We fought the entire game and didn't let anything change what we were trying to do. We didn't complain about calls or let the atmosphere become too big. It was about us and staying focused on what we needed to do. We found a way to win and advanced to March Madness."

Walton: "I was a freshman in high school and we won a state championship. We were playing against a great team and the odds were not good that we would win. We came together though and won the game. My teammates were really tough in that game. I was young but saw that and followed their lead. It was a great game where I saw my teammates playing with grit in a tough environment against a great opponent."

TOUGHEST TEAM WINS.

Isaacs: "I knew I was tough early on. My dad made sure of that. He yelled and pushed me to be a better player. That was in middle school. He helped me to develop into a player who doesn't get phased. I take coaching. That's important in this game. Listening to the words. Not the tone. People can try to get you emotional sometimes to weaken you. Staying strong and focused when others are pushing you or trying to beat you in a game shows toughness."

McMillian: "We got to the conference tournament in my freshman year at Grand Canyon and my hip started hurting. I played through that game and the tournament. We won the tournament. When we got back from the tournament, I found out I had torn my labrum. I had played the entire conference tournament and March Madness with a torn labrum. It showed me that you can do anything you want to as long as you put your mind to it and fight through. I was hurt. I knew that. I still pushed through because I wanted our team to keep winning."

Cambridge: "We heard from the 2019 team quite a bit over the last couple weeks. They were a tough team. You can tell that from the stories they talk about. Each guy on that team had adversity that fought through before even getting to Texas Tech. They had adversity in that season but stayed together and made it to the national championship game. I can relate. I was an underdog my freshman year at Auburn with people not thinking I would play. I had to prove myself. Still have that mentality. I think that makes you a tougher player. Feeling like you have something to prove. This team has that for sure."

Francis: "I tore cartilage in my shooting hand wrist as a sophomore in high school. It was the first game of the year. I knew the team needed me that season though and wanted to play through it. I taped it up every game and fought through the pain. It wasn't easy for sure, but it was what the team needed."

McCasland: "In the toughest of times, I always believe we are going to win."

Toussaint: "My mom raised us by herself. She's a single parent. Seeing her work hard and sacrifice for us is something I'm really proud of her for. That's real-life toughness. She showed it every day for us and set a great example."

Lindsay: "When I was 15-years-old, I lost my best friend, my cousin, Jacob. He was also 15. It's really hard to think about. He's my motivation now. I wear 21 because of him. That was his number. I have it tattooed on me. He's always with me. His death showed me that nothing is guaranteed. I step on the court and play for him. I have to play tough because I would be letting him down if I don't. He pushes me to play

harder. To play for him. I'm still not through it, but it made me see life and basketball differently. You have to live in the moment and fight for everything. You never know when it's going to be the last possession."

Isaacs: "I came home from prep school after my sophomore year for Christmas break and my mom was having to stay in a weekly hotel. She didn't have a home. Nowhere to stay. My brother, sister and her didn't have anywhere else. That was really tough to see and go through. The fact that we're in a much better situation now shows how strong my family is. Who we are. What we can get through. I was so young when we were going through that, but it motivated me. Made me a stronger person"

Darrion Williams: "My grandpa's passing is the hardest thing that I've ever had to go through. I helped my mom and sister through it too. I stayed as strong as I could. I wanted to be strong for them. Put others before myself but also made sure I was all right. It was tough and taught me a lot about who I am as a person."

Lamar Washington: "My mom is the toughest person I know. She's dealt with a lot in her life and has never given up. I've never seen any weakness in her."

Yalaho: "Even though everything may not be perfect, you still push through. Being away from home for my senior year of high school was tough. I left my family and friends in Finland behind. Getting used to meeting new people. Different languages. It's not easy adjusting to different cultures. It's made me grow faster as a person. I've seen life from different perspectives in a short amount of time."

Francis: "I had a hard time in fourth grade with a knee surgery. I wasn't able to do anything for a while. It was really hard because I loved being active and playing with my friends. I was really young and couldn't do anything. I sat on the sidelines. Looking back, it really makes me grateful and appreciative of what I'm able to do now."

McCasland: "The teams that give the most to each other are the ones that win. They are tough because they are connected and believe in each other. That's how we are going to win."

Jennings: "We came out here all summer ready to compete. We blocked out everything. Mentally and physically. We took coaching and pushed ourselves to the limit because we want to win so bad."

Lamar Washington: "This team is going to be tough. We have been this summer for sure. We are playing hard and pushing each other. Iron sharpens iron. I feel like we all have that approach. We all want to push each other to be better. To play tougher. No matter what, we play with intensity." Lindsay: "Tough teams don't let emotions negatively affect them. I'm a young player. I know that. We have a lot of young and talented players on this team. We can't be emotional out on the court though. We have to play connected and for each other. Be mature and tough even if we're young."

Warren Washington: "A tough team is disciplined. They have grit."

D'Maurian Williams: "The toughest team is always playing hard. They are competing until the end of every game."

Darrion Williams: "I see us as a team where everyone is bought in to doing whatever it takes to win. We will be the first team on the ground. We are going to sprint back on every play. Disciplined."

Isaacs: "Tough teams buy in. They sacrifice for each other. Not everything is fun, but it's beneficial for the entire team."

McMillian: "A tough basketball team is always together. They believe in each other. They trust each other on and off the court."

Francis: "Toughest Team Wins means doing all the little things correctly. Doing what the other team isn't willing to do. Diving for balls. Rebounding. Getting the best shot possible. Trusting each other for the benefit of the team."

Toussaint: "We have to be connected. If a play is messed up we have to have each other's backs on the next one. Having trust in each other is important. Calm, cool, collected. It always go back to that for me. Staying composed and tough at all times is what can take this team to where we want to go."

Jennings: "Whether you're in the film room, weight room, at home, or on the court, you always have to have a tough mindset. You can't let down. When you have a team that puts it all together, that's the team that usually comes out on top. Being locked in at all times is what toughness is about."

Walton: "Tough teams play together. For each other. Same goals and aspirations. Every day and game is different. You'll have ups and downs, but if you're a team full of tough players then you can go against any challenge. Other teams don't want to play that team."

McCasland: "Tough teams win."

#TTW

TEXAS TECH

BASKETBALL ROSTER

2019 NCAA NATIONAL RUNNER-UP

Big 12 Champions: 2019 NCAA Final Four: 2019 NCAA Elite Eight: 2018, 2019

NCAA Sweet 16: 1976, 1996, 2005, 2018, 2019, 2022

19 NCAA TOURNAMENT APPEARANCES 1954 • 1956 • 1961 • 1962 • 1973 • 1976 • 1985 • 1986 • 1993 • 1996 • 2002 • 2004 • 2005 • 2007 • 2016 • 2018 • 2019 • 2021 • 2022









LAMAR WASHINGTON 6-4 • Soph. • Guard Portland, Oregon



POP ISAACS 6-2 · Soph. · Guard Las Vegas, Nevada



D'MAURIAN WILLIAMS 6-3 • Senior • Guard Phoenix, Arizona



DARRION WILLIAMS 6-6 • Soph. • Forward Sacramento, California



JOE TOUSSAINT 6-0 • 5th-Senior • Guard Bronx, New York



JACK FRANCIS 6-3 · Soph. · Guard Austin, Texas



KYERON LINDSAY 6-7 • Soph. • Forward Denton, Texas



WARREN WASHINGTON 7-0 • 5th-Senior • Forward Escondido, California



EEMELI YALAHO 6-8 • Freshman • Forward Jyväskylä, Finland



KERWIN WALTON 6-5 • Senior • Guard lopkins, Minnesota



ROBERT JENNINGS 6-7 • Soph. • Forward Desoto, Texas



DEVAN CAMBRIDGE 6-6 • 5th-Senior • Forward Nashville, Tennessee



GRANT MCCASLAND Head Coach



DAVE SMART Assistant Coach



MATT BRAEUER **Assistant Coach**



ACHOKI MOIKOBU **Assistant Coach**



LUKE BARNWELL Assistant Coach



KELLEN BUFFINGTON General Manager



ANDREW WRIGHT Strength & Conditioning



MIKE NEAL **Athletic Trainer**



Player Development Administration and Ops



JARDON POWELL



COOPER ANDERSON Operations



CHRIS NOTTINGHAM Video Coordinator



CHRISTIAN HOSLEY Assistant S&C



TONY LOPEZ **Creative Content**



TRAJAN WESLEY **Graduate Assistant**



ERIC RWAHWIRE Graduate Assistant



AIKI KITAMOTO Graduate Assistant



BEAU MARTIN Student Assistant



TYREKE SHANKLIN **Student Assistant**



MARLEI BURROWES **Student Assistant**



TYLER BENEDICT Student Assistant



JAKE HIRST Student Assistant



ARMAAN BHAKTA **Student Assistant**



BRODY MCCLURE Student Assistant



TYE SCOGIN **Student Assistant**