

PO BOX 877 MORGANTOWN, WV 26507-0877

WVUSPORTS.COM 304.293.2821 PHONE

2023-24 Schedule/Results

Date	Opponent	Television	Time/Results
027	George Mason (exhibition)		W/85-78
N6	Missouri State	Big 12 Now	W/67-59
N10	Monmouth	Big 12 Now	L/73-65
N14	Jacksonville State	Big 12 Now	W/70-57
N20	vs. SMU &	FS1	L/70-58
N22	vs. Virginia &	FS1	L/56-54
N26	Bellarmine	Big 12 Now	W/62-58
D1	St. John's ^	ESPN2	L/79-73
D6	Pitt	ESPN2	L/80-63
D9	Drexel	Big 12 Now	W/66-60
D16	vs. Massachusetts &	ESPNU	L/87-79
D20	Radford	Big 12 Now	L/66-65
D23	Toledo	Big 12 Now	W/91-81
D30	vs. Ohio State \$	FOX	L/78-75 OT
J6	at Houston *	Big 12 Now	L/89-55
J9	Kansas State *	Big 12 Now	L/81-67
J13	Texas *	Big 12 Now	W/76-73
J17	at Oklahoma *	Big 12 Now	L/77-63
J20	Kansas *	Big 12 Now	W/91-85
J23	at UCF *	Big 12 Now	L/72-59
J27	at Oklahoma State *	Big 12 Now	L/70-66
J31	Cincinnati *	Big 12 Now	W/69-65
F3	BYU *	Big 12 Now	L/86-73
F10	at Texas *	Longhorn Network	L/94-58
F12	at TCU *	Big 12 Now	L/81-65
F17	Baylor *	ESPN2	L/94-81
F20	UCF *	ESPNU	7:00 p.m.
F24	at Iowa State *	ESPN2	2:00 p.m.
F26	at Kansas State *	ESPN2	7:00 p.m.
M2	Texas Tech *	ESPN2	6:00 p.m.
M6	TCU *	ESPN2/U	9:00 p.m.
M9	at Cincinnati *	Big 12 Now	2:00 p.m.
M12-16	6 Phillips 66 Big 12 Champ. @	ESPN/2/U	TBD

& Fort Myers Tip-Off, Fort Myers, Fla.

^ Big East-Big 12 Battle

& Basketball Hall of Fame Classic, Springfield, Mass.

- \$ Legends of Basketball Showcase, Cleveland, Ohio
- * Big 12 Conference Game @ Phillips 66 Big 12 Championship, Kansas City, Mo

- All times Eastern and subject to change

WVU Athletics Communications

Associate Athletics Dire	ector Bryan Messerly
Email	bryan.messerly@mail.wvu.edu
Office Phone	
Social Media	@wvuhoops
Web	

WVU Quick Facts

LocationN	lorgantown, W.Va.
Enrollment	
Founded	
President	Dr. E. Gordon Gee
Vice President/Director of Athletics	Wren Baker
Nickname	Mountaineers
School Colors	Old Gold and Blue
Basketball Began	
FacilityWVU Coliseum (14,000	0), opened in 1970



Game 26 - UCF

DATE: Tuesday, February 20, 2024 LOCATION: WVU Coliseum (14,000) in Morgantown, W.Va. TIPOFF: 7:00 p.m. ET SERIES: Tied 1-1 LAST MEETING: UCF 72, WVU 59 (Jan. 23, 2024 in Orlando) TV: ESPNU (Joel Godett and King McClure) RADIO: Mountaineer Sports Network (Tony Caridi) SiriusXM 385



Knights (13-11, 4-8)

UCF Makes First-Ever Visit to the WVU Coliseum

- UCF is the 191st different team to play a game vs. West Virginia in the WVU Coliseum (non-exhibition).
- West Virginia is 152-38 against teams making their first appearance in the Coliseum.
- WVU is 261-92 in its last 353 games against unranked teams, including winners of 144 of its last 174 at home.
- The Mountaineers have won 111 of their last 168 conference games at the WVU Coliseum.
- . WVU is 608-185 (.778) all-time at the WVU Coliseum and 249-71 at the WVU Coliseum in the last 20 seasons.
- Against UC, Jesse Edwards became the first WVU player to have 25 points, 10 rebounds & four blocks in a game.
- West Virginia has two wins over ranked teams this season (No. 3 Kansas and No. 25 Texas).
- WVU's win over No. 3 Kansas was its first win over a Top 5 team since beating No. 4 Baylor in 2020.
- Fifth-year senior RaeQuan Battle made his season debut against Radford on Dec. 20. He started and scored 29 points. It was the most points ever scored by a WVU player in his first game as a Mountaineer.
- Battle followed that performance up with another 29-point performance against Toledo and had his first career double-double with 24 points and 10 rebounds against Ohio State. He had 23 points against Kansas.
- Battle was named Big 12 Player of the Week on Dec. 26 and Jan. 2 and was named Big 12 Newcomer of the Week on Dec. 26.
- At Oklahoma State on Jan. 27, it marked the first time West Virginia has had a full roster in any game this season.
- Battle missed the first nine games until second-time transfers were ruled immediately eligible by a federal judge. He was scheduled to make his season debut against UMass and missed due to flu-like symptoms.
- Kerr Kriisa missed the first nine games due to an NCAA suspension for a violation at Arizona.
- Akok Akok missed the first seven games with a medical issue.
- Noah Farrakhan was slated to redshirt and missed the first nine games until the transfer rule was changed in • federal court
- Jesse Edwards fractured his wrist in the UMass games and had surgery on Dec. 20. He returned to practice on Jan. 19 and made his game return at Oklahoma State on Jan. 27, exactly six weeks from the UMass game.
- Before Edwards was injured, he ranked third in rebounding, fourth in field goal percentage, third in blocked shots and third in offensive rebounds in the Big 12.
- Only three WVU players have played in every game this season: Quinn Slazinski, Josiah Harris and Pat Suemnick.
- Josh Eilert recorded his first career victory with a 67-59 win over Missouri State on Nov. 6.
- Josh Eilert is in his first season as a head coach. He has spent the last 17 seasons on the Mountaineer basketball staff. Eilert recorded his first ranked win against No. 25 Texas on Jan. 13.
- The Mountaineers returned four players from last year's team -- senior Patrick Suemnick, juniors Kobe Johnson and Seth Wilson and sophomore Josiah Harris.
- WVU returned 10 percent of its scoring from the 2022-23 team.
- Kerr Kriisa made his WVU debut against UMass and finished with 20 points and seven assists.
- Kriisa recorded his 400th career assist at UCF on Jan. 23.

.

- Kriisa is averaging 4.6 assists per game. He led the Pac-12 in assists the last two seasons.
- Farrakhan needs nine points to reach 1,000 points for his career.
- Fifth-year senior Jesse Edwards was named to the Preseason All-Big 12 Honorable Mention team.
- Edwards recorded his 1,000th career point against Cincinnati.
- . Quinn Slazinski recorded a career-high 22 points against Pitt. He has reached double figures in 17 of 25 games.
- Patrick Sumenick has recorded career highs in four games this season. He recorded a career-high 20 points to go with six rebounds in the win over No. 3 Kansas on Jan. 20.
- The Mountaineers were predicted ninth out of 14 teams in the preseason coaches' poll.
- West Virginia is 100-109 in Big 12 Conference regular season games since joining in 2012-13.
- The Mountaineers have been ranked in at least one poll in 11 of the last 16 seasons. .
- West Virginia has made at least one 3-point field goal in 857 consecutive games.
- The Mountaineers have won 143 of their last 161 games when holding opponents to 69 points or less.
- WVU has won 154 of its last 173 and 210 of its last 239 games when holding opponents to less than 69 points.
- West Virginia is 203-129 since the start of the 2014-15 season.
- WVU has made 11 NCAA appearances in the last 16 seasons, including the Final Four in 2010. The Mountaineers have made 13 NCAA appearances since 2005.
- West Virginia is 27-17 all-time in games played on Feb. 20.

UCF





THE EILERT FAMILY: Brendan, Brandi, Josh, Tristan and Emri

// COACHING FILE

JOSH EILERT

Coaching History

- Kansas State Graduate Assistant, 2005-07
- West Virginia Video
 Coordinator, 2007-13
- Coordinator/Director of Basketball Operations, 2013-22
- Interim Assistant Coach, 2016-17
- Assistant Athletics Director for Basketball Operations, 2022
- Assistant Coach, 2022-23
- Interim Head Coach, 2023-present

Playing Career

- Cloud County Community College, 2000-02
- Kansas State, 2002-04

Education

- Kansas State, 2004 B.S. degree in marketing
- Kansas State, 2007
 M.S. Degree in college student personnel/intercollegiate athletics

Family

- Wife (Brandi)
- Children (Brendan, Emri and Tristan)

Personal

- Birthday is Dec. 2
- Native of Osborne, Kansas

WHAT THEY ARE SAYING ABOUT EILERI

"I am excited and happy for Josh; he has paid his dues and was the perfect choice by Wren Baker to lead the program at this time under challenging circumstances. He has been extremely loyal, spending the entirety of his career working for Coach Huggins. Josh has tremendous experience at the high-major level and outstanding contacts and relationships throughout the sport. Most important, he understands the culture of Mountaineer Basketball, the state of West Virginia, and the Big 12 Conference." Illinois coach Brad Underwood

"I'm truly happy the University decided to hire from within. Josh is more than capable to be the leader of the program and no one will work harder to make Mountaineer Nation proud." Former Mountaineer and Current New York Knicks Player Deuce McBride

"I'm ecstatic for Coach Eilert and his family. Josh is truly one of the great people in the coaching community. He possesses a high-level work ethic and integrity. He is more than prepared and qualified to lead WVU during a challenging transition. His passion for the players he coaches as well as his drive to win will allow him to do very well." Oklahoma State Head Coach Mike Boynton

"Josh has played a big role in WVU's success over the past 15 seasons. His already established relationship with the current roster should pay immediate dividends in helping the WVU program through this transition. I'm sure Mountaineers everywhere will show their support for Josh and this team!" UAB Head Coach Andy Kennedy

"Super excited for Josh Eilert's opportunity. We've been around Josh since the completion of his playing days at K-State. He's been unbelievably loyal, a willing learner, and has waited his turn. He is a tremendous leader, a man of character and we are super excited for him." Massachusetts Head Coach Frank Martin

"I'm incredibly excited for Josh to have earned this opportunity to lead our basketball program. Josh is a great basketball mind with a strong work ethic and an ability to unite and connect with people. He is the right person to take on this challenge and knows the importance of Mountaineer basketball to the great state of West Virginia." Jonnie West, Golden State Warriors Director of Basketball Operations

"Josh is one of the most consistent and detailed oriented coaches I have been around. He was a big part of my growth in a difficult time when I transitioned from a player to a graduate assistant. I will be forever thankful for his support." Radford Head Coach Darris Nichols



Probable Mountaineer Starters

No.	Name	Pos.	Ht.	Wt.	Cl.	Statistics Notes
3	Kerr Kriisa	G	6-3	185	Sr.	10.9 ppg, 4.6 apg Recorded his 400th career assist on Jan. 23
2	Kobe Johnson	G	6-3	205	Jr.	5.9 ppg, 2.1 rpg Career-high 19 points vs. Jax State on Nov. 14
21	RaeQuan Battle	G	6-5	195	5th	16.2 ppg, 4.3 rpg First career double-double vs. Ohio St. (24/10)
11	Quinn Slazinski	F	6-9	230	5th	12.9 ppg, 4.2 rpg Leads WVU in minutes this season (740)
7	Jesse Edwards	С	6-11	240	5th	14.8 ppg, 8.1 rpg Had 25 points, 10 boards & 4 blocks vs. UC
Mou	ntaineers Off The	Bench				
1	Noah Farrakhan	G	6-1	170	Sr.	9.2 ppg, 3.7 rpg Played first game of season on Dec. 16
22	Josiah Harris	F	6-7	215	So.	4.7 ppg, 4.0 rpg Career-high 15 points at UCF on Jan. 23
24	Patrick Suemnick	F	6-8	235	Jr.	4.4 ppg, 2.8 rpg Career-high 20 points vs. Kansas on Jan. 20
14	Seth Wilson	G	6-2	220	Jr.	4.0 ppg, 1.9 rpg Had a career-high eight rebounds vs. SMU
13	Akok Akok	F	6-10	225	5th	3.7 ppg, 2.9 rpg Missed first seven games (medical)
9	Ofri Naveh	G	6-6	185	Fr.	2.9 ppg, 2.6 rpg Has started seven games this season
5	Jeremiah Bembry	G	6-5	185	r-Fr.	0.0 ppg, 0.5 rpg Transfer from Florida State
43	Ali Ragab	С	7-0	275	Jr.	0.0 ppg, 0.0 rpg Transfer from Gannon University
4	Aden Tagaloa-Nelson	G	6-1	197	Fr.	0.0 ppg, 0.0 rpg Safety on WVU football who joined on Jan. 13

Probable UCF Starters

No.	Name	Pos.	Ht.	Wt.	Cl.	Statistics
11	Ibrahima Diallo	F	7-0	246	5th	6.1 ppg, 6.0 rpg
21	C.J. Walker	F	6-8	215	5th	6.7 ppg, 4.7 rpg
2	Shermarri Allen	G	6-4	190	5th	7.4 ppg, 4.1 rpg
3	Darius Johnson	G	6-1	200	Jr.	13.6 ppg, 3.0 rpg
24	Jaylin Sellers	G	6-4	196	Jr.	17.0 ppg, 4.0 rpg

Series Record

- West Virginia and UCF will meet for the third time in school history.
- The two teams met earlier this season in Orlando on Jan. 23 with UCF winning 72-59.
- The first meeting took place on Nov. 24, 2017, with WVU defeating UCF, 83-45, in the semifinals of the AdvoCare Invitational in Lake Buena Vista, Florida.

WVU Basketball Tradition

- This is the 115th season and 121st year overall for West Virginia basketball, which began in 1903.
- The Mountaineers own a 1,854-1,169 all-time record in intercollegiate basketball competition, ranking the Mountaineers 20th in wins among all Division I schools.
- WVU has earned 31 NCAA berths, 16 NIT trips and one CBI bid since 1941, and has finished in the Top 25 24 times, including an amazing nine straight years from 1955-63.
- In 1958, the Mountaineers finished the regular season ranked No. 1 in both polls and in 1959, West Virginia, led by All-America guard Jerry West, lost in the NCAA finals to California.
- West Virginia has had 13 first team All-Americans, headlined by West, who went on to become one of basketball's all-time greats with the NBA's Los Angeles Lakers.
- Since 2010, Derek Culver was named to the Lute Olson All-American team in 2021, Jevon Carter was named to the John Wooden, Lute Olson and Senior CLASS All-America teams in 2018. Juwan Staten was named to the Lute Olson All-America team in 2015, Da'Sean Butler earned All-America first team honors in 2010 by John Wooden & Basketball Times and Kevin Jones earned All-America honors in 2012 by John Wooden.
- Besides West, some of basketball's biggest names have been affiliated with the Old Gold & Blue, including former Lakers coach and general manager Fred Schaus, former NBA President of Basketball Operations and Naismith Hall of Famer Rod Thorn, former Utah Jazz broadcaster and Curt Gowdy Media Award winner "Hot Rod" Hundley and most recently Naismith Hall of Famer Bob Huggins.
- West Virginia has played in four different home venues: the ROTC Armory (1903-15), The Ark (1916-27), Stansbury Hall (1928-69) and the WVU Coliseum (1970-present). When the WVU Coliseum was closed due to asbestos removal during the 1999-2000 season, WVU played home games in Charleston, Wheeling and Fairmont.

Big 12 Preseason Poll

- West Virginia was predicted ninth out of 14 teams in a vote by the league's head coaches in the preseason poll.
- Fifth-year senior Jesse Edwards was named Preseason All-Big 12 Honorable Mention.
- Last year, the Mountaineers finished eighth with a 7-11 conference mark.

Roster Addition

- Coach Josh Eilert announced the addition of Aden Tagaloa-Nelson to the roster on Jan. 13.
- Tagaloa-Nelson is a freshman from Lexington, Kentucky, who is a safety on the WVU football team.
- He played high school basketball at Woodford County High School.

When West Virginia ...

Plays a home game: 8-7 Plays a road game: 0-6 Plays a game at a neutral site: 0-4 Plays a Big 12 game: 3-9 Plays a nonconference game: 5-8

Plays on Sunday: 1-0 Plays on Monday: 1-2 Plays on Tuesday: 1-3 Plays on Thursday: 0-0 Plays on Friday: 0-2 Plays on Saturday: 4-7

Wears white uniforms: 6-2 Wears blue uniforms: 0-6 Wears gold uniforms: 2-4 Wears gray uniforms: 0-2 Wears camo uniforms: 0-1 Wears black uniforms: 0-2

Wins the tipoff: 6-11 Is ahead at halftime: 4-3 Is behind at halftime: 3-13 Is tied at halftime: 1-1 Plays an overtime game: 0-0 Leads by 10 or more points: 4-1 Trails by 10 or more points: 1-14 Leads entering the final minute: 8-2 Is behind entering the final minute: 0-15 Is tied entering the final minute: 0-0

Shoots 50% or better from the field: 3-1 Shoots less than 50% from the field: 5-16 Allows the opponent to shoot 50% or better: 1-4 Holds the opponent to less than 50%: 7-13 Outshoots the opponent: 5-2

Outrebounds the opponent: 6-5 Is outrebounded by the opponent: 2-9 Has the same number of rebounds as the opponent: 1-2 Outscores the opponent in bench scoring: 3-7 Is outscored by the opponent's bench: 5-9 Scores the same as the opponent's bench: 0-1

Shoots more free throws than the opponent: 8-7 Shoots fewer free throws than the opponent: 0-8 Shoots the same number of free throws as the opponent: 0-2 Commits more fouls than the opponent: 0-5 Commits fewer fouls than the opponent: 8-10 Commits the same number of fouls as the opponent: 0-2 Has more turnovers than the opponent: 4-9 Has fewer turnovers than the opponent: 4-5 Has the same number of turnovers as the opponent: 0-3

Scores less than 60 points: 0-5 Scores 60-69 points: 4-7 Scores 70-79 points: 2-4 Scores 80 or more points: 2-1 Allows the opponent less than 60 points: 3-1 Allows the opponent 60-69 points: 2-1 Allows the opponent 70-79 points: 1-7 Allows the opponent more than 80 points: 2-8

West Virginia In Its 8 Wins/17 Losses

WVU's field goal percentage: 46.2/39.8 WVU's free throw percentage: 71.5/72.1 WVU's 3-point field goal percentage: 39.2/30.9 WVU's offensive rebounds/game: 24.1/19.2 WVU's offensive rebounds/game: 9.1/9.5 WVU's rebound margin/game: 41.0/-3.1 WVU's rebound margin/game: +1.0/-3.1 WVU's assits/game: 14.6/11.6 WVU's turnovers/game: 11.8/12.6 WVU's points/game: 74.0/65.8 Opponent's field goal percentage: 40.9/45.5 Opponent's field goal percentage: 40.9/45.5 Opponent's free throw attempts/game: 11.3/19.1

Wins are first, followed by losses





Against Ranked Teams

- The Baylor game marked the 368th time in school history WVU played a team in the AP Top 25.
- WVU owns 117 wins against AP-ranked teams.
- Since 1995, the Mountaineers have played 254 nationally ranked teams. WVU has played 368 total games against
 nationally ranked competition. That means more than 67 percent of the games against the best teams in the
 country have come during the last 30 seasons.
- WVU has played 205 ranked teams since the start of the 2004-05 season, winning 75 of those games.

Josh Eilert

- Josh Eilert, who is in his 17th season on the Mountaineer basketball staff, was named head men's basketball coach at West Virginia University for an interim period, vice president and director of athletics Wren Baker announced on June 24, 2023.
- Eilert recorded his first career victory on Nov. 6, 2023, a 67-59 win over Missouri State at the WVU Coliseum.
- He garnered his first victory over a ranked team when the Mountaineers downed No. 25 Texas, 76-73 on Jan. 13.
- Since coming to West Virginia in 2007, Eilert has helped the Mountaineers earn 11 NCAA Tournament appearances, including the 2010 Final Four and five NCAA Sweet 16s.
- During his career, Eilert has handled a variety of duties, including directing WVU's wing and post players, on- and
 off-campus recruiting, on-court scouting, opponent scouting, film preparation, scheduling, coordinated the day-today internal operations of the basketball program, travel arrangements, camps, film exchange, fundraising and
 other special projects. This past season, Eilert moved into a coaching role as an assistant coach and served as an
 interim assistant coach during the 2016-17 season.
- In 2021, Eilert was named a member of the Top 50 Notable Division I Support Staff by Silver Waves Media.
- Eilert came to WVU win 2007 from Kansas State, where he served as a graduate assistant in 2006-07.
- Eilert played two seasons of basketball at Kansas State from 2002-04 after transferring from Cloud County Community College, where he was a two-year letterman and one-year starter.
- He was named to the Academic All-Big 12 Team as a senior and four times was selected to the Big 12 Commissioner's Honor Roll. Eilert was honored at K-State with the Keith Amerson Academic Award in 2004. While at Cloud County, he earned KJCAA Academic All-America honors as a sophomore.
- A native of Osborne, Kansas, Eilert earned his bachelor's degree in marketing from Kansas State in 2004. He earned his master's degree in College Student Personnel/Intercollegiate Athletics from Kansas State in 2007.
- Eilert and his wife, Brandi, have two sons, Brendan and Tristan, and a daughter, Emri.

Up Next

- The Mountaineers will have a two-game trip, starting at lowa State on Saturday and then at K-State on Monday.
- WVU and Iowa State will meet once this season.
- WVU faced K-State in Morgantown on Jan. 9 with the Wildcats winning 81-67.

Signing Day

- In the November signing period, coach Josh Eilert announced the signing of Carmelo Adkins to the 2024-25 academic year.
- Adkins is a 6-foot-5, 185-pound guard who currently attends Phhoenix Prep (PHH Prep) in Phoenix, Arizona.
- He is originally from Lubbock, Texas.
- Last season, he averaged 16 points, six rebounds, three assists and 1.3 steals per game.
- In 2021-22, Adkins averaged 12.3 points, 4.6 rebounds and 3.1 steals per contest.

More Assists

- Last season, WVU made its 31st appearance all-time in the NCAA Tournament, dating back to 1955.
- West Virginia is 136-13 at home against nonconference teams in the last 22 years, and has won 117 of its last 128.
- West Virginia is 198-54 against nonconference teams in regular season games in the last 20 seasons.

Division I Experience

- The Mountaineers added seven players with Division I experience from the transfer portal.
- Below are the career statistics for WVU's incoming transfers entering this season.

Name Akok Akok	School UConn/	Years	Games	Starts	Points	Rebounds	Blocks	Steals
RaeQuan Battle	George. Wash./	2020-23	86	62	436	406	154	32
Jeremiah Bembry	Mont. St. Florida St.	2020-23 2023	104 Podshirtos	39 I due to inju	1,079	241	40	66
Jesse Edwards Noah Farrakhan	Syracuse ECU/EMU	2020-23	95 69	56 53	835 844	568 237	172 143 (asst.)	81 53
Kerr Kriisa Ouinn Slazinski	Arizona Louisville/	2021-23	69 76	53 70	844 711	171	354 (asst.)	
Totals	lona	2020-23	75 505	34 314	495 4.400	224 1.847	13 383	34 308

_	_	
WVU's 1,000) Point	Scorers
Playor	Voars	Points
Jerry West Rod Hundley Da'Sean Butler Wil Robinson Kevin Jones Greg Jones Rod Thorn Jevon Carter Kevin Pittsnogle Lowes Moore Ron Williams Chris Brooks Pervires Greene Damian Owens Darryl Bryant Warren Baker Mark Workman Lester Rowe Dale Blaney Darryl Prue Alex Ruoff Ricky Robinson	1958-60	2,309
Rod Hundley	1955-57	2,180
Da'Sean Butler	2007-10	2,095
Wil Robinson	1970-72	1,850
Kevin Jones	2009-12	1,822
Greg Jones	1980-83	1,797
Rod Inorn	1961-63	1,785
Jevon Carter	2015-18	1,758
Lower Moore	1076.80	1,700
Ron Williams	1966-68	1,090
Chris Brooks	1988-91	1,661
Pervires Greene	1991-94	1 655
Damian Owens	1995-98	1,616
Darryl Bryant	2009-12	1,590
Warren Baker	1973-76	1,556
Mark Workman	1950-52	1,553
Lester Rowe	1982-85	1,524
Dale Blaney	1982-86	1,520
Darryl Prue	1986-89	1,426
Alex Ruott	2006-09	1,420
RICKY KODINSON	1991-94	1,3/3
Alex Ruoff Ricky Robinson Russel Todd Tracy Shelton	1980-83	1,300
Tracy Shelton Daxter Miles Jr. Maurice Robinson Steve Berger Juwan Staten Chris Leonard Marcus Goree Marsalis Basey Seldon Jefferson Chris Moss Jim McCormick Mike Boyd Devin Williams	2015-18	1,210
Maurice Robinson	1975-78	1 307
Steve Berger	1987-90	1,262
Juwan Staten	2013-15	1,260
Chris Leonard	1989-92	1,235
Marcus Goree	1997-00	1,183
Marsalis Basey	1991-94	1,168
Seldon Jefferson	1995-97	1,168
Chris Moss	1999-02	1,167
Jim McCormick	1961-63	1,156
Mike Boyd	1991-94	1,136
Devin Williams	2014-10	1,134
Pob Smith	1952-54	1,127
Devin Williams Eddie Becker Bob Smith Bob Hummell	1968-70	1,127
Herbie Brooks	1986-89	1 105
Bob Smith Bob Hummell Herbie Brooks Tom Lowry Lloyd Sharrar Tyrone Sally Taz Sherman Lionel Armstead Dave Reaser Johannes Herber Drew Schifino	1962-64	1,104
Lloyd Sharrar	1956-58	1,101
Tyrone Sally	2002-05	1,092
Taz Sherman	2020-22	1,089
Lionel Armstead	1999-02	1,083
Dave Reaser	1966-68	1,071
Johannes Herber	2003-06	1,069
Drew Schifino	2002-04	2,095 1,850 1,822 1,797 1,785 1,708 1,696 1,661 1,655 1,616 1,590 1,553 1,524 1,520 1,553 1,524 1,520 1,426 1,420 1,373 1,350 1,316 1,311 1,307 1,316 1,311 1,262 1,262 1,260 1,235 1,183 1,168 1,104 1,001 1,002 1,0048 1,028 1,028 1,028 1,028 1,028 1,028 1,009 1,001
Esa Anmad Dorok Culvor	2010-19	1,039
Lee Patrone	1050-61	1,030
Tony Robertson	1976-77	1,028
Fred Schaus	1947-49	1,020
Patrick Beilein	2003-06	1,001
Dave Reaser Johannes Herber Drew Schifino Esa Ahmad Derek Culver Lee Patrone Tony Robertson Fred Schaus Patrick Beilein Leland Byrd	1944-48	1,000

Tale of the Tape

GAMES PLAYED		25	•	24
SCORING		171	1	1730
points per game		68.4	4	72.1
scoring margin		-6.4	1	+5.5
FIELD GOALS-ATT		583-1	397	599-1426
field goal pct		.41	7	.420
3 POINT FG-ATT		172-5	519	167-524
3-point FG pct		.33	1	.319
3-point FG made per		6.9)	7.0
FIELD GOALS-ATT (OPPOI	VENT)	675-1	535	532-1316
field goal pct		.44	0	.404
3 POINT FG-ATT (OPPONE	NT)	217-6	36	165-502
3-point FG pct		.34	1	.329
3-point FG made per	game	8.7		6.9
FREE THROWS-ATT		373-5		365-520
free throw pct		.71		.702
REBOUNDS		857		915
rebounds per game		34.		38.1
rebounding margin		-1.8		+3.3
ASSISTS		314		293
assists per game		12.		12.2
TURNOVERS		309		301
turnovers per game		12.4		12.5
turnover margin		-2.0		+2.1
assist/turnover ratio		1.0		1.0
STEALS		111		212
steals per game		4.4		8.8
BLOCKS		89		128
blocks per game		3.6		5.3
STREAK		L4		L3
SCORE BY PERIODS	1st	2nd	от	
West Virginia	800	901	10	1711
UCF	766	949	15	1730

🕐 @WVUHoops #HailWV



LICE

MOUNTAINEER W BASKETBALL	MOUNTAINEER	😽 BASKETBALL
--------------------------	-------------	--------------

Double-Figure Scoring Games/2023-24

Quinn Slazinski 17	
lesse Edwards 13	3
RaeQuan Battle12)
Kerr Kriisa	9
Noah Farrakhan	7
<obe 4<="" johnson="" td=""><td>1</td></obe>	1
losiah Harris 4	
Patrick Suemnick	3
Seth Wilson	
Ofri Naveh	

Career Double-Figure Scoring Games at WVU lazınski lesse Edwards RaeQuan Battle Kerr Kriisa. Seth Wilson Noah Farrakhan Kobe Johnson. losiah Harris Patrick Suemnick Ofri Naveh 20-Point Games/2023-24

Quan Battle. Kerr Kriisa Jesse Edwards Quinn Slazinsk Patrick Suemnick

Career 20-Point Games at WVU

RaeQuan Battle Kerr Kriisa. Jesse Edwards Duinn Slazinsk Patrick Suemnick

Double-Figure Rebounding Games/2023-24 Jesse Edwards Akok Akok..... **RaeQuan Battle**

Career Double-Figure Rebounding Games at WVU Jesse Edwards Akok Akok..... **RaeOuan Battle**

Double-Figure Assist Games/2023-24

Career Double-Figure Assist Games at WVU Kerr Kriisa

Double-Doubles/2023-24 Jesse Edwards Korr Krijsa RaeQuan Battle.

Career Double-Doubles at WVU Jesse Edwards Kerr Kriisa RaeQuan Battle

Pronunciation Guide

Names	
Akok	uh-COOK
Bembry	bem-BREE
Farrakhan	FAIR-uh-kahn
Kriisa	KREE-suh
Ofri Naveh	
Ragab	ruh-GOB
RaeQuan	
Slazinski	sluh-ZIN-skee
Suemnick	some-NICK

Speciality Stats (per game)

	WVU	Oppor
Points off Turnovers	10.2	15.
Second Chance Points	9.0	11.
Points in the Paint	27.2	31.
Fast Break Points	8.7	13.
Bench Points	16.1	17.

Player Assists

Akok Akok: Played three seasons at UConn and last season at Georgetown ... career highs of 18 points and 12 rebounds against Coppin State while at Georgetown ... has blocked more than 170 career shots ... missed the first seven games this season (medical) ... made his first WVU start against Radford on Dec. 20 ... nearly had a double-double with nine points and matching a career best with 12 rebounds against Toledo on Dec. 23, 2023.

- RaeQuan Battle: Played the last two seasons at Montana State and began his career at Washington for two seasons ... averaged 17.7 points per game last season ... named to the All-Big Sky Conference First Team ... named All-Big Sky Tournament MVP and scored 27 points against K-State in the NCAA Tournament ... sat out the first nine games due to NCAA transfer rules until a federal court ruling overturned the transfer rule ... missed the 10th game against UMass due to flu-like symptoms ... started and had 29 points in his WVU debut against Radford, scoring the most points by a WVU player in his first game as a Mountaineer ... scored 29 points in his second game vs. Toledo ... first career double-double with 24 points and 10 rebounds against Ohio State ... scored 23 points in the win over No. 3 Kansas, 21 at TCU and 25 vs. Baylor ... named Big 12 Player of the Week on Dec. 26 and Jan. 2.
- Jeremiah Bembry: Attended Florida State last season, but did not compete due to injury and redshirted ... graduated from Executive Education Academy in Allentown, Pa., in 2022.
- Jesse Edwards: Played the last four seasons at Syracuse ... averaged 14.5 points and 10.3 rebounds per game last season ... shot 59.2 percent from the field with 87 blocks ... had a career-high 27 points against Wake Forest ... named to the All-ACC Third Team and All-ACC Defensive Team ... first WVU double-double with 13 points and 13 rebounds against Missouri State ... has four double-doubles on the season ... fractured his right wrist in the UMass game on Dec. 16 ... returned to action at Oklahoma State on Jan. 27 ... became the first WVU player to have 25 points, 10 rebounds and four blocks in a game when he did so vs. Cincinnati ... had 21 points vs. Baylor.
- Noah Farrakhan: Played at Eastern Michigan the last two seasons and at East Carolina ... averaged 12.1 points last season, including a season-high 26 points against Northern Illinois ... sat out the first nine games due to NCAA transfer rules until a federal court ruling overturned the transfer rule ... had 15 points in his debut vs. UMass ... made his first WVU start against Radford and finished with 16 points ... had 19 points against Ohio State.
- Josiah Harris: Played in 17 games as a freshman at WVU ... graduated with a bachelor's degree following his freshman year at WVU ... career-high 15 points at UCF on five 3-point field goals.
- Kobe Johnson: Played in 29 games as a sophomore, making four starts ... has made 20 starts this season and 28 career starts ... named Ohio Division I Player of the Year as a senior ... finished as Canton McKinley's all-time leading scorer (1,556 points) ... career-high 19 points against Jax State on Nov. 14, 2023.
- Kerr Kriisa: Played the last three seasons at Arizona ... became the first Pac-12 player to lead the conference in . assists in back-to-back years since 2001 ... missed the first nine games this season due to NCAA suspension while receiving improper benefits while enrolled at Arizona ... scored 20 points in his first game as a Mountaineer against UMass ... first WVU double-double with 12 points and 10 assists against Toledo ... became the first WVU player in five years to have 10 or more assists in a game ... scored a WVU high 23 points against BYU.
- . Ofri Naveh: Competed with Israel in the summer of 2023 in FIBA U18 European Championship play ... averaged 11.0 points and 7.1 rebounds per game ... made his first collegiate start vs. Jax State on Nov. 14, 2023.
- Ali Ragab: Played the last two seasons at Gannon University ... walk-on who has not seen action this season. Quinn Slazinski: Previously attended Iona and Louisville ... averaged 11.3 points and 5.7 rebounds per game .
- before a season-ending injury last year at Iona ... has reached double figures in 17 of 25 games this season ... scored a career-high 22 points against Pitt.
- Patrick Suemnick: Previously attended Robert Morris and Triton College ... played in 21 games last season ... made his first WVU start against K-State (1/9/24) ... had 16 points in win over No. 25 Texas ... recorded a career-high 20 points in the win over No. 3 Texas.
- Aden Tagaloa-Nelson: Safety on football team who joined the roster on Jan. 13 ... played five minutes vs. Texas.
- Seth Wilson: Played in all 34 games as a sophomore at WVU ... hit 34 3-point field goals, shooting 41.5 percent from 3-point range ... recorded a career-high 15 points on five 3-point field goals at Texas Tech on Jan. 25, 2023.

West Virginia 2023-24 Roster

				-	
No.	Player	Pos	. Ht. Wt.	Cl.	Hometown (High School/Last School)
1	Noah Farrakhan	G	6-1 170	Sr.	Newark, N.J. (The Patrick School/Eastern Michigan)
2	Kobe Johnson	G	6-3 205	Jr.	Canton, Ohio (Canton McKinley HS)
3	Kerr Kriisa	G	6-3 185	Sr.	Tartu, Estonia (Arizona)
4	Aden Tagaloa-Nelson	G	6-1 197	Fr.	Lexington, Ky. (Woodford County HS)
5	Jeremiah Bembry	G	6-5 185	r-Fr.	Brooklyn, N.Y. (Executive Education Academy [Pa.]/Florida State)
7	Jesse Edwards	С	6-11 240	5th	Amsterdam, Netherlands (IMG Academy [Fla.]/Syracuse)
9	Ofri Naveh	F	6-6 185	Fr.	Neot Golan, Israel
11	Quinn Slazinski	F	6-9 230	5th	Houston, Texas (Huntington Prep [W.Va.]/Iona)
13	Akok Akok	F	6-10 225	5th	Manchester, N.H. (Putnam Science Academy [Conn.)/Georgetown)
14	Seth Wilson	G	6-2 220	Jr.	Lorain, Ohio (Lorain HS)
21	RaeQuan Battle	G	6-5 195	5th	Tulalip, Wash. (Marysville-Pilchuck HS/Montana State)
22	Josiah Harris	F	6-7 215	So.	Canton, Ohio (Richmond Heights HS)
24	Patrick Suemnick	F	6-8 235	Sr.	Green Bay, Wis. (Denmark HS/Triton College)
43	Ali Ragab	С	7-0 275	Jr.	Cairo, Egypt (Rocktop Academy [Pa.]/Gannon)

Interim Head Coach: Josh Eilert (Kansas State, '04), First Season (17th Season at WVU) Senior Advisor: James Dickey (Central Arkansas, '76), First Season at WVU Assistant Coach: DerMarr Johnson (Cincinnati, '19), Second Season at WVU Assistant Coach: Da'Sean Butler (West Virginia, '10), First Season at WVU Assistant Coach: Alex Ruoff (West Virginia, '09), First Season at WVU Assistant Coach: Jordan McCabe (West Virginia, '21), First Season at WVU Director of Community Relations and Player Outreach: Ron Everhart (Virginia Tech, '85), 12th Season at WVU

Director of Player Personnel/Recruiting: Jay Kuntz (West Virginia, '12), Ninth Season at WVU Director of Men's Basketball Operations: Trent Michaels (West Virginia, '21), Second Season at WVU



nent

🕐 @WVUHoops #HailWV

😚 @WVUHoops

The Last Time ...

Team Scoring

West Virginia scored 100 or more points: 104 vs. TCU (2/26/19) West Virginia scored 90 or more points: 91 vs. Kansas (1/20/24) West Virginia scored 50 or less points: 49 vs. Kansas (2/12/20) West Virginia scored 40 or less points: 39 vs. Kentucky (3/26/15) West Virginia shot 60 percent or better from the floor: 60.8 (31-of-51) vs. Portland State (11/25/22) West Virginia shot 50 percent or better from the floor: 52.9 (27-of-51) vs. Baylor (2/17/24) West Virginia shot 70 percent or better from 3-point range: West Virginia had 20 or more turnovers: 70.0 (7-of-10) at TCU (2/9/13) West Virginia made 40 or more field goals: 45 vs. Morgan State (11/18/17) West Virginia made 45 or more field goals: 45 vs. Morgan State (11/18/17) West Virginia made 10 or more 3-pointers: 10 at Oklahoma State (1/27/24) West Virginia made 15 or more 3-pointers: 15 vs. Saint Joseph's (11/18/18) West Virginia made 30 or more free throws: 31 vs. Akron (11/8/19) Opponent scored 90 or more points: 94 by Baylor (2/17/24) Opponent scored 100 or more points: 109 by Coastal Carolina (3/25/19) **Opponent scored less than 50 points:** 43 by Kansas State (2/27/21) **Opponent scored less than 40 points:** 38 by Coppin State (12/20/17) Opponent shot 60 percent or better from the floor: 63.4 (26-of-41) by Texas (2/26/22) Opponent shot 50 percent or better from the floor: 53.6 (30-of-56) by Baylor (2/17/24) Opponent shot under 25 percent from the floor: 23.4 (11-of-47) by Coppin State (12/20/17) Opponent shot 60 percent or better from 3-point range: 60.0 (9-of-15) by Kansas (3/12/16) Opponent made 40 or more field goals: 43 by Coastal Carolina (3/25/19) Oppponent made 45 or more field goals: 46 by Notre Dame (1/25/78) Opponent made 10 or more 3-pointers: 12 by Baylor (2/17/24) Opponent made 15 or more 3-pointers: 15 by Texas (2/10/24) Opponent made 30 or more free throws: 30 by Oklahoma State (2/10/18) Team Rebounding West Virginia had 50 or more rebounds: 50 at Kansas State (12/31/22) West Virginia had 60 or more rebounds 62 vs. Loyola (12/2/13)

Opponent had 50 or more rebounds: 50 by Buffalo (11/9/18)

Other Statistics West Virginia had 20 or more assists: 22 vs. Navy (12/7/22) West Virginia had 25 or more assists: 26 vs. Morgan State (11/18/17) West Virginia had 10 or more steals: 10 vs. Texas (1/13/24) West Virginia had 15 or more steals: 17 vs. Pitt (11/12/21) West Virginia had five or more blocked shots: 7 vs. Cincinnati (1/31/24) West Virginia had 10 or more blocked shots: 11 vs. Pitt (11/12/21) 20 at Texas (2/11/23) Opponent had 20 or more assists: 28 by Texas (2/10/24) Opponent had 25 or more assists: 28 by Texas (2/10/24) Opponent had 10 or more steals: 11 by Baylor (2/17/24) Opponent had 15 or more steals: 15 by St. John's (12/7/19) Opponent had five or more blocked shots: 6 by Texas (2/10/24) Opponent had 10 or more blocked shots: 10 by Oklahoma State (3/9/19) Opponent had 25 or more turnovers: 32 by Pitt (11/12/21) **National Rankings** West Virginia beat a Top 25 team at home: West Virginia 91, No. 3 Kansas 85 (1/20/24) West Virginia beat a Top 10 team at home: West Virginia 91, No. 3 Kansas 85 (1/20/24) West Virginia beat a Top 5 team at home: West Virginia 91, No. 3 Kansas 85 (1/20/24)

West Virginia beat a No. 1 team at home: West Virginia 89, No. 1 Baylor 68 (1/10/17)

West Virginia beat a Top 25 team away from home: West Virginia 84, No. 12 Texas 82 (2/20/21)

WVU beat a Top 10 team away from home: West Virginia 82, No. 7 Texas Tech 71 (2/9/21)

West Virginia beat a Top 5 team away from home: West Virginia 67, No. 2 Ohio State 59 (12/29/19)

WVU beat a No. 1 team away from home: West Virginia 94, No. 1 Duke 90 (2/27/66), Charleston, W Va

West Virginia was ranked in the AP Top 25: No. 24 on Dec. 26, 2022

West Virginia was ranked in the AP Top 10: No. 10 on March 8, 2021

West Virginia was ranked in the AP Top 5: No. 2 on Jan. 8, 2018 West Virginia was ranked No. 1 by AP:

March 11, 1958

Played an Overtime Game:

Ohio State 78, West Virginia 75 (12/30/23) Plaved a Double-Overtime Game: Oklahoma 91, West Virginia 90 (2/13/21) Played a Triple-Overtime Game: West Virginia 104, TCU 96 (2/26/19)

The Last Time ...

Individual Scoring West Virginia player scored 30 or more points: 34 by Erik Stevenson vs. Oklahoma (2/4/23) West Virginia player scored 35 or more points: 35 by Juwan Staten vs. Kansas State (2/1/14) West Virginia player scored 40 or more points: 43 by Da'Sean Butler vs. Villanova (2/13/09) West Virginia player made 15 or more field goals: 15 by Damian Owens vs. Dayton (11/30/97) West Virginia player made five or more 3-pointers: 5 by Kerr Kriisa vs. BYU (2/3/24) West Virginia player made 10 or more free throws: 10 by RaeQuan Battle vs. Radford (12/20/23) Opponent player scored 30 or more points: 32 by Max Abmas of Texas (1/13/24) Opponent player scored 35 or more points: 35 by Izaiah Brockington of Iowa State (2/23/22) Opponent player scored 40 or more points: 43 by CJ Massinburg of Buffalo (11/9/18) Opponent player scored 50 or more points: 55 by Austin Carr of Notre Dame (2/21/70) Opponent player made 10 or more field goals: 10 by Dylan Disu of Texas (2/10/24) Opponent player made five or more 3-pointers: 5 by Jayden Nunn of Baylor (2/17/24) Opponent player made 10 or more free throws: 10 by Cam Carter of K-State (1/9/24) Individual Rebounding West Virginia player had 10 or more rebounds: 10 by Jesse Edwards vs. Cincinnati (1/31/24) West Virginia player had 15 or more rebounds: 15 by Tre Mitchell vs. Baylor (1/11/23) West Virginia player had 20 or more rebounds: 21 by Derek Culver at Oklahoma State (3/9/19) Opponent player had 10 or more rebounds: 12 by Javon Small of Oklahoma State (1/27/24) Opponent player had 15 or more rebounds: 15 by Amari Williams of Drexel (12/9/23) Opponent player had 20 or more rebounds: 20 by Gerald Jordan of Pitt (1/6/96) Other Statistics West Virginia player had 10 or more assists: 10 by Kerr Kriisa vs. Toledo (12/23/23) West Virginia player had five or more steals: 6 by Kedrian Johnson vs. Kansas State (3/4/23) West Virginia player had five or more blocked shots: 5 by Jalen Bridges vs. Pitt (11/12/21) Opponent player had 10 or more assists: 12 by Dallin Hall of BYU (2/3/24) Opponent player had five or more steals: 5 by Otega Oweh of Oklahoma (1/17/24) Opponent player had five or more blocks: 5 by Christian Braun of Kansas (1/15/22) Three WVU players scored 20 points in the same game: Erik Stevenson (27), Kedrian Johnson (23) and Emmitt Matthews Jr. (20) vs. Kansas State (3/4/23) Two WVU players grabbed 10 rebounds in the same game: Erik Stevenson (10) and James Okonkwo (10) at Texas Tech (1/25/23) Seven WVU players scored double figures in the same game: Nathan Adrian (13), Esa Ahmad (12), Daxter Miles Jr. (12), Brandon Watkins (12), Jevon Carter (10), Teyvon Mvers (10) and Lamont West (10) vs. UMKC (12/17/16) Six WVU players scored double figures in the same game: Tre Mitchell (16), Emmitt Matthews Jr. (14), Kedrian Johnson (12), Seth Wilson (12), Erik Stevenson (11) and Joe Toussaint (11) vs. Portland State (11/25/22)

Five WVU players scored double figures in the same game: Joe Toussaint (20), Tre Mitchell (14), Seth Wilson (11), Kedrian Johnson (10) and Erik Stevenson (10) vs. Baylor (1/11/23)





ΑΚΟΚ

6-10, 225, Forward | Fifth-Year Senior Putnam Science Academy | Georgetown Manchester, N.H. Instagram: @akok.23

West Virginia (2023-24)

- Scored six points at Oklahoma State
- Had seven points, three rebounds and two blocks at UCF
- Scored five points against Kansas
- Finished with seven points against Texas
- Scored six points against K-State
- Had four points, five rebounds and four blocked shots at Houston
- Nearly had a double-double with nine points and matched a career-high 12 rebounds vs. Toledo
- Made his first WVU start vs. Radford and finished with four points and seven rebounds
- Had four points and two rebounds in 22 minutes against UMass
- Was a +15 in 12 minutes of action with five points against Drexel
- Scored his first WVU points on a 3-pointer against Drexel
- Made his regular season debut against Pitt on Dec. 6 and played eight minutes
- Missed the first seven games (medical)
- Started in the closed scrimmage and exhibition game before being sidelined indefinitely (medical)

Prior to West Virginia

- Played three seasons at UConn from 2019-22 and last season at Georgetown
- At Georgetown, he averaged 6.5 points and 6.2 rebounds per game, starting 31 of 31 contests
- Averaged 30.0 minutes per game, shot 45.5 percent from the field and hit 24 3-point field goals
- Had 62 blocked shots
- Posted career highs of 18 points and 12 rebounds against Coppin State
- Had 10 games of double-figure scoring
- Had a season-high five blocks against Marquette
- At UConn, he started 31 of 55 contests over three seasons
- Scored 233 points, had 214 rebounds and blocked 92 shots
- As a freshman in 2019-20, he ranked 15th in the country with 2.6 blocks per game and led the American Athletic Conference, logging a career-high seven blocks against Tulsa
- Attended Putnam Science Academy from 2017-19
- Ranked 63rd in the ESPN Top 100 Class of 2019 and was the second-best recruit in the state of New Hampshire for the class of 2019
- Helped PSA to the National Prep Basketball Championship in 2017-18, scoring 11 points in the final
- Averaged 15.0 points, 6.0 rebounds and 3.0 assists as a sophomore
- . Born in Cairo, Egypt, but moved to Manchester, New Hampshire, as a young child

AKOK AKOK'S SEASON HIGHS

Minutes	24	Toledo/12-23
Points	9	Toledo/12-23
Rebounds	12	Toledo/12-23
Assists	2	two times
Turnovers	2	Cincinnati/1-31
Blocks	4	Houston/1-9
Steals	1	Baylor/2-17
FGM	4	Toledo/12-23
FGA	6	Radford/12-20
FG%	.667 (4-6)	Toledo/12-23
3FGM	1	four times
3FGA	3	UCF/1-23
3FG%	1.000 (1-1)	two times
FTM	2	three times
FTA	4	Texas/2-10
FT%	1.000 (2-2)	Oklahoma State/1-27

			Total		3-Point	:	F-Throw	s		Rebo	unds								Scori	ng
Season	gp-gs	min/avg	fg-fga	pct	fg-fga	pct	ft-fta	pct	off	def	tot	avg	pf	fo	ast	to	blk	stl	pts	avg
2023-24	17-7	269/15.8	25-53	.472	5-17	.294	8-15	.533	13	37	50	2.9	14	0	10	7	19	1	63	3.7
TOTAL	17-7	269/15.8	25-53	.472	5-17	.294	8-15	.533	13	37	50	2.9	14	0	10	7	19	1	63	3.7
			GAME26 ·	UCF					() w	WUMei	nsBaske	tball	0	WVU	Hoops	#Hai	IWV	6	@WVL	JHoops

RAEQUAN BATTLE

VIRGINIA

Vilson

NCAA

6-5, 195, Guard | Fifth-Year SeniorMarysville-Pilchuck High School | Montana StateTulalip, Wash.X: @RaeQuanBattle Instagram: @realraequanbattle

West Virginia (2023-24)

- Scored a game-high 25 points against Baylor
- Finished with a game-high 21 points at TCU
- Scored 10 points at Texas
- Finished with 14 points against BYU
- Scored 10 points against Cincinnati, including the go-ahead 3 with 1:04 remaining
- Nearly had a double-double with 23 points and nine rebounds in the win against No. 3 Kansas
- Scored 12 points at Oklahoma
- Finished with 14 points against Texas
- Scored a team-high 21 points against K-State
- Was named co-Big 12 Player of the Week on Jan. 2
- First career double-double with 24 points and 10 rebounds against Ohio State
- Was named Big 12 Player of the Week on Dec. 26
- Scored 29 points in his second game as a Mountaineer vs. Toledo
- Scored 29 points against Radford in his WVU debut, the most points scored by a WVU player in his first game
- Did not play against UMass due to flu-like symptoms
- Was not granted a waiver for immediate eligibility by the NCAA and missed the first nine games

Prior to West Virginia

- Played the last two seasons at Montana State
- Began his career at Washington for two seasons
- In 2022-23 at Montana State, he averaged 17.7 points per game, starting all 35 contests
- Shot 46.9 percent from the field, 35.3 percent from 3-point range and 83.3 percent from the free throw line
 Named to the All-Big Sky Conference First Team
- Named All-Big Sky Tournament MVP after scoring 25 points in the championship game against Northern Arizona
 Scored 27 points against K-State in the NCAA Tournament
- Scored a career-high 32 points at Sacramento State and had a career-best seven 3-point field goals made at Southern Utah
- In 2021-22, Battle played in all 35 games and was named the Big Sky Conference's Top Reserve honoree
 Averaged 8.5 points and 2.4 rebounds with an 11.5 points per game mark over the final 18 games
- Made 13 of 14 free throws in Montana State's Big Sky Tournament semifinal win over Weber State
- Spent his first two seasons at Washington, playing in 34 games with four starts
- Scored 19 points in 21 minutes against Oregon
- Opened the 2020-21 season with 10 points against Baylor
- Attended Marysville-Pilchuck High School, leading his school to consecutive district titles and helped the
- Monarchs win 19 straight games en route to a fourth-place finish at the WIAA State Championship
- Finished his prep career as his high school's leading scorer with 1,667 points
- Holds the school's single-game scoring record of 43 points while also pulling down 23 rebounds
 Is a member of the Tublic Descention and became the first Tublic Tible member to some a Division Lback
- Is a member of the Tulalip Reservation and became the first Tulalip Tribe member to earn a Division I basketball scholarship
- Was named the 2019 Tulalip Boys and Girls Club Youth of the Year, celebrating the Club's most inspiring teens

RAEQUAN BATTLE'S SEASON HIGHS

Minutes	32	three times
Points	29	two times
Rebounds	10	Ohio State/12-30
Assists	2	Texas/1-13
Turnovers	5	Oklahoma State/1-27
Blocks	2	two times
Steals	4	Toledo/12-23
FGM	9	three times
FGA	22	Radford/12-20
FG%	.600 (9-15)	Toledo/12-23
3FGM	4	Baylor/2-17
3FGA	8	four times
3FG%	.667 (2-3)	Toledo/12-23
FTM	10	Radford/12-20
FTA	13	Radford/12-20
FT%	1.000 (4-4)	Texas/1-13

			Total		3-Point		F-Throw	s		Rebo	unds								Scor	ing
Season	gp-gs	min/avg	fg-fga	pct	fg-fga	pct	ft-fta	pct	off	def	tot	avg	pf	fo	ast	to	blk	stl	pts	avg
2023-24	15-15	420/28.0	78-194	.402	23-76	.303	64-81	.790	14	50	64	4.3	39	3	9	28	8	18		16.2
TOTAL	15-15	420/28.0	78-194	.402	23-76	.303	64-81	.790	14	50	64	4.3	39	3	9	28	8	18	243	16.2
		(GAME 26 -	U C F					🚹 W	WUMer	nsBaske	tball	(7) @	WVUł	Hoops	#Hai	WV	1	@WVL	JHoops

JEREMIAH BENBRY

IRGINIA

6-5, 185, Guard | Redshirt-Freshman Executive Education Academy (Pa.) | Florida State Brooklyn, N.Y. X: @jeremiahbembry1 Instagram: @jerem1ah



- Saw three minutes of action at Houston
- Played three minutes against Drexel
- Saw two minutes of action against Pitt
- Played one minute at St. John's
- Recorded four minutes of action vs. Bellarmine
- Played four minutes against Jacksonville State
- Saw three minutes of action against Monmouth
- Played six minutes in his first collegiate game against Missouri State

Prior to West Virginia

- Attended Florida State in 2022-23, where he did not compete in any games and redshirted
- Graduated from Executive Education Academy in Allentown, Pennsylvania, in 2022
- Played in 32 games over two seasons and averaged 13.9 points per game over his two-year career
- Averaged 14.1 points in 15 games as a senior
- Had 27 points in a 67-62 win over Muhlenberg, 23 in a win over Nativity BVM and 21 against Wilkes-Barre Area
- Had10 double figure scoring games in 15 games as a senior
- Averaged 13.7 points, 7.0 rebounds, 6.0 assists and 2.0 blocked shots per game
- Helped lead Executive to the quarterfinals of the PIAA Class 3A State Tournament
- Had 23 points in the final prep game of his career against Loyalsock Township
- Totaled 21 in a 98-56 win over Roberto Clemente Charter School
- Earned a 4.0 GPA in high school
- Attended Marist High in Bayonne, New Jersey, as a freshman and a sophomore
- Averaged 16.3 points per game as a freshman
- Averaged 15.0 points, 6.0 rebounds and 3.0 assists as a sophomore

JEREMIAH BEMBRY'S SEASON HIGHS

Minutes	6	Missouri St./11-6
Points	0	
Rebounds	1	four times
Assists	1	three times
Turnovers	1	Houston/1-6
Blocks	0	
Steals	0	
FGM	0	
FGA	2	Missouri St./11-6
FG%	.000 (0-2)	Missouri St./11-6
3FGM	0	
3FGA	0	
3FG%	.000	
FTM	0	
FTA	1	St. John's/12-1
FT%	.000 (0-1)	St. John's/12-1

			Total		3-Point	.	F-Throw	s		Rebo	unds								Scori	ng
Season	gp-gs	min/avg	fg-fga	pct	fg-fga	pct	ft-fta	pct	off	def	tot	avg	pf	fo	ast	to	blk	stl	pts	avg
2023-24 TOTAL	8-0 8-0	25/3.1 25/3.1	0-6 0-6	.000 .000	0-0 0-0	.000 .000	0-1 0-1	.000 .000	3 3	1 1	4 4	0.5 0.5	3 3	0 0	3 3	1 1	0 0	0 0	0 0	0.0 0.0
2:115		G A	AME 26 -	U C F				_ (🚹 wv	VUMens	Basketl	ball (🍤 @V	WUH	oops	#Hail\	ŴV	(@WVUF	Hoops

JESSE EDWARDS

Wilson

ENIT

WVU

6-11, 240, Center | Fifth-Year Senior IMG Academy (Fla.) | Syracuse Amsterdam, Netherlands Instagram: @jesse_edwards

West Virginia (2023-24)

- Recorded 21 points and nine rebounds against Baylor
- Finished with 17 points and nine rebounds at Texas
- Had 16 points and seven rebounds against BYU
- Became the first player in school history to have 25 points, 10 rebounds and four blocks in a game when he did so against Cincinnati
- Returned to action at Oklahoma State on Jan. 27 after being out six weeks
- Fractured his wrist against UMass on Dec. 16
- Scored a team-high 16 points against Drexel
- Finished with 20 points and nine rebounds against Pitt
- Scored 15 points with three blocked shots against St. John's
- Double-double with 17 points and 14 rebounds against Bellarmine
- Had 17 points and nine rebounds against UVa
- \bullet Finished with 18 points and nine rebounds against SMU
- Had 14 points and drew 10 fouls against Jacksonville State
- Double-double with 16 points and 13 rebounds against Monmouth
- Double-double in his first game as a Mountaineer with 13 points and 13 rebounds against Missouri State

Prior to West Virginia

- Played the last four seasons at Syracuse
- In 2022-23 at Syracuse, he averaged 14.5 points and 10.3 rebounds per game
- Started all 32 games played, averaging 32.6 minutes per game
- Shot 59.2 percent from the field, while adding 87 blocks and 44 steals
- Had career highs of 27 points to go with 20 rebounds against Wake Forest, 21 rebounds against Bryant and six blocks versus Pitt
- Had 26 games in double figures and 16 games with 10 or more rebounds
- Was named to the All-ACC Third Team and All-ACC Defensive Team
- As a junior, he started 24 of 24 games before missing the remainder of the season with a broken wrist
- Averaged 12.0 points and 6.5 rebounds per game, while recording 67 blocked shots
- Had a season-high 22 points at Miami, 12 rebounds at Florida State and seven blocks at Miami
- Played in 18 games as a sophomore and 21 games as a freshman
- Came to the United States in December 2018 and enrolled at IMG Academy in January 2020
- Spent the 2017-18 school year at BC Apollo Amsterdam
- In 2022, he was a member of the Dutch National Team that competed in the 2022 FIBA Eurobasket

Minutes	38	Monmouth/11-10
Points	25	Cincinnati/1-31
Rebounds	14	Bellarmine/11-26
Assists	2	five times
Turnovers	5	two times
Blocks	4	Cincinnati/1-31
Steals	2	Oklahoma State/1-27
FGM	11	Cincinnati/1-31
FGA	17	Cincinnati/1-31
FG%	.800 (8-10)	Baylor/2-17
3FGM	0	
3FGA	1	four times
3FG%	.000 (0-1)	four times
FTM	7	Bellarmine/11-26
FTA	11	two times
FT%	1.000 (4-4)	two times

			Total		3-Point		F-Throw	s	Rebounds										Scor	ing
Season	gp-gs	min/avg	fg-fga	pct	fg-fga	pct	ft-fta	pct	off	def	tot	avg	pf	fo	ast	to	blk	stl	pts	avg
2023-24 TOTAL	16-15 16-15	450/28.1 450/28.1	89-151 89-151	.589 .589	0-4 0-4	.000. .000.	59-100 59-100	.590 .590	53 53	77 77	130 130	8.1 8.1	50 50	1 1	16 16	31 31	26 26	8 8	237 237	14.8 14.8
2:11		0	GAME 26 -	U C F				_	f) w	VUMer	nsBasket	ball	() @\	WUH	loops	#Hail	wv	6	@WVU	JHoops

JESSE EDWARDS' SEASON HIGHS

6-1, 170, Guard | Senior The Patrick School | Eastern Michigan Newark, N.J. X: @_4seazonz Instagram: @ogsiimba

Dilso NCAA

West Virginia (2023-24)

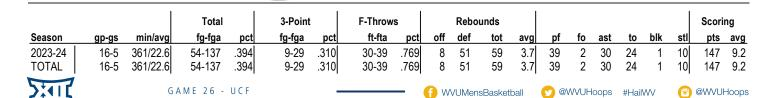
- Finished with 11 points and eight rebounds at Texas
- Had nine points and seven rebounds at Oklahoma State
- Finished with eight points at UCF
- Had four points and six assists against Kansas
- Scored a team-high 14 points at Oklahoma
- Finished with five points and a team-high seven rebounds against Texas
- Had 11 points against K-State
- Scored nine points at Houston
- Finished with 19 points against Ohio State
- Scored 12 points against Toledo
- \bullet Had 16 points and seven rebounds against Radford in his first WVU start
- Scored 15 points with four assists in his first WVU game against UMass
- Became eligible after the federal court ruling and played first game against UMass on Dec. 16
- Missed the first nine games due to NCAA transfer rules

Prior to West Virginia

- Played basketball at Eastern Michigan the last two seasons and his freshman campaign at East Carolina
- Last season at Eastern Michigan, he started 28 of 31 games played, averaging 12.1 points, 2.8 rebounds, 2.7 assists and 0.7 steals
- Ranked 25th in the MAC in field goal percentage (43.2), 19th in free throw percentage (75.3) and 23rd in assists (2.3)
- Scored a season-high 26 points against Northern Illinois
- Nearly had a double-double at Toledo, finishing with 14 points and a career-high nine rebounds
- At Eastern Michigan in 2021-22, he started 25 of 26 games and led the team with an average of 16.6 points per game, ranking seventh in the MAC
- Scored double figures 15 times and scored 20 or more points 10 times
- Recorded a career-high 31 points against Northern Illinois and led the team in scoring 15 times
- In two seasons at Eastern Michigan, he scored 808 points with 230 rebounds and 135 assists
- As a freshman at East Carolina, he saw action in 12 games, averaging 3.0 points per game
- Scored a season-high 11 points against Radford
- Graduated from The Patrick School, leading the Celtics to a sectional championship
- Also played at IMG Academy and guided his team to the 2019 GEICO High School National Championship
- Started his high school career at St. Benedict's Prep in Newark, New Jersey, and was a member of the 2017 and 2018 NJISSA state championship teams

NOAH FARRAKHAN'S SEASON HIGHS

Minutes	33	Ohio State/12-30
Points	19	Ohio State/12-30
Rebounds	8	Texas/2-10
Assists	6	Kansas/1-20
Turnovers	4	Ohio State/12-30
Blocks	1	Toledo/12-23
Steals	2	two times
FGM	8	Ohio State/12-30
FGA	18	Ohio State/12-30
FG%	.700 (7-10)	Radford/12-20
3FGM	1	nine times
3FGA	4	two times
3FG%	1.000 (1-1)	two times
FTM	6	K-State/1-9
FTA	7	K-State/1-9
FT%	1.000 (4-4)	Kansas/1-20



JOSIAH HARRIS

XCAL

6-7, 215, Forward | Sophomore Richmond Heights HS Canton, Ohio X: @Jojo_bean0730 Instagram: @Jojo_bean0730

West Virginia (2023-24)

- Scored eight points with five rebounds against Baylor
- Finished with eight points and six rebounds against BYU
- Recorded a career-high 15 points on five 3-point field goals to go with eight rebounds at UCF
- Scored eight points at Oklahoma
- Finished with four points, six rebounds and three assists at Houston
- Had five points and seven rebounds against Ohio State
- \bullet Finished with eight points and four rebounds against Toledo
- Scored 10 points with six rebounds on his Commencement Day against UMass
- Had four points and five rebounds against Drexel
- Posted 10 points to go with eight rebounds against St. John's
- Finished with six points and four rebounds against SMU
- Scored 12 points against Jax State
- Had seven points and nine rebounds against Monmouth
- Made his first collegiate start vs. Missouri State and finished with nine points and five rebounds

West Virginia (2022-23)

- Played in 17 games, averaging 6.5 minutes per game
- Averaged 1.8 points and 0.9 rebounds per game
- Scored a season-high eight points at Texas

Prior to West Virginia

- Attended Richmond Heights High School in Cleveland, playing for coach Quentin Rogers
- As a junior, he averaged 17.9 points. 11.1 rebounds, 2.9 assists and 1.6 blocks per game, helping lead his team to a 17-5 record and the Ohio Division IV state semifinals, where the Spartans lost by four points to eventual state champion Botkins
- Had 16 points and 12 rebounds in that game
- Earned a spot on the Northeast Lakes All-District Division IV First Team
- As a sophomore, he helped the Spartans to the regional finals before the OHSAA canceled the season due to COVID-19
- Originally started his prep career at Canton GlenOak High

JOSIAH HARRIS' SEASON AND CAREER HIGHS

	Season		Career	
Minutes	34	SMU/11-20	34	SMU/11-20-23
Points	15	UCF/1-23	15	UCF/1-23-24
Rebounds	9	Monmouth/11-10	9	Monmouth/11-10-23
Assists	3	two times	3	two times
Turnovers	2	three times	2	three times
Blocks	2	Bellarmine/11-26	2	Bellarmine/11-26-23
Steals	1	six times	1	nine times
FGM	5	UCF/1-23	5	UCF/1-23-24
FGA	12	Monmouth/11-10	12	Monmouth/11-10-23
FG%	1.000 (1-1)	Texas/1-13	1.000 (1-1)	Texas/1-13-24
3FGM	5	UCF/1-23	5	UCF/1-23-24
3FGA	8	two times	8	two times
3FG%	1.000 (2-2)	St. John's/12-1	1.000 (2-2)	two times
FTM	4	Monmouth/11-10	4	Monmouth/11-10-23
FTA	5	Monmouth/11-10	5	Monmouth/11-10-23
FT%	1.000 (4-4)	Houston/1-6	1.000 (4-4)	Houston/1-6-24

			Total		3-Point		F-Throw	s	Rebounds									Scori	ng	
Season	gp-gs	min/avg	fg-fga	pct	fg-fga	pct	ft-fta	pct	off	def	tot	avg	pf	fo	ast	to	blk	stl	pts	avg
2022-23	17-0	110/6.5	10-28	.357	5-16	.313	5-6	.833	5	10	15	0.9	9	0	2	4	0	4	30	1.8
2023-24	25-12	487/19.5	36-106	.340	19-65	.292	26-30	.867	23	78	101	4.0	36	0	18	15	8	6	117	4.7
TOTAL	42-12	597/14.2	46-134	.343	24-81	.296	31-36	.861	28	88	116	2.8	45	0	20	19	8	10	147	3.5
2:11	GAME 26 - UCF					_			f w	VUMen	sBasketl	ball	💟 @V	WUH	oops	#Hail\	WV	1	@WVUŀ	Hoops

Z KOBE JOHNSON

EST

lice

NCA

6-3, 205, Guard | Junior Canton McKinley HS Canton, Ohio X: @KobeJohnson930 Instagram: @Tuffkj



- Recorded six points against Baylor
- Scored five points at TCU
- Had five assists at Oklahoma State
- Finished with seven points against Kansas
- Scored six points at Oklahoma
- Started and scored five points with three assists against Texas
- Scored nine points against K-State
- Finished with two points and two rebounds against Toledo
- Had eight points and six assists against Drexel
- Finished with 14 points against St. John's
- Scored 13 points against Bellarmine
- Had eight points, six assists and five turnovers against Virginia
- Recorded a career-high 19 points with six rebounds and five assists against Jacksonville State
- Scored 13 points against Monmouth
- Started against Missouri State and finished with eight points, four assists and no turnovers

West Virginia (2022-23)

- Played in 29 games, starting four
- Averaged 2.0 points and 1.0 rebounds per game
- Shot 56.5 percent from the field

West Virginia (2021-22)

- Academic All-Big 12 Rookie Team
- Played in 32 games, starting four
- Averaged 8.9 minutes per game
- Averaged 1.5 points and 0.7 rebounds per game

Prior to West Virginia

- Named the Ohio Division I Player of the Year by the Ohio Prep Sports Writers Association
- Averaged 20.7 points, 4.5 rebounds and 4.3 assists per game as a senior
- Finished as McKinley's all-time leading scorer with 1,566 points

KOBE JOHNSON'S SEASON AND CAREER HIGHS

KODE JOIN	SOU 2 2FY 201 M	CAREER HIGHS		
	Season		Career	
Minutes	38	St. John's/12-1	38	St. John/s12-1-23
Points	19	Jax State/11-14	19	Jax State/11-14-23
Rebounds	6	Jax State/11-14	6	Jax State/11-14-23
Assists	6	two times	6	two times
Turnovers	5	Texas/2-10	5	Texas/2-10-24
Blocks	1	nine times	1	18 times
Steals	2	four times	2	six times
FGM	7	Jax State/11-14	17	Jax State/11-14-23
FGA	17	Jax State/11-14	17	Jax State/11-14-23
FG%	.800 (4-5)	K-State/1-9	1.000 (3-3)	two times
3FGM	2	two times	2	two times
3FGA	5	three times	5	three times
3FG%	1.000 (2-2)	Oklahoma/1-17	1.000 (2-2)	Oklahoma/1-17-24
FTM	5	St. John's/12-1	5	St. John's/12-1-23
FTA	6	St. John's/12-1	6	St. John's/12-1-23
FT%	1.000 (4-4)	two times	1.000 (4-4)	two times

			Total		3-Point		F-Throw	s		Rebo	ounds								Scori	ng
Season	gp-gs	min/avg	fg-fga	pct	fg-fga	pct	ft-fta	pct	off	def	tot	avg	pf	fo	ast	to	blk	stl	pts	avg
2021-22	32-4	288/9.0	19-50	.380	9-28	.321	0-3	.000	5	18	23	0.7	10	0	13	9	5	9	47	1.5
2022-23	29-4	301/10.4	26-46	.565	2-10	.200	5-10	.500	4	25	29	1.0	11	0	14	16	4	6	59	2.0
2023-24	24-20	625/26.0	53-134	.396	9-37	.243	26-33	.788	6	44	50	2.1	19	0	55	40	9	15	141	5.9
TOTAL	85-28	1214/14.3	98-230	.426	20-75	.267	31-46	.674	15	87	102	1.2	40	0	82	65	18	30	247	2.9





B KERR KERR KERR KERR

NCAL

6-3, 185, Guard | Senior Arizona Tartu, Estonia X: @kerrkriisa Instagram: @kkriisa

West Virginia (2023-24)

- Scored 13 points at TCU
- Recorded a game-high 23 points against BYU
- Finished with 10 points and seven assists against Cincinnati
- Scored a game-high 21 points at Oklahoma State with six 3-point field goals
- Had nine points, five assists and three steals at UCF
- Finished with 15 points against Kansas
- Scored 14 points with four 3-point field goals against Texas
- Had 11 points and five assists against K-State
- Scored seven points at Houston
- First WVU double-double with 12 points and 10 assists against Toledo
- Recorded six assists against Radford
- Had 20 points on six 3-point field goals and seven assists in his first WVU game against UMass
- Suspended for the first nine games by the NCAA due to receiving improper benefits while enrolled at Arizona

Prior to West Virginia

- Played the last three seasons at Arizona
- As a junior at Arizona, he led the Pac-12 in assists per game (5.14) for the second straight season, becoming the first Pac-12 player to lead the conference in assists in back-to-back years since Brandon Granville (USC) in 2000 and 2001
- Played in all 35 games and made 34 starts, averaging 9.9 points per game
- Tied for the team lead with 83 3-point field goals, the eighth most in a season in Arizona history
- Dished out 180 assists, which ranked 20th nationally
- Posted the second triple-double of his career with 14 points, 11 rebounds and 12 assists against Southern
- Posted a career-high 24 points on 6-of-7 shooting from 3 against Utah Tech
- As a sophomore, he recorded a triple-double when he had 21 points, 10 rebounds and 10 assists at Utah, shooting 7-of-7 from 3-point range in the first half
- Averaged 9.7 points and 4.7 assists for the season
- Had 155 assists and 80 3-point field goals, playing in 33 games with 31 starts
- Had 21 points in the win over Washington and scored double figures 15 times
- As a freshman, he was not cleared to play until Feb. 4 and appeared in eight total games, averaging 5.5 points and 2.4 assists per game
- For his three-year career at Arizona, he ranked 10th in Wildcat history with 177 career 3-point field goals made and fifth in Arizona history with 503 career 3-point field goal attempts
- Is one of five players in Pac-12 history to record multiple triple-doubles in a career
- Prior to Arizona, he spent the 2019-20 season playing for Prienai CBet and Zalgiris II Kaunas in Lithuania
- Averaged nearly 14 points and six assists per game with Zalgiris
- Was named MVP at the Kaunas Qualifying Tournament, which was part of the Euroleague Basketball Next Generation Tournament
- Played with the Estonian senior and junior national team and was a driving force behind Estonia's first-ever win over Lithuania in 2020

KERR KRIISA'S SEASON HIGHS

Minutes	39	Ohio State/12-30
Points	23	BYU/2-3
Rebounds	4	Texas/1-13
Assists	10	Toledo/12-23
Turnovers	6	two times
Blocks	1	Toledo/12-23
Steals	3	two times
FGM	8	BYU/2-3
FGA	16	UMass/12-16
FG%	.667 (6-9)	Oklahoma State/1-27
3FGM	6	two times
3FGA	15	UMass/12-16
3FG%	.750 (6-8)	Oklahoma State/1-27
FTM	4	two times
FTA	6	Cincinnati/1-31
FT%	1.000 (4-4)	Kansas/1-20

			Total		3-Point		F-Throw	s		Rebo	unds								Scori	ing
Season	gp-gs	min/avg	fg-fga	pct	fg-fga	pct	ft-fta	pct	off	def	tot	avg	pf	fo	ast	to	blk	stl	pts	avg
2023-24 TOTAL	16-16 16-16	524/32.8 524/32.8		.426 .426	43-101 43-101	.426 .426	22-28 22-28	.786 .786	0 0	43 43	43 43	2.7 2.7	38 38	2 2	74 74	50 50	1 1	14 14		10.9 10.9
2:115		0	GAME 26 -	U C F		-		_	f w	VUMen	sBasket	ball	() @\	WUH	loops	#Hail	WV	6	@WVU	Hoops

9 OFRI NAVEH

WEST VIRGINIA

17 - C

6-6, 185, Forward | Freshman Neot Golan, Israel X: @OfriNaveh Instagram: @ofri.naveh2

West Virginia (2023-24)

- Had four rebounds in five minutes at UCF
- Scored three points against Toledo
- Had five points against Radford
- Finished with five points and four rebounds against Drexel
- Recorded 11 points against Pitt
- Had nine points against St. John's
- Posted his first double-figure scoring game with 10 points and six rebounds against Bellarmine
- Finished with seven rebounds against Virginia
- Had six points and five rebounds against SMU
- Made his first career start against Jax State and finished with six rebounds and three steals
- Finished with four points and five rebounds against Monmouth
- Had four points against Missouri State in his first collegiate game

Prior to West Virginia

- Competed with Israel in the summer of 2023 in FIBA U18 European Championship play
- In seven games, he averaged 11.0 points, 7.1 rebounds, 1.4 assists, 1.9 steals and 1.0 blocks per game
- Shot 54 percent from the field, 47 percent from 3-point range and 67 percent from the free throw line • Scored 14 points in games against Lithuania and France, 13 points against Greece, 12 points against
- Sweden and 10 points against Turkey • Had 11 rebounds against Greece and 10 rebounds against Sweden
- Played for the Maccabi Playtiki Tel Aviv U18 team

OFRI NAVEH'S SEASON HIGHS

Minutes	35	Pitt/12-6
Points	11	Pitt/12-6
Rebounds	7	Virginia/11-22
Assists	3	four times
Turnovers	3	Bellarmine/11-26
Blocks	1	three times
Steals	3	Jax State/11-14
FGM	5	Pitt/12-6
FGA	13	Pitt/12-6
FG%	1.000 (2-2)	Radford/12-20
3FGM	2	Bellarmine/11-26
3FGA	5	Pitt/12-6
3FG%	1.000 (1-1)	Radford/12-20
FTM	9	St. John's/12-1
FTA	12	St. John's/12-1
FT%	1.000 (4-4)	Bellarmine/11-26

			Total		3-Point		F-Throw	s		Rebo	unds								Scori	ng
Season	gp-gs	min/avg	fg-fga	pct	fg-fga	pct	ft-fta	pct	off	def	tot	avg	pf	fo	ast	to	blk	stl	pts	avg
2023-24 TOTAL	22-7 22-7	321/14.6 321/14.6	16-52 16-52	.308 .308	6-21 6-21	.286 .286	25-37 25-37	.676 .676	18 18	39 39	57 57	2.6 2.6	29 29	0 0	20 20	14 14	3 3	8 8	63 63	2.9 2.9
2:11		G	AME 26 -	U C F		-			f) w	VUMen	sBasket	ball	(7) @\	WVUH	loops	#Hail	WV	6	@WVU	Hoops

43 ALI RAGAB

7-0, 275, Center | Junior Rocktop Academy (Pa.) | Gannon Cairo, Egypt

West Virginia (2023-24)

Has not seen action

Prior to West Virginia

- Played the last two seasons at Gannon University
- Last year, he averaged 2.8 points and 2.8 rebounds per game with 15 blocked shots while shooting 73.9 percent from the field
- Recorded two double-doubles with 12 points and 10 rebounds in games against Saginaw Valley and Lake Erie
- As a freshman, he played in 22 games as a reserve at center, averaging 11.1 minutes per game
- Averaged 3.6 points and 3.9 rebounds per game and led the team with 31 blocked shots
- Scored in double figures twice and had four games with 10 or more rebounds
- Recorded two double-doubles with a career-high 15 points and 11 rebounds against Bloomsburg and 10 points and 11 boards against East Stroudsburg
- Was a two-time PSAC Scholar-Athlete
- Attended Rocktop Academy, a top prep school in King of Prussia, Pennsylvania
- Also played in high school at J.L. Ilsley High in Halifax, Nova Scotia





DINN SLAZINSKI

6-9, 230, Forward | Fifth-Year Senior Huntington Prep (W.Va.) | Iona Houston, Texas X: @quinnslazinski Instagram: @Quinnslazinski



West Virginia (2023-24)

- Scored 15 points to go with five assists at TCU
- Posted 15 points against Cincinnati
- Scored 18 points at Oklahoma State
- Finished with 10 points at Oklahoma
- Scored 13 points against Texas
- Had 11 points and eight rebounds against Ohio State
- Finished with 14 points against Toledo
- Recorded seven rebounds against Radford
- Scored 20 points against UMass
- Had 14 points and six rebounds against Drexel
- Recorded a team-high 22 points and six rebounds against Pitt
- Finished with 19 points and seven rebounds against St. John's
- Scored 16 points against Bellarmine
- Had 17 points and five rebounds against Virginia
- Finished with 13 points against SMU
- Scored 19 points against Jax State
- Had 15 points against Monmouth
- Recorded a team-high 18 points to go with seven rebounds against Missouri State

Prior to West Virginia

- Previously attended Iona and Louisville
- This past season at Iona, he averaged 11.3 points and 5.7 rebounds per game, shooting 42.6 percent from the field
- Played in seven games before a season-ending injury
- Had a double-double with 20 points and 10 rebounds at Hofstra
- Scored 16 points against Penn and 12 points against Pepperdine
- In 2021-22, he started 22 games while averaging 8.4 points per game
- Had 12 double-digit scoring performances, including 20 at Marist, 18 against North Alabama, 16 at Quinnipiac and 15 at Saint Louis
- During his two seasons at Iona, he averaged 8.9 points per game, while shooting 82.4 percent from the free throw line and hit 45 3-point field goals
- In his two seasons at Louisville, he played in 35 contests
- In 20 appearances in 2020-21, he averaged 6.2 points and 3.6 rebounds, averaging 21.1 minutes per game
- As a freshman, he saw action in 15 games for the Cards in 2019-20
- Averaged 14.3 points, 6.2 rebounds and 2.8 assists in his final season at Huntington Prep in 2018-19,
- helping the team to a 20-5 record and No. 16 national ranking among prep schools
- Earned All-USA West Virginia Boys Basketball Second Team honors that season
 Before Huntington Prep, he earned first team all-district honors as a sophomore at Westbury Christian
 Check in the second sec
- School in Houston, helping his team win the Texas 5A championship with a 23-point performance in the title game

QUINN	SLAZINSKI'S	SEASON	HIGHS
QUINN	SLAZINSKI'S	SEASON	HIGHS

Minutes	39	Ohio State/12-30
Points	22	Pitt/12-6
Rebounds	8	Ohio State/12-30
Assists	5	TCU/2-12
Turnovers	5	two times
Blocks	1	five times
Steals	2	three times
FGM	7	Oklahoma State/1-27
FGA	19	UMass/12-16
FG%	.600 (6-10)	Jax State/11-14
3FGM	4	Oklahoma State/1-27
3FGA	9	SMU/11-20
3FG%	1.000 (1-1)	UCF/1-23
FTM	9	Pitt/12-6
FTA	13	St. John's/12-1
FT%	1.000 (5-5)	two times

			Total		3-Point		F-Throw	s		Rebo	unds								Scori	ng
Season	gp-gs	min/avg	fg-fga	pct	fg-fga	pct	ft-fta	pct	off	def	tot	avg	pf	fo	ast	to	blk	stl	pts	avg
2023-24	25-19	744/29.8	105-258	.407	35-109	.321	77-100	.770	18	86	104	4.2	42	0	50	47	5	9	322	12.9
TOTAL	25-19	744/29.8	105-258	.407	35-109	.321	77-100	.770	18	86	104	4.2	42	0	50	47	5	9	322	12.9

🕜 @WVUHoops #HailWV

PATRICK

6-8, 235, Forward | Senior Denmark HS | Triton College | Robert Morris Green Bay, Wis. X: @SuemnickPatrick Instagram: @patrick_suemnick



West Virginia (2023-24)

- Had four points against Baylor
- Scored five points at Texas
- · Recorded four points and six rebounds against BYU
- Scored a career-high 20 points with six rebounds in the win over No. 3 Kansas
- Finished with nine points and seven rebounds at Oklahoma
- Recorded 16 points to go with six rebounds in the win over Texas
- Made his first WVU start against K-State and finished with two points and four rebounds
- · Scored 12 points to go with five rebounds at Houston
- Scored nine points to go with five rebounds against Ohio State
- Had two points and two rebounds against Toledo
- Finished with four points against Radford
- Scored two points with one rebound against UMass
- Hit a 3-pointer against Drexel
- Finished with four points against St. John's
- Scored three points against Virginia
- Finished with two points and two rebounds against SMU
- Scored three points with two rebounds and two blocks against Jax State
- Played four minutes against Monmouth
- Scored four points with two rebounds against Missouri State

West Virginia (2022-23)

- Played in 21 games, averaging 5.4 minutes per game
- Averaged 1.4 points and 1.3 rebounds per game
- Was a +17 in 11 minutes and had two points and four rebounds against Kansas State

Prior to West Virginia

- Attended Triton College in River Grove, Illinois, playing for coach John Clancy
- Led team to NJCAA Final Four
- Region 4 All-Tournament Team, averaging 21.3 points per game
- First Team All-Region 4
- First Team All-Region 4 Defense
- NJCAA First Team All-American
- Region 4 MVP
- NJCAA Division I All-Star game MVP
- Previously attended Robert Morris, where he played in 16 games
- Had season highs of seven points against Oakland and five rebounds against Wright State

• Attended Denmark (Wis.) High School, where he averaged 13.2 points and 9.9 rebounds as a junior and 19.1 points and 10.2 rebounds as a senior

PATRICK SUEMNICK'S SEASON AND CAREER HIGHS

	Season		Career	
Minutes	35	Kansas/1-20	35	Kansas/1-20-24
Points	20	Kansas/1-20	20	Kansas/1-20-24
Rebounds	7	Oklahoma/1-17	7	Oklahoma/1-17-24
Assists	2	Kansas/1-20	2	Kansas/1-20-24
Turnovers	4	Oklahoma/1-17	4	Oklahoma/1-17-24
Blocks	2	two times	2	two times
Steals	2	Oklahoma/1-17	2	three times
FGM	8	Kansas/1-20	8	Kansas/1-20-24
FGA	15	Kansas/1-20	15	Kansas/1-20-24
FG%	1.000 (4-4)	Ohio State/12-30	1.000 (4-4)	Ohio State/12-30-23
3FGM	1	two times	1	four times
3FGA	1	four times	1	seven times
3FG%	1.000 (1-1)	two times	1.000 (1-1)	four times
FTM	6	Texas/1-13	6	Texas/1-13-24
FTA	12	Texas/1-13	12	Texas/1-13-24
FT%	1.000 (4-4)	Baylor/2-17	1.000 (4-4)	Bavlor/2-17-24

			Total		3-Point		F-Throw	s		Rebo	unds								Scori	ng
Season	gp-gs	min/avg	fg-fga	pct	fg-fga	pct	ft-fta	pct	off	def	tot	avg	pf	fo	ast	to	blk	stl	pts	avg
2022-23	21-0	115/5.5	12-24	.500	2-3	.667	3-7	.429	13	14	27	1.3	9	0	3	5	4	2	29	1.4
2023-24	25-6	379/15.2	41-76	.539	2-4	.500	27-42	.643	36	33	69	2.8	41	1	6	17	8	8	111	4.4
TOTAL	46-6	494/10.7	53-100	.530	4-7	.571	30-49	.612	49	47	96	2.1	50	1	9	22	12	10	140	3.0
2:11		G A	AME 26 -	U C F				_ (f w	VUMen	sBasketl	call	() @\	WVUH	oops	#Hail\	W	6	@WVUF	loops

ADEN TAGALOA-NELSON

6-1, 197, Guard | Freshman Woodford County HS Lexington, Ky. X: @4adenN Instagram: @4aktn



West Virginia (2023-24)

- Joined the Mountaineer basketball team in January 2024
- Played five minutes against Texas in his first collegiate action
- A safety on the Mountaineer football team
- Redshirted
- Saw action against Duquesne

ADEN TAGALOA-NELSON'S	SEASON HIGHS
-----------------------	--------------

Texas/2-10	5	Minutes
	0	Points
	0	Rebounds
	0	Assists
Texas/2-10	2	Turnovers
	0	Blocks
	0	Steals
	0	FGM
Texas/2-10	1	FGA
Texas/2-10	.000 (0-1)	FG%
	0	BFGM
	0	BFGA
	.000	3FG%
	0	FTM
	0	FTA
	.000	FT%

			Total		3-Point		F-Throw	s		Rebo	unds								Scori	ng
Season	gp-gs	min/avg	fg-fga	pct	fg-fga	pct	ft-fta	pct	off	def	tot	avg	pf	fo	ast	to	blk	stl	pts	avg
2023-24	1-0	5/5.0	0-1	.000	0-0	.000	0-0	.000	0	0	0	0.0	0	0	0	2	0	0	0	0.0
TOTAL	1-0	5/5.0	0-1	.000	0-0	.000	0-0	.000	0	0	0	0.0	0	0	0	2	0	0	0	0.0



SETH West Virginia (2023-24)

6-2, 220, Guard | Junior Lorain HS Lorain, Ohio X: @S_Dub_45 Instagram: @sethwilson._

- Finished with seven points at UCF
- Was 3-of-3 from 3-point range and finished with nine points against Kansas
- Had five points and three rebounds at Houston
- Scored six points against UMass
- Finished with 11 points and had five assists against Drexel
- Scored nine points against Virginia
- Had nine points and a career-high eight rebounds against SMU
- Finished with 10 points against Monmouth • Scored 11 points (all in second half) with five rebounds against Missouri State

West Virginia (2022-23)

- Played in all 34 games, averaging 13.2 minutes per game
- Averaged 4.2 points and 0.9 rebounds per game
- Hit 34 3-point field goals
- Shot 41.5 percent from 3-point range
- Had three points vs. Kansas in Big 12 Championship
- Scored five points against Texas Tech
- Finished with eight points against Oklahoma
- Had six points at TCU
- Recorded a career-high 15 points on five 3-point field goals at Texas Tech
- Finished with three points at Oklahoma
- Scored 11 points against Baylor
- Had four points at Kansas State and against Kansas
- Scored nine points against Stony Brook
- Finished with 10 points against Buffalo
- · Scored eight points at Xavier
- Recorded a then-career high 12 points on four 3-point field goals against Portland State
- Had seven points against Purdue
- Finished with three points and four rebounds at Pitt
- Had seven points vs. Mount St. Mary's

West Virginia (2021-22)

- Played in 20 games, averaging 7.4 minutes per game
- Averaged 1.9 points and 0.8 rebounds per contest

04

SETH WILSON'S SEASON AND CAREER HIGHS

	Season		Career	
Minutes	33	Virginia/11-22	33	Virginia/11-22-23
Points	11	Missouri St./11-6	12	Portland St./11-25-22
Rebounds	8	SMU/11-20	8	SMU/11-20-23
Assists	5	Drexel/12-9	5	Drexel/12-9-23
Turnovers	3	two times	3	two times
Blocks	1	SMU/11-20	1	SMU/11-20-23
Steals	2	four times	2	six times
FGM	4	two times	5	Texas Tech/1-25-23
FGA	15	Missouri St./11-6	15	Missouri St./11-6-23
FG%	1.000 (3-3)	Kansas/1-20	1.000 (3-3)	Kansas/1-20-24
3FGM	3	four times	5	Texas Tech/1-25-23
3FGA	8	two times	11	Texas Tech/1-25-23
3FG%	1.000 (3-3)	Kansas/1-20	1.000 (3-3)	two times
FTM	3	SMU/11-20	3	SMU/11-20-23
FTA	5	Monmouth/11-10	5	Monmouth/11-10-23
FT%	1.000 (2-2)	two times	1.000 (2-2)	four times

			Total		3-Point		F-Throw	's		Rebo	unds								Scori	ng
Season	gp-gs	min/avg	fg-fga	pct	fg-fga	pct	ft-fta	pct	off	def	tot	avg	pf	fo	ast	to	blk	stl	pts	avg
2021-22	20-0	150/7.5	14-47	.298	5-22	.227	4-6	.667	8	7	15	0.8	13	0	7	2	0	7	37	1.9
2022-23	34-0	444/13.1	52-133	.391	34-82	.415	4-5	.800	13	17	30	0.9	21	0	18	4	0	12	142	4.2
2023-24	23-3	415/18.0	31-100	.310	21-56	.375	9-13	.692	5	38	43	1.9	22	0	23	20	1	14	92	4.0
TOTAL	77-3	1009/13.1	97-280	.346	60-160	.375	17-24	.708	26	62	88	1.1	56	0	48	26	1	33	271	3.5



Game #1

West Virginia 67, Missouri State 59 Nov. 6. 2023 • WVU Coliseum

Morgantown, W.Va.

<i>3 2</i>		FC FC+	FG-FGA	ET ET+	000	Def	Tat	PF	TP		TO	Blk	CHI	Min
	Player				0	9	10t 9	3	2	3	0	2	0	36
05	Donovan Clay f	1-7	0-0	0-0	3	9	4	3	0	3	1	1	0	36
35	N.J. Benson f	0-0		0-0										
00	Chance Moore g	8-19	5-13	3-5	3	5	8	1	24	0	1	2	1	37
	Alston Mason g	6-12	3-5	0-0	0	1	1	4	15	2	1	0	0	34
15	Matthew Lee g	2-12	0-5	0-0	0	3	5	0	4		1	0	1	36
	Tyler Bey	3-8	0-2	1-2	2	4		1	7	0	0	1	1	20
04	Cesare Edwards	2-5	1-3	0-0	2	2	4	3	5	0	0	0	0	10
10	Damien Mayo Jr.	1-1	0-0	0-0	0	3	3	1	2	0	0	0	1	1:
11	Raphe Ayres	0-1	0-1	0-0	0	0	0	1	0	0	0	0	0	-
33	Dawson Carper	0-0	0-0	0-0	0	0	0	0	0	0	0	0	0	1
	Team Totals	23-65	9-29	4-7	11	1	2	17		14	2	6	4	200
FT		i half: 7- i half: 2 Biq 12			ne: 9	9-29 4-7		.0% .1%					к	ebou 3
	50 mg/ma 57 • 1-0,0-0	Total	3-Ptr		Reh	oun	ds							
	Player		FG-FGA	ET-ETA				PF	TP		то	Blk	CH	Mi
11	Ouinn Slazinski f	4-10	2-4	8-9	1	6	7	2	18	2	3	1	0	34
	Josiah Harris f	3-8	1-3	2-2	3	2	ś	1	9	1	0	1	0	20
	Jesse Edwards c	4-7	0-1	5-7	5	8	13	3	13	2	1	3	1	3
02	Kobe Johnson g	4-14	0-5	0-0	1	2	3	1	8	4	0	1	0	34
	Seth Wilson	4-15					5	1	11	2	1	0	1	
14	Seth Wilson g	4-15	3-5	0-0	2	3	5	1	11	2	1	0	1	33
14 05	Jeremiah Bembry	0-2	0-0	0-0	0	1	1	0	0	0	0	0	0	33
14 05 09	Jeremiah Bembry Ofri Naveh	0-2 1-4	0-0 1-2	0-0 1-2	0	1 2	1	0			0	0	0	33
14 05 09	Jeremiah Bembry	0-2	0-0	0-0	0	1	1	0	0	02	0	0	0	33 6 22
14 05 09	Jeremiah Bembry Ofri Naveh Patrick Suemnick	0-2 1-4	0-0 1-2 0-1	0-0 1-2	0 0 1 2	1 2 1	1 2 2	0	0	0 2 0	010	0	0	3
14 05 09 24 FG 3FG FT	Jeremiah Bembry Ofri Naveh Patrick Suemnick Team Totals % 1st Half: 4-32 12.5% 2nn % 1st Half: 1-10 10.0% 2nn % 1st Half: 15-18 83.3% 2nn	0-2 1-4 2-3 22-63 half: 18 half: 6- half: 1	0-0 1-2 0-1 7-21 -31 58.1 -11 54.5 -2 50.0	0-0 1-2 0-0 16-20 % Gan % Gan	0 0 1 2	1 2 1 6 31 2-63 7-21	1 2 8 46 34 33	0 3 1 12 .9% .3%	0 4 4	0 2 0	0 1 0 1 1 1	0000	000	3 2 20 Dead
FG 3FG FT Offic 224	Jeremiah Bembry Ofri Naveh Patrick Suemnick Team Totals % 1st Haif: 4-32 12.5% 2n % 1st Haif: 101 00.0% 2n % 1st Haif: 101 00.0% 2n % 1st Haif: 1518 83.3% 2n lais: Nexander Thompson, Crajb Incal folis: Missouri StNone. Wr dance: 9691 -24 Men's Basketball. Round: 0.	0-2 1-4 2-3 22-63 d half: 18 d half: 6- d half: 1 Murley,Ganest Virgini Missouri S	0-0 1-2 0-1 7-21 -31 58.1 -11 54.5 -2 50.0 ry Maxwel a-None. St. vs Wess	0-0 1-2 0-0 16-20 % Gan % Gan % Gan	0 1 2 15 ne: 2 ne: 1	1 2 31 2-63 7-21 6-20	1 2 8 46 34 33 80	0 3 1 .9% .3% .0%	0 4 4 67	0 2 0	0 1 0 1 7	000	0 0 2 ^L R	33 6 22 8 200 Deadb
FG 3FG 5 09 24 FG 3FG FT 0 ffic fech 2023 Sco	Jeremiah Bembry Ofri Naveh Patrick Suemick Team Totals % 1st Half: 4-32 12.5% 2m % 1st Half: 15-18 83.3% 2m lais: Mexander Thompson,Craig I nical fouls: Missouri StNone. Windance: 9901	0-2 1-4 2-3 22-63 d half: 18 d half: 6- d half: 1 Murley,Gan est Virgini Missouri S 2nd To	0-0 1-2 0-1 7-21 -31 58.1 -11 54.5 -2 50.0 ry Maxwel a-None.	0-0 1-2 0-0 16-20 % Gan % Gan % Gan	0 1 2 15 ne: 2 ne: 1 . Playe	1 2 31 2-63 7-21 6-20	1 2 8 46 34 33 80 W	0 3 1 12 .9% .3%	0 4 4	0 2 0 13	0 1 0 1 7	000	0 0 0 2 8	33 6 22 8 200 Deadb

Last FG - MOSI 2nd-00:41, WVU 2nd-00:01. Largest lead - MOST by 6 1st-03:55, WVU by 11 1st-14:07. MOST led for 11:33. WVU led for 23:55. Game was tied for 04:32. Recap

West Virginia rallied from six points down at halftime to knock off Missouri State 67-59 in Josh Eilert's head coaching debut for the Mountaineers

After missing 21 straight field goal attempts to finish the first half, it took West Virginia only three minutes to erase Missouri State's lead by making its first six shots of the second half. A Quinn Slazinski 3 gave the Mountaineers a 36-33 lead, and then an Ofri Naveh 3 pushed the lead to 41-38

A couple of Seth Wilson 3s, plus two baskets by forward Patrick Suemnick coming off the bench, got the lead to eight with 8:58 to play.

Chance Moore, who led all scorers with 24 points, got hot from behind the arc and his fifth 3 of the game reduced West Virginia's lead to 61-59 with 41 seconds left.

Missouri State (0-1) continued with full-court pressure, but WVU broke it easily and Slazinski scored a driving layup. Then, Moore's missed 3 was grabbed by Slazinski, who got the ball down the floor to Josiah Harris for a breakaway dunk.

After Moore's missed free throw, WVU got through more pressure with Naveh flipping a pass down the floor for another Harris dunk to finish the game with an exclamation point.

Slazinski led West Virginia with 18 points while adding seven rebounds: Jesse Edwards contributed 13 points and 13 rebounds and Wilson finished with 11 points, all of them coming in the second half.

WVU (1-0) made 18 of its 31 second-half field goal attempts after missing all but four of their 32 first-half attempts.

WVU began the game on a 15-4 run before going cold after Edwards' layup with 14:07 remaining. The free throw line is what kept West Virginia in it, the Mountaineers connecting on 15-of-18 in the first half and 16-of-20 for the game.

West Virginia never trailed after regaining the lead with 16:34 remaining.

Naveh came off the bench to spell Harris, Suemnick was used to relieve bigs Slazinski and Edwards, while Florida State transfer Jeremiah Bembry was brought in to give Johnson a rest at point quard

Eilert gave Edwards frequent rests ahead of the media timeouts and occasionally used some zone defense to try and slow down the Bears

Alston Mason was the only other Missouri State player to reach double figures with 15 points. Missouri State returned three starters from last year's squad that ranked among the top defensive teams in the country.

Overall, the Mountaineers shot 34.9% to the Bears' 35.4%. West Virginia is now 99-16 in season openers and 105-10 in home openers

Game #2

Monmouth 73, West Virginia 65 Nov. 10. 2023 • WVU Coliseum

Morgantown, W.Va.

Monmouth 73 • 1-1,0-0 CAA Total 3-Ptr Rebounds FG-FGA FG-FGA FT-FTA Off Def Tot PF Player 02 Jaret Valencia 25 Nikita Konstantynovs 03 Jakari Spence 13 Jack Collins 21 Xander Rice PF TP 1 5 4 6 0 7 1 17 3 30 1 0 0 3 2 0 0 3 3 0 1 2 5 0 Off Def Tot 1 3 4 2 5 7 2 2 4 1 9 10 1 3 4 0 0 0 0 0 0 0 0 0 0 0 0 1 1 1 2 1 3 0 0 2-8 3-5 2-4 7-13 8-16 0-0 1-4 0-0 1-1 0-1 1-1 0-2 02 25 03 13 21 00 0-1 0-0 3-8 5-10 0-0 1-3 0-0 1-1 0-0 0-0 0-0 1-2 0-0 3-4 0-2 9-10 0-0 0-0 0-0 0-0 0-0 0-0 0-0 0-0 lavden Dovle Abdi Bashir Jr Gabe Spinelli Jack Holmstrom Amaan Sandhu Cornelius Robinse Klemen Vuga 23 Team 25-55 10-23 13-18 9 25 34 21 73 12 12 8 200 5 FG % 1st Half: 12-27 44.4% 2nd half: 13-28 46.4% Game: 25-55 45.5% 3FG % 1st Half: 4-11 36.4% 2nd half: 6-12 50.0% Game: 10-23 43.5% FT % 1st Half: 4-5 80.0% 2nd half: 9-13 69.2% Game: 13-18 72.2% Deadbal Rebound 6.4 West Virginia 65 • 1-1,0-0 Big 12 Total Total 3-Ptr Rebounds [F6-FGA] T-TA 0TD 2 0 2 0 15 [6-16] 3-7 0-0 2 0 2 0 15 [6-16] 3-7 0-0 2 0 2 0 15 [6-16] 1-1 4-6 6 7 13 4 16 [6-11] 1-5 4-4 0 3 3 13 3-11 2-8 2-5 1 1 1 0 0 1 0 1 1 0 0 1 1 0 0 1 0 1 0 1 0 1 0 1 1 0 0 1 0 1 0 1 0 1 0 0 0 0 1 1 1 0 0 0 0 0 0 0 0 0 0 0 0 A TO Blk Stl Min 4 1 0 1 34 0 1 0 0 33 2 1 1 0 39 2 4 1 1 35 1 2 0 2 27 1 0 0 0 3 0 0 0 0 3 0 0 0 25 0 0 4 1 1 0 0 0 4 1 Player Quinn Slazinski Josiah Harris Jesse Edwards Kobe Johnson Seth Wilson Jeremiah Bembry Ofri Naveh 07 02 14 05 09 24 Patrick Suemnick 0 0 0 1 21-67 7-32 16-23 17 17 34 16 65 10 10 Team Totals 4 200

FG % 1st Half: 12-30 40.0% 2nd half: 9-37 24.3% Game: 21-67 31.3% 3FG % 1st Half: 3-13 23.1% 2nd half: 4-19 21.1% Game: 7-32 21.9% FT % 1st Half: 6-10 60.0% 2nd half: 10-13 76.9% Game: 16-23 69.6%

Officials: Chris Hudson,Steve Divine,Tyler Kumpf rechnical fouls: Monmouth-None. West Virginia-None

Technical fouls: Monmouth-None. West Virginia-None. Attendance: 10473 2023-24 Men's Basketball. Round: 0. Monmouth vs West Virginia. Played at WVU C

Monmouth 32 41 73
West Virginia 33 32 65

Last FG - MU 2nd-02:58, WVU 2nd-00:41. Largest lead - MU by 13 2nd-03:59, WVU by 5 1st-17:51. MU led for 26:11. WVU led for 10:44. Game was tied for 03:05

Recap

Xander Rice's game-high 30 points led Monmouth to a 73-65 victory over West Virginia at the WVU Coliseum.

Monmouth, 1-1, used a 2-3 zone defense to stymie an undermanned Mountaineer team that missed 25 of their 32 attempts from behind the 3-point arc. West Virginia 1-1 suffered from frigid first-half shooting in its season-opening victory over Missouri State.

This time, it was both halves.

The only West Virginia player making a reasonable amount of his shot attempts was Jesse Edwards, the forward connecting on 6-of-11, but he was double- and triple-teamed whenever he got the basketball close to the goal. His teammates were not nearly as efficient. Josiah Harris was 1-of-12. Ouinn Slazinski was 6-of-16, Kobe Johnson was 4-for-11, Seth Wilson was 3-for-11 and Ofri Naveh was 1-for-5 from the floor

"Our execution offensively wasn't perfect by any means, but it seemed like we were getting pretty good shots and they just weren't falling," West Virginia coach Josh Eilert said. "You don't want to harp on it too much, but we troubled to get that thing over the rim once our legs got a little bit gassed and that has a lot to do with shooting that basketball."

Forward Pat Suemnick did not attempt a shot in four minutes of court time and guard Jeremiah Bembry missed his only field goal try in three minutes of action.

After leading 33-32 at halftime, the game turned early in the second half when the Hawks chose to stay in their 2-3 zone. West Virginia committed only 10 turnovers, but a couple of them were critical in live-ball situations that resulted in easy Monmouth baskets.

Johnson lost the ball while trying to make a spin move to the basket, leading to Rice's transition 3 at the other end. Instead of a two-point deficit or potentially a tie game if West Virginia scores, Monmouth came out of that sequence leading 52-47. Moments later, Slazinski lost possession of the ball after taking it away from Abdi Bashir Jr. and Nikita Konstantynovskyi picked it up at the free throw line and took it to the basket for a dunk. That score gave Monmouth a 56-49 lead.

The Hawks' advantage swelled to 13 with 3:59 left and again to 13 with 2:58 to go.

Wilson gave West Virginia some hope when he hit a transition 3 with 41 seconds left to cut Monmouth's lead to 69-65, but Rice answered with two free throws and then Jakari Spence got two more to go down with 19 seconds left.

West Virginia missed 12 of its final 15 field goal attempts. A crowd of 10,473 was announced for the game.

Game #3 West Virginia 70, Jacksonville State 57

Nov. 14, 2023 • WVU Coliseum

Morgantown, W.Va.

Jac	ksonville St. 57 • 1-2:	2,0-	0 CUSA												
			Total	3-Ptr			oun								
**	Player		FG-FGA	FG-FGA	FT-FTA	Off	Def	Tot	PF	TP	A	то	Blk	Stl	Min
02	Juwan Perdue	f	1-6	0-1	0-0	2	6	8	4	2	0	0	0	1	25
04	Marcellus Brigham Jr	f	2-10	2-6	3-4	1	7	8	2	9	0	2	0	0	26
50	Mason Nicholson	с	1-1	0-0	0-2	1	1	2	3	2	0	0	0	0	11
01	Quincy Clark	g	5-10	2-2	1-1	1	0	1	2	13	4	2	0	2	26
24	KyKy Tandy	9	7-18	4-11	0-0	1	1	2	2	18	2	1	0	2	33
00	Caleb Johnson		2-5	0-1	0-1	0	1	1	2	4	1	0	0	0	19
03	Travis Roberts		0-2	0-2	0-0	0	0	0	0	0	0	1	0	0	3
05	Ivan Reynolds		2-3	1-1	0-0	1	4	5	0	5	2	1	0	1	22
11	Alex Odam		0-0	0-0	0-0	0	0	0	0	0	0	1	0	0	7
13	Matt Mayers		1-5	1-2	1-2	2	2	4	1	4	0	1	0	0	19
22	Tyre Patterson		0-0	0-0	0-0	0	0	0	0	0	0	0	0	0	0+
23	Andres Burney		0-1	0-0	0-0	1	0	1	4	0	0	1	0	0	9
	Team					0	2	2							
	Totals		21-61	10-26	5-10	10	24	34	20	57	9	10	0	6	200
FC	% 1st Half: 10-29 34.5%	200	d half: 11	-32 34.4	% Gan	ne: 2	1-61	34	.4%					r	Deadball
3FG	% 1st Half: 6-16 37.5%	2nd	d half: 4-	10 40.0	% Gan	ne: 1	0-26	38	.5%						ebounds
FT	% 1st Half: 1-2 50.0%	2no	d half: 4	-8 50.0	1% Gan	ne: !	5-10	50	.0%						2,1
We	st Virginia 70 • 2-1.0	-0	Bia 12												
	,		Total	3-Ptr		Ret	oun	ds							
22															
	Player		FG-FGA	FG-FGA	FT-FTA	Off	Def	Tot	PF	TP	A	то	Blk		Min
09	Ofri Naveh	f	1-2	0-1	1-2	1	5	6	1	3	3	1	1	3	29
09 11	Ofri Naveh Quinn Slazinski	f f				1	5 7	6 7	1	3 19	3	1 4	1 0	3 0	
	Ofri Naveh		1-2	0-1	1-2	1 0 0	5 7 5	6 7 5	1 1 2	3	3 3 2	1 4 2	1 0 0	3 0 1	29 37 29
11	Ofri Naveh Quinn Slazinski	f	1-2 6-10	0-1 3-5	1-2 4-6	1 0 0 3	5 7 5 3	6 7 5 6	1 1 2 4	3 19 12 14	3 3 2 0	1 4 2 3	1 0 0	3 0 1 0	29 37 29 32
11 22	Ofri Naveh Quinn Slazinski Josiah Harris Jesse Edwards Kobe Johnson	f f	1-2 6-10 4-7 4-6 7-17	0-1 3-5 3-6 0-1 1-5	1-2 4-6 1-2 6-11 4-4	1 0 0 3 0	5 7 5 3 6	6 7 5 6 6	1 1 2 4 0	3 19 12 14 19	3 3 2 0 5	1 4 2 3 1	1 0 0 0	3 0 1 0 0	29 37 29 32 35
11 22 07	Ofri Naveh Quinn Slazinski Josiah Harris Jesse Edwards	f f c	1-2 6-10 4-7 4-6	0-1 3-5 3-6 0-1	1-2 4-6 1-2 6-11	1 0 0 3	5 7 5 3	6 7 5 6 0	1 1 2 4	3 19 12 14 19 0	3 2 0 5 1	1 4 2 3	1 0 0	3 0 1 0	29 37 29 32 35 4
11 22 07 02	Ofri Naveh Quinn Slazinski Josiah Harris Jesse Edwards Kobe Johnson Jeremiah Bembry Seth Wilson	f f c	1-2 6-10 4-7 4-6 7-17 0-1 0-0	0-1 3-5 3-6 0-1 1-5 0-0 0-0	1-2 4-6 1-2 6-11 4-4 0-0 0-0	1 0 0 3 0 0 0	5 7 5 3 6 0	6 7 5 6 0 1	1 1 2 4 0 1	3 19 12 14 19 0 0	3 2 0 5 1 2	1 4 2 3 1 0 1	1 0 0 1 0 0	3 0 1 0 0 0 1	29 37 29 32 35 4 23
11 22 07 02 05	Ofri Naveh Quinn Slazinski Josiah Harris Jesse Edwards Kobe Johnson Jeremiah Bembry Seth Wilson Patrick Suemnick	f f c	1-2 6-10 4-7 4-6 7-17 0-1	0-1 3-5 3-6 0-1 1-5 0-0	1-2 4-6 1-2 6-11 4-4 0-0	1 0 3 0 0 0 0 0	5 7 5 3 6 0 1 2	6 7 5 6 0 1 2	1 1 2 4 0 1	3 19 12 14 19 0	3 2 0 5 1	1 4 2 3 1 0	1 0 0 1 0	3 0 1 0 0 0	29 37 29 32 35 4
11 22 07 02 05 14	Ofri Naveh Quinn Slazinski Josiah Harris Jesse Edwards Kobe Johnson Jeremiah Bembry Seth Wilson Patrick Suemnick Team	f f c	1-2 6-10 4-7 4-6 7-17 0-1 0-0 1-2	0-1 3-5 3-6 0-1 1-5 0-0 0-0 1-1	1-2 4-6 1-2 6-11 4-4 0-0 0-0 0-0 0-0	1 0 3 0 0 0 0 0 1	5 7 5 3 6 0 1 2 4	6 7 5 6 0 1 2 5	1 1 2 4 0 1 1 1	3 19 12 14 19 0 0 3	3 2 0 5 1 2 0	1 4 2 3 1 0 1 0	1 0 0 1 0 0 2	3 0 1 0 0 0 1 0	29 37 29 32 35 4 23 11
11 22 07 02 05 14	Ofri Naveh Quinn Slazinski Josiah Harris Jesse Edwards Kobe Johnson Jeremiah Bembry Seth Wilson Patrick Suemnick	f f c	1-2 6-10 4-7 4-6 7-17 0-1 0-0	0-1 3-5 3-6 0-1 1-5 0-0 0-0	1-2 4-6 1-2 6-11 4-4 0-0 0-0	1 0 3 0 0 0 0 0	5 7 5 3 6 0 1 2	6 7 5 6 0 1 2	1 1 2 4 0 1 1 1	3 19 12 14 19 0 0	3 2 0 5 1 2 0	1 4 2 3 1 0 1	1 0 0 1 0 0	3 0 1 0 0 0 1	29 37 29 32 35 4 23 11
11 22 07 02 05 14 24	Ofri Naveh Quinn Slazinski Josiah Harris Jesse Edwards Kobe Johnson Jeremiah Bembry Seth Wilson Patrick Suemnick Team Totals	f f g	1-2 6-10 4-7 4-6 7-17 0-1 0-0 1-2 23-45	0-1 3-5 3-6 0-1 1-5 0-0 0-0 1-1	1-2 4-6 1-2 6-11 4-4 0-0 0-0 0-0 0-0 16-25	1 0 3 0 0 0 0 1 5	5 7 5 3 6 0 1 2 4 33	6 7 5 6 0 1 2 5 38	1 1 2 4 0 1 1 1	3 19 12 14 19 0 0 3	3 2 0 5 1 2 0	1 4 2 3 1 0 1 0	1 0 0 1 0 0 2	3 0 1 0 0 0 1 0 5	29 37 29 32 35 4 23 11
11 22 07 02 05 14 24 FG 3FG	Ofri Naveh Quinn Slazinski Josiah Harris Jesse Edwards Kobe Johnson Jeremiah Bembry Seth Wilson Patrick Suemnick Team Totals % 1st Half: 14-26 53.8% % 1st Half: 51.1 45.5%	f f c g 2nd 2nd	1-2 6-10 4-7 4-6 7-17 0-1 0-0 1-2 23-45 thalf: 9- thalf: 3	0-1 3-5 3-6 0-1 1-5 0-0 0-0 1-1 8-19 -19 47.4 -8 37.5	1-2 4-6 1-2 6-11 4-4 0-0 0-0 0-0 0-0 16-25 % Gan % Gan	1 0 3 0 0 0 0 1 5 ne: 2 ne: 2	5 7 5 3 6 0 1 2 4 33 3-45 8-19	6 7 5 6 6 0 1 2 5 38 51 42	1 1 2 4 0 1 1 1 1 1 1 1 1 1 1 .1%	3 19 12 14 19 0 0 3	3 2 0 5 1 2 0	1 4 2 3 1 0 1 0	1 0 0 1 0 0 2	3 0 1 0 0 1 0 1 0 5	29 37 29 32 35 4 23 11 200 Deadball ebounds
11 22 07 02 05 14 24	Ofri Naveh Quinn Slazinski Josiah Harris Jesse Edwards Kobe Johnson Jeremiah Bembry Seth Wilson Patrick Suemnick Team Totals % Ist Half: 14-26 53.8%	f f c g 2nd 2nd	1-2 6-10 4-7 4-6 7-17 0-1 0-0 1-2 23-45 thalf: 9- thalf: 3	0-1 3-5 3-6 0-1 1-5 0-0 0-0 1-1 8-19	1-2 4-6 1-2 6-11 4-4 0-0 0-0 0-0 0-0 16-25 % Gan % Gan	1 0 3 0 0 0 0 1 5	5 7 5 3 6 0 1 2 4 33 3-45 8-19	6 7 5 6 6 0 1 2 5 38 51 42	1 1 2 4 0 1 1 1 1 1 1 1 1 1 1 .1%	3 19 12 14 19 0 0 3	3 2 0 5 1 2 0	1 4 2 3 1 0 1 0	1 0 0 1 0 0 2	3 0 1 0 0 1 0 1 0 5	29 37 29 32 35 4 23 11 200
11 22 07 02 05 14 24 FG 3FG FT	Ofri Naveh Quinn Slazinski Josiah Harris Jesse Edwards Kobe Johnson Jeremiah Bembry Seth Wilson Patrick Suemnick Team Totals % 1st Haif: 14.26 % 1st Haif: 14.25 % 1st Haif: 7.12 \$8.3%	f f c g 2nd 2nd 2nd	1-2 6-10 4-7 4-6 7-17 0-1 0-0 1-2 23-45 d half: 9- d half: 9- d half: 9-	0-1 3-5 3-6 0-1 1-5 0-0 0-0 1-1 8-19 -19 47.4 -8 37.5	1-2 4-6 1-2 6-11 4-4 0-0 0-0 0-0 0-0 16-25 % Gan % Gan	1 0 3 0 0 0 0 1 5 ne: 2 ne: 2	5 7 5 3 6 0 1 2 4 33 3-45 8-19	6 7 5 6 6 0 1 2 5 38 51 42	1 1 2 4 0 1 1 1 1 1 1 1 1 1 1 .1%	3 19 12 14 19 0 0 3	3 2 0 5 1 2 0	1 4 2 3 1 0 1 0	1 0 0 1 0 0 2	3 0 1 0 0 1 0 1 0 5	29 37 29 32 35 4 23 11 200 Deadball ebounds
11 22 07 02 05 14 24 FG 3FG FT Offic	Ofri Naveh Quinn Slazinski Josiah Harris Jesse Edwards Kobe Johnson Jeremiah Bembry Seth Wilson Patrick Suemnick Team Totals % 1st Half: 14-26 53.8% % 1st Half: 51.1 45.5%	f f c g 2nc 2nc 2nc 2nc 2nc 2nc	1-2 6-10 4-7 4-6 7-17 0-1 0-0 1-2 23-45 d half: 9- Kissinger	0-1 3-5 3-6 0-1 1-5 0-0 0-0 1-1 8-19 4.4 8-19 -13 69.2	1-2 4-6 1-2 6-11 4-4 0-0 0-0 0-0 0-0 16-25 % Gan % Gan	1 0 3 0 0 0 0 1 5 ne: 2 ne: 2	5 7 5 3 6 0 1 2 4 33 3-45 8-19	6 7 5 6 6 0 1 2 5 38 51 42	1 1 2 4 0 1 1 1 1 1 1 1 1 1 1 .1%	3 19 12 14 19 0 0 3	3 2 0 5 1 2 0	1 4 2 3 1 0 1 0	1 0 0 1 0 0 2	3 0 1 0 0 1 0 1 0 5	29 37 29 32 35 4 23 11 200 Deadball ebounds
11 22 07 02 05 14 24 FC 3FC FT Offic Tech	Ofri Naveh Quinn Slazinski Josiah Harris Jesse Edwards Kobe Johnson Jeremiah Bembry Seth Wilson Patrick Suemnick Team Patrick Suemnick Teath % 1st Haif: 5:1425 538% % 1st Haif: 5:14 455% % 1st Haif: 7:12 53.3% % 1st Haif: 7:12 53.3% % 1st Haif: 7:14 55% % 1st H	f f c g 2nd 2nd 2nd 2nd 2nd 2nd 2nd	1-2 6-10 4-7 4-6 7-17 0-1 1-2 23-45 d half: 9- d half: 3- d half: 9- Kissinger . West Vir	0-1 3-5 3-6 0-1 1-5 0-0 0-0 1-1 8-19 47.4 +8 37.5 -13 69.2 ginia-Non	1-2 4-6 1-2 6-11 4-4 0-0 0-0 0-0 0-0 0-0 16-25 % Gan % Gan % Gan	1 0 3 0 0 0 0 0 1 5 5 ne: 2 7 ne: 1	5 7 5 3 6 0 1 2 4 33 3-45 8-19 6-25	6 7 5 6 0 1 2 5 38 51 42 64	1 1 2 4 0 1 1 1 1 1 1 1 1 1 1 .1%	3 19 12 14 19 0 0 3	3 2 0 5 1 2 0	1 4 2 3 1 0 1 0	1 0 0 1 0 0 2	3 0 1 0 0 1 0 1 0 5	29 37 29 32 35 4 23 11 200 Deadball ebounds
11 22 07 02 05 14 24 FC 3FC FT Offic Tech	Ofri Naveh Quinn Slazinski Josiah Harris Jesse Edwards Kobe Johnson Patrick Suemnick Team Totals % 1st Haif: 5-11 45.5% % 1st Haif: 5-12 58.3% % 1st Haif: 5-12 58.3% % 1st Haif: 5-12 58.3%	f f c g 2nd 2nd 2nd 2nd 2nd 2nd 2nd	1-2 6-10 4-7 4-6 7-17 0-1 1-2 23-45 d half: 9- d half: 3- d half: 9- Kissinger . West Vir	0-1 3-5 3-6 0-1 1-5 0-0 0-0 1-1 8-19 47.4 +8 37.5 -13 69.2 ginia-Non	1-2 4-6 1-2 6-11 4-4 0-0 0-0 0-0 0-0 0-0 16-25 % Gan % Gan % Gan	1 0 3 0 0 0 0 0 1 5 5 ne: 2 7 ne: 1	5 7 5 3 6 0 1 2 4 33 3-45 8-19 6-25	6 7 5 6 0 1 2 5 38 51 42 64	1 1 2 4 0 1 1 1 1 1 1 1 1 1 1 .1%	3 19 12 14 19 0 0 3	3 2 0 5 1 2 0	1 4 2 3 1 0 1 0	1 0 0 1 0 0 2	3 0 1 0 0 1 0 1 0 5	29 37 29 32 35 4 23 11 200 Deadball ebounds
11 22 07 02 05 14 24 FC 3FC FT Offic Tech Atte 202	Ofri Naveh Quinn Slazinski Josiah Harris Jesse Edwards Kobe Johnson Jeremiah Bembry Seth Wilson Patrick Suemnick Team Patrick Suemnick Teatist % is that: 14-26 % is that: 14-26 % is that: 14-28 % is that: 31-45 % is that: 31-45 % is that: 31-45 % is that: 32-38 % is that: 32-38	f f c g 2nd 2nd 2nd 2nd 2nd 2nd 2nd	1-2 6-10 4-7 4-6 7-17 0-1 0-0 1-2 23-45 d half: 9 d half: 9 d half: 3 d half: 3 d half: 3 d half: 9 Stissinger West Vir Jacksonvi	0-1 3-5 3-6 0-1 1-5 0-0 0-0 1-1 8-19 47.4 +8 37.5 -13 69.2 ginia-Non	1-2 4-6 1-2 6-11 4-4 0-0 0-0 0-0 0-0 0-0 16-25 % Gan % Gan % Gan	1 0 3 0 0 0 0 0 1 5 5 ne: 2 7 ne: 1	5 7 5 3 6 0 1 2 4 33 3-45 8-19 6-25	6 7 5 6 0 1 2 5 38 51 422 64	1 1 2 4 0 1 1 1 1 1 1 1 1 1 1 1 1 1 1 1 1 1 1	3 19 12 14 19 0 3 70	33 20 51 20 0 16	1 4 2 3 1 0 1 0 1 0 1 2nd	1 0 0 1 0 0 2 4	3 0 1 0 0 0 1 0 0 1 0 0 5 5	29 37 29 32 35 4 23 11 200 Deadball ebounds 1
11 22 07 02 05 14 24 FG 3FG FT Offic Tech Attee 202	Ofri Naveh Quinn Slazinski Josiah Harris Jesse Edwards Kobe Johnson Jeremiah Bembry Seth Wilson Patrick Suemnick Team Patrick Suemnick Team Mist Haff: 14-26 53.8% % 1st Haff: 54-26 53.8% % 1st Haff: 54-25 53.8% % 1st Haff:	f f c g 2no 2no 2no 2no 2no 2no 2no 2no 2no 2no	1-2 6-10 4-7 4-6 7-17 0-1 0-0 1-2 23-45 d half: 9 Kissinger West Vir Jacksonvil 2nd To	0-1 3-5 3-6 0-1 1-5 0-0 0-0 1-1 8-19 47.4 1-8 37.5 -13 69.2 ginia-Non lle St. vs 1	1-2 4-6 1-2 6-11 4-4 0-0 0-0 0-0 0-0 0-0 16-25 % Gan % Gan % Gan	1 0 3 0 0 0 0 0 1 5 5 ne: 2 7 ne: 1	5 7 5 3 6 0 1 2 4 33 3-455 8-19 6-25	6 7 5 6 0 1 2 5 38 51 422 64	1 1 2 4 0 1 1 1 1 1 1 1 1 1 1 1 1 1 1 1 1 1 1	3 19 12 14 19 0 3 70	33205512200 16	1 4 2 3 1 0 1 0 1 0 1 2 nd chanc	1 0 0 1 0 0 2 4	3 0 1 0 0 0 0 1 0 0 1 0 0 5 R	29 37 29 32 35 4 23 11 200 Deadball ebounds 1
11 22 07 02 05 14 24 FG 3FG 7 Coffic 7 Ecc 3 Sco 3 Lac	Ofri Naveh Quinn Slazinski Josiah Harris Jesse Edwards Kobe Johnson Jeremiah Bembry Seth Wilson Patrick Suemnick Team Totals % 1st Haif: 5-11 45.5% % 1st Haif: 5-12 56.3% % 1st Haif: 5-22 56.3% % 1st Haif:	f f c g 2no 2no 2no 2no 2no 2no 2no 2no 2no 2no	1-2 6-10 4-7 4-6 7-17 0-1 0-0 1-2 23-45 t half: 9- t half: 9- t half: 9- t half: 9- t kissinger . West Vir Jacksonvil 2nd Tc 30	0-1 3-5 3-6 0-1 1-5 0-0 0-0 1-1 8-19 4.4 8-19 -13 69.2 ginia-Non lie St. vs V otal	1-2 4-6 1-2 6-11 4-4 0-0 0-0 0-0 0-0 0-0 16-25 % Gan % Gan % Gan	1 0 3 0 0 0 0 0 1 5 5 ne: 2 7 ne: 1	5 7 5 3 6 0 1 2 4 33 3-45 8-19 6-25	67566012538	1 1 2 4 0 1 1 1 1 1 1 1 1 1 1 1 1 1 1 1 1 1 1	3 19 12 14 19 0 3 70	3 3 2 0 5 1 2 0 1 2 0 1 6	1 4 2 3 1 0 1 0 1 0 1 2nd	1 0 0 1 0 0 2 4	3 0 1 0 0 0 1 0 0 1 0 0 5 5	29 37 29 32 35 4 23 11 200 Deadball ebounds 1

Last FG - JSU 2nd-01:02, WVU 2nd-01:13. Largest lead - JSU by 4 1st-16:38, WVU by 19 2nd-16:16. JSU led for 09:43. WVU led for 29:59. Game was tied for 00:18.
Recap

Deadball Rebounds

Off T/O 18 11 In Paint 28 22

Score tied - 6 times. I ead changed - 11 times.

2nd Fast Chance Break 7 28 16 8

West Virginia used a career-high 19 points from guard Kobe Johnson and 19 from forward Quinn Slazinski to down Jacksonville State, 70-57, at the WVU Coliseum.

Score tied - 1 time.

Coming on the heels of the Mountaineers' eight-point loss to Monmouth, West Virginia shot the basketball much better and did a solid job defensively against the Gamecocks' backcourt.

WVU's 2-3 zone defense really helped, and it also aided the Mountaineers offensively by preserving their legs. West Virginia shot 14 of 26 from the floor in the first half and used a 14-3 run to end the half with a 40-27 lead.

"The zone was really good," West Virginia coach Josh Eilert said afterward. "They made some shots early but we stuck with it and it paid off."

WVU's lead swelled to 19 points with 13:17 left before Jacksonville State went on a 10-0 run to reduce the margin to eight, 61-53, with 3:56 remaining.

That was the closest the Gamecocks could get.

"I told everyone in the locker room that was a buy-in game," Eilert said. "Everybody bought in, and we had to turn the page and get that bad taste out of our mouth. Nothing in what we do is going to be easy with a shorthanded roster so we've got to execute our game plan to a tee.'

Center Jesse Edwards added 14 points and forward Josiah Harris contributed a career-high 12 on 4-of-7 shooting.

Johnson's stat line was 7-of-17 from the floor. 4-of-4 from the free throw line, grabbed six defensive rebounds and five assists in 34 minutes of action from the point guard position.

Slazinski was also very effective with 6-of-10 from the floor, 3-of-5 from behind the arc, a team-high seven rebounds and three assists in 36 minutes of work.

Eilert tweaked his starting lineup with freshman Ofri Naveh joining Johnson in the backcourt instead of Seth Wilson, who came off the bench to hand out a pair of assists in 23 minutes of action.

Overall, West Virginia shot 51.1%, hitting 23 of 45, including 42.1% from 3-point distance on 8 of 19. The Mountaineers outscored the Gamecocks 26 to 12 in the paint and 17 to 12 off turnovers. WVU had a 38 to 34 edge on the glass but left 9 points on the free throw line, connecting on only 16 of 25 for 64%

Former Xavier transfer KyKy Tandy led Jacksonville State with 18 points on 7 of 18 shooting.

() @WVUHoops #HailWV



@WVUHoops

Game #4 SMU 70, West Virginia 58 Nov. 20, 2023 • Suncoast Credit Union Arena Fort Myers, Fla. • Fort Myers Tip-Off

	IU 70 • 4-1,0-0 AAC														
			Total	3-Ptr			ooun								
#	Player			FG-FGA			Def			TP			Blk		
LO	Samuell Williamson	f	3-7	0-1	2-2	1	4	5	3	8	2	2	0	2	19
2	Keon Ambrose-Hylton	f	5-7	0-0	0-2	0	1	1	4	10	1	0	2	1	28
00	B.J. Edwards	g	2-2	0-0	0-0	0	0	0	0	4	2	1	0	0	10
01	Zhuric Phelps	9	8-20	1-7	0-0	2	10	12	1	17	3	1	0	1	31
13	Chuck Harris	g	4-9	2-4	2-2	0	3	3	4	12	5	2	0	1	35
2	Jalen Smith	()	0-3	0-3	0-0	0	2	2	0	0	1	1	0	1	20
)5	Ricardo Wright		4-5	4-5	0-0	1	1	2	0	12	1	0	0	0	15
2	Tyreek Smith		1-1	0-0	0-0	0	2	2	2	2	1	1	2	2	14
3	Mo Njie		0-0	0-0	0-0	0	ō	ō	ō	ō	ô	ô	ō	ō	1
5	Ja'Heim Hudson		1-5	0-2	0-0	0	2	2	3	2	1	0	1	0	18
4	Emory Lanier		1-1	1-1	0-0	0	1	1	3	3	1	0	0	1	9
	Team					2	1	3		-	-	-	-		
-	Totals	_	29-60	8-23	4-6	6	27	33	20	70	18	8	5	9	20
	est Virginia 58 • 2-2,0	<i></i>	Total	3-Ptr			ooun		-					-	
#	Player			FG-FGA			Def			TP			Blk		
9	Ofri Naveh	f	1-5	0-0	4-5	4	1	5	4	6	2	1	0	1	24
1	Quinn Slazinski	f	5-13	3-9	0-0	1	0	1	0	13	3	2	0	1	34
2	Josiah Harris	f	2-7	0-3	2-2	0	4	4	2	6	1	1	1	0	3
7	Jesse Edwards	с	7-15	0-0	4-9	4	5	9	3	18	2	5	3	0	3
2	Kobe Johnson	9	2-5	0-0	0-1	0	2	2	1	4	1	2	1	1	3
4	Seth Wilson		2-8	2-4	3-4	1	7	8	1	9	4	2	1	2	3
4	Patrick Suemnick	_	1-1	0-0	0-0	0	2	2	0	2	0	2	0	0	8
_	Team					3	5	8						_	
	Totals		20-54	5-16	13-21	13	26	39	11	58	13	15	6	5	200
	6 % 1st Half: 13-27 48.1%			-27 25.9		ne: 2									Deadb
	6 % 1st Half: 3-6 50.0%		d half: 2- d half: 6-	-10 20.0 -11 54.5		ne: ! ne: 1			.3%					к	ebour 2
F1	% 1St Hair: /-10 /0.0%	2110	J nair: o	-11 54.5	.% Gan	ne: 1	3-21	01	.9%						-
	ials: Courtney Green, Patrick	E	is Brian D	orsey											
ffic	lais: courtiley Green, Patrick	EVdi													
ech	nnical fouls: SMU-None. West	t Virgi	inia-None	•											
ech tte	nical fouls: SMU-None. West ndance: 3500 3-24 Men's Basketball. Round	t Virgi	inia-None		ia. Played	at Si	JUCO	ast C							
ech tte 02:	nnical fouls: SMU-None. West ndance: 3500 3-24 Men's Basketball. Round re by periods	t Virgi d: 0. : 1st	inia-None SMU vs W 2nd To	/est Virgin otal	ia. Played	l at Si			In	01		2nd	Fa		
ech tte 02	nnical fouls: SMU-None. West ndance: 3500 3-24 Men's Basketball. Round ne by periods J	t Virgi d: 0. : 1st 25	inia-None SMU vs W 2nd To 45 7	/est Virgin otal 70	ia. Played	l at Si	Point	ts	In Paint	Τ/	о с	hano	e Bre	ak	Bench
ech tte 02: SCO	nnical fouls: SMU-None. West ndance: 3500 3-24 Men's Basketball. Round ne by periods J	t Virgi d: 0. : 1st	inia-None SMU vs W 2nd To 45 7	/est Virgin otal	ia. Played	i at Si		ts	In		0 C			ak 5	Benc 19 11

Recap

SMU rallied from an 11-point halftime deficit to defeat West Virginia 70-58 in the opening game of the Fort Myers Tip-Off at Suncoast Credit Union Arena in Fort Myers, Florida.

The Mustangs (4-1) used 11 players to eventually wear down Mountaineers and outscored them 45-22 after intermission.

"That second half, I worried with the game plan I envisioned them having with their deep rotation, athleticism and the way they get up and down the floor and how we'd manage that late in the game," West Virginia coach Josh Eilert said. "I thought we had a pretty good first half. We rebounded it well but to be honest, a lot of those shots they were taking were uncontested.

West Virginia used a 2-3 zone and a combined 20 points from Jesse Edwards and Quinn Slazinski to build a 36-25 halftime lead. But the game turned during a five-minute stretch in the second half when SMU outscored West Virginia 17-5 to take its first lead, 42-41. The Mustangs took the lead for good at the 10-minute mark on Zhuric Phelps' driving layup.

From here, SMU built its lead to 52-47 at 8:04, then 58-52 at 5:26 and gradually 61-52 on Ricardo Wright's 3 with 5:04 to go. SMU's biggest lead was 70-56 just ahead of the game's final basket by Slazinski's with 20 seconds remaining.

Phelps led SMU with 17 points and 12 rebounds. Chuck Harris scored 12 and Wright came off the bench to also contributed 12. Keon Ambrose-Hylton added 10.

The Mustangs shot 48.3% overall and 60% (18 of 30) in the second half.

West Virginia (2-2) got a game-high 18 points from Edwards, who made 7 of his 15 field goal attempts and only 4 of 9 from the free throw line. Slazinski was the only other WVU player to reach double figures with 13.

WVU left eight points at the free throw line by connecting on only 13 of its 21 attempts, clearly a byproduct of being tired. In the second half, Eilert was taking timeouts simply to give his players some rest.

The Mountaineers shot 37% from the floor, 31.3% from 3-point distance and committed 15 turnovers leading to 16 SML points. The Mustangs also had a 19-11 edge in bench scoring.

"We really couldn't get our defense set because we weren't getting good looks," Eilert said. "We were going to control this game on the offensive end by taking care of the ball and getting good shots to get our defense set."

West Virginia used just seven players with Seth Wilson and Patrick Suemnick coming off the bench. Wilson grabbed eight rebounds in 33 minutes of work from his guard position.

The game was the first-ever meeting between these two schools.

Game #5

No. 24/18 Virginia 56, West Virginia 54 Nov. 22, 2023 • Suncoast Credit Union Arena

Fort Myers, Fla. • Fort Myers Tip-Off West Virginia 54 • 2-3,0-0 Big 12

			Total	3-Ptr			ooun								
#	Player	_			FT-FTA					TP			Blk		Min
90	Ofri Naveh	f	0-2	0-0	0-0	3	4	7	2	0	3	2	0	1	26
11	Quinn Slazinski	f	5-14	2-6	5-5	0	5	5	3	17	0	1	0	0	31
22	Josiah Harris	f	0-5	0-4	0-0	0	4	4	1	0	3	1	0	0	32
07	Jesse Edwards	с	7-12	0-0	3-6	4	5	9	4	17	0	3	2	1	31
)2	Kobe Johnson	g	3-5	2-3	0-0	1	4	5	0	8	6	5	0	1	34
14	Seth Wilson		3-11	3-8	0-0	1	2	3	0	9	0	2	0	0	33
24	Patrick Suemnick		1-2	0-0	1-2	2	1	3	3	3	0	0	0	0	13
	Team					1	4	5				2			
	Totals		19-51	7-21	9-13	12	29	41	13	54	12	16	2	3	200
F	6 % 1st Half: 1-9 11.1% 6 % 1st Half: 4-5 80.0% 7ginia 56 • 5-1,0-0 AC	2nd	i half: 6- i half: 5	12 50.0 -8 62.5			7-21 9-13		.3% .2%					R	ebound 2
			Total	3-Ptr		Rel	ooun	ds							
**	Player		FG-FGA	FG-FGA	FT-FTA	Off	Def	Tot	PF	TP	A	то	Blk	Stl	Min
00	Blake Buchanan	f	0-2	0-0	2-2	0	2	2	5	2	0	1	2	0	14
20	Reece Beekman	q	5-11	1-4	1-2	0	4	4	0	12	5	4	0	4	36
04	Andrew Rohde	g	2-4	0-1	2-4	0	1	1	0	6	1	0	0	0	29
11	Isaac McKneely	g	2-9	2-5	2-2	0	5	5	1	8	2	2	0	1	36
13	Ryan Dunn	9	5-11	0-3	3-6	2	3	5	3	13	0	1	1	2	29
01	Dante Harris		0-1	0-1	0-0	0	2	2	1	0	0	0	0	0	8
0	Taine Murray		0-0	0-0	0-0	0	0	0	0	0	0	0	0	0	5
22	Jordan Minor		1-1	0-0	0-0	0	0	0	2	2	0	0	0	0	2
34	Jacob Groves		2-5	1-3	0-0	0	0	0	2	5	0	0	0	1	20
35	Leon Bond III		4-8	0-1	0-0	4	3	7	1	8	2	1	0	0	21
	Team					0	2	2							
	Totals		21-52	4-18	10-16	6	22	28	15	56	10	9	3	8	200
3FC F	6 % 1st Half: 10-27 37.0% 6 % 1st Half: 3-11 27.3% 6 % 1st Half: 3-4 75.0%	2no 2no	half: 7	-7 14.3 12 58.3	3% Gan	ne: 2 ne: 1 ne: 1	4-18	22	.2%						eadball ebound 2
Tecl Atte	cials: KB Burdett, Courtney Gra nnical fouls: West Virginia-Qui endance: 3500 3-24 Men's Basketball. Round	nn S	lazinski. V	/irginia-Is		,	t Sur	100							

-24 Men's Basketball. Round: 0. Virginia vs West Virginia. Played at Sund

Score by periods 1st Im Total West Virginia 23 31 54 Virginia 23 30 55 Last FG - WU 2nd-01:55, UVA 2nd-00:45. 152, UVA by 10 2nd-1318. 100 4nd 2153. Wold For 05:10, UVA left 0 2353. Game was bed for 08:57 100 4nd 10 2353.

Recap

Undermanned West Virginia's rally from a 10-point second half deficit fell short as 24th-ranked Virginia held on for a 56-54 victory in the consolation game of the Fort Myers Tip-Off at Suncoast Credit Union Arena in Fort Myers, Florida.

Virginia appeared to be taking control of the game with 13:18 remaining when Andrew Rohde's put-back basket gave

the Cavaliers a 36-26 lead.

But West Virginia, using just seven players, went on a 16-4 run over the next five minutes to take the lead, 42-40, on Kobe Johnson's 3. Virginia scored the next five, but Quinn Slazinski answered with a 3 to tie the game at 45.

The Mountaineers retook the lead with 1:55 left on Seth Wilson's 3, and later tied it at 54 on three Slazinski free throws when he was fouled behind the arc by Ryan Dunn.

However, West Virginia was unable to secure the rebound on Dunn's missed 3, Leon Bond Lii getting the offensive board, and Slazinski fouled Reece Beekman in the act of shooting with two seconds remaining. Beekman made the first of two and his second was rebounded by Dunn, who was fouled by Ofri Naveh. Dunn made one of two with 0.4 seconds left for WVU to attempt a miracle shot.

Otherwise, West Virginia (2-3) had its way on the glass, outrebounding Virginia 41-28 for the game, but the Mountaineers struggled on the boards late in the game once 6-foot-11 center Jesse Edwards picked up his fourth foul.

Edwards, who finished with a game-high 17 points and 9 rebounds, missed a couple of critical free throws in the second half when WVU needed points and finished 3 of 6 from the charity stripe.

Slazinski was the only other Mountaineer player to reach double figures with 17. Wilson (9) and Johnson (8) scored all their points in the second half.

West Virginia shot 37.3% (19 of 51) from the floor, 33.3% from 3 (7 of 21) and 62.5% from the free throw line (9 of 13). Virginia (5-1) got 13 points from Dunn and 12 from

Beekman. Poca's Isaac McKneely contributed 8 on just 2 of 9 shooting. The Cavaliers were slightly better from the floor connecting on 21 of 52 for 40.4%, but were just 4 of 18 from behind the arc.

The Cavaliers capitalized on West Virginia's 16 turnovers by scoring 18 points off them.

"I'm not really into moral victories even though we were shorthanded and have a lot of challenges," Eilert said. "That's not my message to them. We're going to compete each and every night. We have a very small margin for error so we've got to be careful not to lose our heads down the stretch like we did tonight."

Game #6 West Virginia 62, Bellarmine 58 Nov. 26, 2023 • WVU Coliseum

Morgantown, W.Va.

			Total	3-Ptr			oun								
**	Player		FG-FGA	FG-FGA	FT-FTA	Off	Def			TP			Blk	Stl	Min
12	Langdon Hatton	f	1-7	0-0	1-2	3	2	5	1	3	4	0	1	1	19
02	Alec Pfriem	9	3-6	1-3	0-0	0	5	5	2	7	2	2	0	3	34
05	Peter Suder	g	7-14	2-5	3-4	1	2	3	3	19	3	2	1	1	31
10	Garrett Tipton	g	1-5	1-2	0-0	2	4	6	4	3	1	0	0	1	24
33	Ben Johnson	g	3-12	2-8	0-0	1	4	5	1	8	1	1	0	0	33
04	Dezmond McKinney		0-2	0-0	0-0	1	1	2	1	0	0	1	0	1	12
11	Billy Smith		3-8	2-6	0-0	0	3	3	2	8	2	0	0	0	22
22	Bash Wieland		4-11	1-6	1-2	3	1	4	1	10	2	1	0	1	25
	Team			0.000		1	2	3				2			
	Totals		22-65	9-30	5-8	12	24	36	15	58	15	9	2	8	200
F	i % 1st Half: 4-12 33.3% i % 1st Half: 4-6 66.7% est Virginia 62 • 3-3,0•	2nd	Big 12	-18 27.8 -2 50.0		ne: ! ne:			.0% .5%					к	ebour 2,1
			Total	3-Ptr			oun	ds							
	Player		FG-FGA	FG-FGA	FT-FTA	Off	Def	Tot	PF	TP	A	то	Blk	Stl	Mir
9	Ofri Naveh	f	2-4	2-3	4-4	1	5	6	1	10	0	3	0	0	32
11	Ouinn Slazinski	f	6-13	1-6	3-5	2	3	5	2	16	3	1	0	0	33
22	Josiah Harris	f	0-5	0-1	0-0	0	4	4	0	0	1	0	2	0	25
07	Jesse Edwards	с	5-10	0-0	7-8	3	11	14	1	17	2	5	3	1	34
02	Kobe Johnson	q	5-10	0-2	3-4	0	2	2	1	13	1	0	1	1	37
05	Jeremiah Bembry		0-0	0-0	0-0	1	0	1	0	0	1	0	0	0	4
14	Seth Wilson		3-9	0-4	0-0	0	3	3	2	6	1	3	0	1	29
24	Patrick Suemnick		0-0	0-0	0-0	0	3	3	1	0	0	1	0	0	6
	Team					0	1	1				1			
	Totals		21-51	3-16	17-21	7	32	39	8	62	9	14	6	3	200
3FC	i % 1st Half: 12-27 44.4% i % 1st Half: 2-9 22.2% i % 1st Half: 10-13 76.9%	2no	half: 1	24 37.5 -7 14.3 -8 87.5	% Gan	ne: 2 ne: 1	3-16	18	.8%						Deadbi eboun 2
ecl tte	ials: James Breeding, Antinio I nnical fouls: Bellarmine-TEAM ndance: 9181 3-24 Men's Basketball. Round:	2. V	lest Virgir	ia-None.	Virginia.	Playe	d at 1	wvu							
Sco		st		otal					In	01		2nd		st	
Bell		0		58			Point	s	Paint 24	T/I 8	0 0	hanc 9	e Bre	eak 4	Bench 18
We	st Virginia 3	6	26 6	52			WVU		24	8		9		5	6

Recap

Jesse Edwards scored 17 points and grabbed 14 rebounds to lead West Virginia to a 62-58 victory over Bellarmine nonconference basketball action at the WVU Coliseum.

It was a balanced scoring effort for the Mountaineers, now 3-3. Quinn Slazinski scored 16, Kobe Johnson contributed 13 and freshman Ofri Naveh added a season-high 10.

Seth Wilson was the only other West Virginia player to get into the scoring column with 6 points. Eight different players got on the floor for the undermanned Mountaineers, still without three key players.

West Virginia had a smaller-than-expected advantage on the glass (39 to 36) in a game that saw neither team shoot well.

The Mountaineers connected on 21 of their 51 field goal attempts for 41.2%, including just 3 of 16 from behind the arc. Bellarmine (2-5) was worse, the Knights missing 33 of their 65 field goal tries for 33.8% and only 9 of 30 from behind the arc.

"We talked about how critical rebounding would be and we'd guard for 30 seconds, chase them and chase them, they'd move the ball and then give up an offensive rebound and chase them for another 30 seconds," West Virginia coach Josh Eilert said. "That's exhaustion there and I could see it in my guys' out there."

The key stretch in the game came during a four-minute stretch at the halfway point of the second half after a Garrett Tipton 3 gave the Knights a 45-44 lead with 8:37 left.

Two Edwards free throws unknotted the score, a Wilson jumper and two more Edwards free throws pushed the Mountaineer lead to five.

A Bash Wieland 3 following Wilson's turnover made it 51-50, Mountaineers, but Johnson answered with a difficult shot off the glass going away from the basket.

The big bucket was Naveh's 3 from the wing with 3:54 remaining to give WVU a 56-51 lead. An Edwards layup made it 58-51 with two minutes to go. West Virginia made 4 of its final 5 field goal attempts to end the game.

Eilert said Naveh's big 3 was a broken play.

"Ofri relocated and got a good look," Eilert said. "It was not what we were looking to get primarily out of that set, but there were several options out of it, people keep moving and that's the idea of some of our sets. We've got to relocate and find the gaps, especially in those double teams (against Edwards)."

The free throw line is where West Virginia won it. The Mountaineers connected on 17 of 21 for 81% while Bellarmine was just 5 of 8.

Peter Suder led Bellarmine with a game-high 19 points on 7-of-14 shooting.

West Virginia's largest lead was 8 points early in the second half.

🕥 @WVUHoops #HailWV





Game #7

St. John's 79, West Virginia 73 Dec. 1, 2023 • WVU Coliseum

Morgantown, W.Va. • Big East-Big 12 Battle

St.	John's (NY) 79 • 5-2	,0-0													
			Total	3-Ptr			oun								
**	Player		FG-FGA	FG-FGA	FT-FTA	Off	Def	Tot	PF	TP	A	то	Blk	Stl	Min
08	Chris Ledlum	f	8-16	1-4	0-0	3	7	10	5	17	2	0	0	1	3
11	Joel Soriano	f	8-11	1-1	7-12	5	4	9	3	24	0	0	3	0	29
35	Glenn Taylor Jr.	f	2-5	1-3	1-2	2	1	3	4	6	3	0	2	0	32
03	Jordan Dingle	g	4-12	2-7	0-0	0	0	0	3	10	1	0	0	0	27
05	Daniss Jenkins	0	2-8	0-3	2-2	2	1	3	5	6	5	1	1	0	2:
00	Cruz Davis		0-0	0-0	0-0	0	0	0	1	0	1	0	1	0	6
04	Nahiem Alleyne		5-9	2-4	2-2	1	3	4	2	14	1	2	0	0	18
07	Simeon Wilcher		0-3	0-2	0-0	1	1	2	1	0	2	1	0	0	1
24	Zuby Ejiofor		0-2	0-0	2-2	2	2	4	3	2	õ	1	1	1	1
44	Brady Dunlap		0-3	0-3	0-0	1	0	1	1	0	0	1	0	0	10
55	Drissa Traore		0-0	0-0	0-0	ō	0	ō	2	ő	Ő	0	Ő	0	- 4
55	Team					1	0	1		Ĭ	Ŭ	Ŭ		Ŭ	
	Totals	-	29-69	7-27	14-20	18	19	37	30	79	15	6	8	2	20
	6 % 1st Half: 15-34 44.1%		d half: 14	1 10 1000		ne: 2			50	10	10	0	0	~	200
	* % 1st Half: 4-5 80.0% est Virginia 73 • 3-4,0		d half: 10 Big 12 Total	-15 66.7 3-Ptr	% Gan	ne: 1	4-20		.0%						4
	Player			FG-FGA					PF	TP	A	то	Blk	Stl	Mir
##	Ouinn Slazinski		5-10	1-3	8-13	1	6	7	3	19	2	3	1	0	34
11 22	Josiah Harris	f	3-4	2-2	2-2	3	5	8	4	10	0	2	0	0	20
07	Jesse Edwards		5-8	0-0	5-7	4	2	6	5	15	0	1	3	0	24
07	Kobe Johnson	с	4-9	1-1	5-6	0	2	2	1	14	1	1	0	0	3
	Seth Wilson	9	0-11	0-3	2-2	0	4	4	0	2	0	2	0	1	2
14		g	0-11	0-3	0-1	0	0	0	0	0	0	0	0	0	2
05	Jeremiah Bembry			0-0	9-12	1	4	5	1	9	3		0		2
09	Ofri Naveh		0-3			3	0	3	2	4	0	1	0	1	20
24	Patrick Suemnick		2-3	0-0	0-0	3	1	4	2	4	0	2	0	1	2
	Team Totals	-	19-48	4-10	31-43	15	24	39	16	73	6	12	4	3	200
3FG	i % 1st Half: 9-26 34.6% i % 1st Half: 3-6 50.0% % 1st Half: 15-17 88.2%	2n	d half: 10	-22 45.5	% Gan % Gan	ne: 1 ne: 1 ne: 4 ne: 3	9-48 1-10	39 40	.6%	/3	0	12	4		Deadt ebou 7
Tech Atte 202	ials: Pat Driscoll, John Gaffne nical fouls: St. John's (NY)-N ndance: 10781 3-24 Men's Basketball. Round re by periods	one.	West Vin St. John's			nia. P	layed	i a	In	or	,	2nd	Fa	ist	
		36		79			Point	s	Paint	T/0			e Bre		Bend
							SJU		32	i		26		2	16
Wes		36	37 7	73			SJU WVU		24	ii 3 ore ti		12	6		1

Recap

Joel Soriano's 22 points and nine rebounds led St. John's to a 79-73 victory over West Virginia in a Big East-Big 12 Battle contest at the WVU Coliseum.

Thegame played out like the Mountaineers' other losses to SMU and Monmouth – hang around until the midway point of the second half before running out of gas. WVU was outscored 41-32 in the second half in its eight-point loss to Monmouth and was outscored 45-22 after intermission against the Mustangs.

St. John's used 11 different players and constant full-court pressure to eventually grind down the gritty Mountaineers, who were still battling right up until the game's final play.

The big-man matchup between Soriano and West Virginia's Jesse Edwards never really materialized because Edwards couldn't stay on the floor long enough to keep pace. The senior picked up his second foul late in the first half and spent the remainder of the half on the bench.

His third foul with 18:39 to go put him back on the bench where he remained until returning to the floor to pick up foul number four with 7:47 left. Edwards' night ended with 2:27 remaining and West Virginia trailing 69-66

He finished with 15 points and six rebounds in just 22 minutes of action.

"The key to beating them was keeping them off the glass and when Jesse was not out there, we were really struggling to clean up anything," West Virginia coach Josh Eilert said. "They had 18 offensive rebounds and 26 second-chance points, I don't know who you are going to play and beat."

West Virginia led 22-15 with 13:08 left in the first half before hitting one of its cold spells. The second half saw West Virginia go four minutes without a field goal during one stretch as St. John's built a five-point lead. Then, another field-goal drought lasting five minutes allowed the Red Storm to expand their margin to seven, 58-51, with 7:41 left.

Soriano's three-point play with 6:57 remaining gave St. John's a 61-53 lead, its biggest of the game.

West Virginia fought back to make it a two-point game with 2:01 remaining on Quinn Slazinski's jumper, but Kobe Johnson, attempting to save the ball behind St. John's basket, threw it back into play right to Nahiem Alleyne, who scored a critical layup with 1:33 remaining to give the Red Storm a twopossession lead

Fatigue also showed up at the free throw line for the Mountaineers where they missed 10 in the second half after making 15 of 17 in the first half. For the game, West Virginia was 31 of 43 from the line against a St. John's team that committed 30 fouls.

Game #8 Pitt 80, West Virginia 63 Dec. 6, 2023 • WVU Coliseum

Morgantown, W.Va. Pittsburgh 80 • 6-3,0-1 ACC Fota 3-Ph Player
 Player
 Blake Hinson
 Zack Austin
 Sack Austin
 Ishmael Leggett
 Cariton Carrington
 Jaland Lowe
 William Jeffress
 Guillermo Diaz Graham
 Team
 Team TO BI Min 35 17 14 21 39 9 26 25 14
 Bik
 Su

 0
 0

 0
 1

 1
 0

 0
 1

 0
 0

 1
 1

 1
 0

 1
 1

 1
 0

 1
 1
 0 0 0 9 1 0 0 2 2 6 27 33 17 29-62 16-38 6-7 4 200 80 12 6 FG % 1st Half: 13-34 38.2% 2nd half: 16-28 57.1% Game: 29-62 46.8% 3FG % 1st Half: 9-23 39.1% 2nd half: 7-15 46.7% Game: 16-38 42.1% FT % 1st Half: 1-1 10.0.2 2nd half: 5-6 83.3% Game: 6-7 85.7% Deadball Rebounds West Virginia 63 • 3-5,0-0 Big 12 Total 3-Ph
 A
 TO
 Blk
 Stl
 Min

 3
 1
 1
 0
 35

 1
 3
 0
 0
 35

 2
 1
 0
 0
 35

 0
 2
 0
 0
 4

 4
 1
 1
 2
 35

 0
 0
 0
 2
 0

 0
 0
 2
 0
 8

 1
 0
 0
 2
 0

 1
 0
 0
 2
 0

 1
 0
 0
 2
 0

 1
 0
 0
 3
 3

 ##
 Player

 09
 Ofri Naveh

 11
 Quinn Slazinski

 22
 Josiah Harris

 07
 Jesse Edwards

 02
 Kobe Johnson

 05
 Jeremiah Bembry

 13
 Akok Akok
 Seth Wilson Patrick Suemnick Team Totals
 1
 1
 2

 22-53
 3-20
 16-18
 5
 27
 32
 13
 63
 11
 9
 4 2 200 FG % 1st Half: 11-27 40.7% 2nd half: 11-26 42.3% Game: 22-53 41.5% 3FG % 1st Half: 2-10 20.0% 2nd half: 1-10 10.0% Game: 3-20 15.0% FT % 1st Half: 11-12 91.7% 2nd half: 5-6 83.3% Game: 16-18 88.9% Officials: Ray Natili, Jamie Luckie, Doug Sirmons Technical fouls: Pittsburgh-Ishmael Leggett. West Virginia-Jesse Edwards

Attendance: 12301 2023-24 Men's Basketball. Round: 0. Pittsburgh vs West Virginia. Played at WVU

1st 2nd Total Score by periods 36 44 **80** 35 28 **63**

Last FG - UP 2nd-00:49, WVU 2nd-00:29. Largest lead - UP by 20 2nd-03:26, WVU by 6 1st-16:29. UP led for 27:03. WVU led for 11:30. Game was tied for 01:27.

Pittsburgh West Virginia

Recap

Pitt used the 3-ball to end its six-game losing streak to West Virginia with an 80-63 victory over the Mountaineers at the WVU Coliseum

Off T/O 19 10 2nd Chance 0 6 Fast Break 6 6

Score tied - 2 times. Lead changed - 8 times.

Bend 25

Points UP WVU Paint 20 36

Pitt turned the tables behind forward Blake Hinson's gamehigh 29 points, 26 of those coming from behind the arc. The 6-foot-8 senior made 9 of 15 from 3, the most 3s since Buffalo's C.J. Massinburg connected on nine in Buffalo's 99-94 victory over West Virginia on Nov. 9, 2018

Those match the nine 3s Marshall's Tamar Slay made against the Mountaineers at the Charleston Civic Center on Jan. 18. 2000.

"I was worried about Blake Hinson, and he came out ready to play," West Virginia coach Josh Eilert said. "He's a man amongst boys sometimes on that perimeter and he can usually get what he wants, and he did tonight. He got three times as many 3s as our team did."

Pitt made 16 3s in the game. By comparison, West Virginia was just 3 of 20 from behind the arc and was outscored 25-3 by Pitt's bench.

As has been the case in most of West Virginia's games, the Mountaineers have been competitive in the first half before running out of gas after intermission. Pitt leading 36-35 at halftime, took control of the game at the 15-minute mark and got its first double-digit lead with 12 minutes to go.

The Mountaineers had four field goals during a six-minute stretch when Pitt was raining 3s, which led to Pitt taking complete control of the game with a 17-point lead

The Panthers' biggest margin was 20 with 3:26 to go. Guard Carlton Carrington contributed 16 points, Diaz Graham Guillermo added 15 and Ishmael Leggett contributed 10 for the Panthers.

West Virginia got 22 points from Quinn Slazinski and 20 points and nine rebounds from Jesse Edwards. Freshman Ofri Naveh chipped in with 11.

The Mountaineers shot 41.3% from the floor (22 of 53) and shots and it was a team effort in so many ways." made 16 of 18 from the free throw line for 88.9%.

A positive development for WVU was the return of senior forward Akok Akok, who suffered a medical incident during West Virginia's charity exhibition game against George Mason on Oct. 27. The medical staff cleared Akok to resume practicing this week and he was given the green light to play

Akok was put into the game to a standing ovation with 13:46 left in the first half and finished with two rebounds and two blocks in eight minutes of action.

A season-high crowd of 12,301 attended the game.

Game #9 West Virginia 66, Drexel 60 Dec. 9, 2023 • WVU Coliseum

Morgantown, W.Va.

el 60 • 5-5.0-0 CA/

01 Lam 11 Just 14 Luke 23 Yam 02 Lucz 03 Jam 05 Kobu 13 Garf 21 Mate Tear Tota FG % 1s 3FG % 1s 3FG % 1s 3FG % 1s 3FG % 1s 15 FT % 1s West V ## Playe 09 Ofri 11 Quir 12 Quir	ri Williams ar Oden, Jr. in Moore e House le Butler as Monroe le Bergens e MaGee e MaGee e Okros m ls t Half: 14-27 t Half: 2-7 t Half: 3-4 75. irginia 66 • 4-	.6% 2nd .0% 2nd	6-11 1-6 9-18 4-10 0-3 1-3 2-3 3-5 26-62 6 half: 12 6 half: 12 6 half: 12 6 half: 12 6 half: 12 7 half: 0 8 half: 12 1 hal	2-35 34.3 -15 20.0)-0 0.0 3-Ptr	0-0 0-0 0-1 0-0 2-2 0-0 0-0 0-0 0-0 1-1 3-4	Off 7 0 0 2 0 0 0 0 0 0 0 0 0 0 0 0 0 0 0 0	8 4 4 1 0 0 1 1 0 23	Tot 15 4 4 6 1 0 0 0 3 2 3 8 38 41 22 75	1 1 1 0 4 1 1 1 1	TP 12 3 20 9 2 0 0 2 4 8 60	A 1 0 4 1 0 0 1 1 1 9	2 1 6 2 2 0 1 1 1 1 0 1	Blk 1 0 0 0 0 0 0 0 0 0 0 0 1	1 0 3 0 0 0 0 1 0 1 6	Min 26 30 32 38 12 4 8 14 14 22 200 0 eebounc 0
22 Ama 22 Ama 21 Lam 21 Just 21 Luck 23 Yam 22 Lucc 23 Yam 20 Lucc 23 Jam 20 S Kobb 21 Matt Tota FG % 1s 3FG % 1s 3FG % 1s 3FG % 1s 3FG % 1s 4 FT % 1s West V ## Playa 09 Ofri 11 Quir 11 Quir	nri Williams aar Oden, Jr. in Moore e House ee Butler as Monroe ie Bergens ee MaGee field Turner e Okros m Is it Half: 14-22 51. it Half: 2-7 28. it Half: 2-7 75. it Half: 3-4 75. it Half: 3-4 75.	9% 2nc 6% 2nc 0% 2nc	6-11 1-6 9-18 4-10 0-3 1-3 2-3 3-5 26-62 6 half: 12 6 half: 12 6 half: 12 6 half: 12 6 half: 12 7 half: 0 8 half: 12 1 hal	0-0 1-4 2-7 1-3 0-2 0-0 1-3 5-22 2-35 34.2 1-5 20.0 0-0 0-0 1-3 3-Ptr	0-0 0-0 0-1 0-0 2-2 0-0 0-0 0-0 0-0 1-1 3-4 1% Gan	7 0 0 2 0 0 0 0 0 0 0 0 0 0 0 0 0 0 0 0	8 4 4 1 0 0 0 1 1 0 23 26-62 5-22 3-4	15 4 6 1 0 0 0 3 2 3 3 8 41 22 75	1 1 1 0 4 1 1 1 1 .9%	12 3 20 9 2 0 0 2 4 8	1 0 4 1 0 1 0 1 1	2 1 6 2 2 0 1 1 1 1 0 1	1 0 0 0 0 0 0 0 0 0 0	1 0 3 0 0 0 0 1 0 1 6	26 30 32 38 12 4 8 14 14 22 200 Deadba
01 Lam 11 Just 14 Luke 23 Yam 02 Lucz 03 Jam 05 Kobu 13 Garf 21 Mate Tear Tota FG % 1s 3FG % 1s 3FG % 1s 3FG % 1s 3FG % 1s 3FG % 1s 15 FT % 1s West V ## Playe 09 Ofri 11 Quir	ar Oden, Jr. in Moore b House te Butler is Monroe ie Bergens te Bergens te Bergens te Bergens te GKros m thalf: 14-27 st thalf: 14-27 st thalf: 14-27 st thalf: 3-4 75. irginia 66 • 4- er	9% 2nc 6% 2nc 0% 2nc	1-6 9-18 4-10 0-3 0-0 0-3 1-3 2-3 3-5 26-62 d half: 12 d half: 3 d half: 0 Big 12 Total	1-4 2-7 1-3 0-2 0-0 1-3 5-22 2-35 34.3 1-5 20.0 0-0 0-0 3-Ptr	0-0 0-1 0-0 2-2 0-0 0-0 0-0 0-0 1-1 3-4 1% Gan	0 0 2 0 0 0 0 0 0 0 0 0 0 0 2 1 3 5 15 ne: 2 2 ne: 4 15 15 15 15 15 15 15 15 15 15 15 15 15	4 4 4 1 0 0 0 1 1 0 23 26-62 5-22 3-4	4 4 6 1 0 0 0 3 2 3 3 8 41 22 75	1 1 0 4 1 1 1 1 .9%	3 20 9 2 0 0 2 4 8	0 4 1 0 0 1 0 1 1	1 6 2 0 1 1 1 1 0 1		0 3 0 0 0 1 0 1 6	30 32 38 12 4 8 14 14 22 200 Deadba
11 Just 14 Luke 23 Yam 02 Luca 03 Jam 05 Kobi 13 Garf 21 Mate Tear Tota SFG % 1s SFG % 1s SFG % 1s SFT % 1s West V ## Playe 09 Ofri 11 Quir	In Moore a House be Boutier as Monroe le Bergens e MaGee Field Turner e Okros m Is it Haff: 14-27 st Haff: 2-7 it Haff: 3-4 75. irginia 66 • 4- er	9 9 9 9 9% 2nc 6% 2nc 0% 2nc	9-18 4-10 0-3 0-0 0-3 1-3 2-3 3-5 26-62 d half: 12 d half: 3 d half: 0 Big 12 Total	2-7 1-3 0-2 0-0 0-1 0-2 0-0 1-3 5-22 2-35 34.3 -15 20.0 0-0 3-Ptr	0-1 0-0 2-2 0-0 0-0 0-0 0-0 1-1 3-4 1% Gan	0 2 0 0 0 0 0 0 2 1 3 15 ne: 2 ne: 2 ne: 2 Ret	4 4 1 0 0 1 1 0 23 66-62 5-22 3-4	4 6 1 0 0 3 2 3 3 8 41 22 75	1 0 0 4 1 1 1 1 .9%	20 9 2 0 0 2 4 8	4 1 0 1 0 1 1	6 2 2 0 1 1 1 1 0 1		3 0 0 1 0 1 6	32 38 12 4 8 14 14 22 200 Deadbaseboun
14 Luke 23 Yam 02 Luca 03 Jam 05 Kobu 13 Garf 14 Index 15 Kobu 16 Tota FG % 1s SaFG % 1s FFG % 1s SaFG % 1s West V ## ## Playu 09 Ofri 11 Quir	E House le Butler is Monroe le Bergens e MaGee field Turner e Okros m m lls is it Half: 14-27 51, it Half: 14-27 52, it Half: 3-4 75, irginia 66 • 4- er	9 9 9% 2nc 6% 2nc 0% 2nc	4-10 0-3 0-0 0-3 1-3 2-3 3-5 26-62 1 half: 12 1 half: 3 1 half: 0 Big 12 Total	1-3 0-2 0-0 0-1 0-2 0-0 1-3 5-22 2-35 34.3 -15 20.0 -0 0.0	0-0 2-2 0-0 0-0 0-0 1-1 3-4 1% Gan 1% Gan	2 0 0 2 1 3 15 ne: 2 ne: 2 ne: 2 ne: 2 Ret	4 1 0 0 1 1 0 23 6-62 5-22 3-4	6 1 0 0 3 2 3 3 8 41 22 75	1 0 4 1 1 1 1 .9%	9 2 0 2 4 8	1 0 0 1 0 1 1	2 2 0 1 1 1 0 1	000000000000000000000000000000000000000	0 0 0 1 0 1 6	38 12 4 8 14 14 22 200 Deadba
23 Yam 23 Yam 20 Luca 30 Jam 30 Kob 13 Garf 21 Mate Tota FG % 1s 3FG % 1s FT % 1s West V ## Playe 09 Ofri 11 Quir 11 Quir	e Butler as Monroe ie Bergens e MaGee fald Turner e Okros m is it Half: 14-27 51. it Half: 2-7 28. it Half: 3-4 75. irginia 66 • 4 - er	9 9% 2nc 6% 2nc 0% 2nc	0-3 0-0 0-3 1-3 2-3 3-5 26-62 d half: 12 d half: 3 d half: 0 Big 12 Total	0-2 0-0 0-1 0-2 0-0 1-3 5-22 2-35 34.3 -15 20.0 -0 0.0	2-2 0-0 0-0 0-0 1-1 3-4 1% Gan 1% Gan	0 0 0 2 1 3 15 ne: 2 ne: 2 ne: 2 Ret	1 0 0 1 23 6-62 5-22 3-4	1 0 0 3 2 3 3 8 41 22 75	0 0 4 1 1 1 1 .9%	2 0 2 4 8	0011011	2 0 1 1 1 0 1	000000000000000000000000000000000000000	00011001	12 4 8 14 14 22 200 Deadba
02 Luca 03 Jam 05 Kobu 13 Garf 21 Mate Tear Tota FG % 1s 3FG % 1s 5FG % 1s FT % 1s West V ## Playu 09 Ofri 11 Quir	as Monroe ie Bergens e MaGee field Turner e Okros m Is is it Half: 14-27 51. it Half: 2-7 28. it Half: 3-4 75. irginia 66 • 4 - er	9% 2nc 6% 2nc	0-0 0-3 1-3 2-3 3-5 26-62 5 half: 12 5 half: 3 1 half: 0 Big 12 Total	0-0 0-1 0-2 0-0 1-3 5-22 2-35 34.3 -15 20.0 0-0 0.0	0-0 0-0 0-0 1-1 3-4 3-4 Gan 9% Gan	0 0 2 1 3 15 ne: 2 ne: 2 ne: 2 Ret	0 0 1 1 23 6-62 5-22 3-4	0 0 3 2 3 38 41 22 75	0 4 1 1 1 1 .9%	0 0 2 4 8	0 1 0 1 1 1	0 1 1 1 0 1 1 0 1	000000000000000000000000000000000000000	0 0 1 0 1 6	4 8 14 14 22 200 Deadba
03 Jam 05 Kob 13 Garf 21 Mate Tear Tota FG % 1s 3FG % 1s 3FG % 1s 3FG % 1s West V ## Plays 09 Ofri 11 Quir 11 Quir	ie Bergens e MaGee field Turner e Okros m uls it Half: 14-27 51. it Half: 2-7 28. it Half: 3-4 75. irginia 66 • 4- er	.6% 2nd .0% 2nd	0-3 1-3 2-3 3-5 26-62 1 half: 12 1 half: 3 1 half: 0 Big 12 Total	0-1 0-2 0-0 1-3 5-22 2-35 34.3 -15 20.0 0-0 0.0	0-0 0-0 1-1 3-4 % Gan % Gan	0 0 2 1 3 15 ne: 2 ne: 1 ne: 2 ne: 1 Ret	0 1 1 23 26-62 5-22 3-4	0 3 2 3 38 41 22 75	4 1 1 1 .9% .7%	0 2 4 8	1 0 1 1	1 1 1 0 1	000000000000000000000000000000000000000	0 1 0 1 6	8 14 14 22 200 Deadba
05 Kobi 13 Garf 21 Mate Tean Tota FG % 1s 3FG % 1s FT % 1s West V ## Playe 09 Ofri 11 Quir	e MaĞee field Turner e Okros m ist Half: 14-27 51. ist Half: 2-7 28. ist Half: 3-4 75. irginia 66 • 4- er	.6% 2nd .0% 2nd	1-3 2-3 3-5 26-62 thalf: 12 thalf: 3 thalf: 0 Big 12 Total	0-2 0-0 1-3 5-22 2-35 34.3 -15 20.0 0-0 0.0	0-0 0-0 1-1 3-4 9% Gan 9% Gan	0 2 1 3 15 ne: 2 ne: 1 ne: 2 ne: 1	0 1 23 6-62 5-22 3-4	0 3 2 3 38 41 22 75	1 1 1 11 .9%	2 4 8	0 1 1	1 1 0 1	0 0 0	1 0 1 6	14 14 22 200 Deadba
13 Garf 21 Mate Tear Tota FG % 1s 3FG % 1s FT % 1s West V ## Playe 09 Ofri 11 Quir	field Turner e Okros m ills it Half: 14-27 51. it Half: 2-7 28. it Half: 3-4 75. irginia 66 • 4- er	.6% 2nd .0% 2nd	2-3 3-5 26-62 thalf: 12 thalf: 3 thalf: 0 Big 12 Total	0-0 1-3 5-22 2-35 34.3 -15 20.0 0-0 0.0 3-Ptr	0-0 1-1 3-4 1% Gan 1% Gan	2 1 3 15 ne: 2 ne: 1 ne: 2 ne: 1	1 0 23 6-62 5-22 3-4	3 3 38 41 22 75	1 1 11 .9%	4 8	1	1 0 1	0	0 1 6	14 22 200 Deadba
21 Mate Tear Tota FG % 1s 3FG % 1s FT % 1s West V ## Playe 09 Ofri 11 Quir	e Okros m als it Half: 14-27 51. it Half: 2-7 28. it Half: 3-4 75. irginia 66 • 4- er	.6% 2nd .0% 2nd	3-5 26-62 half: 12 half: 3 half: 0 Big 12 Total	1-3 5-22 2-35 34.3 -15 20.0 0-0 0.0 3-Ptr	1-1 3-4 1% Gan 1% Gan	1 3 15 ne: 2 ne: 1	1 23 6-62 5-22 3-4	2 38 41 22 75	1 11 .9% .7%	8	1	0	0	6	22 200 Deadba
Tear Tota FG % 1s 3FG % 1s FT % 1s West V ## Playe 09 Ofri 11 Quir	m als at Half: 14-27 51. at Half: 2-7 28. at Half: 3-4 75. irginia 66 • 4- er	.6% 2nd .0% 2nd	26-62 half: 12 half: 3 half: 0 Big 12 Total	5-22 2-35 34.3 -15 20.0 0-0 0.0 3-Ptr	3-4 1% Gan 1% Gan 1% Gan	3 15 ne: 2 ne: 1 ne: 1	0 23 6-62 5-22 3-4	3 38 41 22 75	11 .9%		_	1		6	200 Deadba
Tota FG % 1s 3FG % 1s FT % 1s West V ## Plays 09 Ofri 11 Quir	als at Half: 14-27 51. at Half: 2-7 28. at Half: 3-4 75. irginia 66 • 4- er	.6% 2nd .0% 2nd	d half: 12 d half: 3 d half: 0 Big 12 Total	2-35 34.3 -15 20.0)-0 0.0 3-Ptr	1% Gan 1% Gan 1% Gan	15 ne: 2 ne: ! ne: !	23 6-62 5-22 3-4	38 41 22 75	.9% .7%	60	9		1		Deadba
FG % 1s 3FG % 1s FT % 1s West V ## Plays 09 Ofri 11 Quir	at Half: 14-27 51. at Half: 2-7 28. at Half: 3-4 75. irginia 66 ● 4- er	.6% 2nd .0% 2nd	d half: 12 d half: 3 d half: 0 Big 12 Total	2-35 34.3 -15 20.0)-0 0.0 3-Ptr	1% Gan 1% Gan 1% Gan	ne: 2 ne: ! ne: ! Ret	6-62 5-22 3-4	41 22 75	.9% .7%	60	9	17	1		Deadba
3FG % 1s FT % 1s West V ## Playe 09 Ofri 11 Quir	at Half: 2-7 28. at Half: 3-4 75. irginia 66 • 4- er	.6% 2nd .0% 2nd	d half: 3 d half: 0 Big 12 Total	-15 20.0)-0 0.0 3-Ptr	1% Gan 1% Gan	ne: ! ne: Ret	5-22 3-4	22 75	.7%						ebound
09 Ofri 11 Quir					FT-FTA		oun	ds							
09 Ofri 11 Quir			FG-FGA	FO FOA	FT-FTA										
11 Quir	Naveh			FG-FGA		Off	Def	Tot	PF	TP	A	то	Blk	Stl	Min
		f	2-4	1-2	0-0	0	4	4	2	5	1	0	0	1	26
	nn Slazinski	f	6-15	1-3	1-3	2	4	6	1	14	0	5	0	0	32
22 Josia	ah Harris	f	2-8	0-3	0-0	2	3	5	1	4	1	1	1	1	30
07 Jess	e Edwards	с	7-10	0-0	2-2	2	3	5	3	16	2	1	2	1	33
02 Kob	e Johnson	9	4-8	0-1	0-0	1	3	4	1	8	6	1	1	2	34
05 Jere	miah Bembry		0-1	0-0	0-0	1	0	1	1	0	0	0	0	0	3
13 Akol	k Akok		2-3	1-1	0-0	0	1	1	0	5	2	0	1	0	12
14 Seth	n Wilson		4-8	3-6	0-0	1	1	2	1	11	5	3	0	1	27
	ick Suemnick		1-1	1-1	0-0	0	0	0	0	3	0	1	0	0	3
Tear						0	3	3							
Tota	ls		28-58	7-17	3-5	9	22	31	10	66	17	12	5	6	200
FG % 1s 3FG % 1s FT % 1s		5% 2nd	d half: 2	5-30 53.3 2-9 22.2 1-3 33.3	% Gan	ne: 2 ne: 1 ne:		41	.3% .2% .0%						Deadba ebouni 0
Technical I Attendanc 2023-24 N	fen's Basketball. Ro	. West Vi ound: 0.	rginia-Noi Drexel vs	West Virg	jinia. Play	ed at	WVL	I Col							
Score by	periods	1st		otal			Point	le le	In Paint	01 T/		2nd	Fa e Bre		Bench
Drexel		33		50			DRE	KEL	30	10)	15	1	1	14
West Virg	inia	31	35 0	56			WVU	÷.	26	22	2	5	Ē	3	19

Last FG - DREXEL 2nd-00:48, WVU 2nd-00:37. Largest lead - DREXEL by 9 1st-13:58, WVU by 8 2nd-04:14. DREXEL led for 18:19. WVU led for 14:45. Game was tied for 06:56.

Recap

West Virginia used a 17-9 run to begin the second half to down Drexel 66-60 at the WVU Coliseum.

Center Jesse Edwards led a balanced Mountaineer scoring attack with 16 points on 7-of-10 shooting, including a critical breakaway dunk with 37 seconds left after Drexel had reduced West Virginia's lead to four.

'It was a good win for us," West Virginia coach Josh Eilert said

The Dragons (5-5), which led by as many as nine points early, never trailed in the first half and took a 33-31 advantage nto the locker room at intermission. Drexel shot 51.9% in the first half but in the second half it was a completely different story. The Dragons made just 12 of its 35 second-half field goal attempts, including five misses in a row during a critical sixminute stretch late in the second half.

The game turned in West Virginia's favor with 9:20 remaining on Seth Wilson's driving layup, which began an 8-2 Mountaineer run. WVU's biggest lead was eight, 62-54, with 4:14 to go, but the Mountaineers were unable to expand their lead to double digits despite having several opportunities to do so

Akok Akok, who returned to action three days earlier against Pitt after being sidelined for the first seven games of the season after suffering a medical emergency in the George Mason exhibition game, contributed five key points in succession early in the second half to help West Virginia get its lead and get the crowd into the game.

Wilson, who was mired in a 4-for-23 shooting slump over his last three games, got his first two 3-pointers to go down and finished with 11. Wilson and Akok keyed a West Virginia bench that outscored Drexel's 19-14.

"Akok was able to give us more minutes and that's going to increase as he gets in better shape," Eilert said. "He was plus-15 in the 12 minutes he was out there and he made a couple of

The other telling stat today was points off turnovers - the Mountaineers leading that category 22 to 10.

Forward Quinn Slazinski contributed 14 points, despite an off night shooting the basketball.

Overall, West Virginia made 28 of 58 for 48.3%, including a much-improved 7-of-17 from 3-point distance. The game's big 3 came from freshman Ofri Naveh with 5:19 remaining to give WVU a 60-54 lead.

Drexel was led by guard Justin Moore's game-high 20 points. Forward Amari Williams added 12 points and a gamehigh 15 rebounds in his head-to-head matchup against Edwards.

🕥 @WVUHoops #HailWV



Game #10

Massachusetts 87, West Virginia 79 Dec. 16, 2023 • MassMutual Center

Springfield, Mass. • Basketball Hall of Fame Classic

	100	1	Total	3-Ptr	-		ooun		22	100	1.1	1000	12722	210	101201
##	Player	-+			FT-FTA				PF	TP			Blk		
09	Ofri Naveh f		0-0	0-0	0-0	0	0	0	1	0	0	1	0	0	12
11	Quinn Slazinski f	1	6-19	3-7	5-6	1	4	5	4	20	2	1	0	1	32
07	Jesse Edwards	:	1-7	0-0	0-0	1	2	3	4	2	1	1	0	0	16
02	Kobe Johnson		0-2	0-1	0-0	0	1	1	0	0	2	1	0	0	16
03	Kerr Kriisa g		6-16	6-15	2-4	0	2	2	4	20	7	3	0	0	36
01	Noah Farrakhan		7-11	1-1	0-0	1	0	1	5	15	4	1	0	1	18
13	Akok Akok		2-5	0-1	0-0	0	2	2	1	4	0	0	1	0	22
14	Seth Wilson		2-2	2-2	0-0	0	2	2	2	6	1	1	0	2	15
22	Josiah Harris	l	3-7	2-4	2-2	2	4	6	3	10	0	0	0	0	2/
24	Patrick Suemnick		1-1	0-0	0-0	1	0	1	0	2	0	1	0	0	9
	Team	1				3	6	9				1			
	Totals		28-70	14-31	9-12	9	23	32	24	79	17	11	1	4	200
FI		hd	half: 6	-17 47.1 -7 85.7		ne: 1 ne:								к	ebour 1
	-		Total	3-Ptr		Rei	oour	ıds							
**	Player	1	FG-FGA	FG-FGA	FT-FTA	Off	Def	Tot	PF	TP	A	то	Blk	Stl	Mi
23	Josh Cohen f		6-12	0-1	7-9	2	5	7	3	19	1	1	0	2	24
33	Matt Cross f		4-12	0-2	5-8	5	8	13	2	13	5	7	0	2	34
03	Rahsool Diggins	1	3-9	2-5	7-7	1	2	3	2	15	3	3	ő	0	3
05	Keon Thompson		1-5	0-2	6-8	1	5	6	2	8	4	1	0	0	28
11	Jayden Ndjigue		1-3	0-1	0-0	2	4	6	1	2	4	1	1	0	19
01	Daniel Hankins-Sanfo	Ί	4-7	0-0	0-0	1	6	7	1	8	1	0	1	1	23
02	Javlen Curry	I	1-4	0-2	0-0	ō	1	1	ō	2	2	0	õ	õ	12
04	Robert Davis Jr.	1	6-9	6-8	0-0	0	0	0	2	18	0	1	0	0	17
10	Margui Worthy	I	1-1	0-0	0-0	ō	1	1	3	2	1	ō	0	ō	10
	Team	1				1	2	3							
-	Totals	1	27-62	8-21	25-32	13	34	47	16	87	21	14	2	5	200
3FG	6 % 1st Half: 4-11 36.4% 2r	٦d	half: 10 half: 4 half: 19		% Gan	ne: 2 ne: 2	8-21	38	.1%						Deadt ebou 6,1
Tech Atte	cials: Michael Luckie, JD Rails, Iass nical fouls: West Virginia-Jesse I ndance: 4264 3-24 Men's Basketball. Round: 0.	Ed	lwards. M	lassachus				l at							
60-	re by periods 1st	т	2nd To	otal					Te	0		2nd		st	
	st Virginia 29			79			Poin	ts	In Paint	T/			e Bre		Benc
	st Virginia 29 sachusetts 44			37			WVL	ĵ.	24	1	2	7	1	5	37
	sacnusetts 44	1	43 8	5 7			UMA	SS	36	9		13	3	4	30
Mas															

Recap

West Virginia battled back from an 18-point second half deficit before running out of gas in the final three minutes to fall to UMass 87-79 in the Basketball Hall of Fame Classic at MassMutual Center in Springfield, Massachusetts.

The Mountaineers used some torrid 3-point shooting to tie the game on Seth Wilson's 3 with 9:04 left and was trailing 70-69 with 3:14 to go on Pat Suemnick's follow-up basket.

WVU missed its next six shots during a two-minute stretch, which allowed the Minutemen to build their lead back to seven. It got to nine on two Diggins free throws and then to 10 on two more from Diggins at the line with just 48 seconds remaining.

UMass took care of business at the free throw line by making 25 of 32, including 14 of 15 during one stretch late in the game when WVU was fouling to try and get the ball back.

The Mountaineers (4-6) were bolstered by the services of guard Kerr Kriisa, coming off a nine-game suspension to begin the season, and guard Noah Farrakhan, who became eligible because of a U.S. District Court ruling earlier in the week that suspended the NCAA's transfer waiver rule, but WVU's key import was unable to go.

That's guard RaeQuan Battle, who did not dress for the game because he has been battling flu-like symptoms.

Kriisa gave WVU a big lift with a game-high 20 points while Farrakhan contributed 15 in 18 minutes of action coming off the bench, but that wasn't enough to slow down UMass' inside tandem of Josh Cohen and Matt Cross, who combined to score 32 points and grab 20 rebounds.

The Minutemen completely dominated the glass, particularly once West Virginia's Jesse Edwards went to the bench for a good portion of the second half because a hand injury. He did return briefly but scored a season-low two points on 1-of-7 shooting while grabbing just three rebounds.

UMass had a 47 to 32 edge in rebounding and outscored West Virginia 36 to 24 in the paint. In building its 15-point halftime lead, Massachusetts had a 19 to 0 advantage in fastbreak points.

Robert Davis Jr. came off the bench to score 18 and Diggins finished with 15 for the Minutemen.

Kriisa's line in his WVU regular season debut was 20 points on 6-of-16 shooting with seven assists, two rebounds and three turnovers in 36 minutes of action.

Farrakhan was 7-of-11 from the floor for his 15 points, while handing out four assists before fouling out.

Forward Quinn Slazinski added 20 and forward Josiah Harris came off the bench to tally 10 after attending graduation earlier in the day. Harris is just 19 years old and will now begin work on his master's degree.

Game #11 Radford 66, West Virginia 65 Dec. 20, 2023 • WVU Coliseum

Morgantown, W.Va.

Ra	dford 66 • 10-4,0-0 E	Big S													
			Total	3-Ptr			oun								
**	Player			FG-FGA						TP			Blk		Min
00	Justin Archer	f	4-5	0-0	4-4	4	7	11	2	12	0	1	0	0	35
10	Chandler Turner	f	4-9	1-3	0-0	1	8	9	3	9	1	0	0	1	36
01	DaQuan Smith	g	8-19	2-10	0-0	0	4	4	2	18	3	0	0	1	34
03	Kenyon Giles	9	5-14	2-8	0-0	1	1	2	1	12	1	1	0	1	34
14	Bryan Antoine	g	1-12	1-4	3-4	1	5	6	1	6	1	2	1	2	28
02	Trenton Walters		0-0	0-0	0-0	0	0	0	1	0	0	0	0	0	1
04	Truth Harris		2-5	1-4	2-4	0	2	2	2	7	4	2	1	0	20
11	Kyle Burns		0-1	0-0	0-0	0	0	0	1	0	0	0	0	0	1
21	D'Auntray Pierce		1-2	0-0	0-0	4	3	7	4	2	0	1	2	0	11
	Team					1	4	5							
	Totals		25-67	7-29	9-12	12	34	46	17	66	10	7	4	5	200
3FG FT	% 1st Half: 12-37 32.4% % 1st Half: 3-16 18.8% % 1st Half: 2-2 100.0	2nc 2nc	I half: 4- I half: 7-		% Gan	ne: 2 ne: 3 ne: 9	7-29	24	.3% .1% .0%						eadball ebounds 1
we	st virginia 05 • 4-7,0		Total	3-Ptr		Del	oun								
				5-Ptr FG-FGA						mal		-	-		
**	Player									TP			Blk		
11	Quinn Slazinski	f	2-10	0-4	0-0	0	7	7	1	4	3	1	1	1	25
13	Akok Akok	f	2-6	0-2	0-2	1	6	7	0	4	0	0	2	0	23
01	Noah Farrakhan	g	7-10	1-2	1-2	1	6	7	2	16	2	1	0	2	32
03	Kerr Kriisa	9	1-4	1-3	0-0	0	2	2	2	3	6	4	0	0	37
21	RaeQuan Battle	g	9-22	1-8	10-13	1	5	6	1	29	0	1	0	1	32
09	Ofri Naveh		2-2	1-1	0-0	1	2	3	3	5	1	0	0	1	12
14	Seth Wilson		0-1	0-0	0-0	0	0	0	0	0	0	0	0	0	5
22	Josiah Harris		0-2	0-1	0-0	0	3	3	1	0	0	0	0	0	17
24	Patrick Suemnick		2-4	0-0	0-0	1	0	1	2	4	0	0	0	0	17
_	Team Totals	_	25-61	4-21	11-17	6	32	38	12	65	10	7	3	-	200
3FG FT	% 1st Half: 11-32 34.4% % 1st Half: 0-10 0.0% % 1st Half: 6-9 66.7% ials: Bret Smith.Rick Crawfo	2nc 2nc	half: 14 half: 4- half: 5	-29 48.3 11 36.4 -8 62.5	% Gan % Gan	ne: 2 ne: 4 ne: 1	5-61 4-21	41 19	.0%	05	12	/	3	6	200 eadball ebounds 2
Tech Atte	nical fouls: Radford-None. V ndance: 9019 3-24 Men's Basketball. Roun	Vest V	/irginia-No	one.	ginia. Pla	yed a	t WV	'U Ca	0						
Sco	re by periods			otal					In	Of		2nd	Fa		
Rad	ford	29		56			Point RAD	s	Paint 30	T/0 11		hanc 11	e Bre		Bench 9
Wes	t Virginia	28	37 6	55			WVU		34	9		10	ŝ		9
Large	FG - RAD 2nd-00:01, WVU 2nd- sst lead - RAD by 6 2nd-18:58, led for 15:24. WVU led for 23:3	WVU	by 5 2nd-0		6.					ore ti ad ch				s.	

Recap

Daquan Smith's basket with 1.5 seconds left lifted Radford to a 66-65 come-from-behind victory over West Virginia in nonconference action at the WVU Coliseum.

The Mountaineers, playing without starting center Jesse Edwards and struggling to rebound the basketball, appeared to be in control of the game with three minutes left and leading 63-58. But three straight misses, two RaeQuan Battle and another by Noah Farrakhan, opened the door for the Highlanders to rally.

After Battle's second miss, Kenyon Giles answered with a 3 at the other end.

Misses by Farrakhan, Giles, Battle and then Radford's Bryan Antoine kept the score stuck at 63-61 when Eilert called timeout with 1:29. What came out of it was Farrakhan's difficult turnaround basket with 1:18 remaining to give the Mountaineers a 65-61 lead.

Smith took the ball to the basket and scored a layup with 56 seconds left.

West Virginia got a great look when Kerr Kriisa found Patrick Suemnick near the basket, but the forward was unable to get shot falling away from the rim to go down. Ofri Naveh had three points and Pa Johnson each recorded two points. The Mountaineers jumped out

Antoine was fouled at the other end by Suemick driving to the basket but was only able to get the first of two free throws to go down. Battle was fouled rebounding Antoine's miss, went to the free throw line to shoot a one-and-one, and watched his attempt roll off the rim with nine seconds left. Chandler Turner grabbed the rebound, got the ball to Smith on the wing and after mishandling the ball, he was able to regain control and get his shot to fall with 0.6 seconds showing on the clock.

Officials added nine-tenths of a second, but all WVU could get was a long 3-point try from Battle that missed everything.

The ending spoiled a 29-point season debut by Battle, whose transfer waiver denial required him to sit out the first nine games of the season. A stomach virus before the loss at Massachusetts delayed his debut another five days.

The Montana State transfer made 9-of-22 from the floor, 1-of-8 from 3, and 10-of-13 from the free throw line in his first WVU appearance.

Farrakhan, an Eastern Michigan transfer who made his season debut last Saturday with 15 points, followed that up with 16 points tonight.

The other seven players who got into the game for West Virginia contributed a combined 20 points on 9-of-29 shooting.

WVU was outrebounded 46-38 and missed six of its 17 free throw attempts, three of those coming in the second half.

Game #12 West Virginia 91, Toledo 81

Dec. 23, 2023 • WVU Coliseum Morgantown, W.Va.

То	ledo 81 • 6-6,0-0 MAC														
			Total	3-Ptr			boun	ıds							
**	Player		FG-FGA	FG-FGA	FT-FTA	Off	Def	Tot		TP	A	то	Blk		Min
01	Javan Simmons	f	6-10	0-0	2-3	4	2	6	3	14	1	2	0	0	31
03	Sonny Wilson	9	0-1	0-0	0-0	0	0	0	0	0	2	0	0	0	15
11	Sam Lewis	g	0-1	0-1	0-0	0	1	1	0	0	0	1	1	0	14
21	Dante Maddox Jr.	g	6-17	2-7	0-0	0	5	5	4	14	4	2	1	0	35
23	Tyler Cochran	g	5-11	0-1	2-4	2	4	6	5	12	1	1	1	2	27
00	Ra'Heim Moss		8-17	1-3	4-5	0	5	5	5	21	1	4	0	2	26
02	Bryce Ford		4-7	2-3	0-0	0	4	4	1	10	1	0	0	1	28
13	Andre Lorentsson		2-4	2-4	2-2	1	1	2	3	8	0	0	0	1	15
24	Grgur Brcic		1-1	0-0	0-0	2	0	2	2	2	0	0	0	0	9
	Team	_				3	0	3					_		
	Totals		32-69	7-19	10-14	12	22	34	23	81	10	10	3	6	200
FC	6 % 1st Half: 13-29 44.8%	2ni	d half: 19	-40 47.5	5% Gan	ne: :	32-69	46	.4%					0	Deadball
				-8 62.5			7-19		5.8%					R	ebounds
F	6 1st Half: 5-7 71.4%	201	d half: 5	-7 71.4	1% Gan	ne: :	10-14	1 71	4%						3
w	est Virginia 91 • 5-7.0-	n I	Ria 12												
	st virginia 51 • 5-7,0-		Total	3-Ptr		Re	houn	de							
==	Player				FT-FTA		Def		PF	TP	A	то	Blk	CH	Min
11	Ouinn Slazinski	f	6-13	1-6	1-2	0	2	2	2	14	3	1	0	0	34
13	Akok Akok	f	4-6	0-0	1-2	3	9	12	2	9	1	1	2	0	24
01	Noah Farrakhan	g	3-7	1-2	5-6	1	3	4	3	12	1	2	1	0	29
03	Kerr Kriisa	g	4-7	3-6	1-2	0	2	2	2	12	10	2	1	0	32
21	RaeOuan Battle	a	9-15	2-3	9-10	1	2	3	1	29	1	1	ô	4	28
02	Kobe Johnson	9	1-2	0-1	0-0	Ô	2	2	0	2	Ô	2	0	1	10
09	Ofri Naveh		1-4	0-1	1-2	Ő	1	1	0	3	1	ō	Ő	ō	10
14	Seth Wilson		0-0	0-0	0-0	0	0	0	0	0	0	0	0	0	11
22	Josiah Harris		3-5	0-2	2-2	2	2	4	0	8	0	0	0	0	14
24	Patrick Suemnick		0-1	0-0	2-2	0	2	2	4	2	0	0	0	0	8
	Team					2	1	3							
	Totals		31-60	7-21	22-28	9	26	35	14	91	17	9	4	5	200
E/	% 1st Half: 16-33 48.5%	2	1 half: 19	-27 55.6			31-60	5	796						Deadhall
				-7 28.6			7-21		1.3%						ebounds
F	5% 1st Half: 8-10 80.0%	2ni	d half: 14	-18 77.8	3% Gan	ne: 1	22-28	3 78	8.6%						4
Offi	ials: Tyler Kumpf,Kipp Kissinge	r 1	Doug Sire	one											
	nical fouls: Toledo-Ra'Heim Mo				ρ.										
Atte	ndance: 10693														
202	3-24 Men's Basketball. Round:	0.	Toledo vs	West Virg	ginia. Play	ed at	: WVL	J Col							
5~	re by periods 11	•	2nd T	otal					In	0	"	2nd	E.	st	
Tol				31			Point	ts	Paint	T/	ο o	hanc	e Bri	ak	Bench
	st Virginia 4			91			UT		48	6		14	2		41
Line	A *** y==10 4.	_	.0 :				WVU	,	44	1	U	10	1	1	15
	FG - UT 2nd-00:36, WVU 2nd-01:									ore t					
	est lead - UT by 2 1st-18:41, WVU ed for 00:17. WVU led for 38:23. G								Le	ad ch	hange	d - 2	times	-	
UII	a for uu:17. wv0 led for 38:23. G	am	ie was tied	1 for 01:20											

Recap

Four West Virginia University men's basketball players scored in double figures, led by RaeQuan Battle's 29 points, as the Mountaineers led for 38:23 of 40 minutes to defeat Toledo, 91-81, in front of 10,693 fans at the WVU Coliseum.

Battle, playing in just his second game as a Mountaineer, scored 29 points for the second game in a row, shooting 9-of-15 from the field and 9-of-10 from the free throw line.

Kerr Kriisa recorded a double-double with 12 points and 10 assists in his third game as a Mountaineer. Kriisa became the first Mountaineer player to dish out 10 or more assists in a game since Jordan McCabe had 11 against TCU in 2019. In three games, Kriisa is nearly averaging eight assists per game.

Akok Akok nearly recorded a double-double with nine points and 12 rebounds in 24 minutes of action. He also blocked two shots.

Quinn Slazinski was the other Mountaineer in double figures, scoring 14 points. Josiah Harris added eight points, Ofri Naveh had three points and Pat Suemnick and Kobe Johnson each recorded two points.

The Mountaineers jumped out to an 18-point lead at 25-7 with 13:03 remaining in the first half. West Virginia led 45-33 at halftime.

Toledo did not go away in the second half, cutting the WVU lead to two points on four different occasions.

West Virginia shot 51.7 percent for the game and 78.6 percent from the free throw line. The Mountaineers outrebounded the Rockets, 35-34.

Josh Eilert: "First of all, I'd like to thank Mountaineer Nation. Looking at the box score, 10,693 on a family on a Saturday afternoon a couple of days before Christmas. It's great to feel that support. We haven't given them a lot to hang on to, but they back us and continue to back us. Shoutout to our fans for showing up and helping us get that win. We feed off that energy. We'll be back here for conference play and the students will be back, and I'm excited to get that place rocking again. After the game, I met with the guys and the first thing I said, as everyone gave a standing ovation, 'we finally outrebounded someone.' We were plus one on the glass. Big credit to (fifth year forward) Akok Akok there, especially in the second half, really suring up some of those rebounding issues we were having, especially with the lack of size we have out there on the floor. It was a good win for us. We were certainly concerned about fast break points and defensive transition. They had a good game plan, and we came out hot. Wish we could've extended that lead, but we found a way to win.'



Game #13

Ohio State 78, West Virginia 75 OT Dec. 30, 2023 • Rocket Mortgage FieldHouse

Cleveland, Ohio • Legends of Basketball Showcase

			Total	3-Ptr			ound	ds							
1.0	Player	_	FG-FGA	FG-FGA	FT-FTA	Off I	Def '	Tot	PF	TP	Α	то	Blk	Stl	Mir
11	Quinn Slazinski	f	4-12	0-3	3-3	2	6	8	4	11	3	1	0	0	39
13	Akok Akok	f	1-2	0-0	0-0	2	2	4	3	2	1	1	0	0	18
01	Noah Farrakhan	q	8-18	1-4	2-4	0	4	4	5	19	2	4	0	0	33
03	Kerr Kriisa	q	2-8	1-5	0-1	0	4	4	3	5	5	2	0	0	39
21	RaeQuan Battle	g	9-19	3-8	3-4	3	7	10	3	24	1	2	0	3	29
02	Kobe Johnson		0-3	0-0	0-0	1	1	2	0	0	1	0	1	0	13
09	Ofri Naveh	-	0-0	0-0	0-0	0	1	1	0	0	0	1	0	0	4
14	Seth Wilson		0-0	0-0	0-0	0	0	0	0	0	0	1	0	0	3
22	Josiah Harris		1-3	0-2	3-3	1	6	7	1	5	0	0	0	0	20
24	Patrick Suemnick		4-4	0-0	1-1	3	2	5	2	9	1	1	1	0	27
	Team	_				1	1	2				1			
		_													
3FG FT	Totalls 5 % 1st Half: 8-25 32.0% 5 % 1st Half: 2-8 25.0% 7% 1st Half: 8-10 80.0% io St. 78 • 11-2,1-1 B	2nc 2nc		-36 47.2	% OT:	4-8 0-2 2-3	50	47 0.0% 0.0% 5.7%	G	ame: ame:	5-2	69 4 12 2	2 42.0% 22.7% 75.0%	6 D	225 Deadb ebour 1,1
3FG FT Oh	Totals 5 % 1st Half: 8-25 32.0% 6 % 1st Half: 2-8 25.0% 7 % 1st Half: 8-10 80.0% io St. 78 • 11-2,1-1 B	2nc 2nc	i half: 17 i half: 3- i half: 2 i half: 2 Ten Total	-36 47.2 12 25.0 -3 66.7 3-Ptr	1% OT: 1% OT: 1% OT:	4-8 0-2 2-3 Reb	50 66	0.0% 0.0% 5.7%	G	ame: ame: ame:	29-1 5-2 12-3	69 4 12 2 16 7	42.0% 22.7% 75.0%	6 E 6 R	ebour 1,1
3FG FT Oh	Totals 5% 1st Half: 8-25 32.0% 6% 1st Half: 2-8 25.0% 7% 1st Half: 8-10 80.0% io St. 78 • 11-2,1-1 B Player	2nc 2nc	i half: 17 i half: 3- i half: 2 en Total FG-FGA	-36 47.2 -12 25.0 -3 66.7 3-Ptr FG-FGA	% OT: % OT: % OT:	4-8 0-2 2-3 Reb Off	50 66 ound	0.0% 0.0% 5.7% ds	G G PF	ame: ame: ame: TP	29-1 5-2 12-1	69 4 12 2 16 7	42.0% 22.7% 75.0% Blk	Stl	Deadb ebour 1,1 Mir
3FG FT Oh ## 10	Totals % 1st Half: 8-25 32.0% % 1st Half: 2-8 25.0% % 1st Half: 8-10 80.0% io St. 78 • 11-2,1-1 B Player Jamison Battle	2nc 2nc ig T	half: 17 half: 3- half: 2 Total FG-FGA 6-15	-36 47.2 -12 25.0 -3 66.7 3-Ptr FG-FGA 5-11	07: 07: 07: 07: 07:	4-8 0-2 2-3 Reb Off	50 66 ound Def 7	0.0% 0.0% 5.7% ds Tot 9	G G PF 1	ame: ame: ame: TP 17	29-1 5-2 12-1	69 4 22 2 16 7 TO 0	42.0% 22.7% 75.0% Blk 0	5 E 6 R 5 5	Mi
3FG FT Oh ## 10 34	Totals % 1st Half: 8-25 32.0% % 1st Half: 2-8 25.0% % 1st Half: 8-10 80.0% io St. 78 • 11-2,1-1 B Player Jamison Battle Felix Okpara Felix Okpara Player	2nc 2nc ig T f c	half: 17 half: 3- half: 2 en Total FG-FGA 6-15 3-5	-36 47.2 -12 25.0 -3 66.7 3-Ptr FG-FGA 5-11 0-0	96 OT: 96 OT: 97 OT: 96 OT: 96 OT: 96 OT: 96 OT: 96 OT: 96 OT: 97 OT:	4-8 0-2 2-3 Reb Off 4 2	50 66 00000 0000 0000 0000 0000 0000 00	0.0% 0.0% 5.7% ds Tot 9 5	G G PF 1 2	ame: ame: ame: TP 17 8	29-1 5-2 12-1 A 1 0	69 4 12 2 16 7 TO 0 1	42.0% 22.7% 75.0% Blk 0 3	Stl 0	Mi 31 2
3FG FT Oh ## 10 34 01	Totals % Lst Half: 8-25 32.0% % Ist Half: 8-25 30.0% % Lst Half: 8-28 25.0% % Lst Half: 8-10 80.0% io St. 78 • 11-2,1-1 B Player Jamison Battle Felix Okpara Roddy Gayle Jr. Roddy Gayle Jr.	2nc 2nc ig T f c g	half: 17 half: 3- half: 2 en Total FG-FGA 6-15 3-5 11-21	-36 47.2 -12 25.0 -3 66.7 3-Ptr FG-FGA 5-11 0-0 3-7	 07: 07: 07: 07: 07: 07: 07: 07: 07: 07:	4-8 0-2 2-3 Reb Off 4 2 1	50 66 00000 0000 0000 0000 0000 0000 00	0.0% 0.0% 5.7% ds Tot 9 5 6	PF 1 2 3	ame: ame: ame: TP 17 8 32	29-1 5-2 12-3 A 1 0 5	69 4 12 2 16 7 TO 0 1 3	42.0% 22.7% 75.0% Blk 0 3 0	Stl 0 1	Mi 31 31 31 31 31
3FG FT Oh 34 01 02	Totals % ist Half: 8-25 32.0% % ist Half: 2-8 25.0% % ist Half: 8-10 80.0% io St. 78 • 11-2,1-1 B Player Jamison Battle Felix Okpara Roddy Gayle Jr. Bruce Thornton	2nc 2nc ig T f c g g	half: 17 half: 3- half: 2 en Total FG-FGA 6-15 3-5 11-21 4-13	-36 47.2 -12 25.0 -3 66.7 FG-FGA 5-11 0-0 3-7 2-6	P% OT: P%	4-8 0-2 2-3 Reb Off 4 2 1 2	50 66 00000 0000 0000 5 3 5 6	0.0% 0.0% 5.7% ds Tot 9 5 6 8	PF 1 2 3 5	ame: ame: ame: 17 17 8 32 11	29-4 5-2 12-3 A 1 0 5 4	69 4 22 2 16 7 TO 0 1 3 1	42.0% 22.7% 75.0% Blk 0 3 0 0	Stl 0 1 3	Mi 31 31 31 41
3FG FT Oh 34 01 02 12	Totals 7% 1st Half: 2-5 32.0% 7% 1st Half: 2-8 25.0% 7% 1st Half: 8-10 80.0% io St. 78 • 11-2,1-1 B Player Jamison Battle Player Jamison Battle Felix Okpara Roddy Gayle Jr. Bruce Thornton Evan Mahaffey	2nc 2nc ig T f c g	half: 17 half: 3- half: 2 en Total FG-FGA 6-15 3-5 11-21 4-13 0-2	-36 47.2 12 25.0 -3 66.7 3-Ptr FG-FGA 5-11 0-0 3-7 2-6 0-1	FT-FTA 0-0 2-2 7-10 1-3 2-4	4-8 0-2 2-3 Reb Off 4 2 1 2 4	50 66 00000 00000 5 3 5 6 5 5 5 5 5 5 5	0.0% 0.0% 5.7% ds Tot 9 5 6 8 9	PF 1 2 3 5 2	ame: ame: ame: 17 17 8 32 11	29-4 5-2 12-3 A 1 0 5 4 2	69 4 22 2 16 7 TO 0 1 3 1 4	42.0% 22.7% 75.0% Blk 0 3 0 0 0	Stl 0 1 3 2	Mi 31 31 31 41 2
3FG FT Oh 34 01 02 12 00	Totals % 1st Half: 8-25 32.0% % 1st Half: 2-8 25.0% % 1st Half: 2-8 25.0% % 1st Half: 2-8 25.0% % 1st Half: 2-8 25.0% io St. 78 • 11-2,1-1 B Player	2nc 2nc ig T f c g g	thalf: 17 thalf: 3- thalf: 3- thalf: 2 en Total FG-FGA 6-15 3-5 11-21 4-13 0-2 1-8	-36 47.2 -12 25.0 -3 66.7 FG-FGA 5-11 0-0 3-7 2-6 0-1 1-4	 % OT: 	4-8 0-2 2-3 Reb Off 4 2 1 2 4 0	50 66 00000 0000 5 3 5 6 5 0	0.0% 5.7% ds Tot 9 5 6 8 9 0	PF 1 2 3 5 2 1	TP 17 8 32 11 2 3	29-4 5-2 12-3 A 1 0 5 4 2 3	69 4 2 2 16 7 TO 0 1 3 1 4 1	42.0% 22.7% 75.0% Blk 0 3 0 0 0 0	Stl 0 1 3 2	Mi 31 31 31 41 2 1
3FG FT Oh ## 10 34 01 02 12 00 04	Totals % 1st Haif: 8-25 32.0% % 1st Haif: 2-3 25.0% % 1st Haif: 2-3 25.0% % 1st Haif: 2-3 25.0% % 1st Haif: 2-3 25.0% iot St. Pair: 2-3 25.0% % 1st Haif: 2-3 25.0% just Haif: 2-3 25.0% % 1st Haif: 2-3 25.0% just Haif: 2-3 25.0% % 1st Haif: 2-3 25.0% Just Haif: 2-3 25.0% % 1st Haif: 2-3 25.0% Just Haif: 2-3 25.0% % 1st Haif: 2-3 25.0% Just Haif: 2-3 25.0% % 1st Haif: 2-3 25.0% Value: Comparison Battle Jamison Battle Felix Okpara Scotty Middleton Scotty Middleton Dale Bonner Scotty Middleton Scotty Middleton Scotty Middleton	2nc 2nc ig T f c g g	thalf: 17 thalf: 3 thalf: 2 ren Total FG-FGA 6-15 3-5 11-21 4-13 0-2 1-8 0-5	-36 47.2 12 25.0 -3 66.7 FG-FGA 5-11 0-0 3-7 2-6 0-1 1-4 0-3	FT-FTA 0-0 2-2 7-10 1-3 2-4 0-0 0-0	4-8 0-2 2-3 Reb Off 4 2 1 2 4 0 1	50000000000000000000000000000000000000	0.0% 0.0% 5.7% ds Tot 9 5 6 8 9 0 3	PF 1 2 3 5 2 1 2	TP 17 32 11 2 30 0	29-4 5-2 12-3 A 1 0 5 4 2 3 0	69 4 12 2 16 7 10 7 1 1 3 1 4 1 0	42.0% 22.7% 75.0% Blk 0 3 0 0 0 0 0 0 0	Stl 0 0 1 3 2 2 1	Deadb ebour 1,1 31 31 31 41 2. 11 2.
3FG FT Oh ## 10 34 01 02 12 00 04 21	Totals % 11 141 141 9.05 32.0% 152.0% <th162.0%< th=""> <th152.0%< th=""> 152</th152.0%<></th162.0%<>	2nc 2nc ig T f c g g	thalf: 17 thalf: 3- thalf: 2 ren Total FG-FGA 6-15 3-5 11-21 4-13 0-2 1-8 0-5 0-1	-36 47.2 12 25.0 -3 66.7 FG-FGA 5-11 0-0 3-7 2-6 0-1 1-4 0-3 0-1	FT-FTA 0-0 2-2 7-10 1-3 2-4 0-0 0-2	4-8 0-2 2-3 Reb Off 4 2 1 2 4 0 1 0	50 66 00000 0000 5 3 5 6 5 0 2 1	0.0% 0.0% 5.7% 5.7% 5 6 8 9 5 6 8 9 0 3 1	PF 1 2 3 5 2 1 2 2	ame: ame: ame: ame: 17 8 32 11 2 3 0 0 0	29-4 5-2 12- 12- 12- 12- 12- 12- 12- 12- 12- 1	69 4 22 2 16 7 10 7 1 3 1 4 1 0 1	42.0% 22.7% 75.0% Blk 0 3 0 0 0 0 0 0 0 0	Stl 0 0 1 3 2 2 1 0	Mii 31 22 33 41 22
3FG FT Oh ## 10 34 01 02 12 00 04	Totals % 1st Haif: 8-25 32.0% % 1st Haif: 2-3 25.0% % 1st Haif: 2-3 25.0% % 1st Haif: 2-3 25.0% % 1st Haif: 2-3 25.0% iot St. Pair: 2-3 25.0% % 1st Haif: 2-3 25.0% just Haif: 2-3 25.0% % 1st Haif: 2-3 25.0% just Haif: 2-3 25.0% % 1st Haif: 2-3 25.0% Just Haif: 2-3 25.0% % 1st Haif: 2-3 25.0% Just Haif: 2-3 25.0% % 1st Haif: 2-3 25.0% Just Haif: 2-3 25.0% % 1st Haif: 2-3 25.0% Value: Comparison Battle Jamison Battle Felix Okpara Scotty Middleton Scotty Middleton Dale Bonner Scotty Middleton Scotty Middleton Scotty Middleton	2nc 2nc ig T f c g g	thalf: 17 thalf: 3 thalf: 2 ren Total FG-FGA 6-15 3-5 11-21 4-13 0-2 1-8 0-5	-36 47.2 12 25.0 -3 66.7 FG-FGA 5-11 0-0 3-7 2-6 0-1 1-4 0-3	FT-FTA 0-0 2-2 7-10 1-3 2-4 0-0 0-0	4-8 0-2 2-3 Reb Off 4 2 1 2 4 0 1	50000000000000000000000000000000000000	0.0% 0.0% 5.7% ds Tot 9 5 6 8 9 0 3	PF 1 2 3 5 2 1 2	TP 17 32 11 2 30 0	29-4 5-2 12-3 A 1 0 5 4 2 3 0	69 4 12 2 16 7 10 7 1 1 3 1 4 1 0	42.0% 22.7% 75.0% Blk 0 3 0 0 0 0 0 0 0	Stl 0 0 1 3 2 2 1	Deadt ebou 1,1 3 2 3 4 2 1 2

Attendance: 12211 2023-24 Men's Basketball					inia. Played at Rocke		
Score by periods	1st	2nd	OT	Total]	In	
West Virginia	26	39	10	75	Points	Paint	
Ohio St.	28	37	13	78	WVU	36	

Last FG - WVU OT-00:50, OSL	J OT-02:11.		
Largest lead - WVU by 3 1st-1			
WVU led for 00:52. OSU led for	or 41:20. Game	was tied for 0	02:48.

Recap

West Virginia took Ohio State to overtime, but the Buckeyes made enough plays down the stretch to hold on for a 78-75 victory over the Mountaineers at Rocket Mortgage FieldHouse in Cleveland, Ohio, as part of the Legends of Basketball Showcase triple-header.

The nightcap appeared headed toward a Buckeye rout wher Ohio State took an early 24-10 lead, but WVU switched to a 2-3 zone defense and outscored the Buckeyes 16-4 over the final eight minutes of the first half to trail 28-26 at intermission.

The Buckeyes (11-2) outscored WVU 12-4 during a fourminute stretch to begin the second half, pushing their lead back to 10, 40-30, but the Mountaineers kept hanging around.

A Josiah Harris three-point play reduced Ohio State's lead to four, 42-38, with 13:10 left and then Noah Farrakhan's turnaround jumper two minutes later made it a two-point game

Ohio State answered with five quick points and then Scotty Middleton's 3 gave the Buckeyes an eight-point lead, 50-42, with 9:38 to go.

West Virginia fought back once more, the Mountaineers getting a pair of baskets from Farrakhan and a 3 from RaeQuan Battle to keep it a one-possession game.

The Buckeyes got their lead back to nine, 58-49, with 6:59 remaining yet couldn't close the door. Patrick Suemnick's threepoint play and then a pair of Suemnick baskets 45 seconds apart tied the game at 65 with 29 seconds remaining.

Ohio State called timeout with 18 seconds left to draw up a game-winning shot, but Roddy Gayle Jr.'s turnaround jumper in the paint came up short.

The extra session saw Ohio State use the 3-ball to build its lead. Jamison Battle began overtime with a 3 from the wing, Gayle added another triple and Bruce Thornton hit a third with 2:03 left to push Ohio State's margin back to six, 77-71.

RaeQuan Battle's two free throws reduced the lead to four, and then he came up with a steal and a dunk to make it a onepossession game with 50 seconds left.

From here, neither team could cash in at the free throw line Ohio State's Evan Mahaffey missed a pair with 20 seconds left and then Thornton opted to foul Kerr Kriisa with 12 seconds remaining and the Buckeyes leading by three.

Kriisa missed the front end of the one-and-one, Jamison Battle grabbed the rebound and Ohio State was able to run out the clock.

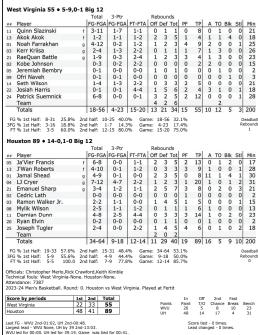
Ohio State made just 2-of-15 from behind the arc in the first half before discovering its shooting stroke after intermission. The Buckeyes hit 9-of-19 for the remainder of the game to finish 11-of-34 overall.

West Virginia could only make on 5 of its 22 triples.

Game #14

No. 3/3 Houston 89, West Virginia 55 Jan. 6, 2024 • Fertitta Center

Houston, Texas



Recap

Znd Fast Chance Break 13 14 14 11

> Third-ranked Houston got 20 points from Baylor transfer LJ Cryer and used a suffocating defense to defeat West Virginia 89-55 at the Feritta Center in Houston, Texas.

It was Houston's first-ever Big 12 game.

Ja'Vier Francis contributed 13 points and Jamal Shead handed out 11 assists for the Cougars.

"The way they play it's not a good matchup for us, by any means," West Virginia coach Josh Eilert said. "You look at the rebounding and we ended up 40-34, which is better than I thought it would be, but they just made shots."

Houston jumped on West Virginia early and got a doubledigit lead at the 10-minute mark of the first half on Cryer's pullup jumper. Then, the Cougars used an 11-2 run over the next five minutes to build a 36-15 lead with 4:23 remaining in the first half.

The Cougars got it to 27 on Cryer's 3-point jumper with 35 seconds until intermission. Houston's biggest lead of the game was 39 points with 12:05 left in the game.

West Virginia's RaeQuan Battle, who came into the game averaging 27.3 points in the three games he's played, was 1-of-9 from the floor and finished with just 4 points. Forward Pat Suemnick led the Mountaineers with 12 points on 6-of-8 shooting coming off the bench.

Suemnick also grabbed five rebounds.

No other WVU player reached double figures.

"The ball was sticking, and they did a really good job in those traps," Eilert said. "We needed to take advantage of what they were giving us, and we weren't doing that. We've got to make teams pay when they're doing that, and they didn't have to make any adjustments because we weren't.

"They do as good as anyone in the country I've seen at closing out with speed and physicality," Eilert added.

West Virginia made just 18 of its 56 field goal attempts for 32.1%, including 4 of 23 from 3-point distance for 17.4%.

Houston was 9 of 8 from behind the arc and shot 53% overall for the game.

"We saw this last year in an early game at Texas in the league and we've got to learn quick and turn the page," Eilert said. "We play a good Kansas State at home and we've got to be more disciplined and take our game plan from the practice court to the game floor."

West Virginia fell to 6-6 all-time in Big 12 opening games. It marked the ninth time in 12 years that WVU opened Big 12 Conference play on the road.

Game #15 Kansas State 81, West Virginia 67

Jan. 9, 2024 • WVU Coliseum

Morgantown, W.Va.

			Total	FG-FGA		Ret		I		-		-	-		
11	Player	_								TP			Blk		
01	David N'Guessan	f	7-8	0-0	3-3	4	3	7	4	17	1	0	2	1	27
24	Arthur Kaluma	f	6-9	4-6	1-2	0	3	3	2	17	2	4	0	1	28
13	Will McNair Jr.	с	5-5	0-0	2-4	3	6	9	2	12	0	3	0	2	28
02	Tylor Perry	g	1-8	1-6	3-4	0	3	3	2	6	5	4	0	1	39
05	Cam Carter	g	6-14	1-6	10-10	0	3	3	1	23	4	1	1	2	37
03	Dorian Finister		3-4	0-0	0-0	0	2	2	3	6	2	1	0	1	22
)4	Dai Dai Ames		0-3	0-1	0-0	0	1	1	1	0	0	0	0	0	٤
80	RJ Jones		0-0	0-0	0-0	0	0	0	0	0	0	0	0	0	1
15	Taj Manning		0-0	0-0	0-0	0	0	0	0	0	0	0	0	0	1
20	Jerrell Colbert		0-1	0-0	0-0	2	2	4	2	0	1	0	2	0	e
23	Macaleab Rich		0-0	0-0	0-0	0	1	1	0	0	0	0	0	0	3
	Team					0	2	2							
	Totals		28-52	6-19	19-23	9	26	35	17	81	15	13	5	8	200
FI	6 % 1st Half: 2-6 33.3% 7 % 1st Half: 8-11 72.7% est Virginia 67 • 5-10	6 2nd	d half: 4- d half: 11 Big 12	-12 91.7		ne: 6 ne: 1			.6% .6%					R	ebour 3
		-,	Total	3-Ptr		Ret	noun	ds							
	Player			FG-FGA	ET-ETA		Def		PF	TP	٨	то	Blk	CH	Mir
	Josiah Harris														16
22	Josiah Harris	f	0-2	0-1	0-0	0	3	3	2	0	0	0	1	0	
22 24	Patrick Suemnick	f	0-2 1-3	0-1 0-0	0-0 0-0	03	3	3	2	0	0	0	1 0	0	20
22 24 01	Patrick Suemnick Noah Farrakhan	f g	0-2 1-3 2-9	0-1 0-0 1-3	0-0 0-0 6-7	0 3 0	3 1 3	3 4 3	2 3 2	0 2 11	000000000000000000000000000000000000000	0 1 2	1 0 0	0 1 2	20
22 24 01 03	Patrick Suemnick Noah Farrakhan Kerr Kriisa	f g g	0-2 1-3 2-9 4-10	0-1 0-0 1-3 3-8	0-0 0-0 6-7 0-0	0 3 0 0	3 1 3 1	3 4 3 1	2 3 2 2	0 2 11 11	0 0 0 5	0 1 2 3	1 0 0	0 1 2 0	20 23 31
22 24 01 03 21	Patrick Suemnick Noah Farrakhan Kerr Kriisa RaeQuan Battle	f g	0-2 1-3 2-9 4-10 5-13	0-1 0-0 1-3 3-8 2-6	0-0 0-0 6-7 0-0 9-12	0 3 0 0 0	3 1 3 1 3	3 4 3 1 3	2 3 2 2 3	0 2 11 11 21	0 0 5 1	0 1 2 3 2	1 0 0 0	0 1 2 0 1	20 23 31 32
22 24 01 03 21 02	Patrick Suemnick Noah Farrakhan Kerr Kriisa RaeQuan Battle Kobe Johnson	f g g	0-2 1-3 2-9 4-10 5-13 4-5	0-1 0-0 1-3 3-8 2-6 1-2	0-0 0-0 6-7 0-0	0 3 0 0 0 0	3 1 3 1 3 0	3 4 3 1 3 0	2 3 2 2 3 1	0 2 11 11 21 9	0 0 5 1 0	0 1 2 3 2 2	1 0 0 0 0 0	0 1 2 0 1 0	20 23 31 32 20
22 24 01 03 21 02 09	Patrick Suemnick Noah Farrakhan Kerr Kriisa RaeQuan Battle Kobe Johnson Ofri Naveh	f g g	0-2 1-3 2-9 4-10 5-13 4-5 0-0	0-1 0-0 1-3 3-8 2-6 1-2 0-0	0-0 0-0 6-7 0-0 9-12 0-0	0 3 0 0 0 0 0 0	3 1 3 1 3 0 1	3 4 3 1 3 0 1	2 3 2 2 3 1 0	0 2 11 11 21 9 0	0 0 5 1 0 0	0 1 2 3 2	1 0 0 0	0 1 2 0 1 0 0	20 23 31 32 20 3
22 24 01 03 21 02 09 11	Patrick Suemnick Noah Farrakhan Kerr Kriisa RaeQuan Battle Kobe Johnson Ofri Naveh Quinn Slazinski	f g g	0-2 1-3 2-9 4-10 5-13 4-5 0-0 1-4	0-1 0-0 1-3 3-8 2-6 1-2 0-0 1-2	0-0 0-0 6-7 0-0 9-12 0-0 0-0 4-4	0 3 0 0 0 0 0 0 1	3 1 3 1 3 0 1 1	3 4 3 1 3 0 1 2	2 3 2 2 3 1 0 2	0 2 11 11 21 9 0 7	0 0 5 1 0 0 2	0 1 2 3 2 2 1 0	1 0 0 0 0 0 0 0	0 1 2 0 1 0 0 1 0 0	20 23 31 32 20 3 22
22 24 01 03 21 02 09 11 13	Patrick Suemnick Noah Farrakhan Kerr Kriisa RaeQuan Battle Kobe Johnson Ofri Naveh Quinn Slazinski Akok Akok	f g g	0-2 1-3 2-9 4-10 5-13 4-5 0-0 1-4 3-5	0-1 0-0 1-3 3-8 2-6 1-2 0-0	0-0 0-0 6-7 0-0 9-12 0-0 0-0	0 3 0 0 0 0 0 0	3 1 3 1 3 0 1 1 1	3 4 3 1 3 0 1 2	2 3 2 2 3 1 0	0 2 11 11 21 9 0 7 6	0 0 5 1 0 0	0 1 2 3 2 2 1	1 0 0 0 0 0 0 0 0	0 1 2 0 1 0 0	20 23 31 32 20 3 22 21
22 24 01 03 21 02 02 09 11 13	Patrick Suemnick Noah Farrakhan Kerr Kriisa RaeQuan Battle Kobe Johnson Ofri Naveh Quinn Slazinski Akok Akok Seth Wilson	f g g	0-2 1-3 2-9 4-10 5-13 4-5 0-0 1-4	0-1 0-0 1-3 3-8 2-6 1-2 0-0 1-2 0-0	0-0 0-0 6-7 0-0 9-12 0-0 0-0 0-0 4-4 0-0	0 3 0 0 0 0 0 1 0 0	3 1 3 1 3 0 1 1 1 0	3 4 3 1 3 0 1 2 1 0	2 3 2 3 1 0 2 1	0 2 11 11 21 9 0 7	0 0 5 1 0 0 2 0	0 1 2 3 2 2 1 0 1	1 0 0 0 0 0 0 0 0 0 0	0 1 2 0 1 0 0 1 0 1 0	16 20 23 31 32 20 3 22 21 12
22 24 01 03 21 02 02 09 11 13	Patrick Suemnick Noah Farrakhan Kerr Kriisa RaeQuan Battle Kobe Johnson Ofri Naveh Quinn Slazinski Akok Akok	f g g	0-2 1-3 2-9 4-10 5-13 4-5 0-0 1-4 3-5	0-1 0-0 1-3 3-8 2-6 1-2 0-0 1-2 0-0	0-0 0-0 6-7 0-0 9-12 0-0 0-0 0-0 4-4 0-0	0 3 0 0 0 0 0 0 1	3 1 3 1 3 0 1 1 1	3 4 3 1 3 0 1 2	2 3 2 3 1 0 2 1	0 2 11 21 9 0 7 6 0	0 0 5 1 0 0 2 0	0 1 2 3 2 2 1 0 1	1 0 0 0 0 0 0 0 0 0 0	0 1 2 0 1 0 0 1 0 1 0 1	20 23 33 20 21 21 21 21 21 21
22 24 01 03 21 02 09 11 13 14 FG 3FG	Patrick Suemnick Noah Farrakhan Kerr Kriisa RaeQuan Battle Kobe Johnson Ofri Naveh Quinn Slazinski Akok Akok Seth Wilson Team	f g g g g	0-2 1-3 2-9 4-10 5-13 4-5 0-0 1-4 3-5 0-0 20-51 thalf: 8- thalf: 2-	0-1 0-0 1-3 3-8 2-6 1-2 0-0 1-2 0-0 1-2 0-1 0-0	0-0 0-0 6-7 0-0 9-12 0-0 0-0 4-4 0-0 0-0 19-23 % Gan % Gan	0 3 0 0 0 0 0 1 0 0 2	3 1 3 1 3 0 1 1 1 1 1 0 2 16 :0-51 8-23	3 4 3 1 3 0 1 2 1 0 4 22 39 34	2 3 2 3 1 0 2 1 0 2 1 0 16 .2%	0 2 11 21 9 0 7 6 0	0 0 5 1 0 2 0 2	0 1 2 3 2 2 1 0 1 1	1 0 0 0 0 0 0 0 0 0 0 0	0 1 2 0 1 0 0 1 0 1 0 1 6	20 23 32 20 22 21 22 12 20 20 200
22 24 01 03 21 02 09 11 13 14 FG 3FG FT Offic FC 202	Patrick Suemnick Noah Farrakhan Kerr Kriisa RaeQuan Battie Kobe Johnson Ofri Naveh Quinn Slazinski Akok Akok Seth Wilson Team Totals (% 1st Half: 12-25 48.0%) % 1st Half: 12-14 85.7% (% 1st Half: 12-14 85.7%) (% 1st Half: 12-14 85.7%) (% 1st Half: 12-25 48.0%) (% 1st Half: 12-2	f g g g g g g e zno 6 zno 6 zno 6 zno 7 2no 7 2no 7 2 2 2 2 2 2 2 2 2 2 2 2 2 2 2 2 2 2	0-2 1-3 2-9 4-10 5-13 4-5 0-0 1-4 3-5 0-0 1-4 3-5 0-0 20-51 d half: 8- d half: 2- d half: 7 rew,Tony uessan. W Kansas St	0-1 0-0 1-3 3-8 2-6 1-2 0-0 1-2 0-1 0-0 8-23 -26 30.8 -11 18.2 -29 77.8 Padilla /est Virgin c. vs West	0-0 0-0 6-7 0-0 9-12 0-0 0-0 4-4 0-0 0-0 4-4 0-0 0-0 19-23 % Gan % Gan % Gan	0 3 0 0 0 0 0 0 0 0 0 0 0 0 0 0 0 0 0 0	3 1 3 1 3 0 1 1 1 1 0 2 16 0-51 8-23 9-23	3 4 3 1 3 0 1 2 1 0 4 22 39 34 82	2 3 2 2 3 1 0 2 1 0 2 1 0 0	0 2 11 11 21 9 0 7 6 0 7 6 7 67	0 0 5 1 0 0 2 0 2 10	0 1 2 3 2 2 1 0 1 1 1 3	1 0 0 0 0 0 0 0 0 0 0 0 1	0 1 2 0 1 0 1 0 1 0 1 0 1 0 1 8 R	20 23 31 32 20 22 21 12 200 200 200
22 24 01 03 21 02 09 11 13 14 FG 3FG FT Offic FC 202: Scc	Patrick Suemnick Noah Farrakhan Kerr Kriisa RaeQuan Battle Kobe Johnson Ofri Naveh Akok Akok Seth Wilson Team Totals % 1st Half: 12-25 48.06 % 1st Half: 6-12 53.05 % 1st Half: 6-12 53.05 % 1st Half: 6-12 53.05 % 1st Half: 6-12 53.05 % 1st Half: 6-12 48.05 % 1st Half: 6-12 48	f g g g g g g g g g g g g g g g g g g g	0-2 1-3 2-9 4-10 5-13 4-5 0-0 1-4 3-5 0-0 20-51 dhalf: 8- thalf: 2- dhalf: 7 rew,Tony uessan. W Kansas St 2nd To	0-1 0-0 1-3 3-8 2-6 1-2 0-0 1-2 0-1 0-0 8-23 -26 30.8 -11 18.22 -9 77.8 Padilla /est Virgin c. vs West	0-0 0-0 6-7 0-0 9-12 0-0 0-0 4-4 0-0 0-0 4-4 0-0 0-0 19-23 % Gan % Gan % Gan	0 3 0 0 0 0 0 0 0 0 0 0 0 0 0 0 0 0 0 0	3 1 3 1 3 0 1 1 1 1 0 2 16 0 0-51 8-23 9-23 d at	3 4 3 1 3 0 1 2 1 0 4 22 39 34 82 82	2 3 2 2 3 1 0 2 1 0 2 1 0 16 .2% .6%	0 2 11 11 21 9 9 0 7 6 0 67	0 0 5 1 0 0 2 0 2 10	0 1 2 3 2 2 1 0 1 1 1 3 2 2 2 1 0 1 1 3 2 2 2 1 0 1 2 2 2 2 1 1 2 2 2 2 2 2 2 2	1 0 0 0 0 0 0 0 0 0 0 0 0 0 0 0 0 0 0 0	0 1 2 0 1 0 0 1 0 0 1 0 0 1 0 0 1 0 0 1 0 0 1 0 0 1 0 0 1 0 0 1 0 0 1 0 0 0 1 0 0 0 0 0 0 1 0	20 23 31 32 20 3 22 21 12 200 0eadbin 3
22 24 01 03 21 02 09 11 13 14 FC 3FC FT Offic FC 202: Sco Kan	Patrick Suemnick Noah Farrakhan Kerr Kriisa RaeQuan Battie Kobe Johnson Ofri Naveh Quinn Slazinski Akok Akok Seth Wilson Team Totals (% 1st Half: 12-25 48.0%) % 1st Half: 12-14 85.7% (% 1st Half: 12-14 85.7%) (% 1st Half: 12-14 85.7%) (% 1st Half: 12-25 48.0%) (% 1st Half: 12-2	f g g g g g g e zno 6 zno 6 zno 6 zno 7 2no 7 2no 7 2 2 2 2 2 2 2 2 2 2 2 2 2 2 2 2 2 2	0-2 1-3 2-9 4-10 5-13 4-5 0-0 1-4 3-5 0-0 20-51 d half: 8- d half: 2- d half: 2- d half: 7 rew,Tony uessan. W Kansas St 2nd Te 41 41 41 41 41 41 41 41 41 41	0-1 0-0 1-3 3-8 2-6 1-2 0-0 1-2 0-1 0-0 8-23 -26 30.8 -11 18.2 -29 77.8 Padilla /est Virgin c. vs West	0-0 0-0 6-7 0-0 9-12 0-0 0-0 4-4 0-0 0-0 4-4 0-0 0-0 19-23 % Gan % Gan % Gan	0 3 0 0 0 0 0 0 0 0 0 0 0 0 0 0 0 0 0 0	3 1 3 1 3 0 1 1 1 1 0 2 16 0-51 8-23 9-23	3 4 3 1 3 0 1 2 1 0 4 22 1 0 4 22 39 34 82	2 3 2 2 3 1 0 2 1 0 2 1 0 0	0 2 11 11 21 9 9 0 7 6 0 67	0 0 5 1 0 0 2 0 2 10	0 1 2 3 2 2 1 0 1 1 1 3 2 2 2 1 0 1 1 3 2 2 2 1 0 1 2 2 2 2 1 1 2 2 2 2 2 2 2 2	1 0 0 0 0 0 0 0 0 0 0 0 1	0 1 2 0 1 0 0 1 0 1 0 1 0 1 0 1 0 1 0 1	200 23 31 32 200 3 22 21 12 200 200 200

Recap

Kansas State limited West Virginia to just five points during a seven-minute stretch at the start of the second half in recording an 81-67 victory over the Mountaineers at the WVU Coliseum.

Fueled by six 3-point field goals, 12 free throws and RaeQuan Battle's 18 points, West Virginia overcame some torrid K-State first-half shooting to lead the Wildcats 42-40 at the break.

But WVU tallied just one field goal over an eight-minute stretch in the second half to drop its second Big 12 decision of the season. Turnovers by Kerr Kriisa and Battle on consecutive possessions resulted in five quick Kansas State points and a lead the Wildcats would never relinguish.

Battle, who was 4-of-6 from the floor and 8-of-9 from the free throw line in the first half, could only get one of his seven second-half field goal attempts to go down to finish with 21 points.

"For the most part, K-State's defensive buy-in in the second half was impressive," West Virginia coach Josh Eilert said. "They turned the page and they really got after us in the second half and took us out of everything we were trying to do."

Kansas State (12-3, 2-0) outscored West Virginia 41-25 after intermission primarily by getting whatever it wanted close to the basket and bottling the Mountaineers up on the other end of the floor. In the second half, West Virginia (5-10, 0-2) shot 8-of-26 from the floor, was out-rebounded 23 to 11 and allowed the Wildcats to score on 19 of their 33 possessions.

K-State outscored WVU 44 to 22 in the paint, outrebounded the Mountaineers 35 to 22 and had a 17 to 5 advantage in points off turnovers.

For the game, Kansas State made 28 of 52 from the floor for 53.8% and converted 19 of 23 from the free throw line for 82.6%. The Wildcats were 11 of 12 from the foul line after intermission.

Guard Cam Carter led all scorers with 23 points, getting 10 of those from the free throw line. David N'Guessan contributed 17 points on 7-of-8 shooting, while Arthur Kaluma also chipped in with 17 on 6-of-9 shooting for the Wildcats, winning for just the third time at the Coliseum in 12 appearances.

Noah Farrakhan and Kriisa scored 11 each for West Virginia, which shot 39.2% from the floor for the game.

To give his team a spark, Eilert tweaked his starting lineup with Josiah Harris and Patrick Suemnick getting the nod over Quinn Slazinski and Akok Akok.

A crowd of 10,063 attended the Big 12 home opener.

🕐 @WVUHoops #HailWV



GAME 26 - UCF

👩 @WVUHoops

Game #16

West Virginia 76, No. 25/RV Texas 73 Jan. 13, 2024 • WVU Coliseum

Morgantown, W.Va.

			Total	3-Ptr			oun								
**	Player	_		FG-FGA		Off				TP	Α		Blk		Min
01	Dylan Disu	f	7-12	2-4	2-3	1	5	6	5	18	1	4	0	2	28
23	Dillon Mitchell	f	4-7	0-0	0-0	0	4	4	3	8	0	2	0	1	32
0	Brock Cunningham	f	0-2	0-1	2-2	3	1	4	5	2	2	1	0	1	30
3	Max Abmas	9	9-17	7-13	7-8	2	0	2	4	32	3	5	0	3	37
)4	Tyrese Hunter	g	2-6	0-2	0-0	0	2	2	1	4	1	4	1	1	21
12	Chendall Weaver		1-2	0-1	3-6	2	0	2	3	5	0	1	0	1	18
)5	Kadin Shedrick		0-1	0-0	0-0	0	0	0	2	0	0	0	0	0	4
19	Ithiel Horton		0-3	0-1	0-0	0	3	3	2	0	0	1	0	0	16
11	Ze'rik Onyema		1-3	0-0	2-2	1	7	8	3	4	0	3	1	0	14
	Team					0	0	0				1			
	Totals 5 % 1st Half: 10-26 38.5%			9-22 -27 51.9		9 ne: 2			.3%	73	7	22	2		200 eadball
3F0 F		2nd 2nd	half: 14 half: 6- half: 11 Big 12	-27 51.9 -12 50.0 -15 73.3	% Gan % Gan	ne: 2 ne: 1 ne: 1	4-53 9-22 6-21	45 40 76		/3	/	22	2	6	
3F0 F	G % 1st Half: 10-26 38.5% G % 1st Half: 3-10 30.0% F % 1st Half: 5-6 83.3%	2nd 2nd	half: 14 half: 6- half: 11 Big 12 Total	-27 51.9 12 50.0 -15 73.3 3-Ptr	% Gan % Gan % Gan	ne: 2 ne: 1 ne: 1 Ret	9-22 6-21	45 40 76 ds	.3% .9% .2%		/			R	eadball
3F0 F	G % 1st Half: 10-26 38.5% G % 1st Half: 3-10 30.0% F % 1st Half: 5-6 83.3%	2nd 2nd	half: 14 half: 6- half: 11 Big 12 Total	-27 51.9 -12 50.0 -15 73.3	% Gan % Gan % Gan	ne: 2 ne: 1 ne: 1 Ret	4-53 9-22 6-21	45 40 76 ds	.3% .9% .2%	73 TP	A		Blk	R	eadball
3F0 F	3 % 1st Half: 10-26 38.5% 3 % 1st Half: 3-10 30.0% 7 % 1st Half: 5-6 83.3% est Virginia 76 • 6-10,	2nd 2nd	half: 14 half: 6- half: 11 Big 12 Total	-27 51.9 12 50.0 -15 73.3 3-Ptr	% Gan % Gan % Gan	ne: 2 ne: 1 ne: 1 Ret Off	4-53 9-22 6-21 00un Def 2	45 40 76 ds Tot 3	.3% .9% .2% PF 1	TP 2				R	eadball abound: 3
3F0 F W	3 % 1st Half: 10-26 38.5% 3 % 1st Half: 3-10 30.0% 7 % 1st Half: 5-6 83.3% est Virginia 76 • 6-10, Player	2nd 2nd 1-2	half: 14 half: 6- half: 11 Big 12 Total FG-FGA	-27 51.9 12 50.0 -15 73.3 3-Ptr FG-FGA	% Gan % Gan % Gan	ne: 2 ne: 1 ne: 1 Reb	4-53 9-22 6-21 00un Def 2 1	45 40 76 ds Tot 3 6	.3% .9% .2%	ТР	A 0 1	то	Blk	R	eadball abound: 3 <u>Min</u>
3F0 F W 22	3 % 1st Half: 10-26 38.5% 5 % 1st Half: 3-10 30.0% 7 % 1st Half: 5-6 83.3% est Virginia 76 • 6-10, Player Josiah Harris	2nd 2nd 1-2	half: 14 half: 6- half: 11 Big 12 Total FG-FGA 1-1	-27 51.9 -12 50.0 -15 73.3 3-Ptr FG-FGA 0-0	% Gan % Gan % Gan FT-FTA 0-0	ne: 2 ne: 1 ne: 1 Ret Off	4-53 9-22 6-21 00un Def 2 1 3	45 40 76 ds Tot 3 6 3	.3% .9% .2% PF 1	TP 2	A 0 1 3	TO 2 0 4	Blk 0 0	E R Stl	Min 16
3F(F W 22 24 22	3 % 1st Half: 10-26 38.5% 3 % 1st Half: 3-10 30.0% 7 % 1st Half: 5-6 83.3% est Virginia 76 • 6-10, Player Josiah Harris Patrick Suemnick	2nd 2nd 1-2	half: 14 half: 6- half: 11 Big 12 Total FG-FGA 1-1 5-7	-27 51.9 -12 50.0 -15 73.3 3-Ptr FG-FGA 0-0 0-0	% Gan % Gan % Gan <u>FT-FTA</u> 0-0 6-12	ne: 2 ne: 1 ne: 1 Ret Off 1 5	4-53 9-22 6-21 00un Def 2 1 3 4	45 40 76 ds Tot 3 6	.3% .9% .2% PF 1	TP 2 16	A 0 1 3 2	TO 2 0	Blk 0	Stl 1	Min 16 27
3F0 F W 22 24 02 03	% 1st Half: 10-26 38.5% 3% 1st Half: 3-10 30.0% 7% 1st Half: 3-10 30.0% r% 1st Half: 5-6 83.3% est Virginia 76 6-10, Player Josiah Harris Patrick Suemnick Kobe Johnson	2nd 2nd 1-2 f f g	half: 14 half: 6- half: 11 Big 12 Total FG-FGA 1-1 5-7 1-2	-27 51.9 -12 50.0 -15 73.3 3-Ptr FG-FGA 0-0 0-0 0-0 0-0	% Gan % Gan % Gan FT-FTA 0-0 6-12 3-4	Ret Off 1 5 0 1	4-53 9-22 6-21 00un Def 2 1 3	45 40 76 ds Tot 3 6 3	.3% .9% .2% PF 1 1 0	TP 2 16 5	A 0 1 3 2 2	TO 2 0 4 3 2	Blk 0 0	Stl 1 1	Min 16 27 24
3F0 F W 22 24 02 03 21	% 1st Half: 10-26 38.5% 3% 1st Half: 3-10 30.0% 7% 1st Half: 5-6 83.3% est Virginia 76 • 6-10, Player Josiah Harris Patrick Suemnick Kob Johnson Kerr Kriisa	2nd 2nd 1-2 f f g g	half: 14 half: 6- half: 11 Big 12 Total FG-FGA 1-1 5-7 1-2 4-10	-27 51.9 -12 50.0 -15 73.3 3-Ptr FG-FGA 0-0 0-0 0-0 0-0 4-8	% Gan % Gan % Gan 0-0 6-12 3-4 2-2	Ret Off 1 5 0	4-53 9-22 6-21 00un Def 2 1 3 4	45 40 76 ds Tot 3 6 3 4	.3% .9% .2% PF 1 1 0 1	TP 2 16 5 14	A 0 1 3 2	TO 2 0 4 3	Blk 0 0 0	Stl 1 1 0	Min 16 27 24 34
3F0 F	% 1st Half: 10-26 38.5% % 1st Half: 3-10 30.0% % 1st Half: 5-6 83.3% est Virginia 76 6-10, Player Josiah Harris Patrick Suemnick Kobe Johnson Kobe Johnson Kerr Kriisa RaeQuan Battle Pattele	2nd 2nd 1-2 f f g g	half: 14 half: 6- half: 11 Big 12 Total FG-FGA 1-1 5-7 1-2 4-10 5-11	-27 51.9 -12 50.0 -15 73.3 3-Ptr FG-FGA 0-0 0-0 0-0 0-0 4-8 0-3	% Gan % Gan % Gan 0-0 6-12 3-4 2-2 4-4	Ret Off 1 5 0 1	24-53 6-22 6-21 00un Def 2 1 3 4 3	45 40 76 ds Tot 3 6 3 4 4	.3% .9% .2% PF 1 1 0 1 4	TP 2 16 5 14 14	A 0 1 3 2 2	TO 2 0 4 3 2	Blk 0 0 0 1	Stl 1 1 1 2	Min 16 27 24 34 26

13	Akok Akok			2-3	1-2	2-3	0	1	1	2	7	0	0	1	0	16
14	Seth Wilson			0-1	0-1	0-0	0	0	0	0	0	0	1	0	2	10
	Team						0	1	1							
	Totals			21-47	7-17	27-41	10	22	32	15	76	11	16	2	10	200
FC	G % 1st Half: 11-28	39.3%	2nc	i half: 10	-19 52.6	i% Gan	ne: 2	1-47	44	.7%					E	Deadball

3FG % 1st Half: FT % 1st Half:					

Officials: Tyler Kumpf, Darron George, Gary Maxwel Technical fouls: Texas-None. West Virginia-None.

Attendance: 11565 2023-24 Men's Basketball. Round: 0. Texas vs West Virginia. Played at WVU Col

by periods	1st	2nd	Total		In	Off	2nd	Fast	
is	28	45	73	Points	Paint	T/O	Chance		
st Virginia	30	46	76	wvu	28 26	18 15	10 10	15 5	
t FG - T 2nd-00:04, WVU gest lead - T by 3 1st-05: d for 07:43. WVU led for	24, WVU by						l - 6 times iged - 13		

Recap

West Virginia got a career-high 16 points from Patrick Suemnick to knock off 25th-ranked Texas 76-73 at the WVU Coliseum.

Suemnick, who recently got into the starting lineup, made 5 of his 7 field goal attempts, including a couple of pretty onehanded reverse dunks; made 6 of 12 from the free throw line and grabbed six rebounds.

Kerr Kriisa and RaeQuan Battle contributed 14 each, while Quinn Slazinski added 13 coming off the bench.

The outcome of the game was determined at the free throw line where West Virginia got 20 more attempts than the Longhorns. Texas was over the foul limit with 11:34 left in the game and WVU cashed in, making 11 of its final 15 free throws.

Texas (12-4, 1-2) turned the ball over 22 times and despite having a significant size advantage over West Virginia, was outrebounded by one, 32-31.

Kriisa's 3-point shooting in the first half kept West Virginia in the game, but forward Akok Akok hit perhaps the biggest 3 from near the Mountaineer bench to give WVU a 52-46 lead with 10:05 left.

Akok also recorded a big block when Max Abmas tried to score close to the basket and then recorded a dunk at the other end with 45.2 seconds left to give WVU a 70-65 lead. West Virginia's biggest lead was 11, 59-48, with 5:45

remaining on a pair of Slazinski free throws.

Abmas, who finished with a game-high 32 points, kept Texas within reach on 3s with 2:29 left, with 1:30 left and with 22 seconds left to make it a one-possession game.

After the Abmas 3 and Texas' 30-second timeout, West Virginia broke full-court pressure leading to two Slazinski free throws. Abmas made two free throws at the other end with 14 seconds left, and once again, WVU got through pressure leading to a pair of Battle free throws one second later.

Abmas, trying to maneuver into position to try another 3, dribbled the ball off his foot at midcourt and into the arms of Slazinski, who was fouled by Abmas with nine seconds left. Slazinski made the first of two and Abmas ended the game with his seventh 3.

Texas was only able to get four minutes out of starting center Kadin Shedrick, who has been dealing with back spasms.

Disu chipped in with 18 points on 7-of-12 shooting before he fouled out with 2:16 remaining.

The Longhorns shot just 45.3% for the game and was outscored 25 to 9 by West Virginia's bench.

The Mountaineers shot 53% in the second half and 44.7% overall for the game.

Game #17

No. 15/16 Oklahoma 77, West Virginia 63 Jan. 17, 2024 • Lloyd Noble Center

Norman, Okla.

Norman, exect West Virginia 63 • 6-11,1-3 Big 12 Total 3-Ptr Rebounds Total 3-Ptr Rebounds # Player FG-FGA FG-FGA FT-FTA Ort Oft Tot 22 Josiah Harris f 3-4 2-3 0-1 0 1 12 Patrick Suemnick f 2-2 0-0 5-6 3 4 7 2 Kobe Johnson 0 2-4 2-2 0 0 0 0 0 0 0 24 2-2 0 0 2 2 2 2 0 0 0 0 0 2 4 2 0 Player 22 Joslah Harris 24 Patrick Suemnick 25 Johnson 26 Kobe Johnson 27 Johnson 28 Kobe Johnson 29 Johnson 20 Kobe Johnson 21 RaeQuan Battle 21 Naah Farrakhan 20 Orfri Naveh 11 Quinn Slazinski 13 Akok Akok 14 Seth Wilson Team Min 17 31 TO 0 4 3 4 2 1 1 0 0 0 0 8 9 6 4 12 14 0 10 0 0 2 0 1 1 1 2 0 2 0 0 0 1 0 2 0 0 0 1 1 0 0 1 1 0 0 0 0 1 1 0 23 27 28 23 3 1 4 0 2 0 2 0 0 0 2 4 2 3 3 2 1 29 11 8 0 Team Totals 0 0 0 1 21-46 7-23 14-20 3 16 19 19 63 10 16 3 9 200 FG % 1st Half: 9-23 39.1% 2nd half: 12-23 52.2% Game: 21-46 45.7% 3FG % 1st Half: 3-11 27.3% 2nd half: 4-12 33.3% Game: 7-23 30.4% FT % 1st Half: 4-4 10.00. 2nd half: 10-16 62.5% Game: 14-20 70.0%

			Total	3-Ptr			oun	ids _							
**	Player		FG-FGA	FG-FGA	FT-FTA	Off	Def	Tot	PF	TP	A	то	Blk	Stl	Min
10	Sam Godwin	f	1-2	0-0	0-0	3	2	5	4	2	1	4	0	2	16
14	Jalon Moore	f	7-11	0-1	2-3	2	3	5	1	16	2	3	0	1	26
02	Javian McCollum	g	2-4	1-2	8-8	1	1	2	0	13	5	4	0	1	29
03	Otega Oweh	9	5-16	0-2	2-5	3	7	10	1	12	0	1	0	5	28
12	Milos Uzan	g	3-7	1-4	1-2	0	4	4	1	8	5	2	0	0	36
00	Le'Tre Darthard		1-3	1-3	0-0	0	3	3	1	3	0	1	0	1	18
01	John Hugley IV		2-3	0-0	4-6	0	1	1	3	8	2	1	0	0	19
05	Rivaldo Soares		3-4	2-3	5-6	1	2	3	2	13	1	2	0	1	24
45	Luke Northweather		1-1	0-0	0-0	0	0	0	0	2	0	0	0	0	4
	Team					0	0	0				1			
	Totals		25-51	5-15	22-30	10	23	33	13	77	16	19	0	11	200
			i half: 14 i half: 2	-22 63.6		ne: 2	5-51 5-15		.0%						Deadba
			1 half: 18			ne: 2			.3%						8.1

No. 15 Oklahoma used a dominant inside performance in

the second half to defeat West Virginia 77-63 at the Lloyd Noble

The Sooners scored 40 points in the paint, 24 of those in

Oklahoma controlled the glass, 33 to 19, and limited West

Virginia to just three field goals over the first six minutes of the

OU's lead swelled to 11 on John Huglev IV's two free

and second-chance points, not to mention the rebounds,"

West Virginia coach Josh Eilert said. "We didn't rebound it

whatsoever. We credited the win against Texas and the way we

approached the game in terms of everyone's got one and take

11 shooting. The Georgia Tech transfer grabbed five rebounds,

assisted on two baskets and made two of his three free throw

each while sophomore guard Otega Oweh finished with 12

Oklahoma shot 63.6% in the second half (14 of 24)

basket. In the first half, the Sooners shot just 37.9% with seven

Oklahoma scored on 36 of its 70 offensive possessions in a

West Virginia's last lead was 18-16 with 6:16 left in the first

Guard Noah Farrakhan led the Mountaineers with 14 points

on 6 of 11 shooting. RaeQuan Battle added 12 but struggled

from the field by connecting on only 4 of his 13 shot attempts.

Quinn Slazinski was the only other WVU player to reach

for 45.7%, including 7 of 23 from 3-point range for 30.4%, and

"We weren't there tonight. We were a step slow," Eilert

said. "Our minds were a step slow. Our bodies were a step slow

turned the ball over 16 times leading to 16 OU points.

The Mountaineers made 21 of their 46 field goal attempts

primarily because of its decision to get the ball close to the

of those misses coming from behind the 3-point arc.

game with just three lead changes and two ties.

Forward Jalon Moore led all scorers with 16 points on 7-of-

Soares and guard Javian McCollum contributed 13 points

throws, and then to 15 on Rivaldo Soares' 3-pointer with 10:51

The Sooners' biggest lead was 19 points with 7:52 left and

"The things that stand out most to me are fast-break points

In Paint 24 40

Off T/O 17

Score tied - 2 times. Lead changed - 3 times

2nd Fast Chance Break 4 2 11 13

24 26

icials: Owen Shortt Michael Greenstein Doug Sirmons

Officials: Owen Shortt, Michael Greenstein, Doug Sirmons Technical fouls: West Virginia-Noah Farrakhan; Ofri Naveh. Oklahoma-Javia McCollum.

Attendance: 6835 2023-24 Men's Basketball. Round: 0. Oklahoma vs West Virginia. Played at Lloyd

Score by periods	1st	2nd	Total]	
West Virginia	25	38	63	1	Poin
Oklahoma	29	48	77	1	WVL OU

Largest lead - WVU by 6 1st-08:13, OU by 19 2nd-07:52. WVU led for 09:09. OU led for 29:08. Game was tied for 01:43.

Center in Norman, Oklahoma.

second half to take control of the game.

away all those second-chance points "

Recap

the second half

remaining

attempts.

half.

never dipped below 12.

points and 10 rebounds.

double figures with 10.

and we didn't get any 50-50 balls.

Game #18

West Virginia 91, No. 3/4 Kansas 85 Jan. 20, 2024 • WVU Coliseum

Morgantown, W.Va.

Kansas 85 • 15-3,3-2 Big 12 Total 3-Ph Rehound
 PF
 TP

 2
 11

 2
 19

 3
 4

 4
 13

 3
 24

 1
 0

 2
 2

 1
 0

 2
 2

 1
 0

 2
 1

 0
 1
 Player KJ Adams, Jr A 3 5 5 3 5 0 0 Min 39 36 36 31 32 0+ 8 4 14 0 2 1 0 2 5 0 0 0 0 0 0 1 KJ Adams, Jr. Hunter Dickinson Dajuan Harris Jr. Johnny Furphy Kevin McCullar Jr. Jamari McDowell Elmarko Jackson Parker Braun 2 4 0 0 1 00000 0 0 Nicolas Timberlake 0 0 0 0 5 17 22 19 Team Totals 32-60 7-23 14-18 8 200 85 22 2nd half: 13-29 44.8% 2nd half: 1-11 9.1% 2nd half: 7-9 77.8% % 1st Half: 19-31 61.3% % 1st Half: 6-12 50.0% % 1st Half: 7-9 77.8% Game: 32-60 53.3% Game: 7-23 30.4% Game: 14-18 77.8% Deadball Rebounds 2,1 West Virginia 91 • 7-11,2-3 Big 12
 3 Big 12

 Total
 3-Ptr

 FG-FGA
 FG-FGA
 FT

 2-4
 1-2
 (

 8-15
 0-0
 4

 3-4
 1-2
 (

 4-6
 3-4

 7-14
 3-7
 (

 0-5
 0-0

 2-5
 1-3
 3

 3-3
 3-3
 (

 0-0
 0-0
 0

 A
 TO
 Blk
 Stl
 Min

 1
 0
 1
 0
 18

 2
 2
 0
 1
 34

 1
 1
 0
 0
 27

 3
 6
 0
 2
 26

 2
 1
 1
 0
 30

 6
 1
 0
 0
 18

 3
 2
 0
 0
 28

 0
 0
 0
 15
 1
 0
 0
 4
 Player Akok Akok Patrick Suemnick Kobe Johnson Kerr Kriisa RaeQuan Battle Noah Farrakhan Ouino Slazinski Off Def Tot TP 5 20 7 15 23 4 8 9 0 0 1 4 2 0 0 3 2 7 1 3 2 3 0 3 0 3 0 0 0-0 4-6 0-0 4-4 6-7 4-4 3-4 0-0 0-0 13 24 02 03 1 6 0 3 9 4 5 3 0 4 1 3 1 3 2 0 Quinn Slazinski Seth Wilson Josiah Harris
 0
 0
 0

 29-56
 12-21
 21-25
 9
 22
 31
 18
 91
 19
 13
 Team Totals 2 3 200 FG % 1st Half: 16-27 59.3% 2nd half: 13-29 44.8% 3FG % 1st Half: 9-14 64.3% 2nd half: 3-7 42.9% FT % 1st Half: 10-12 83.3% 2nd half: 11-13 84.6% Game: 29-56 51.8% Game: 12-21 57.1% Game: 21-25 84.0% Officials: Brooks Wells, Kipp Kissinger, Keith Kimble Technical fouls: Kansas-None. West Virginia-None. Attendance: 12208 2023-24 Men's Basketball. Round: 0. Kansas vs Wes 1st 2nd Total Score by periods 2nc Chanc 6 13 Off T/O 14 9 Fast Breat 16 8 Paint 44 26 Points KU WVU Bench 14 21 51 40 **91** Nest Virginia Last FG - KU 2nd-00:11, WVU 2nd-02:06. Largest lead - KU by 7 1st-16:13, WVU by 7 2nd-06:49. KU led for 12:36. WVU led for 23:06. Game was tied for 04:18. Score tied - 10 times. Lead changed - 18 times

Recap

West Virginia used some torrid 3-point shooting and some clutch free throw shooting down the stretch to upset thirdranked Kansas 91-85 at the WVU Coliseum.

Of all the wins West Virginia has had against Kansas at the WVU Coliseum – six of them coming from 2014 through 2021 - this one was the most unlikely.

The Jayhawks shot 53.8% from the floor, outscored the Mountaineers 44 to 26 in the paint and 16 to 8 in fastbreak points. But West Virginia made 9-of-11 from 3 at one point in the first half and converted 21 of 25 from the free throw line, including 9-of-10 in the final 34 seconds of the game to pull off a stunner.

Overall, West Virginia made 12 of 21 from behind the arc, hit 29 of 56 overall, and outrebounded Kansas 31 to 22.

West Virginia had a minus-1.6 deficit on the glass for the season and grabbed just three offensive rebounds at Oklahoma, but got nine offensive boards against the Jayhawks, including four from Patrick Suemnick, who scored a career-high 20 points against KU's 7-foot-2 center Hunter Dickinson.

The biggest offensive rebounds were grabbed late in the game by Battle, off Noah Farrakhan's miss leading to two Quinn Slazinski free throws with 34 seconds left. Then another offensive rebound, this one from Slazinski, came after his second free throw attempt fell short leading to two more successful free throws.

Kerr Kriisa's two free throws with 20 seconds left, two more by Noah Farrakhan that were sandwiched between Kevin McCullar's 3 from the wing that was changed to a 2 after a replay review, and two more from Kriisa after he stole Dickinson's inbound pass sealed the victory.

Battle led the Mountaineers with 23 points on 7 of 14 shooting and scored frequently in the first half against three different defenders.

Suemnick's career-high scoring total came on 8 of 15 from the floor and 4 of 6 from the foul line. Kriisa chipped in with 15, including some big early 3s in the first half to help the Mountaineers score a season-high 51 points in the first half.

Kansas (15-3, 3-2) kept pace with McCullar scoring a gamehigh 24 points on 10 of 14 shooting.

There were 18 lead changes and 10 ties during the game. Kansas' biggest lead was seven with 16:13 left in the first half and WVU's biggest lead was seven with 6:49 left in the game.

The victory over third-ranked Kansas was Eilert's second against a ranked team in a span of a week and West Virginia's first against a top-5-ranked opponent since knocking off No. 4 Baylor 76-64 on March 7, 2020, at the Coliseum.





😗 @WVUHoops #HailWV

Game #19

UCF 72, West Virginia 59 Jan. 23, 2024 • Addition Financial Arena Orlando, Fla.

			Total	3-Ptr		Ret	ound	ds							
	Player		FG-FGA	FG-FGA	FT-FTA	Off	Def	Tot	PF	TP	A	то	Blk	Stl	Min
13	Akok Akok	f	3-5	1-3	0-0	1	2	3	0	7	0	0	2	0	20
24	Patrick Suemnick	f	0-6	0-0	0-2	2	2	4	5	0	0	3	1	0	27
02	Kobe Johnson	q	0-3	0-1	0-0	0	0	0	1	0	3	1	1	0	19
03	Kerr Kriisa	q	3-10	3-8	0-0	0	3	3	0	9	5	3	0	3	37
21	RaeQuan Battle	g	2-6	0-2	1-1	0	2	2	5	5	0	1	2	1	19
01	Noah Farrakhan		3-10	0-1	2-3	0	3	3	2	8	3	2	0	0	22
09	Ofri Naveh		0-1	0-1	1-2	1	3	4	0	1	1	0	0	0	5
11	Quinn Slazinski		2-3	1-1	2-2	0	3	3	1	7	0	1	0	0	15
14	Seth Wilson		3-6	1-3	0-0	0	1	1	3	7	1	0	0	0	16
22	Josiah Harris		5-8	5-8	0-0	1	7	8	1	15	1	0	1	0	20
	Team					1	2	3							
	Totals		21-58	11-28	6-10	6	28	34	18	59	14	11	7	4	200
3F0	3 % 1st Half: 8-26 30.8% 3 % 1st Half: 4-10 40.0% T % 1st Half: 4-7 57.1%	2nc	i half: 13 i half: 7- i half: 2		% Gan		1-58 1-28 5-10	39							ebound:
υο	F 72 • 12-6,3-3 Big 1	2													
	.,		Total	3-Ptr		Ret	ound	ds							
**	Player		FG-FGA	FG-FGA	FT-FTA	Off	Def	Tot	PF	TP	A	то	Blk	Stl	Min
11	Ibrahima Diallo	f	4-9	0-0	6-6	4	8	12	1	14	0	1	4	1	22
21	C.J. Walker	f	2-6	0-2	2-3	0	6	6	2	6	3	1	0	1	23
02	Shemarri Allen	q	1-6	0-1	0-1	1	3	4	1	2	5	3	2	4	29
03	Darius Johnson	q	1-8	1-6	4-4	0	4	4	1	7	2	2	0	1	34
	Javlin Sellers	a	5-11	3-6	5-6	2	3	5	4	18	2	3	0	1	27
24															
	Antwann Jones	9	5-7	1-1	2-2	1	0	1	0	13	3	0	1	1	25
01		9	5-7 1-2	1-1 1-1		1	6	6	2	3	0	0	1	1 0	25 16
01 05	Antwann Jones	9			2-2	1						0	1	1	25
01 05 13	Antwann Jones Omar Payne Marchelus Avery Nils Machowski	9	1-2 0-0 0-0	1-1 0-0 0-0	2-2 0-0 0-0 0-0	1 0 0	6 1 0	6 1 0	2 0 0	300	0	000000000000000000000000000000000000000	1 0 0	1 0 0	25 16 2 4
01 05 13 22	Antwann Jones Omar Payne Marchelus Avery Nils Machowski Thierno Sylla	9	1-2 0-0	1-1 0-0	2-2 0-0 0-0	1 0 0 1	6 1 0 3	6 1 0 4	2	3	0	000000	1 0 0	1 0 0	25 16 2
01 05 13 22	Antwann Jones Omar Payne Marchelus Avery Nils Machowski Thierno Sylla Team	9	1-2 0-0 0-0 3-10	1-1 0-0 0-0 1-5	2-2 0-0 0-0 0-0 2-3	1 0 0 1 2	6 1 0 3 0	6 1 0 4 2	2 0 0 1	3 0 0 9	00000	0 0 0 0 1	1 0 0 0	1 0 0 1	25 16 2 4 18
01 05 13 22	Antwann Jones Omar Payne Marchelus Avery Nils Machowski Thierno Sylla	9	1-2 0-0 0-0	1-1 0-0 0-0 1-5	2-2 0-0 0-0 0-0	1 0 0 1 2	6 1 0 3 0	6 1 0 4	2 0 0 1	300	00000	000000	1 0 0	1 0 0	25 16 2 4 18
01 05 13 22 31	Antwann Jones Omar Payne Marchelus Avery Nils Machowski Thierno Sylla Team		1-2 0-0 0-0 3-10	1-1 0-0 0-0 1-5 7-22	2-2 0-0 0-0 2-3 21-25	1 0 0 1 2 11	6 1 0 3 0	6 1 4 2 45	2 0 1 1	3 0 0 9	00000	0 0 0 0 1	1 0 0 0	1 0 0 1 10	25 16 2 4 18
3F0	Antwann Jones Omar Payne Marchelus Avery Nils Machowski Thierno Sylla Team Totals 5 % 1st Half: 11-30 36.7% 5 % 1st Half: 5-13 38.5%	2nc 2nc	1-2 0-0 0-0 3-10 22-59 half: 11 half: 2	1-1 0-0 0-0 1-5 7-22 -29 37.9 -9 22.2	2-2 0-0 0-0 2-3 21-25 % Gan % Gan	1 0 0 1 2 11 ne: 2 ne: 2	6 1 3 0 34 2-59 7-22	6 1 0 4 2 45 37 31	2 0 1 12 .3%	3 0 0 9	00000	0 0 0 0 1	1 0 0 0	1 0 0 1 10	25 16 2 4 18 200 200
01 05 13 22 31 F(Antwann Jones Omar Payne Marchelus Avery Nils Machowski Thierno Sylla Team Totals 5 % 1st Half: 11-30 36.7%	2nc 2nc	1-2 0-0 0-0 3-10 22-59	1-1 0-0 0-0 1-5 7-22 -29 37.9 -9 22.2	2-2 0-0 0-0 2-3 21-25 % Gan % Gan	1 0 0 1 2 11 ne: 2 ne: 2	6 1 3 0 34 2-59	6 1 0 4 2 45 37 31	2 0 1 12 .3%	3 0 0 9	00000	0 0 0 0 1	1 0 0 0	1 0 0 1 10	25 16 2 4 18 200
01 05 13 22 31 F(3F(5F(Antwann Jones Omar Payne Marchelus Avery Nilk Machowski Thierno Sylla Team Totals 3 % ist Half: 11-30 36.7% 3 % ist Half: 15-13 38.5% 7 % ist Half: 10-14 71.4%	2nc 2nc 2nc	1-2 0-0 0-0 3-10 22-59 half: 11 half: 2 half: 11	1-1 0-0 0-0 1-5 7-22 -29 37.9 -9 22.2 -11 100	2-2 0-0 0-0 2-3 21-25 % Gan % Gan	1 0 0 1 2 11 ne: 2 ne: 2	6 1 3 0 34 2-59 7-22	6 1 0 4 2 45 37 31	2 0 1 12 .3%	3 0 0 9	00000	0 0 0 0 1	1 0 0 0	1 0 0 1 10	25 16 2 4 18 200 200
01 05 13 22 31 F(3F(F) Offi	Antwann Jones Omar Payne Marchelus Avery Nils Machowski Thierno Sylla Team Totals 3 % 1st Half: 11-30 36.7% 3 % 1st Half: 11-30 38.5% 7% 1st Half: 10-14 71.4% cials: Marques Pettigrew,Rid	2nc 2nc 2nc 2nc	1-2 0-0 0-0 3-10 22-59 half: 11 half: 2 half: 11 iford,Gary	1-1 0-0 0-0 1-5 7-22 -29 37.9 -9 22.2 -11 100 Maxwell	2-2 0-0 0-0 2-3 % Gan % Gan 0.0 Gan	1 0 0 1 2 11 ne: 2 ne: 2	6 1 3 0 34 2-59 7-22	6 1 0 4 2 45 37 31	2 0 1 12 .3%	3 0 0 9	00000	0 0 0 0 1	1 0 0 0	1 0 0 1 10	25 16 2 4 18 200 200
01 05 13 22 31 F(3F(F) 3F(F) Offi Fec Atte	Antwann Jones Omar Payne Marchelus Avery Nils Machowski Thierno Sylla Team Totals 3 % 1st Half: 11-30 36.7% 3 % 1st Half: 11-30 36.7% 5 % 1st Half: 10-14 71.4% cials: Marques Pettigrew,Rici als: Marques Pettigrew,Rici als: Marques Pettigrew,Rici	2nd 2nd 2nd c Craw	1-2 0-0 0-0 3-10 22-59 half: 11 half: 2 half: 11 ford,Gary n Battle 2	1-1 0-0 0-0 1-5 7-22 -29 37.9 -9 22.2 -11 100 Maxwell UCF-Not	2-2 0-0 0-0 2-3 21-25 % Gan % Gan .0 Gan	1 0 0 1 2 11 ne: 2 ne: 2	6 1 0 3 0 34 22-59 7-22 1-25	6 1 0 4 2 45 37 31 84	2 0 1 12 .3%	3 0 0 9	00000	0 0 0 0 1	1 0 0 0	1 0 0 1 10	25 16 2 4 18 200 200
01 05 13 22 31 F(3F(F) 3F(F) Offi Fec Atte	Anfuwann Jones Omar Payne Marchelus Avery Nils Machowski Thierno Sylla Team Totals 3 % 1st Half: 11-30 36.7% 3 % 1st Half: 5-13 38.5% 7 % 1st Half: 10-14 71.4% ris 1st Half: 10-14 71.4%	2nd 2nd 2nd c Craw	1-2 0-0 0-0 3-10 22-59 half: 11 half: 2 half: 11 ford,Gary n Battle 2	1-1 0-0 0-0 1-5 7-22 -29 37.9 -9 22.2 -11 100 Maxwell UCF-Not	2-2 0-0 0-0 2-3 21-25 % Gan % Gan .0 Gan	1 0 0 1 2 11 ne: 2 ne: 2	6 1 0 3 0 34 22-59 7-22 1-25	6 1 0 4 2 45 37 31 84	2 0 1 12 .3%	3 0 0 9	00000	0 0 0 0 1	1 0 0 0	1 0 0 1 10	25 16 2 4 18 200 200
01 05 13 22 31 F0 3F0 F Offi Tec 202	Antwann Jones Omar Payne Marchelus Avery Nilk Machowski Thierno Sylla Team Totals 3% ist Half: 11-30 36.7% 3% ist Half: 15-13 38.5% 5% ist Half: 10-14 71.4% 0% ist Half: 2014 71.4% 1046.5% Weres Virginia-Re nicial Switcher Statistics Metaler Market Statistics Market Statistics Metaler Market Statistics Market Statistics Metaler Market Statistics Market Statistics Metaler Market Statistics Market Statistics Metaler Market Statistics 3-24 Men's Basketball. Roun	2nd 2nd 2nd c Craw	1-2 0-0 0-0 3-10 22-59 half: 11 half: 2 half: 11 yford,Gary n Battle 2	1-1 0-0 0-0 1-5 7-22 -29 37.9 -9 22.2 -11 100 Maxwell UCF-Not	2-2 0-0 0-0 2-3 21-25 % Gan % Gan .0 Gan	1 0 0 1 2 11 ne: 2 ne: 2	6 1 0 3 0 34 22-59 7-22 1-25	6 1 0 4 2 45 37 31 84	2 0 1 12 .3%	3 0 0 9	0000	0 0 0 0 1	1 0 0 0 7	1 0 0 1 10	25 16 2 4 18 200 200
01 05 13 22 31 F(3F(F) 3F(F) Offi Tec Atte 202	Antwann Jones Omar Payne Marchelus Avery Nils Machowski Thierno Sylla Team Totals 3 % 1st Half: 11-30 36.7% 3 % 1st Half: 11-30 36.7% 5 % 1st Half: 10-14 71.4% cials: Marques Pettigrew,Rici als: Marques Pettigrew,Rici als: Marques Pettigrew,Rici	2nd 2nd 2nd 2nd 2nd 2nd 2nd 2nd 2nd 2nd	1-2 0-0 3-10 22-59 half: 11 half: 2 half: 11 yford,Gary n Battle 2 UCF vs W	1-1 0-0 0-0 1-5 7-22 -29 37.9 -9 22.2 -11 100 Maxwell UCF-Nor est Virgini	2-2 0-0 0-0 2-3 21-25 % Gan % Gan .0 Gan	1 0 0 1 2 11 ne: 2 ne: 2	6 1 0 3 0 34 22-59 7-22 1-25	6 1 0 4 2 45 37 31 84	2 0 1 12 .3% .8%	3 0 9 72	0 0 0 0 15	0 0 0 0 1 11	1 0 0 0 0 7	1 0 0 1 1 10 R	25 16 2 4 18 200 200

by periods	1st	2nd	Total		In	Off	2nd	F
/irginia	24	35	59	Points	Paint	T/0	Chance	
	37	35	72	WVU UCF	16 26	18	11	

Last FG - WVU 2nd-00:33, UCF 2nd-01:17. Largest lead - WVU None, UCF by 21 2nd-10:41. WVU led for 00:00. UCF led for 39:14. Game was tied for 00:46

Recap

UCF made twice as many free throws as West Virginia attempted to defeat the Mountaineers 72-59 at Addition Financial Arena in Orlando, Florida.

The Knights converted just one more field goal than the Mountaineers (22 to 21) but made a steady march to the foul line where they cashed in. UCF hit 21 of 25, compared to just 6 of 10 for WVU in a game that saw guard RaeQuan Battle's night end with 10:52 left when he was called for a double technical foul and was ejected from the game.

Battle, West Virginia's leading scorer, finished with just 5 points on 2 of 6 shooting.

No starter scored more than Kerr Kriisa's 9 points and Josiah Harris came off the bench to score a career-high 15 points on five 3-point field goals to lead WVU. He also added a team-high eight rebounds.

UCF, which led by as many as 21 points near the midway point of the second half, never trailed after starting the game or an 8-0 run

The Knights outscored West Virginia 26 to 16 in the paint, 24 to 6 in fastbreak points and 18 to 5 off turnovers. UCF had a 45 to 34 advantage on the glass, made 10 steals, forced 11 turnovers and limited West Virginia to just 36.2% shooting, the Mountaineers connecting on just 21 of their 58 field goal attempts

Forward Patrick Suemnick, coming off a career-high 20 points in the win against No. 3 Kansas, failed to score tonight by missing all six of his field goal attempts before fouling out late in the game.

Jaylin Sellers paced UCF with 18 points, Ibrahima Diallo contributed 14 points and a game-high 12 rebounds while Antwann Jones finished with 13.

'You look back at the UMass game and you look back at the Houston game, I worry so much about freedom of movement and we're not the biggest, strongest dudes on the block and that's the type of game (UCF) plays," Eilert said. "If you don't have a lot of freedom of movement and you can't go downhill on people when they're hip checking you and steering you, it's a hard game to create advantages.

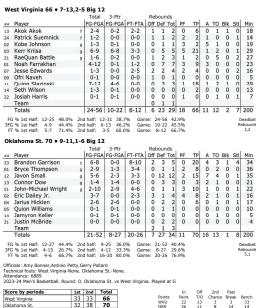
"They played downhill, and we were going side-to-side and that was probably the difference in the game," Eilert added.

Jesse Edwards, who dressed for last week's game against Kansas but did not see the court, was dressed again as he tries to come back from a wrist injury. Edwards missed his ninth straight game since fracturing his wrist in the Massachusetts loss on Dec. 16

Game #20

Oklahoma State 70. West Virginia 66 Jan. 27. 2024 • Gallagher-Iba Arena

Stillwater, Okla.



1st 2nd Total 33 33 66 32 38 70 Off T/O 13 11 In Paint 22 26 Points WVU OKS West Virginia Oklahoma St. Score tied - 8 times. Lead changed - 10 times Last FG - WVU 2nd-03:03, OKS 2nd-00:53. Largest lead - WVU by 7 2nd-05:08, OKS by 7 1st-10:07. WVU led for 20:21. OKS led for 16:07. Game was tied for 03:32.

Recap

Oklahoma State outscored West Virginia 6-0 over the game's 53 seconds to defeat the Mountaineers 70-66 at Gallagher-Iba Arena in Stillwater, Oklahoma

West Virginia was leading the Cowboys 64-62 with 2:26 to go on a Jesse Edwards free throw. Edwards was seeing his first game action since injuring his wrist in the UMass loss back on Dec. 16.

After Edwards' free throw, OSU tied the game on Brandon Garrison's free throws with 1:27 remaining. Akok Akok was fouled by Javon Small 15 seconds later and made two free throws to put West Virginia back in the lead, 66-64, but Small answered with a big 3 to put the Cowboys ahead 67-66.

Noah Farrakhan couldn't get his layup attempt to go down at the other end, and Akok had the ball stolen by Garrison after grabbing the offensive rebound. Out of that came a foul by Kerr Kriisa, who put Garrison back at the line with 27 seconds showing on the clock. Garrison made both and Akok's unsuccessful 3-point shot at the other end gave OSU the ball with 10 seconds left.

Following a timeout, RaeQuan Battle fouled Garrison with nine seconds left. He missed the first one but made the second to give OSU a two-possession advantage, which ultimately ended up being the final score of the contest.

West Virginia, seeking its first road victory of the year, led for more than half of the game, including a seven-point advantage, 61-54, with 5:08 left on Quinn Slazinski's 3. Unfortunately, the Mountaineers' only other field goal over the remaining 5:08 was Patrick Suemnick's layup with 3:03 to go.

Edwards played 16 minutes in his first game action in more than a month and finished with 4 points and four rebounds.

Edwards was 2 of 5 at the line today.

Kriisa led all scorers with 21 points, including 18 from 3-point distance. The guard finished 6-of-8 from behind the 3-point arc and 6 of 9 overall.

Slazinski chipped in with 18 on 7 of 12 shooting coming off the bench.

Oklahoma State, which snapped its six-game Big 12 losing streak to begin conference play and lost seven games by five points or less, got 20 points from Garrison, 15 from Small and 10 from guard John-Michael Wright.

The contest was once again decided at the free throw line where the Cowboys made more free throws than the Mountaineers attempted, as was the case in Tuesday's loss at UCF. OSU was 20 of 26 at the line while WVU finished 8 of 12.

Game #21 West Virginia 69, Cincinnati 65 Jan. 31, 2024 • WVU Coliseum

Morgantown, W.Va.

Cincinnati 65 • 14-7,3-5 Big 12 otal Player
 Viktor Lakhin
 Simas Lukosius
 Aziz Bandaogo
 Day Day Thomas
 John Newman III
 Dan Skillings Jr.
 Jizzle James
 Leok Poed Josh Reed 13 33 Ody Oguama Team Totals
 3
 1
 4
 3

 25-66
 9-32
 6-8
 18
 24
 42
 18
 65
 12
 13
 5
 8 200 FG % 1st Half: 11-31 35.5% 2nd half: 14-35 40.0% Game: 25-66 37.9% 3FG % 1st Half: 1-10 10.0% 2nd half: 8-22 36.4% Game: 9-32 28.1% FT % 1st Half: 4-6 66.7% 2nd half: 2-2 10.0.0 Game: 6-8 75.0% Deadball Rebounds West Virginia 69 • 8-13,3-5 Big 12
 Rebounds

 T-FTA Off Def Tot

 d-6
 1
 4
 5

 3-9
 6
 4
 10

 0-0
 0
 5
 5

 4-6
 0
 3
 3

 5-6
 0
 2
 2

 0-0
 0
 2
 2

 0-1
 0
 0
 0

 0-0
 1
 1
 1

 0-0
 0
 1
 1

 0-0
 0
 0
 0
 0

 0-0
 0
 0
 0
 0

 0-0
 0
 0
 0
 0

 0-0
 0
 0
 0
 0

 0-0
 0
 0
 0
 0

 0-0
 0
 0
 0
 0

 0-0
 0
 0
 0
 0
 Player Quinn Slazinski Jesse Edwards Kobe Johnson TP 15 25 2 10 10 5 0 2 0 0 0 0 0 PF 2 2 0 2 3 0 0 1 4-6 3-9 0-0 4-6 5-6 0-0 0-1 0-0 0-0 0-0 0-0 0-0 0-0 0-0 2-6 1-2 1-1 0-0 0-0 0-0 0-0 0-0 11-17 1-5 2-6 2-6 2-4 0-0 1-2 0-1 0-0 0-1 Kerr Kriisa RaeQuan Battle Noah Farrakhan Ofri Naveh Akok Akok Seth Wilson 21 01 09 13 14 22 24 0 Josiah Harris Patrick Suemnick Team Totals 2 2 4 9 24 33 11 24-51 5-11 16-28 69 15 11 4 200
 FG % 1st Half:
 10-27
 37.0%
 2nd half:
 14-24
 58.3%

 3FG % 1st Half:
 1-5
 20.0%
 2nd half:
 4-6
 66.7%

 FT % 1st Half:
 2-6
 33.3%
 2nd half:
 14-22
 63.6%
 Game: 24-51 47.1% Game: 5-11 45.5% Game: 16-28 57.1% Officials: Roger Ayers,Bert Smith,Jeb Hartness Technical fouls: Cincinnati-Jamille Reynolds. West Virginia-Quinn Slazinski. Attendance: 10349 2023-24 Mer's Basketball. Round: 0. Cincinnati vs West Virginia. Played at ketball. Round: 0. Cincinnati vs West Virginia. Played at WVU
 1st
 2nd
 Total

 27
 38
 65

 23
 46
 69
 Score by periods 2nd Chance 6 10 Off T/O 12 20 Points UC WVU Paint 30 Bend 27 West Virginia Last FG - UC 2nd-00:03, WVU 2nd-01:04. Largest lead - UC by 10 2nd-06:29, WVU by 6 2nd-00:08. UC led for 19:10. WVU led for 15:05. Game was tied for 05:45.

Recap

Jesse Edwards didn't make many free throws, but he made the one that counted. The senior's free throw with 21 seconds left gave West Virginia a four-point lead and enough cushion to defeat Cincinnati 69-65 at the WVU Coliseum

The Mountaineers overcame a double-digit, second-half deficit because it had Edwards back in the lineup.

The Syracuse transfer scored a season-high 25 points, 19 of those coming in the second half, and grabbed 10 rebounds to help the Mountaineers snap a two-game losing streak and continue their strong recent play at the WVU Coliseum

Cincinnati had the Mountaineers dead in the water with 6:29 left when Simas Lukosius' jumper gave the Bearcats a 60-50 lead

But it took WVU just 3:17 to erase it. After a Quinn Slazinski free throw, Edwards followed up RaeQuan Battle's miss with a dunk and then tacked on a lavup off a pretty pickand-roll feed from Slazinski. Edwards rebounded Dan Skillings Jr.'s missed 3 and the ball eventually found its way to Slazinski beyond the top of the key where he got his 3 to go down, reducing UC's lead to 60-58

West Virginia turned Lukosius' turnover into more points on an Edwards dunk at the other end. Edwards completed the 12-0 run with a layup to give WVU a 62-60 lead with 1:47 left.

Viktor Lakhin's 3 untied it, but Battle answered with a long 3 right in front of WVU's bench with 1:04 left. Missed 3s by Day Day Thomas and Skillings allowed WVU to extend its lead to five on free throws by Kriisa, Edwards and Slazinski, the big one coming from Edwards.

Edwards was 9-of-9 from the floor in the second half and finished the game making 11 of 17. He was only 3 of 9 from the free throw line because the wrist on his shooting hand was heavily bandaged as a result of fracturing it in the loss at Massachusetts six weeks ago.

Edwards became the first player in school history to have 25 points, 10 rebounds and four blocked shots in a game.

West Virginia shot 47.1% from the floor and had a 16 to 6 advantage at the free throw line against the Bearcats. WVU outscored UC 34 to 30 in the paint and 22 to 12 off the Bearcats' 13 turnovers.

Slazinski chipped in with 15, while Kriisa and Battle scored 10 each

Skillings led Cincinnati with 15 points, while Lukosius scored 13 and Thomas contributed 12 three of those coming from behind the 3-point arc.





Game #22 No. 22/21 BYU 86, West Virginia 73

Feb. 3, 2024 • WVU Coliseum

Morgantown, W.Va.

		Total	3-Ptr			oun								
**	Player	FG-FGA	FG-FGA	FT-FTA	Off	Def	Tot	PF	TP	Α	то	Blk	Stl	Min
00	Noah Waterman f	0-1	0-1	0-0	0	2	2	1	0	0	0	1	0	17
45	Fousseyni Traore f	10-15	0-0	4-4	6	3	9	3	24	3	1	2	1	31
02	Jaxson Robinson g	4-11	4-9	0-0	0	4	4	2	12	1	2	0	1	34
20	Spencer Johnson g	6-15	3-11	0-0	1	3	4	2	15	0	1	0	2	32
30	Dallin Hall g	3-6	1-4	1-2	0	5	5	1	8	12	1	0	0	35
04	Atiki Ally Atiki	0-1	0-0	1-4	1	1	2	3	1	0	3	0	0	8
15	Richie Saunders	6-10	4-6	1-1	1	3	4	1	17	0	0	0	0	20
21	Trevin Knell	3-7	1-5	2-3	0	5	5	0	9	3	0	1	0	23
	Team				0	0	0			-				
	Totals	32-66	13-36	9-14	9	26	35	13	86	19	8	4	4	200
F	G % 1st Half: 15-35 42.9% 2n	half: 17	7-31 54.8	% Gan	ne: 3	2.66	48	5%						Deadhall
		d half: 8			ne: 1									ebounds
F	T % 1st Half: 3-6 50.0% 2n	d half: 6	5-8 75.0	1% Gan	ne: 9	9-14	64	.3%						3,3
	est Virginia 73 • 8-14,3-6	Di- 13												
vv	est virginia 75 • 8-14,5-0													
		Total	3-Ptr FG-FGA	-		oun			-		-	-		
**	Player								TP			Blk		Min
11	Quinn Slazinski f	2-11	0-4	0-0	0	0	0	1	4	2	0	0	1	26
07	Jesse Edwards c	7-9	0-0	2-5	2	5	7	3	16	2	0	2	1	23
02	Kobe Johnson g	0-2	0-1	0-0	0	0	0	1	23	0	3	0	0	17
03	Kerr Kriisa g	8-14	5-10	2-2	0	5	5	2			2	0	2	36
21	RaeQuan Battle g	5-15	2-7	2-2	1	3	4	2	14	0	1	0	0	31
01	Noah Farrakhan	1-5	0-1	0-0	2	2	4	1	2	3	2	0	0	22
14	Seth Wilson	1-3	0-2	0-0	0	25	2	1	2	1	0	0	0	14
22	Josiah Harris	2-4	1-3	3-3	1		6	1	8	1	1	0	0	14
	Patrick Suemnick	2-3	0-0	0-0	2	4	6	1	4	0	0	0	0	17
24														
24	Team				1	0	1				-	-		
24	Team Totals	28-66	8-28	9-12	9	26	35	13	73	13	9	2	4	200
	Totals	28-66	10.000			26	35		73	13	9	2		200 Deadball
3F0	Totals G % 1st Half: 13-37 35.1% 2n G % 1st Half: 3-15 20.0% 2n	d half: 15 d half: 5	-29 51.7 -13 38.5	% Gan % Gan	9 ne: 2 ne: 1	26 8-66 3-28	35 42 28	4%	73	13	9	2	6	Deadball
F(3F(Totals G % 1st Half: 13-37 35.1% 2n G % 1st Half: 3-15 20.0% 2n	d half: 15	-29 51.7 -13 38.5	% Gan % Gan	9 ne: 2	26 8-66 3-28	35 42 28	.4%	73	13	9	2	6	Deadball
F(3F(F	Totals G % 1st Half: 13-37 35.1% 2n G % 1st Half: 3-15 20.0% 2n T % 1st Half: 0-1 0.0% 2n	d half: 15 d half: 5 d half: 9	5-29 51.7 -13 38.5 -11 81.8	% Gan % Gan	9 ne: 2 ne: 1	26 8-66 3-28	35 42 28	4%	73	13	9	2	6	Deadball
F(3F(F	Totals G % 1st Half: 13-37 35.1% 2n G % 1st Half: 3-15 20.0% 2n	d half: 15 d half: 5 d half: 9 ny Padilla	5-29 51.7 -13 38.5 -11 81.8	% Gan % Gan	9 ne: 2 ne: 1	26 8-66 3-28	35 42 28	4%	73	13	9	2	6	Deadball
FG 3FG F Offi Tec Atte	Totals G % 1st Half: 13-37 35.1% 2n G % 1st Half: 3-15 20.0% 2n T % 1st Half: 0-1 0.0% 2n right: Blake Harris,Tyler Kumpf,To nnical fouls: Blake Harris,Tyler Kumpf,To nnical rouls: TP53 20.0% 2n	d half: 15 d half: 5 d half: 9 ny Padilla inia-None.	5-29 51.7 -13 38.5 -11 81.8	% Gan % Gan % Gan	9 ne: 2 ne: 1 ne: 9	26 8-66 3-28 9-12	35 42 28 75	4%	73	13	9	2	6	Deadball
FG 3FG F Offi Tec Atte	Totals G % 1st Half: 13-37 35.1% 2n G % 1st Half: 3-15 20.0% 2n T % 1st Half: 0-1 0.0% 2n cials: Blake Harris,Tyler Kumpf,To Inical fouls: BVU-None. West Virg	d half: 15 d half: 5 d half: 9 ny Padilla inia-None.	5-29 51.7 -13 38.5 -11 81.8	% Gan % Gan % Gan	9 ne: 2 ne: 1 ne: 9	26 8-66 3-28 9-12	35 42 28 75	4%	73	13	9	2	6	Deadball
F(3F(F Offi Tec 202	Totals 6 % 1st Half: 13-37 35.1% 2n 6 % 1st Half: 3-15 20.0% 2n 7 % 1st Half: 0-1 0.0% 2n cials: Blake Harris, Tyler Kumpf, To Tomber, West Virg nadance: 11753 13-24 23-24 Men's Basketball. Round: 0.	d half: 15 d half: 5 d half: 9 ny Padilla inia-None. BYU vs W	5-29 51.7 -13 38.5 -11 81.8 -	% Gan % Gan % Gan	9 ne: 2 ne: 1 ne: 9	26 8-66 3-28 9-12	35 42 28 75	4%	73		9	-	6	Deadball
F(3F(F Offi Tec 202	Totals G % ist Half: 13-37 35.1% 2n G % ist Half: 3-15 20.0% 2n T % ist Half: 0-1 0.0% 2n rials: Blake Harris, Tyler Kump, Tor 2n 2n Incial foul:s PVU-None. West VU-None: 11753 324 Men's Basketball. Round: 0. ore by periods 1st 1st 1st	d half: 15 d half: 5 d half: 9 ny Padilla inia-None. BYU vs W 2nd T	5-29 51.7 -13 38.5 -11 81.8	% Gan % Gan % Gan	9 ne: 2 ne: 1 ne: 9	26 8-66 3-28 9-12	35 42 28 75	.4% .6% .0%		m c	2nd	– Fa	E R	Deadball

Last FG - BYU 2nd-01:27, WVU 2nd-01:13. Largest lead - BYU by 17 2nd-13:44, WVU by 4 1st-17:18. BYU led for 30:21 W/U led for 07:18 Gene was tied for 07:21

Recap

Foussyni Traore got an emergency start at center and responded with a season-high 24 points in leading 22ndranked BYU to an 86-73 victory over West Virginia at the WVU Coliseum

BYU's regular starting center, Aly Khalifa, did not make the trip to Morgantown because of illness.

The Cougars overcame some cold first-half shooting to connect on 54.8% of their field goal attempts in the second half, including 8-of-19 from behind the arc.

West Virginia coach Josh Eilert points to BYU's 19 secondchance points off nine offensive rebounds as a deciding factor in the game.

"They do a good enough job in the half court and to get those extra 3s were a killer," he said. "When you combine second-chance and fastbreak scoring, that's 27 points right there and those are easy buckets."

After seeing its 17-point lead whittled down to six, 67-61, BYU got a Richie Saunders bank-shot 3 ahead of the shot clock to push the Cougars' lead back to nine. Another 3 by Trevin Knell answered two RaeQuan Battle free throws to make it an eight-point lead.

More triples by Jaxson Robinson and Dallin Hall pushed the margin back to 14 with 1:27 remaining.

"Those were demoralizing shots and credit to them because they went in," Eilert said.

Overall, BYU was 32 of 66 from the floor for 48.5% and 13 of 36 from 3 for 36.1%. The Cougars came into the game averaging more than 12 3-pointers per game.

Spencer Johnson contributed 15 points and Robinson tallied 12 for the Cougars.

Traore, at 6-foot-6 and 240 pounds, was giving up five inches to West Virginia's starting center Jesse Edwards and two inches to backup Patrick Suemnick. Traore drew a couple of early fouls on Edwards to send him to the bench and then began working on the others.

He was 10 of 15 from the floor, 4 of 4 from the free throw line and grabbed nine rebounds

BYU assisted on 19 of its 32 field goals and turned the ball over just eight times.

West Virginia, which had its three-game home winning streak snapped, got a season-high 23 points from guard Kerr Kriisa, who made 8 of his 14 field goal attempts including half of his 10 3-point tries

Edwards scored 16 on 7-of-9 shooting while Battle finished with 14

Game #23

Texas 94, West Virginia 58 Feb. 10, 2024 • Moody Center

Austin, Texas

West Virai	nia 58 • 8-15,	3-7	Ria 12												
mest mg			Total	3-Ptr		Pat	oun	de							
## Player				FG-FGA	ET-ETA		Def		PF	TP	A	то	Blk	Stl	Min
	azineki		3-10	0-4	0-0	0	4	4	0	6	0	1	0	0	24
11 Quinn Sl 07 Jesse Ed		f	7-9	0-4	3-6	4	5	9	2	17	0	1	1	0	23
		с	1-3	0-0	0-1	4	1	1	0	2	0	5	0	0	23
		g					2		0	2	4	3		0	
03 Kerr Krii		g	1-4	1-3	0-0	0		2					0		29
21 RaeQuar		g	4-12	1-3	1-2	2	3	5	2	10	0	2	1	1	31
01 Noah Fa			4-8	1-3	2-2	0	8	8	2	11	0	1	0	1	24
	galoa-Nelson		0-1	0-0	0-0	0	0	0	0	0	0	2	0	0	5
09 Ofri Nav			0-1	0-0	2-2	1	0	1	2	2	0	0	0	0	7
13 Akok Ak			0-1	0-0	2-4	1	0	1	0	2	2	0	0	0	10
22 Josiah H			0-1	0-0	0-0	0	1	1	1	0	0	0	0	0	9
	Suemnick		1-5	0-0	3-4	0	1	1	1	5	0	0	0	0	14
Team						3	1	4							
Totals			21-55	3-13	13-21	11	26	37	10	58	6	15	2	2	200
FG % 1st Hal 3FG % 1st Hal FT % 1st Hal Texas 94 •	f: 1-2 50.0%	2nd 2nd	d half: 2 d half: 8	-31 29.0 -11 18.2 -10 80.0	% Gar	ne: 1	3-13 3-21	23 61	.2% .1% .9%						eadball ebounds 4
			Total	3-Ptr		Ret	ooun	ds							
## Player			FG-FGA	FG-FGA	FT-FTA	Off	Def	Tot	PF	TP	A	то	Blk	Stl	Min
01 Dylan Di	SIL	f	10-16	7-10	0-0	0	1	1	1	27	3	0	1	2	26
23 Dillon Mi		f	6-13	0-0	0-0	1	7	8	1	12	4	0	2	2	28
02 Chendal		9	4-5	0-0	5-6	3	3	6	4	13	4	1	0	0	30
03 Max Abr		g	6-13	5-12	2-2	0	6	6	2	19	9	Ô	1	Ő	30
04 Tyrese H		q	8-12	3-4	0-0	1	4	5	2	19	7	1	Ô	2	28
05 Kadin Sh		g	0-12	0-0	0-0	1	0	1	5	0	Ó	1	1	0	9
09 Ithiel Ho			1-3	0-2	0-0	1 o	1	1	1	2	0	1	1	1	25
13 Gavin Pe			0-1	0-1	0-0	0	0	0	Ô	0	1	0	0	1	3
			0-1	0-0	0-0	0	0	0	0	0	0	1	0	0	3
14 Alex Ana 20 Preston			0-0	0-0	0-0	0	0	0	0	0	0	0	0	0	1
20 Prestor			0-0	0-0	0-0	0	0	0	1	0	0	0	0	0	5
			1-3	0-2	0-0	0	1	1	0	2	0	0	0	0	3
22 Devon P															
	unningham		0-1	0-1	0-0	1	3	4	3	0	0	0	0	0	9
Team				15.00		2	1	3				-	-		0.00
	f: 8-16 50.0% f: 1-2 50.0% Divine,Christophe	2nd 2nd r Me	d half: 6 rlo,Antinio	-16 43.8 -6 100 Petty	% Gan	9 ne: 3 ne: 1 ne:		46	.4%	94	28	5	6	0	200 eadball ebound: 0
Attendance: 10 2023-24 Men's	Basketball. Round	: 0.	Texas vs	West Virg	inia. Playe	ed at I	Mood	y Ce				2-4			
Score by peri		1st		otal			Point		In Paint	0 T/		2nd hano	Fa e Bre		Bench
West Virginia		30		58			WVU		30	é		8		5	20
Texas		55	39 9	94			т		30	2	9	10	1	7	4
	nd-01:29, T 2nd-00:								s	core t	ed - 3	3 time	25.		

argest lead - WVU by 2 1st-19:41, T by 43 2nd-03:16. WVU led for 00:40. T led for 38:09. Game was tied for 01:11.

Recap

Dylan Disu's 27 points led Texas to a 94-58 victory over West Virginia at the Moody Center in Austin, Texas.

Disu was one of five Longhorn players to reach double figures in the 36-point victory. Max Abmas and Tyrese Hunter contributed 19 each, Chendall Weaver scored 13 and Dillon Mitchell added 12 for Texas.

The Longhorns began the game with impressive offensive efficiency and ended the game making 36 of their 70 field goal attempts for 51.4%. In the first half, they made 65.7% of their field goal attempts, including 7-of-7 from Disu.

After the game was tied 7-7, Texas scored 20 of the game's next 24 points to build a 16-point lead. A Disu 3 got the lead to 20 and it eventually got to 27 with 1:15 left in the half on Abmas' 3.

UT assisted on 28 of its 36 field goal attempts and turned West Virginia's 15 turnovers into 29 points.

"That's the game right there," West Virginia coach Josh Eilert said. "They were 100% the aggressor and they took it to us. It was a physical game and when teams are really physical with us, we struggle. We struggled against UMass. We struggled against Houston's physicality and I don't know how we correct that, but 100% that was their game plan.

From behind the 3-point arc, Texas made 15 of 32 with Disu accounted for seven of those. Abmas made five and Hunter with three.

West Virginia shot 38.2% overall, but just 29% in the second half when Eilert removed his starters and played his backups when the game got out of hand.

Center Jesse Edwards scored 17 points, making 7-of-9 from the floor, while grabbing a game-high nine rebounds. Guards Noah Farrakhan scored 11 and RaeOuan Battle added 10 for the Mountaineers.

This game was very similar to last year's 34-point loss in the Moody Center when Rodney Terry's Longhorns made better than 50% of their 3-point attempts and scored 94 points.

West Virginia defeated Texas 76-73 in Morgantown in Januarv

A paid attendance of 10,073 watched these two teams play each other for the final time during the regular season in Austin. Texas is leaving the Big 12 for the SEC next season.

Game #24 TCU 81, West Virginia 65

Feb. 12, 2024 • Schollmaier Arena Fort Worth. Texas

		Total	3-Ptr FG-FGA			oun			-		-	Blk		
##	Player								TP					
11	Quinn Slazinski f	6-11	3-6	0-0	1	4	5	1	15	5	4	0	0	33
07	Jesse Edwards c	1-6	0-0	4-4	1	3	4	4	6	1	3	0	0	19
02	Kobe Johnson g	1-2	0-0	3-4	0	23	23	1	5	0	0	0	0	2
03	Kerr Kriisa g	5-9	3-6	0-0	0	3	3	2	13	4	6	0	2	3
21	RaeQuan Battle g	7-17	2-6	5-6	0	5	5	1	21	1	3	2	1	3
01	Noah Farrakhan	1-5	0-4	2-2	0	1	1	3	4	0	3	0	0	1
09	Ofri Naveh	0-0	0-0	0-0	0	0	0	0	0	0	0	0	0	
13	Akok Akok	0-1	0-0	0-0	0	2	2	1	0	1	0	1	0	1
14	Seth Wilson	0-0	0-0	0-0	0	2	2	0	0	1	0	0	0	
22	Josiah Harris	0-2	0-2	0-0	0	2	2	0	0	0	0	0	0	
24	Patrick Suemnick	0-1	0-0	1-2	1	1	2	3	1	0	0	1	0	1
	Team				6	1	7							
	Totals	21-54	8-24	15-18	9	26	35	16	65	13	19	4	3	20
тс	11 81 • 17-7 6-5 Big 12													
тс	U 81 • 17-7,6-5 Big 12	Total	3-Ptr		Reb	oun	ds							
			3-Ptr FG-FGA	FT-FTA				PF	ТР	A	то	Blk	Stl	Mi
**	U 81 • 17-7,6-5 Big 12 Player Emanuel Miller f			FT-FTA 4-5		Def				A	<u>то</u>	Blk 1		
##	Player	FG-FGA	FG-FGA		Off	Def 3 2	Tot 4 2	PF 2 3	TP 14 6	4			Stl 2	3
## 02 08	Player Emanuel Miller f	FG-FGA 5-10	FG-FGA 0-1	4-5	Off 1	Def 3 2 5	Tot 4 2 7	2	14	4 0 5	4 0 2	1	2 1 2	3
## 02 08 00	Player Emanuel Miller f Ernest Udeh Jr. c	FG-FGA 5-10 3-3	FG-FGA 0-1 0-0	4-5 0-0	Off 1 0	Def 3 2 5 5	Tot 4 2	2 3 4 3	14 6	4 0 5 2	4	1 0	2	3 1 2
## 02 08 00 04	Player Emanuel Miller f Ernest Udeh Jr. c Micah Peavy g	FG-FGA 5-10 3-3 4-8	FG-FGA 0-1 0-0 0-1	4-5 0-0 1-1	0ff 1 0 2	Def 3 2 5 5 0	Tot 4 2 7 5 0	2 3 4	14 6 9	4 0 5 2 2	4 0 2	1 0 0	2 1 2	3 1 2 2
## 02 08 00 04 11	Player Emanuel Miller f Ernest Udeh Jr. c Micah Peavy g Jameer Nelson Jr. g	FG-FGA 5-10 3-3 4-8 5-8	FG-FGA 0-1 0-0 0-1 1-4	4-5 0-0 1-1 3-5	0ff 1 0 2 0	Def 3 2 5 5 0	Tot 4 2 7 5 0	2 3 4 3	14 6 9 14	4 0 5 2	4 0 2 2	1 0 0 4	2 1 2 3	3 1 2 2 2
## 02 08 00 04 11 03	Player Emanuel Miller f Ernest Udeh Jr. c Micah Peavy g Jameer Nelson Jr. g Trevian Tennyson g	FG-FGA 5-10 3-3 4-8 5-8 4-10	FG-FGA 0-1 0-0 0-1 1-4 4-8	4-5 0-0 1-1 3-5 2-2	Off 1 0 2 0 0 0 0 0	Def 3 2 5 5 0 2 2	Tot 4 2 7 5 0 2 2	2 3 4 3 2 1 3	14 6 9 14 14 1 6	4 0 5 2 2	4 0 2 2 1	1 0 4 0 0	2 1 2 3 0 0 0	Mi 3 1 2 2 2 2
## 02 08 00 04 11 03 05	Player Emanuel Miller f Ernest Udeh Jr. c Micah Peavy g Jameer Nelson Jr. g Trevian Tennyson g Avery Anderson III	FG-FGA 5-10 3-3 4-8 5-8 4-10 0-5	FG-FGA 0-1 0-0 0-1 1-4 4-8 0-2	4-5 0-0 1-1 3-5 2-2 1-2	Off 1 0 2 0 0 0 0 0 0 2	Def 3 2 5 5 0 2 2 2	Tot 4 2 7 5 0 2 2 4	2 3 4 3 2 1 3 0	14 6 9 14 14	4 0 5 2 2 5	4 0 2 2 1 1	1 0 4 0	2 1 2 3 0	3 1 2 2 2 2
## 02 08 00 04 11 03 05 12	Player Emanuel Miller f Ernest Udeh Jr. c Micah Peavy g Jameer Nelson Jr. g Jameer Nelson Jr. g Avery Anderson III Chuck O'Bannon	FG-FGA 5-10 3-3 4-8 5-8 4-10 0-5 3-5	FG-FGA 0-1 0-0 0-1 1-4 4-8 0-2 0-2	4-5 0-0 1-1 3-5 2-2 1-2 0-0	Off 1 0 2 0 0 0 0 0 2 2 2	Def 3 2 5 5 0 2 2	Tot 4 2 7 5 0 2 2 4 5	2 3 4 3 2 1 3	14 6 9 14 14 1 6	4 0 5 2 2 5 0	4 0 2 2 1 1 1	1 0 4 0 0	2 1 2 3 0 0 0	3 1 2 2 2 2 1 1
## 02 08 00 04 11 03 05 12	Player Emanuel Miller f Ernest Udeh Jr. c Micah Peavy g Jameer Nelson Jr. g Trevian Tennyson g Avery Anderson III Chuck O'Bannon Xavier Cork	FG-FGA 5-10 3-3 4-8 5-8 4-10 0-5 3-5 3-5 3-6	FG-FGA 0-1 0-0 0-1 1-4 4-8 0-2 0-2 0-2 0-0	4-5 0-0 1-1 3-5 2-2 1-2 0-0 0-0	Off 1 0 2 0 0 0 0 0 2 2 2 2	Def 3 2 5 5 0 2 2 2 3 1	Tot 4 2 7 5 0 2 2 4	2 3 4 3 2 1 3 0	14 6 9 14 14 1 6 6	4 0 5 2 2 5 0 0	4 0 2 1 1 1 0	1 0 4 0 0 0 1 0	2 1 2 3 0 0 1 1	3 1 2 2 2 2 1 1 2
## 02 08 00 04 11 03 05 12	Player Emanuel Miller f Ernest Udeh Jr. c Micah Peavy g Jameer Nelson Jr. g Trevian Tennyson g Avery Anderson III Chuck O'Bannon Xavier Cork JaKobe Coles	FG-FGA 5-10 3-3 4-8 5-8 4-10 0-5 3-5 3-5 3-6	FG-FGA 0-1 0-0 0-1 1-4 4-8 0-2 0-2 0-2 0-0 1-2	4-5 0-0 1-1 3-5 2-2 1-2 0-0 0-0	Off 1 0 2 0 0 0 0 0 2 2 2 2	Def 3 2 5 5 0 2 2 2 3	Tot 4 2 7 5 0 2 2 4 5	2 3 4 3 2 1 3 0 2	14 6 9 14 14 1 6 6 11	4 0 5 2 2 5 0 0	4 0 2 1 1 1 0 0	1 0 4 0 0 0 1 0	2 1 2 3 0 0 0 1	3 1 2 2 2 2 1 1 2
## 02 08 00 04 11 03 05 12 21	Player Emanuel Miller Emest Udeh Jr. c Micah Peayon Jr. g Jameer Nelson Jr. g Trevlan Fennyson G Avery Anderson III Chuck O'Bannon Xavier Cork Jakobe Coles Team Totals	FG-FGA 5-10 3-3 4-8 5-8 4-10 0-5 3-5 3-5 3-6 4-9	FG-FGA 0-1 0-0 0-1 1-4 4-8 0-2 0-2 0-0 1-2 6-20	4-5 0-0 1-1 3-5 2-2 1-2 0-0 0-0 2-3 13-18	Off 1 0 2 0 0 0 0 0 2 2 2 2	Def 3 2 5 5 0 2 2 3 1 25	Tot 4 2 7 5 0 2 2 4 5 3 34	2 3 4 3 2 1 3 0 2 20	14 6 9 14 14 1 6 6 11	4 0 5 2 2 5 0 0 2	4 0 2 1 1 1 0 0	1 0 4 0 0 0 1 0	2 1 2 3 0 0 1 1 1	3 1 2 2 2 1 1 2 20
## 02 08 00 04 11 03 05 12 21 FG 3FG	Player Emanuel Miller f Emastu Udeh Jr. c Micah Peavy r. g Jameer Nelson Jr. g Trevlan Tennyson g Avery Anderson III Chuck O'Bannon Xavier Cork JaKobe Coles Team Totals % 1st Half: 16-29 55.2% 2nc % 1st Half: 5-9 55.5% 2nc	FG-FGA 5-10 3-3 4-8 5-8 4-10 0-5 3-5 3-6 4-9 31-64 half: 15 half: 1	FG-FGA 0-1 0-0 0-1 1-4 4-8 0-2 0-2 0-0 1-2 6-20 -35 42.9 11 9.1	4-5 0-0 1-1 3-5 2-2 1-2 0-0 0-0 2-3 13-18 % Gan % Gan	Off 1 0 2 0 0 0 0 0 2 2 2 9 ne: 3 ne: 6	Def 3 2 5 5 0 2 2 2 3 1 25 1-64 5-20	Tot 4 2 7 5 0 2 2 4 5 3 3 4 5 3 4 8 30	2 3 4 3 2 1 3 0 2 20 -4%	14 6 9 14 14 1 6 6 11	4 0 5 2 2 5 0 0 2	4 0 2 1 1 1 0 0	1 0 4 0 0 0 1 0	2 1 2 3 0 0 1 1 1	3 1 2 2 2 2 1 1 2 2 1 2 0 20
## 02 08 00 04 11 03 05 12 21 FG 3FG	Player Emanuel Miller f Emastu Udeh Jr. c Micah Peavy r. g Jameer Nelson Jr. g Trevlan Tennyson g Avery Anderson III Chuck O'Bannon Xavier Cork JaKobe Coles Team Totals % 1st Half: 16-29 55.2% 2nc % 1st Half: 5-9 55.5% 2nc	FG-FGA 5-10 3-3 4-8 5-8 4-10 0-5 3-5 3-6 4-9 31-64 half: 15 half: 1	FG-FGA 0-1 0-0 0-1 1-4 4-8 0-2 0-2 0-0 1-2 6-20 -35 42.9	4-5 0-0 1-1 3-5 2-2 1-2 0-0 0-0 2-3 13-18 % Gan % Gan	Off 1 0 2 0 0 0 0 0 2 2 2 9 ne: 3	Def 3 2 5 5 0 2 2 2 3 1 25 1-64 5-20	Tot 4 2 7 5 0 2 2 4 5 3 3 4 5 3 4 8 30	2 3 4 3 2 1 3 0 2 20 -4%	14 6 9 14 14 1 6 6 11	4 0 5 2 2 5 0 0 2	4 0 2 1 1 1 0 0	1 0 4 0 0 0 1 0	2 1 2 3 0 0 1 1 1	3 1 2 2 2 2 1 1 1 2 20 20
## 02 08 00 04 11 03 05 12 21 FG 3FG FT	Player Emanuel Miller f Ernest Udeh Jr. c Micah Peavy g Jameer Nelson Jr. g Trevian Tennyson g Avery Anderson III Chuck O'Bannon Xavier Cork JaKobe Coles Team Totals % 1st Half: 16-29 55.2% 2m % 1st Half: 10-15 66.7% 2m % 1st Half: 10-15 66.7% 2m	FG-FGA 5-10 3-3 4-8 5-8 4-10 0-5 3-5 3-6 4-9 31-64 half: 15 half: 13 half: 3	FG-FGA 0-1 0-0 0-1 1-4 4-8 0-2 0-2 0-0 1-2 6-20 -35 42.9 11 9.1 -3 100	4-5 0-0 1-1 3-5 2-2 1-2 0-0 0-0 2-3 13-18 % Gan % Gan	Off 1 0 2 0 0 0 0 0 2 2 2 9 ne: 3 ne: 6	Def 3 2 5 5 0 2 2 2 3 1 25 1-64 5-20	Tot 4 2 7 5 0 2 2 4 5 3 3 4 5 3 4 8 30	2 3 4 3 2 1 3 0 2 20 -4%	14 6 9 14 14 1 6 6 11	4 0 5 2 2 5 0 0 2	4 0 2 1 1 1 0 0	1 0 4 0 0 0 1 0	2 1 2 3 0 0 1 1 1	3 1 2 2 2 2 1 1 2 2 1 2 0 20
## 02 08 00 04 11 03 05 12 21 FC 3FC FI Offic Tech	Player Emanuel Miller f Emastu Udeh Jr. c Micah Peavy r. g Jameer Nelson Jr. g Trevlan Tennyson g Avery Anderson III Chuck O'Bannon Xavier Cork JaKobe Coles Team Totals % 1st Half: 16-29 55.2% 2nc % 1st Half: 5-9 55.5% 2nc	FG-FGA 5-10 3-3 4-8 5-8 4-10 0-5 3-5 3-6 4-9 31-64 half: 15 half: 15 half: 15 half: 3 boug Sirm	FG-FGA 0-1 0-0 0-1 1-4 4-8 0-2 0-0 1-2 6-20 -35 42.9 11 9.1 -3 100 ons	4-5 0-0 1-1 3-5 2-2 1-2 0-0 0-0 2-3 13-18 % Gan % Gan	Off 1 0 2 0 0 0 0 0 2 2 2 9 ne: 3 ne: 6	Def 3 2 5 5 0 2 2 2 3 1 25 1-64 5-20	Tot 4 2 7 5 0 2 2 4 5 3 3 4 5 3 4 8 30	2 3 4 3 2 1 3 0 2 20 -4%	14 6 9 14 14 1 6 6 11	4 0 5 2 2 5 0 0 2	4 0 2 1 1 1 0 0	1 0 4 0 0 0 1 0	2 1 2 3 0 0 1 1 1	3 1 2 2 2 2 1 1 2 2 1 2 0 20

Recap

ast FG - WVU 2nd-01:10, TCU 2nd-02:00. argest lead - WVU by 5 1st-17:24, TCU by 22 2nd-05:02. WVU led for 02:54, TCU led for 33:31. Game was tied for 03:35

Score by period West Virginia

TCU forced West Virginia into a season-high 19 turnovers in the 81-65 victory over the Mountaineers at Schollmaier Arena in Fort Worth, Texas.

Those 19 turnovers resulted in 26 points, 18 of those coming on fastbreaks – a category TCU leads the country by averaging 20.2 points per game.

"(TCU plays) so physical that I knew turnovers were going to be their bread and butter going downhill after creating those turnovers," West Virginia coach Josh Eilert said afterward. "When you turn it over 19 times, and they get 26 points off your turnovers there's the game right there.'

This one got out of hand right around the time Jesse Edwards picked up his second flagrant 1 foul of the game when he got tangled up in the paint with TCU's Ernest Udeh Jr., who was forced to leave the floor with blood on his lip

Trevian Tennyson came into the game to make the two free throws and then on the ensuing possession, Jameer Nelson Jr. knocked down a jumper to push TCU's lead to 18.

The Horned Frogs' largest margin was 22 points, 77-55, with 5.02 left

With two minutes remaining, the Mountaineers had two players injured on the same play. While Noah Farrakhan was turning his ankle trying to advance the basketball, Kerr Kriisa injured his shoulder attempting to retrieve the loose ball and out of it came Udeh's slam dunk.

TCU's 81 points was spread around equally from the nine players who got on the floor - 14 each coming from Nelson Jr., Tennyson and Emanuel Miller. JaKobe Coles contributed 11 coming off the bench.

West Virginia's late offensive flurry got its shooting up to 38.9% for the game, while second-chance points (15 to 4), bench points (24 to 5) and points in the paint (44 to 18) all favored TCU.

"We didn't have it tonight in any way, shape or form," Eilert said. "When the pressure gets turned up it really affects us and when the physicality gets turned up it really affects us."

RaeOuan Battle led the Mountaineers with 21 points on 7-of-17 shooting. Quinn Slazinski contributed 15 on 6-of-11 shooting while Kriisa finished with 13 on 5-of-9 shooting before his late exit.

"We've got to do some soul searching. We've got to figure out what we can do to match the physicality of this league and what we can correct," Eilert said.



Score fied - 3 times. Lead changed - 1 time



Game #25

No. 12/13 Baylor 94, West Virginia 81 Feb. 17, 2024 • WVU Coliseum

Morgantown, W.Va.

			Total	3-Ptr			ooun			1000				1000	
\$	Player	_		FG-FGA						TP			Blk		
1	Jalen Bridges	f	3-9	1-5	3-4	2	5	7	4	10	0	1	2	2	35
21	Yves Missi	f	5-5	0-0	3-6	3	1	4	3	13	2	1	1	1	21
)2	Jayden Nunn	g	7-11	5-9	1-2	0	1	1	4	20	4	2	0	1	31
14	Ja'Kobe Walter	g	6-17	4-14	7-8	0	0	0	2	23	1	1	0	1	35
0	RayJ Dennis	g	4-8	2-3	8-9	1	2	3	2	18	8	1	0	1	38
1	Miro Little		0-1	0-1	0-0	0	3	3	2	0	2	1	0	2	14
5	Josh Ojianwuna		5-5	0-0	0-1	3	4	7	3	10	1	0	0	3	16
13	Jonathan Tchamwa Tch		0-0	0-0	0-0	0	1	1	1	0	1	0	0	0	3
13	Caleb Lohner		0-0	0-0	0-0	0	1	1	2	0	0	0	1	0	7
	Team					0	0	0				1			
	Totals		30-56	12-32	22-30	9	18	27	23	94	19	8	4	11	200
v	est Virginia 81 • 8-17,3	8-9	Big 12 Total	3-Ptr		Ret	ooun	ds							
	Player		FG-FGA	FG-FGA	FT-FTA		Def		PF	TP	A	то	Blk	Stl	Min
1	Quinn Slazinski	f	2-6	0-1	5-5	0	1	1	1	9	2	1	1	0	26
7	Jesse Edwards	с	8-10	0-0	5-11	4	5	9	4	21	1	3	2	1	24
2	Kobe Johnson	g	3-5	0-1	0-1	1	0	1	3	6	4	2	0	2	28
3	Kerr Kriisa	9	2-7	1-4	0-0	0	1	1	5	5	6	2	0	1	
-	Kerr Kriisa RaeQuan Battle	9	2-7 8-16	1-4 4-8		0	3	4	5 5	5 25	6	2	0	1	29
1	RaeQuan Battle Noah Farrakhan		8-16 1-2		0-0	0	3	4	5 5 1	5 25 3	6 0 0	2 1 3	000000000000000000000000000000000000000	1 1 0	29
1	RaeQuan Battle Noah Farrakhan Akok Akok		8-16	4-8 1-2 0-0	0-0 5-6	0 1 0 1 1 1	3 1 1	4	5 5 1 0	5 25 3 0	6 0 0	2 1 3 0	000000000000000000000000000000000000000	1 1 0 1	29
1 1 3	RaeQuan Battle Noah Farrakhan		8-16 1-2 0-1 3-4	4-8 1-2 0-0 2-3	0-0 5-6 0-0	0 1 0 1 1 1 1	3 1 1 4	4 1 2 5	5 5 1	5 25 3 0 8	6 0 0 1	2 1 3 0 1	000000000000000000000000000000000000000	1 1 0 1 0	29 19 20
1 3 2	RaeQuan Battle Noah Farrakhan Akok Akok Josiah Harris Patrick Suemnick		8-16 1-2 0-1	4-8 1-2 0-0	0-0 5-6 0-0 0-0	0 1 0 1 1 0	3 1 1 4 1	4 1 2 5 1	5 5 1 0	5 25 3 0	6 0 0	2 1 3 0 1 0	000000000000000000000000000000000000000	1 1 0 1	29 19 20
1 3 2	RaeQuan Battle Noah Farrakhan Akok Akok Josiah Harris Patrick Suemnick Team		8-16 1-2 0-1 3-4 0-0	4-8 1-2 0-0 2-3 0-0	0-0 5-6 0-0 0-0 0-0 4-4	0 1 0 1 1 0 0 0 0	3 1 1 4 1 0	4 1 2 5 1 0	5 5 1 0 2 1	5 25 3 0 8 4	6 0 1 0 1	2 1 3 0 1 0 1	000000000000000000000000000000000000000	1 1 0 1 0 0	29 19 20 12
1 3 2	RaeQuan Battle Noah Farrakhan Akok Akok Josiah Harris Patrick Suemnick		8-16 1-2 0-1 3-4	4-8 1-2 0-0 2-3	0-0 5-6 0-0 0-0 0-0	0 1 0 1 1 0	3 1 1 4 1	4 1 2 5 1	5 5 1 0 2 1	5 25 3 0 8	6 0 1 0 1	2 1 3 0 1 0	000000000000000000000000000000000000000	1 1 0 1 0 0	29 19 20 12
1 1 3 2 4	RaeQuan Battle Noah Farrakhan Akok Akok Josiah Harris Patrick Suemnick Team Totals	9	8-16 1-2 0-1 3-4 0-0	4-8 1-2 0-0 2-3 0-0 8-19	0-0 5-6 0-0 0-0 0-0 4-4 19-27	0 1 0 1 1 0 0 0 0	3 1 4 1 0 17	4 1 5 1 0 25	5 5 1 0 2 1 2 2	5 25 3 0 8 4	6 0 1 0 1	2 1 3 0 1 0 1	000000000000000000000000000000000000000	1 1 0 1 0 0	29 19 20 12 200
1 3 2 4 F(RaeQuan Battle Noah Farrakhan Akok Akok Josiah Harris Patrick Suemnick Team Totals 5 % ist Half: 10-20 50.0% 5 % ist Half: 4-8 50.0%	9 2nd 2nd	8-16 1-2 0-1 3-4 0-0 27-51 half: 17 half: 4	4-8 1-2 0-0 2-3 0-0 8-19 -31 54.8 -11 36.4	0-0 5-6 0-0 0-0 0-0 4-4 19-27	0 1 0 1 1 0 0 8 ne: 2	3 1 4 1 0 17 17 27-51 8-19	4 1 5 1 0 25 52 42	5 5 1 0 2 1 22 .9% .1%	5 25 3 0 8 4	6 0 1 0 1	2 1 3 0 1 0 1	000000000000000000000000000000000000000	1 1 0 1 0 0	29 19 20 12 200 Deadb
1 3 2 4 F(RaeQuan Battle Noah Farrakhan Akok Akok Josiah Harris Patrick Suemnick Team Totals 5 % ist Half: 10-20 50.0% 5 % ist Half: 4-8 50.0%	9 2nd 2nd	8-16 1-2 0-1 3-4 0-0 27-51 half: 17 half: 4	4-8 1-2 0-0 2-3 0-0 8-19 -31 54.8	0-0 5-6 0-0 0-0 0-0 4-4 19-27	0 1 0 1 1 0 0 8 8	3 1 4 1 0 17 17 27-51 8-19	4 1 5 1 0 25 52 42	5 5 1 0 2 1 22 .9% .1%	5 25 3 0 8 4	6 0 1 0 1	2 1 3 0 1 0 1	000000000000000000000000000000000000000	1 1 0 1 0 0	29 19 20 12 200 0eadb
21 01 32 24 F(3F(F	RaeQuan Battle Noah Farrakhan Akok Akok Josiah Harris Patrick Suemnick Team Totals 3 % tst Half: 10-20 50.0% 3 % tst Half: 10-25 66.7%	g 2nc 2nc 2nc	8-16 1-2 0-1 3-4 0-0 27-51 half: 17 half: 4- half: 9-	4-8 1-2 0-0 2-3 0-0 8-19 -31 54.8 -11 36.4 -12 75.0	0-0 5-6 0-0 0-0 0-0 4-4 19-27	0 1 0 1 1 0 0 8 ne: 2	3 1 4 1 0 17 17 27-51 8-19	4 1 5 1 0 25 52 42	5 5 1 0 2 1 22 .9% .1%	5 25 3 0 8 4	6 0 1 0 1	2 1 3 0 1 0 1	000000000000000000000000000000000000000	1 1 0 1 0 0	29 19 20 12 200 0eadb.
1 3 2 4 F(RaeQuan Battle Noah Farrakhan Akok Akok Josiah Harris Patrick Suemnick Team Totals 5 % ist Half: 10-20 50.0% 5 % ist Half: 4-8 50.0%	g 2nd 2nd 2nd 2nd	8-16 1-2 0-1 3-4 0-0 27-51 1 half: 17 1 half: 4 1 half: 9- igrew,Ger	4-8 1-2 0-0 2-3 0-0 8-19 -31 54.8 -11 36.4 -12 75.0 ry Pollard	0-0 5-6 0-0 0-0 0-0 4-4 19-27	0 1 0 1 1 0 0 8 ne: 2	3 1 4 1 0 17 17 27-51 8-19	4 1 5 1 0 25 52 42	5 5 1 0 2 1 22 .9% .1%	5 25 3 0 8 4	6 0 1 0 1	2 1 3 0 1 0 1	000000000000000000000000000000000000000	1 1 0 1 0 0	29 19 20 12 200 Deadb
11 13 12 14 F(3F(F) 16 17 17 17 17 17 17 17 17 17 17 17 17 17	RaeQuan Battle Noah Farrakhan Akok Akok Joslah Harris Patrick Suemnick Team Totals 3 % tat Half: 10-20 50.0% 3 % tat Half: 10-15 66.7% cias: Randa Anders, Marques Finical Foulis: Baylor-Mone, West India: Standa Haders, Marques Finical Foulis: Baylor-Mone, West	g 2nd 2nd 2nd 2nd 2nd 2nd 2nd 2nd	8-16 1-2 0-1 3-4 0-0 27-51 thalf: 17 thalf: 4 thalf: 9 igrew,Ger rginia-TEA	4-8 1-2 0-0 2-3 0-0 8-19 -31 54.8 11 36.4 12 75.0 ry Pollard M.	0-0 5-6 0-0 0-0 4-4 19-27 19-27 196 Gan % Gan	0 1 0 1 1 0 0 8 ne: 2	3 1 4 1 17 17 27-51 8-19 .9-27	4 1 2 5 1 0 25 52 42 70	5 5 1 0 2 1 22 .9% .1%	5 25 3 0 8 4	6 0 1 0 1	2 1 3 0 1 0 1	000000000000000000000000000000000000000	1 1 0 1 0 0	29 19 20 12 200 Deadb
3F(F Offi	RaeQuan Battle Noah Farrakhan Akok Akok Josiah Harris Patrick Suemnick Team Totals 5 % 1st Half: 10-20 50.0% 5 % 1st Half: 10-26 50.0% 5 % 1st Half: 10-15 66.7% icials: Randal Anders, Marques F hinical foults Baylor-Nore. West	g 2nd 2nd 2nd 2nd 2nd 2nd 2nd 2nd	8-16 1-2 0-1 3-4 0-0 27-51 thalf: 17 thalf: 4 thalf: 9 igrew,Ger rginia-TEA	4-8 1-2 0-0 2-3 0-0 8-19 -31 54.8 11 36.4 12 75.0 ry Pollard M.	0-0 5-6 0-0 0-0 4-4 19-27 19-27 196 Gan % Gan	0 1 0 1 1 0 0 8 ne: 2	3 1 4 1 17 17 27-51 8-19 .9-27	4 1 2 5 1 0 25 52 42 70	5 5 1 0 2 1 22 .9% .1%	5 25 3 0 8 4	6 0 1 0 1	2 1 3 0 1 0 1	000000000000000000000000000000000000000	1 1 0 1 0 0	29 19 20 12 200 0eadb.
1 1 1 1 1 1 1 1 1 1 1 1 1 1 1 1 1 1 1	RaeQuan Battle Noah Farrakhan Akok Akok Josiah Harris Patrick Suemick Team Patrick Suemick Team Totals 3% 1st Haif: 4.6 50.0% 5% 1st Haif: 4.6 50.0%	g 2nd 2nd 2nd 2nd 2nd 2nd 2nd 2nd	8-16 1-2 0-1 3-4 0-0 27-51 d half: 17 d half: 4- d half: 9- igrew,Ger rginia-TEA Baylor vs	4-8 1-2 0-0 2-3 0-0 8-19 -31 54.8 11 36.4 12 75.0 ry Pollard M.	0-0 5-6 0-0 0-0 4-4 19-27 19-27 196 Gan % Gan	0 1 0 1 1 0 0 8 ne: 2	3 1 4 1 17 17 27-51 8-19 .9-27	4 1 2 5 1 0 25 52 42 70	5 5 1 0 2 1 22 .9% .1%	5 25 3 0 8 4	6 0 0 1 0 1 15	2 1 3 0 1 0 1	000000000000000000000000000000000000000	1 0 1 0 0	33 29 20 20 200 200 200 200 200 200
1 1 1 1 1 1 1 1 1 1 1 1 1 1	RaeQuan Battle Noah Farrakhan Akok Akok Josiah Harris Patrick Suemick Team Patrick Suemick Team Totals 3% 1st Haif: 4.6 50.0% 5% 1st Haif: 4.6 50.0%	g 2nd 2nd 2nd 2nd 2nd 2nd 2nd 2nd 2nd 2nd	8-16 1-2 0-1 3-4 0-0 27-51 d half: 17 d half	4-8 1-2 0-0 2-3 0-0 8-19 -31 54.8 -11 36.4 -12 75.0 ry Pollard M.	0-0 5-6 0-0 0-0 4-4 19-27 19-27 196 Gan % Gan	0 1 0 1 1 0 0 8 ne: 2	3 1 4 1 17 17 27-51 8-19 .9-27	4 1 2 5 1 0 25 70 Col	5 5 1 0 2 1 22 .9% .1% .4%	5 25 3 0 8 4 81	6 0 0 1 0 1 1 5	2 1 3 0 1 1 14	00000	1 0 1 0 0 0 0 0 0 0 0 0 0 0 0 0 0 0 0 0	29 19 20 12 200 Deadb

Score by periods	1st	2nd	Total		In	Off	2nd	Fast	
Baylor	42	52	94	Points	Paint	T/O	Chance		Ben
West Virginia	34	47	81	BAYLOF	t 30 36	20 12	18 10	15 10	10 15
Last FG - BAYLOR 2nd-06:21, WVU Largest lead - BAYLOR by 22 2nd-1 BAYLOR led for 24:05 WVULled for	12:33,	WVU b		14			1 - 4 times 1ged - 3 ti		

Recap

Six different Baylor players reached double figures to defeat West Virginia 94-81 at the WVU Coliseum.

The 12th-ranked Bears shot 54% from the floor and took advantage of a Mountaineer defense that has given up 86, 94 and 81 points in their last three losses to BYU, Texas and TCU.

Baylor scored on 63.1% of its 65 offensive possessions, turned 14 Mountaineer turnovers into 20 points and made 12 from behind the 3-point arc.

The Bears' largest lead was 22, 71-49, with 10:51 left in the game.

"The easiest shot in basketball is a step-in shot and when they are getting them in second-chance opportunities, or just kicking it out, every coach knows those are the shots that you work on while growing up are those step-in shots coming right back at you," West Virginia coach Josh Eilert said. "We've got to clean up our defensive rebounding and limit them to one shot."

West Virginia (8-17, 3-9) rallied late to cut Baylor's lead to nine, 89-80, on RaeQuan Battle's 3, but the Bears took care of things at the free throw line. Baylor's final 15 points of the game came at the line; the last field goal was Ja'Kobe Walter's 3 with 6:21 to go.

Walter led the Bears with 23 points, although he missed 11 of his 17 field goal tries. Jayden Nunn made 7 of 11 and finished with 20, RayJ Dennis added 18 on 4-of-8 shooting and 7-foot center Yves Missi made all five of his field goal attempts and ended with 13.

Jaylen Bridges and Josh Ojianwuna scored 10 each.

West Virginia got a game-high 25 points from Battle before he fouled out with 25 seconds to go. Battle was 8 of 16 from the floor and hit 4 of 8 from behind the 3-point arc. Jesse Edwards contributed 21 points on 8 of 10 shooting and nearly missed a double-double with nine rebounds. However, he only played 24 minutes tonight because of early foul trouble.

Overall, the Mountaineers shot 53.6%, making 30 of their 56 field goal attempts. Baylor was 22 of 30 from the free throw line to West

Virginia's 19 of 27.

Baylor led 42-34 at halftime.

An announced paid crowd of 12,558 attended the game. The Bears have now won six in a row over the Mountaineers since West Virginia's last victory here against them on March 7, 2020, before COVID ended the season.

Baylor is 8-4 in this building and owns a 17-8 advantage in the overall series.

"We've got to control what we can control, and we can't wait to fight, we've got to have that sense of urgency every single four-minute segment like our hair is on fire," Eilert said.





#1 FARRAKHAN, Noah

				Tota	al	3-Point	ers	Free t	hrows		Rebo	und	5							
Opponent	Date	GS	MIN	FG-FGA	РСТ	3FG-3FGA	РСТ	FT-FTA	РСТ	OFF	DEF	тот	AVG	PF	Α	то	BLK	STL	PTS	AVG
vs Massachusetts	12/16/2023		18:09	7-11	.636	1-1	1.000	0-0	.000	1	0	1	1.0	5	4	1	0	1	15	15.0
Radford	12/20/2023	*	31:38	7-10	.700	1-2	.500	1-2	.500	1	6	7	4.0	2	2	1	0	2	16	15.5
Toledo	12/23/2023	*	28:32	3-7	.429	1-2	.500	5-6	.833	1	3	4	4.0	3	1	2	1	0	12	14.3
vs Ohio St.	12/30/2023	*	33:16	8-18	.444	1-4	.250	2-4	.500	0	4	4	4.0	5	2	4	0	0	19	15.5
at Houston	01/06/2024	*	24:16	4-12	.333	0-2	.000	1-2	.500	1	2	3	3.8	4	2	0	0	1	9	14.2
Kansas St.	01/09/2024	*	22:49	2-9	.222	1-3	.333	6-7	.857	0	3	3	3.7	2	0	2	0	2	11	13.7
Texas	01/13/2024		22:01	1-8	.125	0-0	.000	3-4	.750	1	6	7	4.1	2	2	1	0	1	5	12.4
at Oklahoma	01/17/2024		22:40	6-11	.545	1-2	.500	1-1	1.000	0	0	0	3.6	3	2	1	0	2	14	12.6
Kansas	01/20/2024		17:51	0-5	.000	0-0	.000	4-4	1.000	1	3	4	3.7	1	6	1	0	0	4	11.7
at UCF	01/23/2024		21:36	3-10	.300	0-1	.000	2-3	.667	0	3	3	3.6	2	3	2	0	0	8	11.3
at Oklahoma St.	01/27/2024		23:18	4-12	.333	0-1	.000	1-2	.500	0	7	7	3.9	3	3	0	0	0	9	11.1
Cincinnati	01/31/2024		11:44	2-4	.500	1-1	1.000	0-0	.000	0	2	2	3.8	0	0	0	0	0	5	10.6
BYU	02/03/2024		22:14	1-5	.200	0-1	.000	0-0	.000	2	2	4	3.8	1	3	2	0	0	2	9.9
at Texas	02/10/2024		23:59	4-8	.500	1-3	.333	2-2	1.000	0	8	8	4.1	2	0	1	0	1	11	10.0
at TCU	02/12/2024		17:09	1-5	.200	0-4	.000	2-2	1.000	0	1	1	3.9	3	0	3	0	0	4	9.6
Baylor	02/17/2024		18:57	1-2	.500	1-2	.500	0-0	.000	0	1	1	3.7	1	0	3	0	0	3	9.2
Totals		5	360:09	54-137	.394	9-29	.310	30-39	.769	8	51	59	3.7	39	30	24	1	10	147	9.2

Games Played	Minutes/ game	Points/ game	FG Pct	3FG Pct	FT Pct	Rebounds/ game	Assists/ game	Turnovers/ game	Assist/Turnover ratio	Steals/ game	Blocks/ game
16	22.5	9.2	39.4	31.0	76.9	3.7	1.9	1.5	1.3	0.6	0.1





#2 JOHNSON, Kobe

				Tota	al	3-Point	ers	Free th	nrows		Rebo	unds	5							
Opponent	Date	GS	MIN	FG-FGA	РСТ	3FG-3FGA	РСТ	FT-FTA	РСТ	OFF	DEF	тот	AVG	PF	A	то	BLK	STL	PTS	AVG
Missouri St.	11/06/2023	*	33:44	4-14	.286	0-5	.000	0-0	.000	1	2	3	3.0	1	4	0	1	0	8	8.0
Monmouth	11/10/2023	*	35:11	4-11	.364	1-5	.200	4-4	1.000	0	3	3	3.0	0	2	4	1	1	13	10.5
Jacksonville St.	11/14/2023	*	34:36	7-17	.412	1-5	.200	4-4	1.000	0	6	6	4.0	0	5	1	1	0	19	13.3
vs SMU	11/20/2023	*	33:43	2-5	.400	0-0	.000	0-1	.000	0	2	2	3.5	1	1	2	1	1	4	11.0
vs Virginia	11/22/2023	*	34:12	3-5	.600	2-3	.667	0-0	.000	1	4	5	3.8	0	6	5	0	1	8	10.4
Bellarmine	11/26/2023	*	37:27	5-10	.500	0-2	.000	3-4	.750	0	2	2	3.5	1	1	0	1	1	13	10.8
St. John's (NY)	12/01/2023	*	37:41	4-9	.444	1-1	1.000	5-6	.833	0	2	2	3.3	1	1	1	0	0	14	11.3
Pittsburgh	12/06/2023	*	35:11	2-7	.286	0-1	.000	2-2	1.000	1	4	5	3.5	1	4	1	1	2	6	10.6
Drexel	12/09/2023	*	33:33	4-8	.500	0-1	.000	0-0	.000	1	3	4	3.6	1	6	1	1	2	8	10.3
vs Massachusetts	12/16/2023	*	16:12	0-2	.000	0-1	.000	0-0	.000	0	1	1	3.3	0	2	1	0	0	0	9.3
Toledo	12/23/2023		09:53	1-2	.500	0-1	.000	0-0	.000	0	2	2	3.2	0	0	2	0	1	2	8.6
vs Ohio St.	12/30/2023		13:00	0-3	.000	0-0	.000	0-0	.000	1	1	2	3.1	0	1	0	1	0	0	7.9
at Houston	01/06/2024		14:47	0-3	.000	0-2	.000	2-2	1.000	0	0	0	2.8	0	2	0	0	0	2	7.5
Kansas St.	01/09/2024		19:40	4-5	.800	1-2	.500	0-0	.000	0	0	0	2.6	1	0	2	0	0	9	7.6
Texas	01/13/2024	*	24:39	1-2	.500	0-0	.000	3-4	.750	0	3	3	2.7	0	3	4	0	1	5	7.4
at Oklahoma	01/17/2024	*	23:18	2-4	.500	2-2	1.000	0-0	.000	0	0	0	2.5	2	1	3	0	2	6	7.3
Kansas	01/20/2024	*	27:15	3-4	.750	1-2	.500	0-0	.000	0	0	0	2.4	1	1	1	0	0	7	7.3
at UCF	01/23/2024	*	19:29	0-3	.000	0-1	.000	0-0	.000	0	0	0	2.2	1	3	1	1	0	0	6.9
at Oklahoma St.	01/27/2024	*	18:41	1-3	.333	0-1	.000	0-0	.000	0	1	1	2.2	3	5	1	0	0	2	6.6
Cincinnati	01/31/2024	*	33:05	1-5	.200	0-0	.000	0-0	.000	0	5	5	2.3	0	3	0	0	1	2	6.4
BYU	02/03/2024	*	17:10	0-2	.000	0-1	.000	0-0	.000	0	0	0	2.2	1	0	3	0	0	0	6.1
at Texas	02/10/2024	*	23:45	1-3	.333	0-0	.000	0-1	.000	0	1	1	2.1	0	0	5	0	0	2	5.9
at TCU	02/12/2024	*	20:28	1-2	.500	0-0	.000	3-4	.750	0	2	2	2.1	1	0	0	0	0	5	5.9
Baylor	02/17/2024	*	27:46	3-5	.600	0-1	.000	0-1	.000	1	0	1	2.1	3	4	2	0	2	6	5.9
Totals		20	624:25	53-134	.396	9-37	.243	26-33	.788	6	44	50	2.1	19	55	40	9	15	141	5.9

Games Played	Minutes/ game	Points/ game	FG Pct	3FG Pct	FT Pct	Rebounds/ game	Assists/ game	Turnovers/ game	Assist/Turnover ratio	Steals/ game	Blocks/ game
24	26.0	5.9	39.6	24.3	78.8	2.1	2.3	1.7	1.4	0.6	0.4





#3 KRIISA, Kerr

				Tota	h	3-Point	ers	Free t	hrows	F	Rebo	und	5							
Opponent	Date	GS	MIN	FG-FGA	РСТ	3FG-3FGA	РСТ	FT-FTA	РСТ	OFF	DEF	тот	AVG	PF	Α	то	BLK	STL	PTS	AVG
vs Massachusetts	12/16/2023	*	35:54	6-16	.375	6-15	.400	2-4	.500	0	2	2	2.0	4	7	3	0	0	20	20.0
Radford	12/20/2023	*	37:14	1-4	.250	1-3	.333	0-0	.000	0	2	2	2.0	2	6	4	0	0	3	11.5
Toledo	12/23/2023	*	32:06	4-7	.571	3-6	.500	1-2	.500	0	2	2	2.0	2	10	2	1	0	12	11.7
vs Ohio St.	12/30/2023	*	38:34	2-8	.250	1-5	.200	0-1	.000	0	4	4	2.5	3	5	2	0	0	5	10.0
at Houston	01/06/2024	*	26:19	2-4	.500	1-3	.333	2-2	1.000	0	1	1	2.2	1	1	3	0	0	7	9.4
Kansas St.	01/09/2024	*	31:15	4-10	.400	3-8	.375	0-0	.000	0	1	1	2.0	2	5	3	0	0	11	9.7
Texas	01/13/2024	*	33:50	4-10	.400	4-8	.500	2-2	1.000	0	4	4	2.3	1	2	3	0	0	14	10.3
at Oklahoma	01/17/2024	*	27:05	1-5	.200	0-4	.000	2-2	1.000	0	2	2	2.3	4	4	4	0	0	4	9.5
Kansas	01/20/2024	*	26:23	4-6	.667	3-4	.750	4-4	1.000	0	3	3	2.3	3	3	6	0	2	15	10.1
at UCF	01/23/2024	*	37:21	3-10	.300	3-8	.375	0-0	.000	0	3	3	2.4	0	5	3	0	3	9	10.0
at Oklahoma St.	01/27/2024	*	28:28	6-9	.667	6-8	.750	3-3	1.000	0	5	5	2.6	5	1	2	0	1	21	11.0
Cincinnati	01/31/2024	*	37:00	2-6	.333	2-6	.333	4-6	.667	0	3	3	2.7	2	7	2	0	3	10	10.9
BYU	02/03/2024	*	35:35	8-14	.571	5-10	.500	2-2	1.000	0	5	5	2.8	2	4	2	0	2	23	11.8
at Texas	02/10/2024	*	29:08	1-4	.250	1-3	.333	0-0	.000	0	2	2	2.8	0	4	3	0	0	3	11.2
at TCU	02/12/2024	*	35:03	5-9	.556	3-6	.500	0-0	.000	0	3	3	2.8	2	4	6	0	2	13	11.3
Baylor	02/17/2024	*	32:57	2-7	.286	1-4	.250	0-0	.000	0	1	1	2.7	5	6	2	0	1	5	10.9
Totals		16	524:12	55-129	.426	43-101	.426	22-28	.786	0	43	43	2.7	38	74	50	1	14	175	10.9

Games Played	Minutes/ game	Points/ game	FG Pct	3FG Pct	FT Pct	Rebounds/ game	Assists/ game	Turnovers/ game	Assist/Turnover ratio	Steals/ game	Blocks/ game
16	32.8	10.9	42.6	42.6	78.6	2.7	4.6	3.1	1.5	0.9	0.1





#4 TAGALOA-NELSON, Aden

				Tot	al	3-Pointe	ers	Free th	nrows	F	lebo	unds						
Opponent	Date	GS	MIN	FG-FGA	РСТ	3FG-3FGA	РСТ	FT-FTA	РСТ	OFF	DEF	ΤΟΤ Ανά	PF /	а то	BLK	STL F	TS	AVG
at Texas	02/10/2024		05:21	0-1	.000	0-0	.000	0-0	.000	0	0	0 0.0	0	0 2	0	0	0	0.0
Totals		0	05:21	0-1	.000	0-0	.000	0-0	.000	0	0	0.0	0	02	0	0	0	0.0

Games	Minutes/	Points/	FG	3FG	FT	Rebounds/	Assists/	Turnovers/	Assist/Turnover	Steals/	Blocks/
Played	game	game	Pct	Pct	Pct	game	game	game	ratio	game	game
1	5.4	0.0	0.0	0.0	0.0	0.0	0.0	2.0	0.0	0.0	0.0





#5 BEMBRY, Jeremiah

				Tota	al	3-Pointe	ers	Free th	rows		Rebo	und	5							
Opponent	Date	GS	MIN	FG-FGA	РСТ	3FG-3FGA	РСТ	FT-FTA	РСТ	OFF	DEF	тот	AVG	PF	A	то	BLK	STL	PTS	AVG
Missouri St.	11/06/2023		06:16	0-2	.000	0-0	.000	0-0	.000	0	1	1	1.0	0	0	0	0	0	0	0.0
Monmouth	11/10/2023		03:21	0-1	.000	0-0	.000	0-0	.000	0	0	0	0.5	1	1	0	0	0	0	0.0
Jacksonville St.	11/14/2023		03:52	0-1	.000	0-0	.000	0-0	.000	0	0	0	0.3	1	1	0	0	0	0	0.0
Bellarmine	11/26/2023		03:38	0-0	.000	0-0	.000	0-0	.000	1	0	1	0.5	0	1	0	0	0	0	0.0
St. John's (NY)	12/01/2023		01:29	0-0	.000	0-0	.000	0-1	.000	0	0	0	0.4	0	0	0	0	0	0	0.0
Pittsburgh	12/06/2023		01:36	0-0	.000	0-0	.000	0-0	.000	0	0	0	0.3	0	0	0	0	0	0	0.0
Drexel	12/09/2023		03:26	0-1	.000	0-0	.000	0-0	.000	1	0	1	0.4	1	0	0	0	0	0	0.0
at Houston	01/06/2024		02:34	0-1	.000	0-0	.000	0-0	.000	1	0	1	0.5	0	0	1	0	0	0	0.0
Totals		0	26:12	0-6	.000	0-0	.000	0-1	.000	3	1	4	0.5	3	3	1	0	0	0	0.0

Games	Minutes/	Points/	FG	3FG	FT	Rebounds/	Assists/	Turnovers/	Assist/Turnover	Steals/	Blocks/
Played	game	game	Pct	Pct	Pct	game	game	game	ratio	game	game
8	3.3	0.0	0.0	0.0	0.0	0.5	0.4	0.1	3.0	0.0	0.0





#7 EDWARDS, Jesse

				Tota	nl	3-Pointe	ers	Free th	nrows		Reb	ound	5							
Opponent	Date	GS	MIN	FG-FGA	РСТ	3FG-3FGA	РСТ	FT-FTA	РСТ	OFF	DEF	тот	AVG	PF	Α	то	BLK	STL	PTS	AVG
Missouri St.	11/06/2023	*	37:05	4-7	.571	0-1	.000	5-7	.714	5	8	13	13.0	3	2	1	3	1	13	13.0
Monmouth	11/10/2023	*	38:29	6-11	.545	0-1	.000	4-6	.667	6	7	13	13.0	4	2	1	1	0	16	14.5
Jacksonville St.	11/14/2023	*	32:13	4-6	.667	0-1	.000	6-11	.545	3	3	6	10.7	4	0	3	0	0	14	14.3
vs SMU	11/20/2023	*	36:09	7-15	.467	0-0	.000	4-9	.444	4	5	9	10.3	3	2	5	3	0	18	15.3
vs Virginia	11/22/2023	*	30:55	7-12	.583	0-0	.000	3-6	.500	4	5	9	10.0	4	0	3	2	1	17	15.6
Bellarmine	11/26/2023	*	33:53	5-10	.500	0-0	.000	7-8	.875	3	11	14	10.7	1	2	5	3	1	17	15.8
St. John's (NY)	12/01/2023	*	23:20	5-8	.625	0-0	.000	5-7	.714	4	2	6	10.0	5	0	1	3	0	15	15.7
Pittsburgh	12/06/2023	*	34:35	8-11	.727	0-1	.000	4-4	1.000	2	7	9	9.9	2	0	2	0	0	20	16.3
Drexel	12/09/2023	*	33:05	7-10	.700	0-0	.000	2-2	1.000	2	3	5	9.3	3	2	1	2	1	16	16.2
vs Massachusetts	12/16/2023	*	15:47	1-7	.143	0-0	.000	0-0	.000	1	2	3	8.7	4	1	1	0	0	2	14.8
at Oklahoma St.	01/27/2024		15:46	1-3	.333	0-0	.000	2-5	.400	2	2	4	8.3	2	0	0	0	2	4	13.8
Cincinnati	01/31/2024	*	28:59	11-17	.647	0-0	.000	3-9	.333	6	4	10	8.4	2	1	1	4	0	25	14.8
BYU	02/03/2024	*	23:08	7-9	.778	0-0	.000	2-5	.400	2	5	7	8.3	3	2	0	2	1	16	14.8
at Texas	02/10/2024	*	23:30	7-9	.778	0-0	.000	3-6	.500	4	5	9	8.4	2	0	1	1	0	17	15.0
at TCU	02/12/2024	*	18:41	1-6	.167	0-0	.000	4-4	1.000	1	3	4	8.1	4	1	3	0	0	6	14.4
Baylor	02/17/2024	*	24:24	8-10	.800	0-0	.000	5-11	.455	4	5	9	8.1	4	1	3	2	1	21	14.8
Totals		15	449:59	89-151	.589	0-4	.000	59-100	.590	53	77	130	8.1	50	16	31	26	8	237	14.8

Games Played	Minutes/ game	Points/ game	FG Pct	3FG Pct	FT Pct	Rebounds/ game	Assists/ game	Turnovers/ game	Assist/Turnover ratio	Steals/ game	Blocks/ game
16	28.1	14.8	58.9	0.0	59.0	8.1	1.0	1.9	0.5	0.5	1.6





#9 NAVEH, Ofri

				Tot	al	3-Point	ers	Free t	hrows		Rebo	unds	5							
Opponent	Date	GS	MIN	FG-FGA	РСТ	3FG-3FGA	РСТ	FT-FTA	РСТ	OFF	DEF	тот	AVG	PF	Α	то	BLK	STL	PTS	AVG
Missouri St.	11/06/2023		22:33	1-4	.250	1-2	.500	1-2	.500	0	2	2	2.0	3	2	1	0	0	4	4.0
Monmouth	11/10/2023		24:53	1-5	.200	0-3	.000	2-3	.667	3	2	5	3.5	4	0	0	0	0	4	4.0
Jacksonville St.	11/14/2023	*	28:54	1-2	.500	0-1	.000	1-2	.500	1	5	6	4.3	1	3	1	1	3	3	3.7
vs SMU	11/20/2023	*	23:49	1-5	.200	0-0	.000	4-5	.800	4	1	5	4.5	4	2	1	0	1	6	4.3
vs Virginia	11/22/2023	*	26:24	0-2	.000	0-0	.000	0-0	.000	3	4	7	5.0	2	3	2	0	1	0	3.4
Bellarmine	11/26/2023	*	32:23	2-4	.500	2-3	.667	4-4	1.000	1	5	6	5.2	1	0	3	0	0	10	4.5
St. John's (NY)	12/01/2023		29:03	0-3	.000	0-1	.000	9-12	.750	1	4	5	5.1	1	3	1	0	1	9	5.1
Pittsburgh	12/06/2023	*	35:00	5-13	.385	1-5	.200	0-0	.000	0	4	4	5.0	1	3	1	1	0	11	5.9
Drexel	12/09/2023	*	25:58	2-4	.500	1-2	.500	0-0	.000	0	4	4	4.9	2	1	0	0	1	5	5.8
vs Massachusetts	12/16/2023	*	11:44	0-0	.000	0-0	.000	0-0	.000	0	0	0	4.4	1	0	1	0	0	0	5.2
Radford	12/20/2023		12:52	2-2	1.000	1-1	1.000	0-0	.000	1	2	3	4.3	3	1	0	0	1	5	5.2
Toledo	12/23/2023		09:25	1-4	.250	0-1	.000	1-2	.500	0	1	1	4.0	0	1	0	0	0	3	5.0
vs Ohio St.	12/30/2023		03:35	0-0	.000	0-0	.000	0-0	.000	0	1	1	3.8	0	0	1	0	0	0	4.6
at Houston	01/06/2024		02:34	0-1	.000	0-1	.000	0-0	.000	0	0	0	3.5	0	0	0	1	0	0	4.3
Kansas St.	01/09/2024		03:10	0-0	.000	0-0	.000	0-0	.000	0	1	1	3.3	0	0	1	0	0	0	4.0
Texas	01/13/2024		02:59	0-0	.000	0-0	.000	0-2	.000	1	0	1	3.2	1	0	0	0	0	0	3.8
at Oklahoma	01/17/2024		03:01	0-0	.000	0-0	.000	0-0	.000	0	0	0	3.0	3	0	1	0	0	0	3.5
at UCF	01/23/2024		05:24	0-1	.000	0-1	.000	1-2	.500	1	3	4	3.1	0	1	0	0	0	1	3.4
at Oklahoma St.	01/27/2024		05:14	0-1	.000	0-0	.000	0-0	.000	1	0	1	2.9	0	0	0	0	0	0	3.2
Cincinnati	01/31/2024		03:59	0-0	.000	0-0	.000	0-1	.000	0	0	0	2.8	0	0	0	0	0	0	3.1
at Texas	02/10/2024		06:54	0-1	.000	0-0	.000	2-2	1.000	1	0	1	2.7	2	0	0	0	0	2	3.0
at TCU	02/12/2024		02:00	0-0	.000	0-0	.000	0-0	.000	0	0	0	2.6	0	0	0	0	0	0	2.9
Totals		7	321:48	16-52	.308	6-21	.286	25-37	.676	18	39	57	2.6	29	20	14	3	8	63	2.9

Games Played	Minutes/ game	Points/ game	FG Pct	3FG Pct	FT Pct	Rebounds/ game	Assists/ game	Turnovers/ game	Assist/Turnover ratio	Steals/ game	Blocks/ game
22	14.6	2.9	30.8	28.6	67.6	2.6	0.9	0.6	1.4	0.4	0.1





#11 SLAZINSKI, Quinn

				Tota	I	3-Point	ers	Free th	rows		Rebo	ounds	5							
Opponent	Date	GS	MIN	FG-FGA	РСТ	3FG-3FGA	РСТ	FT-FTA	РСТ	OFF	DEF	тот	AVG	PF	Α	то	BLK	STL	PTS	AVG
Missouri St.	11/06/2023	*	34:22	4-10	.400	2-4	.500	8-9	.889	1	6	7	7.0	2	2	3	1	0	18	18.0
Monmouth	11/10/2023	*	33:38	6-16	.375	3-7	.429	0-0	.000	2	0	2	4.5	0	4	1	0	1	15	16.5
Jacksonville St.	11/14/2023	*	36:23	6-10	.600	3-5	.600	4-6	.667	0	7	7	5.3	1	3	4	0	0	19	17.3
vs SMU	11/20/2023	*	34:02	5-13	.385	3-9	.333	0-0	.000	1	0	1	4.3	0	3	2	0	1	13	16.3
vs Virginia	11/22/2023	*	30:36	5-14	.357	2-6	.333	5-5	1.000	0	5	5	4.4	3	0	1	0	0	17	16.4
Bellarmine	11/26/2023	*	32:11	6-13	.462	1-6	.167	3-5	.600	2	3	5	4.5	2	3	1	0	0	16	16.3
St. John's (NY)	12/01/2023	*	34:53	5-10	.500	1-3	.333	8-13	.615	1	6	7	4.9	3	2	3	1	0	19	16.7
Pittsburgh	12/06/2023	*	34:36	6-11	.545	1-4	.250	9-10	.900	0	6	6	5.0	2	1	3	0	0	22	17.4
Drexel	12/09/2023	*	31:46	6-15	.400	1-3	.333	1-3	.333	2	4	6	5.1	1	0	5	0	0	14	17.0
vs Massachusetts	12/16/2023	*	31:27	6-19	.316	3-7	.429	5-6	.833	1	4	5	5.1	4	2	1	0	1	20	17.3
Radford	12/20/2023	*	24:54	2-10	.200	0-4	.000	0-0	.000	0	7	7	5.3	1	3	1	1	1	4	16.1
Toledo	12/23/2023	*	34:30	6-13	.462	1-6	.167	1-2	.500	0	2	2	5.0	2	3	1	0	0	14	15.9
vs Ohio St.	12/30/2023	*	38:32	4-12	.333	0-3	.000	3-3	1.000	2	6	8	5.2	4	3	1	0	0	11	15.5
at Houston	01/06/2024	*	20:40	3-11	.273	1-7	.143	1-1	1.000	0	1	1	4.9	0	0	1	0	0	8	15.0
Kansas St.	01/09/2024		21:31	1-4	.250	1-2	.500	4-4	1.000	1	1	2	4.7	2	2	0	0	1	7	14.5
Texas	01/13/2024		21:12	2-4	.500	2-3	.667	7-10	.700	1	1	2	4.6	3	1	3	0	2	13	14.4
at Oklahoma	01/17/2024		29:09	3-6	.500	0-3	.000	4-6	.667	0	5	5	4.6	2	2	0	0	1	10	14.1
Kansas	01/20/2024		27:05	2-5	.400	1-3	.333	3-4	.750	2	3	5	4.6	3	3	2	0	0	8	13.8
at UCF	01/23/2024		15:35	2-3	.667	1-1	1.000	2-2	1.000	0	3	3	4.5	1	0	1	0	0	7	13.4
at Oklahoma St.	01/27/2024		29:23	7-12	.583	4-6	.667	0-0	.000	0	3	3	4.5	1	1	2	1	0	18	13.7
Cincinnati	01/31/2024	*	34:33	5-9	.556	1-2	.500	4-6	.667	1	4	5	4.5	2	3	5	0	0	15	13.7
BYU	02/03/2024	*	26:04	2-11	.182	0-4	.000	0-0	.000	0	0	0	4.3	1	2	0	0	1	4	13.3
at Texas	02/10/2024	*	23:43	3-10	.300	0-4	.000	0-0	.000	0	4	4	4.3	0	0	1	0	0	6	13.0
at TCU	02/12/2024	*	32:48	6-11	.545	3-6	.500	0-0	.000	1	4	5	4.3	1	5	4	0	0	15	13.0
Baylor	02/17/2024	*	26:14	2-6	.333	0-1	.000	5-5	1.000	0	1	1	4.2	1	2	1	1	0	9	12.9
Totals		19	739:48	105-258	.407	35-109	.321	77-100	.770	18	86	104	4.2	42	50	47	5	9	322	12.9

Games Played	Minutes/ game	Points/ game	FG Pct	3FG Pct	FT Pct	Rebounds/ game	Assists/ game	Turnovers/ game	Assist/Turnover ratio	Steals/ game	Blocks/ game
25	29.6	12.9	40.7	32.1	77.0	4.2	2.0	1.9	1.1	0.4	0.2





#13 AKOK, Akok

				Tota	al	3-Point	ers	Free th	nrows		Rebo	unds	5							
Opponent	Date	GS	MIN	FG-FGA	РСТ	3FG-3FGA	РСТ	FT-FTA	РСТ	OFF	DEF	тот	AVG	PF	Α	то	BLK	STL	PTS	AVG
Pittsburgh	12/06/2023		07:36	0-2	.000	0-1	.000	0-0	.000	1	1	2	2.0	0	0	0	2	0	0	0.0
Drexel	12/09/2023		12:06	2-3	.667	1-1	1.000	0-0	.000	0	1	1	1.5	0	2	0	1	0	5	2.5
vs Massachusetts	12/16/2023		22:21	2-5	.400	0-1	.000	0-0	.000	0	2	2	1.7	1	0	0	1	0	4	3.0
Radford	12/20/2023	*	22:57	2-6	.333	0-2	.000	0-2	.000	1	6	7	3.0	0	0	0	2	0	4	3.3
Toledo	12/23/2023	*	24:29	4-6	.667	0-0	.000	1-2	.500	3	9	12	4.8	2	1	1	2	0	9	4.4
vs Ohio St.	12/30/2023	*	17:27	1-2	.500	0-0	.000	0-0	.000	2	2	4	4.7	3	1	1	0	0	2	4.0
at Houston	01/06/2024	*	18:40	1-2	.500	1-1	1.000	1-2	.500	2	3	5	4.7	1	1	1	4	0	4	4.0
Kansas St.	01/09/2024		20:45	3-5	.600	0-1	.000	0-0	.000	0	1	1	4.3	1	0	1	0	0	6	4.3
Texas	01/13/2024		15:32	2-3	.667	1-2	.500	2-3	.667	0	1	1	3.9	2	0	0	1	0	7	4.6
at Oklahoma	01/17/2024		09:38	0-1	.000	0-1	.000	0-0	.000	0	3	3	3.8	1	0	0	1	0	0	4.1
Kansas	01/20/2024	*	18:12	2-4	.500	1-2	.500	0-0	.000	0	1	1	3.5	1	1	0	1	0	5	4.2
at UCF	01/23/2024	*	19:26	3-5	.600	1-3	.333	0-0	.000	1	2	3	3.5	0	0	0	2	0	7	4.4
at Oklahoma St.	01/27/2024	*	18:19	2-4	.500	0-2	.000	2-2	1.000	1	1	2	3.4	0	0	1	1	0	6	4.5
Cincinnati	01/31/2024		07:14	1-2	.500	0-0	.000	0-0	.000	0	1	1	3.2	1	0	2	0	0	2	4.4
at Texas	02/10/2024		09:19	0-1	.000	0-0	.000	2-4	.500	1	0	1	3.1	0	2	0	0	0	2	4.2
at TCU	02/12/2024		14:59	0-1	.000	0-0	.000	0-0	.000	0	2	2	3.0	1	1	0	1	0	0	3.9
Baylor	02/17/2024		09:41	0-1	.000	0-0	.000	0-0	.000	1	1	2	2.9	0	1	0	0	1	0	3.7
Totals		7	268:41	25-53	.472	5-17	.294	8-15	.533	13	37	50	2.9	14	10	7	19	1	63	3.7

Games Played	Minutes/ game	Points/ game	FG Pct	3FG Pct	FT Pct	Rebounds/ game	Assists/ game	Turnovers/ game	Assist/Turnover ratio	Steals/ game	Blocks/ game
17	15.8	3.7	47.2	29.4	53.3	2.9	0.6	0.4	1.4	0.1	1.1





#14 WILSON, Seth

				Tot	al	3-Point	ers	Free th	nrows		Rebo	und	5							
Opponent	Date	GS	MIN	FG-FGA	РСТ	3FG-3FGA	РСТ	FT-FTA	РСТ	OFF	DEF	тот	AVG	PF	Α	то	BLK	STL	PTS	AVG
Missouri St.	11/06/2023	*	32:20	4-15	.267	3-5	.600	0-0	.000	2	3	5	5.0	1	2	1	0	1	11	11.0
Monmouth	11/10/2023	*	26:55	3-11	.273	2-8	.250	2-5	.400	0	1	1	3.0	2	1	2	0	2	10	10.5
Jacksonville St.	11/14/2023		23:22	0-0	.000	0-0	.000	0-0	.000	0	1	1	2.3	1	2	1	0	1	0	7.0
vs SMU	11/20/2023		33:03	2-8	.250	2-4	.500	3-4	.750	1	7	8	3.8	1	4	2	1	2	9	7.5
vs Virginia	11/22/2023		32:55	3-11	.273	3-8	.375	0-0	.000	1	2	3	3.6	0	0	2	0	0	9	7.8
Bellarmine	11/26/2023		28:41	3-9	.333	0-4	.000	0-0	.000	0	3	3	3.5	2	1	3	0	1	6	7.5
St. John's (NY)	12/01/2023	*	27:57	0-11	.000	0-3	.000	2-2	1.000	0	4	4	3.6	0	0	2	0	1	2	6.7
Pittsburgh	12/06/2023		21:50	1-3	.333	1-3	.333	0-0	.000	0	2	2	3.4	3	1	0	0	0	3	6.3
Drexel	12/09/2023		26:44	4-8	.500	3-6	.500	0-0	.000	1	1	2	3.2	1	5	3	0	1	11	6.8
vs Massachusetts	12/16/2023		15:06	2-2	1.000	2-2	1.000	0-0	.000	0	2	2	3.1	2	1	1	0	2	6	6.7
Radford	12/20/2023		05:02	0-1	.000	0-0	.000	0-0	.000	0	0	0	2.8	0	0	0	0	0	0	6.1
Toledo	12/23/2023		11:37	0-0	.000	0-0	.000	0-0	.000	0	0	0	2.6	0	0	0	0	0	0	5.6
vs Ohio St.	12/30/2023		03:14	0-0	.000	0-0	.000	0-0	.000	0	0	0	2.4	0	0	1	0	0	0	5.2
at Houston	01/06/2024		21:35	1-4	.250	1-3	.333	2-2	1.000	0	3	3	2.4	2	0	0	0	0	5	5.1
Kansas St.	01/09/2024		11:09	0-0	.000	0-0	.000	0-0	.000	0	0	0	2.3	0	2	1	0	1	0	4.8
Texas	01/13/2024		09:42	0-1	.000	0-1	.000	0-0	.000	0	0	0	2.1	0	0	1	0	2	0	4.5
at Oklahoma	01/17/2024		08:45	0-0	.000	0-0	.000	0-0	.000	0	0	0	2.0	0	0	0	0	0	0	4.2
Kansas	01/20/2024		15:13	3-3	1.000	3-3	1.000	0-0	.000	0	3	3	2.1	2	0	0	0	0	9	4.5
at UCF	01/23/2024		15:18	3-6	.500	1-3	.333	0-0	.000	0	1	1	2.0	3	1	0	0	0	7	4.6
at Oklahoma St.	01/27/2024		13:04	1-3	.333	0-1	.000	0-0	.000	0	0	0	1.9	0	0	0	0	0	2	4.5
Cincinnati	01/31/2024		11:23	0-1	.000	0-0	.000	0-0	.000	0	1	1	1.9	1	1	0	0	0	0	4.3
BYU	02/03/2024		14:31	1-3	.333	0-2	.000	0-0	.000	0	2	2	1.9	1	1	0	0	0	2	4.2
at TCU	02/12/2024		05:12	0-0	.000	0-0	.000	0-0	.000	0	2	2	1.9	0	1	0	0	0	0	4.0
Totals		3	414:39	31-100	.310	21-56	.375	9-13	.692	5	38	43	1.9	22	23	20	1	14	92	4.0

Games Played	Minutes/ game	Points/ game	FG Pct	3FG Pct	FT Pct	Rebounds/ game	Assists/ game	Turnovers/ game	Assist/Turnover ratio	Steals/ game	Blocks/ game
23	18.0	4.0	31.0	37.5	69.2	1.9	1.0	0.9	1.2	0.6	0.0





#21 BATTLE, RaeQuan

				Tota	h I	3-Point	ers	Free t	hrows		Rebo	unds	5							
Opponent	Date	GS	MIN	FG-FGA	РСТ	3FG-3FGA	РСТ	FT-FTA	РСТ	OFF	DEF	тот	AVG	PF	A	то	BLK	STL	PTS	AVG
Radford	12/20/2023	*	31:30	9-22	.409	1-8	.125	10-13	.769	1	5	6	6.0	1	0	1	0	1	29	29.0
Toledo	12/23/2023	*	27:17	9-15	.600	2-3	.667	9-10	.900	1	2	3	4.5	1	1	1	0	4	29	29.0
vs Ohio St.	12/30/2023	*	28:45	9-19	.474	3-8	.375	3-4	.750	3	7	10	6.3	3	1	2	0	3	24	27.3
at Houston	01/06/2024	*	22:38	1-9	.111	0-3	.000	2-4	.500	1	2	3	5.5	3	1	3	0	0	4	21.5
Kansas St.	01/09/2024	*	31:57	5-13	.385	2-6	.333	9-12	.750	0	3	3	5.0	3	1	2	0	1	21	21.4
Texas	01/13/2024	*	26:48	5-11	.455	0-3	.000	4-4	1.000	1	3	4	4.8	4	2	2	1	2	14	20.2
at Oklahoma	01/17/2024	*	27:19	4-13	.308	2-8	.250	2-4	.500	0	1	1	4.3	2	0	2	0	1	12	19.0
Kansas	01/20/2024	*	29:53	7-14	.500	3-7	.429	6-7	.857	2	7	9	4.9	3	2	1	1	0	23	19.5
at UCF	01/23/2024	*	18:47	2-6	.333	0-2	.000	1-1	1.000	0	2	2	4.6	5	0	1	2	1	5	17.9
at Oklahoma St.	01/27/2024	*	26:56	1-6	.167	0-2	.000	0-0	.000	1	2	3	4.4	1	0	5	0	2	2	16.3
Cincinnati	01/31/2024	*	22:57	2-6	.333	1-2	.500	5-6	.833	0	2	2	4.2	3	0	1	1	0	10	15.7
BYU	02/03/2024	*	30:30	5-15	.333	2-7	.286	2-2	1.000	1	3	4	4.2	2	0	1	0	0	14	15.6
at Texas	02/10/2024	*	30:53	4-12	.333	1-3	.333	1-2	.500	2	3	5	4.2	2	0	2	1	1	10	15.2
at TCU	02/12/2024	*	32:01	7-17	.412	2-6	.333	5-6	.833	0	5	5	4.3	1	1	3	2	1	21	15.6
Baylor	02/17/2024	*	29:30	8-16	.500	4-8	.500	5-6	.833	1	3	4	4.3	5	0	1	0	1	25	16.2
Totals		15	417:41	78-194	.402	23-76	.303	64-81	.790	14	50	64	4.3	39	9	28	8	18	243	16.2

Games Played	Minutes/ game	Points/ game	FG Pct	3FG Pct	FT Pct	Rebounds/ game	Assists/ game	Turnovers/ game	Assist/Turnover ratio	Steals/ game	Blocks/ game
15	27.8	16.2	40.2	30.3	79.0	4.3	0.6	1.9	0.3	1.2	0.5





#22 HARRIS, Josiah

				Tot	al	3-Point	ers	Free th	nrows		Rebo	ounds	5							
Opponent	Date	GS	MIN	FG-FGA	РСТ	3FG-3FGA	РСТ	FT-FTA	РСТ	OFF	DEF	тот	AVG	PF	Α	то	BLK S	STL	PTS	AVG
Missouri St.	11/06/2023	*	25:57	3-8	.375	1-3	.333	2-2	1.000	3	2	5	5.0	1	1	0	1	0	9	9.0
Monmouth	11/10/2023	*	33:12	1-12	.083	1-8	.125	4-5	.800	5	4	9	7.0	4	0	1	0	0	7	8.0
Jacksonville St.	11/14/2023	*	29:16	4-7	.571	3-6	.500	1-2	.500	0	5	5	6.3	2	2	2	0	1	12	9.3
vs SMU	11/20/2023	*	31:06	2-7	.286	0-3	.000	2-2	1.000	0	4	4	5.8	2	1	1	1	0	6	8.5
vs Virginia	11/22/2023	*	31:29	0-5	.000	0-4	.000	0-0	.000	0	4	4	5.4	1	3	1	0	0	0	6.8
Bellarmine	11/26/2023	*	25:40	0-5	.000	0-1	.000	0-0	.000	0	4	4	5.2	0	1	0	2	0	0	5.7
St. John's (NY)	12/01/2023	*	25:43	3-4	.750	2-2	1.000	2-2	1.000	3	5	8	5.6	4	0	2	0	0	10	6.3
Pittsburgh	12/06/2023	*	26:23	0-5	.000	0-4	.000	1-2	.500	0	2	2	5.1	3	2	1	0	0	1	5.6
Drexel	12/09/2023	*	30:19	2-8	.250	0-3	.000	0-0	.000	2	3	5	5.1	1	1	1	1	1	4	5.4
vs Massachusetts	12/16/2023		24:12	3-7	.429	2-4	.500	2-2	1.000	2	4	6	5.2	3	0	0	0	0	10	5.9
Radford	12/20/2023		16:48	0-2	.000	0-1	.000	0-0	.000	0	3	3	5.0	1	0	0	0	0	0	5.4
Toledo	12/23/2023		14:10	3-5	.600	0-2	.000	2-2	1.000	2	2	4	4.9	0	0	0	0	0	8	5.6
vs Ohio St.	12/30/2023		21:04	1-3	.333	0-2	.000	3-3	1.000	1	6	7	5.1	1	0	0	0	0	5	5.5
at Houston	01/06/2024		18:37	0-1	.000	0-1	.000	4-4	1.000	1	5	6	5.1	2	3	1	0	1	4	5.4
Kansas St.	01/09/2024	*	16:54	0-2	.000	0-1	.000	0-0	.000	0	3	3	5.0	2	0	0	1	0	0	5.1
Texas	01/13/2024	*	16:01	1-1	1.000	0-0	.000	0-0	.000	1	2	3	4.9	1	0	2	0	1	2	4.9
at Oklahoma	01/17/2024	*	17:04	3-4	.750	2-3	.667	0-1	.000	0	1	1	4.6	2	1	0	1	1	8	5.1
Kansas	01/20/2024		03:37	0-0	.000	0-0	.000	0-0	.000	0	0	0	4.4	0	1	0	0	0	0	4.8
at UCF	01/23/2024		19:51	5-8	.625	5-8	.625	0-0	.000	1	7	8	4.6	1	1	0	1	0	15	5.3
at Oklahoma St.	01/27/2024		07:13	0-1	.000	0-1	.000	0-0	.000	0	0	0	4.4	1	0	1	0	1	0	5.1
Cincinnati	01/31/2024		04:15	0-0	.000	0-0	.000	0-0	.000	0	0	0	4.1	0	0	0	0	0	0	4.8
BYU	02/03/2024		13:56	2-4	.500	1-3	.333	3-3	1.000	1	5	6	4.2	1	1	1	0	0	8	5.0
at Texas	02/10/2024		09:42	0-1	.000	0-0	.000	0-0	.000	0	1	1	4.1	1	0	0	0	0	0	4.7
at TCU	02/12/2024		09:35	0-2	.000	0-2	.000	0-0	.000	0	2	2	4.0	0	0	0	0	0	0	4.5
Baylor	02/17/2024		19:20	3-4	.750	2-3	.667	0-0	.000	1	4	5	4.0	2	0	1	0	0	8	4.7
Totals		12	491:23	36-106	.340	19-65	.292	26-30	.867	23	78	101	4.0	36	18	15	8	6	117	4.7

Games Played	Minutes/ game	Points/ game	FG Pct	3FG Pct	FT Pct	Rebounds/ game	Assists/ game	Turnovers/ game	Assist/Turnover ratio	Steals/ game	Blocks/ game
25	19.7	4.7	34.0	29.2	86.7	4.0	0.7	0.6	1.2	0.2	0.3





#24 SUEMNICK, Pat

				Tot	al	3-Point	ers	Free tl	hrows	R	Rebo	unds	5							
Opponent	Date	GS	MIN	FG-FGA	РСТ	3FG-3FGA	РСТ	FT-FTA	РСТ	OFF	DEF	тот	AVG	PF	Α	то	BLK	STL	PTS	AVG
Missouri St.	11/06/2023		07:43	2-3	.667	0-1	.000	0-0	.000	1	1	2	2.0	1	0	0	0	0	4	4.0
Monmouth	11/10/2023		04:21	0-0	.000	0-0	.000	0-0	.000	1	0	1	1.5	1	0	0	0	0	0	2.0
Jacksonville St.	11/14/2023		11:24	1-2	.500	1-1	1.000	0-0	.000	0	2	2	1.7	1	0	0	2	0	3	2.3
vs SMU	11/20/2023		08:08	1-1	1.000	0-0	.000	0-0	.000	0	2	2	1.8	0	0	2	0	0	2	2.3
vs Virginia	11/22/2023		13:29	1-2	.500	0-0	.000	1-2	.500	2	1	3	2.0	3	0	0	0	0	3	2.4
Bellarmine	11/26/2023		06:07	0-0	.000	0-0	.000	0-0	.000	0	3	3	2.2	1	0	1	0	0	0	2.0
St. John's (NY)	12/01/2023		19:54	2-3	.667	0-0	.000	0-0	.000	3	0	3	2.3	2	0	0	0	1	4	2.3
Pittsburgh	12/06/2023		03:13	0-1	.000	0-1	.000	0-0	.000	0	0	0	2.0	1	0	1	0	0	0	2.0
Drexel	12/09/2023		03:03	1-1	1.000	1-1	1.000	0-0	.000	0	0	0	1.8	0	0	1	0	0	3	2.1
vs Massachusetts	12/16/2023		09:08	1-1	1.000	0-0	.000	0-0	.000	1	0	1	1.7	0	0	1	0	0	2	2.1
Radford	12/20/2023		17:05	2-4	.500	0-0	.000	0-0	.000	1	0	1	1.6	2	0	0	0	0	4	2.3
Toledo	12/23/2023		08:01	0-1	.000	0-0	.000	2-2	1.000	0	2	2	1.7	4	0	0	0	0	2	2.3
vs Ohio St.	12/30/2023		27:33	4-4	1.000	0-0	.000	1-1	1.000	3	2	5	1.9	2	1	1	1	0	9	2.8
at Houston	01/06/2024		27:20	6-8	.750	0-0	.000	0-1	.000	3	2	5	2.1	2	0	0	0	1	12	3.4
Kansas St.	01/09/2024	*	20:50	1-3	.333	0-0	.000	0-0	.000	3	1	4	2.3	3	0	1	0	1	2	3.3
Texas	01/13/2024	*	27:15	5-7	.714	0-0	.000	6-12	.500	5	1	6	2.5	1	1	0	0	1	16	4.1
at Oklahoma	01/17/2024	*	32:01	2-2	1.000	0-0	.000	5-6	.833	3	4	7	2.8	0	0	4	1	2	9	4.4
Kansas	01/20/2024	*	34:31	8-15	.533	0-0	.000	4-6	.667	4	2	6	2.9	4	2	2	0	1	20	5.3
at UCF	01/23/2024	*	27:13	0-6	.000	0-0	.000	0-2	.000	2	2	4	3.0	5	0	3	1	0	0	5.0
at Oklahoma St.	01/27/2024	*	13:38	1-2	.500	0-0	.000	0-0	.000	1	1	2	3.0	2	1	0	0	1	2	4.9
Cincinnati	01/31/2024		04:50	0-1	.000	0-0	.000	0-0	.000	0	0	0	2.8	0	0	0	2	0	0	4.6
BYU	02/03/2024		16:52	2-3	.667	0-0	.000	0-0	.000	2	4	6	3.0	1	0	0	0	0	4	4.6
at Texas	02/10/2024		13:46	1-5	.200	0-0	.000	3-4	.750	0	1	1	2.9	1	0	0	0	0	5	4.6
at TCU	02/12/2024		12:04	0-1	.000	0-0	.000	1-2	.500	1	1	2	2.8	3	0	0	1	0	1	4.5
Baylor	02/17/2024		11:11	0-0	.000	0-0	.000	4-4	1.000	0	1	1	2.8	1	1	0	0	0	4	4.4
Totals		6	380:41	41-76	.539	2-4	.500	27-42	.643	36	33	69	2.8	41	6	17	8	8	111	4.4

Games Played	Minutes/ game	Points/ game	FG Pct	3FG Pct	FT Pct	Rebounds/ game	Assists/ game	Turnovers/ game	Assist/Turnover ratio	Steals/ game	Blocks/ game
25	15.2	4.4	53.9	50.0	64.3	2.8	0.2	0.7	0.4	0.3	0.3





2023-24 West Virginia Men's Basketball Team Game-by-Game All games

				Tota		3-Point	ers	Free thr	ows		Rebo	ounds								
Opponent	Date	Score		FG-FGA	РСТ	3FG-3FGA	РСТ	FT-FTA	РСТ	OFF	DEF	тот	AVG	PF	Α	то	BLK	STL	PTS	AVG
Missouri St.	11/06/2023	67-59	W	22-63	.349	7-21	.333	16-20	.800	15	31	46	46.0	12	13	7	6	2	67	67.0
Monmouth	11/10/2023	65-73	L	21-67	.313	7-32	.219	16-23	.696	17	17	34	40.0	16	10	10	2	4	65	66.0
Jacksonville St.	11/14/2023	70-57	W	23-45	.511	8-19	.421	16-25	.640	5	33	38	39.3	11	16	12	4	5	70	67.3
vs SMU	11/20/2023	58-70	L	20-54	.370	5-16	.313	13-21	.619	13	26	39	39.3	11	13	15	6	5	58	65.0
vs Virginia	11/22/2023	54-56	L	19-51	.373	7-21	.333	9-13	.692	12	29	41	39.6	13	12	16	2	3	54	62.8
Bellarmine	11/26/2023	62-58	W	21-51	.412	3-16	.188	17-21	.810	7	32	39	39.5	8	9	14	6	3	62	62.7
St. John's (NY)	12/01/2023	73-79	L	19-48	.396	4-10	.400	31-43	.721	15	24	39	39.4	16	6	12	4	3	73	64.1
Pittsburgh	12/06/2023	63-80	L	22-53	.415	3-20	.150	16-18	.889	5	27	32	38.5	13	11	9	4	2	63	64.0
Drexel	12/09/2023	66-60	W	28-58	.483	7-17	.412	3-5	.600	9	22	31	37.7	10	17	12	5	6	66	64.2
vs Massachusetts	12/16/2023	79-87	L	28-70	.400	14-31	.452	9-12	.750	9	23	32	37.1	24	17	11	1	4	79	65.7
Radford	12/20/2023	65-66	L	25-61	.410	4-21	.190	11-17	.647	6	32	38	37.2	12	12	7	3	5	65	65.6
Toledo	12/23/2023	91-81	W	31-60	.517	7-21	.333	22-28	.786	9	26	35	37.0	14	17	9	4	5	91	67.8
vs Ohio St.	12/30/2023	75-78	Lot	29-69	.420	5-22	.227	12-16	.750	13	34	47	37.8	21	14	14	2	3	75	68.3
at Houston	01/06/2024	55-89	L	18-56	.321	4-23	.174	15-20	.750	13	21	34	37.5	15	10	12	5	3	55	67.4
Kansas St.	01/09/2024	67-81	L	20-51	.392	8-23	.348	19-23	.826	6	16	22	36.5	16	10	13	1	6	67	67.3
Texas	01/13/2024	76-73	W	21-47	.447	7-17	.412	27-41	.659	10	22	32	36.2	15	11	16	2	10	76	67.9
at Oklahoma	01/17/2024	63-77	L	21-46	.457	7-23	.304	14-20	.700	3	16	19	35.2	19	10	16	3	9	63	67.6
Kansas	01/20/2024	91-85	W	29-56	.518	12-21	.571	21-25	.840	9	22	31	34.9	18	19	13	2	3	91	68.9
at UCF	01/23/2024	59-72	L	21-58	.362	11-28	.393	6-10	.600	6	28	34	34.9	18	14	11	7	4	59	68.4
at Oklahoma St.	01/27/2024	66-70	L	24-56	.429	10-22	.455	8-12	.667	6	23	29	34.6	18	11	12	2	7	66	68.3
Cincinnati	01/31/2024	69-65	W	24-51	.471	5-11	.455	16-28	.571	9	24	33	34.5	11	15	11	7	4	69	68.3
BYU	02/03/2024	73-86	L	28-66	.424	8-28	.286	9-12	.750	9	26	35	34.5	13	13	9	2	4	73	68.5
at Texas	02/10/2024	58-94	L	21-55	.382	3-13	.231	13-21	.619	11	26	37	34.7	10	6	15	2	2	58	68.0
at TCU	02/12/2024	65-81	L	21-54	.389	8-24	.333	15-18	.833	9	26	35	34.7	16	13	19	4	3	65	67.9
Baylor	02/17/2024	81-94	L	27-51	.529	8-19	.421	19-27	.704	8	17	25	34.3	22	15	14	3	6	81	68.4
Total		1711		583-1397	.417	172-519	.331	373-519	.719	234	623	857	34.3	372	314	309	89	111	1711	68.4
Opponents		1871		675-1535	.440	217-636	.341	304-414	.734	264	637	901	36.0	454	375	260	99	185	1871	74.8

West Virginia Averages

Games Played	Points/ game	FG Pct	3FG Pct	FT Pct	Rebounds/ game	Assists/ game	Turnovers/ game	Assist/Turnover ratio	Steals/ game	Blocks/ game
25	68.4	41.7	33.1	71.9	34.3	12.6	12.4	1.0	4.4	3.6





2023-24 West Virginia Men's Basketball Combined Team Statistics In Conference games

Game Records					Score by Periods				
Record	Overall	Home	Away	Neutral	Team	1st	2nd	ОТ	тот
ALL GAMES	3-9	3-3	0-6	0-0		378	-	-	823
CONFERENCE	3-9	3-3	0-6	0-0	West Virginia			0	
NON-CONFERENCE	0-0	0-0	0-0	0-0	Opponents	474	493	0	967

Team Box Score

No	Player				Tota	I	3-Poir	nt	F-Thr	ow		Rebo	ounds									
NO.	Flayer	GP-GS	MIN	AVG	FG-FGA	FG%	3FG-3FGA	3FG%	FT-FTA	FT%	OFF	DEF	тот	AVG	PF	DQ	Α	то	BLK	STL	PTS	AVG
7	EDWARDS, Jesse	6-5	134:28	22.4	35-54	.648	0-0	.000	19-40	.475	19	24	43	7.2	17	0	5	8	9	4	89	14.8
21	BATTLE, RaeQuan	12-12	330:09	27.5	51-138	.370	17-57	.298	42-54	.778	9	36	45	3.8	34	2	7	24	8	10	161	13.4
3	KRIISA, Kerr	12-12	380:24	31.7	42-94	.447	32-72	.444	19-21	.905	0	33	33	2.8	27	2	46	39	0	14	135	11.3
11	SLAZINSKI, Quinn	12-6	307:58	25.7	38-92	.413	14-42	.333	30-38	.789	6	30	36	3.0	17	0	21	20	2	5	120	10.0
1	FARRAKHAN, Noah	12-2	248:34	20.7	29-91	.319	5-20	.250	22-27	.815	5	38	43	3.6	24	0	21	16	0	7	85	7.1
24	SUEMNICK, Pat	12-6	241:32	20.1	26-53	.491	0-0	.000	23-37	.622	24	20	44	3.7	23	1	5	10	5	7	75	6.3
2	JOHNSON, Kobe	12-10	270:02	22.5	17-41	.415	4-12	.333	8-12	.667	1	12	13	1.1	13	0	22	22	1	6	46	3.8
22	HARRIS, Josiah	12-3	156:05	13.0	14-28	.500	10-22	.455	7-8	.875	5	30	35	2.9	13	0	7	6	3	4	45	3.8
13	AKOK, Akok	11-4	161:45	14.7	14-29	.483	4-12	.333	7-11	.636	6	16	22	2.0	8	0	6	5	11	1	39	3.5
14	WILSON, Seth	10-0	125:52	12.6	9-21	.429	5-13	.385	2-2	1.000	0	12	12	1.2	9	0	6	2	0	3	25	2.5
9	NAVEH, Ofri	9-0	35:15	3.9	0-4	.000	0-2	.000	3-7	.429	4	4	8	0.9	6	0	1	2	1	0	3	0.3
5	BEMBRY, Jeremiah	1-0	02:34	2.6	0-1	.000	0-0	.000	0-0	.000	1	0	1	1.0	0	0	0	1	0	0	0	0.0
4	TAGALOA-NELSON, Aden	1-0	05:21	5.4	0-1	.000	0-0	.000	0-0	.000	0	0	0	0.0	0	0	0	2	0	0	0	0.0
Теа	im										19	12	31					4				
Tot	al	12	2400		275-647	.425	91-252	.361	182-257	.708	99	267	366	30.5	191	5	147	161	40	61	823	68.6
Op	ponents	12	2400		340-713	.477	106-298	.356	181-235	.770	116	298	414	34.5	213	4	205	135	52	105	967	80.6

Team Statistics

	WVU	OPP
Scoring	823	967
Points per game	68.6	80.6
Scoring margin	-12.0	-
Field goals-att	275-647	340-713
Field goal pct	.425	.477
3 point fg-att	91-252	106-298
3-point FG pct	.361	.356
3-pt FG made per game	7.6	8.8
Free throws-att	182-257	181-235
Free throw pct	.708	.770
F-Throws made per game	15.2	15.1
Rebounds	366	414
Rebounds per game	30.5	34.5
Rebounding margin	-4.0	-
Assists	147	205
Assists per game	12.3	17.1
Turnovers	161	135
Turnovers per game	13.4	11.3
Turnover margin	-2.2	-
Assist/turnover ratio	0.9	1.5
Steals	61	105
Steals per game	5.1	8.8
Blocks	40	52
Blocks per game	3.3	4.3
Winning streak	0	-
Home win streak	0	-
Attendance	68496	45760
Home games-Avg/Game	6-11416	6-7627
Neutral site-Avg/Game	-	0-0

Team Results Date Opponent Att. Score 01/06/2024 at Houston L 55-89 7387 01/09/2024 67-81 Kansas St. L 10063 01/13/2024 Texas W 76-73 11565 at Oklahoma 63-77 01/17/2024 L 6835 01/20/2024 Kansas W 91-85 12208 01/23/2024 at UCF L 59-72 8882 01/27/2024 at Oklahoma St. L 66-70 6889 01/31/2024 Cincinnati W 69-65 10349 02/03/2024 BYU 73-86 11753 L 02/10/2024 at Texas L 58-94 10073 02/12/2024 at TCU 65-81 5694 L 02/17/2024 81-94 12558 Baylor L





Team Box Score

2023-24 West Virginia Men's Basketball Combined Team Statistics All games

Game Records					Score by Periods				
Record	Overall	Home	Away	Neutral	Team	1st	2nd	ОТ	тот
ALL GAMES	8-17	8-7	0-6	0-4	West Virginia	800	901	10	1711
CONFERENCE	3-9	3-3	0-6	0-0	west virginia			-	1/11
NON-CONFERENCE	5-8	5-4	0-0	0-4	Opponents	883	975	13	1871

	DI				Total		3-Poi	nt	F-Thre	ow		Rebo	ounds	;								
NO.	Player	GP-GS	MIN	AVG	FG-FGA	FG%	3FG-3FGA	3FG%	FT-FTA	FT%	OFF	DEF	тот	AVG	PF	DQ	Α	то	BLK	STL	PTS	AVG
21	BATTLE, RaeQuan	15-15	417:41	27.8	78-194	.402	23-76	.303	64-81	.790	14	50	64	4.3	39	2	9	28	8	18	243	16.2
7	EDWARDS, Jesse	16-15	449:59	28.1	89-151	.589	0-4	.000	59-100	.590	53	77	130	8.1	50	1	16	31	26	8	237	14.8
11	SLAZINSKI, Quinn	25-19	739:48	29.6	105-258	.407	35-109	.321	77-100	.770	18	86	104	4.2	42	0	50	47	5	9	322	12.9
3	KRIISA, Kerr	16-16	524:12	32.8	55-129	.426	43-101	.426	22-28	.786	0	43	43	2.7	38	2	74	50	1	14	175	10.9
1	FARRAKHAN, Noah	16-5	360:09	22.5	54-137	.394	9-29	.310	30-39	.769	8	51	59	3.7	39	2	30	24	1	10	147	9.2
2	JOHNSON, Kobe	24-20	624:25	26.0	53-134	.396	9-37	.243	26-33	.788	6	44	50	2.1	19	0	55	40	9	15	141	5.9
22	HARRIS, Josiah	25-12	491:23	19.7	36-106	.340	19-65	.292	26-30	.867	23	78	101	4.0	36	0	18	15	8	6	117	4.7
24	SUEMNICK, Pat	25-6	380:41	15.2	41-76	.539	2-4	.500	27-42	.643	36	33	69	2.8	41	1	6	17	8	8	111	4.4
14	WILSON, Seth	23-3	414:39	18.0	31-100	.310	21-56	.375	9-13	.692	5	38	43	1.9	22	0	23	20	1	14	92	4.0
13	AKOK, Akok	17-7	268:41	15.8	25-53	.472	5-17	.294	8-15	.533	13	37	50	2.9	14	0	10	7	19	1	63	3.7
9	NAVEH, Ofri	22-7	321:48	14.6	16-52	.308	6-21	.286	25-37	.676	18	39	57	2.6	29	0	20	14	3	8	63	2.9
5	BEMBRY, Jeremiah	8-0	26:12	3.3	0-6	.000	0-0	.000	0-1	.000	3	1	4	0.5	3	0	3	1	0	0	0	0.0
4	TAGALOA-NELSON, Aden	1-0	05:21	5.4	0-1	.000	0-0	.000	0-0	.000	0	0	0	0.0	0	0	0	2	0	0	0	0.0
Теа	im										37	46	83					13				
Tot	al	25	5025		583-1397	.417	172-519	.331	373-519	.719	234	623	857	34.3	372	8	314	309	89	111	1711	68.4
Op	ponents	25	5025		675-1535	.440	217-636	.341	304-414	.734	264	637	901	36.0	454	11	375	260	99	185	1871	74.8

Team	Statistics

	WVU	OPI
Scoring	1711	1871
Points per game	68.4	74.8
Scoring margin	-6.4	-
Field goals-att	583-1397	675-1535
Field goal pct	.417	.440
3 point fg-att	172-519	217-636
3-point FG pct	.331	.341
3-pt FG made per game	6.9	8.7
Free throws-att	373-519	304-414
Free throw pct	.719	.734
F-Throws made per game	14.9	12.2
Rebounds	857	901
Rebounds per game	34.3	36.0
Rebounding margin	-1.8	-
Assists	314	375
Assists per game	12.6	15.0
Turnovers	309	260
Turnovers per game	12.4	10.4
Turnover margin	-2.0	-
Assist/turnover ratio	1.0	1.4
Steals	111	185
Steals per game	4.4	7.4
Blocks	89	99
Blocks per game	3.6	4.0
Winning streak	0	-
Home win streak	0	-
Attendance	159267	45760
Home games-Avg/Game	15-10618	6-7627
Neutral site-Avg/Game	-	4-5869

Team Results Date Opponent Score Att. 11/06/2023 Missouri St. W 67-59 9691 11/10/2023 Monmouth 65-73 10473 11/14/2023 Jacksonville St. W 70-57 9218 11/20/2023 vs SMU L 58-70 3500 11/22/2023 vs Virginia ī. 54-56 3500 11/26/2023 Bellarmine W 62-58 9181 12/01/2023 St. John's (NY) L 73-79 10781 12/06/2023 Pittsburgh L 63-80 12301 W 9414 12/09/2023 Drexel 66-60 12/16/2023 vs Massachusetts L 79-87 4264 12/20/2023 Radford 65-66 9019 L 12/23/2023 Toledo W 91-81 10693 12/30/2023 vs Ohio St. 75-78 12211 Lot 01/06/2024 at Houston L 55-89 7387 01/09/2024 Kansas St. 67-81 10063 L 01/13/2024 W 76-73 11565 Texas 01/17/2024 at Oklahoma L 63-77 6835 01/20/2024 W 91-85 12208 Kansas at UCF 8882 01/23/2024 T. 59-72 01/27/2024 at Oklahoma St. L 66-70 6889 10349 W 69-65 01/31/2024 Cincinnati 02/03/2024 BYU L 73-86 11753 58-94 10073 02/10/2024 at Texas L 02/12/2024 at TCU L 65-81 5694 02/17/2024 81-94 12558 Baylor L





JOSH EILERT Interim Head Coach



5 | JEREMIAH BEMBRY Guard, 6-5, 185 **Redshirt Freshman**



14 | SETH WILSON Guard, 6-2, 220 Junior



JAMES DICKEY Senior Advisor



RON EVERHART Director of Community **Relations and Player** Outreach



1 | NOAH FARRAKHAN Guard, 6-1, 170 Senior



7 | JESSE EDWARDS Center, 6-11, 240 **Fifth-Year Senior**



21 | RAEQUAN BATTLE Guard, 6-5, 195 **Fifth-Year Senior**



DERMARR JOHNSON Assistant Coach



JAY KUNTZ Director of Player Personnel/Recruiting



2 | KOBE JOHNSON Guard, 6-3, 205 Junior

9 | OFRI NAVEH

Forward, 6-6, 185

22 JOSIAH HARRIS

Forward, 6-7, 215

DA'SEAN BUTLER

TRENT MICHAELS

Director of Operations

Assistant Coach

Sophomore

Freshman



3 | KERR KRIISA Guard, 6-3, 185 Senior



11 | QUINN SLAZINSKI Forward, 6-9, 230 Fifth-Year Senior



24 | PATRICK SUEMNICK Forward, 6-8, 235 Senior



ALEX RUOFF Assistant Coach



TYLER CHENG Athletic Data Statistician



4 ADEN TAGALOA-NELSON Guard, 6-1, 197 Freshman



13 AKOK AKOK Forward, 6-10, 225 **Fifth-Year Senior**



43 ALI RAGAB Center, 7-0, 275 Junior



JORDAN MCCABE Assistant Coach



JARED KORTSEN Video Coordinator

