

KNIGHTS

CONFEREN

'24 SCHEDULE AND RE	SULTS
DECORD	1.0

RECORD	1-0
Big 12	0-0
Home	1-0
Away	0-0
Streak	W1

RECORD		1-0
Big 12		0-0
Home		1-0
Away		0-0
Streak		W1
Date	Opponent (TV) Time (E	T)/Resul
Feb. 16 (Fri)	Bryant (ESPN+)	W, 12-1
Feb. 17 (Sat)	Bryant	CNCI
<u>Feb. 18 (Sun)</u>	Bryant	CNCI
Feb. 21 (Wed)	at Miami (ACCNX)	5 PM
Feb. 23 (Fri)	Samford	6 PM
Feb. 24 (Sat)	Samford	6 PM
<u>Feb. 25 (Sun)</u>		1 PM
	at Florida Atlantic (FAU TV)	6:30 PM
Mar. 1 (Fri)	South Florida (ESPN+)	6 PM
Mar. 2 (Sat)	South Florida	6 PM
Mar. 3 (Sun)	South Florida (ESPN+)	1 PM
Mar. 6 (Wed)	at #4 Florida (SECN+)	6 PM
Mar. 8 (Fri)	at Oklahoma* (ESPN+)	7:30 PM
Mar. 9 (Sat)	at Oklahoma* (ESPN+)	5 PM
Mar. 10 (Sun)	at Oklahoma* (ESPN+)	3 PM
Mar. 13 (Wed)	Stetson (ESPN+)	6 PM
Mar. 15 (Fri)	Oklahoma State* (ESPN+)	6 PM
Mar. 16 (Sat)	Oklahoma State* (ESPN+)	6 PM
	Oklahoma State* (ESPN+)	1 PM
	Florida Atlantic (ESPN+)	6 PM
Mar. 22 (Fri)	at Kansas* (ESPN+)	7 PM
Mar. 23 (Sat)	at Kansas* (ESPN+)	3 PM
Mar. 24 (Sun)		2 PM
Mar. 26 (Tue)	at Jacksonville	6 PM
Mar. 28 (Thu)	#17 Texas Tech* (ESPN+)	6 PN
Mar. 29 (Fri)	#17 Texas Tech* (ESPN+)	6 PN
Mar. 30 (Sat)	#17 Texas Tech* (ESPN+)	1 PM
Apr. 2 (Tue)		6 PM
Apr. 3 (Wed)	North Florida	6 PN
Apr. 5 (Fri)	#21 Kansas State* (ESPN+)	6 PM
Apr. 6 (Sat)	#21 Kansas State* (ESPN+)	6 PM
Apr. 7 (Sun)		1 PM
Apr. 10 (Wed)	at Stetson	6:30 PM
Apr. 12 (Fri)	at West Virginia* (ESPN+)	6:30 PN
Apr. 13 (Sat)	at West Virginia* (ESPN+)	4 PN
<u>Apr. 14 (Sun)</u>	at West Virginia* (ESPN+)	1 PN
Apr. 16 (Tue)		6 PN
Apr. 19 (Fri)	Central Michigan (ESPN+)	6 PN
Apr. 20 (Sat 1)	Central Michigan	12 PN
Apr. 20 (Sat 2)	Central Michigan	3:30 PN
Ann 21 (Cum)	Control Michigan (FCDM.)	1 DA
Apr. 21 (Sun)	Central Michigan (ESPN+)	
Apr. 23 (Tue)	FGCU	1 PM 6 PM
Apr. 23 (Tue) Apr. 26 (Fri)	FGCU Cincinnati* (ESPN+)	6 PM
Apr. 23 (Tue) Apr. 26 (Fri) Apr. 27 (Sat)	FGCU Cincinnati* (ESPN+) Cincinnati* (ESPN+)	6 PM 6 PM 6 PM
Apr. 23 (Tue) Apr. 26 (Fri) Apr. 27 (Sat) Apr. 28 (Sun)	FGCU Cincinnati* (ESPN+) Cincinnati* (ESPN+) Cincinnati* (ESPN+)	6 PM 6 PM 6 PM 1 PM
Apr. 23 (Tue) Apr. 26 (Fri) Apr. 27 (Sat) Apr. 28 (Sun) May 3 (Fri)	FGCU Cincinnati* (ESPN+) Cincinnati* (ESPN+) Cincinnati* (ESPN+) at Houston* (ESPN+)	6 PN 6 PN 6 PN 1 PN 7:30 PN
Apr. 23 (Tue) Apr. 26 (Fri) Apr. 27 (Sat) Apr. 28 (Sun) May 3 (Fri) May 4 (Sat)	FGCU Cincinnati* (ESPN+) Cincinnati* (ESPN+) Cincinnati* (ESPN+) at Houston* (ESPN+) at Houston* (ESPN+)	6 PN 6 PN 1 PN 7:30 PN 7:30 PN
Apr. 23 (Tue) Apr. 26 (Fri) Apr. 27 (Sat) Apr. 28 (Sun) May 3 (Fri) May 4 (Sat) May 5 (Sun)	FGCU Cincinnati* (ESPN+) Cincinnati* (ESPN+) Cincinnati* (ESPN+) at Houston* (ESPN+) at Houston* (ESPN+) at Houston* (ESPN+)	6 PN 6 PN 6 PN 1 PN 7:30 PN 7:30 PN 2 PN
Apr. 23 (Tue) Apr. 26 (Fri) Apr. 27 (Sat) Apr. 28 (Sun) May 3 (Fri) May 4 (Sat) May 5 (Sun) May 8 (Wed)	FGCU Cincinnati* (ESPN+) Cincinnati* (ESPN+) Cincinnati* (ESPN+) at Houston* (ESPN+) at Houston* (ESPN+) at Houston* (ESPN+) at North Florida	6 PN 6 PN 6 PN 1 PN 7:30 PN 7:30 PN 2 PN 6 PN
Apr. 23 (Tue) Apr. 26 (Fri) Apr. 27 (Sat) Apr. 28 (Sun) May 3 (Fri) May 4 (Sat) May 5 (Sun) May 8 (Wed) May 10 (Fri)	FGCU Cincinnati* (ESPN+) Cincinnati* (ESPN+) Cincinnati* (ESPN+) at Houston* (ESPN+) at Houston* (ESPN+) at Houston* (ESPN+) at North Florida #9 Texas* (ESPN+)	6 PM 6 PM 6 PM 1 PM 7:30 PM 7:30 PM 2 PM 6 PM
Apr. 23 (Tue) Apr. 26 (Fri) Apr. 27 (Sat) Apr. 28 (Sun) May 3 (Fri) May 4 (Sat) May 5 (Sun) May 8 (Wed) May 10 (Fri) May 11 (Sat)	FGCU Cincinnati* (ESPN+) Cincinnati* (ESPN+) Cincinnati* (ESPN+) at Houston* (ESPN+) at Houston* (ESPN+) at North Florida #9 Texas* (ESPN+) #9 Texas* (ESPN+)	6 PM 6 PM 6 PM 1 PM 7:30 PM 7:30 PM 2 PM 6 PM 6 PM
Apr. 23 (Tue) Apr. 26 (Fri) Apr. 27 (Sat) Apr. 28 (Sun) May 3 (Fri) May 4 (Sat) May 5 (Sun) May 8 (Wed) May 10 (Fri) May 11 (Sat) May 12 (Sun)	FGCU Cincinnati* (ESPN+) Cincinnati* (ESPN+) Cincinnati* (ESPN+) at Houston* (ESPN+) at Houston* (ESPN+) at North Florida #9 Texas* (ESPN+) #9 Texas* (ESPN+) #9 Texas* (ESPN+)	6 PM 6 PM 6 PM 1 PM 7:30 PM 7:30 PM 2 PM 6 PM 6 PM 6 PM
Apr. 23 (Tue) Apr. 26 (Fri) Apr. 27 (Sat) Apr. 28 (Sun) May 3 (Fri) May 4 (Sat) May 5 (Sun) May 8 (Wed) May 10 (Fri) May 11 (Sat) May 12 (Sun) May 14 (Tue)	FGCU Cincinnati* (ESPN+) Cincinnati* (ESPN+) Cincinnati* (ESPN+) at Houston* (ESPN+) at Houston* (ESPN+) at North Florida #9 Texas* (ESPN+) #9 Texas* (ESPN+) #9 Texas* (ESPN+) Bethune-Cookman	6 PM 6 PM 6 PM 1 PM 7:30 PM 7:30 PM 2 PM 6 PM 6 PM 1 PM 6 PM
Apr. 23 (Tue) Apr. 26 (Fri) Apr. 27 (Sat) Apr. 28 (Sun) May 3 (Fri) May 4 (Sat) May 5 (Sun) May 8 (Wed) May 10 (Fri) May 11 (Sat) May 12 (Sun) May 14 (Tue) May 16 (Thu)	FGCU Cincinnati* (ESPN+) Cincinnati* (ESPN+) Cincinnati* (ESPN+) at Houston* (ESPN+) at Houston* (ESPN+) at North Florida #9 Texas* (ESPN+) #9 Texas* (ESPN+) #9 Texas* (ESPN+) Bethune-Cookman at Baylor* (ESPN+)	6 PM 6 PM 1 PM 7:30 PM 7:30 PM 2 PM 6 PM 6 PM 1 PM 6 PM 7:30 PM
Apr. 23 (Tue) Apr. 26 (Fri) Apr. 27 (Sat) Apr. 28 (Sun) May 3 (Fri) May 4 (Sat) May 5 (Sun) May 8 (Wed) May 10 (Fri) May 11 (Sat) May 12 (Sun) May 14 (Tue) May 17 (Fri)	FGCU Cincinnati* (ESPN+) Cincinnati* (ESPN+) Cincinnati* (ESPN+) at Houston* (ESPN+) at Houston* (ESPN+) at Houston* (ESPN+) #9 Texas* (ESPN+) #9 Texas* (ESPN+) #9 Texas* (ESPN+) Bethune-Cookman at Baylor* (ESPN+) at Baylor* (ESPN+)	6 PM 6 PM 1 PM 7:30 PM 7:30 PM 2 PM 6 PM 6 PM 1 PM 7:30 PM 7:30 PM
Apr. 23 (Tue) Apr. 26 (Fri) Apr. 27 (Sat) Apr. 28 (Sun) May 3 (Fri) May 4 (Sat) May 5 (Sun) May 8 (Wed) May 10 (Fri) May 11 (Sat) May 12 (Sun) May 14 (Tue) May 17 (Fri) May 18 (Sat)	FGCU Cincinnati* (ESPN+) Cincinnati* (ESPN+) Cincinnati* (ESPN+) at Houston* (ESPN+) at Houston* (ESPN+) at Houston* (ESPN+) #9 Texas* (ESPN+) #9 Texas* (ESPN+) #9 Texas* (ESPN+) Bethune-Cookman at Baylor* (ESPN+) at Baylor* (ESPN+) at Baylor* (ESPN+)	6 PM 6 PM 7:30 PM 7:30 PM 2 PM 6 PM 6 PM 6 PM 7:30 PM 7:30 PM 7:30 PM 2 PM
Apr. 23 (Tue) Apr. 26 (Fri) Apr. 27 (Sat) Apr. 28 (Sun) May 3 (Fri) May 4 (Sat) May 5 (Sun) May 8 (Wed) May 10 (Fri) May 11 (Sat) May 12 (Sun) May 14 (Tue) May 17 (Fri)	FGCU Cincinnati* (ESPN+) Cincinnati* (ESPN+) Cincinnati* (ESPN+) at Houston* (ESPN+) at Houston* (ESPN+) at Houston* (ESPN+) #9 Texas* (ESPN+) #9 Texas* (ESPN+) #9 Texas* (ESPN+) Bethune-Cookman at Baylor* (ESPN+) at Baylor* (ESPN+)	6 PM 6 PM 1 PM 7:30 PM 7:30 PM 2 PM 6 PM 6 PM 1 PM 7:30 PM 7:30 PM

Home Games in Bold | *Conference Game | Times listed in El

UCF KNIGHTS

(1-0, 0-0 Big 12) HC: Rich Wallace 1st Season | 1-0 Record

February 21, 2024 Alex Rodriguez Park - Coral Gables, Fla.

MIAMI HURRICANES

(3-0, 0-0 ACC) HC: J.D. Arteaga 1st Season | 3-0 Record

Wed - 5 p.m. - ACC Network Extra UCF.StatBroadcast.com

PROJECTED STARTERS

Wed - Cade Boxrucker, RHP (0-0, 0.00 ERA) vs. Ben Chestnett, RHP (0-0, 0.00)

Boxrucker is a transfer from Campbell. He went 2-1 with a 4.50 ERA and two saves in 42.0 innings of work last season. Chestnett, a senior for Miami, went 7-0 with a 5.71 ERA in 63.0 innings in 2023.

ABOUT UCF

- After pulling out a back-and-forth 12-11 victory over Bryant on Opening Knight last Friday, rain washed out the next two games of the opening series for the Knights (1-0, 0-0 Big 12). After waiting out a five-hour rain delay on Saturday, UCF and Bryant were able to play into the top of the fifth inning of the second game of the series but heavy rain then suspended the game until Sunday. The wet weather continued Sunday, and the game couldn't be finished so it officially was ruled a no contest. The third and final game of the series was also canceled due to the inclement weather
- The UCF offense looked strong during Friday's opener, as the team tallied 15 hits en route to scoring 12 runs to top Bryant. Trailing 6-3 in the sixth, the Black and Gold rallied for eight runs in the last of the frame to take an 11-6 lead. Danny Neri Mikey Kluska and Lex Boedicker all delivered RBI singles to tie the game at 6-6. Junior catcher Andrew Sundean then stepped up with the bases loaded and cleared the bases with a three-run double to left center to give the Knights the lead. Senior transfer Jack Zyska then capped the big inning with a two-run home run to center.
- The Bulldogs countered back with four runs in the seventh and another in the eighth to tie the game at 11-all. UCF again responded in the bottom of the eighth, however, as Zyska led off the inning with a hustle double to left and Matt Cedarburg followed with a sacrifice bunt to move Zyska to third with one away. Braden Calise, who had entered the game an inning prior as a defensive replacement, then delivered a clutch sac fly to center for what proved to be the winning run as it gave the Black and Gold a 12-11 advantage.
- Senior right-hander Chase Centala then came on for the Knights in the ninth and shut the door on Bryant by retiring Bulldogs in order to record the save.
- In his first game in a UCF uniform, Zyska went 3-for-5 with a homer, a double, three runs scored and two RBIs. Two-time all-conference performer Sundean tallied a 2-for-5 outing with a trio of RBIs, while Brait, Neri and Kluska also recorded multiple hits in Friday's opener for the Knights.
- With the win, UCF improved to 28-12 on Opening Knight since moving to the NCAA Division I level in 1985.
- Friday's victory also marked head coach Rich Wallace's first win of his coaching
- Wednesday's contest will mark the 43rd all-time meeting between the Knights and Hurricanes. Miami holds a 31-11 record overall and a 16-8 advantage with games played in Coral Gables. Since UCF jumped to the NCAA Division I level in 1985, the Hurricanes hold a 24-9 all-time lead. Miami has won the last two contests, both of which that were played at Alex Rodriguez Park, by scores of 14-3 (April 4, 2023) and 16-10 (May 11, 2022).

THE SERTES

HEAD-TO-HEAD HISTORY

HEAD-I	O-READ RISTORT				
Last MeetingFirst Meeting					
All-Time Record11-31					
In Coral	Gables	8-16			
BY THE	NUMBERS				
UCF		Miami			
.395	Average	.385			
.442	OB%	.533			
.553	Slugging%	.743			
12.0	Runs (Avg.)	14.3			
15.0	Hits (Avg.)	14.0			
1	Home Runs	10			
8.0	Strikeouts (Avg.)	5.67			
3.0	Walks (Avg.)	11.0			
1-1	Stolen Bases	2-2			
11.00	ERA	2.67			
1.78	WHIP	0.96			
13.0	K/9	12.33			
.366	Opp. Average	.172			
1.000	Fielding %	.990			

NOTES

Wednesday's contest will mark 43rd all-time meeting between the Knights and Hurricanes. Miami holds a 31-11 record overall and a 16-8 advantage in Coral Gables. UM has won each of the last two contests--both of which that were played in Coral Gables

Errors

NUMBERS TO KNOW

The Knights blasted out a program record 109 home runs in 2023, which set both UCF and American Athletic Conference records for homers in a single season. A total of 12 Knights hit a home run last year, 11 of which smacked out multiple HRs, and seven tallied double-digits with 10 or more. With 2023 home run leader Ben McCabe (19 HRs) now playing in the Rockies orginization, the Knights return junior catcher Andrew Sundean and junior infielder Lex Boedicker, who tied for second in round trippers with 16 apiece for UCF a season ago.

UHO UE ARE

We are the UCF KNIGHTS. Please do not refer to us as anything else!

Shorten University of Central Florida to **UCF**, not Central Florida. Also, we are no longer the Golden Knights.

Please only call us **UCF** or **Knights** on all references. Thank you!

SOCIAL KNIGHTS

O Instagram	@UCF.Baseball
Y (Twitter)	@UCF_Baseball
Facebook	/UCFBaseball

.www.UCFKnights.com

Website.

STORYLINES - KNIGHT NOTES

ABOUT MIAMI

- The Hurricanes are off to a 3-0 start on the young season after sweeping NJIT at home on opening weekend. After pulling out an 8-7 win in the opener, Miami then pulled out both games of a Saturday doubleheader by a combined 35-2 score (19-2 and 16-0). The two then had Sunday's finale canceled due to rain. The Hurricanes were picked to finish fourth in the ACC Coastal Divion this year after going 42-21 overall and placing second in the Coastal Division of the ACC standings last season with a 18-12 league record. The Hurricanes then capped their 2023 campaign by going 2-2 at the Coral Gables Regional, which marked the fourth consecutive NCAA Regional appearance for Miami.
- Freshman infielder Daneil Cuvet is leading Miami with a .692 average, two homers, two doubles and seven RBIs. Sophomore infielder Jason Torres is right behind him with a .538 average, two homers, two doubles and a team-best eight RBIs. Herick Hernandez is leading the way from the starting staff by tossing 6.0 scoreless innings against NJIT last weekend (1-0, 0.00 ERA, 10 strikeouts). Seven other pitchers have also tossed scoreless outings on the young season for the Hurricanes.

Miami has advanced to the College World Series 25 times—the second-most of any program (Texas leads with 37. The Hurricanes have also won four national championships (1982, 1985, 1999, 2001) to tie for fifth-most all-time.

IT'S ALWAYS SUNNY

- Andrew Sundean was named to D1 Baseball's Preseason top 50 catchers list at the number 25 spot prior to the 2024 season.
- The junior catcher Andrew Sundean led the team in RBIs (54) last season, while tying for second in home runs (16), and also finishing second on the team in batting average (.340), slugging percentage (.626) and on-base (.428).
- Sundean earned first team all-conference honors in 2023 as well as second team all-conference accolades in 2022 as a freshman. He was also tabbed a Freshman All-American by Collegiate Baseball following his freshman campaign.
- Sundean notably hit a home run in three-straight games during the Wichita State series a season ago (May 18-20). If Sundean belts out at least eight home runs this season, he will be in the top ten for career home runs in only his third season as he enters the year with 21 round trippers for his career.

KRAMER & VICTOR TABBED NCBWA PRESEASON STOPPERS

- Senior captains Najer Victor and Kyle Kramer will look to shut the door on opposing offenses once again in 2024, as both were named to the 2024 NCBWA Preseason Stopper of the Year Watch List. Victor, who topped the team in ERA a season ago with a 2.88 clip, was also named to D1 Baseball's Preseason top 50 relief pitchers list as he checked in at the number 19 spot prior to the 2024 season.
- A season ago, the senior right-hander Victor had an impressive stretch where tossed 14 no-hit innings over seven appearances. He also threw 12 scoreless outings on the year and struck out 50 batters while walking just 13 over 34.1 innings. Victor is the lone Knight not from the continental United States, as he hails from the U.S. Virgin Islands.
- Kramer, who has led UCF in saves in both 2022 (six) and 2023 (eight), will enter the year tied for sixth in the all-time UCF record books with 14 for his career. A season ago, Kramer was named to the NCBWA Stopper of the Year Midseason Watch List and also tied for team lead in wins with six (6-2) and posted the second-best ERA with a 3.96 clip.

WALLY'S WORLD

- Rich Wallace returns to UCF after playing for the Knights from 2000-03, and coaching with the squad from 2004-08. He's the first UCF alum to lead the Black and Gold in an NCAA-sponsored men's sport since 1988. Wallace grew up in Orlando and attend Bishop Moore High School here in the City Beautiful.
- During his playing career, Wallace led the Knights in batting average (.380) and on base percentage (.529) during the 2000 season. The OBP represents the sixth highest single season mark in the Knights' history. He was also tabbed an honorable mention Freshman All-American that season. In his four seasons with the Knights, UCF won a combined 166 games (51-14 in 2001, 43-19 in 2000, 41-22 in 2002), including a combined 67-17 mark in ASUN play in 2000-02.
- Coach Wallace has advanced to an NCAA Regional eight times, with three coming as a collegiate player and five as an assistant coach. With UCF, he helped the Knights make three consecutive regionals (from 2000-2002) and another as an assistant in 2004. Since 2018, he's also advanced to four more regionals as an assistant since 2018, which includes a super regional while at Notre Dame in 2021 and the College World Series while in South Bend in 2022. He was also tabbed the recruiter of the year by D1Baseball in 2016.

KNIGHTS KNOWLEDGE

UNIVERSITY Name......University of Central Florida (UCF) Location.....Orlando, Fla. FoundedJune 10, 1963 PresidentAlexander Cartwright UCF ATHLETICS NicknameKnights Colors.....Black and Gold Conference Big 12 Athletics Director.....Terry Mohajir STADIUM INFO Home Stadium......John Euliano Park Opened Feb.3, 2001 DimensionsLL-325, CF-390, RL-325 PROGRAM HISTORY Founded 1973 All-Time Record1718-1153-9 NCAA DI Record......1423-905-1 Conference Regular Season Championships6 SSC (1979), ASUN (2000, '01, '02, '04), AAC (2017) Conference Tournament Championships......6 ASUN (1993, '95, '96, '97, 2001, '02) NCAA Tournament Appearances......12 NCAA Tournament Record......16-24 (.400) MLB Draft Selections......130

COACHING STAFF
Head Coach#39 Rich Wallace
Alma MaterUCF, 2004
Year at UCF1st
Record at UCF0-0
Overall RecordSame
Recruiting Coordinator#0 Norberto Lopez
Alma MaterNova Southeastern, 1999
Year at UCF1st
Pitching Coach #20 Drew Thomas
Alma MaterIllinois State, 1998
Year at UCF1st
Assistant Coach#9 Ted Tom
Alma MaterShawnee State, 2004
Year at UCF7th
EmailUCFBaseball@athletics.ucf.edu

STRATEGIC COMMUNICATIONS Assoc. Director/Baseball SID.....James Warnick

Email	jwarnick@athletics.ucf.edu
Phone	(801) 376-0814
Asst. AD, Strategic Comr	nsJustin Wilson
Email	jwilson@athletics.ucf.edu
Phone	(336) 660-8584

CITRONAUT SATURDAY

WHAT IS CITRONAUT SATURDAY?

- On select Saturdays this season, the UCF baseball team will take on the persona of the Citronaut. Made whole with canaveral blue and black colors, Citronaut logos, special-edition uniforms and space-themed in-stadium marketing and promotions, the baseball team fully embraces the name of the 'Nauts on select Saturdays.
- In 2022, UCF baseball debuted as the 'Nauts with their first-ever specialedition "Citronaut" jerseys. The blackon-black kits featured the Citronaut script logo and jersey numbers detailed with constellations.
- The 'Nauts returned for Citronaut Saturday in 2023, donning monochrome canaveral blue jerseys with black and white piping, complete with black numbers and the polaris star.

WHO ARE THE 'NAUTS?

- We are so glad you asked. The Citronaut was the first mascot of Florida Technological University (FTU), which later became



the University of Central Florida (UCF). The mascot appeared on the first student handbook in 1968-1969. After one year, the students petitioned the student government to establish a new mascot. In 1970, students approved "Knights of the Pegasus" as the second official university mascot, which remains to this day. The space themed uniforms and constellation named streets around campus remember the times when FTU was founded to provide personnel to support NASA at the Kennedy Space Center and Cape Canaveral Air Force Station.

KNIGHT NOTES – UCF BASEBALL HISTORY

COACH LOPES RETURNS TO MIAMI

- UCF assistant coach/recruiting coordinator Norberto Lopez will make his return to the University of Miami on Wednesday after spending the past eight seasons as an assitant coach for the Hurricanes (2016-2023). He worked with the Canes' hitters and catchers, and added responsibilities as recruiting coordinator after the 2018 campaign. Miami made NCAA Championship appearances in five of his seasons in Coral Gables, including each of the last three years after an ACC regular-season crown and CWS appearance in 2016. The Canes played host to NCAA regionals in both 2022 and 2023. Lopez originally hails from Hialeah, Florida, and played collegiately at Broward College (Davie, Fla.) and Nova Southeastern (Fort Lauderdale, Fla.).

NEW KIDS ON THE BLOCK

- The Knights have a total of 23 newcomers on the squad this season, which includes 17 transfers and six freshmen. Of the 17 transfers, 12 of them have prior Power 5 experience, which includes two that played under Coach Wallace during his time at Notre Dame in sixth-year senior outfielder Jack Zyska and senior catcher Danny Neri. Of the P5 transfers, three are from Florida, two from Notre Dame, two from Louisville, two having played at West Virginia, one from North Carolina, one from South Carolina and one from Pitt.

OH CAPTAIN, MY CAPTAIN

- As voted on by the players, UCF named four captains prior to the 2024 season in senior pitchers Kyle Kramer and Najer Victor, as well as senior infielder Andrew Brait and senior outfielder Jack Zyska.
- The four senior captains will bring a combined total of 17 prior seasons of collegiate experience to the mix, as both Kramer and Zyska have previously played five seasons apiece, Brait four years, and Victor three. Zyska, who played his former five seasons at Notre Dame, also holds numerous seasons of NCAA postseason experience under his belt, which includes making it to Omaha in 2022

ORLANDO'S BASH BROS

- After helping UCF set the program's single-season home run record with 109 round trippers a season ago, both Andrew Sundean and Lex Boedicker are back for the Knights in 2024. Sundean and Boedicker tied for second on the team last year with 16 home runs apiece. The 16 dingers were good enough to tie both Sundean and Boedicker for sixth place on the UCF single-season home run leaderboard. Both juniors at UCF, Sundean will enter the year with 21 career homers, while Boedicker has 18.

HOW MANY ANDREW'S?

- The Knights have not one, not two, not three, but four players named Andrew on the 2024 roster. Senior infielder Andrew Brait, junior infielder Andrew Estrella, junior catcher Andrew Sundean, and freshman outfielder Andrew Williamson all share the same first name. Two of the four are returners in Brait and Sundean, while Estrella (junior transfer from Stetson) and Williamson are newcomers (freshman from St. Pete. Fla.)
- Andrew is a masculine Greek name meaning "strong" or "manly." This popular name denotes bravery and is a variant of the Greek name Andreas, derived from the aner, which translates to "man."

#BUILTBYUCF

- Knights that move on to play in the professional ranks are said to be #BuiltByUCF. In the 2023 season, three Knights, Dylan Moore (UTL, Mariners), Ben Lively (RHP, Reds) and Thaddeus Ward (RHP, Nationals) were active on MLB rosters. UCF had one drafted a season ago in All-American catcher Ben McCabe, as he was taken in the ninth round by the Colorado Rockies. Right-handed pitcher Zack Austin also inked a free agent deal with the Atlanta Braves last summer.

12 NCAA REGIONAL APPEARANCES - 130 MLB DRAFT PICKS

- The 2024 season marks the 51st year for the UCF baseball program. UCF's first year of competition on the baseball diamond came in 1973 as an NCAA Division II institution. After 12 years at the Div. II level, the Knights then moved to the NCAA Division I ranks in 1985 under head coach Jay Bergman.
- In its history, the Knights have won 12 conference titles with six regular season conference championships (SSC in 1979; ASUN in '00, '01, '02, '04; and AAC in '17) and six conference tournament championships (ASUN in 1993, '95, '96, '97, 01, '02).
- UCF has advanced to an NCAA Regional 12 times in the program's history at the NCAA Div. I level (1989, '93, '95, '96, '97, '00, '01, '02, '04, '11, '12, '17). The Knights hold a 16-24 all-time record in NCAA Tournament play and will be looking to advance to the program's first NCAA Super Regional under head coach Rich Wallace in 2024 and first NCAA postseason appearance since 2017.
- All-time the Knights have had a total of 130 players selected in the MLB Draft. Over the years, UCF has had four first round selections with outfielder Chad Mottola marking the highest selection by being picked fifth overall in the 1992 draft, one spot ahead of Hall of Famer Derek Jeter.
- Of the 130 draftees, 14 of them have played in the big leagues in Chad Mottola (OF, drafted in 1992), Mike Maroth (LHP, drafted in 1998), Esix Snead (OF, drafted in 1998), Matt Fox (RHP, drafted in 2004), Clay Timpner (OF, drafted in 2004), Drew Butera (C, drafted in 2005), Chasen Bradford (RHP, drafted in 2011), Beau Taylor (C, drafted in 2011), Danny Winkler (RHP, drafted in 2011), Darnell Sweeney (INF, drafted in 2012), Ben Lively (RHP, drafted in 2013), Eric Skoglund (LHP, drafted in 2014), Dylan Moore (INF/OF, drafted in 2015), Thad Ward (RHP, drafted in 2018).
- In 1998, UCF had its most draft selections with 10 that season. Mike Marroth (LHP) and Kevin Gordon (RHP) were both selected in the third round, while Matt Lubozynski (LHP) rounded out UCF's selections that year by being selected in the 42nd round.

UCF ALL-TIME VS. 2024 OPPONENTS

Team	Record	Streak			
Bryant	1-0	W1	Texas Tech	1-0	W1
Miami	11-31	L2	Bethune-Cookman	88-17	W11
Samford	20-5	W1	North Florida	19-15	W1
Florida Atlantic	47-41	L3	Kansas State	0-0	First Meeting
South Florida	80-82	L1	West Virginia	1-0	W1
Florida	21-27	W4	Central Michigan	11-5	W4
Oklahoma	3-4	L2	FGCU	1-2	L2
Stetson	77-51	W3	Cincinnati	19-13	W3
Oklahoma State	3-1	W3	Houston	32-34	L1
Kansas	2-0	W2	Texas	0-0	First Meeting
Jacksonville	50-42	L1	Baylor	0-0	First Meeting

RTG 12 STANNTNGS

<u>TEAM</u>	CONF.	CPCT.	OVR.	PCT.
HOU	0-0	.000	3-0	1.000
TCU	0-0	.000	3-0	1.000
UCF	0-0	.000	1-0	1.000
0U	0-0	.000	2-1	.667
KSU	0-0	.000	2-1	.667
UT	0-0	.000	2-1	.667
TTU	0-0	.000	2-1	.667
WVU	0-0	.000	2-2	.500
BYU	0-0	.000	1-2	.333
KU	0-0	.000	1-2	.333
UZO	0-0	.000	1-2	.333
CIN	0-0	.000	0-2	.000
BU	0-0	.000	0-3	.000

RECORD SPLITS

SITUATION

Overall	1 A	COMI.
Overall	1-0	-
At Home	1-0	-
On the Road	0-0	_
Ranked Teams	0-0	-
Day Camos	0-0	
Day Games		-
Night Games	1-0 0-0	-
Midweek Games Weekend Games	1-0	-
	1-0	
1-Run Games 2-Run Games	0-0	-
5+ Run Games	0-0	-
Extra-Inning Games	0-0	-
<9-Inning Games	0-0	
Shutouts	0-0	-
Starter lasts 5+ innings	0-0	-
Starter lasts <5 innings	1-0	-
Staff strikes outs <10	0-0	-
Staff strikes out 10-14	1-0	-
Staff strikes out 15+	0-0	-
vs. RH Starters	1-0	-
vs. LH Starters	0-0	-
When UCF scores first	1-0	-
When Opp. scores first	0-0	-
Scoring 0-2 runs Scoring 3-5 runs	0-0	_
Scoring 3-5 runs	0-0	-
Scoring 6-9 runs	0-0	-
Scoring 10+ runs	1-0	-
Opp. scores 0-2 runs	0-0	-
Opp. scores 3-5 runs	0-0	-
Opp. scores 6-9 runs	0-0	-
Opp. scores 10+ runs	1-0	-
Outhit opponents	0-0	-
Tied hits	1-0	-
Outhit by opponents	0-0	-
Made no errors	1-0	-
Made 1 error	0-0	-
Made 2 or more errors	0-0	-
Leading after 7 innings	1-0	-
Tied after 7 innings	0-0	-
Trailing after 7 innings	0-0	-
Walk-offs	0-0	-
On Tuesday	0-0	-
On Wednesday	0-0	-
On Thursday	0-0	-
On Friday	1-0	-
On Saturday	0-0	-
On Sunday	0-0	-
Series Openers	1-0	-
Middle Games	0-0	-
Series Finales	0-0	-
In February	1-0	
In March	0-0	-
In April	0-0	-
In May	0-0	-
Hometown Team (Orlando)	0-0	
Black Script	0-0	-
Black Stacked	1-0	-
	0-0	-
Cream Script Grey Script	0-0	-
Grey Stacked	0-0	-
Citronaut (Blue Space)	0-0	-
Pinstripes (Throwback)	0-0	_
i manipea (iiilowback)	V V	

2024 UCF KNIGHTS								
#	NAME	POS.	B/T	HT.	WT.	YR.	HOMETOWN/HIGH SCHOOL (PREV. SCHOOL)	PRONUNCIATION
1	AJ Nessler	UTL	L/R	5-9	185	So.	Tampa, Fla. / Tampa Jesuit (Pitt)	
3	Lex Boedicker	INF	L/R	6-1	225	Jr.	Lima, Ohio / Bath	B0-deck-er
4	Cade Boxrucker	RHP	R/R	6-2	185	Sr.	West Chester, Ohio / Badin (Campbell)	
5	Mikey Kluska	INF	R/R	6-1	190	Sr.	White Sulphur Springs, W.Va. / IMG Academy (Richmond)	CLUH-skuh
6	Andrew Estrella	INF	R/R	6-1	190	Jr.	Miami, Fla./Miami Christian (Stetson)	eh-STRAY-uh
7	Corey Robinson	0F	R/R	5-11	165	Jr.	Port Orange, Fla. / Spruce Creek (Florida)	
8	Chase Centala	RHP	R/R	6-1	205	Sr.	Tampa, Fla. / Sickles (Florida)	sen-TALL-uh
10	Cameron Crain	LHP	R/L	6-3	200	R-Sr.	Lee's Summit, Mo. / Lee's Summit West (Johnson County CC)	like "crane"
11	Andrew Williamson	0F	L/L	6-0	180	Fr.	St. Petersburg, Fla. / Northside Christian	
12	Carsten Finnvold	LHP	L/L	6-1	190	Jr.	Boca Raton, Fla. / American Heritage Delray (Florida)	
13	Jack Zyska	0F	R/R	5-11	180	R-Sr.	Berkely Heights, N.J. / Seton Hall Prep (Notre Dame)	ZISS-ka
14	Tyler Nesbitt	RHP	R/R	6-3	200	R-Jr.	LaBelle, Fla. / LaBelle (Florida)	
15	Zack Bennett	RHP	R/R	6-5	225	R-So.	Port Orange, Fla. / Spruce Creek	
16	Dom Stagliano	RHP	R/R	6-2	185	Jr.	Boynton Beach, Fla. / Palm Beach Gardens (Stetson)	STAG-lee-ah-no
<u>17</u>	Wiley Hartley	RHP	R/R	6-3	200	RJr.	Atlanta, Ga. / North Atlanta (Campbell)	WHY-lee
18	Jaxon Goldberg	INF	S/R	6-0	188	Fr.	Overland Park, Kan. / Blue Valley North	
19	Josh Fernald	RHP	R/R	6-2	200	Fr.	Live Oak, Fla. / Columbia	FUR-nuld
21	Najer Victor	RHP	R/R	6-1	195	Sr.	St. Thomas, U.S. Virgin Islands / East Ridge (FGCU)	naw-JEER
22	Cole Russo	INF	L/R	6-2	210	Jr.	Tampa, Fla. / Tampa Jesuit	
23	Spencer Bauer	RHP	R/R	6-2	235	R-Sr.	Manasquan, N.J. / Manasquan (Elon)	BOW-er (like pow)
24	Braden Calise	INF	R/R	6-0	185	R-So.	Fort Pierce, Fla. / John Carroll Catholic (Louisville)	BRAY-den cuh-LEESE
<u>25</u>	Danny Neri	C	L/R	6-1	195	Sr.	Macclenny, Fla. / Bishop John J. Snyder (Notre Dame)	near-EYE
<u>26</u>	Andrew Brait	INF	R/R	5-8	185	R-Sr.	Melbourne, Fla. / Viera	rhymes with "rate"
27	Kyle Rossy	RHP	R/R	6-2	200	R-Fr.	Glen Ellyn, III. / Glenbard West	ROSS-ee
28	Dylan King	C	L/R	6-2	200	Jr.	Delray Beach, Fla. / American Heritage Delray (North Carolina))
<u>29</u>	Anthony Calabro	0F	R/R	6-0	190	Sr.	Jacksonville, Fla/Bishop Kenny (West Georgia)	cuh-LAW-bro
<u>30</u>	Kyle Kramer	RHP	R/R	5-11	175	R-Sr.	St. Petersburg, Fla. / St. Petersburg (Rollins College)	
<u>31</u>	Dominic Castellano	LHP	R/L	5-11	175	Jr.	Tampa, Fla. / Tampa Jesuit	cast-uh-LAWN-o
<u>32</u>	Carter White	INF	L/R	6-2	200	Fr.	Naples, Fla. / Saint John Neumann	
33	Trey Wheeler	LHP	L/L	6-0	185	So.	Indialantic, Fla. / Melbourne (South Carolina)	
34	Kris Sosnowski	RHP	R/R	6-0	200	R-So.	Lutz, Fla. / Tampa Jesuit	sauce-NOW-skee
<u>35</u>	Nick Vieira	RHP	R/R	6-6	225	R-Jr.	Margate, Fla. / Elite Squad Baseball	vee-AIR-uh
37	Ben Vespi	RHP	R/R	6-3	190	Sr.	Boynton Beach, Fla. / Central Florida Elev8	VESP-ee
<u>40</u>	Tyler Kozera	RHP	R/R	6-3	215	Fr.	Pittsburgh, Pa. / Saint John Neumann	KOH-zer-uh
41	Joey Wimpelberg	RHP	R/R	6-1	185	Fr.	Winter Springs, Fla. / Winter Springs	WIMP-el-berg
<u>42</u>	Keano Suarez	(R/R	5-10	205	Sr.	Apopka, Fla. / Lake Brantley	key-AHN-oh SWAR-ez
<u>43</u>	Matt Prevesk	OF	<u>L/L</u>	6-3	210	Jr.	Apopka, Fla. / Apopka (Florida)	PRE-vesk
44	Andrew Sundean	(R/R	6-5	210	Jr.	Lakeland, Fla. / McKeel Academy of Technology	
<u>45</u>	Matt Cedarburg	UTL	R/R	6-0	170	R-Sr.	Fort Myers, Fla. / Bishop Verot (Southern Miss)	
<u>47</u>	Julian Balzer	LHP	<u>L/L</u>	6-3	170	Jr.	Rockledge, Fla. / Rockledge	BALL-zer
<u>48</u>	Grant Siegel	RHP	R/R	6-1	195	Jr.	Fort Lauderdale, Fla. / University School (West Virginia)	SEEG-ell
55	Alex Galvan	RHP	R/R	6-6	250	Sr.	Brielle, N.J. / Manasquan (Louisville)	gal-VONN

COACHES AND SUPPORT STAFF	
Head Coach: #39 Rich Wallace (UCF, '04), 1st Season	
Asst. Coach/Recruiting Coordinator: #0 Norberto Lopez (Nova Southeastern, '99), 1	st Season
Pitching Coach: #20 Drew Thomas (Illinois State, '98), 1st Season	
Assistant Coach: #9 Ted Tom (Shawnee State '04), 7th Season	
<u>Director of Baseball Operations: Morgan DePew (Saint Joseph's, '16) 1st Season</u>	
<u>Director of Player Development: Michael Agis (FIU, '17) 1st Season</u>	AGG-iss
Strength & Conditioning: Jeremy Fradin (SDSU '12)	FRAY-din
Athletic Trainer: Kaylee Shores (West Texas A&M '18)	
Associate Director, Equipment Operations: Bryan Hill (UAlbany '06)	
Associate Director, Strategic Communications: James Warnick (Utah Valley '08)	

	ROSTER BREAKD	OUN
By Position C: 4 INF: 8 OF: 5 UTL: 2 RHP: 18 LHP: 5	By State/Territory Florida: 30 New Jersey: 3 Ohio: 2 Georgia: 1 Illinois: 1 Kansas: 1 Missouri: 1 Pennsylvania: 1 West Virginia: 1 U.S. Virgin Islands: 1	By Class R-Senior: 7 Senior: 8 R-Junior: 3 Junior: 12 R-Sophomore: 3 Sophomore: 2 R-Freshman: 1 Freshmen: 6

2024 UCF KNIGHTS PHOTO ROSTER



AJ NESSLER 1 | OF L/R | 5-9 | 185 | So.



LEX BOEDICKER 3 | OF L/R | 6-1 | 225 | Jr.



CADE BOXRUCKER 4 | RHP R/R | 6-2 | 185 | Sr.



MIKEY KLUSKA 5 | INF R/R | 6-1 | 190 | Sr.



ANDREW ESTRELLA 6 | INF R/R | 6-1 | 190 | Jr.



COREY ROBINSON 7 | OF R/R | 5-11 | 165 | Jr.



CHASE CENTALA 8 | RHP 6-1 | 205 | R/R | Jr.



CAMERON CRAIN 10 | LHP R/L | 6-3 | 200 | R-Sr.



ANDREW WILLIAMSON 11 | OF L/L | 6-0 | 180 | | Fr.



CARSTEN FINNVOLD 12 | LHP L/L | 6-1 | 190 | Jr.



JACK ZYSKA 13 | OF R/R | 5-11 | 180 | | R-Sr.



TYLER NESBITT 14 | RHP R/R | 6-3 | 200 | | R-Jr.



ZACK BENNETT 15 | RHP R/R | 6-5 | 225 | R-So.



DOM STAGLIANO 16 | RHP R/R | 6-2 | 185 | Jr.



WILEY HARTLEY 17 | RHP R/R | 6-3 | 200 | R-Jr.



JAXON GOLDBERG 18 | INF S/R | 6-0 | 188 | Fr.



JOSH FERNALD 19 | RHP R/R | 6-2 | 200 | Fr.



NAJER VICTOR 21 | RHP R/R | 6-1 | 19 | Sr.



COLE RUSSO 22 | INF L/R | 6-2 | 210 | Jr.



SPENCER BAUER 23 | RHP R/R | 6-2 | 235 | R-Sr.



BRADEN CALISE 24 | INF R/R | 6-0 | 185 | R-So.



DANNY NERI 25 | C L/R | 6-1 | 195 | Sr.



ANDREW BRAIT 26 | INF R/R | 5-8 | 185 | R-Sr.



KYLE ROSSY 27 | RHP R/R | 6-2 | 200 | R-Fr.



DYLAN KING 28 | C L/R | 6-2 | 200 | Jr.



ANTHONY CALABRO 29 | OF R/R | 6-0 | 190 | R-Sr.



KYLE KRAMER 30 | RHP R/R | 5-11 | 175 | R-Sr.



DOMINIC CASTELLANO 31 | LHP R/L | 5-11 | 175 | Jr.



CARTER WHITE 32 | INF L/R | 6-2 | 200 | Fr.



TREY WHEELER 33 | LHP L/L | 6-0 | 185 | So.



KRIS SOSNOWSKI 34 | RHP R/R | 6-0 | 200 | R-So.



NICK VIEIRA 35 | RHP R/R | 6-6 | 225 | R-Jr.



BEN VESPI 37 | RHP R/R | 6-3 | 190 | Jr.



TYLER KOZERA 40 | RHP R/R | 6-3 | 215 | Fr.



JOEY WIMPELBERG 41 | RHP R/R | 6-1 | 185 | Fr.



KEANO SUAREZ 42 | C R/R | 5-10 | 205 | Sr.



MATT PREVESK 43 | OF L/L | 6-3 | 210 | Jr.



ANDREW SUNDEAN 44 | C R/R | 6-5 | 210 | Jr.



MATT CEDARBURG 45 | UTL R/R | 6-0 | 170 | R-Sr.



JULIAN BALZER 47 | LHP L/L | 6-3 | 170 | Jr.



GRANT SIEGEL 48 | RHP R/R | 6-1 | 195 | Jr.



ALEX GALVAN 55 | RHP R/R | 6-6 | 250 | Sr.



RICH WALLACE HEAD COACH



NORBERTO LOPEZ DREW THOMAS RECRUITING COORDINATOR PITCHING COACH 3RD BASE COACH





ASSISTANT COACH 1ST BASE COACH



MORGAN DEPEW DIRECTOR OF OPERATIONS



MICHAEL AGIS DIRECTOR OF PLAYER DEVELOPMENT



JEREMY FRADIN STRENGTH AND CONDITIONING COACH



KAYLEE SHORES ATHLETIC TRAINER

2024 NOTEWORTHY NUMBERS

	MULTI-HIT GAMES							
#	NAME	2	3	4	5+	TOTAL		
25	Danny Neri	1	-	-	-	1		
44	Andrew Sundean	1	-	-	-	1		
5	Mikey Kluska	11	-	-	-	1		
26	Andrew Brait	-	1	-	-	11		
13	Jack Zyska	-	1	-	-	11		
	TEAM	3	2	0	0	5		

MULTI-RBI GAMES						
#	NAME	2	3	4	5+	TOTAL
3	Lex Boedicker	1	-	-	-	1
44	Andrew Sundean	-	1	-	-	1
5	Mikey Kluska	1	-	-	-	1
13	Jack Zyska	1	-	-	-	1
	TEAM	3	1	0	0	4

GAMES WITH A HIT - ACTIVE

CAREER HOME RUNS LEADERS		MI	LESTO	į	METER	
1. Ben McCabe (2019-Pres.)	CAI	REER HOME RUNS LEADERS		SIN	GLE-SEASON HOME RUN LEADERS	
2. Chris Duffy (2007-10)			49			21
Sample S	2.		43	2.		19
Dustin Brisson (1999) 17 17 17 18 18 19 19 19 17 18 19 19 17 18 18 19 19 18 18 19 19		Bobby Kiser (1987-90)	43		Ben McCabe (2023)	19
1. Joe Rogers (2010-12) 30 6. Lex Boedicker (2023) 16 2. Jason Arnold (1998-2001) 27 Chad Ehrnsberger (2001) 16 3. Justin Weiss (2006-09) 21 Jordan Rathone (2021) 16 Brian Huie (1990-92) 15 Jordan Rathone (2021) 16 Empire Tucker (2016-18) 15 10. Josh Crouch (2021) 15 6. Kyle Kramer (2022-Pres.) 14 Drew Faurot (2023) 15 2ach Sutton (1999-2002) 14 Drew Faurot (2023) 15 CAREER RBI LEADERS 15 10. Josh Crouch (2021) 15 1. Dee Brown (2002-05) 229 13 26 Cay						
2. Jason Árnold (1998-2001) 27 Chad Ehrnsberger (2001) 16 Brian Hule (1990-92) 21 Jordan Rathone (2021) 16 Brian Hule (1990-92) 21 Jordan Rathone (2021) 16 Brian Hule (1990-92) 15 De Bryce Tucker (2016-18) 15 10. Josh Crouch (2021) 15 Expree Tucker (2016-18) 15 10. Josh Crouch (2021) 15 Expree Tucker (2016-18) 15 10. Josh Crouch (2021) 15 Expree Tucker (2016-18) 15 10. Josh Crouch (2021) 15 Expree Tucker (2016-18) 15 10. Josh Crouch (2021) 15 Expree Tucker (2016-18) 15 10. Josh Crouch (2021) 15 Expree Tucker (1997-2002) 15 Expree Tucker (2016-18) 15 10. Josh Crouch (2021) 15 Expree Tucker (1997-2000) 15 Expree Tucker (2017-19) 15 Expree Tucker (2017-19) 15 Expree Tucker (2017-19) 16 Expree Tucker (2017-19) 18 Expree Tucker (2017-19) 19 Expree Tucker (2016-18) 19 Expree Tucker (2016-18) 15 Expr						
3. Justin Weiss (2006-09)				6.		
Brian Huie (1990-92) 21 Andrew Sundean (2023) 16 S. Bryce Tucker (2016-18) 15 10. Josh Crouch (2021) 15 6. Kyle Kramer (2022-Pres.) 14 Drew Faurot (2023) 15 Zach Sutton (1999-2002) 14 Drew Faurot (2023) 15 Zach Sutton (1999-2002) 14 Drew Faurot (2023) 15 Zach Sutton (1999-2002) 15 John-Michael Howell (2005) 15 Greg Pacitit (1997) 15 CAREER RBI LEADERS 1. Dee Brown (2002-05) 229 2. Vince Zawaski (1985-88) 221 1. Joe Rogers (2012) 13 3. Bobby Kiser (1987-90) 213 2. Jason Arnold (1998) 12 4. Dustin Brisson (1997-2000) 200 3. Bryce Tucker (2017) 9 5. Ben McCabe (2019-Pres.) 184 Joe Rogers (2011) 9 6. Chris Duffy (2007-10) 182 Justin Weiss (2007) 9 7. D.J. Hicks (2009-12) 173 6. Kyle Kramer (2023) 8 7. Duje Rogers (2010) 8 8. David Litchfield (2021) 8 8. Lime Foskett (1980-83) 196 David Litchfield (2021) 8 9. Dee Brown (2002-05) 182 Jason Arnold (1999) 8 9. Dee Brown (2002-05) 182 Jason Arnold (1999) 8 9. Dustin Brisson (1997-2000) 172 18. Ben McCabe (2019-Pres.) 171 17. Odie Koehnke (1984-87) 164 18. Bobby Kiser (1987-90) 160 19. Ben McCabe (2019-Pres.) 171 19. Odie Koehnke (1984-87) 164 19. Brisson (1997-200) 155 19. Dee Brown (2002-05) 866 10. Ronnie Richardson (2010-12) 154 10. Ronnie Richardson (2010-12) 154 11. Brisson (1997-2000) 813 12. Dee Brown (2002-05) 866 13. Dee Brown (2002-05) 866 14. Kilks Vazquez (2006-09) 752 CAREER AT-BATS LEADERS 15. Tony Marrillia (1992-95) 839 16. Eric Kallstrom (2006-09) 752 CAREER HIT BY PITCH LEADERS 16. Ronnie Richardson (2010-12) 65 17. Ronnie Richardson (2010-12) 65 18. Ronnie Richardson (2010-12) 65 19. Ryan Bono (2003-06) 46 10. Eric Kallstrom (2000-03) 44 10. Kilks Vazquez (2006-09) 48 11. Brisson (2019-Pres.) 44 12. Sane Brown (2002-05) 45 13. Brisson (2019-Pres.) 44 14. Kilks Vazquez (2006-09) 48 15. Rich Wallace (2009-07) 44						
5. Bryce Tucker (2016-18)	3.					
6. Kyle Kramer (2022-Pres.)	_			10		
Zach Sutton (1999-2002)				10.		
CAREER RBI LEADERS 1. Dee Brown (2002-05) 229 229 229 229 229 230	0.					
Dee Brown (2002-05) 229 SINGLE-SEASON SAYES LEADERS 1. Joe Rogers (2012) 13 13 13 13 15 14 15 15 15 15 15 15		24011 3411011 (1333 2002)	14			
2. Vince Zawaski (1985-88) 221 1. Joe Rogers (2012) 13 3. Bobby Kiser (1987-90) 213 2. Jason Arnold (1998) 12 4. Dustin Brisson (1997-2000) 200 3. Bryce Tucker (2017) 9 5. Ben McCabe (2019-Pres.) 184 Joe Rogers (2011) 9 7. D.J. Hicks (2009-12) 173 6. Kyle Kramer (2023) 8 David Litchfield (2021) 8 David Litchfield (2021) 8 Joe Rogers (2010) 8 Joe Rogers (2010) 9 Joe Rogers (2010	CAI	REER RBI LEADERS			0.099 . doite. (1007)	.0
3. Bobby Kiser (1987-90) 213 2. Jason Arnold (1998) 12 4. Dustin Brisson (1997-2000) 200 3. Bryce Tucker (2017) 9 5. Ben McCabe (2019-Pres.) 184 6. Chris Duffy (2007-10) 182 7. D.J. Hicks (2009-12) 173 6. Kyle Kramer (2023) 8 7. D.J. Hicks (2009-12) 173 6. Kyle Kramer (2023) 8 7. D.J. Hicks (2009-12) 182 Justin Weiss (2007) 9 7. D.J. Hicks (2009-12) 182 Justin Weiss (2001) 8 8 8 CAREER RUNS LEADERS 10. Vince Zawaski (1985-88) 236 9. Tim Foskett (1980-83) 196 Zach Sutton (2002) 8 9. Jee Brown (2002-02) 182 Jason Arnold (1993) 8 9. Dustin Brisson (1997-2000) 172 17. Odie Koehnke (1984-87) 164 18. Bobby Kiser (1987-90) 160 19. Jeremy Frost (1999-02) 155 2. Jason Arnold (1999-02) 21 10. Ronnie Richardson (2010-12) 154 3. Justin Weiss (2006-09) 21 17. Bobby Kiser (1987-90) 896 6. Kyle Kramer (2022-24) 14 17. Vince Zawaski (1985-88) 878 18. Destin Brisson (1992-95) 866 8. Dominic Petracca (2005-06) 12 17. CAREER AT-BATS LEADERS 5. Bryce Tucker (2016-18) 15 18. Bobby Kiser (1987-90) 896 6. Kyle Kramer (2022-24) 14 2. Vince Zawaski (1985-88) 878 2. Des Brown (2002-05) 866 8. Dominic Petracca (2005-06) 12 2. Kohris Taladay (2010-13) 854 2. Chris Taladay (2010-13) 854 3. Des Brown (2002-05) 818 4. Dustin Brisson (1992-95) 839 10. Eric Kallstrom (2006-09) 752 CAREER HIT BY PITCH LEADERS 1. Ronnie Richardson (2010-12) 65 2. Shane Brown (2007-10) 55 3. Ryan Bono (2003-06) 50 4. Kiko Vazquez (2006-09) 48 5. Rich Wallace (2000-03) 46 6. Dee Brown (2002-05) 45 1. Ben McCabe (2019-Pres.) 44	1.	Dee Brown (2002-05)	229	SIN	GLE-SEASON SAVES LEADERS	
4. Dustin Brisson (1997-2000) 200 3. Bryce Tucker (2017) 9 5. Ben McCabe (2019-Pres.) 184 Joe Rogers (2011) 9 6. Chris Duffy (2007-10) 182 Justin Weiss (2007) 9 7. D.J. Hicks (2009-12) 173 6. Kyle Kramer (2023) 8 7. D.J. Hicks (2009-12) 173 6. Kyle Kramer (2023) 8 8. David Litchfield (2021) 8 9. Joe Rogers (2010) 8 1. Vince Zawaski (1985-88) 236 Joe Rogers (2010) 8 1. Vince Zawaski (1985-88) 236 Joe Rogers (2010) 8 1. Vince Zawaski (1985-88) 236 Joe Rogers (2010) 8 2. Tim Foskett (1980-83) 196 Zach Sutton (2002) 8 3. Milke Myers (2000-02) 182 Jason Arnold (1999) 8 3. Dee Brown (2002-05) 182 Jason Arnold (1999) 8 5. Dustin Brisson (1997-2000) 172 Brian Huie (1991) 8 6. Ben McCabe (2019-Pres.) 171 7. Odie Koehnke (1984-87) 164 CAREER SAVES LEADERS 10. Ronnie Richardson (2010-12) 154 3. Justin Weiss (2006-09) 21 Brian Huie (1990-92) 21 Serian Huie (1990-92) 11 S					Joe Rogers (2012)	
5. Ben McCabe (2019-Pres.) 6. Chris Duffy (2007-10) 7. D.J. Hicks (2009-12) 173 6. Kyle Kramer (2023) 8 CAREER RUNS LEADERS 1. Vince Zawaski (1985-88) 2. Tim Foskett (1980-83) 3. Mike Myers (2000-02) 182 Dee Brown (2002-05) 182 Brian Huie (1999) 183 Bobby Kiser (1987-90) 194 Bobby Kiser (1987-90) 195 Bobby Kiser (1987-90) 196 CAREER AT-BATS LEADERS 1. Bobby Kiser (1987-90) 196 CAREER AT-BATS LEADERS 1. Bobby Kiser (1987-90) 197 Bobby Kiser (1987-90) 198 Bobby Kiser (1987-90) 199 Brian Huie (1999-92) 195 Bryce Tucker (2016-18) 19 Bryce Tucker (2016-18) 19 Bryce Tucker (2005-06) 19 Bryce Tucker (2018-18) 10. Jason Schlutt (1992-93) 10. For Amathew Mika (2010-13) 10. For Amathew Mika (2010-19) 10. Tim Foskett (1980-83) 10. Eric Kallstrom (2007-10) 10. Fix Haladson (2010-12) 10. Ronnie Richardson (2010-12) 10. Ronnie Richardson (2010-19) 10. Ronnie Richardson (2010-19) 10. Ronnie Richardson (2010-19) 10. Ronnie Richardson (2010-10) 10. Ron						
6. Chris Duffy (2007-10) 182 Justin Weiss (2007) 9 7. D.J. Hicks (2009-12) 173 6. Kyle Kramer (2023) 8 David Litchfield (2021) 8 Litch (2009-12) 182 Jack (20010) 8 1. Vince Zawaski (1985-88) 236 Dominic Petracca (2006) 8 Jee Brown (2002-05) 182 Jason Arnold (1999) 8 Ben McCabe (2019-Pres.) 171 7. Odie Koehnke (1984-87) 164 8. Bobby Kiser (1987-90) 160 160 1. Joe Rogers (2010-12) 30 9. Jeremy Frost (1999-02) 155 2. Jason Arnold (1998-01) 27 10. Ronnie Richardson (2010-12) 155 2. Jason Arnold (1998-01) 27 CAREER AT-BATS LEADERS 5. Bryce Tucker (2016-18) 15 1. Bobby Kiser (1987-90) 896 6. Kyle Kramer (2022-24) 14 2. Vince Zawaski (1985-88) 878 2ach Sutton (1999-02) 14 3. Dee Brown (2002-05) 866 8. Dominic Petracca (2005-06) 12 4. Chris Taladay (2010-13) 854 Jeffry Hakanson (2018-20) 12 5. Tony Marrillia (1992-95) 839 10. Jason Schlutt (1992-93) 9 6. Ben McCabe (2019-Pres.) 822 CAREER HIT BY PITCH LEADERS 1. Ronnie Richardson (2010-12) 65 2. Shane Brown (2003-06) 50 3. Ryan Bono (2003-06) 46 4. Kiko Vazquez (2006-09) 48 5. Rich Wallace (2000-03) 48 6. Dee Brown (2002-05) 48 6. Dee Brown (2002-05) 48 6. Dee Brown (2007-10) 55 7. Ben McCabe (2019-Pres.) 44				3.		
7. D.J. Hicks (2009-12) CAREER RUNS LEADERS 1. Vince Zawaski (1985-88) 2. Tim Foskett (1980-83) Dee Brown (2002-05) Dee Brown (2002-05) Dee Brown (2009-12) Dee Brown (2009-13) Dee Brown (2009-10) Dee Brown (2009-09) Dee Brown (2009-05) Dea Brown (2009-05) Dee Brow						
CAREER RUNS LEADERS 1. Vince Zawaski (1985-88) 236 Dominic Petracca (2006) 8 2. Tim Foskett (1980-83) 3. Mike Myers (2000-02) 182 Jason Arnold (1999) 8 5. Dustin Brisson (1997-2000) 172 Brian Huie (1991) 8 6. Ben McCabe (2019-Pres.) 171 7. Odie Koehnke (1984-87) 164 CAREER SAVES LEADERS 8. Bobby Kiser (1987-90) 160 1. Joe Rogers (2010-12) 27 Joe Rogers (2010-12) 30 Jeremy Frost (1999-02) 154 3. Justin Weiss (2006-09) 158 Jason Arnold (1998-01) 27 Jason Arnold (1998-01) 28 Brian Huie (1991) 8 7 CAREER SAVES LEADERS 8. Bobby Kiser (1987-90) 160 1. Joe Rogers (2010-12) 154 3. Justin Weiss (2006-09) 21 Brian Huie (1990-92) 21 Brian Huie (1991) 25 Bryce Tucker (2016-18) 26 Bryce Tucker (2016-18) 37 Bryce Tucker (2016-18) 38 Bryce Tucker (2016-19) 39 Brian Huie (1991) 30 Bryce Tucker (2016-19) 30 Bryce Tucker (2016-19) 31 Bryce Tucker (2016-19) 31 Bryce Tucker (2016-19) 32 Bryce Tucker (2016-19) 33 Bryce Tucker (2016-19) 34 Bryce Tucker (2016-19) 35 Bryce Tucker (2016-19) 36 Bryce Tucker (2016-19) 37 Bryce Tucker (2016-19) 38 Bryce Tucker (2016-19) 39 Bryce Tucker (2016-19)				_		
CAREER RUNS LEADERS	/.	D.J. HICKS (2009-12)	1/3	ъ.	•	
1. Vince Zawaski (1985-88) 236 Dominic Petracca (2006) 8 2. Tim Foskett (1980-83) 196 Zach Sutton (2002) 8 3. Mike Myers (2000-02) 182 Jason Arnold (1999) 8 Dee Brown (2002-05) 182 Jason Arnold (1999) 8 5. Dustin Brisson (1997-2000) 172 Brian Huie (1991) 8 6. Ben McCabe (2019-Pres.) 171 7. Odie Koehnke (1984-87) 164 Arroll (1999) 8 8. Bobby Kiser (1987-90) 160 1. Joe Rogers (2010-12) 30 30 9. Jeremy Frost (1999-02) 155 2. Jason Arnold (1998-01) 27 10. Ronnie Richardson (2010-12) 154 3. Justin Weiss (2006-09) 21 Brian Huie (1990-92) 21 Brian Huie (1990-92) 21 CAREER AT-BATS LEADERS 5. Bryce Tucker (2016-18) 15 1. Bobby Kiser (1987-90) 896 6. Kyle Kramer (2022-24) 14 2. Vince Zawaski (1985-88) 878 Zach Sutton (1999-02) 14 3. Dee Brown (2002-05) 866 8. Dominic Petracca (2005-06) 12<	CAI	DEED DUNG LEADERS				
2. Tim Foskett (1980-83)			236			
3. Mike Myers (2000-02) 182						
Dee Brown (2002-05) 182						
6. Ben McCabe (2019-Pres.) 171 7. Odie Koehnke (1984-87) 164 8. Bobby Kiser (1987-90) 160 1. Joe Rogers (2010-12) 30 9. Jeremy Frost (1999-02) 155 2. Jason Arnold (1998-01) 27 10. Ronnie Richardson (2010-12) 154 3. Justin Weiss (2006-09) 21 Brian Huie (1990-92) 21 CAREER AT-BATS LEADERS 5. Bryce Tucker (2016-18) 15 1. Bobby Kiser (1987-90) 896 6. Kyle Kramer (2022-24) 14 2. Vince Zawaski (1985-88) 878 Zach Sutton (1999-02) 14 3. Dee Brown (2002-05) 866 8. Dominic Petracca (2005-06) 12 4. Chris Taladay (2010-13) 854 Jeffry Hakanson (2018-20) 12 5. Tony Marrillia (1992-95) 839 10. Jason Schlutt (1992-93) 9 6. Ben McCabe (2019-Pres.) 822 7. Matthew Mika (2016-19) 818 8. Dustin Brisson (1997-2000) 813 9. Tim Foskett (1980-83) 796 10. Eric Kallstrom (2006-09) 752 CAREER HIT BY PITCH LEADERS 1. Ronnie Richardson (2010-12) 65 2. Shane Brown (2007-06) 50 4. Kiko Vazquez (2006-09) 48 5. Rich Wallace (2000-03) 46 6. Dee Brown (2002-05) 45 7. Ben McCabe (2019-Pres.) 44						
7. Odie Koehnke (1984-87) 164 CAREER SAVES LEADERS 8. Bobby Kiser (1987-90) 160 1. Joe Rogers (2010-12) 30 9. Jeremy Frost (1999-02) 155 2. Jason Arnold (1998-01) 27 10. Ronnie Richardson (2010-12) 154 3. Justin Weiss (2006-09) 21 Brian Huie (1990-92) 21 Brian Huie (1990-92) 21 EVAREER AT-BATS LEADERS 5. Bryce Tucker (2016-18) 15 1. Bobby Kiser (1987-90) 896 6. Kyle Kramer (2022-24) 14 2. Vince Zawaski (1985-88) 878 2ach Sutton (1999-02) 14 3. Dee Brown (2002-05) 866 8. Dominic Petracca (2005-06) 12 4. Chris Taladay (2010-13) 854 Jeffry Hakanson (2018-20) 12 5. Tony Marrillia (1992-95) 839 10. Jason Schlutt (1992-93) 9 6. Ben McCabe (2019-Pres.) 822 7. Matthew Mika (2016-19) 818 8. Dustin Brisson (1997-2000) 813 9. Tim Foskett (1980-83) 796 10. Eric Kallstrom (2006-09) 752 CAREER HIT BY PITCH LEADERS 1. Ronnie Richardson (2010-12) 65	5.	Dustin Brisson (1997-2000)	172		Brian Huie (1991)	8
8. Bobby Kiser (1987-90) 160 1. Joe Rogers (2010-12) 30 9. Jeremy Frost (1999-02) 155 2. Jason Arnold (1998-01) 27 10. Ronnie Richardson (2010-12) 154 3. Justin Weiss (2006-09) 21 Brian Huie (1990-92) 21 Brian Huie (1990-92) 21 Brian Huie (1990-92) 155 Bryce Tucker (2016-18) 15 1. Bobby Kiser (1987-90) 896 6. Kyle Kramer (2022-24) 14 2. Vince Zawaski (1985-88) 878 Zach Sutton (1999-02) 14 3. Dee Brown (2002-05) 866 8. Dominic Petracca (2005-06) 12 4. Chris Taladay (2010-13) 854 Jeffry Hakanson (2018-20) 12 5. Tony Marrillia (1992-95) 839 10. Jason Schlutt (1992-93) 9 6. Ben McCabe (2019-Pres.) 822 7. Matthew Mika (2016-19) 818 8. Dustin Brisson (1997-2000) 813 9. Tim Foskett (1980-83) 796 10. Eric Kallstrom (2006-09) 752 CAREER HIT BY PITCH LEADERS 1. Ronnie Richardson (2010-12) 65 2. Shane Brown (2007-10) 55 3. Ryan Bono (2003-06) 50 4. Kiko Vazquez (2006-09) 48 5. Rich Wallace (2000-03) 45 6. Dee Brown (2002-05) 45 7. Ben McCabe (2019-Pres.) 44		Ben McCabe (2019-Pres.)	171			
9. Jeremy Frost (1999-02) 155 2. Jason Arnold (1998-01) 27 10. Ronnie Richardson (2010-12) 154 3. Justin Weiss (2006-09) 21 CAREER AT-BATS LEADERS 5. Bryce Tucker (2016-18) 15 1. Bobby Kiser (1987-90) 896 6. Kyle Kramer (2022-24) 14 2. Vince Zawaski (1985-88) 878 Zach Sutton (1999-02) 14 3. Dee Brown (2002-05) 866 8. Dominic Petracca (2005-06) 12 4. Chris Taladay (2010-13) 854 Jeffry Hakanson (2018-20) 12 5. Tony Marrillia (1992-95) 839 10. Jason Schlutt (1992-93) 9 6. Ben McCabe (2019-Pres.) 822 7. Matthew Mika (2016-19) 818 8. Dustin Brisson (1997-2000) 818 8. Dustin Brisson (1997-2000) 813 9. Tim Foskett (1980-83) 796 10. Eric Kallstrom (2006-09) 752 CAREER HIT BY PITCH LEADERS 1. Ronnie Richardson (2010-12) 65 2. Shane Brown (2007-10) 55 3. Ryan Bono (2003-06) 50 4. Kiko Vazquez (2006-09) 48 5. Rich Wallace (2000-03) 46 6. Dee Brown (2002-05) 45 7. Ben McCabe (2019-Pres.) 44		Odie Koehnke (1984-87)	164	CA	REER SAVES LEADERS	
10. Ronnie Richardson (2010-12)						
Brian Huie (1990-92) 21						
Service Content Cont	10.	Ronnie Richardson (2010-12)	154	3.		
1. Bobby Kiser (1987-90) 896 6. Kyle Kramer (2022-24) 14 2. Vince Zawaski (1985-88) 878 Zach Sutton (1902-02) 14 3. Dee Brown (2002-05) 866 8. Dominic Petracca (2005-06) 12 4. Chris Taladay (2010-13) 854 Jeffry Hakanson (2018-20) 12 5. Tony Marrillia (1992-95) 839 10. Jason Schlutt (1992-93) 9 6. Ben McCabe (2019-Pres.) 822 7. Matthew Mika (2016-19) 818 8. Dustin Brisson (1997-2000) 813 9. Tim Foskett (1980-83) 796 10. Eric Kallstrom (2006-09) 752 CAREER HIT BY PITCH LEADERS 1. Ronnie Richardson (2010-12) 65 2. Shane Brown (2007-10) 55 3. Ryan Bono (2003-06) 50 4. Kiko Vazquez (2006-09) 48 5. Rich Wallace (2000-03) 46 6. Dee Brown (2002-05) 45 7. Ben McCabe (2019-Pres.) 44	CAI	DEED AT-DATE EADEDS		5		
2. Vince Zawaski (1985-88) 878 Zach Sutton (1999-02) 14 3. Dee Brown (2002-05) 866 8. Dominic Petracca (2005-06) 12 4. Chris Taladay (2010-13) 854 Jeffry Hakanson (2018-20) 12 5. Tony Marrillia (1992-95) 839 10. Jason Schlutt (1992-93) 9 6. Ben McCabe (2019-Pres.) 822 7. Matthew Mika (2016-19) 818 8. Dustin Brisson (1997-2000) 813 9. Tim Foskett (1980-83) 796 10. Eric Kallstrom (2006-09) 752 CAREER HIT BY PITCH LEADERS 1. Ronnie Richardson (2010-12) 65 2. Shane Brown (2007-10) 55 3. Ryan Bono (2003-06) 50 4. Kiko Vazquez (2006-09) 48 5. Rich Wallace (2000-03) 46 6. Dee Brown (2002-05) 45 7. Ben McCabe (2019-Pres.) 44			896			
3. Dee Brown (2002-05) 866 8. Dominic Petracca (2005-06) 12 4. Chris Taladay (2010-13) 854 5. Tony Marrillia (1992-95) 839 10. Jason Schlutt (1992-93) 9 6. Ben McCabe (2019-Pres.) 822 7. Matthew Mika (2016-19) 818 8. Dustin Brisson (1997-2000) 813 9. Tim Foskett (1980-83) 796 10. Eric Kallstrom (2006-09) 752 CAREER HIT BY PITCH LEADERS 1. Ronnie Richardson (2010-12) 65 2. Shane Brown (2007-10) 55 3. Ryan Bono (2003-06) 50 4. Kiko Vazquez (2006-09) 48 5. Rich Wallace (2000-03) 46 6. Dee Brown (2002-05) 45 7. Ben McCabe (2019-Pres.) 44				٥.		
4. Chris Taladay (2010-13) 854 Jeffry Hakanson (2018-20) 12 5. Tony Marrillia (1992-95) 839 10. Jason Schlutt (1992-93) 9 6. Ben McCabe (2019-Pres.) 822 7. Matthew Mika (2016-19) 818 8. Dustin Brisson (1997-2000) 813 9. Tim Foskett (1980-83) 796 10. Eric Kallstrom (2006-09) 752 CAREER HIT BY PITCH LEADERS 1. Ronnie Richardson (2010-12) 65 2. Shane Brown (2007-10) 55 3. Ryan Bono (2003-06) 50 4. Kiko Vazquez (2006-09) 48 5. Rich Wallace (2000-03) 46 6. Dee Brown (2002-05) 45 7. Ben McCabe (2019-Pres.) 44				8.		
5. Tony Marrillia (1992-95) 839 10. Jason Schlutt (1992-93) 9 6. Ben McCabe (2019-Pres.) 822 7. Matthew Mika (2016-19) 818 8. Dustin Brisson (1997-2000) 813 9. Tim Foskett (1980-83) 796 10. Eric Kallstrom (2006-09) 752 CAREER HIT BY PITCH LEADERS 1. Ronnie Richardson (2010-12) 65 2. Shane Brown (2007-10) 55 3. Ryan Bono (2003-06) 50 4. Kiko Vazquez (2006-09) 48 5. Rich Wallace (2000-03) 46 6. Dee Brown (2002-05) 45 7. Ben McCabe (2019-Pres.) 44			854			
7. Matthew Mika (2016-19) 818 8. Dustin Brisson (1997-2000) 813 9. Tim Foskett (1980-83) 796 10. Eric Kallstrom (2006-09) 752 CAREER HIT BY PITCH LEADERS 1. Ronnie Richardson (2010-12) 65 2. Shane Brown (2007-10) 55 3. Ryan Bono (2003-06) 50 4. Kiko Vazquez (2006-09) 48 5. Rich Wallace (2000-03) 46 6. Dee Brown (2002-05) 45 7. Ben McCabe (2019-Pres.) 44	5.		839	10.		9
8. Dustin Brisson (1997-2000) 813 9. Tim Foskett (1980-83) 796 10. Eric Kallstrom (2006-09) 752 CAREER HIT BY PITCH LEADERS 1. Ronnie Richardson (2010-12) 65 2. Shane Brown (2007-10) 55 3. Ryan Bono (2003-06) 50 4. Kiko Vazquez (2006-09) 48 5. Rich Wallace (2000-03) 46 6. Dee Brown (2002-05) 45 7. Ben McCabe (2019-Pres.) 44	6.	Ben McCabe (2019-Pres.)	822			
9. Tim Foskett (1980-83) 796 10. Eric Kallstrom (2006-09) 752 CAREER HIT BY PITCH LEADERS 1. Ronnie Richardson (2010-12) 65 2. Shane Brown (2007-10) 55 3. Ryan Bono (2003-06) 50 4. Kiko Vazquez (2006-09) 48 5. Rich Wallace (2000-03) 46 6. Dee Brown (2002-05) 45 7. Ben McCabe (2019-Pres.) 44	7.	Matthew Mika (2016-19)	818			
10. Eric Kallstrom (2006-09) 752 CAREER HIT BY PITCH LEADERS 1. Ronnie Richardson (2010-12) 65 2. Shane Brown (2007-10) 55 3. Ryan Bono (2003-06) 50 4. Kiko Vazquez (2006-09) 48 5. Rich Wallace (2000-03) 46 6. Dee Brown (2002-05) 45 7. Ben McCabe (2019-Pres.) 44						
CAREER HIT BY PITCH LEADERS 1. Ronnie Richardson (2010-12) 65 2. Shane Brown (2007-10) 55 3. Ryan Bono (2003-06) 50 4. Kiko Vazquez (2006-09) 48 5. Rich Wallace (2000-03) 46 6. Dee Brown (2002-05) 45 7. Ben McCabe (2019-Pres.) 44						
1. Ronnie Richardson (2010-12) 65 2. Shane Brown (2007-10) 55 3. Ryan Bono (2003-06) 50 4. Kiko Vazquez (2006-09) 48 5. Rich Wallace (2000-03) 46 6. Dee Brown (2002-05) 45 7. Ben McCabe (2019-Pres.) 44	10.	Eric Kallstrom (2006-09)	752			
1. Ronnie Richardson (2010-12) 65 2. Shane Brown (2007-10) 55 3. Ryan Bono (2003-06) 50 4. Kiko Vazquez (2006-09) 48 5. Rich Wallace (2000-03) 46 6. Dee Brown (2002-05) 45 7. Ben McCabe (2019-Pres.) 44	CAI	DEED LIT BY DITCH LEADERS				
2. Shane Brown (2007-10) 55 3. Ryan Bono (2003-06) 50 4. Kiko Vazquez (2006-09) 48 5. Rich Wallace (2000-03) 46 6. Dee Brown (2002-05) 45 7. Ben McCabe (2019-Pres.) 44			65			ı
3. Ryan Bono (2003-06) 50 4. Kiko Vazquez (2006-09) 48 5. Rich Wallace (2000-03) 46 6. Dee Brown (2002-05) 45 7. Ben McCabe (2019-Pres.) 44						ı
4. Kiko Vazquez (2006-09) 48 5. Rich Wallace (2000-03) 46 6. Dee Brown (2002-05) 45 7. Ben McCabe (2019-Pres.) 44						
6. Dee Brown (2002-05) 45 7. Ben McCabe (2019-Pres.) 44						
7. Ben McCabe (2019-Pres.) 44	5.	Rich Wallace (2000-03)				
						ı
8. Tom Josten (2020-Pres.) 40						ı
	8.	Tom Josten (2020-Pres.)	40			

OFFENSIVE STREAKS

GAMES REACHED BASE - ACTIVE

	3 Andrew Si 1 Lex Boedie 1 Mikey Klus 1 Jack Zyske 1 Andrew B 1 Andrew Es 1 Matt Preven	E (Date Started) undean (May 25, 2023) cker (Feb. 16, 2024) cker (Feb. 16, 2024) a (Feb. 16, 2024) rait (Feb. 16, 2024) strella (Feb. 16, 2024) esk (Feb. 16, 2024)	4 1 1 1 1 1 1 1	NAME (Date Started) Andrew Sundean (May 23, 2023) Lex Boedicker (Feb. 16, 2024) Mikey Kluska (Feb. 16, 2024) Jack Zyska (Feb. 16, 2024) Andrew Brait (Feb. 16, 2024) Andrew Estrella (Feb. 16, 2024) Matt Prevesk (Feb. 16, 2024) Danny Neri (Feb. 16, 2024) AJ Nessler (Feb. 16, 2024)	# 2 1 1 1 1 1 1	Andrew Brait (May 26, 2023) Lex Boedicker (Feb. 16, 2024) Andrew Sundean (Feb. 16, 2024) Jack Zyska (Feb. 16, 2024) Braden Calise (Feb. 16, 2024) Danny Neri (Feb. 16, 2024) Mikey Kluska (Feb. 16, 2024)
SEASON HI # NAME	GHS	HIT STREAK*		REACHED-BASE STREAK^	RBI S	STREAK^
3 Lex Boe26 Andrew6 Andrew		1 (last vs. Bryant - 2/16) 1 (last vs. Bryant - 2/16) 1 (last vs. Bryant - 2/16)		1 (last vs. Bryant - 2/16) 1 (last vs. Bryant - 2/16) 1 (last vs. Bryant - 2/16)	1 (las	st vs. Bryant - 2/16)
5 Mikey K	luska	1 (last vs. Bryant - 2/16)		1 (last vs. Bryant - 2/16)	1 (las	st vs. Bryant - 2/16)
25 Danny N 43 Matt Pre		1 (last vs. Bryant - 2/16) 1 (last vs. Bryant - 2/16)		1 (last vs. Bryant - 2/16) 1 (last vs. Bryant - 2/16)	1 (las	st vs. Bryant - 2/16)
44 Andrew	Sundean	1 (last vs. Bryant - 2/16)		1 (last vs. Bryant - 2/16)	1 (las	st vs. Bryant - 2/16)
13 Jack Zy 1 AJ Ness	ler	1 (last vs. Bryant - 2/16)		1 (last vs. Bryant - 2/16) 1 (last vs. Bryant - 2/16)	·	st vs. Bryant - 2/16)
24 Braden	Calise				1 (las	st vs. Bryant - 2/16)

EAM SINGLE-GAME HIGHS

BATTING	
At-Bats	38, vs. Bryant, 2/16
Runs Scored	12, vs. Bryant, 2/16
Hits	15, vs. Bryant, 2/16
RBI	11, vs. Bryant, 2/16
Doubles	3, vs. Bryant, 2/16
Home Runs	1, vs. Bryant, 2/16
Total Bases	21, vs. Bryant, 2/16
Walks	3, vs. Bryant, 2/16
Strikeouts	8, vs. Bryant, 2/16
Sac Hits	2, vs. Bryant, 2/16
Sac Flies	1, vs. Bryant, 2/16
Stolen Bases	1, vs. Bryant, 2/16
Hit By Pitch	1, vs. Bryant, 2/16
Runners LOB	9, vs. Bryant, 2/16

PITCHING

FITCHING	
Innings	9.0, vs. Bryant, 2/16
Runs Allowed	11, vs. Bryant, 2/16
Earned Runs	11, vs. Bryant, 2/16
Walks Allowed	1, vs. Bryant, 2/16
Strikeouts	13, vs. Bryant, 2/16
Hits Allowed	15, vs. Bryant, 2/16
Doubles Allowed	3, vs. Bryant, 2/16
Triples Allowed	1, vs. Bryant, 2/16
Homers Allowed	2, vs. Bryant, 2/16
Wild Pitches	1, vs. Bryant, 2/16

Bold Indicates Program Record

27, vs. Bryant, 2/16

5, vs. Bryant, 2/16

INDIV. SINGLE-GAME HIGHS

FIELDING Putouts:

Assists:

BATTING	
At-Bats	5, Four Times
Runs Scored	3, Jack Zyska, vs. Bryant, 2/16
Hits	3, Andrew Brait, vs. Bryant, 2/16
	3, Jack Zyska vs. Bryant, 2/16
RBI 3,	, Andrew Sundean, vs. Bryant, 2/16
Doubles	1, Andrew Brait, vs. Bryant, 2/16
	1, Jack Zyska, vs. Bryant, 2/16
1,	Andrew Estrella, vs. Bryant, 2/16
Home Runs	1, Jack Zyska, vs. Bryant, 2/16
Total Bases	7, Jack Zyska, vs. Bryant, 2/16
Walks 1	l, Andrew Estrella, vs. Bryant, 2/16
	1, Danny Neri, vs. Bryant, 2/16
	1, Lex Boedicker, vs. Bryant, 2/16
Strikeouts	3, Matt Prevesk, vs. Bryant, 2/16
Sac Hits	1, Matt Cedarburg, vs. Bryant, 2/16
	1, Mikey Kluska, vs. Bryant, 2/16
Sac Flies	1, Braden Calise, vs. Bryant, 2/16
Stolen Bases	1, Lex Boedicker, vs. Bryant, 2/16
Hit By Pitch	1, AJ Nessler, vs. Bryant, 2/16
Runner LOB	3, Andrew Sundean, vs. Bryant, 2/16

DITCHING

PITCHING	
IP	4.0, Ben Vespi, vs. Bryant, 2/16
Runs Allowed	3, Three Times
Earned Runs	3, Three Times
Walks Allowed	1, Ben Vespi, vs. Bryant, 2/16
Ks	6, Ben Vespi, vs. Bryant, 2/16
Hits Allowed	5, Ben Vespi, vs. Bryant, 2/16
Wild Pitches	1, Kyle Kramer, vs. Bryant, 2/16

BIG 12 PRESEASON POLI

BIG 12 PRESEAON POLL	
1. TCU (11)	143
2. Texas (2)	131
3. Oklahoma State	119
4. Texas Tech	107
5. Kansas State	98
T6. Oklahoma	85
T6. West Virginia	85
8. Kansas	67
9. Houston	56
10. UCF	45
11. Baylor	36
T12. BYU	21
T12. Cincinnati	21

PRESEASON ALL-BIG 12 TEAM

C: Karson Bowen, TCU IF: Kodey Shojinaga, Kansas IF: Kaelen Culpepper, K-State IF: Anthony Silva, TCU IF: Gavin Kash, Texas Tech* IF: JJ Wetherholt, West Virginia* OF: Bryce Madron, Oklahoma OF: Nolan Schubart, Oklahoma State* OF: Porter Brown, Texas DH: Janson Reeder, Kansas UT: Carson Benge, Oklahoma State

SP: Owen Boerema, K-State SP: Kole Klecker, TCU*

SP: Petyon Tolle, TCU

SP: Lebarron Johnson Jr., Texas* RP: Tyson Neighbors, K-State*

RP: Ben Abeldt, TCU

Preseason Player of the Year JJ Wetherholt, West Virginia*

Preseason Pitcher of the Year Lebarron Johnson Jr., Texas

Preseason Newcomer of the Year Peyton Tolle, TCU

Preseason Freshman of the Year Will Gasparino, Texas

*- unanimous selection

BIG 12 PITCHER OF THE WEEK

BIG 12 PLAYER OF THE WEEK

PRESEASON

Kyle Kramer -

NCBWA Preseason Stopper Watch List Andrew Sundean -

D1Baseball Top 50 Catcher (#25) Najer Victor - D1Baseball Top 50 Reliever (#19) Najer Victor -

NCBWA Preseason Stopper Watch List

IN-SEASON

BIG 12

POST-SEASON

TOP 75						
STATISTIC	NCAA	Big 12	VALUE			
Fielding Percentage	T-1	T-1	1.000			
Strikeout-to-Walk Ration	2	2	13.0			
Batting Average	5	1	.395			
Scoring	T-20	1	12.0			
Doubles Per Game	T-21	1	3.0			
Slugging Percentage	44	2	0.553			
On Base Percentage	48	2	0.442			
	TOP 125					
Home Runs Per Game	T-98	T-7	1.0			

T-115

T-5

1.0

Stolen Bases Per Game

2024 NCAA PLAYER RANKINGS

TOP 120						
PLAYER	STATISTIC	NCAA	Big 12	VALUE		
Jack Zyska	Runs Pers Game	T-1	1	3.0		
Chase Centala	ERA	T-1	T-1	0.00		
Alex Galvan	Win	T-3	T-2	1		
Jack Zyska	HR Per Game	5	1	1.0		
Andrew Brait	Hits Per Game	6	1	3.0		
Jack Zyska	Hits Per Game	T-6	T-1	3.0		
Chase Centala	Saves	T-7	T-1	1		
AJ Nessler	HBP Per Game	8	1	1.0		
Andrew Sundean	RBIs Per Game	T-10	1	3.0		
Andrew Brait	Batting Avg.	T-35	T-2	.600		
Jack Zyska	Batting Avg.	T-35	T-2	.600		

Bold Indicates Program Record

THE LAST TIME...

A UCF BATTER HAD

Leadoff Home Run Two-Home Run Game Back-to-Back Home Runs Three-Home Run Game Back-to-Back-to-Back Home Runs Grand Slam Inside the Park HR Pinch Hit Home Run Pinch Hit Grand Slam Walk-Off Home Run Walk-Off Hit Walk-Off Sac Fly Walk-Off BB Walk-Off WP Walk-Off FC Walk-Off Error Five-Hit Game Six-Hit Game Four-Double Game Two-Triple Game Three-Triple Game Five-Run Game Six-Run Game Five-RBI Game Six-RBI Game Seven-RBI Game Eight-RBI Game Hit for the Cycle Stole Three Bases Stole Four Bases

Matthew Mika, vs. Bethune-Cookman, 4/23/19 Drew Faurot, at Tulane, 5/7/23 Nick Romano, at Cincinnati, 5/14/23 Lex Boedicker, vs. UNF, 5/2/23 Ben McCabe, vs. Siena, 2/17/23 Drew Faurot, vs. Maryland, 3/26/23 Blaine Schulte, vs. Monmouth, Game 2, 3/1/03 Pablo Ruiz, vs. Siena, 2/18/22 Brody Wofford, vs. Chicago State, 3/17/18 Tom Josten, vs. Georgia Southern, 3/3/23 Keano Suarez, vs. Siena, 2/19/23 Max Wood, vs. Tulane, 5/18/18 Tom Josten, vs. Stetson, 4/18/23 Dylan Moore, vs. #9 Louisville, Game 2, 4/17/14 David Phrathep, vs. LIU Brooklyn, 3/11/16 E3F, Matt Cedarburg, vs. Wichita State, 5/18/23 Ben McCabe, vs. Stetson, 4/18/23 Tommy Williams, at Bethune-Cookman, 3/17/15 Shane Brown, at Tulane, 5/22/10 Drake Wade, vs. Wagner, 3/17/04 Wayne Gardner, vs. Florida Memorial. 1979 Matthew Mika, vs. Siena, 2/20/16 D.J. Hicks. at UAB. 4/24/09 Cole Russo, vs. Bethune-Cookman, 5/16/23

Tom Josten, vs. UNF, 3/7/23 Lex Boedicker, vs. UNF, 5/2/23 Ben McCabe, at FAU, 2/20/21 Tommy Williams, vs. Fairfield, 3/13/15 Gephry Pena, vs. UNCG, 3/20/22 Ray Alejo, at Houston, 5/6/18 Matthew Mika, vs. Florida, 2/27/19 Andrew Sundean, vs. Wichita State, 5/18-20/23 Jonathan Griffin, 4/8-12/11 Ronnie Richardson vs. UMass, 3/9/12

Connor Staine, vs. UNF, Game 2 (7 inn.), 3/11/22

Jordan Spicer, vs. Memphis (AAC) 5/24/19

3. Zach Rodgers, at Cincinnati, 4/4/14

vs. UConn, 4/12/14, at Tulane, 4/18/15

Cre Finfrock, vs. USF, 5/2/15

Hit by Pitch Twice in One Inning A UCF PITCHER HAD A Complete Game

Home Run in 3-Straight Games

Home Run in 4-Straight Games

Stole Home

BATTING

Home Runs

RBI

Walks

Strikeouts

At Home On Road By a Freshman Consecutive Complete Games Naier Victor 3 IP: Dominic Castellano 22 IP: Kyle Kramer 11 IP: Combined Shutout Zach Chappell, 1 IP; Zack Austin, 1 IP, at Bethune-Cookman, 2/28/23 A Shutout At Home On Road

Connor Staine, vs. UNF, Game 2 (7 inn.), 3/11/22 Zach Rodgers, at Tulane, 4/18/15 Mitch Houck, at South Florida, 4/4/06 By a Freshman Consecutive Shutouts 3, Kyle Bono, vs. Gardner-Webb, Game 1, 3/13/04 at Campbell, Game 1, 3/20/04, vs. Stetson, Game 2, 3/27/04 10 Innings Pitched Jason Arnold, vs. FAU, 3/18/01 10-Strikeout Game Hunter Patteson, at UNF, 3/13/22 11-Strikeout Game Cameron Leiter, at Cincinnati, 5/13/23 12-Strikeout Game Ruddy Gomez, vs. Dartmouth, 3/17/23 13-Strikeout Game Mitch Houck, vs. Wagner, 3/17/08 14-Strikeout Game Colton Gordon, at Troy, 3/26/21 15-Strikeout Game Matt Fox, at Campbell, 3/19/04 17-Strikeout Game Tim Bascom, vs. Siena, 3/5/05 5 HBP in a Game 6, Mitch Houck, vs. #5 Missouri, 2/25/08 Solo No-Hitter Pete MacLaughlin, vs. Columbia, 4/1973 Combined No-Hitter Mitch Houck, 7.0 IP and Austin Hudson, 2.0 IP, vs. Wagner, 3/17/08 One-Hitter Darren Newlin, vs. Belmont, Game 2, 4/17/04 Combined One-Hitter Najer Victor, 3 IP; Dominic Castellano, 2.2 IP; Kyle Kramer, 1.1 IP; Zach Chappell, 1 IP; Zack Austin, 1 IP, at Bethune-Cookman, 2/28/23

Connor Staine, vs. UNF, Game 2, 3/11/22 Two-Hitter (7 inn.) Two-Hitter (9 inn.) Tim Bascom, vs. East Carolina, 4/7/06 Three-Hitter Robby Howell, vs. Jacksonville, 3/17/17

UCF AS A TEAM Shut Out an Opponent

At Home On Road At Neutral Site Shut Out a Ranked Opponent Back-to-Back Shutouts Scored 20 Runs in a Game At Home On Road Scored 10+ Runs in an Inning

20+ Hits in a Game 5+ Home Runs in a Game 4 Home Runs in an Inning Hit for the Home Run Cycle Drew 10+ Walks Left 15 Runners on Base Left 16 Runners on Base Left 19 Runners on Base Stranded 20+ Opp. Runners on Base

Turned a Triple Play Hit Into a Triple Play Longest Winning Streak Won Against a Ranked Opponent

At Home On the road At Neutral Site Lost to a Ranked Opponent Defeated a No. 1 Ranked Opponent Swept a No. 1 Ranked Opponent Swept a Ranked Opponent On the Road, 3 Games At Home, 3 Games

Swept by a Ranked Opponent, 3 Games Swept a Conference Opponent At Home, 3 Games

Rallied from an Eight-Run Deficit Rallied from a Nine-Run Deficit Rallied from a 10-Run Deficit Committed Six or More Errors

On the Road, 3 Games

4-0. vs. South Florida, 4/3/22 9-0 at Bethune-Cookman 2/28/23 12-0. vs. USF, 5/26/17

1-0, vs. #2 Ole Miss (12 inn.), 3/5/22 5-0 & 4-0, vs. South Florida, 4/1/22-4/3/22

> 20, at Cincinnati, 4/10/21 10, 1st inn., at Memphis, 4/10/22 22, vs. Siena, 2/17/23 8, vs. UNF, 5/2/23 (Program Record) 7th inn., vs. Marshall, 5/21/11 vs. Chicago State, 3/18/18 10, FAMU, 3/9/22

22, vs. Siena, 2/17/23

at Cincinnati, 4/10/21

29 Games, 3/8-4/21/95

at UNF, 3/21/23 vs. Monmouth (16 inn.), 3/9/08 22, at #12 ECU (12 inn.), 4/7/23 Justin Weiss, P to Dwayne Bailey, 2B to Kiko Vazguez, 1B, at Stetson, 3/27/07 Mike Cohan, RF to Corey Blair, 1B to Kevin Murray, 3B, vs. Siena, 3/8/00

> vs. #21 Florida State, 3/15/23 at #1 Ole Miss, 2/27/21 7-6, #11 Maryland, 2/21/15 at #12 ECU. 4/7/23 at #1 Ole Miss, 2/27/21 vs. #1 Florida, 3/6-7/18

at #8 Auburn, 2/21-23/20 vs. #30 Houston, 4/26-28/13 at #12 ECU, 4/6-7/23

Greg Lovelady, at ECU, 4/7/23

N/A

Kevin Schnall, vs. Marshall, 4/21/13

Tyler Osik, at Wichita State, 4/20/19

vs. USF, 4/1-3/22 at Wichita State, 4/22-24/22 Down 8-0 - B4, Won 10-9, vs. Wagner, 3/3/18 Down 9-0 - B8, Won 10-9 (12 inn.), vs. Campbell, 4/4/03 Down 10 - B4, Won 13-12, vs. Stetson, 4/21/09 6. vs. UAB. 4/6/12

Plaver A UCF OPPONENT

EJECTION

Assistant Coach

Head Coach

Shut Out UCF 2-0 at Ohio State 5/9/23 Shut Out UCF in Two-Straight Games #24 Miami, Jacksonville, 3/6-3/8/13 Hit a Pinch-Hit HR Boris Pena, vs. Bethune-Cookman, 5/16/23 Hit a Grand Slam Caleb Pendleton (2), at FAU, 2/20/21 Stole Home Justin Murray, vs. Houston, 4/30/23 Threw a No-Hitter

Threw a One-Hitter Randy Beam (7 inn.), vs. Florida Atlantic, Game 1, 4/19/03 Threw a Combined One-Hitter Three pitchers, at #6 Rice, 4/22/07 Hit Three HR in a Game Jamie Bruno, vs. Tulane, 4/11/09 Garrett Cannizaro, at Tulane, 5/20/10 Hit an Inside-the-Park HR Hit for The Cycle Andrew Garner, vs. Tulane, 5/11/13 Five-Hit Game Marc Bourgeois, #20 Southern Miss, 4/2/11 Scored 10 Runs in an Inning

10, vs. Troy, 3/11/23 Anthony Kay, vs. UConn, 4/11/15 Threw a Complete Game Bret Neilan, vs. Stetson, 2/23/21 Threw a Shutout 12, Ethan Brown, vs. USF, 3/31/23 Had 10+ Strikeouts Had 15+ Strikeouts 16. Jon Duplantier, at Rice, 3/6/15 Walk-Off Home Run Jakob Runnels, 3-Run, at North Florida, 3/21/23 Walk-Off Wild Pitch at UConn, 4/8/18

INDIVIDUAL SINGLE-GAME PROGRAM RECORDS

At-Bats 8, (2 times) last Eric Kallstrom, vs. Monmouth (16 inn.), 3/9/08 Runs Scored 6. D.J. Hicks. at UAB. 4/24/09 Hits 6. (2 times) last Tommy Williams, at Bethune-Cookman, 3/17/15 **Doubles** 4, (3 times) last Shane Brown, at Tulane, 5/21/10 3, Wayne Gardner, vs. Florida Memorial, 4/14/79 **Triples**

> 3, (6 times) last Lex Boedicker, vs. UNF, 5/9/23 8, (3 times) last Ben McCabe, at FAU, 2/20/21 14, Ben McCabe, vs. Siena, 2/17/23

Total Bases 5, Vince Zawaski, vs. SIU-Edwardsville, 3/29/86 5, (2 times) last Rylan Thomas, at USF, 4/8/17

Stolen Bases 6, (2 times) last Tony Marilla, at West Virginia, 3/18/93 3, (5 times) last Andrew Sundean, at Wichita State, 4/23/22 Hit By Pitch

Sacrifice Hits 2, (36 times) last Kam Gellinger, at USF, 5/14/15 **Grand Slams** 1, (38 times) last Drew Faurot, at USF, 4/23/23


PITCHING

Balks

17.0, Tommy Foy, vs. Rollins, 4/29/82 Innings Hits 13, (7 times) last Owen Dew, vs. ECU, 5/15/10 11, (4 times) last Austin Hudson, at ECU, 3/20/09 Earned Runs 9, (2 times) last Jules Van Lunduyt, vs. Stetson, Game 2, 4/10/93 Walks 8, Chris Matulis, at Rice, 4/12/13 Strikeouts Wild Pitches

18, (3 times) last Jay Scott, vs. Bradley, 3/15/88 6, Caleb Graham, at LSU, 3/1/09 Hit By Pitch 6, Mitch Houck, vs. Missouri, 2/25/08 **Pickoffs** 5, Tim Riegert, vs. Rider, 2/24/96 2, (5 times) last Kyle Sweat, vs. UAB (10 inn.), 5/9/08

Knights HEAD COACH



OUICK FACTS

THE ULTIMATE HOMECOMING

Wallace began his coaching career at UCF as assistant coach in 2004 following his four-year playing career as a Knight (2000-2003).

In June 2023, Wallace became the first-ever UCF graduate to be named head coach of the Knights baseball team. The Orlando native makes his return to UCF for the 2024 season in his first head coaching role.

HOMETOWN HERO

Wallace's outlook on recruiting means starting with Orlando and bringing hometown kids home to UCF.

RICH WALLACE

"THIS IS HOME. To start my career here and to, hopefully, finish my career here has been my goal for 20-plus years in this. Everything I did was to get back here somehow, some way and lead this baseball program. I'm just grateful to have a chance.'

Rich Wallace, an Orlando native and former UCF baseball player and Knight assistant coach, brings two decades of experience as a Division I baseball coach with him in his return to Orlando as UCF's seventh head baseball coach. His first season as UCF head coach will be in 2024 as the Knights for the first time compete in the Big 12 Conference.

Wallace spent the 2023 season as assistant head coach and recruiting coordinator at Florida State. He previously coached at Notre Dame (2020-22), Jacksonville (2018-19), Creighton (2015-17), High Point (2009-14) and UCF (2004-08). Wallace helped teams at UCF in 2004, Jacksonville in 2018 and Notre Dame in 2021 and 2022 to NCAA Championship appearances.

A 2004 UCF graduate, Wallace becomes the first alumnus to be named head coach of an NCAA-sponsored men's sport at UCF since 1988. He played four seasons of baseball for the Knights from 2000-03, helping those teams reach the NCAA Championship in 2000, 2001 and 2002. As a freshman, he led UCF with a .380 batting average and .529 on-base percentage. He played a key role as UCF won the ASUN regular season in 2000-02 and the ASUN conference tournament in 2001 and 2002. Wallace helped the 2001 UCF squad win a school-record 51 games.

His combined NCAA Championship experience includes three times as a UCF player and four times as an assistant coach (two Super Regional appearances and one College World Series berth).

Wallace spent four seasons working with head coach Link Jarrett at Notre Dame (2020-22) and Florida State (2023). In South Bend, he served as recruiting coordinator and third-base coach while also working with Irish hitters and catchers. He oversaw defensive alignments, managed opposing pitcher video scouting reports, helped coordinate baserunning instruction and assisted with game management during his tenure in South Bend. His role in Tallahassee also featured the recruiting coordinator assignment.

Under Wallace's guidance, Notre Dame led the Atlantic Coast Conference and ranked in the top 15 nationally in fielding percentage in both 2021 and 2022. Notre Dame threw out more than 35 percent of attempted base stealers, while Irish runners finished in the top four in the league in stolen bases each season.

In Wallace's three years at Notre Dame the Irish were 86-32 (.729), second-best winning percentage in the country over that span. Notre Dame's 44-21 (.677) three-year ACC record was the best in the league, and the Irish won the conference's regularseason title (their first ACC crown) by 4.5 games in 2021. Notre Dame finished 41-17 in 2022 (most wins for the Irish since 2006) and set a single-season home run record with 79.

Wallace helped guide the Irish to back-to-back NCAA Super Regionals (first time at Notre Dame) and the 2022 College World Series in the third trip to Omaha in program history. In 2021, first baseman Niko Kavadas became a first-team All-American - Notre Dame's first since 2002 - and set the school record with 22 home runs (second in the ACC and third in the nation).

At Notre Dame, Wallace coached two All-Americans, three All-ACC selections and 14 players were named to the All-ACC Academic Team. Throughout his career Wallace's teams have produced 53 Major League Baseball draft selections and coached more than 60 all-conference performers.

He spent the 2018-19 seasons back in his home state as associate head coach and recruiting coordinator at Jacksonville under head coach Chris Hayes. In 2018 Wallace and the Dolphins finished 40-21 and reached the NCAA Championship as a two seed. highest in program history. That season, the Dolphins led the ASUN in batting average, on-base percentage, runs scored and fielding percentage.

Wallace was the recruiting coordinator at Creighton (2015-17 under head coach Ed Servais) and High Point (2009-14 under head coach Craig Cozart). He was named the Big East Recruiter of the Year by D1Baseball in 2016 at Creighton. At High Point he helped bring in consecutive nationally ranked recruiting classes for the first time in school history.

Wallace began his coaching career at UCF (2004-08 under head coach Jay Bergman), coaching the catchers and outfielders while coordinating the camps, UCF won the ASUN regular-season title in 2004 and reached the NCAA Championship.

He remains in UCF's top 10 in single-season on-base percentage (.529 in 2000) and career hit by pitch (46). Wallace in 2000 was an honorable mention Collegiate Baseball Freshman All-American and a third-team All-ASUN selection as a designated hitter. In his four seasons with the Knights, UCF won a combined 166 games (51-14 in 2001, 43-19 in 2000, 41-22 in 2002), including a combined 67-17 mark in ASUN play in 2000-02.

After his playing career as a 6-1, 220-pound infielder with the Knights concluded, Wallace earned his degree in 2004 from UCF's College of Undergraduate Studies with a major in interdisciplinary studies and a minor in criminal justice. He graduated from Bishop Moore High School in Orlando.

Regional

All-Time Coaching Record: 1-0

Record at UCF: 1-0

Winning Seasons:

Hometown: Orlando, Fla **Coaching History:** Alma Mater: UCF (2004) 2004 UCF Assistant Major: Interdisciplinary Studies (Minor in Criminal Justice) 2005 UCF Assistant 2006 UCF Birthday: Oct. 4 Assistant Hired as Head Coach at UCF: June 2023 2007 UCF Assistant Playing Career: UCF (2000-03) 2008 UCF Assistant

(2009-14, Assistant), Creighton (2015-17, Recruiting Coordinator), Jacksonville (2018-19, Associate Head Coach), Notre Dame (2020-2022, Recruiting Coordinator), Florida State (2023, Assistant Head Coach/Recruiting Coordinator), UCF (2024-Pres., Head Coach)

Career Honors:

- Jacksonville (2018), Florida State (2023)

27-32 Conference Championships: 31-27 NCAA Tournament Appearances: Coaching Career: UCF (2004-08, Assistant), High Point 2009 High Point Assistant 21-32 College World Series Appearances: 2010 High Point Assistant 31-29 2011 High Point Assistant 24-32 Milestones: High Point 1st Win: Feb. 16, 2024 vs. Bryant, 12-11 (Opening Knight) 2012 Assistant 28-31 2013 High Point 29-29 1st Conference Title: Assistant 2014 High Point Assistant 33-22 1st NCAA Regional Appearance: 2015 Creighton Recruiting Coord. 32-19 1st NCAA Super Regional Appearance: 2016 Creighton Recruiting Coord. 1st College World Series Appearance: 38-17 College World Series: Notre Dame (2022) 2017 Creighton Recruiting Coord. 24-25 40-21 - NCAA Super Regionals: Notre Dame (2021) 2018 Jacksonville Associate HC All-Time Record vs. Conferences: Regional - NCAA Regionals: UCF (2000, 2001, 2002, 2004). 2019 Associate HC ASUN: 0-0 Jacksonville 32-27 America East: 1-0 ACC: 0-0 2020 Notre Dame Recruiting Coord. 11-2 Covid-19 SWAC: 0-0 - Conference Regular Season Champions: ASUN (2004) 2021 Notre Dame Recruiting Coord. 34-13 Supers SoCon: 0-0 MAC: 0-0 - 2016 Big East Recruiter of the Year (D1Baseball) AAC: 0-0 2022 Notre Dame Recruiting Coord. 41-17 **CWS** - Nationally-Ranked Recruiting Classes: High Point 2023 Florida State Assistant HC 34-25 Regional SEC: 0-0 2024 UCF **Head Coach** 1-0 Big 12: 0-0

THE WALLACE FILE

47-18

42-18

23-33

Kiights COACHING STAFF

O NORBERTO LOPEZ

ASSISTANT COACH / RECRUITING COORDINATOR

FIRST YEAR

Norberto Lopez joined UCF baseball in June 2023 as assistant coach and recruiting coordinator.

Prior to UCF, Lopez began working with the Miami baseball program prior to the 2016 season, working with the Canes' hitters and catchers, and adding responsibilities as recruiting coordinator after the 2018 campaign. Miami made NCAA Championship



The 2019 season marked the first with Lopez as Miami's hitting coach and the Canes responded with an ACC-best 85 home runs. First baseman Alex Toral smashed a conference-leading 24 home runs that ranked third in the nation.

Among his star pupils is catcher Adrian Del Castillo, selected in the second round of the 2021 MLB Draft by the Arizona Diamondbacks. In 2016, junior catcher Zack Collins became the first Hurricane in program history to win the Johnny Bench Award as the nation's top collegiate catcher and was selected No. 10 overall by the Chicago White Sox in the 2016 MLB draft.

From Hialeah, Florida, Lopez played collegiately at Broward College (Davie Florida) and Nova Southeastern (Fort Lauderdale, Florida). Drafted by the Los Angeles Angels of Anaheim in 1999, he spent three years in the organization. He served on the Texas-Pan American coaching staff from 2009-15 and was promoted to associate head coach prior to the 2015 season. Lopez was an assistant coach for Florida Atlantic where he helped the Owls compile a .341 batting average with 93 home runs in 2007 - and a .321 batting average with 99 home runs in 2008.

Lopez spent two years at Broward Community College from 2004-06 when he led the team to a third-place finish at the 2006 NJCAA World Series.

Lopez graduated from Nova Southeastern University with a bachelor's degree in business administration in 1999. In 2006, he earned a master's in exceptional student education from Nova Southeastern.




20 DREW THOMAS

PITCHING COACH

FIRST YEAR

Drew Thomas joined the UCF baseball staff in June 2023 as the pitching coach.

Thomas spent 16 years with Coastal Carolina-including a 2016 College World Series title-then worked as pitching coach for Brewers affiliate Wisconsin Timber Rattlers of the Midwest League in 2023 after a season in the same role with the franchise's Carolina Mudcats team in the Carolina League in 2022.



In addition to the 2016 CWS crown, Thomas' Coastal Carolina coaching resume includes 11 NCAA Championship regional appearances, three super regionals, nine conference regular-season championships and nine conference championship tournament titles.

His pitching staffs finished among the NCAA top 40 in ERA eight times, including three top-10 finishes (10th in 2009, eighth in 2010, third in 2012). Coastal ranked among the NCAA top 15 in fewest hits allowed per nine innings four times (12th in 2009 and 2011, seventh in 2010, eighth in 2012). His teams led the conference in ERA six times (2007, 2009, 2010, 2011, 2012, 2016), strikeouts seven times (2009, 2010, 2011, 2013, 2016, 2018, 2019) and saves five times (2008, 2009, 2012, 2013, 2016).

His work helped produce 13 Major League Baseball draft picks, including current Major Leaguer Keith Hessler, fifth-rounder Pete Andrelczyk, fifth-rounder Cody Wheeler, second-rounder Anthony Meo, fourth-rounder Josh Conway, 10th rounder Anthony Veneziano and third-rounder Zach McCambley.

Thomas came to Coastal Carolina from IMG Academy in Bradenton, Florida, where he had worked since 2003.

Thomas pitched in the San Diego Padres organization in 1998-99 and played for the Canton Crocodiles of the Frontier League in 1999-2000. He was the 2000 Frontier League Relief Pitcher of the Year, a Frontier League All-Star and a second-team Baseball America All-Independent team member.

Thomas graduated from Illinois State University, where he earned a degree in history.

TED **TOM**

ASSISTANT COACH SEVENTH YEAR

Ted Tom begins his seventh year in the program as an Assistant Coach. Currently, he works with the outfielders and baserunners while assisting with recruiting and hitting.

In 2023, Tom led an offense that set multiple UCF program records, including belting 109 home runs to shatter the American Athletic Conference record from 2019, finishing the season nationally ranked No. 11 in home runs



and No. 14 in home runs per game (1.85). For the second consecutive year, three Knights hit above .319, tying the most in a single season over the last ten years. Tom saw Ben McCabe through his highest offensive production in his five seasons as a Knight, getting tabbed an All-American by Collegiate Baseball and the NCBWA. Two hitters were named to the AAC All-Conference First Team in McCabe and Andrew Sundean, and Drew Faurot was a unanimous selection to the all-conference freshman team.

The 2022 season saw the Knights offense led the AAC in hitting during the conference season. Freshman Andrew Sundean was named a Collegiate Baseball Freshman All-American and Second Team All-AAC after hitting .348 for the season. Senior Gephry Pena finished his career with a Second Team All-AAC nod after hitting .329 and stealing 24 bases. Sophomore Alex Freeland was drafted in the third round by the Los Angeles Dodgers.

Prior to arriving in Orlando, Tom spent three seasons at fellow American Athletic Conference member Cincinnati. He joined the Bearcats as the director of baseball operations in 2015, covering the day-to-day operations, video, and scouting for one season. In 2016, Tom was promoted to assistant coach and remained in that role for his final two years at Cincinnati.

Tom joined UC after seven seasons as the head coach at his alma mater Shawnee State University, where he compiled a record of 203-193. Tom was named 2010 Conference Coach of the Year and helped develop two Conference Player of the Year selections in catcher Philip Butler (2011) and outfielder Danny Gesick (2010) while pitcher Derek Moore was named an NAIA All-American as a Freshman in 2014. Butler is also the only 2-time NAIA All-American in SSU history.

Tom graduated from Shawnee State with a degree in Sport Management with minors in business and sport coaching in 2004 and having been a redshirt member of the 2000 team that finished fifth in the NAIA World Series.

MORGAN DEPEW DIRECTOR OF BASEBALL OPERATIONS

FIRST YEAR

DePew enters his first year as Director of Baseball Operations at UCF. He comes to Orlando after making stops as an assitant coach at Jacksonville, St. Johns River State, Saint Leo, and Lee University.



The past three seasons, DePew was an assistant coach and recruiting coordinator

at St. Johns River State College in Palatka, Florida (2021-2023). During his time in Palatka, he helped the Vikings compile a combined a 103-69 record, which included a 46-19 clip in 2023, and a trip to the 2023 NJCAA DII Baseball World Series.

DePew previously spent two years as a volunteer assistant at Jacksonville University (2019 and 2020) where he helped the Dolphins to a 32-27 record in 2019 and a 9-9 mark during the Covid-shortened 2020 campaign. Prior to his time at Jacksonville, he served as the outfield coach at Saint Leo University for the 2018 season in Saint Leo, Florida, where he also assisted with hitting and base running.

Before his time in Sunshine State, DePew spent the summer of 2017 as an assistant coach with the La Crosse Loggers of the Northwoods League and the 2016 summer as an assistant for the Dubois Country Bombers in 2016. DePew held his first collegiate coaching position as a graduate assistant at Lee University in Cleveland, Tennessee, in 2017.

A four-year collegiate athlete, DePew played two years at Illinois Central College before finishing his college career at Saint Joseph's College.

DePew earned a bachelor's in sport management from Saint Joseph's in 2016 and an MBA from Lee University in 2017.



4 CADE BOXRUCKER

RHP | 6-2 | 225 | R/R | Sr. | West Chester, Ohio | Badin HS/Campbell

SEASON HIGHS

IP: SO:

CAREER HIGHS

IP: 5.2, vs. at Winthrop, 5/7/22 SO: 11, vs. High Point, 4/22/23

Prior to UCF

- Transferred to UCF after playing three seasons at Campbell (2021-2023).
- Compiled a 6-3 career record and a 6.56 ERA. Struck out 110 batters over 93.1 innings of work while limiting opposing batters to a .264 average.
- Posted a perfect 4-0 record in 2022 and followed that up by going 2-1 with two saves, a 4.50 ERA, 56 strikeouts over 42 innings while limiting batters to a .194 average in 2023.
- Named the Big South Relief Pitcher of the Week on April 17, 2023.

- Tabbed 2021 Big South Preseason Freshman of the Year by Perfect Game.
- Helped the Camels win three straight Big South Conference titles (both regular season and tournament) as well as three consecutive NCAA Regional appearances.
- Prepped at Stephen T. Badin High School in Hamilton, Ohio
- While at Badin HS, went a perfect 11-0 on the mound while limiting opponents to just a .119 batting average.
- His brother, Cody Boxrucker, played football at Valparaiso.

SEASON RESULTS

CAREER STATS

*Stats from previous team/school

Year	era	w-l	app	gs	cg	sho	SV	ip	h	ſ	er	bb	SO	2b	3b	hr	bf	bavg	wp	hbp	bk	sfa	sha
2021*	10.38	0-2	13	4	0	0/0	0	17.1	26	23	20	21	18	5	0	5	100	.347	5	4	0	0	0
2022*	7.15	4-0	11	6	0	0/0	0	34.0	40	29	27	22	36	6	1	5	170	.299	3	11	0	1	2
2023*	4.50	2-1	18	1	0	0/0	2	42.0	30	28	21	29	56	4	0	4	194	.194	6	6	0	2	2
TOTAL*	6.56	6-3	42	11	0	0/0	2	93.1	96	80	68	72	110	15	1	14	464	.264	14	21	0	3	4



8 CHASE CENTALA

RHP | 6-1 | 205 | R/R | Sr. | Tampa, Fla. | Sickles HS/Florida

SEASON HIGHS

IP: 1.0, vs. Bryant, 2/16 SO: 1, vs. Bryant, 2/16

Junior (2023)

- Went 2-2 with a save while striking out 37 and walking just 13 batters over 33.0 innings of work
- Struck out a season-high 6 batters in 3.2 innings, only allowing one hit and one earned run against Houston (4/29)
- Went a season-long 5.0 innings against Georgia Southern (3/5)

Sophomore (2022)

- Threw combined 12-inning shutout (5), with Connor Staine, vs. #2 Ole Miss on 3/5/22

CAREER HIGHS

IP: 6.0, at USF, 5/7/22

SO: 6, 2 times, last vs. Houston, 4/29/23

50. 0, 2 times, last vs. Houston, 4/25/25

- Gave up only one earned run in his longest outing (6.0 inn.) at USF on 5/7/22

Prior to UCF

- Allowed only one extra base hit across 55 batters as a freshman at Florida
- Went 2-0 with a 2.13 ERA over 12.2 innings pitched in 2021 at Florida
- 2022 Perfect Game Preseason All-Region Second Team (Florida) at Sickles
- 2020 Perfect Game Preseason All-Region Second Team (Florida)
- 2019 All-State Second Team selection at Sickles
- Career 18-4 record with 1.92 ERA in 138.1 IP at Sickles

SEASON RESULTS

#8 Centala, Chase - 1 appearance (All games)

Date	Opponent	GS	IΡ	Н	R	ER	BB	SO	2B	3B	HR	WP	BK	HBP	IBB	Score	W-L	Sv	ERA	NP
Feb 16	BRYANT		1.0	0	0	0	0	1	0	0	0	0	0	0	0	12-11	0-0	1	0.00	10
Totals		0	1.0	0	0	0	0	1	0	0	0	0	0	0	0	12-11	0-0	1	0.00	-

CAREER STATS

Year	era	W-l	app	gs	cg	sho	SV	ip	h	r	er	bb	S0	2b	3b	hr	bf	bavg	wp	hbp	bk	sfa	sha
2021*	2.13	2-0	7	1	0	0/0	0	12.2	10	3	3	7	9	1	0	0	55	.213	1	0	0	1	0
2022	4.85	2-3	23	3	0	0/4	2	52.0	58	35	28	17	56	10	2	6	235	.283	5	9	0	0	4
2023	5.45	2-2	17	3	0	0/0	1	33.0	39	32	20	13	37	3	0	6	157	.285	5	4	1	0	3
2024	0.00	0-0	1	0	0	0/0	1	1.0	0	0	0	0	1	0	0	0	3	.000	0	0	0	0	0
TOTAL	4.65	6-5	48	7	0	0/4	4	98.2	107	70	51	37	103	14	2	12	450	.273	11	13	1	1	7



10 CAMERON **CRAIN**

LHP | 6-3 | 200 | R/L | R-Sr. | Lee's Summit, Mo. | Lee's Summit West HS/Johnson County CC

SEASON HIGHS

SO:

CAREER HIGHS

IP: 4.0, 3 times, last at UNF, 5/3/22 SO: 6, vs. FAMU, 3/9/22

R-Junior (2023)

- Went a perfect 1-0 over 18 appearances and 23.0 innings pitched
- Led the team by limiting opposing hitters to just a .175 average off of him
- Recorded nine scoreless outings on the year

R-Sophomore (2022)

- Recorded the third-lowest ERA on the team with a 3.38 clip
- Also struck out 50 in 45.1 innings while limiting opposing hitters to a .219 average
 Had 6 strikeouts against Florida A&M on 3/9/2022
- Threw 4 hitless innings against North Florida on 5/3/2022

Prior to UCF

- Earned First Team All-KJCC East Division honors at Johnson County CC
- In two years at JCCC went 6-1 with four saves, 76 strikeouts in 48.1 innings pitched and posted a 2.23 ERA
- Recorded 50 Ks in 32.1 IP to go along with his 1.67 ERA in 2021 at Johnson County CC
- Finished 3-1 with four saves in 2021 while limiting batters to a .175 average
- Earned NJCAA All-Academic second-team with a GPA between 3.80 and 3.99 ('20 & '21)
- 3 Year Varsity baseball at Lee's Summit West High School
- Earned first-team All-Class 5 District 12 and Missouri Class 6 second-team All-State as a senior

SEASON RESULTS

CAREER STATS

<u>Year</u>	era	W-l	app	gs	cg	sho	SV	ip	h	r	er	bb	SO	2b	3b	hr	bf	bavg	wp	hbp	bk	sfa	sha
2022	3.38	2-3	22	10	0	0/2	0	45.1	35	17	17	30	50	7	0	3	194	.219	4	1	0	2	1
2023	6.65	1-0	18	2	0	0/0	0	23.0	14	19	17	27	25	3	0	4	115	.175	2	5	2	2	1
TOTAL	4.48	3-3	40	12	0	0/2	0	68.1	49	36	34	57	75	10	0	7	309	.204	6	6	2	4	2



12 CARSTEN FINNVOLD

LHP | 6-1 | 190 | L/L | Jr. | Boca Raton, Fla. | American Heritage Delray HS/Florida

SEASON HIGHS

ID.

SO:

CAREER HIGHS

IP: 9.0, vs. Oklahoma, 6/5/22

SO:, vs. Tennessee, 5/29/22

Prior to UCF

- Compiled a 2-1 career record with a 6.63 ERA and a struck out 14 batters over 19 innings of work while limiting opponents to a .250 batting average over two seasons at Florida
- Earned 2022 NCAA Gainesville Regional All-Tournament Team accolades after entering with the bases loaded against No. 9 Oklahoma and tossing 9.0 innings of stellar relief in which he struck out four and allowed just two runs on five hits en route to earning the victory
- Limited opposing batters to a .224 average during his freshman year in 2022
- Three-year letterwinner under head coach Carm Mazza at American Heritage
- A Two-time Preseason All-American while in high school
- Three-time All-Conference, All-Section and All-Area honoree
- Earned All-State accolades his senior season
- Went 7-3 with a 1.06 ERA, 81 strikeouts and limited opponents to a .167 opposing batting average as a senior in 59.1 innings

SEASON RESULTS

CAREER STATS

Year	era	W-l	арр	gs	cg	sho	SV	ip	h	r	er	bb	SO	2b	3b	hr	bf	bavg	wp	hbp	bk	sfa	sha
2022*	5.00	2-1	6	1	0	0/0	0	18.0	15	15	10	9	13	2	1	2	78	.224	3	1	0	1	0
2023*	36.00	0-0	1	0	0	0/0	0	1.0	3	4	4	1	1	1	0	1	7	.600	0	0	0	1	0
TOTAL*	6.63	2-1	7	1	0	0/0	0	19.0	18	19	14	10	14	3	1	3	85	.250	3	1	0	2	0



14 TYLER **NESBITT**

RHP | 6-3 | 200 | R/R | R-Jr. | LaBelle, Fla. | LaBelle HS/Florida

SEASON HIGHS

IP: -

SO: -

CAREER HIGHS

IP: - 5.0 vs. Florida Atlantic, 3/8/23

SO: - 8, vs. FAMU, 3/4/20

Prior to UCF

- Played four years for the Florida Gators from 2020-2023
- Tabbed a 2020 Freshman All-American (Collegiate Baseball) after going 1-0 with a perfect 0.00 ERA over 11.2 innings of work during the COVID-shortened 2020 season
- Missed 2021 with an injury
- Went 2-3 with a 4.59 ERA and struck out 29 while limiting opponents to a .230 batting average in 2022
- Followed that up by going 1-0 with a 2.96 ERA and striking out 21 while holding

oppoents to a .273 batting clip in 2023

- Holds a career 4-3 collegiate record and a 3.25 ERA
- On the SEC Academic Honor Roll in 2022 and 2023
- Threw four no-hitters and struck out 92 batters over 50 innings in high school
- Went 8-1 with a 1.26 ERA in high school
- Named to the Florida Region All-High School Senior First Team (Perfect Game)
- Tabbed a 2019 Fort Myers News-Press All-Area First Team as a senior
- Earned Second Team Senior Preseason All-America (Perfect Game) honors

SEASON RESULTS

								ARE	ER	STA	TS						*S	tats fr	om p	reviou	ıs tea	m/sc	hool
Year	era	W-l	арр	gs	cg	sho	SV	ip	h	r	er	bb	S0	2b	3b	hr	bf	bavg	wp	hbp	bk	sfa	sha
2020*	0.00	1-0	5	1	0	0/0	0	11.2	7	0	0	3	17	1	0	0	47	.167	1	1	0	0	1
2022*	4.59	2-3	20	2	0	0/0	0	33.1	29	17	17	14	29	3	0	6	143	.230	2	1	1	1	1
2023*	2.96	1-0	11	3	0	0/1	0	24.1	27	17	8	10	21	6	0	2	118	.273	3	6	0	1	2
TOTAL*	3.25	4-3	36	6	0	0/1	0	69.1	63	34	25	27	67	10	0	8	308	.236	6	8	1	2	4



15 ZACK BENNETT

- His 22 appearances as a freshman was the second most by a UCF freshman in a

RHP | 6-5 | 225 | R/R | R-So. | Port Orange, Fla. | Spruce Creek HS

SEASON HIGHS

IP: -

SO: -

CAREER HIGHS

IP: 3, 3 times, last vs. USF, 5/30/21

SO: 6, at Cincinatti, 4/10/21

R-Sophomore (2023)

- Did not see any action due to injury

season

- Collected 40 strikeouts in 2021, including a career-high six at Cincinnati (4/10)

Sophomore (2022)

Freshman (2021)

- Took a redshirt year due to injury

Prior to UCF

- Named to 2019 First Team All-Area by The News-Journal and named Team Pitcher of the Year by his teammates
- As a junior in high school he issued just two walks in 46 innings, striking out 58 batters and posting a 1.06 ERA for Spruce Creek High School

SEASON RESULTS

							_																
Year	era	W-l	app	gs	cg	sho	SV	ip	h	r	er	bb	SO	2b	3b	hr	bf	bavg	wp	hbp	bk	sfa	sha
2021	5.45	2-2	22	0	0	0/1	1	36.1	37	32	22	18	40	5	0	5	176	.248	2	8	0	1	0
TOTAL	5.45	2-2	22	0	0	0/1	1	36.1	37	32	22	18	40	5	0	5	176	.248	2	8	0	1	0



16 DOM STAGLIANO

RHP | 6-2 | 185 | R/R | Jr. | Boynton Beach, Fla. | Palm Beach Gardens HS/Stetson

SEASON HIGHS

IP: SO:

Sophomore (2023)

- Named AAC Pitcher of the Week (Feb. 21) and earned AAC Honor Roll (March 20)
- Threw a career-high 9 strikeouts in 4.1 innings against Memphis (4/16) and matched that mark against Wichita State (5/19)
- Tied career-long 7.0 IP against No. 21 Florida State, allowing only 5 hits and 2 earned runs (3/14)

Freshman at Stetson (2022)

- Collegiate Baseball Freshman All-American and ASUN All-Freshman selections

CAREER HIGHS

IP: 7.0, 2 times, last vs. Florida State, 3/14/23 SO: 9, 2 times, last vs. Wichita State, 5/19/23

- Ranked second on the team with 18 appearances, three starts, as a freshman
- Ranked sixth in the ASUN in ERA with a 3.21 clip

Prior to College

- Played two years at Palm Beach Gardens High School and two at Olympic Heights
- Named a Perfect Game first team All-American in 2021
- Posted a 10-5 record with one save and a 1.71 ERA over two seasons at Palm Beach Gardens, recording 114 strikeouts

SEASON RESULTS

CAREER STATS

*Stats from previous team/school

<u>Year</u>	era	W-	app	gs	cg	sho	SV	ip	h	٢	er	bb	SO	2b	3b	hr	bf	bavg	wp	hbp	bk	sfa	sha
2022*	3.21	5-0	18	3	0	0/0	2	53.1	49	21	19	12	55	11	2	2	222	.240	3	3	0	1	2
2023	6.54	4-5	19	8	0	0/0	0	64.2	79	54	47	17	70	17	1	8	297	.294	5	6	0	1	4
TOTAL	5.03	9-5	37	11	0	0/0	2	118.0	128	75	66	29	125	28	3	10	519	.271	8	9	0	2	6



17 WILEY HARTLEY

RHP | 6-3 | 200 | R/R | R-Jr. | Atlanta, Ga. | North Atlanta HS/Campbell

SEASON HIGHS

IP:

SO:

CAREER HIGHS

IP: 3.0, vs. Gardner-Webb, 5/14/23

SO: 3, vs. USC Upstate, 5/26/23

Prior to UCF

- Spent three years at Campbell and played both baseball and football for the Camels
- Played quarterback for the Campbell football team in 2020 and 2021
- Played baseball as a relief pitcher in the spring of 2023
- Went 0-0 with a 4.20 ERA while striking out 16 batters over 15.0 innings of work on the mound in 2023 $\,$
- Limited opponents to just a .212 batting average and tossed a total of 7.0 scoreless outings in 2023
- As a quarterback in 2021, earned Big South Offensive Player of the Week honors

after throwing six touchdowns and 342 yards in a win over Presbyterian. Also earned honorable mention Stats Perform FCS Offensive Player of the Week and honorable mention CFPA FCS Offensive Player of the Week honors after that performance

- Threw 15 touchdowns and passed for 1,718 yards on the football field during his time at Campbell
- At North Atlanta HS, a two-time All-Region guarterback on the football field
- Earned First Team All-Region honors as a senior and honorable mention All-State accolades
- -Tabbed the MVP of the 2018 Georgia Junior Elite Classic

SEASON RESULTS

CAREER STATS

Year	era	W-l	app	gs	cg	sho	SV	ip	h	Γ	er	bb	SO	2b	3b	hr	bf	bavg	wp	hbp	bk	sfa	sha
2023*	4.20	0-0	11	0	0	0/0	0	15.0	11	7	7	8	16	3	0	1	62	.212	1	1	1	0	1
TOTAL	4.20	0-0	11	0	0	0/0	0	15.0	11	7	7	8	16	3	0	1	62	.212	1	1	1	0	1



19 JOSH FERNALD

RHP | 6-2 | 200 | R/R | Fr. | Live Oak, Fla. | Columbia HS

SEASON HIGHS

IP:

SO:

CAREER HIGHS

IP:

SO:

Prior to UCF

- Prepped at Columbia High School in Lake City, Fla. where he played baseball for the Fighting Tigers
- Tabbed the Player of the Year by both the Gainesville Sun and the Lake City Reporter
- A two-time All-Area honoree and a 5A Florida Baseball Player of the Year runner-up
- Went 9-0 with a 0.56 ERA, 86 strikeouts while limiting opponents to a .117 opposing batting average over 50 innings of work during his senior year
- Helped his high school team to a pair of FHSAA State Final Four appearances (2022,

2023)

- Also helped his squad win the Perfect Game WWBA, Perfect Game National WWBA Jupiter. BCS and World Series championships
- His grandfather, David Fernald, played college baseball as he pitched for Florida State

SEASON RESULTS

CAREER STATS

Year era w-l app gs cg sho sv ip h r er bb so 2b 3b hr bf bavg wp hbp bk sfa sha



21 NAJER VICTOR

RHP | 6-1 | 195 | R/R | Sr. | St. Thomas, U.S. Virgin Islands | East Ridge HS/FGCU

SEASON HIGHS

IP:

SO:

CAREER HIGHS

IP: 6.0, vs. Seton Hall, 3/6/22

SO: 10, vs. Cincinnati, 2/20/22

Junior (2023)

- Led the team with a 2.88 ERA and limited opposing batters to just a .218 average
- Struck out 50 batters while allowing only 13 walks over 34.1 innings of work
- Tossed 14 no-hit innings over seven appearances, including a start at Bethune-Cookman
- Struck out a season-high 6 batters in 2.0 perfect innings of relief at South Florida (April 21)

Prior to UCF

- Played his freshman and sophomore seasons at FGCU
- Sunday starter for the Eagles as a sophomore in 2022
- ASUN Pitcher of the Week (2/21/2022)
- Went 4-0 with 2.89 ERA and 44 strikeouts in 37.1 innings pitched in 2022
- Picked up a win against Seton Hall, throwing 6.0 perfect innings with six strikeouts
- Played his high school ball at East Ridge HS in Clermont, Fla.
- Tabbed the District 8A Player of the Year (2019)

SEASON RESULTS

							(CARE	ER	STA	TS							*S1	tats f	rom pr	eviou	ıs tea	m/scho	ool
Year	era	W-l	app	gs	cg	sho	SV	ip	h	Γ	er	bb	SO	2b	3b	hr	bf	bavg	Wp	hbp	bk	sfa	sha	
2021*	7.78	0-0	15	1	0	0/0	1	19.2	32	23	17	16	25	3	0	0	104	.376	5	0	0	2	1	
2022*	2.89	4-0	10	8	0	0/0	0	37.1	26	17	12	15	44	3	0	5	150	.198	3	1	1	1	2	
2023	2.88	3-1	23	1	0	0/1	1	34.1	27	15	11	13	50	9	2	3	138	.218	5	0	1	1	0	
TOTAL	3.94	7-1	48	10	0	0/1	2	91.1	85	55	40	44	119	15	2	8	392	.250	13	1	2	4	3	



23 SPENCER BAUER

RHP | 6-2 | 235 | R/R | R-Sr. | Manasquan, N.J. | Manasquan HS/Elon

SEASON HIGHS

IP: 0.0, vs. Bryant, 2/16 SO: -

CAREER HIGHS

IP: 7.0, at UNCW, 4/3/21

SO: 8, Two Times, last vs. East Carolina, 3/27/21

Prior to UCF

- Pitched four years at Elon before transferring to UCF
- Compiled a 6-3 collegiate record at Elon with a 4.55 ERA over 83.0 innings of work
- In 2023, went a perfect 3-0 with a 3.48 ERA and struck out 30 batters while limiting hitters to a .227 average in 16 appearances over 31.0 innings.
- Started his career as primarily a starter in both 2020 and 2021 and transitioned to primarily a reliever in 2022 and 2023

Personal

- Is working on obtaining a Graduate Certificate in Public Adminiatration at UCF
- His mom, Jackie Bauer, swam at Florida State

SEASON RESULTS

#23 Bauer, Spencer - 1 appearance (All games)

Date	Opponent	GS	ΙP	Н	R	ER	BB	SO	2B	3B	HR	WP	ВК	HBP	IBB	Score	W-L	Sv	ERA	NP
Feb 16	BRYANT		0.0	3	3	3	0	0	0	0	1	0	0	0	0	12-11	0-0	0	999.00	13
Totals		0	0.0	3	3	3	0	0	0	0	1	0	0	0	0	12-11	0-0	0	999.00	_

							С	ARE	ER	STA	NTS						*St	ats fro	m pr	eviou	s tea	m/sc	hool
Year	era	W-l	арр	gs	cg	sho	SV	ip	h	٢	er	bb	SO	2b	3b	hr	bf	bavg	wp	hbp	bk	sfa	sha
2020 *	4.61	1-1	3	3	0	0/0	0	13.2	9	7	7	11	17	2	0	1	59	.200	1	2	1	0	1
2021 *	5.68	2-2	9	8	0	0/0	0	31.2	36	22	20	13	31	12	1	3	142	.286	3	2	0	0	1
2022*	4.05	0-0	5	1	0	0/0	0	6.2	5	3	3	5	7	3	0	0	28	.227	1	1	0	0	0
2023*	3.48	3-0	16	0	0	0/0	0	31.0	27	17	12	13	30	7	0	5	142	.227	2	6	1	4	0
2024	99.00	0-0	1	0	0	0/0	0	0.0	3	3	3	0	0	0	0	1	3	1.000	0	0	0	0	0
TOTAL	4.88	6-3	34	12	0	0/0	0	83.0	80	52	45	42	85	24	1	10	374	.254	7	11	2	4	2



27 KYLE ROSSY

RHP | 6-2 | 200 | R/R | R-Fr. | Glen Ellyn, III. | Glenbard West HS

SEASON HIGHS

IP: -

SO: -

CAREER HIGHS

IP: -

SO: -

Freshman (2023)

Redshirted the 2023 season for the Knights

Prior to UCF

- Attended Glenbard West High School in Glen Ellyn, III.
- Two-year letter winner for baseball, also lettered in football
- Threw 26.2 innings with 40 strikeouts and 20 hits as a senior
- Winning pitcher on the regional championship team

<u>Personal</u>

- Father, Ed Rossy, played collegiate baseball at Connecticut
- National Honor Society member and high-honor roll student
- Favorite baseball memory is winning a regional championship at home

SEASON RESULTS



30 KYLE KRAMER

RHP | 5-11 | 175 | R/R | R-Sr. | St. Petersburg, Fla. | St. Petersburg HS/Rollins College

SEASON HIGHS

IP: 2.0, vs. Bryant, 2/16 SO: 4, vs. Bryant, 2/16

4, vs. Bryant, 2/16

- R-Senior (2023)
 Earned Preseason All-AAC honors
- Named to the NCBWA Midseason Watch List for Stopper of the Year
- Led pitching staff with eight saves, which tied for sixth in single-season saves at UCF
- His eight saves also brought his career total to 14, which tied him for sixth all-time in saves in program history

R-Junior (2022)

- Earned a team-leading six saves
- Recorded 50 strikeouts on the season with just 14 walks over 39.0 innings

CAREER HIGHS

IP: 3.2, at East Carolina, 5/26/23 SO: 5, 2 times, last at Cincinnati, 5/14/23

- Had 14 scoreless outings on the year, which included nine hitless appearances

Prior to UCI

- Pitched three seasons at Rollins College
- Compiled a 3-4 record with three saves and a 4.89 ERA during his time at Rollins
- Limited opposing batters to a .279 average while striking out 40 batters over 42.1 innings of work
- Went 2-1 with a save and 20 strikeouts over 18.2 innings while limiting opponents to a .225 average in 2021
- Tabbed all-conference during his prep days at St. Petersburg High School

SEASON RESULTS

#30 Kramer, Kyle - 1 appearance (All games)

Date	Opponent	GS	IΡ	Н	R	ER	ВВ	SO	2B	3B	HR	WP	BK	HBP	IBB	Score	W-L	Sv	ERA	NP
Feb 16	BRYANT		2.0	4	3	3	0	4	1	1	0	1	0	0	0	12-11	0-0	0	13.50	33
Totals		0	2.0	4	3	3	0	4	1	1	0	1	0	0	0	12-11	0-0	0	13.50	-

CAREER STATS

Year	era	W-l	app	gs	cg	sho	SV	ip	h	r	er	bb	S0	2b	3b	hr	bf	bavg	wp	hbp	bk	sfa	sha
2022	3.69	1-4	23	0	0	0/1	6	39.0	31	17	16	14	50	9	0	2	167	.217	3	6	1	2	2
2023	3.96	6-2	27	0	0	0/1	8	38.2	27	18	17	16	60	5	0	5	162	.200	1	7	0	1	3
2024	13.50	0-0	1	0	0	0/0	0	2.0	4	3	3	0	4	1	1	0	10	.400	1	0	0	0	0
TOTAL	4.07	7-6	51	0	0	0/2	14	79.2	62	38	36	30	114	15	1	7	339	.215	5	13	1	3	5



31 DOMINIC CASTELLANO

LHP | 5-11 | 175 | R/L | Jr. | Tampa, Fla. | Tampa Jesuit HS

SEASON HIGHS

IP:

SO:

CAREER HIGHS

IP: 3.2, vs. Wichita State, 5/20/23

SO: 3, 8 times, last vs. Wichita State, 5/20/23

Sophomore (2023)

- Picked up his first collegiate win against Bethune-Cookman (2/28), as he tossed 2.2 scoreless innings in which he gave up just one hit and struck out three
- Went a season-long 3.2 innings in his first collegiate start against Wichita State (5/20) and struck out three
- Recorded five scoreless outings on the year

Freshman (2022)

- Made his UCF debut against Siena striking out two batters (2/19)

- Recorded three strikeouts against South Florida on 5/6

Prior to UC

- Attended Tampa Jesuit High School
- Received the Cy Young Award during Senior season at Jesuit
- Earned First Team All-Conference during his Senior season
- Posted a 1.62 ERA to go along with 83 strikeouts in his final high school season
- Favorite baseball memory was throwing a no-hitter
- Favorite baseball movie is Major League

SEASON RESULTS

<u>Year</u>	era	W-l	app	gs	cg	sho	SV	ip	h	Γ	er	bb	SO	2b	3b	hr	bf	bavg	wp	hbp	bk	sfa	sha
2022	8.15	0-0	17	0	0	0/0	0	17.2	23	17	16	9	19	4	1	3	88	.311	4	3	0	1	1
2023	6.48	1-1	16	1	0	0/1	0	25.0	31	20	18	8	29	7	1	2	114	.316	3	6	0	1	1
TOTAL	7.17	1-1	33	1	0	0/1	0	42.2	54	37	34	17	48	11	2	5	202	.314	7	9	0	2	2



34 KRIS **SOSNOWSKI**

RHP | 6-0 | 200 | R/R | R-So. | Lutz, Fla. | Tampa Jesuit HS

SEASON HIGHS

IP: SO:

CAREER HIGHS

IP: 2.1, vs. Bethune-Cookman, 5/16/23 SO: 3, vs. UNF, 5/2/23

R-Freshman (2023)

- -Made career debut after recovery from Tommy John surgery in Knights' victory over Dartmouth (3/17/23)
- Recorded four scoreless outings on the season
- Struck out a season-high batters over 2.0 innings of scoreless relief against UNF on May 2
- Went a season-long 2.1 innings in an 11-7 victory over Bethune-Cookman on May 16

Freshman (2022)

-Redshirted the 2022 season for the Knights

Prior to UCF

- Attended Tampa Jesuit High School
- Earned the Most Improved Player Award at Tampa Jesuit his senior season
- Named to the FACA All-Star Game
- Posted a 0.31 ERA with 52 strikeouts in 13 appearances during his senior season

SEASON RESULTS

CAREER STATS

<u>Year</u>	era	W-l	арр	gs	cg	sho	SV	ip	h	r	er	bb	SO	2b	3b	hr	bf	bavg	wp	hbp	bk	sfa	sha
2023	7.71	0-0	12	0	0	0/0	0	11.2	16	15	10	7	13	4	0	3	59	.333	1	3	0	1	0
TOTAL	7.71	0-0	12	0	0	0/0	0	11.2	16	15	10	7	13	4	0	3	59	.333	1	3	0	1	0



35 NICK VIEIRA

RHP | 6-6 | 225 | R/R | R-Jr. | Margate, Fla. | Elite Squad Baseball Academy

SEASON HIGHS

IP:

SO:

CAREER HIGHS

IP: 5.2, vs. Troy, 3/11/23

SO: 7, vs. Wichita State, 5/20/23

R-Sophomore (2023)

- Tossed 3.1 no-hit innings in win against Wichita State, allowing only three total baserunners (5/25)
- Threw career single-game high 7 strikeouts against Wichita State (5/25)
- Went career-long 5.2 innings against Troy, not giving up a run and allowing one hit (3/11)

Sophomore (2022)

- Missed the 2022 season for the Knights due to injury

Freshman (2021)

- Appeared in 13 games for the Knights in 2021, third most of the UCF freshmen
- Only allowed three earned runs in 16.2 innings of work.
- Accumulated nine strikeouts, with a season-high three against Houston (5/20).

Prior to UCF

- Attended Elite Baseball Squad Academy
- Perfect Game No. 50 RHP in the state of Florida, Top 500 Nationally
- Picked up Honorable Mention honors in the 2020 Perfect Game Preseason All-Region awards for the Florida region

SEASON RESULTS

Year	era	W-l	app	gs	cg	sho	SV	ip	h	r	er	bb	SO	2b	3b	hr	bf	bavg	wp	hbp	bk	sfa	sha
2021	1.62	0-0	13	0	0	0/1	0	16.2	14	4	3	13	9	4	1	0	78	.226	1	2	0	1	0
2023	5.86	1-1	17	1	0	0/0	1	27.2	30	20	18	15	32	7	0	5	137	.278	3	11	0	1	2
TOTAL	4.26	1-1	30	1	0	0/1	1	44.1	44	24	21	28	41	11	1	5	215	.259	4	13	0	2	2



37 BEN **VESPI**

RHP | 6-3 | 190 | R/R | Sr. | Boynton Beach, Fla. | Santaluces/Elev8 Baseball Academy

SEASON HIGHS

IP: 4.0 vs. Bryant, 2/16 SO: 6, vs. Bryant, 2/16

CAREER HIGHS

IP: 7.0, vs. Tulane, 4/29/22 SO: 8, at USF, 5/6/22

Junior (2023)

- Earned Preseason All-AAC honors in 2023
- Went a season-long 5.2 innings in the AAC Tournament against ECU on May 26 and
- Struck out a season-high six batters twice on the year

Sophomore (2022)

- Tabbed First Team All-AAC in 2022
- Earned AAC Pitcher of the Week, defeating Tulane (4/29), career-high seven innings and career-high seven strikeouts.
- (3/8).
- First career save against UNF, punching out the final two batters (2/22).
- Appeared in 24 games in 2022 out of the bullpen, the most of any freshman and second most on the team.

- First career start against Bethune-Cookman, posting longest outing of 4.1 innings

- Tallied a season-high six strikeouts against ECU (5/29) and South Florida (4/17).

Persona

- Brother Nick Vespi is a left-handed pitcher for the Baltimore Orioles.

SEASON RESULTS

#37 Vespi, Ben - 1 appearance (All games)

Date	Opponent	GS	ΙP	Н	R	ER	ВВ	SO	2B	3B	HR	WP	ВК	HBP	IBB	Score	W-L	Sv	ERA	NP
Feb 16	BRYANT	*	4.0	5	3	3	1	6	1	0	0	0	0	0	0	12-11	0-0	0	6.75	66
Totals		1	4.0	5	3	3	1	6	1	0	0	0	0	0	0	12-11	0-0	0	6.75	-

CAREER STATS

Year	era	W-l	app	gs	cg	sho	SV	ip	h	r	er	bb	S0	2b	3b	hr	bf	bavg	Wp	hbp	bk	sfa	sha	
2021	2.08	1-1	24	0	0	0/1	1	47.2	38	22	11	20	46	5	0	4	204	.218	0	4	0	2	4	
2022	3.56	6-4	25	9	0	0/2	2	65.2	60	33	26	17	66	10	3	9	275	.241	1	5	0	2	2	
2023	7.20	2-2	11	6	0	0/0	0	30.0	38	31	24	12	35	6	0	8	141	.311	1	3	0	2	2	
2024	6.75	0-0	1	1	0	0/0	0	4.0	5	3	3	1	6	1	0	0	18	.294	0	0	0	0	0	
TOTAL	3.91	9-7	61	16	0	0/3	3	147.1	141	89	64	50	153	22	3	21	638	.251	2	12	0	6	8	



40 TYLER **KOZERA**

RHP | 6-3 | 215 | R/R | Fr. | Pittsburgh, Pa. | Saint John Neumann HS

SEASON HIGHS

SO:

CAREER HIGHS

IP: SO:

Prior to UCI

- Tabbed both First Team All-Area and a FACA All-Star in 2023
- A St. John Neumann Cy Young Award recipient in 2023
- Helped his high school team make the 2A Final Four in the state tournament
- Favorite MLB team is the San Diego Padres
- Favorite movie is The Benchwarmers

SEASON RESULTS

PITCHING STAFF



JOEY WIMPELBERG

RHP | 6-1 | 185 | R/R | Fr. | Winter Springs, Fla. | Winter Springs HS

SEASON HIGHS

SO:

CAREER HIGHS

SO:

Prior to UCF

- Prepped at Winter Springs High School in nearby Winter Springs, Fla.
- Helped his high school team advance to the state tournament final four in 2023
- Posted a 2.80 ERA in high school
- Has been coming to UCF games since he was a child and always wanted to be a Knight. It's a dream come true for him to be playing baseball at UCF

SEASON RESULTS

CAREER STATS



48 GRANT **SIEGEL**

RHP | 6-1 | 195 | R/R | Jr. | Fort Lauderdale, Fla. | University School | Tulane/West Virginia

SEASON HIGHS

IP:

SO:

Prior to UCF

- Pitched the 2022 season at Tulane and the 2023 campaign at West Virginia Picked up WVU's first win of the season against Georgia Southern (Feb. 19)
- Struck out a season-high six against Minnesota (March 12)
- Struck out four and allowed just one hit in 5.0 innings at UNC Greensboro to earn the win (March 19)
- Had a stretch of five straight scoreless relief appearances against Penn State (2x), Pitt, TCU, and Baylor
- Tabbed to the Big 12 Commissioner's Honor Roll
- Went 7-1 with a 3.02 ERA in his one year at Tulane

CAREER HIGHS

IP: 7.0, at Memphis, 4/1/22 SO: 9, at Memphis, 4/1/22

- Earned All-AAC Second Team honors - Appeared in 14 games, including nine starts
- Issued 53 strikeouts with just 13 walks in 59.2 innings
- American Athletic Conference Honor Roll
- A four-year letter winner at University School in Davie, Fla.
- Career high school 1.40 ERA
- Played in the FACA All-State and HSBN All-Star Games

SEASON RESULTS

CAREER STATS

																								
Year	era	W-l	app	gs	cg	sho	SV	ip	h	٢	er	bb	S0	2b	3b	hr	bf	bavg	wp	hbp	bk	sfa	sha	
2022*	3.02	7-1	14	9	0	0/0	0	59.2	60	26	20	13	53	12	0	4	254	.261	2	6	0	2	3	
2023*	5.65	4-3	16	9	0	0/0	0	43.0	45	31	27	17	30	11	0	6	195	.273	0	9	1	1	3	
TOTAL	4.12	11-4	30	18	0	0/0	0	102.2	105	57	47	30	83	23	0	10	449	.266	2	15	1	3	6	

Knights PITCHING STAFF-POSITION PLAYERS



ALEX **GALVAN**

RHP | 6-6 | 250 | R/R | Sr. | Brielle, N.J. | Manasquan HS | Louisville

IP: 2.0, vs. Bryant, 2/16 SO: 2, vs. Bryant, 2/16

CAREER HIGHS

IP: 7.0, vs. Tulane, 4/29/22 SO: 8, at USF, 5/6/22

Prior to UCF

- Played his freshman, sophomore and junior seasons at Louisville (2021, 2022, 2023)
- Has logged 37 career appearances and 33.1 innings of work
- Holds an 0-1 collegiate record with an ERA just over five
- Has struck out 37 batters and limited opposing hitters to a .248 average
- Limited opposing batters to just a .175 average in 2023 and recorded a career-best 20 batters in 2022
- Prepped at Manasquan High School in Manasquan, N.J. Lettered four years in baseball and three in basketball at Manasquan Rated as No. 2 RHP and No. 4 overall in New Jersey by Perfect Game Rated No. 79 RHP nationally by Perfect Game

Helped his high school baseball team to a state championship as well as two basketball state titles. Was also a 1,000-career point scorer in hoops

SEASON RESULTS

#55 Galvan, Alex - 1 appearance (All games)

Date	Opponent	GS	ΙP	Н	R	ER	ВВ	SO	2B	3B	HR	WP	ВК	HBP	IBB	Score	W-L	Sv	ERA	NP
Feb 16	BRYANT		2.0	3	2	2	0	2	1	0	1	0	0	0	0	12-11	1-0	0	9.00	30
Totals		0	2.0	3	2	2	0	2	1	0	1	0	0	0	0	12-11	1-0	0	9.00	_

CAREER STATS

*Stats from previous team/school

Year	era	W-l	app	gs	cg	sho	SV	ip	h	Г	er	bb	SO	2b	3b	hr	bf	bavg	wp	hbp	bk	sfa	sha	
2021*	0.00	0-0	6	0	0	0/0	0	5.0	5	1	0	7	8	0	0	0	25	.294	0	1	0	0	0	
2022*	6.35	0-0	16	0	0	0/0	0	17.0	19	12	12	6	20	1	2	4	76	.279	0	1	1	1	0	
2023*	6.35	0-1	15	0	0	0/0	0	11.1	7	9	8	12	9	2	0	0	52	.175	4	0	0	0	0	
2024	9.00	1-0	1	0	0	0/0	0	2.0	3	2	2	0	2	1	0	1	8	.375	0	0	0	0	0	
TOTAL	5.60	1-1	38	0	0	0/0	0	35.1	34	24	22	25	39	4	2	5	161	.256	4	2	1	1	0	



AJ NESSLER

UTL | 5-9 | 185 | L/R | So. | Tampa, Fla. | Tampa Jesuit HS | Pitt

SEASON HIGHS

2B: -

3B: -

HR: -

RBI: -

SB: -

Prior to UCF

- Played his freshman season at Pitt
- Slashed .293/.407/.455 during his fresham campaign in 27 games played (all
- Recorded nine extra-base hits with 11 runs scored, 19 walks, 28 RBIs and two stolen bases
- Had two home runs, three triples, four doubles in 2023
- Had his freshman campaign cut short due to injury
- Prepped at Tampa Jesuit HS in Tampa, Fla.
- Finished his prep career with a .433 batting average and 56 hits, 49 RBIs, 41

CAREER HIGHS

H: 3, at Duke, 4/1/23

2B: 1, 4 times, last at Duke, 4/2/23

3B: 1, 3 times, last at Duke, 4/1/23

HR: 1, 2 times, last at Kent State, 3/22/23

R: 1, 11 times, last at Duke, 3/31/23

RBI: 3, 2 times, last vs. Kent State, 3/22/23

SB: 1, 2 times, last at Youngstown St., 4/4/23

runs scored and seven home runs

- Served as a team captain as a senior in 2022 in which he helped guide his team to a state title after batting .420 with 33 hits, 31 RBIs and five homers
- His high school team was ranked No. 1 in the country by MaxPreps in 2021 and Perfect Game in 2020
- Member of the 2019 Tampa Jesuit squad that won a state title
- Florida Region Second Team selection by Perfect Game
- Perfect Game Preseason All-American

CAREER STATS

Year	avg	gp-gs	ab	r	h	2b	3b	hr	rbi	tb	slg%	bb	hbp	SO	gdp	ob%	sf	sh	sb-att	ро	а	е	fld%
2023*	.293	27-27	99	11	29	4	3	2	28	45	.455	19	2	22	1	.407	3	0	2-2	39	2	2	.953
2024	.000	1-1	3	0	0	0	0	0	0	0	.000	0	1	1	0	.250	0	0	0-0	1	0	0	1.000
TOTAL	.000	1-1	3	0	0	0	0	0	0	0	.000	0	1	1	0	.250	0	0	0-0	1	0	0	1.000
All*	.284	28-28	102	11	29	4	3	2	28	45	.441	19	3	23	1	.402	3	0	2-2	40	2	2	.955

LEX BOEDICKER

INF | 6-1 | 225 | L/R | Jr. | Lima, Ohio | Bath HS

SEASON HIGHS

H: 1, vs. Bryant, 2/16

2B: -3B: -

HR: -

R: 1, vs. Bryant, 2/16 RBI: 2, vs. Bryant, 2/16 SB: 1, vs. Bryant, 2/16

Sophomore (2023)

- His 16 home runs tied for 2nd on the team and 6th in single-season homers in program history
- Tied for the team lead in multi-RBI games with 15
- Held longest hitting streak on the team with 16 games and had an 18-game reached base streak, tied for third
- Tied individual single-game program record with 3 HR against North Florida (5/2) - prior to this, only accomplished 5 times in program history
- Hit the home runs that broke the team single-season record (79) and the team single season record (8 vs. North Florida, 5/2)
- Had 7 RBI against North Florida (5/2) just one shy of the individual singlegame program record

CAREER HIGHS

H: 4, at USF, 5/6/22

2B: 1, 18 times, last vs. Cincinnati, 5/23/23

3B: 1, 2 times, last at Wichita State, 4/23/22

HR: 3, vs. UNF, 5/2/23

R: 3, 3 times, last vs. Wichita State, 5/18/23

RBI: 7, vs. UNF, 5/2/23

SB: 1, 6 times, last vs. Bryant, 2/16/24

Freshman (2022)

- First career home run against ECU (4/14)
- First multi-RBI game against FAU, recording three (3/29)
- Collected first career RBI against Siena (2/20)
- Career-high four hits at South Florida (5/6)
- Recorded his first collegiate hit, a triple, against Siena (2/18)

Prior to UCF

- Earned four years of varsity letters in baseball and football at Bath High School
- Hit .513 in his senior season, adding three home runs and 30 RBI.
- Awarded district Player of the Year following his senior season.
- Favorite baseball move is the Sandlot 2.

CAREER STATS

Year	avg (gp-gs	ab	r	h	2b	3b	hr	rbi	tb	slg%	bb	hbp	SO	gdp	ob%	sf	sh	sb-att	ро	а	е	fld%
2022	.330 5	53-51	188	38	62	8	2	2	28	80	.426	20	7	49	4	.414	0	1	2-3	82	7	2	.978
2023	.266 5	57-55	207	39	55	10	0	16	46	113	.546	21	7	59	3	.352	1	1	3-3	102	3	2	.981
2024	.250	1-1	4	1	1	0	0	0	2	1	.250	1	0	0	0	.400	0	0	1-1	4	1	0	1.000
TOTAL	.296 11	11-107	399	78	118	18	2	18	76	194	.486	42	14	108	7	.382	1	2	6-7	188	11	4	.980



MIKEY KLUSKA

INF | 6-1 | 190 | R/R | Sr. | White Sulphur Springs, W.Va. | IMG Academy | Richmond/WVU

SEASON HIGHS

H: 2, vs. Bryant, 2/16

2B: -

3B: -

HR: -

R: 1, vs. Bryant, 2/16

RBI: 2, vs. Bryant, 2/16

CAREER HIGHS

H: 3, 8 times, last vs. Davidson, 5/20/23 2B: 2, 2 times, last vs. Davidson, 5/20/23 3B: 1, 7 times, last vs. Rhode Island, 5/24/23

HR: 2, vs. Davidson, 5/19/23

R: 2, 11 times, last vs. Davidson, 5/20/23

RBI: 4, 2 times, last vs. Davidson, 5/19/23

SB: 1, 9 times, last vs. Davidson, 5/18/23

Prior to UCF

- Played his freshman and sophomore seasons at West Virginia and his junior campaign at Richmond
- Named to the Big 12 Conference All-Freshman Team in 2021 after hitting .239 with 24 RBIs and 17 runs scored for the Mountaineers that season
- Slashed .325/.381/.500 for Richmond in 2023 with five homers, five triples, nine doubles, 35 RBIs, 34 runs scored and six stolen bases while starting all 54 games
- Earned Big 12 All-Academic Team honors in 2021 and a member of the Robins School of Business at Richmond in 2023
- Prepped at IMG Academy (Bradenton, Fla.) and Greenbrier East HS (Lewisburg,

W.Va.)

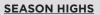
- -Hit .431 in 2019 to win the IMG Team Batting title that season
- Tabbed the IMG Academy Defensive Player of the Year in 2020
- 2020 Rawlings-Perfect Game Senior Preseason All-America High Honorable
- 2019 Preseason Underclassmen All-America High Honorable Mention.
- Ranked as the No. 1 shortstop and No. 2 overall prospect in West Virginia by Perfect Game.

CAREER STATS

Year	avg gp-gs	ab	r	h 2b	3b	hr	rbi	tb	slg%	bb	hbp	SO	gdp	ob%	sf	sh	sb-att	ро	а	е	fld%
2021*	.239 42-41	155	17 3	7 1	1	4	24	52	.335	14	0	45	3	.298	2	2	1-3	31	92	9	.932
2022*	.213 50-43	141	18 3	0 7	1	1	21	42	.298	10	3	32	5	.277	1	2	2-3	43	117	5	.970
2023*	.325 54-54	194	34 6	3 9	5	5	35	97	.500	13	7	48	3	.381	4	4	6-8	73	120	9	.955
2024	.500 1-1	4	1	2 0	0	0	2	2	.500	0	0	0	0	.500	0	1	0-0	0	0	0	.000
TOTAL	.500 1-1	4	1	2 0	0	0	2	2	.500	0	0	0	0	.500	0	1	0-0	0	0	0	.000
All*	.267 147-139	494	70 13	17	7	10	82	193	.391	37	10	125	11	.327	7	9	9-14	147	329	23	.954

6 ANDREW **ESTRELLA**

INF | 6-1 | 190 | R/R | Jr. | Miami, Fla. | Miami Christian | Stetson



H: 1, vs. Bryant, 2/16 2B: 1, vs. Bryant, 2/16

3B: -HR: -

R: 2, vs. Bryant, 2/16

RBI: SB:

CAREER HIGHS

H: 3, 4 times, last vs. Kennesaw St., 3/18/23 2B: 2, 3 times, last vs. Deleware, 2/24/23 3B: 1, 2 times, last vs. at North Florida, 3/24/23 HR: 1, 10 times, last at Queens Univ., 5/19/23 R: 2, 11 times, last at Queens Univ., 5/19/23 RBI: 5, vs. Kennesaw State, 3/18/23

SB: 3, vs. Sacred Heart, 3/6/22

- Prior to UCF
- Played his freshman and sophomore seasons at Stetson
 Slashed .230/.325/420 during his two years at Stetson with 20 doubles, 10 homers, two triples, 51 run scored, 46 RBIs and 13 stolen bases
- In 2023, belted out eight home runs along with 11 doubles, a triple, 36 runs scored, 34 RBIs, seven stolen bags, while slashing .247/.361/.493
- Saw action in 43 games, making 42 starts in 2023 at second base (27) and shortstop (16)
- Went a perfect 7-for-7 in stolen bases in 2023
- As a freshman in 2022, played in 39 games and started 35 of those at shortstop

- Had the second-most doubles on the team in 2022 with nine
- Prepped at Miami Christian School (Miami, Fla.), John A. Ferguson High School (Miami, Fla.) and Westminster Christian School (Palmetto Bay, Fla.)
- Primarily played middle infield in high school

	ST	

*Stats from previous team/school

Year	avg	gp-gs	ab	r	h	2b	3b	hr	rbi	tb	slg%	bb	hbp	SO	gdp	ob%	sf	sh	sb-att	ро	а	е	fld%
2022*	.211	39-35	133	15	28	9	1	2	12	45	.338	11	3	49	1	.282	2	0	6-7	33	90	11	.918
2023*	.247	43-42	150	36	37	11	1	8	34	74	.493	20	8	41	3	.361	2	1	7-7	46	75	9	.931
2024	.333	1-1	3	2	1	1	0	0	0	2	.667	1	0	2	0	.500	0	0	0-0	3	0	0	1.000
TOTAL	.333	1-1	3	2	1	1	0	0	0	2	.667	1	0	2	0	.500	0	0	0-0	3	0	0	1.000
All*	.231	83-78	286	53	66	21	2	10	46	121	.423	32	11	92	4	.327	4	1	13-14	82	165	20	.925



7 COREY ROBINSON

OF | 5-11 | 165 | R/R | Jr. | Port Orange, Fla. | Spruce Creek HS | Florida

SEASON	HIG-HS

H:

2B:

3B:

HR: R:

RBI:

SB:

Cambamara (2027)

Sophomore (2023) - Had 3 hits opening night with 2 RBI, 2 runs and a stolen base against Siena

- Had 3 nits opening night with 2 kBi, 2 runs and a stolen base against sien. (2/17)
- Notched 5 stolen bases
- Belted a pinch-hit RBI double, scored a run and walked in the AAC Tournament against South Florida (5/25)
- Compiled a .977 fielding percentage on the year with 42 putouts

Freshman (2022)

- Transferred from Florida

CAREER HIGHS

H: 3, vs. Siena, 2/17/23

2B: 1, 3 times, last vs. USF, 5/25/23

3B: -

HR: 1, vs. FAMU, 3/2/22

R: 2, 2 times, last vs. Siena, 2/17/23

RBI: 3, vs. FAMU, 3/2/22

SB: 1, 7 times, last at Cincinnati, 5/14/23

- Recorded his first collegiate hit, RBI and home run while going 2-for-2 with two runs and three RBI against Florida A&M on March 2

- Posted a 1.000 fielding percentage across three chances in the outfield

High School

- Attended Spruce Creek High School in Port Orange, Fla.
- 2020, 2021 Perfect Game Preseason All-Region First Team
- Invited to the 2020 Perfect Game National Showcase

CAREER STATS

 ${}^{*}\mathsf{Stats}$ from previous team/school

Year	avg gp-gs	ab r	h	2b :	3b hr	rbi	tb	slg%	bb	hbp	SO	gdp	ob%	sf	sh	sb-att	po	а	е	fld%
2022*	.133 21-1	15 9	2	0	0 1	3	5	.333	2	1	8	0	.278	0	0	2-2	3	0	0	1.000
2023	.200 48-14	70 16	14	3	0 0	4	17	.243	8	3	20	0	.309	0	3	5-6	42	0	1	.977
TOTAL	.200 48-14	70 16	14	3	0 0	4	17	.243	8	3	20	0	.309	0	3	5-6	42	0	1	.977
All*	.188 69-15	85 25	16	3	0 1	7	22	.259	10	4	28	0	.303	0	3	7-8	45	0	1	.978



OF | 6-0 | 180 | L/L | Fr. | St. Petersburg, Fla. | Northside Christian HS

SEASON HIGHS

2B:

3B:

HR: R:

RBI: SB:

CAREER HIGHS

2B:

3B: HR:

R: RBI: SB:

Prior to UCF

- Prepped at Northside Christian High School in St. Petersburg, Fla.
- Helped his team to District titles in both 2021 and 2023

Personal

- His uncle, Sean Rodriguez, played Major League Baseball for 15 seasons (2008-2020) for the Angels, Rays, Pirates, Braves, Philies and Marlins
- His step father also coached in the Major Leagues
- Favorite food is steak

CAREER STATS



13 JACK ZYSKA

OF | 5-11 | 180 | R/R | R-Sr. | Berkely Heights, N.J. | Seton Hall Prep | Notre Dame

SEASON HIGHS

H: 3, vs. Bryant, 2/16 2B: 1, vs. Bryant, 2/16

HR: 1, vs. Bryant, 2/16 R: 3, vs. Bryant, 2/16 RBI: 2, vs. Bryant, 2/16

CAREER HIGHS

H: 4, vs. Tennessee, 6/11/22 2B: 2, vs. Michigan State, 5/10/22

3B: 1, vs. Northwestern, 4/16/19

HR: 2, vs. Wake Forest, 4/24/22

R: 3, 2 times, last vs. Northwestern, 5/17/22

RBI: 4, 3 Times, Last vs. Boston College, 5/1/22

SB: 2, 2 times, last vs. Tennessee, 6/12/22


Prior to UCF

- Played five seasons for the Notre Dame Fighting Irish
- For his career, has recorded 88 hits, 22 doubles, 18 home runs, 63 runs scored, 74 RBIs and 16 stolen bases
- Had a stellar 2022 campaign in which he slashed .294/.381/.627 with 13 homers, 12 doubles, 34 runs scored, 38 RBIs and seven stolen bases
- Led the Irish that season in home runs and slugging percentage and finished third on the squad in doubles
- Helped Notre Dame reach the NCAA Tournament twice (2021, 2022), which included a College World Series run in 2022

- Prepped at Seton Hall Prep in West Orange, N.J.
- Hit .364 his senior season
- Helped Seton Hall Prep to the regular season SEC title and a 24-5 record during his senior year
- Won the Coaches Award for representation of the team by word and example
- Competed for the New Jersey 9ers in high school and received 2018 Perfect Game All-American Honorable Mention and 2018 Perfect Game First Team All-Region honors (Northeast)

CAREER STATS

Year	-		•	•	•	2	3	•	-	•	***	-		=	*		4	•	**	_	•	E	100
25	. Z 11	44-30	114	15	24		1	Z	21	3	333	12	1	26	2	Æ	3	3	2-3	3	q	3	977
767A*	23	7-5	21	3	5	1	D	Z	5	12	.5 71	1	1	1	q	34	q	D	0-0	4	q	a	1.000
7. Z	.188	20 -11	¥	4	7	1	D	D	D	E	ZX	1	q	и	q	333	q	1	5-6	17	1	1	547
7877*	Z	63	153	34	45	12	D	13	3		777		3	44	2	3 1	1	D	7-8	2	q	a	1000
7872*	.146	17-14	45	7	7	Z	D	1	10	12	.250	•	1	20	Q	220	1	D	11	12	a	a	1.000
2021	.00	1-1	5	3	3	1	D	1	Z	7	1,400	a	0	q	q	æ	q	D	0-0	4	q	a	100
TOTAL	.00	1-1	5	3	3	1	D	1	Z	7	1,400	q	q	q	q	æ	q	D	0-0	4	q	q	100
AP	.241	134-93	376		51	73	1	19	76	173	A51	46	•	105	- 4	375	S	4	16-16	104	1	4	_ T



18 JAXON GOLDBERG

INF | 6-0 | 188 | S/R | Fr. | Overland Park, Kan. | Blue Valley North HS

SEASON HIGHS

2B: 3B:

HR:

R: RBI:

BB: SB:

CAREER HIGHS

2B:

3B: HR:

R: RBI:

BB: SB:

Prior to UCF

- Prepped at Blue Valley North High School in Overland Park, Kansas
- Helped his high school team to a state runner-up finish
- Also lettered in basketball and football in high school
- Earned 6A offensive finalist and All-State honors in football
- Tabbed second team All-State in basketball

Personal

- His father, Lonnie Goldberg, played baseball at George Mason and also played in the minor leagues as well as professionally in Taiwan
- His dad is the Vice President of Player Personnel for a Kansas City Royals and a former MLB Scout
- Was born in Canada and holds dual citizenship

CAREER STATS

rbi tb slg% bb hbp so gdp ob% sf sh sb-att



22 COLE RUSSO

INF | 6-2 | 210 | L/R | Jr. | Tampa, Fla. | Tampa Jesuit HS

SEASON HIGHS

H:

2B:

3B:

HR:

R:

RBI:

SB:

CAREER HIGHS

H: 3, 2 times, last vs. Bethune-Cookman, 5/16/23 2B: 1, 10 times, last vs. Bethune-Cookman, 5/16/23 3B: 1, vs. Memphis, 4/14/23

HR: 1, 4 times, last vs. Bethune-Cookman, 5/16/23 R: 2, 4 times, last vs. Bethune-Cookman, 5/16/23

RBI: 5, vs. Bethune-Cookman, 5/16/23

Sophomore (2023)

- Posted four multi-hit games and two multi-RBI contests
- Homered in Knights' 8-home run game against North Florida, the program single-game home run record (5/2)
- Notched first career triple and doubled in three-hit game against Memphis (4/14)
- Went 3-4 and drove in 5 runs with a home run, double, two runs against Bethune-Cookman (5/16)

Freshman (2022)

- First career home run came at No. 6 Miami (5/11) a solo shot to right field

- Recorded first career hit against Siena on opening night, as well as first RBIs
- Recorded four multi-hit games and three multi-RBI outings

Prior to UCF

- Named to the FACA All-Star game during his senior season at Tampa Jesuit HS
- Awarded Rookie of the Year in his Sophomore year of High School
- 2019 5A State Champion
- Father, Cousin and Uncle all played professional baseball
- Favorite baseball movie is The Sandlot

Year	avg	gp-gs	ab	r	h	2b	3b	hr	rbi	tb	slg%	bb	hbp	SO	gdp	ob%	sf	sh	sb-att	ро	а	е	fld%
2022	.228	40-22	92	7	21	4	0	2	13	31	.337	3	1	35	0	.258	1	2	0-0	142	7	3	.980
2023	.253	40-31	99	15	25	6	1	2	14	39	.394	16	6	30	4	.385	1	0	0-1	91	53	3	.980
TOTAL	241	80-53	191	22	46	10	1	4	27	70	366	19	7	65	4	329	2	2	0-1	233	60	6	980



24 BRADEN CALISE

INF | 6-0 | 185 | R/R | R-So. | Fort Pierce, Fla. | John Carroll Catholic HS | Louisville

SEASON HIGHS

H:

2B: 3B:

HR:

RBI: 1, vs. Bryant, 2/16

SB:

CAREER HIGHS

H: 2B:

> 3B: HR: R:

RBI: 1, vs. Bryant, 2/16/24

SB:

Prior to UCF

- Attended and played baseball at Louisville in 2022 and 2023
- Helped the Cardinals reach the Super Regionals in 2022
- Redshirted the 2022 campaign
- Prepped at John Carroll Catholic High School in Fort Pierce. Fla.
- Tabbed the 2021 TC Palm All-Area Player of the Year
- Named to the TC Palm All-Area Team from 2018-2021
- Also played football in high school and named a 2020 Class 3A All-State Football First Team Offense honoree
- Rated the No. 17 shortstop and No. 80 player in Florida by Perfect Game

Personal

- His mom played softball at Weber University and his dad played baseball at Warner Southern
- Favorite pro sports teams are the LA Lakers, Miami Marlins and Miami Dolphins

CAREER STATS

Year	avg	gp-gs	ab	r	h	2b	3b	hr	rbi	tb	slg%	bb	hbp	SO	gdp	ob%	sf	sh	sb-att	po	а	е	fld%
2024	.000	1-0	0	0	0	0	0	0	1	0	.000	0	0	0	0	.000	1	0	0-0	1	2	0	1.000
TOTAL	.000	1-0	0	0	0	0	0	0	1	0	.000	0	0	0	0	.000	1	0	0-0	1	2	0	1.000



25 DANNY **NERI**

C | 6-1 | 195 | L/R | Sr. | Macclenny, Fla. | Bishop John J. Snyder HS | Notre Dame

SEASON HIGHS

H: 2, vs. Bryant, 2/16

2B: -

3B: -

HR: -

R: 1, vs. Bryant, 2/16 RBI: 1, vs. Bryant, 2/16

SB: -

CAREER HIGHS

H: 3, 3 times, last at UAB, 3/5/23

2B: 1, 6 times, last vs. Virginia, 4/23/23

3B: 1, 3 times, last vs. Northwestern, 4/4/23

HR: 1, 6 times, last at Pittsburgh, 4/6/23

R: 3, at Pittsburgh, 4/7/23

RBI: 3, at Pittsburgh 4/6/23

SB: 1, 3 times, last vs. Butler, 3/28/23

Prior to UCF

- Played his freshman, sophomore and junior seasons at Notre Dame
- Played in 44 games and made 36 starts for the Irish as a junior
- Posted an impressive .994 fielding percentage and threw out 9 would-be base stealers
- Recorded four multi-hit games and six multi-RBI outings
- Played in 26 games and made 17 starts during his sophomore season
- Finished the year with 10 runs, 17 hits, 3 2B, 2 HR, 11 RBI and slashed .266/.333/.438
- Hit his first career home run in the 8-1 win over Clemson (4/9/22)

- Played in 13 games and made eight starts during his freshman season

- Finished the season with 3 runs, 6 hits and slashed .261/.346/.261
- Prepped at Bishop John J. Snyder High School
- 2018 and 2019 Under Armour/Perfect Game Preseason All-American
- 2019 All-Coast First Team
- 2019 Perfect Game Junior National Showcase
- 2019 Defensive MVP
- 2020 High school district player of the year
- Participated in the 2019-20 Perfect Game National Showcase
- Graduated from Notre Dame in the fall of 2023

CAREER STATS

Year	avg	gp-gs	ab	r	h	2b	3b	hr	rbi	tb	slg%	bb	hbp	S0	gdp	ob%	sf	sh	sb-att	po	а	е	fld%
2021*	.261	13-8	23	3	6	0	0	0	1	6	.261	1	2	4	0	.346	0	0	1-1	60	5	0	1.000
2022*	.266	26-17	64	10	17	3	1	2	11	28	.438	5	2	14	0	.333	1	0	1-1	175	29	1	.995
2023*	.208	44-36	125	18	26	3	2	4	18	45	.360	18	4	36	0	.327	0	3	1-1	317	27	2	.994
2024	.500	1-1	4	1	2	0	0	0	1	2	.500	1	0	0	0	.600	0	0	0-0	13	1	0	1.000
TOTAL	.500	1-1	4	1	2	0	0	0	1	2	.500	1	0	0	0	.600	0	0	0-0	13	1	0	1.000
All*	.236	84-62	216	32	51	6	3	6	31	81	.375	25	8	54	0	.336	1	3	3-3	565	62	3	.995

ANDREW **BRAIT**

INF | 5-8 | 185 | R/R | R-Sr. | Melbourne, Fla. | Viera HS

SEASON HIGHS

H: 3, vs. Bryant, 2/16

2B: -3B:-

HR: -

R: 2, vs. Bryant, 2/16

RBI:

CAREER HIGHS

H: 4, at Clemson, 2/25/23

2B: 2, 2 times, last vs. Maryland, 3/24/23 3B: 1, 3 times, last vs. Tulane, 5/5/23

HR: 1, 3 times, last vs. Cincinnati, 5/23/23

R: 3, 2 times, last at Troy, 3/28/21

RBI: 4, 3 times, last vs. Wichita State, 5/18/23

SB: 1, 10 times, last at Tulane, 5/7/23

R-Junior (2023)

- Recorded 19 multi-hit games, four with 3 or more hits
- Led the team with 3 triples
- Had a team-leading three games with 4 RBI
- His first career home run was a go-ahead grand slam vs. Dartmouth (3/18/23)
- Was the lone player to start all 59 games on the season

R-Sophomore (2022)

- Missed the majority of the season due to injury, returned in the final regular season series against Cincinnati (5/19)

Sophomore (2021)

- Appeared in 37 games, starting 36
- Drove in a season-high two RBIs twice, both against Memphis (5/1 and 5/27)

Freshman (2020)

- Notched his first collegiate RBI on Opening Weekend against Siena (2/15/21)

- Ranked nationally No. 500 high school senior (2019) by Perfect Game
- Earned Viera High School MVP

CAREER STATS																							
Year	avg	gp-gs	ab	r	h	2b	3b	hr	rbi	tb	slg%	bb	hbp	SO	gdp	ob%	sf	sh	sb-att	ро	а	е	fld%
2020	.226	15-9	31	5	7	0	0	0	3	7	.226	6	1	11	0	.368	0	1	2-4	11	21	1	.970
2021	.256	37-36	121	19	31	2	0	0	12	33	.273	15	5	32	4	.357	2	1	2-2	22	75	11	.898
2022	.200	4-1	5	0	1	1	0	0	1	2	.400	1	0	0	1	.286	1	0	0-0	0	0	0	.000
2023	.286	59-59	227	44	65	14	3	3	38	94	.414	30	9	60	2	.384	5	7	6-7	44	107	10	.938
2024	.600	1-1	5	2	3	0	0	0	0	3	.600	0	0	1	0	.600	0	0	0-0	0	1	0	1.000
TOTAL	.275	116-106	389	70	107	17	3	3	54	139	.357	52	15	104	7	.375	8	9	10-13	77	204	22	.927
W																							
The second second		 12	8	D	YL	1A.	1	XII	ИC														

C | 6-2 | 200 | L/R | Jr. | Delray Beach, Fla. | American Heritage Delray | North Carolina

SEASON HIGHS

H:

2B:

3B:

HR: R:

RBI:

SB:

CAREER HIGHS

H: 1, 3 times, last vs. Iowa (6/4/23)

2B: 1, 2 times, last vs. lowa (6/4/23)

3B: -

HR: -

R: 1, at Clemson (5/18/23)

RBI: 2, vs. Iowa (6/4/23)

SB: -

Prior to UCF

- Attended the University of North Carolina at Chapel Hill for the 2022 and 2023
- Slashed .250/.417/.438 in 2023
- Played 12 games and made one start for the Tar Heels in 2023
- Recorded a two-run double in NCAA Regional play against Iowa
- Didn't see playing time in the 2022 campaign
- A four-year letter winner at American Heritage Delray
- 2021 Rawlings/Perfect Game Preseason All-Florida Region Second Team
- 2020 and 2019 Rawlings/Perfect Game All-America Underclassman Honorable

Mention

- Participated in the 2020 Perfect Game National Showcase
- A two-time All-County performer
- Helped American Heritage win three district titles and one regional championship
- His father, Brad King, also played baseball at UCF from 1994-1996 (C/OF)
- His dad, Brad, was drafted in the 17th Round in 1996 by the Chicago Cubs, He then went on to play 10 years of professional baseball (MiLB and Independent

CAREER STATS

<u>Year</u>	avg gp-gs	ab	r	h	2b	3b	hr	rbi	tb	slg%	bb	hbp	SO	gdp	ob%	sf	sh	sb-att	ро	а	е	fld%
2023*	.250 12-1	12	1	3	2	0	0	3	5	.417	3	1	2	0	.438	0	0	0-0	26	1	0	1.000
All*	.250 12-1	12	1	3	2	0	0	3	5	.417	3	1	2	0	.438	0	0	0-0	26	1	0	1.000

* Statistics from prior team/school



29 ANTHONY CALABRO

OF | 6-0 | 190 | R/R | R-Sr. | Jacksonville, Fla. | Bishop Kenny | West Georgia/South Georgia St.

ı	SEASON HIGHS	C
	H:	H
	2B:	2
	3B:	3E
	HR:	Н
	R:	R:
	RBI:	R
ı	SB:	SI

Prior to UCF

- Played the 2022 and 2023 seasons at the University of West Georgia (NCAA DII) in Carrollton, Ga., and the 2020 and 2021 campaigns at South Georgia State College (NJCAA) in Douglas, Ga.
- A 2023 All-American (Rawlings/ABCA, NCBWA, CCA) and a 2023 First Team All-Region and All-District performer
- Two-time First Team All-Conference performer (2022 & 2023)
- Led West Georgia and his conference in 2023 with a .418 bating average. Also belted out 14 HRs, 10 2Bs, 2 3Bs, 57 RBIs and 65 Runs. Slashed .418/.500/.725.
- In his two years at West Georgia, he talllied 43 extra-base hits (22 HRs, 17 2Bs,

CAREER HIGHS

H: 2B: 3B: HR: R: RBI: SB:

- 4 3Bs) and 99 RBIs. Also played and started all 93 games in his two seasons for the Wolves
- Hit .310 as a freshman during the Covid-shortened 2020 season at South Georgia State and followed that up by slashing .323/.431/.594 in 2021 with 14 extra-base knocks, 30 RBIs, 22 runs scored and 10 stolen bases
- Prepped at Bishop Kenny High School in Jacksonville, Fla.
- A 2019 All-Region selection and a 2019 Offensive MVP

CAREER STATS

*His prior stats were at Div. II and NJCAA level

<u>Year</u>	avg	gp-gs	ab	r	h	2b	3b	hr	rbi	tb	slg%	bb	hbp	SO	gdp	ob%	sf	sh	sb-att	ро	а	е	fld%
2024	.000	1-0	0	0	0	0	0	0	0	0	.000	0	0	0	0	.000	0	0	0-0	0	0	0	.000
TOTAL	.000	1-0	0	0	0	0	0	0	0	0	.000	0	0	0	0	.000	0	0	0-0	0	0	0	.000



32 CARTER WHITE

INF | 6-2 | 200 | L/R | Fr. | Naples, Fla. | Saint John Neumann HS

SEASON HIGHS	CAREER HIGHS
H:	H:
2B:	2B:
3B:	3B:
HR:	HR:
R:	R:
RBI:	RBI:
CD	CD

Prior to UCF

- Prepped at St. John Neumann Catholic High School in Naples Fla.
- Two-time Florida Player of the Year finalist and a two-time offensive player of the year
- Posted a .360-plus batting average over his sophomore, junior and senior seasons
- Helped lead his team to a pair of state appearances
- Helped his team to four consecutive district championships and reach the state finals in both 2021 and 2023
- Selected to the All-Tournament team for each summer tournament and invited

to the East Coast Pro, PG National and Diamond Club

- Plans to major in Business at UCF

42 KEANO **SUAREZ**

C | 5-10 | 205 | R/R | Sr. | Apopka, Fla. | Lake Brantley HS

SEASON HIGHS

H:

2B:

3B:

HR:

R:

RBI:

CAREER HIGHS

H: 1, vs. Siena, 2/19/23

2B: 1, 2 times, last at Tennessee, 4/7/23

3B: 1, vs. Seton Hall, 3/12/22

HR: 1, at Tennessee, 4/7/23

R: 1, 6 times, last vs. LSU 6/25/23

RBI: 4, at Tennessee, 4/7/23

SB: 1, vs. Georgia State, 2/26/23

Junior (2023)

- Played in seven games and went 1-for-9 offensively with a 2B, 2 RBI, 1 run
- Recorded first hit opening weekend against Siena, driving in two runs for the mercy-rule walk-off victory (2/19)

Springs, Fla.

- Favorite baseball memory is winning the 2011 Dixie Youth World Series
- Favorite MLB team is the New York Yankees
- Majoring in Integrated Business at UCF

Prior to UCF

- Played club baseball at UCF for his freshman and sophomore years before joining the UCF baseball team for his junior campaign in 2023
- Was a three-year letter winner at Lake Brantley High School in Altamonte

CAREER STATS

Year	avg gp-gs	ab	r h	2b	3b	hr	rbi	tb	slg%	bb h	nbp	so go	lp ob%	sf	sh	sb-att	ро	а	е	fld%
2023	.111 7-0	9	1 1	1	0	0	2	2	.222	0	0	3	0 .111	0	0	0-0	13	1	1	.933
TOTAL	.111 7-0	9	1 1	1	0	0	2	2	.222	0	0	3	0 .111	0	0	0-0	13	1	1	.933



43 MATT **PREVESK**

OF | 6-3 | 210 | L/R | Jr. | Apopka, Fla. | Apopka HS

SEASON HIGHS

H: 1, vs. Bryant, 2/16

2B: 3B:

R: 1, vs. Bryant, 2/16

RBI:

SB:

CAREER HIGHS

H: 2, at Tennessee, 4/7/23

2B: 1, vs. Siena, 2/19/23

3B: -

HR: -

R: 1, vs. Siena, 2/17/23

RBI: 2, vs. Siena, 2/19/23

SB: -

Prior to UCF

- Played both his freshman and sophomore seasons at the University of Florida
- Slashed .263/.333/.386 with one homer, one triple, two doubles, 10 RBI, six runs and one steal across 57 at bats in his two years in Gainesville
- Saw action in 35 career games while making 11 starts in the outfield and at designated hitter
- Finished with a perfect 1.000 fielding percentage over 16 defensive chances in
- Batted .286/.311/.405 in 42 at bats in 2023 with one homer, two doubles, nine RBIs and five runs scored

- Helped Florida to a runner-up finish at the College World Series in 2023 - His mom. Christine, was a four-year letterwinner in track & field at Kent State
- Plans to major in Communications at UCF

Year	avg	gp-gs	ab	r	h	2b	3b	hr	rbi	tb	slg%	bb	hbp	S0	gdp	ob%	sf	sh	sb-att	ро	а	е	fld%
2022*	.200	13-4	15	1	3	0	1	0	1	5	.333	4	1	7	0	.381	1	0	1-2	1	0	0	1.000
2023*	.286	22-7	42	5	12	2	0	1	9	17	.405	2	0	11	1	.311	1	0	0-0	15	0	0	1.000
2024	.200	1-1	5	1	1	0	0	0	0	1	.200	0	0	3	0	.200	0	0	0-0	0	0	0	.000
TOTAL	.200	1-1	5	1	1	0	0	0	0	1	.200	0	0	3	0	.200	0	0	0-0	0	0	0	.000
All*	.258	36-12	62	7	16	2	1	1	10	23	.371	6	1	21	1	.324	2	0	1-2	16	0	0	1.000

^{*} Statistics from prior team/school

44 ANDREW **SUNDEAN**

C | 6-5 | 210 | R/R | Jr. | Lakeland, Fla. | McKeel Academy of Technology



H: 3, vs. Bryant, 2/16

2B: 1, vs. Bryant, 2/16

3B: -

HR: -

R: 1, vs. Bryant, 2/16

RBI: 3, vs. Bryant, 2/16

BB: -SB: -

Sophomore (2023)

- Tabbed First Team All-AAC
- His 16 home runs tied for 2nd on the team and 6th in single-season homers in program history
- Tied atop the team in multi-RBI games with 15, nine of which were for 3+ RBI
- Second on the team in multi-hit games with 21, seven of them with 3 hits
- Started all 52 games he appeared in, missing the first 7 games due to injury

Freshman (2022)

- Named Collegiate Baseball Freshman All-American and Second Team All-AAC

CAREER HIGHS

H: 3, 10 times, last at USF, 4/21/23

2B: 2, 2 times, last at Memphis, 5/27/22

3B: -

HR: 2, at Stetson, 4/11/23

RBI: 4, 2 times, last vs. Florida State, 3/14/23

R: 3, vs. Stetson 4/18/23

BB: 2, 3 times, last vs. Houston, 4/30/23

SB: -

- Set AAC Tournament record with 5 doubles

- Blasted his second home run of the season at Memphis, part of a 10-run first inning for the Knights (4/12).
- First-career home run against USF (4/3).
- Recorded first multi-hit game against UNCG (3/19).
- Recorded first collegiate hit and RBI against Siena (2/20).

Prior to LICE

- Attended McKeel Academcy of Technology in Lakeland, Fla.

CAREER STATS

Year	avg	gp-gs	ab	r	h	2b	3b	hr	rbi	tb	slg%	bb	hbp	SO	gdp	ob%	sf	sh	sb-att	ро	а	е	fld%
2022	.348	43-37	135	25	47	13	0	5	33	75	.556	2	18	16	1	.429	1	3	0-0	257	24	2	.993
2023	.340	52-52	203	32	69	10	0	16	54	127	.626	17	15	36	7	.428	1	0	0-0	78	4	0	1.000
2024	.400	1-1	5	1	2	1	0	0	3	3	.600	0	0	1	0	.400	0	0	0-0	0	0	0	.000
TOTAL	.344	96-90	343	58	118	24	0	21	90	205	.598	19	33	53	8	.428	2	3	0-0	335	28	2	.995



45 MATT **CEDARBURG**

UTL | 6-0 | 170 | R/R | R-Sr. | Fort Myers, Fla. | Bishop Verot HS | Southern Miss

SEASON HIGHS

H:

2B: 3B:

HR:

R:

RBI:

SB:

CAREER HIGHS

H: 2, 8 times, last vs. East Carolina, 5/26/23

2B: 1, 5 times, last vs. South Florida, 5/25/23

3B: 1, vs. Siena, 2/19/23

HR: 1, 2 times, last at Tulane, 5/7/23

R: 2, 3 times, last vs. Wichita State, 5/18/23

RBI: 3, at Tulane, 5/7/23

SB: 1, 3 times, last vs. East Carolina, 5/26/23

R-Junior (2023)

- Slashed an impressive .395/.457/.526 in AAC play, leading the team in average and on-base percentage in conference games
- Hit first home run as a Knight at Stetson (4/11). Also his first two-hit, two-run, and two-RBI game
- Notched three RBI at Tulane (May 7), going 2-4 with two runs, a double and a home run
- Had eight multi-hit games, including two in the AAC Tournament

Prior to UCF

- Attended Southern Miss (2022) and College of Central Florida (2019-2021)
- Appeared in all but one of the Patriots' 52 games as a R-So. in 2021
- Slashed .379/.464/.575 with 81 hits. 52 runs. 49 RBI and 15 stolen bases in 2021
- Ranked in the top 100 for multiple statistical categories: 214 At Bats (19th), 81 Hits (21st), 252 Plate Appearances (28th) and 123 Total Bases (80th) in 2021
- Named to Perfect Game's Top 100 JUCO Prospect List, Perfect Game's Top 500 High School Prospect list and recognized as the 17th best third baseman in Fla.
- Father played college baseball at Florida Southern and works as an MLB scout for the Colorado Rockies

							9	CAR	EEF	R ST	ATS								*Stats	from pre	vious	team	/school
Year	avg	gp-gs	ab	r	h	2b	3b	hr	rbi	tb	slg%	bb	hbp	S0	gdp	ob%	sf	sh	sb-att	ро	а	е	fld%
2022*	.000	8-1	8	1	0	0	0	0	0	0	.000	2	0	4	0	.200	0	0	0-0	0	0	0	.000
2023	.315	40-17	92	16	29	5	1	2	11	42	.457	9	2	24	1	.381	2	1	3-3	31	7	1	.974
2024	.000	1-0	0	0	0	0	0	0	0	0	.000	0	0	0	0	.000	0	1	0-0	0	0	0	.000
TOTAL	.315	41-17	92	16	29	5	1	2	11	42	.457	9	2	24	1	.381	2	2	3-3	31	7	1	.974
All*	.290	49-18	100	17	29	5	1	2	11	42	.420	11	2	28	1	.365	2	2	3-3	31	7	1	.974

2024 STATISTICS - OVERALL

2024 UCF Baseball Overall Statistics for UCF (as of Feb 16, 2024) (All games Sorted by Batting avg)

Record: 1-0 Home: 1-0 Away: 0-0 Big 12: 0-0

Player	avg	gp-gs	ab	r	h	2b	3b	hr	rbi	tb	slg%	bb	hp	so	gdp	ob%	sf	sh	sb-att	ро	а	e fld%
26 Brait, Andrew	.600	1-1	5	2	3	0	0	0	0	3	.600	0	0	1	0	.600	0	0	0-0	0	1	0 1.000
13 Zyska, Jack	.600	1-1	5	3	3	1	0	1	2	7	1.400	0	0	0	0	.600	0	0	0-0	4	0	0 1.000
25 Neri, Danny	.500	1-1	4	1	2	0	0	0	1	2	.500	1	0	0	0	.600	0	0	0-0	13	1	0 1.000
5 Kluska, Mikey	.500	1-1	4	1	2	0	0	0	2	2	.500	0	0	0	0	.500	0	1	0-0	0	0	0 .000
44 Sundean, Andrew	.400	1-1	5	1	2	1	0	0	3	3	.600	0	0	1	0	.400	0	0	0-0	0	0	0 .000
6 Estrella, Andrew	.333	1-1	3	2	1	1	0	0	0	2	.667	1	0	2	0	.500	0	0	0-0	3	0	0 1.000
3 Boedicker, Lex	.250	1-1	4	1	1	0	0	0	2	1	.250	1	0	0	0	.400	0	0	1-1	4	1	0 1.000
43 Prevesk, Matt	.200	1-1	5	1	1	0	0	0	0	1	.200	0	0	3	0	.200	0	0	0-0	0	0	0 .000
1 Nessler, AJ	.000	1-1	3	0	0	0	0	0	0	0	.000	0	1	1	0	.250	0	0	0-0	1	0	0 1.000
																				1		
24 Calise, Braden	.000	1-0	0	0	0	0	0	0	1	0	.000	0	0	0	0	.000	1	0	0-0	1	2	0 1.000
45 Cedarburg, Matt	.000	1-0	0	0	0	0	0	0	0	0	.000	0	0	0	0	.000	0	1	0-0	0	0	0 .000
29 Calabro, Anthony	.000	1-0	0	0	0	0	0	0	0	0	.000	0	0	0	0	.000	0	0	0-0	0	0	0 .000
Totals	.395	1	38	12	15	3	0	1	11	21	.553	3	1	8	0	.442	1	2	1-1	27	5	0 1.000
Opponents	.366	1	41	11	15	3	1	2	11	26	.634	1	0	13	0	.381	0	0	3-4	24	10	3 .919

LOB - Team (9), Opp (4).

(All games Sorted by Earned run avg)

Player	era	w-l	app gs	сg	sho	sv	ip	h	r	er	bb	so	2b	3b	hr	b/avg	wp	hp	bk s	sfa	sha_
8 Centala, Chase	0.00	0-0	1 0	0	0/0	1	1.0	0	0	0	0	1	0	0	0	.000	0	0	0	0	0
37 Vespi, Ben	6.75	0-0	1 1	0	0/0	0	4.0	5	3	3	1	6	1	0	0	.294	0	0	0	0	0
55 Galvan, Alex	9.00	1-0	1 0	0	0/0	0	2.0	3	2	2	0	2	1	0	1	.375	0	0	0	0	0
30 Kramer, Kyle	13.50	0-0	1 0	0	0/0	0	2.0	4	3	3	0	4	1	1	0	.400	1	0	0	0	0
23 Bauer, Spencer	99.00	0-0	1 0	0	0/0	0	0.0	3	3	3	0	0	0	0	1	1.000	0	0	0	0	0
Totals	11.00	1-0	1 1	0	0/0	1	9.0	15	11	11	1	13	3	1	2	.366	1	0	0	0	0
Opponents	12.38	0-1	1 1	0	0/0	0	8.0	15	12	11	3	8	3	0	1	.395	2	1	0	1	2

PB - Team (0), Opp (1). SBA/ATT - Neri, D (3-4), Vespi, B (2-2), Kramer, K (1-1), Galvan, A (0-1).

2023 STATTSTTCS - OUERALL

2023 UCF BASEBALL Overall Statistics for UCF (as of May 26, 2023) (All games Sorted by Batting avg)

Record: 33-26 Home: 21-13 Away: 11-11 Neutral: 1-2 AAC: 12-12

Player	avg	gp-gs	ab	r	h	2b	3b h	r rl	oi tb	slg%	bb l	hp	so	gdp	ob%	sf	sh	sb-att	ро	а	е	fld%
40 McCabe, Ben	.371	59-59	224	63	83	15	0 19	5	1 155	.692	17 2	23	59	1	.466	0	2	6-7	453	47	4	.992
44 Sundean, Andrew	.340	52-52	203	32	69	10	0 1	5 5	4 127	.626	17	15	36	7	.428	1	0	0-0	78	4	0	1.000
17 Romano, Nick	.319	57-57	216	41	69	12	1 10) 4	1 113	.523	23	8	36	6	.402	2	1	1-1	402	22	6	.986
26 Brait, Andrew	.286	59-59	227	44	65	14	3 3	3	8 94	.414	30	9	60	2	.384	5	7	6-7	44	107	10	.938
10 Plumlee, John Rhys	.286	58-58	196	43	56	11	1 10) 3	2 99	.505	17	15	59	1	.384	1	8	18-23	93	1	4	.959
3 Boedicker, Lex	.266	57-55	207	39	55	10	0 1	5 4	6 113	.546	21	7	59	3	.352	1	1	3-3	102	3	2	.981
1 Faurot, Drew	.252	58-57	210	41	53	9	0 1	5 5	1 107	.510	26	5	78	4	.341	5	0	5-8	65	124	17	.917
6 Josten, Tom	.249	58-58	201	59	50	13	0 13	3	9 102	.507	40	14	65	2	.406	1	0	5-5	86	80	5	.971
45 Cedarburg, Matt	.315	40-17	92	16	29	5	1 2	2 1	1 42	.457	9	2	24	1	.381	2	1	3-3	31	7	1	.974
22 Russo, Cole	.253	40-31	99	15	25	6	1 2	2 1	4 39	.394	16	6	30	4	.385	1	0	0-1	91	53	3	.980
2 Robinson, Corey	.200	48-14	70	16	14	3	0 ()	4 17	.243	8	3	20	0	.309	0	3	5-6	42	0	1	.977
7 Pettay, Greg	.154	16-3	13	3	2	0	0 ()	0 2	.154	7	0	3	0	.450	0	1	1-1	2	9	2	.846
5 Shannon, Brady	.149	25-9	47	4	7	0	0 2	2	5 13	.277	3	1	25	1	.216	0	0	2-2	22	0	2	.917
42 Keano Suarez	.111	7-0	9	1	1	1	0 ()	2 2	.222	0	0	3	0	.111	0	0	0-0	13	1	1	.933
4 Taylor, Ryan	.063	26-2	16	2	1	0	0 :	L	1 4	.250	3	1	9	0	.250	0	1	0-0	8	12	0	1.000
Totals	.285	59	2038	422	580	109	7 10	38	9 1030	.505	237 1	10	569	32	.386	19	25	56-68	1556	525	72	.967
Opponents	.273	59	2040	403	557	104	14 7	5 37	1 914	.448	248	81	603	39	.371	18	27	61-81	1527	474	59	.971

LOB - Team (480), Opp (455). DPs turned - Team (45), Opp (43). IBB - Team (3), N. Romano 1, B. McCabe 1, A. Sundean 1, Opp (8). Picked off - J. Rhys Plum 3, L. Boedicker 1, D. Faurot 1, A. Brait 1.

(All games Sorted by Earned run avg)

Player	era	w-l	app gs	сg	sho	sv	ip	h	r	er	bb	so	2b	3b	hr l	b/avg	wp	hp	bk s	sfa s	sha
19 Gomez, Ruddy	5.25	6-3	15 15	0	0/0	0	72.0	83	53	42	22	78	15	3	9	.280	10	11	0	3	3
28 Marlowe, Jacob	5.64	3-6	19 8	0	0/0	0	60.2	70	41	38	12	41	11	4	9	.282	3	8	0	1	3
16 Stagliano, Dom	6.54	4-5	19 8	0	0/0	0	64.2	79	54	47	17	70	17	1	8	.294	5	6	0	1	4
21 Victor, Najer	2.88	3-1	23 1	0	0/1	1	34.1	27	15	11	13	50	9	2	3	.218	5	0	1	1	0
30 Kramer, Kyle	3.96	6-2	27 0	0	0/1	8	38.2	27	18	17	16	60	5	0	5	.200	1	7	0	1	3
33 Leiter, Cameron	4.92	3-2	15 14	0	0/0	0	56.2	53	33	31	41	80	7	1	8	.254	7	2	1	1	3
8 Centala, Chase	5.45	2-2	17 3	0	0/0	1	33.0	39	32	20	13	37	3	0	6	.285	5	4	1	0	3
35 Vieira, Nick	5.86	1-1	17 1	0	0/0	1	27.2	30	20	18	15	32	7	0	5	.278	3	11	0	1	2
31 Castellano, Dominic	6.48	1-1	16 1	0	0/1	0	25.0	31	20	18	8	29	7	1	2	.316	3	6	0	1	1
39 Crain, Cameron	6.65	1-0	18 2	0	0/0	0	23.0	14	19	17	27	25	3	0	4	.175	2	5	2	2	1
11 Balzer, Julian	6.75	1-1	9 0	0	0/0	0	10.2	11	10	8	8	17	1	1	1	.268	1	1	0	1	1
37 Vespi, Ben	7.20	2-2	11 6	0	0/0	0	30.0	38	31	24	12	35	6	0	8	.311	1	3	0	2	2
34 Sosnowski, Kris	7.71	0-0	12 0	0	0/0	0	11.2	16	15	10	7	13	4	0	3	.333	1	3	0	1	0
32 Chappell, Zach	7.83	0-0	21 0	0	0/1	1	23.0	32	28	20	17	27	7	1	2	.337	7	8	0	2	1
12 Austin, Zack	14.73	0-0	10 0	0	0/1	0	7.1	7	13	12	17	9	2	0	2	.241	10	4	0	0	0
25 Lepkoske, Nolan	27.00	0-0	2 0	0	0/0	0	0.1	0	1	1	3	0	0	0	0	.000	0	2	0	0	0
Totals	5.80	33-26	59 59	0	1/1	12	518.2	557	403	334	248	603	104	14	75	.273	64	81	5	18	27
Opponents	6.65	26-33	59 59	0	2/2	9	509.0	580	422	376	237	569	109	7	109	.285	73	110	3	19	25

2024 HITTING LEADERS - OVERALL

		-			
Batting avg		Slugging pct		On base pct	
1. 26 Brait, Andrew	.600	1. 13 Zyska, Jack	1.400	1. 13 Zyska, Jack	.600
13 Zyska, Jack	.600	6 Estrella, Andrew	.667	26 Brait, Andrew	.600
3. 25 Neri, Danny	.500	3. 44 Sundean, Andrew	.600	25 Neri, Danny	.600
5 Kluska, Mikey	.500	26 Brait, Andrew	.600	4. 5 Kluska, Mikey	.500
5. 44 Sundean, Andrew	.400	5. 5 Kluska, Mikey	.500	6 Estrella, Andrew	.500
Runs scored		Hits		Runs batted in	
1. 13 Zyska, Jack	3	1. 13 Zyska, Jack	3	1. 44 Sundean, Andrew	3 2 2 2 1
2. 6 Estrella, Andrew	2	26 Brait, Andrew	3	2. 3 Boedicker, Lex	2
26 Brait, Andrew 4. 5 tied at	2 1	3. 44 Sundean, Andrew	2 2	13 Zyska, Jack	2
4. 5 tieu at	1	25 Neri, Danny 5 Kluska, Mikey	2	5 Kluska, Mikey 5. 2 tied at	1
		5 Kluska, Mikey	۷	J. Z tieu at	_
Doubles		Triples		Home runs	
1. 44 Sundean, Andrew	1	Tiples		1. 13 Zyska, Jack	1
6 Estrella, Andrew	$\bar{1}$			1. 10 1/0.ta/ 5acit	_
13 Zyska, Jack	$\bar{1}$				
Total bases		Walks		Hit by pitch	
1. 13 Zyska, Jack	7	 3 Boedicker, Lex 	1	 1 Nessler, AJ 	1
2. 26 Brait, Andrew	3	25 Neri, Danny	1		
44 Sundean, Andrew	3 2	6 Estrella, Andrew	1		
4. 3 tied at	2				
Sac bunts		Sac flies		Stolen bases	
1. 45 Cedarburg, Matt	1	1. 24 Calise, Braden	1	1. 3 Boedicker, Lex	1
5 Kluska, Mikey	1	1. 24 Canse, Braden	_	1. 5 Boculeker, Lex	_
5 mashay micy	-				
Caught stealing		Steal attempts		Stolen base pct	
		 3 Boedicker, Lex 	1	 3 Boedicker, Lex 	1.000
Strikeouts		Grounded into DP		Total plate appearances	
1. 43 Prevesk, Matt	3			1. 7 tied at	5
2. 6 Estrella, Andrew	3 2				
1 Nessler, AJ	1				
44 Sundean, Andrew	1				
26 Brait, Andrew	1				
At bats	Е	Games played	4	Game starts	1
1. 43 Prevesk, Matt	5	1. 12 tied at	1	1. 9 tied at	1
13 Zyska, Jack 26 Brait, Andrew	5				
44 Sundean, Andrew	5 5 5 4				
5. 3 tied at	4				
	•				
Games as sub					
1. 24 Calise, Braden	1				
45 Cedarburg, Matt	1				
29 Calabro, Anthony	1				

2024 PITCHING LEADERS - OVERALL

Earned run avg		Opposing bat avg		Won-loss pct	
1. 8 Centala, Chase	0.00	1. 8 Centala, Chase	.000	1. 55 Galvan, Alex	1.000
2. 37 Vespi, Ben	6.75	2. 37 Vespi, Ben	.294	2. 8 Centala, Chase	.000
3. 55 Galvan, Alex	9.00	3. 55 Galvan, Alex	.375	37 Vespi, Ben	.000
4. 30 Kramer, Kyle	13.50	4. 30 Kramer, Kyle	.400	30 Kramer, Kyle	.000
Wins		Losses		Saves	
1. 55 Galvan, Alex	1			 8 Centala, Chase 	1
Innings pitched		Batters struck out		Appearances	
1. 37 Vespi, Ben	4.0	1. 37 Vespi, Ben	6	1. 8 Centala, Chase	1
2. 55 Galvan, Alex	2.0	2. 30 Kramer, Kyle	4	55 Galvan, Alex	1
30 Kramer, Kyle	2.0	3. 55 Galvan, Alex	2	23 Bauer, Spencer	1
	1.0	4. 8 Centala, Chase	1		1
4. 8 Centala, Chase	1.0	4. 6 Centala, Chase	1	37 Vespi, Ben	
				30 Kramer, Kyle	1
		6 6 1			
Games started	-	Games finished		Games in relief	
1. 37 Vespi, Ben	1	 8 Centala, Chase 	1	 8 Centala, Chase 	1
				55 Galvan, Alex	1
				30 Kramer, Kyle	1
				23 Bauer, Spencer	1
				• •	
Wild pitches		Balks		Hit batters	
1. 30 Kramer, Kyle	1				
2. 55	_				
Intentional BB allowed		Runners picked off		Batters SO out looking	·
Intentional BB allowed		Runners picked off		Batters SO out looking 1. 37 Vespi, Ben	1
Intentional BB allowed		Runners picked off			1
Intentional BB allowed		Runners picked off			1
Intentional BB allowed		Runners picked off			1
Intentional BB allowed		Runners picked off			1
Intentional BB allowed		Runners picked off			1
Intentional BB allowed Sac bunts allowed				1. 37 Vespi, Ben	1
		Runners picked off Sac flies allowed		37 Vespi, Ben Hits allowed	
				1. 37 Vespi, Ben Hits allowed 1. 8 Centala, Chase	0
				Hits allowed 1. 8 Centala, Chase 2. 55 Galvan, Alex	0 3
				Hits allowed 1. 8 Centala, Chase 2. 55 Galvan, Alex 3. 30 Kramer, Kyle	0 3 4
				Hits allowed 1. 8 Centala, Chase 2. 55 Galvan, Alex	0 3
				Hits allowed 1. 8 Centala, Chase 2. 55 Galvan, Alex 3. 30 Kramer, Kyle	0 3 4
Sac bunts allowed		Sac flies allowed		Hits allowed 1. 8 Centala, Chase 2. 55 Galvan, Alex 3. 30 Kramer, Kyle 4. 37 Vespi, Ben	0 3 4
Sac bunts allowed Runs allowed		Sac flies allowed Earned runs allowed		Hits allowed 1. 8 Centala, Chase 2. 55 Galvan, Alex 3. 30 Kramer, Kyle 4. 37 Vespi, Ben Walks allowed	0 3 4 5
Sac bunts allowed Runs allowed 1. 8 Centala, Chase	0	Sac flies allowed Earned runs allowed 1. 8 Centala, Chase	0	Hits allowed 1. 8 Centala, Chase 2. 55 Galvan, Alex 3. 30 Kramer, Kyle 4. 37 Vespi, Ben Walks allowed 1. 8 Centala, Chase	0 3 4 5
Runs allowed 1. 8 Centala, Chase 2. 55 Galvan, Alex	2	Earned runs allowed 1. 8 Centala, Chase 2. 55 Galvan, Alex	2	Hits allowed 1. 8 Centala, Chase 2. 55 Galvan, Alex 3. 30 Kramer, Kyle 4. 37 Vespi, Ben Walks allowed 1. 8 Centala, Chase 55 Galvan, Alex	0 3 4 5
Sac bunts allowed Runs allowed 1. 8 Centala, Chase	2 3	Earned runs allowed 1. 8 Centala, Chase 2. 55 Galvan, Alex 3. 30 Kramer, Kyle	2 3	Hits allowed 1. 8 Centala, Chase 2. 55 Galvan, Alex 3. 30 Kramer, Kyle 4. 37 Vespi, Ben Walks allowed 1. 8 Centala, Chase	0 3 4 5
Runs allowed 1. 8 Centala, Chase 2. 55 Galvan, Alex	2	Earned runs allowed 1. 8 Centala, Chase 2. 55 Galvan, Alex	2	Hits allowed 1. 8 Centala, Chase 2. 55 Galvan, Alex 3. 30 Kramer, Kyle 4. 37 Vespi, Ben Walks allowed 1. 8 Centala, Chase 55 Galvan, Alex	0 3 4 5
Runs allowed 1. 8 Centala, Chase 2. 55 Galvan, Alex 3. 30 Kramer, Kyle	2 3	Earned runs allowed 1. 8 Centala, Chase 2. 55 Galvan, Alex 3. 30 Kramer, Kyle	2 3	Hits allowed 1. 8 Centala, Chase 2. 55 Galvan, Alex 3. 30 Kramer, Kyle 4. 37 Vespi, Ben Walks allowed 1. 8 Centala, Chase 55 Galvan, Alex 30 Kramer, Kyle	0 3 4 5
Runs allowed 1. 8 Centala, Chase 2. 55 Galvan, Alex 3. 30 Kramer, Kyle	2 3	Earned runs allowed 1. 8 Centala, Chase 2. 55 Galvan, Alex 3. 30 Kramer, Kyle	2 3	Hits allowed 1. 8 Centala, Chase 2. 55 Galvan, Alex 3. 30 Kramer, Kyle 4. 37 Vespi, Ben Walks allowed 1. 8 Centala, Chase 55 Galvan, Alex 30 Kramer, Kyle	0 3 4 5
Runs allowed 1. 8 Centala, Chase 2. 55 Galvan, Alex 3. 30 Kramer, Kyle	2 3	Earned runs allowed 1. 8 Centala, Chase 2. 55 Galvan, Alex 3. 30 Kramer, Kyle 37 Vespi, Ben	2 3	Hits allowed 1. 8 Centala, Chase 2. 55 Galvan, Alex 3. 30 Kramer, Kyle 4. 37 Vespi, Ben Walks allowed 1. 8 Centala, Chase 55 Galvan, Alex 30 Kramer, Kyle	0 3 4 5
Runs allowed 1. 8 Centala, Chase 2. 55 Galvan, Alex 3. 30 Kramer, Kyle 37 Vespi, Ben Doubles allowed	2 3	Earned runs allowed 1. 8 Centala, Chase 2. 55 Galvan, Alex 3. 30 Kramer, Kyle 37 Vespi, Ben Triples allowed	2 3 3	Hits allowed 1. 8 Centala, Chase 2. 55 Galvan, Alex 3. 30 Kramer, Kyle 4. 37 Vespi, Ben Walks allowed 1. 8 Centala, Chase 55 Galvan, Alex 30 Kramer, Kyle 4. 37 Vespi, Ben Home runs allowed	0 3 4 5
Runs allowed 1. 8 Centala, Chase 2. 55 Galvan, Alex 3. 30 Kramer, Kyle 37 Vespi, Ben Doubles allowed 1. 8 Centala, Chase	2 3 3 3	Earned runs allowed 1. 8 Centala, Chase 2. 55 Galvan, Alex 3. 30 Kramer, Kyle 37 Vespi, Ben Triples allowed 1. 8 Centala, Chase	2 3 3 3	Hits allowed 1. 8 Centala, Chase 2. 55 Galvan, Alex 3. 30 Kramer, Kyle 4. 37 Vespi, Ben Walks allowed 1. 8 Centala, Chase 55 Galvan, Alex 30 Kramer, Kyle 4. 37 Vespi, Ben Home runs allowed 1. 8 Centala, Chase	0 3 4 5 0 0 0 1
Runs allowed 1. 8 Centala, Chase 2. 55 Galvan, Alex 3. 30 Kramer, Kyle 37 Vespi, Ben Doubles allowed 1. 8 Centala, Chase 2. 55 Galvan, Alex	2 3 3	Earned runs allowed 1. 8 Centala, Chase 2. 55 Galvan, Alex 3. 30 Kramer, Kyle 37 Vespi, Ben Triples allowed 1. 8 Centala, Chase 55 Galvan, Alex	2 3 3 0 0	Hits allowed 1. 8 Centala, Chase 2. 55 Galvan, Alex 3. 30 Kramer, Kyle 4. 37 Vespi, Ben Walks allowed 1. 8 Centala, Chase 55 Galvan, Alex 30 Kramer, Kyle 4. 37 Vespi, Ben Home runs allowed 1. 8 Centala, Chase 30 Kramer, Kyle	0 3 4 5 0 0 0 1
Runs allowed 1. 8 Centala, Chase 2. 55 Galvan, Alex 3. 30 Kramer, Kyle 37 Vespi, Ben Doubles allowed 1. 8 Centala, Chase 2. 55 Galvan, Alex 30 Kramer, Kyle	2 3 3 0 1 1	Earned runs allowed 1. 8 Centala, Chase 2. 55 Galvan, Alex 3. 30 Kramer, Kyle 37 Vespi, Ben Triples allowed 1. 8 Centala, Chase 55 Galvan, Alex 37 Vespi, Ben	2 3 3 0 0	Hits allowed 1. 8 Centala, Chase 2. 55 Galvan, Alex 3. 30 Kramer, Kyle 4. 37 Vespi, Ben Walks allowed 1. 8 Centala, Chase 55 Galvan, Alex 30 Kramer, Kyle 4. 37 Vespi, Ben Home runs allowed 1. 8 Centala, Chase 30 Kramer, Kyle 37 Vespi, Ben	0 3 4 5 0 0 0 0 1
Runs allowed 1. 8 Centala, Chase 2. 55 Galvan, Alex 3. 30 Kramer, Kyle 37 Vespi, Ben Doubles allowed 1. 8 Centala, Chase 2. 55 Galvan, Alex	2 3 3	Earned runs allowed 1. 8 Centala, Chase 2. 55 Galvan, Alex 3. 30 Kramer, Kyle 37 Vespi, Ben Triples allowed 1. 8 Centala, Chase 55 Galvan, Alex	2 3 3 0 0	Hits allowed 1. 8 Centala, Chase 2. 55 Galvan, Alex 3. 30 Kramer, Kyle 4. 37 Vespi, Ben Walks allowed 1. 8 Centala, Chase 55 Galvan, Alex 30 Kramer, Kyle 4. 37 Vespi, Ben Home runs allowed 1. 8 Centala, Chase 30 Kramer, Kyle	0 3 4 5 0 0 0 1

2023 STATISTICS – CONFERENCE

Record: 12-12 Home: 6-6 Away: 6-6 AAC: 12-12

Player	avg	gp-gs	ab	r	h	2b	3b	hr	rbi	tb	slg%	bb	hp	so	gdp	ob%	sf	sh	sb-att	ро	а	е	fld%
17 Romano, Nick	.319	24-24	94	19	30	6	0	4	9	48	.511	11	3	16	5	.407	0	0	1-1	147	11	1	.994
40 McCabe, Ben	.293	24-24	92	24	27	6	0	7	27	54	.587	6	12	26	1	.409	0	1	1-1	226	17	2	.992
44 Sundean, Andrew	.292	24-24	96	15	28	3	0	10	25	61	.635	5	7	23	2	.370	0	0	0-0	35	3	0	1.000
3 Boedicker, Lex	.273	23-22	88	18	24	3	0	7	19	48	.545	7	2	24	2	.340	0	1	1-1	49	2	1	.981
26 Brait, Andrew	.259	24-24	85	20	22	4	2	1	16	33	.388	18	5	28	1	.413	1	3	2-2	10	29	4	.907
10 Plumlee, John Rhys	.259	24-24	85	20	22	4	1	3	17	37	.435	8	5	28	0	.357	0	3	9-9	36	1	0	1.000
1 Faurot, Drew	.256	24-23	82	16	21	4	0	5	17	40	.488	13	1	34	1	.357	2	0	3-3	24	35	5	.922
6 Josten, Tom	.205	24-24	83	22	17	7	0	5	16	39	.470	14	7	27	0	.362	1	0	2-2	33	31	4	.941
45 Cedarburg, Matt	.395	16-9	38	7	15	2	0	1	7	20	.526	5	1	8	1	.457	2	1	1-1	17	4	0	1.000
22 Russo, Cole	.220	17-14	41	4	9	3	1	0	4	14	.341	5	2	11	3	.333	0	0	0-0	24	23	3	.940
2 Robinson, Corey	.200	16-2	15	2	3	1	0	0	0	4	.267	0	0	7	0	.200	0	1	2-3	7	0	1	.875
7 Pettay, Greg	.167	6-2	6	0	1	0	0	0	0	1	.167	1	0	0	0	.286	0	1	1-1	0	4	1	.800
4 Taylor, Ryan	.000	8-0	3	0	0	0	0	0	0	0	.000	0	0	2	0	.000	0	0	0-0	1	2	0	1.000
5 Shannon, Brady	.000	3-0	3	0	0	0	0	0	0	0	.000	0	0	3	0	.000	0	0	0-0	1	0	0	1.000
Totals	.270	24	811	167	219	43	4	43	157	399	.492	93	45	237	16	.374	6	11	23-24	622	183	27	.968
Opponents	.287	24	839	182	241	37	7	38	168	406	.484	98	40	278	11	.385	8	8	32-42	620	191	17	.979

LOB - Team (179), Opp (189). DPs turned - Team (15), Opp (19). IBB - Team (1), A. Sundean 1, Opp (4). Picked off - D. Faurot 1.

(AAC games only Sorted by Earned run avg)

Player	era	w-l	app g	JS	cg	sho	sv	ip	h	r	er	bb	so	2b	3b	hr	b/avg	wp	hp	bk s	sfa s	sha_
28 Marlowe, Jacob	6.33	0-3	8	4	0	0/0	0	27.0	35	19	19	5	23	6	2	6	.307	1	5	0	1	2
16 Stagliano, Dom	6.60	0-2	9	3	0	0/0	0	30.0	43	27	22	8	38	6	0	5	.326	3	4	0	1	1
19 Gomez, Ruddy	7.99	2-3	8	8	0	0/0	0	32.2	44	37	29	12	36	10	2	6	.314	3	8	0	3	0
11 Balzer, Julian	0.00	0-1	2	0	0	0/0	0	4.0	3	2	0	2	9	0	0	0	.214	0	0	0	0	0
21 Victor, Najer	2.30	3-0	10	0	0	0/0	1	15.2	11	5	4	5	26	3	0	1	.196	3	0	0	0	0
33 Leiter, Cameron	4.26	2-0	5	5	0	0/0	0	19.0	13	10	9	18	31	1	1	4	.194	2	2	0	1	0
35 Vieira, Nick	4.32	1-1	7	0	0	0/0	0	8.1	7	4	4	7	12	1	0	0	.233	0	4	0	0	2
8 Centala, Chase	5.56	1-0	7	1	0	0/0	1	11.1	14	12	7	5	18	0	0	3	.292	3	1	0	0	1
30 Kramer, Kyle	5.62	3-1	10	0	0	0/0	2	16.0	13	11	10	9	30	2	0	2	.228	1	5	0	0	1
34 Sosnowski, Kris	6.75	0-0	3	0	0	0/0	0	2.2	5	6	2	1	4	1	0	2	.385	0	1	0	0	0
31 Castellano, Dominic	7.27	0-0	4	1	0	0/0	0	8.2	14	7	7	3	9	2	1	1	.400	0	1	0	1	0
37 Vespi, Ben	7.71	0-1	5	1	0	0/0	0	11.2	14	12	10	4	19	1	0	5	.298	0	2	0	1	0
39 Crain, Cameron	8.71	0-0	8	1	0	0/0	0	10.1	8	11	10	12	11	1	0	2	.205	2	3	1	0	1
32 Chappell, Zach	10.80	0-0	9	0	0	0/0	1	10.0	17	19	12	7	12	3	1	1	.362	4	4	0	0	0
Totals	6.29	12-12	24 2	24	0	0/0	5	207.1	241	182	145	98	278	37	7	38	.287	22	40	1	8	8
Opponents	6.88	12-12	24 2	24	0	1/1	4	206.2	219	167	158	93	237	43	4	43	.270	22	45	1	6	11

2024 RESULTS

2024 UCF Baseball Game Results for UCF (as of Feb 18, 2024) (All games)

Date	Opponent	Score	Inns	Overall	Big 12	Pitcher of record	Attend	Time
Feb 16, 2024	BRYANT	w 12-11	9	1-0-0	0-0-0	Galvan, A (W 1-0)	2602	3:04

⁽⁾ extra inning game

	2024 BATTING ORDER BY GAME												
Date	Opponent	1	2	3	4	5	6	7	8	9			
Feb. 16	Bryant	Matt Prevesk	Andrew Brait	Lex Boedicker	Andrew Sundean	Jack Zyska	AJ Nessler	Andrew Estrella	Danny Neri	Mikey Kluska			
Feb. 17	Bryant	Canceled											
Feb. 18	Bryant	Canceled											
	at Miami												
	Samford												
	Samford Samford												
	at FAU												
	South Florida												
	South Florida												
	South Florida												
	at Florida												
	at Oklahoma*												
	at Oklahoma*												
	at Oklahoma*												
Mar. 13	Stetson												
	Oklahoma State												
	Oklahoma State												
	Oklahoma State	Ď _*											
	FAU												
	at Kansas*												
	at Kansas*												
	at Kansas*												
	at Jacksonville												
Mar. 28 Mar. 29	Texas Tech* Texas Tech*												
Mar. 30	Texas Tech*												
	at B-CU												
Apr. 3	North Florida												
Apr. 5	Kansas State*												
Apr. 6	Kansas State*												
Apr. 7	Kansas State*												
Apr. 10	at Stetson												
Apr. 12	West Virginia*												
	West Virginia*												
	West Virginia*												
	North Florida												
	Central Michiga												
	Central Michiga												
	Central Michiga												
	Central Michiga FGCU	II											
	Cincinnati*												
•	Cincinnati*												
	Cincinnati*												
	at Houston*												
	at Houston*												
	at Houston*												
	at North Florida	1											
	Texas*												
May 11	Texas*												
	Texas*												
May 14	B-CU												
	at Baylor*												
	at Baylor* at Baylor*												
May 18													

2024 STARTERS BY POSITION											
Date	Opponent	C	1B	2B	3B	SS	LF	CF	RF	DH	SP
Feb. 16	Bryant	Neri	Boedicker	Estrella	Brait	Kluska	Prevesk	Nessler	Zyska	Sundean	Vespi
Feb. 17	Bryant	Canceled									
Feb. 18	Bryant	Canceled									
Feb. 21	at Miami										
Feb. 23	Samford										
Feb. 24	Samford										
Feb. 25	Samford										
Feb. 27	at FAU										
Mar. 1	South Florida										
Mar. 2	South Florida										
Mar. 3	South Florida										
Mar. 6 Mar. 8	at Florida at Oklahoma*										
Mar. 9	at Oklahoma*										
Mar. 10	at Oklahoma*										
Mar. 13	Stetson										
Mar. 15	Oklahoma State*										
Mar. 16	Oklahoma State*										
Mar. 17	Oklahoma State*										
Mar. 19	FAU										
Mar. 22	at Kansas*										
Mar. 23	at Kansas*										
Mar. 24	at Kansas*										
Mar. 26	at Jacksonville										
Mar. 28	Texas Tech*										
Mar. 29	Texas Tech*										
Mar. 30	Texas Tech*										
Apr. 2	at B-CU										
Apr. 3 Apr. 5	North Florida Kansas State*										
Apr. 6	Kansas State*										
Apr. 7	Kansas State*										
Apr. 10	at Stetson										
Apr. 12	West Virginia*										
Apr. 13	West Virginia*										
Apr. 14	West Virginia*										
Apr. 16	North Florida										
Apr. 19	Central Michigan										
	Central Michigan										
	Central Michigan										
Apr. 21	Central Michigan										
•	FGCU										
	Cincinnati*										
	Cincinnati*										
	Cincinnati*										
May 3 May 4	at Houston* at Houston*										
May 5	at Houston*										
May 8	at North Florida										
May 10	Texas*										
May 11	Texas*										
May 12	Texas*										
May 14	B-CU										
May 16	at Baylor*										
May 17	at Baylor*										
May 18	at Baylor*										