2024 **SCHEDULE FEBRUARY** Time TV/Web 8 vs. Indiana 1 W 5-3 vs. Kansas 9 vs. Liberty 1 W 8-0 10 vs. Missouri State 1 W 8-0 vs. No. 5 Clemson 2-3 W 11 vs. Army 1 12-1 vs. Texas A&M ² 1-4 16 vs. LMU ² 0 - 417 vs. LMU ² W 8-0 at San Diego State 2 W 2-0 vs. Texas A&M 2 0-2 vs. Central Florida 3 2:30 PM FloSoftball vs. Baylor 3 5:00 PM FloSoftball vs. Notre Dame 3 3:30 PM FloSoftball 23 vs. Long Beach State³ 6:00 PM FloSoftball vs. Nebraska Mount St. Mary's 4 29 3:30 PM Pac-12 LS 29 Maryland 4 6:00 PM Pac-12 LS MARCH Time TV/Web Maryland 4 6:00 PM Pac-12 LS Florida State 4 3:30 PM Pac-12 LS Mount St. Mary's 4 6:00 PM Pac-12 LS California* 6:00 PM 8 Pac-12 LS California* 2:00 PM Pac-12 LS 10 California* 12:00 PM Pac-12 LS 15 at Utah* 3:00 PM Pac-12 LS at Utah* 11:00 AM Pac-12 LS 10:00 AM at Utah* Pac-12 LS 22 Arizona State* 5:00 PM Pac-12 Net Arizona State* 2:00 PM Pac-12 Net Arizona State* 12:00 PM Pac-12 Net at Cal State Fullerton 6:00 PM ESPN+ 28 at UCLA* 7:00 PM Pac-12 Net at UCLA* 5:00 PM Pac-12 Net

| APR | IL | Time | TV/Web |
|-----|-------------------|----------|------------|
| 5 | Washington* | 7:00 PM | Pac-12 Net |
| 6 | Washington* | 5:00 PM | Pac-12 Net |
| 7 | Washington* | 12:00 PM | Pac-12 Net |
| 10 | at Grand Canyon | 6:00 PM | ESPN+ |
| 12 | at Arizona* | 5:00 PM | Pac-12 Net |
| 13 | at Arizona* | 12:00 PM | Pac-12 Net |
| 14 | at Arizona* | 12:00 PM | Pac-12 Net |
| 19 | Oregon State* | 5:00 PM | Pac-12 Net |
| 20 | Oregon State* | 6:00 PM | Pac-12 Net |
| 21 | Oregon State* | 4:00 PM | Pac-12 Net |
| 28 | Northern Colorado | 11:00 AM | Pac-12 Net |
| | | | |

11:00 AM

Pac-12 Net

| MAY | | Time | TV/Web |
|------|---------------------|---------|------------|
| 3 | at Stanford* | 7:00 PM | Pac-12 Net |
| 4 | at Stanford* | 4:00 PM | Pac-12 Net |
| 5 | at Stanford* | 2:00 PM | Pac-12 Net |
| 8-11 | Pac-12 Tournament 5 | TBD | Pac-12 Net |

All times Pacific

30

at UCLA*

- * Denotes Pac-12 game
- 1 NFCA Leadoff Classic, Clearwater, Fla.
- 2 Campbell/Cartier Classic, San Diego, Calif.
- 3 Mary Nutter Collegiate Classic, Cathedral City, Calif.
- 4 Jane Sanders Classic presented by Graduate Hotels, Eugene, Ore.
- 5 Pac-12 Tournament, Stanford, Calif.
- Pac-12 LS Pac-12 Live Stream

> ATHLETIC **COMMUNICATIONS**

Softball Contact: Greg Walker **Email:** gswalker@uoregon.edu

Cell: 541- 954-8775



WEEK 3

MARY NUTTER CLASSIC

February 22-24, 2024

Cathedral City, Calif. / Big League Dreams

X: @OregonSB / IG: @oregonsb

THIS WEEK



OREGON (6-5)

National Ranking (NFCA/USA Softball): 23/25 | RPI: 17 (2023) Team BA: .316 | Team ERA: 1.62 | Runs Scored: 51 | Runs Allowed: 24

Head Coach: Melyssa Lombardi (Oklahoma, 1997) | at Oregon: 161-90 (6th season)

| DAY | DATE | TIME | OPPONENT | TV/LIVE STREAM | RADIO/LIVE AUDIO |
|------|------|-------------|----------------------------|----------------|------------------|
| Fri. | 2/22 | 2:30 PM PT | vs. UCF (6-2) | FloSoftball | kwva.uoregon.edu |
| Fri. | 2/22 | 5:30 PM PT | vs. Baylor (3-3) | FloSoftball | kwva.uoregon.edu |
| Sat. | 2/23 | 3:30 PM PT | vs. Notre Dame (6-2) | FloSoftball | kwva.uoregon.edu |
| Sat. | 2/23 | 6:00 PM PT | vs. Long Beach State (0-9) | FloSoftball | kwva.uoregon.edu |
| Sun | 2/24 | 10:00 AM PT | vs. Nebraska (6-3) | FloSoftball | kwva.uoregon.edu |

LEADING OFF

THIS WEEK

No. 23/25 Oregon will see both new and familiar foes at the 2024 Mary Nutter Collegiate Classic. The Ducks and UCF (NR/RV) will play for the first time, while Oregon has faced Baylor (RV/23), Notre Dame and Long Beach State in the last two seasons. The Ducks and Notre Dame squared off in the first round of the 2024 NCAA Fayetteville Regional. Sunday will mark Oregon's first game with Nebraska since 2016. All games of the Mary Nutter will be live streamed by FloSoftball.

| SERIES-AT-A-GLANC | Streak | Last Mtg | |
|-------------------|-------------------|----------|------|
| UCF | First Meeting | | |
| Baylor | Tied, 7-7 | U0 +2 | 2022 |
| Notre Dame | Ducks lead, 6-2 | U0 +4 | 2023 |
| Long Beach State | Ducks lead, 11-4 | U0 +8 | 2022 |
| Nebraska | Huskers lead, 9-6 | NU +2 | 2016 |

BY THE **NUMBERS**

58

The Ducks have now made 58 consecutive appearance in the Top 25. The streak dates back to the 2020 preseason poll.

Oregon is walking less than one batter per game. The Ducks have issued just 10 free passes on the season (0.91 per game).

>1

1.31

Oregon's pitching staff posted a 1.31 ERA (6 earned runs) over the course of five games at the Campbell/Cartier Classic.

Oregon tied the UO single-game record by hitting 7 doubles Feb. 11 versus Army, with an individual-record 3 by Ariel Carlson.

Ranked #23 in 2023 class by Extra Inning

7

ROSTER AT-A-GLANCE

POSITION PLAYERS

| SITION PLAYER | 5 | | | | |
|------------------------|---|---|--|--|---|
| Player | GP/GS | AVG. | HR | RBI | |
| Vallery Wong, 5th Yr. | 10/9 | .444 | 1 | 7 | Has played every position in her Oregon career except pitcher |
| Emma Kauf, 5th Yr. | 11/11 | .250 | 0 | 5 | 3-time all-ACC C at Georgia Tech; .339 career hitter w/51 2B, 119 RBI |
| Alyssa Daniell, Sr. | 11/11 | .333 | 2 | 8 | Had two 2B, a 3B, HR and 5 RBI the opening weekend |
| Paige Sinicki, Jr. | 11/11 | .310 | 0 | 1 | 2x Pac-12 all-defensive team; Hit .333 at the NFCA Leadoff Classic |
| Tehya Bird, Sr. | 11/11 | .286 | 0 | 5 | Hit .378 with RISP; Hit .327 (16-49) the last 21 games of 2023 |
| KK Humphreys, Sr. | 10/10 | .167 | 0 | 3 | Led team with 14 SB in 2023; Hit .333 at the NCAA Regional |
| Kai Luschar, R-Jr. | 11/11 | .459 | 0 | 3 | Team leader in batting average ranks No. 5 nationally with 9 SB |
| Ariel Carlson, 5th Yr. | 11/11 | .333 | 2 | 11 | Named Pac-12 Player of the Week (2-12); Team leader in RBI |
| Hanna Delgado, Sr. | 10/10 | .286 | 0 | 1 | Preseason all-Pac-12 selection |
| | | | | | |
| Abby Mulvey, Jr. | | | | | Exceptional work as Oregon's bullpen catcher |
| Remmington Hewitt, So. | 1/0 | 1.000 | 0 | 1 | First RBI of the season 2/11 vs. Army; No. 23 recruit nationally |
| Katie Flannery, Fr. | 6/2 | .000 | 0 | 0 | Ranked #8 in 2023 class by Extra Inning |
| Abby Steffen, Fr. | | | | | Led HS team to CIF D1 semifinals; was a Little League All-Star |
| Kedre Luschar, Jr. | 7/2 | .375 | 0 | 2 | 4-1-23 vs. OSU, went 3-4 with a 3B, 2 RBI, SB and threw out a runner |
| Regan Legg, Fr. | 7/0 | | 0 | 0 | Has scored 3 runs as a PR; Ranked #91 in 2023 class by Extra Inning |
| Ayanna Shaw, Fr. | 5/0 | | 0 | 0 | Hit .458 as a high school senior with 32 R, 29 RBI |
| Trinity Holden, So. | | | | | Transfer from Portland State; Hit. 260 with 23 RBI in 2023 |
| | Player Vallery Wong, 5th Yr. Emma Kauf, 5th Yr. Alyssa Daniell, Sr. Paige Sinicki, Jr. Tehya Bird, Sr. KK Humphreys, Sr. Kai Luschar, R-Jr. Ariel Carlson, 5th Yr. Hanna Delgado, Sr. Abby Mulvey, Jr. Remmington Hewitt, So. Katie Flannery, Fr. Abby Steffen, Fr. Kedre Luschar, Jr. Regan Legq, Fr. Ayanna Shaw, Fr. | Vallery Wong, 5th Yr. 10/9 Emma Kauf, 5th Yr. 11/11 Alyssa Daniell, Sr. 11/11 Paige Sinicki, Jr. 11/11 Tehya Bird, Sr. 11/11 KK Humphreys, Sr. 10/10 Kai Luschar, R-Jr. 11/11 Ariel Carlson, 5th Yr. 11/11 Hanna Delgado, Sr. 10/10 Abby Mulvey, Jr. Remmington Hewitt, So. 1/0 Katie Flannery, Fr. 6/2 Abby Steffen, Fr. Kedre Luschar, Jr. 7/2 Regan Legg, Fr. 7/0 Ayanna Shaw, Fr. 5/0 | Player GP/GS AVG. Vallery Wong, 5th Yr. 10/9 .444 Emma Kauf, 5th Yr. 11/11 .250 Alyssa Daniell, Sr. 11/11 .333 Paige Sinicki, Jr. 11/11 .310 Tehya Bird, Sr. 11/11 .286 KK Humphreys, Sr. 10/10 .167 Kai Luschar, R-Jr. 11/11 .459 Ariel Carlson, 5th Yr. 11/11 .333 Hanna Delgado, Sr. 10/10 .286 Abby Mulvey, Jr. Remmington Hewitt, So. 1/0 1.000 Katie Flannery, Fr. 6/2 .000 Abby Steffen, Fr. Kedre Luschar, Jr. 7/2 .375 Regan Legq, Fr. 7/0 Ayanna Shaw, Fr. 5/0 | Player GP/GS AVG. HR Vallery Wong, 5th Yr. 10/9 .444 1 Emma Kauf, 5th Yr. 11/11 .250 0 Alyssa Daniell, Sr. 11/11 .333 2 Paige Sinicki, Jr. 11/11 .310 0 Tehya Bird, Sr. 11/11 .286 0 KK Humphreys, Sr. 10/10 .167 0 Kai Luschar, R-Jr. 11/11 .459 0 Ariel Carlson, 5th Yr. 11/11 .333 2 Hanna Delgado, Sr. 10/10 .286 0 Abby Mulvey, Jr. Remmington Hewitt, So. 1/0 1.000 0 Katie Flannery, Fr. 6/2 .000 0 Abby Steffen, Fr. Kedre Luschar, Jr. 7/2 .375 0 Regan Legg, Fr. 7/0 0 0 | Player GP/GS AVG. HR RBI Vallery Wong, 5th Yr. 10/9 .444 1 7 Emma Kauf, 5th Yr. 11/11 .250 0 5 Alyssa Daniell, Sr. 11/11 .333 2 8 Paige Sinicki, Jr. 11/11 .310 0 1 Tehya Bird, Sr. 11/11 .286 0 5 KK Humphreys, Sr. 10/10 .167 0 3 Kai Luschar, R-Jr. 11/11 .459 0 3 Ariel Carlson, 5th Yr. 11/11 .333 2 11 Hanna Delgado, Sr. 10/10 .286 0 1 Abby Mulvey, Jr. Remmington Hewitt, So. 1/0 1.000 0 1 Katie Flannery, Fr. 6/2 .000 0 0 Abby Steffen, Fr. Kedre Luschar, Jr. 7/2 .375 0 2 Regan Legq, Fr. 7/0 0 0 0 |

PITCHERS

UTIL Braiesey Rosa, Fr.

| Pos. | Player | APP/GS | W-L-S | ERA | K/BB | |
|------|-----------------------|--------|-------|------|------|---|
| RHP | Elise Sokolsky, R-So. | 2/2 | 2-0-0 | 0.00 | 8/1 | Got 1st win a nearly a year 2/10 vs. Missouri State (5.0 IP, 0 R) |
| RHP | Taylour Spencer, Fr. | 7/1 | 2-1-0 | 1.12 | 4/4 | Big opening weekend with 2 wins and a 0.70 ERA |
| RHP | Morgan Scott, 5th Yr. | 7/4 | 2-2-0 | 1.93 | 9/2 | Leads Pac-12 in walks per 7 IP; 2023 All-Pac-12 2nd Team Pitcher |
| RHP | Stevie Hansen, Jr. | 4/3 | 0-2-0 | 2.21 | 14/1 | A 2024 USA Softball national Preseason Top 50 selection |
| RHP | Raegan Breedlove, Sr. | 2/1 | 0-0-0 | 3.82 | 1/2 | Saved both ends of a DH 4-1-23 at OSU: 6.0 IP. 1 ER at ASU (4-15) |

Kaila Pollard

INF

L/R

ROSTER BREAKDOWN

BY CLASS

5th Year (4)

Ariel Carlson, Emma Kauf, Morgan Scott, Vallery Wong

Seniors (5)

Tehya Bird, Raegan Breedlove, Alyssa Daniell, Hanna Delgado, KK Humphreys

Juniors (5)

Stevie Hansen, Kai Luschar, Kedre Luschar, Abby Mulvey, Paige Sinick

Sophomores (4)

Remmington Hewitt, Trinity Holden, Kaila Pollard, Elise Sokolsky

Freshmen (6)

Katie Flannery, Regan Legg, Braiesey Rosa, Ayanna Shaw, Taylour Spencer, Abby Steffen

BY POSITION

Pitchers (5)

Raegan Breedlove, Stevie Hansen, Morgan Scott, Elise Sokolsky, Taylour Spencer

Catchers (2)

Emma Kauf, Abby Mulvey

Infielders (8)

Tehya Bird, Alyssa Daniell, Katie Flannery, Remmington Hewitt, KK Humphreys, Kaila Pollard, Paige Sinicki, Abby Steffen

Outfielders (6)

Ariel Carlson, Hanna Delgado, Regan Legg, Kai Luschar, Kedre Luschar, Ayanna Shaw

Utility (3)

Trinity Holden, Braiesey Rosa, Vallery Wong

BY HOME STATE

California (13)

Tehya Bird, Raegan Breedlove, Hanna Delgado, Stevie Hansen, Remmington Hewit, KK Humphreys, Regan Legg, Abby Mulvey, Kaila Pollard, Ayanna Shaw, Taylour Spencer, Abby Steffen, Vallery Wong

Nevada (3)

Kai Luschar, Kedre Luschar, Paige Sinicki

Oregon (3

Ariel Carlson, Alyssa Daniell, Trinity Holden

Alabama (1)

Katie Flannery

Arkansas (1)

Elise Sokolsky

Hawaii (1)

Braiesey Rosa

Nebraska (1)

Emma Kauf

South Carolina (1)

Morgan Scott

PRONUNCIATIONS

| 44 | Tehya Bird | TAY-ah |
|----|----------------|------------------|
| 25 | Emma Kauf | COWFF |
| 22 | Kai Luschar | loo-SHAR |
| 1 | Kedre Luschar | KED-ree loo-SHAR |
| 2 | Braiesey Rosa | bray-see ROHS-uh |
| 38 | Paige Sinicki | sin-ICK-ee |
| 18 | Elise Sokolsky | suh-KOHL-skee |
| 11 | Ayanna Shaw | eye-AHN-uh |
| | Kaila Pollard | KAY-luh |
| | | |

| > | NUMERICAL ROSTER | | | | | | |
|----|-------------------|--------|-----|------|-------|------|--|
| No | Name | Pos. | B/T | Ht. | CI. | Exp. | Hometown (High School / Previous School) |
| 00 | Stevie Hansen | RHP | R/R | 5-6 | Jr. | 2V | Norco, Calif. (Norco HS) |
| 1 | Kedre Luschar | OF | L/R | 5-6 | Jr. | 2V | Carson City, Nev. (Carson HS) |
| 2 | Braiesey Rosa | C/UTIL | R/R | 5-7 | Fr. | HS | Waianae, Hawaii (Waianae HS) |
| 3 | Ariel Carlson | 0F | R/R | 5-6 | 5th | 4V | Eugene, Ore. (Marist HS) |
| 4 | Abby Mulvey | С | R/R | 5-6 | Jr. | 2V | La Quinta, Calif. (La Quinta HS) |
| 6 | Katie Flannery | INF | R/R | 5-8 | Fr. | HS | Birmingham, Ala. (Spain Park HS) |
| 7 | Abby Steffen | INF | R/R | 6-0 | Fr. | HS | Chula Vista, Calif. (Eastlake HS) |
| 10 | Alyssa Daniell | INF | L/L | 5-10 | Sr. | 1V | Happy Valley, Ore. (Clackamas HS / Loyola Marymount) |
| 11 | Ayanna Shaw | OF | L/R | 5-8 | Fr. | HS | Lemon Grove, Calif. (Mater Dei Catholic HS) |
| 12 | Raegan Breedlove | RHP | R/R | 5-9 | Sr. | 3V | Shasta Lake, Calif. (Central Valley HS) |
| 13 | KK Humphreys | INF | R/R | 5-7 | Sr. | 2V | Corona, Calif. (Centennial HS / Cal State Fullerton) |
| 15 | Remmington Hewitt | INF | R/R | 5-9 | So. | 1V | Pleasant Grove, Calif. (East Nicolaus HS) |
| 17 | Regan Legg | 0F | R/R | 5-8 | Fr. | HS | Ladera Ranch, Calif. (San Juan Hills HS) |
| 18 | Elise Sokolsky | RHP | R/R | 6-0 | R-So. | RS | Rogers, Ark. (Bentonville West HS / UConn) |
| 19 | Taylour Spencer | RHP | L/R | 6-0 | Fr. | HS | Murrieta, Calif. (Vista Murrieta HS) |
| 22 | Kai Luschar | OF | L/R | 5-5 | R-Jr. | 2V | Carson City, Nev. (Carson HS) |
| 23 | Morgan Scott | RHP | R/R | 5-7 | 5th | 1V | Irmo, S.C. (Dutch Fork HS / UNC Greensboro) |
| 24 | Hanna Delgado | OF | L/R | 5-6 | Sr. | 3V | Corona, Calif. (Santiago HS) |
| 25 | Emma Kauf | С | L/R | 5-8 | 5th | TR | Lincoln, Neb. (Lincoln Southwest HS / Georgia Tech) |
| 38 | Paige Sinicki | INF | R/R | 5-2 | Jr. | 2V | Henderson, Nev. (Coronado HS) |
| 44 | Tehya Bird | INF | R/R | 5-9 | Sr. | 3V | Cloverdale, Calif. (Cloverdale HS) |
| 67 | Trinity Holden | C/UTIL | R/R | 6-0 | So. | TR | Lebanon, Ore. (Lebanon HS / Portland State) |
| 99 | Vallery Wong | C/UTII | R/R | 5-4 | 5th | 4V | Sacramento Calif (Grant HS) |

So.

ALDUARETICAL DOSTED

Riverside, Calif. (Martin Luther King HS / Florida)

| 2 | ALPHABETICAL RUSTER | | | | | | | | |
|----|---------------------|--------|-----|------|-------|------|--|--|--|
| No | Name | Pos. | B/T | Ht. | CI. | Exp. | Hometown (High School / Previous School) | | |
| 44 | Tehya Bird | INF | R/R | 5-9 | Sr. | 3V | Cloverdale, Calif. (Cloverdale HS) | | |
| 12 | Raegan Breedlove | RHP | R/R | 5-9 | Sr. | 3V | Shasta Lake, Calif. (Central Valley HS) | | |
| 3 | Ariel Carlson | 0F | R/R | 5-6 | 5th | 4V | Eugene, Ore. (Marist HS) | | |
| 10 | Alyssa Daniell | INF | L/L | 5-10 | Sr. | 1V | Happy Valley, Ore. (Clackamas HS / Loyola Marymount) | | |
| 24 | Hanna Delgado | 0F | L/R | 5-6 | Sr. | 3V | Corona, Calif. (Santiago HS) | | |
| 6 | Katie Flannery | INF | R/R | 5-8 | Fr. | HS | Birmingham, Ala. (Spain Park HS) | | |
| 00 | Stevie Hansen | RHP | R/R | 5-6 | Jr. | 2V | Norco, Calif. (Norco HS) | | |
| 15 | Remmington Hewitt | INF | R/R | 5-9 | So. | 1V | Pleasant Grove, Calif. (East Nicolaus HS) | | |
| 67 | Trinity Holden | C/UTIL | R/R | 6-0 | So. | TR | Lebanon, Ore. (Lebanon HS / Portland State) | | |
| 13 | KK Humphreys | INF | R/R | 5-7 | Sr. | 2V | Corona, Calif. (Centennial HS / Cal State Fullerton) | | |
| 25 | Emma Kauf | С | L/R | 5-8 | 5th | TR | Lincoln, Neb. (Lincoln Southwest HS / Georgia Tech) | | |
| 17 | Regan Legg | OF | R/R | 5-8 | Fr. | HS | Ladera Ranch, Calif. (San Juan Hills HS) | | |
| 22 | Kai Luschar | 0F | L/R | 5-5 | R-Jr. | 2V | Carson City, Nev. (Carson HS) | | |
| 1 | Kedre Luschar | OF | L/R | 5-6 | Jr. | 2V | Carson City, Nev. (Carson HS) | | |
| 4 | Abby Mulvey | С | R/R | 5-6 | Jr. | 2V | La Quinta, Calif. (La Quinta HS) | | |
| | Kaila Pollard | INF | L/R | 5-7 | So. | TR | Riverside, Calif. (Martin Luther King HS / Florida) | | |
| 2 | Braiesey Rosa | C/UTIL | R/R | 5-7 | Fr. | HS | Waianae, Hawaii (Waianae HS) | | |
| 23 | Morgan Scott | RHP | R/R | 5-7 | 5th | 1V | Irmo, S.C. (Dutch Fork HS / UNC Greensboro) | | |
| 11 | Ayanna Shaw | 0F | L/R | 5-8 | Fr. | HS | Lemon Grove, Calif. (Mater Dei Catholic HS) | | |
| 38 | Paige Sinicki | INF | R/R | 5-2 | Jr. | 2V | Henderson, Nev. (Coronado HS) | | |
| 18 | Elise Sokolsky | RHP | R/R | 6-0 | R-So. | RS | Rogers, Ark. (Bentonville West HS / UConn) | | |
| 19 | Taylour Spencer | RHP | L/R | 6-0 | Fr. | HS | Murrieta, Calif. (Vista Murrieta HS) | | |
| 7 | Abby Steffen | INF | R/R | 6-0 | Fr. | HS | Chula Vista, Calif. (Eastlake HS) | | |
| 99 | Vallery Wong | C/UTIL | R/R | 5-4 | 5th | 4V | Sacramento, Calif. (Grant HS) | | |

COACHING & SUPPORT STAFF

HEAD COACH: Melyssa Lombardi (6th season; Oklahoma, 1997)
ASSOCIATE HEAD COACH: Sam Marder (3rd season; Ohio State, 2010)
ASSISTANT COACH: Sydney Romero (1st season; Oklahoma, 2019)
ASSISTANT COACH: Alyssa Palomino-Cardoza (3rd season; Arizona, 2021)
GRADUATE ASSISTANT: Mariah Lopez (2nd season; Arizona 2021)

DIRECTOR OF OPERATIONS: Josh Ingram **ATHLETIC TRAINER:** Kate Pinkerton

STRENGTH & CONDITIONING COACH: Kaelin Jackson

EQUIPMENT MANAGER: Brooke Burns **EQUIPMENT ASSISTANT:** Kate Cairney

FACILITY MANAGERS: Zach Branham, Patty Stephens

MANAGERS: Quincy Munyan, Mary Culver PROGRAM ASSISTANT: Janice Beck





OVERALL NOTES

DUCKS IN THE POLLS

Tracking Oregon in the national polls.

| | NFCA | USA Softball | D1 Softball | Softball America | |
|-----------|------|---------------------|-------------|------------------|--|
| Preseason | 15 | 13 | 14 | 16 | |
| Week 1 | 17 | 14 | 19 | 20 | |
| Week 2 | 23 | 25 | NR | NR | |
| Week 3 | | | | | |
| Week 4 | | | | | |
| Week 5 | | | | | |
| Week 6 | | | | | |
| Week 7 | | | | | |
| Week 8 | | | | | |
| Week 9 | | | | | |
| Week 10 | | | | | |
| Week 11 | | | | | |
| Week 12 | | | | | |
| Week 13 | | | | | |
| Week 14 | | | | | |
| Final | | | | | |

DUCKS IN THE POLLS

Oregon currently sits at No. 23 in the NFCA Coaches' Poll and No. 25 in the ESPN/USA Softball Poll. It is Oregon's 58th consecutive appearance in the polls, dating back to the 2020 preseason poll.

HONORS

Here's a quick look at the Ducks' 2024 honors:

Ariel Carlson, 5th Year, OF

- Pac-12 Player of the Week (Feb. 12)
- NFCA Top Performances of the Week (Feb. 13)
- NFCA Leadoff Classic All-Tournament Team

Hanna Delgado, SR, OF

• Preseason All-Pac-12 Team

Stevie Hansen, JR, RHP

• USA Softball Preseason Top 50

Emma Kauf, 5th Year, C

- Softball America Preseason #9 catcher nationally
- Softball America Preseason Top 100
- D1 Softball Preseason Top 100

NUMBERS GAME

Oregon is a veteran team featuring 14 upperclassmen and 13 players who have NCAA Tournament experience. The Ducks also return 98 percent of its innings pitched from 2023, including all of its wins and saves and 96 percent of its strikeouts.

DUCKS A PART OF HISTORY

Oregon's softball program made history during the season-opening NFCA Leadoff Classic in Clearwater, Fla. The Ducks' game against Clemson was the nightcap of a triple header that marked the first softball games to be broadcast live on MLB Network.

BIG TEN OPPONENTS

In addition to UCLA and Washington, Oregon will play three future Big Ten opponents this season, having already seen Indiana in the 2024 season opener. The Ducks will also play Nebraska at the Mary Nutter Classic and Maryland (twice) at the Jane Sanders Classic.

RETURNING WITH HONORS

Four returning Ducks were honored by the Pac-12 or the NFCA (or both) last season. **Morgan Scott** was named to the NFCA all-Pacific Region first team and the all-Pac-12 second team. **Hanna Delgado** was an NFCA all-regional second team selection and was named to the Pac-12's third team. **Stevie Hansen** was on the NFCA's all-Pacific Region second team. **Paige Sinicki** was named to the Pac-12 All-Defensive team for the second year in a row. Additionally, 5th year transfer **Emma Kauf** was a three-time all-ACC selection and an NFCA Southeast All-Region selection in 2022.

USA TODAY/NFCA POLL

Feb. 20, 2024

Note: **Bold** denotes Oregon and/or its 2024 opponents

| Rank | Team | Record | Points |
|------|-------------------|--------|--------|
| 1 | Oklahoma (32) | 9-0 | 800 |
| 2 | Texas | 7-0 | 750 |
| 3 | Georgia | 9-0 | 738 |
| 4 | Washington | 6-1 | 679 |
| 5 | Tennessee | 4-2 | 623 |
| 6 | LSU | 8-0 | 585 |
| 7 | Oklahoma State | 6-2 | 562 |
| 8 | Duke | 8-1 | 557 |
| 9 | Clemson | 6-2 | 496 |
| 10 | Alabama | 10-0 | 494 |
| 11 | Missouri | 10-0 | 474 |
| 12 | Florida State | 5-3 | 459 |
| 13 | Stanford | 5-4 | 447 |
| 14 | Florida | 8-1 | 359 |
| 15 | Arkansas | 8-2 | 353 |
| 16 | Kentucky | 6-2 | 321 |
| 17 | South Carolina | 8-1 | 242 |
| 18 | Texas A&M | 9-0 | 234 |
| 19 | UCLA | 3-4 | 168 |
| 20 | Utah | 5-4 | 143 |
| 21 | California | 10-1 | 123 |
| 22 | Arizona | 10-1 | 120 |
| 23 | Oregon | 6-5 | 119 |
| 24 | Northwestern | 5-2 | 115 |
| 25 | Mississippi State | 8-1 | 113 |

Others receiving votes: Auburn (102), Virginia Tech (88), **Baylor (61)**, Louisiana (31), Boston University (22), **San Diego State (9)**, Miami (Ohio), Penn State (3), Boise State (2), **Grand Canyon (1)**, **Indiana (1)**.

> ESPN/USA SOFTBALL POLL

Feb. 20, 2024

Note: **Bold** denotes Oregon and/or its 2024 opponents

| Rank | Team | Record | Points |
|------|-------------------|--------|--------|
| 1 | Oklahoma (21) | 9-0 | 621 |
| 2 | Texas | 7-0 | 604 |
| 3 | Georgia | 9-0 | 569 |
| 4 | Washington | 6-1 | 538 |
| 5 | Tennessee | 4-2 | 506 |
| 6 | Duke | 8-1 | 462 |
| 7 | LSU | 8-0 | 445 |
| 8 | Oklahoma State | 6-2 | 423 |
| 9 | Clemson | 6-2 | 407 |
| 10 | Alabama | 10-0 | 395 |
| 11 | Florida State | 5-3 | 372 |
| 12 | Stanford | 5-4 | 365 |
| 13 | Missouri | 10-0 | 342 |
| 14 | Arkansas | 8-2 | 271 |
| 15 | Kentucky | 6-2 | 253 |
| 16 | Florida | 8-1 | 239 |
| 17 | Texas A&M | 9-0 | 209 |
| 18 | South Carolina | 8-1 | 155 |
| 19 | UCLA | 3-4 | 122 |
| 20 | Mississippi State | 8-1 | 116 |
| 21 | Virginia Tech | 7-2-1 | 111 |
| 22 | Baylor | 3-3 | 110 |
| 23 | Arizona | 10-1 | 120 |
| 24 | Auburn | 4-1-1 | 92 |
| 25 | Oregon | 6-5 | 69 |

Others receiving votes: California (62), Utah (61), Louisiana (28), Northwestern (27), Indiana (11), San Diego State (10), Texas Tech (8), Boston U (7), McNeese (5), Louisville (4), Florida Atlantic (2), Miami (Ohio) (2), UCF (2), Boise State (1), Grand Canyon (1).

> SEASON/CAREER STARTS

| TOTAL STARTS | | |
|------------------|------|--------|
| Player | 2024 | Career |
| KK Humphreys | 10 | 164* |
| Ariel Carlson | 11 | 149 |
| Hanna Delgado | 10 | 148 |
| Alyssa Daniell | 11 | 140* |
| Paige Sinicki | 11 | 115 |
| Morgan Scott | 4 | 103* |
| Vallery Wong | 9 | 99 |
| Tehya Bird | 11 | 77 |
| Stevie Hansen | 3 | 52 |
| Kai Luschar | 11 | 45 |
| Kedre Luschar | 2 | 28 |
| Elise Sokolsky | 2 | 24* |
| Raegan Breedlove | 1 | 15 |
| Emma Kauf | 11 | 11 |
| Katie Flannery | 2 | 2 |
| Taylour Spencer | 1 | 1 |

^{*}includes starts at previous school

CONSECUTIVE STARTS

| CONSECUTIVE STARTS | | |
|--------------------|------|---------|
| Player | 2024 | Overall |
| Paige Sinicki | 66 | 85 |
| Tehya Bird | 50 | 50 |
| Kai Luschar | 11 | 34 |
| Ariel Carlson | 27 | 27 |
| Alyssa Daniell | 11 | 11 |
| Emma Kauf | 11 | 11 |
| Hanna Delgado | 5 | 5 |
| KK Humphreys | 5 | 5 |
| Vallery Wong | 3 | 3 |
| | | |

PITCHING/DEFENSE NOTES

| PITCHING/DEFE | NSE | RANKING | S - TEAM | PITCHING/DEFE | NSE | RANKING | - PLAYER |
|-------------------------|------|-------------|-----------|-------------------------|-------|-------------|-----------|
| Category | Stat | Pac-12 Rank | NCAA Rank | Category | Stat | Pac-12 Rank | NCAA Rank |
| Double Plays Per Game | 0.45 | 2 | | Stevie Hansen | | | |
| ERA | 1.62 | 3 | 34 | Strikeouts/7 IP | 7.9 | 4 | |
| Fewest Walks | 10 | 1 | | Strikeout-to-Walk Ratio | 14.00 | 1 | 25 |
| Fielding Pct. | .978 | 3 | 34 | Fewest Walks/7 IP | 0.57 | 2 | 37 |
| Shutouts | 4 | 2 | 9 | | | | |
| Strikeout-to-Walk Ratio | 3.60 | 1 | 22 | Morgan Scott | • | | • |
| WHIP | 2.00 | 1 | | Shutouts | 2 | I | 2 |
| | | | | Strikeout-to-Walk Ratio | 4.50 | 5 | |
| | | | | Fewest Walks/7 IP | 0.55 | 1 | 35 |
| | | | | Taylour Spencer | | | |
| | | | | Earned Run Average | 1.12 | 5 | |
| | | | | Emma Kauf | | | |
| | | | | Caught Stealing | 2 | 4 | |

EARNED RUN STREAK

Oregon has yielded two earned runs or fewer in six straight games, and three earned runs or less in 10 straight.

STAFF SHINES IN SAN DIEGO

Oregon posted some impressive numbers last week at the Campbell/Cartier Classic. In five games, the team posted a 1.31 team earned run average and allowed just six runs with six walks in 32 innings.

SCOTT FACES ONE BATTER OVER THE MINIMUM AT SDSU

Morgan Scott threw a complete game, 2-hit shutout of San Diego State (2-0) where she faced one batter over the minimum Feb. 17 in San Diego. Last season, she tossed shutouts against No. 3 UCLA (3-0) and Arizona (8-0) and also defeated No. 7 Stanford (2-1), California (9-1) and Arizona State (5-2).

IN THE ZONE

Oregon has walked the fewest batters in the Pac-12 this season (10), allowing 0.91 per game. The Ducks are also first in the Pac-12 in strikeout-to-walk ratio (3.60-to-1), second in WHIP (1.00) and third in ERA (1.62).

HANSEN WINS 11 IN A ROW

20-game winner **Stevie Hansen** had an 11-game winning streak in 2023 that ended March 11 at Washington. During that 11-game streak, Hansen had a 0.75 ERA with 58 Ks and 7 BB in 56.1 innings. She allowed just 6 earned runs during that span with a .162 opponent batting average. Among her wins were three straight against then-No. 19 Northwestern, No. 3 Florida (a one-hit shutout) and No. 24 Missouri.

CLOSING TIME

Morgan Scott led the Pac-12 in saves with seven, while **Raegan Breedlove** saved three games for the Ducks in 2023 and **Stevie Hansen** had one.

NONCONFERENCE SUCCESS UNDER LOMBARDI

Oregon is 118-37 overall in nonconference games under head coach **Melyssa Lombardi** and 110-32 in regular season nonconference games.

FRESHMAN CLASS RANKED No. 13

Oregon's current freshman class was ranked 13th nationally by Extra Inning Softball. The six-player class included infielders **Katie Flannery** (Birmingham, Ala.) and **Abby Steffen** (Chula Vista, Calif.), outfielders **Regan Legg** (Ladera Ranch, Calif.) and **Ayanna Shaw** (Lemon Grove, Calif.), pitcher **Taylour Spencer** (Murrieta, Calif.) and catcher/utility player **Braiesey Rosa** (Waianae, Hawaii). The class has three players ranked among Extra Inning Softball's top 100 (No. 8 - Flannery, No. 23 - Rosa and No. 91 - Legg) as well as two of the top 100 players in the state of California, according to MaxPreps (No. 53 - Shaw and No. 68 - Steffen).

DUCKS PICKED FIFTH IN PAC-12 PRESEASON POLL

Oregon was predicted to finish fifth in the 2024 Pac-12 preseason poll.

2024 Pac-12 Preseason Coaches Poll

| School | Votes (first-place votes) |
|---------------|---------------------------|
| Stanford | 63 (7) |
| UCLA | 54 |
| Utah | 49 (1) |
| Washington | 45 (1) |
| Oregon | 37 |
| Arizona | 27 |
| California | 26 |
| Arizona State | 12 |
| Oregon State | 11 |





OFFENSIVE NOTES Pac-12 Rank NCAA Rank **OFFENSIVE RANKINGS - TEAM** Alyssa Daniell Stat Stat Pac-12 Rank NCAA Rank Doubles 3 7 Category Home Runs 2 Я **Batting Average** 316 Sacrifice Flies 2 1 6 Doubles 17 2 23 Sluaging Pct. .700 10 Home Runs per Game 0.45 7 **Total Bases** 21 7 On-Base Percentage 376 5 4.64 5 Runs/Game Hanna Delgado .448 Slugging Percentage 4 7 Doubles 3 Stolen Bases 17 4 36 Stolen Bases/Game 1.55 4 Kai Luschar Walks 28 6 **Batting Average** .459 6 Hits 11 17 1 **OFFENSIVE RANKINGS - PLAYER** Stolen Bases 9 1 5 Stat Pac-12 Rank NCAA Rank Category Stolen Bases/Game 1.00 3 14 **Ariel Carlson** 2 34 Doubles 4 Vallery Wong Doubles/Game 0.50 1 12 7 Hits Home Runs 8 Slugging Pct. .704 2 RBI/Game 1.00 12 Total Bases 19 Sacrifice Flies 2 1 6 14 Slugging Pct. .667 Stolen Bases 3 10 **Total Bases** 20

CARLSON NAMED PAC-12 PLAYER OF THE WEEK

After knocking in 10 runs and being named to the NFCA Leadoff Classic all-tournament team, outfielder **Ariel Carlson** was named Pac-12 player of the week for Feb. 8-11. The fifth-year senior from Eugene, Ore., hit .500 (8-for-16) over six games with three doubles and two home runs. She had a 1.063 slugging percentage for the tournament in Clearwater, Fla. She also stole two bases. Carlson crushed a pair of home runs against Liberty, including a solo shot in the fifth inning that ended the game in walk-off fashion via the run rule, 8-0. The scene was reminiscent of her walk-off grand slam last May in the NCAA Regional Final at Arkansas. She also tied the school's single-game record with three doubles Sunday against Army. The Ducks went 4-0 in games Carlson had at least one RBI. She drove in four runs against Army, three versus Liberty, two against Missouri State and one versus Kansas. This is the first career Pac-12 honor for Carlson.

LUSCHAR PACING PAC-12

Kai Luschar leads the Pac-12 in hits (17) and stolen bases (9) and ranks 11th and fifth nationally, respectively, in those categories. She's also sixth in the league in batting average at .459. In 2023, Luschar hit .419 (31-of-74) after being cleared to resume hitting on April 1 and scored 28 runs with 14 stolen bases. The team went 18-7 following her return to the plate.

VERSATILE VALLERY

No one has been a more versatile player for the Ducks than **Vallery Wong**. She's seen action at nine different positions - catcher, first base, second base, third base, shortstop, left field, center field, right field and designated player and has started at least one game at every one of those positions except shortstop. The only position Wong has yet to play is pitcher. She's currently second on the team in batting average (.444) and leads the squad in slugging percentage (.704).

KK COMBINES SPEED AND POWER

KK Humphreys is 1-for-1 in stolen bases this season after going 14-for-14 in stolen bases in 2023. In fact, she's a perfect 23-for-23 in stolen base attempts as a Duck. During that span, Humphreys has also clubbed 14 home runs with 53 RBI.

KAUF DOUBLES DOWN

Emma Kauf came to Oregon following a career at Georgia Tech that saw her hit 50 doubles. She enters the week ranked second on the NCAA's career active doubles list with 51. (The active career leader is Sara Vanderford of Texas State with 56). The three-time all-ACC selection at catcher had a career batting average of .344 in 175 games with the Yellow Jackets, In addition to the 50 doubles, Kauf also had 196 career hits with eight triples, 29 home runs and 114 RBI. She led the NCAA in doubles per game - 0.45 - in 2022.

TOP LINE DEFENSE AT SHORTSTOP

Shortstop **Paige Sinicki** has been named to the Pac-12 all-defensive team in both of her first two seasons in Eugene. With one more honor over her final two years, she would become just the second three-time Pac-12 all-defensive player at Oregon, joining former teammate Allee Bunker. She's currently hitting .310 on the season.

> SEASON/CAREER STARTS

| TOTAL STARTS BY PO Pitcher Stevie Hansen Morgan Scott Raegan Breedlove Elise Sokolsky Taylour Spencer | 3 4 1 2 1 | Career 52 24 15 3 |
|---|------------------------|---------------------------------------|
| Catcher Vallery Wong Emma Kauf | 2024 6 5 | Career 50 5 |
| First Base KK Humphreys Alyssa Daniell Tehya Bird Ariel Carlson Vallery Wong | 2024 11 | Career 102 11 6 2 |
| Second Base Vallery Wong KK Humphreys Katie Flannery | 2024 10 1 | Career 6 10 1 |
| Third Base Tehya Bird Paige Sinicki Vallery Wong Remmington Hewitt KK Humphreys | 2024 11 | Career 68 7 2 1 |
| Shortstop Paige Sinicki Tehya Bird | 2024 11 | Career 107 2 |
| Left Field Hanna Delgado Kai Luschar Ariel Carlson Kedre Luschar Vallery Wong | 2024 11 | Career 58 33 19 10 3 |
| Center Field Hanna Delgado Ariel Carlson Kedre Luschar Vallery Wong | 2024 10 1 | Career 90 3 3 |
| Right Field Ariel Carlson Vallery Wong Kedre Luschar Alyssa Daniell Terra McGowan | 2024 10 1 | Career 115 19 10 5 |
| Designated Player Alyssa Daniell Vallery Wong Ariel Carlson Kai Luschar Kedre Luschar Emma Kauf Hanna Delgado Katie Flannery Tehya Bird | 2024 3 1 6 | Career 32 20 10 7 8 6 3 1 1 |





HEAD COACH MELYSSA LOMBARDI





THE LOMBARDI FILE

| Oregon Experience | 6th Season |
|--|-----------------------|
| Head Coaching Experience | 6th Season |
| Collegiate Experience | 27th Season |
| Overall Record at Oregon | 161-85 |
| Pac-12 Record | 39-57 |
| Postseason Record | 8-6 |
| Alma Mater | Oklahoma (1997) |
| 2017 NFCA Division I Assistant Coach of the | Year |
| 4 NFCA National Coaching Staffs of the Year | (2000, 2013, 2016-17) |
| 11 Regional Coaching Staffs of the Year (199 | 99-01, 2004, 2012-18) |
| 27 All-America honors | |
| 53 All-Region accolades | |
| 95 All-Conference honors | |
| 2 USA Softball Pitcher of the Year awards | |
| 12 WCWS appearances (2000-04, 2011-14, 20 | 16-18) |
| 18 NCAA Super Regional appearances | |
| 24 NCAA Tournament appearances | |
| 10 Conference Championships (1999, 2000, | 2009, 2012-18) |
| 5 Conference Tournament titles (2001, 200 | 7, 2010, 2017-18) |
| | |



THE LAST

| - | F | _ | _ |
|---|---|----|---|
| | e | ar | П |

| Team | |
|--|--|
| Won 10+ consecutive games | 13, April 3-30, 2023 |
| Won 14+ consecutive games | 15, March 6-April 1, 2021 |
| Won 16+ consecutive games | |
| Won 17+ consecutive games | |
| Won 15+ consecutive home games | |
| Won 5+ consecutive conference games | |
| Won 10+ consecutive conference games | · · · · · · · · · · · · · · · · · · · |
| Won 5+ consecutive conference home games | |
| Won 5+ consecutive road games | |
| Won 10+ consecutive road games | IZ, March II-May 6, 2016 |
| Had a walk-off win | 4-3 vs. Oregon State (April 30, 2022) |
| Scored 12+ runs in a game | 12 vs. Army (Feb. 11, 2024) |
| Scored 13+ runs in a game | 14 at Arkansas (May 21, 2023) |
| Scored 15+ runs in a game | 16 vs. Lindenwood (April 7, 2023) |
| Scored 17+ runs in a game | 17 vs. Cal Poly (March 3, 2023) |
| Scored 18+ runs in a game | |
| Scored 20+ runs in a game | |
| Scored 10+ runs in three consecutive games | 4, March 7-13, 2021 |
| | |
| Allowed 10+ runs in a game | |
| Allowed 14+ runs in a game | |
| Allowed 16+ runs in a game | 16, UCLA, (April 1, 2016) |
| Coared Europe in an inning | Ove Army Eth inning (Feb 11 2024) |
| Scored 5+ runs in an inning Scored 10+ runs in an inning | |
| Scored 10+ runs in an initing | |
| Shut out an opponent (7+ inning game) | 2-0 vs. San Diego State (Feb. 17, 2024) |
| Shut out consecutive opponents | |
| Shut out three consecutive opponents | 4, March 11, 2020-Feb. 13, 2021 |
| | |
| | |
| Was shut out | |
| Was shut out at home | 2-0 vs. Utah (May 7, 2023) |
| | 2-0 vs. Utah (May 7, 2023) |
| Was shut out at home | 2-0 vs. Utah (May 7, 2023) at Arizona (March 15-16, 2019) |
| Was shut out at home Was shut out in consecutive games Swept a 3-game series | 2-0 vs. Utah (May 7, 2023) at Arizona (March 15-16, 2019) at California (April 27-30, 2023) |
| Was shut out at home | 2-0 vs. Utah (May 7, 2023) at Arizona (March 15-16, 2019) at California (April 27-30, 2023) at California (May 13-15, 2021) |
| Was shut out at home | |

| Γ TIME | |
|--|---|
| | |
| | 15, vs. Army (Feb. 11, 2024) |
| Had 16+ hits in a game | 17, vs. Lindenwood (April 7, 2023) |
| | 18, vs. Drake (Feb. 28,2020) |
| Had 19+ hits in a game | *19 vs. George Washington (Feb. 7, 2020) |
| Had 10+ hits in 5 consecutive games | 5, March 9-11, 2018 |
| Stole 5+ bases in a game | 5, vs. Arizona (April 22, 2023) |
| Stole 6+ bases in a game | 8, at Oregon State (April 1, 2023) |
| Stole 9+ bases in a game | *9, at BYU (March 21, 2022) |
| Overcame a deficit of 5 runs in a win | 6, vs. Portland State (April 23, 2019) |
| | |
| overcume a deficit of o of more rails in a win | |
| | at Pacific, 5 Innings (April 27, 2023) |
| | vs. Long Beach State (Feb. 27, 2022) |
| Was no-nit | 2-0 vs. Utah (May 7, 2023) |
| Struck out 10+ batters | 11, vs. UC Riverside (April 19, 2023) |
| | 14, vs. Portland State (April 19, 2022) |
| | 15, vs. Ole Miss (Feb. 10, 2022) |
| Struck out 16+ batters | 17, vs. George Washington (Feb. 7, 2020) |
| Struck out 18+ batters | *18, at UNLV (Feb. 14, 2014) |
| Individual | |
| | 12, Terra McGowan, April 14-May 6, 2023 |
| | 18, Allee Bunker, Feb. 25-March 26, 2022 |
| | |
| | *19, Courtney Ceo, 2015 |
| III a aread alam | Arial Carlana at Arthurana (Mar. 21 2022) |
| | |
| | |
| | KK Humphreys at Seattle (March 13, 2023) |
| | Alyssa Daniell vs. Lindenwood (April 7, 2023) |
| | Ariel Carlson vs. Liberty (Feb. 9, 2024) |
| | Vallery Wong vs. Oregon State (April 29, 2022) |
| | Haley Cruse vs. Portland State (April 23, 2019) |
| | Terra McGowan vs. Texas State (May 22, 2021) |
| | Jas Williams vs. Oregon State (April 30, 2022) |
| | 2, vs. Notre Dame & at Arkansas (May 19-20, 2023) |
| | |
| | on, 3, vs. Arizona (2) & at Pacific (April 22-27, 2023) |
| | Penn State, vs. UConn, at UNC (March 3-5, 2021) |

Scored 4+ runs in a game....*4, Terra McGowan vs. Wichita State (May 21, 2022)

Had 5+ hits in a game.....*5, Hanna Delgado at UNC Greensboro (March 3, 2022)

Had 8+ RBI in a game....*9, Gwen Svekis vs. Oregon State (March 15, 2015)

Stole 3+ bases in a game......3, KK Humphreys vs. Cal Poly (March 3, 2023) Stole 4+ bases in a game.....*4, Neena Bryant vs. Wichita State (Feb. 14, 2009)

Walked 3+ times in a game3, Ariel Carlson vs. Sacramento State (March 14, 2021)

Threw a no-hitter.....Stevie Hansen vs. Utah Valley, 6 innings (Feb. 17, 2023) Threw a seven-inning no-hitter......Makenna Kliethermes vs. LMU (March 26, 2021) Pitched a complete-game shutout (7+ innings)..... Morgan Scott vs. San Diego State (Feb. 17, 2024)

Struck out 10+ batters in a game...11, Makenna Kliethermes vs. Oregon State (April 30, 2022)

Struck out 12+ batters in a game12, Stevie Hansen vs. Portland State (April 19, 2022) Struck out 13+ batters in a game15, Makenna Kliethermes vs. Ole Miss (Feb. 10, 2022) Struck out 18+ batters in a game.....*18, Cheridan Hawkins at UNLV (Feb. 14, 2014)

^{* -} school record



| > | | | HOME F | RUN BRE | AKDO | WN | | | |
|---------------|---|---------------------|-----------------------------------|-------------|-------------|------|-------------------|-------------------|-------------------|
| No. | Player Alyssa Daniell (1) | Date 2/8 | Opponent vs. Indiana | On Base | Inning | Outs | Count 1-0 | Score 1-5 | Final 5-7 |
| 2. | Ariel Carlson (1) | 2/9 | vs. Liberty | 1 | 2 | 2 | 2-2 | 5-0 | 8-0 |
| 3. 4. 5 | Ariel Carlson (2) Vallery Wong (1) Alvssa Daniell (2) | 2/9 2/17 2.17 | vs. Liberty vs. LMU vs. LMU | 0 1 0 | 5 2 3 | 2 | 0-1 2-2 1-2 | 7-0 0-0 2-0 | 8-0 8-0 8-0 |

| <i>y</i> Duc | KT | REN | DS | |
|--|---|--|--|--|
| | | | Under | |
| | Overall | | Lombardi | |
| Record | 6-5 0-0 | 0-0 | 161-90 | |
| At Home On the Road | | 0-0 | 44-34 | L |
| on the Road Neutral | 1-0 5-5 | 0-0 | 52-34 65-22 | W L |
| | 6-5 | 0-0 | 65-20 | ! [|
| February March | 0-0 | 0-0 | 43-22 | L |
| April | 0-0 | 0-0 | 35-28 | W1 |
| May | 0-0 | 0-0 | 18-20 | L |
| Mondays | 0-0 | 0-0 | 3-2 | W |
| Tuesdays | 0-0 | 0-0 | 3-0 | W1 |
| Wednesdays | 0-0 | 0-0 | 2-0 | W1 |
| Thursdays | 0-1 | 0-0 | 13-10 | L |
| Fridays | 2-2 | 0-0 | 49-30 | L |
| Saturdays | 3-1 | 0-0 | 61-28 | W |
| Sundays | 1-1 | 0-0 | 28-22 | |
| vs. Unranked Opponents | 6-4 | 0-0 | 145-30 | |
| vs. Ranked Opponents | 0-1 | 0-0 | 19-59 | L |
| December Com | | | | |
| Record in Games Decided by 3 runs or less | s 2-4 | 0-0 | 71-45 | I |
| Decided by 1 run | 0-1 | 0-0 | 25-13 | |
| During the day | 4-3 | 0-0 | 116-58 | |
| At night | 2-1 | 0-0 | 45-31 | ۷ |
| | | | | |
| Record When Scoring Less than 3 runs | 1-4 | 0-0 | 16-57 | ı |
| 3+ runs | 5-1 | 0-0 | 144-15 | W |
| 5+ runs | 5-1 | 0-0 | 111-14 | W |
| 8+ runs | 4-0 | 0-0 | 72-3 | W1 |
| 10+ runs | 1-0 | 0-0 | 35-0 | W13 |
| Decard When Allewing | | | | |
| Record When Allowing. Less than 3 runs | 5-1 | 0-0 | 117-6 | |
| Less than 5 runs | 6-4 | 0-0 | 135-29 | |
| 5+ runs | 0-1 | 0-0 | 17-61 | L |
| | | | | |
| Record When | 6-1 | 0-0 | 125-26 | W |
| Scoring first | | 0-0 | | |
| Opponents score first | 0-4 | 0-0 | 35-66 | L |
| Leading after 4 innings | 6-0 | 0-0 | 128-12 | W |
| Trailing after 4 innings | 0-5 | 0-0 | 16-68 | L |
| Tied after 4 innings Leading after 5 innings | 0-0 | 0-0 | 16-9 | L |
| PAULUL ALIEL 3 IDDIDAS | 6-0 | 0-0 | 133-7 | W |
| | 0-6 | \cap | 17-41- | |
| Trailing after 5 innings | 0-5 | 0-0 | 12-65 | |
| Trailing after 5 innings Tied after 5 innings | 0-0 | 0-0 | 15-11 | L |
| Trailing after 5 innings Tied after 5 innings Leading after 6 innings | 0-0 6-0 | 0-0 0-0 | 15-11 138-1 | W10 |
| Trailing after 5 innings Tied after 5 innings Leading after 6 innings Trailing after 6 innings | 0-0 6-0 0-5 | 0-0 0-0 0-0 | 15-11 138-1 4-29 | W10 L1 |
| Trailing after 5 innings Tied after 5 innings Leading after 6 innings Trailing after 6 innings Tied after 6 innings | 0-0 6-0 0-5 0-0 | 0-0 0-0 0-0 0-0 | 15-11 138-1 4-29 10-7 | W10 L1 |
| Trailing after 5 innings Tied after 5 innings Leading after 6 innings Trailing after 6 innings Tied after 6 innings Extra inning games | 0-0 6-0 0-5 0-0 0-0 | 0-0 0-0 0-0 0-0 0-0 | 15-11 138-1 4-29 10-7 4-4 | L1 W10 L1 L |
| Trailing after 5 innings Tied after 5 innings Leading after 6 innings Trailing after 6 innings Tied after 6 innings Extra inning games Out-hitting opponent | 0-0 6-0 0-5 0-0 0-0 5-1 | 0-0 0-0 0-0 0-0 0-0 0-0 | 15-11 138-1 4-29 10-7 4-4 135-12 | L W10 L1 L |
| Trailing after 5 innings Tied after 5 innings Leading after 6 innings Trailing after 6 innings Tied after 6 innings Extra inning games Out-hitting opponent Getting out-hit | 0-0 6-0 0-5 0-0 0-0 5-1 1-3 | 0-0 0-0 0-0 0-0 0-0 0-0 0-0 | 15-11 138-1 4-29 10-7 4-4 135-12 15-68 | L W10 L1 L L |
| Trailing after 5 innings Tied after 5 innings Leading after 6 innings Trailing after 6 innings Tied after 6 innings Extra inning games Out-hitting opponent Getting out-hit Tied in hits | 0-0 6-0 0-5 0-0 0-0 5-1 1-3 0-1 | 0-0 0-0 0-0 0-0 0-0 0-0 0-0 | 15-11 138-1 4-29 10-7 4-4 135-12 15-68 11-9 | L W10 L1 L L |
| Trailing after 5 innings Tied after 5 innings Leading after 6 innings Trailing after 6 innings Tied after 6 innings Extra inning games Out-hitting opponent Getting out-hit Tied in hits Committing no errors | 0-0 6-0 0-5 0-0 0-0 5-1 1-3 0-1 4-2 | 0-0 0-0 0-0 0-0 0-0 0-0 0-0 0-0 | 15-11 138-1 4-29 10-7 4-4 135-12 15-68 11-9 96-37 | L W10 L1 L L L |
| Trailing after 5 innings Tied after 5 innings Leading after 6 innings Trailing after 6 innings Tied after 6 innings Extra inning games Out-hitting opponent Getting out-hit Tied in hits Committing no errors Committing 1-3 errors | 0-0 6-0 0-5 0-0 0-0 5-1 1-3 0-1 4-2 2-3 | 0-0 0-0 0-0 0-0 0-0 0-0 0-0 0-0 0-0 | 15-11 138-1 4-29 10-7 4-4 135-12 15-68 11-9 96-37 33-50 | L W10 L1 L L L |
| Trailing after 5 innings Tied after 5 innings Leading after 6 innings Trailing after 6 innings Tied after 6 innings Extra inning games Out-hitting opponent Getting out-hit Tied in hits Committing no errors Committing 1-3 errors Committing 4+ errors | 0-0 6-0 0-5 0-0 0-0 5-1 1-3 0-1 4-2 2-3 0-0 | 0-0 0-0 0-0 0-0 0-0 0-0 0-0 0-0 0-0 0-0 | 15-11 138-1 4-29 10-7 4-4 135-12 15-68 11-9 96-37 33-50 0-1 | L W10 L1 L L L L |
| Trailing after 5 innings Tied after 5 innings Leading after 6 innings Trailing after 6 innings Tied after 6 innings Extra inning games Out-hitting opponent Getting out-hit Tied in hits Committing no errors Committing 1-3 errors Committing 4+ errors Oregon homers | 0-0 6-0 0-5 0-0 0-0 5-1 1-3 0-1 4-2 2-3 0-0 3-1 | 0-0 0-0 0-0 0-0 0-0 0-0 0-0 0-0 0-0 0-0 | 15-11 138-1 4-29 10-7 4-4 135-12 15-68 11-9 96-37 33-50 0-1 103-36 | L W10 L1 L L L L L |
| Trailing after 5 innings Tied after 5 innings Leading after 6 innings Trailing after 6 innings Tied after 6 innings Extra inning games Out-hitting opponent Getting out-hit Tied in hits Committing no errors Committing 1-3 errors Committing 4+ errors Oregon homers Opponents homer | 0-0 6-0 0-5 0-0 0-0 5-1 1-3 0-1 4-2 2-3 0-0 3-1 1-3 | 0-0 0-0 0-0 0-0 0-0 0-0 0-0 0-0 0-0 0-0 | 15-11 138-1 4-29 10-7 4-4 135-12 15-68 11-9 96-37 33-50 0-1 103-36 54-68 | L W10 L1 L L L L L L U L U L U L U L U L U L U L |
| Trailing after 5 innings Tied after 5 innings Leading after 6 innings Trailing after 6 innings Trailing after 6 innings Tied after 6 innings Extra inning games Out-hitting opponent Getting out-hit Tied in hits Committing no errors Committing 1-3 errors Committing 4+ errors Oregon homers Opponents homer Striking out 6 or less | 0-0 6-0 0-5 0-0 0-0 5-1 1-3 0-1 4-2 2-3 0-0 3-1 1-3 5-5 | 0-0 0-0 0-0 0-0 0-0 0-0 0-0 0-0 0-0 0-0 | 15-11 138-1 4-29 10-7 4-4 135-12 15-68 11-9 96-37 33-50 0-1 103-36 54-68 71-59 | L W10 L1 L L L L L L L L L L L L L L L L L L |
| Trailing after 5 innings Tied after 5 innings Leading after 6 innings Trailing after 6 innings Trailing after 6 innings Tied after 6 innings Extra inning games Out-hitting opponent Getting out-hit Tied in hits Committing no errors Committing 1-3 errors Committing 4+ errors Oregon homers Opponents homer Striking out 6 or less Striking out 7+ | 0-0 6-0 0-5 0-0 0-0 5-1 1-3 0-1 4-2 2-3 0-0 3-1 1-3 5-5 1-0 | 0-0 0-0 0-0 0-0 0-0 0-0 0-0 0-0 0-0 0-0 | 15-11 138-1 4-29 10-7 4-4 135-12 15-68 11-9 96-37 33-50 0-1 103-36 54-68 71-59 93-30 | L W10 L1 L L L L L L U U U U U U U U U U U U |
| Trailing after 5 innings Tied after 5 innings Leading after 6 innings Trailing after 6 innings Trailing after 6 innings Tied after 6 innings Extra inning games Out-hitting opponent Getting out-hit Tied in hits Committing no errors Committing 1-3 errors Committing 4+ errors Oregon homers Opponents homer Striking out 6 or less Striking out 7+ Striking out 10+ | 0-0 6-0 0-5 0-0 0-0 5-1 1-3 0-1 4-2 2-3 0-0 3-1 1-3 5-5 1-0 | 0-0 0-0 0-0 0-0 0-0 0-0 0-0 0-0 0-0 0-0 | 15-11 138-1 4-29 10-7 4-4 135-12 15-68 11-9 96-37 33-50 0-1 103-36 54-68 71-59 93-30 35-5 | L W10 L1 L L L L L L V V W W |
| Trialling after 5 innings Trialling after 5 innings Tied after 5 innings Leading after 6 innings Leading after 6 innings Trialling after 6 innings Trialling after 6 innings Extra inning games Out-hitting opponent Getting out-hit Tried in hits Committing no errors Committing 1-3 errors Committing 1-3 errors Oregon homers Opponents homer Striking out 6 or less Striking out 7+ Striking out 10+ Issuing no walks Walking 1-3 batters | 0-0 6-0 0-5 0-0 0-0 5-1 1-3 0-1 4-2 2-3 0-0 3-1 1-3 5-5 1-0 | 0-0 0-0 0-0 0-0 0-0 0-0 0-0 0-0 0-0 0-0 | 15-11 138-1 4-29 10-7 4-4 135-12 15-68 11-9 96-37 33-50 0-1 103-36 54-68 71-59 93-30 | L U W100 L1 L L L L L L L L L L L L L L L L L |





Team Total Runs 2-Out Runs Indiana 5 1 Kansas 5 1 Liberty 8 2 Missouri State 8 2 Clemson 2 0 Army 12 5 Texas A&M 1 0 LMU 0 0 LMU 8 4 San Diago State 2 0

| Missouri State | 8 | 2 |
|---------------------|----|---|
| Clemson | 2 | 0 |
| Army | 12 | 5 |
| Texas A&M | 1 | 0 |
| LMU | 0 | 0 |
| LMU | 8 | 4 |
| San Diego State | 2 | 0 |
| Texas A&M | 0 | 0 |
| Central Florida | | |
| Baylor | | |
| Notre Dame | | |
| Long Beach State | | |
| Nebraska | | |
| Mount St. Mary's | | |
| Maryland | | |
| Maryland | | |
| Florida State | | |
| Mount St. Mary's | | |
| California | | |
| California | | |
| California | | |
| Utah | | |
| Utah | | |
| Utah | | |
| Arizona State | | |
| Arizona State | | |
| Arizona State | | |
| Cal State Fullerton | | |
| UCLA | | |
| UCLA | | |
| UCLA | | |
| Washington | | |
| Washington | | |
| Washington | | |
| Grand Canyon | | |
| Arizona | | |
| Arizona | | |
| Arizona | | |
| Oregon State | | |
| Oregon State | | |
| Oregon State | | |

51

15

Northern Colorado

Stanford Stanford Stanford

Total

| > | 202 | 24 SI | ERIE | S-BY | -SER | IES S | TATS | ; | | |
|---|-----|-------|------|------|------|-------|------|-----|-------|----|
| Batting | W-L | Avg. | R | Н | 2B | 3B | HR | RBI | ВВ | К |
| NFCA Leadoff Classic | 4-2 | .357 | 40 | 56 | 12 | 3 | 3 | 37 | 15 | 19 |
| Campbell/Cartier Classic | 2-3 | .267 | 11 | 35 | 5 | 0 | 2 | 10 | 13 | 29 |
| Mary Nutter Classic | | | | | | | | | | |
| Jane Sanders Classic | | | | | | | | | | |
| California | | | | | | | | | | |
| Utah | | | | | | | | | | |
| Arizona State | | | | | | | | | | |
| Cal State Fullerton / UCLA | | | | | | | | | | |
| Washington | | | | | | | | | | |
| Grand Canyon / Arizona | | | | | | | | | | |
| Oregon State | | | | | | | | | | |
| Northern Colorado | | | | | | | | | | |
| Stanford | | | | | | | | | | |
| Pac-12 Tournament | | | | | | | | | | |
| Pitching | W-L | ERA | н | R | ER | ВВ | K | SV | Score | |
| NFCA Leadoff Classic | 4-2 | 1.89 | 33 | 14 | 10 | 4 | 24 | 0 | 40-14 | |
| Campbell/Cartier Classic | 2-3 | 1.31 | 26 | 10 | 6 | 6 | 12 | 0 | 11-10 | |
| Mary Nutter Classic | | | | | | | | | | |
| Jane Sanders Classic | | | | | | | | | | |
| California | | | | | | | | | | |
| Utah | | | | | | | | | | |
| | | | | | | | | | | |
| | | | | | | | | | | |
| Arizona State | | | | | | | | | | |
| Arizona State Cal State Fullerton / UCLA | | | | | | | | | | |
| Arizona State Cal State Fullerton / UCLA Washington | | | | | | | | | | |
| Arizona State Cal State Fullerton / UCLA Washington Grand Canyon / Arizona Oregon State | | | | | | | | | | |
| Arizona State Cal State Fullerton / UCLA Washington Grand Canyon / Arizona Oregon State Northern Colorado | | | | | | | | | | |
| Arizona State Cal State Fullerton / UCLA Washington Grand Canyon / Arizona Oregon State | | | | | | | | | | |

> RECORD VS. CONFERENCES

| ACC | 0-1 |
|-----------------|-----|
| Big XII | 1-0 |
| Big Sky | 0-2 |
| Big Ten | 0-1 |
| Big West | |
| Conference USA | 1-0 |
| MAAC | |
| Missouri Valley | 1-0 |
| Mountain West | 1-0 |
| Pac-12 | |
| Patriot | 1-0 |
| SEC | |
| WAC | |
| WCC | 1-1 |
| | |

2024 PINCH-HITTING

| Player | Line |
|--------------------|---------------|
| Remmington Hewitt. | .1-1, 2B, RBI |
| Katie Flannery | .0-4 |
| Kedre Luschar | .0-3 |
| Totals | .0-2 |

NONCONFERENCE OPPONENT RECORDS

| Team | League | Overall | Conf. |
|---------------------|----------|---------|-------|
| Indiana | Big Ten | 8-2 | 0-0 |
| Kansas | Big XII | 4-5 | 0-0 |
| Liberty | C USA | 2-7 | 0-0 |
| Missouri State | MVC | 2-6 | 0-0 |
| Army | Patriot | 0-9 | 0-0 |
| Texas A&M | SEC | 9-0 | 0-0 |
| LMU | WCC | 2-7 | 0-0 |
| San Diego State | MWC | 5-5 | 0-0 |
| Central Florida | Big XII | | |
| Baylor | Big XII | | |
| Notre Dame | ACC | | |
| Long Beach State | Big West | | |
| Nebraska | Big Ten | | |
| Mount St. Mary's | MAAC | | |
| Maryland | Big Ten | | |
| Florida State | ACC | | |
| Cal State Fullerton | Big West | | |
| Grand Canyon | WAC | | |
| Northern Colorado | Big Sky | | |





RECORDS WATCH

INDIVIDUAL CAREER

| SAV | 'ES | | |
|-----------|-----|---------------------------------|------------------------|
| No. | SV | Player | Year |
| 1. | 17 | Cheridan Hawkins | 2013-16 |
| 2. | 11 | Jessica Moore | 2010-13 |
| | 11 | Andrea Vidlund | 2000-03 |
| 4. | 10 | Amy Harris | 2003-06 |
| 5. | 7 | Morgan Scott | 2023 |
| Э. | 1 | morgan scott | 2023 |
| 5. | 7 | Raegan Breedlove | 2021-23 |
| 5. | • | • | |
| 5. | 7 | Raegan Breedlove | 2021-23 |
| J. | 7 | Raegan Breedlove Alicia Cook | 2021-23 2005-08 |

| Т | R | IP | L | Ε | S |
|---|---|----|---|---|---|
|---|---|----|---|---|---|

| IKII | PLES | | |
|-------------|------|-----------------|---------|
| No. | 3B | Player | Years |
| 1. | 16 | Kathy Stahl | 1993-96 |
| 2. | 15 | Alysson Smith | 1976-79 |
| 3. | 13 | Janie Takeda | 2012-15 |
| 4. | 11 | Kim Manning | 1989-92 |
| | 11 | Laura Schmidt | 1991-94 |
| 6. | 10 | Lindsey Welch | 1997-00 |
| 7. | 9 | Suzie Barnes | 2004-07 |
| 8. | 8 | Lisa Preston | 1993-96 |
| 9. | 7 | Breanne Sabol | 2003-06 |
| | 7 | Julie Cavanaugh | 1988-91 |
| | 7 | Susan Voeller | 1986-88 |
| ALSO | | | |
| | 6 | Hanna Delgado | 2021-24 |

INDIVIDUAL SEASON

HOME RUNS

| No. | HR | Player | Year |
|-----|-----|------------------|------|
| 1. | 19 | Ann Marie Topps | 2007 |
| 2. | 17 | Gwen Svekis | 2018 |
| | 17 | Nikki Udria | 2016 |
| 4. | 16 | DJ Sanders | 2018 |
| | 16 | Andrea Vidlund | 2003 |
| 6. | 15 | Janelle Lindvall | 2016 |
| | 15 | Koral Costa | 2015 |
| | 15 | Jill Robinson | 2000 |
| | 15 | Ariel Carlson | 2022 |
| 10. | 14 | Kailee Cuico | 2013 |
| | 14 | Jenn Salling | 2007 |
| | 14 | Katie Mackey | 1999 |
| | | | |
| SAV | 'ES | | |
| No. | SV | Player | Year |

| No. | SV | Player | Year |
|-----|----|------------------|------|
| 1. | 11 | Andrea Vidlund | 2003 |
| 2. | 7 | Morgan Scott | 2023 |
| | 7 | Cheridan Hawkins | 2015 |
| 4. | 6 | Cheridan Hawkins | 2013 |
| | 6 | Amy Harris | 2003 |
| | 6 | Jan Larson | 1989 |
| 7. | 5 | Alicia Cook | 2008 |
| | 5 | Natasha Dumoski | 1992 |
| 9. | 4 | Jessica Moore | 2010 |
| | 4 | Katie Wiese | 1989 |

INDIVIDUAL SINGLE GAME

DOUBLES

| No. | 2B | Player vs. Opponent, Date | | | |
|-----|----|--------------------------------------|--|--|--|
| 1 | 3 | Ariel Carlson vs. Army, 2/11/24 | | | |
| | 3 | Terra McGowan at CSUN, 2/11/22 | | | |
| | 3 | Kailee Cuico vs. Utah State, 3/20/11 | | | |
| | 3 | Kathy Stahl vs. Puget Sound, 5/1/94 | | | |
| 5. | 2 | Many Times | | | |

| RB | I | |
|-----|-----|--|
| No. | RBI | Player vs. Opponent, Date |
| 1. | 9 | Gwen Svekis vs. Oregon State, 3/15/15 |
| 2. | 7 | Ariel Carlson at Arkansas, 5/21/23 |
| | 7 | Kailee Cuico vs. #1 UCLA, 4/5/14 |
| | 7 | Breanna Sabol vs. Cal State Northridge, 3/4/06 |
| | 7 | Lindsey Welch vs. lowa, 5/16/98 |
| | 7 | Katie Mackey vs. Washington, 5/2/98 |
| | 7 | Anna Poore vs. Stanford, 4/12/91 |

TEAM SINGLE GAME

DOUBLES

| No. 1. | 2B 7 | Opponent, Date vs. Army, 2/11/24 | |
|-----------|---------|-------------------------------------|--|
| | 7 | vs. Idaho State, 2/21/20 | |
| | 7 | at Arizona, 5/10/14 | |
| | 7 | Utah State, 3/20/11 | |



#12 RHP RAEGAN BREEDLOVE



SENIOR | PITCHER R/R | 5'9" SHASTA LAKE, CALIF. CENTRAL VALLEY HS

CAREER SINGLE-GAME HIGHS Stat No. Opponent

Innings 6.0 at Arizona State (4/15/23) Strikeouts 4 3x, last vs. Missouri (2/25/23)

CAREER NO-HITTERS

BIO QUICK HITS

JUNIOR SEASON (2023)

- » Ranked 10th in the Pac-12 in ERA (2.81)
- » Set career highs in games (31), strikeouts (29) and innings pitched (67.1)
- » Allowed just 7 ER in her last 30.1 IP
- » Threw 4.1 scoreless innings in relief in the Utah series (5/5-7)
- » Threw 3.2 innings of no-hit ball at Pacific to earn a win (4/27)
- » Threw a career high 6.0 innings and allowed 2 runs (1 earned) on 4 hits in picking up the win at ASU (4/15)
- » Saved both ends of a doubleheader on April 1 at Oregon State
- » In the second game of that DH, got the final two outs with runners at second and third to save the Ducks' 2-0 win
- » Got the win in relief at No. 10 Washington (3/10), going 4.2 innings and allowing two runs with three strikeouts
- » Terrific start against No. 24 Missouri (2/25) where she matched her career highs in innings (5.0) and strikeouts (4)
- » Went 3.0 innings for the save against UC Riverside (2/17)
- » Got the Ducks' first win of the season, going 3.0 innings in relief against Wisconsin (2/10)

SOPHOMORE SEASON (2022)

- » Appeared in 18 games with one start
- » Had a 2-0 record with a save
- » Pitched the final inning of a combined no-hitter vs. Long Beach State (2/27) with Jordan Dail
- » Got the win in relief at UNC Greensboro (3/3) after allowing just one run on one hit in three innings
- » Struck out the side in her one inning of work against North Dakota State (3/12)
- » Pitched the final three innings of the Ducks' win at Utah (3/19) for the save
- » Got the win in relief at BYU (3/21) by throwing 2.1 shutout innings.

FRESHMAN SEASON (2021)

- » Finished regular season tied for the Pac-12 lead with three saves
- » Got the save in the regular season finale at California on May 15, pitching a scoreless seventh inning
- » Earned second save in a 6-5 extra-inning win at Arizona State on April 30, tossing a scoreless ninth inning
- » Picked up first career save in a win over Stanford on April 24, working out of a jam with runners on first and second and no outs with a double play and ground out
- » Combined with Samaria Diaz to throw the fourth perfect game in program history in her first career outing, retiring all four batters she faced vs. Montana on Feb. 12 with a strikeout
- » Tossed three scoreless innings with four strikeouts against Montana in her first career start on Feb. 14
- » Got the win at Fresno State on Feb. 21, getting the start and going four innings, allowing a run on two hits with two strikeouts
- » Went a career-long five innings giving up no runs on two hits with four strikeouts to get the win over Sacramento State on March 14

CAREER APPEARANCES

2024 - SENIOR SEASON

| Date | Opponent | IP | Н | R | ER | вв | K |
|------|----------------------|-----|---|---|----|----|---|
| 2/8 | vs Indiana (ND) | 2.0 | 2 | 2 | 2 | 1 | 1 |
| 2/9 | vs. Kansas (ND) | 1.2 | 2 | 0 | 0 | 1 | 0 |
| 202 | 3 - JUNIOR SEAS | ON | | | | | |
| Date | Opponent | IP | н | R | ER | вв | ĸ |
| 2/10 | vs Wisconsin (W) | 3.0 | 1 | 0 | 0 | 2 | 1 |
| 2/10 | vs Oklahoma St. (ND) | 0.0 | 1 | 1 | 1 | 2 | 0 |
| 2/12 | vs NDSU (ND) | 2.1 | 2 | 1 | 0 | 0 | 1 |
| 2/17 | at UC Riverside (S) | 3.0 | 2 | 0 | 0 | 0 | 2 |
| 2/18 | vs LMU (ND) | 2.0 | 1 | 3 | 3 | 2 | 2 |
| 2/18 | at SDSU (ND) | 0.2 | 3 | 2 | 2 | 0 | 1 |
| 2/25 | vs Missouri (ND) | 5.0 | 6 | 2 | 2 | 1 | 4 |
| 2/26 | vs UC San Diego (ND) | 2.0 | 1 | 0 | 0 | 1 | 0 |
| 3/2 | vs Fresno St. (ND) | 1.0 | 4 | 1 | 1 | 0 | 0 |
| 3/3 | vs Minnesota (ND) | 3.0 | 3 | 0 | 0 | 0 | 0 |
| 3/4 | vs San Jose St. (ND) | 4.1 | 3 | 2 | 2 | 1 | 3 |
| 3/10 | at Washington (W) | 4.2 | 4 | 2 | 2 | 3 | 3 |
| 3/11 | at Washington (ND) | 1.1 | 1 | 1 | 1 | 1 | 1 |
| 3/12 | at Washington (L) | 2.1 | 7 | 8 | 4 | 0 | 0 |
| 3/19 | Stanford (L) | 1.2 | 5 | 2 | 2 | 0 | 0 |
| 3/25 | UCLA (ND) | 1.0 | 2 | 0 | 0 | 0 | 2 |
| 3/26 | UCLA (ND) | 0.2 | 0 | 0 | 0 | 0 | 1 |
| 4/1 | at Oregon State (S) | 2.0 | 2 | 0 | 0 | 0 | 1 |
| 4/1 | at Oregon State (S) | 0.2 | 0 | 0 | 0 | 0 | 0 |
| 4/2 | at Oregon State (L) | 2.2 | 3 | 2 | 1 | 1 | 1 |
| 4/7 | Lindenwood (ND) | 2.0 | 3 | 0 | 0 | 0 | 1 |
| 4/15 | at Arizona St. (W) | 6.0 | 4 | 2 | 1 | 2 | 0 |
| 4/22 | Arizona (ND) | 1.1 | 1 | 1 | 1 | 1 | 1 |
| 4/23 | Arizona (ND) | 1.1 | 4 | 3 | 1 | 0 | 0 |
| 4/27 | at Pacific (W) | 3.2 | 0 | 0 | 0 | 1 | 0 |
| 4/28 | at California (ND) | 1.0 | 2 | 1 | 0 | 0 | 2 |
| 5/6 | Utah (ND) | 0.1 | 0 | 0 | 0 | 0 | 0 |
| 5/7 | Utah (ND) | 4.1 | 4 | 0 | 0 | 0 | 0 |
| 5/19 | vs Notre Dame (ND) | 0.2 | 3 | 2 | 2 | 0 | 0 |

| 2022 | - | SC | P | Н | 0 | M | OF |)F | SE | . Δ | S | 0 | N |
|------|---|----|---|---|---|---|----|----|----|-----|---|---|---|

5/25 at Oklahoma St. (ND) 2.2

5/26 at Oklahoma St. (ND) 0.2

| Date | Opponent | IP | н | ĸ | ĿК | BB | ĸ |
|------|--------------------|-----|---|---|----|----|---|
| 2/11 | at CSUN (ND) | 2.0 | 1 | 0 | 0 | 1 | 2 |
| 2/18 | at Baylor (ND) | 2.0 | 5 | 3 | 3 | 0 | 2 |
| 2/25 | vs Missouri (ND) | 2.0 | 1 | 1 | 0 | 0 | 0 |
| 2/26 | vs Seattle (ND) | 0.2 | 1 | 0 | 0 | 0 | 1 |
| 2/27 | vs LBSU (ND) | 1.0 | 0 | 0 | 0 | 0 | 1 |
| 3/3 | at Greensboro (W) | 3.0 | 1 | 1 | 1 | 0 | 2 |
| 3/5 | vs UConn (ND) | 2.0 | 1 | 0 | 0 | 1 | 1 |
| 3/12 | NDSU (ND) | 1.0 | 0 | 0 | 0 | 0 | 3 |
| 3/19 | at Utah (S) | 3.0 | 1 | 0 | 0 | 0 | 0 |
| 3/19 | at Utah (ND) | 0.2 | 4 | 4 | 4 | 0 | 0 |
| 3/21 | at BYU (W) | 2.1 | 2 | 0 | 0 | 0 | 1 |
| 3/25 | California (ND) | 0.1 | 4 | 6 | 6 | 2 | 0 |
| 4/8 | Arizona State (ND) | 3.1 | 2 | 1 | 1 | 1 | 0 |
| 4/9 | Arizona State (ND) | 0.2 | 0 | 0 | 0 | 0 | 0 |
| 4/10 | Arizona State (ND) | 1.0 | 5 | 3 | 3 | 1 | 0 |
| 4/14 | at Arizona (ND) | 0.0 | 3 | 3 | 2 | 0 | 0 |
| 4/16 | at Arizona (ND) | 0.1 | 3 | 3 | 3 | 1 | 0 |
| 4/22 | Washington (ND) | 0.1 | 1 | 0 | 0 | 1 | 1 |


3

BREEDLOVE'S CAREER STATS

| Year | ERA | W | L | App | GS | CG | SHO | CBO | SV | IP | Н | R | ER | BB | S0 | 2B | 3B | HR | BF | B/Avg | WP | HBP | BK | SFA | SHA |
|--------|------|----|---|-----|----|----|-----|-----|----|-------|-----|----|----|----|----|----|----|----|-----|-------|----|-----|----|-----|-----|
| 2021 | 1.99 | 4 | 0 | 16 | 3 | 0 | 0 | 4 | 3 | 31.2 | 21 | 10 | 9 | 8 | 17 | 2 | 0 | 0 | 123 | .193 | 1 | 3 | 0 | 0 | 3 |
| 2022 | 6.27 | 2 | 0 | 18 | 1 | 0 | 0 | 3 | 1 | 25.2 | 35 | 25 | 23 | 8 | 14 | 1 | 3 | 5 | 123 | .313 | 4 | 2 | 0 | 0 | 1 |
| 2023 | 2.81 | 4 | 3 | 31 | 10 | 0 | 0 | 2 | 3 | 67.1 | 76 | 41 | 27 | 20 | 29 | 10 | 2 | 2 | 305 | .273 | 8 | 2 | 0 | 2 | 3 |
| 2024 | 3.82 | 0 | 0 | 2 | 1 | 0 | 0 | 0 | 0 | 3.2 | 4 | 2 | 2 | 2 | 1 | 1 | 0 | 0 | 17 | .267 | 1 | 0 | 0 | 0 | 0 |
| TOTALS | 3.33 | 10 | 3 | 67 | 15 | 0 | 0 | 9 | 7 | 128.1 | 136 | 78 | 61 | 38 | 61 | 14 | 5 | 7 | 568 | .265 | 14 | 7 | 0 | 2 | 7 |



#00 RHP STEVIE HANSEN



JUNIOR | PITCHER R/R | 5'6" NORCO, CALIF. NORCO HS

CAREER SINGLE-GAME HIGHS

| Stat | No. | Opponent |
|------|-----|----------|
| | | |

Innings 7.0 3x, last vs. Florida (2/25/23) Strikeouts 12 vs. Portland State (4/19/22)

CAREER NO-HITTERS

2/17/23 vs. Utah Valley (6 IP, 1 BB, 9K)

BIO QUICK HITS

CAREER HONORS

- » 2024 USA Softball Preseason Top 50
- » 2023 NFCA All-Pacific Region Second Team
- » D1 Softball National Pitcher of the Week (2/28)
- » Pac-12 Pitcher of the Week (2/27)
- » 2022 Third-Team All-Pac-12
- » 2022 Pac-12 All-Freshman Team
- » 2022 NFCA All-Pacific Region Third Team
- » Pac-12 Freshman of the Week (May 9, 2022)

JUNIOR SEASON (2024)

- » Leads the Pac-12 in strikeout-to-walk ratio (14-to-1)
- » Second in the Pac-12 in walks per 7 innings (0.57)
- » Fourth in the league in strikeouts per 7 innings (7.9)
- » Tough-luck performance Feb. 16 vs. LMU where allowed just two earned runs in a complete game loss

SOPHOMORE SEASON (2023)

- » 4th in the Pac-12 with a career-high 20 wins
- » 9th in the Pac-12 in strikeouts (110)
- » Picked up two wins at the NCAA Regional against Notre Dame and No. 13 Arkansas
- » Got a win and a save on the Cal trip (4/28-30)
- » Threw the final 2.2 innings, giving up just one hit, to lock down the Ducks' come-from-behind 8-5 win at Cal (4/30)
- » Didn't allow a run in 5.0 innings, giving up three hits and striking out three, for win No. 16 at Arizona State (4/16)
- » Earned her 14th win of the season by allowing just one run in 6.0 innings against Montana (4/3)
- » Threw 6.1 innings of shutout ball to get the win at Oregon State (4/1)
- » Went 5.0 innings in a no-decision against No. 7 Stanford (3/17), scattering 7 hits and giving up 1 run
- » Threw 5-hit, 5 inning shutout at Seattle (3/13), striking out 9 while walking none
- » Had 11-game winning streak from Feb. 12-March 4
- » During that streak, had a 0.75 ERA with 58 Ks and 7 BB in 56.1 IP and allowed just 6 ER with a .162 opponent bating avg.
- » Went 3-0 at the Judi Garman Classic, including 6.0 IP in relief (no runs, two hits) to get the win against Fresno State (3/2)
- » Threw one-hit, 8-0, shutout vs. No 3 Florida (2/25), facing two batters over the minimum
- » Complete game 2-1 win against No. 19 Northwestern (2/24)
- » At the Mary Nutter Classic (2/24-26), went 4-0 with a 1.27 ERA, earning wins against No. 3 Florida, No. 19 Northwestern, No. 24 Missouri and UC San Diego. Allowed 4 earned runs on 14 hits with 13 K's and 4 BB in 22.0 IP. Opponents hit .179 against her
- » Threw her first no-hitter Feb. 17 vs. Utah Valley. Struck out nine and walked one in Oregon's 9-0, 6 inning win
- » Went 5.2 innings and allowed two runs for the win against San Diego State (2/18)
- » Pitched 4.2 shutout innings in relief to get the win against UC Riverside (2/19)
- » At the Campbell/Cartier Classic, went 3-0, with a 0.78 ERA in 18.09 innings. Gave up 2 runs on 10 hits. Struck out 24 with 2 BB
- » No runs and 6K in 3.2 innings of relief to get W vs. NDSU (2/12)

HANSEN'S CAREER STATS

| Year | ERA | W | L | App | GS | CG | SH0 | CS0 | SV | IP | Н | R | ER | BB | S0 | 2B | 3B | HR | BF | B/Avg | WP | HBP | BK | SFA | SHA |
|-------|------|----|----|-----|----|----|-----|-----|----|-------|-----|-----|-----|----|-----|----|----|----|------|-------|----|-----|----|-----|-----|
| 2022 | 3.27 | 13 | 8 | 36 | 25 | 5 | 2 | 2 | 1 | 124.1 | 106 | 67 | 58 | 32 | 126 | 17 | 4 | 29 | 530 | .223 | 5 | 13 | 0 | 3 | 7 |
| 2023 | 2.63 | 20 | 7 | 38 | 24 | 6 | 3 | 3 | 1 | 146.1 | 123 | 60 | 55 | 34 | 110 | 22 | 4 | 16 | 608 | .225 | 5 | 13 | 0 | 5 | 9 |
| 2024 | 2.27 | 0 | 2 | 4 | 3 | 1 | 0 | 1 | 0 | 12.1 | 15 | 10 | 4 | 1 | 14 | 2 | 1 | 2 | 57 | .278 | 0 | 0 | 0 | 0 | 2 |
| TOTAL | 2.89 | 33 | 17 | 78 | 52 | 12 | 5 | 6 | 2 | 283.0 | 244 | 137 | 117 | 67 | 250 | 41 | 9 | 47 | 1195 | .227 | 10 | 26 | 0 | 8 | 18 |

CAREER APPEARANCES

| 2024 - JUNIOR SEASON | | | | | | | | | | | | | |
|----------------------|-----------------------|-----|---|---|----|----|---|--|--|--|--|--|--|
| Date | Opponent | IΡ | Н | R | ER | вв | K | | | | | | |
| 2/8 | vs. Indiana (L) | 2.0 | 5 | 5 | 2 | 0 | 3 | | | | | | |
| 2/10 | vs. Missouri St. (ND) | 2.0 | 1 | 0 | 0 | 0 | 4 | | | | | | |
| 2/11 | vs. Army (ND) | 2.1 | 3 | 1 | 0 | 0 | 4 | | | | | | |
| 2/16 | vs. LMU (L) | 6.0 | 6 | 4 | 2 | 1 | 3 | | | | | | |

| 2/16 | VS. LMU (L) | 6.0 | 6 | 4 | 2 | ı | 3 |
|------|----------------------|-----|-----|---|----|----|---|
| 2023 | 3 - SOPHOMORE | SEA | SON | | | | |
| Date | Opponent | ΙP | Н | R | ER | вв | Κ |
| 2/9 | vs. Maryland (L) | 0.2 | 2 | 5 | 5 | 2 | 1 |
| 2/10 | vs. Okla St. (L) | 4.0 | 2 | 2 | 2 | 2 | 4 |
| 2/11 | vs. Ole Miss (ND) | 1.0 | 1 | 0 | 0 | 0 | 2 |
| 2/12 | vs. NDSU (W) | 3.2 | 2 | 0 | 0 | 0 | 6 |
| 2/17 | vs. Utah Valley (W) | 6.0 | 0 | 0 | 0 | 1 | 9 |
| 2/18 | vs. LMU (ND) | 1.2 | 1 | 0 | 0 | 0 | 4 |
| 2/18 | at SDSU (W) | 5.2 | 7 | 2 | 2 | 1 | 4 |
| 2/19 | vs. UCR (W) | 4.2 | 2 | 0 | 0 | 0 | 7 |
| 2/24 | vs. Fullerton (ND) | 1.2 | 4 | 2 | 1 | 1 | 0 |
| 2/24 | vs. N'western (W) | 7.0 | 4 | 1 | 1 | 2 | 5 |
| 2/25 | vs. Florida (W) | 7.0 | 1 | 0 | 0 | 0 | 1 |
| 2/25 | vs. Missouri (W) | 1.1 | 2 | 2 | 3 | 0 | 1 |
| 2/26 | vs. UC San Diego (W) | 5.0 | 3 | 1 | 0 | 1 | 6 |
| 3/2 | vs. Fresno St. (W) | 6.0 | 2 | 0 | 0 | 1 | 6 |
| 3/3 | vs. Cal Poly (W) | 3.0 | 2 | 0 | 0 | 0 | 3 |
| 3/4 | vs. San Jose St. (W) | 2.2 | 2 | 0 | 0 | 0 | 4 |
| 3/10 | at Washington (ND) | 1.1 | | 4 | 4 | 2 | 1 |
| 3/11 | at Washington ((L) | 1.1 | 7 | 5 | 5 | 1 | 1 |
| 3/12 | at Washington (ND) | 3.2 | 2 | 1 | 1 | 2 | 4 |
| 3/13 | at Seattle (W) | 5.0 | 5 | 0 | 0 | 0 | 9 |
| 3/17 | Stanford (ND) | 5.0 | 7 | 1 | 1 | 1 | 2 |
| 3/19 | Stanford (ND) | 4.1 | 3 | 1 | 1 | 1 | 1 |
| 3/25 | UCLA (L) | 4.0 | 6 | 5 | 5 | 0 | 1 |
| 3/25 | UCLA (ND) | 1.0 | 3 | 2 | 2 | 1 | 2 |
| 4/1 | at Oregon State (W) | | 4 | 0 | 0 | 2 | 3 |
| 4/2 | at Oregon State (ND) | | 2 | 2 | 2 | 2 | 3 |
| 4/3 | Montana (W) | 6.0 | 3 | 1 | 1 | 2 | 6 |
| 4/7 | Lindenwood (W) | 3.0 | 0 | 0 | 0 | 1 | 1 |
| 4/16 | at Arizona St. (W) | 5.0 | 3 | 0 | 0 | 1 | 3 |
| 4/22 | Arizona (W) | 4.2 | 3 | 2 | 2 | 2 | 3 |
| 4.23 | Arizona (ND) | 1.0 | 2 | 1 | 1 | 0 | 0 |

2.2

6.0

2.2 3

5.0 5 5.0 8 0

2 4 0

4/29 at California (W) 4/30 at California (S)

Utah (L)

Utah (L)

vs. Notre Dame (W)

5/21 at Arkansas (W) 5.0 5/26 at Oklahoma St. (L) 4.1



#23 RHP MORGAN SCOTT



5TH YEAR | PITCHER R/R | 5'7" IRMO, S.C. DUTCH FORK HS / UNC GREENSBORO

CAREER SINGLE-GAME HIGHS

StatNo.OpponentInnings10.2at Campbell (4/20/22)*Strikeouts16Radford (3/30/22)** while at UNC Greensboro

CAREER NO-HITTERS

BIO QUICK HITS

CAREER HONORS

- » 2023 All-Pac-12 Second Team
- » 2023 NFCA All-Pacific Region First Team
- » Pac-12 Pitcher of the Week (4/24)
- » Two-time Southern Conference Pitcher of the Year (2021-22)
- » 2021-22 All-Southern Conference First Team
- » 2022 NFCA All-Midwest Regional Third Team
- » 2021 Southern Conference Freshman of the Year

5TH YEAR (2024)

- » Leads the Pac-12 in walks per 7 innings (0.55)
- » Fifth in the league in strikeout-to-walk ratio (4.50-to-1)
- » Second shutout of the season was a masterful 2-hit performance Feb. 17 at San Diego State (2-0) where she faced just one batter over the minimum.
- » Threw 2-hit shutout versus Liberty (5 innings) on 2/9

SENIOR SEASON (2023)

- » Led the Pac-12 in saves with 7
- » Third in the Pac-12 in fewest walks per 7.0 IP (1.20)
- » Terrific performance at the NCAA Regional where she got a 4-out save against Notre Dame (5/19) and then threw a complete game against No. 13 Arkansas, striking out six in the win.
- » Big weekend at Cal (4/28-30) with 2 wins and a save. Didn't walk a batter in 12.2 innings
- » Gave up one run in a complete game, 9-1 win at Cal (4/28)
- » Came in with runners on in the sixth inning and closed the door for her sixth save of the season at Cal (4/29)
- » Selected as an NFCA Top Performance of the Week for her efforts against Arizona (2-0, 0,00 ERA, 11 K, 0 BB, 11.2 IP)
- » Threw a 3-hit shutout in an 8-0 win against Arizona (4/21)
- » Tossed 4.2 shutout innings in relief to pick up the win versus Arizona (4/23)
- » Tremendous weekend at ASU where she went 1-0 with 2 saves, allowed 1 ER in 10.0 IP (0.70 ERA) and struck out 11
- » Selected as an NFCA Top Performance of the Week for her efforts against ASU
- » Went the distance in a 5-2 win at ASU (4/14) where she struck out 9 while giving up 2 runs (1 earned) on 4 hits
- » Had back-to-back saves at ASU on April 15-16.
- » Threw a complete game, one-hit six-inning shutout against Lindenwood (4/6) with 5 Ks
- » Threw a complete game, two-hit shutout against No. 3 UCLA (3/24) with 4 Ks
- » Complete game 4-hitter in a 2-1 win against No. 7 Stanford (3/18). Gave up an unearned run and struck out 4.
- » Pitched the 7th inning at No. 10 Washington to get the save (3/10)
- » Struck out a season-high 8 in a 9-0, 5 inning shutout of LMU (3/4)
- » Earned second save of the season by closing out the Ducks' 6-4 win against No. 24 Missouri (2/25)
- » Came on for the final two outs and got the save at SDSU (2/18)
- » Threw six strong innings to get W against Ole Miss (2/11), giving up three runs on six hits with 5 K

SCOTT'S CAREER STATS (Played 2020-22 at UNC Greensboro)


| Year | ERA | W | L | App | GS | CG | SHO | CS0 | SV | IP | Н | R | ER | BB | S0 | 2B | 3B | HR | BF | B/Avg | WP | HBP | BK | SFA | SHA |
|-------|------|----|----|-----|-----|----|-----|-----|----|-------|-----|-----|-----|-----|-----|-----|----|----|-------|-------|----|-----|----|-----|-----|
| 2020 | 3.02 | 8 | 5 | 15 | 11 | 8 | 2 | 0 | 0 | 81.0 | 74 | 44 | 35 | 27 | 106 | 12 | 3 | 8 | 354 | .209 | 3 | 4 | 0 | 3 | 3 |
| 2021 | 2.18 | 20 | 9 | 34 | 32 | 22 | 5 | 0 | 1 | 192.1 | 145 | 81 | 60 | 68 | 210 | 33 | 2 | 12 | 800 | .181 | 8 | 8 | 0 | 4 | 19 |
| 2022 | 2.28 | 25 | 12 | 42 | 36 | 28 | 4 | 0 | 2 | 249.0 | 198 | 103 | 81 | 74 | 286 | 30 | 2 | 26 | 1,032 | .192 | 11 | 8 | 0 | 3 | 12 |
| 2023 | 2.83 | 13 | 7 | 34 | 20 | 10 | 4 | 1 | 7 | 128.2 | 133 | 61 | 52 | 22 | 90 | 27 | 1 | 21 | 536 | .265 | 11 | 5 | 0 | 2 | 6 |
| 2024 | 1.93 | 2 | 2 | 7 | 4 | 2 | 2 | 0 | 0 | 25.1 | 20 | 9 | 7 | 2 | 9 | 4 | 0 | 1 | 98 | .258 | 0 | 1 | 0 | 2 | 2 |
| TOTAL | 2.43 | 68 | 35 | 132 | 103 | 70 | 17 | 1 | 10 | 676.1 | 570 | 298 | 235 | 193 | 701 | 106 | 8 | 68 | 2,820 | .219 | 33 | 26 | 0 | 14 | 42 |

| | 4 - 5TH YEAR | | | | | | |
|------------|----------------------------------|------------|--------|---|--------|----|---|
| Date | Opponent | ΙP | Н | R | ER | вв | K |
| 2/8 | vs. Indiana (ND) | 1.0 | 1 | 0 | 0 | 0 | 0 |
| 2/9 | vs Kansas (ND) | 1.0 | 2 | 2 | 2 | 0 | 0 |
| 2/9 | vs. Liberty (W) | 5.0 | 2 | 0 | 0 | 0 | 2 |
| 2/10 | vs. Clemson (L) | 5.0 | 7 | 3 | 3 | 1 | 4 |
| 2/16 | vs. Texas A&M (L) | 5.2 | 6 | 4 | 2 | 1 | 1 |
| 2/17 | at SDSU (W) | 7.0 | 2 | 0 | 0 | 0 | 2 |
| 2/17 | vs. Texas A&M (ND) | 0.2 | U | U | U | 0 | 0 |
| | 3 - SENIOR SEAS | | | | | | |
| Date | Opponent | IP | Н | R | ER | ВВ | K |
| 2/10 | vs. Wisconsin (ND) | 2.2 | 4 | 1 | 1 | 0 | 2 |
| 2/11 | vs. Ole Miss (W) | 6.0 | 6 | 3 | 3 | 1 | 5 |
| 2/17 | vs. UCR (W) | 4.0 | 4 | 1 | 1 | 0 | 3 |
| 2/18 | vs. LMU (ND) | 1.1 | 5 | 1 | 1 | 0 | 1 |
| 2/18 | at SDSU (S) | 0.2 | 1 | 0 | 0 | 0 | 0 |
| 2/24 | vs. Fullerton (L) | 5.1 | 7 | 3 | 0 | 1 | 6 |
| 2/25 | vs. Missouri (S) | 0.2 | 0 4 | 0 | 0 4 | 1 | 1 |
| 3/3 3/3 | vs. Minnesota (L) | 3.0 5.0 | 3 | 0 | 0 | 0 | 8 |
| 3/10 | vs. LMU (W) at Washington (S) | 1.0 | ა 1 | 0 | 0 | 0 | 1 |
| 3/10 | at Washington (ND) | 2.2 | 8 | 7 | 7 | 0 | 0 |
| 3/17 | Stanford (L) | 3.0 | 2 | 2 | 2 | 1 | 4 |
| 3/18 | Stanford (W) | 7.0 | 4 | 1 | 0 | 1 | 4 |
| 3/19 | Stanford (ND) | 1.0 | 1 | 0 | 0 | 0 | 0 |
| 3/24 | UCLA (W) | 7.0 | 2 | 0 | 0 | 1 | 4 |
| 3/26 | UCLA (L) | 5.1 | 8 | 4 | 4 | 1 | 1 |
| 4/1 | at Oregon State (W) | 5.0 | 7 | 4 | 4 | 2 | 2 |
| 4/6 | Lindenwood (W) | 6.0 | 1 | 0 | 0 | 2 | 5 |
| 4/14 | at Arizona St. (W) | 7.0 | 4 | 2 | 1 | 1 | 9 |
| 4/15 | at Arizona St. (S) | 1.0 | 0 | 0 | 0 | 1 | 0 |
| 4/16 | at Arizona St. (S) | 2.0 | 1 | 0 | 0 | 1 | 2 |
| 4/28 | at California (W) | 7.0 | 9 | 1 | 1 | 0 | 2 |
| 4/29 | at California (S) | 1.1 | 0 | 0 | 0 | 0 | 1 |
| 4/30 | at California (W) | 4.1 | 6 | 5 | 3 | 0 | 1 |
| 5/5 | Utah (L) | 7.0 | 8 | 3 | 3 | 1 | 2 |
| 5/6 | Utah (ND) | 0.2 | 4 | 4 | 4 | 0 | 0 |
| 5/11 | vs. Stanford (L) | 6.1 | 9 | 4 | 3 | 2 | 2 |
| 5/19 | vs. Notre Dame (S) | 1.1 | 0 | 0 | 0 | 0 | 1 |
| 5/20 | at Arkansas (W) | 7.0 | 8 | 4 | 4 | 1 | 6 |

^{*}Appearances in Oregon career only

5/25 at Oklahoma St. (L) 3.1 5/26 at Oklahoma St. (ND) 2.0

#18 RHP ELISE SOKOLSKY



RS-SOPHOMORE | PITCHER R/R | 6'0" ROGERS, ARK. **BENTONVILLE WEST HS / UCONN**

CAREER SINGLE-GAME HIGHS

| Stat | No. | Opponent |
|---------------|-----|----------------------------------|
| Innings | 7 | 3x, last vs, Butler (4/3/22)* |
| Strikeouts | 10 | 3x, last vs, Villanova (5/6/22)* |
| * while at UC | onn | |

CAREER NO-HITTERS

CAREER APPEARANCES

2024 - RS-SOPHOMORE SEASON

| Date | Opponent | ΙP | Н | R | ER | ВВ | K |
|------|---------------------|-----|---|---|----|----|---|
| 2/10 | vs. Missouri St. (W | 5.0 | 3 | 0 | 0 | 0 | 3 |
| 2/17 | vs. LMU (W) | 4.0 | 3 | 0 | 0 | 1 | 5 |

2023 - SOPHOMORE SEASON

| Date | Opponent | IΡ | Н | R | ER | BB | Κ |
|------|--------------------|-----|---|---|----|----|---|
| 2/9 | vs. Maryland (ND) | 5.1 | 5 | 2 | 2 | 1 | 2 |
| 2/10 | vs. Wisconsin (ND) | 1.1 | 1 | 1 | 1 | 2 | 2 |
| 2/10 | vs. Okla St. (ND) | 3.0 | 3 | 0 | 0 | 0 | 1 |
| 2/11 | vs. NDSU (ND) | 1.0 | 2 | 2 | 1 | 0 | 1 |
| 2/18 | vs. LMU (W) | 2.0 | 1 | 0 | 0 | 1 | 1 |
| 2/19 | vs UCR (ND) | 2.1 | 5 | 5 | 5 | 0 | 4 |

^{*}Appearances in Oregon career only

BIO QUICK HITS

CAREER HONORS

- » 2022 All-Big East First Team
- » 2022 Big East All-Academic Team

RS-SOPHOMORE SEASON (2023)

- » Blanked LMU for four innings, striking out 5, to pickup her second win of the season
- » Earned first win in nearly a year by going 5.0 shutout innings against Missouri State (2/10) allowing 3 hits with 3 Ks

SOPHOMORE SEASON (2023)

- » Medical redshirt season
- » Threw two scoreless inning against LMU (2/18) to earn her her W as a Duck
- » Saw action in four the five games in Puerto Vallarta including three scoreless innings vs. No. 3 Oklahoma State

AT UCONN

- » Led the Big East in wins (20) and strikeouts (180)
- » Went 20-6 with a 2.55 earned run average in 159.0 innings over 39 appearances
- » Had five complete games and three shutouts
- » Struck out a season-high 10 batters three times (Butler, Villanova, Providence)
- » Threw a one-hitter in an 8-0 win against Western Carolina (Feb. 26)
- » Was named Big East pitcher of the week once, and Big East freshman of the week twice


SOKOLSKY'S CAREER STATS (Played 2022 at UConn)

| Year | ERA | W | L | App | GS | CG | SH0 | CB0 | SV | IP | Н | R | ER | BB | S0 | 2B | 3B | HR | BF | B/Avg | WP | HBP | BK | SFA | SHA |
|-------|------|----|---|-----|----|----|-----|-----|----|-------|-----|----|----|----|-----|----|----|----|-----|-------|----|-----|----|-----|-----|
| 2022 | 2.55 | 20 | 6 | 39 | 21 | 5 | 3 | 4 | 1 | 159.0 | 138 | 71 | 58 | 41 | 180 | 23 | 5 | 9 | 675 | .204 | 8 | 13 | 0 | 3 | 5 |
| 2023 | 4.20 | 1 | 0 | 6 | 1 | 0 | 0 | 0 | 0 | 15.0 | 17 | 10 | 9 | 4 | 11 | 2 | 0 | 2 | 63 | .309 | 1 | 1 | 0 | 1 | 2 |
| 2024 | 0.00 | 2 | 0 | 2 | 2 | 0 | 0 | 2 | 0 | 9.0 | 6 | 0 | 0 | 1 | 8 | 1 | 0 | 0 | 34 | .182 | 0 | 0 | 0 | 0 | 0 |
| TOTAL | 2.56 | 23 | 6 | 47 | 24 | 5 | 3 | 6 | 1 | 183.0 | 161 | 81 | 67 | 46 | 199 | 26 | 5 | 11 | 772 | .207 | 9 | 14 | 0 | 4 | 7 |





#19 RHP TAYLOUR SPENCER



FRESHMAN | PITCHER L/R | 6'0" MURRIETA, CALIF. VISTA MURRIEA HS

CAREER SINGLE-GAME HIGHS

Stat No. Opponent

Innings 5.1 vs. Texas A&M (2/18/24) Strikeouts 2 vs. Army (2/11/24)

CAREER NO-HITTERS

CAREER APPEARANCES

2024 - FRESHMAN SEASON

| Date | Opponent | IΡ | Н | R | ER | BB | Κ |
|------|--------------------|-----|---|---|----|----|---|
| 2/8 | vs. Indiana (ND) | 2.0 | 0 | 0 | 0 | 1 | 0 |
| 2/9 | vs. Kansas (W) | 4.1 | 5 | 1 | 1 | 0 | 1 |
| 2/10 | vs. Clemson (ND) | 1.0 | 0 | 0 | 0 | 0 | 0 |
| 2/11 | vs. Army (W) | 2.2 | 0 | 0 | 0 | 0 | 2 |
| 2/16 | vs. Texas A&M (ND) | 1.1 | 1 | 0 | 0 | 1 | 0 |
| 2/17 | vs. LMU (ND) | 2.0 | 4 | 0 | 0 | 0 | 1 |
| 2/18 | vs. Texas A&M (L) | 5.1 | 4 | 2 | 2 | 2 | 0 |

BIO QUICK HITS

FRESHMAN SEASON (2024)

- » Strong showing against Texas A&M (Feb. 18), when she held the Aggies to two runs on four hits in 5.1 innings.
- » Threw the final two innings of a combined 8-0 shutout of LMU (Feb. 17).
- » Solid opening weekend where she collected two wins (Kansas, Army).
- » Threw 10.0 innings and allowed one run on five hits (0.70 ERA) at the NFCA Leadoff Classic

SPENCER'S CAREER STATS

| Year | ERA | W | L | App | GS | CG | SH0 | CS0 | SV | ΙP | Н | R | ER | BB | S0 | 2B | 3B | HR | BF | B/Avg | WP | HBP | BK | SFA | SHA |
|-------|------|---|---|-----|----|----|-----|-----|----|------|----|---|----|----|----|----|----|----|----|-------|----|-----|----|-----|-----|
| 2024 | 1.12 | 2 | 1 | 7 | 1 | 0 | 0 | 1 | 0 | 18.2 | 14 | 3 | 3 | 4 | 4 | 2 | 1 | 1 | 71 | .219 | 0 | 2 | 0 | 1 | 0 |
| TOTAL | 1.12 | 2 | 1 | 7 | 1 | 0 | 0 | 1 | 0 | 18.2 | 14 | 3 | 3 | 4 | 4 | 2 | 1 | 1 | 71 | .219 | 0 | 2 | 0 | 1 | 0 |

#44 INF TEHYA BIRD

Stat



SENIOR | INFIELDER R/R | 5'9" CLOVERDALE, CALIF. **CLOVERDALE HS**

CAREER SINGLE-GAME HIGHS Oppopent

Nο

| Jul | 110. | Oppolicit |
|---------------|--|---|
| Hits | 3 | 2x, last at ASU (4/16/23) |
| Runs | 2 | 3x, last at OSU (4/1/23) |
| RBIs | 4 | 2x, last at Arkansas (5/20/23) |
| Doubles | 1 | 7x, last vs. Army (2/11/24) |
| Triples | 0 | |
| Home Runs | 1 | 11x, last at Arkansas (5/20/23) |
| Stolen Bases | 5 1 | vs. Fullerton (2/24/23) |
| Hitting Strea | k: 3 ga | ames, 2x, last 5/11-20/23 |
| Career Multi | ple-Hit | t Games: 10 |
| Career Multi | ple-RE | BI Games: 15 |
| | Hits Runs RBIs Doubles Triples Home Runs Stolen Bases Hitting Strea Career Multi | Hits 3 Runs 2 RBIs 4 Doubles 1 Triples 0 Home Runs 1 Stolen Bases 1 |

2024 Oregon Softball Individual Game-by-Game for Oregon (as of Feb 18, 2024)

#44 Bird, Tehya - 11 games (All games)

| Date Feb 08 | Opponent vs Indiana | Pos *3b | AB 3 | R | Н | RBI ∩ | 2B ∩ | 3B ∩ | HR 0 | BB N | SB 0 | CS () | HBP ∩ | SAC | SF () | GDP () | K | P0 1 | A 3 | E 1 | Avg .000 |
|----------------|------------------------|------------|---------|----------|---|----------|---------|---------|---------|---------|---------|----------|----------|-----|----------|-----------|----------|---------|--------|--------|-------------|
| Feb 09 | vs Kansas | *3b | 2 | Ŏ | Ŏ | Ŏ | Ŏ | Ŏ | Ŏ | 1 | Ŏ | Ŏ | Ŏ | Ŏ | Ŏ | Ŏ | Ō | 2 | 2 | Ó | .000 |
| Feb 09 | vs Liberty | *3b | 2 | 1 | 1 | 1 | 0 | 0 | 0 | 0 | 0 | 0 | 0 | 0 | 0 | 0 | 0 | 2 | 1 | 0 | .143 |
| Feb 10 | vs Missouri State | *3b | 3 | 0 | 1 | 2 | 0 | 0 | 0 | 0 | 0 | 0 | 0 | 0 | 0 | 0 | 0 | 2 | 3 | 0 | .200 |
| Feb 10 | vs Clemson | *3b | 3 | 0 | 0 | 0 | 0 | 0 | 0 | 0 | 0 | 0 | 0 | 0 | 0 | 0 | - 1 | 0 | - 1 | 0 | .154 |
| Feb 11 | vs Army | *3b | 3 | 1 | 2 | 2 | 1 | 0 | 0 | 0 | 0 | 0 | 0 | 0 | 0 | 0 | 0 | 1 | 0 | 0 | .250 |
| Feb 16 | vs Texas A&M | *3b | 2 | 0 | 0 | 0 | 0 | 0 | 0 | 0 | 0 | 0 | 0 | 0 | 0 | 0 | 2 | 1 | 3 | 0 | .222 |
| Feb 16 | vs LMU | *3b | 3 | 0 | 2 | 0 | 0 | 0 | 0 | 0 | 0 | 0 | 0 | 0 | 0 | 0 | 0 | 1 | 0 | 1 | .286 |
| Feb 17 | vs LMU | *3b | 2 | 1 | 2 | 0 | 0 | 0 | 0 | 1 | 0 | 0 | 0 | 0 | 0 | 0 | 0 | 0 | 2 | 0 | .348 |
| Feb 17 | at San Diego State | *3b | 2 | 0 | 0 | 0 | 0 | 0 | 0 | 0 | 0 | 0 | 0 | 1 | 0 | 0 | - 1 | 1 | 2 | 0 | .320 |
| Feb 18 | vs Texas A&M | *3b | 3 | 0 | 0 | 0 | 0 | 0 | 0 | 0 | 0 | 0 | 0 | 0 | 0 | 0 | 3 | 3 | 0 | 0 | .286 |
| Totals | | 11gs | 28 | 3 | 8 | 5 | 1 | 0 | 0 | 2 | 0 | 0 | 0 | 1 | 0 | 0 | 9 | 14 | 17 | 2 | .286 |

On base pct. .333 • Slugging pct. .321

QUICK HITS

CAREER HONORS

» 2023 CSC District 8 All-Academic

SENIOR SEASON (2024)

- » Two hits in both games against LMU at the Campbell/Cartier Classic (Feb. 16-17).
- » Had a 5-RBI opening weekend, including two against both Missouri State and Clemson

JUNIOR SEASON (2023)

- » Closed out the year as one of the Ducks' hottest hitters, going 16-49 (.327) with 5 HR and 20 RBI over the final 21
- » Huge weekend at the NCAA Fayetteville Regional where she had 2 home runs and 7 RBI, including a grand slam versus Arkansas (5/20)
- » Went 2-for-3 with an RBI vs. Stanford in the Pac-12 Tournament (5/11)
- » Hit .400 (4-for-10) on the Pacific/Cal trip (4/27-30) with a HR » Homered against Arizona (4/22)
- » Hit .500 in the ASU series (4-for-8)
- » Had a pair of 2-out RBI and tied her career high with 3 hits at ASU (4/16)
- » Went 2-for-4 with a HR and 4 RBI in the Lindenwood series (4/6-7)
- » Had a two-run single to break open the Ducks' 9-1 win against Montana (4/3)
- » Productive weekend at the Judi Garman Classic (3/2-4) where she had 8 RBI on a HR and a 2B
- » 3-RBI 2B vs. Fresno State (3/3) to break that game open in the 3rd inning.
- » Had a three-run HR in the 5th inning vs. LMU (3/4)
- » First career stolen base 2/24 vs. Fullerton
- » Huge weekend at the Campbell/Cartier Classic with three multi-hit games where she hit .538 (7-13) with an HR and 3 RBI
- » Career-best 3 hits vs. UC Riverside (2/19)
- » 2-for-3 with a 2B and 2 RBI vs. Utah Valley (2/17)
- » Hit the game-winning 2-run HR with 2 out in the bottom of the sixth in Oregon's 4-3 comeback win vs. NDSU

SOPHOMORE SEASON (2022)

- » Played in 21 games with 11 starts
- » Hit three home runs with 10 RBI
- » Smacked a two-run home run at CSUN (Feb. 11)
- » Hit a grand slam home run versus Washington (April 23)
- » Had a two-run, pinch-hit home run in the NCAA Tournament against Arkansas (May 21)

FRESHMAN SEASON (2021)

- » Played in 14 games, making 3 starts
- » Hit .273 with a pair of RBIs and three runs scored
- » vs. Portland State (Mar. 7): Recorded first career hit and RBI on a pinch-hit single in a 16-0 win
- » vs. LMU (Mar. 26): Singled and scored a run off the bench
- » At Oregon State (Apr. 2): Made first career start, getting the nod at shortstop and working a pair of walks while scoring and driving in a run each

| BIRD'S CAREER STAT | S |
|--------------------|---|
|--------------------|---|

| Year | AVG | GP | GS | AB | R | Н | 2B | 3B | HR | RBI | OBP | SLG | OPS | BB | HBP | S0 | GDP | SF | SH | SB | SBA | P0 | Α | Ε | FLD % |
|-------|--------|-----|----|-----|----|----|----|----|----|-----|------|------|------|----|-----|----|-----|----|----|----|-----|-----|----|----|-------|
| 2021 | .273 | 14 | 3 | 11 | 3 | 3 | 0 | 0 | 0 | 2 | .438 | .273 | .711 | 2 | 2 | 5 | 0 | 1 | 0 | 0 | 0 | 23 | 0 | 2 | .920 |
| 2022 | .171 | 21 | 11 | 35 | 4 | 6 | 0 | 0 | 3 | 10 | .302 | .429 | .731 | 7 | 0 | 9 | 1 | 1 | 2 | 0 | 0 | 25 | 4 | 1 | .967 |
| 2023 | .268 | 54 | 52 | 123 | 20 | 33 | 6 | 0 | 8 | 35 | .357 | .512 | .869 | 15 | 2 | 33 | 0 | 0 | 3 | 1 | 1 | 43 | 74 | 8 | .936 |
| 2024 | .286 | 11 | 11 | 28 | 3 | 8 | 1 | 0 | 0 | 5 | .333 | .321 | .654 | 2 | 0 | 9 | 0 | 0 | 1 | 0 | 0 | 14 | 17 | 2 | .939 |
| TOTAL | S .254 | 100 | 77 | 197 | 30 | 50 | 7 | 0 | 11 | 52 | .349 | .457 | .806 | 26 | 4 | 56 | 1 | 2 | 6 | 1 | 1 | 105 | 95 | 13 | .939 |





#3 OF ARIEL CARLSON



5TH YEAR | OUTFIELDER R/R | 5'6" EUGENE, ORE. MARIST HS

CAREER SINGLE-GAME HIGHS

| Stat | No. | Opponent |
|---------------|--------|-----------------------------|
| Hits | 3 | 7x, last vs. Army (2/11/24) |
| Runs | 3 | 5x, last vs. Army (2/11/24) |
| RBIs | 7 | at Arkansas (5/21/23) |
| Doubles | 3 | vs. Army (2/11/24) |
| Triples | 1 | 2x, last vs. UCR (2/19/23) |
| Home Runs | 2 | 3x, last vs. Army (2/11/24) |
| Stolen Bases | 2 | 2x, last vs. UCR (2/17/23) |
| Hitting Strea | k: 7 g | ames, 2/11-2/19/23 |
| Career Multi | ple-Hi | t Games: 24 |

Career Multiple-RBI Games: 35

2024 Oregon Softball Individual Game-by-Game for Oregon (as of Feb 18, 2024)

#3 Carlson, Ariel - 11 games (All games)

| Date | Opponent | Pos | AB | R | Н | RBI | 2B | 3B | HR | BB | SB | CS | HBP | SAC | SF | GDP | K | PO | Α | Ε | Avg |
|--------|--------------------|------|----|---|----|-----|----|----|----|----|----|-----|-----|-----|----|-----|---|----|---|---|------|
| Feb 08 | vs Indiana | *of | 4 | 0 | 1 | 0 | 0 | 0 | 0 | 0 | 0 | 1 | 0 | 0 | 0 | 0 | 2 | 0 | 0 | 0 | .25Õ |
| Feb 09 | vs Kansas | *of | 1 | 0 | 0 | 1 | 0 | 0 | 0 | 1 | 0 | 0 | 0 | 0 | 1 | 0 | 0 | 2 | 0 | 0 | .200 |
| Feb 09 | vs Liberty | *of | 2 | 2 | 2 | 3 | 0 | 0 | 2 | 0 | 0 | - 1 | 1 | 0 | 0 | 0 | 0 | 0 | 0 | 0 | .429 |
| Feb 10 | vs Missouri State | *of | 3 | 1 | 2 | 2 | 0 | 0 | 0 | 0 | 1 | 0 | 0 | 0 | 1 | 0 | 0 | 0 | 0 | 0 | .500 |
| Feb 10 | vs Clemson | *of | 3 | 0 | 0 | 0 | 0 | 0 | 0 | 0 | 0 | 0 | 0 | 0 | 0 | 0 | 1 | 1 | 0 | 0 | .385 |
| Feb 11 | vs Army | *of | 3 | 3 | 3 | 4 | 3 | 0 | 0 | 1 | 1 | 0 | 0 | 0 | 0 | 0 | 0 | 0 | 0 | 0 | .500 |
| Feb 16 | vs Texás A&M | *of | 3 | 0 | 0 | 0 | 0 | 0 | 0 | 0 | 0 | 0 | 1 | 0 | 0 | 0 | 1 | 1 | 0 | 0 | .421 |
| Feb 16 | vs LMU | *of | 4 | 0 | 1 | 0 | 0 | 0 | 0 | 0 | 0 | 0 | 0 | 0 | 0 | 0 | 0 | 3 | 0 | 0 | .391 |
| Feb 17 | vs LMU | *of | 3 | 0 | 0 | 1 | 0 | 0 | 0 | 1 | 0 | 0 | 0 | 0 | 0 | 0 | 0 | 0 | 1 | 0 | .346 |
| Feb 17 | at San Diego State | *of | 3 | 0 | 1 | 0 | 1 | 0 | 0 | 0 | 0 | 0 | 0 | 0 | 0 | 0 | 0 | 0 | 0 | 0 | .345 |
| Feb 18 | vs Texas A&M | *of | 1 | 0 | 0 | 0 | 0 | 0 | 0 | 2 | 1 | 0 | 0 | 0 | 0 | 0 | 0 | 1 | 0 | 0 | .333 |
| Totals | | 11gs | 30 | 6 | 10 | 11 | 4 | 0 | 2 | 5 | 3 | 2 | 2 | 0 | 2 | 0 | 4 | 8 | 1 | 0 | .333 |

On base pct. .436 • Slugging pct. .667

QUICK HITS

CAREER HONORS

- » Pac-12 Player of the Week (2/12)
- » NFCA Top Performances of the Week (2/13)
- » NFCA Leadoff Classic All-Tournament Team

5TH YEAR (2024)

- » Ranks second in the Pac-12 in doubles with 4
- » Named the Pac-12 Player of the Week after driving in 10 runs with three doubles and two homers at the NFCA Leadoff Classic. Hit .500 (8-for-16) and slugged 1.063

SENIOR SEASON (2023)

- » MVP-level weekend at the Fayetteville Regional where she hit .636 (7-of-11) with 2 HR and 10 RBI.
- » Career game in the NCAA Regional Final versus Arkansas (5/21), going 3-for-4 with 2 HR and 7 RBI. Both HRs including a grand slam came in the 5th inning
- \gg 7 RBI tied the school record for an NCAA Tournament game and is tied for the second-most RBIs in an Oregon game overall
- » Was 3-for-4 with 3 RBI in the Ducks' 10-4 win over Arkansas (5/20)
- » Hit .463 (6-of-13) on the Pacific/Cal trip (4/27-30)
- » Went 3-for-4 with 2 runs in the finale at Cal
- » Homered in three straight games (4-22-27)
- » Had a pair of HR and 6 RBI and hit .333 vs. Arizona (4/21-23)
- » Pinch-hit, 2-out 2 RBI double 4/15 at Arizona State
- » Was 2-for-5 (.400) in the Stanford series (3/17-19)
- » Tied career highs with 3 hits and 2 2B at Seattle (3/13) » Was 7-of-13 (.364) with a HR and scored 5 runs at the Judi Garman Classic (3/2-4)
- » Hit .375 with a HR, 12B, 13B and 5 RBI at the Campbell/ Cartier Classic
- » Went 2-4 with a HR vs. LMU (2/18)
- » Matched career best with 2 SB versus UC Riverside (2/17)
- » Hit .333 (4-of-12) during the opening weekend

JUNIOR SEASON (2022)

- » Made one of the biggest jumps in the nation in home run production, going from one home run as a sophomore to belting 15 round trippers as a junior
- » Her 15 home runs were tied for eighth in the Pac-12
- » Led the team in home runs, RBI (42) and slugging percentage (.636)
- » Had 8 RBI and 2 HR in the NCAA Regional
- $\gg 4/30~\text{vs.}$ Oregon State, hit a 3-run home run in the fourth inning and then walked and scored the winning run on an error in the seventh.
- » Big series at Arizona where she went 5-for-9 (.556) with a 2B, 2 HR and 5 RBI. Also had a 1.333 slugging pct.
- » Hit her 10th HR of the year 4/1 at UCLA
- » 3-for-7 with 4 RBI in the Cal series
- » Hit first career triple as part of a 2-for-3 day versus NDSU (3/12)
- » Homered in three consecutive games (Long Beach State, UNC Greensboro, Penn State)
- » Became the first Duck to hit two home runs in the same inning since 2015, when she homered twice in the fourth inning versus Penn State (3/4)

CARLSON'S CAREER STATS

| Year | AVG | GP | GS | AB | R | Н | 2B | 3B | HR | RBI | OBP | SLG | OPS | BB | HBP | S0 | GDP | SF | SH | SB | SBA | P0 | Α | Ε | FLD % |
|--------|------|-----|-----|-----|-----|-----|----|----|----|-----|------|------|-------|----|-----|-----|-----|----|----|----|-----|-----|---|---|-------|
| 2020 | .294 | 24 | 23 | 68 | 16 | 20 | 6 | 0 | 3 | 20 | .407 | .515 | .922 | 10 | 3 | 9 | 1 | 0 | 1 | 6 | 6 | 16 | 0 | 1 | .941 |
| 2021 | .161 | 40 | 21 | 56 | 13 | 9 | 1 | 0 | 1 | 5 | .299 | .232 | .531 | 10 | 1 | 23 | 1 | 0 | 1 | 4 | 4 | 18 | 0 | 0 | 1.000 |
| 2022 | .271 | 51 | 46 | 140 | 35 | 38 | 4 | 1 | 15 | 42 | .350 | .636 | .986 | 14 | 4 | 35 | 2 | 2 | 0 | 9 | 11 | 30 | 0 | 4 | .882 |
| 2023 | .333 | 51 | 46 | 144 | 35 | 48 | 10 | 1 | 9 | 37 | .396 | .604 | 1.000 | 15 | 0 | 31 | 0 | 0 | 1 | 10 | 11 | 63 | 0 | 2 | .969 |
| 2024 | .333 | 11 | 11 | 30 | 6 | 10 | 4 | 0 | 2 | 11 | .436 | .667 | 1.103 | 5 | 2 | 4 | 0 | 2 | 0 | 3 | 4 | 8 | 1 | 0 | 1.000 |
| TOTALS | .285 | 177 | 149 | 438 | 105 | 125 | 24 | 2 | 30 | 115 | .374 | .557 | .931 | 54 | 10 | 102 | 4 | 4 | 3 | 32 | 36 | 135 | 1 | 7 | .951 |

#10 INF ALYSSA DANIELL



SENIOR | INFIELDER L/L | 5'10" HAPPY VALLEY, ORE. CLACKAMAS HS / LMU

CAREER SINGLE-GAME HIGHS

| Stat | No. | Opponent |
|---------------|----------|------------------------------------|
| Hits | 3 | 4x, last vs. Santa Clara (5/13/22) |
| Runs | 3 | 5x, last vs. Santa Clara (5/13/22) |
| RBIs | 3 | 3x, last at Seattle (3/13/23) |
| Doubles | 1 | 20x, last at SDSU (2/17/24) |
| Triples | 1 | 2x, last vs. Indiana (2/8/24) |
| Home Runs | 2 | vs. Cal Poly (3/3/23) |
| Stolen Bases | s: 1 | 4x, last at ASU (4/16/23) |
| Hitting Strea | ık: 10 g | ames, 2x, last 4/23-5/21/22* |
| Career Multi | ple-Hit | Games: 23 |
| | | 1.0 |

Career Multiple-RBI Games: 20

2024 Oregon Softball Individual Game-by-Game for Oregon (as of Feb 18, 2024)

#10 Daniell, Alyssa - 11 games (All games)

| Date Feb 08 | Opponent | Pos *1b | AB | R | H | RBI | 2B | 3B | HR | BB | SB | CS | HBP | SAC | SF | GDP | K | P0 | A | E | Avg .667 |
|----------------|--------------------|------------|----|-----|----|-----|-----|----|-----|----|----|----|-----|-----|----|-----|-----|----|---|---|-------------|
| Len no | vs Indiana | *1b | ွ | ı | 2 | 4 | Ų | 1 | ı | Ų | Ú | Ų | Ŭ | Ŭ | Ų | Ŭ | Ų | ', | Ų | Ų | |
| Feb 09 | vs Kansas | *1b | 2 | Ū | Ų | 1 | Ų | Ų | Ū | Ų | Ų | Ų | Ū | Ū | 1 | Ū | Ų | 4 | 1 | Ū | .400 |
| Feb 09 | vs Liberty | *1b | 2 | 0 | 1 | 1 | 1 | 0 | 0 | 0 | 0 | 0 | 0 | 0 | 0 | 0 | - 1 | 5 | 0 | 0 | .429 |
| Feb 10 | vs Missouri State | *1b | 4 | 0 | 0 | 0 | 0 | 0 | 0 | 0 | 0 | 0 | 0 | 0 | 0 | 0 | 0 | 7 | 0 | 0 | .273 |
| Feb 10 | vs Clemson | *1b | 2 | 0 | 1 | 1 | 0 | 0 | 0 | 0 | 0 | 0 | 0 | 0 | 1 | 0 | 0 | 3 | 0 | 0 | .308 |
| Feb 11 | vs Army | *1b | 2 | 1 | 1 | 0 | - 1 | 0 | 0 | 1 | 0 | 0 | 0 | 0 | 0 | 0 | 0 | 0 | 0 | 0 | .333 |
| Feb 16 | vs Texas A&M | *1b | 3 | 0 | 2 | 1 | 0 | 0 | 0 | 0 | 0 | 0 | 0 | 0 | 0 | 0 | 0 | 5 | 0 | 0 | .389 |
| Feb 16 | vs LMU | *1b | 2 | 0 | 1 | 0 | 0 | 0 | 0 | 1 | 0 | 0 | 0 | 0 | 0 | 0 | 0 | 7 | 0 | 0 | .400 |
| Feb 17 | vs LMU | *1b | 3 | - 1 | 1 | 1 | 0 | 0 | - 1 | 0 | 0 | 0 | 0 | 0 | 0 | 0 | - 1 | 6 | 0 | 0 | .391 |
| Feb 17 | at San Diego State | *1b | 3 | 0 | 1 | 1 | 1 | 0 | 0 | 0 | 0 | 0 | 0 | 0 | 0 | 0 | 0 | 12 | 0 | 0 | .385 |
| Feb 18 | vs Texas A&M | *1b | 4 | 0 | 0 | 0 | 0 | 0 | 0 | 0 | 0 | 0 | 0 | 0 | 0 | 0 | 0 | 5 | 0 | 0 | .333 |
| Totals | | 11gs | 30 | 3 | 10 | 8 | 3 | 1 | 2 | 2 | 0 | 0 | 0 | 0 | 2 | 0 | 2 | 61 | 1 | 0 | .333 |

On base pct. .353 • Slugging pct. .700

QUICK HITS

CAREER HONORS

» 2022 All-WCC First Team

» 2022 WCC All-Academic First Team

» 2021 All-WCC First Team

» Career .322 hitter at LMU

SENIOR SEASON (2024)

16-18) with a 2B, HR and 3 RBI

» At the NFCA Leadoff Classic (Feb. 8-11), had a two 2B, a 3B,

HR and 5 RBI

» Hit her second career triple vs. Indiana (2/8)

JUNIOR SEASON (2023)

» 4th on the team with 8 HR

» Drove in the Ducks' run in the Super Regional at Oklahoma State (5/25)

» Hit a 2-run HR vs. Stanford in the Pac-12 Tournament (5/11) » Had an RBI in four consecutive games (7 total) from 4/7-16 » Hit .444 (4-of-9) with 2 HR, a 2B, 4 R and 5 RBI in the Arizona

State series (4/14-16)

» Pinch-hit 2-run HR vs. Lindenwood (4/7)

» Matched career high with 3 RBI at Seattle (3/13)

» Hit first 3 HR of the year at the Judi Garman Classic (3/2-4)

» Homered twice in the same inning (1st) vs. Cal Poly (3/3)

» Threw out a runner at the plate from RF vs. SJSU (3/4)

» Went 2-for-4 in win at SDSU (2/18)

» Named to the Puerto Vallarta Challenge All-Tournament Team » Had a pair of 2-hit, 2-RBI games in Puerto Vallarta, doing that back-to-back vs. Ole Miss (2/11) and NDSU (2/12)

SOPHOMORE SEASON (2022)

» Hit .357 (51-of-143) with 10 doubles and seven home runs as a sophomore in 2022 for Loyola Marymount, helping the Lions win the WCC title and advance to the NCAA Tournament for the first time since 2007

» Had 29 RBI and scored 31 runs with a .587 slugging percentage

» Made just two errors in 301 chances for a .993 fielding percentage

» Played in 54 games with 53 starts, primarily at first base

FRESHMAN SEASON (2021)

» Played in 35 games, making 33 starts

» Posted a .291 batting average (25-for-86)

» Named WCC Player of the Week (May 17, 2021) after leading the Lions with a .667 average in two wins against Saint Mary's

DANIELL'S CAREER STATS (Played 2021-22 at LMU)

| Year | AVG | GP | GS | AB | R | Н | 2B | 3B | HR | RBI | OBP | SLG | OPS | BB | HBP | S0 | GDP | SF | SH | SB | SBA | P0 | Α | Ε | FLD % |
|-------|--------|-----|-----|-----|----|-----|----|----|----|-----|------|------|-------|----|-----|----|-----|----|----|----|-----|-----|---|---|-------|
| 2021 | .274 | 34 | 32 | 84 | 4 | 23 | 3 | 0 | 2 | 12 | .291 | .381 | .672 | 2 | 0 | 10 | 0 | 0 | 1 | 0 | 0 | 72 | 2 | 4 | .949 |
| 2022 | .350 | 54 | 53 | 143 | 31 | 50 | 9 | 1 | 7 | 28 | .387 | .573 | .960 | 7 | 3 | 12 | 2 | 2 | 5 | 2 | 2 | 294 | 5 | 2 | .993 |
| 2023 | .264 | 45 | 38 | 110 | 19 | 29 | 4 | 0 | 8 | 26 | .323 | .518 | .841 | 9 | 2 | 17 | 0 | 3 | 1 | 2 | 1 | 2 | 1 | 0 | 1.000 |
| 2024 | .333 | 11 | 11 | 30 | 3 | 10 | 3 | 1 | 2 | 8 | .353 | .700 | 1.053 | 2 | 0 | 2 | 0 | 2 | 0 | 0 | 0 | 61 | 1 | 0 | 1.000 |
| TOTAL | S .305 | 144 | 134 | 367 | 57 | 112 | 19 | 2 | 19 | 74 | .343 | .523 | .876 | 20 | 5 | 41 | 2 | 7 | 7 | 4 | 5 | 429 | 9 | 6 | .986 |

^{*} while at LMU



#24 OF HANNA DELGADO



SENIOR | OUTFIELDER L/R | 5'6" CORONA, CALIF. SANTIAGO HS

CAREER SINGLE-GAME HIGHS

| Stat | No. | Opponent |
|---------------|----------|-------------------------------|
| Hits | 5 | at UNC Greensboro (3/13/22) |
| Runs | 3 | 5x, last vs. Arizona (4/21/23 |
| RBIs | 5 | vs. Portland St. (3/7/21) |
| Doubles | 2 | vs. NDSU (3/12/22) |
| Triples | 1 | 6x, last vs. Liberty (2/9/24) |
| Home Runs | 1 | 5x, last at Arizona (4/16/22) |
| Stolen Bases | s 3 | 2x, last vs. Cal (3/27/22) |
| Hitting Strea | ak: 14 g | ames, 3/3-3/26/22 |
| Career Multi | ple-Hit | Games: 42 |
| Career Multi | ple-RB | I Games: 10 |
| | | |

2024 Oregon Softball Individual Game-by-Game for Oregon (as of Feb 18, 2024)

#24 Delgado, Hanna - 10 games (All games)

| Date Feb 08 Feb 09 Feb 09 Feb 10 Feb 10 Feb 16 Feb 17 | Opponent vs Indiana vs Kansas vs Liberty vs Missouri State vs Clemson vs Texas A&M vs LMU vs LMU | Pos *of | AB 3 4 2 4 2 2 2 3 3 3 | R 0 1 1 1 0 0 0 | H 0 1 1 2 0 0 1 0 1 | RBI 0 0 0 0 0 0 | 2B 0 0 0 1 0 0 | 3B 0 0 1 0 0 0 | HR 0 0 0 0 0 0 0 0 0 0 0 0 0 0 0 0 0 0 0 | BB 1 0 0 0 0 0 1 1 1 0 0 | \$B 0 0 0 0 0 | 0 0 0 0 0 0 | HBP 0 0 0 0 0 1 | SAC 0 0 0 0 0 0 | SF 0 0 0 0 0 0 | GDP 0 0 0 0 0 | K 0 0 0 0 1 0 0 1 1 0 | PO 0 3 3 0 2 5 0 0 0 | A 1 0 0 0 0 0 | 0 0 0 0 0 0 | Avg .000 .143 .222 .308 .267 .235 .263 |
|--|--|---|------------------------|--------------------------------------|---------------------|-----------------------------------|----------------------------------|----------------------------------|--|--------------------------|------------------------------|----------------------------|-----------------------------------|-----------------------------------|----------------------------------|------------------------------|------------------------------|----------------------|---------------------------------|----------------------------|---|
| | vs LMU | | 3 | 0 | 0 | 1 | 0 | 0 | 0 | 1 | 0 | 0 | 0 | 0 | 0 | 0 | 1 | 0 | 0 | 0 | |
| Feb 18 Totals | at San Diego State vs Texas A&M | *of 10gs | 3 28 | 4 | 8 | 1 | 3 | 1 | 0 | 3 | 0 | 0 | 1 | 0 | 0 | 0 | 3 | 1 15 | 0 | 0 | .286 |

On base pct. .375 • Slugging pct. .464

QUICK HITS

CAREER HONORS

- » 2024 Preseason All-Pac-12 Team
- » 2023 Third-Team All-Pac-12
- » 2023 NFCA All-Pacific Region Second Team
- » 2022 Third-Team All-Pac-12
- » 2022 NFCA First Team All-Pacific Region
- » 2022 CoSIDA District 8 All-Academic
- » 2021 NFCA Second Team All-Pacific Region
- » 2021 Third-Team All-Pac-12
- » 2021 Pac-12 All-Freshman Team
- » Pac-12 Freshman of the Week (March 9, 2021)
- » Tied the school record with 5 hits at UNC Greensboro (2022)

SENIOR SEASON (2024)

- » Went .308 (4-for-13) with 2 2B at the Campbell/Cartier Classic (Feb. 16-18)
- » Hit sixth career triple versus Indiana (2/9) and is one away from entering the UO career top 10.

JUNIOR SEASON (2023)

- » Hit .444 (4-for-9) in the NCAA Fayetteville Regional » Had the go-ahead RBI in the Ducks' 10-4 win over Arkansas (5/20)
- » Had a 7-game hitting streak to open the season and an 8 game one that ended in the series finale vs. Arizona (4/23)
- » Hit .400 or better in four-of-eight conference series
- » Was 4-for-9 (.444) in the Arizona series (4/21-23)
- » Went 4-for-10 (.400) in the ASU series (4/14-16)
- » Hit .545 (6-of-11) with a 3B in the Lindenwood series (4/6-7)
- » Went 2-for-4 and scored a run vs. UCLA (3/25)
- » Was 3-for-3 with a triple versus Stanford (3/19)
- » Went 3-for-4 at UW (3/12) and stole two bases
- » Went 2-for-4 with a 2B, a 3B and scored twice vs. No. 3 Florida (2/25) $\,$
- » Hit. 389 (7-for-18) with 2 2B and a 3B at the Mary Nutter » Went 2-for-4 in season opener vs. Maryland

SOPHOMORE SEASON (2022)

- » Second on the team with a .364 average
- » Led team in runs (41), stolen bases (16) and walks (24)
- » Also led club with a .467 on-base percentage
- » Had a 14-game hitting streak March 3-26
- » Scored five runs in four games at the NCAA Regional
- » Hit .429 (3-of-7) in the OSU series with 3 runs scored
- » Was 3-for-3 and scored three runs 4/10 vs. Arizona State
- » Went 3-for-5 with 2 RBI, scored 2 runs and stole 2 bases at BYU (3/21)
- » Had first career 2-double game 3/12 vs. NDSU
- » Phenomenal weekend in North Carolina where she hit .706, including a 5-for-6 game at UNC Greensboro. Raised her average by 96 points.
- » Became third Duck with 5 hits in a game at UNC Greensboro » Homered against Missouri and Fullerton at the Mary
- Nutter Classic
- » 4 straight multi-hit games to open the season

FRESHMAN SEASON (2021)

 Second among Pac-12 true freshmen in hitting
 Led the team hitting .467 (7-for-15) with three RBIs and a homer at Arizona State

| Year | AVG | GP | GS | AB | R | Н | 2B | 3B | HR | RBI | OBP | SLG | OPS | BB | HBP | S0 | GDP | SF | SH | SB | SBA | P0 | Α | Ε | FLD % |
|-------|------|-----|-----|-----|-----|-----|----|----|----|-----|------|------|------|----|-----|----|-----|----|----|----|-----|-----|---|---|-------|
| 2021 | .302 | 45 | 41 | 126 | 32 | 38 | 10 | 1 | 2 | 18 | .386 | .444 | .830 | 12 | 6 | 21 | 0 | 1 | 1 | 6 | 8 | 44 | 2 | 2 | .958 |
| 2022 | .364 | 52 | 52 | 154 | 41 | 56 | 8 | 1 | 3 | 24 | .467 | .487 | .954 | 24 | 6 | 16 | 0 | 0 | 2 | 16 | 20 | 69 | 2 | 0 | 1.000 |
| 2023 | .321 | 46 | 45 | 137 | 29 | 44 | 3 | 3 | 0 | 6 | .408 | .378 | .786 | 16 | 4 | 10 | 0 | 0 | 1 | 10 | 15 | 78 | 1 | 1 | .988 |
| 2024 | .286 | 10 | 10 | 28 | 4 | 8 | 3 | 1 | 0 | 1 | .375 | .464 | .839 | 3 | 1 | 3 | 0 | 0 | 0 | 0 | 0 | 15 | 1 | 0 | 1.000 |
| TOTAL | .328 | 153 | 148 | 445 | 106 | 146 | 24 | 6 | 5 | 49 | .421 | .443 | .864 | 55 | 17 | 50 | 0 | 1 | 4 | 32 | 43 | 206 | 6 | 3 | .986 |

#13 INF KK HUMPHREYS



SENIOR | INFIELDER R/R | 5'7" CORONA, CALIF. **CENTENNIAL HS / CAL STATE FULLERTON**

CAREER SINGLE-GAME HIGHS

| Stat | No. | Opponent |
|---------------|---------|----------------------------------|
| Hits | 4 | at UC Riverside (4/3/21)* |
| Runs | 3 | 3x, last at Cal Poly (5/1/21)* |
| RBIs | 5 | at UC Riverside (4/3/21)* |
| Doubles | 2 | 2x, last vs. Lindenwood (4/7/23) |
| Triples | 1 | 2x, last vs. UCLA (3/26/23) |
| Home Runs | 1 | 23x, last at Arkansas (5/21/23) |
| Stolen Bases | 3 | vs. Cal Poly (3/2/23) |
| Hitting Strea | k: 11 g | ames, 2/26-3/12/22 |
| Career Multip | ple-Hi | t Games: 31 |
| Career Multip | ple-RI | 3I Games: 21 |
| * while at Fu | llerto | n |

2024 Oregon Softball Individual Game-by-Game for Oregon (as of Feb 18, 2024)

#13 Humphreys, KK - 10 games (All games)

| Date Feb 08 | Opponent vs Indiana | Pos *2b | AB 4 | R 1 | H | RBI ∩ | 2B ∩ | 3B ∩ | HR 0 | BB ∩ | SB 0 | CS () | HBP ∩ | SAC | SF () | GDP () | K 1 | P0 1 | A | E | Avg .000 |
|----------------|------------------------|------------|---------|--------|---|----------|---------|---------|---------|---------|---------|----------|----------|-----|----------|-----------|---------------|---------|----------|---|-------------|
| Feb 09 | vs Kansas | *2b | 3 | Ó | Ŏ | Ŏ | Ŏ | Ŏ | Ŏ | Ŏ | Ŏ | Ŏ | Ŏ | ŏ | Ŏ | Ŏ | Ó | 4 | ŏ | Ŏ | .000 |
| Feb 09 | vs Liberty | *2b | 2 | 1 | 1 | 2 | 0 | 0 | 0 | 0 | 0 | 0 | 0 | 0 | 0 | 0 | 0 | 1 | 2 | 0 | .111 |
| Feb 10 | vs Missouri State | *2b | 4 | 1 | 0 | 0 | 0 | 0 | 0 | 0 | 0 | 0 | 0 | 0 | 0 | 0 | 0 | 3 | 2 | 1 | .077 |
| Feb 10 | vs Clemson | *2b | 2 | 0 | 1 | 1 | 1 | 0 | 0 | 0 | 0 | 0 | 0 | 0 | - 1 | 0 | 0 | 2 | 0 | 0 | .133 |
| Feb 16 | vs Texas A&M | *2b | 4 | 0 | 1 | 0 | 0 | 0 | 0 | 0 | 0 | 0 | 0 | 0 | 0 | 0 | 2 | 1 | 0 | 1 | .158 |
| Feb 16 | vs LMU | *2b | 3 | 0 | 0 | 0 | 0 | 0 | 0 | 0 | 0 | 0 | 0 | 0 | 0 | 0 | 3 | 3 | 0 | 0 | .136 |
| Feb 17 | vs LMU | *2b | 3 | 2 | 2 | 0 | 0 | 0 | 0 | 0 | 1 | 0 | 0 | 0 | 0 | 0 | 0 | 3 | 2 | 0 | .200 |
| Feb 17 | at San Diego State | *2b | 3 | 0 | 0 | 0 | 0 | 0 | 0 | 0 | 0 | 0 | 0 | 0 | 0 | 0 | 0 | 3 | 3 | 0 | .179 |
| Feb 18 | vs Texas A&M | *2b | 2 | 0 | 0 | 0 | 0 | 0 | 0 | 1_ | 0 | 0 | 0 | 0 | 0 | 0 | 0 | 0 | 1_ | 0 | .167 |
| Totals | | 10gs | 30 | 5 | 5 | 3 | 1 | 0 | 0 | 1 | 1 | 0 | 0 | 0 | 1 | 0 | 6 | 21 | 10 | 2 | .167 |

On base pct. .188 • Slugging pct. .200

QUICK HITS

» Is a perfect 23-for-23 in stolen bases as a Duck

CAREER HONORS

- » 2021 NFCA Third Team All-West Region » 2021 All-Big West First Team
- » 2021 Big West All-Freshman Team

SENIOR SEASON (2024)

- » Went 2-for-3 with a SB Feb. 17 vs. LMU
- » Drove in a pair of runs with an RBI single vs. Liberty (2/9)

JUNIOR SEASON (2023)

- » Tied for team lead with 14 SB
- » Was a perfect 14-for-14 in stolen bases
- » Delivered a 3-run home run in the NCAA Fayetteville
- Regional final against Arkansas (5/21)
- » Hit .385 (5-of-13) on the Pacific/Cal trip (4/27-30) with 2 HR and 6 RBI
- » Hit .571 versus Lindenwood with 3 2B (4/6-7)
- » Went 2-for-4 with her second career triple vs. UCLA (3/26)
- » Solid weekend in Seattle (3/10-13) included her first triple as well as 1 DB. 1 HR and 6 RBI
- » Had 4 RBI in the opening game of the UW series (3/10)
- » Career-best 3 SB vs. Cal Poly (3/3); became the first Duck to steal 3 bases in a game since Haley Cruse in 2019
- » Had two homers at the Mary Nutter Classic, one against No. 3 Florida and another that tied the game in the sixth inning against No. 24 Missouri
- » Hit .400 (6-for-15) with a pair of HRs and 3 RBI at the Campbell/Cartier Classic
- » Went 2-for-3 with a HR and scored 2x vs. Utah Valley (2/17)
- » Was 2-for-4 with a HR against LMU (2/18)
- » Had a hit, walked twice and scored twice vs. Ole Miss (2/11)

SOPHOMORE SEASON (2022)

- » Led team in doubles (12)
- » Fourth on the team with a .308 average (45-of-146)
- » Also had six home runs and 26 RBI
- » Had an 11-game hitting streak Feb. 26-March 12
- » Went 3-for-6 in the Stanford series
- » Hit .375 with a double and a homer in the Arizona series
- » First career two double game 4/9 vs. Arizona State
- » Hit .333 with a HR and scored four runs on the Utah trip; including 3-for-5 game with 2 SB at BYU (3/21)
- » Hit .444 with 13 RBI and 3 HR (including a grand slam) on the North Carolina trip
- » 2-for-4 with 3 RBI at Baylor (2/19)
- » 2-for-3 with a HR and 3 RBI at LMU (2/12)

FRESHMAN SEASON (2021)

- » Played in and started 51 games for Cal State Fullerton » In 142 at-bats hit .366/.412/.627 including 52 hits, 10 doubles, nine home runs and 35 RBI
- » Scored 33 runs and stole 15 bases (caught three times)

| HUMPI | IKEIS | CA | KEEK | SIAIS | (Fla | yeu | 2021 | at Cai | State | rullel | toii) | |
|-------|-------|----|------|-------|------|-----|------|--------|-------|--------|-------|--|
| ., | 4110 | | | | - | | | | | | | |

| Year | AVG | GP | GS | AB | R | н | 2B | 3B | HK | KRI | ORb | SLG | OPS | RR | HRL | 50 | GDP | SF | SH | SB | SRA | PO | Α | Ŀ | FLD % |
|-------|------|-----|-----|-----|-----|------|----|----|----|-----|------|------|-------|----|-----|----|-----|----|----|----|-------------|-----|-----|----|-------|
| 2021 | .366 | 51 | 51 | 142 | 33 | 52 | 10 | 0 | 9 | 35 | .412 | .627 | 1.039 | 12 | 2 | 16 | 0 | 4 | 1 | 15 | 18 | 77 | 88 | 14 | .922 |
| 2022 | .308 | 50 | 48 | 146 | 29 | 45 | 12 | 0 | 6 | 26 | .353 | .514 | .867 | 8 | 2 | 27 | 0 | 0 | 1 | 8 | 8 | 235 | 12 | 7 | .972 |
| 2023 | .285 | 55 | 55 | 158 | 33 | 45 | 9 | 2 | 8 | 27 | .372 | .519 | .891 | 21 | 2 | 26 | 0 | 2 | 3 | 14 | 14 | 316 | 15 | 6 | .982 |
| 2024 | .167 | 10 | 10 | 30 | 5 | 5 | 1 | 0 | 0 | 3 | .188 | .200 | .388 | 1 | 0 | 6 | 0 | 1 | 0 | 1 | 1 | 21 | 10 | 2 | .939 |
| TOTAL | 300 | 166 | 164 | 476 | 100 | 1/17 | 32 | 2 | 23 | 91 | 367 | 529 | 803 | 12 | 6 | 75 | 0 | 7 | 5 | 38 | <i>I</i> 11 | 649 | 125 | 29 | 964 |





#25 C EMMA KAUF



5TH YEAR | CATCHER L/R | 5'8" LINCOLN, NEB. LINCOLN SOUTHWEST HS / GEORGIA TECH

CAREER SINGLE-GAME HIGHS

| Stat | No. | Opponent |
|---------------|----------|-------------------------------------|
| Hits | 4 | Central Arkansas (2/18/22)* |
| Runs | 3 | 3x, last vs, BC (4/9/23)* |
| RBIs | 4 | 4x, last at Kennesaw St. (3/28/23)* |
| Doubles | 2 | 5x, last at Kennesaw St. (3/28/23)* |
| Triples | 1 | 8x, last vs. North Caro. (4/30/23)* |
| Home Runs | 2 | 2x, last at Notre Dame (4/ 30/22)* |
| Stolen Bases | 5 2 | 5x, last at Pitt (4/14/23)* |
| Hitting Strea | ak: 11 g | ames, Mar. 30-Apr. 16, 2022* |
| Career Multi | ple-Hi | t Games:64 |
| Career Multi | ple-RE | BI Games: 31 |
| * While at G | eorgia | Tech |

2024 Oregon Softball Individual Game-by-Game for Oregon (as of Feb 18, 2024)

#25 Kauf, Emma - 11 games (All games)

| Date | Opponent | Pos | AB | R | Н | RBI | 2B | 3B | HR | BB | SB | CS | HBP | SAC | SF | GDP | K | PO | Α | Е | Avg |
|--------|--------------------|-------|----|---|---|-----|----|----|----|----|----|-----|-----|-----|-----|-----|-----|----|---|---|------|
| Feb 08 | vs Indiana | *dh | 1 | 0 | 0 | 1 | 0 | 0 | 0 | 2 | 0 | 0 | 0 | 0 | 1 | 0 | 1 | 0 | 0 | 0 | .00Ŏ |
| Feb 09 | vs Kansas | *dh/c | 2 | 1 | 0 | 1 | 0 | 0 | 0 | 1 | 0 | 0 | 0 | 0 | 0 | 0 | 0 | 2 | 1 | 1 | .000 |
| Feb 09 | vs Liberty | *c | 3 | 1 | 1 | 0 | 0 | 0 | 0 | 0 | 0 | 0 | 0 | 0 | 0 | 0 | - 1 | 2 | 1 | 0 | .167 |
| Feb 10 | vs Missouri State | *dh | 5 | 0 | 3 | 1 | 1 | 0 | 0 | 0 | 0 | 0 | 0 | 0 | 0 | 0 | 1 | 0 | 0 | 0 | .364 |
| Feb 10 | vs Clemson | *c | 3 | 0 | 1 | 0 | 0 | 0 | 0 | 0 | 0 | 0 | 0 | 0 | 0 | 0 | 0 | 5 | 0 | 0 | .357 |
| Feb 11 | vs Army | *dh | 3 | 1 | 0 | 0 | 0 | 0 | 0 | 1 | 0 | 0 | 0 | 0 | 0 | 0 | 0 | 0 | 0 | 0 | .294 |
| Feb 16 | vs Texás A&M | *c | 2 | 0 | 0 | 0 | 0 | 0 | 0 | 1 | 0 | 0 | 0 | 0 | 0 | 0 | 1 | 1 | 0 | 0 | .263 |
| Feb 16 | vs LMU | *c | 3 | 0 | 0 | 0 | 0 | 0 | 0 | 1 | 0 | 0 | 0 | 0 | 0 | 0 | 0 | 3 | 0 | 0 | .227 |
| Feb 17 | vs LMU | *dh | 4 | 0 | 2 | - 1 | 0 | 0 | 0 | 0 | 0 | - 1 | 0 | 0 | 0 | 0 | 0 | 0 | 0 | 0 | .269 |
| Feb 17 | at San Diego State | *c | 3 | 1 | 1 | 1 | 0 | 0 | 0 | 0 | 0 | 0 | 0 | 0 | 0 | 0 | 0 | 2 | 0 | 0 | .276 |
| Feb 18 | vs Texas A&M | *dh | 3 | 0 | 0 | 0 | 0 | 0 | 0 | 0 | 0 | 0 | 0 | 0 | 0 | 0 | 1 | 0 | 0 | 0 | .250 |
| Totals | | 11qs | 32 | 4 | 8 | 5 | 1 | 0 | 0 | 6 | 0 | - 1 | 0 | 0 | - 1 | 0 | 5 | 15 | 2 | 1 | .250 |

On base pct. .359 • Slugging pct. .281

QUICK HITS

CAREER HONORS

- » 2024 Softball America Preseason #9 catcher nationally
- » 2024 D1 Softball Top 100 (#53)
- » 2024 Softball America Preseason Top 100 (#94)
- » 3x All-ACC Catcher (Georgia Tech)
- » 2022 NFCA All-Southeast Regional Team

5TH YEAR (2024)

» 3-hit game versus Missouri State (2/9)

| KAUF'S | CARI | EER | STATS | (202 | 0-23 | at G | eorgi | a Tecl | 1) |
|--------|------|-----|--------------|------|------|------|-------|--------|----|
| V | AVIC | CD | 00 | A D | ь . | | 20 | 20 | |

| Year | AVG | GP | GS | AB | R | Н | 2B | 3B | HR | RBI | OBP | SLG | OPS | BB | HBP | S0 | GDP | SF | SH | SB | SBA | P0 | Α | Ε | FLD % |
|---------|------|-----|-----|-----|-----|-----|----|----|----|-----|------|------|-------|----|-----|----|-----|----|----|----|-----|-----|----|----|-------|
| 2020 | .276 | 23 | 23 | 76 | 15 | 21 | 4 | 0 | 6 | 11 | .325 | .566 | .891 | 5 | 1 | 8 | 1 | 1 | 0 | 7 | 9 | 92 | 10 | 1 | .990 |
| 2021 | .345 | 45 | 44 | 139 | 30 | 48 | 7 | 2 | 10 | 33 | .408 | .640 | 1.048 | 15 | 1 | 20 | 1 | 2 | 0 | 6 | 7 | 169 | 18 | 4 | .979 |
| 2022 | .360 | 56 | 56 | 197 | 37 | 71 | 25 | 2 | 6 | 37 | .422 | .599 | 1.021 | 19 | 2 | 17 | 0 | 0 | 0 | 2 | 3 | 325 | 15 | 5 | .986 |
| 2023 | .354 | 51 | 51 | 158 | 43 | 56 | 14 | 4 | 7 | 33 | .446 | .627 | 1.073 | 22 | 5 | 15 | 0 | 1 | 0 | 13 | 14 | 220 | 16 | 4 | .983 |
| 2024 | .250 | 11 | 11 | 32 | 4 | 8 | 1 | 0 | 0 | 5 | .359 | .281 | .640 | 6 | 0 | 5 | 0 | 1 | 0 | 0 | 1 | 15 | 2 | 1 | .944 |
| Totals: | .339 | 186 | 185 | 602 | 129 | 204 | 51 | 8 | 29 | 119 | .410 | .595 | 1.005 | 67 | 9 | 65 | 2 | 5 | 0 | 28 | 34 | 821 | 61 | 15 | .983 |

#22 OF KAI LUSCHAR



RS-JUNIOR | OUTFIELDER L/R | 5'5" CARSON CITY, NEV. CARSON HS

CAREER SINGLE-GAME HIGHS

| Stat | NO. | Opponent |
|---------------|----------|---------------------------------|
| Hits: | 4 | vs. Missouri State (2/10/24) |
| Runs | 3 | 2x, last at Cal (4/28/23) |
| RBIs | 2 | 2x, last vs. Kansas (2/9/24) |
| Doubles | 1 | at Utah (3/19/22) |
| Triples | 1 | vs. Notre Dame (5/19/23) |
| Home Runs | 0 | |
| Stolen Base | 2 | 5x, last vs. Texas A&M (2/18/24 |
| Hitting Strea | ak: 6, 4 | /27-5/7/23 |
| Career Multi | ple-Hit | Games: 18 |
| Career Multi | ple-RE | BI Games: 2 |

2024 Oregon Softball Individual Game-by-Game for Oregon (as of Feb 18, 2024)

#22 Luschar, Kai - 11 games (All games)

| Date Feb 08 | Opponent vs Indiana | Pos *of | AB 2 | R 1 | H 1 | RBI 1 | 2B () | 3B () | HR () | BB 2 | SB 1 | CS () | HBP () | SAC | SF () | GDP () | K 0 | P0 6 | A 0 | E 0 | Avg .500 |
|----------------|------------------------|------------|---------|---------------|--------|----------|----------|----------|----------|---------|---------|----------|-----------|-----|----------|-----------|---------------|---------|---------------|--------|-------------|
| Feb 09 | vs Kansas | *of | 4 | 1 | 2 | 2 | Ŏ | Ŏ | Ŏ | Ō | 2 | Ŏ | Ŏ | Ŏ | Ŏ | Ŏ | Ŏ | ĭ | Ŏ | Ŏ | .500 |
| Feb 09 | vs Liberty | *of | 2 | 1 | 0 | 0 | 0 | 0 | 0 | 1 | 1 | 0 | 0 | 0 | 0 | 0 | 0 | 1 | 0 | 0 | .375 |
| Feb 10 | vs Missouri State | *of | 5 | 2 | 4 | 0 | 0 | 0 | 0 | 0 | 0 | 0 | 0 | 0 | 0 | 0 | 0 | 1 | 0 | 0 | .538 |
| Feb 10 | vs Clemson | *of | 3 | 1 | 1 | 0 | 0 | 0 | 0 | 0 | 0 | 0 | 0 | 0 | 0 | 0 | - 1 | 3 | 0 | 0 | .500 |
| Feb 11 | vs Army | *of | 4 | 2 | 3 | 0 | 0 | 0 | 0 | 0 | 2 | 0 | 0 | 0 | 0 | 0 | 0 | 2 | 0 | 0 | .550 |
| Feb 16 | vs Texas A&M | *of | 3 | 1 | 2 | 0 | 0 | 0 | 0 | 1 | 0 | 0 | 0 | 0 | 0 | 0 | 0 | 4 | 0 | 0 | .565 |
| Feb 16 | vs LMU | *of | 4 | 0 | 1 | 0 | 0 | 0 | 0 | 0 | 0 | 0 | 0 | 0 | 0 | 0 | 2 | 1 | 0 | 0 | .519 |
| Feb 17 | vs LMU | *of | 3 | 1 | 0 | 0 | 0 | 0 | 0 | 1 | 1 | 0 | 0 | 0 | 0 | 0 | 1 | 0 | 0 | 0 | .467 |
| Feb 17 | at San Diego State | *of | 3 | 0 | 1 | 0 | 0 | 0 | 0 | 0 | 0 | 1 | 0 | 0 | 0 | 0 | 0 | 1 | 0 | 0 | .455 |
| Feb 18 | vs Texas A&M | *of | 4 | 0 | 2 | 0 | 0 | 0 | 0 | 0 | 2 | 0 | 0 | 0 | 0 | 0 | 0 | _5 | 0 | 0 | .459 |
| Totals | | 11gs | 37 | 10 | 17 | 3 | 0 | 0 | 0 | 5 | 9 | - 1 | 0 | 0 | 0 | 0 | 4 | 25 | 0 | 0 | .459 |

On base pct. .524 • Slugging pct. .459

QUICK HITS

RS-JUNIOR SEASON (2024)

- » Leads the Pac-12 and ranks fifth nationally with 9 SB
- » Leads the Pac-12 and ranks 12th nationally with 17 hits
- » Sixth in the league with a .459 average
- » Went 6-for-17 (.353) at the Campbell/Cartier Classic (Feb. 16-18) with three stolen bases
- » Had two hits against Texas A&M on both Feb. 16 and Feb. 18
 » Hit .550 (11-of-20) to lead the team at the NFCA Leadoff Classic (Feb. 8-11) and went 6-for-6 in stolen bases
- » Went 2-for-4 with 2 RBI and 2 SB against Kansas (2/9)
- » Career-best four hits against Missouri State (2/10)
- » Went 3-for-4, stole two bases and scored twice against Army (2/11) $\,$

RS-SOPHOMORE SEASON (2023)

- » Hit .419 after being cleared to resume batting on April 1 $\,$
- » Tied for team lead with 14 stolen bases
- » Had her first career triple against Notre Dame (5/19)
 » Hit .538 (7-of-13) on the Pacific/Cal (4/27-30) trip and scored
 7 runs
- » Scored a career-best 3 runs at Pacific (4/27) and matched that the next game at Cal (4/28), where she also had a career high 3 hits
- » Went 5-for-11 (.455) in the Arizona series (4/21-30) » Hit .778 (7-of-9) with 5 runs and 3 SB in the week against Montana and Lindenwood and was named an NFCA performer
- » Tied career high with 3 hits vs. Lindenwood (47)
- » Had a career-high 3 hits and scored 2 runs vs. Montana (4/3)
- » Was limited to pinch-running the first 31 games of the season due to an arm injury
- » Hit .824 (14-of-17) and stole seven bases in seven fall games

RS-FRESHMAN SEASON (2022)

- » Appeared in 33 games with 11 starts
- » Scored 10 runs and stole seven bases in nine attempts at Utah/BYU (March 18-21): Went 3-for-4 (.750) with a double and a stolen base
- » vs. California (March 25-27): Had two hits, scored three times, drove in a pair of runs and stole two bases » Had a pair of hits at UCLA (April 1-3)
- » vs. Portland State (April 14): Went 2-for-3 with two runs and two stolen bases.

| LUSCHAR'S | CAREER | STATS |
|-----------|--------|-------|
|-----------|--------|-------|

| Year | AVG | GP | GS | AB | R | Н | 2B | 3B | HR | RBI | OBP | SLG | OPS | BB | HBP | S0 | GDP | SF | SH | SB | SBA | P0 | Α | Е | FLD % |
|--------|------|----|----|-----|----|----|----|----|----|-----|------|------|------|----|-----|----|-----|----|----|----|-----|----|---|---|-------|
| 2022 | .243 | 33 | 11 | 37 | 10 | 9 | 1 | 0 | 0 | 3 | .349 | .270 | .619 | 4 | 2 | 8 | 0 | 0 | 1 | 7 | 9 | 11 | 1 | 0 | 1.000 |
| 2023 | .419 | 40 | 23 | 74 | 28 | 31 | 0 | 1 | 0 | 4 | .442 | .446 | .888 | 3 | 0 | 14 | 0 | 0 | 1 | 14 | 15 | 46 | 0 | 0 | 1.000 |
| 2024 | .459 | 11 | 11 | 37 | 10 | 17 | 0 | 0 | 0 | 3 | .524 | .459 | .983 | 5 | 0 | 4 | 0 | 0 | 0 | 9 | 10 | 25 | 0 | 0 | 1.000 |
| TOTALS | .385 | 84 | 45 | 148 | 48 | 57 | 1 | 1 | 0 | 10 | .438 | .405 | .843 | 12 | 2 | 26 | 0 | 0 | 2 | 30 | 34 | 82 | 1 | 0 | 1.000 |





#38 INF PAIGE SINICKI



JUNIOR | INFIELDER R/R | 5'2" HENDERSON, NEV. CORONADO HS

CAREER SINGLE-GAME HIGHS

| Stat | No. | Opponent |
|---------------|---------|--------------------------------------|
| Hits | 3 | 4x, last at Arkansas (5/20/23) |
| Runs | 3 | 3x, last at Baylor (2/19/22) |
| RBIs | 3 | 4x, last vs. Wichita State (5/20/22) |
| Doubles | 1 | 7x, last vs. Kansas (2/9/24) |
| Triples | 1 | 3x, vs. ASU (4/19/22) |
| Home Runs | 2 | at Arizona (4/15/22) |
| Stolen Bases | 5 2 | 2x, last at Baylor (2/19/22) |
| Hitting Strea | ak: 5 g | ames, 3/18-4/1/22 |
| Career Multi | ple-Hi | t Games: 19 |
| Career Multi | ple-RE | 3I Games: 9 |

2024 Oregon Softball Individual Game-by-Game for Oregon (as of Feb 18, 2024)

#38 Sinicki, Paige - 11 games (All games)

| Date Feb 08 | Opponent vs Indiana | Pos *SS | AB 2 | R | H 1 | RBI ∩ | 2B ∩ | 3B ∩ | HR 0 | BB 1 | SB 0 | CS O | HBP ∩ | SAC | SF 0 | GDP | K | P0 | A 1 | E 1 | Avg .500 |
|----------------|------------------------|------------|---------|----------|--------|----------|---------|---------|---------|---------|---------|---------|----------|-----|---------|-----|----------|----|--------|--------|-------------|
| Feb 09 | vs Kansas | *SS | 3 | Ŏ | 2 | Ŏ | ĭ | Ŏ | ŏ | Ó | ĭ | Ŏ | ŏ | ŏ | ŏ | ŏ | Ŏ | 3 | 1 | Ó | .600 |
| Feb 09 | vs Liberty | *ss | 2 | 0 | 1 | 0 | 0 | 0 | 0 | 0 | 0 | 0 | 0 | 0 | 0 | 0 | 1 | 1 | 0 | 0 | .571 |
| Feb 10 | vs Missouri State | *SS | 4 | 0 | 1 | 0 | 0 | 0 | 0 | 0 | 0 | 0 | 0 | 0 | 0 | 0 | 0 | 1 | 3 | 0 | .455 |
| Feb 10 | vs Clemson | *ss | 2 | 0 | 0 | 0 | 0 | 0 | 0 | 0 | 0 | 0 | 0 | 0 | 0 | 0 | 1 | 2 | 1 | 0 | .385 |
| Feb 11 | vs Army | *SS | 2 | 0 | 0 | 1 | 0 | 0 | 0 | 0 | 0 | 0 | 0 | 0 | 1 | 0 | 0 | 2 | 1 | 0 | .333 |
| Feb 16 | vs Texas A&M | *ss | 3 | 0 | 0 | 0 | 0 | 0 | 0 | 0 | 0 | 0 | 0 | 0 | 0 | 0 | 1 | 3 | 2 | 0 | .278 |
| Feb 16 | vs LMU | *SS | 3 | 0 | 0 | 0 | 0 | 0 | 0 | 0 | 0 | 0 | 0 | 0 | 0 | 0 | 1 | 0 | 4 | 0 | .238 |
| Feb 17 | vs LMU | *ss | 3 | 1 | 2 | 0 | 0 | 0 | 0 | 0 | 0 | 0 | 0 | 0 | 0 | 0 | 0 | 2 | 2 | 0 | .292 |
| Feb 17 | at San Diego State | *SS | 2 | 0 | 0 | 0 | 0 | 0 | 0 | 0 | 0 | 0 | 0 | 0 | 0 | 0 | 0 | 1 | 5 | 0 | .269 |
| Feb 18 | vs Texas A&M | *ss | 3 | 0 | 2 | 0 | 0 | 0 | 0 | 0 | 0 | 0 | 0 | 0 | 0 | 0 | _1_ | 2 | 2 | 0 | .310 |
| Totals | | 11gs | 29 | 1 | 9 | 1 | 1 | 0 | 0 | 1 | 1 | 0 | 0 | 0 | 1 | 0 | 5 | 19 | 22 | 1 | .310 |

On base pct. .323 • Slugging pct. .345

QUICK HITS

CAREER HONORS

- » 2023 Pac-12 All-Defensive team
- » 2023 CSC District 8 All-Academic
- » 2022 Pac-12 All-Freshman Team
- » 2022 Pac-12 All-Defensive team

JUNIOR SEASON (2024)

- » Had two hits against both LMU (Feb. 17) and Texas A&M (Feb.
- 18) at the Campbell/Cartier Classic
- » Strong opening weekend, hitting .333 (5-fo-15) at the NFCA Leadoff Classic

SOPHOMORE SEASON (2023)

- » Preseason #19 SS nationally (D1 Softball)
- » Hit .625 (5-of-8) in the NCAA Fayetteville Regional
- » Broke the regional final vs. Arkansas open with a 2-run 2B in the fifth inning (5/21)
- » Made around a half dozen highlight reel plays at SS in the Utah series (5/5-7)
- » Had 2nd HR of the season 4/29 at Cal
- » Recorded an RBI in all three games at Cal (4/28-30)
- » Hit 1st HR of the season 4/14 at ASU
- » Had a 2 RBI 2B vs. Lindenwood (4/6)
- » Had a hit and scored a run in the 3-0 win vs. No. 3 UCLA (3/24)
- » Hit .429 (3-for-7) in the Stanford series (3/17-19)
- » Made a leaping grab of a line drive for the final out in the 3/18 win against No. 7 Stanford
- » Hit .364 (4-for-11) with 2 SB at the Mary Nutter Classic
- » Went 2-for-4 at SDSU (2/18)
- » Hit .400 (6-for-15) at the Puerto Vallarta Challenge
- » Matched career high in hits (3) twice in Puerto Vallarta vs. Maryland (2/9) and Ole Miss (2/11)

FRESHMAN SEASON (2022)

- » Led team in triples (3)
- » Second in stolen bases (12)
- » Was the seventh-toughest player to strikeout in the Pac-12, fanning once every 13.5 at-bats
- » Hit .267 on the season wth 30 runs and 28 RBI
- » Played and started 49 games
- shortstop for a .979 fielding percentage
- » Twice earned ESPN SportsCenter Top 10 recognition for her defensive play $\,$
- » Big day in the opening game of the NCAA Tournament where she crushed a three-run home run against Wichita State (May 20).
- » Had first career two-home run game 4/15 at Arizona
- » Was .500 (3-for6) with 2 HR and 4 RBI in the Arizona series
- » Big weekend on the Utah trip where she hit .455 with 3 RBI and 3 runs
- » Knocked in the winning run with a two-out double in the top of the seventh in Oregon's 7-6 comeback win at Utah (3/19)
- » Went 2-for-3 with 3 RBI vs. NDSU (3/12)
- » Diving catch in foul territory at UNG Greensboro (3/3) made Sportcenter's Top 10 $\,$
- » Went 2-for-3 against Seattle with 2 RBI and the Ducks' first triple of the season (2/26)
- » During the Texas State / Baylor weekend, only had two hits but scored 6 runs with 2 RBI and 2 SB
- » Big opening weekend where she hit .400 with 6 RBI and 3 SB

SINICKI'S CAREER STATS

| Year | AVG | GP | GS | AB | R | Н | 2B | 3B | HR | RBI | OBP | SLG | OPS | BB | HBP | S0 | GDP | SF | SH | SB | SBA | P0 | Α | Ε | FLD % |
|---------|------|-----|-----|-----|----|----|----|----|----|-----|------|------|------|----|-----|----|-----|----|----|----|-----|-----|-----|----|-------|
| 2022 | .267 | 49 | 49 | 135 | 30 | 36 | 3 | 3 | 5 | 28 | .324 | .444 | .786 | 6 | 6 | 10 | 0 | 1 | 1 | 12 | 15 | 76 | 62 | 3 | .979 |
| 2023 | .232 | 55 | 55 | 125 | 22 | 29 | 3 | 0 | 2 | 8 | .305 | .304 | .609 | 4 | 10 | 15 | 0 | 2 | 4 | 8 | 11 | 86 | 110 | 11 | .947 |
| 2024 | .256 | 11 | 11 | 29 | 1 | 9 | 1 | 0 | 0 | 1 | .323 | .345 | .678 | 1 | 0 | 5 | 0 | 1 | 0 | 1 | 1 | 19 | 22 | 1 | .976 |
| TOTAL S | 256 | 115 | 115 | 289 | 53 | 74 | 7 | 3 | 7 | 37 | .316 | 374 | 690 | 11 | 16 | 30 | 0 | 4 | 5 | 21 | 27 | 181 | 194 | 15 | .962 |

#99 UTIL VALLERY WONG



5TH YEAR | UTILITY R/R | 5'4" SACRAMENTO, CALIF. GRANT HS

CAREER SINGLE-GAME HIGHS

| Stat | No. | Opponent |
|---------------|----------|--------------------------------|
| Hits | 3 | 2x, last vs. SJSU (3/4/23) |
| Runs | 2 | 10x, last at Seattle (3/13/23) |
| RBIs | 4 | vs. NDSU (3/12/22) |
| Doubles | 1 | 9x, last at SDSU (2/17/24) |
| Triples | 1 | 2x, last vs. Indiana (2/8/24) |
| Home Runs | 2 | 2x, last vs. OSU (4/29/22) |
| Stolen Bases | s 1 | 5x, last at Pacific (4/27/23) |
| Hitting Strea | ak: 8 ga | ames, March 3-12, 2022 |
| Career Multi | ple-Hit | Games: 18 |
| Career Multi | ple-RB | Il Games: 17 |

2024 Oregon Softball Individual Game-by-Game for Oregon (as of Feb 18, 2024)

#99 Wong, Vallery - 10 games (All games)

| Date Feb 08 | Opponent vs Indiana | Pos *C | AB 3 | R 1 | H 1 | RBI 0 | 2B 0 | 3B 1 | HR 0 | BB 0 | SB 0 | cs 0 | НВР 3 | SAC 0 | SF 0 | GDP 0 | K 1 | P0 4 | A 1 | E | Avg .333 |
|----------------|------------------------|-----------|-------------|---------------|--------|----------|----------------|---------|---------|-------------|-------------|---------|--------------|----------|----------------|----------|---------------|---------|---------------|----------|-------------|
| Feb 09 | vs Kansas | *c/dh | 3 | 1 | 2 | 0 | 0 | 0 | 0 | 0 | 0 | 0 | 0 | 0 | 0 | 0 | 0 | 0 | 0 | 0 | .500 |
| Feb 10 | vs Missouri State | *c | 4 | 1 | 2 | 2 | 0 | 0 | 0 | 0 | 0 | 0 | 0 | 0 | 0 | 0 | 0 | 7 | 0 | 0 | .500 |
| Feb 10 | vs Clemson | *dh | 3 | 0 | 1 | 0 | 0 | 0 | 0 | 0 | 0 | 0 | 0 | 0 | 0 | 0 | 0 | 0 | 0 | 0 | .462 |
| Feb 11 | vs Army | *c | 3 | 1 | 2 | 2 | 1 | 0 | 0 | 1 | 0 | 0 | 0 | 0 | 0 | 0 | 0 | 6 | 0 | 0 | .500 |
| Feb 16 | vs Texás A&M | *dh | 2 | 0 | 0 | 0 | 0 | 0 | 0 | 0 | 0 | 0 | 0 | 0 | 0 | 0 | 2 | 0 | 0 | 0 | .444 |
| Feb 16 | vs LMU | ph/dh | 1 | 0 | 0 | 0 | 0 | 0 | 0 | 0 | 0 | 0 | 0 | 0 | 0 | 0 | 0 | 0 | 0 | 0 | .421 |
| Feb 17 | vs LMU | *C | 3 | 1 | 2 | 3 | 0 | 0 | - 1 | 0 | 0 | 0 | 0 | 0 | 0 | 0 | 0 | 6 | 0 | 0 | .455 |
| Feb 17 | at San Diego State | *dh | 3 | 0 | 2 | 0 | 1 | 0 | 0 | 0 | 0 | 0 | 0 | 0 | 0 | 0 | 0 | 0 | 0 | 0 | .480 |
| Feb 18 | vs Texas A&M | *c | 2 | 0 | 0 | 0 | 0 | 0 | 0 | 1_ | 0 | 0 | 0 | 0 | 0 | 0 | 0 | 0 | 0 | 0_ | .444 |
| Totals | | 9as | 27 | 5 | 12 | 7 | 2 | 1 | - 1 | 2 | 0 | 0 | 0 | 0 | 0 | 0 | 3 | 23 | 1 | 0 | .444 |

On base pct. .483 • Slugging pct. .704

QUICK HITS

CAREER HONORS

- » 2023 CSC District 8 All-Academic
- » D1Softballl National Player of the Week (March 8, 2022)
- » Extra Inning National Player of the Week (March 8, 2022)
- » Pac-12 Player of the Week (March 8, 2022)
- » Has started at least one game at C, 1B, 2B, LF, CF, RF, DP

5TH YEAR (2024)

- » Led team at the Feb. 16-18 Campbell/Cartier Classic with a
- .364 average (4-for-11) with a 2B, HR and 3 RBI
- » Went 2-for-3 with a home run and 3 RBI vs. LMU (Feb. 17)
- » Opened season with a five-game hitting streak
- » Hit .500 (8-for-16) at the NFCA Leadoff Classic, where she had three 2-hit games (Kansas, Missouri State, Army)
- » Also drove in two runs against Missouri State and Army

SENIOR SEASON (2023)

- » Monster weekend in Seattle (3/10-13) where she hit .583 (7-for-12) with 2 2B, 2 HR. 6 RBI and slugged 1.250
- » Hit home runs in back-to-back games at UW (3/10-11)
- » Tied career high with 3 hits (3-for-4) vs. San Jose State (3/4) » Hit a pinch-hit go-ahead HR in the 6th inning vs. No. 24 Missouri (2/25)
- » 2-run HR against Utah Valley (2/17)
- » Recorded 1st triple of her career 2/11 vs. Ole Miss

JUNIOR SEASON (2022)

- » Hit .275 in 41 games (36 starts) with 10 home runs and 29 RBI after coming into the season with just one career homer
- » Impressive .588 slugging percentage
- » In the field, had just one error in 178 chances for a .994 fielding percentage
- » Had a pair of home runs to power Oregon past OSU (4/29)
- » Hit a pinch-hit 2-run home run 4/8 vs. ASU
- » Went 3-for-9 with two RBI in the Cal series
- » Pac-12 Player of the Week (March 8)
- » Had 7 RBI and 2 HR during the Oregon Tournament (March 11-12)
- » Went 2-for-2 with a home run and 4 RBI vs. NDSU (3/12)
- » Led Oregon's home run barrage on its March 3-6 trip to North Carolina, belting five of the Ducks' 17 round-trippers.
- » Went 9-for-17 at the plate (.529) with nine RBI on the trip.
- » Hit 5 homers in 4 games March 3-5
- » Two-homer game versus UConn (3/5)
- » D1Softball / Extra Inning Softball National Player of the Week (March 8)

SOPHOMORE SEASON (2021)

- » Appeared in 36 games, making 17 starts, with 12 coming at catcher, two at second base, two at DP and one at first base » Did not commit an error in 86 chances defensively at
- catcher, first base and second base
- » Vs. Portland State (Mar. 7): Had three RBI
- » Vs. LMU (Mar. 26): Turned in another three-RBI game, going 1-for-2 with a pair of runs scored and a three-run double

FRESHMAN SEASON (2020)

- » Played in 16 games with 14 starts between five different positions (4 RF, 4 2B, 3 LF, 2 C, 1 CF)
- » Hit .286 with a home run, two doubles, nine RBIs and 12 runs scored
- » Finished with a .419 on-base percentage and eight walks

WONG'S CAREER STATS

| Year | AVG | GP | GS | AB | R | Н | 2B | 3B | HR | RBI | OBP | SLG | OPS | BB | HBP | S0 | GDP | SF | SH | SB | SBA | P0 | Α | Ε | FLD % |
|--------|------|-----|----|-----|----|----|----|----|----|-----|------|------|-------|----|-----|----|-----|----|----|----|-----|-----|----|---|-------|
| 2020 | .286 | 16 | 14 | 35 | 12 | 10 | 2 | 0 | 1 | 9 | .419 | .429 | .848 | 8 | 0 | 7 | 0 | 0 | 1 | 1 | 1 | 50 | 4 | 1 | .982 |
| 2021 | .205 | 36 | 17 | 39 | 9 | 8 | 1 | 0 | 0 | 8 | .214 | .231 | .445 | 1 | 0 | 15 | 0 | 2 | 3 | 1 | 2 | 75 | 11 | 0 | 1.000 |
| 2022 | .275 | 41 | 36 | 102 | 19 | 28 | 2 | 0 | 10 | 29 | .325 | .588 | .913 | 7 | 2 | 21 | 0 | 3 | 2 | 1 | 2 | 196 | 11 | 1 | .994 |
| 2023 | .250 | 39 | 23 | 72 | 13 | 18 | 4 | 1 | 4 | 15 | .353 | .500 | .853 | 10 | 2 | 16 | 0 | 1 | 1 | 2 | 2 | 36 | 3 | 1 | .975 |
| 2024 | .444 | 10 | 9 | 27 | 5 | 12 | 2 | 1 | 1 | 7 | .481 | .704 | 1.185 | 2 | 0 | 3 | 0 | 0 | 0 | 0 | 0 | 23 | 1 | 0 | 1.000 |
| TOTALS | .276 | 142 | 99 | 275 | 58 | 76 | 11 | 2 | 16 | 68 | .345 | .505 | .850 | 28 | 4 | 62 | 0 | 6 | 7 | 5 | 7 | 350 | 30 | 3 | .992 |





| > | | | | 2 | 2024 | RESUL | TS | | | |
|-------------|------------------------|-------|---------|-------|------|---------|-------|-------------------|--------|------|
| Date | Opponent | Score | r-h-e | r-h-e | Inns | Overall | Conf. | Pitcher of Record | Attend | Time |
| Feb. 8 | vs. Indiana | 5-7 | 5-6-2 | 7-8-1 | 7 | 0-1 | 0-0 | Hansen (0-1) | | 2:15 |
| Feb. 9 | vs. Kansas | 5-3 | 5-7-1 | 3-9-0 | 7 | 1-1 | 0-0 | Spencer (1-0) | | 2:13 |
| Feb. 9 | vs. Liberty | 8-0 | 8-8-0 | 0-2-1 | 5 | 2-1 | 0-0 | Scott (1-0) | | 1:22 |
| Feb. 10 | vs. Missouri State | 8-0 | 8-15-1 | 0-4-2 | 7 | 3-1 | 0-0 | Sokolsky (1-0) | | 2:11 |
| Feb. 10 | vs. No. 5 Clemson | 2-3 | 2-5-0 | 3=7=0 | 7 | 3-2 | 0-0 | Scott (1-1) | 622 | 1:42 |
| Feb. 11 | vs. Army | 12-1 | 12-15-0 | 1-3-2 | 5 | 4-2 | 0-0 | Spencer (2-0) | | 1:52 |
| Feb. 16 | vs. Texas A&M | 1-4 | 1-5-1 | 4-7-1 | 7 | 4-3 | 0-0 | Scott (1-2) | 152 | 1:52 |
| Feb. 16 | vs. LMU | 0-4 | 0-6-1 | 4-6-0 | 7 | 4-4 | 0-0 | Hansen (0-2) | 158 | 1:58 |
| Feb. 17 | vs. LMU | 8-0 | 8-11-0 | 0-7-1 | 6 | 5-4 | 0-0 | Sokolsky (2-0) | 155 | 1:55 |
| Feb. 17 | at San Diego State | 2-0 | 2-7-0 | 0-2-1 | 7 | 6-4 | 0-0 | Scott (2-2) | 1,255 | 1:41 |
| Feb. 18 | vs. Texas A&M | 0-2 | 0-6-0 | 0-4-1 | 7 | 6-5 | 0-0 | Spencer (2-1) | 277 | 1:54 |
| Feb. 22 | vs. Central Florida | | | | | | | | | |
| Feb. 22 | vs. Baylor | | | | | | | | | |
| Feb. 23 | vs. Notre Dame | | | | | | | | | |
| Feb. 23 | vs. Long Beach State | | | | | | | | | |
| Feb. 24 | vs. Nebraska | | | | | | | | | |
| Feb. 29 | Mount St. Mary's | | | | | | | | | |
| Feb. 29 | Maryland | | | | | | | | | |
| Mar. 1 | Maryland | | | | | | | | | |
| Mar. 2 | Florida State | | | | | | | | | |
| Mar. 2 | Mount St. Mary's | | | | | | | | | |
| Mar. 8 | California | | | | | | | | | |
| Mar. 9 | California | | | | | | | | | |
| Mar. 10 | California | | | | | | | | | |
| Mar. 15 | at Utah | | | | | | | | | |
| Mar. 16 | at Utah | | | | | | | | | |
| Mar. 17 | at Utah | | | | | | | | | |
| Mar. 22 | Arizona State | | | | | | | | | |
| Mar. 23 | Arizona State | | | | | | | | | |
| Mar. 24 | Arizona State | | | | | | | | | |
| Mar. 26 | at Cal State Fullerton | | | | | | | | | |
| Mar. 28 | at UCLA | | | | | | | | | |
| Mar. 29 | at UCLA | | | | | | | | | |
| Mar. 30 | at UCLA | | | | | | | | | |
| Apr. 5 | Washington | | | | | | | | | |
| Apr. 6 | Washington | | | | | | | | | |
| Apr. 7 | Washington | | | | | | | | | |
| Apr. 10 | at Grand Canyon | | | | | | | | | |
| Apr. 12 | at Arizona | | | | | | | | | |
| Apr. 13 | at Arizona | | | | | | | | | |
| Apr. 14 | at Arizona | | | | | | | | | |
| Apr. 19 | Oregon State | | | | | | | | | |
| Apr. 20 | Oregon State | | | | | | | | | |
| Apr. 21 | Oregon State | | | | | | | | | |
| Apr. 28 | Northern Colorado | | | | | | | | | |
| May 4 | at Stanford | | | | | | | | | |
| May 4 | at Stanford | | | | | | | | | |
| May 5 | at Stanford | | | | | | | | | |



| <u> </u> | | | 2 | 024 LIN | EUP B | Y BATTI | NG ORDE | R | | | |
|----------|------------------------|-----------|--------------|-----------|---------|---------|-----------|---------------|---------------|-----------|--------|
| Date | Opponent N | o. (Times | s) No. 1 | No. 2 | No. 3 | No. 4 | No. 5 | No. 6 | No. 7 | No. 8 | No. 9 |
| eb. 8 | vs. Indiana | 1 (1) | Luschar, Kai | Delgado | Kauf | Carlson | Humphreys | Bird | Daniell | Wong | Sinick |
| eb. 9 | vs. Kansas | 2 (1) | Luschar, Kai | Delgado | Kauf | Carlson | Daniell | Humphreys | Bird | Wong | Sinick |
| eb. 9 | vs. Liberty | 3 (1) | Luschar, Kai | Kauf | Carlson | Daniell | Delgado | Bird | Flannery | Humphreys | Sinick |
| eb. 10 | vs. Missouri State | 4 (1) | Luschar, Kai | Kauf | Carlson | Daniell | Delgado | Humphreys | Wong | Bird | Sinick |
| eb. 10 | vs. No. 5 Clemson | 4 (2) | Luschar, Kai | Kauf | Carlson | Daniell | Delgado | Humphreys | Wong | Bird | Sinick |
| eb. 11 | vs. Army | 5 (1) | Luschar, Kai | Kauf | Carlson | Daniell | Wong | Luschar, Ked. | Flannery | Bird | Sinick |
| eb. 16 | vs. Texas A&M | 6 (1) | Luschar, Lai | Humphreys | Carlson | Daniell | Kauf | Delgado | Wong | Bird | Sinick |
| eb. 16 | vs. LMU | 7 (1) | Luschar, Kai | Kauf | Carlson | Daniell | Humphreys | Delgado | Luschar, Ked. | Bird | Sinick |
| eb. 17 | vs. LMU | 8 (1) | Luschar, Lai | Delgado | Carlson | Kauf | Daniell | Humphreys | Wong | Bird | Sinick |
| eb. 17 | at San Diego State | 8 (2) | Luschar, Lai | Delgado | Carlson | Kauf | Daniell | Humphreys | Wong | Bird | Sinick |
| eb. 18 | vs. Texas A&M | 9 (1) | Luschar, Kai | Daniell | Carlson | Kauf | Wong | Delgado | Humphreys | Bird | Sinick |
| eb. 22 | vs. Central Florida | | | | | | | | | | |
| eb. 22 | vs. Baylor | | | | | | | | | | |
| eb. 23 | vs. Notre Dame | | | | | | | | | | |
| eb. 23 | vs. Long Beach State | | | | | | | | | | |
| eb. 24 | vs. Nebraska | | | | | | | | | | |
| eb. 29 | Mount St. Mary's | | | | | | | | | | |
| eb. 29 | Maryland | | | | | | | | | | |
| lar. 1 | Maryland | | | | | | | | | | |
| lar. 2 | Florida State | | | | | | | | | | |
| lar. 2 | Mount St. Mary's | | | | | | | | | | |
| lar. 8 | California | | | | | | | | | | |
| ar. 9 | California | | | | | | | | | | |
| lar. 10 | California | | | | | | | | | | |
| lar. 15 | at Utah | | | | | | | | | | |
| lar. 16 | at Utah | | | | | | | | | | |
| lar. 17 | at Utah | | | | | | | | | | |
| lar. 22 | Arizona State | | | | | | | | | | |
| lar. 23 | Arizona State | | | | | | | | | | |
| lar. 24 | Arizona State | | | | | | | | | | |
| lar. 26 | at Cal State Fullerton | | | | | | | | | | |
| ar. 28 | at UCLA | | | | | | | | | | |
| lar. 29 | at UCLA | | | | | | | | | | |
| lar. 30 | at UCLA | | | | | | | | | | |
| pr. 5 | Washington | | | | | | | | | | |
| pr. 6 | Washington | | | | | | | | | | |
| pr. 7 | Washington | | | | | | | | | | |
| pr. 10 | at Grand Canyon | | | | | | | | | | |
| pr. 12 | at Arizona | | | | | | | | | | |
| pr. 13 | at Arizona | | | | | | | | | | |
| pr. 14 | at Arizona | | | | | | | | | | |
| pr. 19 | Oregon State | | | | | | | | | | |
| pr. 20 | Oregon State | | | | | | | | | | |
| pr. 21 | Oregon State | | | | | | | | | | |
| pr. 28 | Northern Colorado | | | | | | | | | | |
| ay 3 | at Stanford | | | | | | | | | | |
| lay 4 | at Stanford | | | | | | | | | | |
| 'AV 4 | | | | | | | | | | | |





| > | | | | 2023 | LINEUP | BY PO | OSITION | 1 | | | |
|---------|------------------------|-------------|------|---------|-----------|-------|---------|--------------|---------|---------------|---------------|
| Date | Opponent | No. (Times) | С | 1B | 2B | 3B | SS | LF | CF | RF | DP |
| Feb. 8 | vs. Indiana | 1 (1) | Wong | Daniell | Humphreys | Bird | Sinicki | Luschar, Kai | Delgado | Carlson | Kauf |
| Feb. 9 | vs. Kansas | 1 (2) | Wong | Daniell | Humphreys | Bird | Sinicki | Luschar, Kai | Delgado | Carlson | Kauf |
| eb. 9 | vs. Liberty | 2 (1) | Kauf | Daniell | Humphreys | Bird | Sinicki | Luschar, Kai | Delgado | Carlson | Flannery |
| Feb. 10 | vs. Missouri State | 1 (3) | Wong | Daniell | Humphreys | Bird | Sinicki | Luschar, Kai | Delgado | Carlson | Kauf |
| Feb. 10 | vs. No. 5 Clemson | 3 (1) | Kauf | Daniell | Humphreys | Bird | Sinicki | Luschar, Kai | Delgado | Carlson | Wong |
| Feb. 11 | vs. Army | 4 (1) | Wong | Daniell | Flannery | Bird | Sinicki | Luscahr, Kai | Carlson | Luschar, Ked. | Kauf |
| Feb. 16 | vs. Texas A&M | 3 (2) | Kauf | Daniell | Humphreys | Bird | Sinicki | Luschar, Kai | Delgado | Carlson | Wong |
| Feb. 16 | vs. LMU | 5 (1) | Kauf | Daniell | Humphreys | Bird | Sinicki | Luschar, Kai | Delgado | Carlson | Luschar, Ked. |
| Feb. 17 | vs. LMU | 1 (4) | Wong | Daniell | Humphreys | Bird | Sinicki | Luschar, Kai | Delgado | Carlson | Kauf |
| Feb. 17 | at San Diego State | 3 (3) | Kauf | Daniell | Humphreys | Bird | Sinicki | Luschar, Kai | Delgado | Carlson | Wong |
| Feb. 18 | vs. Texas A&M | 1 (5) | Wong | Daniell | Humphreys | Bird | Sinicki | Luschar, Kai | Delgado | Carlson | Kauf |
| eb. 22 | vs. Central Florida | | | | | | | | | | |
| eb. 22 | vs. Baylor | | | | | | | | | | |
| eb. 23 | vs. Notre Dame | | | | | | | | | | |
| eb. 23 | vs. Long Beach State | | | | | | | | | | |
| eb. 24 | vs. Nebraska | | | | | | | | | | |
| eb. 29 | Mount St. Mary's | | | | | | | | | | |
| eb. 29 | Maryland | | | | | | | | | | |
| Mar. 1 | Maryland | | | | | | | | | | |
| 1ar. 2 | Florida State | | | | | | | | | | |
| lar. 2 | Mount St. Mary's | | | | | | | | | | |
| Mar. 8 | California | | | | | | | | | | |
| Mar. 9 | California | | | | | | | | | | |
| Mar. 10 | California | | | | | | | | | | |
| Mar. 15 | at Utah | | | | | | | | | | |
| Mar. 16 | at Utah | | | | | | | | | | |
| Mar. 17 | at Utah | | | | | | | | | | |
| Mar. 22 | Arizona State | | | | | | | | | | |
| Mar. 23 | Arizona State | | | | | | | | | | |
| Mar. 24 | Arizona State | | | | | | | | | | |
| Mar. 26 | at Cal State Fullerton | l | | | | | | | | | |
| Mar. 28 | at UCLA | | | | | | | | | | |
| Mar. 29 | at UCLA | | | | | | | | | | |
| Mar. 30 | at UCLA | | | | | | | | | | |
| Apr. 5 | Washington | | | | | | | | | | |
| Apr. 6 | Washington | | | | | | | | | | |
| Apr. 7 | Washington | | | | | | | | | | |
| Apr. 10 | at Grand Canyon | | | | | | | | | | |
| Apr. 12 | at Arizona | | | | | | | | | | |
| Apr. 13 | at Arizona | | | | | | | | | | |
| Npr. 14 | at Arizona | | | | | | | | | | |
| Npr. 19 | Oregon State | | | | | | | | | | |
| pr. 20 | Oregon State | | | | | | | | | | |
| Apr. 21 | Oregon State | | | | | | | | | | |
| Apr. 28 | Northern Colorado | | | | | | | | | | |
| May 3 | at Stanford | | | | | | | | | | |
| May 4 | at Stanford | | | | | | | | | | |
| May 5 | at Stanford | | | | | | | | | | |

GAME-BY-GAME BATTING

2024 Oregon Softball Team Game-by-Game for Oregon (as of Feb 18, 2024) Batting (All games)

| Date | Opponent | ab | r | h | rbi | 2b | 3b | hr | tb | bb | ibb | sb | cs | hbp | sac | sf | gdp | k | ро | а | е | lob | avg |
|--------|--------------------|-----|----|----|-----|----|----|----|-----|----|-----|----|----|-----|-----|----|-----|----|-----|----|---|-----|------|
| Feb 08 | vs Indiana | 26 | 5 | 6 | 4 | 0 | 2 | 1 | 13 | 6 | 0 | 1 | 1 | 0 | 0 | 1 | 0 | 8 | 21 | 7 | 2 | 7 | .231 |
| Feb 09 | vs Kansas | 24 | 5 | 7 | 5 | 1 | 0 | 0 | 8 | 3 | 0 | 4 | 0 | 0 | 0 | 2 | 0 | 0 | 21 | 5 | 1 | 6 | .260 |
| Feb 09 | vs Liberty | 18 | 8 | 8 | 7 | 1 | 1 | 2 | 17 | 1 | 0 | 1 | 1 | 2 | 0 | 0 | 0 | 4 | 15 | 5 | 0 | 1 | .309 |
| Feb 10 | vs Missouri State | 37 | 8 | 15 | 7 | 2 | 0 | 0 | 17 | 0 | 0 | 2 | 0 | 0 | 0 | 1 | 0 | 1 | 21 | 9 | 1 | 9 | .343 |
| Feb 10 | vs Clemson | 24 | 2 | 5 | 2 | 1 | 0 | 0 | 6 | 0 | 0 | 1 | 0 | 0 | 0 | 2 | 0 | 5 | 18 | 2 | 0 | 3 | .318 |
| Feb 11 | vs Army | 28 | 12 | 15 | 12 | 7 | 0 | 0 | 22 | 5 | 0 | 3 | 0 | 0 | 0 | 1 | 0 | 1 | 15 | 1 | 0 | 7 | .357 |
| Feb 16 | vs Texas A&M | 26 | 1 | 5 | 1 | 0 | 0 | 0 | 5 | 2 | 0 | 0 | 0 | 2 | 0 | 0 | 0 | 11 | 21 | 5 | 1 | 8 | .333 |
| Feb 16 | vs LMU | 27 | 0 | 6 | 0 | 1 | 0 | 0 | 7 | 3 | 0 | 0 | 0 | 0 | 0 | 0 | 0 | 8 | 18 | 5 | 1 | 9 | .319 |
| Feb 17 | vs LMU | 27 | 8 | 11 | 7 | 0 | 0 | 2 | 17 | 4 | 0 | 2 | 1 | 0 | 0 | 0 | 0 | 3 | 18 | 7 | 0 | 7 | .329 |
| Feb 17 | at San Diego State | 26 | 2 | 7 | 2 | 3 | 0 | 0 | 10 | 0 | 0 | 0 | 1 | 0 | 1 | 0 | 0 | 1 | 21 | 11 | 0 | 4 | .323 |
| Feb 18 | vs Texas A&M | 25 | 0 | 6 | 0 | 1 | 0 | 0 | 7 | 4 | 0 | 3 | 0 | 0 | 0 | 0 | 0 | 6 | 18 | 3 | 0 | 8 | .316 |
| Totals | | 288 | 51 | 91 | 47 | 17 | 3 | 5 | 129 | 28 | 0 | 17 | 4 | 4 | 1 | 7 | 0 | 48 | 207 | 60 | 6 | 69 | .316 |





GAME-BY-GAME PITCHING

2024 Oregon Softball Team Game-by-Game for Oregon (as of Feb 18, 2024) Pitching (All games)

| Date | Opponent | ip | h | r | er | bb | so | 2b | 3b | hr | wp | bk | hbp | dp | ibb | score | w-l | sv | era |
|--------|--------------------|------|----|----|----|----|----|----|----|----|----|----|-----|----|-----|-------|-----|----|------|
| Feb 08 | vs Indiana | 7.0 | 8 | 7 | 4 | 2 | 4 | 2 | 1 | 1 | 1 | 0 | 0 | 0 | 1 | 5-7 | 0-1 | 0 | 4.00 |
| Feb 09 | vs Kansas | 7.0 | 9 | 3 | 3 | 1 | 1 | 1 | 0 | 1 | 0 | 0 | 1 | 0 | 0 | 5-3 | 1-1 | 0 | 3.50 |
| Feb 09 | vs Liberty | 5.0 | 2 | 0 | 0 | 0 | 2 | 0 | 0 | 0 | 0 | 0 | 1 | 1 | 0 | 8-0 | 2-1 | 0 | 2.58 |
| Feb 10 | vs Missouri State | 7.0 | 4 | 0 | 0 | 0 | 7 | 0 | 0 | 0 | 0 | 0 | 0 | 1 | 0 | 8-0 | 3-1 | 0 | 1.88 |
| Feb 10 | vs Clemson | 6.0 | 7 | 3 | 3 | 1 | 4 | 2 | 0 | 0 | 0 | 0 | 0 | 1 | 1 | 2-3 | 3-2 | 0 | 2.19 |
| Feb 11 | vs Army | 5.0 | 3 | 1 | 0 | 0 | 6 | 1 | 0 | 0 | 0 | 0 | 1 | 0 | 0 | 12-1 | 4-2 | 0 | 1.89 |
| Feb 16 | vs Texas A&M | 7.0 | 7 | 4 | 2 | 2 | 1 | 0 | 0 | 0 | 0 | 0 | 0 | 0 | 0 | 1-4 | 4-3 | 0 | 1.91 |
| Feb 16 | vs LMU | 6.0 | 6 | 4 | 2 | 1 | 3 | 1 | 0 | 1 | 0 | 0 | 0 | 0 | 0 | 0-4 | 4-4 | 0 | 1.96 |
| Feb 17 | vs LMU | 6.0 | 7 | 0 | 0 | 1 | 6 | 1 | 0 | 0 | 0 | 0 | 0 | 1 | 0 | 8-0 | 5-4 | 0 | 1.75 |
| Feb 17 | at San Diego State | 7.0 | 2 | 0 | 0 | 0 | 2 | 1 | 0 | 0 | 0 | 0 | 0 | 1 | 0 | 2-0 | 6-4 | 0 | 1.56 |
| Feb 18 | vs Texas A&M | 6.0 | 4 | 2 | 2 | 2 | 0 | 1 | 1 | 1 | 0 | 0 | 0 | 0 | 0 | 0-2 | 6-5 | 0 | 1.62 |
| Totals | _ | 69.0 | 59 | 24 | 16 | 10 | 36 | 10 | 2 | 4 | 1 | 0 | 3 | 5 | 2 | 51-24 | 6-5 | 0 | 1.62 |



SUMMARY

2024 Oregon Softball Games Summary for Oregon (as of Feb 18, 2024) (All games)

| Score la Oregon Oppone | - | ngs | 1 4 3 | 1 | 2 13 5 | 3 5 3 | 4 6 5 | 5 13 0 | 6 6 5 | 7 4 3 | | t al 51 24 | | |
|-------------------------------|------------------------------|--|--|--|-----------------------|---|--------------------|---------------------|--------------------|--------------|------------------------|--|--|---|
| | | Non-Co Hom Awa Ne Da Nigh vs Le vs Righ | Over inferent inferent ie gam it gam it gam it gam ft start | all ce ce es es ite es es er | | 6-5 0-0 6-5 0-0 1-0 5-5 4-3 2-2 1-3 5-2 0-1 | | | | | After After | 4 leadi traili 5 leadi traili traili 6 leadi traili traili | ng ed ng ng ed ng ed | 6-0 0-5 0-0 4-0 0-5 0-0 3-0 0-5 0-0 |
| | | 2-Ru 5+Ru Extr | in gam in gam a innin Shutou | es es gs | | 2-2 4-0 0-0 4-2 | | | Opp | oone | 1 . 2+ h ent 0 h | home r ome ru ome ru | un ns ns | 0-1 2-0 5-2 |
| | 9 | | 0-2 ru 3-5 ru 6-9 ru 10+ ru | ns ns | | 1-4 1-1 3-0 1-0 | | | | | Made | home r 2+ H e 0 erro 1 err | Rs ors or | 1-3 0-0 4-2 2-2 |
| | Ор | | 3-5 ru 6-9 ru | ns ns | | 5-1 1-3 0-1 0-0 | | | | | . made | 2+ erro e 0 erro 1 err 2+ erro | ors | 0-1 1-2 3-3 2-0 |
| | Oı | red in 1 op. scor Sc Opp. sc | ed in 1 ores fir | st | | 2-2 0-2 6-1 0-4 | | | (| O Dut- | hit by | oppone oppone s are ti | ent | 5-1 1-3 0-1 |
| Record Runs W-L | when 0 0-2 | team s | cores 2 1-1 | | 3)-0 | 4 0-0 |) | 5 1-1 | 6 0- | | 7 0-0 | 8 3-0 | 9 0-0 | 10+ 1-0 |
| Record Runs W-L | when 0 4-0 | oppon 1 1-0 | ent sc 2 0-1 | | es: 3 1 | 4 0-2 | <u>)</u> | 5 0-0 | 6 0- | | 7 0-1 | 8 0-0 | 9 0-0 | 10+ 0-0 |
| Record Inn. W-L | when 1 2-0 | 2 | 3 | | 4 5-0 | 5 4-0 |) | 6 3-0 | | | | | | |
| Record Inn. W-L | when 1 0-1 | 2 | 3 | | 4)-5 | 5 0-5 | | 6 0-5 | | | | | | |
| Record Inn. W-L | _ | _ | ter: 3 1-2 | | 4)-0 | 5 0-0 |) | 6 0-0 | | | | | | |
| Current Longest Longest | : winnir | ig strea | k: 3 | | | | | | | | | | | |
| Home a Away at Total at | ttendar ttendan tendan | nce: ice: 2 ce: 24 | 0 (0 464 (64 (1 | 0 d 11 1 d | ates date dates | avg es avg s avg | = g = = | 0) 224 224 | 4) | | | | | |





MULTIS AND STREAKS

| Multiple Hit Games | 2 | 3 | 4 | 5+ | Total |
|---------------------------|----|---|---|----|-------|
| 99 Wong, Vallery | 5 | - | - | - | 5 |
| 22 Luschar, Kai | 3 | 1 | 1 | - | 5 |
| 44 Bird, Tehya | 3 | - | - | - | 3 |
| 38 Sinicki, Paige | 3 | - | - | - | 3 |
| 3 Carlson, Ariel | 2 | 1 | - | - | 3 |
| 24 Delgado, Hanna | 2 | - | - | - | 2 |
| 10 Daniell, Alyssa | 2 | - | - | - | 2 |
| 25 Kauf, Emma | 1 | 1 | - | - | 2 |
| 13 Humphreys, KK | 1 | - | - | - | 1 |
| 1 Luschar, Kedre | - | 1 | - | - | 1 |
| TEAM | 22 | 4 | 1 | 0 | 27 |

| Multiple RBI Games | 2 | 3 | 4 | 5+ | Total |
|--------------------|---|---|---|----|-------|
| 3 Carlson, Ariel | 1 | 1 | 1 | - | 3 |
| 99 Wong, Vallery | 2 | 1 | - | - | 3 |
| 44 Bird, Tehya | 2 | - | - | - | 2 |
| 13 Humphreys, KK | 1 | - | - | - | 1 |
| 10 Daniell, Alyssa | 1 | - | - | - | 1 |
| 1 Luschar, Kedre | 1 | - | - | - | 1 |
| 22 Luschar, Kai | 1 | - | - | - | 1 |
| TEAM | 9 | 2 | 1 | 0 | 12 |
| | | | | | |

| Hitting Streaks | Longest | Current |
|----------------------|---------|---------|
| 10 Daniell, Alyssa | 6 | - |
| 22 Luschar, Kai | 5 | 2 |
| 99 Wong, Vallery | 5 | - |
| 38 Sinicki, Paige | 4 | 1 |
| 24 Delgado, Hanna | 3 | 2 |
| 25 Kauf, Emma | 3 | - |
| 44 Bird, Tehya | 2 | - |
| 3 Carlson, Ariel | 2 | - |
| 13 Humphreys, KK | 2 | - |
| 15 Hewitt, Remmingto | 1 | 1 |
| 1 Luschar, Kedre | 1 | - |

| Reached Base Streaks | Longest | Current |
|----------------------|---------|---------|
| 22 Luschar, Kai | 11 | 11 |
| 25 Kauf, Emma | 10 | - |
| 3 Carlson, Ariel | 6 | 6 |
| 10 Daniell, Alyssa | 6 | - |
| 99 Wong, Vallery | 5 | 3 |
| 24 Delgado, Hanna | 5 | 5 |
| 38 Sinicki, Paige | 4 | 1 |
| 44 Bird, Tehya | 3 | - |
| 13 Humphreys, KK | 2 | 1 |
| 1 Luschar, Kedre | 1 | - |
| 15 Hewitt, Remmingto | 1 | 1 |
| 6 Flannery, Katie | 1 | _ |

STARTERS SUMMARY

| | - 1 | | | | | Po | sitio | n | | | | | | | Batti | ng O | rder | | | | |
|--------------------|-----|---|---|------------|----|----|-------|----|----|----|----|----|-----|-----|-------|------|------|-----|-----|-----|-----|
| Player | GS | р | С | 1 b | 2b | 3b | SS | lf | cf | rf | of | dh | 1st | 2nd | 3rd | 4th | 5th | 6th | 7th | 8th | 9th |
| 38 Sinicki, Paige | 11 | | | | | | 11 | | | | | | | | | | | | | | 11 |
| 25 Kauf, Emma | 11 | | 5 | | | | | | | | | 6 | . | 5 | 2 | 3 | 1 | | | | |
| 3 Carlson, Ariel | 11 | | | | | | | | 1 | 10 | | | . | | 9 | 2 | | | | | |
| 10 Daniell, Alyssa | 11 | | | 11 | | | | | | | | | . | 1 | | 6 | 3 | | 1 | | |
| 22 Luschar, Kai | 11 | | | | | | | 11 | | | | | 11 | | | | | | | | |
| 44 Bird, Tehya | 11 | | | | | 11 | | | | | | | | | | | | 2 | 1 | 8 | |
| 13 Humphreys, K | 10 | | | | 10 | | | | | | | | | 1 | | | 2 | 5 | 1 | 1 | |
| 24 Delgado, Hann | 10 | | | | | | | | 10 | | | | | 4 | | | 3 | 3 | | | |
| 99 Wong, Vallery | 9 | | 6 | | | | | | | | | 3 | | | | | 2 | | 5 | 2 | |
| 23 Scott, Morgan | 4 | 4 | | | | | | | | | | | ١. | | | | | | | | |
| 0 Hansen, Stevie | 3 | 3 | | | | | | | | | | | | | | | | | | | |
| 18 Sokolsky, Elise | 2 | 2 | | | | | | | | | | | | | | | | | | | |
| 1 Luschar, Kedre | 2 | | | | | | | | | 1 | | 1 | | | | | | 1 | 1 | | |
| 6 Flannery, Katie | 2 | | | | 1 | | | | | | | 1 | | | | | | | 2 | | |
| 12 Breedlove, Rae | 1 | 1 | | | | | | | | | | | | | | | | | | | |
| 19 Spencer, Taylo | 1 | 1 | | | | | | | | | | | . | | | | | | | | |

LAST 4 BOX SCORES

2024 Oregon Softball #17 Oregon vs Texas A&M Feb 18, 2024 at San Diego, CA (SDSU Softball Stad.)

Oregon 0 (6-5)

Texas A&M 2 (9-0)

| Player | ab | r | h | rbi | bb | so | ро | а | lob | Player | ab | r | h | rbi | bb | so | ро | а | lob |
|--------------------|----|---|---|-----|----|----|----|---|-----|----------------|----|---|---|-----|----|----|----|---|-----|
| Luschar, Kai If | 4 | 0 | 2 | 0 | 0 | 0 | 5 | 0 | 0 | WOOLEY ss | 3 | 0 | 0 | 0 | 0 | 0 | 2 | 4 | 0 |
| Daniell, Alyssa 1b | 4 | 0 | 0 | 0 | 0 | 0 | 5 | 0 | 2 | POWELL 3b | 2 | 0 | 1 | 0 | 1 | 0 | 1 | 4 | 0 |
| Carlson, Ariel rf | 1 | 0 | 0 | 0 | 2 | 0 | 1 | 0 | 0 | COTTRILL c | 3 | 1 | 1 | 1 | 0 | 0 | 7 | 0 | 1 |
| Kauf, Emma dp | 3 | 0 | 0 | 0 | 0 | 1 | 0 | 0 | 3 | CANNON, T. dp | 3 | 0 | 0 | 0 | 0 | 0 | 0 | 0 | 1 |
| Wong, Vallery c | 2 | 0 | 0 | 0 | 1 | 0 | 0 | 0 | 0 | HILL cf | 3 | 0 | 0 | 0 | 0 | 0 | 1 | 0 | 0 |
| Delgado, Hanna cf | 3 | 0 | 2 | 0 | 0 | 1 | 1 | 0 | 1 | WILLIAMS If | 1 | 0 | 0 | 0 | 0 | 0 | 1 | 0 | 0 |
| Humphreys, KK 2b | 2 | 0 | 0 | 0 | 1 | 0 | 0 | 1 | 0 | ESCHETE ph/lf | 1 | 1 | 1 | 0 | 0 | 0 | 1 | 0 | 0 |
| Bird, Tehya 3b | 3 | 0 | 0 | 0 | 0 | 3 | 3 | 0 | 2 | ENRIGHT rf | 1 | 0 | 1 | 1 | 1 | 0 | 1 | 0 | 0 |
| Sinicki, Paige ss | 3 | 0 | 2 | 0 | 0 | 1 | 2 | 2 | 0 | WIGGINS 2b | 1 | 0 | 0 | 0 | 0 | 0 | 2 | 0 | 1 |
| Spencer, Taylour p | 0 | 0 | 0 | 0 | 0 | 0 | 1 | 0 | 0 | GRIFFIN ph | 1 | 0 | 0 | 0 | 0 | 0 | 0 | 0 | 0 |
| Scott, Morgan p | 0 | 0 | 0 | 0 | 0 | 0 | 0 | 0 | 0 | HARPER 1b | 1 | 0 | 0 | 0 | 0 | 0 | 5 | 0 | 0 |
| Totals | 25 | 0 | 6 | 0 | 4 | 6 | 18 | 3 | 8 | COLEMAN, A. ph | 1 | 0 | 0 | 0 | 0 | 0 | 0 | 0 | 0 |
| | | | | | | | | | | ACKERMAN p | 0 | 0 | 0 | 0 | 0 | 0 | 0 | 1 | 0 |
| | | | | | | | | | | LEAVITT p | 0 | 0 | 0 | 0 | 0 | 0 | 0 | 0 | 0 |
| | | | | | | | | | | _KENNEDY p | 0 | 0 | 0 | 0 | 0 | 0 | 0 | 0 | 0 |
| | | | | | | | | | | Totals | 21 | 2 | 4 | 2 | 2 | 0 | 21 | 9 | 3 |

| Score by Innings | 1 | 2 | 3 | 4 | 5 | 6 | 7 | R | Н | Е |
|------------------|---|---|---|---|---|---|---|---|---|---|
| Oregon | 0 | 0 | 0 | 0 | 0 | 0 | 0 | 0 | 6 | 0 |
| Texas A&M | 0 | 0 | 0 | 1 | 0 | 1 | Χ | 2 | 4 | 1 |

E - ENRIGHT(2). DP - Aggues 1. LOB - Ducks 8; Aggues 3. 2B - Delgado, H.(3); ENRIGHT(4). 3B - POWELL(2). HR - COTTRILL(3). SB - Luschar, Kai 2(9); Carlson, A.(3); POWELL(7).

| Oregon | ip | h | r | er | bb | so | ab | bf | n | ıр | Texas A&M | ip | h | r | er | bb | S0 | ab | bf | np |
|------------------|-----|---|---|----|----|----|----|----|---|----|-----------|-----|---|---|----|----|----|----|----|----|
| Spencer, Taylour | 5.1 | 4 | 2 | 2 | 2 | 0 | 19 | 21 | 6 | 7 | ACKERMAN | 3.1 | 4 | 0 | 0 | 2 | 1 | 13 | 15 | 49 |
| Scott, Morgan | 0.2 | 0 | 0 | 0 | 0 | 0 | 2 | 2 | | 7 | LEAVITT | 1.2 | 1 | 0 | 0 | 1 | 1 | 5 | 6 | 28 |
| | | | | | | | | | | | KENNEDY | 2.0 | 1 | 0 | 0 | 1 | 4 | 7 | 8 | 39 |

Win - LEAVITT (3-0). Loss - Spencer, T. (2-1). Save - KENNEDY (2). Inherited runners/scored: LEAVITT 1/0; KENNEDY 1/0. Pitches/strikes: Spencer, T. 67/39; Scott, M. 7/5; ACKERMAN 49/31; LEAVITT 28/18; KENNEDY 39/23.

Umpires -

Start: 9:59 AM Time: 1:54 Attendance: 277 Weather: 58 degrees, cloudy, calm wind LEAVITT faced 1 batter in the 6th.

2024 Oregon Softball #17 Oregon at San Diego State Feb 17, 2024 at San Diego, CA (SDSU Softball Stad.)

Oregon 2 (6-4)

San Diego State 0 (4-5)

| Player | ab | r | h | rbi | bb | so | ро | а | lob | Player | ab | r | h | rbi | bb | so | ро | a | lob |
|--------------------|----|---|---|-----|----|----|----|----|-----|-----------------|----|---|---|-----|----|----|----|----|-----|
| Luschar, Kai If | 3 | 0 | 1 | 0 | 0 | 0 | 1 | 0 | 1 | ESPINOZA If | 3 | 0 | 1 | 0 | 0 | 0 | 1 | 0 | 0 |
| Delgado, Hanna cf | 3 | 1 | 1 | 0 | 0 | 0 | 1 | 0 | 0 | BARBARA 1b | 3 | 0 | 0 | 0 | 0 | 0 | 10 | 1 | 0 |
| Carlson, Ariel rf | 3 | 0 | 1 | 0 | 0 | 0 | 0 | 0 | 0 | BROCKI 2b | 3 | 0 | 0 | 0 | 0 | 0 | 5 | 1 | 0 |
| Kauf, Emma c | 3 | 1 | 1 | 1 | 0 | 0 | 2 | 0 | 0 | GOLDBERG 3b | 3 | 0 | 0 | 0 | 0 | 0 | 1 | 4 | 0 |
| Daniell, Alyssa 1b | 3 | 0 | 1 | 1 | 0 | 0 | 12 | 0 | 1 | IGNACIO, Jad dp | 2 | 0 | 1 | 0 | 0 | 0 | 0 | 0 | 0 |
| Humphreys, KK 2b | 3 | 0 | 0 | 0 | 0 | 0 | 3 | 3 | 0 | HOLCOMB, Ju. pr | 0 | 0 | 0 | 0 | 0 | 0 | 0 | 0 | 0 |
| Wong, Vallery dp | 3 | 0 | 2 | 0 | 0 | 0 | 0 | 0 | 1 | DECKER c | 2 | 0 | 0 | 0 | 0 | 0 | 1 | 2 | 0 |
| Legg, Regan pr | 0 | 0 | 0 | 0 | 0 | 0 | 0 | 0 | 0 | MURPHY, AJ rf | 2 | 0 | 0 | 0 | 0 | 1 | 1 | 0 | 1 |
| Bird, Tehya 3b | 2 | 0 | 0 | 0 | 0 | 1 | 1 | 2 | 0 | KEESTER cf | 2 | 0 | 0 | 0 | 0 | 0 | 1 | 1 | 0 |
| Luschar, Kedre pr | 0 | 0 | 0 | 0 | 0 | 0 | 0 | 0 | 0 | FARREN ss | 1 | 0 | 0 | 0 | 0 | 1 | 1 | 2 | 0 |
| Sinicki, Paige ss | 2 | 0 | 0 | 0 | 0 | 0 | 1 | 5 | 0 | PEREZ ph | 1 | 0 | 0 | 0 | 0 | 0 | 0 | 0 | 0 |
| Flannery, Katie ph | 1 | 0 | 0 | 0 | 0 | 0 | 0 | 0 | 1 | CELLURA p | 0 | 0 | 0 | 0 | 0 | 0 | 0 | 4 | 0 |
| Scott, Morgan p | 0 | 0 | 0 | 0 | 0 | 0 | 0 | 1 | 0 | LIGHT p | 0 | 0 | 0 | 0 | 0 | 0 | 0 | 2 | 0 |
| Totals | 26 | 2 | 7 | 2 | 0 | 1 | 21 | 11 | 4 | Totals | 22 | 0 | 2 | 0 | 0 | 2 | 21 | 17 | 1 |

| Score by Innings | 1 | 2 | 3 | 4 | 5 | 6 | 7 | R | Н | E |
|------------------|---|---|---|---|---|---|---|---|---|---|
| Oregon | 0 | 0 | 0 | 2 | 0 | 0 | 0 | 2 | 7 | 0 |
| San Diego State | Λ | Λ | Λ | Λ | Λ | Λ | Λ | ٥ | 2 | 1 |

E - FARREN(1). DP - Ducks 1. LOB - Ducks 4; Aztecs 1. 2B - Carlson, A.(4); Daniell, A.(3); Wong, V.(2); IGNACIO, Jad(1). SH - Bird, T.(1). CS - Luschar, Kai(1).

| Oregon | ip | h | r | er | bb | SO a | ab | bf | np | San Diego State ip | h | r | er | bb | 50 | ab | bf | np |
|---------------|-----|---|---|----|----|------|----|----|----|--------------------|---|---|----|----|----|----|----|----|
| Scott, Morgan | 7.0 | 2 | 0 | 0 | 0 | 2 2 | 2 | 22 | 79 | CELLURA 4.0 | 4 | 2 | 1 | 0 | 0 | 15 | 16 | 38 |
| | | | | | | | | | | LIGHT 3.0 | 3 | 0 | 0 | 0 | 1 | 11 | 11 | 45 |

Win - Scott, M. (2-2). Loss - CELLURA (1-1). Save - None.

Inherited runners/scored: None. Pitches/strikes: Scott, M. 79/51; CELLURA 38/26; LIGHT 45/33.

Umpires

Start: 5:31 PM Time: 1:41 Attendance: 1255 Weather: 57*, ptly cldy, 2mph wind f.CF

2024 Oregon Softball LMU vs #17 Oregon Feb 17, 2024 at San Diego, CA (SDSU SB Stadium)

LMU 0 (2-6)

Oregon 8 (5-4)

| Player | ab | r | h | rbi | bb | so | ро | а | lob | Player | ab | r | h | rbi | bb | so | ро | а | lob |
|-------------------|----|---|---|-----|----|----|----|----|-----|--------------------|----|---|----|-----|----|----|----|---|-----|
| A. Francis cf | 3 | 0 | 1 | 0 | 0 | 1 | 1 | 0 | 0 | Luschar, Kai If | 3 | 1 | 0 | 0 | 1 | 1 | 0 | 0 | 0 |
| L. Carter rf | 3 | 0 | 0 | 0 | 0 | 0 | 0 | 0 | 2 | Delgado, Hanna cf | 3 | 0 | 0 | 1 | 1 | 1 | 0 | 0 | 4 |
| Jamgotchian dp/1b | 2 | 0 | 1 | 0 | 1 | 1 | 4 | 1 | 0 | Carlson, Ariel rf | 3 | 0 | 0 | 1 | 1 | 0 | 0 | 1 | 0 |
| H. Olivas ss | 3 | 0 | 0 | 0 | 0 | 1 | 1 | 1 | 1 | Kauf, Emma dp | 4 | 0 | 2 | 1 | 0 | 0 | 0 | 0 | 0 |
| A. Jaurequi 2b | 3 | 0 | 2 | 0 | 0 | 1 | 0 | 2 | 0 | Daniell, Alyssa 1b | 3 | 1 | 1 | 1 | 0 | 1 | 6 | 0 | 0 |
| J. Sofowora If | 3 | 0 | 1 | 0 | 0 | 0 | 2 | 0 | 1 | Humphreys, KK 2b | 3 | 2 | 2 | 0 | 0 | 0 | 3 | 2 | 0 |
| V. Pero 3b | 2 | 0 | 0 | 0 | 0 | 1 | 0 | 3 | 2 | Wong, Vallery c | 3 | 1 | 2 | 3 | 0 | 0 | 6 | 0 | 0 |
| L. Thomas c | 2 | 0 | 1 | 0 | 0 | 1 | 4 | 1 | 0 | Luschar, Kedre pr | 0 | 0 | 0 | 0 | 0 | 0 | 0 | 0 | 0 |
| C. Jones pr | 0 | 0 | 0 | 0 | 0 | 0 | 0 | 0 | 0 | Bird, Tehya 3b | 2 | 1 | 2 | 0 | 1 | 0 | 0 | 2 | 0 |
| S. Harvell 1b/dp | 1 | 0 | 0 | 0 | 0 | 0 | 4 | 0 | 0 | Legg, Regan pr | 0 | 1 | 0 | 0 | 0 | 0 | 0 | 0 | 0 |
| A. Braun ph | 1 | 0 | 1 | 0 | 0 | 0 | 0 | 0 | 0 | Sinicki, Paige ss | 3 | 1 | 2 | 0 | 0 | 0 | 2 | 2 | 0 |
| L. O'Dell p | 0 | 0 | 0 | 0 | 0 | 0 | 0 | 0 | 0 | Sokolsky, Elise p | 0 | 0 | 0 | 0 | 0 | 0 | 0 | 0 | 0 |
| J. Hubbard p | 0 | 0 | 0 | 0 | 0 | 0 | 0 | 2 | 0 | Spencer, Taylour p | 0 | 0 | 0 | 0 | 0 | 0 | 1 | 0 | 0 |
| A. Samperio p | 0 | 0 | 0 | 0 | 0 | 0 | 0 | 0 | 0 | Totals | 27 | 8 | 11 | 7 | 4 | 3 | 18 | 7 | 7 |
| Totals | 23 | 0 | 7 | 0 | 1 | 6 | 16 | 10 | 6 | | | | | | | | | | |

| Score by Innings | 1 | 2 | 3 | 4 | 5 | 6 | R | н | Ε |
|------------------|---|---|---|---|---|---|---|---|---|
| LMU | 0 | 0 | 0 | 0 | 0 | 0 | 0 | 7 | 1 |
| 0 | 0 | 2 | 4 | 4 | ^ | | | | • |

Note: 1 out, 3 runners LOB when the game ended.

E - H. Olivas(3). DP - Ducks 1. LOB - Lions 6; Ducks 7. 2B - J. Sofowora(1). HR - Daniell, A.(2); Wong, V.(1). SB - Luschar, Kai(7); Humphreys, K(1). CS - Kauf, E.(1).

| LMU | ip | h | r | er | bb | so | ab | bf | np | Oregon | ip | h | r | er | bb | so | ab | bf | nj |
|-------------|-----|---|---|----|----|----|----|----|----|------------------|-----|---|---|----|----|----|----|----|----|
| L. O'Dell | 1.2 | 5 | 2 | 2 | 0 | 2 | 9 | 9 | 41 | Sokolsky, Elise | 4.0 | 3 | 0 | 0 | 1 | 5 | 15 | 16 | 67 |
| J. Hubbard | 3.2 | 5 | 6 | 5 | 3 | 1 | 17 | 20 | 67 | Spencer, Taylour | 2.0 | 4 | 0 | 0 | 0 | 1 | 8 | 8 | 18 |
| A. Samperio | 0.0 | 1 | 0 | 0 | 1 | 0 | 1 | 2 | 8 | | | | | | | | | | |

Win - Sokolsky, E. (2-0). Loss - L. O'Dell (1-2). Save - None.

WP - L. O'Dell(2); J. Hubbard (4). PB - L. Thomas(1). Inherited runners/scored: J. Hubbard 2/0; A. Samperio 3/2. Pitches/strikes: L. O'Dell 41/28; J. Hubbard 67/40; A. Samperio 8/4; Sokolsky, E. 67/44; Spencer, T. 18/14.

Umpires -

Start: 12:40 pm Time: 1:55 Attendance: Weather: Overcast and cold A. Samperio faced 2 batters in the 6th.

2024 Oregon Softball #17 Oregon vs LMU Feb 16, 2024 at San Diego, CA (SDSU Softball Stad.)

Oregon 0 (4-4)

LMU 4 (2-3)

| Player | ab | r | h | rbi | bb | so | ро | a | lob | Player | ab | r | h | rbi | bb | so | ро | а | lob |
|---------------------|----|---|---|-----|----|----|----|---|-----|----------------|----|---|---|-----|----|----|----|---|-----|
| Luschar, Kai If | 4 | 0 | 1 | 0 | 0 | 2 | 1 | 0 | 2 | A. Francis cf | 3 | 1 | 1 | 0 | 0 | 0 | 1 | 0 | 0 |
| Kauf, Emma c | 3 | 0 | 0 | 0 | 1 | 0 | 3 | 0 | 0 | L. Carter rf | 3 | 1 | 1 | 0 | 0 | 1 | 3 | 0 | 0 |
| Carlson, Ariel rf | 4 | 0 | 1 | 0 | 0 | 0 | 3 | 0 | 3 | M. Chong dp | 3 | 0 | 0 | 0 | 0 | 1 | 0 | 0 | 0 |
| Daniell, Alyssa 1b | 2 | 0 | 1 | 0 | 1 | 0 | 7 | 0 | 0 | Jamgotchian 1b | 2 | 1 | 1 | 2 | 1 | 0 | 3 | 0 | 1 |
| Legg, Regan pr | 0 | 0 | 0 | 0 | 0 | 0 | 0 | 0 | 0 | C. Jones pr | 0 | 0 | 0 | 0 | 0 | 0 | 0 | 0 | 0 |
| Humphreys, KK 2b | 3 | 0 | 0 | 0 | 0 | 3 | 3 | 0 | 2 | H. Olivas ss | 3 | 0 | 1 | 0 | 0 | 0 | 0 | 1 | 1 |
| Delgado, Hanna cf | 2 | 0 | 1 | 0 | 1 | 0 | 0 | 0 | 0 | E. Rosado pr | 0 | 0 | 0 | 0 | 0 | 0 | 0 | 0 | 0 |
| Luschar, Kedre dp | 1 | 0 | 0 | 0 | 0 | 1 | 0 | 0 | 0 | A. Jaurequi 2b | 2 | 0 | 0 | 0 | 0 | 1 | 0 | 0 | 0 |
| Flannery, Katie ph | 1 | 0 | 0 | 0 | 0 | 1 | 0 | 0 | 0 | J. Sofowora If | 3 | 1 | 1 | 2 | 0 | 0 | 5 | 0 | 0 |
| Wong, Vallery ph/dp | 1 | 0 | 0 | 0 | 0 | 0 | 0 | 0 | 1 | V. Pero c | 3 | 0 | 1 | 0 | 0 | 0 | 8 | 0 | 1 |
| Bird, Tehya 3b | 3 | 0 | 2 | 0 | 0 | 0 | 1 | 0 | 1 | S. Harvell 3b | 2 | 0 | 0 | 0 | 0 | 0 | 1 | 1 | 1 |
| Sinicki, Paige ss | 3 | 0 | 0 | 0 | 0 | 1 | 0 | 4 | 0 | J. Perez p | 0 | 0 | 0 | 0 | 0 | 0 | 0 | 0 | 0 |
| Hansen, Stevie p | 0 | 0 | 0 | 0 | 0 | 0 | 0 | 1 | 0 | Totals | 24 | 4 | 6 | 4 | 1 | 3 | 21 | 2 | 4 |
| Totals | 27 | Λ | 6 | Λ | 3 | 8 | 18 | 5 | 9 | | | | | | | | | | |

| Score by Innings | 1 | 2 | 3 | 4 | 5 | 6 | 7 | R | Н | E | |
|------------------|---|---|---|---|---|---|---|---|---|---|--|
| Oregon | 0 | 0 | 0 | 0 | 0 | 0 | 0 | 0 | 6 | 1 | |
| LMU | 0 | 0 | 2 | 0 | 0 | 2 | Χ | 4 | 6 | 0 | |

 $E-Bird, T.(2). \ LOB-Ducks \ 9; \ Lions \ 4. \ 2B-Delgado, \ H.(2); \ Jamgotchian (3). \ HR-J. \ Sofowora (1). \ SH-A. \ Jaurequi (2).$

| Oregon | ip | h | r | er | bb | 50 | ab | bf | np | LMU ip | h | r | er | bb | S0 | ab | bf | np |
|----------------|-----|---|---|----|----|----|----|----|----|--------------|---|---|----|----|----|----|----|-----|
| Hansen, Stevie | 6.0 | 6 | 4 | 2 | 1 | 3 | 24 | 26 | 93 | J. Perez 7.0 | 6 | 0 | 0 | 3 | 8 | 27 | 30 | 125 |

Win - J. Perez (1-2). Loss - Hansen, S. (0-2). Save - None.

WP - J. Perez 2(3). Inherited runners/scored: None. Pitches/strikes: Hansen, S. 93/68; J. Perez 125/76.

Umpires -

Start: 12:35 PM Time: 1:58 Attendance: 158 Weather: 69*, ptly cldy, 3mph wind f.CF





2024 OVERALL STATISTICS

2024 Oregon Softball Overall Statistics for Oregon (as of Feb 18, 2024) (All games Sorted by Batting avg)

Record: 6-5 Home: 0-0 Away: 1-0 Neutral: 5-5 Pac-12: 0-0

| Player | avg | gp-gs | ab | r | h | 2b | 3b | hr | rbi | tb | slg% | bb | hp | so g | jdp | ob% | sf | sh | sb-att | ро | а | e f | fld% |
|-----------------------|-------|-------|-----|----|----|----|----|----|-----|-----|-------|----|----|------|-----|-------|----|----|--------|-----|----|-----|-------|
| 22 Luschar, Kai | .459 | 11-11 | 37 | 10 | 17 | 0 | 0 | 0 | 3 | 17 | .459 | 5 | 0 | 4 | 0 | .524 | 0 | 0 | 9-10 | 25 | 0 | 0 | 1.000 |
| 99 Wong, Vallery | .444 | 10-9 | 27 | 5 | 12 | 2 | 1 | 1 | 7 | 19 | .704 | 2 | 0 | 3 | 0 | .483 | 0 | 0 | 0-0 | 23 | 1 | 0 | 1.000 |
| 3 Carlson, Ariel | .333 | 11-11 | 30 | 6 | 10 | 4 | 0 | 2 | 11 | 20 | .667 | 5 | 2 | 4 | 0 | .436 | 2 | 0 | 3-5 | 8 | 1 | 0 | 1.000 |
| 10 Daniell, Alyssa | .333 | 11-11 | 30 | 3 | 10 | 3 | 1 | 2 | 8 | 21 | .700 | 2 | 0 | 2 | 0 | .353 | 2 | 0 | 0-0 | 61 | 1 | 0 | 1.000 |
| 38 Sinicki, Paige | .310 | 11-11 | 29 | 1 | 9 | 1 | 0 | 0 | 1 | 10 | .345 | 1 | 0 | 5 | 0 | .323 | 1 | 0 | 1-1 | 19 | 22 | 1 | .976 |
| 24 Delgado, Hanna | .286 | 10-10 | 28 | 4 | 8 | 3 | 1 | 0 | 1 | 13 | .464 | 3 | 1 | 3 | 0 | .375 | 0 | 0 | 0-0 | 15 | 1 | 0 | 1.000 |
| 44 Bird, Tehya | .286 | 11-11 | 28 | 3 | 8 | 1 | 0 | 0 | 5 | 9 | .321 | 2 | 0 | 9 | 0 | .333 | 0 | 1 | 0-0 | 14 | 17 | 2 | .939 |
| 25 Kauf, Emma | .250 | 11-11 | 32 | 4 | 8 | 1 | 0 | 0 | 5 | 9 | .281 | 6 | 0 | 5 | 0 | .359 | 1 | 0 | 0-1 | 15 | 2 | 1 | .944 |
| 13 Humphreys, KK | .167 | 10-10 | 30 | 5 | 5 | 1 | 0 | 0 | 3 | 6 | .200 | 1 | 0 | 6 | 0 | .188 | 1 | 0 | 1-1 | 21 | 10 | 2 | .939 |
| | | | 1 | | | | | | | | | | | | | | | | | | | | |
| 15 Hewitt, Remmington | 1.000 | 1-0 | 1 | 1 | 1 | 1 | 0 | 0 | 1 | 2 | 2.000 | 0 | 0 | 0 | 0 | 1.000 | 0 | 0 | 0-0 | 0 | 0 | 0 | .000 |
| 1 Luschar, Kedre | .375 | 7-2 | 8 | 1 | 3 | 0 | 0 | 0 | 2 | 3 | .375 | 0 | 0 | 3 | 0 | .375 | 0 | 0 | 0-0 | 2 | 0 | 0 | 1.000 |
| 6 Flannery, Katie | .000 | 6-2 | 8 | 2 | 0 | 0 | 0 | 0 | 0 | 0 | .000 | 1 | 1 | 4 | 0 | .200 | 0 | 0 | 0-0 | 1 | 0 | 0 | 1.000 |
| 11 Shaw, Ayanna | .000 | 5-0 | 0 | 3 | 0 | 0 | 0 | 0 | 0 | 0 | .000 | 0 | 0 | 0 | 0 | .000 | 0 | 0 | 2-2 | 0 | 0 | 0 | .000 |
| 17 Legg, Regan | .000 | 7-0 | 0 | 3 | 0 | 0 | 0 | 0 | 0 | 0 | .000 | 0 | 0 | 0 | 0 | .000 | 0 | 0 | 1-1 | 0 | 0 | 0 | .000 |
| Totals | .316 | 11 | 288 | 51 | 91 | 17 | 3 | 5 | 47 | 129 | .448 | 28 | 4 | 48 | 0 | .376 | 7 | 1 | 17-21 | 207 | 60 | 6 | .978 |
| Opponents | .230 | 11 | 257 | 24 | 59 | 10 | 2 | 4 | 24 | 85 | .331 | 10 | 3 | 36 | 2 | .264 | 3 | 4 | 6-8 | 208 | 84 | 10 | .967 |

LOB - Team (69), Opp (46). DPs turned - Team (5), Opp (1). IBB - Team (0), Opp (2). Picked off - Carlson, A. 1.

(All games Sorted by Earned run avg)

| Player | era | w-l | app gs | сg | sho | sv | ip | h | r | er | bb | so | 2b | 3b | hr | b/avg | wp | hp | bk s | sfa s | sha_ |
|----------------------|------|-----|--------|----|-----|----|------|----|----|----|----|----|----|----|----|-------|----|----|------|-------|------|
| 19 Spencer, Taylour | 1.12 | 2-1 | 7 1 | 0 | 0/1 | 0 | 18.2 | 14 | 3 | 3 | 4 | 4 | 2 | 1 | 1 | .219 | 0 | 2 | 0 | 1 | 0 |
| 23 Scott, Morgan | 1.93 | 2-2 | 7 4 | 2 | 2/0 | 0 | 25.1 | 20 | 9 | 7 | 2 | 9 | 4 | 0 | 1 | .220 | 0 | 1 | 0 | 2 | 2 |
| 0 Hansen, Stevie | 2.27 | 0-2 | 4 3 | 1 | 0/1 | 0 | 12.1 | 15 | 10 | 4 | 1 | 14 | 2 | 1 | 2 | .278 | 0 | 0 | 0 | 0 | 2 |
| 18 Sokolsky, Elise | 0.00 | 2-0 | 2 2 | 0 | 0/2 | 0 | 9.0 | 6 | Λ | Λ | 1 | 8 | 1 | Λ | Λ | .182 | Ο | Λ | Λ | Λ | Λ |
| 12 Breedlove, Raegan | 3.82 | 0-0 | 2 1 | 0 | 0/2 | 0 | | 4 | 2 | 2 | 2 | 1 | 1 | 0 | 0 | .267 | 1 | 0 | 0 | 0 | 0 |
| Totals | 1.62 | 6-5 | 11 11 | 3 | 4/2 | 0 | 69.0 | 59 | 24 | 16 | 10 | 36 | 10 | 2 | 4 | .230 | 1 | 3 | 0 | 3 | 4 |
| Opponents | 4.54 | 5-6 | 11 11 | 3 | 2/1 | 1 | 69.1 | 91 | 51 | 45 | 28 | 48 | 17 | 3 | 5 | .316 | 14 | 4 | 0 | 7 | 1 |

PB - Team (2), Wong, V. 2, Opp (3). Pickoffs - Team (0), Opp (1). SBA/ATT - Kauf, E. (2-4), Wong, V. (4-4), Scott, M. (2-3), Spencer, T. (1-2), Hansen, S. (2-2), Sokolsky, E. (1-1).

2024 OREGON SOFTBALL TV / PHOTO ROSTER



>

#00 Stevie Hansen JR * RHP



#1 Kedre Luschar JR * OF



#2 Braiesey Rosa FR * C/UTL



#3 Ariel Carlson 5TH YR * OF



#4 Abby Mulvey JR * C



#6 Katie Flannery FR * INF



#7 Abby Steffen FR * INF



#10 Alyssa Daniell SR * INF



#11 Ayanna Shaw FR * OF



#12 Raegan Breedlove SR * RHP



#13 KK Humphreys SR * INF



#15 Remmington Hewitt SO * INF



#17 Regan Legg FR * OF



#18 Elise Sokolsky R-SO * RHP



#19 Taylour Spencer FR * RHP



#22 Kai Luschar R-JR * OF



#23 Morgan Scott 5TH YR * RHP



#24 Hanna Delgado SR * OF



#25 Emma Kauf 5TH YR * C



#38 Paige Sinicki JR * INF



#44 Tehya Bird SR * INF



#67 Trinity Holden SO * C/UTIL



#99 Vallery Wong 5TH YR * C/UTIL



Kaila Pollard SO * INF



Melyssa Lombardi Head Coach



Sam Marder Associate Head Coach



Sydney Romero Assistant Coach



Alyssa Palomino-Cardoza Assistant Coach



Mariah Lopez Graduate Assistant