

22-6 overall **11-4** big 12 (17-0 home 4-4 away 1-2 neutral)



RYAN WORKMAN Associate Director Athletics Communications

Iowa State Athletics Jacobson Athletic Building

(701) 809-6597 rworkman@iastate.edu



IOWA STATE CYCLONES

L, 69-73

22-6 overall (11-4 Big 12)

Head Coach: T.J. Otzelberger Polls: (AP/Coaches): 8/6 **NET/BPI/KENPom:** 8/8/10 **Overall:** 162-96 (8th year)

At ISU: 63-33 (3rd year)





UCF KNIGHTS 15-12 overall (6-9 Big 12)

Head Coach: Johnny Dawkins **Overall:** 302-214 (16th year) At UCF: 146-99 (8th year)

Polls: (AP/Coaches): -/-**NET/BPI/KENPom:** 66/53/65

VARSITY

Cyclone Radio Network John Walters, pxp Eric Heft, analyst

NOW ESPTI+

Drew Fellios, pxp BJ Taylor, analyst CYCLONES.com

Live Stats at CycloneStats.com

SAT., MARCH 2, 2024 / 3 P.M. (CT)

Addition Financial Arena (10.000) / Orlando, Fla.

2023-24 SCHEDULE

26 +vs. #12 Texas A&M (ESPN2)

NOV	NOVEMBER (5-2)						
6	GREEN BAY (B12N)	W, 85-44					
9	LINDENWOOD (B12N)	W, 102-47					
12	IDAHO STATE (B12N)	W, 86-55					
19	GRAMBLING STATE (B12N)	W, 92-37					
23	+vs. VCU (ESPN2)	W, 68-64					
24	+vs. Virginia Tech (ESPN2)	L, 62-71					

DECEMBER (6-0)

1	~at DePaul (FS1)	W, 99-80
7	IOWA (ESPNU)	W, 90-65
10	PRAIRIE VIEW A&M (B12N)	W, 107-56
17	FLORIDA A&M (B12N)	W, 96-58
21	EASTERN ILLINOIS (B12N)	W, 80-48
31	NEW HAMPSHIRE (B12N)	W, 85-70

LANGUA DV (F. C)

JA	NUARY (5-2)	
6	*at #11 Oklahoma (B12N)	L, 63-71
9	*#2 HOUSTON (ESPN2)	W, 57-53
13	*OKLAHOMA STATE (B12N)	W, 66-42
16	*at #20 BYU (B12N)	L, 72-87
20	*at #19 TCU (ESPNU)	W, 73-72
24	*KANSAS STATE (ESPN2)	W, 78-67
27	*#7 KANSAS (CBS)	W, 79-75

FEB	RUARY (6-2)	
3	*at #18 Baylor (ESPN2)	L, 68-70
6	*at Texas (LHN)	W, 70-65
10	*TCU (ESPN2)	W, 71-59
13	*at Cincinnati (ESPN2)	W, 68-59
17	*TEXAS TECH (B12N)	W, 82-74
19	*at #2 Houston (ESPN)	L, 65-73
24	*WEST VIRGINIA (ESPN2)	W, 71-64
28	*OKLAHOMA (B12N)	W, 58-45

MARCH (0-0)

2	*at UCF (B12N)	3 p.m.
6	*BYU (B12N)	7 p.m.
9	*at Kansas State (ESPN2)	1 p.m.
13-16	3 ^Phillips 66 Big 12 Championship	TBA

All Times Central

- * Big 12 Game
- + ESPN Events Invitational at Kissimmee, Fla.
- ~ BIG EAST/Big 12 Battle
- ^ Phillips 66 Big 12 Championship at Kansas City, Mo. B12N = Big 12 Now on ESPN+

LHN = Longhorn Network

ISU BASKETBALL HISTORY

All-Time Record 1,453-1,397 (.510) Hilton Coliseum Record 612-207 (.747) **NCAA Tournament Appearances**

THE LEAD

No. 8 Iowa State is set to take on a new foe on Saturday, as the Cyclones face the UCF Knights for the first time in program history. Of the four new schools to the Big 12 in 2023-24, UCF is the only one ISU had never faced.

KEY STORYLINES

- The Cyclones went 6-2 in the month of February, having won four-straight games around the two losses. Both losses came on the road at No. 18 Baylor and No. 2 Houston. It was the first time ISU had won six games in February since winning seven in 2017.
- Iowa State has won 17-straight games at Hilton Coliseum, the fifth longest active home winning streak in the country. ISU and Samford are the only undefeated teams in the country at home with at least 17 wins.
- Iowa State is 26-1 under T.J. Otzelberger when four or more players score in double figures.
- The six highest scoring Cyclone outputs under Otzelberger have all come this season, including a pair of 100 point performances. Nine of the 10 highest under Otz have also come this season.
- Otzelberger was named to the Naismith Late Season Coach of the Year watchlist. It is the second-straight year he's been on the list that includes 15 coaches.
- The Cyclones have scored 90 or more points six times this season. It is the most times hitting that mark in a season since the 2016-17 team did so eight times.
- Only nine players in the country are averaging at least 12.7 points, 4.5 rebounds, 4.2 assists and 1.7 steals per game this season. Two of them reside in the Cyclone backcourt in Tamin Lipsey and Keshon Gilbert, with ISU being the only school in the nation with multiple players hitting those marks.

- Twice this season Gilbert has been named the Big 12 Newcomer of the Week. Gilbert leads the Cyclones in scoring at 14.1 points per game, while ranking second in assists at 4.1 per game.
- Lipsey is averaging 12.7 points, 5.2 assists, 4.7 rebounds and 2.8 steals this year. He is one of 12 players in the country to average those numbers since 1996-97. Lipsey earned ESPN Events Invitational All-Tournament honors and turned in the seventh triple-double in school history against DePaul. Against Prairie View A&M, he broke the school record for steals in a game with eight. He has been named to the Naismith National Player of the Year Midseason Team and the Naismith Defensive Player of the Year Watchlist.
- Lipsey had a school-record steal streak of 34-straight games snapped this season. It was the second longest streak in the country. He has a steal in 58 of the 60 games he has played.
- Under Otz, ISU is 35-7 against non-con opponents. The 35 wins are tied for the ninth-most in the nation and the .833 winning percentage is the seventh-best.
- One of the nation's toughest venues, ISU will play 18 games in Hilton Coliseum this year. In its 53rd year, Iowa State owns a .747 winning percentage and picked up its 600th win in the venue Dec. 7 against Iowa. ISU's 17 wins at Hilton this season are tied for the second-most home wins in school history in a season.

POSSIBLE STARTERS

No. Name	Pos.	Ht.	Wt.	Yr.	Pts.	Reb.	Ast.	FG%	3P %	FT%
O Tre King Transferred to Iowa St	F tate in				9.2 rst full	5.0 season	0.7 eligible fo	. 505 r the Cyclo	. 316 nes.	.800
3 Tamin Lipsey The 15th player in scho								. 414 game he ha	.360 is played	.681 in career.
10 Keshon Gilbert Transfer from UNLV0	_				13.9 Otzelbe		4.2 nile head i	. 452 coach at Ui		.709
12 Robert Jones Transfer from Denver	-		255 ear at IS				1.0 b Energy f	. 623 or his enthi	- usiasm he	.506 e brings.
22 Milan Momcilovi	c F	6-8	220	Fr.	11.5	3.3	1.2	.431	.372	.833

FOLLOW THE CYCLONES



His six 3-pointers against Green Bay were most by freshman starter in ISU debut.







/IowaStateMensBasketball

@CycloneMBB @CycloneMBB cyclones.com

HEAD COACH

T.J. OTZELBERGER

3rd season at Iowa St.

College: UW-Whitewater (2001)

Wife: Alison Lacey

Children: Son: Jayce; Daughters: Olivia, Stella

Hometown: Milwaukee, Wis. High School: St. Thomas More



COACHING EXPERIENCE

2001-04	Coach/AD	Catholic Central HS
		(Burlington, Wis.)
2004-05	Asst. Coach	Chipola College
2006-13	Asst. Coach	Iowa State
2013-15	Asst. Coach	Washington
2015-16	Asst. Coach	Iowa State
2016-19	Head Coach	South Dakota State
2019-21	Head Coach	UNLV
2021-pres.	Head Coach	Iowa State

COACH NOTES

- Named 21st head men's basketball coach at Iowa State on March 18, 2021.
- Over two stints as an assistant coach and his time as a head coach. Iowa State has compiled a 207-152 record with Otzelberger on staff. That includes five trips to the NCAA Tournament and two Sweet 16 berths.
- 2018 Summit League Coach of the Year.
- Served as an assistant coach at Iowa State for eight seasons, working under Greg McDermott, Fred Hoiberg and Steve Prohm.
- Among Cyclones signed and developed: Wesley Johnson (NBA), Justin Hamilton (NBA), Royce White (NBA), Chris Allen, Will Clyburn, Tyrus McGee, Georges Niang (NBA), Monté Morris (NBA), Abdel Nader (NBA), Matt Thomas (NBA), Scott Christopherson, Naz Mitrou-Long (NBA) and Deonte Burton (NBA).
- Three times as a head coach a player was named an All-American.
- Wife, Alison, was a three-time All-Big 12 player for the Cyclones and played for the WNBA's Seattle Storm. She was inducted into the ISU Athletics Hall of Fame in 2022.

MILESTONE WINS

Win	Date	Opponent	Score
1	11-16-16	Wayne State (Neb.)	80-72
25	11-28-17	Ole Miss	99-97 (OT)
50	11-20-18	UTSA	99-79
75	12-21-19	Robert Morris	81-69
100	11-09-21	Kennesaw State	84-73
125	11-24-22	Villanova	81-79 (OT)
150	12-21-23	Eastern Illinois	80-48

2023-24 ROSTER

No.	Name	Pos.	Ht.	Wt.	Year	Hometown (Last School)
0	Tre King	F	6-7	230	Sr.	Lexington, Ky. (Eastern Kentucky)
1	Jackson Paveletzke	G	6-2	185	So.	Kimberly, Wis. (Wofford)
2	Jelani Hamilton	G	6-5	195	Fr.	Marietta, Ga. (Wheeler)
3	Tamin Lipsey	G	6-1	200	So.	Ames, Iowa (Ames)
4	Demarion Watson	G	6-7	220	So.	Maple Grove, Minn. (Totino-Grace)
5	Curtis Jones	G	6-4	190	Sr.	Minneapolis, Minn. (Buffalo)
10	Keshon Gilbert	G	6-4	200	Jr.	St. Louis, Mo. (UNLV)
11	Kayden Fish	F	6-6	250	Fr.	Kansas City, Mo. (Staley)
12	Robert Jones	F	6-10	255	Sr.	Prior Lake, Minn. (Denver)
13	Cade Kelderman	G	6-1	180	Fr.	Waukee, Iowa (Northwest)
22	Milan Momcilovic	G	6-8	220	Fr.	Pewaukee, Wis. (Pewaukee)
23	Conrad Hawley	F	6-5	220	Jr.	Raymore, Mo. (Peculiar)
24	Hason Ward	F	6-9	230	Sr.	St. Thomas, Barbados (VCU)
30	JT Rock	С	7-1	255	Fr.	Sioux Falls, S.D. (Lincoln)
33	Omaha Biliew	F	6-8	225	Fr.	Denison, Iowa (Waukee)

Roster Note: Iowa State is advancing players' classification even though the 2020-21 season did not affect eligibility. Those that wish to take advantage of the extra year will be listed as a senior again after their original eligibility would have been exhausted.

Head Coach: T.J. Otzelberger (3rd Year)

Assistant Coaches: JR Blount (3rd Year); Kyle Green (3rd Year); Nate Schmidt (2nd Year)

Director of Basketball Operations: Micah Byars (13th Year) Director of Player Development: Erik Crawford (2nd Year)

Assistant Director of Player Development: Stevie Taylor (1st Year)

Graduate Assistants: Brian Pearson (1st Year); Lavonte Davis (1st Year)

Data Analytics Specialist: Thomas Pollard (2nd Year) Strength and Conditioning Coach: Pete Link (3rd Year)

Athletic Trainer: Vic Miller (22nd Year) PRONUNCIATION GUIDE

T.J. Otzelberger	OTTS-ull-burger	Tamin Lipsey	TAY-min
JR Blount	J-R rhymes with count	Milan Momcilovic ME	E-lun Mome-CHEE-lo-veech
Omaha Biliew	OH-muh-HAW b'LOO	Jackson Paveletzke 1	PAV-uh-LET-ski (rhymes with have)
Keshon Gilbert	KEY-shonn	Hason Ward	Huh-SAHN
Cade Kelderman	KELL-dur-men	Demarion Watson	Duh-MAR-ee-in

IN THE PAST...INTO THE FUTURE

LAST TIME OUT...

■ No. 8 Iowa State bounced back from a sluggish start Wednesday night to beat Oklahoma 58-45. The Cyclones closed the first half on a 9-0 run to take a 25-20 lead at the break and never trailed again. Only two players reached double digits in the game among the 18 that played, as Demarion Watson had a career-high 15 points, with Curtis Jones added 11. Keshon Gilbert had a game-high seven assists, while Watson finished with a gamehigh nine rebounds.

NEXT UP: BYU (MARCH 6 - 7 P.M.)

■ Iowa State will face BYU on Wednesday night in the final game at Hilton Coliseum this season. Tipoff is set for 7 p.m. Iowa State will honor its four seniors in a ceremony 15 minutes before tipoff. The game will be broadcast on Big 12 Now on ESPN+.

OTZELBERGER YEAR-BY-YEAR BREAKDOWN

Year School	Record	Conf.	Postseason	Non-Con	Home	Road	Neutral	vs. Top-25
2016-17 S. Dakota :	State 18-17	8-8	NCAA First Round	10-9	11-2	3-12	4-3	0-1
2017-18 S. Dakota :	State 28-7	13-1	NCAA First Round	15-6	15-0	8-4	5-3	0-3
2018-19 S. Dakota S	State 24-9	14-2	NIT First Round	10-7	14-1	7-6	3-2	0-1
At South Dakota Sta	te 70-33 (.680)	35-11 (.761)	2 NCAA/1 NIT	35-22	40-3	18-22	12-8	0-5
2019-20 UNLV	17-15	12-6	None	5-9	12-7	5-7	0-1	1-1
2020-21 UNLV	12-15	8-10	None	4-5	9-5	3-7	0-3	0-2
At UNLV	29-30 (.492)	20-16 (.556)	None	9-14	21-12	8-14	0-4	1-3
2021-22 Iowa State	e 22-13	7-11	NCAA Sweet 16	15-1	14-5	4-6	4-2	5-7
2022-23 Iowa State	e 19-14	9-9	NCAA First Round	9-4	13-3	3-8	3-3	9-5
2023-24 Iowa State	e 22-6	11-4	=	11-2	17-0	4-4	1-1	3-4
At Iowa State	63-33 (.656)	27-24 (.529)	2 NCAA	35-7	44-8	11-18	8-7	17-17
Overall	162-96 (.628)	82-51 (.617)	4 NCAA/1 NIT	79-43	105-23	37-54	20-88	18-25

FROM THE NOTEBOOK

QUICK HITS

- Iowa State has seven players on the roster that have scored 20 points or more in a collegiate game. That total ranks sixth in the country.
- Tamin Lipsey has four games this season with at least 11 points, six rebounds, five assists and four steals (DePaul, Iowa, Eastern Illinois and Texas). Only three players have done so at least three times this year in the country, with Lipsey being the only one to do it at least four times.
- Milan Momcilovic had himself a night in his collegiate debut, going for 18 points and seven rebounds, as he made the start in the opener. It was the third-straight year a freshman has started the season opener under Otzelberger. His six 3-pointers were the most in school history by a freshman starting the opener.
- Forced turnovers have been key for the Cyclones under Otzelberger. Iowa State ranks second in the nation in turnover percentage at 25.8 percent of opponent possessions. ISU has been in the top six in the country in each of Otzelberger's seasons, ranking sixth in 2022 (24.6%) and second in 2023 (25%).
- The Cyclones rank second in the nation in adjusted defensive efficiency at 90.9 percent, well below the average of 106.5. ISU has been in the top eight in the country all three years under T.J. Otzelberger.

STREAKS OF NOTE

- 14 When the Cyclones make 10 or more 3-pointers, ISU has won the last 14 games.
- 18 ISU has won 18 consecutive games when shooting 50 percent or better from the field.
- 24 If ISU allows 59 points or less, ISU has won 24-straight games and is 36-2 under T.J. Otzelberger when doing so.
- 27 ISU has won 27-straight games at Hilton Coliseum against non-conference opponents.
- 30 If the Cyclones score at least 80 points, Iowa State has won 30-straight games going back to February 2019.
- 554 The Cyclones have hit a 3-pointer in 554-straight games.

TURNOVERS FOR EVERYONE

■ Iowa State is one of four schools in the country, and the only Power Six school, to force 25 or more turnovers in multiple games against NCAA Division I opponents this season. Iowa State is 18-2 when forcing 15 or more turnovers and 9-1 when forcing at least 20.

HILTON MAGIC

- Iowa State is playing its 53rd season at Hilton Coliseum. The Cyclones played the 800th game in Hilton last season against TCU and won their 600th game in the building against Iowa earlier this year.
- The arena opened in 1971 with a win against Arizona in the first game.
- The Cyclones are 612-207 all-time at Hilton with a .747 winning percentage, including an 17-0 mark this season. It is the third time ISU has won at least 17 games at Hilton in a season.
- Over the course of 53 years, Iowa State has only lost seven or more home games four times.
- ISU has ranked among the nation's top-30 teams in attendance for 18-straight non-Covid seasons. Iowa State ranks 18th in the nation at 13,844 fans this year.
- Hilton Magic was coined in 1989 by Des Moines Register sportswriter Buck Turnbull.

SECOND HALF AT HILTON

- The Cyclones have dominated during the second half of games at home this season. Out of a possible 340 minutes, Iowa State has trailed at home in the second half for just 1:09 this season.
- Only two teams have held a lead in the second half on the Cyclones this year at Hilton, as Houston did so for :31 on Jan. 9 and West Virginia did so for :38 on Feb. 24.

THE FIRST 25

■ For just the fourth time in school history, Iowa State was 20-5 through the first 25 games of the year. The 2013-14 team was also 20-5, while the 1999-00 and 2000-01 teams were 22-3.

CUJO HITTING HIS STRIDE

■ Curtis Jones has scored in double figures in 11-straight games, coming off the bench in 10 of them. He is averaging 13.5 points per game in the streak, the second most on the team behind Keshon Gilbert's 15. Iowa State is 9-2 during the run. He's the first Cyclone since Tyrus McGee in 2013 to score in double figures in 10-straight games off the bench.

THE KILL SHOT

According to EvanMiya.com, Iowa State led the Big 12 in "Kill Shots" last season, defined as the total number of double digit scoring runs in the season. The Cyclones have 25 this season to rank 10th. Iowa State is one of 84 schools to allow eight or fewer so far this year.

IOWA STATE VS. RANKED OPPONENTS

- Iowa State is 127-297 all-time against ranked opponents (at tip).
- ISU has a 33-18 record in its last 51 games against ranked foes in Hilton Coliseum. The 33 wins since 2010 are the third-most wins in the country.
- Otzelberger is 17-17 against ranked teams, tied for the third most wins by an ISU coach against ranked foes.
- ISU is 7-10 against ranked non-conference foes at Hilton Coliseum ... The Cyclones have won six of the last seven meetings: 2019-20: #16 Seton Hall; 2014-15: #18 Arkansas; 2013-14: #23 Iowa, #7 Michigan; 2005-06: #12 Iowa; 2004-05: #19 Virginia.

At Home: 80-88 **On Road:** 20-155 **Neutral Site:** 27-54

NEW LOOK CYCLONES

- The Cyclones added three players from the transfer portal this season, marking a total of seven transfers on the roster. Curtis Jones (Buffalo) and Keshon Gilbert (UNLV) both come to Iowa State with two years of eligibility, while Jackson Paveletzke (Wofford) will have three years of eligibility at Iowa State.
- Iowa State has six true freshmen on its roster, the most since the 2018-19 roster also included six. The Cyclone recruiting class ranked No. 7 in the country by 247Sports, the highest ranked class in school history and the best in the Big 12. The class includes three players ranked in the nation's top 100, while all five signed players rank in the top 200. Omaha Biliew was ranked No. 13 in the class and is the highest ranked recruit in school history by 247Sports. Milan Momcilovic is the thirdhighest ranked recruit in school history, while the four-star recruit was ranked No. 37 nationally. JT Rock was an early enrollee and found himself as the No. 100 recruit when moved into the class of 2023. Kayden Fish (No. 163) and Jelani Hamilton (No. 195) were both in the top 200 in the class.

QUICK FACTS

Location	Ames, Iowa
Founded	1848
Enrollment	30,177
Nickname	Cyclones
Mascot	Су
Colors	Cardinal & Gold

Affiliation	NCAA Division I
Conference	Big 12
Facility	Hilton Coliseum
Capacity	14,267
President	Dr. Wendy Wintersteen
Director of Athletics	Jamie Pollard

FROM THE NOTEBOOK

ESPN EVENTS INVITATIONAL

- Iowa State participated in the ESPN Events Invitational during Feast Week, the second time the Cyclones have been in the event. The Cyclones finished fourth this year and were the runner-up in 2016.
- Florida Atlantic, a Final Four team a year ago, won the title this season. The field featured six teams that advanced to the NCAA Tournament last year.
- The Cyclones defeated VCU, a team that eventually finished seventh, in the opening round before falling to Virginia Tech in the semifinals and No. 12 Texas A&M in the third-place game.

UP FOR A CHALLENGE

■ On Dec. 1, Iowa State defeated DePaul 99-80 in the annual BIG EAST/Big 12 Battle. ISU is now 4-0 in the challenge after beating St. John's, 71-60, last year. Iowa State also owns wins over Creighton (2021 - 64-58) and Seton Hall (2019 - 76-66). The Cyclones were scheduled to play DePaul in the 2020 Battle, but the game was canceled minutes before tipoff due to Covid-19. With seven wins this year, the Big 12 won the challenge for the first time. Each league has won once, while it has finished in a tie three times.

IOWA STATE QUICK FACTS

- Iowa State is playing its 117th season of men's basketball and the third under head coach T.J. Otzelberger.
- Iowa State's 2023-24 roster includes 15 players from seven different states and Barbados.
- The Cyclones have a pair of players from Wisconsin in Milan Momcilovic and Jackson Paveletzke. With 22 former Cyclones from Wisconsin, it is the fourthmost populated state in ISU history behind Iowa (183), Illinois (72) and Michigan (25).
- Hason Ward is the first from Barbados and the 17th international player in school history.
- The Cyclone roster has a pair of walk-ons: Conrad Hawley and Cade Kelderman.

THE SEASONED VET

■ Tre King turned 24 years old in October, making him one of the oldest players in the country. He is the 40th oldest player in the nation, the 21st oldest player at a power six school and the eighth oldest in the Big 12.

REDSHIRTING THIS SEASON

- Freshmen Jelani Hamilton and JT Rock will plan to redshirt this season.
- "After discussion with Jelani and JT, we have decided that it's in their best longterm interest to redshirt this season," Otzelberger said. "Player development is at the forefront in everything that we do in our program and that will serve Jelani and JT well this season."
- Rock reclassified and enrolled a year early at Iowa State. The Sioux Falls, S.D. native was a four-star recruit and ranked in the top 100 by all three national outlets.
- Hamilton, a four-star recruit from Marietta, Ga., was ranked No. 111 in the country by Rivals.
- Having appeared in only four games this season, freshman Kayden Fish had seasonending surgery on his left shoulder on Dec. 26. He will apply for a medical redshirt.

THE YOUNGIN' IS A TALL ONE

- At 17 years old, JT Rock is the youngest player on an NCAA Division I men's basketball roster this season.
- Not only is he in rare company with his age, Rock is in a select group with his height as well. At 7'1", Rock is just the eighth sevenfooter in school history. He is the first seven-footer on the roster since Georgios Tsalmpouris in 2014-15. He is the fifth player at 7-1, the tallest in school history.

CYCLONES SIGN A PAIR

- Iowa State head coach T.J. Otzelberger announced Wednesday the signings of two preps to National Letters of Intent. The third signing day under Otzelberger, the class ranks as the fifth-best in school history. The Cyclones signed Nojus Indrusaitis (6-5 | Guard | Chicago, Ill. | Brewster Academy) and Dwayne Pierce (6-5 | Guard | Long Island, N.Y. | Christ The King Regional). JT Rock was originally a member of the class of 2024 before reclassifying this past summer and joining the Cyclones this fall. The class is rated No. 33 nationally by Rivals and No. 34 by 247sports. It ranks third in the Big 12 by Rivals and sixth by 247Sports.
- A consensus four-star recruit, Indrusaitis is the 10th highest-ranked signee for Iowa State in the modern era. He is a consensus top 100 player in the country by all three national outlets, ranking No. 79 by 247Sports, No. 82 by Rivals and No. 85 by ESPN. Indrusaitis played his junior season at St. Rita High School, but is attending Brewster Academy for his senior season.

- He has been a member of Lithuania's U18 FIBA team and played for Nike Meanstreets on the EYBL circuit. During his junior year at St. Rita, he averaged 16 points, four rebounds, four assists and two steals per game, leading his team to the Chicago Catholic League Championship. Over the summer, he participated in Basketball Without Borders Europe Camp, where he was named the MVP.
- Pierce is a four-star recruit by Rivals and ESPN, while ranking as a three-star from 247Sports. He is the 12th highest-ranked signee for Iowa State in the modern era. Pierce is ranked No. 86 by ESPN, No. 116 by Rivals and No. 135 by 247Sports. Playing for Christ the King Regional, Pierce led his squad to the 2023 Brooklyn-Queens Championship. In the title game, Pierce tallied 22 points, five rebounds, five steals and two assists in a victory over St. Francis Prep. Pierce has played for the New York Gauchos on the Adidas 3SSB Circuit and New York Renaissance on the Nike EYBL Circuit.

REG COACHES CORNER

- The Renewable Energy Group (REG) Coaches Corner radio show begins Monday, Nov. 27 from 6:30-8 p.m. It will continue to air on Monday's throughout the season.
- The show will be aired on select Cyclone Radio Affiliates as well as on the Iowa State Athletics Facebook page and on Cyclones.tv.
- Voice of the Cyclones John Walters and a guest co-host will be joined weekly by Cyclone head women's basketball coach Bill Fennelly from 6:30-7:15 p.m, followed by ISU men's basketball head coach T.J. Otzelberger from 7:15-8 p.m.
- Otzelberger will be on the show Nov. 27, Dec. 4, Dec. 11, Dec. 18, Jan. 8, Jan. 15, Jan. 22, Jan. 29, Feb. 5, Feb. 12, Feb. 26 and March 4.
- This marks the third year that the show will be collaborating with REG. The show originates from the Stark Performance Center.



INSIDE THE SERIES







FIRST MEETING

Home: 0-0 Road: 0-0 Neutral: 0-0

Current Streak: -

Longest ISU win streak: -Longest UCF win streak: -Otzelberger vs. UCF: 0-0 Dawkins vs. Iowa State: 0-0 Coach Otz vs. Coach Dawkins: 0-0

Most Points By ISU: -

Largest UCF Winning Margin: -

Largest Iowa State Winning Margin: -

Most Points By UCF: -

Series History:

CAREER GAMES VS. UCF

No Games Played

ISU-UCF NOTES

- Of the four newcomers to the Big 12 in 2023-24, UCF is the only school Iowa State had previously not played.
- Iowa State Director of Operations Micah Byars was an assistant coach at UCF from 2005-11 prior to joining the Cyclone staff. In 2009, Byars coached Jermaine Taylor, the C-USA Player of the Year and the No. 32 pick in the 2009 NBA Draft. The Knights advanced to the 2011 CBI Semifinals with Byars on staff.
- UCF Head Coach Johnny Dawkins played in the NBA from 1986-95, playing a year and a half with former Cyclone Jeff Hornacek from 1992-94 with the Philadelphia 76ers.
- UCF Assistant Coach Mamadou N'Diaye played for Auburn and faced the Cyclones in the second round of the 2000 NCAA Tournament in Minneapolis. N'Diaye tallied nine points and three rebounds, as the Cyclones advanced to the Sweet 16 with a 79-60 victory over the Tigers.

FROM THE NOTEBOOK

Overtime Records

|--|

Record	Last timeScore	Date
Home: 31-35		
Kansas S	tate L, 69-75	2-12-22
Road: 27-27		
at Texas ⁻	Tech L, 77-80	1-30-23
Neutral: 10-8		
Villanova	W, 81-79	11-24-22

Single: 59-63

NCAA Tournament: 1-1

vs. UCLA

Record	Last timeScore	Date
Home: 28-34		
Kansas St	ate L, 69-75	2-12-22
Road: 23-21		
at Texas 1	ech L, 77-80	1-30-23
Neutral: 8-8		
Villanova	W, 81-79	11-24-22

L, 73-74

vs. Miami (Ohio) W. 81-79

3-20-97

3-14-86

1-22-05

1-30-69

Double: 7-5		
Home: 3-1		
Houston	W, 82-75	1-3-10
Creighton	L, 94-99	1-16-90
Iowa	W, 76-72	1-14-84
Kansas	W, 78-72	1-13-69
Road: 2-4		
at Oklahom	ia W, 92-87	1-21-17
at Texas	L, 86-89	2-13-13
at Missouri	L, 75-81	3-5-08
at Oklahom	ia L, 75-80	1-22-00
at Wyoming	w, 70-66	12-16-95
at N. Illinois	s L, 95-97	1-4-71
Neutral: 2-0		

Triple: 1-1

vs. NSU

Road: I-I		
Nebraska	L, 88-91	2-5-74
Okla. State	W, 98-97	2-3-14

vs. Okla. State W, 87-84

W, 81-77

Four: 0-1 Road: 0-1

at Missouri L, 109-112 1-13-00

Five: 1-0 Road: 1-0

at Colorado W, 83-80 2-27-60



Category 5 Culture

Gratitude Enthusiasm Toughness Unity

Integrity

When T.J. Otzelberger arrived at Iowa State as head coach, one of his first priorities was creating a culture with a number of core values that define Cyclone basketball. Through that process, #C5C was born.

STANDINGS (as of 3/1/24)

School	Big 12	Overall
#1 Houston	12-3	25-3
#8 Iowa State	11-4	22-6
#7 Kansas	9-6	21-7
#15 Baylor	9-6	20-8
Texas Tech	8-7	19-9
BYU	8-7	20-8
TCU	8-7	19-9
Texas	7-8	18-10
Oklahoma	7-8	19-9
Kansas State	7-8	17-11
UCF	6-9	15-12
Cincinnati	5-10	16-12
Oklahoma State	4-11	12-16
West Virginia	4-11	9-19

HONORS

Big 12 Player of Week

Nov. 13	Ja'Kobe Walter, Baylor
Nov. 20	Hunter Dickinson, Kansas
Nov. 27	Kevin McCullar Jr., Kansas
Dec. 4	Emanuel Miller, TCU
Dec. 11	Arthur Kaluma, Kansas State
Dec. 18	Micah Peavy, TCU
Dec. 28	RaeQuan Battle, West Virginia
Jan. 2	Pop Isaacs, Texas Tech
	RaeQuan Battle, West Virginia
Jan. 8	Hunter Dickinson, Kansas
Jan. 15	Emanuel Miller, TCU
Jan. 22	Jamal Shead, Houston
Jan. 29	Emanuel Miller, TCU
Feb. 5	Hunter Dickinson, Kansas
Feb. 12	Dylan Disu, Texas
Feb. 19	Jayden Nunn, Baylor
Feb. 26	Jamal Shead, Houston

Rig 12 Newcomer of the Week

Newcomer of the week
Hunter Dickinson, Kansas
Hunter Dickinson, Kansas
RayJ Dennis, Baylor
Jaylin Sellers, UCF
Chance McMillian, Texas Tech
Keshon Gilbert, Iowa State
Max Abmas, Texas
RaeQuan Battle, West Virginia
Keshon Gilbert, Iowa State
Hunter Dickinson, Kansas
Max Abmas, Texas
Arthur Kaluma, Kansas State
Chance McMillian, Texas Tech
Max Abmas, Texas
Yves Missi, Baylor

Feb. 19 Jayden Nunn, Baylor

Feb. 26 Arthur Kaluma, Kansas State

CYCLONES IN THE NBA (3/1/24)



Georges Niang Cleveland Cavaliers (Eighth Season)

` _	,	
Stats	Season	Career
Games	58	441
PPG	8.8	6.8
RPG	3.6	2.3
APG	1.1	0.9
FG%	43.8	43.8
3P%	35.9	39.6
PER	9.4	10.8



Monté Morris Minnesota Timberwolves (Seventh Season)

Stats Season Career			
Season	Career		
13	355		
5.2	10.3		
2.0	2.5		
2.2	3.9		
37.0	47.8		
26.7	38.8		
11.4	15.0		
	Season 13 5.2 2.0 2.2 37.0 26.7		



Talen Horton-Tucker Utah Jazz

(Fifth Season)			
Stats	Season	Career	
Games	37	233	
PPG	10.4	9.9	
RPG	2.5	2.9	
APG	3.8	3.2	
FG%	40.9	42.7	
3P%	32.5	28.9	
PER	14.1	12.7	



Tyrese Haliburton Indiana Pacers (Fourth Season)

(1 out til ocusoli)				
Season	Career			
47	238			
21.4	17.2			
3.7	3.6			
11.6	8.7			
48.9	48.1			
39.3	40.4			
24.9	20.3			
	Season 47 21.4 3.7 11.6 48.9 39.3			

Next in Line!

In addition to the four players on NBA rosters this season, five more Cyclones are playing in the NBA G League. Izaiah Brockington (Birmingham Squadron), Deonte Burton (Stockton Kings), George Conditt IV (Rip City Remix) and Gabe Kalscheur (Iowa Wolves) are all playing in the NBA G League. Lindell Wigginton spent time with the Wisconsin Herd in the NBA G League and the NBA's Milwaukee Bucks, but is currently playing in China.

NBA All-Star Game Starter

Tyrese Haliburton was a starter in the NBA All-Star Game. In his second All-Star Game, Haliburton scored 32 points, while grabbing seven rebounds and dishing out six assists. He was 10-of-14 from 3-point range. He also helped the Pacers to a victory in the Skills Competition, while he also finished fourth in the Starry 3-Point Contest.

IOWA STATE COACHING RECORD BOOK

ISI	J Overall Wins		ISI	J Winning Percentage (N	leutral)	IS	J Wins (Home)	
1.	Johnny Orr (1981-94)	218	1.	Bill Strannigan (1955-59)	.688 (11-5)	1.	Johnny Orr (1981-94)	154
2.	Louis Menze (1929-47)	166	2.	Maury John (1972-74)	.667 (6-3)	2.	Louis Menze (1929-47)	112
3.	Glen Anderson (1960-71)	142	3.	Steve Prohm (2016-21)	.657 (23-12)	3.	Glen Anderson (1960-71)	86
4.	Fred Hoiberg (2011-15)	115	4.	Fred Hoiberg (2011-15)	.656 (21-11)	4.	Fred Hoiberg (2011-15)	75
5.	Larry Eustachy (1999-03)	101	5.	Wayne Morgan (2004-06)	.600 (9-6)	5.	Larry Eustachy (1999-03)	71
6.	Steve Prohm (2016-21)	97	6.	Tim Floyd (1995-98)	.583 (14-10)	6.	Steve Prohm (2016-21)	60
7.	Tim Floyd (1995-98)	81	7.	Larry Eustachy (1999-03)	.560 (14-11)	7.	Tim Floyd (1995-98)	50
8.	Bill Strannigan (1955-59)	69	8.	T.J. Otzelberger (2022-Pres.)	.533 (8-7)	8.	Greg McDermott (2007-10)	48
9.	T.J. Otzelberger (2022-Present		9.	Glen Anderson (1960-71)	.487 (19-20)	9.	T.J. Otzelberger (2022-Pres.)	44
10.	Clayton Sutherland (1948-54)	63	10.	Johnny Orr (1981-94)	.408 (24-35)	10.	Clayton Sutherland (1948-54)	41
	-			-	. 100 (2 1 00)		•	
ISI	J Winning Percentage (Ov	/erall)	ISI	J Wins on Neutral Court		IS	J Winning Percentage (I	
1.	Fred Hoiberg (2011-15)	.673	1.	Johnny Orr (1981-94)	24	1.	Fred Hoiberg (2011-15)	.872 (75-11)
2.	T.J. Otzelberger (2022-Present	t) .656	2.	Steve Prohm (2016-21)	23	2.	T.J. Otzelberger (2022-Pres.)	.846 (44-8)
3.	Tim Floyd (1995-98)	.633	3.	Fred Hoiberg (2011-15)	21	3.	Larry Eustachy (1999-03)	.835 (71-14)
4.	Larry Eustachy (1999-03)	.631	4.	Glen Anderson (1960-71)	19	4.	Wayne Morgan (2004-06)	.792 (38-10)
5.	Bill Strannigan (1955-59)	.600	5.	Larry Eustachy (1999-03)	14	5.	Tim Floyd (1995-98)	.769 (50-15)
6.	Wayne Morgan (2004-06)	.585	6.	Tim Floyd (1995-98)	14	6.	Johnny Orr (1981-94)	.766 (154-47)
7.	Maury Kent (1921)	.556	7.	Bill Strannigan (1955-59)	11	7.	Bill Strannigan (1955-59)	.725 (37-14)
8.	Maury John (1972-74)	.551	8.	Wayne Morgan (2004-06)	9	8.	Maury John (1972-74)	.725 (29-11)
9.	Johnny Orr (1981-94)	.522	9.	T.J. Otzelberger (2022-Pres.)	8	9.	Louis Menze (1929-47)	.671 (112-55)
10.	Louis Menze (1929-47)	.520	10.	Clayton Sutherland (1948-54)	7	10.	Steve Prohm (2016-21)	.652 (60-32)
TCI	J Conference Wins		TCI	LWine ve AD Ten 25 Tes		TC	I Wine of Hilton College	
				J Wins vs. AP Top 25 Tea			J Wins at Hilton Coliseu	
1.	Louis Menze (1929-47)	82	1.	Johnny Orr (1981-94)	24	1.	Johnny Orr (1981-94)	154
2.	Johnny Orr (1981-94)	79 	2.	Fred Hoiberg (2011-15)	23	2.	Fred Hoiberg (2011-15)	75
3.	Glen Anderson (1960-71)	77	3.	T.J. Otzelberger (2022-Prese		3.	Larry Eustachy (1999-03)	71
4.	Fred Hoiberg (2011-15)	49	4.	Steve Prohm (2016-21)	17	4.	Steve Prohm (2016-21)	60
5.	Larry Eustachy (1999-03)	42	5.	Larry Eustachy (1999-03)	12	5.	Tim Floyd (1995-98)	50
6.	Steve Prohm (2016-21)	40	6.	Wayne Morgan (2004-06)	9	6.	Greg McDermott (2007-10)	48
7.	Bill Chandler (1922-28)	31	7.	Tim Floyd (1995-98)	7	7.	T.J. Otzelberger (2022-Pres.)	
8.	Tim Floyd (1995-98)	30	8.	Bill Strannigan (1955-59)	6	8.	Wayne Morgan (2004-06)	38
9.	Bill Strannigan (1955-59)	30	9.	Glen Anderson (1960-71)	6	9.	Lynn Nance (1977-80)	32
10.	T.J. Otzelberger (2022-Present	t) 27	10.	Maury John (1972-74)	3	10.	Maury John (1972-74)	29
ISI	J Winning Percentage (Co	nferencel	11.	Greg McDermott (2007-10)	1	Mc	st Wins in First Three Ye	ears at ISU
1.	Fred Hoiberg (2011-15)	.557	12.	Lynn Nance (1977-80)	1	1.	Larry Eustachy (1999-03)	72
2.	T.J. Otzelberger (2022-Present		13.	Ken Trickey (1975-76)	1	2.	Tim Floyd (1995-98)	69
3.	Larry Eustachy (1999-03)	.525	ISI	J Road Wins vs. AP Top a	25 Teams	3.	T.J. Otzelberger (2022-Prese	
4.	Tim Floyd (1995-98)	.500	1.	Steve Prohm (2016-21)	5	4.	Fred Hoiberg (2011-15)	62
5.	Bill Strannigan (1955-59)	.484	2.	Fred Hoiberg (2011-15)	3	5.	Steve Prohm (2016-21)	60
6.	Wayne Morgan (2004-06)	.458	3.	T.J. Otzelberger (2022-Prese		6.	Wayne Morgan (2004-06)	55
7.	Glen Anderson (1960-71)	.458	4.	Larry Eustachy (1999-03)	2	7.	Bill Strannigan (1955-59)	45
8.	Louis Menze (1929-47)	.432	5.	Glen Anderson (1960-71)	5	8.	Greg McDermott (2007-10)	44
9.	Maury John (1972-74)	.429	6.	Wayne Morgan (2004-06)	5	9.	Maury John (1972-74)	43
10.	Maury Kent (1921)	.429	7.	Bill Strannigan (1955-59)	1	J. 10.	Glen Anderson (1960-71)	42
10.	Madry Kent (13E1)	.463		Johnny Orr (1981-94)		10.	Gleli Aliderson (1300-71)	40
ISI	J Winning Percentage (Ro	oad)	8. 9.	Greg McDermott (2007-10)	1 1			
1.	Maury Kent (1921)	.556 (5-4)	9.	greg McDermott (2007-10)	1			
2.	Bill Strannigan (1955-59) .	438 (21-27)	ISI	J Wins vs. AP Top 10 Tea	ms			
3.	Tim Floyd (1995-98) .	436 (17-22)	1.	Johnny Orr (1981-94)	12			
4.	T.J. Otzelberger (2022-Pres.)	.379 (11-18)	2.	T.J. Otzelberger (2022-Prese	nt) 9			
5.	Louis Menze (1929-47) .3	363 (53-93)	3.	Fred Hoiberg (2011-15)	7			
6.	Fred Hoiberg (2011-15) .3	358 (19-34)	4.	Steve Prohm (2016-21)	7			
7.	H.H. Walter (1916-19)	.333 (9-18)	5.	Tim Floyd (1995-98)	4			
8.	Larry Eustachy (1999-03)	320 (16-34)	6.	Larry Eustachy (1999-03)	3			
9.	Glen Anderson (1960-71)	282 (37-94)	7.	Bill Strannigan (1955-59)	3			
10.	Wayne Morgan (2004-06)	.281 (9-23)	8.	Glen Anderson (1960-71)	3			
	-		9.	Wayne Morgan (2004-06)	1			
			10.	Greg McDermott (2007-10)	1			

FROM THE NOTEBOOK

AP Top 25 Wins since 2011-12

	•	
1.	Kansas	97
2.	Michigan State	71
3.	Duke	68
4.	Baylor	64
5.	North Carolina	62
6.	Iowa State	57
6. 7.	Iowa State Villanova	57 57
7.	Villanova	57
7. 8.	Villanova Kentucky	57 57

AP Top 25 Wins since 2021-22 (Otz Era)

1.	Kansas	22
2.	Iowa State	17
3.	Marquette	17
4.	Tennessee	17
5.	Texas	16
6.	Purdue	15
7.	TCU	15
8.	UConn	15
9.	Alabama	14
10.	Arizona	14
11.	Baylor	14
12.	Texas Tech	14

AP Top 10 Wins since 2021-22 (Otz Era)

1.	Kansas	10
2.	Iowa State	9
3.	Purdue	8
4.	Tennessee	8
5.	Arizona	7
6.	North Carolina	7
7.	Texas	7
8.	Baylor	6
9.	UConn	6
10.	TCU	6
11.	Michigan State	6

Wins vs. Big 12 Schools since 2011-12

	-	
1.	Kansas	199
2.	Baylor	151
3.	Iowa State	127
4.	Texas	127
5.	Kansas State	118
6.	Oklahoma	114
7.	West Virginia	112
8.	Oklahoma State	107
9.	Texas Tech	100
10.	TCU	75

Wins vs. Big 12 Schools since 1996-97

1.	Kansas	431
2.	Texas	315
3.	Oklahoma	283
4.	Oklahoma State	265
5.	Baylor	237
6.	Iowa State	234
6. 7.	Iowa State Kansas State	234 228
7.	Kansas State	558

At the Line with the Game on the Line

Free Throw performances in the final five minutes of regulation and in overtime this season.

Player	FT-FTA	Pct.
Cade Kelderman	2-2	1.000
Kayden Fish	2-2	1.000
Curtis Jones	9-10	.900
Milan Momcilovic	10-12	.833
Tre King	9-11	.818
Jackson Paveletzke	12-15	.800
Keshon Gilbert	19-26	.731
Tamin Lipsey	16-22	.727
Hason Ward	4-6	.667
Omaha Biliew	9-14	.643
Demarion Watson	2-6	.333
Robert Jones	2-8	.250
Conrad Hawley	0-2	.000
Iowa State	96-136	.706
Opponents	81-118	.686

Lock Down Defense

Since his arrival in Ames as the Head Coach, T.J. Otzelberger has stressed his defensive philosophy. The Cyclones have locked down nearly every opponent since he took over, holding 83 of the 96 opponents below their season scoring average entering the game. Of the 13 that have reached the average, three were in season openers without an average and four of them came in overtime. Seven of the 13 were in Otzelberger's first season.

Team	Average	Total
Green Bay	00.0	44
Lindenwood	52.0	47
Idaho State	72.5	55
Grambling State	80.3	37
vs. VCU	68.3	64
vs. Virginia Tech	83.4	71
vs. #12 Texas A&M	80.3	73
at DePaul	70.0	80
Iowa	87.9	65
Prairie View A&M	72.5	56
Florida A&M	67.5	58
Eastern Illinois	72.8	48
New Hampshire	78.9	70
at #11 Oklahoma	82.5	71
#2 Houston	76.9	53
Oklahoma State	74.9	42
at #20 BYU	85.6	87
at #19 TCU	83.6	72
Kansas State	74.5	67
#7 Kansas	79.2	75
at #18 Baylor	84.7	70
at Texas	76.6	65
TCU	82.9	59
at Cincinnati	76.3	59
Texas Tech	76.4	74
at #2 Houston	73.9	73
West Virginia	68.8	64
Oklahoma	76.2	45

ISU Active Career Leaders

Points	Tre King (1,371)
Points/Game	Milan Momcilovic (11.5)
Field Goal Percentage	e Hason Ward (58.4)
Field Goals Made	Tre King (536)
3-Point Percentage J	ackson Paveletzke (39.9)
3-Pointers Made	Curtis Jones (141)
Free Throw Percentag	ge Milan Momcilovic (83.3)
Free Throws Made	Tre King (257)
Rebounds	Tre King (715)
Rebounds/Game	Tre King (5.0)
Assists	Tamin Lipsey (287)
Assists/Game	Tamin Lipsey (4.8)
Steals	Tre King (158)
Blocks	Hason Ward (148)
Minimum 20 collegia	ate games played

SUPERLATIVES UNDER T.J. OTZELBERGER

TEAM

Most Points Scored

- 107 vs. Prairie View A&M (12/10/23) 1.
- 102 vs. Lindenwood (11/9/23)
- 99 at DePaul (12/1/23) 3.
- 4. 96 - vs. Florida A&M (12/17/23)
- 92 vs. Grambling State (11/19/23) 5.
- 90 vs. Iowa (12/7/23) 6.
- 88 vs. IUPUI (11/7/22)
- 86 vs. Idaho State (11/12/23) 8.
- 9. 85 - vs. New Hampshire (12/31/23)
 - 85 vs. Green Bay (11/6/23)

Fewest Points Allowed

- 37 vs. Grambling State (11/19/23) 1.
 - 37 vs. Jackson State (12/12/21)
- 39 vs. IUPUI (11/7/22) 3
- 40 vs. McNeese State (12/11/22) 4.
- 42 vs. Oklahoma State (1/13/24) 5.
- 43 vs. North Carolina AST (11/13/22) ĥ
- 44 vs. Green Bay (11/6/23) 7. 44 - vs. North Dakota (11/30/22)
- 45 vs. Oklahoma (2/28/24) 9.
- 10. 47 - vs. Lindenwood (11/9/23)
 - 47 vs. #25 Texas Tech (1/5/22)
 - 47 vs. Grambling State (11/21/21)

Field Goals Made

- 39 at DePaul (12/1/23)
 - 39 vs. Lindenwood (11/9/23)
- 35 vs. Florida A&M (12/17/23)
- 4. 34 - vs. New Hampshire (12/31/23)
 - 34 vs Texas Tech (1/10/23) 34 - vs. #25 Xavier (11/24/21)

Field Goals Attempted

- 74 vs. New Hampshire (12/31/23)
- 70 vs. Texas Tech (2/17/24) 2.
 - 70 vs. Alabama State (11/16/21)
- 4. 69 - at DePaul (12/1/23)
 - 69 vs. Texas Tech (1/10/23)

Field Goal Percentage (20 Made)

- .673 (33-49) vs. Oklahoma (2/19/22)
- .633 (31-49) vs. Western Michigan (12/18/22) 2.
- .627 (32-51) vs. Grambling State (11/19/23) 3. .608 (31-51) - vs. Prairie View A&M (12/10/23) 4.
- .593 (35-59) vs. Florida A&M (12/17/23) 5.

3-Point Field Goals Made

- 14 vs. #7 Kansas (1/27/24) 1.
- 13 vs. Grambling State (11/21/21)
- 12 vs. Texas Tech (1/10/23)
 - 12 vs. LSU (3/18/22)
 - 12 at Oklahoma State (1/26/22) (OT)
- 6. 10 - Nine Times

Most Recently: vs. Eastern Illinois (12/21/23)

3-Point Field Goals Attempted

- 37 vs. LSU (3/18/22)
- 34 vs. #12 Texas A&M (11/26/23) 2.
- 3. 30 - vs. #7 Kansas (1/27/24)
- 28 vs. Villanova (11/24/22) (OT)
- 28 vs. Milwaukee (11/20/22)
- 28 at Oklahoma State (1/26/22) (OT)

3-Point Field Goal Percentage (10 Attempts)

- .600 (9-15) vs. Prairie View A&M (12/10/23)
- .556 (10-18) vs. McNeese State (12/11/22)
- .545 (12-22) vs. Texas Tech (1/10/23) 3.
- .533 (8-15) vs. Oklahoma (2/19/22)
- 5. .529 (9-17) - at #2 Houston (2/19/24)

Free Throws Made

- 36 vs. Prairie View A&M (12/10/23)
- 27 vs. Kansas State (1/24/24)
- 23 vs. #7 Texas (1/17/23) 3.
- 4. 22 - vs. #9 Memphis (11/26/21)
 - 22 vs. Kennesaw State (11/9/21)

Free Throws Attempted

- 1. 48 - vs. Prairie View A&M (12/10/23)
- 39 vs. Kansas State (1/24/24) 3. 33 - vs. #9 Memphis (11/26/21)
- - 33 vs. Kennesaw State (11/9/21)
- 5. 32 - at #18 Baylor (2/3/24)
- 30 vs. VCU (11/23/23)
 - 30 vs. Idaho State (11/12/23)
 - 30 vs. #7 Texas (1/17/23)
 - 30 vs. West Virginia (2/23/22)

Free Throw Percentage (20 Attempts)

- .950 (19-20) vs. Chicago State (12/21/21)
- .818 (18-22) vs. #2 Houston (1/9/24) 2.
- .810 (17-21) vs. Lindenwood (11/9/23) 3. 4. .800 (16-20) - vs. Arkansas-Pine Bluff (12/1/21)
- .792 (19-24) at West Virginia (2/8/23) 5.

Most Rebounds

- 50 vs. Iowa (12/9/21)
- 2. 46 - vs. Grambling State (11/21/21)
- 45 vs. Texas Tech (1/10/23) 3.
- 44 vs. New Hampshire (12/31/23)
 - 44 vs. #12 Texas A&M (11/26/23)
 - 44 vs. Green Bay (11/6/23)
 - 44 vs. #10 Baylor (3/9/23)
 - 44 vs. North Carolina A&T (11/13/22)

Most Assists

- 29 at DePaul (12/1/23)
- 2. 25 - vs. Lindenwood (11/9/23)
- 24 vs. New Hampshire (12/31/23) 3.
 - 24 vs. Florida A&M (12/17/23) 24 - vs. Western Michigan (12/18/22)

Most Steals

- 19 vs. Lindenwood (11/9/23)
- 2. 18 - at #19 TCU (1/20/24)
 - 17 vs. Idaho State (11/12/23)
- 16 vs. Prairie View A&M (12/10/23) 15 - vs. Florida A&M (12/17/23)
- 15 vs. IUPUI (11/7/22)
 - 15 vs. LSU (3/18/22)

Most Blocked Shots

- 10 vs. #9 Memphis (11/26/21)
- 8 vs. Kansas State (2/12/22) (OT) 2.
- 6 vs. TCU (2/10/24)
 - 6 vs. Iowa (12/7/23)
 - 6 vs. #10 Baylor (3/9/23)
 - 6 at Texas Tech (1/30/23) (OT)
 - 6 vs. Texas Tech (1/10/23)
 - 6 vs. Oklahoma State (3/2/22)
 - 6 vs. TCU (1/22/22)
 - 6 vs. Milwaukee (11/20/22) 6 - vs. Alabama State (11/16/21)

Fewest Turnovers

- 4 vs. Green Bay (11/6/23)
- 5 vs. Florida A&M (12/17/23)
- 5 vs. Oklahoma (2/25/23) 6 - vs. Texas Tech (2/17/24)
- 7 vs. VCU (11/23/23) 7 - vs. #7 Texas (1/17/23)

- **Turnovers Forced**
- 30 vs. McNeese State (12/11/22) 29 - vs. Prairie View A&M (12/10/23)
- 29 vs. IUPUI (11/7/22)
- 27 at #19 TCU (1/20/24)
- 27 vs. Milwaukee (11/20/22)
- 25 at Cincinnati (2/13/24)

INDIVIDUAL

- **Most Points**
- 35 Izaiah Brockington vs. West Virginia (2/23/22) 31 - Caleb Grill vs. #1 North Carolina (11/25/22)
- 30 Izaiah Brockington vs. #25 Xavier (11/24/21)
- 30 Gabe Kalscheur vs. #9 Memphis (11/26/21) 4.
- 29 Izaiah Brockington vs. Iowa (12/9/21)
- 6. 27 - Izaiah Brockington vs. Kansas State (2/12/22) (OT) 26 - Izaiah Brockington at Oklahoma State (1/26/22) (OT)
- 8. 26 - Gabe Kalscheur vs. West Virginia (2/27/23)
- 25 Keshon Gilbert vs. Iowa (12/7/23) 9.
- 25 Gabe Kalscheur vs. Texas Tech (1/10/23)

Field Goals Made

- 14 Izaiah Brockington vs. West Virginia (2/23/22)
- 12 Izaiah Brockington vs. #25 Xavier (11/24/21) 2. 11 - Caleb Grill vs. #1 North Carolina (11/25/22)
 - 11 Izaiah Brockington vs. Kansas State (2/12/22) (OT)
 - 11 Izaiah Brockington vs. #10 Kansas (2/1/22) 11 - Izaiah Brockington at Oklahoma State (1/26/22) (OT)
- 11 Izaiah Brockington vs. Iowa (12/9/21)
 - 10 Tre King at DePaul (12/1/23) 10 - Gabe Kalscheur vs. Texas Tech (1/10/23)
 - 10 Gabe Kalscheur vs. #14 Wisconsin (3/20/22)
 - 10 Izaiah Brockington vs. Oklahoma (2/19/22) 10 - Izaiah Brockington vs. Arkansas-Pine Bluff (12/1/21)
 - 10 Gabe Kalscheur vs. #9 Memphis (11/26/21)

Field Goals Attempted

- 28 Izaiah Brockington vs. #10 Kansas (2/1/22)
- 22 Izaiah Brockington vs. West Virginia (2/23/22)
- 20 Izaiah Brockington at Oklahoma State (1/26/22) (OT) 3. 20 - Izaiah Brockington vs. Arkansas-Pine Bluff (12/1/21)
- 19 Gabe Kalscheur at Texas Tech (1/30/23) (OT)

 - 19 Gabe Kalscheur vs. Villanova (11/24/22) (OT)
 - 19 Gabe Kalscheur vs. #14 Wisconsin (3/20/22)
 - 19 Izaiah Brockington at TCU (2/15/22)
 - 19 Izaiah Brockington vs. #25 Xavier (11/24/21)

3-Point Field Goals Made

- 8 Caleb Grill at Texas Tech (1/30/23) (OT)
- 7 Caleb Grill vs. #1 North Carolina (11/25/22) 2.
 - 7 Tyrese Hunter vs. LSU (3/28/22)
 - 6 Curtis Jones vs. Prairie View A&M (12/10/23)
 - 6 Milan Momcilovic vs. Green Bay (11/6/23) 6 - Gabe Kalscheur vs. #10 Baylor (3/9/23)
 - 6 Caleh Grill at Kansas State (2/26/22)
 - 6 Gabe Kalscheur vs. #21 Texas (1/15/22) 6 - Caleb Grill vs. Southeastern (12/19/21)

3-Point Field Goals Attempted

- 15 Gabe Kalscheur vs. Villanova (11/24/22) (OT)
- 13 Milan Momcilovic vs. #12 Texas A&M (11/26/23)
 - 12 Gabe Kalscheur at #12 Kansas State (2/18/23)
 - 12 Caleb Grill at Texas Tech (1/30/23) (OT) 12 - Gabe Kalscheur vs. #21 Texas (1/15/22)

- Free Throws Made
- 12 Keshon Gilbert vs. VCU (11/23/23) 9 - Tyrese Hunter vs. Alabama State (11/16/21)
 - 8 Keshon Gilbert vs. TCU (2/10/24)
 - 8 Keshon Gilbert vs. Prairie View A&M (12/10/23) 8 - Osun Osunniyi vs. #5 Kansas State (1/24/23)
 - 8 Tyrese Hunter at Kansas State (2/26/22)
 - 8 Izaiah Brockington vs. Missouri (1/29/22)
 - 8 Izaiah Brockington vs. #1 Baylor (1/1/22) 8 - Izaiah Brockington vs. Chicago State (12/21/21)

8 - Gabe Kalscheur vs. Kennesaw State (11/9/21)

- Free Throws Attempted
- 15 Keshon Gilbert vs. VCU (11/23/23)
- 13 Gabe Kalscheur vs. Kennesaw State (11/9/21) 11 - Keshon Gilbert vs. Florida A&M (12/17/23)
- 11 Osun Osunnivi vs. #5 Kansas State (1/24/23)
 - 10 Robert Jones at #18 Baylor (2/3/24) 10 - Keshon Gilbert vs. Prairie View A&M (12/10/23)
 - 10 Robert Jones vs. Iowa (12/7/23) 10 - Tyrese Hunter vs. Alabama State (11/16/21)
 - 10 Tyrese Hunter at Kansas State (2/26/22) 10 - Tyrese Hunter vs. West Virginia (2/23/22)

10 - Aljaž Kunc vs. #25 Texas Tech (1/5/22)

- Most Rehounds
- 14 Tamin Lipsey vs. #12 Texas A&M (11/26/23) 2 13 - Keshon Gilbert vs. Kansas State (1/24/24)
- 3. 13 - Izaiah Brockington vs. Chicago State (12/21/21)
- 13 Izaiah Brockington vs. Alabama State (11/16/21) 5. 12 - Izaiah Brockington vs. TCU (1/22/22)

12 - Izaiah Brockington vs. Oregon State (11/12/21)

2

3.

2.

- **Most Assists**
- 13 Tyrese Hunter at #3 Baylor (3/5/22)
 - 11 Keshon Gilbert vs. New Hampshire (12/31/23) 10 - Tamin Lipsey at DePaul (12/1/23)
 - 10 Tamin Lipsey vs. #8 Kansas (2/4/23) 10 - Tyrese Hunter at Kansas State (2/26/22)
- **Most Steals**
 - 8 Tamin Lipsey vs. Prairie View A&M (12/10/23) 7 - Curtis Jones at #19 TCU (1/20/24)
 - 5 Tamin Lipsey vs. Oklahoma State (1/13/24) 5 - Curtis Jones vs. Lindenwood (11/9/23)
 - 5 Tamin Lipsey vs. #10 Baylor (3/9/23)
 - 5 Tyrese Hunter vs. LSU (3/18/22) 5 - Caleb Grill vs. St. John's (12/4/22)
 - 5 Tyrese Hunter at #9 Kansas (1/11/22) 5 - Gabe Kalscheur vs. #9 Memphis (11/26/21)

5 - Tyrese Hunter vs. #25 Xavier (11/24/21) **Most Blocks**

- 4 Hason Ward at #18 Baylor (2/3/24) 3 - Hason Ward vs. New Hampshire (12/31/23)
 - 3 Milan Momeilovic vs. Prairie View ASM (12/10/23)
 - 3 Robert Jones vs. Grambling State (11/19/23) 3 - Demarion Watson vs. #10 Baylor (3/9/23)
 - 3 Osun Osunniyi at Texas Tech (1/30/23) (OT) 3 - Osun Osunniyi at Oklahoma State (1/21/23)
 - 3 Osun Osunniyi at #2 Kansas (1/14/23) 3 - Aljaž Kunc vs. Milwaukee (11/20/22)
 - 3 George Conditt IV at #18 Texas Tech (1/18/22)
 - 3 Aliaž Kunc vs. #9 Memphis (11/26/21)

STAT RANKINGS

Category	NCAA	Big 1a
Assist/Turnover Ratio	34	4
Assists Per Game	30	4
Bench Points Per Game	116	6
Blocks Per Game	227	11
Effective Field Goal Percent	89	7
Fastbreak Points	117	7
Field Goal Percentage	43	4
Field Goal Percentage Def.	34	5
Fouls Per Game	143	7
Free Throw Att. Per Game	61	2
Free Throw Percentage	275	11
Free Throws Made Per Game	94	6
Rebound Margin	116	10
Rebounds (Def.) Per Game	308	14
Rebounds (Off.) Per Game	97	8
Rebounds Per Game	234	13
Scoring Defense	8	2
Scoring Margin	9	2
Scoring Offense	71	4
Steals Per Game	4	1
3-Point Attempts Per Game	290	12
3-Point Percentage	85	4
3-Point Percentage Def.	195	12
3-Pointers Per Game	241	12
Turnover Margin	2	2
Turnovers Forced Per Game	2	1
Turnovers Per Game	98	4
Winning Percentage	23	2

Category (Top 100) Keshon Gilbert Triple Doubles 6 2 Tamin Lipsey Steals Per Game 5 1 Triple Doubles 6 2

7

33

40

92

1 4

4

7

MISC. STATS

Largest	2023-24	Under Otz
Lead	58 vs. Grambling State (11/19/23)	58 vs. Grambling State (11/19/23)
Margin of Victory	55, twice	55, twice
Deficit	24 at #20 BYU (1/16/24)	33 vs. Texas Tech (3/10/22)
Deficit Overcome to Win	15 vs. VCU (11/23/23)	15 vs. VCU (11/23/23)
Deficit Overcome to Lea	d 15, twice	25 at Baylor (3/5/22)
Margin of Defeat	15 at #20 BYU (1/16/24)	31 vs. Texas Tech (3/10/22)
Halftime Lead	34 vs. Grambling State (11/19/23)	34 vs. Grambling State (11/19/23)
Halftime Deficit	12 at #18 Baylor (2/3/24)	20 at Iowa (12/8/22)
Iowa State Run	20 at #18 Baylor (2/3/24)	21 vs. IUPUI (11/7/22)
Opponent Run	16 vs. #12 Texas A&M (11/26/23)	22 at Baylor (3/5/22)
Most		
Points in a Half	58 at DePaul (12/1/23)	58 at DePaul (12/1/23)
Opp. Points in a Half	50 vs. Texas Tech (2/17/24)	50 vs. Texas Tech (2/17/24)
Points Off Turnovers	36 at #19 TCU (1/20/24)	36, twice
2nd Chance Points	24 vs. Prairie View A&M (12/10/23)	24 vs. Prairie View A&M (12/10/23)
Points in the Paint	52, twice	52, twice
Fastbreak Points	21 vs. Prairie View A&M (12/10/23)	21 vs. Prairie View A&M (12/10/23)

SHOT PERCENT PER HALF

Highest	2023-24	U	nder Otz	
Iowa State	67.9%	1st vs. Grambling State (11/19/23)	76.9%	2nd vs. Southeastern (12/19/21)
Opponent	57.7%	2nd at No. 20 BYU/2nd vs. TCU	81.8%	2nd at Oklahoma (1/8/22)
Lowest				
Iowa State	20%	1st vs. Oklahoma (2/28/24)	15.8%	2nd vs. Texas Tech (1/5/22)
Opponent	22.7%	2nd vs. Oklahoma State (1/13/24)	22.7%	2nd vs. Oklahoma State (1/13/24)

DOUBLE FIGURE SCORERS

Number	W-L	Under Otz
O Players	0-0	0-1
1 Player	0-0	0-1
2 Players	3-1	14-13
3 Players	5-4	23-17
4 Players	9-1	17-1
5 Players	3-0	7-0
6 Players	2-0	2-0

IN T	HE POLLS	;	
Week	AP/Coach	Week	AP/Coach
Nov. 13	RV/RV	Jan. 15	24/20
Nov. 20	RV/RV	Jan. 22	23/18
Nov. 27	RV/RV	Jan. 29	12/11
Dec. 4	-/RV	Feb. 5	14/14
Dec. 11	RV/RV	Feb. 12	10/10
Dec. 18	RV/RV	Feb. 19	6/6
Dec. 25	RV/RV	Feb. 26	8/6
Jan. 1	RV/RV	March 4	-/-
Jan. 8	RV/RV	March 11	-/-
		April 9	-/-



Steals

Assists

Assists Per Game

Assist/Turnover Ratio

9

The Cyclones have nine wins over teams ranked in the AP Top 10 under T.J. Otzelberger, the second-most in the country during his tenure at Iowa State.

55

Over the summer, Cyclone legend Dedric Willoughby suddenly passed away. Iowa State honored Willoughby before the game Nov. 12 against Idaho State. 26

26 times Iowa State has had a player named to an All-America team, including seven times in the last 10 seasons.



The Cyclones have made at least one three-point field goal in 554 consecutive games, a streak dating back to the 2007-08 season opener against Winston-Salem State.

STTUATTONAL RECORDS

SITUATIONAL RECORD	5		
	2023-24	Under Otz	Streak
Against Non-conference opponents	11-2	35-7	W6
Against Big 12 opponents At Home:	11-4 17-0	28-26 44-8	W2 W17
On Road:	4-4	11-18	L1
At Neutral Sites:	1-2	8-7	L2
Leading at half	21-1	52-9	W17
Trailing at half	1-5	8-24	L5
Tied at half	0-0	3-0	W3
Outrebounds opponent Tied or Outrebounded	15-3	40-12	W2
Make more free throws	7-3 13-2	23-21 28-6	W2 W1
Make same or fewer free throws	9-4	35-27	M5
Make 15 or more FTs	12-4	27-6	W1
Make Less Than 15 FTs	10-2	36-26	W2
Shooting 50 percent or better	7-0	21-1	W18
Shooting less than 50 percent	15-6	42-32	W2
Better FG% than opponent	18-1	50-5	W14
Worse FG% than opponent	4-5	13-28	W1
Makes 10 or more 3-pointers Makes Less Than 10 3-pointers	3-0 19-6	14-0 49-33	W14 W2
Commit same or more turnovers	0-3	7-15	L4
Commits less turnovers	22-3	56-18	W6
More bench points	16-5	45-15	W2
Same or fewer bench points	6-1	18-18	W5
Score 59 points or less	2-0	7-14	W2
Score 60-69 points	3-5	12-15	L1
Score 70-79 points	6-1	22-4	W6
Score 80-89 points	5-0	16-0	W25
Score 90-99 points Score more than 100 points	4-0 2-0	4-0 2-0	W15 W14
Allow 59 points or less	12-0	36-3	W14
Allow 60-69 points	5-0	13-7	W5
Allow 70-79 points	4-5	11-21	L1
Allow 80-89 points	1-1	3-2	L1
Allow 90-99 points	0-0	0-0	L11
Allowing more than 100 points	0-0	0-0	L16
Reach 40 points first Opponent reach 40 points first	21-1 1-5	57-7 6-26	W17 L5
Decided by 5 points or less	5-2	17-9	W1
Decided by 6-10 points	3-3	9-8	W1
Decided by 11 points or more	14-1	37-16	W3
Leading with 5:00 left	21-1	59-7	W6
Trailing with 5:00 left	1-5	3-25	L5
Tied with 5:00 left	0-0	1-1	L1
Leading with 1:00 left Trailing with 1:00 left	22-0	60-1 2-31	L23 W26
Tied with 1:00 left	0-6 0-0	l-1	W1
In November	5-2	17-3	F5
In December	6-0	16-1	W9
In January	5-2	14-11	W3
In February	6-2	12-12	W2
In March	0-0	4-6	L2
In April	0-0 0-0	5-5 0-0	L1
In overtime In double overtime	0-0	0-0	W1
As AP Top-25 team	9-3	29-20	M5
Vs. AP Top-25 team	3-5	17-17	L2
Vs. AP Top-15 team	2-3	11-12	L1
Vs. AP Top 10 team	2-1	9-8	L1
On Big 12 Now on ESPN+	11-2	30-7	W2
On ESPN	0-1	3-5	F5
On ESPN2 On ESPNU	6-3 2-0	12-11 12-5	W3 W3
On Longhorn Network	2-0 1-0	1-2	W1
On FS1	1-0	2-1	W1
On TBS	0-0	1-1	L1
On TNT	0-0	1-0	W1
On truTV	0-0	0-1	L1
On CBS	1-0	1-0	W1
White Jersey	9-1	25-8	W7
Gold Jersey	5-3	14-10	L1
Cardinal Jersey Black Jersey	7-2 1-0	21-14 2-1	M5 M5
Anthracite Jersey	0-0	1-0	W1
,	J U	10	VVI

THE LAST TIME

Iowa State had...

100 points 107 vs. Prairie View A&M (12-10-23) FG% 60% or better 60.8 (31-51) vs. Prairie View A&M (12-10-23) FG% 30% or less 23.3 (14-60) vs. Pitt (3-17-23) Made 10 3-pointers 14 vs. No. 7 Kansas (1-27-24) 48 vs. Prairie View A&M (12-10-23) Attempted 40 FTs

Attempted Fewer Than 5 FTs 4 vs. Miami (3-25-22) Had 50 rebounds 50 vs. Iowa (12-9-21) Had 60 rebounds 63 vs. The Citadel (11-20-16) Had 30 assists 32 vs. Mississippi Valley State (11-5-19)

Had 10 steals 14 vs. West Virginia (2-24-24) Had 10 blocks 10 vs. Memphis (11-26-21)

Five Players With 10+ pts 5 vs. Texas Tech (2-17-24) (R. Jones, Momcilovic, Lipsey, Gilbert, C. Jones)

Six Players With 10+ pts 6 vs. New Hampshire (12-31-23)

(King, Momcilovic, Lipsey, Gilbert, C. Jones, Ward)

2 vs. Prairie View A&M (12-10-23) Two Players with 20 pts

(C. Jones, 22; Gilbert, 20)

Three Players with 20 pts 3 vs. Oklahoma State (1-21-20)

(Young, 27; Bolton, 21; Haliburton, 20)

Two Players with 5+ 3-Pointers 2 vs. No. 12 Baylor (12-31-22)

(Grill 5, Kalscheur 5)

2 vs. Chicago State (12-21-21) 2 double-doubles

(Brockington, Enaruna)

3 double-doubles 3 vs. Buffalo (12-7-15)

(McKay, Morris, Niang)

A Cyclone had...

30 points 31, Caleb Grill vs. No. 1 North Carolina (11-25-22) 40 points 48, Melvin Ejim vs. TCU (2-8-14) 53-pointers 5, Keshon Gilbert at No. 18 Baylor (2-3-24) 10 rebounds 13, Keshon Gilbert vs. Kansas State (1-24-24)

15 rehounds 16, Mike Jacobson vs. Kansas St. (3-15-19) 20 rebounds 20, Jared Homan vs. No. Carolina (3-20-05)

10 assists 11, Keshon Gilbert vs. New Hampshire (12-31-23) 5 steals 7, Curtis Jones at No. 19 TCU (1-20-24) 5 blocks 5, George Conditt vs. Seton Hall (12-8-19)

Double-Double Keshon Gilbert vs. Kansas State (1-24-24) Triple-Double Keshon Gilbert vs. New Hampshire (12-31-23)

An Opposing Team had...

100 points

10 assists

5 steals

5 blocks

105 by Iowa (12-11-20) FG% 60% or better 61.7 (29-47) by Oklahoma (1-8-22) FG% 30% or less 28.6 by Grambling State (11-19-23) Made 10 3-pointers 10 by West Virginia (2-24-24) Made O 3-pointers Southern Miss (11-19-19)

Had 50 rebounds 51 by TCU (2-9-21) Had 30 assists 31 by Texas A&M (1-16-99) Six Players With 10+ pts 6 by Oklahoma (2-12-20)

An Opposing Player had...

30 points 32, Nijel Pack, Kansas State (2-26-22) 40 points 40, Devin Smith, Virginia (12-6-04)

53-pointers 5, Emanuel Sharp, No. 2 Houston (1-9-24) 10 rebounds 11. Darrion Williams. Texas Tech (2-17-24) 15 rebounds 15, Hunter Dickinson, No. 7 Kansas (1-27-24) 20 rebounds

21, Stacey King, Oklahoma (1-30-88) 13, Xavier Simpson, Michigan (11-27-19) 5, De'Vion Harmon, Texas Tech (1-10-23)

6, Kevin Samuel, TCU (1-4-20)

SPECIALTY STATS

Dunks (at ISU)

2023-24	Caree
21	39
18	30
15	29
9	16
3	3
3	3
1	2
	21 18 15 9 3

Charges Taken (at ISU)

Player	2023-24	Career
Gilbert	13	13
Lipsey	5	13
C. Jones	3	3
King	2	5
R. Jones	-	8
Watson	-	3
Hawley	-	2

First Points of a Game (at ISU)

Player	2023-24	Career
R. Jones	7	9
Momcilovic	6	6
King	6	6
Gilbert	5	5
Lipsey	2	7
Ward	1	1
C. Jones	1	1

First Sub of a Game (at ISU)

Player	2023-24	Career
C. Jones	26	26
Ward	14	15
Biliew	6	6
R. Jones	3	45
Watson	3	12
King	-	17

20-plus Points in a Game (At ISU)

Player	2023-24	Career
Gilbert	7	7
King	2	2
Lipsey	2	2
Momcilovic	1	1
C. Jones	1	1

30-plus Points in a Game (At ISU)

Player	2023-24	Career
_	_	_

10-plus Rebounds in a Game (At ISU)

Player	2023-24	Career
Gilbert	3	3
Lipsey	2	4
King	1	1
Watson	-	1
R. Jones	-	1

10-plus Assists in a Game (At ISU)

Player	2023-24	Caree
Lipsey	1	2
Gilhert	1	1

LED IOWA STATE IN...

	Poi	nts	Rebo	unds	Assists
Player	'23-24	Career	'23-24	Career	'23-24 Career
Biliew	-	-	-	-	
Fish	-	-	-	-	
Gilbert	8	8	7	7	13 13
Hawley	-	-	-	-	
C. Jones	3	3	-	-	4 4
R. Jones	1	1	6	14	- 4
Kelderman	-	-	-	-	
King	4	4	10	14	
Lipsey	9	9	6	11	18 39
Momcilovic	6	6	2	2	1 1
Paveletzke	-	-	-	-	
Ward	1	1	3	4	1 1
Watson	1	1	2	4	

HOW ISU SCORED FIRST POINT

Player	Dunk	Layup	Jumper	3-Pointer	Free Throw
R. Jones	-	6	-	-	1
Momcilovic	-	1	2	3	-
King	1	4	1	-	-
Gilbert	-	1	2	1	1
Lipsey	-	-	2	-	-
Ward	1	-	-	-	-
C. Jones	-	1	_	_	_

WINNING STREAKS

All Opponents

Total: Won 2	Home: Won 17
Road: Lost 1	Neutral: Lost 2
Big 12 Opponents	
Total: Won 2	Home: Won 8

Road: Lost 1 Neutral: Lost 1

Non-Conference Opponents

Total:	Won 6	Home: Won 27
Road:	Won 1	Neutral: Lost 2

A.P. Top-25 Ranked Opponents

Total:	Lost 2	Home: Won 7
Rnad:	Lost 2	Neutral: Lost 2

Last Win Over Ranked Team

Home - #7 Kansas (79-75), 1/27/24 Road - #19 TCU (73-72), 1/20/24 Neutral - #10 Baylor (78-72), 3/10/23

Homecourt Win Streaks

- 39 2/16/99 11/30/01 (four seasons)
- 22 1/18/12 2/25/13 (two seasons)
- 22 3/4/92 12/21/93 (three seasons)
- 21 2/16/85 12/22/86 (three seasons)
- 21 1/25/14 2/25/15 (two seasons)

17 11/6/23 - Present (One Season)

15 2/23/91 - 2/15/92 (two seasons)

Current streak – 17 (11/6/23-Present)

Conference Home Win Streaks

- 18 2/16/99 1/9/02 (four seasons)
- 14 1/18/12 2/5/13 (two seasons)
- 14 1/25/14 2/25/15 (two seasons)
- 12 2/16/85 1/20/87 (three seasons)

Current streak-8 (1/9/24-Present)

Non-Conference Home Win Streaks

- 41 1/2/91 12/9/95 (six seasons)
- 37 12/6/11 12/1/16 (six seasons)28 11/23/98 12/1/01 (four seasons)
- 27 12/20/20 Present (four seasons)

Current streak- 27 (12/20/20-Present)

MOST 3-POINTERS, GAME

1.	18	Kansas	2/4/17
2.	17	Kansas	2/25/13
3.	16	Oklahoma	2/6/21
	16	Northern Colorado	11/22/11
4.	15	Alabama	11/28/19
	15	Oklahoma State	2/28/17
	15	Omaha	12/5/16
	15	UNC-Wilmington	11/10/13
	15	Oklahoma	2/4/12
	15	Milwaukee	11/16/08
9.	14	Kansas	1/27/24
	14	Purdue-Fort Wayne	12/22/19
	14	Drake	11/17/19
	14	Kansas State	2/16/19
	14	San Diego State	11/21/18
	14	Northern Illinois	12/4/17
	14	Drake	12/17/16
	14	Chattanooga	11/23/15
	14	Oklahoma	2/9/15
	14	West Virginia	3/9/13
	14	TCU	2/16/13
	14	Kansas	1/9/13
	14	Rice	11/26/11
	14	Kansas	2/12/11
	14	Baylor	1/15/11

CAREER DOUBLE-DOUBLES

Tre King (9)

Florida A&M (12/17/23) 18 Points, 10 Rebounds
*Jacksonville State (1/7/21) 16 Points, 10 Rebounds
*Eastern Illinois (12/30/20) 22 Points, 12 Rebounds
*Camp.-Harrod. (12/17/20) 24 Points, 12 Rebounds
*at Xavier (11/30/20) 25 Points, 13 Rebounds
*vs. North Florida (11/25/20) 15 Points, 10 Rebounds
*at Tennessee Tech (2/21/19) 10 Points, 10 Rebounds
*Jacksonville State (1/24/19) 11 Points, 12 Rebounds
*East Carolina (12/28/19) 18 Points, 12 Rebounds

Hason Ward (5)

*Rhode Island (2/8/22) 13 Points, 10 Rebounds
*Duquesne (2/5/22) 13 Points, 10 Rebounds
*at Richmond (1/29/22) 14 Points, 10 Rebounds
*at Davidson (2/27/21) 10 Points, 10 Rebounds
*La Salle (1/30/21) 13 Points, 10 Rebounds

Robert Jones (3)

at Iowa (12/8/22) 11 Points, 10 Rebounds *Omaha (2/27/21) 13 Points, 10 Rebounds *South Dakota State (1/8/20) 11 Points, 11 Rebounds

Tamin Lipsey (2)

vs. No. 10 Baylor (3/9/23) 13 Points, 11 Rebounds vs. No. 12 Texas A&M (11/26/23)10 Points, 14 Rebounds

Keshon Gilbert (2)

vs. VCU (12/23/23) 22 Points, 10 Rebounds vs. Kansas State (1/24/24) 15 Points, 13 Rebounds

Jackson Paveletzke (1)

*Montreat 23 Points, 10 Assists

STARTERS BY GAME

Opponent	1	2	3	4	5	W-L
GREEN BAY	Lipsey	Gilbert	Momcilovic	King	Ward	1-0
LINDENWOOD	Lipsey	Gilbert	Momcilovic	King	Ward	2-0
IDAHO STATE	Lipsey	Gilbert	Momcilovic	King	Ward	3-0
GRAMBLING ST.	Lipsey	Gilbert	Momcilovic	King	R. Jones	1-0
vs. VCU	Lipsey	Gilbert	Momcilovic	King	R. Jones	2-0
vs. Virginia Tech	Lipsey	Gilbert	Momcilovic	King	R. Jones	2-1
vs. No. 12 Texas A&M	Lipsey	Gilbert	Momcilovic	King	R. Jones	2-2
at DePaul	Lipsey	Gilbert	Momcilovic	King	R. Jones	3-2
IOWA	Lipsey	Gilbert	Momcilovic	King	R. Jones	4-2
PRAIRIE VIEW A&M	Lipsey	Gilbert	Momcilovic	King	R. Jones	5-2
FLORIDA A&M	Lipsey	Gilbert	Momcilovic	King	R. Jones	6-2
EASTERN ILLINOIS	Lipsey	Gilbert	Momcilovic	King	R. Jones	7-2
NEW HAMPSHIRE	Lipsey	Gilbert	Momcilovic	King	R. Jones	8-2
at No. 11 Oklahoma	Lipsey	Gilbert	Momcilovic	King	R. Jones	8-3
No. 2 HOUSTON	Lipsey	Gilbert	Momcilovic	King	R. Jones	9-3
OKLAHOMA STATE	Lipsey	Gilbert	Momcilovic	King	R. Jones	10-3
at No. 20 BYU	Lipsey	Gilbert	Momcilovic	King	R. Jones	10-4
at No. 19 TCU	C.Jones	Gilbert	Momcilovic	King	R. Jones	1-0
KANSAS STATE	Lipsey	Gilbert	Momcilovic	King	R. Jones	11-4
No. 7 KANSAS	Lipsey	Gilbert	Momcilovic	King	R. Jones	12-4
at No. 18 Baylor	Lipsey	Gilbert	Momcilovic	King	R. Jones	12-5
at Texas	Lipsey	Gilbert	Momcilovic	King	R. Jones	13-5
TCU	Lipsey	Gilbert	Momcilovic	King	R. Jones	14-5
at Cincinnati	Lipsey	Gilbert	Momcilovic	King	R. Jones	15-5
TEXAS TECH	Lipsey	Gilbert	Momcilovic	King	R. Jones	16-5
at No. 2 Houston	Lipsey	Gilbert	Momcilovic	King	R. Jones	16-6
WEST VIRGINIA	Lipsey	Gilbert	Momcilovic	King	R. Jones	17-6
OKLAHOMA	Lipsey	Gilbert	Momcilovic	King	R. Jones	18-6

CAREER GAMES STARTED

Name	2023-24	Career		
Tre King	28 (22-6)	110 (66-44)*		
Keshon Gilbert	28 (22-6)	61 (43-18)*		
Milan Momcilovic	28 (22-6)	28 (22-6)		
Tamin Lipsey	27 (21-6)	60 (40-20)		
Robert Jones	25 (19-6)	75 (33-42)*		
Hason Ward	3 (3-0)	38 (26-12)*		
Curtis Jones	1 (1-0)	32 (15-17)*		
Jackson Paveletzke	- (0-0)	33 (17-16)*		
*Includes previous school				

CYCLONE TRIPLE DOUBLES

Marc Urquhart - Jan. 9, 1989 vs. Ill.-Chicago 10 points, 12 rebounds, 10 assists

Jamaal Tinsley - Jan. 8, 2000 vs. Missouri 12 points, 11 rebounds, 11 assists

Curtis Stinson - Feb. 5, 2006 vs. Colorado 24 points, 10 rebounds, 10 assists

Royce White - Jan. 7, 2012 at Texas A&M 10 points, 18 rebounds, 10 assists

Monté Morris - Nov. 20, 2016 vs. The Citadel 17 points, 10 rebounds, 10 assists

Tyrese Haliburton - Jan. 4, 2020 at TCU 22 points, 12 rebounds, 10 assists

Tamin Lipsey - Dec. 1, 2023 at DePaul 15 points, 10 rebounds, 10 assists

Keshon Gilbert - Dec. 31, 2023 vs. New Hampshire 10 points, 10 rebounds, 11 assists

ON THIS DATE

- Iowa State is 13-12 all-time on March 2.
- This will be the first time Iowa State has played on March 2 since dropping a 53-36 decision to Oklahoma State in 2022.
- Iowa State is 2-8 in Big 12 play on March 2, earning wins over Colorado (2011) and 0klahoma (2015)
- The Cyclones are 3-5 on the road on March 2, picking up victories over Drake (1960), Oklahoma State (1967) and Oklahoma State (1988). Iowa State has lost its last three road games on March 2.

CAREER GAMES PLAYED

Name	2023-24	Career	
Tre King	28 (22-6)	143 (82-60)*	
Robert Jones	28 (22-6)	141 (70-70)*	
Keshon Gilbert	28 (22-6)	91 (57-33)*	
Curtis Jones	28 (22-6)	87 (52-34)*	
Milan Momcilovic	28 (22-6)	28 (21-6)	
Tamin Lipsey	27 (21-6)	60 (39-20)	
Jackson Paveletzke	27 (21-6)	60 (38-22)*	
Demarion Watson	27 (21-6)	56 (38-17)	
Hason Ward	19 (15-4)	121 (81-39)*	
Omaha Biliew	16 (13-3)	16 (13-3)	
Cade Kelderman	9 (8-1)	9 (8-1)	
Conrad Hawley	7 (7-0)	16 (14-2)	
Kayden Fish	4 (4-0)	4 (4-0)	
*Includes previous school			

^{*}Prior to Iowa State

SPECIALTY STATS **OPPONENT SCORE POINTS** POINTS OFF 2ND CHANCE **FAST BREAK BENCH IN PAINT TURNOVERS POINTS POINTS POINTS** ISU OPP ISU OPP ISU OPP ISU OPP ISU OPP **GREEN BAY** W, 85-44 8* 21 W, 102-47 W, 86-55 **LINDENWOOD** 8* 0* IDAHO STATE **GRAMBLING ST.** W, 92-37 2* 4* W, 68-64 <u>vs. VCU</u> <u> 18</u> <u> 11</u> <u>15</u> vs. Virginia Tech L, 62-71 vs. No. 12 Texas A&M L. 69-73 W, 99-80 at DePaul <u>52</u> <u> 15</u> 4 31 IOWA W, 90-65 PRAIRIE VIEW A&M W, 107-56 FLORIDA A&M W, 96-58 **EASTERN ILLINOIS** W, 80-48 22 5 NEW HAMPSHIRE W, 85-70 at No. 11 Oklahoma L, 63-71 No. 2 HOUSTON W, 57-53 5* 10 OKLAHOMA STATE W, 66-42 4* at No. 20 BYU L, 72-87 W, 73-72 at No. 19 TCU 1<u>9</u> 2* KANSAS STATE W, 78-67 No. 7 KANSAS <u>W, 79-75</u> at No. 18 Baylor L, 68-70 4, W, 70-65 <u>at Texas</u> <u>6</u> <u> 16</u> **37** TCU W, 71-59 <u>at Cincinnati</u> W, 68-59 0* TEXAS TECH <u>W, 82-74</u> 0* <u> 16</u> at No. 2 Houston WEST VIRGINIA L, 65-73 9* W, 71-64 **OKLAHOMA** W, 58-45 <u>Totals</u> 35.4 20.4 21.6 10.4 12.8 8.6 10.8 6.6 22.0 16.6 <u>Averages</u>



Five Cyclones were on NBA opening day rosters, two of which played for ISU when Otzelberger was on staff. Iowa State has won 14 conference championships in school history. Tre King is the only Cyclone with over 1,000 career points. Last season, King was one of four Cyclones to have hit the milestone.



This is the 117th season of Iowa State men's basketball.

RECORD WATCH

ISU SINGLE-SEASON FEWEST TURNOVERS

		·
1.	10.14	2016-17
2.	10.56	2013-14
3.	10.89	2023-24
4.	11.03	2014-15
5.	11.14	2018-19
6.	11.37	2015-16
7.	11.90	2017-18
8.	12.13	2008-09
9.	12.32	2011-12
10.	12.53	2010-11

ISU SINGLE-SEASON TURNOVER MARGIN

1.	6.86	2023-24
2.	6.79	1985-86
3.	6.10	2005-06
4.	5.19	1992-93
5.	4.62	1991-92
6.	4.59	1983-84
7.	4.16	2004-05
8.	3.88	2016-17
9.	3.61	2022-23
10.	3.13	1987-88

ISU SINGLE-SEASON STEALS

		/
1.	381	1991-92
2.	328	1992-93
3.	299	2021-22
4.	295	2023-24
5.	295	2004-05
6.	293	1987-88
7.	290	2022-23
	290	2005-06
9.	277	1999-00
10.	272	2016-17

ISU CAREER ASSISTS LIST

1.	768	Monté Morris, 2014-17
2.	665	Jeff Hornacek, 1983-86
3.	611	Diante Garrett, 2008-11
4.	600	Gary Thompkins, 1985-88
5.	592	Jacy Holloway, 1994-97
6.	564	Terry Woods, 1987-90
7.	464	Will Blalock, 2004-06
8.	448	Curtis Stinson, 2004-06
9.	431	Jamaal Tinsley, 2000-01
10.	421	Georges Niang, 2013-16
11.	374	Justus Thigpen, 1990-93
12.	350	Fred Hoiberg, 1992-95
13.	344	Nick Weiler-Babb, 2017-19
14.	308	Julius Michalik, 1992-95
15.	296	Ron Bayless, 1992-93
16.	289	Doug Collins, 1990-91
17.	287	Tamin Lipsey, 2023-
18.	267	Tyrese Haliburton, 2019-20
19.	262	Hercle Ivy, 1974-76
20.	261	Terrence Allen, 1981-84

ISU 3-POINTERS BY A FRESHMAN

5.	48	Milan Momcilovic, 2023-24
	49	Talen Horton-Tucker, 2018-19
3.	49	Tyrese Haliburton, 2018-19
2.	61	Jake Sullivan, 2000-01
1.	69	Lindell Wigginton, 2017-18

ISU 3-POINT % BY A FRESHMAN

1.	44.9	Jake Sullivan, 2000-01
2.	44.5	Shane Power, 2000-01
3.	43.5	Will Blalock, 2003-04
4.	43.4	Tyrese Haliburton, 2018-19
5.	40.6	Monté Morris, 2013-14
-	37.2	Milan Momcilovic, 2023-24

ISU FRESHMAN SCORING AVERAGE

1.	16.9	Lindell Wigginton, 2017-18
2.	16.2	Curtis Stinson, 2003-04
3.	14.9	Marcus Fizer, 1997-98
4.	13.7	Ron Harris, 1980-81
5.	13.0	Barry Stevens, 1981-82
	11.5	Milan Momcilovic, 2023-24

ISU SINGLE-SEASON 5+ STEAL GAMES

1.	. 5	Jamaal Tinsley, 2001
	5	Jamaal Tinsley, 2000
3	. 4	Ron Bayless, 1993
	4	Jeff Hornacek, 1984
5	. 3	Tyrese Hunter, 2022
	3	Will Blalock, 2006
	3	Justus Thigpen, 1993
8	. 2	13 Times
	Most Re	ecently by Tamin Lipsey and

ISU CAREER 5+ STEAL GAMES

Curtis Jones, 2024

	//
10	Jamaal Tinsley, 2000-01
6	Jeff Hornacek, 1983-86
5	Will Blalock, 2004-06
5	Ron Bayless, 1992-93
5	Justus Thigpen, 1990-93
4	Curtis Stinson, 2004-06
4	Fred Hoiberg, 1992-95
3	Tamin Lipsey, 2024
3	Tyrese Hunter, 2022
3	Doug Collins, 1990-91
3	Jeff Grayer, 1985-88
2	Curtis Jones, 2024
	655544 3 333

ISU CAREER ASSISTS PER GAME

1.	6.34	Jamaal Tinsley, 2000-01
2.	5.49	Monté Morris, 2014-17
3.	5.41	Jeff Hornacek, 1983-86
4.	5.07	Doug Collins, 1990-91
5.	4.98	Will Blalock, 2004-06
6.	4.96	Gary Thompkins, 1985-88
7.	4.82	Terry Woods, 1987-90
8.	4.78	Tamin Lipsey, 2023-
9.	4.77	Diante Garrett, 2008-11
10.	4.76	Curtis Stinson, 2004-06

ISU CAREER STEALS LIST

1.	225	Monté Morris, 2014-17
2.	211	Jeff Hornacek, 1983-86
3.	210	Justus Thigpen, 1990-93
4.	207	Fred Hoiberg, 1992-95
5.	200	Curtis Stinson, 2004-06
6.	199	Jeff Grayer, 1985-88
7.	177	Will Blalock, 2004-06
	177	Jamaal Tinsley, 2000-01
9.	169	Ron Harris, 1981-84
10.	153	Diante Garrett, 2008-11
11.	148	Tamin Lipsey, 2023-
12.	146	Melvin Ejim, 2011-14
	146	Terry Woods, 1987-90
14.	143	Rahshon Clark, 2005-08
15.	134	Julius Michalik, 1992-95
16.	133	Terrence Allen, 1981-84
17.	132	Barry Stevens, 1982-85
18.	123	Ron Bayless, 1992-93
19.	116	Jacy Holloway, 1994-97
20.	111	Gary Thompkins, 1985-88
21.	108	Tyrese Haliburton, 2019-20

ISU CAREER STEALS PER GAME

2.60	Jamaal Tinsley, 2000-01
2.47	Tamin Lipsey, 2023-
2.12	Curtis Stinson, 2004-06
1.90	Will Blalock, 2004-06
1.894	Tyrese Haliburton, 2019-20
1.892	Ron Bayless, 1992-93
1.72	Jeff Hornacek, 1983-86
1.69	Justus Thigpen, 1990-93
1.64	Fred Hoiberg, 1992-95
1.63	Monté Morris, 2014-17
	2.47 2.12 1.90 1.894 1.892 1.72 1.69 1.64

ISU SINGLE-SEASON STEALS


1.	98	Jamaal Tinsley, 2000
2.	79	Jamaal Tinsley, 2001
3.	75	Tamin Lipsey, 2024
4.	73	Tamin Lipsey, 2023
	73	Curtis Stinson, 2006
6.	72	Curtis Stinson, 2005
	72	Justus Thigpen, 1993
8.	71	Tyrese Hunter, 2022
9.	65	Will Blalock, 2006
	65	Fred Hoiberg, 1992
	65	Jeff Hornacek, 1985

ISU SINGLE-SEASON STEALS PER GAME

1.	2.78	Tamin Lipsey, 2024
2.	2.65	Jamaal Tinsley, 2000
3.	2.55	Jamaal Tinsley, 2001
4.	2.45	Tyrese Haliburton, 2020
5.	2.43	Curtis Stinson, 2006
6.	2.32	Justus Thigpen, 1993
	2.32	Curtis Stinson, 2005
8.	2.21	Tamin Lipsey, 2023
9.	2.16	Will Blalock, 2006
10.	2.10	Jeff Hornacek, 1984

ISU STEALS BY A SOPHOMORE

1.	75	Tamin Lipsey, 2023-24
2.	72	Curtis Stinson, 2004-05
3.	64	Monté Morris, 2014-15
4.	62	Jeff Grayer, 1985-86
5.	61	Jeff Hornacek, 1983-84



PPG	RPG	APG	FG%	3FG%	FT%
9.2	5.0	0.7	.505	.316	.800

PERSONAL BENCHMARKS

	Season	Career
Games	28	143 (51*)
Starts	28	110 (33*)
Double-Figure Points	11	65 (18*)
20+ Points	2	11 (2*)
Double-Figure Rebounds	1	10 (1*)
Double-Doubles	1	9 (1*)
3+ Blocks	-	5 (0*)
*at ISII		

Consecutive Games Started	32
Consecutive Games w/10+ points	-
Consecutive Games w/20+ points	-

2023-24 PLAYER TRENDS

Team Record w/10+ Points	9-2
Team Record w/20+ Points	2-0
Team Record w/10+ Rebounds	1-0
Team Record w/a block	6-0
Team Record w/multiple blocks	2-0

UPCOMING MILESTONES

- Two Points from 400 at ISU.
- Four Assists from 100 in his career.
- 29 Points from 1400 in his career.

BEST PERFORMANCES

- vs. #7 Kansas: Led the Cyclones with 21 points and nine rebounds in the win.
- vs. Iowa: Scored 17 points on 8-of-11 shooting with five boards and two blocks.
- at DePaul: Led the Cyclones with 24 points, while adding five boards and three assists.
- vs. Tennessee Tech: While at Eastern Kentucky, tallied a career-high 29 points, while grabbing nine rebounds, in 2021.
- at Xavier: Turned in his second double-double in the first three games of 2020-21 for EKU with 25 points and 13 points.

SEASON HIGHS

Points:	24 at DePaul (12/1/23)
FG:	10 at DePaul (12/1/23)
FGA:	16 vs. No. 7 Kansas (1/27/24)
3FG:	4 vs. No. 7 Kansas (1/27/24)
3FGA:	7 vs. No. 7 Kansas (1/27/24)
FT:	7 vs. Prairie View A&M (12/10/23)
FTA:	8 vs. Prairie View A&M (12/10/23)
Off. Reb:	4, three times
Def. Reb:	8 vs. Florida A&M (12/17/23)
Reb:	10 vs. Florida A&M (12/17/23)
Assists:	4 vs. Lindenwood (11/9/23)
Blocks:	2, twice
Steals:	4 vs. Lindenwood (11/9/23)
Minutes:	32:09 at DePaul (12/1/23)

CAREER HIGHS

Points:	29 vs. Tennessee Tech (1/9/21)
FG:	13 vs. Tennessee Tech (1/9/21)
FGA:	23 vs. Tennessee Tech (1/9/21)
3FG:	4 vs. No. 7 Kansas (1/27/24)
3FGA:	7 vs. No. 7 Kansas (1/27/24)
FT:	9 at Austin Peay (2/15/20)
FTA:	10 at SIUE (2/8/21)
Off. Reb:	8 vs. Murray State (2/16/19)
Def. Reb:	9, twice
Reb:	13 at Xavier (11/30/20)
Assists:	5 vs. Brescia (12/29/18)
Blocks:	4 vs. Jacksonville State (1/7/21)
Steals:	7 vs. Morehead State (12/7/20)
Minutes:	40 at Xavier (11/30/20)

QUICK HITS

- Transferred to Iowa State in December 2021 and sat out the remainder of the season due to NCAA transfer rules. His first game at Iowa State was Dec. 18, 2022 against Western Michigan, where he scored 11 points off the bench.
- A two-time All-Ohio Valley selection during his sophomore and junior seasons at Eastern Kentucky.
- Was a team captain at Hargrave Academy, where he led the Tigers to a 33-4 record, a No. 4 national ranking and an appearance in the National Prep Championship Elite Eight in 2018.

CAREER STATISTICS

				Field Go	als	3-Poi	nt	F-Thro	ws		Rebo	unds					Scoring			
SEASON	TEAM	GP-GS	MIN/AVG	FG-FGA	FG%	3FG-3FGA	3FG%	FT-FTA	FT%	OFF	DEF	TOT	AVG	PF-FO	Α	TO	BLK	STL	PTS	AVG
2018-19	EKU	31-18	574/18.5	67-145	.462	4-18	.222	47-69	.681	55	82	137	4.4	92-3	25	38	17	25	185	6.0
2019-20	EKU	33-32	807/24.5	146-283	.516	3-23	.130	77-99	.778	63	106	169	5.1	125-9	21	52	25	41	372	11.3
2020-21	EKU	28-27	777/27.7	170-346	.491	19-56	.339	57-84	.679	57	117	174	6.2	97-8	27	56	34	41	416	14.9
2022-23	IowaSt	23-5	412/17.9	54-108	.500	4-15	.267	28-36	.778	35	60	95	4.1	58-2	4	19	4	20	140	6.1
2023-24	IowaSt	28-28	637/22.8	99-196	.505	12-38	.316	48-60	.800	50	90	140	5.0	72-1	19	42	8	31	258	9.2
TOTAL FO	R IowaSt	51-33	1049/20.6	153-304	.503	16-53	.302	76-96	.792	85	150	235	4.6	130-3	23	61	12	51	398	7.8
тот	AL	143-110	3206/22.4	536-1078	.497	42-150	.280	257-348	.739	260	455	715	5.0	444-23	96	207	88	158	1371	9.6

DATE	OPPONENT	GS	MIN	FG	ЗРТ	FT	0	D	TR	PF	AST	TO	BLK	STL	PTS	+/-
11/6	GREEN BAY	*	22:11	5-9	0-1	3-4	4	4	8	2	1	0	0	0	13	33
11/9	LINDENWOOD	*	22:21	3-4	0-1	0-0	3	4	7	3	4	1	0	4	6	42
11/12	IDAHO STATE	*	20:18	6-9	0-0	4-5	2	0	2	3	0	0	1	3	16	6
11/19	GRAMBLING STATE	*	21:31	3-5	0-0	0-0	3	5	8	1	0	2	0	0	6	28
11/23	vs. VCU	*	29:52	2-4	0-0	0-1	2	1	3	2	0	3	0	2	4	-1
11/24	vs. Virginia Tech	*	24:32	3-6	0-1	4-4	1	6	7	4	1	2	0	1	10	-9
11/26	vs. #12 Texas A&M	*	18:37	0-2	0-0	2-2	1	3	4	4	1	3	0	0	2	2
12/1	at DePaul	*	32:09	10-15	0-1	4-6	3	2	5	3	3	1	0	2	24	13
12/7	IOWA	*	26:51	8-11	0-0	1-1	1	4	5	2	1	0	2	1	17	18
12/10	PRAIRIE VIEW A&M	*	10:45	0-0	0-0	7-8	2	2	4	3	0	4	0	1	7	14
12/17	FLORIDA A&M	*	23:10	8-11	0-1	2-3	2	8	10	1	0	2	0	1	18	31
12/21	EASTERN ILLINOIS	*	14:34	0-5	0-0	5-5	0	2	2	0	1	1	1	0	2	3
12/31	NEW HAMPSHIRE	*	20:43	6-10	1-2	0-0	2	4	6	1	1	1	0	0	13	23
1/6	*at #11 Oklahoma	*	18:22	1-4	0-1	1-2	0	2	2	0	1	0	0	0	3	-12
1/9	*#2 HOUSTON	*	30:38	3-10	1-3	5-5	2	7	9	2	1	0	0	3	9	12
1/13	*OKLAHOMA STATE	*	29:18	4-8	1-3	2-2	2	5	7	3	0	2	2	1	11	27
1/16	*at #20 BYU	*	18:05	2-3	0-0	3-3	3	2	5	4	1	2	0	0	7	-2
1/20	*at #19 TCU	*	26:38	3-6	0-0	1-1	2	3	5	2	1	5	0	3	7	6
1/24	*KANSAS STATE	*	16:05	1-4	0-2	0-0	0	2	2	5	0	1	0	0	2	-1
1/27	*#7 KANSAS	*	29:15	8-16	4-7	1-3	2	7	9	2	1	5	0	1	21	12
2/3	*at #18 Baylor	*	25:58	1-8	0-2	0-0	2	3	5	3	0	2	0	1	2	10
2/6	*at Texas	*	18:52	3-7	1-2	0-0	1	1	2	4	0	0	1	1	7	4
2/10	*TCU	*	30:35	4-7	1-3	6-7	1	2	3	2	0	1	1	0	15	19
2/13	*at Cincinnati	*	16:29	1-6	0-3	2-2	0	1	1	3	0	0	0	2	4	12
2/17	*TEXAS TECH	*	24:54	4-8	0-1	0-1	0	3	3	2	0	1	0	1	8	9
2/19	*at #2 Houston	*	25:39	5-8	3-3	0-0	4	4	8	4	0	2	0	2	13	-16
2/24	*WEST VIRGINIA	*	23:56	4-6	0-1	0-0	4	1	5	4	0	0	0	1	8	6
2/28	*OKLAHOMA	*	14:51	1-4	0-0	1-1	1	2	3	3	1	1	0	0	3	0
3/2	*at UCF															
3/6	*BYU															
3/9	*at Kansas State															

JACKSON PAVELETZKE

🔕 @jacksonpavvv @ @jackson.pavvv



SEASON STATS

PPG	RPG	APG	FG%	3FG%	FT%
4.0	1.2	1.1	.440	.419	.750

PERSONAL BENCHMARKS

	Season	Career
Games	27	60 (27*)
Starts	-	33 (0*)
Double-Figure Points	2	30 (2*)
20+ Points	-	10 (0*)
4+ 3-Pointers Made	-	2 (0*)
5+ Assists	1	11 (1*)
*a+ 1911		

Consecutive Games Started	-
Consecutive Games w/10+ points	-
Consecutive Games w/20+ points	-
Consecutive Games with a 3-pointer	-
Consecutive Free Throws Made	9

2023-24 PLAYER TRENDS

Team Record w/10+ Points	2-0
Team Record w/20+ Points	-
Team Record w/10+ Rebounds	_

UPCOMING MILESTONES

■ One 3-Pointer from 60 in his career.

BEST PERFORMANCES

- vs. Florida A6M: Turned in a 13 point performance on 3-of-4 3-point shooting, to go along with four assists.
- at DePaul: Scored 11 points, while dishing out six assists in the victory.
- at LSU: In his first game against a Power Five school, Paveletzke scored 19 points and dished out five assists.
- vs. Montreat: Turned in his first career double-double with 23 points and 10 assists.
- at Texas AGM: Scored 22 points on 7-of-13 shooting against the Aggies.

SEASON HIGHS

Points:

i oiiica.	10 V3. 1 IOI IUU AOIVI (1L/11/L0)
FG:	4, twice
FGA:	7, twice
3FG:	3 vs. Florida A&M (12/17/23)
3FGA:	4, twice
FT:	4 vs. No. 12 Texas A&M (11/26/23)
FTA:	7 vs. No. 12 Texas A&M (11/26/23)
Off. Reb:	1, twice
Def. Reb:	5 vs. Eastern Illinois (12/21/23)
Reb:	5, twice
Assists:	6 at DePaul (12/1/23)
Blocks:	-
Steals:	1, seven times
Minutes:	27:30 vs. Iowa (12/7/23)

13 vs. Florida A&M (12/17/23)

CAREER HIGHS

Points:	25 vs. Furman (1/22/23)
FG:	9, twice
FGA:	17 vs. Chattanooga (3/5/23)
3FG:	4, twice
3FGA:	10 vs. ETSU (12/29/22)
FT:	8, three times
FTA:	11 vs. Samford (1/28/23)
Off. Reb:	2 at Mercer (1/4/23)
Def. Reb:	6 at Texas A&M (12/20/22)
Reb:	6 at Texas A&M (12/20/22)
Assists:	10 vs. Montreat (12/17/22)
Blocks:	_
Steals:	3 vs. Gardner-Webb (11/18/22)
Minutes:	44 vs. Western Carolina (2/8/23)


PAVELETZKE QUICK HITS

- Invited to USA Basketball U19 FIBA World Cup Training Camp with teammates Omaha Biliew and Milan Momcilovic over the summer.
- Named the 2023 Southern Conference Freshman of the Year while at Wofford.
- Started all 33 games for the Terriers last season, ranking second on the team with 15.1 points per game.
- Scored in double figures in the final 14 games of the season last year at Wofford.
- Averaged 30 points, 6.1 assists and 5.2 rebounds per game his senior year of high school.

CAREER STATISTICS

					Field G	oals	3-Poi	nt	F-Thro	WS		Rebo	unds							Sco	ring
SE	ASON	TEAM	GP-GS	MIN/AVG	FG-FGA	FG%	3FG-3FGA	3FG%	FT-FTA	FT%	OFF	DEF	TOT	AVG	PF-FO	Α	то	BLK	STL	PTS	AVG
20	022-23	WOF	33-33	1087/33.0	167-339	.493	46-117	.393	117-139	.842	13	75	88	2.7	36-0	123	79	0	25	497	15.1
20	023-24	IowaSt	27-0	324/12.0	37-84	.440	13-31	.419	21-28	.750	2	31	33	1.2	20-0	31	16	0	7	108	4.0
то	TAL FOR	R IowaSt	27-0	324/12.0	37-84	.440	13-31	.419	21-28	.750	2	31	33	1.2	20-0	31	16	0	7	108	4.0
	TOT	AL	60-33	1411/23.5	204-423	.482	59-148	.399	138-167	.826	15	106	121	2.0	56-0	154	95	0	32	605	10.1

																_
DATE	OPPONENT	GS	MIN	FG	ЗРТ	FT	0	D	TR	PF	AST	TO	BLK	STL	PTS	+/-
11/6	GREEN BAY		6:30	1-4	0-0	0-0	0	1	1	2	1	0	0	0	2	-3
11/9	LINDENWOOD		7:36	2-6	1-3	1-1	0	1	1	0	1	1	0	0	6	1
11/12	IDAHO STATE		6:24	1-1	1-1	0-0	0	1	1	0	0	0	0	0	3	4
11/19	GRAMBLING STATE		7:21	1-1	0-0	1-2	0	0	0	0	2	1	0	1	3	6
11/23	vs. VCU		5:26	0-1	0-0	0-0	0	1	1	0	0	0	0	0	0	-7
11/24	vs. Virginia Tech		13:18	1-4	0-1	0-1	0	1	1	1	1	0	0	0	2	3
11/26	vs. #12 Texas A&M		22:39	1-5	1-4	4-7	0	2	2	3	1	1	0	0	7	-6
12/1	at DePaul		24:48	4-7	0-2	3-4	0	3	3	1	6	2	0	0	11	27
12/7	IOWA		27:30	2-5	1-3	2-2	1	4	5	0	3	0	0	1	7	9
12/10	PRAIRIE VIEW A&M		26:42	3-7	1-1	2-3	0	1	1	2	2	3	0	1	9	29
12/17	FLORIDA A&M		25:40	4-5	3-4	2-2	0	0	0	0	4	0	0	0	13	25
12/21	EASTERN ILLINOIS		26:46	1-6	1-2	2-2	0	5	5	1	4	0	0	0	5	23
12/31	NEW HAMPSHIRE		20:24	1-4	1-3	0-0	0	1	1	0	3	0	0	0	3	-11
1/6	*at #11 Oklahoma		10:46	2-5	0-1	1-1	0	3	3	0	0	1	0	0	5	-7
1/9	*#2 HOUSTON		2:56	0-0	0-0	0-0	0	0	0	0	0	0	0	0	0	-5
1/13	*OKLAHOMA STATE		6:18	0-1	0-0	0-0	0	0	0	0	0	1	0	1	0	9
1/16	*at #20 BYU		14:36	3-3	0-0	1-1	0	0	0	1	1	2	0	0	7	-2
1/20	*at #19 TCU		9:47	1-2	1-2	0-0	0	1	1	0	1	0	0	1	3	-6
1/24	*KANSAS STATE		3:34	0-1	0-0	0-0	1	0	1	0	0	0	0	0	0	-1
1/27	*#7 KANSAS		-	-	-	-	-	-	-	-	-	-	-	-	-	-
2/3	*at #18 Baylor		2:15	0-1	0-0	0-0	0	0	0	0	0	0	0	0	0	4
2/6	*at Texas		8:53	3-4	0-0	0-0	0	3	3	4	0	1	0	0	6	-5
2/10	*TCU		4:33	1-1	1-1	0-0	0	0	0	1	0	0	0	0	3	4
2/13	*at Cincinnati		7:57	1-1	0-0	0-0	0	0	0	1	1	0	0	1	2	7
2/17	*TEXAS TECH		7:51	1-2	0-0	0-0	0	1	1	1	0	0	0	0	2	2
2/19	*at #2 Houston		3:44	0-1	0-1	0-0	0	0	0	2	0	0	0	0	0	1
2/24	*WEST VIRGINIA		16:00	3-5	1-2	2-2	0	2	2	2	1	2	0	1	9	15
2/28	*OKLAHOMA		3:35	0-1	0-0	0-0	0	0	0	0	0	0	0	0	0	-3
3/2	*at UCF															
3/6	*BYU															
3/9	*at Kansas State															



PPG	RPG	APG	FG%	3FG%	FT%
12.7	4.7	5.2	.414	.360	.681

PERSONAL BENCHMARKS

	Season	Career
Games	27	60
Starts	27	60
Double-Figure Points	19	30
Double-Figure Rebounds	2	4
5+ Assists	17	32
Consecutive Games Starte	ed	10
Consecutive Games w/10+	points	-
Consecutive Games w/20+	points	-
Consecutive Games with a	3-pointer	-

2023-24 PLAYER TRENDS

Team Record w/10+ Points	17-2
Team Record w/5+ Assists	15-2
Team Record w/10+ Rebounds	1-1

UPCOMING MILESTONES

- Five Steals from #10 all-time at ISU and #2 on single-season list.
- 13 Assists from 300 in his career.

BEST PERFORMANCES

- vs. Prairie View ASM: Broke the school record with eight steals, while adding 19 points and five assists.
- at DePaul: Notched the seventh triple-double in ISU history with 15 points, 10 rebounds and 10 assists, while adding four steals.
- vs. No. 12 Texas A&M: Recorded his second career double-double with 10 points and a career-high 14 rebounds.
- vs. VCU: Scored a career-high 22 points, while adding seven rebounds, four assists and three steals.
- vs. No. 10 Baylor: In his Big 12 Tourney debut, Lipsey went for 13 points, 11 rebounds, five assists and five steals.
- vs. No. 8 Kansas: Stuffed the stat sheet with nine points, eight rebounds and 10 assists.

SEASON HIGHS

Points:	22 vs. VCU (11/23/23)
FG:	8, twice
FGA:	16 vs. VCU (11/23/23)
3FG:	5 vs. Florida A&M (12/17/23)
3FGA:	7 vs. Florida A&M (12/17/23)
FT:	7 vs. Oklahoma State (1/13/24)
FTA:	9 vs. No. 2 Houston (1/9/24)
Off. Reb:	5 vs. No. 12 Texas A&M (11/26/23)
Def. Reb:	9 vs. No. 12 Texas A&M (11/26/23)
Reb:	14 vs. No. 12 Texas A&M (11/26/23)
Assists:	10 at DePaul (12/1/23)
Blocks:	1, twice
Steals:	8 vs. Prairie View A&M (12/10/23)
Minutes:	38:14 vs. VCU (11/23/23)

CAREER HIGHS

Points:	22 vs. VCU (11/23/23)
FG:	8, twice
FGA:	16 vs. VCU (11/23/23)
3FG:	5 vs. Florida A&M (12/17/23)
3FGA:	7 vs. Florida A&M (12/17/23)
FT:	7 vs. Oklahoma State (1/13/24)
FTA:	9 vs. No. 2 Houston (1/9/24)
Off. Reb:	5, twice
Def. Reb:	9 vs. No. 12 Texas A&M (11/26/23)
Reb:	14 vs. No. 12 Texas A&M (11/26/23)
Assists:	10, twice
Blocks:	1, five times
Steals:	8 vs. Prairie View A&M (12/10/23)
Minutes:	39:56 at Texas Tech (1/30/23)

LIPSEY QUICK HITS

- Earned Big 12 All-Freshman Team honors last season as a unanimous selection.
- Becomes the 15th player in Iowa State men's basketball history to be on the roster from Ames. He is the first Ames High School player to be signed to a scholarship at Iowa State out of high school since Ross Marsden in 2005.
- Named Iowa Mr. Basketball by the Iowa Print Sportswriters Association and the Gatorade Player of the Year during his senior year. Tallied a triple-double with 11 points, 11 rebounds and 10 assists in the 2022 Iowa State championship game, as the Little Cyclones beat Johnston.
- Won a gold medal with USA Basketball at the 2019 FIBA Americas U16 Championship. He averaged 6.0 points, 2.8 rebounds, 3.7 assists and 1.7 steals as the United States went 6-0 to win the gold medal in Brazil.
- Mom (Holly) played volleyball, while dad (Robert) played football at Southwest Minnesota State. Both his parents currently work at Iowa State.

CAREER STATISTICS

				Field G	oals	3-Poir	nt	F-Thro	ws		Rebo	unds							Scoring		
SEASON	TEAM	GP-GS	MIN/AVG	FG-FGA	FG%	3FG-3FGA	3FG%	FT-FTA	FT%	OFF	DEF	TOT	AVG	PF-FO	Α	то	BLK	STL	PTS	AVG	
2022-23	IowaSt	33-33	974/29.5	96-199	.482	5-25	.200	44-58	.759	47	84	131	4.0	75-2	146	81	3	73	241	7.3	
2023-24	IowaSt	27-27	832/30.8	116-280	.414	31-86	.360	79-116	.681	36	91	127	4.7	57-2	141	62	2	75	342	12.7	
тот	AL	60-60	1806/30.1	212-479	.443	36-111	.324	123-174	.707	83	175	258	4.3	132-4	287	143	5	148	583	9.7	

DATE	OPPONENT	GS	MIN	FG	ЗРТ	FT	0	D	TR	PF	AST	TO	BLK	STL	PTS	+/-
11/6	GREEN BAY	*	26:17	4-8	2-2	2-2	3	5	8	1	7	1	0	2	12	44
11/9	LINDENWOOD	*	22:56	8-11	1-2	4-5	0	3	3	0	7	1	0	2	21	44
11/12	IDAHO STATE	*	32:01	2-9	0-3	2-4	1	2	3	3	5	3	0	4	6	19
11/19	GRAMBLING STATE	*	24:19	6-9	2-4	3-4	1	1	2	1	9	3	0	3	17	35
11/23	vs. VCU	*	38:14	8-16	2-5	4-8	1	6	7	3	4	1	0	3	22	2
11/24	vs. Virginia Tech	*	35:37	6-13	1-3	5-8	3	2	5	5	4	5	0	3	18	-12
11/26	vs. #12 Texas A&M	*	34:01	3-11	0-4	4-8	5	9	14	5	4	2	0	3	10	-3
12/1	at DePaul	*	35:23	6-10	1-2	2-3	3	7	10	1	10	3	0	4	15	16
12/7	IOWA	*	33:45	3-7	2-5	3-4	1	6	7	2	6	5	0	4	11	23
12/10	PRAIRIE VIEW A&M	*	29:15	6-10	1-3	6-8	1	3	4	5	5	3	0	8	19	38
12/17	FLORIDA A&M	*	31:29	7-13	5-7	0-1	0	3	3	1	5	0	0	3	19	25
12/21	EASTERN ILLINOIS	*	33:20	6-12	1-4	3-3	0	6	6	1	7	1	0	4	16	30
12/31	NEW HAMPSHIRE	*	25:31	6-14	3-5	1-2	0	5	5	2	6	1	1	4	16	21
1/6	*at #11 Oklahoma	*	29:49	1-10	0-4	5-5	1	4	5	5	5	1	0	1	4	0
1/9	*#2 HOUSTON	*	35:00	4-9	1-3	5-9	1	3	4	0	5	4	0	1	14	1
1/13	*OKLAHOMA STATE		29:59	5-12	0-2	7-8	0	3	3	3	4	0	0	5	17	20
1/16	*at #20 BYU	*	29:05	4-12	1-2	0-0	2	2	4	1	5	2	1	3	9	-17
1/20	*at #19 TCU		-	-	-	-	-	-	-	-	-	-	-	-	-	-
1/24	*KANSAS STATE	*	33:49	2-10	0-2	4-5	1	2	3	3	6	5	0	1	8	8
1/27	*#7 KANSAS	*	30:51	3-9	2-5	2-4	1	2	3	2	8	1	0	1	10	6
2/3	*at #18 Baylor	*	30:57	3-7	0-1	2-4	2	1	3	3	3	0	0	5	8	-5
2/6	*at Texas	*	33:27	5-12	2-3	0-1	3	4	7	5	5	3	0	4	12	5
2/10	*TCU	*	22:19	3-7	1-3	0-0	1	1	2	4	6	3	0	0	7	12
2/13	*at Cincinnati	*	30:06	5-11	1-4	4-4	1	1	2	2	4	2	0	3	15	3
2/17	*TEXAS TECH	*	25:58	3-8	0-2	4-5	1	3	4	3	4	2	0	2	10	2
2/19	*at #2 Houston	*	33:51	1-8	0-1	2-3	0	3	3	5	4	6	0	1	4	-3
2/24	*WEST VIRGINIA	*	31:22	4-9	2-2	4-7	3	1	4	1	6	4	0	2	14	7
2/28	*OKLAHOMA	*	32:06	2-13	0-3	4-4	0	3	3	5	0	0	0	5	8	6
3/2	*at UCF															
3/6	*BYU															
3/9	*at Kansas State															



PPG	RPG	APG	FG%	3FG%	FT%
2.1	1.9	0.1	.667	1.000	.583

PERSONAL BENCHMARKS

	Season	Career
Games	27	56
Double-Figure Rebounds	-	1
Consecutive Free Throws N	Vlade	2

2023-24 PLAYER TRENDS

Team Record w/10+ Points	1-0
Team Record w/20+ Points	-
Team Record w/10+ Rebounds	-

UPCOMING MILESTONES

- One Rebound from 125 in his career.
- 25 Minutes from 600 in his career.

BEST PERFORMANCES

- vs. Oklahoma: Had a career game off the bench, scoring a career-high 15 points and grabbing nine rebounds while going 7-of-7 from the floor.
- vs. No. 10 Baylor: In his Big 12 Tourney debut, Watson blocked three shots and grabbed four rebounds.
- vs. North Dakota: Had a career-high 10 rebounds, including six defensive, in a victory over the Fighting Hawks.
- vs. Milwaukee: Grabbed a then careerhigh eight rebounds, including five on the defensive glass.
- vs. IUPUI: Was 3-of-5 from the field, finishing with seven points and two rebounds in his Cyclone debut.

SEASON HIGHS

Points:	15 vs. Oklahoma (2/28/24)
FG:	7 vs. Oklahoma (2/28/24)
FGA:	7 vs. Oklahoma (2/28/24)
3FG:	1, twice
3FGA:	1, twice
FT:	2, twice
FTA:	2, six times
Off. Reb:	4, twice
Def. Reb:	5 vs. Oklahoma (2/28/24)
Reb:	9 vs. Oklahoma (2/28/24)
Assists:	1, three times
Blocks:	2 vs. TCU (2/10/24)
Steals:	2, twice
Minutes:	24:50 at No. 19 TCU (1/20/24)

CAREER HIGHS

Points:	15 vs. Oklahoma (2/28/24)
FG:	7 vs. Oklahoma (2/28/24)
FGA:	7 vs. Oklahoma (2/28/24)
3FG:	2 at No. 2 Kansas (1/14/23)
3FGA:	3 vs. North Dakota (11/30/22)
FT:	2, three times
FTA:	2, 11 times
Off. Reb:	4, three times
Def. Reb:	6 vs. North Dakota (11/30/22)
Reb:	10 vs. North Dakota (11/30/22)
Assists:	2, three times
Blocks:	3 vs. No. 10 Baylor (3/9/23)
Steals:	2, three times
Minutes:	24:50 at No. 19 TCU (1/20/24)


WATSON QUICK HITS

- Helped Totino-Grace to its first Minnesota AAA State Championship, beating De La Salle, 50-44, in the title game, where Watson had three blocked shots.
- Averaged 14.1 points, 6.9 rebounds and 4.1 blocked shots as a senior.
- Played in the Minnesota High School All-Star Game as a senior, where he teamed with former teammate Eli King.
- One of 10 finalists for the Minnesota Mr. Basketball award.
- Ranked as the 14th best recruit in Iowa State history by 247 Sports.

CAREER STATISTICS

				Field G	ioals	3-Poi	nt	F-Thr	ows		Rebo	ounds	5						Sco	ring
SEASON TE	MA	GP-GS	MIN/AVG	FG-FGA	FG%	3FG-3FGA	3FG%	FT-FTA	FT%	OFF	DEF	TOT	AVG	PF-FO	Α	то	BLK	STL	PTS	AVG
2022-23 low	vaSt	29-0	339/11.7	19-52	.365	4-19	.211	6-14	.429	27	47	74	2.6	33-0	10	16	15	9	48	1.7
2023-24 low	vaSt	27-0	236/8.7	24-36	.667	2-2	1.000	7-12	.583	20	30	50	1.9	24-0	3	6	12	9	57	2.1
TOTAL		56-0	575/10.3	43-88	.489	6-21	.286	13-26	.500	47	77	124	2.2	57-0	13	22	27	18	105	1.9

DATE	OPPONENT	GS	MIN	FG	ЗРТ	FT	0	D	TR	PF	AST	TO	BLK	STL	PTS	+/-
11/6	GREEN BAY		11:36	2-3	0-0	1-2	1	1	2	0	0	0	0	1	5	-1
11/9	LINDENWOOD		11:48	1-1	0-0	1-2	0	0	0	1	0	0	1	2	3	14
11/12	IDAHO STATE		12:52	1-3	0-0	0-0	1	4	5	1	1	0	1	0	2	17
11/19	GRAMBLING STATE		13:25	5-5	0-0	1-2	1	2	3	0	0	2	1	1	5	18
11/23	vs. VCU		:49	0-0	0-0	0-0	0	0	0	0	0	0	0	0	0	3
11/24	vs. Virginia Tech		7:29	0-0	0-0	0-0	0	1	1	1	0	0	0	0	0	-5
11/26	vs. #12 Texas A&M		:17	0-0	0-0	0-0	0	0	0	1	0	0	0	0	0	-3
12/1	at DePaul		-	-	-	-	-	-	-	-	-	-	-	-	-	-
12/7	IOWA		4:25	0-0	0-0	0-0	1	0	1	1	0	0	1	0	0	-2
12/10	PRAIRIE VIEW A&M		5:23	0-0	0-0	0-0	1	0	1	0	0	1	0	0	0	4
12/17	FLORIDA A&M		9:20	2-3	0-0	0-0	0	0	0	1	0	0	0	1	4	4
12/21	EASTERN ILLINOIS		3:10	0-0	0-0	0-0	1	0	1	0	0	0	0	0	0	-2
12/31	NEW HAMPSHIRE		1:38	0-0	0-0	0-0	0	0	0	1	0	0	0	0	0	-1
1/6	*at #11 Oklahoma		15:01	0-0	0-0	2-2	1	2	3	2	0	0	0	2	2	3
1/9	*#2 HOUSTON		7:43	0-1	0-0	0-0	0	0	0	1	1	0	0	0	0	-9
1/13	*OKLAHOMA STATE		9:22	0-1	0-0	0-0	0	4	4	1	0	0	1	0	0	-5
1/16	*at #20 BYU		11:56	1-2	1-1	0-2	1	1	2	1	0	0	1	0	3	-6
1/20	*at #19 TCU		24:50	2-6	0-0	2-2	4	2	6	2	1	0	1	1	6	14
1/24	*KANSAS STATE		8:12	0-0	0-0	0-0	2	1	3	0	0	1	0	0	0	0
1/27	*#7 KANSAS		10:19	0-0	0-0	0-0	1	3	4	3	0	0	1	1	0	-9
2/3	*at #18 Baylor		4:08	1-2	0-0	0-0	1	0	1	1	0	0	0	0	2	-4
2/6	*at Texas		6:50	1-1	0-0	0-0	0	1	1	2	0	0	1	0	2	0
2/10	*TCU		9:25	2-2	0-0	0-0	0	0	0	1	0	0	2	0	4	-7
2/13	*at Cincinnati		5:26	0-0	0-0	0-0	0	0	0	0	0	0	0	0	0	-1
2/17	*TEXAS TECH		6:48	2-2	0-0	0-0	0	3	3	1	0	0	0	0	4	-2
2/19	*at #2 Houston		6:30	0-0	0-0	0-0	0	0	0	0	0	1	0	0	0	0
2/24	*WEST VIRGINIA		3:58	0-0	0-0	0-0	0	0	0	0	0	1	1	0	0	2
2/28	*OKLAHOMA		23:18	7-7	1-1	0-0	4	5	9	2	0	0	0	0	15	19
3/2	*at UCF															
3/6	*BYU															
3/9	*at Kansas State															



PPG	RPG	APG	FG%	3FG%	FT%
10.3	2.9	2.0	.401	.336	.805

PERSONAL BENCHMARKS

	Season	Career
Games	28	87 (28*)
Starts	1	32 (1*)
Double-Figure Points	17	43 (17*)
20+ points	1	11 (1*)
30+ points	-	2 (0*)
5+ Assists	3	9 (3*)
4+ 3-Pointers Made	2	11 (2*)
*at ISH		

Consecutive Games Started	-
Consecutive Games w/10+ points	11
Consecutive Games w/20+ points	-
Consecutive Games with a 3-pointer	7
Consecutive Free Throws Made	7

2023-24 PLAYER TRENDS

Team Record w/10+ Points	14-3
Team Record w/20+ Points	1-0
Team Record When Makes 3-Pointer	17-5

UPCOMING MILESTONES

- Three Free Throws from 100 in his career.
- Six Field Goals from 300 in his career.

BEST PERFORMANCES

- vs. Kansas State: Went for 18 points on three 3-pointers and perfect on five trips to the charity stripe.
- at No. 19 TCU: In his first start at ISU, he tallied 17 points and seven steals in the win.
- vs. Prairie View AGM: Had a season-high 22 points, while connecting on a career-high six 3-pointers.
- vs. St. Bonaventure: Scored a career-high 32 points, capping a four-game stretch with at least 22 points in each game.
- at Western Michigan: Tallied his second career game with at least 30 points, going 10of-21 from the field and 5-of-11 from deep.

SEASON HIGHS

Points:	22 vs. Prairie View A&M (12/10/23)
FG:	7 vs. Prairie View A&M (12/10/23)
FGA:	14 vs. West Virginia (2/24/24)
3FG:	6 vs. Prairie View A&M (12/10/23)
3FGA:	9, three times
FT:	5, twice
FTA:	6 at No. 18 Baylor (2/3/24)
Off. Reb:	3 vs. No. 12 Texas A&M (11/26/23)
Def. Reb:	6 vs. New Hampshire (12/31/23)
Reb:	6 vs. New Hampshire (12/31/23)
Assists:	5, three times
Blocks:	1 vs. Iowa (12/7/23)
Steals:	7 at No. 19 TCU (1/20/24)
Minutes:	33:24 at No. 19 TCU (1/20/24)

CAREER HIGHS

Points:	32 vs. St. Bonaventure (12/3/22)
FG:	13 vs. St. Bonaventure (12/3/22)
FGA:	22 vs. St. Bonaventure (12/3/22)
3FG:	6 vs. Prairie View A&M (12/10/23)
3FGA:	12 at Ball State (1/24/23)
FT:	6 vs. Eastern Michigan (2/7/23)
FTA:	7 vs. Eastern Michigan (2/7/23)
Off. Reb:	4 at Central Michigan (1/14/23)
Def. Reb:	9 vs. Ohio (1/3/23)
Reb:	9 vs. Ohio (1/3/23)
Assists:	8, twice
Blocks:	2 vs. Park Point (11/29/21)
Steals:	7 at No. 19 TCU (1/20/24)
Minutes:	41 at Central Michigan (1/14/23)


JONES QUICK HITS

- Earned All-MAC Third Team honors last season at Buffalo.
- Averaged 15.0 points per game last season, leading the Bulls in scoring while also averaging 4.8 rebounds and 3.0 assists.
- Led Cretin-Derham Hall High School to the Minnesota Class 4A State Title his senior year.
- Played his first year collegiately at Indian Hills C.C. in Ottumwa, Iowa, where he earned second team all-region honors.

CAREER STATISTICS

				Field Goals		3-Poi	3-Point		F-Throws		Rebounds							Scoring		
SEASON	I TEAM	GP-GS	MIN/AVG	FG-FGA	FG%	3FG-3FGA	3FG%	FT-FTA	FT%	OFF	DEF	TOT	AVG	PF-FO	Α	то	BLK	STL	PTS	AVG
2021-22	UB	28-0	339/12.1	24-70	.343	16-44	.364	7-12	.583	8	43	51	1.8	25-0	35	18	5	14	71	2.5
2022-23	UB	31-31	975/31.5	167-407	.410	75-209	.359	57-73	.781	29	121	150	4.8	70-1	93	33	4	43	466	15.0
2023-24	lowaSt	28-1	739/26.4	103-257	.401	50-149	.336	33-41	.805	8	73	81	2.9	46-0	57	19	1	46	289	10.3
TOTAL F	OR IowaSt	28-1	739/26.4	103-257	.401	50-149	.336	33-41	.805	8	73	81	2.9	46-0	57	19	1	46	289	10.3
TO	TAL	87-32	2053/23.6	294-734	.401	141-402	.351	97-126	.770	45	237	282	3.2	141-1	185	70	10	103	826	9.5

DATE	OPPONENT	GS	MIN	FG	3PT	FT	0	D	TR	PF	AST	TO	BLK	STL	PTS	+/-
11/6	GREEN BAY		20:29	2-9	0-5	0-1	0	2	2	2	1	0	0	2	3	9
11/9	LINDENWOOD		24:25	3-12	1-6	2-2	1	4	5	1	4	1	0	5	9	37
11/12	IDAHO STATE		28:11	5-11	2-6	2-2	0	3	3	2	2	1	0	1	14	23
11/19	GRAMBLING STATE		24:53	5-8	3-6	1-2	0	4	4	2	5	0	0	3	14	44
11/23	vs. VCU		27:40	1-9	0-3	2-4	1	2	3	3	4	0	0	0	4	9
11/24	vs. Virginia Tech		25:49	1-8	1-7	0-0	0	2	2	2	5	0	0	1	3	-11
11/26	vs. #12 Texas A&M		21:21	5-13	2-9	0-0	3	2	5	2	1	3	0	0	12	1
12/1	at DePaul		14:37	2-3	2-2	0-0	0	3	3	0	0	1	0	0	6	-7
12/7	IOWA		14:37	2-5	0-2	0-1	0	4	4	1	1	1	1	1	4	10
12/10	PRAIRIE VIEW A&M		29:19	7-11	6-8	2-2	0	4	4	2	2	1	0	3	22	47
12/17	FLORIDA A&M		26:07	3-4	1-2	2-2	0	3	3	2	5	0	0	4	9	24
12/21	EASTERN ILLINOIS		30:57	6-11	5-9	1-1	0	3	3	2	1	0	0	1	18	33
12/31	NEW HAMPSHIRE		26:30	4-13	2-7	0-0	0	6	6	1	0	2	0	3	10	-5
1/6	*at #11 Oklahoma		25:54	3-7	1-2	0-0	0	1	1	2	0	0	0	1	7	-15
1/9	*#2 HOUSTON		16:24	0-3	0-2	0-0	0	1	1	2	3	0	0	1	0	6
1/13	*OKLAHOMA STATE		30:28	1-5	0-3	0-0	0	2	2	1	5	1	0	3	2	17
1/16	*at #20 BYU		23:19	1-4	1-2	0-0	0	2	2	4	3	1	0	0	3	-8
1/20	*at #19 TCU	*	33:24	6-12	2-7	3-4	1	1	2	2	4	1	0	7	17	-4
1/24	*KANSAS STATE		28:26	5-12	3-8	5-5	0	2	2	2	1	2	0	2	18	10
1/27	*#7 KANSAS		26:18	5-12	3-8	2-3	0	1	1	2	3	0	0	1	15	-4
2/3	*at #18 Baylor		28:45	3-8	0-3	5-6	1	2	3	1	1	0	0	1	11	-4
2/6	*at Texas		29:57	4-10	1-5	5-5	0	1	1	1	0	1	0	0	11	5
2/10	*TCU		29:39	5-9	3-5	0-0	0	2	2	1	3	0	0	5	13	6
2/13	*at Cincinnati		30:33	6-10	3-6	0-0	0	4	4	2	1	0	0	1	15	-5
2/17	*TEXAS TECH		29:59	4-11	2-6	2-2	1	2	3	2	2	0	0	0	12	-1
2/19	*at #2 Houston		29:01	4-10	3-5	5-5	0	3	3	1	2	0	0	0	13	-3
2/24	*WEST VIRGINIA		33:07	5-14	2-9	0-0	0	4	4	1	1	3	0	2	12	8
2/28	*OKLAHOMA		29:00	5-13	1-6	0-0	0	3	3	0	0	0	0	1	11	14
3/2	*at UCF															
3/6	*BYU															
3/9	*at Kansas State															



PPG	RPG	APG	FG%	3FG%	FT%
13.9	4.5	4.2	.452	.337	.709

PERSONAL BENCHMARKS

	Season	Career
Games	28	91 (28*)
Starts	28	61 (28*)
Double-Figure Points	20	39 (20*)
20+ Points	7	9 (7*)
Double-Figure Rebounds	3	4 (3*)
*at ISU		

Consecutive Games Started	28
Consecutive Games w/10+ points	-
Consecutive Games w/20+ points	-
Consecutive Games with a 3-pointer	1
Consecutive Free Throws Made	_

2023-24 PLAYER TRENDS

leam Record w/1U+ Points	16-4
Team Record w/20+ Points	6-1
Team Record w/10+ Rebounds	3-0

UPCOMING MILESTONES

■ 12 Points from 400 this season.

BEST PERFORMANCES

- vs. Texas Tech: Turned in his seventh 20-plus point game of the year with 24, while adding eight rebounds and five assists.
- at No. 18 Baylor: Hit a career-high five 3-pointers, as he tallied 24 points.
- vs. New Hampshire: Recorded the eighth triple-double in ISU history with 10 points, 10 rebounds and 11 assists.
- vs. Iowa: Tied his career-high with 25 points, while adding six assists, five rebounds and three steals.
- vs. Green Bay: Went for 17 points, three rebounds, two assists and two steals in his Cyclone debut.
- vs. Washington State: Tallied a career-high 25 points, going 10-of-15 from the field.

SEASON HIGHS

Points:	25 vs. Iowa (12/7/23)
FG:	8, four times
FGA:	16, twice
3FG:	5 at No. 18 Baylor (2/3/24)
3FGA:	7 vs. Texas Tech (2/17/24)
FT:	12 vs. VCU (11/23/23)
FTA:	15 vs. VCU (11/23/23)
Off. Reb:	4, twice
Def. Reb:	10 vs. Kansas State (1/24/24)
Reb:	13 vs. Kansas State (1/24/24)
Assists:	11 vs. New Hampshire (12/31/23)
Blocks:	1, twice
Steals:	4, twice
Minutes:	37:26 vs. Oklahoma (2/28/24)

CAREER HIGHS

Points:	25, twice
FG:	10 vs. Washington State (12/10/22)
FGA:	16 vs. Iowa (12/7/23)
3FG:	5 at No. 18 Baylor (2/3/24)
3FGA:	7 vs. Texas Tech (2/17/24)
FT:	12 vs. VCU (11/23/23)
FTA:	15 vs. VCU (11/23/23)
Off. Reb:	4 vs. VCU (11/23/23)
Def. Reb:	10 vs. Kansas State (1/24/24)
Reb:	13 vs. Kansas State (1/24/24)
Assists:	11 vs. New Hampshire (12/31/23)
Blocks:	1, nine times
Steals:	4, six times
Minutes:	37:26 vs. Oklahoma (2/28/24)

GILBERT QUICK HITS

- Named the Big 12 Newcomer of the Week (Dec. 11) following back-to-back 20-plus point games against Iowa and Prairie View A&M.
- Started 29 games for UNLV last season, ranking second on the team in scoring with 11.4 points per game.
- As a freshman at UNLV, led the Runnin' Rebels with 1.2 steals per game, ranking ninth in the Mountain West.
- Brother, Kendrick, also played basketball at UNLV.
- Helped Vashon High School to the state championship his senior season, averaging 13.2 points per game and shooting 55.5 percent.

CAREER STATISTICS

					Field Goals		3-Point		F-Throws		Rebounds							Scoring		
SEASON	TEAM	GP-GS	MIN/AVG	FG-FGA	FG%	3FG-3FGA	3FG%	FT-FTA	FT%	OFF	DEF	TOT	AVG	PF-FO	Α	то	BLK	STL	PTS	AVG
2021-22	UNLV	32-4	459/14.3	28-82	.341	7-25	.280	20-29	.690	28	47	75	2.3	66-1	53	42	4	38	83	2.6
2022-23	UNLV	31-29	852/27.5	122-263	.464	28-73	.384	81-104	.779	29	90	119	3.8	61-1	98	87	3	52	353	11.4
2023-24	IowaSt	28-28	856/30.6	126-279	.452	29-86	.337	107-151	.709	27	100	127	4.5	64-1	117	74	2	47	388	13.9
TOTAL FOI	R IowaSt	28-28	856/30.6	126-279	.452	29-86	.337	107-151	.709	27	100	127	4.5	64-1	117	74	2	47	388	13.9
TOT	AL	91-61	2167/23.8	276-624	.442	64-184	.348	208-284	.732	84	237	321	3.5	191-3	268	203	9	137	824	9.1

DATE	OPPONENT	GS	MIN	FG	3PT	FT	0	D	TR	PF	AST	TO	BLK	STL	PTS	+/-
11/6	GREEN BAY	*	26:57	6-13	0-1	5-6	0	3	3	1	2	0	0	2	17	40
11/9	LINDENWOOD	*	27:21	4-6	1-1	3-4	0	2	2	2	3	0	0	2	12	40
11/12	IDAHO STATE	*	23:03	6-9	0-1	4-5	0	6	6	4	2	4	0	1	16	20
11/19	GRAMBLING STATE	*	26:56	4-7	0-1	5-5	0	5	5	1	5	4	0	5	13	38
11/23	vs. VCU	*	29:43	5-12	0-1	12-15	4	6	10	3	2	2	0	1	22	9
11/24	vs. Virginia Tech	*	30:21	1-6	0-4	1-6	0	3	3	4	4	2	0	5	3	-4
11/26	vs. #12 Texas A&M	*	32:45	4-11	2-4	4-4	0	2	2	1	7	6	0	3	14	-6
12/1	at DePaul	*	33:44	8-14	2-5	3-6	1	2	3	2	7	1	0	3	21	21
12/7	IOWA	*	36:06	8-16	3-3	6-8	1	4	5	2	6	3	0	3	25	23
12/10	PRAIRIE VIEW A&M	*	32:53	6-11	0-2	8-10	4	4	8	2	8	8	0	0	20	32
12/17	FLORIDA A&M	*	26:01	2-7	0-3	6-11	0	2	2	0	5	2	1	4	10	25
12/21	EASTERN ILLINOIS	*	26:42	1-3	1-2	1-2	0	2	2	4	5	1	0	0	4	20
12/31	NEW HAMPSHIRE	*	30:36	4-10	0-4	2-4	2	8	10	2	11	4	0	4	10	24
1/6	*at #11 Oklahoma	*	25:27	3-5	0-1	0-0	0	1	1	5	3	3	0	0	6	6
1/9	*#2 HOUSTON	*	30:18	2-8	0-2	4-4	0	3	3	2	4	3	0	0	8	10
1/13	*OKLAHOMA STATE	*	20:00	3-7	0-2	0-0	0	1	1	3	5	2	0	1	6	5
1/16	*at #20 BYU	*	30:42	6-15	0-3	4-4	1	3	4	2	1	4	1	0	16	-15
1/20	*at #19 TCU	*	36:49	8-15	2-6	2-4	1	3	4	1	4	3	0	2	20	12
1/24	*KANSAS STATE	*	34:31	4-9	1-3	6-7	3	10	13	1	1	3	0	3	15	12
1/27	*#7 KANSAS	*	34:02	6-10	2-5	2-4	0	6	6	3	3	3	0	5	16	6
2/3	*at #18 Baylor	*	33:52	7-12	5-6	5-8	2	2	4	3	2	4	0	2	24	-6
2/6	*at Texas	*	30:21	2-8	0-3	4-4	2	5	7	3	5	0	0	1	8	4
2/10	*TCU	*	32:28	2-7	1-4	8-9	0	4	4	1	7	4	0	1	13	15
2/13	*at Cincinnati	*	35:21	5-13	1-3	1-2	2	1	3	1	2	3	0	1	12	10
2/17	*TEXAS TECH	*	35:07	8-16	4-7	4-6	2	6	8	2	5	0	0	1	24	3
2/19	*at #2 Houston	*	32:00	6-10	3-4	2-5	1	3	4	4	5	4	0	0	17	-5
2/24	*WEST VIRGINIA	*	24:51	3-8	0-2	2-2	0	1	1	4	2	0	0	3	8	-8
2/28	*OKLAHOMA	*	37:26	2-11	1-3	3-6	1	2	3	1	7	1	0	3	8	13
3/2	*at UCF															
3/6	*BYU															
3/9	*at Kansas State															



PPG	RPG	APG	FG%	3FG%	FT%
1.5	1.5	0.3	.400	.000	1.000

PERSONAL BENCHMARKS

	Season	Career
Games	4	4
Starts	-	-
Double-Figure Points	-	-
20+ points	-	-
Double-Figure Rebounds	-	-
Double-Doubles	-	-
4+ Blocks	-	-
Consecutive Games Starte	ed	-
Consecutive Games w/10+	points	-
Consecutive Games w/20+	points	-
Consecutive Games w/a bl	ock	-

2023-24 PLAYER TRENDS

Team Record w/10+ Points	-
Team Record w/20+ Points	-
Team Record w/10+ Rebounds	-

UPCOMING MILESTONES

-

BEST PERFORMANCES

- vs. Lindenwood: Scored a career-high four points and had a blocked shot.
- vs. Green Bay: Grabbed three rebounds in his collegiate debut.

CAREER HIGHS

Points:	4 vs. Lindenwood (11/9/23)
FG:	2 vs. Lindenwood (11/9/23)
FGA:	2, twice
3FG:	-
3FGA:	-
FT:	2 vs. Green Bay (11/6/23)
FTA:	2 vs. Green Bay (11/6/23)
Off. Reb:	2 vs. Green Bay (11/6/23)
Def. Reb:	2 vs. Grambling State (11/19/23)
Reb:	3 vs. Green Bay (11/6/23)
Assists:	1 vs. Idaho State (11/12/23)
Blocks:	1 vs. Lindenwood (11/9/23)
Steals:	-
Minutes:	7:25 vs. Grambling State (11/19/23)


FISH QUICK HITS

- Had surgery on his left shoulder on Dec. 26 and will miss the remainder of the season.
- Helped Staley High School to a 24-2 record as a senior, including an undefeated record in conference play.
- Scored over 1,000 points in his high school career.
- On the AAU circuit, he teamed with Omaha Biliew on MoKan Elite, helping them to the Peach Jam title.
- In the championship game of the Peach Jam, Fish scored a team-high 13 points.
- Has a twin brother.

CAREER STATISTICS

			Field G	ioals	3-Point		F-Th		Rebo		Scoring								
SEASON TE	AM GP-GS	MIN/AVG	FG-FGA	FG%	3FG-3FGA	3FG%	FT-FTA	FT%	OFF	DEF	тот	AVG	PF-FO	Α	то	BLK	STL	PTS	AVG
2023-24 low	aSt 4-0	18/4.6	2-5	.400	0-0	.000	2-2	1.000	3	3	6	1.5	4-0	1	1	1	0	6	1.5
TOTAL	4-0	18/4.6	2-5	.400	0-0	.000	2-2	1.000	3	3	6	1.5	4-0	1	1	1	0	6	1.5

DATE	OPPONENT	GS	MIN	FG	ЗРТ	FT	0	D	TR	PF	AST	TO	BLK	STL	PTS	+/-
11/6	GREEN BAY		4:24	0-1	0-0	2-2	2	1	3	2	0	0	0	0	2	-2
11/9	LINDENWOOD		5:06	2-2	0-0	0-0	1	0	1	2	0	1	1	0	4	6
11/12	IDAHO STATE		1:18	0-0	0-0	0-0	0	0	0	0	1	0	0	0	0	1
11/19	GRAMBLING STATE		7:25	0-2	0-0	0-0	0	2	2	0	0	0	0	0	0	1
11/23	vs. VCU		-	-	-	-	-	-	-	-	-	-	-	-	-	-
11/24	vs. Virginia Tech		-	-	-	-	-	-	-	-	-	-	-	-	-	-
11/26	vs. #12 Texas A&M		-	-	-	-	-	-	-	-	-	-	-	-	-	-
12/1	at DePaul		-	-	-	-	-	-	-	-	-	-	-	-	-	-
12/7	IOWA		-	-	-	-	-	-	-	-	-	-	-	-	-	-
12/10	PRAIRIE VIEW A&M		-	-	-	-	-	-	-	-	-	-	-	-	-	-
12/17	FLORIDA A&M		-	-	-	-	-	-	-	-	-	-	-	-	-	-
12/21	EASTERN ILLINOIS		-	-	-	-	-	-	-	-	-	-	-	-	-	-
12/31	NEW HAMPSHIRE		-	-	-	-	-	-	-	-	-	-	-	-	-	-
1/6	*at #11 Oklahoma		-	-	-	-	-	-	-	-	-	-	-	-	-	-
1/9	*#2 HOUSTON		-	-	-	-	-	-	-	-	-	-	-	-	-	-
1/13	*OKLAHOMA STATE		-	-	-	-	-	-	-	-	-	-	-	-	-	-
1/16	*at #20 BYU		-	-	-	-	-	-	-	-	-	-	-	-	-	-
1/20	*at #19 TCU		-	-	-	-	-	-	-	-	-	-	-	-	-	-
1/24	*KANSAS STATE		-	-	-	-	-	-	-	-	-	-	-	-	-	-
1/27	*#7 KANSAS		-	-	-	-	-	-	-	-	-	-	-	-	-	-
2/3	*at #18 Baylor		-	-	-	-	-	-	-	-	-	-	-	-	-	-
2/6	*at Texas		-	-	-	-	-	-	-	-	-	-	-	-	-	-
2/10	*TCU		-	-	-	-	-	-	-	-	-	-	-	-	-	-
2/13	*at Cincinnati		-	-	-	-	-	-	-	-	-	-	-	-	-	-
2/17	*TEXAS TECH		-	-	-	-	-	-	-	-	-	-	-	-	-	-
2/19	*at #2 Houston		-	-	-	-	-	-	-	-	-	-	-	-	-	-
2/24	*WEST VIRGINIA		-	-	-	-	-	-	-	-	-	-	-	-	-	-
2/28	*OKLAHOMA		-	-	-	-	-	-	-	-	-	-	-	-	-	-
3/2	*at UCF															
3/6	*BYU															
3/9	*at Kansas State															



PPG	RPG	APG	FG%	3FG%	FT%
8.3	4.6	1.0	.623	-	.506

PERSONAL BENCHMARKS

	Season	Career
Games	28	141 (95*)
Starts	25	75 (38*)
Double-Figure Points	8	36 (18*)
20+ points	-	2 (0*)
Double-Figure Rebounds	-	3 (1*)
Double-Doubles	-	3 (1*)
4+ Blocks	-	1 (0*)
*at ISU		

Consecutive Games Started	25
Consecutive Games w/10+ points	-
Consecutive Games w/20+ points	-
Consecutive Games w/a block	1

2023-24 PLAYER TRENDS

Team Record w/10+ Points	7-1
Team Record w/20+ Points	-
Team Record w/10+ Rehounds	_

UPCOMING MILESTONES

- Five Field Goals from 400 in his career.
- Five Games Played from 100 at ISU.

BEST PERFORMANCES

- vs. Eastern Illinois: Scored 16 points, while adding six rebounds and two blocked shots.
- vs. Iowa: Tallied 18 points and six rebounds in the victory.
- vs. VCU: Was 6-of-7 from the field with 12 points and five rebounds.
- at Iowa: Turned in his first double-double at Iowa State with 11 points and 10 rebounds.
- at Kansas State: Was 4-for-4 and finished with eight points off the bench, while also pulling down four boards.
- vs. Regis: Scored a career-high 23 points while at Denver.

SEASON HIGHS

Points:	18 vs. Iowa (12/7/23)
FG:	6, five times
FGA:	11 at Texas (2/6/24)
3FG:	-
3FGA:	-
FT:	6 vs. Iowa (12/7/23)
FTA:	10, twice
Off. Reb:	6 at No. 18 Baylor (2/3/24)
Def. Reb:	5, twice
Reb:	8, twice
Assists:	3, three times
Blocks:	3 vs. Grambling State (11/19/23)
Steals:	3, three times
Minutes:	30:59 vs. VCU (11/23/23)

CAREER HIGHS

FGA: 19 vs. Regis (11/28/20) 3FG: - 3FGA: - FT: 7 at South Dakota (1/5/20) FTA: 11 at South Dakota (1/5/20) Off. Reb: 6, twice Def. Reb: 9 vs. Omaha (2/27/21) Reb: 11 vs. South Dakota State (1/8/20)	Points:	23 vs. Regis (11/28/20)
3FG: - 3FGA: - FT: 7 at South Dakota (1/5/20) FTA: 11 at South Dakota (1/5/20) Off. Reb: 6, twice Def. Reb: 9 vs. Omaha (2/27/21) Reb: 11 vs. South Dakota State (1/8/20)	FG:	10, twice
3FGA: - FT: 7 at South Dakota (1/5/20) FTA: 11 at South Dakota (1/5/20) Off. Reb: 6, twice Def. Reb: 9 vs. Omaha (2/27/21) Reb: 11 vs. South Dakota State (1/8/20)	FGA:	19 vs. Regis (11/28/20)
FT: 7 at South Dakota (1/5/20) FTA: 11 at South Dakota (1/5/20) Off. Reb: 6, twice Def. Reb: 9 vs. Omaha (2/27/21) Reb: 11 vs. South Dakota State (1/8/20)	3FG:	-
FTA: 11 at South Dakota (1/5/20) Off. Reb: 6, twice Def. Reb: 9 vs. Omaha (2/27/21) Reb: 11 vs. South Dakota State (1/8/20)	3FGA:	-
Off. Reb: 6, twice Def. Reb: 9 vs. Omaha (2/27/21) Reb: 11 vs. South Dakota State (1/8/20)	FT:	7 at South Dakota (1/5/20)
Def. Reb: 9 vs. Omaha (2/27/21) Reb: 11 vs. South Dakota State (1/8/20)	FTA:	11 at South Dakota (1/5/20)
Reb: 11 vs. South Dakota State (1/8/20)	Off. Reb:	6, twice
	Def. Reb:	9 vs. Omaha (2/27/21)
Assists: 5, twice	Reb:	11 vs. South Dakota State (1/8/20)
	Assists:	5, twice
Blocks: 5 vs. Omaha (2/27/21)	Blocks:	5 vs. Omaha (2/27/21)
Steals: 3, four times	Steals:	3, four times
Minutes: 35 vs. North Dakota State (3/7/20)	Minutes:	35 vs. North Dakota State (3/7/20)

JONES QUICK HITS

- Transfer from Denver where he played in 46 games and made 37 starts.
- Brings a burst of energy to the floor, earning him the nickname "Big Rob Energy."
- Motor. Enthusiasm. Ability to run the floor ... Jones excels in those areas and is a physical defensive presence that proved during the recruiting process that his top priority was impacting a winning culture.
- Connected on nearly 57 percent of his field goal attempts at Denver.
- Son of Kenderick and Laura Jones.

CAREER STATISTICS

				Field G	oals	3-Point		F-Throws			Rebo	unds			Scoring					
SEASON	TEAM	GP-GS	MIN/AVG	FG-FGA	FG%	3FG-3FGA	3FG%	FT-FTA	FT%	OFF	DEF	TOT	AVG	PF-FO	Α	то	BLK	STL	PTS	AVG
2019-20	Denver	31-23	734/23.7	118-204	.578	0-0	.000	44-101	.436	56	91	147	4.7	88-2	25	57	11	25	280	9.0
2020-21	Denver	15-14	316/21.1	56-104	.538	0-0	.000	24-42	.571	20	55	75	5.0	48-5	7	27	14	9	136	9.1
2021-22	IowaSt	34-9	423/12.4	44-88	.500	0-0	.000	11-37	.297	34	49	83	2.4	60-2	28	26	15	13	99	2.9
2022-23	IowaSt	33-4	563/17.0	81-172	.471	0-0	.000	25-62	.403	58	69	127	3.8	89-2	29	45	12	22	187	5.7
2023-24	IowaSt	28-25	626/22.3	96-154	.623	0-0	.000	40-79	.506	70	58	128	4.6	62-2	28	30	25	32	232	8.3
TOTAL FO	TOTAL FOR lowaSt 95-38 1611/		1611/17.0	221-414	.534	0-0	.000	76-178	.427	162	176	338	3.6	211-6	85	101	52	67	518	5.5
тот	AL	141-75	2662/18.9	395-722	.547	0-0	.000	144-321	.449	238	322	560	4.0	347-13	117	185	77	101	934	6.6

DATE	OPPONENT	GS		FG	3PT	FT	0	D	TR	PF	AST	TO	BLK	STL	PTS	+/-
11/6	GREEN BAY		14:42	4-4	0-0	0-3	3	2	5	0	2	0	0	1	8	16
11/9	LINDENWOOD		15:59	4-5	0-0	4-4	1	3	4	1	1	0	1	1	12	27
11/12	IDAHO STATE		19:03	3-5	0-0	2-5	3	1	4	4	1	1	1	3	8	21
11/19	GRAMBLING STATE	*	21:25	2-3	0-0	1-2	0	3	3	1	0	1	3	2	5	40
11/23	vs. VCU	*	30:59	6-7	0-0	0-2	4	1	5	1	1	1	1	1	12	9
11/24	vs. Virginia Tech	*	23:14	2-3	0-0	1-2	3	4	7	1	0	1	1	0	5	1
11/26	vs. #12 Texas A&M	*	30:52	3-5	0-0	3-4	3	5	8	3	0	0	1	2	9	-8
12/1	at DePaul	*	20:10	6-10	0-0	0-0	1	1	2	5	1	0	0	0	12	21
12/7	IOWA	*	27:52	6-6	0-0	6-10	4	2	6	1	2	0	1	2	18	26
12/10	PRAIRIE VIEW A&M	*	24:34	3-5	0-0	0-0	3	5	8	0	1	5	2	0	6	24
12/17	FLORIDA A&M	*	22:47	2-5	0-0	1-2	1	2	3	3	1	1	1	1	5	19
12/21	EASTERN ILLINOIS	*	30:05	7-9	0-0	2-3	2	4	6	1	1	4	2	0	16	34
12/31	NEW HAMPSHIRE	*	21:14	2-5	0-0	2-3	3	0	3	2	1	5	0	1	6	21
1/6	*at #11 Oklahoma	*	22:01	6-10	0-0	0-0	4	3	7	0	0	2	0	1	12	-5
1/9	*#2 HOUSTON	*	25:31	1-4	0-0	4-4	2	1	3	1	0	5	0	1	6	0
1/13	*OKLAHOMA STATE	*	21:50	3-5	0-0	0-0	3	1	4	2	0	0	0	0	6	10
1/16	*at #20 BYU	*	19:36	3-5	0-0	3-8	0	3	3	2	1	0	0	0	9	-17
1/20	*at #19 TCU	*	13:30	2-3	0-0	0-0	1	0	1	4	1	1	2	0	4	-4
1/24	*KANSAS STATE	*	24:18	3-3	0-0	2-8	1	1	2	2	2	0	1	1	8	7
1/27	*#7 KANSAS	*	18:30	2-3	0-0	1-2	3	1	4	3	0	0	2	0	5	-4
2/3	*at #18 Baylor	*	18:58	2-5	0-0	4-10	6	1	7	3	0	3	1	3	8	-1
2/6	*at Texas	*	23:02	3-11	0-0	0-0	3	1	4	2	3	1	0	1	6	0
2/10	*TCU	*	25:22	4-7	0-0	0-0	2	1	3	3	3	5	2	2	8	12
2/13	*at Cincinnati	*	22:12	6-7	0-0	0-0	3	3	6	3	1	2	0	1	12	2
2/17	*TEXAS TECH	*	25:20	5-6	0-0	0-0	3	4	7	4	1	0	1	2	10	3
2/19	*at #2 Houston	*	25:03	3-6	0-0	1-2	3	0	3	4	3	2	1	5	7	-4
2/24	*WEST VIRGINIA	*	21:34	2-3	0-0	2-3	2	2	4	1	0	0	0	3	6	2
2/28	*OKLAHOMA	*	16:06	1-4	0-0	1-2	3	3	6	5	1	5	1	1	3	1
3/2	*at UCF															
3/6	*BYU															
3/9	*at Kansas State															



PPG	RPG	APG	FG%	3FG%	FT%
0.6	0.1	0.0	.333	.500	1.000

PERSONAL BENCHMARKS

	Season	Career
Games	9	9

2023-24 PLAYER TRENDS

Team Record w/10+ Points	-
Team Record w/20+ Points	-
Team Record w/10+ Rebounds	-

UPCOMING MILESTONES

-

BEST PERFORMANCES

- vs. Eastern Illinois: Hit his first field goal at ISU, connecting on 1-of-2 3-point attempts.
- vs. Prairie View A&M: Notched a career-high two steals in the victory.
- vs. Grambling State: Scored his first points as a Cyclone, going 2-for-2 at the free throw line while adding a steal.

CAREER HIGHS

Points:	3 vs. Eastern Illinois (12/21/23)
FG:	1 vs. Eastern Illinois (12/21/23)
FGA:	2 vs. Eastern Illinois (12/21/23)
3FG:	1 vs. Eastern Illinois (12/21/23)
3FGA:	2 vs. Eastern Illinois (12/21/23)
FT:	2 vs. Grambling State (11/19/23)
FTA:	2 vs. Grambling State (11/19/23)
Off. Reb:	-
Def. Reb:	1 vs. Lindenwood (11/9/23)
Reb:	1 vs. Lindenwood (11/9/23)
Assists:	-
Blocks:	-
Steals:	2 vs. Prairie View A&M (12/10/23)
Minutes:	3:10 vs. Eastern Illinois (12/21/23)

KELDERMAN QUICK HITS

- Started all 51 games his junior and senior seasons at Northwest High School.
- Led the Wolves to the Iowa State Tournament both years, advancing to the championship game as a senior.
- Was second on the team in scoring at 16.7 points per game, while also averaging 5.8 assists, 3.4 rebounds and 1.5 steals per game.
- His two sisters, Peyton and Lindsey, play basketball at Northwest Missouri State.

CAREER STATISTICS

			Field Goals		3-Point		F-Thr	1	Rebo	5						Scoring			
SEASON TEAM	GP-GS	MIN/AVG	FG-FGA	FG%	3FG-3FGA	3FG%	FT-FTA	FT%	OFF	DEF	тот	AVG	PF-FO	Α	то	BLK	STL	PTS	AVG
2023-24 IowaSt	9-0	18/2.0	1-3	.333	1-2	.500	2-2	1.000	0	1	1	0.1	0-0	0	0	0	3	5	0.6
TOTAL	9-0	18/2.0	1-3	.333	1-2	.500	2-2	1.000	0	1	1	0.1	0-0	0	0	0	3	5	0.6

DATE 0	OPPONENT	GS	MIN	FG	ЗРТ	FT	n	п	TR	PF	AST	то	BLK	STL	PTS	+/-
	GREEN BAY	-	2:15	N-1	0-0	0-0	n	n	U	'n	n	n	U	U	n	-2
, _	LINDENWOOD		1:33	0-0	0-0	n-n	0	1	1	0	0	0	0	n	n	2
	IDAHO STATE		0:12	0-0	0-0	0-0	n	ñ	ñ	n	n	n	n	n	n	n
,	GRAMBLING STATE		2:55	0-0	0-0	5-5	0	0	0	0	0	0	0	1	5	0
11/23 v	vs. VCU		-	-	-	-	-	-	-	-	-	-	-	-	-	-
11/24 V	vs. Virginia Tech		-	-	-	-	-	-	-	-	-	-	-	-	-	-
	vs. #12 Texas A&M		-	-	-	-	-	-	-	-	-	-	-	-	-	-
12/1 a	at DePaul		-	-	-	-	-	-	-	-	-	-	-	-	-	-
12/7 I	IOWA		-	-	-	-	-	-	-	-	-	-	-	-	-	-
12/10 F	PRAIRIE VIEW A&M		3:00	0-0	0-0	0-0	0	0	0	0	0	0	0	2	0	7
12/17 F	FLORIDA A&M		2:14	0-0	0-0	0-0	0	0	0	0	0	0	0	0	0	1
12/21 E	EASTERN ILLINOIS		3:10	1-2	1-2	0-0	0	0	0	0	0	0	0	0	3	-2
12/31 N	NEW HAMPSHIRE		1:38	0-0	0-0	0-0	0	0	0	0	0	0	0	0	0	-1
1/6 *	*at #11 Oklahoma		-	-	-	-	-	-	-	-	-	-	-	-	-	-
1/9 *	*#2 HOUSTON		-	-	-	-	-	-	-	-	-	-	-	-	-	-
1/13 *	*OKLAHOMA STATE		-	-	-	-	-	-	-	-	-	-	-	-	-	-
1,10	at #20 BYU		1:20	0-0	0-0	0-0	0	0	0	0	0	0	0	0	0	3
-,	at #19 TCU		-	-	-	-	-	-	-	-	-	-	-	-	-	-
	*KANSAS STATE		-	-	-	-	-	-	-	-	-	-	-	-	-	-
	*#7 KANSAS		-	-	-	-	-	-	-	-	-	-	-	-	-	-
	*at #18 Baylor		-	-	-	-	-	-	-	-	-	-	-	-	-	-
_, _	*at Texas		-	-	-	-	-	-	-	-	-	-	-	-	-	-
_,	*TCU		-	-	-	-	-	-	-	-	-	-	-	-	-	-
_,	*at Cincinnati		-	-	-	-	-	-	-	-	-	-	-	-	-	-
-,	*TEXAS TECH		-	-	-	-	-	-	-	-	-	-	-	-	-	-
_,	*at #2 Houston		-	-	-	-	-	-	-	-	-	-	-	-	-	-
_,	*WEST VIRGINIA		-	-	-	-	-	-	-	-	-	-	-	-	-	-
_,	*OKLAHOMA		-	-	-	-	-	-	-	-	-	-	-	-	-	-
	*at UCF															
-,-	*BYU															
3/9 *	*at Kansas State															



PPG	RPG	APG	FG%	3FG%	FT%
11.5	3.3	1.2	.431	.372	.833

PERSONAL BENCHMARKS

	Season	Career
Games	28	28
Starts	28	28
Double-Figure Points	20	20
20+ points	1	1
Double-Figure Rebounds	-	-
Double-Doubles	-	-
5+ 3-Pointers	1	1
Consecutive Games Starte	ed	28
Consecutive Games w/10+	points	-
Consecutive Games w/20+	points	-
Consecutive Games w/a 3-	Pointer	2
Consecutive Free Throws I	Made	-

2023-24 PLAYER TRENDS

Team Record w/10+ Points	15-5
Team Record w/20+ Points	0-1

UPCOMING MILESTONES

■ Two 3-Pointers from 50 this season.

BEST PERFORMANCES

- vs. Kansas State: Led the Cyclones with 19 points, while adding four rebounds and two steals.
- vs. Florida AGM: Tallied 14 points, while dishing out a career-high four assists.
- vs. No. 12 Texas A&M: Tallied 15 points on four 3-pointers.
- vs. Virginia Tech: Scored a career-high 21 points on 7-of-10 shooting, while knocking down three 3-pointers.
- vs. Lindenwood: In his second career game, went for 17 points on 7-of-12 shooting, including three 3-pointers. Just the second freshman in ISU history with 17-plus points in first two games of freshman season.
- vs. Green Bay: In his ISU debut, went 6-of-7 from 3-point range, finishing with 18 points and seven rebounds.

CAREER HIGHS

Points:	21 vs. Virginia Tech (11/24/23)
FG:	7, twice
FGA:	14 vs. No. 12 Texas A&M (11/26/23)
3FG:	6 vs. Green Bay (11/6/23)
3FGA:	13 vs. No. 12 Texas A&M (11/26/23)
FT:	6, twice
FTA:	8 vs. Kansas State (1/24/24)
Off. Reb:	3 at Texas (2/6/24)
Def. Reb:	7, twice
Reb:	8 vs. Prairie View A&M (12/10/23)
Assists:	4 vs. Florida A&M (12/17/23)
Blocks:	3 vs. Prairie View A&M (12/10/23)
Steals:	4 at No. 19 TCU (1/20/24)
Minutes:	37:01 vs. No. 2 Houston (1/9/24)

MOMCILOVIC QUICK HITS

- Led Pewaukee High School to three-straight state championships to end his high school career. Scored a game-high 23 points and had nine rebounds in the championship game his senior year.
- Scored over 2,000 points in his high school career, averaging 23.4 points and 10 rebounds per game as a senior.
- Invited to USA Basketball U19 FIBA World Cup Training Camp with teammates Omaha Biliew and Jackson Paveletzke over the summer.

CAREER STATISTICS

				Field G	oais	3-Point		F-Throws		Rebounds									Scoring	
SEASON	TEAM	GP-GS	MIN/AVG	FG-FGA	FG%	3FG-3FGA	3FG%	FT-FTA	FT%	OFF	DEF	тот	AVG	PF-FO	Α	то	BLK	STL	PTS	AVG
2023-24	IowaSt	28-28	866/30.9	112-260	.431	48-129	.372	50-60	.833	13	78	91	3.3	50-0	34	25	12	17	322	11.5
TOTAL		28-28	866/30.9	112-260	.431	48-129	.372	50-60	.833	13	78	91	3.3	50-0	34	25	12	17	322	11.5

DATE	OPPONENT	GS		FG	3PT	FT	0	D	TR	PF	AST	TO	BLK	STL	PTS	+/-
11/6	GREEN BAY	*	28:17	6-9	6-7	0-0	0	7	7	0	1	0	1	1	18	44
11/9	LINDENWOOD	*	27:42	7-12	3-7	0-0	0	4	4	1	1	2	0	0	17	37
11/12	IDAHO STATE	*	29:11	4-8	1-2	2-3	1	1	2	2	1	0	0	2	11	26
11/19	GRAMBLING STATE	*	28:01	3-7	2-4	5-5	1	2	3	0	2	0	0	0	13	39
11/23	vs. VCU	*	27:05	2-9	0-4	0-0	0	0	0	1	0	0	0	0	4	3
11/24	vs. Virginia Tech	*	35:19	7-10	3-5	4-5	1	1	2	4	0	2	0	2	21	-4
11/26	vs. #12 Texas A&M	*	33:35	5-14	4-13	1-2	0	1	1	1	0	1	1	0	15	-2
12/1	at DePaul	*	33:15	3-10	2-5	5-5	0	5	5	3	2	0	2	0	10	21
12/7	IOWA	*	28:54	3-10	2-4	0-0	1	2	3	4	0	3	1	0	8	18
12/10	PRAIRIE VIEW A&M	*	23:19	4-5	1-1	6-6	1	7	8	2	0	1	3	0	15	35
12/17	FLORIDA A&M	*	26:30	6-9	1-3	1-1	0	4	4	3	4	0	1	1	14	34
12/21	EASTERN ILLINOIS	*	27:54	5-8	1-4	5-5	0	3	3	3	1	1	0	1	16	25
12/31	NEW HAMPSHIRE	*	32:18	6-10	2-4	1-1	1	3	4	1	2	1	0	0	15	10
1/6	*at #11 Oklahoma	*	34:41	4-13	2-7	2-2	1	1	2	1	0	0	0	1	12	-7
1/9	*#2 HOUSTON	*	37:01	4-8	1-5	2-2	0	3	3	0	1	1	0	0	11	1
1/13	*OKLAHOMA STATE	*	33:06	5-10	2-5	0-1	1	5	6	3	2	2	0	0	12	23
1/16	*at #20 BYU	*	33:49	3-10	1-6	4-5	0	3	3	1	1	0	0	0	11	-16
1/20	*at #19 TCU	*	28:41	4-11	2-6	0-0	0	0	0	3	2	2	0	4	10	-13
1/24	*KANSAS STATE	*	32:49	5-10	3-6	6-8	0	4	4	3	1	0	0	2	19	15
1/27	*#7 KANSAS	*	29:15	3-7	3-5	0-0	0	2	2	0	1	1	0	0	9	5
2/3	*at #18 Baylor	*	35:26	4-10	0-2	2-2	1	1	2	3	3	0	0	0	10	-3
2/6	*at Texas	*	34:39	4-9	2-4	3-4	3	2	5	0	1	0	0	2	13	8
2/10	*TCU	*	31:13	2-7	1-3	0-0	0	5	5	2	1	0	1	0	5	-1
2/13	*at Cincinnati	*	35:01	1-5	0-2	0-0	0	2	2	1	1	3	0	1	2	12
2/17	*TEXAS TECH	*	33:42	5-14	0-3	0-1	0	1	1	1	1	2	0	0	10	17
2/19	*at #2 Houston	*	30:52	3-9	0-3	3-3	1	4	5	2	2	0	0	0	9	-7
2/24	*WEST VIRGINIA	*	28:18	3-10	2-6	0-0	0	2	2	1	2	1	2	0	8	-3
2/28	*OKLAHOMA	*	26:03	1-6	1-3	1-2	0	3	3	4	1	2	0	0	4	2
3/2	*at UCF															
3/6	*BYU															
3/9	*at Kansas State															



PPG	RPG	APG	FG%	3FG%	FT%
0.0	0.3	0.1	.000	.000	.000

PERSONAL BENCHMARKS

		/
	Season	Career
Games	7	16

2023-24 PLAYER TRENDS

leam Record w/1U+ Points	-
Team Record w/20+ Points	-
Team Record w/10+ Rebounds	-

UPCOMING MILESTONES

-

BEST PERFORMANCES

- vs. Green Bay: Had a rebound in the season opener.
- vs. IUPUI: Grabbed two rebounds off the bench, while also drawing two charges in his Iowa State debut.
- at Missouri: Scored his first career point, going 1-of-2 at the charity stripe.

SEASON HIGHS

Points:	-
FG:	-
FGA:	1 vs. Green Bay (11/6/23)
3FG:	-
3FGA:	-
FT:	-
FTA:	2 vs. Prairie View A&M (12/10/23)
Off. Reb:	1, twice
Def. Reb:	-
Reb:	1, twice
Assists:	1 vs. Lindenwood (11/9/23)
Blocks:	-
Steals:	-
Minutes:	1:46 vs. Grambling State (11/19/23)

CAREER HIGHS

Points:	1 at Missouri (1/28/23)
FG:	-
FGA:	2 vs. North Carolina A&T (11/13/22)
3FG:	-
3FGA:	1 at Missouri (1/28/23)
FT:	1 at Missouri (1/28/23)
FTA:	2, twice
Off. Reb:	1, four times
Def. Reb:	2 vs. IUPUI (11/7/22)
Reb:	2, twice
Assists:	1 vs. Lindenwood (11/9/23)
Blocks:	-
Steals:	-
Minutes:	3:44 vs. IUPUI (11/7/22)

HAWLEY QUICK HITS

- Joined team as a walk-on prior to the 2022-23 season.
- Designated as the Bench CEO (Chief Energy Officer), Hawley has his own designed seat on the bench.
- Was a member of the Kansas Jayhawk football team as a freshman, where he was a quarterback.
- Helped Raymore-Peculiar HS to a 25-4 record as a junior, winning the district championship.
- Led the Panthers to the Missouri Class 6 Football state championship as a senior. Threw for 2,722 yards and 26 touchdowns as a senior.
- Won the Simone Award, awarded to the best Kansas City metro area football player, as a senior. Was also all-state and the Missouri Offensive Player of the Year.

CAREER STATISTICS

				Field G	ioals	3-Poi	nt	F-Thr	ows		Rebo	und	S						Sco	ring
SEASON	TEAM	GP-GS	MIN/AVG	FG-FGA	FG%	3FG-3FGA	3FG%	FT-FTA	FT%	OFF	DEF	тот	AVG	PF-FO	Α	то	BLK	STL	PTS	AVG
2022-23	IowaSt	9-0	17/1.8	0-4	.000	0-1	.000	1-2	.500	2	5	7	0.8	1-0	0	0	0	0	1	0.1
2023-24	IowaSt	7-0	9/1.3	0-1	.000	0-0	.000	0-2	.000	2	0	2	0.3	1-0	1	0	0	0	0	0.0
тот	AL	16-0	26/1.6	0-5	.000	0-1	.000	1-4	.250	4	5	9	0.6	2-0	1	0	0	0	1	0.1

DATE	OPPONENT	GS	MIN	FG	3PT	FT	0	D	TR	PF	AST	TO	BLK	STL	PTS	+/-
11/6	GREEN BAY		1:39	0-1	0-0	0-0	1	0	1	0	0	0	0	0	0	-1
11/9	LINDENWOOD		1:33	0-0	0-0	0-0	1	0	1	0	1	0	0	0	0	2
11/12	IDAHO STATE		-	-	-	-	-	-	-	-	-	-	-	-	-	-
11/19	GRAMBLING STATE		1:46	0-0	0-0	0-0	0	0	0	0	0	0	0	0	0	-3
11/23	vs. VCU		-	-	-	-	-	-	-	-	-	-	-	-	-	-
11/24	vs. Virginia Tech		-	-	-	-	-	-	-	-	-	-	-	-	-	-
11/26	vs. #12 Texas A&M		-	-	-	-	-	-	-	-	-	-	-	-	-	-
12/1	at DePaul		-	-	-	-	-	-	-	-	-	-	-	-	-	-
12/7	IOWA		-	-	-	-	-	-	-	-	-	-	-	-	-	-
12/10	PRAIRIE VIEW A&M		1:32	0-0	0-0	0-2	0	0	0	0	0	0	0	0	0	4
12/17	FLORIDA A&M		1:32	0-0	0-0	0-0	0	0	0	1	0	0	0	0	0	0
12/21	EASTERN ILLINOIS		:40	0-0	0-0	0-0	0	0	0	0	0	0	0	0	0	-2
12/31	NEW HAMPSHIRE		:42	0-0	0-0	0-0	0	0	0	0	0	0	0	0	0	0
1/6	*at #11 Oklahoma		-	-	-	-	-	-	-	-	-	-	-	-	-	-
1/9	*#2 HOUSTON		-	-	-	-	-	-	-	-	-	-	-	-	-	-
1/13	*OKLAHOMA STATE		-	-	-	-	-	-	-	-	-	-	-	-	-	-
1/16	*at #20 BYU		-	-	-	-	-	-	-	-	-	-	-	-	-	-
1/20	*at #19 TCU		-	-	-	-	-	-	-	-	-	-	-	-	-	-
1/24	*KANSAS STATE		-	-	-	-	-	-	-	-	-	-	-	-	-	-
1/27	*#7 KANSAS		-	-	-	-	-	-	-	-	-	-	-	-	-	-
2/3	*at #18 Baylor		-	-	-	-	-	-	-	-	-	-	-	-	-	-
2/6	*at Texas		-	-	-	-	-	-	-	-	-	-	-	-	-	-
2/10	*TCU		-	-	-	-	-	-	-	-	-	-	-	-	-	-
2/13	*at Cincinnati		-	-	-	-	-	-	-	-	-	-	-	-	-	-
2/17	*TEXAS TECH		-	-	-	-	-	-	-	-	-	-	-	-	-	-
2/19	*at #2 Houston		-	-	-	-	-	-	-	-	-	-	-	-	-	-
2/24	*WEST VIRGINIA		-	-	-	-	-	-	-	-	-	-	-	-	-	-
2/28	*OKLAHOMA		-	-	-	-	-	-	-	-	-	-	-	-	-	-
3/2	*at UCF															
3/6	*BYU															
3/9	*at Kansas State															



PPG	RPG	APG	FG%	3FG%	FT%
5.8	4.2	0.9	.571	-	.538

PERSONAL BENCHMARKS

	Season	Career
Games	19	121 (42*)
Starts	3	38 (3*)
Double-Figure Points	3	15 (3*)
20+ points	-	0 (0*)
Double-Figure Rebounds	-	6 (0*)
Double-Doubles	-	5 (0*)
4+ Blocks	1	13 (1*)
*at ISU		

Consecutive Games Started	-
Consecutive Games w/10+ points	-
Consecutive Games w/20+ points	-
Consecutive Games w/a block	1

2023-24 PLAYER TRENDS

leam Record w/1U+ Points	5-T
Team Record w/10+ Rebounds	-
Team Record with Multiple Blocks	4-1

UPCOMING MILESTONES

■ Two Blocks from 150 in his career.

BEST PERFORMANCES

- vs. New Hampshire: In his first game back after missing nine games, tallied 10 points, six rebounds and three blocked shots.
- at Richmond: Tied his career-high with 14 points, while tallying his first double-double of the 2021-22 season with 10 rebounds.
- vs. Saint Peter's: Set a career-high with 14 points in the 2021-22 season opener at VCU with 14 points, while adding nine rebounds and four blocked shots.
- vs. Duquense: Recorded a double-double for the second time in three games with 13 points and 10 rebounds, while adding five blocked shots and two steals.
- vs. La Salle: Had his first career doubledouble as a junior, finishing with 13 points and 10 rebounds on 6-of-7 shooting.

SEASON HIGHS

Points:	12, twice
FG:	6, twice
FGA:	9 vs. Oklahoma State (1/13/24)
3FG:	-
3FGA:	-
FT:	4 vs. Kansas State (1/24/24)
FTA:	4, twice
Off. Reb:	4 at No. 20 BYU (1/16/24)
Def. Reb:	4, three times
Reb:	7 at No. 11 Oklahoma (1/6/24)
Assists:	4 at No. 19 TCU (1/20/24)
Blocks:	4 at No. 18 Baylor (2/3/24)
Steals:	2, seven times
Minutes:	21:30 vs. No. 7 Kansas (1/27/24)

CAREER HIGHS

Points:	14, twice
FG:	7 at Richmond (1-29-22)
FGA:	10, three times
3FG:	-
3FGA:	1, 12 times
FT:	5 vs. Old Dominion (12-20-20)
FTA:	6, twice
Off. Reb:	7 at St. Bonaventure (1-20-21)
Def. Reb:	8, twice
Reb:	10, six times
Assists:	4, three times
Blocks:	6 vs. St. Bonaventure (3-1-22)
Steals:	4 vs. Florida Atlantic (12-15-21)
Minutes:	35 vs. George Mason (2-20-21)


WARD QUICK HITS

- Injured his left foot in practice in December, missing nine non-conference games.
- Named to the 2021 Atlantic 10 All-Defensive team.
- During his junior year, he blocked multiple shots in 11 of his 29 games played.
- Ranked second in the A-10 and 21st nationally in blocked shots per game as a junior.
- Averaged 10.5 points, 6.3 rebounds and 2.2 blocked shots as a senior at Springfield Central (Mass.) High School.
- Helped the Golden Eagles to the MIAA State Division I Quarterfinals.
- Once blocked 22 shots in a game during his junior year of high school.

CAREER STATISTICS

				Field G	oals	3-Poi	nt	F-Throws											Sco	ring
SEASON	TEAM	GP-GS	MIN/AVG	FG-FGA	FG%	3FG-3FGA	3FG%	FT-FTA	FT%	OFF	DEF	TOT	AVG	PF-FO	Α	то	BLK	STL	PTS	AVG
2019-20	VCU	24-0	173/7.2	30-48	.625	0-0	.000	11-16	.688	11	37	48	2.0	30-1	7	11	15	5	71	3.0
2020-21	VCU	26-11	555/21.4	67-115	.583	0-6	.000	33-45	.733	41	92	133	5.1	60-0	26	35	61	16	167	6.4
2021-22	VCU	29-24	592/20.4	84-152	.553	0-6	.000	20-30	.667	43	97	140	4.8	72-3	23	42	43	26	188	6.5
2022-23	IowaSt	23-0	187/8.1	31-46	.674	0-1	.000	2-7	.286	24	27	51	2.2	33-0	7	12	10	14	64	2.8
2023-24	IowaSt	19-3	313/16.5	48-84	.571	0-0	.000	14-26	.538	35	45	80	4.2	48-1	18	12	19	22	110	5.8
TOTAL FO	R IowaSt	42-3	500/11.9	79-130	.608	0-1	.000	16-33	.485	59	72	131	3.1	81-1	25	24	29	36	174	4.1
TOT	AL	121-38	1819/15.0	260-445	.584	0-13	.000	80-124	.645	154	298	452	3.7	243-5	81	112	148	83	600	5.0

DATE	OPPONENT	GS	MIN	FG	3PT	FT	0	D	TR	PF	AST	TO	BLK	STL	PTS	+/-
11/6	GREEN BAY	*	20:54	0-1	0-0	0-0	0	2	2	2	1	0	1	1	0	27
11/9	LINDENWOOD	*	14:38	3-3	0-0	0-1	2	4	6	4	1	0	2	2	6	11
11/12	IDAHO STATE	*	14:41	3-7	0-0	2-4	3	1	4	4	1	0	1	1	8	0
11/19	GRAMBLING STATE		-	-	-	-	-	-	-	-	-	-	-	-	-	-
11/23	vs. VCU		-	-	-	-	-	-	-	-	-	-	-	-	-	-
11/24	vs. Virginia Tech		-	-	-	-	-	-	-	-	-	-	-	-	-	-
11/26	vs. #12 Texas A&M		-	-	-	-	-	-	-	-	-	-	-	-	-	-
12/1	at DePaul		-	-	-	-	-	-	-	-	-	-	-	-	-	-
12/7	IOWA		-	-	-	-	-	-	-	-	-	-	-	-	-	-
12/10	PRAIRIE VIEW A&M		-	-	-	-	-	-	-	-	-	-	-	-	-	-
12/17	FLORIDA A&M		-	-	-	-	-	-	-	-	-	-	-	-	-	-
12/21	EASTERN ILLINOIS		-	-	-	-	-	-	-	-	-	-	-	-	-	-
12/31	NEW HAMPSHIRE		17:08	5-8	0-0	0-0	3	3	6	1	0	0	3	1	10	-5
1/6	*at #11 Oklahoma		17:59	6-7	0-0	0-2	3	4	7	2	0	1	0	0	12	-3
1/9	*#2 HOUSTON		14:29	4-4	0-0	1-1	1	1	2	4	2	2	0	2	9	4
1/13	*OKLAHOMA STATE		18:10	6-9	0-0	0-0	2	3	5	2	0	1	0	2	12	14
1/16	*at #20 BYU		14:32	3-5	0-0	1-2	4	2	6	1	0	2	0	1	7	0
1/20	*at #19 TCU		20:49	1-5	0-0	0-1	2	1	3	4	4	1	1	0	2	0
1/24	*KANSAS STATE		15:42	2-2	0-0	4-4	2	1	3	4	2	0	0	1	8	4
1/27	*#7 KANSAS		21:30	1-4	0-0	1-2	2	2	4	2	2	0	2	2	3	8
2/3	*at #18 Baylor		19:41	1-3	0-0	1-2	1	3	4	5	1	2	4	1	3	-1
2/6	*at Texas		13:59	2-4	0-0	1-2	3	2	5	1	0	1	2	1	5	4
2/10	*TCU		14:26	1-1	0-0	1-2	0	3	3	1	0	0	0	0	3	0
2/13	*at Cincinnati		16:55	3-6	0-0	0-0	2	3	5	2	2	1	1	2	6	2
2/17	*TEXAS TECH		9:21	1-3	0-0	0-0	0	1	1	4	0	1	0	2	2	7
2/19	*at #2 Houston		13:20	1-3	0-0	0-0	5	2	4	2	0	0	1	0	2	-3
2/24	*WEST VIRGINIA		16:54	3-5	0-0	0-1	1	4	5	1	0	0	0	2	6	6
2/28	*OKLAHOMA		17:37	2-4	0-0	5-5	2	3	5	2	5	0	1	1	6	13
3/2	*at UCF															
3/6	*BYU															
3/9	*at Kansas State															



PPG	RPG	APG	FG%	3FG%	FT%
2.8	1.4	0.3	.583	.000	.630

PERSONAL BENCHMARKS

	Season	Career
Games	16	16
Starts	-	-
Double-Figure Points	1	1
20+ points	-	-
Double-Figure Rebounds	-	-
Double-Doubles	-	-
Consecutive Games Starte	ed	-
Consecutive Games w/10+	points	-
Consecutive Games w/20+	points	-

2023-24 PLAYER TRENDS

Team Record w/10+ Points	T-U
Team Record w/20+ Points	-
Team Record w/10+ Rebounds	-

UPCOMING MILESTONES

-

BEST PERFORMANCES

- vs. Prairie View ASM: Went 5-of-9 at the charity stripe, finishing with nine points.
- vs. Grambling State: Nearly perfect from the field with 14 points on 6-of-7 shooting, while adding three boards and a steal.
- vs. Idaho State: Grabbed a career-high five rebounds, while also getting two steals.
- vs. Lindenwood: Scored six points, while grabbing two rebounds and dishing out two assists
- vs. Green Bay: Scored four points, while adding a rebound and an assist in his collegiate debut.

CAREER HIGHS

Points:	14 vs. Grambling State (11/19/23)
FG:	6 vs. Grambling State (11/19/23)
FGA:	7 vs. Grambling State (11/19/23)
3FG:	-
3FGA:	2 vs. Green Bay (11/6/23)
FT:	5 vs. Prairie View A&M (12/10/23)
FTA:	9 vs. Prairie View A&M (12/10/23)
Off. Reb:	3 vs. Idaho State (11/12/23)
Def. Reb:	2, three times
Reb:	5 vs. Idaho State (11/12/23)
Assists:	2 vs. Lindenwood (11/9/23)
Blocks:	1 vs. Idaho State (11/12/23)
Steals:	2 vs. Idaho State (11/12/23)
Minutes:	20:03 vs. Grambling State (11/19/23)

BILIEW QUICK HITS

- The highest-ranked player in the modern era to ever sign with Iowa State, Biliew was ranked the No. 11 recruit by Rivals and ESPN, while ranking No. 13 by 247 Sports.
- Became the third Cyclone to ever play in the McDonald's All-American Game.
- A member of Team USA at the FIBA U19 World Cup and the Nike Hoops Summit.
- Led Waukee High School to a state championship as a sophomore and to the state semifinals his senior season. He averaged 22.1 points, 9.9 rebounds, 2.5 assists and 2.1 blocked shots as a senior.

CAREER STATISTICS

				Field G	ioals	3-Poir	nt	F-Thr	ows	1	Rebo	und	S						Sco	ring
SEASON	TEAM	GP-GS	MIN/AVG	FG-FGA	FG%	3FG-3FGA	3FG%	FT-FTA	FT%	OFF	DEF	тот	AVG	PF-F0	Α	то	BLK	STL	PTS	AVG
2023-24	IowaSt	16-0	126/7.8	14-24	.583	0-2	.000	17-27	.630	10	13	23	1.4	17-1	5	6	1	6	45	2.8
TOTA	ΔL	16-0	126/7.8	14-24	.583	0-2	.000	17-27	.630	10	13	23	1.4	17-1	5	6	1	6	45	2.8

DATE	OPPONENT	GS	MIN	FG	3PT	FT	0	D	TR	PF	AST	TO	BLK	STL	PTS	+/-
11/6	GREEN BAY		13:49	1-3	0-2	2-2	1	0	1	5	1	1	0	0	4	1
11/9	LINDENWOOD		17:03	2-4	0-0	2-2	0	5	2	4	2	1	0	1	6	12
11/12	IDAHO STATE		12:46	0-3	0-0	2-2	3	2	5	0	1	0	1	2	2	18
11/19	GRAMBLING STATE		20:03	6-7	0-0	2-3	2	1	3	2	0	0	0	1	14	29
11/23	vs. VCU		10:12	0-1	0-0	0-0	1	1	2	1	0	0	0	0	0	-7
11/24	vs. Virginia Tech		4:22	0-0	0-0	0-0	0	1	1	0	0	1	0	0	0	-4
11/26	vs. #12 Texas A&M		5:55	0-0	0-0	0-0	1	1	2	0	0	0	0	1	0	5
12/1	at DePaul		5:54	0-0	0-0	0-0	0	0	0	1	0	1	0	0	0	-17
12/7	IOWA		-	-	-	-	-	-	-	-	-	-	-	-	-	-
12/10	PRAIRIE VIEW A&M		13:18	2-2	0-0	5-9	0	1	1	4	1	2	0	1	9	21
12/17	FLORIDA A&M		5:14	1-2	0-0	2-2	1	2	3	0	0	0	0	0	4	2
12/21	EASTERN ILLINOIS		2:42	0-0	0-0	0-0	0	0	0	0	0	0	0	0	0	-5
12/31	NEW HAMPSHIRE		1:38	0-0	0-0	2-4	0	0	0	0	0	0	0	0	2	-1
1/6	*at #11 Oklahoma		-	-	-	-	-	-	-	-	-	-	-	-	-	-
1/9	*#2 HOUSTON		-	-	-	-	-	-	-	-	-	-	-	-	-	-
1/13	*OKLAHOMA STATE		1:29	0-0	0-0	0-0	0	1	1	0	0	0	0	0	0	0
1/16	*at #20 BYU		3:00	0-0	0-0	0-0	0	1	1	0	0	0	0	0	0	5
1/20	*at #19 TCU		5:32	2-2	0-0	0-1	0	0	0	0	0	0	0	0	4	0
1/24	*KANSAS STATE		2:34	0-0	0-0	0-2	1	0	1	0	0	0	0	0	0	1
1/27	*#7 KANSAS		-	-	-	-	-	-	-	-	-	-	-	-	-	-
2/3	*at #18 Baylor		-	-	-	-	-	-	-	-	-	-	-	-	-	-
2/6	*at Texas		-	-	-	-	-	-	-	-	-	-	-	-	-	-
2/10	*TCU		-	-	-	-	-	-	-	-	-	-	-	-	-	-
2/13	*at Cincinnati		-	-	-	-	-	-	-	-	-	-	-	-	-	-
2/17	*TEXAS TECH		-	-	-	-	-	-	-	-	-	-	-	-	-	-
2/19	*at #2 Houston		-	-	-	-	-	-	-	-	-	-	-	-	-	-
2/24	*WEST VIRGINIA		-	-	-	-	-	-	-	-	-	-	-	-	-	-
2/28	*OKLAHOMA															
3/2	*at UCF															
3/6	*BYU															
3/9	*at Kansas State															



Official Basketball Box Score - Final Green Bay at Iowa State

Game Time: 7:02 PM Game Duration: 1:50 Attendance: 13,360

Official Basketball Box Score - Final Lindenwood at Iowa State

Greer	Bay - 44		Red	cord: 0-	1																
				FG	3P	FT	Re	bou	ınds	Fo	uls	ТР		то	СТ	Blo	cks	+/-	Shootii	ng By Pe	eriod
NO.	Name	1	Min	M-A	M-A	M-A	OR	DR	TOT	PF	FD	IP	AS	10	31	BS	BA	+/-	1st FG%	5-21	23.8%
1	Elijah Jones	F 2	28:27	1-2	1-1	0-0	1	4	5	2	3	3	0	3	0	0	1	-42	3PT%	3-16	18.8%
13	Marcus Hall	F 3	80:51	2-5	0-3	3-4	2	5	7	3	3	7	0	4	0	1	0	-40	FT%	5-6	83.3%
34	Rich Byhre	F 3	30:27	2-10	1-9	0-0	0	1	1	1	0	5	0	0	0	0	0	-36	2 nd FG%	8-25	32.0%
15	David Douglas Jr.	3	33:39	1-7	1-6	0-0	0	1	1	4	1	3	3	1	1	1	0	-28	3PT%	5-17	29.4%
21	Noah Reynolds	3	33:25	4-12	2-7	4-5	0	5	5	2	3	14	3	5	0	1	1	-35	FT%	5-8	62.5%
0	Foster Wonders	2	2:48	3-8	3-6	2-2	1	0	1	2	1	11	0	1	0	0	0	-10	GM FG%	13-46	28.3%
5	Amari Jedkins	0	7:41	0-0	0-0	1-3	0	2	2	1	4	1	0	0	1	1	0	-6	3PT%	8-33	24.2%
32	Ryan Wade	10	0:50	0-2	0-1	0-0	0	1	1	2	0	0	1	1	0	1	0	-9	FT%	10-14	71.4%
22	Jacob Antchak	0	1:52	0-0	0-0	0-0	0	1	1	1	0	0	0	0	0	0	0	1	Dead	Ball Rebo	unds: 2. 0
Team 2 3 5 0 1																					
Tota	ls			13-46	8-33	10-14	6	23	29	18	15	44	7	16	2	5	2	-41			
													T	echn	ical	Fou	ls::N	ONE			

1	1st FG%	5-21	23.8%
2	3PT%	3-16	18.8%
0	FT%	5-6	83.3%
6	2 nd FG%	8-25	32.0%
В	3PT%	5-17	29.4%
5	FT%	5-8	62.5%
О	GM FG%	13-46	28.3%
;	3PT%	8-33	24.2%
١	FT%	10-14	71.4%
	Dead	Ball Rebo	ounds: 2, 0

Shooting By Pe ist FG% 19-31 3PT% 7-11 FT% 4-9 and FG% 12-35 3PT% 1-7 FT% 11-13 3M FG% 31-66 3PT% 8-18 FT% 15-22

61.3% 63.6% 44.4%

34.3% 14.3% 84.6% 47.0% 44.4%

				FG	3P	FT	Re	bou	nds	Fo	uls	f	AS	τ0	~=	Blo	cks	
NO.	Name		Min	M-A	M-A	M-A	OR	DR	тот	PF	FD	IP	AS	10	SI	BS	ВА	+
5	Jaylon McDaniel	F	16:56	0-1	0-0	0-0	0	1	1	5	0	0	0	1	0	0	1	-2
13	Keith Haymon	F	22:51	1-8	1-7	0-0	0	1	1	1	0	3	0	4	0	0	0	-3
24	Keenon Cole	F	29:40	5-12	2-6	8-9	0	3	3	1	7	20	0	0	0	0	1	-3
15	Nathan Johnson Jr.	G	18:38	0-4	0-1	0-1	1	4	5	1	1	0	0	5	0	0	1	-2
25	Darius Beane	G	26:34	1-7	0-2	0-0	0	3	3	4	3	2	2	2	2	0	1	-4
22	Isaac Ondekane		08:23	0-0	0-0	1-2	0	1	1	1	2	1	0	1	0	0	0	-1
0	David Ware		16:01	0-0	0-0	2-2	0	3	3	0	1	2	1	1	0	0	0	-3
1	Colin Ruffin		25:16	1-4	0-1	0-0	2	2	4	2	1	2	3	4	3	1	0	-2
3	Tommie Williams		12:31	0-0	0-0	1-2	0	1	1	2	2	1	0	1	0	0	0	-2
23	Jeremiah Talton		16:47	4-8	3-5	2-4	0	0	0	1	2	13	0	2	0	0	1	-2
11	Amoro Lado		04:52	1-2	1-2	0-0	0	1	1	1	0	3	0	0	0	0	0	-3
10	RJ Horry		01:33	0-0	0-0	0-0	0	0	0	0	0	0	1	0	0	0	0	-3
Геаг	n						3	1	4			0		1				_
Γota	ls			13-46	7-24	14-20	6	21	27	19	19	47	7	22	5	1	5	-5
Tota	ls			13-46	7-24	14-20	6	21	27	19	19	47				1 Foul		-

	Shootii	ng By Pe	riod
1 st	FG%	8-26	30.8%
	3PT%	4-15	26.7%
	FT%	3-5	60%
2 nd	FG%	5-20	25.0%
	3PT%	3-9	33.3%
	FT%	11-15	73.3%
GM	FG%	13-46	28.3%
	3PT%	7-24	29.2%
	FT%	14-20	70.0%

Technical Fouls::NONE

lame		FG														
lame		FG	3P	FT	Re	bou	nds	Fo	uls	TP	AS	τ0	СТ	Blo	cks	. ,
	Min	M-A	M-A	M-A	OR	DR	TOT	PF	FD	IP	AS	10	31	BS	ВА	+/-
re King F	22:21	3-4	0-1	0-0	3	4	7	3	0	6	4	1	4	0	0	42
Milan Momcilovic F	27:42	7-12	3-7	0-0	0	4	4	1	1	17	1	2	0	0	0	37
lason Ward F	14:38	3-3	0-0	0-1	2	4	6	4	2	6	1	0	2	2	0	11
amin Lipsey G	22:56	8-11	1-2	4-5	0	3	3	0	6	21	7	1	2	0	0	44
Keshon Gilbert G	27:21	4-6	1-1	3-4	0	2	2	2	3	12	3	0	2	0	1	40
Curtis Jones	24:25	3-12	1-6	2-2	1	4	5	1	1	9	4	1	5	0	0	37
Robert Jones	15:59	4-5	0-0	4-4	1	3	4	1	3	12	1	0	1	1	0	27
Omaha Biliew	17:03	2-4	0-0	2-2	0	2	2	4	1	6	2	1	1	0	0	12
Demarion Watson	11:48	1-1	0-0	1-2	0	0	0	1	1	3	0	0	2	1	0	14
ackson Paveletzke	07:36	2-6	1-3	1-1	0	1	1	0	1	6	1	1	0	0	0	1
Kayden Fish	05:06	2-2	0-0	0-0	1	0	1	2	0	4	0	1	0	1	0	6
Cade Kelderman	01:33	0-0	0-0	0-0	0	1	1	0	0	0	0	0	0	0	0	2
Conrad Hawley	01:33	0-0	0-0	0-0	1	0	1	0	0	0	1	0	0	0	0	2
					1	3	4			0		0				
		39-66	7-20	17-21	10	31	41	19	19	102	25	8	19	5	1	55
VH - (C)	ilian Momcilovic F ason Ward amin Lipsey G eshon Glibert G urtis Jones obert Jones maha Biliew emarion Watson ackson Paveletzke ayden Fish ade Kelderman	Illan Momcilovic F 27:42 ason Ward F 14:38 amin Lipsey G 22:56 selson Gilbert G 27:21 urits Jones 24:25 25 obert Jones 15:59 maha Billew maha Billew 17:03 emarion Watson akson Paveletzke 07:36 adv/der Fish obsol 60:06 60:06 ade Kelderman 01:33 10:06	Ilan Momcilovic F 27:42 7:12 ason Ward F 14:38 3:1 amin Lipsey G 22:56 8-11 eshon Gilbert G 27:21 4-6 urtis Jones 42:5 3-12 3-12 obert Jones 15:59 4-5 2-4 emario Biliew 17:03 2-4 emarion Watson 11:48 1-1 ackson Paveletzke 07:36 2-6 ade Kelderman 01:33 0-0 onrad Hawley 01:33 0-0	Illan Momcilovic F 27:42 7:12 3:7 ason Ward F 14:38 3:0 0.0 amin Lipsey G 22:26 8:11 1:2 eshon Gilbert G 27:21 4:6 1:1 urisi Jones 42:55 3:12 1:6 0:0 enaria Biliew 17:03 2:4 0.0 maria Biliew 17:03 2:4 0.0 ackson Paveletzke 07:36 2:6 1:3 ayden Fish 05:06 2:2 0.0 ade Kelderman 01:33 0:0 0.0 onrad Hawley 01:33 0.0 0.0	San Momcilovic F 2742 7-12 3-7 0-0 3-0 0-0 1-0 3-0 0-0 1-0 3-0 0-0 1-0 3-0 0-0 1-0 3-0 0-0 1-0 3-0 3-0 0-0 1-0 3-0 3-0 3-0 3-0 3-0 3-0 3-0 3-0 3-0 3-0 3-0 3-0 3-0 3-0 3-0 3-0 3-0 3-0 3-0 3-0 3-0 3-0 3-0 3-0 3-0 3-0 3-0 3-0 3-0 3-0 3-0 3-0 3-0 3-0 3-0 3-0 3-0 3-0 3-0 3-0 3-0 3-0 3-0 3-0 3-0 3-0 3-0 3-0 3-0 3-0 3-0 3-0 3-0 3-0 3-0 3-0 3-0 3-0 3-0 3-0 3-0 3-0 3-0 3-0 3-0 3-0 3-0 3-0 3-0 3-0 3-0 3-0 3-0 3-0 3-0 3-0 3-0 3-0 3-0 3-0 3-0 3-0 3-0 3-0 3-0 3-0 3-0 3-0 3-0 3-0 3-0 3-0 3-0 3-0 3-0 3-0 3-0 3-0 3-0 3-0 3-0 3-0 3-0 3-0 3-0 3-0 3-0 3-0 3-0 3-0 3-0 3-0 3-0 3-0 3-0 3-0 3-0 3-0 3-0 3-0 3-0 3-0 3-0 3-0 3-0 3-0 3-0 3-0 3-0 3-0 3-0 3-0 3-0 3-0 3-0 3-0 3-0 3-0 3-0 3-0 3-0 3-0 3-0 3-0 3-0 3-0 3-0 3-0 3-0 3-0 3-0 3-0 3-0 3-0 3-0 3-0 3-0 3-0 3-0 3-0 3-0 3-0 3-0 3-0 3-0 3-0 3-0 3-0 3-0 3-0 3-0 3-0 3-0 3-0 3-0 3-0 3-0 3-0 3-0 3-0 3-0 3-0 3-0 3-0 3-0 3-0 3-0 3-0 3-0 3-0 3-0 3-0 3-0 3-0 3-0 3-0 3-0 3-0 3-0 3-0 3-0 3-0 3-0 3-0 3-0 3-0 3-0 3-0 3-0 3-0 3-0 3-0 3-0 3-0 3-0 3-0 3-0 3-0 3-0 3-0 3-0 3-0 3-0 3-0 3-0 3-0 3-0 3-0 3-0 3-0 3-0 3-0 3-0 3-0 3-0 3-0 3-0 3-0 3-0 3-0 3-0 3-0 3-0 3-0 3-0 3-0 3-0 3-0 3-0 3-0 3-0 3-0 3-0 3-0 3-0 3-0 3-0 3-0 3-0 3-0 3-0 3-0 3-0 3-0 3-0 3-0 3-0 3-0 3-0 3-0 3-0 3-0 3-0 3-0 3-0 3-0 3-0 3-0 3-0 3-0 3-0 3-0 3-0 3-0 3-0 3-0 3-0 3-0 3-0 3-0 3-0 3-0 3-0 3-0 3-0 3-0 3-0 3-0 3-0 3-0 3-0 3-0 3-0 3-0 3-0 3-0 3-0 3-0 3-0 3-0 3-0 3-0 3-0 3-0 3	Illan Momcilovic F 27:42 7-12 3-7 0-0 0 ason Ward F 14:38 3-0 0-1 1 2 amin Lipsey G 22:56 8-11 1:2 4-5 0 0-1 2 sehon Gilbert G 27:21 4-6 1-1 3-4 0 1-2 2 1 2-6 2-2 1 2-4 2-2 1 2-4 2-2 1 2-4 2-2 1 2-4 2-2 1 2-4 0 2-2 1 2-4 0 4-4 1 3-7 2-4 0 2-2 1 2-4 0 2-2 1 0 4-2 1 0 -2 0 4-2 1 0 -2 0 0 4-2 1 0 -2 0 0 0 0 0 0 0 0 0 0 0 0 0 0 0 0 0 0 0 <t< td=""><td>Illan Momcilovic F 27:42 7:12 3:7 0.0 0 0 0 0 0 0 0 0 0 0 0 0 0 0 0 0 0 0 0 0 0 0 0 0 0 0 0 0 0 0 0 0 0 0 0 0 0 0 0 0 0 0 0 0 0 0 0 0 0 0 0 0 0 0 0 0 0 0 0 0 0 0 0 0 0 0 0 0 0 0 0 0 0 0 0 0 0 0 0 0 0 0 0 0 0 0 0 0 0 0 0 0 0 0 0 0 0 0 0 0<</td><td> Man Momcilovic F 27:42 7:12 3.7 0.0 0 4 4 4 4 4 4 4 4 </td><td>Illan Momcilovic F 27:42 7:12 3.7 0.0 0 4 4 1 ason Ward F 14:38 3.0 0.0 0.1 2.4 6 4 4 1 asini Lipsey G 22:56 8-11 1:2 4.5 0 3 3 0 sehon Gilbert G 27:21 4:6 1:1 3.4 0 2 2 2 2 2 2 2 2 2 2 2 2 2 2 2 2 2 2 2 2 2 2 2 2 2 2 2 2 2 2 2 2 2 2 2 2 2 2 2 2 2 2 2 2 2 2 2 2 2 2 2 2 2 2 2 2 0 0 0 0 0</td><td>Illan Momcilovic F 27:42 7:12 3.7 0.0 0 4 4 1 1 ason Ward F 14:38 3 0.0 0.1 2 4 6 4 1 1 1 asini Lipsey G 22:56 8:11 1:2 5 0 0 2 2 2 3 0 6 sehon Gilbert G 27:21 4 6 1:1 3.4 0 2 2 2 2 3 0 6 5 1 1 2 2 1 3 4 1 3 4 1 3 4 1 3 4 1 3 4 1 3 4 1 3 4 1 3 4 1 3 4 1 3 4 1 3 4 1 3 4 1 3 4 1 3 4<!--</td--><td>Illan Momcilovic F 27:42 7:12 3.7 0.0 0 4 4 1 1 17 17 ason Ward F 14:38 3 0.0 0.1 2 4 6 4 2 6 2 6 1 1.2 4 6 4 2 2 6 3 3 0 6 2 1 4 2 2 2 3 1 2 2 3 1 6 2 1 1 4 0 2 2 2 3 1 2 2 2 3 1 2 2 2 3 1 2 2 2 3 1 2 2 2 3 1 2 2 2 3 1 2 1 4 4 3 1 2 4 0 4 4 3 1 2 2 4 6</td><td> Man Momcilovic F 27:42 7:12 3:7 0:0 0 4 4 1 1 17 1 1 17 1 1 3 1 1 3 1 1 1 1</td><td>Han Momclovic F 27:42 7:42 3.7 0.0 0 0 4 4 1 1 17 1 2 2 ason Ward F 14:38 3.3 0.0 0.1 2 4 6 4 2 1 17 1 2 2 ason Ward F 14:38 3.3 0.0 0.1 2 4.5 0 3 3 0 6 21 7 1 sehon Gilbert G 27:21 4-6 1.1 3-4 0 2 2 2 2 3 11 2 3 0 uris Jones 24:25 3.12 1.6 2.2 1 4 5 1 1 1 2 4 1 0 0 1 2 2 1 2 3 1 1 2 3 0 uris Jones 24:25 3.12 1.6 2.2 1 4 5 1 1 1 9 4 1 0 0 1 1 1 0 1 1 0 1 1 0 1 1 0 1 1 0 1 1 0 1 1 1 0 1 1 0 1 1 1 0 1 1 0 1 1 1 0 1 1 1 0 1 1 1 1 0 1 1 1 1 1 1 1 1 1 1 1 1 1 1 1 1 1 1 1 1</td><td>Han Momcilovic F 27:42 7:12 3-7 0-0 0 4 4 4 1 1 1 77 1 2 0 0 ason Ward F 14:38 3-3 0-0 0-1 2 4 6 4 0 1 7 7 1 2 0 0 ason Ward F 14:38 3-3 0-0 0-1 2 4 6 4 0 1 7 7 1 2 0 0 ason Ward F 14:38 3-2 1 2 4:5 0 3 3 0 0 6 21 7 7 1 2 0 ashon Gilbert G 27:21 4:6 1-1 3-4 0 2 2 2 2 3 112 3 0 2 2 ashon Gilbert G 27:21 4:6 1-1 3-4 0 2 2 2 2 3 112 3 0 2 2 ashon Gilbert G 27:21 4:6 1-1 3-4 0 2 2 2 2 3 112 3 0 2 2 0 ashon Gilbert G 27:21 4:6 1-1 3-4 0 2 2 2 1 4 5 1 1 9 9 4 1 5 5 0 ashon Gilbert G 27:21 4:6 1-1 3-4 0 2 2 2 1 4 5 1 1 9 9 4 1 5 5 0 ashon Gilbert G 27:21 4:6 1-1 3 4 4 1 3 4 1 3 12 1 1 0 1 1 0 1 1 0 1 1 0 1 1 0 1 1 0 1 1 0 1 1 0 1 1 0 1 1 1 0 1 1 0 1 1 0 1 1 0 1 1 0 1 1 0 1 1 0 1 1 0 1 1 0 1 1 0 1 1 0 1 1 0 1 1 0 1 1 0 1 1 0 1 1 0 1 1 0 1 1 0 1 1 0 1 1 0 1 1 0 1 1 0 1 1 0 1 1 0 1 1 0 1 1 0 1 1 0 1 1 0 1 1 0 1 1 0 1 1 0 1 1 0 1 1 0 1 1 0 1 1 0 1 1 0 1 1 0 1 1 0 1 1 0 1 1 0 1 1 0 1 1 0 1 1 0 1 1 0 1 1 0 1 1 0 1 1 0 1 1 0 1 1 0 1 1 0 1 1 0 1 1 0 1 1 0 1 1 0 1 1 0 1 1 0 1 1 0 1 1 0 1 1 0 1 1 0 1 1 0 1 1 0 1 1 0 1 1 0 1 1 0 1 1 0 1 1 0 1 1 0 1 1 0 1 1 0 1 1 0 1 1 0 1 1 0 1 1 0 1 1 0 1 1 0 1 1 0 1 1 0 1 1 0 1 1 0 1 1 0 1 1 0 1 1 0 1 1 0 1 1 0 1 1 1 0 1 1 0 1 1 0 1 1 0 1 1 0 1 1 0 1 1 0 1 1 0 1 1 0 1 1 0 1 1 0 1 1 0 1 1 0 1 1 0 1 1 0 1 1 0 1 1 0 1 1 0 1 1 0 1 1 0 1 1 0 1 1 1 0 1 1 0 1 1 0 1 1 0 1 1 0 1 1 0 1 1 0 1 1 0 1 1 0 1 1 0 1 1 0 1 1 0 1 1 0 1 1 0 1 1 0 1 1 0 1 1 0 1 1 0 1 1 0 1 1 0 1 1 0 1 1 0 1 1 0 1 1 0 1 1 0 1 1 0 1 1 0 1 1 0 1 1 0 1 1 0 1 1 0 1 1 0 1 1 0 1 1 0 1 1 0 1 1 0 1 1 0 1 1 0 1 1 0 1 1 0 1 1 0 1 1 0 1 1 0 1 1 0 1 1 0 1 1 0 1 1 0 1 1 0 1 1 0 1 1 0 1 1 0 1 1 0 1 1 0 1 1 1 0 1 1 1 0 1 1 1 0 1 1 1 0 1 1 1 0 1 1 1 0 1 1 1 0 1 1 1 0 1 1 1 0 1 1 1 0 1 1 1 0 1 1 1 0 1 1 1 0 1 1 1 0 1 1 1 0 1 1 1 0 1 1 1 0 1 1 1 0 1 1 1 1 0 1 1 1 1 0 1 1 1 1 0 1 1 1 1 0 1 1 1 1 0 1 1 1 0 1 1 1 1 0 1 1 1 1 0 1 1 1 1 0 1 1 1 1 0 1 1 1 1 0 1 1 1 1 0 1 1 1 1 0 1 1 1 1 0 1 1 1 1 0 1 1 1 1 0 1 1 1 1 0 1 1 1 1 0 1 1 1 1 0 1 1 1 1 0 1 1 1 1 0 1 1 1 1 0 1 1 1 1 0 1 1 1 1 0 1 1 1 1 0 1 1 1 1 0 1 1 1 1 0 1 1 1 1 1 0 1 1 1 1 1 0 1 1 1 1 1 0 1 1</td><td>Han Momcilovic F 27:42 7:12 3-7 0-0 0 4 4 1 1 1 17 1 2 0 0 0 1 2 ason Ward F 14:38 3 0-0 0-1 2 4 6 1 0 2 2 ason Ward F 14:38 3 0-0 0-1 2 4 6 1 0 2 2 ason Ward F 14:38 3 0-0 0 1 0 1 0 1 0 1 0 1 0 1 0 1 0 1 0 1</td><td>Han Momcilovic F 27:42 7:12 3-7 0-0 0 4 4 1 1 1 77 1 2 0 0 0 0 ason Ward F 14:38 3 0-0 0-1 2 4 6 8 4 2 6 1 1 0 2 2 0 0 ason Ward F 14:38 3 0-0 0-1 2 4 6 8 4 2 6 1 1 0 2 2 0 0 ashon Gilbert G 27:21 4-6 1-1 3-4 0 2 2 2 2 3 3 0 6 2 17 7 1 2 2 0 0 ashon Gilbert G 27:21 4-6 1-1 3-4 0 2 2 2 2 3 3 12 3 0 2 0 1 1 uris Jones 42:25 3-12 1-6 2 2 1 4 5 1 1 9 4 1 5 0 2 0 0 0 0 1 1 1 3 0 0 0 0 1 1 1 0 0 0 0 0</td></td></t<>	Illan Momcilovic F 27:42 7:12 3:7 0.0 0 0 0 0 0 0 0 0 0 0 0 0 0 0 0 0 0 0 0 0 0 0 0 0 0 0 0 0 0 0 0 0 0 0 0 0 0 0 0 0 0 0 0 0 0 0 0 0 0 0 0 0 0 0 0 0 0 0 0 0 0 0 0 0 0 0 0 0 0 0 0 0 0 0 0 0 0 0 0 0 0 0 0 0 0 0 0 0 0 0 0 0 0 0 0 0 0 0 0 0<	Man Momcilovic F 27:42 7:12 3.7 0.0 0 4 4 4 4 4 4 4 4	Illan Momcilovic F 27:42 7:12 3.7 0.0 0 4 4 1 ason Ward F 14:38 3.0 0.0 0.1 2.4 6 4 4 1 asini Lipsey G 22:56 8-11 1:2 4.5 0 3 3 0 sehon Gilbert G 27:21 4:6 1:1 3.4 0 2 2 2 2 2 2 2 2 2 2 2 2 2 2 2 2 2 2 2 2 2 2 2 2 2 2 2 2 2 2 2 2 2 2 2 2 2 2 2 2 2 2 2 2 2 2 2 2 2 2 2 2 2 2 2 2 0 0 0 0 0	Illan Momcilovic F 27:42 7:12 3.7 0.0 0 4 4 1 1 ason Ward F 14:38 3 0.0 0.1 2 4 6 4 1 1 1 asini Lipsey G 22:56 8:11 1:2 5 0 0 2 2 2 3 0 6 sehon Gilbert G 27:21 4 6 1:1 3.4 0 2 2 2 2 3 0 6 5 1 1 2 2 1 3 4 1 3 4 1 3 4 1 3 4 1 3 4 1 3 4 1 3 4 1 3 4 1 3 4 1 3 4 1 3 4 1 3 4 1 3 4 1 3 4 </td <td>Illan Momcilovic F 27:42 7:12 3.7 0.0 0 4 4 1 1 17 17 ason Ward F 14:38 3 0.0 0.1 2 4 6 4 2 6 2 6 1 1.2 4 6 4 2 2 6 3 3 0 6 2 1 4 2 2 2 3 1 2 2 3 1 6 2 1 1 4 0 2 2 2 3 1 2 2 2 3 1 2 2 2 3 1 2 2 2 3 1 2 2 2 3 1 2 2 2 3 1 2 1 4 4 3 1 2 4 0 4 4 3 1 2 2 4 6</td> <td> Man Momcilovic F 27:42 7:12 3:7 0:0 0 4 4 1 1 17 1 1 17 1 1 3 1 1 3 1 1 1 1</td> <td>Han Momclovic F 27:42 7:42 3.7 0.0 0 0 4 4 1 1 17 1 2 2 ason Ward F 14:38 3.3 0.0 0.1 2 4 6 4 2 1 17 1 2 2 ason Ward F 14:38 3.3 0.0 0.1 2 4.5 0 3 3 0 6 21 7 1 sehon Gilbert G 27:21 4-6 1.1 3-4 0 2 2 2 2 3 11 2 3 0 uris Jones 24:25 3.12 1.6 2.2 1 4 5 1 1 1 2 4 1 0 0 1 2 2 1 2 3 1 1 2 3 0 uris Jones 24:25 3.12 1.6 2.2 1 4 5 1 1 1 9 4 1 0 0 1 1 1 0 1 1 0 1 1 0 1 1 0 1 1 0 1 1 0 1 1 1 0 1 1 0 1 1 1 0 1 1 0 1 1 1 0 1 1 1 0 1 1 1 1 0 1 1 1 1 1 1 1 1 1 1 1 1 1 1 1 1 1 1 1 1</td> <td>Han Momcilovic F 27:42 7:12 3-7 0-0 0 4 4 4 1 1 1 77 1 2 0 0 ason Ward F 14:38 3-3 0-0 0-1 2 4 6 4 0 1 7 7 1 2 0 0 ason Ward F 14:38 3-3 0-0 0-1 2 4 6 4 0 1 7 7 1 2 0 0 ason Ward F 14:38 3-2 1 2 4:5 0 3 3 0 0 6 21 7 7 1 2 0 ashon Gilbert G 27:21 4:6 1-1 3-4 0 2 2 2 2 3 112 3 0 2 2 ashon Gilbert G 27:21 4:6 1-1 3-4 0 2 2 2 2 3 112 3 0 2 2 ashon Gilbert G 27:21 4:6 1-1 3-4 0 2 2 2 2 3 112 3 0 2 2 0 ashon Gilbert G 27:21 4:6 1-1 3-4 0 2 2 2 1 4 5 1 1 9 9 4 1 5 5 0 ashon Gilbert G 27:21 4:6 1-1 3-4 0 2 2 2 1 4 5 1 1 9 9 4 1 5 5 0 ashon Gilbert G 27:21 4:6 1-1 3 4 4 1 3 4 1 3 12 1 1 0 1 1 0 1 1 0 1 1 0 1 1 0 1 1 0 1 1 0 1 1 0 1 1 0 1 1 1 0 1 1 0 1 1 0 1 1 0 1 1 0 1 1 0 1 1 0 1 1 0 1 1 0 1 1 0 1 1 0 1 1 0 1 1 0 1 1 0 1 1 0 1 1 0 1 1 0 1 1 0 1 1 0 1 1 0 1 1 0 1 1 0 1 1 0 1 1 0 1 1 0 1 1 0 1 1 0 1 1 0 1 1 0 1 1 0 1 1 0 1 1 0 1 1 0 1 1 0 1 1 0 1 1 0 1 1 0 1 1 0 1 1 0 1 1 0 1 1 0 1 1 0 1 1 0 1 1 0 1 1 0 1 1 0 1 1 0 1 1 0 1 1 0 1 1 0 1 1 0 1 1 0 1 1 0 1 1 0 1 1 0 1 1 0 1 1 0 1 1 0 1 1 0 1 1 0 1 1 0 1 1 0 1 1 0 1 1 0 1 1 0 1 1 0 1 1 0 1 1 0 1 1 0 1 1 0 1 1 0 1 1 0 1 1 0 1 1 0 1 1 0 1 1 0 1 1 0 1 1 0 1 1 0 1 1 0 1 1 0 1 1 0 1 1 0 1 1 0 1 1 0 1 1 1 0 1 1 0 1 1 0 1 1 0 1 1 0 1 1 0 1 1 0 1 1 0 1 1 0 1 1 0 1 1 0 1 1 0 1 1 0 1 1 0 1 1 0 1 1 0 1 1 0 1 1 0 1 1 0 1 1 0 1 1 0 1 1 1 0 1 1 0 1 1 0 1 1 0 1 1 0 1 1 0 1 1 0 1 1 0 1 1 0 1 1 0 1 1 0 1 1 0 1 1 0 1 1 0 1 1 0 1 1 0 1 1 0 1 1 0 1 1 0 1 1 0 1 1 0 1 1 0 1 1 0 1 1 0 1 1 0 1 1 0 1 1 0 1 1 0 1 1 0 1 1 0 1 1 0 1 1 0 1 1 0 1 1 0 1 1 0 1 1 0 1 1 0 1 1 0 1 1 0 1 1 0 1 1 0 1 1 0 1 1 0 1 1 0 1 1 0 1 1 0 1 1 0 1 1 0 1 1 0 1 1 0 1 1 0 1 1 0 1 1 0 1 1 1 0 1 1 1 0 1 1 1 0 1 1 1 0 1 1 1 0 1 1 1 0 1 1 1 0 1 1 1 0 1 1 1 0 1 1 1 0 1 1 1 0 1 1 1 0 1 1 1 0 1 1 1 0 1 1 1 0 1 1 1 0 1 1 1 0 1 1 1 0 1 1 1 1 0 1 1 1 1 0 1 1 1 1 0 1 1 1 1 0 1 1 1 1 0 1 1 1 0 1 1 1 1 0 1 1 1 1 0 1 1 1 1 0 1 1 1 1 0 1 1 1 1 0 1 1 1 1 0 1 1 1 1 0 1 1 1 1 0 1 1 1 1 0 1 1 1 1 0 1 1 1 1 0 1 1 1 1 0 1 1 1 1 0 1 1 1 1 0 1 1 1 1 0 1 1 1 1 0 1 1 1 1 0 1 1 1 1 0 1 1 1 1 0 1 1 1 1 0 1 1 1 1 0 1 1 1 1 1 0 1 1 1 1 1 0 1 1 1 1 1 0 1 1</td> <td>Han Momcilovic F 27:42 7:12 3-7 0-0 0 4 4 1 1 1 17 1 2 0 0 0 1 2 ason Ward F 14:38 3 0-0 0-1 2 4 6 1 0 2 2 ason Ward F 14:38 3 0-0 0-1 2 4 6 1 0 2 2 ason Ward F 14:38 3 0-0 0 1 0 1 0 1 0 1 0 1 0 1 0 1 0 1 0 1</td> <td>Han Momcilovic F 27:42 7:12 3-7 0-0 0 4 4 1 1 1 77 1 2 0 0 0 0 ason Ward F 14:38 3 0-0 0-1 2 4 6 8 4 2 6 1 1 0 2 2 0 0 ason Ward F 14:38 3 0-0 0-1 2 4 6 8 4 2 6 1 1 0 2 2 0 0 ashon Gilbert G 27:21 4-6 1-1 3-4 0 2 2 2 2 3 3 0 6 2 17 7 1 2 2 0 0 ashon Gilbert G 27:21 4-6 1-1 3-4 0 2 2 2 2 3 3 12 3 0 2 0 1 1 uris Jones 42:25 3-12 1-6 2 2 1 4 5 1 1 9 4 1 5 0 2 0 0 0 0 1 1 1 3 0 0 0 0 1 1 1 0 0 0 0 0</td>	Illan Momcilovic F 27:42 7:12 3.7 0.0 0 4 4 1 1 17 17 ason Ward F 14:38 3 0.0 0.1 2 4 6 4 2 6 2 6 1 1.2 4 6 4 2 2 6 3 3 0 6 2 1 4 2 2 2 3 1 2 2 3 1 6 2 1 1 4 0 2 2 2 3 1 2 2 2 3 1 2 2 2 3 1 2 2 2 3 1 2 2 2 3 1 2 2 2 3 1 2 1 4 4 3 1 2 4 0 4 4 3 1 2 2 4 6	Man Momcilovic F 27:42 7:12 3:7 0:0 0 4 4 1 1 17 1 1 17 1 1 3 1 1 3 1 1 1 1	Han Momclovic F 27:42 7:42 3.7 0.0 0 0 4 4 1 1 17 1 2 2 ason Ward F 14:38 3.3 0.0 0.1 2 4 6 4 2 1 17 1 2 2 ason Ward F 14:38 3.3 0.0 0.1 2 4.5 0 3 3 0 6 21 7 1 sehon Gilbert G 27:21 4-6 1.1 3-4 0 2 2 2 2 3 11 2 3 0 uris Jones 24:25 3.12 1.6 2.2 1 4 5 1 1 1 2 4 1 0 0 1 2 2 1 2 3 1 1 2 3 0 uris Jones 24:25 3.12 1.6 2.2 1 4 5 1 1 1 9 4 1 0 0 1 1 1 0 1 1 0 1 1 0 1 1 0 1 1 0 1 1 0 1 1 1 0 1 1 0 1 1 1 0 1 1 0 1 1 1 0 1 1 1 0 1 1 1 1 0 1 1 1 1 1 1 1 1 1 1 1 1 1 1 1 1 1 1 1 1	Han Momcilovic F 27:42 7:12 3-7 0-0 0 4 4 4 1 1 1 77 1 2 0 0 ason Ward F 14:38 3-3 0-0 0-1 2 4 6 4 0 1 7 7 1 2 0 0 ason Ward F 14:38 3-3 0-0 0-1 2 4 6 4 0 1 7 7 1 2 0 0 ason Ward F 14:38 3-2 1 2 4:5 0 3 3 0 0 6 21 7 7 1 2 0 ashon Gilbert G 27:21 4:6 1-1 3-4 0 2 2 2 2 3 112 3 0 2 2 ashon Gilbert G 27:21 4:6 1-1 3-4 0 2 2 2 2 3 112 3 0 2 2 ashon Gilbert G 27:21 4:6 1-1 3-4 0 2 2 2 2 3 112 3 0 2 2 0 ashon Gilbert G 27:21 4:6 1-1 3-4 0 2 2 2 1 4 5 1 1 9 9 4 1 5 5 0 ashon Gilbert G 27:21 4:6 1-1 3-4 0 2 2 2 1 4 5 1 1 9 9 4 1 5 5 0 ashon Gilbert G 27:21 4:6 1-1 3 4 4 1 3 4 1 3 12 1 1 0 1 1 0 1 1 0 1 1 0 1 1 0 1 1 0 1 1 0 1 1 0 1 1 0 1 1 1 0 1 1 0 1 1 0 1 1 0 1 1 0 1 1 0 1 1 0 1 1 0 1 1 0 1 1 0 1 1 0 1 1 0 1 1 0 1 1 0 1 1 0 1 1 0 1 1 0 1 1 0 1 1 0 1 1 0 1 1 0 1 1 0 1 1 0 1 1 0 1 1 0 1 1 0 1 1 0 1 1 0 1 1 0 1 1 0 1 1 0 1 1 0 1 1 0 1 1 0 1 1 0 1 1 0 1 1 0 1 1 0 1 1 0 1 1 0 1 1 0 1 1 0 1 1 0 1 1 0 1 1 0 1 1 0 1 1 0 1 1 0 1 1 0 1 1 0 1 1 0 1 1 0 1 1 0 1 1 0 1 1 0 1 1 0 1 1 0 1 1 0 1 1 0 1 1 0 1 1 0 1 1 0 1 1 0 1 1 0 1 1 0 1 1 0 1 1 0 1 1 0 1 1 0 1 1 0 1 1 0 1 1 0 1 1 0 1 1 0 1 1 0 1 1 0 1 1 0 1 1 0 1 1 0 1 1 0 1 1 0 1 1 0 1 1 0 1 1 0 1 1 0 1 1 1 0 1 1 0 1 1 0 1 1 0 1 1 0 1 1 0 1 1 0 1 1 0 1 1 0 1 1 0 1 1 0 1 1 0 1 1 0 1 1 0 1 1 0 1 1 0 1 1 0 1 1 0 1 1 0 1 1 0 1 1 0 1 1 1 0 1 1 0 1 1 0 1 1 0 1 1 0 1 1 0 1 1 0 1 1 0 1 1 0 1 1 0 1 1 0 1 1 0 1 1 0 1 1 0 1 1 0 1 1 0 1 1 0 1 1 0 1 1 0 1 1 0 1 1 0 1 1 0 1 1 0 1 1 0 1 1 0 1 1 0 1 1 0 1 1 0 1 1 0 1 1 0 1 1 0 1 1 0 1 1 0 1 1 0 1 1 0 1 1 0 1 1 0 1 1 0 1 1 0 1 1 0 1 1 0 1 1 0 1 1 0 1 1 0 1 1 0 1 1 0 1 1 0 1 1 0 1 1 0 1 1 0 1 1 0 1 1 0 1 1 0 1 1 1 0 1 1 1 0 1 1 1 0 1 1 1 0 1 1 1 0 1 1 1 0 1 1 1 0 1 1 1 0 1 1 1 0 1 1 1 0 1 1 1 0 1 1 1 0 1 1 1 0 1 1 1 0 1 1 1 0 1 1 1 0 1 1 1 0 1 1 1 0 1 1 1 1 0 1 1 1 1 0 1 1 1 1 0 1 1 1 1 0 1 1 1 1 0 1 1 1 0 1 1 1 1 0 1 1 1 1 0 1 1 1 1 0 1 1 1 1 0 1 1 1 1 0 1 1 1 1 0 1 1 1 1 0 1 1 1 1 0 1 1 1 1 0 1 1 1 1 0 1 1 1 1 0 1 1 1 1 0 1 1 1 1 0 1 1 1 1 0 1 1 1 1 0 1 1 1 1 0 1 1 1 1 0 1 1 1 1 0 1 1 1 1 0 1 1 1 1 0 1 1 1 1 0 1 1 1 1 1 0 1 1 1 1 1 0 1 1 1 1 1 0 1 1	Han Momcilovic F 27:42 7:12 3-7 0-0 0 4 4 1 1 1 17 1 2 0 0 0 1 2 ason Ward F 14:38 3 0-0 0-1 2 4 6 1 0 2 2 ason Ward F 14:38 3 0-0 0-1 2 4 6 1 0 2 2 ason Ward F 14:38 3 0-0 0 1 0 1 0 1 0 1 0 1 0 1 0 1 0 1 0 1	Han Momcilovic F 27:42 7:12 3-7 0-0 0 4 4 1 1 1 77 1 2 0 0 0 0 ason Ward F 14:38 3 0-0 0-1 2 4 6 8 4 2 6 1 1 0 2 2 0 0 ason Ward F 14:38 3 0-0 0-1 2 4 6 8 4 2 6 1 1 0 2 2 0 0 ashon Gilbert G 27:21 4-6 1-1 3-4 0 2 2 2 2 3 3 0 6 2 17 7 1 2 2 0 0 ashon Gilbert G 27:21 4-6 1-1 3-4 0 2 2 2 2 3 3 12 3 0 2 0 1 1 uris Jones 42:25 3-12 1-6 2 2 1 4 5 1 1 9 4 1 5 0 2 0 0 0 0 1 1 1 3 0 0 0 0 1 1 1 0 0 0 0 0

Shooti	ng By Pe	eriod
1st FG%	18-28	64.3%
3PT%	4-8	50.0%
FT%	6-8	75%
2 nd FG%	21-38	55.3%
3PT%	3-12	25.0%
FT%	11-13	84.6%
GM FG%	39-66	59.1%
3PT%	7-20	35.0%
FT%	17-21	81.0%
Dead	Ball Rebo	unds: 0, 1

12	2	0	15	5		3
					- 4	

						rec	nnica	rouis	King
•	LIN	ISU	Points from	LIN	ISU	_			
Biggest lead	0 (1st 20:00)	56 (2 nd 2:02)	Turnovers	12		Perio	_		
		(- ,			35		1st	2nd	TOT
Best Scoring Run	/(2 nd 5:45)	18(2 nd 19:21)		8	52	LIN	23	24	47
Lead Changes		0	Second Chance	3	20	LIN	23	24	4/
Times Tied		0	Fast Breaks	7	20	ISU	46	56	102
Time with Lead	00:00	39:39	Bench	22	40	130	40	30	102

			FG	3P	FT	Re	bou	ınds	Fo	uls	TP	AS	то	ст	Blo	cks	+/-
NO.	Name	Min	M-A	M-A	M-A	OR	DR	TOT	PF	FD	11-	AS	10	31	BS	ВА	+/-
0	Tre King F	22:11	5-9	0-1	3-4	4	4	8	2	3	13	1	0	0	0	1	33
22	Milan Momcilovic F	28:17	6-9	6-7	0-0	0	7	7	0	1	18	1	0	1	1	0	44
24	Hason Ward F	20:54	0-1	0-0	0-0	0	2	2	2	0	0	1	0	1	1	0	27
3	Tamin Lipsey G	26:17	4-8	2-2	2-2	3	5	8	1	1	12	7	1	2	0	1	44
10	Keshon Gilbert G	26:57	6-13	0-1	5-6	0	3	3	1	4	17	2	0	2	0	0	40
5	Curtis Jones	20:29	2-9	0-5	0-1	0	2	2	2	2	4	1	0	2	0	0	9
12	Robert Jones	14:42	4-4	0-0	0-3	3	2	5	0	3	8	2	0	1	0	0	16
33	Omaha Biliew	13:49	1-3	0-2	2-2	1	0	1	5	1	4	1	1	0	0	0	1
4	Demarion Watson	11:36	2-3	0-0	1-2	1	1	2	0	2	5	0	0	1	0	0	-1
1	Jackson Paveletzke	06:30	1-4	0-0	0-0	0	1	1	0	0	2	0	1	0	0	1	-3
11	Kayden Fish	04:24	0-1	0-0	2-2	2	1	3	2	1	2	0	0	0	0	1	-2
13	Cade Kelderman	02:15	0-1	0-0	0-0	0	0	0	0	0	0	0	0	0	0	1	-2
23	Conrad Hawley	01:39	0-1	0-0	0-0	1	0	1	0	0	0	0	0	0	0	0	-1
Team						0	1	1			0		1				
Tota	Totals 31-66 8-18 15-22						29	44	15	18	85	16	4	10	2	5	41

Technical Fouls::NONE

	GB	ISU	Points from	GB	ISU	_			
Biggest lead	0 (48) 00 00)	46 (2 nd 6:04)		uь	130	Perio	d by F	eriod S	Scorin
	- ()	46 (2.0 6:04)	Turnovers	4	27		1st	2nd	TOT
Best Scoring Run	5(2 nd 9:07)	10(1st 5:40)	Paint	8	42				
Lead Changes		0	Second Chance	5	21	GB	18	26	44
Times Tied		0	Fast Breaks	1	16	ISU	49	36	85
Time with Lead	00:00	39:31	Bench	12	25	150	49	30	85

Game Notes:Fouled Out: ISU #33 Biliew (0:45.9) ◆

Official Basketball Box Score - Final Idaho State at Iowa State

grew, Michael Roberts, Rick Crawfor

2	
9	MCZZ
.	4
a	
	Grambling - 1

Totals

Official Basketball Box Score - Final Grambling at Iowa State

14-49 3-12 6-7 7 11 18 21 8 37 5 21 7 2 4 -55

Game Time: 12:01 PM Game Duration: 1:55 Attendance: 12,975

daho	State - 55		Re	cord: 1-	2												Marq	
				FG	3P	FT			ınds	Fo		TP	AS	то	ST	-	cks	+/-
NO.	Name		Min	M-A	M-A	M-A	OR	DR	TOT	PF	FD	•			•	BS	BA	• • •
15	Kiree Huie	F	19:05	0-2	0-0	0-0	0	1	1	3	1	0	1	3	0	0	1	-10
21	Isaiah Griffin	F	26:22	1-3	0-0	0-0	1	5	6	1	0	2	0	4	0	0	1	-28
25	Brayden Parker	С	18:37	2-4	0-1	2-5	2	4	6	5	3	6	1	2	0	0	0	-20
3	Maleek Arington	G	31:59	4-10	2-5	5-8	0	4	4	3	8	15	2	5	0	0	1	-25
10	Miguel Tomley	G	22:29	3-5	3-4	2-2	0	0	0	3	3	11	2	4	1	0	0	-16
31	Trent Johnson		29:11	2-4	2-4	0-0	2	3	5	0	3	6	1	4	1	2	0	-16
0	Kolton Mitchell		19:34	3-9	1-3	2-4	0	1	1	0	3	9	2	0	1	0	1	-13
13	AJ Burgin		10:40	0-1	0-1	0-0	0	2	2	2	0	0	0	1	0	0	0	-9
32	Gavin Gilstrap		09:58	2-2	0-0	0-1	0	1	1	4	1	4	0	1	2	2	0	-10
20	Briggs Ranstrom		07:58	1-2	0-1	0-2	2	0	2	2	1	2	1	0	1	0	0	-5
14	Jordan Hansen		01:31	0-0	0-0	0-0	0	0	0	0	0	0	1	0	0	0	0	-1
12	Turner Livingston		01:18	0-1	0-0	0-0	0	0	0	0	0	0	0	0	0	0	1	-1
22	James Bodily		01:18	0-0	0-0	0-0	0	0	0	0	0	0	0	0	0	0	0	-1
Tear	n						0	2	2			0		0				
Tota	le			18-43	8.10	11.22	7	23	30	23	23	55	11	24	6	4	5	-31

	JJUII	ng By Pe	riou
1 st i	FG%	8-19	42.1%
	BPT%	4-8	50.0%
	FT%	5-8	62.5%
2 nd	FG%	10-24	41.7%
	3PT%	4-11	36.4%
1	FT%	6-14	42.9%
GM	FG%	18-43	41.9%
	3PT%	8-19	42.1%
	FT%	11-22	50.0%
	Dead	Ball Rebo	unds: 6, 1

															c	officia	ls: Dou	ug Sirm
Gram	bling - 37		Red	ord: 2-3	1													
				FG	3P	FT	Re	bou	ınds	Fo	uls	TP	Λς.	то	ςт	Blo	cks	+/-
NO.	Name		Min	M-A	M-A	M-A	OR	DR	TOT	PF	FD		~		٥.	BS	BA	T/-
10	Jalen Johnson	T	25:32	1-6	0-0	2-2	0	3	3	1	1	4	0	1	1	1	0	-33
11	Jourdan Smith	F	17:07	0-7	0-0	0-0	3	0	3	1	0	0	1	5	1	0	1	-30
12	Jonathan Aku	F	15:19	0-1	0-0	0-0	1	2	3	3	0	0	0	0	0	1	0	-22
5	Tra'Michael Moton	G	22:23	3-3	1-1	1-1	0	0	0	3	0	8	0	1	0	0	0	-29
24	Terrence Lewis	G	20:16	3-5	0-2	0-0	1	0	1	5	0	6	1	2	0	0	0	-30
00	Kintavious Dozier		32:52	5-15	1-4	3-4	1	1	2	1	5	14	1	4	2	0	1	-44
32	Malik Lamin		16:43	0-1	0-0	0-0	0	1	1	3	1	0	0	3	1	0	0	-26
1	Jimel Cofer		24:29	1-7	1-4	0-0	0	1	1	3	1	3	0	2	1	0	2	-29
3	Mikale Stevenson		17:37	1-4	0-1	0-0	0	1	1	0	0	2	2	2	1	0	0	-26
2	Zahad Munford		07:42	0-0	0-0	0-0	0	1	1	1	0	0	0	0	0	0	0	-6
Tear	n						1	1	2			0		1				

Shoot	ing By Pe	eriod
1st FG%	6-24	25.0%
3PT%	0-3	0.0%
FT%	2-3	66.7%
2 nd FG%	8-25	32.0%
3PT%	3-9	33.3%
FT%	4-4	100%
GM FG%	14-49	28.6%
3PT%	3-12	25.0%
FT%	6-7	85.7%

Dead Ball Rebounds: 1, 0

lowa :	State - 86		Re	cord: 3-	0													
				FG	3P	FT	Re	bou	ınds	Fo	uls	ΤP	40	то	ст	Blo	cks	+/-
NO.	Name		Min	M-A	M-A	M-A	OR	DR	TOT	PF	FD	11	AS	10	31	BS	BA	+/-
0	Tre King	F	20:18	6-9	0-0	4-5	2	0	2	3	3	16	0	0	3	1	1	6
22	Milan Momcilovic	F	29:11	4-8	1-2	2-3	1	1	2	2	2	11	1	0	2	0	1	26
24	Hason Ward	F	14:41	3-7	0-0	2-4	3	1	4	4	4	8	1	0	1	1	0	0
3	Tamin Lipsey	G	32:01	2-9	0-3	2-4	1	2	3	3	3	6	5	3	4	0	0	19
10	Keshon Gilbert	G	23:03	6-9	0-1	4-5	0	6	6	4	5	16	2	4	1	0	0	20
5	Curtis Jones		28:11	5-11	2-6	2-2	0	3	3	2	2	14	2	1	1	0	0	23
12	Robert Jones		19:03	3-5	0-0	2-5	3	1	4	4	3	8	1	1	3	1	0	21
33	Omaha Biliew		12:46	0-3	0-0	2-2	3	2	5	0	1	2	1	0	2	1	1	18
4	Demarion Watson		12:52	1-3	0-0	0-0	1	4	5	1	0	2	1	0	0	1	1	17
1	Jackson Paveletzke		06:24	1-1	1-1	0-0	0	1	1	0	0	3	0	0	0	0	0	4
11	Kayden Fish		01:18	0-0	0-0	0-0	0	0	0	0	0	0	1	0	0	0	0	1
13	Cade Kelderman		00:12	0-0	0-0	0-0	0	0	0	0	0	0	0	0	0	0	0	0
Tean	n						1	1	2			0		0				
Tota	ls			31-65	4-13	20-30	15	22	37	23	23	86	15	9	17	5	4	31
													Te	chn	ical	Foul	s::N	ONE

Shooti	ng By Pe	riod
1 st FG%	17-35	48.6%
3PT%	0-4	0.0%
FT%	10-12	83.3%
2 nd FG%	14-30	46.7%
3PT%	4-9	44.4%
FT%	10-18	55.6%
GM FG%	31-65	47.7%
3PT%	4-13	30.8%
FT%	20-30	66.7%

													16	cnn	icai	roui	S::N	UN
owa	State - 92		Re	cord: 4-1	0													
				FG	3P	FT	Re	bou	ınds	Fo	uls	TP	46	то	СТ	Blo	cks	+/-
NO.	Name		Min	M-A	M-A	M-A	OR	DR	TOT	PF	FD	IP	AS	10	31	BS	BA	+/-
0	Tre King	F	21:31	3-5	0-0	0-0	3	5	8	1	0	6	0	2	0	0	0	28
12	Robert Jones	F	21:25	2-3	0-0	1-2	0	3	3	1	2	5	0	1	2	3	1	40
22	Milan Momcilovic	F	28:01	3-7	2-4	5-5	1	2	3	0	2	13	2	0	0	0	0	39
3	Tamin Lipsey	G	24:19	6-9	2-4	3-4	1	1	2	1	5	17	9	3	3	0	0	35
10	Keshon Gilbert	G	26:56	4-7	0-1	5-5	0	5	5	1	5	13	2	4	2	0	0	38
4	Demarion Watson		13:25	2-2	0-0	1-2	1	2	3	0	2	5	0	2	1	1	0	18
5	Curtis Jones		24:53	5-8	3-6	1-2	0	4	4	2	1	14	5	0	3	0	0	44
33	Omaha Biliew		20:03	6-7	0-0	2-3	2	1	3	2	2	14	0	0	1	0	0	29
11	Kayden Fish		07:25	0-2	0-0	0-0	0	2	2	0	0	0	0	0	0	0	1	1
1	Jackson Paveletzke		07:21	1-1	0-0	1-2	0	0	0	0	1	3	2	1	1	0	0	6
13	Cade Kelderman		02:55	0-0	0-0	2-2	0	0	0	0	1	2	0	0	1	0	0	0
23	Conrad Hawley		01:46	0-0	0-0	0-0	0	0	0	0	0	0	0	0	0	0	0	-3
Tear	n						1	3	4			0		1				
Tota	ls			32-51	7-15	21-27	9	28	37	8	21	92	20	14	14	4	2	55

Shooti	ng By Pe	riod
1st FG%	19-28	67.9%
3PT%	5-9	55.6%
FT%	5-7	71.4%
2 nd FG%	13-23	56.5%
3PT%	2-6	33.3%
FT%	16-20	80%
GM FG%	32-51	62.7%
3PT%	7-15	46.7%
FT%	21-27	77.8%
Dead	Ball Rebo	unds: 5. (

	IDST	ISU	Points f
Biggest lead	3 (1 st 19:40)	32 (2 nd 4:20)	Turnove
Best Scoring Run	5(1st 10:52)	17(1 st 14:55)	
Lead Changes		1	Second
Times Tied		1	Fast Bre
T	04.04	00.00	

oints from	IDST	ISU	Per	riod	by Pe	riod S	coring
urnovers	8	24			1st	2nd	TOT
aint	12	46	I.D.	ST	25	30	55
econd Chance	7	12	I ID	51	25	30	55
ast Breaks	0	15	10	SU	44	42	86
ench	21	29	12	ou	44	42	86

GRA ISU Biggest lead 2 (1st 19:15) 58 (2nd 1:53) Best Scoring Run 4(2nd 17:21) 17(1st 8:26) Lead Changes Times Tied Time with Lead 00:15 39:00

1								
ł	Points from	GRA	ISU	1	Period	by Pe	eriod S	coring
l	Turnovers	9	28	ľ		1st	2nd	TOT
	Paint	18	48		004		-00	07
	Second Chance	2	6		GRA	14	23	37
1	Fast Breaks	6	11		ISU	48	44	92
1	Bench	19	38	1	150	40	44	92



Official Basketball Box Score - Final **Iowa St. at VCU**11/23/23 State Farm Field House, Lake Buena Vista, Fia. 2023-24 Men's Basketball

Game Time: 4:30 PM Game Duration: 2:11 Attendance: 2,458

Official Basketball Box Score - Final **Iowa St. at Virginia Tech** 11/24/23 State Farm Field House, Lake Buena Vista, Fla. 2023-24 Men's Basketball

Officials: Rick Crawford, Don Daily, Courtney Green

lowa	St 68		Re	cord: 5-	0													
				FG	3P	FT	Re	bou	ınds	Fo	uls	тп	AS	то	ет	Blo	cks	+/-
NO.	Name		Min	M-A	M-A	M-A	OR	DR	TOT	PF	FD	11-	AS	10	31	BS	BA	+/-
0	Tre King	F	29:52	2-4	0-0	0-1	2	1	3	2	3	4	0	3	2	0	1	-1
12	Robert Jones	F	30:59	6-7	0-0	0-2	4	1	5	1	1	12	1	1	1	1	0	9
22	Milan Momcilovic	F	27:05	2-9	0-4	0-0	0	0	0	1	0	4	0	0	0	0	0	3
3	Tamin Lipsey	G	38:14	8-16	2-5	4-8	1	6	7	3	6	22	4	1	3	0	0	2
10	Keshon Gilbert	G	29:43	5-12	0-1	12-15	4	6	10	3	8	22	2	2	1	0	1	9
5	Curtis Jones		27:40	1-9	0-3	2-4	1	2	3	3	3	4	4	0	0	0	3	9
33	Omaha Biliew		10:12	0-1	0-0	0-0	1	1	2	1	1	0	0	0	0	0	0	-7
1	Jackson Paveletzke		05:26	0-1	0-0	0-0	0	1	1	0	0	0	0	0	0	0	0	-7
4	Demarion Watson		00:49	0-0	0-0	0-0	0	0	0	0	0	0	0	0	0	0	0	3
Tear	n				•	•	4	3	7			0		0				
Tota	le			24-59	2-13	18-30	17	21	38	14	22	68	11	7	7	1	5	4

Shootii	ng By Pe	riod
1st FG%	7-31	22.6%
3PT%	2-7	28.6%
FT%	8-13	61.5%
2 nd FG%	17-28	60.7%
3PT%	0-6	0.0%
FT%	10-17	58.8%
GM FG%	24-59	40.7%
3PT%	2-13	15.4%
FT%	18-30	60.0%
Dead	Ball Rebo	unds: 6, 0

				FG	3P	FT	Re	hou	nds	Fο	uls					Rin	cks	
NO.	Name		Min	M-A	M-A	M-A	OR		TOT		FD	TP	AS	то	ST	BS	BA	+/-
0	Tre King	F	24:32	3-6	0-1	4-4	1	6	7	4	3	10	1	2	1	0	1	-9
12	Robert Jones	F	23:14	2-3	0-0	1-2	3	4	7	1	1	5	0	1	0	1	0	1
22	Milan Momcilovic	F	35:19	7-10	3-5	4-5	1	1	2	4	4	21	0	2	2	0	0	-4
3	Tamin Lipsey	G	35:37	6-13	1-3	5-8	3	2	5	2	6	18	4	5	3	0	0	-12
10	Keshon Gilbert	G	30:21	1-6	0-4	1-6	0	3	3	4	3	3	4	2	2	0	0	-4
5	Curtis Jones		25:49	1-8	1-7	0-0	0	2	2	2	0	3	2	0	1	0	0	-11
33	Omaha Biliew		04:22	0-0	0-0	0-0	0	1	1	0	0	0	0	1	0	0	0	-4
4	Demarion Watson		07:29	0-0	0-0	0-0	0	1	1	1	0	0	0	0	0	0	0	-5
1	Jackson Paveletzke		13:18	1-4	0-1	0-1	0	1	1	1	1	2	1	0	0	0	0	3
Tean	n						1	0	1			0		0				
Tota	ls			21-50	5-21	15-26	9	21	30	19	18	62	12	13	9	1	1	-9
													Te	echn	ical	Fou	ls::N	ONE

Shooti	ng By Pe	riod
1st FG%	11-27	40.7%
3PT%	2-9	22.2%
FT%	6-9	66.7%
2 nd FG%	10-23	43.5%
3PT%	3-12	25.0%
FT%	9-17	52.9%
GM FG%	21-50	42.0%
3PT%	5-21	23.8%
FT%	15-26	57.7%
Dead	Ball Rebo	unds: 4, 0

													16	cnn	icai	rou	IS::N	ONE
VCU-	- 64		Re	cord: 3-	2													
				FG	3P	FT	Re	bou	ınds	Fo	uls	TP		то	от.	Blo	cks	+/-
NO.	Name		Min	M-A	M-A	M-A	OR	DR	TOT	PF	FD	IP	AS	10	31	BS	BA	+/-
8	Michael Belle	F	28:49	4-6	2-2	4-4	1	2	3	1	2	14	2	3	0	1	0	-9
13	Kuany Kuany	F	15:41	0-2	0-2	2-2	0	2	2	4	2	2	0	1	0	0	0	15
21	Christian Fermin	С	37:10	5-5	0-0	2-4	2	0	2	5	2	12	1	4	1	3	0	-5
2	Zeb Jackson	G	34:23	4-12	2-7	0-0	0	5	5	3	0	10	0	3	1	0	0	-6
11	Max Shulga	G	36:51	4-9	4-7	5-6	0	3	3	4	5	17	8	2	1	0	1	-4
10	Toibu Lawal		26:43	1-3	0-0	1-2	0	3	3	1	2	3	0	1	0	1	0	-17
1	Jason Nelson		17:03	2-6	2-4	0-0	0	2	2	4	1	6	0	1	0	0	0	4
5	Alphonzo Billups III		03:20	0-1	0-1	0-0	0	0	0	0	0	0	0	1	0	0	0	2
Tea	n			•			2	7	9			0		0				
Tota	als			20-44	10-23	14-18	5	24	29	22	14	64	11	16	3	5	1	-4
													Te	echn	ical	Fou	ls::N	ONE

Shooting By Period										
1 st	FG%	11-20	55.0%							
	3PT%	5-10	50.0%							
	FT%	6-7	85.7%							
2 nd	FG%	9-24	37.5%							
	3PT%	5-13	38.5%							
	FT%	8-11	72.7%							
GM	FG%	20-44	45.5%							
	3PT%	10-23	43.5%							
	FT%	14-18	77.8%							

/irgi	nia Tech - 71		Re	cord: 5-	1													
				FG	3P	FT	Re	bou	ınds	Fo	uls	TP	AS	то	ст	Blo	cks	+/
NO.	Name		Min	M-A	M-A	M-A	OR	DR	TOT	PF	FD	11-	AS	10	31	BS	BA	+/-
31	Robbie Beran	F	15:54	1-4	0-2	2-2	1	1	2	4	2	4	0	0	0	0	0	0
15	Lynn Kidd	С	28:32	5-6	0-0	3-3	1	3	4	2	4	13	2	3	1	0	0	3
0	Hunter Cattoor	G	25:42	4-9	3-7	7-8	0	3	3	5	3	18	1	1	1	0	0	5
2	MJ Collins	G	27:46	1-8	0-3	2-2	1	4	5	1	1	4	3	2	4	0	0	9
3	Sean Pedulla	G	32:56	5-9	5-7	2-2	0	4	4	2	5	17	6	5	1	0	1	14
4	Mekhi Long		23:59	1-4	0-2	2-2	1	7	8	2	1	4	1	2	0	0	0	9
34	Mylyjael Poteat		10:57	0-1	0-0	1-2	2	0	2	0	1	1	1	0	0	1	0	6
23	Tyler Nickel		27:10	3-7	3-6	1-2	2	1	3	1	2	10	1	2	0	0	0	4
10	Brandon Rechsteiner		07:04	0-1	0-1	0-0	0	0	0	1	0	0	1	0	0	0	0	-5
Tea	n		•	•	•		0	4	4			0		0				
Tota	ls			20-49	11-28	20-23	8	27	35	18	19	71	16	15	7	1	1	9
							•			•			Te	chn	cal	Foul	s::N	ONI

	Shooti	ng By Pe	riod
1 st	FG%	13-28	46.4%
	3PT%	8-18	44.4%
	FT%	6-7	85.7%
2 nd	FG%	7-21	33.3%
	3PT%	3-10	30.0%
	FT%	14-16	87.5%
GM	FG%	20-49	40.8%
	3PT%	11-28	39.3%
	FT%	20-23	87.0%
	Dead	Ball Rebo	unds: 3, (

	ISU	VCU
Biggest lead	4 (1 st 14:07)	15 (1 st 2:53)
Best Scoring Run	9(1st 14:07)	14(1st 5:04)
Lead Changes		5
Times Tied		3
Time with Lead	03:50	35:08

				Te	chnica	al Fouls
oints from	ISU	VCU	Period	by Pe	eriod S	coring
ırnovers	11	4		1st	2nd	TOT
aint	42	18	ISU		44	-00
econd Chance	9	9	ISU	24	44	68
st Breaks	7	5	VCU	33	31	64
ench	4	9	VCU	33	31	64
				•		

	ISU	VAT	Points from
Biggest lead	3 (1 st 18:05)	12 (1 st 0:10)	Turnovers
Best Scoring Run	9(2 nd 8:44)	9(1st 2:27)	Paint
Lead Changes		B	Second Chance
Times Tied		7	Fast Breaks
Time with Lead	05:19	29:08	Bench

	ISU	VAT	Period	Period by Period Scoring										
	12	7		1st	2nd	TOT								
	26	16	1011	-00	-00	-00								
e	8	10	ISU	30	32	62								
	8	5	VAT	40	31	71								
	5	15	VAI	40	31	71								

NC44

Officials: Don Daily, Tyler Kumpf, Shane Staggs

Texas	A&M - 73		Re	cord: 6-	1													
				FG	3P	FT	Re	bou	nds	Fo	uls	TD	AS	τ0	СТ	Blo	cks	+/-
NO.	Name		Min	M-A	M-A	M-A	OR	DR	TOT	PF	FD	IP	AS	10	31	BS	BA	+/-
10	Wildens Leveque	F	22:24	3-4	0-0	0-0	2	5	7	3	0	6	0	0	0	2	0	4
13	Solomon Washington	F	30:05	6-9	3-4	3-5	1	5	6	3	4	18	1	1	1	0	1	7
0	Jace Carter	G	30:11	2-8	0-3	5-6	5	3	8	2	3	9	1	0	0	0	1	4
2	Hayden Hefner	G	23:56	3-9	2-5	1-4	2	4	6	3	3	9	0	0	2	0	0	-7
4	Wade Taylor IV	G	34:50	5-15	0-6	4-4	0	2	2	4	3	14	4	8	3	0	0	7
11	Andersson Garcia		28:47	4-4	0-0	1-4	3	3	6	2	4	9	2	1	4	0	0	-7
35	Manny Obaseki		15:54	1-7	0-2	0-0	1	2	3	4	1	2	1	3	1	0	0	2
3	Bryce Lindsay		02:14	0-0	0-0	0-0	0	0	0	0	0	0	0	0	0	0	0	-1
5	Eli Lawrence		11:39	2-8	1-4	1-2	0	3	3	0	2	6	1	0	0	1	0	11
Tear	n			•			1	0	1			0		0				
Tota	ls			26-64	6-24	15-25	15	27	42	21	20	73	10	13	11	3	2	4
													Te	chn	ical	Foul	s::N	ONE

ш		Snooti	ng By Pe	rioa
1	1 st	FG%	9-31	29.0%
1		3PT%	2-13	15.4%
ı		FT%	5-9	55.6%
ı	2 nd	FG%	17-33	51.5%
		3PT%	4-11	36.4%
		FT%	10-16	62.5%
ı	GM	FG%	26-64	40.6%
		3PT%	6-24	25.0%
ı		FT%	15-25	60.0%
		Dead	Ball Rebo	unds: 4, 1
1				

wa	St 99	- 1	Reco	ord: 6-	2													
				FG	3P	FT	Re	bou	nds	Fo	uls	ΤP	۸.	то	ет	Blo	cks	+/-
10.	Name	Mir	۱ ا	M-A	M-A	M-A	OR	DR	TOT	PF	FD	11-	AS	10	31	BS	BA	+/-
0	Tre King	F 32:0	9 1	0-15	0-1	4-6	3	2	5	3	3	24	3	1	2	0	1	13
12	Robert Jones	F 20:1	0 6	6-10	0-0	0-0	1	1	2	5	0	12	1	0	0	0	1	21
22	Milan Momcilovic	F 33:1	5 3	3-10	2-5	2-2	0	5	5	3	2	10	2	0	0	2	0	21
3	Tamin Lipsey	35:2	3 6	6-10	1-2	2-3	3	7	10	1	4	15	10	3	4	0	1	16
10	Keshon Gilbert	33:4	4 8	8-14	2-5	3-6	1	2	3	2	4	21	7	1	3	0	0	21
5	Curtis Jones	14:3	7 :	2-3	2-2	0-0	0	3	3	0	0	6	0	1	0	0	0	-7
33	Omaha Biliew	05:5	4	0-0	0-0	0-0	0	0	0	1	0	0	0	1	0	0	0	-17
1	Jackson Paveletzke	24:4	8	4-7	0-2	3-4	0	3	3	1	3	11	6	2	0	0	0	27
ear	n						3	0	3			0		0				
ota	ls		3	9-69	7-17	14-21	11	23	34	16	16	99	29	9	9	2	3	19
													T	echr	ical	Fou	ls::N	ONE

Ш	Shooting By Period												
ı	1st FG%	18-35	51.4%										
1	3PT%	3-8	37.5%										
ı	FT%	2-3	66.7%										
ı	2 nd FG%	21-34	61.8%										
	3PT%	4-9	44.4%										
ı	FT%	12-18	66.7%										
	GM FG%	39-69	56.5%										
ı	3PT%	7-17	41.2%										
	FT%	14-21	66.7%										
ı	Dead	Ball Rebo	unds: 4, 0										
1													

Officials: Jeb Hartness, Brent Hampton, Tony Chiazza

lowa :	St 69		Re	cord: 5-	2													
				FG	3P	FT	Re	bou	nds	Fo	uls	ΤP	AS	τ0	СТ	Blo	cks	. 1
NO.	Name		Min	M-A	M-A	M-A	OR	DR	TOT	PF	FD	IP	AS	10	31	BS	BA	+/-
0	Tre King	Ŧ	18:37	0-2	0-0	2-2	1	3	4	4	2	2	1	3	0	0	0	2
12	Robert Jones	F	30:52	3-5	0-0	3-4	3	5	8	3	5	9	0	0	2	1	0	-8
22	Milan Momcilovic	F	33:35	5-14	4-13	1-2	0	1	1	1	1	15	0	1	0	1	0	-2
3	Tamin Lipsey	G	34:01	3-11	0-4	4-8	5	9	14	5	5	10	4	2	3	0	1	-3
10	Keshon Gilbert	G	32:45	4-11	2-4	4-4	0	2	2	1	4	14	7	6	3	0	2	-6
5	Curtis Jones		21:21	5-13	2-9	0-0	3	2	5	2	0	12	1	3	0	0	0	1
33	Omaha Biliew		05:55	0-0	0-0	0-0	1	1	2	0	0	0	0	0	1	0	0	5
1	Jackson Paveletzke		22:39	1-5	1-4	4-7	0	2	2	3	4	7	1	1	0	0	0	-6
4	Demarion Watson		00:17	0-0	0-0	0-0	0	0	0	1	0	0	0	0	0	0	0	-3
Tear	n						4	2	6			0		0				•
Tota	ls			21-61	9-34	18-27	17	27	44	20	21	69	14	16	9	2	3	-4

	Shooti	ng By Pe	riod
1 st	FG%	12-28	42.9%
	3PT%	7-15	46.7%
	FT%	4-5	80%
2 ^{ne}	FG%	9-33	27.3%
	3PT%	2-19	10.5%
	FT%	14-22	63.6%
GN	IFG%	21-61	34.4%
	3PT%	9-34	26.5%
1	FT%	18-27	66.7%
	Dead	Ball Rebo	unds: 4, 2

									• • • • • • • • • • • • • • • • • • • •		····			0			
DePa	ul - 80																
			FG	3P	FT	Re	eboι	nds	Fo	uls	TP	AS	то	٩т	Blo	cks	+/-
NO.	Name	Min	M-A	M-A	M-A	OR	DR	TOT	PF	FD	١	70		٥.	BS	BA	T/-
21	Da'Sean Nelson	22:07	3-10	0-1	2-2	2	3	5	5	2	8	2	4	1	2	1	-2
25	Jeremiah Oden	35:02	8-13	6-7	3-4	2	2	4	2	2	25	1	1	1	0	1	-13
2	Chico Carter, Jr. 0	37:41	5-10	2-3	2-2	1	3	4	1	1	14	8	6	3	1	0	-16
10	Jaden Henley C	26:50	2-6	0-1	6-6	1	0	1	1	3	10	1	1	1	0	0	-11
22	Elijah Fisher	31:59	3-5	0-0	2-2	0	6	6	3	2	8	1	2	2	0	0	-16
4	K.T. Raimey	20:35	4-8	1-3	0-0	0	2	2	2	1	9	0	2	0	0	0	-11
5	Churchill Abass	11:44	0-0	0-0	4-6	1	2	3	0	3	4	0	0	0	0	0	-20
12	Mac Etienne	04:09	0-0	0-0	0-0	0	1	1	1	1	0	0	1	0	0	0	0
11	Keyondre Young	08:29	0-3	0-3	2-2	0	1	1	1	1	2	1	0	0	0	0	-5
35	Dramane Camara	01:24	0-1	0-1	0-0	0	0	0	0	0	0	0	0	0	0	0	-1
Tear	n					2	2	4			0		0				
Totals 25-56 9-19 21-2-							22	31	16	16	80	14	17	8	3	2	-19
												T.	ohn	iool	E0	lov:NI	ONE

Shooti	ng By Pe	eriod
1st FG%	14-30	46.7%
3PT%	7-11	63.6%
FT%	2-2	100%
2 nd FG%	11-26	42.3%
3PT%	2-8	25.0%
FT%	19-22	86.4%
GM FG%	25-56	44.6%
3PT%	9-19	47.4%
FT%	21-24	87.5%
Dead	Ball Rebo	unds: 2, 0

	TAM	ISU		_					
Biggest lead	o cond o 440			TAM		Period	by Pe	eriod S	coring
	8 (2 nd 0:44)	, ,	Turnovers	19	12		1st	2nd	TOT
Best Scoring Run	16(2 nd 18:18)	8(1st 15:34)	Paint	30	18				
Lead Changes	1		Second Chance	16	19	TAM	25	48	73
Times Tied	3		Fast Breaks	18	17	ISU	35	34	69
Time with Lead	12:30	25:42	Bench	17	19	150	33	34	69

	ISU	DPU	ı
Biggest lead	23 (2 nd 14:43)	10 (1 st 13:20)	
Best Scoring Run	13(2 nd 14:43)	13(1 st 13:20)	l
Lead Changes	2	2	1
Times Tied	1		Ī
Time with Lead	33:34	06:13	Ī

Points from	ISU	DPU	Period	by P	eriod S	Scoring
Turnovers	30	14		1st	2nd	TOT
Paint	52	24				
Second Chance	21	9	ISU	41	58	99
Fast Breaks	19	13	DPU	37	43	80
Bench	17	15	DPU	3/	43	80



NO. Name

NO. Name

0 Tre King
12 Robert Jones
22 Milan Momcilovic
3 Tamin Lipsey
10 Keshon Gilbert
4 Demarion Watson
5 Curtis Jones
1 Jackson Paveletzke

Official Basketball Box Score - Final lowa at lowa State 07/23 James H. Hiton Colseum, Arnes, Iowa 2023-24 Men's Basketball

NC44

Officials: Gary Maxwell, Kelly Self, Blake Harr

Shooting By Period

1st FG% 9-22 40.9%

3PT% 6-8 75.0%

FT% 11-13 94.6%

2nd FG% 10-35 28.6%

3PT% 0-0 0%

GM FG% 19-57 33.3%

3PT% 17-19 36.8%

FF% 11-13 84.6%

Dead Ball Rebounds: 2.0

Dead Ball Rebounds: 2.0

lowa	- 65	Re	cord: 5-	4														
			FG	3P	FT	Re	bou	nds	Fo	uls	TD	Λς.	то	ςт	Blo	cks	+/-	П
NO.	Name	Min	M-A	M-A	M-A	OR	DR	TOT	PF	FD		~5		٥.	BS	BA	T/-	Н
22	Patrick McCaffery	16:50	0-3	0-2	0-0	0	1	1	0	0	0	0	0	0	0	0	-25	Н
23	Ben Krikke	27:47	4-8	0-1	0-0	1	2	3	1	0	8	0	1	0	0	1	-32	П
4	Josh Dix (11:52	2-3	1-2	0-0	0	0	0	2	0	5	2	2	1	0	0	5	
11	Tony Perkins (22:14	2-7	1-2	1-2	0	1	1	3	1	6	2	3	1	0	0	-23	П
20	Payton Sandfort (31:20	4-9	4-9	2-3	1	5	6	3	1	14	3	2	2	0	0	-21	
5	Dasonte Bowen	20:46	3-8	0-1	7-7	1	1	2	4	4	13	4	1	1	0	3	2	П
32	Owen Freeman	19:02	5-6	0-0	1-2	4	4	8	3	3	11	0	4	1	3	0	-15	
2	Brock Harding	22:37	1-6	1-4	2-2	0	2	2	4	2	5	3	3	2	0	1	-16	П
13	Ladji Dembele	13:29	0-3	0-2	0-0	0	1	1	0	2	0	0	0	1	0	1	1	Ι'
24	Pryce Sandfort	08:40	1-4	1-3	0-0	0	1	1	0	0	3	0	2	0	0	0	-4	
0	Even Brauns	05:23	0-0	0-0	0-0	1	2	3	1	0	0	0	1	0	0	0	3	
Tear	Team						3	5			0		0					ı
Tota	ls		22-57	8-26	13-16	10	23	33	21	13	65	14	19	9	3	6	-25	

13	65	14	19	9	3	6	-25	
		Te	chn	ical	Foul	s::N	ONE	
ls	тр	40	то	ст	Blo	cks	+/-	
FD	11-	AS	10	31	BS	BA	+/-	

IOWA 29 36 65 ISU 47 43

Shootii	ng By Pe	riod
1 st FG%	9-26	34.6%
3PT%	6-15	40.0%
FT%	5-7	71.4%
2 nd FG%	13-31	41.9%
3PT%	2-11	18.2%
FT%	8-9	88.9%
GM FG%	22-57	38.6%
3PT%	8-26	30.8%
FT%	13-16	81.3%
Dead	Ball Rebo	unds: 2, 0

Shooting By Period 1st FG% 18-33 54.

1st Fo% 18-33 S4.5% 3PT% 3-9 33.3% FT% 8-12 66.7% 2nd Fo% 14-27 51.9% 3PT% 5-8 62.5% FT% 10-14 71.4% GM Fo% 32-80 53.3% 3PT% 8-17 47.1% FT% 18-26 99.2%

54.5% 33.3% 66.7%

Prairi	e View A&M - 56		Re	cord: 4-	4													
				FG	3P	FT	Re	bοι	ınds	Fo	uls	TP	40	то	ет	Blo	cks	+/-
NO.	Name		Min	M-A	M-A	M-A	OR	DR	TOT	PF	FD	11-	АЗ	10	31	BS	BA	+/-
3	Brian Myles	F	12:33	3-5	1-1	1-2	3	2	5	4	3	8	0	2	3	1	0	-12
25	Chris Felix, Jr.	F	33:55	2-6	0-0	5-5	1	0	1	2	2	9	3	4	1	1	1	-28
4	Charles Smith, IV	G	08:41	0-2	0-0	0-0	0	0	0	3	1	0	0	1	0	0	0	-1
11	Nick Gazelas	G	31:07	2-9	2-4	0-0	0	1	- 1	5	0	6	1	3	1	0	0	-41
30	Andre Nunley	G	15:30	1-1	0-0	0-0	1	1	2	4	0	2	2	2	1	0	0	-24
14	Javontae Hopkins		26:05	2-12	0-3	5-6	0	1	- 1	2	6	9	1	5	1	1	3	-45
12	Orlando Horton, Jr.		27:12	2-7	1-4	0-0	1	0	- 1	4	3	5	3	5	4	0	0	-33
1	Charles Lane, Jr.		24:31	5-10	3-7	0-0	0	4	4	0	1	13	1	3	1	0	0	-31
00	Kevin McGaskey		11:30	1-2	0-0	0-0	2	1	3	3	1	2	0	4	1	0	0	-25
13	Justin Nimmer		08:31	1-3	0-0	0-0	2	1	3	2	0	2	0	0	1	0	1	-12
33	Mckinley Harris		00:25	0-0	0-0	0-0	0	0	0	1	0	0	0	0	0	0	0	-3
Tear	n			•			1	0	1			0		0				
Tota	ils			19-57	7-19	11-13	11	11	22	30	17	56	11	29	14	3	5	-51
											Tec	chnic	cal F	ouls	:Ga	zelas	2 nd	13:4
	01-1- 407		-															

Tota	ıls		19-57	7-19	11-13	11	11	22	30	17	56	11	29	14	3	5	-51
										Tec	chnic	al Fo	ouls:	Gaz	elas	2 nd 1	3:46
owa	State - 107	Re	cord: 8-	2													
			FG	3P	FT	Re	bou	ınds	Fo	uls	TP	۸۶	то	ςт	Blo	cks	+/-
NO.	. Name	Min	M-A	M-A	M-A	OR	DR	TOT	PF	FD		МЗ	Ľ	31	BS	ВА	+/-
0	Tre King F	10:45	0-0	0-0	7-8	2	2	4	3	5	7	0	4	1	0	0	14
12			3-5	0-0	0-0	3	5	8	0	0	6	1	2	0	2	0	24
22				1-1	6-6	1	7	8	2	2	15	0	1	0	3	0	35
3	3 Tamin Lipsey G 29:1		6-10	1-3	6-8	1	3	4	2	6	19	5	3	8	0	1	38
10	Keshon Gilbert G	32:53	6-11	0-2	8-10	4	4	8	2	6	20	8	8	0	0	1	32
5	Curtis Jones	29:19	7-11	6-8	2-2	0	4	4	2	1	22	2	1	3	0	0	47
33	Omaha Biliew	13:18	2-2	0-0	5-9	0	1	1	4	6	9	1	2	1	0	0	21
1	Jackson Paveletzke	26:42	3-7	1-1	2-3	0	1	1	2	2	9	2	3	1	0	1	29
4	Demarion Watson	05:23	0-0	0-0	0-0	1	0	1	0	0	0	0	1	0	0	0	4
13	Cade Kelderman	03:00	0-0	0-0	0-0	0	0	0	0	0	0	0	0	2	0	0	7
23	Conrad Hawley	01:32	0-0	0-0	0-2	0	0	0	0	1	0	0	0	0	0	0	4
Tear	n				4	0	4	1	П	0		0	I				
Totals 31-51					36-48	16	27	43	17	29	107	19	25	16	5	3	51
						_	_		_	_			٠.				

Shooti	ng By Pe	riod
1 st FG%	15-27	55.6%
3PT%	7-10	70.0%
FT%	15-18	83.3%
2 nd FG%	16-24	66.7%
3PT%	2-5	40.0%
FT%	21-30	70%
GM FG%	31-51	60.8%
3PT%	9-15	60.0%
FT%	36-48	75.0%

							COLI	iicai i	ouisv
	PVAM	ISU	Points from	PVAM	ICII				
Biggest lead	4 (4St 47-00)	51 (2 nd 0:21)				Period b	y Pe	riod S	coring
				19	34		1st	2nd	TOT
Best Scoring Run	5(1st 12:21)	18(2 nd 13:12)	Paint	16	44	D\(.444	0.5	-	
Lead Changes		6	Second Chance	9	24	PVAM	35	21	56
Times Tied		3	Fast Breaks	4	21	ISU	52	55	107
Time with Lead	03:58	35:09	Bench	31	40	150	52	55	107
Come MeteorClass A Too	bolook DIVAM #1	Covoloo (12:46-2	ad) A Foulad Out DVAM	#11 Corol	00 (1:00)				

9(2 nd 8:51)	32 (2 nd 3:53) 7(1 st 7:27) 2	Points from Turnovers Paint Second Chance Fast Breaks		25 46 17
,	, ,	Paint Second Chance	18	46 17
	2			
	n	East Procks	10	40
		rast breaks	13	10
00:35	39:08	Bench	32	11
WA #2 Harding	(14:21, 2nd); IOW	A #2 Harding (6:30, 2nd)	•	
N				00.33 39.06 Bertich 32 A #2 Harding (14.21, 2nd); IOWA #2 Harding (6.30, 2nd) ◆

Official Basketball Box Score - Final Florida A&M at Iowa State

NC44

Official Basketball Box Score - Final

Eastern Illinois at Iowa State

Officials: Kelly Self. Brooks Wells. Chris Pacsi

					_			_	_							_	
			FG	3P	FT	Re	bou	nds	Fo	uls	TP	AS	TΩ	ST	Blo	cks	+
Name		Min	M-A	M-A	M-A	OR	DR	TOT	PF	FD	••	~~		٠.	BS	BA	
Keith Lamar	Т	33:19	9-19	7-13	2-3	3	5	8	4	4	27	1	3	0	0	1	-3
Roderick Coffee III	F	27:02	0-5	0-3	1-2	1	3	4	4	1	1	3	3	0	0	1	-2
Shannon Grant	F	24:33	4-6	0-0	0-3	0	2	2	3	2	8	1	2	0	0	0	-1
Hantz Louis-Jeune	G	15:13	0-4	0-2	0-0	2	1	3	4	1	0	2	0	0	0	0	-2
K'Jei Parker	G	25:39	2-6	0-3	0-0	0	3	3	2	0	4	2	9	0	0	0	-3
Love Bettis		07:18	0-2	0-0	0-0	0	1	1	0	0	0	0	1	0	0	1	-1
Morrell Schramm		31:57	3-7	2-5	2-2	2	6	8	0	2	10	4	3	0	0	0	-1
Ja'Derryus Eatmon		10:13	0-0	0-0	3-4	0	0	0	1	2	3	0	1	0	1	0	-1
Jordan Chatman		04:54	1-1	1-1	0-0	0	0	0	1	0	3	0	1	0	0	0	-5
Chase Barrs		08:37	0-0	0-0	0-0	1	2	3	0	0	0	0	0	0	1	0	-3
Miles Hall		11:15	1-1	0-0	0-0	0	0	0	1	0	2	1	0	0	0	0	-4
1						2	2	4			0		0				
s			20-51	10-27	8-14	11	25	36	20	12	58	14	23	0	2	3	-3
1	Roderick Coffee III Shannon Grant Hantz Louis-Jeune KJei Parker Love Bettis Worrell Schramm Ja Derryus Eatmon Jordan Chatman Chase Barrs Miles Hall	Roderick Coffee III F Shannon Grant F Hantz Louis-Jeune G KJei Parker Love Bettis Morrell Schramm Ja'Dernyus Eatmon Jordan Chatman Chase Barrs Miles Hall	Roderick Coffee III	Roderick Coffee III	Roderick Coffee III F 27:02 0-5 0-3 Shannon Grant F 24:33 4-6 0-0 Hantz Louis-Joune G 15:13 0-4 0-2 Clei Parker G 25:39 2-6 0-3 Love Bettis 07:18 0-2 0-0 Morrell Schramm 31:57 3-7 2-5 JaZberryus Eatmon 10:13 0-0 0-0 Jordan Chattman 04:54 1-1 1-1 1-1 Chase Barrs 08:37 0-0 0-0 0-0 Miles Hall 11:15 1-1 0-0 0-0	Roderick Coffee III F 27:02 0.5 0.3 1.2 Shannon Grant F 24:33 4.6 0.0 0.3 Alariz Louis-Joune G 15:13 0.4 0.2 0.0 Clei Parker G 25:39 2.6 0.3 0.0 Love Bettis 07:18 0.2 0.0 0.0 3.4 Morrell Schramm 31:57 3.7 2.5 2.2 JaZberyus Eatmon 10:13 0.0 0.0 3.4 Jordan Chalman 04:54 1.1 1.1 0.0 0.0 0.0 Chase Barrs 08:37 0.0 0.0 0.0 0.0 0.0 Miles Hall 11:15 1.1 1.0 0.0 0.0	Roderick Coffee III	Roderick Coffee III F 2702 0.5 0.3 1.2 1 3 Shannon Grant F 24:33 4.6 0.2 0.0 0.3 0.0 0.3 0.0 0.2 1 Alariz Louis-Jaune G 15:13 0.4 0.2 0.0 0.2 1 Clei Parker G 25:39 2.6 0.3 0.0 0 0 0 0 0 0 0 0 0 0 0 0 0 0 0 0 0 0 0 0 0 0 0 0 0 0 0 0 0 0 0 0 0 0 0 0 0 0 0 0 0 0 0 0 0 0 0 0 0 0 0 0 0 0 0 0 0 0 0 0 0 0 0 0	Roderick Coffee III F 27:02 0.5 0.3 1.2 1.3 4.8 Shannon Grant F 24:33 4.6 0.0 0.3 0.2 2 2 Alanzic Louis-Joune G 15:13 0.4 0.2 0.0 0.2 1 3 3 Clei Parker G 25:39 2.6 0.3 0.0 0 3 3 Worell Schramm 31:57 3.7 2.5 2.2 2 6 8 MacDeryus Eatmon 10:13 0.0 0.0 3.4 0 0 0 0 0 0 0 0 0 0 0 0 0 0 0 0 0 0 0 0 0 0 0 0 0 0 0 0 0 0 0 0 0 0 0 0 0 0 0 0 0 0 0 0 0 0 0 0 <td< td=""><td> Roderick Coffee III</td><td> Roderick Coffee III</td><td> Roderick Coffee III</td><td>Roderick Coffee III</td><td> Roderick Coffee II</td><td>Rodorick Coffee III</td><td>Rodorick Coffee III</td><td> Roderick Coffee III</td></td<>	Roderick Coffee III	Roderick Coffee III	Roderick Coffee III	Roderick Coffee III	Roderick Coffee II	Rodorick Coffee III	Rodorick Coffee III	Roderick Coffee III

Shootii	ng By Pe	eriod
1 st FG%	9-22	40.9%
3PT%	5-12	41.7%
FT%	1-3	33.3%
2 nd FG%	11-29	37.9%
3PT%	5-15	33.3%
FT%	7-11	63.6%
GM FG%	20-51	39.2%
3PT%	10-27	37.0%
FT%	8-14	57.1%
Dead	Ball Rebo	unds: 1, 0

Shooti	ng By Pe	eriod	Н			
FG%	9-22	40.9%	Н	NO.	Name	
3PT%	5-12	41.7%	Н	23	Rodolfo Rufino Bolis	F
FT%	1-3	33.3%	Н	40	Kooper Jacobi	F
FG%	11-29	37.9%	Н	3	Nakyel Shelton	G
3PT%	5-15	33.3%	Н	11	Tiger Booker	G
FT%	7-11	63.6%	Н	25	Dan Luers	G
FG%	20-51	39.2%	Н	17	Lazar Grbovic	
3PT%	10-27	37.0%	Н	1	Corey Sawyer Jr	
FT%	8-14	57.1%	Н	24	Jaylin Gibson	
Dead	Ball Rebo	ounds: 1, 0		30	Kyndall Davis	
			- 1	4	Isaiah Griffin	
			- 1	Tean	1	

Easte	rn Illinois - 48		Red	cord: 6-7														
				FG	3P	FT	Re	bou	nds	Fo	uls	TP	۸c	то	ет	Blo	cks	+/-
NO.	Name		Min	M-A	M-A	M-A	OR	DR	TOT	PF	FD	IP	AS	10	31	BS	BA	+/-
23	Rodolfo Rufino Bolis	Т	14:23	0-2	0-0	0-0	0	3	3	2	0	0	1	2	0	1	1	-14
40	Kooper Jacobi	F	25:06	3-6	0-2	3-4	2	5	7	5	3	9	1	3	0	0	0	-25
3	Nakyel Shelton	G	22:15	4-9	3-7	0-0	0	1	1	2	0	11	1	2	0	0	0	-29
11	Tiger Booker	G	35:24	5-11	0-3	0-0	0	4	4	1	4	10	2	2	0	0	0	-27
25	Dan Luers	G	22:17	2-6	0-2	0-0	0	4	4	3	2	4	0	1	0	0	1	-22
17	Lazar Grbovic		09:25	0-0	0-0	0-0	0	1	1	2	0	0	1	1	1	0	0	-2
1	Corey Sawyer Jr		26:59	1-8	0-4	0-0	1	1	2	1	2	2	1	3	0	0	1	-16
24	Jaylin Gibson		18:13	0-1	0-0	1-2	0	3	3	1	1	1	2	2	1	0	0	-6
30	Kyndall Davis		21:01	4-7	0-2	0-0	1	2	3	2	0	8	1	1	0	0	0	-15
4	Isaiah Griffin		04:57	1-1	1-1	0-0	0	0	0	0	0	3	1	0	0	0	0	-4
Tear	n						1	3	4			0		0				
Tota	ls			20-51	4-21	4-6	5	27	32	19	12	48	11	17	2	1	3	-32
													Т	echi	nical	Fou	ls::N	ONE

		110	JUI U. 0-1																		
			FG	3P	FT	Re	bou	ınds	Fo	uls	TP	46	то	СТ	Blo	cks			Shooti	ng By Pe	riod
		Min	M-A	M-A	M-A	OR	DR	TOT	PF	FD	IP	AS	10	31	BS	BA	+/-	1 st	FG%	10-25	40.0%
no Bolis	F	14:23	0-2	0-0	0-0	0	3	3	2	0	0	1	2	0	1	1	-14		3PT%	2-12	16.7%
bi	F	25:06	3-6	0-2	3-4	2	5	7	5	3	9	1	3	0	0	0	-25		FT%	4-6	66.7%
on	G	22:15	4-9	3-7	0-0	0	1	1	2	0	11	1	2	0	0	0	-29	2 nd	FG%	10-26	38.5%
	G	35:24	5-11	0-3	0-0	0	4	4	1	4	10	2	2	0	0	0	-27		3PT%	2-9	22.2%
	G	22:17	2-6	0-2	0-0	0	4	4	3	2	4	0	1	0	0	1	-22		FT%	0-0	0%
ic		09:25	0-0	0-0	0-0	0	1	1	2	0	0	1	1	1	0	0	-2	GM	FG%	20-51	39.2%
er Jr		26:59	1-8	0-4	0-0	1	1	2	1	2	2	1	3	0	0	1	-16		3PT%	4-21	19.0%
n		18:13	0-1	0-0	1-2	0	3	3	1	1	1	2	2	1	0	0	-6		FT%	4-6	66.7%
s		21:01	4-7	0-2	0-0	1	2	3	2	0	8	1	1	0	0	0	-15		Dead	Ball Rebo	unds: 0, 0
		04:57	1-1	1-1	0-0	0	0	0	0	0	3	1	0	0	0	0	-4				
						1	3	4			0		0								
			20-51	4-21	4-6	5	27	32	19	12	48	11	17	2	1	3	-32				
												Т	echi	nical	Fou	ls::N	ONE				

owa	State - 96		Re	cord: 9-	2													
				FG	3P	FT	Re	bou	ınds	Fo	uls	TP	•	то	СТ	Blo	cks	. ,
NO.	Name		Min	M-A	M-A	M-A	OR	DR	TOT	PF	FD	IP	AS	10	31	BS	BA	+/-
0	Tre King	F	23:10	8-11	0-1	2-3	2	8	10	1	2	18	0	2	1	0	0	31
12	Robert Jones	F	22:47	2-5	0-0	1-2	1	2	3	3	1	5	1	1	1	1	1	19
22	Milan Momcilovic	F	26:30	6-9	1-3	1-1	0	4	4	3	2	14	4	0	1	1	0	34
3	Tamin Lipsey	G	31:29	7-13	5-7	0-1	0	3	3	1	2	19	5	0	3	0	0	25
10	Keshon Gilbert	G	26:01	2-7	0-3	6-11	0	2	2	0	7	10	5	2	4	1	0	25
1	Jackson Paveletzke		25:40	4-5	3-4	2-2	0	0	0	0	3	13	4	0	0	0	0	25
5	Curtis Jones		26:07	3-4	1-2	2-2	0	3	3	2	2	9	5	0	4	0	0	24
4	Demarion Watson		09:20	2-3	0-0	0-0	0	0	0	1	0	4	0	0	1	0	0	4
33	Omaha Biliew		05:14	1-2	0-0	2-2	1	2	3	0	1	4	0	0	0	0	1	2
13	Cade Kelderman		02:10	0-0	0-0	0-0	0	0	0	0	0	0	0	0	0	0	0	1
23	Conrad Hawley		01:32	0-0	0-0	0-0	0	0	0	1	0	0	0	0	0	0	0	0
Tear	n						1	1	2			0		0				
Tota	ıls			35-59	10-20	16-24	5	25	30	12	20	96	24	5	15	3	2	38
													Te	chni	cal	Foul	s::N	ONE

16-30 6-10 6-12 19-29 4-10	53.3% 60.0% 50% 65.5% 40.0%
6-12 19-29	50% 65.5%
19-29	65.5%
4-10	40.0%
10-12	83.3%
35-59	59.3%
10-20	50.0%
16-24	66.7%
	35-59 10-20

owa	State - 80	Re	cord: 10)-2													
			FG	3P	FT	Re	bou	ınds	Fo	uls	TP	AS	то	ст	Blo	cks	+/-
NO.	Name	Min	M-A	M-A	M-A	OR	DR	TOT	PF	FD	11-	АЗ	10	31	BS	BA	+/-
0	Tre King F	14:34	0-5	0-0	2-2	0	2	2	0	1	2	1	1	0	1	0	3
12	Robert Jones F	30:05	7-9	0-0	2-3	2	4	6	1	3	16	1	4	0	2	0	34
22	Milan Momcilovic F	27:54	5-8	1-4	5-5	0	3	3	3	6	16	1	1	1	0	0	25
3	Tamin Lipsey G	33:20	6-12	1-4	3-3	0	6	6	1	6	16	7	1	4	0	1	30
10	Keshon Gilbert G	26:42	1-3	1-2	1-2	0	2	2	4	1	4	5	1	0	0	0	20
5	Curtis Jones	30:57	6-11	5-9	1-1	0	3	3	2	1	18	1	0	1	0	0	33
1	Jackson Paveletzke	26:46	1-6	1-2	2-2	0	5	5	1	1	5	4	0	0	0	0	23
4	Demarion Watson	03:10	0-0	0-0	0-0	1	0	1	0	0	0	0	0	0	0	0	-2
13	Cade Kelderman	03:10	1-2	1-2	0-0	0	0	0	0	0	3	0	0	0	0	0	-2
33	Omaha Biliew	02:42	0-0	0-0	0-0	0	0	0	0	0	0	0	0	0	0	0	-2
23	Conrad Hawley	00:40	0-0	0-0	0-0	0	0	0	0	0	0	0	0	0	0	0	-2
Tear	n					1	3	4			0		0				
Tota	ls		27-56	10-23	16-18	4	28	32	12	19	80	20	8	6	3	1	32
												Te	chni	cal I	Foul	s::N	ONE

Shoot	ing By Pe	eriod
1 st FG%	13-28	46.4%
3PT%	6-13	46.2%
FT%	7-7	100%
2 nd FG%	14-28	50.0%
3PT%	4-10	40.0%
FT%	9-11	81.8%
GM FG%	27-56	48.2%
3PT%	10-23	43.5%
FT%	16-18	88.9%
Dead	Ball Rebo	unds: 0, 0

	FAMU	ISU	Points from	FAMU	ISU		_		
Biggest lead	n (1st 2n-nn)	39 (2 nd 1:32)		FAINO		Period b	, .		
	. (,	(- ,	Turriovers	/	31		1st	2nd	TOT
Best Scoring Run	9(1st 5:34)	14(1st 10:13)	Paint	12	38				
Lead Changes		0	Second Chance	11	9	FAMU	24	34	58
Times Tied		0	Fast Breaks	- 1	13	ISU	44	52	96
Time with Lead	00:00	39:40	Bench	18	30	150	44	52	96

ne Notes:Flagrant 1: FAMU #12 Parker (11:15, 2nd) •

							Te	echnica	I Fouls
	EIU	ISU	Points from	EIU	ISU	-			
Biggest lead	0 (1 st 20:00)	37 (2 nd 2:01)			-	Period	by F		Scoring
	,	- (- ,	Turriovers	5	22		1st	2nd	TOT
Best Scoring Run	7(1 st 14:14)	13(2 nd 2:01)	Paint	22	30	EIU	26	22	48
Lead Changes		0	Second Chance	8	5	EIU	26	22	48
Times Tied		0	Fast Breaks	2	13	ISU	39	41	80
Time with Lead	00:00	39:34	Bench	14	26	130	39	+1	00



Official Basketball Box Score - Final **New Hampshire at lowa State** 12/31/23 James H. Hiton Colseum, Ames, Iowa 2023-24 Men's Basketball

Game Time: 12:01 PM
Game Duration: 1:48
Attendance: 14:267

Official Basketball Box Score - Final lowa St. at Oklahoma

New I	Hampshire - 70		Re	cord: 8-	5													
				FG	3P	FT	Re	bοι	ınds	Fo	uls	ΤP	40	то	СТ	Blo	cks	+/-
NO.	Name		Min	M-A	M-A	M-A	OR	DR	TOT	PF	FD	IP	AS	10	31	BS	ВА	+/-
3	Jaxson Baker	F	28:01	5-15	2-10	1-3	1	4	5	1	3	13	0	0	2	0	0	-11
21	Clarence Daniels	F	29:43	7-10	3-4	2-4	3	8	11	2	3	19	0	4	1	1	0	-9
33	Trey Woodyard	F	25:56	3-4	2-3	0-0	0	5	5	2	0	8	2	1	0	0	0	-6
4	Ahmad Robinson	G	25:45	2-7	0-3	3-4	1	5	6	2	3	7	6	6	0	0	1	-5
5	Naim Miller	G	23:15	2-9	1-6	2-2	0	2	2	1	1	7	1	3	0	0	1	-10
1	Rex Sunderland		20:27	1-2	1-2	0-0	0	2	2	0	0	3	1	1	0	0	0	-7
11	Christian Moore		14:15	2-5	1-3	0-0	0	0	0	0	0	5	2	2	0	0	0	-10
12	Promise Opurum		08:54	2-2	0-0	0-0	1	0	-1	1	0	4	0	0	1	0	0	-4
15	Davide Poser		13:38	1-3	1-3	0-0	0	0	0	1	0	3	2	0	1	0	0	-11
2	Dior Davis		05:23	0-2	0-0	1-2	0	2	2	0	1	1	0	1	0	0	2	-3
10	Paul Gakmar		04:43	0-0	0-0	0-0	0	0	0	1	0	0	0	0	0	0	0	1
Tear	n		•			•	1	1	2			0		0				
Tota	ls			25-59	11-34	9-15	7	29	36	11	11	70	14	18	5	1	4	-15

Shooti	ng By Pe	riod
1 st FG%	13-33	39.4%
3PT%	6-19	31.6%
FT%	3-5	60%
2 nd FG%	12-26	46.2%
3PT%	5-15	33.3%
FT%	6-10	60%
GM FG%	25-59	42.4%
3PT%	11-34	32.4%
FT%	9-15	60.0%

		Iowa	St 63		Re	cord: 11	-3 (0-1))												
ng By Pe	eriod					FG	3P	FT	Re	bou	ınds	Fo	uls	TD	40	Τ0	7	Blo	cks	ī
13-33	39.4%	NO.	Name		Min	M-A	M-A	M-A	OR	DR	TOT	PF	FD	IP	AS	10	31	BS	BA	+
6-19	31.6%	0	Tre King	F	18:22	1-4	0-1	1-2	0	2	2	0	2	3	1	0	0	0	0	-1
3-5	60%	12	Robert Jones	F	22:01	6-10	0-0	0-0	4	3	7	0	2	12	0	2	1	0	1	-4
12-26	46.2%	22	Milan Momcilovic	F	34:41	4-13	2-7	2-2	1	1	2	1	2	12	0	0	1	0	0	-
5-15	33.3%	3	Tamin Lipsey	G	29:49	1-10	0-4	2-2	1	4	5	5	5	4	5	1	1	0	1	C
6-10	60%	10	Keshon Gilbert	G	25:27	3-5	0-1	0-0	0	1	1	5	2	6	3	3	0	0	0	6
25-59	42.4%	5	Curtis Jones		25:54	3-7	1-2	0-0	0	1	1	2	1	7	0	0	1	0	0	-1
11-34	32.4%	24	Hason Ward		17:59	6-7	0-0	0-2	3	4	7	2	1	12	0	1	0	0	0	-(
9-15	60.0%	1	Jackson Paveletzke		10:46	2-5	0-1	1-1	0	3	3	0	1	5	0	1	0	0	1	-
Ball Rebo	unds: 2, 1	4	Demarion Watson		15:01	0-0	0-0	2-2	1	2	3	2	1	2	0	0	2	0	0	3
		Tear	n						0	0	0			0		0				Т
		Tota	ls			26-61	3-16	8-11	10	21	31	17	17	63	9	8	6	0	3	-1
															Т	echr	nical	Fou	ls::N	10
	ng By Pe 13-33 6-19 3-5 12-26 5-15 6-10 25-59 11-34 9-15	6-19 31.6% 3-5 60% 12-26 46.2% 5-15 33.3% 6-10 60% 25-59 42.4% 11-34 32.4%	ng By Period 13-33 39.4%, 6-19 31.6%, 5-6 60%, 12-26 46.2%, 5-15 33.3%, 6-10 60%, 25-59 42.4%, 9-15 60.0%, Ball Rebounds: 2, 1 4 Tear	13-33 39.4% 13-33 39.4% 6-19 31.6% 35 60% 12-26 46.2% 22 Milan Momoliovic 12-26 46.2% 23 Milan Momoliovic 3 1 2 mil Lipsey 10 Keshon Gilbert 15-34 32.4% 15-34 32.4% 15-34 50.0% 15 Milan Momoliovic 15 Milan Momoliovic 24 Milan Momoliovic 25 Curtis Jones 24 Hason Ward 15 Milan Mila	13-33 39.4%	No. Name Min	Second S	10 10 10 10 10 10 10 10	No. Name Second: 11-3 (0-1) Name Second: 11-3 (0-1)	No. Name Fig. 3p FT Research No. Name Min Mark Mark Mark Mark No. Name Na	No. Name Name	No. Name Min Ms Ms Ms Ms Ms Ms Ms M	Now St63 Record: 11-3 (0-1) Record: 11-3 (0-1)	No. Name Fig. 3p Fred	No. Name Fig. 3p Fig	No. Name Name No. Name Na	No. Name Min Ma Ma Ma Ma Ma Ma Ma M	Now St 63 Second: 11-3 (0-1) FG 3P FT Rebounds Fouls FF FF FF FF FF FF FF	Now St 63 Record: 11-3 (0-1) Towards Fouls Fouls	No. Name Min Ms.

	Shooti	ng By Pe	riod
-/-	1 st FG%	12-31	38.7%
12	3PT%	1-8	12.5%
5	FT%	1-2	50%
7	2 nd FG%	14-30	46.7%
0	3PT%	2-8	25.0%
3	FT%	7-9	77.8%
15	GM FG%	26-61	42.6%
3	3PT%	3-16	18.8%
7	FT%	8-11	72.7%
3	Dead	Ball Rebo	unds: 1, 0
8			

												Т	echr	nical	Fou	ls::N	ONE	
lowa	State - 85	Re	cord: 11	-2														
			FG	3P	FT	Re	bou	nds	Fo	uls	ΤP	AS	то	ст	Blo	cks	+/-	l
NO.	Name	Min	M-A	M-A	M-A	OR	DR	TOT	PF	FD	11-	AS	10	31	BS	BA	+/-	l
0	Tre King F	20:43	6-10	1-2	0-0	2	4	6	1	1	13	1	1	0	0	0	23	l
12	Robert Jones F	21:14	2-5	0-0	2-3	3	0	3	2	2	6	1	2	1	0	0	21	l
22	Milan Momcilovic F	32:18	6-10	2-4	1-1	1	3	4	1	2	15	2	1	0	0	0	10	l
3	Tamin Lipsey G	25:31	6-14	3-5	1-2	0	5	5	2	1	16	6	1	4	1	0	21	l
10	Keshon Gilbert G	30:36	4-10	0-4	2-4	2	8	10	2	3	10	11	4	4	0	0	24	ı
5	Curtis Jones	26:30	4-13	2-7	0-0	0	6	6	1	0	10	0	2	3	0	1	-5	l
24	Hason Ward	17:08	5-8	0-0	0-0	3	3	6	1	0	10	0	0	1	3	0	-5	l
1	Jackson Paveletzke	20:24	1-4	1-3	0-0	0	1	1	0	0	3	3	0	0	0	0	-11	l
4	Demarion Watson	01:38	0-0	0-0	0-0	0	0	0	1	0	0	0	0	0	0	0	-1	l
13	Cade Kelderman	01:38	0-0	0-0	0-0	0	0	0	0	0	0	0	0	0	0	0	-1	l
33	Omaha Biliew	01:38	0-0	0-0	2-4	0	0	0	0	2	2	0	0	0	0	0	-1	l
23	Conrad Hawley	00:42	0-0	0-0	0-0	0	0	0	0	0	0	0	0	0	0	0	0	l
Tear	n			•		3	0	3			0		0					l
Tota	ls		34-74	9-25	8-14	14	30	44	11	11	85	24	11	13	4	1	15	ı

SI	nooti	ng By Pe	riod
1 st FC	3%	18-40	45.0%
3F	PT%	5-15	33.3%
FI	T%	2-3	66.7%
2 nd FC	3%	16-34	47.1%
3F	PT%	4-10	40.0%
FI	T%	6-11	54.5%
GM F	3%	34-74	45.9%
3F	РΤ%	9-25	36.0%
I FI	7%	8-14	57.1%

	не		_ ` '	ET	De	hou	ndo	Ea	ulo					Dia	oko		Shoo
	Min	M-A	M-A	M-A				-		TP	AS	то	ST	BS	BA	+/-	1 st FG%
F	21:49	5-8	0-0	0-0	3	3	6	3	1	10	0	4	1	2	0	1	3PT9
F	16:31	1-5	1-2	1-2	0	5	5	4	1	4	1	0	1	0	0	-6	FT%
G	37:24	6-16	3-10	0-0	0	1	1	1	1	15	5	1	1	0	0	9	2 nd FG%
G	21:15	0-2	0-1	8-10	1	1	2	3	8	8	2	0	0	0	0	13	3PT9
G	31:05	5-9	2-5	0-0	0	4	4	1	1	12	5	3	0	0	0	3	FT%
	18:11	2-3	0-1	2-2	0	1	1	3	1	6	2	2	0	0	0	7	GM FG%
	28:49	2-4	1-2	0-0	2	7	9	0	3	5	2	0	0	1	0	7	3PT9
	24:56	3-4	3-4	2-2	0	1	1	2	1	11	0	0	0	0	0	6	FT%
					0	0	0			0		1					Dea
		24-51	10-25	13-16	6	23	29	17	17	71	17	11	3	3	0	8	
	F G G	Min F 21:49 F 16:31 G 37:24 G 21:15 G 31:05 18:11 28:49 24:56	Min FQ MAA F 21:49 5-8 F 16:31 1-5 G 37:24 6-16 G 21:15 5-9 18:11 2-3 28:49 2-4 24:56 3-4	Min M-A MA F 21:49 5-8 0-0 F 16:31 1-5 1-2 G 37:24 6-16 3-10 G 21:15 0-2 0-1 G 31:05 5-9 2-5 18:11 2-3 0-1 28:49 2-4 1-2 24:56 3-4 3-4	Min FG 3P FT	Min FG 3P FR Re F2 149 5-8 0-0 0-0 3 F 1631 15-5 1-2 12-2 0-0 3724 6-16 3-10 0-0 0-0 21:15 0-2 0-1 8-10 1-2 0-1 8-10 1-2 0-1 22-2 0-2 24:56 3-4 3-4 2-2 0-0 2-2 24:56 3-4 3-4 2-2 0-0 0-0 0-0 0-0 0-0 0-0 0-0 0-0 0-0 0-0 0-0 0-0 0-0 0-0 0-0 0-0 0-0 0-0 0-0 0-0 0-0 0-0 0-0 0-0 0-0 0-0 0-0 0-0 0-0 0-0 0-0 0-0 0-0 0-0 0-0 0-0 0-0 0-0 0-0 0-0 0-0 0-0 0-0 0-0 0-0 0-0 0-0 0-0 0-0 0-0 0-0 0-0 0-0 0-0 0-0 0-0 0-0 0-0 0-0 0-0 0-0 0-0 0-0 0-0 0-0 0-0 0-0 0-0 0-0 0-0 0-0 0-0 0-0 0-0 0-0 0-0 0-0 0-0 0-0 0-0 0-0 0-0 0-0 0-0 0-0 0-0 0-0 0-0 0-0 0-0 0-0 0-0 0-0 0-0 0-0 0-0 0-0 0-0 0-0 0-0 0-0 0-0 0-0 0-0 0-0 0-0 0-0 0-0 0-0 0-0 0-0 0-0 0-0 0-0 0-0 0-0 0-0 0-0 0-0 0-0 0-0 0-0 0-0 0-0 0-0 0-0 0-0 0-0 0-0 0-0 0-0 0-0 0-0 0-0 0-0 0-0 0-0 0-0 0-0 0-0 0-0 0-0 0-0 0-0 0-0 0-0 0-0 0-0 0-0 0-0 0-0 0-0 0-0 0-0 0-0 0-0 0-0 0-0 0-0 0-0 0-0 0-0 0-0 0-0 0-0 0-0 0-0 0-0 0-0 0-0 0-0 0-0 0-0 0-0 0-0 0-0 0-0 0-0 0-0 0-0 0-0 0-0 0-0 0-0 0-0 0-0 0-0 0-0 0-0 0-0 0-0 0-0 0-0 0-0 0-0 0-0 0-0 0-0 0-0 0-0 0-0 0-0 0-0 0-0 0-0 0-0 0-0 0-0 0-0 0-0 0-0 0-0 0-0 0-0 0-0 0-0 0-0 0-0 0-0 0-0 0-0 0-0 0-0 0-0 0-0 0-0 0-0 0-0 0-0 0-0 0-0 0-0 0-0 0-0 0-0 0-0 0-0 0-0 0-0 0-0 0-0 0-0 0-0 0-0 0-0 0-0 0-0 0-0 0-0 0-0 0-0 0-0 0-0 0-0 0-0 0-0 0-0 0-0 0-0 0-0 0-0 0-0 0-0 0-0 0-0 0-0 0-0 0-0 0-0 0-0 0-0 0-0 0-0 0-0 0-0 0-0 0-0 0-0 0-0 0-0 0-0 0-0 0-0 0-0 0-0 0-0 0-0 0-0 0-0 0-0 0-0 0-0 0-0 0-0 0-0 0-0 0-0	Min	Min FG 3P FT Rebounds Rebounds	FG SP Rebounds FG	Min MA MA MA MA MA MA MA M	Min	Min FG 3P FT Rebounds Fouls TP AS	Min FG 3P FT Rebounds Fouls TP AS TO	Min FG 3P FT Rebounds Fouls TP AS TO ST	Min MA MA MA MA MA MA MA M	Min	Min

Shooti 1st FG%	ing By Pe	
		41.4%
	5-16	
FT%	3-4	75%
2 nd FG%	12-22	54.5%
3PT%	5-9	55.6%
FT%	10-12	83.3%
GM FG%	24-51	47.1%
3PT%	10-25	40.0%
FT%	13-16	81.3%
Dead	Ball Rebo	unds:3

	UNH	ISU
Biggest lead	0 (1st 20:00)	29 (2 nd 8:30)
Best Scoring Run	14(1 st 0:01)	10(2 nd 16:38)
Lead Changes		0
Times Tied		0
Time with Lead	00:00	39:47

oints from	UNH	ISU	Period	by Pe	eriod S	coring
urnovers	15	21		1st	2nd	TOT
aint	26	42	UNH	35	0.5	70
econd Chance	9	16	UNH	35	35	70
ast Breaks	5	17	ISU	43	42	85
ench	16	25	150	43	42	85

Technical Fouls: NONE

	ISU	OKLA	Points
Biggest lead	1 (2 nd 4:47)	11 (2 nd 0:32)	Turnov
Best Scoring Run	8(2 nd 18:14)	7(1 st 12:49)	Paint
Lead Changes		4	Second
Times Tied		5	Fast Br
Time with Lead	00:21	35:33	Bench
O N-1O	24.4		

s from	ISU	OKLA	Period b	y Pe	iod S	coring
vers	18	10		1st	2nd	TOT
	38	26	ISU	26	37	63
nd Chance	15	5	ISU	26	37	63
Breaks	6	10	OKLA	20	39	71
1	26	22	UKLA	32	39	/1
		•		•		

NC44

Official Basketball Box Score - Final #2 Houston at Iowa State

Official Basketball Box Score - Final Oklahoma State at Iowa State

| Record: 14-1 (1-1) | FG | 3P | FT | Rebounds | Fouls | TP | AS | TO | ST | Blocks | 18-1 (1-1) | FC #2 Houston - 53 NO. Name
5 Ja'Vier Francis
13 J'Wan Roberts
1 Jamal Shead
4 LJ Cryer
21 Emanuel Sharp

/-		Shooti	ng By Pe	riod
	1 st	FG%	6-20	30.0%
7		3PT%	4-13	30.8%
1		FT%	5-8	62.5%
2	2 nd	FG%	13-30	43.3%
		3PT%	3-13	23.1%
9		FT%	3-4	75%
	GM	FG%	19-50	38.0%
ŀ		3PT%	7-26	26.9%
1		FT%	8-12	66.7%
3		Dead	Ball Rebo	unds: 3, 0

NC	AA]		
Oklah	oma State - 42		Re
NO.	Name		Min
2	Eric Dailey Jr.	H	19:24
23	Brandon Garrison	C	33:25

									Offi	cials:	Kipp Ki	ssi	nger	, Amy Bon	ner, Chris	stop
Re	bou	inds TOT	Fo	uls		••	τ0	0. T	Blo	cks		П		Shootin	ng By P	eri
R	DR	TOT	PF	FD	IP	AS	10	51	BS	BA	+/-		1 st	FG%	10-25	
2	2	4	3	4	12	1	1	0	0	0	-10			зрт%	6-14	
	_	-	l -	-			-	-	-							

21	Emanuel Snarp	G	37:04	6-12	5-10	3-4		4	5	4	4	20				U	U	-9
25	Joseph Tugler		17:03	1-1	0-0	1-2	1	4	5	5	2	3	0	1	0	0	0	4
11	Damian Dunn		10:41	1-3	0-2	0-0	0	1	1	1	0	2	0	2	0	0	0	4
3	Ramon Walker Jr.		05:28	0-0	0-0	0-0	0	1	1	0	0	0	0	1	0	0	0	-1
8	Mylik Wilson		04:28	0-0	0-0	0-0	0	1	1	0	0	0	0	1	0	0	0	-6
Tear	n						1	1	2			0		0				
Tota	ıls			19-50	7-26	8-12	11	23	34	19	12	53	8	16	7	5	0	-4
													Te	chn	ical	Foul	s::NC	ONE
owa	State - 57		Re	cord: 12	-3 (1-1) 3P		Re	eboi	ınds	Fo	uls						cks	
	State - 57		Re		- ` '	FT M-A		e bo u DR	inds TOT	Fo	uls FD	TP	AS				cks	+/-
		F		FG	3P	FT						TP 9				Blo	cks	
NO.	Name		Min	FG M-A	3P M-A	FT M-A	OR		тот	PF	FD	TP		то	ST	Blo	cks	+/-
NO .	Name Tre King		Min 30:38	FG M-A 3-10	3P M-A	FT M-A 2-2	OR 2		тот	PF	FD 2	9	AS 1	TO	ST	Blo BS	cks BA	+/-
NO. 0 12	Name Tre King Robert Jones		Min 30:38 25:31	FG M-A 3-10 1-4	3P M-A 1-3 0-0	FT M-A 2-2 4-4	2 2	7 1	тот 9 3	PF 2 1	2 3	9	AS 1	TO	ST 3 1	Blo BS 0	cks BA 1	+/-

															·oui	. ou.	· · · · ·	J. 1.	
owa	State - 57		Re	cord: 12	-3 (1-1)													
				FG	3P	FT	Re	bou	ınds	Fo	uls	TP	AS	Τ0	СТ	Blo	cks	+/-	
NO.	Name		Min	M-A	M-A	M-A	OR	DR	TOT	PF	FD	IP	AS	10	31	BS	BA	+/-	1 st
0	Tre King	F	30:38	3-10	1-3	2-2	2	7	9	2	2	9	1	0	3	0	1	12	
12	Robert Jones	F	25:31	1-4	0-0	4-4	2	1	3	1	3	6	0	2	1	0	2	0	
22	Milan Momcilovic	F	37:01	4-8	1-5	2-2	0	3	3	0	2	11	1	1	0	0	0	1	2 nd
3	Tamin Lipsey	G	35:00	4-9	1-3	5-9	1	3	4	0	8	14	2	4	1	0	1	1	
10	Keshon Gilbert	G	30:18	2-8	0-2	4-4	0	3	3	2	3	8	4	3	0	0	0	10	
5	Curtis Jones		16:24	0-3	0-2	0-0	0	1	1	2	0	0	3	0	1	0	0	6	GM
24	Hason Ward		14:29	4-4	0-0	1-1	1	1	2	4	1	9	2	2	2	0	0	4	
4	Demarion Watson		07:43	0-1	0-0	0-0	0	0	0	1	0	0	1	0	0	0	1	-9	
1	Jackson Paveletzke		02:56	0-0	0-0	0-0	0	0	0	0	0	0	0	0	0	0	0	-5	_
Tear	n						1	2	3			0		0					
Tota	ls			18-47	3-15	18-22	7	21	28	12	19	57	14	12	8	0	5	4	
													т	ohn	lool	Eaul	01:01	ONE	

01		
	ng By Pe	
1st FG%	11-25	44.0%
3PT%	2-7	28.6%
FT%	7-9	77.8%
2 nd FG%	7-22	31.8%
3PT%	1-8	12.5%
FT%	11-13	84.6%
GM FG%	18-47	38.3%
3PT%	3-15	20.0%
FT%	18-22	81.8%

Oklah	noma State - 42		Re	cord: 8-	B (0-3)													
				FG	3P	FT	Re	ebou	nds	Fo	uls	TP	40	то	СТ	Blo	cks	
NO.	Name		Min	M-A	M-A	M-A	OR	DR	тот	PF	FD	IP	AS	10	31	BS	BA	+/-
2	Eric Dailey Jr.	F	19:24	4-7	1-2	3-4	2	2	4	3	4	12	1	1	0	0	0	-10
23	Brandon Garrison	С	33:25	0-2	0-0	1-3	1	7	8	3	3	1	1	3	0	0	1	-24
1	Bryce Thompson	G	25:12	3-8	1-3	0-2	1	1	2	4	5	7	0	5	0	0	1	-10
5	Quion Williams	G	27:15	0-4	0-2	0-0	0	5	5	2	0	0	4	3	3	1	0	-17
12	Javon Small	G	33:34	3-11	2-6	0-0	0	4	4	0	0	8	2	4	1	1	0	-19
51	John-Michael Wright		15:29	2-5	1-3	0-2	0	0	0	1	1	5	0	2	1	1	0	-10
21	Justin McBride		04:49	1-3	0-2	0-1	0	0	0	0	1	2	0	1	0	0	0	-1
32	Mike Marsh		06:35	0-1	0-0	0-0	1	1	2	0	0	0	1	0	0	0	1	0
4	Jarius Hicklen		15:54	2-3	2-3	0-0	0	0	0	1	1	6	1	0	1	0	0	-12
13	Connor Dow		11:01	0-2	0-2	0-0	1	1	2	1	1	0	0	0	0	0	0	-13
14	Jamyron Keller		07:22	0-1	0-1	1-2	0	0	0	1	2	1	0	0	0	0	0	-4
Tear	n				•		3	2	5			0		1				
Tota	ils			15-47	7-24	5-14	9	23	32	16	18	42	10	20	6	3	3	-24
										•			Т	echr	ical	Fou	le::N	ON

ı		Shooti	ng By Pe	eriod
ı	1 st	FG%	10-25	40.0%
1		3PT%	6-14	42.9%
ı		FT%	0-1	0%
ı	2 nd	FG%	5-22	22.7%
		3PT%	1-10	10.0%
ı		FT%	5-13	38.5%
	GM	FG%	15-47	31.9%
ı		3PT%	7-24	29.2%
		FT%	5-14	35.7%
ı		Dead	Ball Rebo	unds: 5,

0	20	6	3	3	-24	
_		.:1	F	Jan-MI	ONE	

	Otate or			001 G. 12														
				FG	3P	FT	Re	bou	ınds	Fo	uls	TP	ΛS	то	٩т	Blo	cks	+/-
NO.	Name		Min	M-A	M-A	M-A	OR	DR	TOT	PF	FD	ır	АЗ	10	31	BS	BA	+/-
0	Tre King	F	30:38	3-10	1-3	2-2	2	7	9	2	2	9	1	0	3	0	1	12
12	Robert Jones	F	25:31	1-4	0-0	4-4	2	1	3	1	3	6	0	2	1	0	2	0
22	Milan Momcilovic	F	37:01	4-8	1-5	2-2	0	3	3	0	2	11	1	1	0	0	0	1
3	Tamin Lipsey	G	35:00	4-9	1-3	5-9	1	3	4	0	8	14	2	4	1	0	1	1
10	Keshon Gilbert	G	30:18	2-8	0-2	4-4	0	3	3	2	3	8	4	3	0	0	0	10
5	Curtis Jones		16:24	0-3	0-2	0-0	0	1	1	2	0	0	3	0	1	0	0	6
24	Hason Ward		14:29	4-4	0-0	1-1	1	1	2	4	1	9	2	2	2	0	0	4
4	Demarion Watson		07:43	0-1	0-0	0-0	0	0	0	1	0	0	1	0	0	0	1	-9
1	Jackson Paveletzke		02:56	0-0	0-0	0-0	0	0	0	0	0	0	0	0	0	0	0	-5
Tear	n				•		1	2	3			0		0				
Tota	ıls			18-47	3-15	18-22	7	21	28	12	19	57	14	12	8	0	5	4
													т.				N1/	ONIE

Totals			18-47	3-15	18-22	7	21	28	12	19	57	14	12	8	0	5
												Te	chn	ical	Foul	s::t
	HOU	ISU	_	Point	s from		но	J	U	Pe	riod	by F	eric	nd S	corin	ıa
Biggest lead	1 (2 nd 3:17)	14 (1 st 1-	4:20)	Turne	overs		6		7	F		1st		nd	TOT	
Best Scoring Run	7(2 nd 10:48)	14(1 st 14	4:20)	Paint			18	2	22	T.			+			٦
Lead Changes		2		Seco	nd Cha	nce	10	T	5	Н	IOU	21	1 3	32	53	
Times Tied		2		Fast	Breaks		2		6	Τ.	٠			,	57	╗
Time with Lead	00:31	36:3	9	Benc	h		5	T	9	'	SU	31	2	26	5/	
Game Notes:Flagrant 1: F	1OU #11 Dunn (3	:10, 1st) • I	Fouled O	ut: HOU	#25 Tugle	r (2:	17) 💠									_

10	FT%	11-13
6	GM FG%	18-47
4	3PT%	3-15
9	FT%	18-22
-5	Dead	Ball Re
4		

lowa	State - 66		Re	cord: 13	-3 (2-1)	1												
				FG	3P	FT	Re	bou	ınds	Fo	uls	TP	40	то	ет	Blo	cks	+/-
NO.	Name		Min	M-A	M-A	M-A	OR	DR	TOT	PF	FD	11-	AS	10	31	BS	BA	+/-
0	Tre King	F	29:18	4-8	1-3	2-2	2	5	7	3	2	11	0	2	1	2	0	27
12	Robert Jones	F	21:50	3-5	0-0	0-0	3	1	4	2	1	6	0	0	0	0	0	10
22	Milan Momcilovic	F	33:06	5-10	2-5	0-1	1	5	6	3	3	12	2	2	0	0	0	23
3	Tamin Lipsey	G	29:59	5-12	0-2	7-8	0	3	3	3	5	17	4	0	5	0	3	20
10	Keshon Gilbert	G	20:00	3-7	0-2	0-0	0	1	1	3	2	6	5	2	1	0	0	5
5	Curtis Jones		30:28	1-5	0-3	0-0	0	2	2	1	2	2	5	1	3	0	0	17
24	Hason Ward		18:10	6-9	0-0	0-0	2	3	5	2	1	12	0	1	2	0	0	14
4	Demarion Watson		09:22	0-1	0-0	0-0	0	4	4	1	0	0	0	0	0	1	0	-5
1	Jackson Paveletzke		06:18	0-1	0-0	0-0	0	0	0	0	0	0	0	1	1	0	0	9
33	Omaha Biliew		01:29	0-0	0-0	0-0	0	1	1	0	0	0	0	0	0	0	0	0
Tear	n						1	1	2			0		0				
Tota	ls			27-58	3-15	9-11	9	26	35	18	16	66	16	9	13	3	3	24

	Shootii	ng By Pe	riod
1 st	FG%	16-33	48.5%
	зрт%	0-4	0.0%
	FT%	5-7	71.4%
2 nd	FG%	11-25	44.0%
	3PT%	3-11	27.3%
	FT%	4-4	100%
GM	FG%	27-58	46.6%
	3PT%	3-15	20.0%
	FT%	9-11	81.8%

							rec	cnnica	i Fouis:
	OSU	ISU	Points from	osu	1911	D	n		
Biggest lead	6 (1st 14:15)	24 (2 nd 6:31)	Turnovers	7	20	Period	1st	2nd	TOT
Best Scoring Run	4(1 st 14:51)	12(1 st 6:44)	Paint	16	42				
Lead Changes		1	Second Chance	6	6	osu	26	16	42
Times Tied		0	Fast Breaks	5	4	ISU	37	29	66
Time with Lead	11:09	28:33	Bench	14	14	130	31	25	00

							16	umica	Fouis
	OSU	ISU	Points from	osu	ICII				
Biggest lead	0 (48) 4 4 45)	24 (2 nd 6:31)		050		Period	by Pe	eriod S	Scoring
	- (/	(/	Turnovers	7	20		1st	2nd	TOT
Best Scoring Run	4(1st 14:51)	12(1st 6:44)	Paint	16	42				
Lead Changes		1	Second Chance	6	6	osu	26	16	42
Times Tied		0	Fast Breaks	5	4	ISU	37	29	66
Time with Lead	11:09	28:33	Bench	14	14	150	3/	29	66



Official Basketball Box Score - Final Iowa St. at BYU 01/16/24 Marriott Center, Provo 2023-24 Men's Basketball

NC44

Official Basketball Box Score - Final lowa St. at TCU 01/20/24 Ed and Rae Schollmaier Arena, Fort Worth 2023-24 Men's Basketball

Officials: Gary Maxwell, Antonio Petty, Chance Moore

owa	St 72		Re															
				FG	3P	FT	Rel	bou	nds	Fo	uls	ΤP	AS	то	ST	Blo	cks	+/-
NO.	Name		Min	M-A	M-A	M-A	OR	DR	TOT	PF	FD	IP	AS	10	31	BS	BA	+/-
0	Tre King	F	18:05	2-3	0-0	3-3	3	2	5	4	2	7	1	2	0	0	0	-2
12	Robert Jones	F	19:36	3-5	0-0	3-8	0	3	3	2	4	9	1	0	0	0	0	-17
22	Milan Momcilovic	F	33:49	3-10	1-6	4-5	0	3	3	1	3	11	1	0	0	0	0	-16
3	Tamin Lipsey	G	29:05	4-12	1-2	0-0	2	2	4	1	2	9	5	2	3	1	1	-17
10	Keshon Gilbert	G	30:42	6-15	0-3	4-4	1	3	4	2	4	16	1	4	0	1	1	-15
5	Curtis Jones		23:19	1-4	1-2	0-0	0	2	2	4	0	3	3	1	0	0	0	-8
24	Hason Ward		14:32	3-5	0-0	1-2	4	2	6	1	1	7	0	2	1	0	0	0
4	Demarion Watson		11:56	1-2	1-1	0-2	1	1	2	1	2	3	0	0	0	1	1	-6
1	Jackson Paveletzke		14:36	3-3	0-0	1-1	0	0	0	1	1	7	1	2	0	0	0	-2
33	Omaha Biliew		03:00	0-0	0-0	0-0	0	1	1	0	0	0	0	0	0	0	0	5
13	Cade Kelderman		01:20	0-0	0-0	0-0	0	0	0	0	0	0	0	0	0	0	0	3
13																		
Fear	n						3	1	4			0		0				
				26-59	4-14	16-25	-	20		17	19	72	13 T e	13	4 ical	3 Fou	3 Is: :N	
Fear Fota	ls		Re	cord: 14	1-3 (2-2		14	20	34			72	Te	13 echn	ical	Fou	ls::N	1
Γear Γota	ls		Re				14 Re	20 ebou		Fo	ouls		Te	13 echn	ical	Fou	_	
Γear Γota	ls 87	F		cord: 14	1-3 (2-2 3P	FT	14 Re	20 ebou	34 unds	Fo	ouls	72	Te	13 echn	ical	Fou	ls::N	ON +/
Fear Fota YU -	87 Name	FC	Min	cord: 14 FG M-A	1-3 (2-2 3P M-A	FT M-A	14 Re	20 ebou	34 unds тот	Fo	ouls FD	72 TP	AS	13 echn	ST	Fou Blo	ls::N ocks	+/
Fear Fota YU -	87 Name Noah Waterman	-	Min 33:43	cord: 14 FG M-A 4-12	3P M-A 3-8	FT M-A 7-8	Ri OFF	20 ebou	34 unds tot 4	FC PF	ouls FD 5	72 TP	AS 3	13 echn TO	ST 0	Blo BS	ocks BA	ON
Fear Fota NO. 0	87 Name Noah Waterman Aly Khalifa Jaxson Robinson	С	Min 33:43 28:19	FG M-A 4-12	3P M-A 3-8 0-3	FT M-A 7-8 0-0	14 OF	ebou DR 1	34 unds TOT 4 9	FC PF	5 0	72 TP 18 2	AS 3 4	TO	ST 0	Blo BS 1	Is::N	+/ 19 17
NO.	87 Name Noah Waterman Aly Khalifa	C	Min 33:43 28:19 31:27	FG M-A 4-12 1-4 4-10	3P M-A 3-8 0-3 3-8	FT M-A 7-8 0-0 4-4	14 OR 3 0 1	20 ebou 1 9 1	34 unds TOT 4 9 2	9F 3 2 4	5 0 3	72 TP 18 2 15	AS 3 4 1	TO	ST 0 0	Blo BS 1 1 0	Is::N	+/ 19 17 15 15
γυ - 0 50 2 20	87 Name Noah Waterman Aly Khalifa Jaxson Robinson Spencer Johnson	C G	Min 33:43 28:19 31:27 35:03	FG M-A 4-12 1-4 4-10 10-16	3-8 0-3 3-8 4-9	FT M-A 7-8 0-0 4-4 4-5	14 OF 3 0 1 5	20 ebou 1 9 1 4	34 unds TOT 4 9 2 9	3 2 4	5 0 3	72 TP 18 2 15 28	3 4 1 5	13 echn 1 1 1 3 1	ST 0 0 1	Blo BS 1 1 0 0	DCKS BA 2 0 0	+/ 19 17 15
NO. 0 50 2 20 30	87 Name Noah Waterman Aly Khalifa Jaxson Robinson Spencer Johnson Dallin Hall	C G	Min 33:43 28:19 31:27 35:03 34:58	FG M-A 4-12 1-4 4-10 10-16 4-4	3P M-A 3-8 0-3 3-8 4-9 3-3	FT M-A 7-8 0-0 4-4 4-5 0-0	14 OF 3 0 1 5	20 ebou 1 9 1 4 4	34 unds TOT 4 9 2 9 5	FC PF 3 2 4 1 1 1	5 0 3 2	72 TP 18 2 15 28 11	3 4 1 5 8	13 echn 1 1 3 1 3	ST 0 0 1 1 2	Bld BS 1 1 0 0	DCKS BA 2 0 0 0 0	+/ 19 17 15 15
70 - 70 - 70 - 70 - 70 - 70 - 70 - 70 -	IS Name Noah Waterman Aly Khalifa Jaxson Robinson Spencer Johnson Dallin Hall Atiki Ally Atiki	C G	Min 33:43 28:19 31:27 35:03 34:58 07:59	FG M-A 4-12 1-4 4-10 10-16 4-4 0-1	3-8 0-3 3-8 0-3 3-8 4-9 3-3 0-0	FT M-A 7-8 0-0 4-4 4-5 0-0 1-2	14 OR 3 0 1 5 1	20 ebou 1 9 1 4 4 4	34 Inds TOT 4 9 2 9 5 2	FC PF 3 2 4 1 1 4	5 0 3 2 2	72 TP 18 2 15 28 11	AS 3 4 1 5 8 0	13 echn 1 1 3 1 3 2	ST 0 0 1 1 2 1	Blo BS 1 1 0 0 0 1	DCKS BA 2 0 0 0 0	+// 19 17 15 15 13 3
NO. 0 50 2 20 30 4 15	87 Name Noah Waterman Aly Khalifa Jaxson Robinson Spencer Johnson Dallin Hall Atiki Ally Atiki Richie Saunders	C G	Min 33:43 28:19 31:27 35:03 34:58 07:59 24:31	FG M-A 4-12 1-4 4-10 10-16 4-4 0-1 4-9	3P M-A 3-8 0-3 3-8 4-9 3-3 0-0 0-3	FT M-A 7-8 0-0 4-4 4-5 0-0 1-2 4-5	14 Ricon 3 0 1 5 1 1	20 PR DR 1 9 1 4 4 1 1 1	34 unds tot 4 9 2 9 5 2 2	Fc PFF 3 2 4 1 1 4 3	5 0 3 2 2 1 4	72 TP 18 2 15 28 11 1 12	3 4 1 5 8 0	13 echn 1 1 1 3 1 3 2 0	ST 0 0 1 1 2 1 2	Bld BS 1 1 0 0 0 1 1 0	DCKS BA 2 0 0 0 1 0	+// 19 17 18 18 10 3 5
NO. 0 50 2 20 30 4 15 12 24	Is 87 Name Noah Waterman Aly Khalifa Jaxson Robinson Spencer Johnson Dallin Hall Atliki Ally Atliki Richie Saunders Townsend Tripple	C G	Min 33:43 28:19 31:27 35:03 34:58 07:59 24:31 01:20	FG M-A 4-12 1-4 4-10 10-16 4-4 0-1 4-9 0-0	3-8 0-3 3-8 4-9 3-3 0-0 0-3	FT M-A 7-8 0-0 4-4 4-5 0-0 1-2 4-5 0-0	14 OFF 3 0 1 5 1 1 1 1	20 ebox DR 1 9 1 4 4 1 1 0	34 TOT 4 9 2 9 5 2 2 0	Fc PFF 3 2 4 1 1 4 3 0	5 0 3 2 2 1 4	72 18 2 15 28 11 1 12 0	3 4 1 5 8 0 0	13 echn 10 1 1 3 1 3 2 0 0	ST 0 0 1 1 2 1 2 0	Bio BS 1 1 0 0 0 1 0 0 0	DCKS BA 2 0 0 0 1 0 0	+/ 19 17 18 18 10 3 5
NO. 0 50 2 20 30 4 15 12 24	Name Noah Waterman Aly Khalifa Jaxson Robinson Spencer Johnson Dallin Hall Alkic Ally Atiki Townsend Tripple Tanner Hayhurst Jared McGregor	C G	Min 33:43 28:19 31:27 35:03 34:58 07:59 24:31 01:20 01:20	FG M-A 4-12 1-4 4-10 10-16 4-4 0-1 4-9 0-0 0-0	3-8 0-3 3-8 4-9 3-3 0-0 0-3 0-0	FT M-A 7-8 0-0 4-4 4-5 0-0 1-2 4-5 0-0 0-0	14 Re OR 3 0 1 5 1 1 1 0 0	20 ebou 1	34 TOT 4 9 2 9 5 2 2 0 0	Fc PFF 3 2 4 1 1 4 3 0 0	5 0 3 2 2 1 4 0	72 TP 18 2 15 28 11 1 1 1 0 0	AS 3 4 1 5 8 0 0 0 0 0 0	13 echn 10 1 1 1 3 1 3 2 0 0	ST 0 0 1 1 2 1 2 0 0	Bid BS 1 1 0 0 0 0 1 0 0 0 0 0 0 0 0 0 0 0 0	DCKS BA 2 0 0 0 1 0 0 0 0 0	+/ 19 17 15 15 13

Shooti	ing By Pe	riod
1 st FG%	15-28	53.6%
3PT%	3-5	60.0%
FT%	2-4	50%
2 nd FG%	11-31	35.5%
3PT%	1-9	11.1%
FT%	14-21	66.7%
GM FG%	26-59	44.1%
3PT%	4-14	28.6%
FT%	16-25	64.0%
Dead	Ball Rebo	unds: 4. (

Shooting By Period FG% 12-31 38.

14 FG% 12.31 38.7% 3PT% 7-19 36.8% FT% 8-11 72.7% 2nd FG% 15-26 57.7% 3PT% 6-16 37.5% FT% 12-13 92.3% GM FG% 27-57 47.4% 3PT% 13-35 37.1% FT% 20-24 83.3%

38.79

				FG	3P	FT	Re	bou	nds	Fo	uls	TP	۸c	то	ст	Blo	cks	+/-
NO.	Name		Min	M-A	M-A	M-A	OR	DR	TOT	PF	FD	11	AS	10	31	BS	BA	+/-
0	Tre King	F	26:38	3-6	0-0	1-1	2	3	5	2	1	7	1	5	3	0	1	6
12	Robert Jones	F	13:30	2-3	0-0	0-0	1	0	1	4	0	4	1	1	0	2	0	-4
22	Milan Momcilovic	F	28:41	4-11	2-6	0-0	0	0	0	3	1	10	2	2	4	0	0	-10
5	Curtis Jones	G	33:24	6-12	2-7	3-4	1	1	2	2	4	17	4	1	7	0	0	-4
10	Keshon Gilbert	G	36:49	8-15	2-6	2-4	1	3	4	1	5	20	4	3	2	0	2	12
24	Hason Ward		20:49	1-5	0-0	0-1	2	1	3	4	1	2	4	1	0	1	0	0
4	Demarion Watson		24:50	2-6	0-0	2-2	4	2	6	2	1	6	1	0	1	1	2	14
1	Jackson Paveletzke		09:47	1-2	1-2	0-0	0	1	1	0	1	3	1	0	1	0	0	-6
33	Omaha Biliew		05:32	2-2	0-0	0-1	0	0	0	0	1	4	0	0	0	0	0	0
Tear	n						1	1	2			0		0				
Tota	ls			29-62	7-21	8-13	12	12	24	18	15	73	18	13	18	4	5	1

Shootii	ng By Pe	riod
1 st FG%	18-32	56.3%
3PT%	4-9	44.4%
FT%	4-6	66.7%
2 nd FG%	11-30	36.7%
3PT%	3-12	25.0%
FT%	4-7	57.1%
GM FG%	29-62	46.8%
3PT%	7-21	33.3%
FT%	8-13	61.5%
Dead	Ball Rebo	unds: 1, I

						T	echn	ical	Fouls	::N
Re	ord: 13	-5 (2-3)		_					

				FG	3P	FT	Re	bou	nds	Fo	uls	TP	AS	τ0	7	Blo	cks	٠,
NO.	Name		Min	M-A	M-A	M-A	OR	DR	тот	PF	FD	IP	AS	10	SI	BS	ВА	+/
2	Emanuel Miller	F	32:37	3-8	0-2	4-4	2	3	5	2	2	10	4	4	2	1	0	-4
8	Ernest Udeh Jr.	С	17:30	0-1	0-0	8-10	4	1	5	2	5	8	0	3	0	1	1	-8
0	Micah Peavy	G	30:57	4-9	0-2	3-4	2	7	9	2	3	11	2	0	0	0	0	9
3	Avery Anderson III	G	26:04	3-5	1-3	0-0	0	5	5	1	0	7	2	7	0	2	1	5
11	Trevian Tennyson	G	27:42	6-10	3-7	4-4	0	3	3	4	3	19	3	3	1	0	0	7
4	Jameer Nelson Jr.		24:03	2-2	1-1	1-3	0	1	1	1	3	6	0	5	2	0	0	-1
12	Xavier Cork		04:19	0-0	0-0	0-0	0	1	1	0	0	0	0	3	0	0	0	-13
21	JaKobe Coles		19:39	4-6	1-3	0-1	0	1	1	3	1	9	1	1	0	1	0	6
44	Essam Mostafa		08:48	0-2	0-0	0-0	2	0	2	0	1	0	0	0	0	0	1	4
5	Chuck O'Bannon		08:21	1-3	0-0	0-0	2	0	2	0	0	2	1	0	0	0	1	-2
Tear	n						3	3	6			0		1				
Tota	ls			23-46	6-18	20-26	15	25	40	15	18	72	13	27	5	5	4	-1

Shootii	ng By Pe	riod
1 st FG%	7-14	50.0%
3PT%	2-7	28.6%
FT%	10-12	83.3%
2 nd FG%	16-32	50.0%
3PT%	4-11	36.4%
FT%	10-14	71.4%
GM FG%	23-46	50.0%
3PT%	6-18	33.3%
FT%	20-26	76.9%
Dead	Ball Rebo	unds: 2, I

echnic	al Foul	s::NC	NE

	ISU	BYU	
Biggest lead	3 (1 st 17:54)	24 (2 nd 2:10)	
Best Scoring Run	9(2 nd 0:11)	10(2 nd 2:53)	
Lead Changes		10	
Times Tied		4	
Time with Lead	04:29	33:02	

Totals

	ru	3P	г	ne	DOU	nas	FC	uis	TD	AS	TO	СТ	DIC	CKS
in	M-A	M-A	M-A	OR	DR	TOT	PF	FD	11	AS	10	31	BS	BA
:43	4-12	3-8	7-8	3	1	4	3	5	18	3	1	0	1	2
:19	1-4	0-3	0-0	0	9	9	2	0	2	4	1	0	1	0
:27	4-10	3-8	4-4	1	1	2	4	3	15	1	3	1	0	0
:03	10-16	4-9	4-5	5	4	9	1	2	28	5	1	1	0	0
:58	4-4	3-3	0-0	1	4	5	1	2	11	8	3	2	0	0
:59	0-1	0-0	1-2	1	1	2	4	1	1	0	2	1	1	1
:31	4-9	0-3	4-5	1	1	2	3	4	12	0	0	2	0	0
:20	0-0	0-0	0-0	0	0	0	0	0	0	0	0	0	0	0
:20	0-0	0-0	0-0	0	0	0	0	0	0	0	0	0	0	0
:20	0-1	0-1	0-0	0	0	0	1	0	0	0	0	0	0	0
				0	3	3			0		0			
	27-57	13-35	20-24	12	24	36	19	17	87	21	11	7	3	3
										Te	chni	ical	Foul	s::N
BYL		Points	from	Т	ISU	BY	U	Dor	hoi	bv P	orio	4 6	orin	a
2nd 2	2:10)	Turnov	ers	1	10	17	1	1 61	iou	1st	2n		TOT	
nd 2	2:53)	Paint		7	34	26	T	-	_			-	_	-
		Second	d Chan	се	15	10	٦	IS	U	35	37	7	72	
		Fast B	reaks		8	21]	В١	/II	39	48	,	87	
3:0	2	Bench			20	13	╛		U	33	40	'	07	

							reci	nnicai	Fours::N
	ISU	TCU	Points from	ICII	TCU				
Biggest lead	19 (2 nd 14:57)	0 (1 st 20:00)	Turnovers	36	13	Period	by Pe	2nd	TOT
Best Scoring Run	11(1 st 14:50)	10(2 nd 9:19)		40	28				
Lead Changes	0		Second Chance	14	6	ISU	44	29	73
Times Tied	2		Fast Breaks	15	22	TOLL	00	46	70
Time with Lead	37:44	00:00	Bench	15	17	TCU	26	46	72

Kansas State at #23 lowa State 01/24/24 James H. Hiton Coliseum, Ames, Iowa 2023-24 Men's Basketball

Official Basketball Box Score - Final #7 Kansas at #23 lowa State

Game Time: 12:38 PM Game Duration: 2:04 Attendance: 14:267

Kans	as State - 67		Re	cord: 14	1-5 (4-2)													
				FG	3P	FT	Re	bou	ınds	Fo	uls	ΤP	AS	τ0	СТ	Blo	cks		l
NO.	Name		Min	M-A	M-A	M-A	OR	DR	TOT	PF	FD	IP	AS	10	31	BS	BA	+/-	l
1	David N'Guessan	F	26:44	3-6	0-1	2-6	2	0	2	5	7	8	0	0	2	1	0	-11	l
24	Arthur Kaluma	F	36:34	4-11	3-8	5-5	1	1	2	4	3	16	2	2	0	0	0	-10	l
13	Will McNair Jr.	С	25:22	2-6	0-1	1-2	0	1	1	3	3	5	1	0	2	2	1	-12	l
2	Tylor Perry	G	35:50	2-9	2-8	1-2	0	3	3	2	2	7	5	4	0	0	0	-10	l
5	Cam Carter	G	20:15	4-7	2-4	2-3	0	3	3	4	2	12	0	4	1	0	0	2	l
3	Dorian Finister		20:38	2-4	0-1	0-0	2	4	6	2	0	4	1	0	1	0	0	-11	l
20	Jerrell Colbert		14:38	2-2	0-0	3-4	0	3	3	1	2	7	1	2	2	2	0	1	l
4	Dai Dai Ames		14:01	2-3	0-0	1-1	1	1	2	2	1	5	2	2	0	0	0	0	l
8	RJ Jones		03:42	1-1	1-1	0-0	0	0	0	3	0	3	1	1	0	0	0	-4	l
15	Taj Manning		02:16	0-0	0-0	0-0	0	1	1	0	0	0	0	1	0	0	0	0	l
Tear	n						1	1	2			0		1					l
Tota	le			22-40	8-24	15-23	7	18	25	27	20	67	13	17	В	5	1	-11	1

_			
	Shooti	ng By Pe	riod
	1 st FG%	10-24	41.7%
1	3PT%	1-8	12.5%
)	FT%	8-10	80%
2	2 nd FG%	12-25	48.0%
0	3PT%	7-16	43.8%
	FT%	7-13	53.8%
	GM FG%	22-49	44.9%
	3PT%	8-24	33.3%
	FT%	15-23	65.2%
.	Dead	Ball Rebo	unds:3,0
П			

NCAA
#7 Kansas - 75

#7 Ka	nsas - 75	Re	cord: 16	5-4 (4-3	()												
			FG	3P	FT	Re	bou	ınds	Fo	uls	Ŧ	AS	Τ0	CT.	Blo	cks	+/-
NO.	Name	Min	M-A	M-A	M-A	OR	DR	TOT	PF	FD	IP	AS	10	31	BS	ВА	+/-
24	KJ Adams, Jr.	26:59	3-6	0-0	7-10	2	3	5	5	5	13	3	2	0	0	0	-3
1	Hunter Dickinson	38:04	9-18	1-5	1-2	2	13	15	2	4	20	4	2	1	0	1	0
3	Dajuan Harris Jr. (38:27	4-6	1-1	0-0	0	2	2	0	1	9	7	2	2	1	0	-3
10	Johnny Furphy (34:40	5-8	3-5	2-2	3	3	6	2	3	15	0	1	1	0	1	-2
15	Kevin McCullar Jr. 0	37:40	5-18	2-8	4-5	3	4	7	4	3	16	3	5	1	0	2	-1
13	Elmarko Jackson	07:35	0-0	0-0	0-0	0	1	1	3	1	0	1	0	0	0	0	2
25	Nicolas Timberlake	07:30	0-3	0-1	0-0	0	1	1	0	0	0	0	0	0	0	1	3
23	Parker Braun	04:56	1-1	0-0	0-0	1	0	1	1	0	2	0	0	0	0	0	-13
11	Jamari McDowell	04:09	0-0	0-0	0-0	0	0	0	0	0	0	0	0	0	0	0	-3
Team 0 2 2 0 0																	
Tota	ls		27-60	7-20	14-19	11	29	40	18	17	75	18	12	5	1	5	-4

	Shooti	ng By Pe	riod							
18	t FG%	11-32	34.4%							
	3PT%	1-9	11.1%							
	FT%	3-3	100%							
2r	d FG%	16-28	57.1%							
	3PT%	6-11	54.5%							
	FT%	11-16	68.8%							
G	M FG%	27-60	45.0%							
	3PT%	7-20	35.0%							
	FT%	14-19	73.7%							
Dead Ball Rebounds: 3, 0										

				FG	3P	FT	Re	bou	ınds	Fo	uls	TP	•	то	CT	Blo	cks	+/-
NO.	Name		Min	M-A	M-A	M-A	OR	DR	TOT	PF	FD	IP	AS	10	31	BS	BA	+/-
0	Tre King	F	16:05	1-4	0-2	0-0	0	2	2	5	0	2	0	1	0	0	0	-1
12	Robert Jones	F	24:18	3-3	0-0	2-8	1	1	2	2	4	8	2	0	1	1	0	7
22	Milan Momcilovic	F	32:49	5-10	3-6	6-8	0	4	4	3	4	19	1	0	2	0	0	15
3	Tamin Lipsey	G	33:49	2-10	0-2	4-5	1	2	3	3	5	8	6	5	1	0	2	8
10	Keshon Gilbert	G	34:31	4-9	1-3	6-7	3	10	13	1	7	15	1	3	3	0	1	12
4	Demarion Watson		08:12	0-0	0-0	0-0	2	1	3	0	0	0	0	1	0	0	0	0
5	Curtis Jones		28:26	5-12	3-8	5-5	0	2	2	2	2	18	1	2	2	0	1	10
24	Hason Ward		15:42	2-2	0-0	4-4	2	1	3	4	3	8	2	0	1	0	0	4
1	Jackson Paveletzke		03:34	0-1	0-0	0-0	1	0	1	0	0	0	0	0	0	0	1	-1
33	Omaha Biliew		02:34	0-0	0-0	0-2	1	0	1	0	1	0	0	0	0	0	0	1
Tear	n					•	2	2	4			0		3				
Tota	de			22 E1	7.21	27.20	12	25	20	20	20	70	12	15	10	1	E	11

Record: 15-4 (4-2)

	1	st FG%	14-29	48.3%
-1	Ш	3PT%	5-14	35.7%
7	Ш	FT%	8-12	66.7%
15	2	nd FG%	8-22	36.4%
8	Ш	3PT%	2-7	28.6%
12	Ш	FT%	19-27	70.4%
0	G	M FG%	22-51	43.1%
10	Ш	3PT%	7-21	33.3%
4	Ш	FT%	27-39	69.2%
-1	_	Dead B	Ball Rebou	inds: 10, 0
1				

Technical Fouls:Coach 2nd2:01

												iec	IIIIIC	ai Fu	uis.	oual	MI 1.	0.33
23 lo	owa State - 79		Re	cord: 16	-4 (5-2)													
				FG	3P	FT	Re	bou	nds	Fo	uls	TD	40	то	СТ	Blo	cks	. ,
NO.	Name		Min	M-A	M-A	M-A	OR	DR	TOT	PF	FD	TP	AS	10	SI	BS	ВА	+/-
0	Tre King	F	29:15	8-16	4-7	1-3	2	7	9	2	2	21	1	5	1	0	1	12
12	Robert Jones	F	18:30	2-3	0-0	1-2	3	1	4	3	1	5	0	0	0	2	0	-4
22	Milan Momcilovic	F	29:15	3-7	3-5	0-0	0	2	2	0	0	9	1	1	0	0	0	5
3	Tamin Lipsey	G	30:51	3-9	2-5	2-4	1	2	3	2	5	10	8	1	1	0	0	6
10	Keshon Gilbert	G	34:02	6-10	2-5	2-4	0	6	6	3	5	16	3	3	2	0	0	6
5	Curtis Jones		26:18	5-12	3-8	2-3	0	1	1	2	2	15	3	0	1	0	0	-4
24	Hason Ward		21:30	1-4	0-0	1-2	2	2	4	2	2	3	2	0	2	2	0	8
4	Demarion Watson		10:19	0-0	0-0	0-0	1	3	4	3	0	0	0	0	1	1	0	-9
Tear	n					1	0	1			0		1					
Tota	otals				14-30	9-18	10	24	34	17	17	79	18	11	8	5	1	4
	Table 15 NOVE																	

Shooti	ng By Pe	eriod
1 st FG%	11-30	36.7%
3PT%	5-15	33.3%
FT%	3-7	42.9%
2 nd FG%	17-31	54.8%
3PT%	9-15	60.0%
FT%	6-11	54.5%
GM FG%	28-61	45.9%
3PT%	14-30	46.7%
FT%	9-18	50.0%

	KSU	ISU	Points from	KSU	1011				
Biggest lead	0 (1st 20:00)	14 (2 nd 19:18)				Period			
	- ()	, , , ,	Turriovers	14	17		1st	2nd	TOT
Best Scoring Run	9(2 ^{rid} 17:55)	8(1 st 10:17)	Paint	28	24	KSU	29	38	67
Lead Changes		0	Second Chance	10	13	KSU	25	30	67
Times Tied		5	Fast Breaks	7	6	ISU	41	37	78
Time with Lead	00:00	37:23	Bench	19	26	150	41	3/	76

									. ou.o.
	KAN	ISU	D		1011				
Biggest lead	5 (48) 44 50)	12 (2 nd 11:44)		KAN	ISU	Period	by Pe	eriod S	coring
biggest leau	5 (1**11:58)	12 (2" 11:44)	Turnovers	9	15		1st	2nd	TOT
Best Scoring Run	7(2 nd 1:10)	9(1st 7:12)	Paint	36	24				
Lead Changes		10	Second Chance	11	14	KAN	26	49	75
Times Tied		5	Fast Breaks	7	9	ISU	30	49	79
Time with Lead	09:26	28:05	Bench	2	18	150	30	49	79

ne Notes:Flagrant 1: KAN #23 Braun (0:34.6, 1st) ◆ Class A Technical: KAN Coach (0:34.6, 1st) ◆ Fouled Out: KAN #24 Adams (0:05.7) ◆



cial Basketball Box Score - Final lowa St. at Baylor 02/03/24 Foster Pavilion, Waco 2023-24 Men's Basketball

NC44

Totals

Official Basketball Box Score - Final lowa St. at Texas

owa :	St 68	He	cora: 16	-5 (5-3)													
			FG	3P	FT	Re	bou	nds	Fo	uls	тр	AS	то	ст	Blo	cks	+/-	ſ
NO.	Name	Min	M-A	M-A	M-A	OR	DR	TOT	PF	FD	11-	AS	10	31	BS	BA	+/-	ŀ
0	Tre King F	25:58	1-8	0-2	0-0	2	3	5	3	0	2	0	2	1	0	2	10	ı
12	Robert Jones F	18:58	2-5	0-0	4-10	6	1	7	3	6	8	0	3	3	1	2	-1	ı
22	Milan Momcilovic F	35:26	4-10	0-2	2-2	1	1	2	3	2	10	3	0	0	0	0	-3	
3	Tamin Lipsey G	30:57	3-7	0-1	2-4	2	1	3	3	4	8	3	0	2	0	0	-5	١
10	Keshon Gilbert G	33:52	7-12	5-6	5-8	2	2	4	3	8	24	2	4	2	0	0	-6	١
24	Hason Ward	19:41	1-3	0-0	1-2	1	3	4	5	2	3	1	2	1	4	0	-1	ı
5	Curtis Jones	28:45	3-8	0-3	5-6	1	2	3	1	1	11	1	0	1	0	0	-4	ı
4	Demarion Watson	04:08	1-2	0-0	0-0	1	0	1	1	0	2	0	0	0	0	0	-4	ı
1	Jackson Paveletzke	02:15	0-1	0-0	0-0	0	0	0	0	0	0	0	0	0	0	0	4	ľ
Tean	n					0	2	2			0		0					
Tota	ls		22-56	5-14	19-32	16	15	31	22	23	68	10	11	10	5	4	-2	
	Technical Fouls: NONE																	

,	Shootii	ng By Pe	eriod
-	1st FG%	10-28	35.7%
0	3PT%	3-8	37.5%
1	FT%	5-6	83.3%
3	2 nd FG%	12-28	42.9%
5	3PT%	2-6	33.3%
ŝ	FT%	14-26	53.8%
1	GM FG%	22-56	39.3%
4	3PT%	5-14	35.7%
4	FT%	19-32	59.4%
ļ	Dead	Ball Rebo	ounds: 7, 0

St 70		ne	cord: 17	-5 (6-3)												
			FG	3P	FT	Re	bou	nds	Fo	uls	TD		Τ.	СТ	Blo	cks	l,
Name		Min	M-A	M-A	M-A	OR	DR	тот	PF	FD	IP	AS	10	31	BS	BA	ľ
Tre King	F	18:52	3-7	1-2	0-0	1	1	2	4	1	7	0	0	1	1	1	Г
Robert Jones	F	23:02	3-11	0-0	0-0	3	1	4	2	0	6	3	1	1	0	0	ı
Milan Momcilovic	F	34:39	4-9	2-4	3-4	3	2	5	0	1	13	1	0	2	0	1	l
Tamin Lipsey	G	33:27	5-12	2-3	0-1	3	4	7	2	4	12	5	3	4	0	2	ı
Keshon Gilbert	G	30:21	2-8	0-3	4-4	2	5	7	3	2	8	2	0	1	0	2	l
Curtis Jones		29:57	4-10	1-5	2-2	0	1	1	1	1	11	0	1	0	0	1	l
Hason Ward		13:59	2-4	0-0	1-2	3	2	5	1	1	5	0	1	1	2	0	l
Jackson Paveletzke		08:53	3-4	0-0	0-0	0	3	3	4	0	6	0	1	0	0	1	١.
Demarion Watson		06:50	1-1	0-0	0-0	0	1	1	2	1	2	0	0	0	1	0	l
1				•	•	1	0	1			0		1				
ls			27-66	6-17	10-13	16	20	36	19	11	70	11	8	10	4	8	Τ
	Tre King Robert Jones Milan Momcilovic Tamin Lipsey Keshon Gilbert Curtis Jones Hason Ward Jackson Paveletzke Demarion Watson	Tre King F Robert Jones F Milan Momcilovic F Tamin Lipsey G Keshon Gilbert G Curtis Jones Hason Ward Jackson Paveletzke Demarion Walson	Tre King F 18.52 Robert Jones F 23.02 Milan Momcilovic F 34:39 Tamini Lipsey G 33:27 Keshon Gilbert G 30:27 Curtis Jones Lesson Paveletzke 08:53 Demarion Watson 06:50	Name Min MA Tre King F 18:52 3:7 Robert Jones F 20:20 3:11 Milan Momcilovic F 34:39 4:9 Tamin Lipsey G 30:21 2:8 Keshon Gilbert G 30:21 2:8 Curits Jones 29:57 4-10 Hason Ward 13:59 2:4 Jackson Paveletzke 08:53 3:4 Demarion Watson 06:50 1:1	Name Min MA M-A Tre King F 18:52 3-7 1-2 Robert Jones F 23:02 3:11 0-0 Milan Momcilovic F 34:39 4-9 2-4 Tamini Lipsey G 33:27 5:12 2-3 Keshon Gilbert G 30:21 2-8 0-3 Curlis Jones 29:57 4-10 1-5 Hason Ward 13:59 2-4 0-0 Jackson Paveletzke 06:50 3-4 0-0 Demarion Watson 06:50 1-1 10-0	Name Min MA MA MA Tre King F 1852 37 12 0 0 Robert Jones F 2302 3:11 0 0 0 0 Milan Momcilovic F 34:39 4.9 2.4 3.4 3.4 1 3.2 5:12 2.8 0.3 4.4 2.0 1.5 2.2 1.2 1.0 1.5 2.2 1.2 1.2 1.2 1.2 1.2 1.2 1.2 1.2 1.2 1.2 1.2 1.2 1.2 1.2 1.2 1.2 1.2 1.2 1.2 1.2 1.2 1.2 1.2 1.2 1.2 1.2 1.2 1.2 1.2 1.2 1.2 1.2 1.2 1.2 1.2 1.2 1.2 1.2 1.2 1.2 1.2 1.2 1.2 1.2 1.2 1.2 1.2 1.2 1.2 1.2 1.2 1.2 1.2 1.2<	Name Min M-A M-A M-A O-R No D-R To CB CB	Name Min MsA MsA los DR DR Tre King F 18:52 3-7 1-2 0-0 1 1 1 1 0-0 0.0 3 1 1 0-0 0.0 3 1 1 0 0.0 3 1 3 0 2 3 2 2 4 3 2 2 3 2 2 3 2 2 3 0.1 3 2 2 5 2 3 0.1 3 4 2 5 0 0 1 3 2 2 5 2 3 0.1 3 4 0 0 0 0 0 0 0 0 0 0 0 0 0 0 0 0 0 0 0 0 0 0 0 0 0 0 0 0 0 0 0 0	Name Min MA UA MA 0.0 0.8 DR TOT Tre King F 18:52 3.7 1.2 0.0 0.0 3 1 4 Robert Jones F 28:03 3.11 0.0 0.0 3 1 4 Milan Momcilovic F 34:39 4.9 2.4 3.4 3 2 5 Tamin Lipsey G 33:27 5-12 2.3 0.1 3 2 5 Keshon Gilbert G 30:21 2.8 0.3 4.4 2 5 7 Curits Jones 29:57 4-10 1.5 2.2 0 1 1 2 2 5 7 Jackson Paveletzke 08:53 3.4 0.0 0.0 0.0 0 3 3 3 Demarion Watson 06:50 1.1 0.0 0.0 0.0 0 0 0 0 0	Name Min MsA MsA MsA 0.8 0.7 0.7 7F Tre King F 18:52 3.7 1.2 0.0 0.0 3 1 2 4 4 2 4 4 2 4 4 2 4 3 4 2 5 7 3 3 4 7 2 4 4 2 5 7 3 4 7 2 4 4 2 5 7 3 2 5 0 3 4 2 5 7 3 2 5 0 3 4 7 2 2 4 1 2 5 7 3 2 5 0 3 4 1 2 5 7 3 2 5 0 3 3 4 1 2 5 1 3 4 1 2 5 7 3	Name Min Lisu As Max Max R DR DR TOT FF FF FO Tre King F 1852 3 1.2 0.0 0.0 0 1 1 2 4 2 0 Milan Momcilowic F 3439 4.9 2.4 3.4 3 2 5 0 2 4 2 2 4 2 2 2 4 2 2 4 2 2 7 2 2 4 4 2 5 7 3 2 2 4 4 2 5 7 3 2 2 4 4 2 5 7 3 2 2 4 4 2 5 7 3 2 2 4 4 2 5 7 3 2 2 4 4 2 3 1 1 1 1 1 <td>Name Min M-A M-A M-A OR DR TOT FF F9 TP Tre King F 18:52 3.7 1.2 0.0 1 1 2 4 1 7 Robert Jones F 23:02 3.11 0.0 0.0 3 3 2 5 0 1 1 2 4 1 7 2 4 2 0 0 3 3 2 5 0 1 1 2 4 1 7 2 4 1 7 2 4 1 7 2 4 1 2 0 1 1 2 4 1 7 2 4 1 2 4 1 2 7 2 2 1 1 1 1 1 1 1 1 1 1 1 1 1 1 1 1 1</td> <td> Name Min Mak M-A OR OR OR OR OR OR OR O</td> <td>Name Min MsA MsA MsA NsB R TO FF FP TO ASS TO PSS TO ASS TO ASS</td> <td>Name Min Ms.A Ms.A OR DR TOT FF F6 TP AS TO ST Tre King F1 1525 3.7 1.2 0.0 1 1 2 4 7 0 0 3 1 4 2 0 6 3 1 1 3 4 2 0 6 3 1 1 3 1 1 3 1 1 3 1 1 3 1 1 3 1 1 3 1 1 3 1 1 3 1 1 3 1 1 3 1 1 3 1 1 1 1 3 1 1 1 1 1 1 1 1 1 1 1 1 1 1 1 1 1 1 1 1 1 1 1 1 1 1 1<td>Name Min u.a. u.a.</td><td>Name Min M-A M-A M-A OR DR TOT PF F0 TP AS TO ST Bs BA BA Tre King F 18:52 3.7 1.2 0-0 1 1 2 4 1 7 0 0 1 1 2 4 1 7 0 0 1 1 2 0 1 1 0 0 1 1 2 0 1 1 1 0 0 3 1 2 0 0 1 1 2 0 0 1 1 2 0 1 1 1 0 0 3 1 2 0 0 1 3 2 5 0 1 1 0 0 2 0 1 1 0 1 1 0 0 2 0 1 1 1 1 0 2 0 1 1</td></td>	Name Min M-A M-A M-A OR DR TOT FF F9 TP Tre King F 18:52 3.7 1.2 0.0 1 1 2 4 1 7 Robert Jones F 23:02 3.11 0.0 0.0 3 3 2 5 0 1 1 2 4 1 7 2 4 2 0 0 3 3 2 5 0 1 1 2 4 1 7 2 4 1 7 2 4 1 7 2 4 1 2 0 1 1 2 4 1 7 2 4 1 2 4 1 2 7 2 2 1 1 1 1 1 1 1 1 1 1 1 1 1 1 1 1 1	Name Min Mak M-A OR OR OR OR OR OR OR O	Name Min MsA MsA MsA NsB R TO FF FP TO ASS TO PSS TO ASS TO ASS	Name Min Ms.A Ms.A OR DR TOT FF F6 TP AS TO ST Tre King F1 1525 3.7 1.2 0.0 1 1 2 4 7 0 0 3 1 4 2 0 6 3 1 1 3 4 2 0 6 3 1 1 3 1 1 3 1 1 3 1 1 3 1 1 3 1 1 3 1 1 3 1 1 3 1 1 3 1 1 3 1 1 3 1 1 1 1 3 1 1 1 1 1 1 1 1 1 1 1 1 1 1 1 1 1 1 1 1 1 1 1 1 1 1 1 <td>Name Min u.a. u.a.</td> <td>Name Min M-A M-A M-A OR DR TOT PF F0 TP AS TO ST Bs BA BA Tre King F 18:52 3.7 1.2 0-0 1 1 2 4 1 7 0 0 1 1 2 4 1 7 0 0 1 1 2 0 1 1 0 0 1 1 2 0 1 1 1 0 0 3 1 2 0 0 1 1 2 0 0 1 1 2 0 1 1 1 0 0 3 1 2 0 0 1 3 2 5 0 1 1 0 0 2 0 1 1 0 1 1 0 0 2 0 1 1 1 1 0 2 0 1 1</td>	Name Min u.a. u.a.	Name Min M-A M-A M-A OR DR TOT PF F0 TP AS TO ST Bs BA BA Tre King F 18:52 3.7 1.2 0-0 1 1 2 4 1 7 0 0 1 1 2 4 1 7 0 0 1 1 2 0 1 1 0 0 1 1 2 0 1 1 1 0 0 3 1 2 0 0 1 1 2 0 0 1 1 2 0 1 1 1 0 0 3 1 2 0 0 1 3 2 5 0 1 1 0 0 2 0 1 1 0 1 1 0 0 2 0 1 1 1 1 0 2 0 1 1

Shooti	ng By Pe	riod
1st FG%	16-31	51.6%
3PT%	4-8	50.0%
FT%	0-0	0%
2 nd FG%	11-35	31.4%
3PT%	2-9	22.2%
FT%	10-13	76.9%
GM FG%	27-66	40.9%
3PT%	6-17	35.3%
FT%	10-13	76.9%
Dead	Ball Rebo	unds: 2, 0

Totals	
Baylor - 70	

Baylo	or - 70		Re	cord: 1	6-5 (5-3)													
				FG	3P	FT	Re	bou	nds	Fo	uls	ΤP	AS	то	ст	Blo	cks	+/-
NO.	Name		Min	M-A	M-A	M-A	OR	DR	TOT	PF	FD	ır	АЗ	10	31	BS	ВА	+/-
11	Jalen Bridges	T	34:11	4-7	4-5	2-2	0	4	4	2	1	14	2	1	3	0	1	19
21	Yves Missi	F	19:57	2-5	0-0	2-2	1	1	2	4	2	6	1	1	1	4	2	7
2	Jayden Nunn	G	24:55	4-5	2-3	6-10	0	3	3	4	6	16	2	3	2	0	0	0
4	Ja'Kobe Walter	G	30:36	2-10	1-6	2-2	3	3	6	1	5	7	3	3	1	0	0	-1
10	RayJ Dennis	G	33:44	6-10	4-6	2-3	0	7	7	4	1	18	1	6	1	0	0	0
13	Langston Love		27:56	1-6	1-3	0-1	2	2	4	1	3	3	4	0	0	0	1	4
15	Josh Ojianwuna		15:17	2-3	0-0	0-1	3	1	4	4	3	4	1	3	0	0	1	1
1	Miro Little		02:49	0-0	0-0	0-0	0	0	0	0	0	0	0	0	0	0	0	3
33	Caleb Lohner		05:49	0-0	0-0	2-2	1	0	1	1	1	2	0	0	0	0	0	-17
23	Jonathan Tchamwa Tchatchoua		04:46	0-0	0-0	0-0	0	1	1	2	0	0	0	1	0	0	0	-6
Tea	m						3	1	4			0		2				
Tota	als			21-46	12-23	16-23	13	23	36	26	22	70	14	20	8	4	5	2
	Technical Fouls: Coach 1st 10:17Coach 2nd 11:20Bench 2nd 10:59																	

Shootii	ng By Pe	eriod
1st FG%	11-27	40.7%
3PT%	7-11	63.6%
FT%	11-11	100%
2 nd FG%	10-19	52.6%
3PT%	5-12	41.7%
FT%	5-12	41.7%
GM FG%	21-46	45.7%
3PT%	12-23	52.2%
FT%	16-23	69.6%

			FG	3	F1	neboulius		FU	uis	TD	40	то	CT	DIU	CNS	+/-		
0.	Name	Min	M-A	M-A	M-A	OR	DR	TOT	PF	FD	IP	AS	10	31	BS	ВА	+/-	1
1	Dylan Disu F	31:24	10-19	3-6	5-5	4	6	10	3	5	28	2	2	3	2	1	-2	ı
23	Dillon Mitchell F	33:23	4-7	0-0	2-2	0	5	5	1	2	10	1	2	0	1	0	-5	ı
2	Chendall Weaver G	18:28	2-4	0-0	1-2	5	2	7	4	1	5	0	0	0	1	1	-2	2
3	Max Abmas G	35:56	3-11	0-5	7-7	0	4	4	1	6	13	4	4	0	0	0	-6	ı
4	Tyrese Hunter G	32:43	0-8	0-3	0-0	1	2	3	1	0	0	7	3	0	1	2	-11	ı
80	Brock Cunningham	28:59	2-3	0-0	1-2	1	2	3	0	1	5	0	0	1	0	0	9	d
5	Kadin Shedrick	10:04	1-1	0-0	0-0	0	2	2	1	2	2	0	1	0	2	0	-9	ı
9	Ithiel Horton	09:03	0-1	0-0	2-2	0	0	0	0	2	2	0	0	0	1	0	1	ı
ear	n					0	1	1			0		2					-
ota	ls		22-54	3-14	18-20	11	24	35	12	19	65	14	14	4	8	4	-5	
										-					1	and.		

Shoo	ting By P	eriod
1 st FG%	8-27	29.6%
3PT%	0-7	0.0%
FT%	3-4	75%
2 nd FG%	14-27	51.9%
3PT%	3-7	42.9%
FT%	15-16	93.8%
GM FG%	22-54	40.7%
3PT%	3-14	21.4%
FT%	18-20	90.0%

	ISU	BU				
Biggest lead	7 (2 nd 7:56)	15 (1 st 0:06)	ł			
Best Scoring Run	20(2 nd 7:56)	12(1st 4:28)	Ì			
Lead Changes	7					
Times Tied	3					
Time with Lead	08:18	29:52	Ì			

Points from	ISU	BU	Period by Period Scoring									
Turnovers	26	13			1st	2nd	TOT					
Paint	20	12		ISU	-00	40						
Second Chance	12	16		150	28	40	68					
ast Breaks	5	1		BU	40	30	70					
Bench	16	9		ВО	40	30	70					
3 BU #23 game delay warning ◆ 2nd half 11:20 Technical foul BAY HC,, HC e												

29:52	Bench	16	9					
C ♦ 1st half	9:03 BU #23 game delay	warning	♦ 2nd h	alf 11:20	Fechnica	foul BAY	HC., HC ej	jected ◆ 2nd half 10:58 Technical foul BAY Bench

	ISU	TEX				
Biggest lead	18 (2 nd 14:47)	0 (1 st 20:00)				
Best Scoring Run	7(1 st 16:06)	8(2 nd 2:59)				
Lead Changes	0					
Times Tied	0					
Time with Lead	39:26 00:00					

Points from	ISU	TEX	Period	by P	eriod S	Scoring	
Turnovers	18	6		1st	2nd	TOT	
Paint	34	32	1011			70	
Second Chance	16	9	ISU	36	34	70	
Fast Breaks	4	4	TEV	19	40	0.5	
Bench	24	9	TEX	19	46	65	



Official Basketball Box Score - Final TCU at #14 lowa State 10/24 James H. Hilton Coliseum, Ames, Iowa

Game Time: 1:06 PM Game Duration: 2:14

NC44

Game Time: 7:00 PM Game Duration: 2:04

| Feb NO. Name

2 Emanuel Miller

8 Ernest Udeh Jr.

0 Micah Peavy

3 Avery Anderson III

11 Trevian Tenryson

12 Xavier Cork

5 Chuck O'Bannon

21 JaKobe Coles

4 Essam Mostafa

Team 1 4 5 0 3 3 23-52 5-17 8-16 12 18 30 17 16 59 15 12 7 3 6 -12

Shooting By Period							
1 st FG%	8-26	30.8%					
3PT%	3-11	27.3%					
FT%	3-8	37.5%					
2 nd FG%	15-26	57.7%					
3PT%	2-6	33.3%					
FT%	5-8	62.5%					
GM FG%	23-52	44.2%					
3PT%	5-17	29.4%					
FT%	8-16	50.0%					

lowa	St 68		Red	cord: 19-	5 (8-3)														
				FG	3P	FT	Re	bou	nds	Fo	uls	TP	•	то	~ =	Blo	cks		ı
NO.	Name		Min	M-A	M-A	M-A	OR	DR	TOT	PF	FD	IP	AS	10	51	BS	BA	+/-	ı
0	Tre King	F	16:29	1-6	0-3	2-2	0	1	1	3	2	4	0	0	2	0	0	12	ı
12	Robert Jones	F	22:12	6-7	0-0	0-0	3	3	6	3	0	12	1	2	1	0	0	2	ı
22	Milan Momcilovic	F	35:01	1-5	0-2	0-0	0	2	2	1	0	2	1	3	1	0	1	12	ı
3	Tamin Lipsey	G	30:06	5-11	1-4	4-4	1	1	2	2	6	15	4	2	3	0	0	3	ı
10	Keshon Gilbert	G	35:21	5-13	1-3	1-2	2	1	3	1	2	12	2	3	1	0	2	10	ı
5	Curtis Jones		30:33	6-10	3-6	0-0	0	4	4	2	2	15	1	0	1	0	0	-2	ı
24	Hason Ward		16:55	3-6	0-0	0-0	2	3	5	2	2	6	2	1	2	1	2	2	ı
4	Demarion Watson		05:26	0-0	0-0	0-0	0	0	0	0	0	0	0	0	0	0	0	-1	ı
1	Jackson Paveletzke		07:57	1-1	0-0	0-0	0	0	0	1	0	2	1	0	1	0	0	7	ı
Tear	n				•	•	0	1	1			0		0					ı
Tota	ls			28-59	5-18	7-8	8	16	24	15	14	68	12	11	12	1	5	9	1

Sho	oting By P	eriod
1 st FG	% 15-31	48.4%
3PT	T% 2-10	20.0%
FT9	6 2-2	100%
2 nd FG	% 13-28	46.4%
3PT	T% 3-8	37.5%
FT9	6 5-6	83.3%
GM FG	% 28-59	47.5%
3PT	T% 5-18	27.8%

#14 IC	wa State - 71		Re	cord: 18	1-5 (7-3)												
				FG	3P	FT	Re	bοι	ınds	Fo	uls	ΤP	AS	то	ет	Blo	cks	+/-
NO.	Name		Min	M-A	M-A	M-A	OR	DR	TOT	PF	FD	11-	AS	10	31	BS	BA	+/-
0	Tre King	F	30:35	4-7	1-3	6-7	1	2	3	2	5	15	0	1	0	1	1	19
12	Robert Jones	F	25:22	4-7	0-0	0-0	2	1	3	3	0	8	3	2	2	2	0	12
22	Milan Momcilovic	F	31:13	2-7	1-3	0-0	0	5	5	2	2	5	1	0	0	1	1	-1
3	Tamin Lipsey	G	22:19	3-7	1-3	0-0	1	1	2	4	2	7	6	3	0	0	0	12
10	Keshon Gilbert	G	32:28	2-7	1-4	8-9	0	4	4	1	6	13	7	4	1	0	1	15
5	Curtis Jones		29:39	5-9	3-5	0-0	0	2	2	1	0	13	3	0	2	0	0	6
24	Hason Ward		14:26	1-1	0-0	1-2	0	3	3	1	2	3	0	0	0	0	0	0
4	Demarion Watson		09:25	2-2	0-0	0-0	0	0	0	1	0	4	0	0	0	2	0	-7
1	Jackson Paveletzke		04:33	1-1	1-1	0-0	0	0	0	1	0	3	0	0	0	0	0	4
Tear	n		•		•		1	2	3			0		0				
Tota	ls			24-48	8-19	15-18	5	20	25	16	17	71	20	10	5	6	3	12

Shooti	ng By Pe	riod
1 st FG%	10-22	45.5%
3PT%	4-8	50.0%
FT%	6-8	75%
2nd FG%	14-26	53.8%
3PT%	4-11	36.4%
FT%	9-10	90%
GM FG%	24-48	50.0%
3PT%	8-19	42.1%
FT%	15-18	83.3%

nati - 59	Record: 15-9 (4-7)

Cinci	nnati - 59		Re	cord: 15	5-9 (4-7)												
				FG	3P	FT	Re	bou	nds	Fo	uls	TD	AS	Τ0	СТ	Blo	cks	
NO.	Name		Min	M-A	M-A	M-A	OR	DR	TOT	PF	FD	IP	AS	10	31	BS	BA	+/-
30	Viktor Lakhin	F	09:09	0-2	0-0	0-0	1	0	1	0	1	0	0	0	0	0	0	-11
41	Simas Lukosius	F	30:37	4-12	3-9	4-4	0	1	1	0	2	15	1	2	1	0	1	-12
55	Aziz Bandaogo	С	20:12	0-1	0-0	1-4	3	4	7	1	4	1	0	4	0	1	0	-17
1	Day Day Thomas	G	15:46	2-5	0-2	0-0	0	0	0	0	0	4	0	6	2	0	0	-12
15	John Newman III	G	28:52	0-3	0-1	2-2	3	3	6	3	1	2	2	1	1	0	0	-8
0	Dan Skillings Jr.		32:23	4-11	2-4	3-4	4	7	11	2	3	13	3	0	2	2	0	6
2	Jizzle James		24:38	6-10	4-6	0-0	3	2	5	2	1	16	3	5	0	0	0	1
5	CJ Fredrick		15:48	1-2	0-1	1-1	0	0	0	1	1	3	2	1	0	0	0	-2
13	Jamille Reynolds		21:00	2-4	0-0	1-2	1	5	6	3	2	5	0	2	0	2	0	9
10	Josh Reed		01:35	0-0	0-0	0-0	0	0	0	2	0	0	0	0	0	0	0	1
Tear	n						0	1	1			0		4				
Tota	ls			19-50	9-23	12-17	15	23	38	14	15	59	11	25	6	5	1	-9

Shooti	ng By Pe	riod
1st FG%	8-21	38.1%
3PT%	3-9	33.3%
FT%	7-12	58.3%
2 nd FG%	11-29	37.9%
3PT%	6-14	42.9%
FT%	5-5	100%
GM FG%	19-50	38.0%
3PT%	9-23	39.1%
FT%	12-17	70.6%

ı	2	9	5	٥	9	•
	Te	chn	ical	Foul	s::N	10

	TCU	ISU	Points from	TOU	ISU				
Biggest lead	0 (48) 40 44)	17 (2 nd 12:56)				Period	by P	eriod S	coring
Diggest lead	3 (1** 18:44)	17 (2 12:56)	Turnovers	12	12		1st	2nd	TOT
Best Scoring Run	10(2 nd 9:58)	13(1 st 11:35)	Paint	22	28				
Lead Changes		3	Second Chance	9	9	TCU	22	37	59
Times Tied		0	Fast Breaks	6	9	ISU	30	41	71
Time with Lead	02:32	36:12	Bench	28	23	150	30	41	71

Technical Fouls::NONE

Technical Fouls::NONE

	ISU	CIN							
Biggest lead		-	Points from	ISU	CIN	Period	by P	eriod S	Scoring
	16 (2 nd 14:22)	,	Turnovers	26	15		1st	2nd	TOT
Best Scoring Run	11(1 st 0:52)	6(1st 4:19)	Paint	36	14				
Lead Changes	4		Second Chance	6	8	ISU	34	34	68
Times Tied	5		Fast Breaks	8	4	CIN	26	33	59
Time with Lead	36:15	01:23	Bench	23	37	CIN	20	33	59

Official Basketball Box Score - Final Texas Tech at #10 lowa State

NC44

Official Basketball Box Score - Final lowa St. at Houston

Texas	Tech - 74		Red	ord: 18	-7 (7-5)												
				FG	3P	FT	Re	bou	ınds	Fo	uls	ΤP	AS	TΩ	ST	Blo	cks	+/-
NO.	Name	1	Min	M-A	M-A	M-A	OR	DR	TOT	PF	FD		~~		٠.	BS	BA	• ,
5	Darrion Williams	F 3	37:53	3-5	2-3	4-4	1	10	11	4	4	12	2	4	2	0	0	-8
25	Robert Jennings	F 2	28:31	4-7	0-0	5-7	3	2	5	2	5	13	1	2	0	1	1	-1
2	Pop Isaacs	G 2	28:30	2-11	0-7	4-4	0	2	2	4	4	8	3	5	0	0	0	-14
6	Joe Toussaint	3	36:48	6-9	3-4	1-1	0	1	1	1	4	16	4	1	1	0	0	-9
24	Kerwin Walton	G 2	25:57	3-8	3-8	0-0	0	0	0	3	0	9	1	0	1	0	0	2
0	Chance McMillian	3	31:25	4-10	0-6	2-2	1	5	6	1	1	10	2	2	0	0	0	-3
21	KyeRon Lindsay	1	10:56	2-3	0-0	2-4	0	4	4	0	2	6	0	1	0	1	0	-7
Tear	eam						1	4	5			0		1				
Tota	ils			24-53	8-28	18-22	6	28	34	16	20	74	13	16	4	2	1	-8

S	тв	AS	то	ет	Blo	cks	+/-	Shooting By	Period
D	11-	AS	10	31	BS	BA	+/-	1st FG% 7-21	33.3%
ļ	12	2	4	2	0	0	-8	3PT% 1-10	10.0%
5	13	1	2	0	1	1	-1	FT% 9-12	2 75%
ŀ	8	3	5	0	0	0	-14	2 nd FG% 17-3	2 53.1%
ŀ	16	4	1	1	0	0	-9	3PT% 7-18	38.9%
)	9	1	0	1	0	0	2	FT% 9-10	90%
	10	2	2	0	0	0	-3	GM FG% 24-5	3 45.3%
2	6	0	1	0	1	0	-7	3PT% 8-28	3 28.6%
	0		1					FT% 18-2	2 81.8%
0	74	13	16	4	2	1	-8	Dead Ball R	ebounds:3,
•	Tech	nica	ıl Fo	uls:	Coac	h 2 ⁿ	^d 7:07		

Technical Fouls::NONE

Iowa	St 65		Re	cord: 20	-6 (9-4)												
				FG	3P	FT	Re	bou	ınds	Fo	uls	TP	٥,	то	СТ	Blo	cks	
NO.	Name		Min	M-A	M-A	M-A	OR	DR	TOT	PF	FD	IP	AS	10	31	BS	BA	+/-
0	Tre King	F	25:39	5-8	3-3	0-0	4	4	8	4	2	13	0	2	2	0	0	-16
12	Robert Jones	F	25:03	3-6	0-0	1-2	3	0	3	4	2	7	3	2	2	1	0	-4
22	Milan Momcilovic	F	30:52	3-9	0-3	3-3	1	4	5	2	3	9	2	0	0	0	0	-7
3	Tamin Lipsey	G	33:51	1-8	0-1	2-3	0	3	3	2	5	4	4	6	1	0	1	-3
10	Keshon Gilbert	G	32:00	6-10	3-4	2-5	1	3	4	4	5	17	5	4	0	0	2	-5
4	Demarion Watson		06:30	0-0	0-0	0-0	0	0	0	0	0	0	0	1	0	0	0	0
5	Curtis Jones		29:01	4-10	3-5	2-2	0	3	3	1	1	13	2	0	0	0	0	-3
24	Hason Ward		13:20	1-3	0-0	0-0	2	2	4	2	0	2	0	0	0	1	0	-3
1	Jackson Paveletzke		03:44	0-1	0-1	0-0	0	0	0	2	0	0	0	0	0	0	0	1
Tear	n				•	•	2	7	9			0		1				
Tota	ls			23-55	9-17	10-15	13	26	39	21	18	65	16	16	5	2	3	-8
													-			F		ONE

Shooti	ng By Pe	riod
1st FG%	9-27	33.3%
3PT%	2-8	25.0%
FT%	3-3	100%
2 nd FG%	14-28	50.0%
3PT%	7-9	77.8%
FT%	7-12	58.3%
GM FG%	23-55	41.8%
3PT%	9-17	52.9%
FT%	10-15	66.7%
Dead	Ball Rebo	unds: 2, I

#10 Ic	owa State - 82		Re	cord: 20	-5 (9-3)												
				FG	3P	FT	Re	bοι	ınds	Fo	uls	TD	40	то	СТ	Blo	cks	. ,
NO.	Name		Min	M-A	M-A	M-A	OR	DR	TOT	PF	FD	IP	AS	10	31	BS	BA	+/-
0	Tre King	F	24:54	4-8	0-1	0-1	0	3	3	2	2	8	0	1	1	0	0	9
12	Robert Jones	F	25:20	5-6	0-0	0-0	3	4	7	4	1	10	1	0	2	1	0	3
22	Milan Momcilovic	F	33:42	5-14	0-3	0-1	0	1	1	1	3	10	1	2	0	0	0	17
3	Tamin Lipsey	G	26:58	3-8	0-2	4-5	1	3	4	3	3	10	4	2	2	0	1	2
10	Keshon Gilbert	G	35:07	8-16	4-7	4-6	2	6	8	2	5	24	5	0	1	0	1	3
5	Curtis Jones		29:59	4-11	2-6	2-2	1	2	3	2	1	12	2	0	0	0	0	-1
24	Hason Ward		09:21	1-3	0-0	0-0	0	1	1	4	0	2	0	1	2	0	0	7
4	Demarion Watson		06:48	2-2	0-0	0-0	0	3	3	1	0	4	0	0	0	0	0	-2
1	Jackson Paveletzke		07:51	1-2	0-0	0-0	0	1	1	1	0	2	0	0	0	0	0	2
Tear	n				•		4	0	4			0		0				
Tota	ls			33-70	6-19	10-15	11	24	35	20	15	82	13	6	8	1	2	8

Shooti	ng By Pe	riod
1 st FG%	17-39	43.6%
3PT%	2-11	18.2%
FT%	2-4	50%
2 nd FG%	16-31	51.6%
3PT%	4-8	50.0%
FT%	8-11	72.7%
GM FG%	33-70	47.1%
3PT%	6-19	31.6%
FT%	10-15	66.7%
Dead	Ball Rebo	unds: 2, I

lous	ion - 73		Re	cord: 23	-3 (10-	-3)													_
				FG	3P	FT	Re	bou	nds	Fo	uls	TP	AS	то	ст	Blo	cks	+/-	
NO.	Name		Min	M-A	M-A	M-A	OR	DR	TOT	PF	FD	11-	АЗ	10	31	BS	BA	+/-	151
5	Ja'Vier Francis	F	26:49	2-3	0-0	0-4	2	5	7	2	3	4	1	1	1	1	0	12	
13	J'Wan Roberts	F	26:16	3-5	0-0	0-0	3	3	6	5	1	6	2	1	1	0	0	11	
1	Jamal Shead	G	37:39	6-10	2-3	12-13	0	4	4	2	8	26	6	2	3	0	0	14	2 ⁿ
4	LJ Cryer	G	32:31	2-10	2-9	2-2	0	1	1	5	1	8	1	2	1	0	0	6	
21	Emanuel Sharp	G	29:33	5-13	2-7	8-9	0	1	1	2	4	20	0	0	4	0	1	4	
25	Joseph Tugler		11:20	0-3	0-1	0-0	0	2	2	1	0	0	0	1	1	0	1	-2	G
8	Mylik Wilson		19:31	3-4	1-2	0-2	1	5	6	0	3	7	1	1	1	2	0	0	
3	Ramon Walker Jr.		09:24	0-1	0-1	2-2	0	1	1	0	1	2	0	0	1	0	0	3	
11	Damian Dunn		06:57	0-1	0-1	0-0	0	0	0	1	0	0	0	0	0	0	0	-8	_
Tear	n				•		2	0	2			0		1					
Tota	ls			21-50	7-24	24-32	8	22	30	18	21	73	11	9	13	3	2	8	

	Shooti	ng By Pe	riod
1 st	FG%	8-27	29.6%
	3PT%	2-13	15.4%
	FT%	10-15	66.7%
2 nd	FG%	13-23	56.5%
	3PT%	5-11	45.5%
	FT%	14-17	82.4%
GM	FG%	21-50	42.0%
	3PT%	7-24	29.2%
	FT%	24-32	75.0%
	Dead	Ball Rebo	unds: 3, 0

	TTU	ISU
Biggest lead	2 (1 st 18:57)	21 (2 nd 11:23)
Best Scoring Run	7(2 nd 7:57)	10(1 st 8:42)
Lead Changes		1
Times Tied		1
Time with Lead	00:18	37:35

Points from	TTU	ISU	Period	by P	eriod S	Scoring
Turnovers	0	28		1st	2nd	TOT
Paint	22	44	TTU	24	50	74
Second Chance	9	11	110	24	50	/4
ast Breaks	0	11	ISU	38	44	82
Bench	16	20	130	38	+4	02

	ISU	HOU			
			Points from	ISU	HOL
Biggest lead	0 (1 st 20:00)	13 (1 st 10:00)	Turnovers	9	20
Best Scoring Run	7(2 nd 11:13)	8(1st 10:00)	Paint	24	22
Lead Changes		0	Second Chance	13	8
Times Tied		0	Fast Breaks	12	9
Time with Lead	00:00	38:49	Bench	15	9

U	Period	by Pe	riod S	coring
)		1st	2nd	TOT
2	ISU	23	42	65
	HOU	28	45	73

W 272	
2	

Official Basketball Box Score - Final West Virginia at #6 lowa State 02/24/24 James H. Hiton Colseum, Ames, Iowa 2023-24 Men's Basketbal

Officials: Gary Maxwell, Antinio Petty, Blake Harris

ANCA	я
ALC:	· c

Official Basketball Box Score - Final

Oklahoma at #8 lowa State

2/28/24 James H. Hitlon Colseum, Ames, Iowa

2023-24 Men's Basketbal

NO. Name
11 Quinn Slazinski
7 Jesse Edwards
2 Kobe Johnson
3 Kerr Kriisa
21 RaeQuan Battle
13 Akok Akok
1 Noah Farrakhan
22 Josiah Harris
24 Pat Suemnick
Team

Shoot	ing By Pe	riod
1 st FG%	10-21	47.6%
3PT%	5-10	50.0%
FT%	5-7	71.4%
2 nd FG%	12-25	48.0%
3PT%	5-14	35.7%
FT%	5-5	100%
GM FG%	22-46	47.8%
3PT%	10-24	41.7%
FT%	10-12	83.3%

								LULU	L-4 INC		aance					c	official	s: Dour	Sirmons, Amy	Bonner, Ch	nance Moore
klah	noma - 45		Re	cord: 19	-9 (7-8)															
				FG	3P	FT	Re	bou	ınds	Fo	uls	TP	AS	Τ0	СТ	Blo	cks		Shooti	ng By Pe	eriod
NO.	Name		Min	M-A	M-A	M-A	OR	DR	TOT	PF	FD	IP	AS	10	31	BS	ВА	+/-	1st FG%	7-25	28.0%
10	Sam Godwin	H	13:06	1-3	0-0	2-4	2	2	4	3	4	4	0	0	0	0	0	-2	3PT%	0-7	0.0%
14	Jalon Moore	F	22:25	2-6	0-3	3-4	1	5	6	3	4	7	0	0	0	2	0	-4	FT%	6-9	66.7%
2	Javian McCollum	G	32:46	2-7	0-3	0-0	0	1	1	2	1	4	2	3	0	0	1	-14	2 nd FG%	8-21	38.1%
5	Rivaldo Soares	G	29:35	3-6	0-1	3-4	3	4	7	1	2	9	2	3	1	1	1	-8	3PT%	3-10	30.0%
12	Milos Uzan	G	34:39	3-9	2-3	0-0	0	4	4	2	2	8	3	5	1	2	0	-9	FT%	6-10	60%
45	Luke Northweather		22:56	3-6	1-3	0-1	1	5	6	3	1	7	2	1	0	0	0	-8	GM FG%	15-46	32.6%
0	Le'Tre Darthard		22:23	0-3	0-3	0-0	0	3	3	0	0	0	1	1	0	0	0	-13	3PT%	3-17	17.6%
3	Otega Oweh		19:55	1-5	0-1	4-6	0	2	2	3	5	6	0	1	0	1	0	-7	FT%	12-19	63.2%
13	Maks Klanjscek		02:15	0-1	0-0	0-0	0	0	0	1	0	0	0	0	0	0	0	0	Dead	Ball Rebo	ounds: 5, 1
Tear	n						0	2	2			0		0							
Γota	ils			15-46	3-17	12-19	7	28	35	18	19	45	10	14	2	6	2	-13			
													-					ONE			

_			
	Shooti	ng By Pe	eriod
1	1st FG%	7-25	28.0%
1	3PT%	0-7	0.0%
	FT%	6-9	66.7%
1	2 nd FG%	8-21	38.1%
ı	3PT%	3-10	30.0%
ı	FT%	6-10	60%
	GM FG%	15-46	32.6%
ı	3PT%	3-17	17.6%
ı	FT%	12-19	63.2%
ı	Dead	Ball Rebo	unds: 5, 1
1			

#6 lo	wa State - 71		Re	cord: 21	-6 (10-	4)												
				FG	3P	FT	Re	bou	nds	Fo	uls	TP	AS	τ0	СТ	Blo	cks	. 1
NO.	Name		Min	M-A	M-A	M-A	OR	DR	TOT	PF	FD	IP	AS	10	31	BS	BA	+/-
0	Tre King	F	23:56	4-6	0-1	0-0	4	1	5	4	0	8	0	0	1	0	1	6
12	Robert Jones	F	21:34	2-3	0-0	2-3	2	2	4	1	3	6	0	0	3	0	1	2
22	Milan Momcilovic	F	28:18	3-10	2-6	0-0	0	2	2	1	2	8	2	1	0	2	0	-3
3	Tamin Lipsey	G	31:22	4-9	2-2	4-7	3	1	4	1	7	14	6	4	2	0	1	7
10	Keshon Gilbert	G	24:51	3-8	0-2	2-2	0	1	1	4	2	8	2	0	3	0	2	-8
5	Curtis Jones		33:07	5-14	2-9	0-0	0	4	4	1	0	12	1	3	2	0	1	8
24	Hason Ward		16:54	3-5	0-0	0-1	1	4	5	1	1	6	0	0	2	0	0	6
4	Demarion Watson		03:58	0-0	0-0	0-0	0	0	0	0	0	0	0	1	0	1	0	2
1	Jackson Paveletzke		16:00	3-5	1-2	2-2	0	2	2	2	1	9	1	2	1	0	1	15
Tea	n						2	2	4			0		2				
Tota	ls			27-60	7-22	10-15	12	19	31	15	16	71	12	13	14	3	7	7
					•	•							Te	chn	leni	Foul	eN/	ONE

Shooti	ng By Pe	riod
1 st FG%	15-34	44.1%
3PT%	7-16	43.8%
FT%	3-4	75%
2 nd FG%	12-26	46.2%
3PT%	0-6	0.0%
FT%	7-11	63.6%
GM FG%	27-60	45.0%
3PT%	7-22	31.8%
FT%	10-15	66.7%
Dead	Ball Rebo	unds: 2.

													16	CIIII	icai	roui	5IV	JIVE
#8 lov	va State - 58		Re	cord: 22	-6 (11-	4)												
				FG	3P	FT	Re	bou	nds	Fo	uls	ΤP	AS	τ0	СТ	Blo	cks	
NO.	Name		Min	M-A	M-A	M-A	OR	DR	TOT	PF	FD	IP	AS	10	31	BS	BA	+/-
0	Tre King	F	14:51	1-4	0-0	1-1	1	2	3	3	3	3	1	1	0	0	0	0
12	Robert Jones	F	16:06	1-4	0-0	1-2	3	3	6	5	1	3	1	2	1	1	0	1
22	Milan Momcilovic	F	26:03	1-6	1-3	1-2	0	3	3	4	1	4	1	2	0	0	1	2
3	Tamin Lipsey	G	32:06	2-13	0-3	4-4	0	3	3	2	5	8	0	0	2	0	1	6
10	Keshon Gilbert	G	37:26	2-11	1-3	3-6	1	2	3	1	7	8	7	1	3	0	1	13
4	Demarion Watson		23:18	7-7	1-1	0-0	4	5	9	2	0	15	0	0	0	0	0	19
5	Curtis Jones		29:00	5-13	1-6	0-0	0	3	3	0	0	11	0	0	1	0	2	14
24	Hason Ward		17:37	2-4	0-0	2-2	2	3	5	2	1	6	2	0	1	1	0	13
1	Jackson Paveletzke		03:35	0-1	0-0	0-0	0	0	0	0	0	0	0	0	0	0	1	-3
Tear	n						4	1	5			0		2				
Tota	ls			21-63	4-16	12-17	15	25	40	19	18	58	12	8	8	2	6	13
Technical Fouls::NONE																		

Shooti	ng By Pe	eriod
1 st FG%	7-35	20.0%
3PT%	2-10	20.0%
FT%	9-12	75%
2 nd FG%	14-28	50.0%
3PT%	2-6	33.3%
FT%	3-5	60%
GM FG%	21-63	33.3%
3PT%	4-16	25.0%
FT%	12-17	70.6%

	OKL	ISU							
	_		Points from	OKL	ISU	Period	by P	eriod S	corina
Biggest lead	4 (1st 6:03)	16 (2 nd 6:05)	Turnovers	8	13	-	1st	2nd	TOT
Best Scoring Run	6(1st 6:03)	11(2 nd 19:37)	Paint	18	30				
Lead Changes		3	Second Chance	7	14	OKL	20	25	45
Times Tied		4	Fast Breaks	4	5	ISU	25	33	58
Time with Lead	04:37	30:42	Bench	13	32	150	25	33	56

d Out: ISU #12 Jones (0:25.1) •

	WVU	ISU	l
Biggest lead	9 (1 st 16:24)	13 (2 nd 3:27)	
Best Scoring Run	8(2 nd 12:14)	14(2 nd 3:27)	
Lead Changes		5	ı
Times Tied		4	ı
Time with Lead	07:20	30:16	

Points from	wvu	ISU	Period by Period Scorin									
Turnovers	8	29			1st	2nd	TOT					
Paint	22	24										
Second Chance	9	8		wvu	30	34	64					
Fast Breaks	2	6		ISU	40	31	71					
Bench	10	27		150	40	31	71					

2023-24 IOWA STATE OVERALL STATS

Game Records

Guille Records				
Record	Overall	Home	Away	Neutral
ALL GAMES	22-6	17-0	4-4	1-2
CONFERENCE	11-4	8-0	3-4	0-0
NON-CONFERENCE	11-2	9-0	1-0	1-2

Score by Periods

Team	1st	2nd	ОТ	тот
Iowa St.	1040	1122	0	2162
Opponents	772	972	0	1744

Team Box Score

No	Player				Total		3-Poi	nt	F-Thr	ow		Rebo	unds	3								
NO.	Player	GP-GS	MIN	AVG	FG-FGA	FG%	3FG-3FGA	3FG%	FT-FTA	FT%	OFF	DEF	TOT	AVG	PF	DQ	Α	то	BLK	STL	PTS	AVG
10	GILBERT, Keshon	28-28	856:23	30.6	126-279	.452	29-86	.337	107-151	.709	27	100	127	4.5	64	1	117	74	2	47	388	13.9
3	LIPSEY, Tamin	27-27	831:46	30.8	116-280	.414	31-86	.360	79-116	.681	36	91	127	4.7	57	2	141	62	2	75	342	12.7
22	MOMCILOVIC, Milan	28-28	865:55	30.9	112-260	.431	48-129	.372	50-60	.833	13	78	91	3.3	50	0	34	25	12	17	322	11.5
5	JONES, Curtis	28-1	739:10	26.4	103-257	.401	50-149	.336	33-41	.805	8	73	81	2.9	46	0	57	19	1	46	289	10.3
0	KING, Tre	28-28	637:08	22.8	99-196	.505	12-38	.316	48-60	.800	50	90	140	5.0	72	1	19	42	8	31	258	9.2
12	JONES, Robert	28-25	625:48	22.3	96-154	.623	0-0	.000	40-79	.506	70	58	128	4.6	62	2	28	30	25	32	232	8.3
24	WARD, Hason	19-3	312:44	16.5	48-84	.571	0-0	.000	14-26	.538	35	45	80	4.2	48	1	18	12	19	22	110	5.8
1	PAVELETZKE, Jackson	27-0	323:49	12.0	37-84	.440	13-31	.419	21-28	.750	2	31	33	1.2	20	0	31	16	0	7	108	4.0
33	BILIEW, Omaha	16-0	125:31	7.8	14-24	.583	0-2	.000	17-27	.630	10	13	23	1.4	17	1	5	6	1	6	45	2.8
4	WATSON, Demarion	27-0	235:56	8.7	24-36	.667	2-2	1.000	7-12	.583	20	30	50	1.9	24	0	3	6	12	9	57	2.1
11	FISH, Kayden	4-0	18:13	4.6	2-5	.400	0-0	.000	2-2	1.000	3	3	6	1.5	4	0	1	1	1	0	6	1.5
13	KELDERMAN, Cade	9-0	18:13	2.0	1-3	.333	1-2	.500	2-2	1.000	0	1	1	0.1	0	0	0	0	0	3	5	0.6
23	HAWLEY, Conrad	7-0	09:24	1.3	0-1	.000	0-0	.000	0-2	.000	2	0	2	0.3	1	0	1	0	0	0	0	0.0
Tea	am										47	39	86					12				
Tot	tal	28	5600		778-1663	.468	186-525	.354	420-606	.693	323	652	975	34.8	465	8	455	305	83	295	2162	77.2
Op	ponents	28	5600		579-1429	.405	217-651	.333	369-512	.721	256	648	904	32.3	520	13	347	497	97	171	1744	62.3

Team Statistics

	IOWAST	OP
Scoring	2162	1744
Points per game	77.2	62.3
Scoring margin	+14.9	
Field goals-att	778-1663	579-1429
Field goal pct	.468	.405
3 point fg-att	186-525	217-651
3-point FG pct	.354	.333
3-pt FG made per game	6.6	7.8
Free throws-att	420-606	369-512
Free throw pct	.693	.721
F-Throws made per game	15.0	13.2
Rebounds	975	904
Rebounds per game	34.8	32.3
Rebounding margin	+2.5	
Assists	455	347
Assists per game	16.3	12.4
Turnovers	305	497
Turnovers per game	10.9	17.8
Turnover margin	+6.9	
Assist/turnover ratio	1.5	0.7
Steals	295	171
Steals per game	10.5	6.1
Blocks	83	97
Blocks per game	3.0	3.5
Winning streak	2	
Home win streak	17	
Attendance	235353	77292
Home games-Avg/Game	17-13844	8-9662
Neutral site-Avg/Game	-	3-2334

Team Results

Date	Opponent		Score	Att.
11/06/2023	Green Bay	W	85-44	13360
11/09/2023	Lindenwood	W	102-47	13327
11/12/2023	Idaho St.	w	86-55	13529
11/19/2023	Grambling	W	92-37	12975
11/23/2023	vs VCU	w	68-64	2458
11/24/2023	vs Virginia Tech	L	62-71	2579
11/26/2023	vs Texas A&M	L	69-73	1964
12/01/2023	at DePaul	W	99-80	4852
12/07/2023	Iowa	w	90-65	14267
12/10/2023	Prairie View	w	107-56	13570
12/17/2023	Florida A&M	w	96-58	13081
12/21/2023	Eastern III.	w	80-48	12841
12/31/2023	New Hampshire	w	85-70	14267
01/06/2024	at Oklahoma	L	63-71	11333
01/09/2024	Houston	w	57-53	14267
01/13/2024	Oklahoma St.	W	66-42	14267
01/16/2024	at BYU	L	72-87	15491
01/20/2024	at TCU	w	73-72	7739
01/24/2024	Kansas St.	w	78-67	14267
01/27/2024	Kansas	w	79-75	14267
02/03/2024	at Baylor	L	68-70	7500
02/06/2024	at Texas	w	70-65	10663
02/10/2024	TCU	W	71-59	14267
02/13/2024	at Cincinnati	W	68-59	11819
02/17/2024	Texas Tech	W	82-74	14267
02/19/2024	at Houston	L	65-73	7895
02/24/2024	West Virginia	W	71-64	14267
02/28/2024	Oklahoma	w	58-45	14267

2023-24 IOWA STATE BIG 12 STATS

Game Records

Gaille Recolus				
Record	Overall	Home	Away	Neutral
ALL GAMES	11-4	8-0	3-4	0-0
CONFERENCE	11-4	8-0	3-4	0-0
NON-CONFERENCE	0-0	0-0	0-0	0-0

Score by Periods

Team	1st	2nd	ОТ	тот
Iowa St.	498	543	0	1041
Opponents	408	568	0	976

Team Box Score

Na	Player				Tota	al	3-Poi	nt	F-Thr	ow		Rebo	unds	;								
NO.	riayer	GP-GS	MIN	AVG	FG-FGA	FG%	3FG-3FGA	3FG%	FT-FTA	FT%	OFF	DEF	TOT	AVG	PF	DQ	Α	то	BLK	STL	PTS	AVG
10	GILBERT, Keshon	15-15	473:15	31.6	67-154	.435	20-54	.370	47-65	.723	15	51	66	4.4	36	1	53	37	1	20	201	13.4
5	JONES, Curtis	15-1	424:14	28.3	57-140	.407	25-77	.325	21-24	.875	3	31	34	2.3	24	0	29	9	0	22	160	10.7
3	LIPSEY, Tamin	14-14	429:39	30.7	45-137	.328	10-37	.270	40-56	.714	17	33	50	3.6	33	1	62	33	1	28	140	10.0
22	MOMCILOVIC, Milan	15-15	484:36	32.3	51-139	.367	20-66	.303	23-30	.767	7	38	45	3.0	25	0	20	14	3	10	145	9.7
0	KING, Tre	15-15	349:35	23.3	45-105	.429	11-31	.355	19-24	.792	24	45	69	4.6	43	1	6	22	4	16	120	8.0
12	JONES, Robert	15-15	322:52	21.5	46-82	.561	0-0	.000	18-39	.462	39	25	64	4.3	39	1	16	17	11	18	110	7.3
24	WARD, Hason	15-0	245:24	16.4	37-65	.569	0-0	.000	12-21	.571	27	35	62	4.1	37	1	15	12	12	17	86	5.7
1	PAVELETZKE, Jackson	14-0	102:45	7.3	15-28	.536	3-7	.429	4-4	1.000	1	10	11	0.8	12	0	4	7	0	4	37	2.6
4	WATSON, Demarion	15-0	153:45	10.3	16-24	.667	2-2	1.000	4-6	.667	14	22	36	2.4	17	0	2	3	8	4	38	2.5
33	BILIEW, Omaha	4-0	12:35	3.1	2-2	1.000	0-0	.000	0-3	.000	1	2	3	0.8	0	0	0	0	0	0	4	1.0
13	KELDERMAN, Cade	1-0	01:20	1.3	0-0	.000	0-0	.000	0-0	.000	0	0	0	0.0	0	0	0	0	0	0	0	0.0
Tea	im										23	22	45					10				
Tot	al	15	3000		381-876	.435	91-274	.332	188-272	.691	171	314	485	32.3	266	5	207	164	40	139	1041	69.4
Op	ponents	15	3000		324-757	.428	115-342	.336	213-295	.722	149	355	504	33.6	261	5	202	247	63	92	976	65.1

Team Statistics

	IOWAST	OPP
Scoring	1041	976
Points per game	69.4	65.1
Scoring margin	+4.3	-
Field goals-att	381-876	324-757
Field goal pct	.435	.428
3 point fg-att	91-274	115-342
3-point FG pct	.332	.336
3-pt FG made per game	6.1	7.7
Free throws-att	188-272	213-295
Free throw pct	.691	.722
F-Throws made per game	12.5	14.2
Rebounds	485	504
Rebounds per game	32.3	33.6
Rebounding margin	-1.3	-
Assists	207	202
Assists per game	13.8	13.5
Turnovers	164	247
Turnovers per game	10.9	16.5
Turnover margin	+5.5	-
Assist/turnover ratio	1.3	0.8
Steals	139	92
Steals per game	9.3	6.1
Blocks	40	63
Blocks per game	2.7	4.2
Winning streak	2	
Home win streak	8	-
Attendance	114136	72440
Home games-Avg/Game	8-14267	7-10349
Neutral site-Avg/Game	-	0-0

Team Results

ream nesants				
Date	Opponent		Score	Att.
01/06/2024	at Oklahoma	L	63-71	11333
01/09/2024	Houston	W	57-53	14267
01/13/2024	Oklahoma St.	W	66-42	14267
01/16/2024	at BYU	L	72-87	15491
01/20/2024	at TCU	W	73-72	7739
01/24/2024	Kansas St.	W	78-67	14267
01/27/2024	Kansas	W	79-75	14267
02/03/2024	at Baylor	L	68-70	7500
02/06/2024	at Texas	W	70-65	10663
02/10/2024	TCU	W	71-59	14267
02/13/2024	at Cincinnati	W	68-59	11819
02/17/2024	Texas Tech	W	82-74	14267
02/19/2024	at Houston	L	65-73	7895
02/24/2024	West Virginia	W	71-64	14267
02/28/2024	Oklahoma	W	58-45	14267
02/28/2024	Oklahoma	W	58-45	1426

2023-24 IOWA STATE SEASON/CAREER STATS

Summary

				Seaso	n Stati	stics								Caree	r Statis	tics				
Player	GP-GS	MIN/G	FG%	3FG%	FT%	R/G	A/G	STL	BLK	PTS/G	GP-GS	MIN/G	FG%	3FG%	FT%	R/G	A/G	STL	BLK	PTS/G
BILIEW, Omaha	16-0	7.8	.583	.000	.630	1.4	0.3	6	1	2.8	16-0	7.8	.583	.000	.630	1.4	0.3	6	1	2.8
FISH, Kayden	4-0	4.6	.400	.000	1.000	1.5	0.3	0	1	1.5	4-0	4.6	.400	.000	1.000	1.5	0.3	0	1	1.5
GILBERT, Keshon	28-28	30.6	.452	.337	.709	4.5	4.2	47	2	13.9	91-61	23.8	.442	.348	.732	3.5	2.9	137	9	9.1
HAWLEY, Conrad	7-0	1.3	.000	.000	.000	0.3	0.1	0	0	0.0	16-0	1.6	.000	.000	.250	0.6	0.1	0	0	0.1
JONES, Curtis	28-1	26.4	.401	.336	.805	2.9	2.0	46	1	10.3	87-32	23.6	.401	.351	.770	3.2	2.1	103	10	9.5
JONES, Robert	28-25	22.3	.623	.000	.506	4.6	1.0	32	25	8.3	141-75	18.9	.547	.000	.449	4.0	8.0	101	77	6.6
KELDERMAN, Cade	9-0	2.0	.333	.500	1.000	0.1	0.0	3	0	0.6	9-0	2.0	.333	.500	1.000	0.1	0.0	3	0	0.6
KING, Tre	28-28	22.8	.505	.316	.800	5.0	0.7	31	8	9.2	143-110	22.4	.497	.280	.739	5.0	0.7	158	88	9.6
LIPSEY, Tamin	27-27	30.8	.414	.360	.681	4.7	5.2	75	2	12.7	60-60	30.1	.443	.324	.707	4.3	4.8	148	5	9.7
MOMCILOVIC, Milan	28-28	30.9	.431	.372	.833	3.3	1.2	17	12	11.5	28-28	30.9	.431	.372	.833	3.3	1.2	17	12	11.5
PAVELETZKE, Jackson	27-0	12.0	.440	.419	.750	1.2	1.1	7	0	4.0	60-33	23.5	.482	.399	.826	2.0	2.6	32	0	10.1
WARD, Hason	19-3	16.5	.571	.000	.538	4.2	0.9	22	19	5.8	121-38	15.0	.584	.000	.645	3.7	0.7	83	148	5.0
WATSON, Demarion	27-0	8.7	.667	1.000	.583	1.9	0.1	9	12	2.1	56-0	10.3	.489	.286	.500	2.2	0.2	18	27	1.9

Scoring

			Seas	on Sta	tistics						Care	er Sta	tistics			
Player	FG-FGA	FG%	3FG-3FGA	3FG%	FT-FTA	FT%	PTS	PTS/G	FG-FGA	FG%	3FG-3FGA	3FG%	FT-FTA	FT%	PTS	PTS/G
BILIEW, Omaha	14-24	.583	0-2	.000	17-27	.630	45	2.8	14-24	.583	0-2	.000	17-27	.630	45	2.8
FISH, Kayden	2-5	.400	0-0	.000	2-2	1.000	6	1.5	2-5	.400	0-0	.000	2-2	1.000	6	1.5
GILBERT, Keshon	126-279	.452	29-86	.337	107-151	.709	388	13.9	276-624	.442	64-184	.348	208-284	.732	824	9.1
HAWLEY, Conrad	0-1	.000	0-0	.000	0-2	.000	0	0.0	0-5	.000	0-1	.000	1-4	.250	1	0.1
JONES, Curtis	103-257	.401	50-149	.336	33-41	.805	289	10.3	294-734	.401	141-402	.351	97-126	.770	826	9.5
JONES, Robert	96-154	.623	0-0	.000	40-79	.506	232	8.3	395-722	.547	0-0	.000	144-321	.449	934	6.6
KELDERMAN, Cade	1-3	.333	1-2	.500	2-2	1.000	5	0.6	1-3	.333	1-2	.500	2-2	1.000	5	0.6
KING, Tre	99-196	.505	12-38	.316	48-60	.800	258	9.2	536-1078	.497	42-150	.280	257-348	.739	1371	9.6
LIPSEY, Tamin	116-280	.414	31-86	.360	79-116	.681	342	12.7	212-479	.443	36-111	.324	123-174	.707	583	9.7
MOMCILOVIC, Milan	112-260	.431	48-129	.372	50-60	.833	322	11.5	112-260	.431	48-129	.372	50-60	.833	322	11.5
PAVELETZKE, Jackson	37-84	.440	13-31	.419	21-28	.750	108	4.0	204-423	.482	59-148	.399	138-167	.826	605	10.1
WARD, Hason	48-84	.571	0-0	.000	14-26	.538	110	5.8	260-445	.584	0-13	.000	80-124	.645	600	5.0
WATSON, Demarion	24-36	.667	2-2	1.000	7-12	.583	57	2.1	43-88	.489	6-21	.286	13-26	.500	105	1.9

Totals

			S	eason S	tatistic	S					С	areer S	tatistic	S		
Player	O-REB	D-REB	TOTAL	PF	FO	Α	TO	A/TO	O-REB	D-REB	TOTAL	PF	FO	Α	то	A/TO
BILIEW, Omaha	10	13	23	17	1	5	6	0.8	10	13	23	17	1	5	6	0.8
FISH, Kayden	3	3	6	4	0	1	1	1.0	3	3	6	4	0	1	1	1.0
GILBERT, Keshon	27	100	127	64	1	117	74	1.6	84	237	321	191	3	268	203	1.3
HAWLEY, Conrad	2	0	2	1	0	1	0	0.0	4	5	9	2	0	1	0	0.0
JONES, Curtis	8	73	81	46	0	57	19	3.0	45	237	282	141	1	185	70	2.6
JONES, Robert	70	58	128	62	2	28	30	0.9	238	322	560	347	13	117	185	0.6
KELDERMAN, Cade	0	1	1	0	0	0	0	0.0	0	1	1	0	0	0	0	0.0
KING, Tre	50	90	140	72	1	19	42	0.5	260	455	715	444	23	96	207	0.5
LIPSEY, Tamin	36	91	127	57	2	141	62	2.3	83	175	258	132	4	287	143	2.0
MOMCILOVIC, Milan	13	78	91	50	0	34	25	1.4	13	78	91	50	0	34	25	1.4
PAVELETZKE, Jackson	2	31	33	20	0	31	16	1.9	15	106	121	56	0	154	95	1.6
WARD, Hason	35	45	80	48	1	18	12	1.5	154	298	452	243	5	81	112	0.7
WATSON, Demarion	20	30	50	24	0	3	6	0.5	47	77	124	57	0	13	22	0.6

Game Records

Record	Overall	Home	Away	Neutral
ALL GAMES	52-6	17-0	7-7	1-2
CONFERENCE	11-4	8-0	3-4	0-0
NON-CONFERENCE	11-2	0-6	1-0	1-2

Team Box Score Extended

2	No Diagon				Total		3-Point		F-Throw	WC	_	Rebounds	spu														
į	. riayei	GP-GS	GP-GS MIN AVG		FG-FGA FG% 3FG-3FG	.G% 3	FG-3FGA	A 3FG%	FT-FTA	FT%	OFF [DEF T	TOT A	AVG P	PF DQ	Q Q	₹	A/G T	TO TO	TO/G A	A/TO B	BLK BLK/G		STL S	STL/G F	PTS A	D/G
10	10 GILBERT, Keshon	28-28	28-28 856:23 30.6		126-279	.452	29-86	.337	107-151	607.	27	100	127	4.5	64	1 11	7 4	4.18 7	74 2	2.64	1.58	7	0.07	47	1.68	388	13.9
m	3 LIPSEY, Tamin	27-27	831:46 30.8		.16-280	414	31-86	360	79-116	.681	36	91	, 121	4.7	27	2 14.	1 5	5.22 6	62 2	2.30 2	2.27	7	0.07	75	2.78	342 1	12.7
22	22 MOMCILOVIC, Milan	28-28	28-28 865:55 30.9		.12-260	.431	48-129	.372	20-60	.833	13	78	91	3.3	20	ñ 0	4	1.21	25 (0.89	1.36	12	0.43	17	0.61	322	1.5
2	5 JONES, Curtis	28-1	28-1 739:10 26.4		103-257	.401	50-149	.336	33-41	.805	∞	73	81	5.9	46	0 5	7 2	2.04	19 (0.68	3.00	П	0.04	46	1.64	289	10.3
0	0 KING, Tre	28-28	28-28 637:08 22.8		99-196	.505	12-38	.316	48-60	.800	20	90	140	2.0	72	i I	0	0.68	42]	1.50 (0.45	œ	0.29	31	1.11	258	9.5
12	12 JONES, Robert	28-25	28-25 625:48 22.3		96-154	.623	0-0	000	40-79	905.	70	58	, 871	9.4	62	2 2	8	1.00	30	1.07	0.93	25	0.89	32	1.14	232	8.3
24	24 WARD, Hason	19-3	312:44 16.5		48-84	.571	0-0	000	14-26	.538	35	45	08	4.2	48	ñ 1	0	0.95	12 (0.63 1	1.50	19	1.00	22	1.16	110	5.8
_	1 PAVELETZKE, Jackson	27-0	323:49 12.0		37-84	.440	13-31	.419	21-28	.750	7	31	33	1.2	70	0 31		1.15	16 (0.59	1.94	0	0.00	7	0.26	108	4.0
33	33 BILIEW, Omaha	16-0	16-0 125:31 7	7.8	14-24	.583	0-5	000.	17-27	.630	10	13	23	1.4	17		2	0.31	9	0.38	0.83	П	90.0	9	0.38	45	2.8
4	4 WATSON, Demarion	27-0	235:56	8.7	24-36	299.	2-5	1.000	7-12	.583	20	30	20	1.9	24	0	3 0	0.11	9	0.22	0.50	12	0.44	0	0.33	27	2.1
11	11 FISH, Kayden	4-0	18:13 4.6	4.6	2-5	.400	0-0	000	2-2	1.000	Μ	ω	9	1.5	4	0	1 0	0.25	_	0.25	1.00	П	0.25	0	0.00	9	1.5
13	13 KELDERMAN, Cade	0-6	18:13 2.0	5.0	1-3	.333	1-2	.500	2-2	1.000	0	Н	-	0.1	0	0	0	0.00	0	0.00	0.00	0	0.00	m	0.33	2	9.0
23	23 HAWLEY, Conrad	1-0	09:24	1.3	0-1	000	0-0	000.	0-2	000.	2	0	5	0.3	1	0	1 0	14	0	. 00.C	1.00	0	0.00	0	0.00	0	0.0
Tota	tal	28	2600	7.	778-1663 .468		186-525	.354	420-606	.693	323	652 9	975 34	34.8 40	465	8 455		16.25 30	305 10	10.89	1.49	83	2.96 2	295 10	10.54 2	2162 7	7.2
o	Opponents	28	2600	5	579-1429 .405 217-651	405	217-651	.333	369-512	.721	256	648 9	904 32	32.3 5	520 13		347 12.39		497 17	17.75 0	0.70	97	3.46	171 (6.11	1744 6	62.3

Score by Periods

Team	1st	2nd	10	TOT
Iowa St.	1040	1122	0	2162
Opponents	772	972	0	1744

2	20	23	-2	4	IO	W	A	3T.	ΑT	ΈΙ	CO	M	P#	١R	IS	10	1 5	6T/	AT:	5								
Fouls	15/18	19/19	23/23	8/21	14/22	19/18	20/21	16/16	13/21	17/30	12/20	12/19	11/11	17/17	12/19	18/16	17/19	18/15	20/26	17/17	22/23	19/11	16/17	15/14	20/15	21/18	15/16	19/18
Steal	10/2	19/5	17/6	14/7	7/3	2/6	9/11	8/6	12/9	16/14	15/0	6/2	13/5	6/3	2/8	13/6	4/7	18/5	10/8	8/2	10/8	10/4	2/1	12/6	8/4	5/13	14/7	8/2
Block	2/5	5/1	5/4	4/2	1/5	1/1	2/3	2/3	6/3	2/3	3/2	3/1	1/4	0/3	9/2	3/3	3/3	4/5	1/5	5/1	5/4	4/8	6/3	1/5	1/2	2/3	3/7	2/6
T/Over	4/16	8/22	9/24	14/21	7/16	13/15	16/13	9/17	12/19	25/29	5/23	8/17	11/18	8/11	12/16	9/20	13/11	13/27	15/17	11/12	11/20	8/14	10/12	11/25	91/9	16/9	13/23	8/14
Assist	16/7	25/8	15/11	20/5	11/11	12/16	14/10	29/14	19/14	19/11	24/14	20/11	24/14	9/17	14/8	16/10	13/21	18/13	13/13	18/18	10/14	11/14	20/15	12/11	13/13	16/11	12/14	12/10
spur	+15	+14	-/-	+19	<u>ဝ</u>	(2)	+2	က္	င္	+21	(9)		φ	7	(9)	က္	(2)	(16)	+13	(9)	(2)	+	(2)	(14)	+	တ္	7	42
Rebounds	44/29	41/27	37/30	37/18	38/29	30/35	44/42	34/31	36/33	43/22	30/36	32/32	44/36	31/29	28/34	35/32	34/36	24/40	38/25	34/40	31/36	36/35	25/30	24/38	35/34	39/30	31/30	40/35
FT Pct	.682/.714	.810/.700	.667/.500	.778/.857	.600/.778	.577/.870	009'/299'	.667/.875	.692/.813	.750/.846	.667/.571	299/688	.571/.600	.727/.813	.818/.667	.818/.357	.640/.833	.615/.769	.692/.652	.500/.737	.594/.696	006'/69/	.833/.500	.875/.706	.667/.818	.667/.750	.667/.833	.706/.632
Free Throws	15-22/10-14	17-21/14-20	20-30/11-22	21-27/6-7	18-30/14-18	15-26/20-23	18-27/15-25	14-21/21-24	18-26/13-16	36-48/11-13	16-24/8-14	16-18/4-6	8-14/9-15	8-11/13-16	18-22/8-12	9-11/5-14	16-25/20-24	8-13/20-26	27-39/15-23	9-18/14-19	19-32/16-23	10-13/18-20	15-18/8-16	7-8/12-17	10-15/18-22	10-15/24-32	10-15/10-12	12-17/12-19
3FG Pct	.444/.242	.350/.292	.308/.421	.467/.250	.154/.435	.238/.393	.265/.250	.412/.474	.471/.308	.600/.368	.500/.370	.435/.190	.360/.324	.188/.400	.200/.269	.200/.292	.286/.371	.333/.333	.333/.333	.467/.350	.357/.522	.353/.214	.421/.294	.278/.391	.316/.286	.529/.292	.318/.417	.250/.176
3-Pointers	8-18/8-33	7-20/7-24	4-13/8-19	7-15/3-12	2-13/10-23	5-21/11-28	9-34/6-24	7-17/9-19	8-17/8-26	9-15/7-19	10-20/10-27	10-23/4-21	9-25/11-34	3-16/10-25	3-15/7-26	3-15/7-24	4-14/13-35	7-21/6-18	7-21/8-24	14-30/7-20	5-14/12-23	6-17/3-14	8-19/5-17	5-18/9-23	6-19/8-28	9-17/7-24	7-22/10-24	4-16/3-17
FG Pct	.470/.283	.591/.283	.477/.419	.627/.286	.407/.455	.420/.408	.344/.406	.565/.446	.533/.386	.608/.333	.593/.392	.482/.392	.459/.424	.426/.471	.383/.380	.466/.319	.441/.474	.468/.500	.431/.449	.459/.450	.393/.457	.409/.407	.500/.442	.475/.380	.471/.453	.418/.420	.450/.478	.333/.326
Total FG	31-66/13-46	39-66/13-46	31-65/18-43	32-51/14-49	24-59/20-44	21-50/20-49	21-61/26-64	39-69/25-56	32-60/22-57	31-51/19-57	35-59/20-51	27-56/20-51	34-74/25-59	26-61/24-51	18-47/19-50	27-58/15-47	26-59/27-57	29-62/23-46	22-51/22-49	28-61/27-60	22-56/21-46	27-66/22-54	24-48/23-52	28-59/19-50	33-70/24-53	23-55/21-50	27-60/22-46	21-63/15-46
Mar	+41	+55	+31	+55	+4	6)	(4)	+19	+25	+51	+38	+32	+15	(8)	+4	+24	(12)	+	+1	4	(2)	45	+12	6+	& +	(8)	+7	+13
Score	85-44	102-47	86-55	92-37	68-64	62-71	69-73	08-66	90-65	107-56	96-58	80-48	85-70	63-71	57-53	66-42	72-87	73-72	78-67	79-75	02-89	70-65	71-59	68-29	82-74	65-73	71-64	58-45
2nd	36/26	56/24	42/30	44/23	44/31	32/31	34/48	58/43	43/36	55/21	52/34	41/22	42/35	37/39	26/32	29/16	37/48	29/46	37/38	49/49	40/30	34/46	41/37	34/33	44/50	42/45	31/34	33/25
18t	49/18		-	48/14	24/33		35/25							26/32		37/26							30/22			23/28		25/20
Opponent	GREEN BAY	LINDENWOOD	IDAHO ST.	GRAMBLING	NCN	Virginia Tech	Texas A&M	DePaul	IOWA	PRAIRIE VIEW	FLORIDA A&M	EASTERN ILL.	NEW HAMPSHIRE	Oklahoma	HOUSTON	OKLAHOMA ST.	BYU	TCU	KANSAS ST.	KANSAS	Baylor	Texas	TCU	Cincinnati	TEXAS TECH	Houston	WEST VIRGINIA	OKLAHOMA

Note: Game totals are displayed in the format TEAM/OPPONENT for each category

RADIO/TV CHART

COACHING STAFF/SUPPORT STAFF



T.J. OTZELBERGER Head Coach 3rd Year OTTS-ull-burger



JR BLOUNT
Assistant Coach
3rd year
J-R rhymes with count



KYLE GREEN
Assistant Coach
3rd year



NATE SCHMIDT Assistant Coach 3rd year



MICAH BYARS Dir. of Operations 13th year



PETE LINKStrength Coach
3rd year



ERIK CRAWFORD
Director of Player
Development
5th Year



STEVIE TAYLOR Assistant Director of Player Development 2nd year



THOMAS POLLARD

Data Analytics

Specialist

2nd year



LAVONTE DAVISGraduate Assistant
1st year



BRIAN PEARSON Graduate Assistant 1st year



VIC MILLER Athletic Trainer 22nd year

STUDENT-ATHLETES



Tre King
F • 6-7 • 230 • Sr.
Lexington, Kv.



Jackson Paveletzke (PAV-uh-LET-ski) (Pav rhymes with have) G • 6-2 • 185 • So.



Jelani Hamilton G • 6-5 • 195 • Fr. Marietta Ga



(Tay-men) G • 6-1 • 200 • So. Ames, Jowa



Demarion Watson (Duh-mar-eon) G • 6-7 • 220 • So. Maple Grove, Minn.



Curtis Jones G • 6-4 • 190 • Sr. Minneapolis, Minn.



Keshon Gilbert (KEY-shonn) G•6-4•200•Jr. St. Louis, Mo.



Kayden Fish G•6-6•250•Fr. Kansas City, Mo.



Robert Jones F•6-10•255•Sr. Prior Lake, Minn.



Cade Kelderman (KELL-dur-men) G • 6-1 • 180 • Fr. Waukee, lowa



Milan Momcilovic (MEE-lunn mom-CHILL-uh-VEECH) F • 6-8 • 220 • Fr. Pewaukee, Wis.



Conrad Hawley F•6-5•220•Jr. Raymore, Mo.



Hason Ward (Huh-san) F•6-9•230•Sr. St. Thomas, Barbados



JT Rock
C • 7-1 • 255 • Fr.
Sioux Falls, S.D.



Omaha Biliew (OH-muh-HAW b'LOO) F • 6-8 • 225 • Fr. Waukee, Iowa

SOCIAL MEDIA DIRECTORY

PLAYER BILIEW FISH **GILBERT** HAMILTON **HAWLEY** C. JONES R. JONES KELDERMAN KING LIPSEY MOMCILOVIC **PAVELETZKE** ROCK WARD WATSON

TWITTER/X @Biliew0maha @KaydenFish1 @kg2times @JelaniHamilton_ @conradxhawley @Curtis_Jones3 @robbyj1415 @cade_for3 @atgTreking @TaminLipsey @MilanMomcilovi5 @jacksonpavvv @JTRock12 @HasonWard @WatsonDemarion

INSTAGRAM @OmahaBiliew @KaydenFishh @keshonn._ @Jelani_Hamilton @conradxhawley @jiggy.curt @rbrtjns12 @cadekelderman @atg.treking @tamin_lipsey @milan_momcilovic @jackson.pavvv @jt_rock12 @hasonward @demarion124