

#### '24 SCHEDULE AND RESULTS

RECORD		9-1
Big 12		0-0
Home		6-1
Away Streak		3-0 W2
Date		(ET)/Result
Feb. 16 (Fri)	Bryant (ESPN+)	W, 12-11
Feb. 17 (Sat)	Bryant	CNCL
Feb. 18 (Sun)	Bryant	
Feb. 21 (Wed) Feb. 23 (Fri)	at Miami (ACCNX) Samford	<u>W, 4-3</u> W, 18-3 (7)
Feb. 24 (Sat)	Samford	W, 10-5 (7) W, 9-6
Feb. 25 (Sun)	Samford	W, 12-2 (7)
Feb. 27 (Tue)	at Florida Atlantic (FAU TV)	W, 11-6
Mar. 1 (Fri)	South Florida (ESPN+)	W, 3-2 (10)
Mar. 2 (Sat)	South Florida	L, 5-7
Mar. 3 (Sun)	South Florida (ESPN+)	W, 1-0
Mar. 6 (Wed)	at #4 Florida (SECN+)	W, 9-6
Mar. 8 (Fri)	at Oklahoma* (ESPN+)	1 PM
Mar. 9 (Sat)	at Oklahoma* (ESPN+)	3 PM
Mar. 10 (Sun)	at Oklahoma* (ESPN+)	1 PM
Mar. 13 (Wed)	Stetson (ESPN+)	6 PM
Mar. 15 (Fri)	Oklahoma State* (ESPN+)	6 PM
Mar. 16 (Sat)	Oklahoma State* (ESPN+)	6 PM
<u>Mar. 17 (Sun)</u>	Oklahoma State* (ESPN+)	1 PM
<u>Mar. 19 (Tue)</u>	Florida Atlantic (ESPN+)	6 PM
Mar. 22 (Fri)	at Kansas* (ESPN+)	7 PM
Mar. 23 (Sat)	at Kansas* (ESPN+)	3 PM
<u>Mar. 24 (Sun)</u>	at Kansas* (ESPN+)	2 PM
Mar. 26 (Tue)	at Jacksonville	6 PM
Mar. 28 (Thu)	#14 Texas Tech* (ESPN+)	6 PM
Mar. 29 (Fri)	#14 Texas Tech* (ESPN+)	6 PM
Mar. 30 (Sat)	#14 Texas Tech* (ESPN+)	1 PM
Apr. 2 (Tue)	at Bethune-Cookman	6 PM
Apr. 2 (Tue) Apr. 3 (Wed)	at Bethune-Cookman North Florida	6 PM 6 PM
<u>Apr. 2 (Tue)</u> Apr. 3 (Wed) Apr. 5 (Fri)	at Bethune-Cookman North Florida Kansas State* (ESPN+)	6 PM 6 PM 6 PM
<u>Apr. 2 (Tue)</u> <u>Apr. 3 (Wed)</u> Apr. 5 (Fri) Apr. 6 (Sat)	at Bethune-Cookman North Florida Kansas State* (ESPN+) Kansas State* (ESPN+)	6 PM 6 PM 6 PM 6 PM
Apr. 2 (Tue) Apr. 3 (Wed) Apr. 5 (Fri) Apr. 6 (Sat) Apr. 7 (Sun)	at Bethune-Cookman North Florida Kansas State* (ESPN+) Kansas State* (ESPN+) Kansas State* (ESPN+)	6 PM 6 PM 6 PM 6 PM 1 PM
Apr. 2 (Tue) Apr. 3 (Wed) Apr. 5 (Fri) Apr. 6 (Sat) Apr. 7 (Sun) Apr. 10 (Wed)	at Bethune-Cookman North Florida Kansas State* (ESPN+) Kansas State* (ESPN+) Kansas State* (ESPN+) at Stetson	6 PM 6 PM 6 PM 6 PM 1 PM 6:30 PM
Apr. 2 (Tue) <b>Apr. 3 (Wed)</b> <b>Apr. 5 (Fri)</b> <b>Apr. 6 (Sat)</b> <u>Apr. 7 (Sun)</u> Apr. 10 (Wed) Apr. 12 (Fri)	at Bethune-Cookman North Florida Kansas State* (ESPN+) Kansas State* (ESPN+) Kansas State* (ESPN+) at Stetson at West Virginia* (ESPN+)	6 PM 6 PM 6 PM 6 PM 1 PM 6:30 PM 6:30 PM
Apr. 2 (Tue) Apr. 3 (Wed) Apr. 5 (Fri) Apr. 6 (Sat) <u>Apr. 7 (Sun)</u> Apr. 10 (Wed) Apr. 12 (Fri) Apr. 13 (Sat)	at Bethune-Cookman North Florida Kansas State* (ESPN+) Kansas State* (ESPN+) Kansas State* (ESPN+) at Stetson at West Virginia* (ESPN+) at West Virginia* (ESPN+)	6 PM 6 PM 6 PM 6 PM 6 PM 6:30 PM 6:30 PM 4 PM
Apr. 2 (Tue)           Apr. 3 (Wed)           Apr. 5 (Fri)           Apr. 6 (Sat)           Apr. 7 (Sun)           Apr. 10 (Wed)           Apr. 12 (Fri)           Apr. 13 (Sat)           Apr. 14 (Sun)	at Bethune-Cookman North Florida Kansas State* (ESPN+) Kansas State* (ESPN+) Mansas State* (ESPN+) at Stetson at West Virginia* (ESPN+) at West Virginia* (ESPN+) at West Virginia* (ESPN+)	6 PM 6 PM 6 PM 6 PM 6 PM 6:30 PM 6:30 PM 4 PM 1 PM
Apr. 2 (Tue)           Apr. 3 (Wed)           Apr. 5 (Fri)           Apr. 6 (Sat)           Apr. 7 (Sun)           Apr. 10 (Wed)           Apr. 13 (Sat)           Apr. 14 (Sun)           Apr. 16 (Tue)	at Bethune-Cookman North Florida Kansas State* (ESPN+) Kansas State* (ESPN+) Kansas State* (ESPN+) at Stetson at West Virginia* (ESPN+) at West Virginia* (ESPN+) at West Virginia* (ESPN+) Morth Florida	6 PM 6 PM 6 PM 6 PM 6 PM 6 30 PM 6 30 PM 6 30 PM 4 PM 1 PM 6 PM
Apr. 2 (Tue)           Apr. 3 (Wed)           Apr. 5 (Fri)           Apr. 6 (Sat)           Apr. 7 (Sun)           Apr. 10 (Wed)           Apr. 13 (Sat)           Apr. 14 (Sun)           Apr. 16 (Tue)           Apr. 19 (Fri)	at Bethune-Cookman North Florida Kansas State* (ESPN+) Kansas State* (ESPN+) At Stetson at West Virginia* (ESPN+) at West Virginia* (ESPN+) at West Virginia* (ESPN+) North Florida Central Michigan (ESPN+)	6 PM 6 PM 6 PM 6 PM 6 PM 6:30 PM 6:30 PM 4 PM 1 PM 6 PM 6 PM 6 PM
Apr. 2 (Tue)           Apr. 3 (Wed)           Apr. 5 (Fri)           Apr. 6 (Sat)           Apr. 7 (Sun)           Apr. 10 (Wed)           Apr. 12 (Fri)           Apr. 13 (Sat)           Apr. 14 (Sun)           Apr. 16 (Tue)           Apr. 19 (Fri)           Apr. 20 (Sat 1)	at Bethune-Cookman North Florida Kansas State* (ESPN+) Kansas State* (ESPN+) At Stetson at West Virginia* (ESPN+) at West Virginia* (ESPN+) at West Virginia* (ESPN+) North Florida Central Michigan (ESPN+) Central Michigan	6 PM 6 PM 6 PM 6 PM 6 30 PM 6 30 PM 6 30 PM 4 PM 1 PM 6 PM 6 PM 12 PM
Apr. 2 (Tue)           Apr. 3 (Wed)           Apr. 5 (Fri)           Apr. 6 (Sat)           Apr. 7 (Sun)           Apr. 10 (Wed)           Apr. 12 (Fri)           Apr. 13 (Sat)           Apr. 14 (Sun)           Apr. 16 (Tue)           Apr. 20 (Sat 1)           Apr. 20 (Sat 2)	at Bethune-Cookman North Florida Kansas State* (ESPN+) Kansas State* (ESPN+) At Stetson at West Virginia* (ESPN+) at West Virginia* (ESPN+) at West Virginia* (ESPN+) North Florida Central Michigan (ESPN+)	6 PM 6 PM 6 PM 6 PM 6 30 PM 6:30 PM 4 PM 1 PM 6 PM 6 PM 6 PM 12 PM 3:30 PM
Apr. 2 (Tue)           Apr. 3 (Wed)           Apr. 5 (Fri)           Apr. 6 (Sat)           Apr. 7 (Sun)           Apr. 10 (Wed)           Apr. 12 (Fri)           Apr. 13 (Sat)           Apr. 14 (Sun)           Apr. 16 (Tue)           Apr. 19 (Fri)           Apr. 20 (Sat 1)	at Bethune-Cookman North Florida Kansas State* (ESPN+) Kansas State* (ESPN+) Aat Stetson at West Virginia* (ESPN+) at West Virginia* (ESPN+) at West Virginia* (ESPN+) North Florida Central Michigan (ESPN+) Central Michigan	6 PM 6 PM 6 PM 6 PM 6 30 PM 6:30 PM 4 PM 1 PM 6 PM 6 PM 6 PM 12 PM 3:30 PM 1 PM
Apr. 2 (Tue)           Apr. 3 (Wed)           Apr. 5 (Fri)           Apr. 6 (Sat)           Apr. 7 (Sun)           Apr. 10 (Wed)           Apr. 13 (Sat)           Apr. 14 (Sun)           Apr. 16 (Tue)           Apr. 20 (Sat 1)           Apr. 20 (Sat 2)           Apr. 20 (Sat 2)	at Bethune-Cookman North Florida Kansas State* (ESPN+) Kansas State* (ESPN+) at Stetson at West Virginia* (ESPN+) at West Virginia* (ESPN+) at West Virginia* (ESPN+) at West Virginia* (ESPN+) North Florida Central Michigan (ESPN+) Central Michigan (ESPN+)	6 PM 6 PM 6 PM 6 PM 6 20 PM 6:30 PM 4 PM 1 PM 6 PM 6 PM 12 PM 3:30 PM 1 PM 6 PM
Apr. 2 (Tue)           Apr. 3 (Wed)           Apr. 5 (Fri)           Apr. 6 (Sat)           Apr. 7 (Sun)           Apr. 10 (Wed)           Apr. 13 (Sat)           Apr. 14 (Sun)           Apr. 16 (Tue)           Apr. 20 (Sat 1)           Apr. 20 (Sat 2)           Apr. 20 (Sat 2)           Apr. 21 (Sun)	at Bethune-Cookman North Florida Kansas State* (ESPN+) Kansas State* (ESPN+) at Stetson at West Virginia* (ESPN+) at West Virginia* (ESPN+) at West Virginia* (ESPN+) at West Virginia* (ESPN+) Central Michigan (ESPN+) Central Michigan Central Mi	6 PM 6 PM 6 PM 6 PM 6 30 PM 6:30 PM 4 PM 1 PM 6 PM 6 PM 12 PM 3:30 PM 1 PM 6 PM 6 PM 6 PM
Apr. 2 (Tue)           Apr. 3 (Wed)           Apr. 5 (Fri)           Apr. 6 (Sat)           Apr. 7 (Sun)           Apr. 10 (Wed)           Apr. 13 (Sat)           Apr. 14 (Sun)           Apr. 16 (Tue)           Apr. 20 (Sat 1)           Apr. 20 (Sat 2)           Apr. 21 (Sun)           Apr. 25 (Tue)           Apr. 26 (Fri)	at Bethune-Cookman North Florida Kansas State* (ESPN+) Kansas State* (ESPN+) Aat Stetson at West Virginia* (ESPN+) at West Virginia* (ESPN+) at West Virginia* (ESPN+) at West Virginia* (ESPN+) Morth Florida Central Michigan (ESPN+) Central Michigan Central Michigan Central Michigan Central Michigan Central Michigan Central Michigan Central Michigan	6 PM 6 PM 6 PM 6 PM 6 20 PM 6:30 PM 4 PM 6 20 PM 6 PM 12 PM 3:30 PM 1 PM 6 PM 6 PM 6 PM 6 PM 6 PM
Apr. 2 (Tue)           Apr. 3 (Wed)           Apr. 3 (Wed)           Apr. 5 (Fri)           Apr. 6 (Sat)           Apr. 10 (Wed)           Apr. 13 (Sat)           Apr. 13 (Sat)           Apr. 16 (Tue)           Apr. 20 (Sat 1)           Apr. 20 (Sat 2)           Apr. 20 (Sat 2)           Apr. 21 (Sun)           Apr. 25 (Fri)           Apr. 26 (Fri)           Apr. 27 (Sat)           Apr. 28 (Sun)           May 3 (Fri)	at Bethune-Cookman North Florida Kansas State* (ESPN+) Kansas State* (ESPN+) at Stetson at West Virginia* (ESPN+) at West Virginia* (ESPN+) at West Virginia* (ESPN+) at West Virginia* (ESPN+) Morth Florida Central Michigan (ESPN+) Central Michigan (ESPN+) Central Michigan (ESPN+) FGCU Cincinnati* (ESPN+) Cincinnati* (ESPN+) at Houston* (ESPN+)	6 PM 6 PM 6 PM 6 PM 6 30 PM 6 30 PM 6 30 PM 4 PM 1 PM 6 PM 6 PM 6 PM 6 PM 6 PM 6 PM 6 PM 6
Apr. 2 (Tue)           Apr. 3 (Wed)           Apr. 3 (Wed)           Apr. 5 (Fri)           Apr. 6 (Sat)           Apr. 10 (Wed)           Apr. 13 (Sat)           Apr. 13 (Sat)           Apr. 16 (Tue)           Apr. 20 (Sat 1)           Apr. 20 (Sat 2)           Apr. 20 (Sat 2)           Apr. 21 (Sun)           Apr. 25 (True)           Apr. 27 (Sat)           Apr. 28 (Sun)           May 3 (Fri)           May 4 (Sat)	at Bethune-Cookman North Florida Kansas State* (ESPN+) Kansas State* (ESPN+) at Stetson at West Virginia* (ESPN+) at West Virginia* (ESPN+) at West Virginia* (ESPN+) at West Virginia* (ESPN+) t West Virginia* (ESPN+) Morth Florida Central Michigan (ESPN+) Central Michigan (ESPN+) Central Michigan (ESPN+) FGCU Cincinnati* (ESPN+) at Houston* (ESPN+) at Houston* (ESPN+)	6 PM 6 PM 6 PM 6 PM 6 30 PM 6 30 PM 4 PM 1 PM 6 PM 6 PM 6 PM 6 PM 6 PM 6 PM 6 PM 6
Apr. 2 (Tue)           Apr. 3 (Wed)           Apr. 3 (Wed)           Apr. 6 (Sat)           Apr. 10 (Wed)           Apr. 10 (Wed)           Apr. 13 (Sat)           Apr. 14 (Sun)           Apr. 10 (Tue)           Apr. 10 (Tue)           Apr. 10 (Tue)           Apr. 10 (Tue)           Apr. 20 (Sat 1)           Apr. 20 (Sat 2)           Apr. 20 (Sat 2)           Apr. 21 (Sun)           Apr. 26 (Fri)           Apr. 27 (Sat)           Apr. 28 (Sun)           May 3 (Fri)           May 4 (Sat)           May 5 (Sun)	at Bethune-Cookman North Florida Kansas State* (ESPN+) Kansas State* (ESPN+) at Stetson at West Virginia* (ESPN+) at West Virginia* (ESPN+) at West Virginia* (ESPN+) at West Virginia* (ESPN+) t West Virginia* (ESPN+) Morth Florida Central Michigan (ESPN+) Central Michigan (ESPN+) Central Michigan (ESPN+) Gentral Michigan (ESPN+) Central Michigan (ESPN+) at Houston* (ESPN+) at Houston* (ESPN+) at Houston* (ESPN+) at Houston* (ESPN+)	6 PM 6 PM 6 PM 6 PM 6 30 PM 6:30 PM 4 PM 1 PM 6 PM 6 PM 6 PM 6 PM 6 PM 6 PM 6 PM 6
Apr. 2 (Tue)           Apr. 3 (Wed)           Apr. 3 (Wed)           Apr. 6 (Sat)           Apr. 10 (Wed)           Apr. 13 (Sat)           Apr. 13 (Sat)           Apr. 16 (Tue)           Apr. 19 (Fri)           Apr. 20 (Sat 1)           Apr. 20 (Sat 2)           Apr. 21 (Sun)           Apr. 25 (Fri)           Apr. 26 (Fri)           Apr. 27 (Sat)           Apr. 28 (Sun)           May 3 (Fri)           May 5 (Sun)           May 8 (Wed)	at Bethune-Cookman North Florida Kansas State* (ESPN+) Kansas State* (ESPN+) at Stetson at West Virginia* (ESPN+) at West Virginia* (ESPN+) at West Virginia* (ESPN+) at West Virginia* (ESPN+) at West Virginia* (ESPN+) Central Michigan (ESPN+) at Houston* (ESPN+) at Houston* (ESPN+) at Houston* (ESPN+) at North Florida	6 PM 6 PM 6 PM 6 PM 6 30 PM 6:30 PM 4 PM 1 PM 6 PM 6 PM 6 PM 6 PM 6 PM 6 PM 6 PM 7:30 PM 7:30 PM 7:30 PM 7:30 PM 7:30 PM
Apr. 2 (Tue)           Apr. 3 (Wed)           Apr. 3 (Wed)           Apr. 6 (Sat)           Apr. 7 (Sun)           Apr. 10 (Wed)           Apr. 13 (Sat)           Apr. 13 (Sat)           Apr. 16 (Tue)           Apr. 20 (Sat 1)           Apr. 20 (Sat 2)           Apr. 20 (Sat 2)           Apr. 20 (Sat 2)           Apr. 23 (Tue)           Apr. 26 (Fri)           Apr. 27 (Sat)           Apr. 28 (Sun)           May 3 (Fri)           May 4 (Sat)           May 5 (Sun)           May 8 (Wed)           May 10 (Fri)	at Bethune-Cookman North Florida Kansas State* (ESPN+) Kansas State* (ESPN+) Mansas State* (ESPN+) at Stetson at West Virginia* (ESPN+) at West Virginia* (ESPN+) at West Virginia* (ESPN+) at West Virginia* (ESPN+) at West Virginia* (ESPN+) Central Michigan (ESPN+) Central Michigan (ESPN+) Central Michigan (ESPN+) Gentral Michigan (ESPN+) Central Michigan (ESPN+) Central Michigan (ESPN+) at Houston* (ESPN+) at Houston* (ESPN+) at Houston* (ESPN+) at North Florida #14 Texas* (ESPN+)	6 PM 6 PM 6 PM 6 PM 6 30 PM 6:30 PM 4 PM 1 PM 6 PM 6 PM 6 PM 6 PM 6 PM 6 PM 6 PM 7:30 PM 7:30 PM 7:30 PM 7:30 PM 7:30 PM 7:30 PM 6 PM 6 PM
Apr. 2 (Tue)           Apr. 3 (Wed)           Apr. 3 (Wed)           Apr. 6 (Sat)           Apr. 10 (Wed)           Apr. 10 (Wed)           Apr. 13 (Sat)           Apr. 13 (Sat)           Apr. 16 (Tue)           Apr. 20 (Sat 1)           Apr. 20 (Sat 2)           Apr. 20 (Sat 2)           Apr. 20 (Sat 2)           Apr. 23 (Tue)           Apr. 26 (Fri)           Apr. 27 (Sat)           Apr. 28 (Sun)           May 3 (Fri)           May 4 (Sat)           May 5 (Sun)           May 8 (Wed)           May 10 (Fri)           May 11 (Sat)	at Bethune-Cookman North Florida Kansas State* (ESPN+) Kansas State* (ESPN+) Aat Stetson at West Virginia* (ESPN+) at West Virginia* (ESPN+) at West Virginia* (ESPN+) at West Virginia* (ESPN+) at West Virginia* (ESPN+) torth Florida Central Michigan (ESPN+) Central Michigan (ESPN+) Central Michigan (ESPN+) Central Michigan (ESPN+) Gentral Michigan (ESPN+) Central Michigan (ESPN+) at Houston* (ESPN+) at Houston* (ESPN+) at Houston* (ESPN+) at North Florida #14 Texas* (ESPN+) #14 Texas* (ESPN+)	6 PM 6 PM 6 PM 6 30 PM 6:30 PM 4 PM 1 PM 6 PM 6 PM 12 PM 6 PM 6 PM 6 PM 7:30 PM 7:30 PM 7:30 PM 7:30 PM 7:30 PM 6 PM 6 PM 6 PM 6 PM 6 PM 6 PM 6 PM
Apr. 2 (Tue)           Apr. 3 (Wed)           Apr. 3 (Wed)           Apr. 5 (Fri)           Apr. 10 (Wed)           Apr. 10 (Wed)           Apr. 13 (Sat)           Apr. 13 (Sat)           Apr. 16 (Tue)           Apr. 20 (Sat 1)           Apr. 20 (Sat 2)           Apr. 20 (Sat 2)           Apr. 20 (Sat 2)           Apr. 23 (Tue)           Apr. 26 (Fri)           Apr. 27 (Sat)           Apr. 28 (Sun)           May 3 (Fri)           May 4 (Sat)           May 10 (Fri)           May 10 (Sat)           May 11 (Sat)           May 12 (Sun)	at Bethune-Cookman North Florida Kansas State* (ESPN+) Kansas State* (ESPN+) at Stetson at West Virginia* (ESPN+) at West Virginia* (ESPN+) at West Virginia* (ESPN+) at West Virginia* (ESPN+) at West Virginia* (ESPN+) torth Florida Central Michigan (ESPN+) Central Michigan (ESPN+) Central Michigan (ESPN+) Central Michigan (ESPN+) Gentral Michigan (ESPN+) Central Michigan (ESPN+) Central Michigan (ESPN+) at Houston* (ESPN+) at Houston* (ESPN+) at Houston* (ESPN+) at North Florida #14 Texas* (ESPN+) #14 Texas* (ESPN+)	6 PM 6 PM 6 PM 6 PM 6 30 PM 6:30 PM 4 PM 1 PM 6 PM 6 PM 6 PM 6 PM 6 PM 7:30 PM 7:30 PM 7:30 PM 7:30 PM 7:30 PM 6 PM 6 PM 6 PM 6 PM 6 PM 6 PM 6 PM 6
Apr. 2 (Tue) Apr. 3 (Wed) Apr. 5 (Fri) Apr. 6 (Sat) Apr. 10 (Wed) Apr. 12 (Fri) Apr. 13 (Sat) Apr. 13 (Sat) Apr. 14 (Sun) Apr. 16 (Tue) Apr. 20 (Sat 2) Apr. 20 (Sat 2) Apr. 20 (Sat 2) Apr. 23 (Tue) Apr. 26 (Fri) Apr. 25 (Fri) Apr. 26 (Fri) May 3 (Fri) May 4 (Sat) May 5 (Sun) May 10 (Fri) May 11 (Sat) May 14 (Tue)	at Bethune-Cookman North Florida Kansas State* (ESPN+) Kansas State* (ESPN+) at Stetson at West Virginia* (ESPN+) at West Virginia* (ESPN+) at West Virginia* (ESPN+) at West Virginia* (ESPN+) at West Virginia* (ESPN+) torth Florida Central Michigan (ESPN+) Central Michigan (ESPN+) Central Michigan (ESPN+) Central Michigan (ESPN+) Gentral Michigan (ESPN+) Central Michigan (ESPN+) Gentral Michigan (ESPN+) torininati* (ESPN+) at Houston* (ESPN+) at Houston* (ESPN+) at Houston* (ESPN+) at North Florida #14 Texas* (ESPN+) #14 Texas* (ESPN+) Bethune-Cookman	6 PM 6 PM 6 PM 6 PM 6 30 PM 6:30 PM 4 PM 1 PM 6 PM 6 PM 7:30 PM 7:30 PM 7:30 PM 7:30 PM 7:30 PM 7:30 PM 6 PM 6 PM 6 PM 6 PM 6 PM 6 PM 6 PM 6
Apr. 2 (Tue) Apr. 3 (Wed) Apr. 3 (Wed) Apr. 6 (Sat) Apr. 7 (Sun) Apr. 10 (Wed) Apr. 12 (Fri) Apr. 13 (Sat) Apr. 14 (Sun) Apr. 16 (Tue) Apr. 20 (Sat 2) Apr. 20 (Sat 2) Apr. 23 (Tue) Apr. 26 (Fri) Apr. 26 (Fri) May 3 (Fri) May 4 (Sat) May 4 (Sat) May 10 (Fri) May 11 (Sat) May 16 (Thu) May 16 (Thu)	at Bethune-Cookman North Florida Kansas State* (ESPN+) Kansas State* (ESPN+) at Stetson at West Virginia* (ESPN+) at West Virginia* (ESPN+) at West Virginia* (ESPN+) at West Virginia* (ESPN+) orth Florida Central Michigan (ESPN+) Central Michigan (ESPN+) Central Michigan (ESPN+) Central Michigan (ESPN+) Central Michigan (ESPN+) Central Michigan (ESPN+) Central Michigan (ESPN+) Cincinnati* (ESPN+) at Houston* (ESPN+) at Houston* (ESPN+) at North Florida #14 Texas* (ESPN+) #14 Texas* (ESPN+) Bethune-Cookman at Baylor* (ESPN+)	6 PM 6 PM 6 PM 6 30 PM 6:30 PM 4 PM 1 PM 6 PM 6 PM 7:30 PM 7:30 PM 7:30 PM 7:30 PM 6 PM 6 PM 6 PM 6 PM 6 PM 6 PM 6 PM 6
Apr. 2 (Tue) Apr. 3 (Wed) Apr. 3 (Wed) Apr. 6 (Sat) Apr. 7 (Sun) Apr. 10 (Wed) Apr. 12 (Fri) Apr. 13 (Sat) Apr. 14 (Sun) Apr. 16 (Tue) Apr. 20 (Sat 2) Apr. 20 (Sat 2) Apr. 23 (Tue) Apr. 26 (Fri) Apr. 26 (Fri) Apr. 26 (Fri) May 3 (Fri) May 4 (Sat) May 5 (Sun) May 8 (Wed) May 10 (Fri) May 16 (Thu) May 16 (Thu) May 17 (Fri)	at Bethune-Cookman North Florida Kansas State* (ESPN+) Kansas State* (ESPN+) Kansas State* (ESPN+) at Stetson at West Virginia* (ESPN+) at West Virginia* (ESPN+) at West Virginia* (ESPN+) at West Virginia* (ESPN+) twest Virginia* (ESPN+) At West Virginia* (ESPN+) Central Michigan (ESPN+) Central Michigan (ESPN+) Central Michigan (ESPN+) Central Michigan (ESPN+) Central Michigan (ESPN+) Cincinnati* (ESPN+) at Houston* (ESPN+) at Houston* (ESPN+) at Houston* (ESPN+) at North Florida #14 Texas* (ESPN+) #14 Texas* (ESPN+) Bethune-Cookman at Baylor* (ESPN+) at Baylor* (ESPN+)	6 PM 6 PM 6 PM 6 30 PM 6:30 PM 4 PM 1 PM 6 PM 6 PM 7:30 PM 7:30 PM 7:30 PM 7:30 PM 6 PM 6 PM 6 PM 6 PM 7:30 PM 7:30 PM 7:30 PM 7:30 PM
Apr. 2 (Tue) Apr. 3 (Wed) Apr. 3 (Wed) Apr. 6 (Sat) Apr. 7 (Sun) Apr. 10 (Wed) Apr. 12 (Fri) Apr. 13 (Sat) Apr. 14 (Sun) Apr. 16 (Tue) Apr. 20 (Sat 2) Apr. 20 (Sat 2) Apr. 23 (Tue) Apr. 26 (Fri) Apr. 26 (Fri) May 3 (Fri) May 4 (Sat) May 4 (Sat) May 10 (Fri) May 11 (Sat) May 16 (Thu) May 16 (Thu)	at Bethune-Cookman North Florida Kansas State* (ESPN+) Kansas State* (ESPN+) at Stetson at West Virginia* (ESPN+) at West Virginia* (ESPN+) at West Virginia* (ESPN+) at West Virginia* (ESPN+) orth Florida Central Michigan (ESPN+) Central Michigan (ESPN+) Central Michigan (ESPN+) Central Michigan (ESPN+) Central Michigan (ESPN+) Central Michigan (ESPN+) Central Michigan (ESPN+) Cincinnati* (ESPN+) at Houston* (ESPN+) at Houston* (ESPN+) at North Florida #14 Texas* (ESPN+) #14 Texas* (ESPN+) Bethune-Cookman at Baylor* (ESPN+)	6 PM 6 PM 6 PM 6 PM 6 20 PM 6:30 PM 4 PM 1 PM 6 PM 6 PM 6 PM 7:30 PM 7:30 PM 7:30 PM 7:30 PM 7:30 PM 7:30 PM 6 PM 6 PM 6 PM 6 PM 6 PM 6 PM 6 PM 6

Home Games in Bold | \*Conference Game | Times listed in ET



OKLAHOMA SOONERS (6-5, 0-0 Big 12) HC: Skip Johnson 7th Season | 195-137

Fri - 12 p.m. CT - SoonerVision ESPN+ Sat - 2 p.m. CT - SoonerVision ESPN+ Sun - 12 p.m. CT - SoonerVision ESPN+

## PROJECTED STARTERS Fri - Ben Vespi, RHP (1-0, 3.86 ERA) vs. Braden Davis, LHP (1-1, 5.54)

Fri - Ben Vespi, RHP (1-0, 3.86 ERA) vs. Braden Davis, LHP (1-1, 5.54) Sat - Tyler Nesbitt, RHP (0-0, 7.27) vs. Brendan Girton, RHP (0-0, 3.72) Sun - Dom Stagliano, RHP (0-0, 0.96) vs. Jamie Hitt, LHP (0-1, 7.59)

Ben Vespi has helped the Knights record wins in all three of his starts, while the Florida transfer Tyler Nesbitt helped UCF pick up the win over Samford two weeks ago and Stagliano leads the starting group with a 0.96 ERA and 13 strikeouts over 9.1 innings of work.

#### **ABOUT UCF**

- The Knights will enter the series with a 9-1 record and currently receiving votes for this week's ESPN/USA Today Top 25 Coaches Poll and the NCBWA Top 25 Poll. With a 9-6 victory over No. 4 Florida in Gainesville on Wednesday, the Black and Gold moved to 5-1 on the year against Sunshine State opponents and has now won five straight matchups against the Gators. Besides the win over UF, UCF has also topped Miami and Florida Atlantic in midweek contests, and took two of three from rival South Florida at home last weekend. The Black and Gold also hold wins on the year over Bryant and Samford (three-game sweep).

- In Wednesday's victory over Florida, freshman Andrew Williamson belted out a first-inning three-run home run and UCF pitched well down the stretch to hold on to top the Gators. Dominic Castellano entered the game in the third inning and went a career-long 4.2 innings and surrendered just one run on two hits while striking out five to earn his second win of the year (2-0). Najer Victor and Kyle Kramer then followed by pitching effective eighth and ninth innings, respectively, to help the Knights record the win. Kramer retired three of the four batters he faced in the ninth, including a pair of strikeouts, to earn his first save of the season. Cade Boxrucker started on the mound for UCF and surrendered just three runs on four hits over 2.1 innings while striking out two.

- Leading 5-3 in the fourth, Matt Prevesk and Andrew Brait delivered back-to-back RBI doubles to give the Knights a four-run lead at 7-3. The UF transfer Prevesk pulled his RBI double down the rightfield line, while Brait hit his to deep right center. The Black and Gold added two more insurance runs in the sixth to make it 9-3. Mikey Kluska led off the frame with a single and later scored on a wild pitch. With two runners aboard later in the frame, Andrew Sundean then drove home Brait with a sacrifice fly to center to give the Knights the six-run cushion.

- Brait led the Black and Gold offensively by going 2-for-4 with a double and two RBIs while Boedicker too had a two-hit outing by going 2-for-5 with a double and a run scored. Williamson drove in three in the game with the three-run homer, and Sundean plated two and Prevesk one.

- On the season, Prevesk paces UCF with a .415 average. He also has four extrabase hits, eight runs scored and eight runs batted in. Andrew Estrella is next with a .371 batting average and leads the team in doubles (5), homers (4) and RBIs (18). Brait follows with a .368 clip while the two-time all-conference performer Sundean is hitting .342 with five extra-base knocks and 14 RBIs. Castellano (2-0, 1.74 ERA) and Dom Stagliano (0-0, 0.96 ERA, team-best 13 K's) pace the UCF pitching staff while senior Ben Vespi is right behind them with a 1-0 record and a 3.86 ERA in a team-high 14.0 innings of work. Chase Centala fronts the bullpen with a perfect 1-0 record, 0.00 ERA and leads the Big 12 with four saves.

- The win over fourth-ranked Florida marked UCF's first win over a top-five ranked opponent since March 5, 2022, when it defeated then-second ranked Ole Miss 1-0 in 12 innings at home. The 9-1 start to the year is the team's best start since 2020 when it too started with a 9-1 clip.

- "We're excited to begin conference play and can't wait to get things started at Oklahoma. It will have the same feel as Opening Day and we're looking forward to this weekend," head UCF coach Rich Wallace said. "This is an elite league where you can compete for a national championship, and we can't wait for Friday."



## THE SERIES

HEAD-TO-HEAD HISTORY			
Last Meeting L, 7-4, 5/13/18 (H) All-Time Record			
In Norman			
BY THE N	UMBERS		
UCF		OU	
.325	Average	.330	
.414	OB%	.430	
.478	Slugging%	.517	
8.4	Runs (Avg.)	7.6	
11.2	Hits (Avg.)	11.2	
9	Home Runs	11	
7.5	Strikeouts (Avg.)	6.9	
4.6	Walks (Avg.)	5.4	
9-13	Stolen Bases	19-25	
4.34	ERA	5.59	
1.07	WHIP	1.66	

4.34	ERA	5.59
1.07	WHIP	1.66
9.9	K/9	11.2
209	Opp. Average	.272
985	Fielding %	.962
5	Errors	15

NOTES

 Friday's opener will mark the eighth all-time meeting between the Knights and Sooners and first as conference mates in the Big 12. OU holds a slight 4-3 series advantage after taking two of three over UCF in a series at John Euliano Park in the last meeting in 2018.



The Knights blasted out a program record 109 home runs in 2023, which set both UCF and American Athletic Conference records for homers in a single season. A total of 12 Knights hit a home run last year, 11 of which smacked out multiple HRs, and seven tallied double-digits with 10 or more. With 2023 home run leader Ben McCabe (19 HRs) now playing in the Rockies orginization, the Knights return junior catcher Andrew Sundean and junior infielder Lex Boedicker, who tied for second in round trippers with 16 apiece for UCF a season ago.

## uho ue are

We are the **UCF KNIGHTS**. Please do not refer to us as anything else!

Shorten *University of Central Florida* to *UCF*, <u>not Central</u> <u>Florida</u>. Also, we are no longer the Golden Knights.

Please only call us **UCF** or **Knights** on all references. Thank you!

#### SOCIAL KNIGHTS

O Instagram@UCF.Baseball
¥ X (Twitter)@UCF_Baseball
Facebook/UCFBaseball
Websitewww.UCFKnights.com

## **STORYLINES - KNIGHT NOTES**

#### ABOUT OKLAHOMA

- The Sooners will enter the weekend with a 6-5 overall record after dropping games to Ohio State and Pitt last weekend and responding with a 5-3 win over Wichita State at home on Tuesday. Oklahoma was picked to finish in a tie for sixth place this year and went 32-28 overall and finished seventh in the league standings with an 11-13 mark in 2023. OU has a rich baseball tradition in which it has won two national championships (1994 and 1951) and made 11 trips to the Men's College World Series with the last coming in 2022. The Sooners will depart from the Big 12 following the season and join the SEC.

- John Spikerman leads OU offensively on the year with a .476 batting average. He also has 14 runs scored and six extra-base hits. Easton Carmichael is next with a .442 clip, seven extra-base knocks and 12 RBIs, while Michael Snyder paces the club in the power numbers with two homers, eight total extra-base hits and 13 RBIs. Brendan Girton leads the weekend starters with a 0-0 record and a 3.72 ERA while Braden Davis is 1-1 with a 5.54 ERA and a team-best 19 strikeouts in 13.0 innings or work. Ryan Lambert leads the way from the pen with a 1-0 record, 0.00 ERA in 3.2 innings.

- Oklahoma is coached by Skip Johnson, who is in his seventh season at the helm of the Sooners.

#### **IT'S ALWAYS SUNNY**

- Andrew Sundean was named to D1 Baseball's Preseason top 50 catchers list at the number 25 spot prior to the 2024 season.

- The junior catcher Andrew Sundean led the team in RBIs (54) last season, while tying for second in home runs (16), and also finishing second on the team in batting average (.340), slugging percentage (.626) and on-base (.428).

- Sundean earned first team all-conference honors in 2023 as well as second team all-conference accolades in 2022 as a freshman. He was also tabbed a Freshman All-American by Collegiate Baseball following his freshman campaign.

- Sundean notably hit a home run in three-straight games during the Wichita State series a season ago (May 18-20). If Sundean belts out at least eight home runs this season, he will be in the top ten for career home runs in only his third season as he enters the year with 21 round trippers for his career.

#### **KRAMER & VICTOR TABBED NCBWA PRESEASON STOPPERS**

- Senior captains Najer Victor and Kyle Kramer will look to shut the door on opposing offenses once again in 2024, as both were named to the 2024 NCBWA Preseason Stopper of the Year Watch List. Victor, who topped the team in ERA a season ago with a 2.88 clip, was also named to D1 Baseball's Preseason top 50 relief pitchers list as he checked in at the number 19 spot prior to the 2024 season.

- A season ago, the senior right-hander Victor had an impressive stretch where tossed 14 no-hit innings over seven appearances. He also threw 12 scoreless outings on the year and struck out 50 batters while walking just 13 over 34.1 innings. Victor is the lone Knight not from the continental United States, as he hails from the U.S. Virgin Islands.

- Kramer, who has led UCF in saves in both 2022 (six) and 2023 (eight), will enter the year tied for sixth in the all-time UCF record books with 14 for his career. A season ago, Kramer was named to the NCBWA Stopper of the Year Midseason Watch List and also tied for team lead in wins with six (6-2) and posted the second-best ERA with a 3.96 clip.

#### WALLY'S WORLD

- Rich Wallace returns to UCF after playing for the Knights from 2000-03, and coaching with the squad from 2004-08. He's the first UCF alum to lead the Black and Gold in an NCAA-sponsored men's sport since 1988. Wallace grew up in Orlando and attend Bishop Moore High School here in the City Beautiful.

- During his playing career, Wallace led the Knights in batting average (.380) and on base percentage (.529) during the 2000 season. The OBP represents the sixth highest single season mark in the Knights' history. He was also tabbed an honorable mention Freshman All-American that season. In his four seasons with the Knights, UCF won a combined 166 games (51-14 in 2001, 43-19 in 2000, 41-22 in 2002), including a combined 67-17 mark in ASUN play in 2000-02.

- Coach Wallace has advanced to an NCAA Regional eight times, with three coming as a collegiate player and five as an assistant coach. With UCF, he helped the Knights make three consecutive regionals (from 2000-2002) and another as an assistant in 2004. Since 2018, he's also advanced to four more regionals as an assistant since 2018, which includes a super regional while at Notre Dame in 2021 and the College World Series while in South Bend in 2022. He was also tabbed the recruiter of the year by D1Baseball in 2016.

## KNIGHTS KNOULEDGE

F

#### UNIVERSITY

NameUniversity o	f Central Florida (UCF)
Location	Orlando, Fla.
Founded	June 10, 1963
Enrollment	
President	Alexander Cartwright

#### UCF ATHLETICS

Nickname	Knights
Colors	Black and Gold
Conference	Big 12
Athletics Director	Terry Mohajir

#### STADIUM INFO

Home Stadium	John Euliano Park
Opened	Feb.3, 2001
Capacity	
Dimensions Ll	-325, CF-390, RL-325

#### **PROGRAM HISTORY**

Founded 1973
All-Time Record 1726-1154-9
NCAA DI Record1431-906-1
Conference Regular Season Championships
SSC (1979), ASUN (2000, '01, '02, '04),
AAC (2017)
Conference Tournament Championships6
ASUN (1993, '95, '96, '97, 2001, '02)
NCAA Tournament Appearances12
NCAA Tournament Record16-24 (.400)
MLB Draft Selections

#### COACHING STAFF

#39 Rich Wallace	Head Coach
UCF, 2004	Alma Mater
1st	Year at UCF
9-1	Record at UCF
Same	Overall Record
or#0 Norberto Lopez	Recruiting Coordinate
Nova Southeastern, 1999	Alma Mater
1st	Year at UCF
#20 Drew Thomas	Pitching Coach
Illinois State, 1998	Alma Mater
1st	Year at UCF
#9 Ted Tom	Assistant Coach
Shawnee State, 2004	Alma Mater
7th	Year at UCF
UCFBaseball@athletics.ucf.edu	Email

#### SUPPORT STAFF

Director of Baseball Ope	rations Morgan DePew
Email	mdepew@athletics.ucf.edu
Dir. of Player Developme	nt Michael Agis
Email	magis@athletics.ucf.edu
Strength and Conditionin	g Coach Jeremy Fradin
Athletic Trainer	Kaylee Shores
Assoc. Director, Equipme	nt OperationsBryan Hill

#### STRATEGIC COMMUNICATIONS

Assoc. Director/Baseball	SIDJames Warnick
Email	jwarnick@athletics.ucf.edu
Phone	
Asst. AD, Strategic Comm	sJustin Wilson
Email	jwilson@athletics.ucf.edu
Phone	(336) 660-8584

#### CITRONAUT SATURDAY

#### WHAT IS CITRONAUT SATURDAY?

- On select Saturdays this season, the UCF baseball team will take on the persona of the Citronaut. Made whole with canaveral blue and black colors, Citronaut logos, special-edition uniforms and space-themed in-stadium marketing and promotions, the baseball team fully embraces the name of the 'Nauts on select Saturdays.

- In 2022, UCF baseball debuted as the 'Nauts with their first-ever specialedition "Citronaut" jerseys. The blackon-black kits featured the Citronaut script logo and jersey numbers detailed with constellations.

- The 'Nauts returned for Citronaut Saturday in 2023, donning monochrome canaveral blue jerseys with black and white piping, complete with black numbers and the polaris star.

#### WHO ARE THE 'NAUTS?

- We are so glad you asked. The Citronaut was the first mascot of Florida Technological University (FTU), which later became



the University of Central Florida (UCF). The mascot appeared on the first student handbook in 1968-1969. After one year, the students petitioned the student government to establish a new mascot. In 1970, students approved "Knights of the Pegasus" as the second official university mascot, which remains to this day. The space themed uniforms and constellation named streets around campus remember the times when FTU was founded to provide personnel to support NASA at the Kennedy Space Center and Cape Canaveral Air Force Station.

## GHT NOTES - UCF BASEBALL

#### **KNIGHTS 5-1 VS. SUNSHINE STATE FOES**

- UCF is off to a 5-1 start against in-state foes in 2024 thanks to road wins over No. 4 Florida, Miami, Florida Atlantic and taking two of three from rival South Florida at home. As a whole, UCF is scheduled to face 16 Sunshine State opponents in 2024, which includes three more this weekend. A season ago, UCF went 11-7 vs. in-state foes, which included a pair of wins over No. 21 Florida State.

#### HOMERED IN FOUR STRAIGHT

- Junior Andrew Estrella tied a program record by homering in four straight games from Feb. 24 to March 1, as he belted out grand slams in the last two games against Samford and followed that up with a three-run homer at Florida Atlantic and capped it with a solo shot in the opener against USF. During the four-game stretch, Estrella went 7-for-16 with four homers, one double, four runs scored and an impressive tally of 13 RBIs

#### BEST STARTS UNDER FIRST-YEAR HEAD COACHES IN PROGRAM HISTORY

- With the 7-0 start this season, first-vear head man Rich Wallace tied the program record for the best start under a new coach in UCF history. By starting the year at 7-0, Wallace now shares the record with former UCF coaches Doug Holmquist (1973) and Greg Lovelady (2017) as Holmquist and Lovelady both started with 7-0 records during their first season of coaching here in Orlando. Overall, UCF's best unbeaten start to a season is 10-0, a mark that the 2015 team set under head coach Terry Rooney.

#### **NEW KIDS ON THE BLOCK**

- The Knights have a total of 23 newcomers on the squad this season, which includes 17 transfers and six freshmen. Of the 17 transfers, 12 of them have prior Power 5 experience, which includes two that played under Coach Wallace during his time at Notre Dame in sixth-year senior outfielder Jack Zyska and senior catcher Danny Neri. Of the P5 transfers, three are from Florida, two from Notre Dame, two from Louisville, two having played at West Virginia, one from North Carolina, one from South Carolina and one from Pitt.

#### **OH CAPTAIN, MY CAPTAIN**

- As voted on by the players, UCF named four captains prior to the 2024 season in senior pitchers Kyle Kramer and Najer Victor, as well as senior infielder Andrew Brait and senior outfielder Jack Zyska.

- The four senior captains will bring a combined total of 17 prior seasons of collegiate experience to the mix, as both Kramer and Zyska have previously played five seasons apiece, Brait four years, and Victor three. Zyska, who played his former five seasons at Notre Dame, also holds numerous seasons of NCAA postseason experience under his belt, which includes making it to Omaha in 2022.

#### **HOW MANY ANDREW'S?**

- The Knights have not one, not two, not three, but four players named Andrew on the 2024 roster. Senior infielder Andrew Brait, junior infielder Andrew Estrella, junior catcher Andrew Sundean, and freshman outfielder Andrew Williamson all share the same first name. Two of the four are returners in Brait and Sundean, while Estrella (junior transfer from Stetson) and Williamson are newcomers (freshman from St. Pete, Fla.)

- Andrew is a masculine Greek name meaning "strong" or "manly." This popular name denotes bravery and is a variant of the Greek name Andreas, derived from the aner, which translates to "man."

#### **#BUII TBYUCE**

- Knights that move on to play in the professional ranks are said to be #BuiltByUCF. In the 2023 season, three Knights, Dylan Moore (UTL, Mariners), Ben Lively (RHP, Reds) and Thaddeus Ward (RHP, Nationals) were active on MLB rosters. UCF had one drafted a season ago in All-American catcher Ben McCabe, as he was taken in the ninth round by the Colorado Rockies. Righthanded pitcher Zack Austin also inked a free agent deal with the Atlanta Braves last summer.

#### **12 NCAA REGIONAL APPEARANCES - 130 MLB DRAFT PICKS**

- The 2024 season marks the 51st year for the UCF baseball program. UCF's first year of competition on the baseball diamond came in 1973 as an NCAA Division II institution. After 12 years at the Div. II level, the Knights then moved to the NCAA Division I ranks in 1985 under head coach Jay Bergman.

- In its history, the Knights have won 12 conference titles with six regular season conference championships (SSC in 1979; ASUN in '00, '01, '02, '04; and AAC in '17) and six conference tournament championships (ASUN in 1993, '95, '96, '97, 01, '02).

- UCF has advanced to an NCAA Regional 12 times in the program's history at the NCAA Div. I level (1989, '93, '95, '96, '97, '00, '01, '02, '04, '11, '12, '17). The Knights hold a 16-24 all-time record in NCAA Tournament play and will be looking to advance to the program's first NCAA Super Regional under head coach Rich Wallace in 2024 and first NCAA postseason appearance since 2017.

- All-time the Knights have had a total of 130 players selected in the MLB Draft. Over the years, UCF has had four first round selections with outfielder Chad Mottola marking the highest selection by being picked fifth overall in the 1992 draft, one spot ahead of Hall of Famer Derek Jeter.

- Of the 130 draftees, 14 of them have played in the big leagues in Chad Mottola (OF, drafted in 1992), Mike Maroth (LHP, drafted in 1998), Esix Snead (OF, drafted in 1998), Matt Fox (RHP, drafted in 2004), Clay Timpner (OF, drafted in 2004), Drew Butera (C, drafted in 2005), Chasen Bradford (RHP, drafted in 2011), Beau Taylor (C, drafted in 2011), Danny Winkler (RHP, drafted in 2011), Darnell Sweeney (INF, drafted in 2012), Ben Lively (RHP, drafted in 2013), Eric Skoglund (LHP, drafted in 2014), Dylan Moore (INF/ OF, drafted in 2015), Thad Ward (RHP, drafted in 2018).

- In 1998, UCF had its most draft selections with 10 that season. Mike Marroth (LHP) and Kevin Gordon (RHP) were both selected in the third round, while Matt Lubozynski (LHP) rounded out UCF's selections that year by being selected in the 42nd round.

#### UCF ALL-TIME VS. 2024 OPPONENTS

Team	Record	Streak			
Bryant	1-0	W1	Texas Tech	1-0	W1
Miami	12-31	W1	Bethune-Cookman	88-17	W11
Samford	23-5	W4	North Florida	19-15	W1
Florida Atlantic	48-41	W1	Kansas State	0-0	First Meeting
South Florida	82-83	W1	West Virginia	1-0	W1
Florida	22-27	W4	Central Michigan	11-5	W4
Oklahoma	3-4	L2	FGCU	1-2	L2
Stetson	77-51	W3	Cincinnati	19-13	W3
Oklahoma State	3-1	W3	Houston	32-34	L1
Kansas	2-0	W2	Texas	0-0	First Meeting
Jacksonville	50-42	L1	Baylor	0-0	First Meeting

TEAM	CONF.	CPCT.	OVR.	PCT.
TCU	0-0	.000	13-0	1.000
UCF	0-0	.000	9-1	.900
TTU	0-0	.000	10-2	.833
HOU	0-0	.000	8-4	.667
KU	0-0	.000	7-4	.636
CIN	0-0	.000	8-5	.615
OSU	0-0	.000	8-5	.615
KSU	0-0	.000	7-5	.583
UT	0-0	.000	7-5	.583
WVU	0-0	.000	7-6	.538
BYU	0-0	.000	6-5	.545

## **RECORD SPL**

000

.000

545

.333

6-5

4-8

011

BU

0-0

0-0

SITUATION	OVR.	CONF.
Overall At Home On the Road Ranked Teams	9-1 6-1 3-0 1-0	- - -
Day Games Night Games Midweek Games 1-Run Games 2-Run Games 5+ Run Games Extra-Inning Games S-9-Inning Games Shutouts	2-0 7-1 3-0 6-1 4-0 0-1 3-0 1-0 2-0 1-0	
Starter lasts 5+ innings Starter lasts <5 innings Staff strikes outs <10 Staff strikes out 10-14 Staff strikes out 15+	3-0 6-1 3-0 6-1 0-0	
vs. RH Starters vs. LH Starters When UCF scores first Scoring 0-2 runs Scoring 3-5 runs Scoring 6-9 runs Scoring 10+ runs Opp. scores 0-2 runs Opp. scores 3-5 runs Opp. scores 6-9 runs Opp. scores 10+ runs	9-1 0-0 5-0 4-1 1-0 2-1 2-0 3-0 3-0 3-1 1-0	
Outhit opponents Tied hits Outhit by opponents Made no errors Made 1 error Made 2 or more errors Leading after 7 innings Tied after 7 innings Trailing after 7 innings Walk-offs Run-Rule Walk-offs	6-1 3-0 6-0 2-1 1-0 7-0 1-0 1-1 1-0	
On Tuesday On Wednesday On Thursday On Friday On Saturday On Saturday Series Openers Middle Games Series Finales In February In March In April In May	1-0 2-0 3-0 1-1 2-0 3-0 1-1 2-0 6-0 3-1 0-0 0-0	
Hometown Team (Orlando) Black Script Black Stacked Cream Script Pinstripes (Throwback) Grey Script Grey Stacked Citronaut (Blue Space)	1-1 2-0 3-0 0-0 2-0 0-0 1-0 0-0	-

#### 2024 UCF KNIGHTS YR. NAME POS. B/T HT. WT. HOMETOWN/HIGH SCHOOL (PREV. SCHOOL) PRONUNCIATION UTL 5-9 185 Tampa, Fla. / Tampa Jesuit (Pitt) **AJ Nessler** L/R So. L/R 6-1 INF 225 Lex Boedicker Lima, Ohio / Bath BO-deck-er Jr. 6-2 185 Sr. **Cade Boxrucker** RHP R/R West Chester, Ohio / Badin (Campbell) Mikey Kluska INF R/R 6-1 190 Sr. White Sulphur Springs, W.Va. / IMG Academy (Richmond) CLUH-skuh R/R Miami, Fla./Miami Christian (Stetson) **Andrew Estrella** 190 Jr. eh-STRAY-uh INF 6-1 v Dohir D/D 5 11 Port Orange Ela / Spruce (reek (Elorida) ΛГ 165

7	Corey Robinson	OF	R/R	5-11	165	Jr.	Port Orange, Fla. / Spruce Creek (Florida)	
8	Chase Centala	RHP	R/R	6-1	205	Sr.	Tampa, Fla. / Sickles (Florida)	sen-TALL-uh
10	Cameron Crain	LHP	R/L	6-3	200	R-Sr.	Lee's Summit, Mo. / Lee's Summit West (Johnson County CO	) like "crane"
11	Andrew Williamson	OF	L/L	6-0	180	Fr.	St. Petersburg, Fla. / Northside Christian	
12	Carsten Finnvold	LHP	L/L	6-1	190	Jr.	Boca Raton, Fla. / American Heritage Delray (Florida)	
13	Jack Zyska	OF	R/R	5-11	180	R-Sr.	Berkely Heights, N.J. / Seton Hall Prep (Notre Dame)	ZISS-ka
14	Tyler Nesbitt	RHP	R/R	6-3	200	R-Jr.	LaBelle, Fla. / LaBelle (Florida)	
15	Zack Bennett	RHP	R/R	6-5	225	R-So.	Port Orange, Fla. / Spruce Creek	
<u>16</u>	Dom Stagliano	RHP	R/R	6-2	185	Jr.	Boynton Beach, Fla. / Palm Beach Gardens (Stetson)	STAG-lee-ah-no
17	Wiley Hartley	RHP	R/R	6-3	200	RJr.	Atlanta, Ga. / North Atlanta (Campbell)	WHY-lee
18	Jaxon Goldberg	INF	S/R	6-0	188	Fr.	Overland Park, Kan. / Blue Valley North	
19	Josh Fernald	RHP	R/R	6-2	200	Fr.	Live Oak, Fla. / Columbia	FUR-nuld
21	Najer Victor	RHP	R/R	6-1	195	Sr.	St. Thomas, U.S. Virgin Islands / East Ridge (FGCU)	naw-JEER
<u>22</u>	Cole Russo	INF	L/R	6-2	210	Jr.	Tampa, Fla. / Tampa Jesuit	
<u>23</u>	Spencer Bauer	RHP	R/R	6-2	235	R-Sr.	Manasquan, N.J. / Manasquan (Elon)	BOW-er (like pow)
<u>24</u>	Braden Calise	INF	R/R	6-0	185	R-So.	Fort Pierce, Fla. / John Carroll Catholic (Louisville)	BRAY-den cuh-LEESE
<u>25</u>	Danny Neri	(	L/R	6-1	195	Sr.	Macclenny, Fla. / Bishop John J. Snyder (Notre Dame)	near-EYE
<u>26</u>	Andrew Brait	INF	R/R	5-8	185	R-Sr.	Melbourne, Fla. / Viera	rhymes with "rate"
27	Kyle Rossy	RHP	R/R	6-2	200	R-Fr.	Glen Ellyn, III. / Glenbard West	ROSS-ee
<u>28</u>	Dylan King	C	L/R	6-2	200	Jr.	Delray Beach, Fla. / American Heritage Delray (North Carolina	)
<u>29</u>	Anthony Calabro	OF	R/R	6-0	190	Sr.	Jacksonville, Fla/Bishop Kenny (West Georgia)	cuh-LAW-bro
<u>30</u>	Kyle Kramer	RHP	R/R	5-11	175	R-Sr.	St. Petersburg, Fla. / St. Petersburg (Rollins College)	
31	Dominic Castellano	LHP	R/L	5-11	175	Jr.	Tampa, Fla. / Tampa Jesuit	cast-uh-LAWN-o
<u>32</u>	Carter White	INF	L/R	6-2	200	Fr.	Naples, Fla. / Saint John Neumann	
33	Trey Wheeler	LHP	L/L	6-0	185	So.	Indialantic, Fla. / Melbourne (South Carolina)	
34	Kris Sosnowski	RHP	R/R	6-0	200	R-So.	Lutz, Fla. / Tampa Jesuit	sauce-NOW-skee
<u>35</u>	Nick Vieira	RHP	R/R	6-6	225	R-Jr.	Margate, Fla. / Elite Squad Baseball	vee-AIR-uh
37	Ben Vespi	RHP	R/R	6-3	190	Sr.	Boynton Beach, Fla. / Central Florida Elev8	VESP-ee
<u>40</u>	Tyler Kozera	RHP	R/R	6-3	215	Fr.	Pittsburgh, Pa. / Saint John Neumann	KOH-zer-uh
<u>41</u>	Joey Wimpelberg	RHP	R/R	6-1	185	Fr.	Winter Springs, Fla. / Winter Springs	WIMP-el-berg
<u>42</u>	Keano Suarez	(	R/R	5-10	205	Sr.	Apopka, Fla. / Lake Brantley	key-AHN-oh SWAR-ez
<u>43</u>	Matt Prevesk	OF	L/L	6-3	210	Jr.	Apopka, Fla. / Apopka (Florida)	PRE-vesk
<u>44</u>	Andrew Sundean	C	R/R	6-5	210	Jr.	Lakeland, Fla. / McKeel Academy of Technology	
<u>45</u>	Matt Cedarburg	UTL	R/R	6-0	170	R-Sr.	Fort Myers, Fla. / Bishop Verot (Southern Miss)	
47	Julian Balzer	LHP	L/L	6-3	170	Jr.	Rockledge, Fla. / Rockledge	BALL-zer
<u>48</u>	Grant Siegel	RHP	R/R	6-1	195	Jr.	Fort Lauderdale, Fla. / University School (West Virginia)	SEEG-ell
55	Alex Galvan	RHP	R/R	6-6	250	Sr.	Brielle, N.J. / Manasquan (Louisville)	gal-VONN
								-

# COACHES AND SUPPORT STAFF

#

1

3

<u>4</u> 5

6

Head Coach: <b>#39 Rich Wallace</b> (UCF, '04), 1st Season	
Asst. Coach/Recruiting Coordinator: #0 Norberto Lopez (Nova Southeastern, '99), 1s	t Season
Pitching Coach: <b>#20 Drew Thomas</b> (Illinois State, '98), 1st Season	
Assistant Coach: <b>#9 Ted Tom</b> (Shawnee State '04), 7th Season	
Director of Baseball Operations: Morgan DePew (Saint Joseph's, '16) 1st Season	
Director of Player Development: Michael Agis (FIU, '17) 1st Season	AGG-iss
Strength & Conditioning: Jeremy Fradin (SDSU '12)	FRAY-din
Athletic Trainer: Kaylee Shores (West Texas A&M '18)	
Associate Director, Equipment Operations: Bryan Hill (UAlbany '06)	
Associate Director, Strategic Communications: James Warnick (Utah Valley '08)	

	<b>ROSTER BREAKD</b>	OUN
<u>By Position</u> C: 4 INF: 8 OF: 5 UTL: 2 RHP: 18 LHP: 5	<u>By State/Territory</u> Florida: 30 New Jersey: 3 Ohio: 2 Georgia: 1 Illinois: 1 Kansas: 1 Missouri: 1 Pennsylvania: 1 West Virginia: 1 U.S. Virgin Islands: 1	<u>By Class</u> R-Senior: 7 Senior: 8 R-Junior: 3 Junior: 12 R-Sophomore: 3 Sophomore: 2 R-Freshman: 1 Freshmen: 6

# 2024 UCF KNIGHTS PHOTO ROSTER



**AJ NESSLER** 1 | OF L/R | 5-9 | 185 | So.

Up



LEX BOEDICKER 3 | OF L/R | 6-1 | 225 | Jr.

24

R/R | 6-2 | 185 | Sr.

11

CADE BOXRUCKER

4 | RHP

14

**COLE RUSSO** 

22 | INF

L/R | 6-2 | 210 | Jr.



**MIKEY KLUSKA** 5 | INF R/R | 6-1 | 190 | Sr.

U



ANDREW ESTRELLA 6 | INF

UL,

ZACK BENNETT

15 | RHP

R/R | 6-5 | 225 | R-So.

UL:

R/R | 6-1 | 190 | Jr.



**COREY ROBINSON** 7 | OF

R/R | 5-11 | 165 | Jr.

14

DOM STAGLIANO

16 | RHP

R/R | 6-2 | 185 | Jr.



8 | RHP

6-1 | 205 | R/R | Jr.

Up

Up

**CAMERON CRAIN** 

10 | LHP R/L | 6-3 | 200 | R-Sr.



WILEY HARTLEY **JAXON GOLDBERG** 17 | RHP 18 | INF S/R | 6-0 | 188 | Fr. R/R | 6-3 | 200 | R-Jr.



**KYLE ROSSY** 27 | RHP





**JOSH FERNALD** 19 | RHP R/R | 6-2 | 200 | Fr.



NAJER VICTOR 21 | RHP R/R | 6-1 | 19 | Sr.

14

ANTHONY CALABRO

29 | OF

R/R | 6-0 | 190 | R-Sr.

14



**TYLER NESBITT** 14 | RHP R/R | 6-3 | 200 | | R-Jr.



SPENCER BAUER 23 | RHP R/R | 6-2 | 235 | R-Sr.

UL

DOMINIC CASTELLANO

31 | LHP

R/L | 5-11 | 175 | Jr.

Up.

BRADEN CALISE 24 | INF

Up

**CARTER WHITE** 

32 | INF

L/R | 6-2 | 200 | Fr.

R/R | 6-0 | 185 | R-So.



DANNY NERI 25 | C L/R | 6-1 | 195 | Sr.



R/R | 6-2 | 200 | R-Fr. Up.



DYLAN KING 28 | C





**TYLER KOZERA** 40 | RHP R/R | 6-3 | 215 | Fr.

**JOEY WIMPELBERG** 41 | RHP R/R | 6-1 | 185 | Fr.

**KEANO SUAREZ** 42 | C R/R | 5-10 | 205 | Sr.

PITCHING COACH

**KYLE KRAMER** 

30 | RHP

R/R | 5-11 | 175 | R-Sr.

MATT PREVESK

43 | OF L/L | 6-3 | 210 | Jr. UP.

**ANDREW SUNDEAN** 44 | C R/R | 6-5 | 210 | Jr.

MATT CEDARBURG 45 | UTL R/R | 6-0 | 170 | R-Sr.

JULIAN BALZER 47 | LHP L/L | 6-3 | 170 | Jr.

4

NICK VIEIRA

35 | RHP

R/R | 6-6 | 225 | R-Jr.

**GRANT SIEGEL** 

48 | RHP

R/R | 6-1 | 195 | Jr.



**BEN VESPI** 

37 | RHP

R/R | 6-3 | 190 | Jr.

**ALEX GALVAN** 

55 | RHP R/R | 6-6 | 250 | Sr



**RICH WALLACE** HEAD COACH



**NORBERTO LOPEZ RECRUITING COORDINATOR 3RD BASE COACH** 



TED TOM ASSISTANT COACH **1ST BASE COACH** 



**MORGAN DEPEW** DIRECTOR OF OPERATIONS

MICHAEL AGIS DIRECTOR OF PLAYER DEVELOPMENT





JEREMY FRADIN STRENGTH AND CONDITIONING COACH

**KAYLEE SHORES** ATHLETIC TRAINER





U

TREY WHEELER

223

33 | LHP L/L | 6-0 | 185 | So.

R/R | 6-0 | 200 | R-So.

11

Ut

**KRIS SOSNOWSKI** 

34 | RHP

#### 2024 **NOTEWORTHY NUMBERS**

## MULTI-HIT GAMES

#	NAME	2	3	4	5+	TOTAL
43	Matt Prevesk	4	2	-	-	6
26	Andrew Brait	3	2	-	-	5
44	Andrew Sundean	3	2	-	-	5
3	Lex Boedicker	1	3	-	-	4
6	Andrew Estrella	3	1	-	-	4
5	Mikey Kluska	3	-	-	-	3
<u>11</u>	Andrew Williamson	3	-	-	-	3
13	Jack Zyska	2	1	-	-	3
25	Danny Neri	1	-	-	-	1
	TEAM	23	11	0	0	34

	MULTI	-RB]	I GA			
#	NAME	2	3	4	5+	TOTAL
6	Andrew Estrella	-	2	1	1	4
44	Andrew Sundean	1	2	1	-	4
43	Matt Prevesk	2	1	-	-	3
26	Andrew Brait	1	-	-	1	2
3	Lex Boedicker	1	1	-	-	2
5	Mikey Kluska	1	1	-	-	2
13	Jack Zyska	2	-	-	-	2
25	Danny Neri	1	-	-	-	1
11	Andrew Williamson	-	1	-	-	1
	TEAM	9	8	2	2	21

	MI	LESTO	]);	METER	
C A 1	REER HOME RUNS LEADERS		CIN	GLE-SEASON HOME RUN LEADERS	
		49			21
1.	Ben McCabe (2019-Pres.)		1.	Chris Duffy (2010)	
2.	Chris Duffy (2007-10)	43	2.	Jonathan Griffin (2011)	19
	Bobby Kiser (1987-90)	43		Ben McCabe (2023)	19
			3.	Dee Brown (2005)	18
CAP	REER SAVES LEADERS		5.	Dustin Brisson (1999)	17
1.	Joe Rogers (2010-12)	30	6.	Lex Boedicker (2023)	16
2.	Jason Arnold (1998-2001)	27		Chad Ehrnsberger (2001)	16
3.	Justin Weiss (2006-09)	21		Jordan Rathone (2021)	16
	Brian Huie (1990-92)	21		Andrew Sundean (2023)	16
5.	Bryce Tucker (2016-18)	15	10.		15
6.	Kyle Kramer (2022-Pres.)	14		Drew Faurot (2023)	15
-	Zach Sutton (1999-2002)	14		John-Michael Howell (2005)	15
	2001 500001 (1555 2002)	1-1		Gregg Pacitti (1997)	15
CAR	REER RBI LEADERS			oregg ruelter (1557)	10
1.	Dee Brown (2002-05)	229	SIN	GLE-SEASON SAVES LEADERS	
2.	Vince Zawaski (1985-88)	221	1.	Joe Rogers (2012)	13
z. 3.		213	2.		13
	Bobby Kiser (1987-90)			Jason Arnold (1998)	
4.	Dustin Brisson (1997-2000)	200	3.	Bryce Tucker (2017)	9
5.	Ben McCabe (2019-Pres.)	184		Joe Rogers (2011)	9
6.	Chris Duffy (2007-10)	182		Justin Weiss (2007)	9
7.	D.J. Hicks (2009-12)	173	6.	Kyle Kramer (2023)	8
				David Litchfield (2021)	8
	REER RUNS LEADERS			Joe Rogers (2010)	8
1.	Vince Zawaski (1985-88)	236		Dominic Petracca (2006)	8
2.	Tim Foskett (1980-83)	196		Zach Sutton (2002)	8
3.	Mike Myers (2000-02)	182		Jason Arnold (1999)	8
	Dee Brown (2002-05)	182		Jason Schlutt (1993)	8
5.	Dustin Brisson (1997-2000)	172		Brian Huie (1991)	8
6.	Ben McCabe (2019-Pres.)	171			
7.	Odie Koehnke (1984-87)	164	CA	REER SAVES LEADERS	
8.	Bobby Kiser (1987-90)	160	1.	Joe Rogers (2010-12)	30
9.	Jeremy Frost (1999-02)	155	2.	Jason Arnold (1998-01)	27
10.		154	3.	Justin Weiss (2006-09)	21
				Brian Huie (1990-92)	21
CAP	REER AT-BATS LEADERS		5.	Bryce Tucker (2016-18)	15
1.	Bobby Kiser (1987-90)	896	0.	Kyle Kramer (2022-24)	15
2.	Vince Zawaski (1985-88)	878	6.	Zach Sutton (1999-02)	14
3.	Dee Brown (2002-05)	866	8.	Dominic Petracca (2005-06)	14
4.	Chris Taladay (2010-13)	854	0.	Jeffry Hakanson (2018-20)	12
4. 5.		839	10.		9
	Tony Marrillia (1992-95)		10.	Jason Schlutt (1992-93)	9
6.	Ben McCabe (2019-Pres.)	822			
7.	Matthew Mika (2016-19)	818			
8.	Dustin Brisson (1997-2000)	813			
9.	Tim Foskett (1980-83)	796			
10.	Eric Kallstrom (2006-09)	752			
~					
	REER HIT BY PITCH LEADERS				
1.	Ronnie Richardson (2010-12)	65			
2.	Shane Brown (2007-10)	55			
3.	Ryan Bono (2003-06)	50			
4.	Kiko Vazquez (2006-09)	48			
5.	Rich Wallace (2000-03)	46			
6.	Dee Brown (2002-05)	45			
7.	Ben McCabe (2019-Pres.)	44			
8.	Tom Josten (2020-Pres.)	40			

GAMES WITH RBI - ACTIVE

#

1

1

NAME (Date Started)

Andrew Brait (Mar 6, 2024)

Matt Prevesk (Mar 6, 2024)

Andrew Sundean (Mar 6, 2024)

Andrew Wiliamson (Mar 6, 2024)

## **OFFENSIVE STREAKS**

Andrew Brait (Feb. 16, 2024)

Matt Prevesk (Feb. 16, 2024)

Danny Neri (Feb. 27, 2024)

Mikey Kluska (Mar 6, 2024) Lex Boedicker (Mar 6, 2024)

Jack Zyska (Mar 6, 2024)

#### GAMES REACHED BASE - ACTIVE GAMES WITH A HIT - ACTIVE NAME (Date Started) Andrew Sundean (May 23, 2023) #

10 10

4

#### NAME (Date Started) #

- 2 Danny Neri (Mar 3, 2024) Andrew Brait (Mar 6, 2024) Lex Boedicker (Mar 6, 2024) 1 Mikey Kluska (Mar 6, 2024) Matt Prevesk (Mar 6, 2024) 1
- Andrew Williamson (Mar 6, 2024) 1
- Jack Zyska (Mar 6, 2024)

## SEASON HIGHS

SE	ASON HIGHS			
#	NAME	HIT STREAK*	REACHED-BASE STREAK <sup>^</sup>	RBI STREAK <sup>^</sup>
43	Matt Prevesk	8 (started vs. Bryant - 2/16)	10 (started vs. Bryant - 2/16)	2 (started at Miami - 2/21)
6	Andrew Estrella	7 (started vs. Samford - 2/23)	7 (started vs. Samford - 2/23)	7 (started vs. Samford - 2/23)
44	Andrew Sundean	6 (started vs. Bryant - 2/16)	10 (started vs. Bryant - 2/16)	2 (started vs. Samford - 2/25)
5	Mikey Kluska	6 (started vs. Bryant - 2/16)	8 (started vs. Bryant - 2/16)	2 (started vs. Samford - 2/23)
26	Andrew Brait	4 (started vs. Samford - 2/23)	10 (started vs. Bryant - 2/16)	2 (started at Miami - 2/21)
3	Lex Boedicker	6 (started vs. Samford - 2/23)	6 (started vs. Samford - 2/23)	2 (started vs. Samford - 2/23)
1	AJ Nessler	4 (started vs. Miami - 2/21)	5 (started vs. Bryant - 2/16)	1 (started vs. Samford - 2/25)
11	Andrew Williamson	4 (started vs. Samford - 2/23)	4 (started vs. Samford - 2/23	2 (started vs. Samford - 2/23)
13	Jack Zyska	3 (started vs. FAU - 2/27)	3 (started vs. FAU - 2/27)	4 (started vs. Samford - 2/24)
25	Danny Neri	2 (started vs. South Florida - 3/3)	4 (started vs. FAU - 2/27)	1 (started vs. FAU - 2/27)
45	Matt Cedarburg		1 (started vs. Miami - 2/21)	

24 Braden Calise

## STDGI E-GAME HTGHS

			ULL
BATTING		<b>BIG 12 PRESEAON POLL</b>	
At-Bats	46, at Florida Atlantic, 2/27	1. TCU (11)	143
Runs Scored	18, vs. Samford, 2/23	2. Texas (2)	131
Hits	19, at Florida Atlantic, 2/27	3. Oklahoma State	119
RBI	18, vs. Samford, 2/23	4. Texas Tech	107
Doubles	4, vs. Samford, 2/23 4, at Florida Atlantic, 2/27	5. Kansas State	
Home Runs	2, vs. Samford, 2/23		98
Total Bases	26, at Florida Atlantic, 2/27	T6. Oklahoma	85
Walks	9, vs. Samford, 2/25	T6. West Virginia	85
Strikeouts	11, at Miami, 2/21	8. Kansas	67
Sac Hits	2, vs. Bryant, 2/16	9. Houston	56
Sac Flies	1, Six Times	10. <b>UCF</b>	45
Stolen Bases	2, Two Times	11. Baylor	36
Hit By Pitch	3, vs. South Florida, 3/3	T12. BYU	21
Caught Stealing Runners LOB	1, Four Times 15, at Florida Atlantic, 2/27	T12. Cincinnati	21
Runners LOD	15, at FIORUA Atlantic, 2/2/		
PITCHING		PRESEASON ALL-BIG 12 TEA	M
Innings	10.0, vs. South Florida	PRESEASON ALL-BIG 12 TEA C: Karson Bowen, TCU	M
Innings Runs Allowed	11, vs. Bryant, 2/16	C: Karson Bowen, TCU	M
Innings Runs Allowed Earned Runs	11, vs. Bryant, 2/16 11, vs. Bryant, 2/16	C: Karson Bowen, TCU IF: Kodey Shojinaga, Kansas	
Innings Runs Allowed Earned Runs Walks Allowed	11, vs. Bryant, 2/16 11, vs. Bryant, 2/16 8, vs. South Florida, 3/1	C: Karson Bowen, TCU IF: Kodey Shojinaga, Kansas IF: Kaelen Culpepper, K-State	
Innings Runs Allowed Earned Runs Walks Allowed Strikeouts	11, vs. Bryant, 2/16 11, vs. Bryant, 2/16 8, vs. South Florida, 3/1 13, vs. Bryant, 2/16	C: Karson Bowen, TCU IF: Kodey Shojinaga, Kansas IF: Kaelen Culpepper, K-State IF: Anthony Silva, TCU	
Innings Runs Allowed Earned Runs Walks Allowed	11, vs. Bryant, 2/16 11, vs. Bryant, 2/16 8, vs. South Florida, 3/1 13, vs. Bryant, 2/16 15, vs. Bryant, 2/16	C: Karson Bowen, TCU IF: Kodey Shojinaga, Kansas IF: Kaelen Culpepper, K-State IF: Anthony Silva, TCU IF: Gavin Kash, Texas Tech*	
Innings Runs Allowed Earned Runs Walks Allowed Strikeouts Hits Allowed Doubles Allowed Triples Allowed	11, vs. Bryant, 2/16 11, vs. Bryant, 2/16 8, vs. South Florida, 3/1 13, vs. Bryant, 2/16 15, vs. Bryant, 2/16 3, Three Times 1, Three Times	C: Karson Bowen, TCU IF: Kodey Shojinaga, Kansas IF: Kaelen Culpepper, K-State IF: Anthony Silva, TCU IF: Gavin Kash, Texas Tech* IF: JJ Wetherholt, West Virgin	nia*
Innings Runs Allowed Earned Runs Walks Allowed Strikeouts Hits Allowed Doubles Allowed Triples Allowed Homers Allowed	11, vs. Bryant, 2/16 11, vs. Bryant, 2/16 8, vs. South Florida, 3/1 13, vs. Bryant, 2/16 15, vs. Bryant, 2/16 3, Three Times 1, Three Times 3, at Florida, 3/6	C: Karson Bowen, TCU IF: Kodey Shojinaga, Kansas IF: Kaelen Culpepper, K-State IF: Anthony Silva, TCU IF: Gavin Kash, Texas Tech* IF: JJ Wetherholt, West Virgin OF: Bryce Madron, Oklahoma	iia*
Innings Runs Allowed Earned Runs Walks Allowed Strikeouts Hits Allowed Doubles Allowed Triples Allowed Homers Allowed Wild Pitches	11, vs. Bryant, 2/16 11, vs. Bryant, 2/16 8, vs. South Florida, 3/1 13, vs. Bryant, 2/16 15, vs. Bryant, 2/16 3, Three Times 1, Three Times 3, at Florida, 3/6 2, at Miami, 2/21	C: Karson Bowen, TCU IF: Kodey Shojinaga, Kansas IF: Kaelen Culpepper, K-State IF: Anthony Silva, TCU IF: Gavin Kash, Texas Tech* IF: JJ Wetherholt, West Virgin OF: Bryce Madron, Oklahoma OF: Nolan Schubart, Oklahoma	iia*
Innings Runs Allowed Earned Runs Walks Allowed Strikeouts Hits Allowed Doubles Allowed Triples Allowed Homers Allowed	11, vs. Bryant, 2/16 11, vs. Bryant, 2/16 8, vs. South Florida, 3/1 13, vs. Bryant, 2/16 15, vs. Bryant, 2/16 3, Three Times 1, Three Times 3, at Florida, 3/6	C: Karson Bowen, TCU IF: Kodey Shojinaga, Kansas IF: Kaelen Culpepper, K-State IF: Anthony Silva, TCU IF: Gavin Kash, Texas Tech* IF: JJ Wetherholt, West Virgin OF: Bryce Madron, Oklahoma OF: Nolan Schubart, Oklahoma OF: Porter Brown, Texas	iia*
Innings Runs Allowed Earned Runs Walks Allowed Strikeouts Hits Allowed Doubles Allowed Triples Allowed Homers Allowed Wild Pitches Hit Batters	11, vs. Bryant, 2/16 11, vs. Bryant, 2/16 8, vs. South Florida, 3/1 13, vs. Bryant, 2/16 15, vs. Bryant, 2/16 3, Three Times 1, Three Times 3, at Florida, 3/6 2, at Miami, 2/21	C: Karson Bowen, TCU IF: Kodey Shojinaga, Kansas IF: Kaelen Culpepper, K-State IF: Anthony Silva, TCU IF: Gavin Kash, Texas Tech* IF: JJ Wetherholt, West Virgin OF: Bryce Madron, Oklahoma OF: Nolan Schubart, Oklahoma OF: Porter Brown, Texas DH: Janson Reeder, Kansas	iia* State*
Innings Runs Allowed Earned Runs Walks Allowed Strikeouts Hits Allowed Doubles Allowed Triples Allowed Homers Allowed Wild Pitches	11, vs. Bryant, 2/16 11, vs. Bryant, 2/16 8, vs. South Florida, 3/1 13, vs. Bryant, 2/16 15, vs. Bryant, 2/16 3, Three Times 1, Three Times 3, at Florida, 3/6 2, at Miami, 2/21	C: Karson Bowen, TCU IF: Kodey Shojinaga, Kansas IF: Kaelen Culpepper, K-State IF: Anthony Silva, TCU IF: Gavin Kash, Texas Tech* IF: JJ Wetherholt, West Virgin OF: Bryce Madron, Oklahoma OF: Nolan Schubart, Oklahoma OF: Porter Brown, Texas DH: Janson Reeder, Kansas UT: Carson Benge, Oklahoma	iia* State*
Innings Runs Allowed Earned Runs Walks Allowed Strikeouts Hits Allowed Doubles Allowed Triples Allowed Homers Allowed Wild Pitches Hit Batters FIELDING	11, vs. Bryant, 2/16 11, vs. Bryant, 2/16 8, vs. South Florida, 3/1 13, vs. Bryant, 2/16 15, vs. Bryant, 2/16 3, Three Times 1, Three Times 3, at Florida, 3/6 2, at Miami, 2/21 3, vs. South Florida, 3/2 30, vs. South Florida, 3/1 12, vs. Samford, 2/24	C: Karson Bowen, TCU IF: Kodey Shojinaga, Kansas IF: Kaelen Culpepper, K-State IF: Anthony Silva, TCU IF: Gavin Kash, Texas Tech* IF: JJ Wetherholt, West Virgir OF: Bryce Madron, Oklahoma OF: Nolan Schubart, Oklahoma OF: Porter Brown, Texas DH: Janson Reeder, Kansas UT: Carson Benge, Oklahoma S SP: Owen Boerema, K-State	iia* State*
Innings Runs Allowed Earned Runs Walks Allowed Strikeouts Hits Allowed Doubles Allowed Triples Allowed Homers Allowed Wild Pitches Hit Batters <b>FIELDING</b> Putouts: Assists: Errors:	11, vs. Bryant, 2/16 11, vs. Bryant, 2/16 8, vs. South Florida, 3/1 13, vs. Bryant, 2/16 15, vs. Bryant, 2/16 3, Three Times 1, Three Times 3, at Florida, 3/6 2, at Miami, 2/21 3, vs. South Florida, 3/2 30, vs. South Florida, 3/1 12, vs. Samford, 2/24 2, vs. South Florida, 3/1	C: Karson Bowen, TCU IF: Kodey Shojinaga, Kansas IF: Kaelen Culpepper, K-State IF: Anthony Silva, TCU IF: Gavin Kash, Texas Tech* IF: JJ Wetherholt, West Virgin OF: Bryce Madron, Oklahoma OF: Nolan Schubart, Oklahoma OF: Porter Brown, Texas DH: Janson Reeder, Kansas UT: Carson Benge, Oklahoma S SP: Owen Boerema, K-State SP: Kole Klecker, TCU*	iia* State*
Innings Runs Allowed Earned Runs Walks Allowed Strikeouts Hits Allowed Doubles Allowed Triples Allowed Homers Allowed Wild Pitches Hit Batters <b>FIELDING</b> Putouts: Assists:	11, vs. Bryant, 2/16 11, vs. Bryant, 2/16 8, vs. South Florida, 3/1 13, vs. Bryant, 2/16 15, vs. Bryant, 2/16 3, Three Times 1, Three Times 3, at Florida, 3/6 2, at Miami, 2/21 3, vs. South Florida, 3/2 30, vs. South Florida, 3/1 12, vs. Samford, 2/24	C: Karson Bowen, TCU IF: Kodey Shojinaga, Kansas IF: Kaelen Culpepper, K-State IF: Anthony Silva, TCU IF: Gavin Kash, Texas Tech* IF: JJ Wetherholt, West Virgir OF: Bryce Madron, Oklahoma OF: Nolan Schubart, Oklahoma OF: Porter Brown, Texas DH: Janson Reeder, Kansas UT: Carson Benge, Oklahoma S SP: Owen Boerema, K-State	iia* State* State

3. Oklahoma State	119
4. Texas Tech	107
5. Kansas State	98
T6. Oklahoma	85
T6. West Virginia	85
8. Kansas	67
9. Houston	56
10. UCF	45
11. Bavlor	36
T12. BYU	21
T12. Cincinnati	21
C: Karson Bowen, TCU	
IF: Kodey Shojinaga, Kansas IF: Kaelen Culpepper, K-State IF: Anthony Silva, TCU IF: Gavin Kash, Texas Tech* IF: JJ Wetherholt, West Virginia OF: Bryce Madron, Oklahoma OF: Nolan Schubart, Oklahoma Si OF: Porter Brown, Texas	
	<ul> <li>4. Texas Tech</li> <li>5. Kansas State</li> <li>T6. Oklahoma</li> <li>T6. West Virginia</li> <li>8. Kansas</li> <li>9. Houston</li> <li>10. UCF</li> <li>11. Baylor</li> <li>T12. BYU</li> <li>T12. Cincinnati</li> </ul> PRESEASON ALL-BIG 12 TEAM

12 Preseason

PNI

**Bold Indicates Program Record** 

## INDIV. SINGLE-GAME HIGHS

BATTING	
At-Bats	6, Lex Boedicker, at FAU, 2/27
Runs Scor	ed 3, Six Times
Hits	3, 11 Times
RBI	5, Andrew Brait, vs. Samford, 2/23
	5, Andrew Estrella, vs. Samford, 2/25
Doubles	2, Andrew Sundean, vs. Samford, 2/25
	2, Andrew Williamson, at FAU, 2/27
w, A	ndrew Estrella, vs. South Florida, 3/2
Home Rur	ns 1, Nine Times
Total Base	es 8, Andrew Sundean, vs. Samford, 2/25
Walks	3, Jack Zyska, vs. Samford, 2/23
Strikeouts	3, Matt Prevesk, Two Times
Sac Hits	1, Five Times
Sac Flies	1, Six Times
Stolen Base	
Hit By Pitch	
Caught Ste	ealing 1, Four Times
Runner LC	DB 5, Lex Boedicker, at FAU, 2/27
PITCHING	
IP	5.0, Ben Vespi, Two Times

IP	5.0, Ben Vespi, Two Times
5.0	D, Cade Boxrucker, at FAU, 2/27
Runs Allowed	4, Tyler Nesbitt, vs. Samford, 2/24
	Josh Fernald, at FAU, 2/27
Earned Runs	4, Tyler Nesbitt, vs. Samford, 2/24
Walks Allowed	4, Dom Stagliano, vs. USF, 3/3
Ks	6, Vespi, Boxrucker, Nesbitt
Hits Allowed	5, Vespi, Boxrucker, Nesbitt
2Bs Allowed	3, Ben Vespi, Two Times
3Bs Allowed	1, Kramer, Hartley, Nesbitt
HRs Allowed	1, 10 Times
Wild Pitches	1, Seven Times
Hit Batters	2, Tyler Nesbitt, vs. USF, 3/2

#### Preseason Pitcher of the Year Lebarron Johnson Jr., Texas

Preseason Player of the Year

JJ Wetherholt, West Virginia\*

RP: Tyson Neighbors, K-State\*

RP: Ben Abeldt, TCU

Preseason Newcomer of the Year Peyton Tolle, TCU

Preseason Freshman of the Year Will Gasparino, Texas

\*- unanimous selection

## 2024 AUARDS

**BIG 12 PITCHER OF THE WEEK** 

**BIG 12 PLAYER OF THE WEEK** 

#### PRESEASON

Kyle Kramer -NCBWA Preseason Stopper Watch List Andrew Sundean -

D1Baseball Top 50 Catcher (#25) Najer Victor - D1Baseball Top 50 Reliever (#19) Najer Victor -

NCBWA Preseason Stopper Watch List

IN-SEASON

#### BIG 12

POST-SEASON

## 2024 NCAA TEAM RANKINGS

то	P 75		
STATISTIC	NCAA	Big 12	VALUE
WHIP	8	1	1.07
Strikeout-to-Walk Ration	10	2	3.56
Walks Allowed Per 9 Innings	10	1	2.79
Fielding Percentage	14	1	.985
Hits Allowed Per 9 Innings	16	2	6.83
WL Pct	T-18	2	.900
Batting Average	23	4	.325
Shutouts	T-28	2	1
Scoring	59	6	8.4
Double Plays Per Game	64	3	0.90
ERA	67	7	4.34
On-Base Percentage	70	8	.414
Doubles Per Game	72	5	2.20
Double Plays	74	5	9
	P 125		
Strikeouts Per 9 Innings	76	7	9.9
Sacrifice Bunts	80	5	5
Slugging Percentage	81	8	.478
Sacrifice Flies	82	8	6
Hits	113	10	112
Triples	122	10	2

AS OF FEB. 16, 2024

# 2024 NCAA PLAYER RANKINGS

	TOP 100			
PLAYER	STATISTIC	NCAA	Big 12	VALUE
Chase Centala	Saves	3	1	4
Mikey Kluska	Triples	11	1	2
Andrew Estrella	RBIs Per Game	14	2	1.80
Mikey Kluska	Triples Per Game	21	1	0.20
Dominic Castellano	WHIP	27	2	0.68
Dominic Castellano	Hits Allowed Per 9	9 44	3	4.35
Andrew Estrella	RBIs	44	4	18
Andrew Estrella	Slugging %	50	3	.857
Jack Zyska	Sac Flies	54	6	2
Andrew Estrella	Doubles Per Game	e 63	5	0.50
Matt Prevesk	Hits Per Game	64	6	1.70
Mikey Kluska	Sac Bunts	72	3	2
Dominic Castellano	ERA	100	7	1.74
Mikey Kulska	Sac Bunts Per Gm	85	4	0.20
Andrew Estrella	HRs Per Game	92	3	0.40
Andrew Estrella	Doubles	97	9	5

## THE LAST TIME.

#### A UCF BATTER HAD

Leadoff Home Run Two-Home Run Game Back-to-Back Home Runs Three-Home Run Game Back-to-Back-to-Back Home Runs Grand Slam Grand Slam in Back-to-Back Games Inside the Park HR Pinch Hit Home Run Pinch Hit Grand Slam Walk-Off Home Run Walk-Off Hit Walk-Off Sac Fly Walk-Off BB Walk-Off WP Walk-Off FC Walk-Off Error Five-Hit Game Six-Hit Game Four-Double Game Two-Triple Game Three-Triple Game **Five-Run Game** Six-Run Game Five-RBI Game Six-RBI Game Seven-RBI Game Eight-RBI Game Hit for the Cvcle Stole Three Bases Stole Four Bases Stole Home Home Run in 3-Straight Games Home Run in 4-Straight Games Hit by Pitch Twice in One Inning

#### A UCF PITCHER HAD

A Complete Game At Home On Road By a Freshman Consecutive Complete Games

Combined Shutout

A Shutout At Home On Road Bv a Freshman Consecutive Shutouts

10 Innings Pitched 10-Strikeout Game 11-Strikeout Game 12-Strikeout Game 13-Strikeout Game 14-Strikeout Game 15-Strikeout Game 17-Strikeout Game 5 HBP in a Game Solo No-Hitter Combined No-Hitter One-Hitter Combined One-Hitter

Two-Hitter (7 inn.) Two-Hitter (9 inn.) Three-Hitter

Drew Faurot, at Tulane, 5/7/23 Nick Romano, at Cincinnati, 5/14/23 Lex Boedicker, vs. UNF, 5/2/23 Ben McCabe, vs. Siena, 2/17/23 Andrew Estrella, vs. Samford, 2/25/24 Andrew Estrella, vs. Samford, 2/24-25/24 Blaine Schulte, vs. Monmouth, Game 2, 3/1/03 Pablo Ruiz, vs. Siena, 2/18/22 Brody Wofford, vs. Chicago State, 3/17/18 Tom Josten, vs. Georgia Southern, 3/3/23 Lex Boedicker, RBI 1B vs. South Florida, 3/1/24 Max Wood, vs. Tulane, 5/18/18 Tom Josten, vs. Stetson, 4/18/23 Dylan Moore, vs. #9 Louisville, Game 2, 4/17/14 David Phrathep, vs. LIU Brooklyn, 3/11/16 E3F, Matt Cedarburg, vs. Wichita State, 5/18/23 Ben McCabe, vs. Stetson, 4/18/23 Tommy Williams, at Bethune-Cookman, 3/17/15 Shane Brown, at Tulane, 5/22/10 Drake Wade, vs. Wagner, 3/17/04 Wayne Gardner, vs. Florida Memorial, 1979 Matthew Mika, vs. Siena, 2/20/16 D.J. Hicks, at UAB, 4/24/09 Andrew Estrella, vs. Samford, 2/25/24 Tom Josten, vs. UNF, 3/7/23 Lex Boedicker, vs. UNF. 5/2/23 Ben McCabe, at FAU, 2/20/21 Tommy Williams, vs. Fairfield, 3/13/15 Gephry Pena, vs. UNCG, 3/20/22 Ray Alejo, at Houston, 5/6/18 Matthew Mika, vs. Florida, 2/27/19 Andrew Estrella, vs. Samford/Samford/FAU, 2/24-27/24 Andrew Estrella vs. Samford (2)/FAU/USF, , 2/24-3/1/24 Ronnie Richardson vs. UMass, 3/9/12

Connor Staine, vs. UNF, Game 2 (7 inn.), 3/11/22 Jordan Spicer, vs. Memphis (AAC) 5/24/19 Cre Finfrock, vs. USF, 5/2/15 3. Zach Rodgers, at Cincinnati, 4/4/14 vs. UConn, 4/12/14, at Tulane, 4/18/15 Dom Stagliano, 4.2 IP: Kyle Kramer, 1.2 IP: Chase Centala, 2.2 IP, vs. South Florida, 3/3/24

Connor Staine, vs. UNF. Game 2 (7 inn.), 3/11/22 Zach Rodgers, at Tulane, 4/18/15 Mitch Houck, at South Florida, 4/4/06 3, Kyle Bono, vs. Gardner-Webb, Game 1, 3/13/04 at Campbell, Game 1, 3/20/04, vs. Stetson, Game 2, 3/27/04 Jason Arnold, vs. FAU, 3/18/01 Hunter Patteson, at UNF, 3/13/22 Cameron Leiter, at Cincinnati, 5/13/23 Ruddy Gomez, vs. Dartmouth, 3/17/23 Mitch Houck, vs. Wagner, 3/17/08 Colton Gordon, at Troy, 3/26/21 Matt Fox, at Campbell, 3/19/04 Tim Bascom, vs. Siena, 3/5/05 6, Mitch Houck, vs. #5 Missouri, 2/25/08 Pete MacLaughlin, vs. Columbia, 4/1973 Mitch Houck, 7.0 IP and Austin Hudson, 2.0 IP, vs. Wagner, 3/17/08 Darren Newlin, vs. Belmont, Game 2, 4/17/04 Najer Victor, 3 IP; Dominic Castellano, 2.2 IP; Kyle Kramer, 1.1 IP; Zach Chappell, 1 IP; Zack Austin, 1 IP, at Bethune-Cookman, 2/28/23 Connor Staine, vs. UNF, Game 2, 3/11/22 Tim Bascom, vs. East Carolina, 4/7/06 Robby Howell, vs. Jacksonville, 3/17/17

#### UCF AS A TEAM Matthew Mika, vs. Bethune-Cookman, 4/23/19 Shut Out an Opponent

At Home 4-0, vs. South Florida, 4/3/22 On Road 9-0 at Bethune-Cookman 2/28/23 At Neutral Site 12-0. vs. USF. 5/26/17 1-0, vs. #2 Ole Miss (12 inn.), 3/5/22 Shut Out a Ranked Opponent Back-to-Back Shutouts 5-0 & 4-0, vs. South Florida, 4/1/22-4/3/22 Scored 20 Runs in a Game At Home 22, vs. Siena, 2/17/23 On Road 20, at Cincinnati, 4/10/21 Scored 10+ Runs in an Inning 10, 1st inn., at Memphis, 4/10/22 20+ Hits in a Game 22, vs. Siena, 2/17/23 5+ Home Runs in a Game 8, vs. UNF, 5/2/23 (Program Record) 4 Home Runs in an Inning 7th inn., vs. Marshall, 5/21/11 Hit for the Home Run Cycle vs. Chicago State, 3/18/18 Drew 10+ Walks 10, FAMU, 3/9/22 Left 15 Runners on Base at Florida Atlantic, 2/27/24 Left 16 Runners on Base at UNF, 3/21/23 vs. Monmouth (16 inn.), 3/9/08 Left 19 Runners on Base Stranded 20+ Opp. Runners on Base 22, at #12 ECU (12 inn.), 4/7/23 Turned a Triple Play Justin Weiss, P to Dwayne Bailey, 2B to Kiko Vazquez, 1B, at Stetson, 3/27/07 Hit Into a Triple Play Mike Cohan, RF to Corey Blair, 1B to Kevin Murray, 3B, vs. Siena, 3/8/00 Longest Winning Streak 29 Games, 3/8-4/21/95 Won Against a Ranked Opponent vs. #21 Florida State, 3/15/23 At Home On the road at #4 Florida, 3/6/24 7-6. #11 Maryland, 2/21/15 At Neutral Site Lost to a Ranked Opponent at #12 ECU, 4/7/23 Defeated a No. 1 Ranked Opponent at #1 Ole Miss, 2/27/21 Swept a No. 1 Ranked Opponent vs. #1 Florida, 3/6-7/18 Swept a Ranked Opponent On the Road, 3 Games at #8 Auburn, 2/21-23/20 At Home, 3 Games vs. #30 Houston, 4/26-28/13 Swept by a Ranked Opponent, 3 Games at #12 ECU, 4/6-7/23 Swept a Conference Opponent At Home, 3 Games vs. USF, 4/1-3/22 On the Road, 3 Games at Wichita State, 4/22-24/22 Rallied from an Eight-Run Deficit Down 8-0 - B4, Won 10-9, vs. Wagner, 3/3/18 Rallied from a Nine-Run Deficit Down 9-0 - B8, Won 10-9 (12 inn.), vs. Campbell, 4/4/03 Down 10 - B4, Won 13-12, vs. Stetson, 4/21/09

Rallied from a 10-Run Deficit Committed Six or More Errors

#### EJECTION

Greg Lovelady, at ECU, 4/7/23 Head Coach Assistant Coach Kevin Schnall, vs. Marshall, 4/21/13 Tyler Osik, at Wichita State, 4/20/19 Plaver A UCF OPPONENT Shut Out UCE 2-0. at Ohio State. 5/9/23 Shut Out UCF in Two-Straight Games #24 Miami, Jacksonville, 3/6-3/8/13 Hit a Pinch-Hit HR Boris Pena, vs. Bethune-Cookman, 5/16/23 Hit a Grand Slam Caleb Pendleton (2), at FAU, 2/20/21 Stole Home Justin Murray, vs. Houston, 4/30/23 Rich Patrylo, vs. Miami, 1973 Threw a No-Hitter Threw a One-Hitter Randy Beam (7 inn.), vs. Florida Atlantic, Game 1, 4/19/03 Threw a Combined One-Hitter Three pitchers, at #6 Rice, 4/22/07 Hit Three HR in a Game Jamie Bruno, vs. Tulane, 4/11/09 Garrett Cannizaro, at Tulane, 5/20/10 Hit an Inside-the-Park HR Hit for The Cycle Andrew Garner, vs. Tulane, 5/11/13 Five-Hit Game Marc Bourgeois, #20 Southern Miss, 4/2/11 Scored 10 Runs in an Inning 10, vs. Troy, 3/11/23 Anthony Kay, vs. UConn, 4/11/15 Threw a Complete Game Bret Neilan, vs. Stetson, 2/23/21 Threw a Shutout Had 10+ Strikeouts 12, Ethan Brown, vs. USF, 3/31/23 Had 15+ Strikeouts 16. Jon Duplantier, at Rice, 3/6/15 Walk-Off Home Run Jakob Runnels, 3-Run, at North Florida, 3/21/23 Walk-Off Wild Pitch at UConn, 4/8/18


6. vs. UAB. 4/6/12

#### IVIDUAL SINGLE-GAME PROGRAM RECORDS

BATTING		PITCHING
At-Bats	8, (2 times) last Eric Kallstrom, vs. Monmouth (16 inn.), 3/9/08	Innings
Runs Scored	6, D.J. Hicks, at UAB, 4/24/09	Hits
Hits	6, (2 times) last Tommy Williams, at Bethune-Cookman, 3/17/15	Runs
Doubles	4, (3 times) last Shane Brown, at Tulane, 5/21/10	Earned Runs
Triples	3, Wayne Gardner, vs. Florida Memorial, 4/14/79	Walks
Home Runs	3, (6 times) last Lex Boedicker, vs. UNF, 5/9/23	Strikeouts
RBI	8, (3 times) last Ben McCabe, at FAU, 2/20/21	Wild Pitches
Total Bases	14, Ben McCabe, vs. Siena, 2/17/23	Hit By Pitch
Walks	5, Vince Zawaski, vs. SIU-Edwardsville, 3/29/86	Pickoffs
Strikeouts	5, (2 times) last Rylan Thomas, at USF, 4/8/17	Balks
Stolen Bases	6, (2 times) last Tony Marilla, at West Virginia, 3/18/93	
Hit By Pitch	3, (5 times) last Andrew Sundean, at Wichita State, 4/23/22	
Sacrifice Hits	2, (36 times) last Kam Gellinger, at USF, 5/14/15	
Grand Slams	1, (40 times) last Andrew Estrella, vs. Samford, 2/25/24	

Innings	17.0, Tommy Foy, vs. Rollins, 4/29/82
Hits	13, (7 times) last Owen Dew, vs. ECU, 5/15/10
Runs	11, (4 times) last Austin Hudson, at ECU, 3/20/09
Earned Runs	9, (2 times) last Jules Van Lunduyt, vs. Stetson, Game 2, 4/10/93
Walks	8, Chris Matulis, at Rice, 4/12/13
Strikeouts	18, (3 times) last Jay Scott, vs. Bradley, 3/15/88
Wild Pitches	6, Caleb Graham, at LSU, 3/1/09
Hit By Pitch	6, Mitch Houck, vs. Missouri, 2/25/08
Pickoffs	5, Tim Riegert, vs. Rider, 2/24/96
Balks	2, (5 times) last Kyle Sweat, vs. UAB (10 inn.), 5/9/08

## Knights HEAD COACH



## QUICK FACTS

#### THE ULTIMATE HOMECOMING

Wallace began his coaching career at UCF as assistant coach in 2004 following his four-year playing career as a Knight (2000-2003).

In June 2023, Wallace became the first-ever UCF graduate to be named head coach of the Knights baseball team. The Orlando native makes his return to UCF for the 2024 season in his first head coaching role.

#### HOMETOWN HERO

Wallace's outlook on recruiting means starting with Orlando and bringing hometown kids home to UCF.

## 39 RICH WALLACE

"THIS IS HOME. To start my career here and to, hopefully, finish my career here has been my goal for 20-plus years in this. Everything I did was to get back here somehow, some way and lead this baseball program. I'm just grateful to have a chance."

Rich Wallace, an Orlando native and former UCF baseball player and Knight assistant coach, brings two decades of experience as a Division I baseball coach with him in his return to Orlando as UCF's seventh head baseball coach. His first season as UCF head coach will be in 2024 as the Knights for the first time compete in the Big 12 Conference.

Wallace spent the 2023 season as assistant head coach and recruiting coordinator at Florida State. He previously coached at Notre Dame (2020-22), Jacksonville (2018-19), Creighton (2015-17), High Point (2009-14) and UCF (2004-08). Wallace helped teams at UCF in 2004, Jacksonville in 2018 and Notre Dame in 2021 and 2022 to NCAA Championship appearances.

A 2004 UCF graduate, Wallace becomes the first alumnus to be named head coach of an NCAA-sponsored men's sport at UCF since 1988. He played four seasons of baseball for the Knights from 2000-03, helping those teams reach the NCAA Championship in 2000, 2001 and 2002. As a freshman, he led UCF with a .380 batting average and .529 on-base percentage. He played a key role as UCF won the ASUN regular season in 2000-02 and the ASUN conference tournament in 2001 and 2002. Wallace helped the 2001 UCF squad win a school-record 51 games.

His combined NCAA Championship experience includes three times as a UCF player and four times as an assistant coach (two Super Regional appearances and one College World Series berth).

Wallace spent four seasons working with head coach Link Jarrett at Notre Dame (2020-22) and Florida State (2023). In South Bend, he served as recruiting coordinator and third-base coach while also working with Irish hitters and catchers. He oversaw defensive alignments, managed opposing pitcher video scouting reports, helped coordinate baserunning instruction and assisted with game management during his tenure in South Bend. His role in Tallahassee also featured the recruiting coordinator assignment.

Under Wallace's guidance, Notre Dame led the Atlantic Coast Conference and ranked in the top 15 nationally in fielding percentage in both 2021 and 2022. Notre Dame threw out more than 35 percent of attempted base stealers, while Irish runners finished in the top four in the league in stolen bases each season.

In Wallace's three years at Notre Dame the Irish were 86-32 (.729), second-best winning percentage in the country over that span. Notre Dame's 44-21 (.677) three-year ACC record was the best in the league, and the Irish won the conference's regular-season title (their first ACC crown) by 4.5 games in 2021. Notre Dame finished 41-17 in 2022 (most wins for the Irish since 2006) and set a single-season home run record with 79.

Wallace helped guide the Irish to back-to-back NCAA Super Regionals (first time at Notre Dame) and the 2022 College World Series in the third trip to Omaha in program history. In 2021, first baseman Niko Kavadas became a first-team All-American - Notre Dame's first since 2002 - and set the school record with 22 home runs (second in the ACC and third in the nation).

At Notre Dame, Wallace coached two All-Americans, three All-ACC selections and 14 players were named to the All-ACC Academic Team. Throughout his career Wallace's teams have produced 53 Major League Baseball draft selections and coached more than 60 all-conference performers.

He spent the 2018-19 seasons back in his home state as associate head coach and recruiting coordinator at Jacksonville under head coach Chris Hayes. In 2018 Wallace and the Dolphins finished 40-21 and reached the NCAA Championship as a two seed, highest in program history. That season, the Dolphins led the ASUN in batting average, on-base percentage, runs scored and fielding percentage.

Wallace was the recruiting coordinator at Creighton (2015-17 under head coach Ed Servais) and High Point (2009-14 under head coach Craig Cozart). He was named the Big East Recruiter of the Year by D1Baseball in 2016 at Creighton. At High Point he helped bring in consecutive nationally ranked recruiting classes for the first time in school history.

Wallace began his coaching career at UCF (2004-08 under head coach Jay Bergman), coaching the catchers and outfielders while coordinating the camps. UCF won the ASUN regular-season title in 2004 and reached the NCAA Championship.

He remains in UCF's top 10 in single-season on-base percentage (.529 in 2000) and career hit by pitch (46). Wallace in 2000 was an honorable mention Collegiate Baseball Freshman All-American and a third-team All-ASUN selection as a designated hitter. In his four seasons with the Knights, UCF won a combined 166 games (51-14 in 2001, 43-19 in 2000, 41-22 in 2002), including a combined 67-17 mark in ASUN play in 2000-02.

After his playing career as a 6-1, 220-pound infielder with the Knights concluded, Wallace earned his degree in 2004 from UCF's College of Undergraduate Studies with a major in interdisciplinary studies and a minor in criminal justice. He graduated from Bishop Moore High School in Orlando.

## THE WALLACE FILE

Hometown: Orlando, Fla.	Coaching History:				All-Time Coaching Record: 9-1	
Alma Mater: UCF (2004)	2004 UCF	Assistant	47-18	Regional	Record at UCF: 9-1	
Major: Interdisciplinary Studies (Minor in Criminal Justice)	2005 UCF	Assistant	42-18			
Birthday: Oct. 4	2006 UCF	Assistant	23-33		Winning Seasons:	
Hired as Head Coach at UCF: June 2023	2007 UCF	Assistant	27-32		Conference Championships:	
Playing Career: UCF (2000-03)	2008 UCF	Assistant	31-27		NCAA Tournament Appearances:	
Coaching Career: UCF (2004-08, Assistant), High Point	2009 High Point	Assistant	21-32		College World Series Appearances:	
(2009-14, Assistant), Creighton (2015-17, Recruiting	2010 High Point	Assistant	31-29			
Coordinator), Jacksonville (2018-19, Associate Head Coach),	2011 High Point	Assistant	24-32		Milestones:	
Notre Dame (2020-2022, Recruiting Coordinator), Florida	2012 High Point	Assistant	28-31		1st Win: Feb. 16, 2024 vs. Bryant, 12-11 (Opening	g Knight)
State (2023, Assistant Head Coach/Recruiting Coordinator),	2013 High Point	Assistant	29-29		1st Conference Title:	
UCF (2024-Pres., Head Coach)	2014 High Point	Assistant	33-22		1st NCAA Regional Appearance:	
	2015 Creighton	Recruiting Coord.	32-19		1st NCAA Super Regional Appearance:	
Career Honors:	2016 Creighton	Recruiting Coord.	38-17		1st College World Series Appearance:	
- College World Series: Notre Dame (2022)	2017 Creighton	Recruiting Coord.	24-25			
- NCAA Super Regionals: Notre Dame (2021)	2018 Jacksonville	Associate HC	40-21	Regional	All-Time Coaching Record vs. Conferences:	
- NCAA Regionals: UCF (2000, 2001, 2002, 2004),	2019 Jacksonville	Associate HC	32-27		America East: 1-0	ASUN: 0-0
Jacksonville (2018), Florida State (2023)	2020 Notre Dame	Recruiting Coord.	11-2	Covid-19	ACC: 1-0	SWAC: 0-0
- Conference Regular Season Champions: ASUN (2004)	2021 Notre Dame	Recruiting Coord.	34-13	Supers	SoCon: 3-0	MAC: 0-0
- 2016 Big East Recruiter of the Year (D1Baseball)	2022 Notre Dame	Recruiting Coord.	41-17	CWS	AAC: 3-1	
- Nationally-Ranked Recruiting Classes: High Point	2023 Florida State	e Assistant HC	34-25	Regional	SEC: 1-0	
	2024 UCF	Head Coach	9-1		Big 12: 0-0	

## Knights COACHING STAFF

## 0 NORBERTO LOPEZ

#### ASSISTANT COACH / RECRUITING COORDINATOR FIRST YEAR

Norberto Lopez joined UCF baseball in June 2023 as assistant coach and recruiting coordinator.

Prior to UCF, Lopez began working with the Miami baseball program prior to the 2016 season, working with the Canes' hitters and catchers, and adding responsibilities as recruiting coordinator after the 2018 campaign. Miami made NCAA Championship

appearances in five of his seasons in Coral Gables, including each of the last three years after an ACC regular-season crown and CWS appearance in 2016. The Canes played host to NCAA regionals in both 2022 and 2023.

The 2019 season marked the first with Lopez as Miami's hitting coach and the Canes responded with an ACC-best 85 home runs. First baseman Alex Toral smashed a conference-leading 24 home runs that ranked third in the nation.

Among his star pupils is catcher Adrian Del Castillo, selected in the second round of the 2021 MLB Draft by the Arizona Diamondbacks. In 2016, junior catcher Zack Collins became the first Hurricane in program history to win the Johnny Bench Award as the nation's top collegiate catcher and was selected No. 10 overall by the Chicago White Sox in the 2016 MLB draft.

From Hialeah, Florida, Lopez played collegiately at Broward College (Davie Florida) and Nova Southeastern (Fort Lauderdale, Florida). Drafted by the Los Angeles Angels of Anaheim in 1999, he spent three years in the organization. He served on the Texas-Pan American coaching staff from 2009-15 and was promoted to associate head coach prior to the 2015 season. Lopez was an assistant coach for Florida Atlantic where he helped the Owls compile a .341 batting average with 93 home runs in 2007 - and a .321 batting average with 99 home runs in 2008.

Lopez spent two years at Broward Community College from 2004-06 when he led the team to a third-place finish at the 2006 NJCAA World Series.

Lopez graduated from Nova Southeastern University with a bachelor's degree in business administration in 1999. In 2006, he earned a master's in exceptional student education from Nova Southeastern.

## TED TOM ASSISTANT COACH SEVENTH YEAR

Ted Tom begins his seventh year in the program as an Assistant Coach. Currently, he works with the outfielders and baserunners while assisting with recruiting and hitting.

9

In 2023, Tom led an offense that set multiple UCF program records, including belting 109 home runs to shatter the American Athletic Conference record from 2019, finishing the season nationally ranked No. 11 in home runs and No. 14 in home runs per game (1.85). For

the second consecutive year, three Knights hit above .319, tying the most in a single season over the last ten years. Tom saw Ben McCabe through his highest offensive production in his five seasons as a Knight, getting tabbed an All-American by Collegiate Baseball and the NCBWA. Two hitters were named to the AAC All-Conference First Team in McCabe and Andrew Sundean, and Drew Faurot was a unanimous selection to the all-conference freshman team.

The 2022 season saw the Knights offense led the AAC in hitting during the conference season. Freshman Andrew Sundean was named a Collegiate Baseball Freshman All-American and Second Team All-AAC after hitting .348 for the season. Senior Gephry Pena finished his career with a Second Team All-AAC nod after hitting .329 and stealing 24 bases. Sophomore Alex Freeland was drafted in the third round by the Los Angeles Dodgers.

Prior to arriving in Orlando, Tom spent three seasons at fellow American Athletic Conference member Cincinnati. He joined the Bearcats as the director of baseball operations in 2015, covering the day-to-day operations, video, and scouting for one season. In 2016, Tom was promoted to assistant coach and remained in that role for his final two years at Cincinnati.

Tom joined UC after seven seasons as the head coach at his alma mater Shawnee State University, where he compiled a record of 203-193. Tom was named 2010 Conference Coach of the Year and helped develop two Conference Player of the Year selections in catcher Philip Butler (2011) and outfielder Danny Gesick (2010) while pitcher Derek Moore was named an NAIA All-American as a Freshman in 2014. Butler is also the only 2-time NAIA All-American in SSU history.

Tom graduated from Shawnee State with a degree in Sport Management with minors in business and sport coaching in 2004 and having been a redshirt member of the 2000 team that finished fifth in the NAIA World Series.

## 20 DREW THOMAS PITCHING COACH

FIRST YEAR Drew Thomas joined the UCF baseball staff in June 2023 as the pitching coach.

Thomas spent 16 years with Coastal Carolina--including a 2016 College World Series title--then worked as pitching coach for Brewers affiliate Wisconsin Timber Rattlers of the Midwest League in 2023 after a season in the same role with the franchise's Carolina Mudcats team in the Carolina League in 2022.



In addition to the 2016 CWS crown, Thomas' Coastal Carolina coaching resume includes 11 NCAA Championship regional appearances, three super regionals, nine conference regular-season championships and nine conference championship tournament titles.

His pitching staffs finished among the NCAA top 40 in ERA eight times, including three top-10 finishes (10th in 2009, eighth in 2010, third in 2012). Coastal ranked among the NCAA top 15 in fewest hits allowed per nine innings four times (12th in 2009 and 2011, seventh in 2010, eighth in 2012). His teams led the conference in ERA six times (2007, 2009, 2010, 2011, 2012, 2016), strikeouts seven times (2009, 2010, 2011, 2013, 2016, 2018, 2019) and saves five times (2008, 2009, 2012, 2013, 2016).

His work helped produce 13 Major League Baseball draft picks, including current Major Leaguer Keith Hessler, fifth-rounder Pete Andrelczyk, fifth-rounder Cody Wheeler, second-rounder Anthony Meo, fourth-rounder Josh Conway, 10th rounder Anthony Veneziano and third-rounder Zach McCambley.

Thomas came to Coastal Carolina from IMG Academy in Bradenton, Florida, where he had worked since 2003.

Thomas pitched in the San Diego Padres organization in 1998-99 and played for the Canton Crocodiles of the Frontier League in 1999-2000. He was the 2000 Frontier League Relief Pitcher of the Year, a Frontier League All-Star and a second-team Baseball America All-Independent team member.

Thomas graduated from Illinois State University, where he earned a degree in history.

## MORGAN DEPEW DIRECTOR OF BASEBALL OPERATIONS FIRST YEAR

DePew enters his first year as Director of Baseball Operations at UCF. He comes to Orlando after making stops as an assitant coach at Jacksonville, St. Johns River State, Saint Leo, and Lee University.



The past three seasons, DePew was an assistant coach and recruiting coordinator

at St. Johns River State College in Palatka, Florida (2021-2023). During his time in Palatka, he helped the Vikings compile a combined a 103-69 record, which included a 46-19 clip in 2023, and a trip to the 2023 NJCAA DII Baseball World Series.

DePew previously spent two years as a volunteer assistant at Jacksonville University (2019 and 2020) where he helped the Dolphins to a 32-27 record in 2019 and a 9-9 mark during the Covid-shortened 2020 campaign. Prior to his time at Jacksonville, he served as the outfield coach at Saint Leo University for the 2018 season in Saint Leo, Florida, where he also assisted with hitting and base running.

Before his time in Sunshine State, DePew spent the summer of 2017 as an assistant coach with the La Crosse Loggers of the Northwoods League and the 2016 summer as an assistant for the Dubois Country Bombers in 2016. DePew held his first collegiate coaching position as a graduate assistant at Lee University in Cleveland, Tennessee, in 2017.

A four-year collegiate athlete, DePew played two years at Illinois Central College before finishing his college career at Saint Joseph's College.

DePew earned a bachelor's in sport management from Saint Joseph's in 2016 and an MBA from Lee University in 2017.





# Knights PITCHING STAFF

U.S.F.	4 CADE BOXRUCKER
	RHP   6-2   225   R/R   Sr.   West Chester, Ohio   Badin HS/Campbell
	SEASON HIGHSCAREER HIGHSIP: 5.0, at Florida Atlantic, 2/27IP: 5.2, vs. at Winthrop, 5/7/22SO: 6, at Florida Atlantic, 2/27SO: 11, vs. High Point, 4/22/23
ORLOI	Prior to UCF       - Tabbed 2021 Big South Preseason Freshman of the Year by Perfect Game.         - Transferred to UCF after playing three seasons at Campbell (2021-2023).       - Tabbed 2021 Big South Preseason Freshman of the Year by Perfect Game.         - Compiled a 6-3 career record and a 6.56 ERA. Struck out 110 batters over 93.1 innings of work while limiting opposing batters to a .264 average.       - Helped the Camels win three straight Big South Conference titles (both regular season and tournament) as well as three consecutive NCAA Regional appearances.         - Posted a perfect 4-0 record in 2022 and followed that up by going 2-1 with two saves, a 4.50 ERA, 56 strikeouts over 42 innings while limiting batters to a .194 average in 2023.       - While at Badin HS, went a perfect 11-0 on the mound while limiting opponents to just a .119 batting average.         - Named the Big South Relief Pitcher of the Week on April 17, 2023.       - His brother, Cody Boxrucker, played football at Valparaiso.
	SEASON RESULTS
Date Opponent Feb 21 at Miami Feb 27 at Florida Atlan Mar 06 at Florida Totals	GS       IP       H       R       ER       BB       SO       2B       3B       HR       WP       BK       HBP       IBB       Score       W-L       Sv       ERA       NP         *       2.0       5       3       3       2       2       2       0       0       0       0       4-3       0-0       0       13.50       55         tic       *       5.0       2       1       1       0       6       1       0       0       1       0       0       11.6       1-0       0       5.14       69         *       2.1       4       3       3       0       2       0       0       1       0       0       1.16       1-0       0       6.75       48         3       9.1       11       7       7       2       10       3       0       1       1       0       1       0       24-15       1-0       0       6.75       -
<u>Year</u> 2021* 2022* 2023* 2024 TOTAL	*Stats for violating for the second state in the second state
Utro Control	8 CHASE CENTALA RHP   6-1   205   R/R   Sr.   Tampa, Fla.   Sickles HS/Florida
Y.	SEASON HIGHSCAREER HIGHSIP: 2.2, vs. South Florida, 3/3IP: 6.0, at USF, 5/7/22SO: 3, vs. South Florida, 3/2SO: 6, 2 times, last vs. Houston, 4/29/23
	Junior (2023) West 2.3 with a saw while striking out 77 and welking just 17 better our 77 0
DEL-	<ul> <li>Went 2-2 with a save while striking out 37 and walking just 13 batters over 33.0 innings of work</li> <li>Struck out a season-high 6 batters in 3.2 innings, only allowing one hit and one earned run against Houston (4/29)</li> <li>Went a season-long 5.0 innings against Georgia Southern (3/5)</li> <li>Prior to UCF</li> <li>Allowed only one extra base hit across 55 batters as a freshman at Florida</li> <li>Went a season-long 5.0 innings against Georgia Southern (3/5)</li> </ul>
the state	Sophomore (2022) - Threw combined 12-inning shutout (5), with Connor Staine, vs. #2 Ole Miss on 3/5/22 - Coll9 All-State Second Team selection at Sickles - Career 18-4 record with 1.92 ERA in 138.1 IP at Sickles
	SEASON RESULTS
Date     Opponent       Feb 16     BRYANT       Feb 21     at Miami       Feb 24     SAMFORD       Mar 01     SOUTH FLORI       Mar 03     SOUTH FLORI       Totals     Totals	GS       IP       H       R       ER       BB       SO       2B       3B       HR       WP       BK       HBP       IBB       Score       W-L       Sv       ERA       NP         1.0       0       0       0       1       0       0       0       0       0       12-11       0-0       1       0.00       10         0.2       1       0       0       0       0       0       0       0       4.3       0-0       2       0.00       9         1.0       0       0       0       1       0       0       0       0       0       4.3       0-0       2       0.00       9         1.0       0       0       0       1       0       0       0       0       0       9       6       0-0       3       0.00       8         DA       2.0       0       0       1       3       0       0       0       0       1       3       0.00       23       10       3       0.00       23       10       24       0.00       4       0.00       4       0.00       -         0       7.1
<u>Year</u> 2021*	CAREER STATS       *Stats from previous team/school         era       w-l       app       qs       cq       sho       sho       2b       3b       hr       bf       bavq       wp       hbp       bk       sfa       sha         2.13       2-0       7       1       0       0       12.2       10       3       3       7       9       1       0       0       55       .213       1       0       0       1       0

Year	era	W-I	app	gs	cg	sno	SV	IP	n	ſ	er	aa	SO	20	3D	nr	TC	bavg	wp	nop	DK	sta	sna
2021*	2.13	2-0	7	1	0	0/0	0	12.2	10	3	3	7	9	1	0	0	55	.213	1	0	0	1	0
2022	4.85	2-3	23	3	0	0/4	2	52.0	58	35	28	17	56	10	2	6	235	.283	5	9	0	0	4
2023	5.45	2-2	17	3	0	0/0	1	33.0	39	32	20	13	37	3	0	6	157	.285	5	4	1	0	3
2024	0.00	1-0	5	0	0	0/1	4	7.1	1	0	0	2	7	0	0	0	23	.048	0	0	0	0	0
TOTAL	4.37	7-5	52	7	0	0/5	7	105.0	108	70	51	39	109	14	2	12	470	.263	11	13	1	1	7

# Knights PITCHING STAFF

	Knights PITCHING STAFF
UL2	<b>10 CAMERON CRAIN</b> LHP   6-3   200   R/L   R-Sr.   Lee's Summit, Mo.   Lee's Summit West HS/Johnson County C
	SEASON HIGHSCAREER HIGHSIP: 0.1, vs. South Florida, 3/2IP: 4.0, 3 times, last at UNF, 5/3/22SO: 1, vs. South Florida, 3/2SO: 6, vs. FAMU, 3/9/22
	<ul> <li><u>R-Junior (2023)</u> <ul> <li>Went a perfect 1-0 over 18 appearances and 23.0 innings pitched</li> <li>Led the team by limiting opposing hitters to just a .175 average off of him</li> <li>Recorded nine scoreless outings on the year</li> </ul> </li> <li><u>R-Sophomore (2022)</u> <ul> <li>Recorded the third-lowest ERA on the team with a 3.38 clip</li> <li>Also struck out 50 in 45.1 innings while limiting opposing hitters to a .219 average</li> <li>Had 6 strikeouts against Florida A&amp;M on 3/9/2022</li> <li>Threw 4 hitless innings against North Florida on 5/3/2022</li> </ul> </li> </ul>
	SEASON RESULTS
Date Opponent	#10 Crain, Cameron - 1 appearance (All games) GS IP H R ER BB SQ 2B 3B HR WP BK HBP IBB Score W-L SV ERA NP
Mar 02 SOUTH FLOF Totals	RIDA         0.1         0         1         1         1         0         0         0         0         0         5-7         0-0         0         27.00         9           0         0.1         0         1         1         1         0         0         0         0         5-7         0-0         0         27.00         9           0         0.1         0         1         1         1         0         0         0         0         5-7         0-0         0         27.00         9
Year 2022 2023 2024 TOTAL	CAREER STATS         era       w-l       app       qs       cq       sho       sv       ip       h       r       er       bb       so       2b       3b       hr       bf       bavg       wp       hbs       sfa       sha         3.38       2-3       22       10       0       0/2       0       45.1       35       17       17       30       50       7       0       3       194       .219       4       1       0       2       1         6.65       1-0       18       2       0       0/0       0       23.0       14       19       17       27       25       3       0       4       115       .175       2       5       2       2       1         27.00       0-0       1       0       0       0       1       1       1       1       0       0       2       .000       0 <td< th=""></td<>
	SEASON HIGHSCAREER HIGHSIP: SO:IP: 9.0, vs. Oklahoma, 6/5/22 SO: , vs. Tennessee, 5/29/22
	Prior to UCF       - Compiled a 2-1 career record with a 6.63 ERA and a struck out 14 batters over 19       - Limited opposing batters to a .224 average during his freshman year in 2022         - Initied opposing batters to a .224 average during his freshman year in 2022       - Three-year letterwinner under head coach Carm Mazza at American Heritage         - Limited opposing batters to a .224 average during his freshman year in 2022       - Three-year letterwinner under head coach Carm Mazza at American Heritage         - Earned 2022 NCAA Gainesville Regional All-Tournament Team accolades after entering with the bases loaded against No. 9 Oklahoma and tossing 9.0 innings of stellar relief in which he struck out four and allowed just two runs on five hits en route to earning the victory       - Went 7-3 with a 1.06 ERA, 81 strikeouts and limited opponents to a .167 opposing batting average as a senior in 59.1 innings
	<u>SEASON RESULTS</u>
Year	CAREER STATS         *Stats from previous team/scho           era w-l         app         gs         cg         sho         sip         h         r         erb         so         2b         3b         hr         bf         bavg         wp         bb         sk         sfa         sha
<u> </u>	and win dep go by one of the time of the set of one of the bary we have by Sta Sta

Year	era	W-	app	gs	cg	sho	SV	ip	h	r	er	bb	SO	2b	3b	hr	bf	bavg	wp	hbp	bk	sfa	sha
2022*	5.00	2-1	6	1	0	0/0	0	18.0	15	15	10	9	13	2	1	2	78	.224	3	1	0	1	0
2023*	36.00	0-0	1	0	0	0/0	0	1.0	3	4	4	1	1	1	0	1	7	.600	0	0	0	1	0
TOTAL*	6.63	2-1	7	1	0	0/0	0	19.0	18	19	14	10	14	3	1	3	85	.250	3	1	0	2	0

	И АТПИТО ПТОПП													
	Knights PITCHING STAFF													
ULF -	14 TYLER NESBITT													
Carlos De	RHP   6-3   200   R/R   R-Jr.   LaBelle, Fla.   LaBelle HS/Florida													
	SEASON HIGHS													
	IP: 4.2, vs. Samford, 2/24       IP: - 5.0 vs. Florida Atlantic, 3/8/23         SO: 6, vs. South Florida, 3/2       SO: - 8, vs. FAMU, 3/4/20													
AL® NOD	Prior to UCF oppoents to a .273 batting clip in 2023													
	<ul> <li>Played four years for the Florida Gators from 2020-2023</li> <li>Holds a career 4-3 collegiate record and a 3.25 ERA</li> <li>Tabbed a 2020 Freshman All-American (Collegiate Baseball) after going 1-0 with a</li> <li>On the SEC Academic Honor Roll in 2022 and 2023</li> </ul>													
	perfect 0.00 ERA over 11.2 innings of work during the COVID-shortened 2020 season - Missed 2021 with an injury - Threw four no-hitters and struck out 92 batters over 50 innings in high school - Went 8-1 with a 1.26 ERA in high school													
	- Went 2-3 with a 4.59 ERA and struck out 29 while limiting opponents to a .230 - Named to the Florida Region All-High School Senior First Team (Perfect Game)													
	atting average in 2022       - Tabbed a 2019 Fort Myers News-Press All-Area First Team as a senior         Followed that up by going 1-0 with a 2.96 ERA and striking out 21 while holding       - Earned Second Team Senior Preseason All-America (Perfect Game) honors													
a start and a start a st	SEASON RESULTS													
Date Opponent Feb 24 SAMFORD	GS IP H R ER BB SO 2B 3B HR WP BK HBP IBB Score W-L Sv ERA NP * 4.2 5 4 4 1 4 1 0 1 1 0 1 0 9-6 0-0 0 7.71 69													
Mar 02 SOUTH FLORII Totals	DA * 4.0 4 3 3 0 6 1 1 0 1 0 2 0 5-7 0 0 7.27 70 2 8.2 9 7 7 1 10 2 1 1 2 0 3 0 14-13 0 0 7.27 -													
	CAREER STATS *Stats from previous team/school													
Year 2020*	era w-l app gs cg sho sv ip h r er bb so 2b 3b hr bf bavg wp hbp bk sfa sha 0.00 1-0 5 1 0 0/0 0 11.2 7 0 0 3 17 1 0 0 47 .167 1 1 0 0 1													
2022* 2023*	4.59       2-3       20       2       0       0/0       0       33.1       29       17       14       29       3       0       6       143       .230       2       1       1       1         2.96       1-0       11       3       0       0/1       0       24.1       27       17       8       10       21       6       0       2       118       .273       3       6       0       1       2													
2024	7.27 0-0 2 2 0 0/0 0 8.2 9 7 7 1 10 2 1 1 38 .273 2 3 0 1 0													
TOTAL	3.69 4-3 38 8 0 0/1 0 78.0 72 41 32 28 77 12 1 9 346 .240 8 11 1 3 4													
The second secon	15 ZACK BENNETT													
12 D	RHP   6-5   225   R/R   R-So.   Port Orange, Fla.   Spruce Creek HS													
	SEASON HIGHS     CAREER HIGHS       IP: -     IP: 3, 3 times, last vs. USF, 5/30/21													
	SO: - SO: 6, at Cincinatti, 4/10/21													
	R-Sophomore (2023) season													
	- Did not see any action due to injury - Collected 40 strikeouts in 2021, including a career-high six at Cincinnati (4/10)													
	Sophomore (2022)         Prior to UCF           - Took a redshirt year due to injury         - Named to 2019 First Team All-Area by The News-Journal and named Team Pitcher of													
TR	took a redshirt year due to hijury     the Year by his teammates     As a junior in biob school be issued just two wolks in 46 inpings, striking out 59													

Freshman (2021) - His 22 appearances as a freshman was the second most by a UCF freshman in a - His 22 appearances as a freshman was the second most by a UCF freshman in a - As a junior in high school he issued just two walks in 46 innings, striking out 58

#### SEASON RESULTS

							<u>(</u>	CARE	ER S	STA	٢S												
Year	era	W-	app	gs	cg	sho	SV	ip	h	r	er	bb	SO	2b	3b	hr	bf	bavg	wp	hbp	bk	sfa	sha
2021	5.45	2-2	22	0	0	0/1	1	36.1	37	32	22	18	40	5	0	5	176	.248	2	8	0	1	0
TOTAL	5.45	2-2	22	0	0	0/1	1	36.1	37	32	22	18	40	5	0	5	176	.248	2	8	0	1	0



## 16 DOM STAGLIANO

RHP | 6-2 | 185 | R/R | Jr. | Boynton Beach, Fla. | Palm Beach Gardens HS/Stetson

#### SEASON HIGHS

IP: 4.2, vs. South Florida, 3/3 SO: 5, 2 times, last vs. South Florida, 3/3

#### **CAREER HIGHS**

IP: 7.0, 2 times, last vs. Florida State, 3/14/23 SO: 9, 2 times, last vs. Wichita State, 5/19/23

- Ranked sixth in the ASUN in ERA with a 3.21 clip

- Ranked second on the team with 18 appearances, three starts, as a freshman

#### Sophomore (2023)

- Named AAC Pitcher of the Week (Feb. 21) and earned AAC Honor Roll (March 20) - Threw a career-high 9 strikeouts in 4.1 innings against Memphis (4/16) and matched that mark against Wichita State (5/19)

runs (3/14) – Tied career-long 7.0 IP against No. 21 Florida State, allowing only 5 hits and 2 earned runs (3/14)

#### Prior to College

- Played two years at Palm Beach Gardens High School and two at Olympic Heights High

Freshman at Stetson (2022)

- Collegiate Baseball Freshman All-American and ASUN All-Freshman selections

## - Named a Perfect Game first team All-American in 2021

- Posted a 10-5 record with one save and a 1.71 ERA over two seasons at Palm Beach Gardens, recording 114 strikeouts

7																					
Feb 21	Opponent at Miami SAMFORD			GS	IP 2.2 2.0	H R 1 0 1 1	<u>SE</u> ER 0	BB 2 0	SO 3 5	2B 2B 0 0	3B 0 0	HR 0 1	WP 1 0	BK 0 0	HBP 0 0	0 4	-3	₩-L 0-0 0-0	Sv O	ERA 0.00 1.93	NP 63 31
Mar 03 Totals	SOUTH FLOR	IDA		*	<u>4.2</u> 9.1	1 0 3 1	0 1	4	5 13	0	0	0 1	0	0	1	0 1	-0	<u>0-0</u> 0-0	0	0.96	78
<u>Year</u> 2022* 2023		era 3.21 6.54	w-  5-0 4-5	арр 18 19	gs 3 8	cg sho 0 0/0 0 0/0	 	53.1 64.2	h <b>49</b>	<mark>STA</mark> ۲ 21 54	<u>TS</u> er 19 47	bb 12 17		2b 11 17		2 222 8 297	bavg .240 .294	from p wp 3 5	nreviou hbp 3 6		/school f <u>a sha</u> 1 2 1 4
2024 TOTAL		0.96 4.74	0-0 9-5	3 40	1 12	0 0/1 0 0/1	0 2	9.1 127.1	3 131	1 76	1 67	6 35	13 138	0 28	0 3 1	1 39 1 558	.094 .259	1 9	1 10	0 0	0 0 2 6
TOTAL	-										07	55	150	20	5 1	1 550	.233	3	10	0	2 0
U	<b>T</b>		7			Y H/						6						10	_		
TZ	5 3	-			·	0   R/	RII	≺-Jr	.   A	tlai	nta,		•			lanta	a HS	/Ca	mpt	pell	
	2	IP:	2.0, v	s. Sam	ford,		′27					IP	: 3.0,	vs. G	ardne				ntic, 2	/27/2	4
	RHP   6-3   200   R/R   R-Jr.   Atlanta, Ga.   North Atlanta HS/Campbell         SEASON HIGHS         IP: 2.0, vs. Samford, 2/23         SO: 3, vs. Florida Atlantic, 2/27         Prior to UCF         Spent three years at Campbell and played both baseball and football for the Campbell football team in 2020 and 2021         Played quarterback for the Campbell football team in 2020 and 2021         Played quarterback for the Campbell football team in 2020 and 2021         Played quarterback for the Campbell football team in 2020 and 2021         Played parterback in 2023         Went 0-0 with a 4.20 ERA while striking out 16 batters over 15.0 innings of work on the mound in 2023         Limited opponents to just a .212 batting average and tossed a total of 7.0 scoreless outings in 2023         A s a quarterback in 2021, earned Big South Offensive Player of the Week honors as a senior and honorable mention All accolades         - Tabbed the MVP of the 2018 Georgia Junior Elite Classic															d honorable ance ing his time ïeld					
Date	Opponent			GS	ID	H R		EASC BB	DN R SO	ESU 2B	J <b>LTS</b> 3B	HR	WP	, BK	HBP	IBB So	core	W-L	Sv	ER	A NP
Feb 23 Feb 27	SAMFORD at Florida Atla SOUTH FLOF	intic <u>RIDA</u>		0	1.0 2.0 <u>1.0</u> 4.0	1 2 2 1 <u>1 0</u> 4 3	2	1 0 1 2	1 3 1 5	0 1 0 1	1 0 0	0 1 0 1	-	0	0 0 0	0 1	8-3 1-6 5-7 1-16	0-0 0-0 0-0 0-0	0 0 0 0	18.00 9.00 <u>6.7</u> 6.7	) 21 ) 35
							ſ	CARE	ER	STA <sup>.</sup>	<u>TS</u>					*5	Stats fro	om pre	vious t	eam/so	chool
<u>Year</u> 2023*		era 4.20		app 11		cg sho 0 0/0	sv 0	ip 15.0	h 11	r 7	er 7	bb <b>8</b>	so 2 16	2b 3t <b>3 (</b>	<u>o hr</u> D 1	bf 62		wp hl		< sfa 1 0	sha 1
2023^ 2024 TOTAL		6.75		11 3 14	0 0 0	0 0/0 0 0/0 0 0/0	0 0 0	4.0 19.0	11 4 15	7 3 10	7 3 10	8 2 10	5 21	3 ( 1 <sup>-</sup> 4 <sup>-</sup>	1 1	62 19 81	.212 .250 .221	1 0 1	•	) 1	0 1

					Ķ	Inig	錔 F	PITC	IING	5 ST	AF.	F							
	The second	19	JO	SH	F	R	NA	<b>LD</b>											
-	25 3	RHP	6-2	200	)   F	₹/R	Fr	.   Liv	e Oa	ak, F	-la.	Cc	lum	nbia	HS				
		IP: 0.2,	at Florid t Florida	da Atla			7				IP: (		t Flor	ida At	lantic, 2 antic, 2/				
	<ul> <li>Prior to UCF</li> <li>Prepped at Columbia High School in Lake City, Fla. where he played baseball for the Fighting Tigers</li> <li>Tabbed the Player of the Year by both the Gainesville Sun and the Lake City Reporter</li> <li>A two-time All-Area honoree and a 5A Florida Baseball Player of the Year runner-up</li> <li>Went 9-0 with a 0.56 ERA, 86 strikeouts while limiting opponents to a .117 opposing batting average over 50 innings of work during his senior year</li> <li>Helped his high school team to a pair of FHSAA State Final Four appearances (2022,</li> </ul>																		
					#19 F			<b>SON</b>			All ga	imes)							
Date Feb 27 Totals	Opponent at Florida Atlan	<u>ntic</u>	GS O	0.2 0.2	H 2 2	R 4 4	ER E 0	BB SO 0 1 0 1	2B 0 0	3B 0 0	HR 1	WP 0 0	BK H 0	HBP IB 1 1	B Score 0 11-6 0 11-6	₩-∟ 0-0 0-0	Sv 0 0	ERA 0.00 0.00	NP 23

								CARE	ER	ST/	<u>ATS</u>												
Year	era	w-l	app	gs	сg	sho	SV	ip	h	r	er	bb	SO	2b	3b	hr	bf	bavg	wp	hbp	bk	sfa	sha
2024	0.00	0-0	1	0	0	0/0	0	0.2	2	4	0	0	1	0	0	1	6	.400	0	1	0	0	0
TOTAL	0.00	0-0	1	0	0	0/0	0	0.2	2	4	0	0	1	0	0	1	6	.400	0	1	0	0	0



Date Feb 21 Feb 25 Mar 01 Mar 02 <u>Mar 06</u> Totals

# 21 NAJER VICTOR

	RHP   6-1   195   R/R   Sr.   St. Thomas, U.	S. Virgin Islands   East Ridge HS/FGCU
	SEASON HIGHS IP: 1.1, at Miami, 2/21 SO: 2, at Florida, 3/6	CAREER HIGHS IP: 6.0, vs. Seton Hall, 3/6/22 SO: 10, vs. Cincinnati, 2/20/22
A DA	Junior (2023) - Led the team with a 2.88 ERA and limited opposing batters to just a .218 average - Struck out 50 batters while allowing only 13 walks over 34.1 innings of work - Tossed 14 no-hit innings over seven appearances, including a start at Bethune- Cookman - Struck out a season-high 6 batters in 2.0 perfect innings of relief at South Florida (April 21)	Prior to UCF - Played his freshman and sophomore seasons at FGCU - Sunday starter for the Eagles as a sophomore in 2022 - ASUN Pitcher of the Week (2/21/2022) - Went 4-0 with 2.89 ERA and 44 strikeouts in 37.1 innings pitched in 2022 - Picked up a win against Seton Hall, throwing 6.0 perfect innings with six strikeouts - Played his high school ball at East Ridge HS in Clermont, Fla. - Tabbed the District 8A Player of the Year (2019)

ERA 0.00 0.00 4.91 7.71 7.71

					<u>SE</u>	ASC	DN R	ESUI	LTS								
Opponent <b>at Miami</b>	GS	⊮ 1.1	H 0	R 0	er 0	BB <b>0</b>	SO 0	2B <b>0</b>	3B <b>0</b>	HR 0	WP 0	вк <b>0</b>	HBP 1	IBB 0	Score <b>4-3</b>	₩-L <b>0-0</b>	Sv O
SAMFORD		1.0	0	0	0	0	0	0	0	0	0	0	1	0	12-2	0-0	0
SOUTH FLORIDA		0.2	0	0	0	2	0	0	0	0	0	0	0	0	3-2	0-0	0
SOUTH FLORIDA		0.2	1	2	2	1	1	0	0	0	0	0	0	0	5-7	0-1	0
at Florida		1.0	1	2	2	1	2	0	0	1	0	0	0	0	9-6	0-1	0
	0	4.2	2	4	4	4	3	0	0	1	0	0	2	0	33-20	0-1	0

							C		ER S	STA	TS							*Stats f	rom p	orevio	us tea	am/sc	hool
Year	era	W-	app	gs	сg	sho	SV	ip	h	r	er	bb	SO	2b	3b	hr	bf	bavg	wp	hbp	bk	sfa	sha
2021*	7.78	0-0	15	1	0	0/0	1	19.2	32	23	17	16	25	3	0	0	104	.376	5	0	0	2	1
2022*	2.89	4-0	10	8	0	0/0	0	37.1	26	17	12	15	44	3	0	5	150	.198	3	1	1	1	2
2023	2.88	3-1	23	1	0	0/1	1	34.1	27	15	11	13	50	9	2	3	138	.218	5	0	1	1	0
2024	7.71	0-1	5	0	0	0/0	0	4.2	2	4	4	4	3	0	0	1	21	.143	0	2	0	1	0
TOTAL	4.12	7-2	53	10	0	0/1	2	96.0	87	59	44	48	122	15	2	9	413	.246	13	3	2	5	3

## Knights PITCHING STAFF

#### SPENCER BAUER 23

## RHP | 6-2 | 235 | R/R | R-Sr. | Manasquan, N.J. | Manasquan HS/Elon

#### **SEASON HIGHS**

Prior to UCF

IP: 1.0, at Florida Atlantic, 2/27 SO: 1, at Florida Atlantic, 2/27

- Pitched four years at Elon before transferring to UCF

## Personal

**CAREER HIGHS** 

IP: 7.0, at UNCW, 4/3/21

0 5 142 .227

> 10 380

9 .500

- Father, Ed Rossy, played collegiate baseball at Connecticut

- National Honor Society member and high-honor roll student

- Favorite baseball memory is winning a regional championship at home

.253

7

24 1

**CAREER HIGHS** 

IP: -

SO: -

Personal

- Is working on obtaining a Graduate Certificate in Public Adminiatration at UCF

2 6

0

7

1

12

4 0

2

1

0 0 0

2

SO: 8, Two Times, last vs. East Carolina, 3/27/21

- Compiled a 6-3 collegiate record at Elon with a 4.55 ERA over 83.0 innings of work - His mom, Jackie Bauer, swam at Florida State

- In 2023, went a perfect 3-0 with a 3.48 ERA and struck out 30 batters while limiting

hitters to a .227 average in 16 appearances over 31.0 innings.

- Started his career as primarily a starter in both 2020 and 2021 and transitioned to primarily a reliever in 2022 and 2023

								SE	ASO	NR	ESU	LTS	5												
Date Feb 16	Opponent BRYANT		GS	0	IP 1.0	H Ƴ	R	ER 3	BB	SO	2B 0	3E	ВН	R 1	WP	BK	HBP	IBB	Scor 12-1		₩-L <b>0-0</b>	S	ñ a	ERA 99.00	N₽ 13
Feb 27	at Florida Atlantic				.0	0	0	0	Ő	1	Ő	Č	)	Ó	ŏ	Ő	ŏ	Ő	11-		0-0			27.00	14
<u>Mar 02</u>	SOUTH FLORIDA			<u> </u>	).1	1			0	0	0	0	)	0	0	0		0	5-7	7	0-0			27.00	12
Totals			0	1	.1	4	4	4	0	1	0	C	)	1	0	0	1	0	28-2	24	0-0		0 2	27.00	-
																									ļ
								C	ARE	ER	ѕта	TS						*Sta	ats fro	m pr	eviou	s tear	n/sc	.hool	
	Year	era	W-I	app	gs	cg	sho	SV	ip	h	r	er	bb	SO	2b	3b	hr	bf	bavg	wp	hbp	bk	sfa	sha	
	2020*	4.61	1-1	3	3	0	0/0	0	13.2	9	7	7	11	17	2	0	1	59	.200	1	2	1	0	1	
	2021*	5.68	2-2	9	8	0	0/0	0	31.2	36	22	20	13	31	12	1	3	142	.286	3	2	0	0	1	
2	2022*	4.05	0-0	5	1	0	0/0	0	6.2	5	3	3	5	7	3	0	0	28	.227	1	1	0	0	0	

0

0

0

0/0

0

31.0 27 17 12 13 30

1.1 4 4 4 0 1 0 0 1

84.1



2023\*

2024

#### **.**[•] 27 Е

12

#### RHP | 6-2 | 200 | R/R | R-Fr. | Glen Ellyn, III. | Glenbard West HS

53 46 42 86

81

SEASON HIGHS IP: -

Freshman (2023) Redshirted the 2023 season for the Knights

16 0 0 0/0

3 0 0 0/0

36

#### Prior to UCF

3.48 3-0

27.00 0-0

4 91 6-3

- Attended Glenbard West High School in Glen Ellyn, III.
- Two-year letter winner for baseball, also lettered in football
- Threw 26.2 innings with 40 strikeouts and 20 hits as a senior
- Winning pitcher on the regional championship team

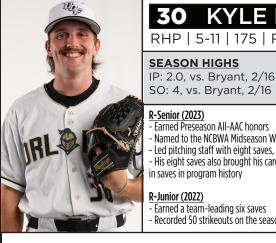
#### SEASON RESULTS

#### **CAREER STATS**

2b 3b hr rbi tb slg% bb hbp so gdp ob% sf sh sb-att fld% avg gp-gs ab h ро

Year

## PITCHING STAFF



#### RHP | 5-11 | 175 | R/R | R-Sr. | St. Petersburg, Fla. | St. Petersburg HS/Rollins College

#### **CAREER HIGHS**

IP: 3.2, at East Carolina, 5/26/23
SO: 5, 2 times, last at Cincinnati, 5/14/23

R-Senior (2023)

30

- Earned Preseason All-AAC honors

#### Named to the NCBWA Midseason Watch List for Stopper of the Year

KYLE KRAM

- Led pitching staff with eight saves, which tied for sixth in single-season saves at UCF - His eight saves also brought his career total to 14, which tied him for sixth all-time

in saves in program history

#### R-Junior (2022)

4.50

3.89 9-6

2-0

**SEASON HIGHS** IP: 4.2, at Florida, 3/6

(5/20) and struck out three

Sophomore (2023)

Freshman (2022)

6 0 0 0/1

56

0 0 0/3

SO: 5, 2 times, last at Florida, 3/6

- Recorded five scoreless outings on the year

- Earned a team-leading six saves

- Recorded 50 strikeouts on the season with just 14 walks over 39.0 innings

IF. J.Z, at Last Carolina, J/20/23	
SO: 5, 2 times, last at Cincinnati,	5/14/23

- Had 14 scoreless outings on the year, which included nine hitless appearances

#### Prior to UCF

- Pitched three seasons at Rollins College

- Compiled a 3-4 record with three saves and a 4.89 ERA during his time at Rollins - Limited opposing batters to a .279 average while striking out 40 batters over 42.1
- innings of work
- Went 2-1 with a save and 20 strikeouts over 18.2 innings while limiting opponents to a .225 average in 2021

.250

.213

1 1 0 0 0

5 14 1 3 5

36

- Tabbed all-conference during his prep days at St. Petersburg High School

Date Feb 16 Feb 21 Feb 24 Mar 01 Mar 03 <u>Mar 06</u> Totals	Opponent BRYANT at Miami SAMFORD SOUTH FLORIDA SOUTH FLORIDA at Florida		GS 0	1.0 1.0 1.2 0.2 1.2 1.0 8.0		$\begin{array}{cccc} + & - & - \\ 4 & 3 \\ 0 & 0 \\ 2 & 1 \\ 1 & 0 \\ 0 & 0 \\ 3 & 4 \\ \end{array}$	3 0 1 0 0 0 0	BB 0 0 2 1 0 3	SO 4 1 2 1 0 2 10	2B 1 0 0 0 0 1	3B 1 0 0 0 0 0	HR 0 0 0 0 0 0	WF 1 0 0 0 0 0 1	) BK C C C C C C C	( HBP ) 0 ) 0 ) 0 ) 0 ) 0 ) 1		) 12 ) 4 ) 9 ) 3 ) 1	-11 -3 -6 -2 -0 -6	W-L 0-0 1-0 1-0 2-0 <u>2-0</u> 2-0	Sv 0 0 0 0 1 1	13 9 7 6 5 4	RA .50 .00 .71 .75 .14 .50 .50	NP 33 12 22 22 23 17
								CARE	EER	STA	TS												
Year	era	W-	app	gs	сg	sho	SV	ip	h	r	er	bb	SO	2b	3b	hr	bf	bavg	wp	hbp	bk	sfa	sha
2022	3.69	1-4	23	0	0	0/1	6	39.0	31	17	16	14	50	9	0	2	167	.217	3	6	1	2	2
2023	3.96	6-2	27	0	0	0/1	8	38.2	27	18	17	16	60	5	0	5	162	.200	1	7	0	1	3

SEASON RESULTS



2024

TOTAL

#### DOMINIC 0

- Picked up his first collegiate win against Bethune-Cookman (2/28), as he tossed 2.2

- Went a season-long 3.2 innings in his first collegiate start against Wichita State

scoreless innings in which he gave up just one hit and struck out three

- Made his UCF debut against Siena striking out two batters (2/19)

1

15

8.0

85.2

LHP | 5-11 | 175 | R/L | Jr. | Tampa, Fla. | Tampa Jesuit HS

8 4 4 3 10

66 39 37

#### **CAREER HIGHS**

1 1 0

15

1 7 365

33 120

IP: 4.2, at Florida, 3/6/24 SO: 5, 2 times, last at Florida, 3/6/24

- Recorded three strikeouts against South Florida on 5/6

#### Prior to UCF

- Attended Tampa Jesuit High School
- Received the Cy Young Award during Senior season at Jesuit
- Earned First Team All-Conference during his Senior season
- Posted a 1.62 ERA to go along with 83 strikeouts in his final high school season
- Favorite baseball memory was throwing a no-hitter
- Favorite baseball movie is Major League

						SE	ASC		ESU	LIS										
Date	Opponent	GS	IP	Н	R	ER	BB	SO	2B	3B	HR	WP	ΒK	HBP	IBB	Score	W-L	Sv	ERA	NP
Feb 25	SAMFORD	*	4.0	2	1	1	1	5	1	0	0	0	0	0	0	12-2	1-0	0	2.25	56
Mar 01	SOUTH FLORIDA		1.2	1	0	0	1	1	0	0	0	0	0	0	0	3-2	1-0	0	1.59	30
Mar 06	at Florida		4.2	2	1	1	0	5	0	0	1	0	0	0	0	9-6	2-0	0	1.74	50
Totals		1	10.1	5	2	2	2	11	1	0	1	0	0	0	0	24-10	2-0	0	1.74	-

							<u>(</u>	CARE	ER	STA	TS												
Year	era	W-	app	gs	сg	sho	SV	ip	h	r	er	bb	SO	2b	3b	hr	bf	bavg	wp	hbp	bk	sfa	sha
2022	8.15	0-0	17	0	0	0/0	0	17.2	23	17	16	9	19	4	1	3	88	.311	4	3	0	1	1
2023	6.48	1-1	16	1	0	0/1	0	25.0	31	20	18	8	29	7	1	2	114	.316	3	6	0	1	1
2024	1.59	1-0	2	1	0	0/0	0	5.2	3	1	1	2	6	1	0	0	20	.176	0	0	0	1	0
TOTAL	6.52	2-1	35	2	0	0/1	0	48.1	57	38	35	19	54	12	2	5	222	.302	7	9	0	3	2

Knights	DTT	ne	сто	33
Nugeros				

U.F.	<b>34 KRIS SOSNOWSKI</b> RHP   6-0   200   R/R   R-So.   Lutz, Fla	a.   Tampa Jesuit HS
	<b>SEASON HIGHS</b> IP: 2.0, vs. South Florida, 3/2 SO: 2, vs. South Florida, 3/2	CAREER HIGHS IP: 2.1, vs. Bethune-Cookman, 5/16/23 SO: 3, vs. UNF, 5/2/23
NL BI	<ul> <li><u>R-Freshman (2023)</u></li> <li>-Made career debut after recovery from Tommy John surgery in Knights' victory over Dartmouth (3/17/23)</li> <li>- Recorded four scoreless outings on the season</li> <li>- Struck out a season-high batters over 2.0 innings of scoreless relief against UNF on May 2</li> <li>- Went a season-long 2.1 innings in an 11-7 victory over Bethune-Cookman on May 16</li> </ul>	Freshman (2022) -Redshirted the 2022 season for the Knights Prior to UCF - Attended Tampa Jesuit High School - Earned the Most Improved Player Award at Tampa Jesuit his senior season - Named to the FACA All-Star Game - Posted a 0.31 ERA with 52 strikeouts in 13 appearances during his senior season
	SEASON RESULTS	

#34 Sosnowski, Kris - 1 appearance (All games)

Date Opponent Mar 02 SOUTH FLORIDA	GS	1₽ 2.0	H 1	R 0	ER 0	BB 0	SO 2	2B 0	3B 0	HR 0	WP 0	BK 0	HBP 0	IBB 0	Score 5-7	W-L 0-0	Sv 0	ERA 0.00	NP 27
Totals	0	2.0		0	0	0	2	0	0	0	0	0	0	0	5-7	0-0	0	0.00	-

							9	CARE	ER S	STA	TS												
Year	era	W-I	app	gs	сg	sho	SV	ip	h	r	er	bb	SO	2b	3b	hr	bf	bavg	wp	hbp	bk	sfa	sha
2023	7.71	0-0	12	0	0	0/0	0	11.2	16	15	10	7	13	4	0	3	59	.333	1	3	0	1	0
2024	0.00	0-0	1	0	0	0/0	0	2.0	1	0	0	0	2	0	0	0	6	.167	0	0	0	0	0
TOTAL	6.59	0-0	13	0	0	0/0	0	13.2	17	15	10	7	15	4	0	3	65	.315	1	3	0	1	0



#### 35 NICK VIEIRA

RHP | 6-6 | 225 | R/R | R-Jr. | Margate, Fla. | Elite Squad Baseball Academy

#### **SEASON HIGHS** IP: 1.0, vs. Samford, 2/23 SO: 1, 2 Times, Last at Florida Atlantic,

R-Sophomore (2023)

- Tossed 3.1 no-hit innings in win against Wichita State, allowin baserunners (5/25)

- Threw career single-game high 7 strikeouts against Wichita State (5/25) - Went career-long 5.2 innings against Troy, not giving up a run and allowing one hit (3/11)

#### Sophomore (2022)

- Missed the 2022 season for the Knights due to injury

, 2/27	CAREER HIGHS IP: 5.2, vs. Troy, 3/11/23 SO: 7, vs. Wichita State, 5/20/23
ing only three total	Freshman (2021) - Appeared in 13 games for the Knights in 2021, third most of the UCF freshmen - Only allowed three earned runs in 16.2 innings of work.

- Accumulated nine strikeouts, with a season-high three against Houston (5/20).

Prior to UCF

- Attended Elite Baseball Squad Academy

Perfect Game No. 50 RHP in the state of Florida, Top 500 Nationally
 Picked up Honorable Mention honors in the 2020 Perfect Game Preseason All-

Region awards for the Florida region

					SE	ASC	ON R	ESU	LTS										
Date Opponent Feb 23 SAMFORD Feb 27 at Florida Atlantic Mar 02 SOUTH FLORIDA Totals	GS O	1.0 0.1 0.2 2.0	H 0 1 1	R 0 0 0	ER 0 0 0	BB 0 0 0	SO 1 1 0 2	2B 0 0 0	3B 0 0 0 0	HR 0 0 0	WP 0 0 0	BK 0 0 0	HBP 0 0 0	IBB 0 0 0	Score 18-3 11-6 5-7 34-16	₩-L 0-0 0-0 0-0 0-0	Sv 0 0 0	ERA 0.00 0.00 0.00 0.00	NP 12 5 10

							<u>(</u>	CARE	ER	STA	TS												
Year	era	w-l	app	gs	cg	sho	SV	ip	h	r	er	bb	SO	2b	3b	hr	bf	bavg	wp	hbp	bk	sfa	sha
2021	1.62	0-0	13	0	0	0/1	0	16.2	14	4	3	13	9	4	1	0	78	.226	1	2	0	1	0
2023	5.86	1-1	17	1	0	0/0	1	27.2	30	20	18	15	32	7	0	5	137	.278	3	11	0	1	2
2024	0.00	0-0	3	0	0	0/0	0	2.0	1	0	0	0	2	0	0	0	6	.200	0	0	0	1	0
TOTAL	4.08	1-1	33	1	0	0/1	1	46.1	45	24	21	28	43	11	1	5	221	.257	4	13	0	3	2

## Knights PITCHING STAFF



## RHP | 6-3 | 190 | R/R | Sr. | Boynton Beach, Fla. | Santaluces/Elev8 Baseball Academy

**CAREER HIGHS** 

IP: 7.0, vs. Tulane, 4/29/22

SO: 8, at USF, 5/6/22

#### SEASON HIGHS

IP: 5.0, 2 Times, last vs. South Florida, 3/1 SO: 6, vs. Bryant, 2/16

37 BEN VESPI

#### Junior (2023)

- Earned Preseason All-AAC honors in 2023

 Went a season-long 5.2 innings in the AAC Tournament against ECU on May 26 and struck out five
 Struck out a season-high six batters twice on the year First career start against Bethune-Cookman, posting longest outing of 4.1 innings (3/8).
First career save against UNF, punching out the final two batters (2/22).
Appeared in 24 games in 2022 out of the bullpen, the most of any freshman and second most on the team.

- Tallied a season-high six strikeouts against ECU (5/29) and South Florida (4/17).

#### Sophomore (2022)

- Tabbed First Team All-AAC in 2022

- Earned AAC Pitcher of the Week, defeating Tulane (4/29), career-high seven innings and career-high seven strikeouts.

#### Personal

- Brother Nick Vespi is a left-handed pitcher for the Baltimore Orioles.

						<u>SE</u>	ASC	<u>N R</u>	ESUL	<u>.TS</u>										
Date Feb 16 Feb 23 <u>Mar 01</u>	Opponent BRYANT SAMFORD SOUTH FLORIDA	GS * *	4.0 5.0 5.0	∃ 5 3 3	R 3 1 2	ER 3 1 2	BB 1 1 2	SO 6 2 3	2B 1 3 3	3B 0 0 0	HR 0 0 0	WP 0 0	BK 0 0 0	HBP 0 1 0	IBB 0 0 1	Score 12-11 18-3 3-2	₩-L 0-0 1-0 1-0	Sv 0 0	ERA 6.75 4.00 3.86	NP 66 86 73
Totals		3	14.0	11	6	6	4	11	7	Ő	Ó	1	Ő	1	1	33-16	1-0	Ő	3.86	-

							(	CARE	ER	STA	TS												
Year	era	W-I	app	gs	сg	sho	SV	ip	h	r	er	bb	SO	2b	3b	hr	bf	bavg	wp	hbp	bk	sfa	sha
2021	2.08	1-1	24	0	0	0/1	1	47.2	38	22	11	20	46	5	0	4	204	.218	0	4	0	2	4
2022	3.56	6-4	25	9	0	0/2	2	65.2	60	33	26	17	66	10	3	9	275	.241	1	5	0	2	2
2023	7.20	2-2	11	6	0	0/0	0	30.0	38	31	24	12	35	6	0	8	141	.311	1	3	0	2	2
2024	3.86	1-0	3	3	0	0/0	0	14.0	11	6	6	4	11	7	0	0	59	.208	1	1	0	0	1
TOTAL	3.83	10-7	63	18	0	0/3	3	157.1	147	92	67	53	158	28	3	21	679	.246	3	13	0	6	9



## 40 TYLER KOZERA

RHP | 6-3 | 215 | R/R | Fr. | Pittsburgh, Pa. | Saint John Neumann HS

SEASON HIGHS

CAREER HIGHS IP: SO:

#### Prior to UCF

SO:

Tabbed both First Team All-Area and a FACA All-Star in 2023

- A St. John Neumann Cy Young Award recipient in 2023
- Helped his high school team make the 2A Final Four in the state tournament
- Favorite MLB team is the San Diego Padres

- Favorite movie is The Benchwarmers

#### SEASON RESULTS

CAREER STATS

## Knights PITCHING STAFF

# 41 JOEY WIMPELBERG

RHP | 6-1 | 185 | R/R | Fr. | Winter Springs, Fla. | Winter Springs HS

SEASON HIGHS	CAREER HIGHS
IP:	IP:
SO:	SO:

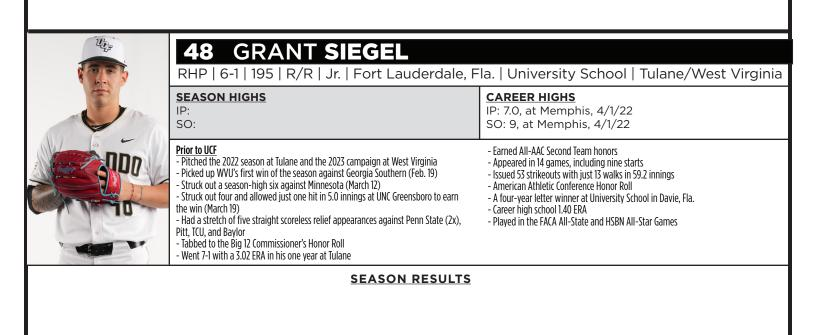
#### Prior to UCF

Up-

- Prepped at Winter Springs High School in nearby Winter Springs, Fla.
- Helped his high school team advance to the state tournament final four in 2023
- Posted a 2.80 ERA in high school
- Has been coming to UCF games since he was a child and always wanted to be a
- Knight. It's a dream come true for him to be playing baseball at UCF

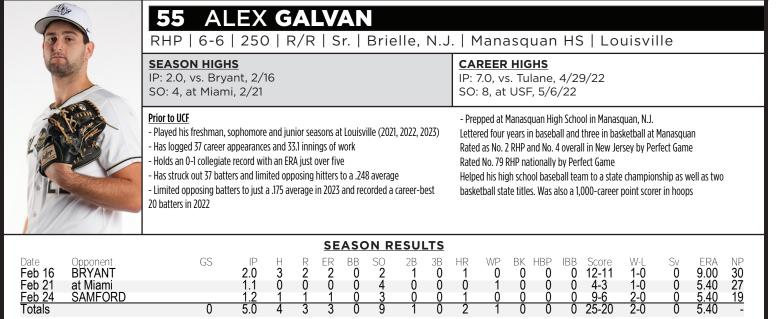
#### SEASON RESULTS

#### CAREER STATS



							/	CARE	ER	STA	TS							*Stat	ts froi	m prev	/ious f	team,	/school
Year	era	W-l	app	gs	сg	sho	SV	ip	h	r	er	bb	SO	2b	3b	hr	bf	bavg	wp	hbp	bk	sfa	sha
2022*	3.02	7-1	14	9	0	0/0	0	59.2	60	26	20	13	53	12	0	4	254	.261	2	6	0	2	3
2023*	5.65	4-3	16	9	0	0/0	0	43.0	45	31	27	17	30	11	0	6	195	.273	0	9	1	1	3
TOTAL	4.12	11-4	30	18	0	0/0	0	102.2	105	57	47	30	83	23	0	10	449	.266	2	15	1	3	6

## Knights PITCHING STAFF-POSITION PLAYERS



							<u>c</u>	<u>ARE</u>	ER S	<u>5TA</u>	<u>TS</u>						-	*Stats f	rom p	previo	us tea	am/so	hool
Year	era	w-l	app	gs	сg	sho	SV	ip	h	r	er	bb	SO	2b	3b	hr	bf	bavg	wp	hbp	bk	sfa	sha
2021*	0.00	0-0	6	0	0	0/0	0	5.0	5	1	0	7	8	0	0	0	25	.294	0	1	0	0	0
2022*	6.35	0-0	16	0	0	0/0	0	17.0	19	12	12	6	20	1	2	4	76	.279	0	1	1	1	0
2023*	6.35	0-1	15	0	0	0/0	0	11.1	7	9	8	12	9	2	0	0	52	.175	4	0	0	0	0
2024	5.40	2-0	3	0	0	0/0	0	5.0	4	3	3	0	9	1	0	2	19	.211	1	0	0	0	0
TOTAL	5.40	2-1	40	0	0	0/0	0	38.1	35	25	23	25	46	4	2	6	172	.243	5	2	1	1	0

UL:	<b>1 AJ NESSLER</b> UTL   5-9   185   L/R   So.   Tampa, F	la.   Tampa Jesuit HS   Pitt
	<b>SEASON HIGHS</b> H: 1, 4 Times, Last at Florida Atlantic, 2/27 2B: 1, vs. Samford, 2/25 3B: - HR: - R: 1, 3 Times, Last vs. Samford, 2/25 RBI: 1, vs. Samford, 2/25 SB: -	<b>CAREER HIGHS</b> H: 3, at Duke, 4/1/23 2B: 1, 5 times, last vs. Samford, 2/25/24 3B: 1, 3 times, last at Duke, 4/1/23 HR: 1, 2 times, last at Kent State, 3/22/23 R: 1, 14 times, last vs. Samford, 2/25/24 RBI: 3, 2 times, last vs. Kent State, 3/22/23 SB: 1, 2 times, last at Youngstown St., 4/4/23
ARL IIIIIIIIIIIIIIIIIIIIIIIIIIIIIIIIIIII	<ul> <li><u>Prior to UCF</u></li> <li>Played his freshman season at Pitt</li> <li>Slashed .293/.407/.455 during his fresham campaign in 27 games played (all starts)</li> <li>Recorded nine extra-base hits with 11 runs scored, 19 walks, 28 RBIs and two stolen bases</li> <li>Had two home runs, three triples, four doubles in 2023</li> <li>Had his freshman campaign cut short due to injury</li> <li>Prepped at Tampa Jesuit HS in Tampa, Fla.</li> <li>Finished his prep career with a .433 batting average and 56 hits, 49 RBIs, 41</li> </ul>	runs scored and seven home runs - Served as a team captain as a senior in 2022 in which he helped guide his team to a state title after batting .420 with 33 hits, 31 RBIs and five homers - His high school team was ranked No. 1 in the country by MaxPreps in 2021 and Perfect Game in 2020 - Member of the 2019 Tampa Jesuit squad that won a state title - Florida Region Second Team selection by Perfect Game - Perfect Game Preseason All-American

	CAR	EER S	TATS
--	-----	-------	------

\*Stats from previous team/school

Year	avg	gp-gs	ab	ŕ	h	2b	3b	hr	rbi	tb	slg%	bb	hbp	SO	gdp	ob%	sf	sh	sb-att	ро	а	е	fld%
2023*	.293	27-27	99	11	29	4	3	2	28	45	.455	19	2	22	1	.407	3	0	2-2	39	2	2	.953
2024	.308	7-5	13	3	4	1	0	0	1	5	.385	3	1	3	0	.471	0	0	0-1	11	0	1	.917
TOTAL	.308	7-5	13	3	4	1	0	0	1	5	.385	3	1	3	0	.471	0	0	0-1	11	0	1	.917
All*	.295	34-32	112	14	33	5	3	2	29	50	.446	22	3	25	1	.414	3	0	2-3	50	2	3	.945

## Knights POSITION PLAYERS

## Z LEV BOE

RL

E.	<b>3 LEX BOEDICKER</b> INF   6-1   225   L/R   Jr.   Lima, Ohio	Bath HS
	SEASON HIGHS H: 3, 3 Times, last vs. South Florida, 3/2 2B: 1, 3 Times, Last at Florida, 3/6 3B: - HR: - R: 3, vs. Samford, 2/25 RBI: 3, vs. Samford, 2/23 SB: 1, 4 Times, last vs. South Florida, 3/2	<b>CAREER HIGHS</b> H: 4, at USF, 5/6/22 2B: 1, 21 times, last at Florida, 3/6/24 3B: 1, 2 times, last at Wichita State, 4/23/22 HR: 3, vs. UNF, 5/2/23 R: 3, 4 times, last vs. Samford, 2/25/24 RBI: 7, vs. UNF, 5/2/23 SB: 1, 9 times, last vs. South Florida, 3/2/24
3	Sophomore (2023)           - His 16 home runs tied for 2nd on the team and 6th in single-season homers in program history           - Tied for the team lead in multi-RBI games with 15           - Held longest hitting streak on the team with 16 games and had an 18-game reached base streak, tied for third           - Tied individual single-game program record with 3 HR against North Florida (5/2) - prior to this, only accomplished 5 times in program history           - Hit the home runs that broke the team single-season record (79) and the team single season record (8 vs. North Florida (5/2) -           - Had 7 RBI against North Florida (5/2) - just one shy of the individual single-game program record	Freshman (2022)         - First career home run against ECU (4/14)         - First multi-RBI game against FAU, recording three (3/29)         - Collected first career RBI against Siena (2/20)         - Career-high four hits at South Florida (5/6)         - Recorded his first collegiate hit, a triple, against Siena (2/18)         Prior to UCF         - Earned four years of varsity letters in baseball and football at Bath High School         - Hit .513 in his senior season, adding three home runs and 30 RBI.         - Awarded district Player of the Year following his senior season.         - Favorite baseball move is the Sandlot 2.

	CAREER STATS																						
Year	avg	gp-gs	ab	r	h	2b	3b	hr	rbi	tb	slg%	bb	hbp	SO	gdp	ob%	sf	sh	sb-att	ро	а	е	fld%
2022	.330	53-51	188	38	62	8	2	2	28	80	.426	20	7	49	4	.414	0	1	2-3	82	7	2	.978
2023	.266	57-55	207	39	55	10	0	16	46	113	.546	21	7	59	3	.352	1	1	3-3	102	3	2	.981
2024	.326	10-10	46	9	15	3	0	0	7	18	.391	3	0	8	1	.367	0	0	4-4	67	5	1	.986
TOTAL	.299	120-116	441	86	132	21	2	18	81	211	.478	44	14	116	8	.380	1	2	9-10	251	15	5	.982

UL <sub>F</sub>	5 MIKEY KLUSKA INF   6-1   190   R/R   Sr.   White Sulphur Spri	ngs, W.Va.   IMG Academy   Richmond/WVU
	SEASON HIGHS H: 2, 3 Times, Last vs. Samford, 2/25 2B: - 3B: 1, 2 Times, Last vs. Samford, 2/24 HR: - R: 2, 2 Times Last at Florida, 3/6 RBI: 3, vs. Samford, 2/23 SB: 1, 2 Times, Last at Florida Atlantic, 2/27	CAREER HIGHS         H: 3, 8 times, last vs. Davidson, 5/20/23         2B: 2, 2 times, last vs. Davidson, 5/20/23         3B: 1, 9 times, last vs. Samford, 2/24/24         HR: 2, vs. Davidson, 5/19/23         R: 2, 13 times, last at Florida, 3/6/24         RBI: 4, 2 times, last vs. Davidson, 5/19/23         SB: 1, 11 times, last vs. Florida Atlantic, 2/27/24
	Prior to UCF - Played his freshman and sophomore seasons at West Virginia and his junior campaign at Richmond - Named to the Big 12 Conference All-Freshman Team in 2021 after hitting .239 with 24 RBIs and 17 runs scored for the Mountaineers that season - Slashed .325/.381/.500 for Richmond in 2023 with five homers, five triples, nine doubles, 35 RBIs, 34 runs scored and six stolen bases while starting all 54 games - Earned Big 12 All-Academic Team honors in 2021 and a member of the Robins School of Business at Richmond in 2023 - Prepped at IMG Academy (Bradenton, Fla.) and Greenbrier East HS (Lewisburg,	W.Va.) -Hit .431 in 2019 to win the IMG Team Batting title that season - Tabbed the IMG Academy Defensive Player of the Year in 2020 - 2020 Rawlings-Perfect Game Senior Preseason All-America High Honorable Mention. - 2019 Preseason Underclassmen All-America High Honorable Mention. - Ranked as the No. 1 shortstop and No. 2 overall prospect in West Virginia by Perfect Game.
	CAREER STATS	*Stats from previous team/school

Year	avg	gp-gs	ab	r	h	2b	3b	hr	rbi	tb	slg%	bb	hbp	SO	gdp	ob%	sf	sh	sb-att	ро	а	e	fld%
2021*	.239	42-41	155	17	37	1	1	4	24	52	.335	14	0	45	3	.298	2	2	1-3	31	92	9	.932
2022*	.213	50-43	141	18	30	7	1	1	21	42	.298	10	3	32	5	.277	1	2	2-3	43	117	5	.970
2023*	.325	54-54	194	34	63	9	5	5	35	97	.500	13	7	48	3	.381	4	4	6-8	73	120	9	.955
2024	.324	10-10	34	9	11	0	2	0	7	15	.441	4	2	8	0	.425	0	2	2-3	10	18	1	.966
TOTAL	.324	10-10	34	9	11	0	2	0	7	15	.441	4	2	8	0	.425	0	2	2-3	10	18	1	.966
All*	.269	156-148	524	78	141	17	9	10	87	206	.393	41	12	133	11	.332	7	10	11-17	157	347	24	.955

## Knights POSITION PLAYERS



T

6 ANDREW ESTRELLA	
INF   6-1   190   R/R   Jr.   Miami, Fla.	Miami Christian   Stetson
SEASON HIGHS	CAREER HIGHS

SEASON HIGHS H: 3, at Florida Atlantic, 2/27 2B: 2, vs. South Florida, 3/2 3B: - HR: 1, Four Times, Last vs. South Florida, 3/1 R: 3, vs. Samford, 2/23 RBI: 5, vs. Samford, 2/25 SB:	CAREER HIGHS H: 3, 5 times, last at Florida Atlantic, 2/27/24 2B: 2, 4 times, last vs. South Florida, 3/1/24 3B: 1, 2 times, last vs. at North Florida, 3/24/23 HR: 1, 14 times, last vs. South Florida, 3/1/24 R: 3, vs. Samford, 2/23/24 RBI: 5, 2 Times, Last vs. Samford, 2/25/24 SB: 3, vs. Sacred Heart, 3/6/22
Sophomore (2023) - Belted out home runs in three straight games (Feb. 24-27) with grand slams in back-to-back days against Samford (Feb. 24 & 25) and a three-run homer at Florida Atlantic on Feb. 27.	- Saw action in 43 games, making 42 starts in 2023 at second base (27) and shortstop (16) - Went a perfect 7-for-7 in stolen bases in 2023 - As a freshman in 2022, played in 39 games and started 35 of those at shortstop
Prior to UCF - Played his freshman and sophomore seasons at Stetson - Slashed .230/.325/420 during his two years at Stetson with 20 doubles, 10 homers, two triples, 51 run scored, 46 RBIs and 13 stolen bases - In 2023, belted out eight home runs along with 11 doubles, a triple, 36 runs scored, 34 RBIs, seven stolen bags, while slashing .247/.361/.493	<ul> <li>Had the second-most doubles on the team in 2022 with nine</li> <li>Prepped at Miami Christian School (Miami, Fla.), John A. Ferguson High School (Miami, Fla.) and Westminster Christian School (Palmetto Bay, Fla.)</li> <li>Primarily played middle infield in high school</li> </ul>

\*Stats from previous team/school

#### CAREER STATS

Year	avg	gp-gs	ab	r	h	2b	3b	hr	rbi	tb	slg%	bb	hbp	SO	gdp	ob%	sf	sh	sb-att	ро	а	е	fld%
2022*	.211	39-35	133	15	28	9	1	2	12	45	.338	11	3	49	1	.282	2	0	6-7	33	90	11	.918
2023*	.247	43-42	150	36	37	11	1	8	34	74	.493	20	8	41	3	.361	2	1	7-7	46	75	9	.931
2024	.371	10-10	35	10	13	5	0	4	18	30	.857	3	0	8	0	.421	0	1	0-0	19	15	2	.944
TOTAL	.371	10-10	35	10	13	5	0	4	18	30	.857	3	0	8	0	.421	0	1	0-0	19	15	2	.944
All*	.245	92-87	318	61	78	25	2	14	64	149	.469	34	11	98	4	.335	4	2	13-14	98	180	22	.927

The	<b>7 COREY ROBINSON</b> OF   5-11   165   R/R   Jr.   Port Orang	ge, Fla.   Spruce Creek HS   Florida
	SEASON HIGHS           H:           2B:           3B:           HR:           R:           RBI:           SB:	CAREER HIGHS H: 3, vs. Siena, 2/17/23 2B: 1, 3 times, last vs. USF, 5/25/23 3B: - HR: 1, vs. FAMU, 3/2/22 R: 2, 2 times, last vs. Siena, 2/17/23 RBI: 3, vs. FAMU, 3/2/22 SB: 1, 7 times, last at Cincinnati, 5/14/23
	Sophomore (2023)         - Had 3 hits opening night with 2 RBI, 2 runs and a stolen base against Siena (2/17)         - Notched 5 stolen bases         - Belted a pinch-hit RBI double, scored a run and walked in the AAC Tournament against South Florida (5/25)         - Compiled a .977 fielding percentage on the year with 42 putouts         Freshman (2022)         - Transferred from Florida	<ul> <li>Recorded his first collegiate hit, RBI and home run while going 2-for-2 with two runs and three RBI against Florida A&amp;M on March 2</li> <li>Posted a 1.000 fielding percentage across three chances in the outfield</li> <li>High School</li> <li>Attended Spruce Creek High School in Port Orange, Fla.</li> <li>2020, 2021 Perfect Game Preseason All-Region First Team</li> <li>Invited to the 2020 Perfect Game National Showcase</li> </ul>
	CAREER STATS	*Stats from previous team/school

								CAF	REE	<u>s st</u>	TATS								*Stats from previous team/school						
Year	avg	gp-gs	ab	r	h	2b	3b	hr	rbi	tb	slg%	bb	hbp	SO	gdp	ob%	sf	sh	sb-att	ро	а	е	fld%		
2022*	.133	21-1	15	9	2	0	0	1	3	5	.333	2	1	8	0	.278	0	0	2-2	3	0	0	1.000		
2023	.200	48-14	70	16	14	3	0	0	4	17	.243	8	3	20	0	.309	0	3	5-6	42	0	1	.977		
2024	.000	4-0	1	0	0	0	0	0	0	0	.000	0	0	1	0	.000	0	0	0-0	1	0	0	1.000		
TOTAL	.197	52-14	71	16	14	3	0	0	4	17	.239	8	3	21	0	.305	0	3	5-6	43	0	1	.977		
All*	.186	73-15	86	25	16	3	0	1	7	22	.256	10	4	29	0	.300	0	3	7-8	46	0	1	.979		

## Kinghts POSITION PLAYERS

## 11 ANDREW WILLIAMSON

OF | 6-0 | 180 | L/L | Fr. | St. Petersburg, Fla. | Northside Christian HS

#### SEASON HIGHS

RBI: 3, at Florida, 3/6

H: 2, 3 Times, Last at Florida Atlantic, 2/27 2B: 2, at Florida Atlantic, 2/27 3B: HR: 1, at Florida, 3/6 R: 3, vs. Samford, 2/25

#### CAREER HIGHS

H: 2, 3 Times, Last vs. Florida Atlantic, 2/27/24
2B: 2, at Florida Atlantic, 2/27/24
3B:
HR: 1, at Florida, 3/6/24
R: 3, vs. Samford, 2/25/24
RBI: 3, at Florida, 3/6/24
SB:

#### Prior to UCF

SB:

Prepped at Northside Christian High School in St. Petersburg, Fla.
Helped his team to District titles in both 2021 and 2023

#### Personal

- His uncle, Sean Rodriguez, played Major League Baseball for 15 seasons (2008-2020) for the Angels, Rays, Pirates, Braves, Philies and Marlins

- His step father also coached in the Major Leagues

- Favorite food is steak

							9	CAR	REEF	s st	<u>ATS</u>												
Year	avg	gp-gs	ab	r	h	2b	3b	hr	rbi	tb	slg%	bb	hbp	SO	gdp	ob%	sf	sh	sb-att	ро	а	е	fld%
2024	.250	9-8 0 8		8 8	8	3		1	-					7	1		1		0-0	14	1	0	1.000
TOTAL	.250	9-8	32	Ø	8	3	0	1	6	14	.438	2	0	1	1	.286	1	0	0-0	14	T	0	1.000



UES

## 13 JACK ZYSKA

OF | 5-11 | 180 | R/R | R-Sr. | Berkely Heights, N.J. | Seton Hall Prep | Notre Dame

11		
3	<b>SEASON HIGHS</b> H: 3, vs. Bryant, 2/16 2B: 1, vs. Bryant, 2/16 3B: - HR: 1, vs. Bryant, 2/16 R: 3, Two Times, last vs. Samford, 2/23 RBI: 2, vs. Bryant, 2/16 SB:	<b>CAREER HIGHS</b> H: 4, vs. Tennessee, 6/11/22 2B: 2, vs. Michigan State, 5/10/22 3B: 1, vs. Northwestern, 4/16/19 HR: 2, vs. Wake Forest, 4/24/22 R: 3, 3 times, last vs. Samford, 2/23/24 RBI: 4, 3 Times, Last vs. Boston College, 5/1/22 SB: 2, 2 times, last vs. Tennessee, 6/12/22
	<ul> <li>Prior to UCF</li> <li>Played five seasons for the Notre Dame Fighting Irish</li> <li>For his career, has recorded 88 hits, 22 doubles, 18 home runs, 63 runs scored, 74 RBIs and 16 stolen bases</li> <li>Had a stellar 2022 campaign in which he slashed .294/.381/.627 with 13 homers, 12 doubles, 34 runs scored, 38 RBIs and seven stolen bases</li> <li>Led the Irish that season in home runs and slugging percentage and finished third on the squad in doubles</li> <li>Helped Notre Dame reach the NCAA Tournament twice (2021, 2022), which included a College World Series run in 2022</li> </ul>	<ul> <li>Prepped at Seton Hall Prep in West Orange, N.J.</li> <li>Hit .364 his senior season</li> <li>Helped Seton Hall Prep to the regular season SEC title and a 24-5 record during his senior year</li> <li>Won the Coaches Award for representation of the team by word and example</li> <li>Competed for the New Jersey 9ers in high school and received 2018 Perfect Game All-American Honorable Mention and 2018 Perfect Game First Team All-Region honors (Northeast)</li> </ul>

							CAF	REE	R S1	TATS							*	Stats fro	m previo	ous tea	am/s	chool
Year	avg gp-gs	ab	r	h	2b	3b	hr	rbi	tb	slg%	bb	hbp	SO	gdp	ob%	sf	sh	sb-att	ро	а	е	fld%
2019*	.211 44-30	114	15	24	6	1	2	21	38	.333	12	1	26	2	.285	3	3	2-3	38	0	3	.927
2020*	.238 7-5	21	3	5	1	0	2	5	12	.571	1	1	1	0	.304	0	0	0-0	4	0	0	1.000
2021*	.189 20-11	37	4	7	1	0	0	0	8	.216	8	0	14	0	.333	0	1	5-5	17	1	1	.947
2022*	.294 45-38	153	34	45	12	0	13	38	96	.627	19	3	44	2	.381	1	0	7-8	29	0	0	1.000
2023*	.146 17-14	48	7	7	2	0	1	10	12	.250	6	1	20	0	.250	1	0	2-2	12	0	0	1.000
2024	.306 10-10	36	11	11	1	0	1	7	15	.417	7	0	7	1	.400	2	0	0-0	21	0	0	1.000
TOTAL	.306 10-10	36	11	11	1	0	1	7	15	.417	7	0	7	1	.400	2	0	0-0	21	0	0	1.000
All*	.242 143-10	8 409	74	99	23	1	19	81	181	.443	53	6	112	5	.333	7	4	16-18	121	1	4	.968

## Knights POSITION PLAYERS

	Rights POSITION PLAY	
UPF -	<b>18 JAXON GOLDBERG</b>	
	INF   6-0   188   S/R   Fr.   Overland	Park, Kan.   Blue Valley North HS
A CONTRACTOR	SEASON HIGHS           H:           2B:           3B:           HR:           R:           RBI:           BB:           SB:	CAREER HIGHS           H:           2B:           3B:           HR:           R:           RBI:           BB:           SB:
	Prior to UCF         - Prepped at Blue Valley North High School in Overland Park, Kansas         - Helped his high school team to a state runner-up finish         - Also lettered in basketball and football in high school         - Earned 6A offensive finalist and All-State honors in football         - Tabbed second team All-State in basketball	Personal - His father, Lonnie Goldberg, played baseball at George Mason and also playe in the minor leagues as well as professionally in Taiwan - His dad is the Vice President of Player Personnel for a Kansas City Royals and former MLB Scout - Was born in Canada and holds dual citizenship
	CAREER STATS	
···· ·	gp-gs ab r h 2b 3b hr rbi tb slg% bb h	hbp so gdp ob% sf sh sb-att po a e fld9 
···· ·	gp-gs ab r h 2b 3b hr rbi tb slg% bb r	
····	gp-gs       ab       r       h       2b       3b       hr       rbi       tb       slg%       bb       h <b>22 COLE RUSSO</b> INF   6-2   210   L/R   Jr.   Tampa, Fla <b>SEASON HIGHS</b> H:       2B:         3B:       HR:         R:       RBI:         SB:       SB: <b>Sophomore (2023)</b> - Posted four multi-hit games and two multi-RBI contests         - Homered in Knights' 8-home run game against North Florida, the program	a.   Tampa Jesuit HS CAREER HIGHS H: 3, 2 times, last vs. Bethune-Cookman, 5/16/23 2B: 1, 10 times, last vs. Bethune-Cookman, 5/16/ 3B: 1, vs. Memphis, 4/14/23 HR: 1, 4 times, last vs. Bethune-Cookman, 5/16/23 RBI: 5, vs. Bethune-Cookman, 5/16/23 SB: -
···· ·	gp-gs ab r h 2b 3b hr rbi tb slg% bb f <b>22 COLE RUSSO</b> INF   6-2   210   L/R   Jr.   Tampa, Fla <b>SEASON HIGHS</b> H: 2B: 3B: HR: R: RBI: SB: <b>Sophomore (2023)</b> - Posted four multi-hit games and two multi-RBI contests	a.   Tampa Jesuit HS CAREER HIGHS H: 3, 2 times, last vs. Bethune-Cookman, 5/16/23 2B: 1, 10 times, last vs. Bethune-Cookman, 5/16/23 B: 1, vs. Memphis, 4/14/23 HR: 1, 4 times, last vs. Bethune-Cookman, 5/16/23 RBI: 5, vs. Bethune-Cookman, 5/16/23 SB: - - Recorded first career hit against Siena on opening night, as well as first RBIs (2/18)

**CAREER STATS** Year avg gp-gs ab h 2b 3b hr rbi tb slg% bb hbp so gdp ob% sf sh sb-att ро а fld% r е 2022 .228 40-22 92 7 21 4 0 2 13 31 .337 3 1 35 0 .258 1 2 0-0 142 7 3 .980 6 30 2023 .253 40-31 99 15 25 6 1 2 14 39 .394 16 4 .385 1 0 0-1 91 53 3 .980 191 22 46 10 TOTAL .241 80-53 4 27 70 .366 19 7 65 4 .329 2 2 0-1 233 60 6 .980 1

## Knights POSITION PLAYERS

Utr	<b>24 BRADEN CALISE</b> INF   6-0   185   R/R   R-So.   Fort Pierce,	Fla.   John Carroll Catholic HS   Louisville
	<b>SEASON HIGHS</b> H: 2B: 3B: HR: R: REI: 1, vs. Bryant, 2/16 SB:	CAREER HIGHS H: 2B: 3B: HR: R: RBI: 1, vs. Bryant, 2/16/24 SB:
DRLANS OF	Prior to UCF         - Attended and played baseball at Louisville in 2022 and 2023         - Helped the Cardinals reach the Super Regionals in 2022         - Redshirted the 2022 campaign         - Prepped at John Carroll Catholic High School in Fort Pierce, Fla.         - Tabbed the 2021 TC Palm All-Area Player of the Year         - Named to the TC Palm All-Area Team from 2018-2021         - Also played football in high school and named a 2020 Class 3A All-State         Football First Team Offense honoree         - Rated the No. 17 shortstop and No. 80 player in Florida by Perfect Game	<b>Personal</b> - His mom played softball at Weber University and his dad played baseball at Warner Southern - Favorite pro sports teams are the LA Lakers, Miami Marlins and Miami Dolphins
	CAREER STATS	

							-	<b>9</b> /11															
Year	avg	gp-gs	ab	r	h	2b	3b	hr	rbi	tb	slg%	bb	hbp	SO	gdp	ob%	sf	sh	sb-att	ро	а	е	fld%
2024	.000	3-0	1	0	0	0	0	0	1	0	.000	1	0	1	0	.333	1	0	0-0	2	3	0	1.000
TOTAL	.000	3-0	1	0	0	0	0	0	1	0	.000	1	0	1	0	.333	1	0	0-0	2	3	0	1.000



A.T.	25 DANNY NERI	
-	C   6-1   195   L/R   Sr.   Macclenny, Fla.	Bishop John J. Snyder HS   Notre Dame
	SEASON HIGHS H: 2, vs. Bryant, 2/16 2B: - 3B: - HR: - R: 1, 4 Times, Last at Florida, 3/6 RBI: 2, at Florida Atlantic, 2/27 SB: -	<b>CAREER HIGHS</b> H: 3, 3 times, last at UAB, 3/5/23 2B: 1, 6 times, last vs. Virginia, 4/23/23 3B: 1, 3 times, last vs. Northwestern, 4/4/23 HR: 1, 6 times, last at Pittsburgh, 4/6/23 R: 3, at Pittsburgh, 4/7/23 RBI: 3, at Pittsburgh 4/6/23 SB: 1, 3 times, last vs. Butler, 3/28/23
	Prior to UCF         - Played his freshman, sophomore and junior seasons at Notre Dame         - Played in 44 games and made 36 starts for the Irish as a junior         - Posted an impressive .994 fielding percentage and threw out 9 would-be base stealers         - Recorded four multi-hit games and six multi-RBI outings         - Played in 26 games and made 17 starts during his sophomore season         - Finished the year with 10 runs, 17 hits, 3 2B, 2 HR, 11 RBI and slashed         .266/.333/.438         - Hit his first career home run in the 8-1 win over Clemson (4/9/22)	<ul> <li>Played in 13 games and made eight starts during his freshman season</li> <li>Finished the season with 3 runs, 6 hits and slashed .261/.346/.261</li> <li>Prepped at Bishop John J. Snyder High School</li> <li>2018 and 2019 Under Armour/Perfect Game Preseason All-American</li> <li>2019 All-Coast First Team</li> <li>2019 Perfect Game Junior National Showcase</li> <li>2019 Defensive MVP</li> <li>2020 High school district player of the year</li> <li>Participated in the 2019-20 Perfect Game National Showcase</li> <li>Graduated from Notre Dame in the fall of 2023</li> </ul>

\*Stats from previous team/school

CAREER STATS

Year	avg	gp-gs	ab	r	h	2b	3b	hr	rbi	tb	slg%	bb	hbp	SO	gdp	ob%	sf	sh	sb-att	ро	а	е	fld%
2021*	.261	13-8	23	3	6	0	0	0	1	6	.261	1	2	4	0	.346	0	0	1-1	60	5	0	1.000
2022*	.266	26-17	64	10	17	3	1	2	11	28	.438	5	2	14	0	.333	1	0	1-1	175	29	1	.995
2023*	.208	44-36	125	18	26	3	2	4	18	45	.360	18	4	36	0	.327	0	3	1-1	317	27	2	.994
2024	.300	8-7	20	5	6	0	0	0	3	6	.300	4	1	5	0	.440	0	0	0-0	53	5	0	1.000
TOTAL	.300	8-7	20	5	6	0	0	0	3	6	.300	4	1	5	0	.440	0	0	0-0	53	5	0	1.000
All*	.237	91-68	232	36	55	6	3	6	33	85	.366	28	9	59	0	.341	1	3	3-3	605	66	3	.996

## hights POSITION PLAYERS

## The <u>Se</u> H: 28 3E Н R R SE 2/100 R-J - Re - Le - Ha - Hi R-Sophomore (2022) - Missed the majority of the season due to injury, returned in the final regular season series against Cincinnati (5/19)

# 26 ANDREW BRAIT

INF   5-8   185   R/R   R-Sr.	Melbourne, Fla.   Viera HS
-------------------------------	----------------------------

<b>SEASON HIGHS</b>	<b>CAREER HIGHS</b>
H: 3, 2 Times, last vs. Samford, 2/23	H: 4, at Clemson, 2/25/23
2B: 1, 2 Times, last at Florida, 3/6	2B: 2, 2 times, last vs. Maryland, 3/24/23
3B:-	3B: 1, 3 times, last vs. Tulane, 5/5/23
HR: 1, vs. Samford, 2/23	HR: 1, 4 times, last vs. Samford, 2/23/24
R: 3, vs. Samford, 2/23	R: 4, 3 times, last at Samford, 2/23/24
RBI: 5, vs. Samford, 2/23	RBI: 5, vs. Samford, 2/23/24
SB: 1, 3 Times, last vs. South Florida, 3/3	SB: 1, 12 times, last vs. South Florida, 3/3/24
<b>R-Junior (2023)</b> - Recorded 19 multi-hit games, four with 3 or more hits - Led the team with 3 triples - Had a team-leading three games with 4 RBI - His first career home run was a go-ahead grand slam vs. Dartmouth (3/18/23) - Was the lone player to start all 59 games on the season	Sophomore (2021) - Appeared in 37 games, starting 36 - Drove in a season-high two RBIs twice, both against Memphis (5/1 and 5/27) Freshman (2020) - Notched his first collegiate RBI on Opening Weekend against Siena (2/15/21)

- Prior to UCF - Ranked nationally No. 500 high school senior (2019) by Perfect Game
- Earned Viera High School MVP
- **CAREER STATS** fld% Year avg gp-gs ab h 2b 3b hr rbi tb slg% bb hbp SO gdp ob% sf sh sb-att ро 2020 .226 15-9 31 5 7 0 3 7 .226 6 11 0 .368 0 2-4 11 21 .970 0 0 1 1 1 2021 .256 37-36 121 19 31 2 0 12 33 .273 15 32 .357 2 2-2 22 75 11 .898 0 5 4 1 2022 4-1 .000 .200 5 0 1 0 0 1 2 .400 1 0 0 1 .286 0 0-0 0 0 0 1 1 2023 59-59 94 10 .938 .286 227 44 65 14 3 3 38 .414 30 9 60 2 .384 5 7 6-7 44 107 2024 .368 10-10 38 11 14 2 0 9 19 .500 9 2 5 0 .500 1 0 3-3 5 20 0 1.000 1 TOTAL .280 125-115 422 79 118 19 3 4 63 155 .367 61 17 108 7 .385 9 9 13-16 82 223 22 .933

The second secon	<b>28 DYLAN KING</b> C   6-2   200   L/R   Jr.   Delray Beach, Fla.	American Heritage Delray   North Carolina
	SEASON HIGHS H: 2B: 3B: HR: R: RBI: SB:	CAREER HIGHS H: 1, 3 times, last vs. lowa (6/4/23) 2B: 1, 2 times, last vs. lowa (6/4/23) 3B: - HR: - R: 1, at Clemson (5/18/23) RBI: 2, vs. lowa (6/4/23) SB: -
	<ul> <li>Prior to UCF</li> <li>Attended the University of North Carolina at Chapel Hill for the 2022 and 2023 seasons</li> <li>Slashed .250/.417/.438 in 2023</li> <li>Played 12 games and made one start for the Tar Heels in 2023</li> <li>Recorded a two-run double in NCAA Regional play against Iowa</li> <li>Didn't see playing time in the 2022 campaign</li> <li>A four-year letter winner at American Heritage Delray</li> <li>2021 Rawlings/Perfect Game Preseason All-Florida Region Second Team</li> <li>2020 and 2019 Rawlings/Perfect Game All-America Underclassman Honorable</li> </ul>	Mention - Participated in the 2020 Perfect Game National Showcase - A two-time All-County performer - Helped American Heritage win three district titles and one regional championship - His father, Brad King, also played baseball at UCF from 1994-1996 (C/OF) - His dad, Brad, was drafted in the 17th Round in 1996 by the Chicago Cubs. He then went on to play 10 years of professional baseball (MiLB and Independent League)

							(	CAF	REEF	<u>s</u>	ATS												
Year	avg	gp-gs	ab	r	h	2b	3b	hr	rbi	tb	slg%	bb	hbp	SO	gdp	ob%	sf	sh	sb-att	ро	а	e	fld%
2023*	.250	12-1	12	1	3	2	0	0	3	5	.417	3	1	2	0	.438	0	0	0-0	26	1	0	1.000
2024	.000	4-0	4	0	0	0	0	0	0	0	.000	0	0	2	0	.000	0	0	0-0	14	0	0	1.000
TOTAL	.000	4-0	4	0	0	0	0	0	0	0	.000	0	0	2	0	.000	0	0	0-0	14	0	0	1.000
All*	.188	16-1	16	1	3	2	0	0	3	5	.313	3	1	4	0	.350	0	0	0-0	40	1	0	1.000

## ights POSITION PLAYERS



#### ANTHONY CALABRO 29

OF | 6-0 | 190 | R/R | R-Sr. | Jacksonville, Fla. | Bishop Kenny | West Georgia/South Georgia St.

#### CAREER HIGHS **SEASON HIGHS** H٠ H٠ 2B: 2B: 3B: 3B: HR: HR: R: R: RBI: RBI: SB: SB: Prior to UCF 4 3Bs) and 99 RBIs. Also played and started all 93 games in his two seasons for - Played the 2022 and 2023 seasons at the University of West Georgia (NCAA the Wolves DII) in Carrollton, Ga., and the 2020 and 2021 campaigns at South Georgia State - Hit .310 as a freshman during the Covid-shortened 2020 season at South College (NJCAA) in Douglas, Ga. Georgia State and followed that up by slashing .323/.431/.594 in 2021 with 14 extra-base knocks, 30 RBIs, 22 runs scored and 10 stolen bases

- A 2023 All-American (Rawlings/ABCA, NCBWA, CCA) and a 2023 First Team All-Region and All-District performer

- Two-time First Team All-Conference performer (2022 & 2023) - Led West Georgia and his conference in 2023 with a .418 bating average. Also belted out 14 HRs, 10 2Bs, 2 3Bs, 57 RBIs and 65 Runs. Slashed .418/.500/.725.

- In his two years at West Georgia, he talllied 43 extra-base hits (22 HRs, 17 2Bs,

\*His prior stats were at Div. II and NJCAA level

- Prepped at Bishop Kenny High School in Jacksonville, Fla.

- A 2019 All-Region selection and a 2019 Offensive MVP

Year	avg	gp-gs	ab	ŕ	h	2b	3b	hr	rbi	tb	slg%	bb	hbp	SO	gdp	ob%	sf	sh	sb-att	ро	а	е	fld%
2024 TOTAL	.000 .000	5-0 5-0							0 0											2 2	-		1.000
TOTAL	.000	5-0	2	U	U	U	0	0	0	0	.000	0	0	2	0	.000	U	0	0-0	2	U	0	1.000

**CAREER STATS** 



#### CARTER WHITE 52

INF | 6-2 | 200 | L/R | Fr. | Naples, Fla. | Saint John Neumann HS

	SEASON HIGHS H:	CAREER HIGHS H:
13	2B: 3B: HR: R: RBI:	2B: 3B: HR: R: RBI:
V MC.	SB:         Prior to UCF         - Prepped at St. John Neumann Catholic High School in Naples Fla.         - Two-time Florida Player of the Year finalist and a two-time offensive player of the year         - Posted a .360-plus batting average over his sophomore, junior and senior seasons         - Helped lead his team to a pair of state appearances         - Helped his team to four consecutive district championships and reach the state finals in both 2021 and 2023         - Selected to the All-Tournament team for each summer tournament and invited	SB: to the East Coast Pro, PG National and Diamond Club - Plans to major in Business at UCF

**CAREER STATS** 

## Knights POSITION PLAYERS



# 42 KEANO SUAREZ C | 5-10 | 205 | R/R | Sr. | Apopka, Fla. | Lake Brantley HS SEASON HIGHS CAREER HIGHS H: 2B: 3B: HR:

#### Junior (2023)

R:

RBI:

SB:

- Played in seven games and went 1-for-9 offensively with a 2B, 2 RBI, 1 run scored

- Favorite baseball memory is winning the 2011 Dixie Youth World Series

SB:

Springs, Fla.

- Favorite MLB team is the New York Yankees - Majoring in Integrated Business at UCF

R: 1, vs. Siena, 2/17/23

RBI: 2, vs. Siena, 2/19/23

- Recorded first hit opening weekend against Siena, driving in two runs for the mercy-rule walk-off victory (2/19)

## Prior to UCF

Played club baseball at UCF for his freshman and sophomore years before joining the UCF baseball team for his junior campaign in 2023
Was a three-year letter winner at Lake Brantley High School in Altamonte

#### **CAREER STATS**

Year	avg	gp-gs	ab	ſ	h	2b	3b	hr	rbi	tb	slg%	bb	hbp	SO	gdp	ob%	sf	sh	sb-att	ро	а	е	fld%
2023	.111	7-0	9	1	1	1	0	0	2	2	.222	0	0	3	0	.111	0	0	0-0	13	1	1	.933
2024	.000	1-0	0	0	0	0	0	0	0	0	.000	0	0	0	0	.000	0	0	0-0	0	0	0	.000
TOTAL	.111	8-0	9	1	1	1	0	0	2	2	.222	0	0	3	0	.111	0	0	0-0	13	1	1	.933

(2)		
U.L.	<b>43 MATT PREVESK</b> OF   6-3   210   L/R   Jr.   Apopka, Fl	a.   Apopka HS
ASS ,	<b>SEASON HIGHS</b> H: 3, 2 Times, last vs. South Florida, 3/1 2B: 1, Three Times, last at Florida, 3/6 3B: HR: 1, vs. South Florida, 3/2 R: 2, 2 Times, last vs. South Florida, 3/2 RBI: 3, vs. South Florida, 3/2 SB:	CAREER HIGHS H: 3, 2 Times, last vs. South Florida, 3/1/24 2B: 1, 5 times, last at Florida, 3/6/24 3B: 1, vs. Seton Hall, 3/12/22 HR: 1, 2 Times, last vs. South Florida, 3/2/24 R: 2, 2 Times, last vs. South Florida, 3/2 RBI: 4, at Tennessee, 4/7/23 SB: 1, vs. Georgia State, 2/26/22
	Prior to UCF - Played both his freshman and sophomore seasons at the University of Florida - Slashed .263/.333/.386 with one homer, one triple, two doubles, 10 RBI, six runs and one steal across 57 at bats in his two years in Gainesville - Saw action in 35 career games while making 11 starts in the outfield and at designated hitter - Finished with a perfect 1.000 fielding percentage over 16 defensive chances in the outfield - Batted .286/.311/.405 in 42 at bats in 2023 with one homer, two doubles, nine RBIs and five runs scored	- Helped Florida to a runner-up finish at the College World Series in 2023 - His mom, Christine, was a four-year letterwinner in track & field at Kent State - Plans to major in Communications at UCF
	CAREER STATS	
Year avg g	p-gs ab r h 2b 3b hr rbi tb slg% bb ł	nbp so gdp ob% sf sh sb-att po a e fld%

Year	avg	gp-gs	ab	r	h	2b	3b	hr	rbi	tb	slg%	bb	hbp	SO	gdp	ob%	sf	sh	sb-att	ро	а	е	fld%
2022*	.200	13-4	15	1	3	0	1	0	1	5	.333	4	1	7	0	.381	1	0	1-2	1	0	0	1.000
2023*	.286	22-7	42	5	12	2	0	1	9	17	.405	2	0	11	1	.311	1	0	0-0	15	0	0	1.000
2024	.415	10-10	41	8	17	3	0	1	8	23	.561	6	1	9	0	.500	0	1	0-2	11	0	0	1.000
TOTAL	.415	10-10	41	8	17	3	0	1	8	23	.561	6	1	9	0	.500	0	1	0-2	11	0	0	1.000
All*	.327	45-21	98	14	32	5	1	2	18	45	.459	12	2	27	1	.404	2	1	1-4	27	0	0	1.000

\* Statistics from prior team/school

# Knights POSITION PLAYERS

# 44 ANDREW SUNDEAN

C | 6-5 | 210 | R/R | Jr. | Lakeland, Fla. | McKeel Academy of Technology

SEASON HIGHS H: 2, Three Times, last vs. Samford, 2/25 2B: 2, vs. Samford, 2/25 3B: - HR: 1, vs. Samford, 2/25 R: 2, Three Times, last vs. Samford, 2/25 RBI: 4, vs. Samford, 2/25 BB: 1, Three Times, last vs. South Florida, 3/2 SB: -	CAREER HIGHS         H: 3, 12 times, last vs. Samford, 2/25/24         2B: 2, 3 times, last vs. Samford, 2/25/24         3B: -         HR: 2, at Stetson, 4/11/23         RBI: 4, 3 times, last vs. Samford, 2/25/24         R: 3, vs. Stetson 4/18/23         BB: 2, 3 times, last vs. Houston, 4/30/23         SB: -
Sophomore (2023)         - Tabbed First Team All-AAC         - His 16 home runs tied for 2nd on the team and 6th in single-season homers in program history         - Tied atop the team in multi-RBI games with 15, nine of which were for 3+ RBI         - Second on the team in multi-hit games with 21, seven of them with 3 hits         - Started all 52 games he appeared in, missing the first 7 games due to injury         Freshman (2022)         - Named Collegiate Baseball Freshman All-American and Second Team All-AAC	<ul> <li>Set AAC Tournament record with 5 doubles</li> <li>Blasted his second home run of the season at Memphis, part of a 10-run first inning for the Knights (4/12).</li> <li>First-career home run against USF (4/3).</li> <li>Recorded first multi-hit game against UNCG (3/19).</li> <li>Recorded first collegiate hit and RBI against Siena (2/20).</li> </ul> <b>Prior to UCF</b> <ul> <li>Attended McKeel Academcy of Technology in Lakeland, Fla.</li> </ul>

#### **CAREER STATS**

Year	avg	gp-gs	ab	r	h	2b	3b	hr	rbi	tb	slg%	bb	hbp	SO	gdp	ob%	sf	sh	sb-att	ро	а	е	fld%
2022	.348	43-37	135	25	47	13	0	5	33	75	.556	2	18	16	1	.429	1	3	0-0	257	24	2	.993
2023	.340	52-52	203	32	69	10	0	16	54	127	.626	17	15	36	7	.428	1	0	0-0	78	4	0	1.000
2024	.342	10-10	38	10	13	4	0	1	14	20	.526	3	4	7	0	.435	1	0	0-0	24	2	0	1.000
TOTAL	.343	105-99	376	67	129	27	0	22	101	222	.590	22	37	59	8	.429	3	3	0-0	359	30	2	.995

UEF .	45 MATT CEDARBURG UTL   6-0   170   R/R   R-Sr.   Fort Myers,	Fla.   Bishop Verot HS   Southern Miss
	SEASON HIGHS           H:           2B:           3B:           HR:           R:           RBI:           SB:	<b>CAREER HIGHS</b> H: 2, 8 times, last vs. East Carolina, 5/26/23 2B: 1, 5 times, last vs. South Florida, 5/25/23 3B: 1, vs. Siena, 2/19/23 HR: 1, 2 times, last at Tulane, 5/7/23 R: 2, 3 times, last vs. Wichita State, 5/18/23 RBI: 3, at Tulane, 5/7/23 SB: 1, 3 times, last vs. East Carolina, 5/26/23
	<ul> <li><u>R-Junior (2023)</u></li> <li>Slashed an impressive .395/.457/.526 in AAC play, leading the team in average and on-base percentage in conference games</li> <li>Hit first home run as a Knight at Stetson (4/11). Also his first two-hit, two-run, and two-RBI game</li> <li>Notched three RBI at Tulane (May 7), going 2-4 with two runs, a double and a home run</li> <li>Had eight multi-hit games, including two in the AAC Tournament</li> </ul>	Prior to UCF         - Attended Southern Miss (2022) and College of Central Florida (2019-2021)         - Appeared in all but one of the Patriots' 52 games as a R-So. in 2021         - Slashed. 379/.464/.575 with 81 hits, 52 runs, 49 RBI and 15 stolen bases in 2021         - Ranked in the top 100 for multiple statistical categories: 214 At Bats (19th), 81         Hits (21st), 252 Plate Appearances (28th) and 123 Total Bases (80th) in 2021         - Named to Perfect Game's Top 100 JUC0 Prospect List, Perfect Game's Top 500         High School Prospect list and recognized as the 17th best third baseman in Fla.         - Father played college baseball at Florida Southern and works as an MLB scout for the Colorado Rockies
	CADEED STATS	*Stats from previous team/school

							9	<u>CAP</u>	<u>{EEF</u>	<u>≀ ST</u>	<u>'ATS</u>							*	Stats fro	om previo	ous te	am/s	chool
Year	avg	gp-gs	ab	r	h	2b	3b	hr	rbi	tb	slg%	bb	hbp	SO	gdp	ob%	sf	sh	sb-att	ро	а	e	fld%
2022*	.000	8-1	8	1	0	0	0	0	0	0	.000	2	0	4	0	.200	0	0	0-0	0	0	0	.000
2023	.315	40-17	92	16	29	5	1	2	11	42	.457	9	2	24	1	.381	2	1	3-3	31	7	1	.974
2024	.000	6-0	4	0	0	0	0	0	0	0	.000	1	0	2	0	.200	0	1	0-0	0	0	0	.000
TOTAL	.302	46-17	96	16	29	5	1	2	11	42	.438	10	2	26	1	.373	2	2	3-3	31	7	1	.974
All*	.279	54-18	104	17	29	5	1	2	11	42	.404	12	2	30	1	.358	2	2	3-3	31	7	1	.974

## 2024 STATISTICS - OVERALL

#### 2024 UCF Baseball Overall Statistics for UCF (as of Mar 06, 2024) (All games Sorted by Batting avg)

Player	avg	gp-gs	ab	r	h	2b	3b	hr	rbi	tb	slg%	bb	hp	SO	gdp	ob%	sf	sh	sb-att	ро	а	e	fld%
43 Prevesk, Matt		10-10	41	8	17	3	0	1	8	23	.561		1	9	0	.500	0		0-2	11	0		1.000
6 Estrella, Andrew	.371	10-10	35	10	13	5	0	4	18	30	.857	3	0	8	0	.421	0	1	0-0	19	15	2	.944
26 Brait, Andrew	.368	10-10	38	11	14	2	0	1	9	19	.500	9	2	5	0	.500	1	0	3-3	5	20	0	1.000
44 Sundean, Andrew	.342	10-10	38	10	13	4	0	1	14	20	.526	3	4	7	0	.435	1	0	0-0	24	2	0	1.000
3 Boedicker, Lex	.326	10-10	46	9	15	3	0	0	7	18	.391	3	0	8	1	.367	0	0	4-4	67	5	1	.986
5 Kluska, Mikey	.324	10-10	34	9	11	0	2	0	7	15	.441	4	2	8	0	.425	0	2	2-3	10	18	1	.966
13 Zyska, Jack	.306	10-10	36	11	11	1	0	1	7	15	.417	7	0	7	1	.400	2	0	0-0	21	0	0	1.000
25 Neri, Danny	.300	8-7	20	5	6	0	0	0	3	6	.300	4	1	5	0	.440	0	0	0-0	53	5	0	1.000
11 Williamson, Andrew	.250	9-8	32	8	8	3	0	1	6	14	.438	2	0	7	1	.286	1	0	0-0	14	1	0	1.000
1 Nessler, AJ	.308	7-5	13	3	4	1	0	0	1	5	.385	3	1	3	0	.471	0	0	0-1	11	0	1	.917
28 King, Dylan	.000	4-0	4	0	0	0	0	0	0	0	.000	0	0	2	0	.000	0	0	0-0	14	0	0	1.000
45 Cedarburg, Matt	.000	6-0	4	0	0	0	0	0	0	0	.000	1	0	2	0	.200	0	1	0-0	0	0	0	.000
29 Calabro, Anthony	.000	5-0	2	0	0	0	0	0	0	0	.000	0	0	2	0	.000	0	0	0-0	2	0	0	1.000
24 Calise, Braden	.000	3-0	1	0	0	0	0	0	1	0	.000	1	0	1	0	.333	1	0	0-0	2	3	0	1.000
7 Robinson, Corey	.000	4-0	1	0	0	0	0	0	0	0	.000	0	0	1	0	.000	0	0	0-0	1	0	0	1.000
42 Suarez, Keano	.000	1-0	0	0	0	0	0	0	0	0	.000	0	0	0	0	.000	0	0	0-0	0	0	0	.000
Totals	.325	10	345	84	112	22	2	9	81	165	.478	46	11	75	3	.414	6	5	9-13	261	75	5	.985
Opponents	.209	10	316	46	66	16	3	10	44	118	.373	27	11	96	5	.290	5	1	15-17	244	94	11	.968

Record: 9-1 Home: 6-1 Away: 3-0 Big 12: 0-0

LOB - Team (85), Opp (53). DPs turned - Team (9), Opp (3). IBB - Team (1), Sundean, A 1, Opp (2).

## (All games Sorted by Earned run avg)

Player	era	w-l	app ge	cg	sho	sv	ip	h	r	er	bb	so	2b	3b	hr	b/avg	wp	hp	bk s	fa s	sha
31 Castellano, Dominic	1.74	2-0	3 1	. 0	0/0	0	10.1	5	2	2	2	11	1	0	1	.156	0	0	0	1	0
37 Vespi, Ben	3.86	1-0	3 3	0	0/0	0	14.0	11	6	6	4	11	7	0	0	.208	1	1	0	0	1
8 Centala, Chase	0.00	1-0	5 (	0	0/1	4	7.1	1	0	0	2	7	0	0	0	.048	0	0	0	0	0
34 Sosnowski, Kris	0.00	0-0	1 (	0	0/0	0	2.0	1	0	0	0	2	0	0	0	.167	0	0	0	0	0
35 Vieira, Nick	0.00	0-0	3 (	0	0/0	0	2.0	1	0	0	0	2	0	0	0	.200	0	0	0	1	0
19 Fernald, Josh	0.00	0-0	1 (	0	0/0	0	0.2	2	4	0	0	1	0	0	1	.400	0	1	0	0	0
16 Stagliano, Dom	0.96	0-0	3 1	. 0	0/1	0	9.1	3	1	1	6	13	0	0	1	.094	1	1	0	0	0
30 Kramer, Kyle	4.50	2-0	6 (	0	0/1	1	8.0	8	4	4	3	10	1	1	0	.250	1	1	0	0	0
55 Galvan, Alex	5.40	2-0	3 (	0	0/0	0	5.0	4	3	3	0	9	1	0	2	.211	1	0	0	0	0
4 Boxrucker, Cade	6.75	1-0	3 3	0	0/0	0	9.1	11	7	7	2	10	3	0	1	.282	1	1	0	0	0
17 Hartley, Wiley	6.75	0-0	3 (	0 0	0/0	0	4.0	4	3	3	2	5	1	1	1	.250	0	0	0	1	0
14 Nesbitt, Tyler	7.27	0-0	22	0	0/0	0	8.2	9	7	7	1	10	2	1	1	.273	2	3	0	1	0
21 Victor, Najer	7.71	0-1	5 (	0	0/0	0	4.2	2	4	4	4	3	0	0	1	.143	0	2	0	1	0
23 Bauer, Spencer	27.00	0-0	3 (	0	0/0	0	1.1	4	4	4	0	1	0	0	1	.500	0	1	0	0	0
10 Crain, Cameron	27.00	0-0	1 (	0 (	0/0	0	0.1	0	1	1	1	1	0	0	0	.000	0	0	0	0	0
Totals	4.34	9-1	10 10	0	1/1	5	87.0	66	46	42	27	96	16	3	10	.209	7	11	0	5	1
Opponents	8.63	1-9	10 10	) 0	0/0	1	81.1	112	84	78	46	75	22	2	9	.325	14	11	2	6	5

PB - Team (2), Neri, D 2, Opp (3). SBA/ATT - Neri, D (12-13), Nesbitt, T (4-4), Sundean, A (3-4), Vespi, B (3-3), Kramer, K (2-2), Stagliano, D (2-2), Crain, C (2-2), Victor, N (1-1), Vieira, N (1-1), Galvan, A (0-1), Centala, C (0-1).

## 2023 STATISTICS - OVERALL

#### 2023 UCF BASEBALL Overall Statistics for UCF (as of May 26, 2023) (All games Sorted by Batting avg)

Record: 33-26 Home: 21-13 Away: 11-11 Neutral: 1-2 AAC: 12-12

Player	2)/0	an-ac	ab	r	h	<b>2</b> h	3b h	r rb	i tb	slg%	bb	hn	60	qdp	ob%	cf	ch	sb-att	po	а	•	fld%
40 McCabe, Ben	.371	<b>gp-gs</b> 59-59	224	63	83	15	0 19			.692	17	-	<u>59</u>	<u>9up</u> 1	.466		2	6-7	453	47		.992
44 Sundean, Andrew		52-52	203	32	69	10	0 16			.626	17		36	7	.428		0	0-0	78	4		1.000
,		52-52 57-57	205	41	69	12	1 10		/	.523	23	8	36	6	.402	2	•	1-1	402	22		.986
17 Romano, Nick			-									-		-		-	-		-			
26 Brait, Andrew	.286	59-59	227	44	65	14	3 3	3 38	3 94	.414	30	9	60	2	.384	5	/	6-7	44	107	10	.938
10 Plumlee, John Rhys	.286	58-58	196	43	56	11	1 1(	) 32	2 99	.505	17	15	59	1	.384	1	8	18-23	93	1	4	.959
3 Boedicker, Lex	.266	57-55	207	39	55	10	0 16	5 46	5 113	.546	21	7	59	3	.352	1	1	3-3	102	3	2	.981
1 Faurot, Drew	.252	58-57	210	41	53	9	0 1	5 51	L 107	.510	26	5	78	4	.341	5	0	5-8	65	124	17	.917
6 Josten, Tom	.249	58-58	201	59	50	13	0 13	3 39	9 102	.507	40	14	65	2	.406	1	0	5-5	86	80	5	.971
45 Cedarburg, Matt	.315	40-17	92	16	29	5	1 2	2 11	42	.457	9	2	24	1	.381	2	1	3-3	31	7	1	.974
22 Russo, Cole	.253	40-31	99	15	25	6	1 2	2 14	1 39	.394	16	6	30	4	.385	1	0	0-1	91	53	3	.980
2 Robinson, Corey	.200	48-14	70	16	14	3	0 (	) 2	17	.243	8	3	20	0	.309	0	3	5-6	42	0	1	.977
7 Pettay, Greg	.154	16-3	13	3	2	0	0 (	) (	) 2	.154	7	0	3	0	.450	0	1	1-1	2	9	2	.846
5 Shannon, Brady	.149	25-9	47	4	7	0	0 2	2 5	5 13	.277	3	1	25	1	.216	0	0	2-2	22	0	2	.917
42 Keano Suarez	.111	7-0	9	1	1	1	0 (	) 2	2 2	.222	0	0	3	0	.111	0	0	0-0	13	1	1	.933
4 Taylor, Ryan	.063	26-2	16	2	1	0	0 :	L 1	L 4	.250	3	1	9	0	.250	0	1	0-0	8	12	0	1.000
Totals	.285	59	2038	422	580	109	7 10	9 389	9 1030	.505	237	110	569	32	.386	19	25	56-68	1556	525	72	.967
Opponents	.273	59	2040	403	557	104	14 7	5 37:	1 914	.448	248	81	603	39	.371	18	27	61-81	1527	474	59	.971

LOB - Team (480), Opp (455). DPs turned - Team (45), Opp (43). IBB - Team (3), N. Romano 1, B. McCabe 1, A. Sundean 1, Opp (8). Picked off - J. Rhys Plum 3, L. Boedicker 1, D. Faurot 1, A. Brait 1.

#### (All games Sorted by Earned run avg)

Player	era	w-l	app gs	cg	sho	sv	ip	h	r	er	bb	so	2b	3b	hr l	b/avg	wp	hp	bk s	sfa s	sha
19 Gomez, Ruddy	5.25	6-3	15 15	0	0/0	0	72.0	83	53	42	22	78	15	3	9	.280	10	11	0	3	3
28 Marlowe, Jacob	5.64	3-6	19 8	0	0/0	0	60.2	70	41	38	12	41	11	4	9	.282	3	8	0	1	3
16 Stagliano, Dom	6.54	4-5	19 8	0	0/0	0	64.2	79	54	47	17	70	17	1	8	.294	5	6	0	1	4
21 Victor, Najer	2.88	3-1	23 1	0	0/1	1	34.1	27	15	11	13	50	9	2	3	.218	5	0	1	1	0
30 Kramer, Kyle	3.96	6-2	27 0	0	0/1	8	38.2	27	18	17	16	60	5	0	5	.200	1	7	0	1	3
33 Leiter, Cameron	4.92	3-2	15 14	0	0/0	0	56.2	53	33	31	41	80	7	1	8	.254	7	2	1	1	3
8 Centala, Chase	5.45	2-2	17 3	0	0/0	1	33.0	39	32	20	13	37	3	0	6	.285	5	4	1	0	3
35 Vieira, Nick	5.86	1-1	17 1	0	0/0	1	27.2	30	20	18	15	32	7	0	5	.278	3	11	0	1	2
31 Castellano, Dominic	6.48	1-1	16 1	0	0/1	0	25.0	31	20	18	8	29	7	1	2	.316	3	6	0	1	1
39 Crain, Cameron	6.65	1-0	18 2	0	0/0	0	23.0	14	19	17	27	25	3	0	4	.175	2	5	2	2	1
11 Balzer, Julian	6.75	1-1	90	0	0/0	0	10.2	11	10	8	8	17	1	1	1	.268	1	1	0	1	1
37 Vespi, Ben	7.20	2-2	11 6	0	0/0	0	30.0	38	31	24	12	35	6	0	8	.311	1	3	0	2	2
34 Sosnowski, Kris	7.71	0-0	12 0	0	0/0	0	11.2	16	15	10	7	13	4	0	3	.333	1	3	0	1	0
32 Chappell, Zach	7.83	0-0	21 0	0	0/1	1	23.0	32	28	20	17	27	7	1	2	.337	7	8	0	2	1
12 Austin, Zack	14.73	0-0	10 0	0	0/1	0	7.1	7	13	12	17	9	2	0	2	.241	10	4	0	0	0
25 Lepkoske, Nolan	27.00	0-0	2 0	0	0/0	0	0.1	0	1	1	3	0	0	0	0	.000	0	2	0	0	0
Totals	5.80	33-26	59 59	0	1/1	12	518.2	557	403	334	248	603	104	14	75	.273	64	81	5	18	27
Opponents	6.65	26-33	59 59	0	2/2	9	509.0	580	422	376	237	569	109	7	109	.285	73 1	L10	3	19	25

PB - Team (14), B. McCabe 8, C. Russo 3, K. Suarez 2, A. Sundean 1, Opp (8). Pickoffs - Team (5), C. Leiter 2, N. Victor 1, K. Kramer 1, B. Vespi 1, Opp (5). SBA/ATT - B. McCabe (49-63), A. Sundean (11-13), R. Gomez (12-13), D. Stagliano (11-12), N. Victor (5-8), J. Marlowe (5-6), C. Leiter (4-6), N. Vieira (3-5), C. Centala (4-5), K. Kramer (3-5), J. Balzer (2-4), C. Crain (4-4), K. Sosnowski (3-4), Z. Chappell (3-3), D. Castellan (0-3), C. Russo (1-3), B. Vespi (1-2), Z. Austin (1-1).

## 2024 HITTING LEADERS - OVERALL

<b>.</b>	
Batting avg 1. 43 Prevesk, Matt 2. 6 Estrella, Andrew 3. 26 Brait, Andrew 4. 44 Sundean, Andrew 5. 3 Boedicker, Lex	.415 .371 .368 .342 .326
Runs scored 1. 26 Brait, Andrew 13 Zyska, Jack 3. 44 Sundean, Andrew 6 Estrella, Andrew 5. 2 tied at	11 11 10 10 9
Doubles 1. 6 Estrella, Andrew 2. 44 Sundean, Andrew 3. 43 Prevesk, Matt 3 Boedicker, Lex 11 Williamson, Andrew	5 4 3 3 3
<b>Total bases</b> 1. 6 Estrella, Andrew 2. 43 Prevesk, Matt 3. 44 Sundean, Andrew 4. 26 Brait, Andrew 5. 3 Boedicker, Lex	30 23 20 19 18
Sac bunts 1. 5 Kluska, Mikey 2. 43 Prevesk, Matt 45 Cedarburg, Matt 6 Estrella, Andrew	2 1 1 1
Caught stealing 1. 43 Prevesk, Matt 2. 1 Nessler, AJ 5 Kluska, Mikey	2 1 1
Strikeouts 1. 43 Prevesk, Matt 2. 6 Estrella, Andrew 5 Kluska, Mikey 3 Boedicker, Lex 5. 3 tied at	9 8 8 8 7
At bats 1. 3 Boedicker, Lex 2. 43 Prevesk, Matt 3. 44 Sundean, Andrew 26 Brait, Andrew 5. 13 Zyska, Jack	46 41 38 38 36
Games as sub 1. 45 Cedarburg, Matt 2. 29 Calabro, Anthony 3. 7 Robinson, Corey 28 King, Dylan 5. 24 Calise, Braden	6 5 4 3

-			
2. 3. 4.	Slugging pct 6 Estrella, Andrew 43 Prevesk, Matt 44 Sundean, Andrew 26 Brait, Andrew 5 Kluska, Mikey	.857 .561 .526 .500 .441	
2. 3.	Hits 43 Prevesk, Matt 3 Boedicker, Lex 26 Brait, Andrew 44 Sundean, Andrew 6 Estrella, Andrew	17 15 14 13 13	
1.	<b>Triples</b> 5 Kluska, Mikey	2	
2. 3.	Walks 26 Brait, Andrew 13 Zyska, Jack 43 Prevesk, Matt 5 Kluska, Mikey 25 Neri, Danny	9 7 6 4 4	
	Sac flies 13 Zyska, Jack 26 Brait, Andrew 11 Williamson, Andrew 24 Calise, Braden 44 Sundean, Andrew	2 1 1 1 1	
2. 4.	<b>Steal attempts</b> 3 Boedicker, Lex 26 Brait, Andrew 5 Kluska, Mikey 43 Prevesk, Matt 1 Nessler, AJ	4 3 2 1	
	<b>Grounded into DP</b> 3 Boedicker, Lex 11 Williamson, Andrew 13 Zyska, Jack	1 1 1	
1.	Games played 7 tied at	10	

On base pct 1. 43 Prevesk, Matt 26 Brait, Andrew 3. 25 Neri, Danny 4. 44 Sundean, Andrew 5. 5 Kluska, Mikey	.500 .500 .440 .435 .425
Runs batted in 1. 6 Estrella, Andrew 2. 44 Sundean, Andrew 3. 26 Brait, Andrew 4. 43 Prevesk, Matt 5. 3 tied at	18 14 9 8 7
Home runs 1. 6 Estrella, Andrew 2. 5 tied at	4 1
Hit by pitch 1. 44 Sundean, Andrew 2. 26 Brait, Andrew 5 Kluska, Mikey 4. 3 tied at	4 2 2 1
Stolen bases 1. 3 Boedicker, Lex 2. 26 Brait, Andrew 3. 5 Kluska, Mikey	4 3 2
Stolen base pct 1. 3 Boedicker, Lex 26 Brait, Andrew 3. 5 Kluska, Mikey 4. 43 Prevesk, Matt	1.000 1.000 .667 .000
<b>Total plate appearances</b> 1. 26 Brait, Andrew 2. 43 Prevesk, Matt 3 Boedicker, Lex 4. 44 Sundean, Andrew 5. 13 Zyska, Jack	50 49 49 46 45
Game starts 1. 7 tied at	10

## 2024 PITCHING LEADERS - OVERALL

Earned run avg		Opposing bat avg		Won-loss pct	
1. 31 Castellano, Dominic 2. 37 Vespi, Ben	1.74 3.86	1. 31 Castellano, Dominic 2. 37 Vespi, Ben	.156 .208	1. 31 Castellano, Dominic 37 Vespi, Ben	1.000 1.000
Wins		Losses		Saves	
<ol> <li>30 Kramer, Kyle</li> <li>55 Galvan, Alex</li> <li>31 Castellano, Dominic</li> <li>3 tied at</li> </ol>	2 2 2 1	1. 21 Victor, Najer	1	1. 8 Centala, Chase 2. 30 Kramer, Kyle	4 1
Innings pitched		Batters struck out		Appearances	
1. 37 Vespi, Ben 2. 31 Castellano, Dominic	14.0 10.1	<ol> <li>1. 16 Stagliano, Dom</li> <li>2. 31 Castellano, Dominic 37 Vespi, Ben</li> <li>4. 3 tied at</li> </ol>	13 11 11 10	<ol> <li>30 Kramer, Kyle</li> <li>21 Victor, Najer</li> <li>8 Centala, Chase</li> <li>8 tied at</li> </ol>	6 5 3
Games started		Games finished		Games in relief	
<ol> <li>37 Vespi, Ben 4 Boxrucker, Cade</li> <li>14 Nesbitt, Tyler</li> <li>31 Castellano, Dominic 16 Stagliano, Dom</li> </ol>	3 3 2 1 1	<ol> <li>8 Centala, Chase</li> <li>35 Vieira, Nick</li> <li>34 Sosnowski, Kris 21 Victor, Najer 30 Kramer, Kyle</li> </ol>	5 2 1 1 1	<ol> <li>30 Kramer, Kyle</li> <li>21 Victor, Najer</li> <li>8 Centala, Chase</li> <li>4 tied at</li> </ol>	6 5 3
Wild pitches		Balks		Hit batters	
1. 14 Nesbitt, Tyler 2. 5 tied at	2 1	Darks		1. 14 Nesbitt, Tyler 2. 21 Victor, Najer 3. 6 tied at	3 2 1
Intentional BB allowed		Runners picked off		Batters SO out looking	
1. 37 Vespi, Ben 8 Centala, Chase	1 1			<ol> <li>1. 31 Castellano, Dominic</li> <li>2. 4 Boxrucker, Cade</li> <li>3. 4 tied at</li> </ol>	5 4 3
Sac bunts allowed		Sac flies allowed		Hits allowed	
1. 37 Vespi, Ben	1	<ol> <li>17 Hartley, Wiley</li> <li>21 Victor, Najer</li> <li>31 Castellano, Dominic</li> <li>35 Vieira, Nick</li> <li>14 Nesbitt, Tyler</li> </ol>	1 1 1 1	1. 31 Castellano, Dominic 2. 37 Vespi, Ben	5 11
Runs allowed		Earned runs allowed		Walks allowed	
1. 31 Castellano, Dominic 2. 37 Vespi, Ben	2 6	1. 31 Castellano, Dominic 2. 37 Vespi, Ben	2 6	1. 31 Castellano, Dominic 2. 37 Vespi, Ben	2 4
Doubles allowed		Triples allowed		Home runs allowed	
1. 31 Castellano, Dominic	1	1. 37 Vespi, Ben	0	1. 37 Vespi, Ben	0
2. 37 Vespi, Ben	7	31 Castellano, Dominic	0	2. 31 Castellano, Dominic	1

## 2023 STATISTICS - CONFERENCE

Record: 12-12 Home: 6-6 Away: 6-6 AAC: 12-12

Player	avg	gp-gs	ab	r	h	2b :	3b	hr	rbi	tb	slg%	bb	hp	so	gdp	ob%	sf	sh	sb-att	ро	а	е	fld%
17 Romano, Nick	.319	24-24	94	19	30	6	0	4	9	48	.511	11	3	16	5	.407	0	0	1-1	147	11	1	.994
40 McCabe, Ben	.293	24-24	92	24	27	6	0	7	27	54	.587	6	12	26	1	.409	0	1	1-1	226	17	2	.992
44 Sundean, Andrew	.292	24-24	96	15	28	3	0	10	25	61	.635	5	7	23	2	.370	0	0	0-0	35	3	0	1.000
3 Boedicker, Lex	.273	23-22	88	18	24	3	0	7	19	48	.545	7	2	24	2	.340	0	1	1-1	49	2	1	.981
26 Brait, Andrew	.259	24-24	85	20	22	4	2	1	16	33	.388	18	5	28	1	.413	1	3	2-2	10	29	4	.907
10 Plumlee, John Rhys	.259	24-24	85	20	22	4	1	3	17	37	.435	8	5	28	0	.357	0	3	9-9	36	1	0	1.000
1 Faurot, Drew	.256	24-23	82	16	21	4	0	5	17	40	.488	13	1	34	1	.357	2	0	3-3	24	35	5	.922
6 Josten, Tom	.205	24-24	83	22	17	7	0	5	16	39	.470	14	7	27	0	.362	1	0	2-2	33	31	4	.941
45 Cedarburg, Matt	.395	16-9	38	7	15	2	0	1	7	20	.526	5	1	8	1	.457	2	1	1-1	17	4	0	1.000
22 Russo, Cole	.220	17-14	41	4	9	3	1	0	4	14	.341	5	2	11	3	.333	0	0	0-0	24	23	3	.940
2 Robinson, Corey	.200	16-2	15	2	3	1	0	0	0	4	.267	0	0	7	0	.200	0	1	2-3	7	0	1	.875
7 Pettay, Greg	.167	6-2	6	0	1	0	0	0	0	1	.167	1	0	0	0	.286	0	1	1-1	0	4	1	.800
4 Taylor, Ryan	.000	8-0	3	0	0	0	0	0	0	0	.000	0	0	2	0	.000	0	0	0-0	1	2	0	1.000
5 Shannon, Brady	.000	3-0	3	0	0	0	0	0	0	0	.000	0	0	3	0	.000	0	0	0-0	1	0	0	1.000
Totals	.270	24	811	167	219	43	4	43	157	399	.492	93	45	237	16	.374	6	11	23-24	622	183	27	.968
Opponents	.287	24	839	182	241	37	7	38	168	406	.484	98	40	278	11	.385	8	8	32-42	620	191	17	.979

LOB - Team (179), Opp (189). DPs turned - Team (15), Opp (19). IBB - Team (1), A. Sundean 1, Opp (4). Picked off - D. Faurot 1.

Player	era	w-l	app gs	cg	sho	sv	ip	h	r	er	bb	so	2b	3b	hr l	b/avg	wp	hp	bk s	fa s	sha
28 Marlowe, Jacob	6.33	0-3	84	0	0/0	0	27.0	35	19	19	5	23	6	2	6	.307	1	5	0	1	2
16 Stagliano, Dom	6.60	0-2	93	0	0/0	0	30.0	43	27	22	8	38	6	0	5	.326	3	4	0	1	1
19 Gomez, Ruddy	7.99	2-3	88	0	0/0	0	32.2	44	37	29	12	36	10	2	6	.314	3	8	0	3	0
11 Balzer, Julian	0.00	0-1	2 0	0	0/0	0	4.0	3	2	0	2	9	0	0	0	.214	0	0	0	0	0
21 Victor, Najer	2.30	3-0	10 0	0	0/0	1	15.2	11	5	4	5	26	3	0	1	.196	3	0	0	0	0
33 Leiter, Cameron	4.26	2-0	55	0	0/0	0	19.0	13	10	9	18	31	1	1	4	.194	2	2	0	1	0
35 Vieira, Nick	4.32	1-1	70	0	0/0	0	8.1	7	4	4	7	12	1	0	0	.233	0	4	0	0	2
8 Centala, Chase	5.56	1-0	71	0	0/0	1	11.1	14	12	7	5	18	0	0	3	.292	3	1	0	0	1
30 Kramer, Kyle	5.62	3-1	10 0	0	0/0	2	16.0	13	11	10	9	30	2	0	2	.228	1	5	0	0	1
34 Sosnowski, Kris	6.75	0-0	30	0	0/0	0	2.2	5	6	2	1	4	1	0	2	.385	0	1	0	0	0
31 Castellano, Dominic	7.27	0-0	4 1	0	0/0	0	8.2	14	7	7	3	9	2	1	1	.400	0	1	0	1	0
37 Vespi, Ben	7.71	0-1	51	0	0/0	0	11.2	14	12	10	4	19	1	0	5	.298	0	2	0	1	0
39 Crain, Cameron	8.71	0-0	8 1	0	0/0	0	10.1	8	11	10	12	11	1	0	2	.205	2	3	1	0	1
32 Chappell, Zach	10.80	0-0	90	0	0/0	1	10.0	17	19	12	7	12	3	1	1	.362	4	4	0	0	0
Totals	6.29	12-12	24 24	0	0/0	5	207.1	241	182	145	98	278	37	7	38	.287	22	40	1	8	8
Opponents	6.88	12-12	24 24	0	1/1	4	206.2	219	167	158	93	237	43	4	43	.270	22	45	1	6	11

#### (AAC games only Sorted by Earned run avg)

PB - Team (0), Opp (4). Pickoffs - Team (2), B. Vespi 1, K. Kramer 1, Opp (1). SBA/ATT - B. McCabe (24-30), D. Stagliano (9-10), A. Sundean (8-10), R. Gomez (5-6), J. Marlowe (5-5), C. Leiter (3-4), C. Crain (3-3), J. Balzer (0-2), N. Victor (1-2), D. Castellan (0-2), N. Vieira (2-2), K. Kramer (2-2), B. Vespi (1-2), Z. Chappell (1-1), C. Centala (0-1).

## 2024 RESULTS

## 2024 UCF Baseball Game Results for UCF (as of Mar 06, 2024) (All games)

Date	Opponent		Score	Inns	Overall	Big 12	Pitcher of record	Attend	Time
Feb 16, 2024	BRYANT	W	12-11	9	1-0-0	0-0-0	Galvan, A (W 1-0)	2602	3:04
Feb 21, 2024	at Miami	W	4-3	9	2-0-0	0-0-0	Kramer, K (W 1-0)	2400	3:19
Feb 23, 2024	SAMFORD	W	18-3	7	3-0-0	0-0-0	Vespi, B (W 1-0)	1812	2:25
Feb 24, 2024	SAMFORD	W	9-6	9	4-0-0	0-0-0	Galvan, A (W 2-0)	2487	2:44
Feb 25, 2024	SAMFORD	W	12-2	7	5-0-0	0-0-0	Castellano (W 1-0)	2154	2:10
Feb 27, 2024	at Florida Atlantic	W	11-6	9	6-0-0	0-0-0	Boxrucker, C (W 1-0)	522	2:57
Mar 01, 2024	SOUTH FLORIDA	W	3-2	(10)	7-0-0	0-0-0	Centala, C (W 1-0)	2150	3:10
Mar 02, 2024	SOUTH FLORIDA	L	5-7	9	7-1-0	0-0-0	Victor, N (L 0-1)	2812	3:19
Mar 03, 2024	SOUTH FLORIDA	w	1-0	9	8-1-0	0-0-0	Kramer, K (W 2-0)	1729	2:36
Mar 06, 2024	at #4 Florida	W	9-6	9	9-1-0	0-0-0	Castellano (W 2-0)	5330	2:41

() extra inning game

# 2024 BATTING ORDER BY GAME

	• -	-	_					_	-	•
Date	Opponent	1	2	3	4	5	6	7	8	9
Feb. 16	Bryant	Matt Prevesk	Andrew Brait	Lex Boedicker	Andrew Sundean	Jack Zyska	AJ Nessler	Andrew Estrella	Danny Neri	Mikey Kluska
Feb. 17	Bryant	Canceled								
Feb. 18	Bryant	Canceled						<b>N</b> 11 1		
Feb. 21	at Miami	Matt Prevesk	Andrew Brait	Lex Boedicker		Jack Zyska	Mikey Kluska	Danny Neri	Andrew Estrella	AJ Nessler
Feb. 23	Samford	Matt Prevesk	Andrew Brait	Lex Boedicker	Andrew Sundean	Jack Zyska	Andrew Williamson	Mikey Kluska	Andrew Estrella	AJ Nessler
Feb. 24	Samford	Matt Prevesk	Andrew Brait	Lex Boedicker	Andrew Sundean	Jack Zyska	Andrew Williamson	Mikey Kluska	Danny Neri	Andrew Estrella
Feb. 25	Samford	Matt Prevesk	Andrew Brait	Lex Boedicker	Andrew Sundean	Jack Zyska	Andrew Williamson	Mikey Kluska	AJ Nessler	Andrew Estrella
Feb. 27	at FAU	Matt Prevesk	Andrew Brait	Lex Boedicker	Andrew Sundean	Jack Zyska	Andrew Williamson		Danny Neri	Andrew Estrella
Mar. 1	South Florida	Matt Prevesk	Andrew Brait	Lex Boedicker	Andrew Sundean	Jack Zyska	Andrew Williamson	-	AJ Nessler	Andrew Estrella
Mar. 2	South Florida	Matt Prevesk	Andrew Brait	Lex Boedicker	Andrew Sundean	Jack Zyska	Andrew Williamson	,	Danny Neri	Andrew Estrella
Mar. 3	South Florida	Matt Prevesk	Andrew Brait	Lex Boedicker	Andrew Sundean	Jack Zyska	Andrew Williamson			Mikey Kluska
Mar. 6	at #4 Florida	Matt Prevesk	Andrew Brait	Lex Boedicker	Andrew Sundean	Jack Zyska	Andrew Williamson	Andrew Estrella	Danny Neri	Mikey Kluska
Mar. 8	at Oklahoma*									
Mar. 9 Mar. 10	at Oklahoma*									
Mar. 10	at Oklahoma*									
Mar. 13	Stetson	*								
Mar. 15	Oklahoma State									
Mar. 16	Oklahoma State									
Mar. 17 Mar. 19	Oklahoma State FAU	đ								
Mar. 22	at Kansas*									
Mar. 23	at Kansas*									
Mar. 24	at Kansas*									
Mar. 26	at Jacksonville									
Mar. 28	Texas Tech*									
Mar. 29	Texas Tech*									
Mar. 30	Texas Tech*									
Apr. 2	at B-CU									
Apr. 3	North Florida									
Apr. 5	Kansas State*									
Apr. 6	Kansas State*									
Apr. 7	Kansas State*									
Apr. 10	at Stetson									
Apr. 12	West Virginia*									
Apr. 13	West Virginia*									
Apr. 14	West Virginia*									
Apr. 16	North Florida									
Apr. 19	Central Michiga									
	Central Michiga									
• • • •	Central Michiga									
Apr. 21	Central Michiga	n								
Apr. 23	FGCU									
Apr. 26	Cincinnati*									
Apr. 27	Cincinnati*									
Apr. 28	Cincinnati*									
May 3	at Houston*									
May 4	at Houston*									
May 5	at Houston*									
May 8 May 10	at North Florida Texas*	1								
May 10 May 11	Texas Texas*									
May 12	Texas Texas*									
May 12 May 14	B-CU									
May 14 May 16	at Baylor*									
May 17	at Baylor*									
May 18	at Baylor*									
	acbayion									

## 2024 STARTERS BY POSITION

Date	Opponent	C	1B	2B	3B	SS	LF	CF	RF	DH	SP
Feb. 16	Bryant	Neri	Boedicker	Estrella	Brait	Kluska	Prevesk	Nessler	Zyska	Sundean	Vespi
Feb. 17	Bryant	Canceled									
Feb. 18	Bryant	Canceled									
Feb. 21	at Miami	Neri	Boedicker	Estrella	Brait	Kluska	Prevesk	Nessler	Zyska	Sundean	Boxrucker
Feb. 23	Samford	Sundean	Boedicker	Estrella	Brait	Kluska	Prevesk	Nessler	Williamson	Zyska	Vespi
Feb. 24	Samford	Neri	Boedicker	Estrella	Brait	Kluska	Prevesk	Williamson	Zyska	Sundean	Nesbitt
Feb. 25	Samford	Sundean	Boedicker	Estrella	Brait	Kluska	Prevesk	Nessler	Williamson	Zyska	Castellano
Feb. 27	at FAU	Neri	Boedicker	Estrella	Brait	Kluska	Prevesk	Williamson	Zyska	Sundean	Boxrucker
Mar. 1	South Florida	Sundean	Boedicker	Estrella	Brait	Kluska	Prevesk	Williamson	Zyska	Nessler	Vespi
Mar. 2	South Florida	Neri	Boedicker	Estrella	Brait	Kluska	Prevesk	Williamson	Zyska	Sundean	Nesbitt
Mar. 3	South Florida	Sundean	Boedicker	Estrella	Brait	Kluska	Prevesk	Williamson	Zyska	Neri	Stagliano
Mar. 6	at #4 Florida	Neri	Boedicker	Estrella	Brait	Kluska	Prevesk	Williamson	Zyska	Sundean	Boxrucker
Mar. 8	at Oklahoma*										

1101.0	
Mar. 9	at Oklahoma*
Mar. 10	at Oklahoma*
Mar. 13	Stetson
Mar. 15	Oklahoma State*
Mar. 16	Oklahoma State*
Mar. 17	Oklahoma State*
Mar. 19	FAU
Mar. 22	at Kansas*
Mar. 23	at Kansas*
Mar. 24	at Kansas*
Mar. 26	at Jacksonville
Mar. 28	Texas Tech*
Mar. 29	Texas Tech*
Mar. 30	Texas Tech*
Apr. 2	at B-CU
Apr. 3	North Florida
Apr. 5	Kansas State*
Apr. 6	Kansas State*
Apr. 7	Kansas State*
Apr. 10	at Stetson
Apr. 12	West Virginia*
Apr. 13	West Virginia*
Apr. 14	West Virginia*
Apr. 16	North Florida
Apr. 19	Central Michigan
Apr. 20 (1)	Central Michigan
Apr. 20 (2)	
Apr. 21	Central Michigan
Apr. 23	FGCU
Apr. 26	Cincinnati*
Apr. 27	Cincinnati*
Apr. 28	Cincinnati*
May 3	at Houston*
May 4	at Houston*

May 5

May 8

May 10

May 11

May 12

May 14

May 16

May 17

May 18

at Houston\*

Texas\*

Texas\*

Texas\*

B-CU

at Baylor\*

at Baylor\*

at Baylor\*

at North Florida