





2024 UCF FOOTBALL GAME NOTES

GAME INFORMATION



SAM HOUSTON BEARKATS (1-0)

Head Coach K.C. Keeler Head Coach Gus Malzahn 11th Season at SHSU / 31st Overall 89-36 at SHSU / 263-109-1 Overall

UCF KNIGHTS (1-0)

4th Season at UCF / 13th Overall 25-16 at UCF / 102-54 Overall

Date	
Time	
Site	Orlando, Florida
Stadium	FBC Mortgage
	Natural Grass
	44,206
TV	ESPN+
Play-by-Play	James Westling
Analyst	
	FM 96.9/AM 740 The Game,
	Cirius YM 170 or 108
Play-by-Play	Marc Daniels
Analyst	
Sideline	
	UCFKnights YouTube
Play-by-Play	
	Sergio Ruiz Torres
	UCFKnights.com
Twitter/X	

2024 RECORD BREAKDOWN

Overall	1-0
Conference	0-0
Home	1-0
Away	0-0
Neutral	0-0

UCF, NOT CENTRAL FLORIDA

Please refer to the University of Central Florida as UCF, not Central Florida, on all references. Also, UCF is no longer the "Golden Knights" and instead simply known as the "Knights."

FIRST AND 10

- · After opening the season with a win for the ninth consecutive year, UCF welcomes Sam Houston to Orlando on Family Weekend. Kickoff is set for 6:30 p.m. at FBC Mortgage Stadium in the first meeting between the programs, and the contest will air live on ESPN+.
- In conjunction with the Orlando Health Arnold Palmer Hospital for Children, the Knights will recognize Childhood Cancer Awareness Month leading up to and during the Sept. 7 game against Sam Houston.
- The Black and Gold will also don special UCF helmet decals created and designed by the pediatric patients from the hospital, which the Knights wore during their spring game earlier this year.
- · Now in his fourth season leading the Knights, UCF head coach Gus Malzahn is 4-0 in season openers with the Black and Gold and 12-1 overall in 13 seasons as a head coach. Malzahn was 7-1 at Auburn and 1-0 at Arkansas State, in addition to his mark with the Knights.
- In a dominant 57-3 victory against New Hampshire last Thursday, the Knights rushed for 454 vards, the second most in program history behind the 461-yard mark UCF recorded against Gardner-Webb on Sept. 5, 1992. The 454 yards rushing are the most by any team in the nation this season and the most by a power four conference team since 2022.
- The Knights have ranked among the nation's top 10 in rushing offense each of the past two seasons and averaged 8.4 yards per rush in the season opener, the second-best mark in program history.
- UCF had eight different players record a rushing attempt in the game and 14 rushing plays went for 10 yards or more, headlined by a 60-yard rush from RJ Harvey.
- The Knights' 639 yards of total offense are the eighth most by a team this season and the second most by a Big 12 Conference team.
- · UCF's defense forced two turnovers against the Wildcats and limited UNH to just nine first downs and four through the first three guarters. The Knights also held New Hampshire to 2-of-15 on third downs, the best mark by any Big 12 defense in week one and the ninth best in the country.
- Malzahn owns 102 career wins, as he is the only coach to ever win 100 career games as a high school coach and 100 career games at the FBS level as a collegiate head coach. UCF also is one of just 13 programs to earn bowl eligibility in each of the past eight seasons and the only team from the state of Florida.



2024 SCHEDULE & RESULTS



W. 57-3











at Florida Oct. 5 6-8 p.m. Window



Cincinnati* Oct. 12



Oct. 19











Nov. 9







Nov. 29

8 p.m.

QUICK FACTS

GENERAL INFORMATION

School	University of Central Florida
City, State, Zip	Orlando, Fla., 32816
Founded	1963
Enrollment	68,442
Nickname	Knights
School Colors	Black and Gold
Stadium	FBC Mortgage Stadium
Capacity	44,206
Surface	419 Bermuda Grass
Affiliation/Conference	NCAA DI - FBS/Big 12
University President	Alexander N. Cartwright
Director of Athletics	Terry Mohajir
Ticket Office Phone	407-UCF-1000

STRATEGIC COMMUNICATIONS

Assistant AD	Justin Wilson
Email	jwilson@athletics.ucf.edu
Cell	336-660-8584
Senior Associate AD	Adam Widman
Email	awidman@athletics.ucf.edu
Cell	614-572-6903
Press Box Phone	336-660-8584
Website	UCFKnights.com
Twitter/X	@UCF_Football
Facebook	/UCFFootball
<u>Instagram</u>	UCF.Football
Cell Press Box Phone Website Twitter/X Facebook	614-572-6903 336-660-8584 UCFKnights.com @UCF Football /UCFFootball

UCF FOOTBALL STAFF

Head Coach	Gus Malzahn
Defensive Coordinator/LBs	Ted Roof
Offensive Coordinator/WRs	Tim Harris
Co-Defensive Coordinator/DBs	Addison Williams (Booth)
Co-Offensive Coordinator/QBs	Darin Hinshaw (Booth)
Special Teams Coordinator/TEs	Brian Blackmon
Offensive Line	Herb Hand
Defensive Tackles	Kenny Martin
Defensive Ends/Rush	Kenny Ingram
Run Game Coordinator/RBs	Kam Martin
Special Teams Analyst	Ben Larson
Defensive Analyst	Conor Raad
Offensive Analyst	Neal Posey
Analyst	Sean Beckton Sr.
Offensive Graduate Assistant	Nate Craig-Myers
Offensive Graduate Assistant	Josh Fridrich
Defensive Graduate Assistant	Alex Ward
Defensive Graduate Assistant	Michael Mosah
Associate AD, Sports Medicine	Brian Lund
Director of Football Strength & C	ond. Anthony Kincy
Assoc. Dir. of Sports Performance	Morris Henry
Asst. Dir. of Sports Performance	Andrew Shirek Espinoza
Asst. Dir. of Sports Performance	Sean Beckton Jr.

FOOTBALL INFORMATION

Bowl Seasons	2005, 2007, 2009, 2010, 2012, 2013,		
2014, 2016, 2017	, 2018, 2019, 2020, 2021, 2022, 2023		
First Year of Football/First Year of FBS Football			

	1979/1996
All-Time Record	296-233-1 (.558)
FBS Record (Since 1996)	199-147 (.575)
Record at FBC Mortgage Stadium	83-26 (.761)

THE OPPONENT



- The Sam Houston Bearkats are in their second year as an FBS team and first season of bowl eligibility after reclassifying.
- Sam Houston defeated Rice, 31-14, in its season opener last Saturday after jumping out to a 17-0 lead in the
- Quarterback Hunter Watson threw for 229 yards and two TDs and had 57 yards rushing, despite being sacked six times. Their top wide receiver lfe Adeyi is back this year after missing most of last season with an injury. He caught a 32-yard TD in the Rice game.
- Head Coach K.C. Keeler, now in his 10th season at SHSU, has compiled an 89-36 overall record with the program and is 263-109-1 overall in 31 years as a head coach. He is the only coach in FCS history to win national titles at multiple schools (Delaware 2003; Sam Houston 2020). He won the Eddie Robinson Award (FCS top coach) in 2016 and owns the highest number of postseason wins among all active FCS head coaches. all active FCS head coaches.

SAM HOUSTON SCHEDULE		
A31	at Rice	W, 34-14
S7	at UCF	5:30 P.M.
S14	HAWAII	6:00 P.M.
S21	NM STATE	6:00 P.M.
S28	TEXAS STATE	2:00 P.M.
03	at UTEP	8:00 P.M.
016	WKU	6:00 P.M.
022	at FIU	6:30 P.M.
029	LOUISIANA TECH	7:00 P.M.
N16	at Kennesaw State	2:00 P.M.
N23	at Jacksonville State	11:00 A.M.
N29	LIBERTY	2:30 P.M.
All times	CT	

× KNIGHT NOTES

CHILDHOOD CANCER AWARENESS GAME

The UCF football team, in conjunction with the Orlando Health Arnold Palmer Hospital for Children, will recognize Childhood Cancer Awareness Month leading up to and during Saturday's game.

After a successful spring game, which featured pediatric patients from the hospital creating their own UCF helmet logos for the game, the two organizations will now showcase these brave patients once again during Childhood Cancer Awareness Month as they continue in the fight for their lives. The football team will again don specially designed logos on each side of their helmets.

RUNNING WILD

After ranking among the nation's top 10 in rushing offense the past two seasons, the UCF football program is poised to have another strong year on the ground in 2024. The Knights rushed for 454 yards, the second most in program history, last Thursday night to earn a 57-3 victory against New Hampshire in the season opener.

Additionally, UCF's 8.4 rushing yards per carry were the second most in a single game in program history. The Black and Gold had eight different players carry the football in the contest with five Knights rushing for at least 40 yards. UCF had 14 rushes of 10 yards or more, headlined by a 60-yard rush from running back RJ Harvey.

The Knights were fourth nationally in rushing offense with 228.2 rushing yards per game last season. UCF rushed for 200 or more yards in nine of its 13 games in 2023 and has picked up where it left off to start the 2024 season. The Knights have rushed for 140 or more yards in each game the last two seasons, the only team in the nation to accomplish the feat.

ANOTHER 100-YARD GAME FOR HARVEY

UCF running back RJ Harvey surpassed 100 yards rushing for the ninth time in his career in the Knights' season opener with 142 rushing yards on 11 carries. He averaged 12.9 yards per rush in the victory, the second most by an individual in program history.

Dating back to 2023, the Doak Walker Award Preseason Watch List selection has rushed for 100 or more yards in three consecutive games and in nine of his last 10 games.

MENTOR VS. MENTEE

Knights head coach Gus Malzahn will notice a familiar face on the Sam Houston sidelines Saturday, as the Bearkats' first-year defensive coordinator Skyler Cassity was a student assistant for Malzahn at Auburn in 2016. He assisted with the Tigers' recruiting and offense during his time as a student.



X KNIGHT TRENDS (2024)

× KNIGHI IKENDS	(2024)
Overall	1-0
Big 12	0-0
Non-Conference Home	1-0 1-0
Away	0-0
Neutral	0-1
Current overall streak	Won 1
Current home streak	Won 3
Current conference streak Current road streak	Won 1 Lost 1
Current neutral site streak	Lost 1
Current bowl streak	Lost 1
Last win	8/29/24, New Hampshire, 57-3
Last loss	12/21/23, vs Georgia Tech, 30-17
Day game Night game	0-0 1-0
TV game	1-0
ABC	0-0
ESPN	0-0
ESPN2	0-0
Fox Sports 1	0-0 0-0
Fox Sports 2	0-0
August	1-0
September	0-0
October	0-0
November vs. FBS Top-25 teams	0-0 0-0
vs. FBS non-ranked teams	0-0
On artificial turf	0-0
On natural grass	1-0
Scoring first	1-0
Opponent scores first	0-0
Leading after 1st quarter Trailing after 1st quarter	<u>1-0</u> 0-0
Tied after 1st quarter	0-0
Leading at halftime	1-0
Trailing at halftime	0-0
Tied at halftime	0-0
Leading after 3rd quarter Trailing after 3rd quarter	<u>1-0</u> 0-0
Tied after 3rd quarter	0-0
Overtime	0-0
Scoring 0-14 points	0-0
Scoring 15-28 points	0-0
Scoring 29-39 points Scoring 40+ points	0-0 1-0
Allowing 0-14 points	1-0
Allowing 15-28 points	0-0
Allowing 29+ points	0-0
With 100-yard rusher	1-0
Allow 100-yard rusher With 300-yard passer	0-0 0-0
Allow 300-yard passer	0-0
Outgain opponent	1-0
Total offense 300+ yards	1-0
Allow 300+ yards total offense	
Total offense 400+ yards Allow 400+ yards total offense	1-0 9 0-0
Total offense 500+ yards	1-0
Allow 500+ yards total offense	
Total offense 600+ yards	1-0
Allow 600+ yards total offense	
No turnovers Less than three turnovers	0-0
Three or more turnovers	1-0 0-0
No takeaways	0-0
Two or more takeaways	1-0
Commit fewer turnovers	1-0
Equal turnovers Commit more turnovers	0-0
Commit more turnovers Control time of possession	0-0 1-0
Opponent controls time of pos	
Games decided by 1-8 points	0-0
Games decided by 9-16 points	
Games decided by 17-24 points	
Games decided by 25+ points Win Coin Toss	1-0 0-0
Lose Coin Toss	1-0
Black Jerseys with White Num	
Knightmode Black Jerseys with	
Lightmode Jerseys with Gold N	
White Jerseys	0-0

× KNIGHT NOTES

UCF IN SEASON OPENERS

UCF now owns a 35-10 all-time mark in season openers and has won the first game of the season in each of the last nine years dating back to the 2016 season with last Thursday's victory against New Hampshire.

MALZAHN IN SEASON OPENERS

In 13 seasons as a collegiate head coach, Gus Malzahn has compiled a 12-1 record in the opening game of the year with his program. He's 4-0 as the head coach of the Knights and has won his last nine season openers dating back to the 2016 season at Auburn. His UCF teams have outscored opponents 205-50 in season openers.

OFFENSIVE GURU

Known as one of the best offensive minds in college football, not only have UCF offenses ranked among the nation's best each season under head coach Gus Malzahn, but also several of the nation's other top offenses have connections to Malzahn.

North Carolina, which ranked seventh nationally in total offense (491.2) last season, is led by offensive coordinator Chip Lindsey, who spent the 2022 season as UCF's offensive coordinator and also worked under Malzahn at Auburn. Texas State head coach GJ Kinne had the Bobcats ranked 15th in total offense last year. Kinne accepted the head coaching job after spending the 2021 season as the Knights' offensive coordinator.

SMU, which was 16th in the nation in total offense in 2023, is coached by Rhett Lashlee, who Malzahn coached at Springdale High School in Arkansas and then later hired at Auburn.

ELITE TERRITORY

UCF head coach Gus Malzahn is the only coach to ever win 100 career games as a high school coach and 100 career games at the FBS level as a collegiate head coach. Malzahn was the head coach at Hughes High School from 1992-1995, Shiloh Christian High School from 1996-2000 and Springdale High School from 2001-05 with all three located in the state of Arkansas.

Malzahn's first collegiate head coaching job was at Arkansas State in 2012, before spending the next eight seasons at Auburn and then taking over at UCF.

UCF CONSISTENTLY AMONG NCAA STAT LEADERS

UCF finished the 2023 season ranked among the top 10 in two major offensive categories: eighth nationally in total offense (487.0 yards per game) and fourth in rushing offense (228.2).

The Knights are no strangers to qualifying among the nation's top offenses and rushing attacks. Here's a recent history of where UCF has landed in final NCAA stat numbers and rankings:

487.0

Total Offense

2024

2023	7th	492.2
2020	2nd	568.1
2019	2nd	540.5
2018	5th	522.7
2017	5th	530.5
Rushing		
Rushing 2024	4th	228.2
· ·	4th 4th	228.2 233.2
2024		
2024 2023	4th	233.2

8th

X

KNIGHT NOTES (Cont.)

HOME-FIELD ADVANTAGE

UCF's all-time record of 83-26 (.761) ranks in the top 15 in the nation for best win percentage in a current home stadium. The Knights earned win No. 80 against Villanova in 2023.

Since 2017, the Knights are 40-6 in home games at FBC Mortgage Stadium.

The Knights finished last season with a 4-2 home record and were undefeated at home in 2021, marking the seventh time in UCF's FBS era, the ninth overall, and the fourth time in five years.

UCF AT HOME 2017 (7-0)

W-Florida International (8-31-17)

W-Memphis

W—East Carolina

W-Austin Peay

W-Connecticut

W-#22 South Florida

W-#16 Memphis (AAC Championship)

2018 (8-0)

W-South Carolina State

W-Florida Atlantic

W-Pittsburgh

W-SMU

W-Temple

W-Navy

W-#19 Cincinnati

W—Memphis (AAC Championship)

2019 (6-0)

W-Florida A&M

W-Stanford

W-Connecticut

W—East Carolina

W-Houston

W—South Florida

2020 (2-2)

L—Tulsa (34-26, 10-3-20, ended 21-game home win streak)

W-Tulane

W-Temple

L-#7 Cincinnati (36-33, 11-21-20)

2021 (7-0)

W—Boise State

W-Bethune-Cookman

W—East Carolina

W-Memphis

W—Tulane

W-Connecticut

W—South Florida

2022 (5-2)

W-South Carolina State

L-Louisville, 20-14, 9-9-22, ended eight-game home win streak)

W-Georgia Tech

W-SMU

W—Temple

W-#20 Cincinnati

L-Navy

2023 (4-2)

W—Kent State

W-Villanova

L—Baylor

L—West Virginia

W -#15 Oklahoma State

W-Houston

2024 (1-0)

W-New Hampshire

KEEP AN EYE ON...

Seven UCF student-athletes appeared on a preseason watch list in advance of the start of the 2024 season. Below is a comprehensive list:

- RB RJ Harvey (Doak Walker Award, Maxwell Award)
- WR Kobe Hudson (Biletnikoff Award)
- DT Lee Hunter (Outland Trophy, Bednarik Award, Lombardi Trophy, Bronko Nagurski Trophy)
- QB KJ Jefferson (Maxwell Award, Davey O'Brien Award, Johnny Unitas Award)
- OL Caden Kitler (Earl Campbell Tyler Rose Award)
- WR Xavier Townsend (Paul Hornung Award)
- DB William Wells (Wuerffel Trophy)


NEW COORDINATORS, NEW COACHES

UCF's offense and defense could look different in 2024, as the Knights have new coordinators on both sides of the ball. Tim Harris Jr. returns to the Black and Gold to help direct the offense after spending the 2023 season at Miami. He spent the 2021-22 seasons on staff with the Knights in Malzahn's first two seasons.

Ted Roof, who won a national championship with Malzahn when the two were coordinators at Auburn in 2010, takes over the defense for the season. Additionally, Trovon Reed was hired as cornerbacks coach in January 2024.

LEADING THE CHARGE

Quarterback KJ Jefferson, running back RJ Harvey, offensive lineman Marcellus Marshall and linebacker Ethan Barr have been voted team captains of the 2024 UCF football quad. The selections mark the first time that each captain has been a transfer student-athlete.



× KNIGHT NOTES (Cont.)

SENIOR BOWL WATCH LIST

A program-record 11 UCF football standouts—defensive back Brandon Adams, defensive tackle Ricky Barber, running back Peny Boone, running back RJ Harvey, wide receiver Kobe Hudson, defensive lineman Lee Hunter, quarterback KJ Jefferson, defensive end Malachi Lawrence, offensive lineman Marcellus Marshall, defensive back Mac McWilliams and linebacker Deshawn Pace — were named to the watch list for the 2025 Reese's Senior Bowl All-Star Game.

Held annually in Mobile, Alabama, the 2025 game is slated for Saturday, Feb. 1, 2025 at Hancock Whitney Stadium on the South Alabama campus.

PRESEASON PROJECTIONS

For the second consecutive year, UCF was picked to finish eighth in the Big 12 Conference Preseason Poll by the media. Conference newcomer Utah was picked to win the league in 2024.

2024 Big 12 Football Media Preseason Poll

1. Utah (20)	906
2. Kansas State (19)	889
3. Oklahoma State (14)	829
4. Kansas (5)	772
5. Arizona (3)	762
6. Iowa State	661
7. West Virginia	581
8. UCF	551
9. Texas Tech	532
10. TCU	436
11. Colorado	400
12. Baylor	268
13. BYU	215
14. Cincinnati	196
15. Houston	157
16. Arizona State	141

First-place votes in parenthesis.

UCF FOOTBALL ON THE RADIO

Longtime UCF radio play-by-play veteran Marc Daniels is in his 30th season in that role in 2024. He's also UCF's director of broadcasting. Analyst Gary Parris (a former Florida State player) is in his 29th season in that position. They are joined by Scott Adams (pre-game host and sideline reporter—in his 23rd season) and Frank Lovre (engineer, in his 33rd season).

Pre-game coverage begins two hours before kickoff and features a preview of the game with interviews from UCF players and coaches-including coach Gus Malzahn and athletics director Terry Mohajir. All games and radio shows can be heard on 96.9FM/740AM--and UCF fans can access all broadcasts from anywhere with the iHeart app (search for 96.9 The Game).

28-26

MALZAHN VS. OPPONENTS

Alabama 3-5	Minnesota 0-1
Alabama A&M 1-0	Ole Miss7-1
Alabama State1-0	Mississippi State 5-3
Alcorn State1-0	Missouri2-0
Arkansas 7-1	Navy0-2
Arkansas State2-0	Nebraska0-1
Baylor 0-1	New Hampshire1-0
Bethune-Cookman 1-0	North Texas1-0
Boise State2-0	Oklahoma 0-2
Cincinnati2-1	Oklahoma State 1-0
Clemson0-2	Oregon1-1
Duke 0-1	Purdue1-0
East Carolina1-1	Samford 2-0
Florida 1-1	San Jose State 2-0
Florida Atlantic2-0	South Alabama1-0
Florida International 1-0	South Carolina 1-1
Florida State0-1	South Carolina State 1-0
Georgia2-7	SMU1-1
Georgia Southern 1-0	Southern Miss1-0
Georgia Tech1-1	South Florida2-0
Houston1-0	Temple2-0
Idaho 1-0	Tennessee2-1
Jacksonville State1-0	Texas A&M5-3
Kansas 0-1	Texas Tech0-1
Kansas State1-1	Troy1-0
Kent State2-0	Tulane3-1
Kentucky2-0	UCF0-1
Liberty 1-0	UConn1-0
LSU3-5	Vanderbilt 1-0
Louisiana 1-0	Villanova1-0
ULM 3-0	Washington1-0
Louisiana Tech1-0	Washington State1-0
Louisville1-2	West Virginia 0-1
Memphis 3-0	Western Carolina1-0
Mercer1-0	Western Kentucky0-1
Middle Tennessee1-0	Wisconsin 0-1

MEDIA POLICIES

INTERVIEW POLICY

All interviews must be coordinated through the UCF Athletics strategic communications office. Please do not attempt to contact players, coaches or other team personnel directly by any means of communication, including personal phone numbers, email and social media accounts.

CLOSED PRACTICES

Practices are not open to the media during the season.

MEDIA AVAILABILITIES

The UCF football team will hold a Monday press conference with head coach Gus Malzahn and two players each week at 11:30 a.m. in the Steve and Brenda Sloan Media Room at FBC Mortgage Stadium.

POSTGAME INTERVIEWS

Coach Malzahn and selected student-athletes will meet the media following the game in the Steve and Brenda Sloan media room for home games and will use a designated location for road games. UCF's locker room is closed to the media.

COLLEGEPRESSBOX.COM

Collegepressbox is the official media website for Division I football. Access and download game notes, quotes, statistics, media guides, headshots, logos and more for all FBS schools, conferences, postseason games, awards and the College Football Playoff. For access, please register for an account at collegepressbox.com/register. And please follow us on social media.

ATTENDANCE **NOTES**

Milestone Attendance Marks

- Including an exhibition game against Team Moscow in 1992, 6,337,838 spectators have attended UCF home games since 1979.
- · Including all games, home, away, neutral and exhibition, since 1979 12,842,361 spectators have watched the Knights play in person.
- Since opening FBC Mortgage in 2007, 3,529,280 fans have attended UCF home football games.

Largest Home Crowds in UCF History

		Opponent (Year)	ttendance
	1.	Tulsa (2005 - C-USA Champ.)	51,978
	2.	Virginia Tech (2000)	50,220
	3.	Miami (2009)	48,453
	4.	Cincinnati (2018)	47,795
	5.	South Carolina (2013)	47,605
	6.	South Florida (2017)	47,129
	7.	South Florida (2008)	46,805
	8.	South Florida (2006)	46,708
	9.	Marshall (2007)	46,103
	10.	South Florida (2013)	45,952
ı	LICE	layed at the Florida Citrus Boyd from	n 1070 06

UCF played at the Florida Citrus Bowl from 1979-06 until FBC Mortgage Stadium opened in 2007.

Largest Away Crowds in UCF History

	Opponent (Year)	Attendance
1.	Michigan (2016)	109,295
2.	Ohio State (2012)	104,745
3.	Penn State (2002)	103,029
4.	Penn State (2004)	101,715
5.	Texas (2009)	101,003
6.	Penn State (2013)	92,855
7.	Florida (2006)	90,210
8.	Georgia (1999)	86,117
9.	Florida (1999)	85,346
10.	Alabama (2000)	83,818

RECORD AT FBC MORTGAGE STADIUM OVERALL 83-26 CONFERENCE 52-16 POSTSEASON 3-0 **Outscored Opponents** 3,402-1,872


Outst	3,402	-1,072							
GAMES (without 1992 exhibition game)									
1	9/22/79	at St. Leo	W	21-0					
100	10/8/88	New Haven	L	23-31					
200	9/27/97	at Auburn	L	14-41					
250	11/24/01	Louisiana-Lafayette	W	31-0					
300	9/9/06	at Florida	L	0-42					
350	9/4/10	South Dakota	W	38-7					
400	11/29/13	S. Florida	W	23-20					
450	11/18/17	at Temple	W	45-19					
500	11/20/21	UConn	W	49-17					
530	8/29/24	New Hampshire	W	57-3					
HOM	IE WINS								
1	9/29/79	Fort Benning		7-6					
100	10/26/02	Akron		28-17					
194	8/29/24	New Hampshire		57-3					
AWA	Y WINS (do	es not include neutral-s	sites)						
1	9/22/79	at St. Leo		21-0					
50	10/24/09	at Rice		49-7					

FOOTBALL BOWL SUBDIVISION ERA GAMES										
1	8/29/96	William & Mary	W	39-33						
100	11/13/04	at Ball State	L	17-21						
300	10/24/20	Tulane	W	51-34						
346	8/29/24	New Hampshire	W	57-3						

at Cincinnati

11/4/23

FOOTBALL BOWL SUBDIVISION ERA WINS										
1	8/29/96	William & Mary	39-33							
50	10/21/05	Tulane	34-24							
100	10/13/12	Southern Miss	38-31 (2OT)							
150	9/29/18	Pittsburgh	45-14							
199	8/29/24	New Hampshire	57-3							



	2024 UCF ROSTER					
No.	Name	Pos.	Ht.	Wt.	Year	Hometown/High School (Previous School)
0	Johnny Richardson	RB	5-7	170	5th	Lake Wales, Fla./Lake Wales
0	Brandon Adams	DB	6-3	190	Sr.	Atlanta, Ga./Arabia Mountain
1	KJ Jefferson	QB	6-3	247	5th	Sadie, Miss./North Panola (Arkansas)
1	Ja'Cari Henderson	DB	6-0	171	r-So.	Sanford, Fla./Seminole
2	Kobe Hudson	WR	6-1	200	5th	Pine Mountain, Ga./Troup County (Auburn)
<u>2</u> 3	Lee Hunter Xavier Townsend	DT WR	6-4 5-11	320 185	r-Jr. Jr.	Mobile, Ala./Blount (Auburn) Tampa, Fla./Berkeley Prep
3	Deshawn Pace	LB	6-2	212	5th	Cincinnati, Ohio (Colerain/Cincinnati)
4	Chauncey Magwood	WR	6-0	187	r-Jr.	Leesburg, Ga./Lee County (Kentucky)
4	Braeden Marshall	DB	5-10	183	So.	Lake Mary, Fla./Lake Mary
5	Randy Pittman Jr.	TE	6-2	225	So.	Panama City, Fla./Mosley
5	Ricky Barber	DT	6-3	295	5th	Louisville, Ky./Doss (Western Kentucky)
6	Kylan Fox	TE	6-4	229	Fr.	Valdosta, Ga./Grayson
6	Isaiah Nixon	DE	6-4	240	r-Fr.	St. Petersburg, Fla./Lakewood
7	RJ Harvey	RB	5-9	208	5th	Orlando, Fla./Edgewater (Virginia)
7	Antione Jackson	DB	6-1	175	So.	Lauderhill, Fla./Dillard (East Carolina)
8	Bredell Richardson	WR	6-1	195	Fr.	Tampa, Fla./Carrollwood Day
8	Demari Henderson	DB	6-0	179	Jr.	Sanford, Fla./Seminole
9	Ja'Varrius Johnson Sheldon Arnold	WR DB	5-10 6-1	180 191	5th 5th	Trussville, Ala./Hewitt-Trussville (Auburn) Loganville, Ga./Loganville (ETSU)
10	Dylan Rizk	QB	6-2	205	r-Fr.	Fort Lauderdale, Fla./Cardinal Gibbons
10	Quadric Bullard	DB	6-0	170	5th	Dania Beach, Fla./Chaminade-Madonna
11	Jacurri Brown	QB	6-4	220	r-So.	Valdosta, Ga./Lowndes (Miami)
11	Nyjalik Kelly	DE	6-5	250	Jr.	Oakland Park, Fla./Dillard (Miami)
12	EJ Colson	QB	6-1	200	Fr.	Byron, Ga./Cedar Grove
12	Bryon Threats	DB	5-10	195	Sr.	Columbus, Ohio/Coffman (Cincinnati)
13	Peny Boone	RB	6-1	232	Sr.	Detroit, Mich./Martin Luther King (Toledo)
13	Ladarius Tennison	DB	5-10	200	5th	Rockledge, Fla./Rockledge (Auburn/Ole Miss)
14	Jesiah Pierre	LB	6-2	246	5th	Mount Dora, Fla./Mt. Dora Christian (Texas Tech)
15	Tyree Patterson	WR	6-2	186	r-Fr.	Eustis, Fla./Eustis
15	Daylan Dotson	DE	6-3	255	r-Sr.	Savannah, Ga./Jenkins (Tennessee-Martin)
16	Jacoby Jones	WR	6-3	228	5th	Tunica, Miss./Rosa Fort (Ohio)
16 17	TJ Bullard Riley Trujillo	LB	6-1	200 219	r-So. Fr.	Tampa, Fla./Berkeley Prep
17	Jaylen "AP" Heyward	QB DB	6-3 6-0	185	Fr.	Jacksonville, Fla./Bartram Trail Rockledge, Fla./Rockledge
18	Jakob Gude	DB	5-11	182	Fr.	Atlanta, Ga./Langston Hughes
19	Jarrad Baker	WR	5-11	170	5th	Eau Gallie, Fla./Eau Gallie
19	Hudson Gibbs	DB	5-9	185	r-Fr.	Winter Park, Fla./Winter Park
20	Kam Ingram	RB	5-8	184	r-Jr.	Auburn, Ala./Fayetteville (Bethune-Cookman)
20	Mac McWilliams	DB	5-10	185	r-Sr.	Pensacola, Fla./Pine Forest (UAB)
21	Stacy Gage	RB	5-11	210	Fr.	Tampa, Fla./St. Thomas Aquinas
21	Cedrick Hawkins	DB	6-0	185	r-Fr.	Titusville, Fla./Cocoa (Ohio State)
22	Myles Montgomery	RB	5-11	205	r-Jr.	Jacksonville, Fla./Fletcher (Cincinnati)
22	Qua Birdsong	LB	6-3	202	Fr.	Roanoke, Ala./Troup County
23	Tre'Quon Fegans	DB	6-1	190	r-So.	Alabaster, Ala./Thompson (Alabama/USC)
24 25	Xe'ree Alexander Camden Vining	LB LB	6-2 6-0	223 225	So. r-Jr.	Auburn, Wash./Kennedy Catholic (Idaho) Bradenton, Fla./St. Stephens Episcopal
26	Brock Hansel	QB	5-10	168	r-So.	Lake Worth, Fla./Park Vista
26	Christian Peterson	DB	5-9	175	Fr.	Dothan, Ala./Westlake
27	Chasen Johnson	DB	6-1	181	Fr.	Sanford, Fla./Seminole
28	Andrew Harris	LB	6-2	223	So.	Altamonte Springs, Fla./Lake Brantley
29	William Wells	DB	6-2	196	Sr.	West Palm Beach, Fla./Suncoast
30	Kam Moore	LB	6-1	221	Jr.	Sanford, Fla./Seminole
31	DJ McCormick Jr.	LB	6-1	201	Fr.	Rockledge, Fla./Rockledge
32	Ethan Barr	LB	6-3	245	5th	Flower Mound, Texas/Marcus (Vanderbilt)
32	Michael Carter	P	6-2	188	r-So.	Clermont, Fla./Lake Minneola
33	Kaven Call	DE	6-3	240	So.	Apopka, Fla./Apopka
34	Terrell Jackson	DB	6-1	181	r-So.	Jacksonville, Fla./Trinity Christian
35 36	Colton Boomer Chase Jarrett	PK DB	5-10 6-0	175 195	Jr. Fr.	Lake Mary, Fla./Lake Mary Tampa, Fla./Plant
37	Preston Foreman	RB	5-11	190	r-So.	Cocoa Beach, Fla./Viera
38	Jashad Presley	DB	6-2	220	Fr.	Orlando, Fla./Dr. Phillips
39	R.D. Cooper	DB	6-2	185	r-Jr.	Fort Myers, Fla./Fort Myers (North Alabama)
40	Mitch McCarthy	P	6-5	230	Jr.	Melbourne, Australia/Frankston
41	Jack Morgan	TE	6-4	215	r-Jr.	Mount Dora, Fla./Mount Dora
41	Gage King	LS	6-4	250	5th	El Dorado Hills, Calif./Oak Ridge (Arizona State)
	_					



2024 UCF ROSTER

No.	Name	Pos.	Ht.	Wt.	Year	Hometown/High School (Previous School)
42	Aidan Fedigan	LS	6-0	213	r-So.	DeLand, Fla./DeLand
43	Tyler Wrenn	RB	5-11	195	r-So.	Fort Pierce, Fla./Vero Beach (Chowan)
44	Evan Morris	TE	6-5	245	5th	Ovid, Mich./Ovid-Elsie (Michigan State)
44	Matthew Alexander	DT	6-3	280	r-Jr.	Buford, Ga./Buford
45	Quentin Hatch	LB	6-1	215	r-Jr.	Orlando, Fla./West Orange (Lake Erie College)
46	Nicholas Antoine	DB	6-4	198	r-Fr.	Daytona Beach, Fla./Mainland
48	Troy Ford Jr.	LB	6-2	235	r-Fr.	Savannah, Ga./Calvary Day
49	Quinten Johnson	LB	6-0	240	r-Jr.	Detroit, Mich./Voyager College Prep (Fresno City)
50	Pat Barnett	OL	6-6	315	r-Sr.	Key West, Fla./Key West
51	Jack Bernstein	LS	6-0	235	r-So.	Alpharetta, Ga./Alpharetta (Georgia State)
51	Malachi Lawrence	DE	6-4	250	r-Jr.	Louisville, Ky./DuPont Manual
52	Caden Kitler	OL	6-3	295	r-So.	Plano, Texas/John Paul II
53	Keeron Henderson	LB	6-2	225	r-Jr.	Richmond, Va./Highland Springs (Army)
54	Waltclaire Flynn	OL	6-2	304	Fr.	Grayson, Ga./Grayson
55	Cameron Kinnie	OL	6-3	315	r-Sr.	Suwanee, Ga./Collins Hill (Georgia)
55	John Walker	DT	6-4	300	So.	Kissimmee, Fla./Osceola
56	Jonathan Cline	OL	6-4	315	r-Fr.	Cartersville, Ga./Cartersville
58	Josh Dorsainvil	DE	6-5	230	r-Jr.	Orange Park, Fla./Ridgeview (Savannah State)
59	Keyon Cox	OL	6-5	300	r-Fr.	Phenix City, Ala./Central
62	Jabari Brooks	OL	6-3	335	r-Sr.	Sandersville, Ga./Washington County (Samford)
64	Shaheem Hill	OL	6-4	342	r-So.	Orlando, Fla./Edgewater
66	Colin Cook	OL	6-3	339	r-Sr.	Baton Rouge, La./Parkview Baptist (Evangel [Springfield])
68	Ethan Higgins	OL	6-6	280	r-Fr.	Brooksville, Fla./Hernando Christian
69	Paul Rubelt	OL	6-11	330	r-Sr.	Frankfurt-Oder, Germany/Frankfurt-Oder
70	Chase Malamala	OL	6-6	321	Fr.	Palm Beach Gardens, Fla./Benjamin
71	Thomas Gearity	OL	6-4	312	Fr.	St. Cloud, Fla./Osceola
72	Marcellus Marshall	OL	6-5	310	r-Sr.	Morgantown, W. Va./Morgantown (Kent State)
73	Wes Dorsey	OL	6-7	315	5th	Knoxville, Tenn./Grace Christian (Western Kentucky)
74	Matthew Prigmore	OL	6-2	320	r-Fr.	Weston, Fla./Cypress Bay
75	Andrew Phelan	OL	6-3	279	r-Fr.	Orlando, Fla./East River
76	Adrian Medley	OL	6-5	305	5th	Pensacola, Fla./Pensacola
77	Keegan Smith	OL	6-3	314	r-Jr.	Jackson, Mich./ Jackson Lumen Christi Catholic (Central Michigan)
78	Amari Kight	OL	6-7	318	5th	Alabaster, Ala./Thompson (Alabama)
80	Trent Whittemore	WR	6-4	211	r-Sr.	Gainesville, Fla./Bucholz (Florida)
80	Grant Reddick	K/P	5-10	200	r-Fr.	Orlando, Fla./Boone
81	Kason Stokes	WR	6-2	186	Fr.	Tampa, Fla./Armwood
82	Jordyn Bridgewater	WR	6-0	170	Fr.	New Orleans, La./West Orange (FL)
83	Reece Adkins	TE	6-6	250	r-Sr.	Lake Mary, Fla./Lake Mary (Eastern Kentucky)
84	Thomas Wadsworth	TE	6-3	240	r-So.	Melbourne, Fla./Melbourne
85	Carson Hinshaw	WR	5-10	170	Fr.	Lake Mary, Fla./Lake Mary
86	Jordan Davis	TE	6-4	250	r-Sr.	Sanford, Fla./Seminole
87	Dwartney Wortham	WR	6-0	175	r-So.	Columbus, Ga./Troup County
87	Andrew Rumph	DT	6-3	305	r-Fr.	Palmetto, Fla./Palmetto
88	Derrick LeBlanc	DT	6-5	295	r-Fr.	Opa-locka, Fla./Osceola (Oklahoma)
88	Grant Stevens	TE	6-4	225	r-So.	Ponte Vedra Beach, Fla./Nease
89	Caleb Rollerson	WR	6-2	205	Fr.	Ocala, Fla./Hawthorne
90	Marcus Downs	DT	6-5	300	Fr.	Greenville, S.C./Riverside
91	Keshaun Hudson	DT	6-1	323	r-So.	Fort Lauderdale, Fla./Dillard
98	Tyreek'e Robinson	DT	6-2	320	Fr.	Bradenton, Fla./Manatee
98	Kevin Carrigan	K/P	6-1	198	Jr.	Warrington, Pa./Central Bucks South (Bloomsburg)
	Jamaal Johnson	DE	6-2	252	r-So.	Miami, Fla./Chaminade-Madonna
	3441.301113011	- DL	<u> </u>	232	. 50.	whathi, thai, Chathinade Wadonila

Coaching Staff

Head Coach: Gus Malzahn (Henderson State, 1990) - Fourth Season

Defensive Coordinator/Linebackers: Ted Roof (Georgia Tech, 1985) - First Season

Offensive Coordinator/Wide Receivers: Tim Harris Jr. (Miami, 2008) - Third Season, First as OC

Associate Head Coach/Co-Defensive Coordinator/Defensive Backs: Addison Williams (South Carolina, 2010) - Fourth Season

Co-Offensive Coordinator/Quarterbacks: Darin Hinshaw (UCF, 1993) - Second Season Special Teams Coordinator/Tight Ends: Brian Blackmon (Troy, 1996) - Fourth Season Run Game Coordinator/Running Backs: Kam Martin (Auburn, 2019) - Second Season

Offensive Line: Herb Hand (Hamilton, 1990) - Fourth Season

Defensive Ends/Rush: Kenny Ingram (Arkansas State, 1999) - Fourth Season Defensive Tackles: Kenny Martin (Western Kentucky, 2012) - Fourth Season

Cornerbacks: Trovon Reed (Auburn, 2015) - First Season



		OFFENSE							
QB	1	KJ Jefferson (6-3, 247, 5th)							
	11	Jacurri Brown (6-4, 220, r-So.)							
RB	7	RJ Harvey (5-9, 220, 5th)							
	0	Johnny Richardson (5-7, 170, 5th)							
	or 13	Peny Boone (6-1, 242, Sr.)							
	or 22	Myles Montgomery (5-11, 205, r-Jr.)							
TE	5	Randy Pittman Jr. (6-2, 225, So.)							
	44	Evan Morris (6-5, 245, 5th)							
WR	80	Trent Whittemore (6-4, 211, r-Sr.)							
	4	Chauncey Magwood (6-0, 187, r-Jr.)							
WR	2	Kobe Hudson (6-1, 200, 5th)							
	16	Jacoby Jones (6-3, 228, 5th)							
WR	3	Xavier Townsend (5-11, 185, Jr.)							
	9	Ja'Varrius Johnson (5-10, 180, 5th)							
LT	78	Amari Kight (6-7, 318, r-Sr.)							
	59	Keyon Cox (6-5, 280, r-Fr.)							
LG	76	Adrian Medley (6-5, 305, 5th)							
	62	Jabari Brooks (6-3, 335, 5th)							
С	52	Caden Kitler (6-3, 295, r-So.)							
	55	Cam Kinnie (6-3, 315, r-Jr.)							
RG	72	Marcellus Marshall (6-5, 310, r-Sr.)							
	77	Keegan Smith (6-3, 314, r-Jr.)							
RT	69	Paul Rubelt (6-11, 330, r-Sr.)							
	73	Wes Dorsey (6-7, 315, 5th)							

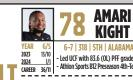
		SPECIAL TEAMS
K	35	Colton Boomer (5-10, 175, Jr.)
	80	Grant Reddick (5-10, 190, r-Fr.)
P	40	Mitch McCarthy (6-5, 214, Jr.)
	32	Michael Carter (6-2, 188, r-So.)
LS	41	Gage King (6-4, 240, 5th)
	42	Aidan Fedigan (6-0, 195, r-So.)
Н	40	Mitch McCarthy (6-5, 214, Jr.)
	80	Trent Whittemore (6-4, 211, r-Sr.)
PR	3	Xavier Townsend (5-11, 185, Jr.)
	9	Ja'Varrius Johnson (5-10, 180, 5th)
KR	3	Xavier Townsend (5-11, 185, Jr.)
	7	RJ Harvey (5-9, 220, 5th)

		DEFENSE								
DE	51	Malachi Lawrence (6-4, 243, r-Jr.)								
	6	Isaiah Nixon (6-4, 215, r-Fr.)								
DT	2	Lee Hunter (6-4, 320, r-Jr.)								
	44	Matthew Alexander (6-3, 280, r-Jr.)								
DT	5	Ricky Barber (6-3, 295, 5th)								
	15	Daylan Dotson (6-3, 255, r-Sr.)								
	or 98	Tyreek'e Robinson (6-2, 320, Fr.)								
DE	11	Nyjalik Kelly (6-5, 250, Jr.)								
	33	Kaven Call (6-3, 240, So.)								
	or 99	Jamaal Johnson (6-2, 250, r-So.)								
WILL	3	Deshawn Pace (6-2, 220, 5th)								
	24	Xe'Ree Alexander (6-2, 215, So.)								
	or 28	Andrew Harris (6-2, 223, So.)								
MIKE	32	Ethan Barr (6-3, 245, 5th)								
	14	Jesiah Pierre (6-2, 240, 5th)								
NICKE	- 4	Braeden Marshall (5-10, 175, So.)								
	20	Mac McWilliams (5-10, 185, r-Sr.)								
СВ	0	Brandon Adams (6-3, 180, Sr.)								
	27	Chasen Johnson (6-1, 180, Fr.)								
СВ	20	Mac McWilliams (5-10, 185, r-Sr.)								
	7	Antione Jackson (6-1, 175, So.)								
S	9	Sheldon Arnold (6-1, 191, 5th)								
	12	Bryon Threats (5-10, 195, Sr.)								
S	13	Ladarius Tennison (5-10, 200, 5th)								
	or 10	Quadric Bullard (6-0, 170, 5th)								
	29	William Wells (6-2, 196, Sr.)								

PRONUNCIATIONS									
	#1	Ja'Cari Henderson	Juh-CAR-ee						
	#3	Xavier Townsend	X-ZAY-vier						
	#3	Deshawn Pace	Dee-Shawn						
	#8	Demari Henderson	duh-MAR-ee						
	#10	Dylan Rizk	Risk						
	#10	Quadric Bullard	Quad-rick						
	#11	Jacurri Brown	Juh-CAR-ee						
	#19	Jarrad Baker	JARE-ed						
	#51	Malachi Lawrence	MAL-uh-kie						
	#69	Paul Rubelt	ROO-belt						
	#80	Trent Whittemore	Whit-UH-more						

+ OFFENSE +

ΛD		1	KJ JEFFERSON 6-3 247 5TH ARKANSAS	STATS	Year 2024 Career	C/A/I 7/14/1 633/976/19	Yds. 164 8,075	164.0	TD 2 69	Long 49 91	ISS :	Year 2024 Career	Comp. 7 29	Yds. 164 385	TD 2 5 5	ğ.	Tabbed the Big 12 Newcomer of the Year by the leagues coaches on July 20 Active FBS leader in rushing yards by a QB (1,876) Named to the Davey O'Brien Award Preseason Watch List
UD		11	JACURRI BROWN 6-4 220 R-SO. MIAMI	STATS	Year 2024 Career	C/A/I 4-8-0 51-84-4	Yds. 21 432	21.0	TD 0	Long 6 30	HIGHS	Year 2024 Career	Comp. 4 14	Yds. 21 181	TD 2	MD.	Transfered to UCF from Miami alongside DE Nyjalik Kelly Featured in eight games for Miami during his freshman campaign in 2022 Started the 2023 Bad Boy Mowers Pinstripe Bowl against Rutgers
	X	7	RJ HARVEY 5-9 220 5TH VIRGINIA	STATS	Year 2024 Career	Att. 11 358	Yds. 142 2,357	Yds./G 142.0 78.6	TD 2	Long 60 92	SES	Year 2024 Career	Att. 11 24	Yds. 142 206	TD 2 3(2)	Mag.	Recorded ninth-career 100-yard performance vs. New Hampshire Named to the Doak Walker Award Preseason Watch List (Semifinalist in 2023) 2023 Big 12 Honorable Mention, voted upon by the league's coaches
RB		0	JOHNNY RICHARDSON 5-7 170 5TH	STATS	Year 2024 Career	Att. 7 263	Yds. 40 1,781	Yds./G 40.0 37.9	TD 0	Long 12 79	IIGHS	Year 2024 Career	Att. 7 24	Yds. 40 147	1(5)	-	Second-leading rusher for UCF in 2023 (573 yards on 87 attempts) College Football Network Midseason All-Big 12 Offensive Team Honorable Mention Ran for a 79-yard TD on UCFs first offensive player versus Baylor
ΝD		13	PENY BOONE 6-1 242 JR. TOLEDO	STATS	Year 2024 Career	Att. 7 374	Yds. 81 2,178	Yds./G 81.0 53.1	TD 1 21	Long 59 71		Year 2024 Career	Att. 7 24	Yds. 81 211	TD 3(2)	ē.	Reigning MAC Offensive Player of the Year at Toldeo and First-Team All-Mac Eighth in the nation and first in the MAC in 2023 in rushing yards (1,400) 11th in the country in rushing yards per game (107.7)
		22	MYLES MONTGOMERY 5-11 205 R-JR. CINCINNATI	STATS	Year 2024 Career	Att. 8 88	Yds. 77 625	Yds./G 77.0 29.8	TD 1 5	Long 25 76	IIGHS	Year 2024 Career	Att. 8 12	Yds. 77 104	1 2 2	B .	Recorded a receiving (first of his career) and rushing TD vs. New Hampshire Jacksonville native who spent first three collegiate seasons at Cincinnati Rushed for 428 yards and three TDs on 66 attempts in 2023
TC		5	RANDY PITTMAN 6-2 225 50.	STATS	Year 2024 Career	Rec. 1 20	Yds. 20 235	Yds./G 20.0 16.8	TD 0	Long 20 39	IIGHS	Year 2024 Career	Rec. 1 3(2)	Yds. 20 50	1D MOTABLE	IADL	Honorable Mention Offensive Freshman of the Year Pick in 2023 Appeared in all 13 games in 2023 and started at Kansas State Caught 19 passes for 215 yards and one TD (Kansas) in 2023
10		44	EVAN MORRIS 6-5 245 5TH MICHIGAN STATE	STATS	Year 2024 Career	Rec. 4	Yds. 8	Yds./G 0.3	TD 0	Long 4	HIGHS	Year 2024 Career	Rec. 2	Yds. 4	O	MD.	Originally featured as a kickoff specialist for Michigan State in 2019 Transitioned to tight end in 2020 and also played on special teams Caught four passes for eight yards for the Spartans in 2023
WD		80	TRENT WHITTEMORE 6-4 211 R-SR. FLORIDA	STATS	Year 2024 Career	Rec. 1 37	Yds. 6 467	Yds./G 6.0 10.9	TD 0	Long 6 45	SE :	Year 2024 Career	Rec. 1 4(2)	Yds. 6 45	TD 1(2)	NUMBEES	Made 13 appearances and two starts (Kent St. and Baylor) in debut UCF campaign Transfered from Florida after four seasons (native of Gainesville, Fla.) where he collected 33 receptions, 425 yards and two TDs
WK		4	CHAUNCEY MAGWOOD 6-0 187 R-JR. KENTUCKY	STATS	Year 2024 Career	Rec. 12	Yds. 161	Yds./G 5.6	TD 1	Long 26	HGHS	Year 2024 Career	Rec. 3	Yds. 37	1 Silver	₹ .	Reeled in four passes for 40 yards before redshirting in 2023 (four appearences) Made eight combined career catches at Kentucky in 2021 and 2022 Caught first-career collegiate TD vs. Miami (Ohio) in 2022
WD		2	KOBE HUDSON 6-1 200 5TH AUBURN	STATS	Year 2024 Career	Rec. 2 136	Yds. 61 2,252	Yds./G 61.0 46.0	TD 0 19	Long 46 75	SE :	Year 2024 Career	Rec. 2 9	Yds. 61 147	1D 3	ADI.	Tabbed to the Preseason All-Big 12 Team, voted on by league head coaches Named to the Biletnikoff Award Preseason Watch List (Best FBS Receiver) Had career-best 900 receiving yards and eight TDs (third in the Big 12) in 2023
WK		16	JACOBY JONES 6-3 228 5TH OHIO	STATS	Year 2024 Career	Rec. 116	Yds. 1,852	Yds./G 40.1	TD 11	Long 61	IIGHS	Year 2024 Career	Rec. 10	Yds. 121	TD 2(2)	IIADI.	Transfered to UCF from Ohio where he was a standout receiver for two seasons Recorded 45 catches for 776 yards and six TDs in 2022 Played KJ Jefferson at the High School level in Mississippi in 2018
WD		3	XAVIER TOWNSEND 5-11 185 SR.	STATS	Year 2024 Career	Rec. 1 57	Yds. 4 456	Yds./G 4.0 17.5	TD 0	Long 4 37	#GHS	Year 2024 Career	Rec. 1 6	Yds. 4 81	1(3)	HD.	Named to the Paul Hornung Award Watch List (most versatile college player) -Third-leading receiver in '23 with 33 catches, 325 yards and three TDs -Started in 10 of 11 contests for the Knights in 2023
WK		9	JA'VARRIUS JOHNSON 5-10 180 5TH AUBURN	STATS	Year 2024 Career	Rec. 64	Yds. 1,114	Yds./G 31.8	TD 	Long 56	HIGHS	Year 2024 Career	Rec. 6	Yds. 117	1(8)	MA A	Re-connects with Gus Malzahn at UCF with Kobe Hudson and Lee Hunter after five ears at Aubum 66 career receptions and 1,092 yards (27th in Auburn history)
										LIN	E						



6-7 | 318 | 5TH | ALABAMA - Led UCF with 83.6 (OL) PFF grade - Athlon Sports B12 Preseason 4th-Team

- Standout OT at Central HS in Ala.

KEYON COX 6-5 | 280 | R-FR. One appearance in '23 (Villanova)

2023 13/11 2024 1/1 CAREER 31/24 LG

- Named one of four team captains - 2nd Team All-Big 12 (CFN) JABARI □**∟** BROOKS

MARCELLUS

MARSHALL

6-5 | 310 | SR. | KENT STATE

G/S 11/11 6-3 | 335 | R-SR. | SAMFORD - '23 Southern Conference First Team 2024 1/0 CAREER 38/31 at Samford (started 11 games)

CADEN 52 KITLER

6-3 | 295 | R-SO. Rated 77.7 in pass blocking (PFF)
 Started vs. Kansas St. and Baylor

CAM KINNIE 6-3 | 315 | R-JR. | GEORGIA 3/0 Seven appearances in '22 and '23 1/0 - '21 National Champion at Georgia

TEAMS

6 ADKIAN MEDLEY 6-5 | 305 | 5TH

2023 8/6 2024 1/1 CAREER 15/8 - 74.0 rated pass blocker (PFF) - UCF 4-1 in games he started in '23 RG KEEGAN

SMITH 6-3 | 314 | R-JR. | C. MICHIGAN G/S 11/11 2023 11/11 2024 1/0 - Starting LG at Central Michigan, also CAREER 24/15 started at RG in '23 (11 starts in '23)

PAUL RUBELT 6-10 | 330 | R-SR.

2023 13/0 2024 1/1 CAREER 38/1 - 81.7% pass blocker according to PFF - Named UCF's SAAC President WES

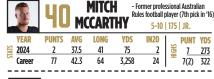
DORSEY YFAR G/S 6-7 | 315 | 5TH | WKU

12/11 1/0 39/17 - Started 11 games for WKU in '23 - WKU allowed 9th fewest sacks natioally

COLTON - Connected on four FGs incuding 40-yarder to win at Boise State in '23 **BOOMER** 5-10 | 175 | JR. YEAR FGM/A FG% LONG PATM/A PAT% FG PAT <u>2024</u> 44 100% 2/2 100% 7-7 4 <u>8</u> 10 Career 55 97/100 97% MITCH

MCCARTHY

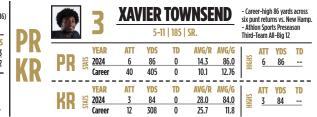




SPEC







→ DEFENSE →

								JEF		12						
DE	51	MALCAHI LAWRENCE 6-4 243 R-JR.	STATS	Year 2024 Career	T/S/A 1/1/0 29/18/11	TFL 0 11	SACK 0 8	FF PD 0 0	0 1		ear 024 areer	TOTAL 1 5	TFL 2	SACK 1.5	IABL	Honorable Mention DL pick on All-Big 12 team, chosen by league's head coaches Registered 10.5 tackles for loss and ranked fifth in Big 12 in sacks per game (0.58) Tabbed to Athlon Sports and Phil Steele Preseason All-Big 12 First Team's
νc	6	ISAIAH NIXON 6-4 215 R-FR.	STATS	Year 2024 Career	T/S/A 1/0/1 2/0/2	0 0.5	0 0.5	FF PD 0 0	0 0 0	₩ <u>20</u>	ear 024 areer	TOTAL 1	TFL 0.5	SACK 5 5 5 5	ABI -	Appeared in two games for the Knights in '23 and made debut vs. Kent State Registered a half-sack and a half tackle-for-loss against the Golden Flashes Four-star DE from Lakewood High School in St. Petersburg, Fla.
DT	2	LEE HUNTER 6-4 320 R-JR. AUBURN	STATS	Year 2024 Career	T/S/A 1/0/1 87/47/40	1FL 0 12	SACK 0 4	FF PD 0 0	0 1	를 <u>20</u>	ear 024 areer	TOTAL 1 9	TFL 2.5	SACK 1(4)	ABI -	Tabbed to the Preseason All-Big 12 Team and Bednarik Award Watch List Honorable Mention DL pick on '23 All-Big 12 Team, voted on by league's coaches Led DTs in the nation for the most tackles (69) according to PFF
וע	44	MATTHEW ALEXANDER 6-3 280 R-JR.	STATS	Year 2024 Career	T/S/A 3/3/0 28/12/16	1 1 3	SACK 0 1	FF PD 0 0	0 1	를 <u>2</u> 0	ear 024 areer	TOTAL 3 4	1 1 1(3)	SACK 1	NOIABLES	Appeared in all 13 games for the Knights in '23 and registered 16 tackles Made four tackles in start vs. Oklahoma State Tallied one sack and TFL in '23
DΤ	5	RICKY BARBER 6-3 295 5TH WKU	STATS	Year 2024 Career	T/S/A 1/0/1 162/69/93	TFL 0 24.5	SACK 0 12.5	FF PD 0 1	0 6	₩ 20	ear 024 areer	1 13	TFL 2.5	SACK 2	IABL	Tabbed to the Athlon Sports Preseason Fourth-Team All-Big 12 Started 10 games for the Knights in '23 and recorded 18 tackles and two TFLs First-Team All-AAC selection in 2022 according to league coaches, PFN and Phil Steele
וע	15	DAYLAN DOTSON 6-3 255 R-SR. UT-MARTIN	STATS	Year 2024 Career	T/S/A 3/1/2 115/51/64	1.5 35.5	SACK 0 14.5	FF PD 0 4	0 8	OR		98	8 –			E ROBINSON SACK FF PDEF 320 FR. 2024 1/0/1 0 0 0 1
DE	11	NYJALIK KELLY 6-5 250 JR. MIAMI	STATS	Year 2024 Career	T/S/A 1/0/1 20/12/8	1FL 0 5.5	SACK 0 4	FF PD 0 0	0 1	<u> 돌</u> 20	ear 024 areer	1 4	1FL 1.5	SACK 1(2)	- AB	Joined former Hurricane teammate Jucurri Brown from Miami ahead of '24 Played in 17 games for Miami in '22 and '23 Concensus four-star prospect by every major scouting service out of High School
<i>D</i> L	<u>33</u>	6-3 240 50.	STATS	Year 2024 Career	T/S/A // 1/0/1	TFL 0	SACK 0	FF PD 0	0 0	OR		9	<u> </u>			
WILL	3	DESHAWN PACE 6-2 220 5TH CINCINNATI	STATS	Year 2024 Career	T/S/A 5/3/2 251/124/127	TFL 0 25.5	SACK 0 3	PDEF I	NT 1 7	量 <u>20</u>	ear 024 areer	TOTAL 5 12(2)	TFL 2.5(2)	INT 1 1 1 1 1 1 1 1 1	ABI	Tabbed to Athlon Sports and Phil Steele Preseason All–Big 12 Second Team's Joined Montgomery and Threats from Cincinnati ahead of the '24 season Honorable Mention All–Big 12 selection in '23 (80 tackles led Cincinnati)
WILL	24	XE'REE ALEXANDER 6-2 215 SO. IDAHO	STATS	Year 2024 Career	T/S/A 2/1/1 77/30/47	TFL 0 4	SACK 0 0	PDEF I	NT 0 0	OR		28	8 –			W HARRIS Year 2024 2/1/1 0.5 0 0 0 0 0 0 0 0 0 0 0 0 0 0 0 0 0 0
MIKE	32	ETHAN BARR 6-3 245 5TH VANDERBILT	STATS	Year 2024 Career	T/S/A 3/1/2 222/108/114	7 7	SACK 0 1	PDEF I	NT 0 3	를 <u>20</u>	ear 024 areer	TOTAL 3 11	TFL 1(5)	INT 1(3)	BE -	Named one of four team captains prior to first season with the Knights Team Captain in both '22 and '23 at Vanderbilt where he started at LB Recorded at least two tackles in each game in '23
MIKE	14	JESIAH PIERRE 6-2 246 5TH TEXAS TECH	STATS	Year 2024 Career	T/S/A 1/0/1 142/73/69	TFL 0 10	SACK 0 5	PDEF I 0	NT 0 0	量 <u>20</u>	ear 024 areer	TOTAL 1 14	TFL 2.5	INT 3	<u> </u>	Honorable Mention All-Big 12 pick at LB in '23 with Texas Tech Ranked fourth in tackles on team with 66, along with 1,5 TFL and a half-sack in '23 Tallied team-high 13 tackles in regular-season finale at Texas
NICKEL	4	BRAEDEN MARSHALL 5-10 175 SO.	STATS	Year 2024 Career	T/S/A 4/4/0 26/18/8	TFL 2 4	SACK 0 0	PDEF I	NT 0 1	월 <u>20</u>	ear 024 areer	TOTAL 4 4	TFL 2	INT 21 22 24 25 25 25 25 25 25	IABL	Led the Knights with a career-high two TFLs vs. New Hampshire -Started three games (Cincinnati, Texas Tech, Houston) and appeared in all 13 luring his freshman season, recording 22 tackles and one interception
CD	0	BRANDON ADAMS 6-3 190 SR.	STATS	Year 2024 Career	T/S/A 1/1/0 75/60/15	TFL 0 3	SACK 0 0	PDEF II	NT 0 0	量 20	ear 024 areer	TOTAL 1 6	PDEF 2(2)	INT N	- ABI	Tabbed to Athlon Sports Preseason All-Big 12 Fourth Team Started in 10 games and appeared in all 13 for the Knights in '23 Registered two PBUs vs. Kent State in the '23 season-opener
CB	27	CHASEN JOHNSON 6-1 180 FR.	STATS	Year 2024 Career	T/S/A //	TFL 	SACK 	PDEF I	NT 	₩ <u>20</u>	ear 024 areer	TOTAL 	PDEF 	INT INT	- NABL	One of two freshman (Tyreek'e Robinson) to be listed on the depth chart Latest Knight to sign from Seminole High School (joining Ja'Cari and Demari Jenderson, Kam Moore
CD	20	MAC MCWILLIAMS 5-10 185 R-SR. UAB	STATS	Year 2024 Career	T/S/A 4/3/1 105/79/29	TFL 1 7	SACK 0 0	PDEF II	NT 0 1	<u>≅</u> 20	ear 024 areer	4	PDEF 3(2)	INT 31 11 12 12 12 12 12 12	ABI	Team captain at UAB last season Started all 12 games for the Blazers Recorded 52 tackles with nine pass breakups
CR	7	ANTIONE JACKSON 6-1 175 SO. EAST CAROLINA	STATS	Year 2024 Career	T/S/A 2/1/1 21/12/9	TFL 0 0	SACK 0 0	PDEF II	NT 1 1	<u></u> 20	ear 024 areer	TOTAL 2 7	PDEF 1 1(4)	INT 1 1 1 1 1 1 1 1 1	<u> </u>	Registered second-career interception vs. New Hampshire in season opener Played in 10 games and started three at East Carolina last season Had 19 tackles, three pass breakups and one interception
C	9	SHELDON ARNOLD 6-1 191 5TH ETSU	STATS	Year 2024 Career	T/S/A 3/2/1 148/98/50	TFL 0	SACK 0 1	PDEF II	NT 0 7	<u>≅</u> 20	ear 024 areer	TOTAL 3 12(2)	PDEF 1(8)	INT 2	A -	Tabbed an FCS All-American at ETSU Named a First Team All-SoCon Selection as well Recorded 87 tackles, nine TFLs, four interceptions and three fumble recoveries
3	12	BRYON THREATS 5-10 195 SR. CINCINNATI	STATS	Year 2024 Career	T/S/A 2/2/0 125/79/46	TFL 0 7	SACK 0 2.5	PDEF II	NT 0 4	<u>≨</u> 20	ear 024 areer	TOTAL 2 9(2)	PDEF 2(2)	INT 1(4)	- ABI	Played 12 games with nine starts at Cincinnati last year Finished the season with 57 tackles Led the Bearcats in tackles five times
	13	LADARIUS TENNISON 5-10 200 5TH OLE MISS	STATS	Year 2024 Career	T/S/A 1/0/1 137/82/55	TFL 0 18	SACK 0 2.5	PDEF I	NT 0	量 20	ear 024 areer	TOTAL 1 12	PDEF 1(2)	INT M	ABI	Recorded a blocked punt and safety vs. New Hampshire in Knights debut Tabbed an All-SEC Special Teamer of the Year by College Football Network Rated one of the top special teams players in the nation by PFF
S	10	QUADRIC BULLARD 6-0 175 5TH	STATS	Year 2024 Career	T/S/A 3/1/2 159/113/46	TFL 0	SACK 0 2	PDEF I 0 12	NT 0	<u>≅</u> 20	ear 024 areer	TOTAL 3 9(2)	PDEF 2(1)	INT 21 21 21 21 21 21 21 2	- ABI	Started seven games for UCF last season and played in every game Ended the year with 34 tackles Recorded an interception at Oklahoma
	29	WILLIAM WELLS 6-2 196 SR.	STATS	Year 2024 Career	T/S/A 1/1/0 26/19/7	TFL 0 2	SACK 0	PDEF I	NT 0	量 20	ear 024 areer	TOTAL 1 4(2)	PDEF 0	INT 3	- ABI	Played in 10 games last season Finished the season with 14 tackles, two QB hurries and a forced fumble Notched four tackles against Oklahoma State

GUS MALZAHN | HEAD COACH • FOURTH SEASON



Hometown

Fort Smith, Arkansas

Education

Henderson State, 1990

Family

Wife - Kristi

Children - Kylie and Kenzie

Head Coaching Record

пеац	coacning Rec	ora
Year	School	Record
2012	Arkansas Sta	te 9-3
2013	Auburn	12-2
2014	Auburn	8-5
2015	Auburn	7-6
2016	Auburn	8-5
2017	Auburn	10-4
2018	Auburn	8-5
2019	Auburn	9-4
2020	Auburn	6-4
2021	UCF	9-4
2022	UCF	9-5
2023	UCF	6-7
2024	UCF	1-0
Total	12 Seasons	102-54

Bowl Games

BCS Championship
Outback Bowl
Birmingham Bowl
Sugar Bowl
ck-fil-A Peach Bowl
Music City Bowl
Outback Bowl
Gasparilla Bowl
Military Bowl
Gasparilla Bowl

Coaching Experience

itUCF (HC)
Auburn (HC)
Arkansas State (HC)
Auburn (OC/QBs)
Tulsa
sst. HC/Co-OC/QBs)
Arkansas (OC/WRs)
.Springdale HS (Ark.)
Head Coach
Shiloh HS (Ark.)
Head Coach
Hughes HS (Ark.)
1991), HC (1992-95)



Gus Malzahn was named the ninth head coach in UCF football history on Feb. 15, 2021. He has long been known as one of college football's great offensive innovators, and over his 18 seasons as a coordinator and head coach at the collegiate level, he has the resume to prove it.

Malzahn, now 102-54 (.652) in 12 seasons overall as a head coach, has guided his teams to eight conference championship game appearances, including a pair of SEC Championships at Auburn (2010, 2013) and a Sun Belt Championship at Arkansas State in 2012

He was the first head coach to implement the "Hurry-Up, No Huddle" offense in the SEC at Auburn in 2009, and his offensive philosophy and strategies have since been implemented by most collegiate programs, in addition to several NFL teams.

In nine of Malzahn's 18 seasons as a head coach or coordinator, his teams have been ranked in the Top 20 in total offense and/or rushing offense, including seven seasons in the Top 10. His 2022 and 2023 UCF teams finished the season ninth and fifth, respectively, in rushing offense, including eighth overall in total offense last season. Malzahn has produced 16 1,000-yard rushers in his career, including RJ Harvey in 2023, Tre Mason (1,816) and Nick Marshall (1,068) in 2013 and Cameron-Artis Payne (1,608) in 2014. Malzahn's Auburn teams still hold SEC Championship game records for points scored (59), total offense (677 yards), rushing yards (545), individual rushing yards (304), individual rushing TDs (4), individual receiving yds (217) and largest margin of victory (39).

Malzahn's first three seasons as UCF head football coach in 2021, 2022 and 2023 have featured three consecutive postseason bowl invitations (now 12 straight for teams coached by Malzahn and eight straight for UCF), overall nine-win marks in 2021 and 2022--plus a 2022 conference title-game qualification--as his Knight teams have injected themselves onto the list of elite collegiate programs.

Malzahn, who spent one year as a head coach in the Sun Belt Conference, eight years in the high-powered Southeastern Conference and two years in the American Athletic Conference, coached his first season in the Big 12 Conference in 2023.

Highlighted by a 45-3 late-season triumph over 15th-ranked Oklahoma State, Malzahn's Knights defeated two teams that played in 2023 conference championship games—the Cowboys (Big 12) and Boise State (Mountain West). UCF's initial year in the Big 12 saw them qualify for a Gasparilla Bowl matchup with Georgia Tech.

His UCF crew in 2023 ranked among the nation's top offensive units—standing fourth in the country in rushing (233.2 yards

per game) and seventh in total offense (492.2). In addition, the Knights allowed the fewest passing yards in the Big 12—with Knight players pacing the league in receiving yards per game (Javon Baker) and tackles for loss (Tre'mon Morris-Brash). UCF also ranked sixth in the country in third-down conversions at 50 percent and 10th in yards per pass completion (14.67).

Baker and Morris-Brash received first-team All-Big 12 recognition in voting by league coaches—while senior linebacker Jason Johnson made the second team after his third straight season with 100-plus tackles and Harvey (1,296 regular-season yards and 16 rushing touchdowns) became a Doak Walker Award semifinalist.

UCF's impressive win against Big 12 runner-up Oklahoma State marked the 100th by Malzahn while coaching FBS programs—making him the first coach in college football history to win 100-plus games at both the high school level as well as while coaching at FBS institutions.

His 2022 squad produced significant regular-season victories over ranked Cincinnati and Tulane squads—followed by an appearance in the AAC Championship Game for the first time since 2018. In 2021 Malzahn's unit finished with six wins in the Knights' final seven games, a 29-17 Gasparilla Bowl triumph over Florida, a perfect 7-0 home record—and an eye-opening response to a parade of injuries to key personnel.

The Knights in 2022 excelled on both sides of the line of scrimmage. UCF finished among the national leaders on offense while also leading the nation in red-zone defense much of the season. Malzahn's team also ranked 11th in first downs, 13th in fumbles recovered to pace the league.

In 2022 UCF ranked second in the AAC in total offense and rushing. The improved Knight attack jumped 50 spots in the NCAA rankings in total offense, 19 in rushing, 34 in passing and six in scoring. The Knights also had 14 All-AAC first- or secondteam selections while cornerback Davonte Brown was named the AAC Cornerback of the Year by Pro Football Network.

Malzahn's Knights began the 2021 season by recording the largest comeback victory in UCF history in a 36-31 triumph over Boise State. His first team in Orlando prospered by pulling out three other wins by four-point margins and playing six games overall decided by a touchdown or less—with two UCF defeats coming by a combined 11 points. In recognition of his efforts, Malzahn was named one of three finalists for the Steve Spurrier Award presented by the Football Writers Association of America to the best head coach in his first year at a school.

That season UCF ranked seventh nationally in team pass efficiency defense (after ranking 104th in that NCAA statistical

category the previous year), while also showing dramatic improvement in several other statistical categories:

- An upgrade of 86 slots in passing yards allowed compared to 2020, while permitting 89.1 fewer passing vards in 2021
- An improvement of 70 slots in total defense, while allowing 122.5 fewer yards per game compared to the previous season

In eight years as head football coach at Auburn, Malzahn led the Tigers to an SEC Championship, two SEC West Division titles and six New Year's Day bowl selections to go with those eight postseason appearances.

The 2013 Bear Bryant, Bobby Bowden, Eddie Robinson, Home Depot, Sporting News, SB Nation, Liberty Mutual and Associated Press National Coach of the Year, Malzahn earned SEC Coach-of-the-Year honors that season after guiding Auburn to the biggest turnaround in SEC history. He led the Tigers to a 12-2 record and one of the most memorable seasons in school history in 2013, with historic wins over Georgia and top-ranked Alabama and a record-setting SEC Championship Game win over fifth-ranked Missouri. He became just the third coach in SEC history to win an SEC title in his first year at a school.

The 34-28 victory over top-rated Alabama in 2013 came on a memorable 100-yard "Kick-6" return of a Tide missed field goal on the final play of the game. Malzahn's Tiger squads also defeated seventh-ranked Texas A&M in 2013, seventh-rated Ole Miss in 2014, second-ranked Georgia and top-rated Alabama in 2017 and fifth-ranked Alabama in 2019.

After his eight seasons at Auburn, Malzahn qualified as the second-longest tenured head coach at one school in the SEC and he remains one of only a handful of active FBS head coaches to take a team to a national championship game. During his time with the Tigers, Auburn was one of only three SEC schools to play in multiple SEC Championships games and play for a national championship.

Malzahn has produced 16 1,000-yard rushers in 18 seasons as a college coach, including Harvey in 2023 for UCF, Heisman Trophy finalist Tre Mason (1,816) and Nick Marshall (1,068) in 2013 and Cameron-Artis Payne (1,608) in 2014. Kamryn Pettway ran for 1,123 yards in 2016 (despite missing significant time with injuries) and Kerryon Johnson led the SEC with 1,320 yards in 2017.

On three occasions, Malzahn has had two 1,000vard rushers in the same season: 2013 and 2010 (both Auburn) and 2006 (Arkansas). Malzahn has also coached five 1,000-yard receivers and three 3,000-yard passers. His 2007 Tulsa team had three 1,000-yard receivers.

During Malzahn's eight years at Auburn, the Tigers had the top rushing offense in the SEC, averaging 228.6 yards per game. In 2013, Auburn led the nation in rushing at 328.3 yards per game, the first SEC team to do so. Three of the top six team rushing totals in SEC history (2010, 2013, 2016) came under Malzahn's leadership. Auburn became just the second team in SEC history to gain more than 7,000 yards of total offense in a season in 2013, finishing the year with 7,018 yards (also Texas A&M in 2012).

The Tigers set a school record with 48 rushing TDs in 2013 and set a school record against SEC opponents with 677 yards of total offense versus Missouri in the 2013 SEC Championship Game.

Mason, the 2013 SEC Player of the Year, ranked

third in the nation with 23 TDs and sixth with 169.57 all-purpose yards per game. He also set Auburn single-season records for rushing yards and allpurpose yards (2,374).

In Malzahn's eight seasons at Auburn 32 players were selected in the National Football League Draft while 14 of his players were named All-Americans.

The Tigers faced the nation's most difficult schedule collectively during Malzahn's eight years at Auburn, facing 38 ranked opponents, including 21 in the top 10. Auburn was the nation's only program in 2016 to face both the No. 1- and No. 2-ranked programs and in 2017 it faced three of the four College Football Playoff semifinalists a total of four times, earning two wins.

Malzahn, who won the Broyles Award as the nation's top assistant coach in 2010 while helping the Tigers to the national title, returned to Auburn after serving as the head coach at Arkansas State in 2012 when he led the program to a 9-3 regularseason mark and the Sun Belt Conference title. In that role he worked hand in hand with current UCF vice president and director of athletics Terry Mohajir who was named the Red Wolves' vice chancellor and director of athletics in the middle of that 2012 season and remained in that role until coming to UCF in early 2021.

As offensive coordinator, Malzahn made an immediate impact during his tenure at Auburn, highlighted by a record-setting offense in 2010 when the Tigers finished 14-0 and claimed the school's first national title since 1957. Malzahn's arrival in 2009 and style of offense marked a drastic turnaround from the 2008 season when Auburn struggled offensively. In a two-year period, the Tigers improved from a tie for 110th to seventh in the nation in scoring offense (from 17.3 to 41.2) and from 104th to seventh in total offense.

The 2010 Auburn offense set nine school records while leading the SEC and finishing in the top 10 nationally in six statistical categories. Malzahn coached Heisman Trophy winner Cam Newton, who had one of the best single-season performances at the position in college football history. Newton threw for 2,908 yards and 30 TDs, while rushing for 1,586 yards and 20 TDs. Newton, the number-one overall selection in the 2011 NFL Draft, also won the Davey O'Brien, Manning and Maxwell awards.

During two seasons (2007-08) as assistant head coach and co-offensive coordinator at Tulsa, Malzahn's offenses were among the nation's finest, ranking first nationally in total offense. Tulsa's offense in 2007 established nine team and 12 individual school records. The 2008 Tulsa offense averaged 569.9 yards per game and was second nationally, averaging 47.2 points per games. Malzahn in 2006 spent one season at Arkansas as offensive coordinator, coaching Heisman Trophy runnerup Darren McFadden and helping the SEC West champion Razorbacks finish fourth nationally in rushing.

Malzahn's coaching career began in his home state of Arkansas at the high school level. In 14 seasons as a high school head coach, Malzahn led seven teams to the state championship game and won three titles. In July 2013, he was inducted into the Arkansas High School Sports Hall of Fame. After one year as defensive coordinator in 1991 he spent four years (1992-95) as head coach at Hughes (Arkansas) High School, five years in 1996-2000 as head coach at Shiloh (Arkansas) High School and five years (2001-05) as head coach at Springdale

PRODUCTIVE OFFENSES

Gus Malzahn was responsible for two of the four most productive offenses in SEC history: Auburn in 2013 (7,018 yards of total offense and Auburn in 2010 (6,989 yards of total offense).

50-POINT GAMES

Since the year 2000, in the eight years Malzahn was at Auburn, the Tigers posted 25 50-point games. In the 10 seasons without Malzahn, Auburn recorded just seven 50-point games. The Tigers recorded three 50-point games in a season four times with Malzahn as head coach (2013, 2016, 2018, 2019)

MALZAHN AT HOME

Malzahn now holds a record of 61-16 (.792) at home as a collegiate head coach. He was 5-1 in 2012 at Arkansas State, at Auburn went 8-0 in 2013, 6-1 in 2014, 3-4 in 2015, 6-2 in 2016, 7-0 in 2017, 5-2 in 2018, 6-1 in 2019 and 4-1 in 2020, finished 2021 with UCF 7-0, 5-2 in 2022, 4-2 in 2023 and 1-0 this season. He started his tenure at Auburn with 13 consecutive home victories.

NATIONAL COACH OF THE YEAR

Gus Malzahn earned multiple national coach of the year awards in 2013, including the Eddie Robinson Award, the Bobby Bowden Award, and the Bear Bryant Award, as well as national coach of the year honors from Home Depot, the Associated Press, Liberty Mutual, Sporting News, SB Nation, and USSA Amos Alonzo Stagg.

MALZAHN CHAMPIONSHIPS

Year	School	Championship
2013	Auburn	SEC
2013	Auburn	SEC West
2012	Arkansas State	Sun Belt
2010	Auburn	BCS
2010	Auburn	SEC
2010	Auburn	SEC West
2008	Tulsa	C-USA West
2007	Tulsa	C-USA West
2006	Arkansas	SEC West

(Arkansas) High School.

His overall record as a high school head coach was 144-36-1 (.798). He won two Arkansas 2A titles at Shiloh Christian (15-0 in both 1998 and 1999) and one 5A crown at Springdale (14-0 in 2005).

Born in Irving, Texas, Malzahn graduated from high school in Fort Smith, Arkansas, and played football at Arkansas (wide receiver in 1984-85) and Henderson State (receiver and punter in 1988-89). earning his bachelor's degree from Henderson State in 1990. As a player he helped the Razorbacks to the 1984 Liberty Bowl and the 1985 Holiday Bowl (a win over Arizona State).

Malzahn and his wife Kristi (Otwell) are parents of two daughters, Kylie (Collin) Peek and Kenzie (Charl)

Malzahn's full bio is available at UCFKnights.com



KNIGHTS **Scoring Drives (2024)**


New F	lampshire			
1st	#35 C.Boomer 25 yd FG	12 plays	61 yards	4:00
1st	#35 C.Boomer 44 yd FG	9 plays	22 yards	3:44
2nd	#1 K.Jefferson 3 yd rush (#35 C.Boomer kick)	1 yard	3 yards	0:05
2nd	SAFETY			
2nd	#7 R.Harvey 1 yd rush (#35 C.Boomer kick)	2 plays	61 yards	0:19
2nd	#7 R.Harvey 13 yd rush (#35 C.Boomer kick)	4 plays	80 yards	0:49
3rd	#22 M.Montgomery 49 yd pass from #1 K.Jefferson (#35 C.Boomer kick)	5 plays	88 yards	1:57
3rd	#13 P.Boone 59 yd rush (#35 C.Boomer kick)	3 plays	70 yards	1:05
3rd	#0 J.Richardson 22 yd pass from #1 K.Jefferson (#35 C.Boomer kick)	4 plays	63 yards	1:53
3rd	#22 M.Montgomery 25 yd rush (#35 C.Boomer kick)	2 plays	29 yards	0:43

OFFENSIVE **STARTERS**

Орр.	LT	LG	С	RG	RT	QB	RB	RB/WR	WR	WR/TE	TE	К
New Hampshire	Kight	Medley	Kitler	Marshall	Rubelt	Jefferson	Harvey	Hudson	Whittemore	Townsend	Morris	Boomer
Sam Houston												
at TCU												
Colorado												
at Florida												
Cincinnati												
at Iowa State												
BYU												
Arizona												
at Arizona State												
at West Virginia												
Utah												

DEFENSIVE STARTERS

				_								
Орр.	DE	DT	DT	DE	MIKE	WILL	NICKEL	СВ	S	S	СВ	Р
New Hampshire	Lawrence	Barber	Hunter	Kelly	Barr	Pace	Marshall	Adams	Arnold	Bullard	McWilliams	McCarthy
Sam Houston												
at TCU												
Colorado												
at Florida												
Cincinnati												
at Iowa State												
BYU												
Arizona												
at Arizona State												
at West Virginia												
Utah												



Quarterback KJ Jefferson (1) in his first start at UCF against New Hampshire last Thursday.



THE **LAST TIME**

TEAM	UCF		OPPONENT	
90+ offensive plays	Tulane (99)	10/24/20	at South Florida (93)	11/27/20
500+ of total offense	Kent State (723)	8/31/23	at Cincinnati (515)	11/4/23
600+ of total offense	New Hampshire (639)	8/29/24	vs. #13 BYU (655)	12/22/20
700+ of total offense	Kent State (723)	8/31/23	at Memphis (703)	10/17/20
500+ team passing yards	at Memphis (601)	10/17/20	South Florida (503)	11/24/17
Two players 100 yds passing	Florida A&M (B. Wimbush, 168; D. Gabriel, 127)	8/29/19	at Cincinnati (Gunner Kiel, 319; Hayden Moore, 154)	10/31/15
300+ team rushing yards	New Hampshire (454)	8/29/24	at Kansas (399)	10/7/23
Two players 100 yds rushing	vs. Florida (Isaiah Bowser, 155; Ryan O'Keefe, 110)	12/23/21	at Cincinnati (Kiner:114, R. Montgomery:113)	10/7/23
Two players 100 yds receiving	Temple (Kobe Hudson, 121; Ryan O'Keefe, 111)	10/13/22		
100 rush, 100 rec, 300 pass	at Florida Atlantic	9/17/22	at South Florida	11/27/20
	John Rhys Plumlee (121 rushing)		Kelly Joiner (116 rushing), Brian Battie (102 rushin	g)
	Alec Holler (115 receiving)		Bryce Miller (121 receiving)	
	John Rhys Plumlee (339 passing)		Jordan McCloud (404 passing)	
Three defensive scores	vs. Tulane (Drico Johnson - fum + int; Saquill Griffn - int) 11/5/16		
Recover onside kick	East Carolina	11/19/15	UAB	11/24/12
Record a safety	New Hampshire (Tennison, blocked punt)	8/29/24	Tulsa	10/3/20
Come from down 10 points	Boise State (21 points, 21-0)	9/2/21	Baylor (28 points, 35-7 to win 36-35)	9/30/23
Score on first play of game	Baylor (Richardson, 79-yard run)	9/30/23		
Win on final snap of reg.	at Boise State (18-16, Boise State, 40)	9/9/23	vs. Penn State (Sam Ficken 36-yard field goal)	8/30/14
Convert two-point conv.	at South Florida (Keene pass to Bowser)	11/26/22	Baylor (Shapen pass to Nabors)	9/30/23

INDIVIDUAL

Tulsa (Dillon Gabriol 51)	10/2/20	at Mamphis (Prady White 50)	10/17/20
Tuisa (Dillott Gabilet, 31)	10/3/20		9/5/98
at Mamphic (Dillon Cabriel, 25)	10/17/20	, , ,	11/27/20
			10/23/99
		, , ,	12/22/20
, ,		, , ,	11/24/17
			10/17/20
		1 1 1 1	10/17/20
, ,		, ,	
<u> </u>		<u> </u>	10/13/18
		· · · · · · · · · · · · · · · · · · ·	11/8/03
1 7 7		, , ,	9/23/23
			9/23/23
			9/27/86
	9/11/21		9/23/23
	40/04/00	6 1 6677	11/11/00
		, , , , , , , , , , , , , , , , , , , ,	9/30/23
, , , , ,		. , ,	11/24/17
			12/2/17
, ,		, ,	10/22/88
			10/26/19
- 1		7.7 . 7	10/28/17
		• • • • • • • • • • • • • • • • • • • •	12/23/19
at Boise State (Colton Boomer, 4)	9/9/23	, F /	1/1/19
		, , , , , ,	11/12/11
, ,			11/19/22
at South Florida (Landon Woodson, 3)	11/27/20	, ,	11/19/22
			11/1/14
, , , , , , , , , , , , , , , , , , , ,		Boise State (Tyric LeBeauf, 2)	9/2/21
vs. Marshall (Richie Grant, 39)	12/23/19	vs. Marshall (Micah Abraham, 75)	12/23/19
Baylor (Demari Henderson, 87 yards)	9/30/23	Baylor (Caden Jenkins, 72 yards)	9/30/23
USF (Mike Hughes, 95)	11/24/17	at Tulane (Stephon Huderson, 98)	11/23/19
at Tulane (Quincy McDuffie, 95)	11/20/10	Pittsburgh (Lowell Robinson, 97)	10/13/06
at Pittsburgh (Andrew Osteen, 71)	9/21/19	at Georgia Tech (Pressley Harvin III, 70)	9/19/20
at Pittsburgh (Otis Anderson, 87)	9/21/19	at Kansas (Trevor Wilson, 82)	10/7/23
Georgia Tech (2nd Qtr, Q. Bullard)	9/24/22	at Navy (Daniel Taylor, 0)	10/2/21
New Hampshire (2nd Qtr, L. Tennison)	8/29/24	South Carolina State (3rd Qtr, Zanjerry Dunham)	9/1/22
at Florida Atlantic (3rd Qtr, K. Hester)	9/17/22	Baylor (2nd Qtr, Cooper Lanz)	9/30/23
at Kansas (3rd Qtr, D Henderson)	10/7/23	at Navy (1st Qtr, J'arius Warren)	10/2/21
	at Cincinnati (Morris-Brash: 2.5) at South Florida (Landon Woodson, 3) Oklahoma State (Demari Henderson) vs. Marshall (Richie Grant, 39) Baylor (Demari Henderson, 87 yards) USF (Mike Hughes, 95) at Tulane (Quincy McDuffie, 95) at Pittsburgh (Andrew Osteen, 71) at Pittsburgh (Otis Anderson, 87) Georgia Tech (2nd Qtr, Q. Bullard) New Hampshire (2nd Qtr, L. Tennison) at Florida Atlantic (3rd Qtr, K. Hester)	at Memphis (Dillon Gabriel, 35) 10/17/20 Tulane (Dillon Gabriel, 422) 10/24/20 at Memphis (Dillon Gabriel, 601) 10/17/20 Tulane (Dillon Gabriel, 5) 10/24/20 Liberty (Darin Hinshaw, 6) 11/6/93 vs. Florida (Isaiah Bowser, 35) 12/23/21 Memphis (Brynn Harvey, 42) 10/3/09 Oklahoma State (RJ Harvey, 206) 11/11/23 Oklahoma State (RJ Harvey, 206) 11/11/23 vs. Tulsa (Kevin Smith, 284) 12/1/07 Bethune-Cookman (Isaiah Bowser, 4) 9/11/21 Tulane (Marlon Williams, 174) 10/24/20 vs. Nevada (Brandon Marshall, 210) 12/24/05 at South Florida (Jacob Harris, 3) 11/27/20 Oklahoma State (Kobe Hudson, 75) 11/11/23 Temple (Jaylon Robinson, 70) 11/14/20 at Boise State (Colton Boomer, 55) 9/9/23 at Boise State (Colton Boomer, 4) 9/9/23 at Cincinnati (Morris-Brash: 2.5) 11/4/23 at South Florida (Landon Woodson, 3) 11/27/20 Oklahoma State (Demari Henderson) 11/11/23 vs. Marshall (Richie Grant, 39) 11/27/20 Oklahoma State (Demari Henderson) 11/11/23 tys. Marshall (Richie Grant, 39) 9/30/23 USF (Mike Hughes, 95) 11/24/17 at Tulane (Quincy McDuffie, 95) 11/20/10 at Pittsburgh (Andrew Osteen, 71) 9/21/19 at Pittsburgh (Otis Anderson, 87) 9/21/19 deorgia Tech (2nd Qtr, Q. Bullard) 9/24/22 New Hampshire (2nd Qtr, K. Hester) 9/17/22	

BOLD indicates play or game from 2024 season

UCF Runs Past New Hampshire in Season Opener, 57–3



Scoring Summary report New Hampshire vs UCF (Aug 29, 2024) New Hampshire (0-1) vs UCF (1-0)

ORE	BY	QUARTERS

Team	1st	2nd	3rd	4th	Total
New Hampshire	0	3	0	0	3
UCF	6	23	28	0	57

SCORING SUMMARY

Qtr	Time	Scoring Play
1st	10:55	UCF - #35 C.Boomer 25 yd FG, 12-61, 04:00
1st	04:56	UCF - #35 C.Boomer 44 yd FG, 9-22, 03:44
2nd	14:45	UCF - #1 K.Jefferson 3 yd rush (#35 C.Boomer kick), 1-3, 00:05
2nd	13:12	UCF - SAFETY, 01:33
2nd	09:40	UCF - #7 R.Harvey 1 yd rush (#35 C.Boomer kick), 2-61, 00:19
2nd	04:31	UNH - #37 N.Mazzie 38 yd FG, 8-55, 05:09
2nd	00:43	UCF - #7 R.Harvey 13 yd rush (#35 C.Boomer kick), 4-80, 00:49
3rd	09:15	UCF - #22 M.Montgomery 49 yd pass from #1 K.Jefferson (#35 C.Boomer kick), 5-88, 01:57
3rd	06:39	UCF - #13 P.Boone 59 yd rush (#35 C.Boomer kick), 3-70, 01:05
3rd	03:05	UCF - #0 J.Richardson 22 yd pass from #1 K.Jefferson (#35 C.Boomer kick), 4-63, 01:53
3rd	01:28	LICE - #22 M Montgomery 25 vd rush (#35 C Boomer kick), 2-29, 00:43

TIME DETAILS

Kickoff time: 07:02 PM End of Game: 10:26 PM Total elapsed: 03:23

OFFICIALS

Referee: Cravonne Barrett Umpire: Rick Podraza Linesman: Kirk Mattson

ORLANDO - After ranking among the nation's top 10 in rushing offense the past two seasons, the UCF football program is poised to have another strong year on the ground in 2024. The Knights rushed for 454 yards, the second most in program history, Thursday night en route to a 57-3 victory against New Hampshire in the season opener at FBC Mortgage Stadium.

Additionally, UCF's 8.4 rushing yards per carry are the second most in a single game in program history. The Black and Gold had eight different players carry the football in the contest with five Knights rushing for at least 40 yards. UCF had 14 rushes of 10 yards or more, headlined by a 60-yard rush from running back RJ Harvey.

"I'm proud of our team," said UCF head coach Gus Malzahn. "Taking care of business with a convincing win. Looking at the game, I just told the players the thing that stood out to me is only three penalties. We've been really focused on not beating ourselves.

"Defensively, we played a big-time game. I think [Deshawn] Pace's Interception, that was the one that really turned the game into being able to breathe a little bit. [Ladarius] Tennison had the block punt right there. I mean, he was one of the better special teams players in college football last year, and it showed. Xavier Townsend was big time in the return game.'

In addition to the offense, the Knights' defense was stellar throughout the contest limiting the Wildcats to just nine first downs. UCF's aggressive defense forced two interceptions, as linebacker Deshawn Pace swung the momentum in the Knights' favor early in the second quarter when he jumped in front of Seth Morgan's pass for his sixth career pick.

Following a pair of Colton Boomer field goals in the first half, Pace nearly recorded a pick six as he was knocked out of bounds at the three-yard line after a 37-yard return. One play later, quarterback KJ Jefferson found the end zone for the Knights' first touchdown of the season to give UCF a 13-0 lead.

Tabbed as one of the top special teams players in the country by College Football Network last season, Ladarius Tennison raced through the middle of the UNH punt unit to block the attempt and it was recovered by the Wildcats in the endzone for a safety.

From there, the Black and Gold scored 23 points in the second quarter to own a 29-3 lead at halftime behind a pair of rushing TDs from Harvey. The 2024 Doak Walker Award Preseason Watch List selection surpassed 100 yards rushing for the third consecutive game dating back to last season and the ninth time in his career. The Orlando native finished with 11 carries for 142 yards, averaging 12.9 yards per rush – second most by an individual in program history.

Following the intermission, UCF forced four consecutive punts to pull away from the Wildcats with 28 points in the third quarter. Making his debut in the Black and Gold, Myles Montgomery notched his first career receiving touchdown on a 49-yard catch from KJ Jefferson. His backfield mate, Peny Boone found the endzone a few minutes with a 59-yard scamper to push the Knights' advantage to 43-3.

Boone had seven rushes for 81 yards and Montgomery logged 77 yards on eight rushes. Johnny Richardson pitched in with 40 rushing yards and a 22-yard touchdown reception.

Sophomore Antione Jackson came up with the Knights' second interception of the day and Montgomery quickly turned it into six points for UCF, scoring from 25 yards out. It marked the first time he's scored a touchdown on the ground and receiving in the same game in his career. Pace led the defense with five tackles, including three solo, while Braeden Marshall had a great game with four tackles, including two tackles for loss and a pass breakup. Mac McWilliams notched four tackles with a TFL.

TEAM **STATISTICS**

	UCF	OPP
Scoring	57	3
Points per game	57.0	3.0
Points Off Turnovers	14	0
First Downs	27	9
Rushing	21	3
Passing	6	4
Penalty	0	2
Rushing Yardage	454	67
Yards gained rushing	470	86
Yards lost rushing	16	19
Rushing attempts	54	29
Average per rush	8.4	2.3
Average per game	454.0	67.0
TDs Rushing	5	0
Passing Yardage	185	95
Comp-Att-Int	11-22-1	14-28-2
Average per pass	8.4	3.4
Average per catch	16.8	6.8
Average per game	185.0	95.0
TDs Passing	2	0
Total offense	639	162
Total plays	76	57
Average per play	8.4	2.8
Average per game	639.0	162.0
Kick returns: #-Yards	3-84	4-81
Punt returns: #-Yards	7-89	0-0
Int returns: #-Yards	2-46	11
Kick return average	28.0	20.3
Punt return average	12.7	0.0
Int return average	23.0	-1.0
Fumbles-Lost	1-1	0-0
Penalties-Yards	3-35	7-40
Average per game	35.0	40.0
Punts-Yards	2-75	11-446
Average per punt	37.5	40.5
Net punt average	37.5	32.5
Kickoffs-Yards	10-629	3-178
Average per kick	62.9	59.3
Net kick average	39.8	31.3
Time of possession / game	29:33	30:27
3rd-down conversion	4/11	2/15
3rd-down pct	36%	13%
4rd-down conversion	1/3	0/0

TEAM **STATISTICS**

	UCF	OPP
4rd-down pct	33%	0%
Sacks by-Yards	0-0	1-4
Misc Yards	0	0
Touchdowns scored	7	0
Field goals - attempts	2-2	1-1
On-Side kicks	0-0	0-0
Red-zone scores	(5-6) 83%	(1-1) 100%
Red-zone touchdowns	(3-6) 50%	(0-1) 0%
PAT-attempts	(7-7) 100%	(0-0) 0%
2-point conversion-attempts	(0-0) 0%	(0-0) 0%
Attendance	44206	0
Games / Avg per game	1/44206	0/0
Neutral site games	-	0/0

Score by Periods

Team	1st	2nd	3rd	4th	ОТ	тот
UCF	6	23	28	0	0	57
Opponents	0	3	0	0	0	3

INDIVIDUAL STATISTICS

Rushing

Player	gp	att	gain	loss	net	avg	td	lg	avg/g
RJ Harvey	1	11	142	0	142	12.9	2	60	142.0
Peny Boone	1	7	81	0	81	11.6	1	59	81.0
Myles Montgomery	1	8	79	2	77	9.6	1	25	77.0
Jacurri Brown	1	7	60	0	60	8.6	0	30	60.0
Johnny Richardson	1	7	44	4	40	5.7	0	12	40.0
KJ Jefferson	1	11	45	6	39	3.5	1	13	39.0
Xavier Townsend	1	2	16	4	12	6.0	0	16	12.0
Kameron Ingram	1	1	3	0	3	3.0	0	3	3.0
Total	1	54	470	16	454	8.4	5	60	454.0
Opponents	1	29	86	19	67	2.3	0	12	67.0

Passing

Player	gp	effic	comp-att-int	pct	yds	td	lg	avg/g
KJ Jefferson	1	181.3	7-14-1	50.0	164	2	49	164.0
Jacurri Brown	1	72.1	4-8-0	50.0	21	0	6	21.0
Total	1	141.5	11-22-1	50.0	185	2	49	185.0
Opponents	1	64.2	14-28-2	50.0	95	0	31	95.0

Receiving

Player	gp	no.	yds	avg	td	lg	avg/g
Kobe Hudson	1	2	61	30.5	0	46	61.0
Kylan Fox	1	2	11	5.5	0	6	11.0
Jarrad Baker	1	1	4	4.0	0	4	4.0
Johnny Richardson	1	1	22	22.0	1	22	22.0
RJ Harvey	1	1	8	8.0	0	8	8.0
Myles Montgomery	1	1	49	49.0	1	49	49.0
Xavier Townsend	1	1	4	4.0	0	4	4.0
Grant Stevens	1	1	6	6.0	0	6	6.0
Randy Pittman Jr.	1	1	20	20.0	0	20	20.0
Total	1	11	185	16.8	2	49	185.0
Opponents	1	14	95	6.8	0	31	95.0

Punt Returns

Player	no.	yds	avg	td	lg
Xavier Townsend	6	86	14.3	0	26
Trent Whittemore	1	3	3.0	0	3
Total	7	89	12.7	0	26
Opponents	0	0	0.0	0	0

Interceptions

Player	no.	yds	avg	td	lg
Deshawn Pace	1	37	37.0	0	37
Antione Jackson	1	9	9.0	0	9
Total	2	46	23.0	0	37
Opponents	1	-1	-1.0	0	0

Kick Returns

Player	no.	yds	avg	td	lg
Xavier Townsend	3	84	28.0	0	38
Total	3	84	28.0	0	38
Opponents	4	81	20.3	0	31

Fumble Returns

Player	no.	yds	avg	td	lg
Total	0	0	0.0	0	0
Opponents	1	0	0.0	0	0

INDIVIDUAL STATISTICS

Scoring

					PAT				
Player	td	fg	kick	rush	rcv	pass	dxp	saf	pts
Colton Boomer	-	2-2	7-7	-	-	-	-	-	13
RJ Harvey	2	-	-	-	-	-	-	-	12
Myles Montgomery	2	-	-	-	-	-	-	-	12
KJ Jefferson	1	-	-	-	-	-	-	-	6
Johnny Richardson	1	-	-	-	-	-	-	-	6
Peny Boone	1	-	-	-	-	-	-	-	6
Total	7	2-2	7-7	0	0	0	0	1	57
Opponents	0	1-1	0-0	0	0	0	0	0	3

Field Goals

Player	fg	pct.	01-19	20-29	30-39	40-49	50-99	lg	blk
Colton Boomer	2-2	100.0	0-0	1-1	0-0	1-1	0-0	44	0
Opponents	1-1	100.0	0-0	0-0	1-1	0-0	0-0	38	0

FG Sequence

Team Name	UCF	Opponents
New Hampshire	(25),(44)	(38)

Numbers in (parentheses) indicate field goal was made

Total Offense

Player	g	plays	rush	pass	total	avg/g
KJ Jefferson	1	25	39	164	203	203.0
RJ Harvey	1	11	142	0	142	142.0
Peny Boone	1	7	81	0	81	81.0
Jacurri Brown	1	15	60	21	81	81.0
Myles Montgomery	1	8	77	0	77	77.0
Johnny Richardson	1	7	40	0	40	40.0
Xavier Townsend	1	2	12	0	12	12.0
Kameron Ingram	1	1	3	0	3	3.0
Total	1	76	454	185	639	639.0
Opponents	1	57	67	95	162	162.0

Punting

Player	no.	yds	avg	lg	tb	fc	i20	50+	blk
Mitch McCarthy	2	75	37.5	41	0	2	2	0	0
Total	2	75	37.5	41	0	2	2	0	0
Opponents	11	446	40.5	59	0	3	1	3	1

Kickoffs

Player	no.	yds	avg	tb	ob	retn	net	ydln
Colton Boomer	6	390	65.0	6	0			
Grant Reddick	4	239	59.8	0	0			
Total	10	629	62.9	6	0	4	39.8	25
Opponents	3	178	59.3	0	0	3	31.3	33

All Purpose

Player	g	rush	rcv	pr	kr	ir	total	avg/g
Xavier Townsend	1	12	4	86	84	0	186	186.0
RJ Harvey	1	142	8	0	0	0	150	150.0
Myles Montgomery	1	77	49	0	0	0	126	126.0
Peny Boone	1	81	0	0	0	0	81	81.0
Johnny Richardson	1	40	22	0	0	0	62	62.0
Kobe Hudson	1	0	61	0	0	0	61	61.0
Jacurri Brown	1	60	0	0	0	0	60	60.0
KJ Jefferson	1	39	0	0	0	0	39	39.0
Deshawn Pace	1	0	0	0	0	37	37	37.0
Randy Pittman Jr.	1	0	20	0	0	0	20	20.0
Kylan Fox	1	0	11	0	0	0	11	11.0
Antione Jackson	1	0	0	0	0	9	9	9.0
Grant Stevens	1	0	6	0	0	0	6	6.0
Jarrad Baker	1	0	4	0	0	0	4	4.0
Trent Whittemore	1	0	0	3	0	0	3	3.0
Kameron Ingram	1	3	0	0	0	0	3	3.0
Total	1	454	185	89	84	46	858	858.0
Opponents	1	67	95	0	81	-1	242	242.0

DEFENSIVE **STATISTICS**

				Ta	ckles	3	Sacks	Pass	defens	se	Fumble	es	blk	d
##	Player	gp	ua	а	tot	tfl/yds	no-yds	int-yds	brup	qbh	fr-yds	ff	kick	saf
3	Deshawn Pace	1	3	2	5			1-37						
20	Mac McWilliams	1	3	1	4	1-2								
4	Braeden Marshall	1	4		4	2-11			1					
32	Ethan Barr	1	1	2	3									
99	Jamaal Johnson	1		3	3	1-2								
10	Quadric Bullard	1	1	2	3									
15	Daylan Dotson	1	1	2	3	1.5-6]
9	Sheldon Arnold, II	1	2	1	3									
44	Matthew Alexander	1	2	1	3	1-4								
91	Keshaun Hudson	1		2	2									
12	Bryon Threats	1	2		2									
30	Kam Moore	1	1	1	2									
24	Xe'ree Alexander	1	1	1	2					1				
7	Antione Jackson	1	1	1	2			1-9	1					
28	Andrew Harris	1	1	1	2	0.5-1								
87	Andrew Rumph	1		2	2									
23	Tre'Quon Fegans	1	1		1									
6	Isaiah Nixon	1		1	1									
98	Tyreek'e Robinson	1		1	1				1					
1	Ja'Cari Henderson	1	1		1									
3	Xavier Townsend	1	1		1									
11	Nyjalik Kelly	1	1		1									
4	Chauncey Magwood	1		1	1									
2	Lee Hunter	1		1	1					1				
29	William Wells	1	1		1									
51	Malachi Lawrence	1	1		1					1				
5	Ricky Barber	1		1	1					3				
0	Brandon Adams	1	1		1									
13	Ladarius Tennison	1		1	1								1	
53	Keeron Henderson	1		1	1									
14	Jesiah Pierre	1		1	1									
	Totals	1	30	30	60	7-26	0-0	2-46	3	6	0-0	0	1	1
	Opponents	1	46	44	90	5-16	1-4	11	4	0	1-0	1	0	0

TEAM **GAME-BY-GAME**

			Rush	ing		R	eceiv	/ing	g	Pass	sing			Kic	k Re	etu	rns	Pur	nt Re	etur	ns	tot
Date	Opponent	no.	yds	td	lg	no.	yds	td	lg	cmp-att-int	yds	td	lg	no.	yds	td	lg	no.	yds	td	lg	off
08/29/2024	New Hampshire	54	454	5	60	11	185	2	49	11-22-1	185	2	49	3	84	0	38	7	89	0 2	26	639
UCF		54	454	5	60	11	185	2	49	11-22-1	185	2	49	3	84	0	38	7	89	0 2	26	639
Opponents	i	29	67	0	12	14	95	0	31	14-28-2	95	0	31	4	81	0	31	0	0	0	0	162

UCF Averages

	Games	Avg/ rush	Avg/ catch	Pass effic	KR avg	PR avg	All purpose avg/game	Total offense avg/game
ſ	1	8.4	16.8	141.5	28.0	12.7	858.0	639.0

			Т	ackle	s	Sacks	Fu	mble	Pass	Defer	se	blkd	at	PAT temp	ts		off	
Date	Opponent	ua	а	total	tfl-yds	no-yds	ff 1	r-yds	int-yds	qbh l	brup	kick	kick	rush	rcv	saf	t/o	pts
08/29/2024	New Hampshire	30	30	60	7.0-26	0-0	0	0-0	2-46	6	3	1	7-7	0	0	1	14	57
UCF		30	30	60	7.0-26	0-0	0	0-0	2-46	6	3	1	7-7	0	0	1	14	57
Opponents	;	46	44	90	5.0-16	1-4	1	1-0	11	0	4	0	0-0	0	0	0	0	3

					Punt	ting					Field	d Goa	ls		Kic	koffs	
Date	Opponent	no.	yds	avg	long	blkd	tb	fc	50+	i20	md-att	long	blkd	no.	yds	avg tl	b ob
08/29/2024	New Hampshire	2	75	37.5	41	0	0	2	0	2	2-2	44	0	10	629	62.9	5 0
UCF		2	75	37.5	41	0	0	2	0	2	2-2	44	0	10	629	62.9 6	5 0
Opponents	1	11	446	40.5	59	1	0	3	3	1	1-1	38	0	3	178	59.3 0	0



TEAM **GAME HIGHS**

UCF - Game Highs

54	New Hampshire (08/29/2024)
454	New Hampshire (08/29/2024)
8.4	New Hampshire (08/29/2024)
5	New Hampshire (08/29/2024)
22	New Hampshire (08/29/2024)
11	New Hampshire (08/29/2024)
185	New Hampshire (08/29/2024)
8.4	New Hampshire (08/29/2024)
2	New Hampshire (08/29/2024)
76	New Hampshire (08/29/2024)
639	New Hampshire (08/29/2024)
8.4	New Hampshire (08/29/2024)
57	New Hampshire (08/29/2024)
0	New Hampshire (08/29/2024)
27	New Hampshire (08/29/2024)
3	New Hampshire (08/29/2024)
35	New Hampshire (08/29/2024)
2	New Hampshire (08/29/2024)
2	New Hampshire (08/29/2024)
37.5	New Hampshire (08/29/2024)
41	
2	New Hampshire (08/29/2024)
26	New Hampshire (08/29/2024)
	454 8.4 5 22 11 185 8.4 2 76 639 8.4 57 0 27 3 35 2 2 37.5 41



TEAM **GAME HIGHS**

UCF - Individual Game Highs

11	KJ Jefferson vs New Hampshire (08/29/2024)		
11	RJ Harvey vs New Hampshire (08/29/2024)		
142	RJ Harvey vs New Hampshire (08/29/2024)		
2	RJ Harvey vs New Hampshire (08/29/2024)		
60	RJ Harvey vs New Hampshire (08/29/2024)		
14	KJ Jefferson vs New Hampshire (08/29/2024)		
7	KJ Jefferson vs New Hampshire (08/29/2024)		
164	KJ Jefferson vs New Hampshire (08/29/2024)		
2	KJ Jefferson vs New Hampshire (08/29/2024)		
49	KJ Jefferson vs New Hampshire (08/29/2024)		
2	Kobe Hudson vs New Hampshire (08/29/2024)		
2	Kylan Fox vs New Hampshire (08/29/2024)		
61	Kobe Hudson vs New Hampshire (08/29/2024)		
1	. Johnny Richardson vs New Hampshire (08/29/2024)		
1	Myles Montgomery vs New Hampshire (08/29/2024)		
49	Myles Montgomery vs New Hampshire (08/29/2024)		
2	Mitch McCarthy vs New Hampshire (08/29/2024)		
37.5	Mitch McCarthy vs New Hampshire (08/29/2024)		
41	Mitch McCarthy vs New Hampshire (08/29/2024)		
2	Mitch McCarthy vs New Hampshire (08/29/2024)		
26	Xavier Townsend vs New Hampshire (08/29/2024)		
38	Xavier Townsend vs New Hampshire (08/29/2024)		
5	Deshawn Pace vs New Hampshire (08/29/2024)		
none			
2	Braeden Marshall vs New Hampshire (08/29/2024)		
	11 142 2 60 14 7 164 2 49 2 61 1 49 2 37.5 41 2 26 38 5		

PLAYER **PARTICIPATION**

1 KJ Jefferson 1/1 START 1 Ja'Cari Henderson 1/0 XXX 2 Kobe Hudson 1/1 START	##	Player	GP-GS	UNH
1 KJ Jefferson 1/1 START 1 Ja'Cari Henderson 1/0 XXX 2 Kobe Hudson 1/1 START 2 Lee Hunter 1/1 START 3 Deshawn Pace 1/1 START 4 Chauncey Magwood 1/0 XXX 4 Braeden Marshall 1/1 START 5 Ricky Barber 1/1 START 5 Randy Pittman Jr. 1/0 XXX 6 Isaiah Nixon 1/0 XXX 6 Isaiah Nixon 1/0 XXX 7 RJ Harvey 1/1 START 7 Antione Jackson 1/0 XXX 8 Bredell Richardson 0/0 9 Ja'Varrius Johnson 0/0 10 Quadric Bullard 1/1 START 10 Quadric Bullard 1/1 START 10 Quadric Bullard 1/1 XXX <tr< td=""><td>0</td><td>Johnny Richardson</td><td>1/0</td><td>XXX</td></tr<>	0	Johnny Richardson	1/0	XXX
1 Ja'Cari Henderson 1/0 XXX 2 Kobe Hudson 1/1 START 2 Lee Hunter 1/1 START 3 Deshawn Pace 1/1 START 3 Xavier Townsend 1/1 START 4 Chauncey Magwood 1/0 XXX 4 Braeden Marshall 1/1 START 5 Ricky Barber 1/1 START 5 Randy Pittman Jr. 1/0 XXX 6 Isaiah Nixon 1/0 XXX 6 Kylan Fox 1/0 XXX 7 RJ Harvey 1/1 START 7 Antione Jackson 1/0 XXX 8 Bredell Richardson 0/0 9 Sheldon Arnold, II 1/1 START 10 Quadric Bullard 1/1 START 10 Quadric Bullard 1/1 START 10 Dylan Rizk 0/0	0	Brandon Adams	1/1	START
2 Kobe Hudson 1/1 START 2 Lee Hunter 1/1 START 3 Deshawn Pace 1/1 START 3 Xavier Townsend 1/1 START 4 Chauncey Magwood 1/0 XXX 4 Braeden Marshall 1/1 START 5 Ricky Barber 1/1 START 5 Randy Pittman Jr. 1/0 XXX 6 Isaiah Nixon 1/0 XXX 6 Kylan Fox 1/0 XXX 7 RI Harvey 1/1 START 7 Antione Jackson 1/0 XXX 8 Demari Henderson 0/0 8 Bredell Richardson 0/0 9 Ja'Varrius Johnson 0/0 10 Quadric Bullard 1/1 START 10 Quadric Bullard 1/1 START 10 Dylan Rizk 0/0	1	KJ Jefferson	1/1	START
2 Lee Hunter 1/1 START 3 Deshawn Pace 1/1 START 3 Xavier Townsend 1/1 START 4 Chauncey Magwood 1/0 XXX 4 Braeden Marshall 1/1 START 5 Ricky Barber 1/1 START 5 Randy Pittman Jr. 1/0 XXX 6 Isaiah Nixon 1/0 XXX 6 Kylan Fox 1/0 XXX 7 RI Harvey 1/1 START 7 Antione Jackson 1/0 XXX 8 Demari Henderson 0/0 8 Bredell Richardson 0/0 9 Ja'Varrius Johnson 0/0 10 Quadric Bullard 1/1 START 10 Quadric Bullard 1/1 START 10 Dylan Rizk 0/0 11 Jacurri Brown 1/0 XXX	1	Ja'Cari Henderson	1/0	XXX
3 Deshawn Pace 1/1 START 3 Xavier Townsend 1/1 START 4 Chauncey Magwood 1/0 XXX 4 Braeden Marshall 1/1 START 5 Ricky Barber 1/1 START 5 Randy Pittman Jr. 1/0 XXX 6 Isaiah Nixon 1/0 XXX 6 Kylan Fox 1/0 XXX 7 Rantione Jackson 1/0 XXX 8 Demari Henderson 0/0 8 Bredell Richardson 0/0 9 Ja'Varrius Johnson 0/0 9 Sheldon Arnold, II 1/1 START 10 Quadric Bullard 1/1 START 10 Quadric Bullard 1/1 START 10 Quadric Bullard 1/1 START 11 Jaccurri Brown 1/0 XXX 11 Ryjalik Kelly 1/1 START	2	Kobe Hudson	1/1	START
3 Deshawn Pace 1/1 START 3 Xavier Townsend 1/1 START 4 Chauncey Magwood 1/0 XXX 4 Braeden Marshall 1/1 START 5 Ricky Barber 1/1 START 5 Randy Pittman Jr. 1/0 XXX 6 Isaiah Nixon 1/0 XXX 6 Kylan Fox 1/0 XXX 7 Rantione Jackson 1/0 XXX 8 Demari Henderson 0/0 8 Bredell Richardson 0/0 9 Ja'Varrius Johnson 0/0 9 Sheldon Arnold, II 1/1 START 10 Quadric Bullard 1/0 XXX 11 Jacuri Brown 1/0 XXX	2	Lee Hunter	1/1	START
3 Xavier Townsend 1/1 START 4 Chauncey Magwood 1/0 XXX 4 Braeden Marshall 1/1 START 5 Ricky Barber 1/1 START 5 Randy Pittman Jr. 1/0 XXX 6 Isaiah Nixon 1/0 XXX 7 RJ Harvey 1/1 START 7 Antione Jackson 1/0 XXX 8 Demari Henderson 0/0 8 Bredell Richardson 0/0 9 Ja'Varrius Johnson 0/0 9 Sheldon Arnold, II 1/1 START 10 Quadric Bullard 1/1 START 11 Jaccurri Brown 1/0 XXX 11 Jacurri Brown 1/0 XXX <td>3</td> <td>Deshawn Pace</td> <td></td> <td>START</td>	3	Deshawn Pace		START
4 Chauncey Magwood 1/0 XXX 4 Braeden Marshall 1/1 START 5 Ricky Barber 1/1 START 5 Randy Pittman Jr. 1/0 XXX 6 Isaiah Nixon 1/0 XXX 6 Kylan Fox 1/0 XXX 7 RJ Harvey 1/1 START 7 Antione Jackson 0/0 8 Demari Henderson 0/0 8 Demari Henderson 0/0 9 Sheldon Arnold, II 1/1 START 10 Quadric Bullard 1/1 START 10 Quadric Bullard 1/1 START 10 Dylan Rizk 0/0 11 Jacurri Brown 1/0 XXX 11 Jacurri Brown 1/0 XXX 12 EJ Colson 0/0 12 Bryalik Kelly 1/1 XXX	_		:	
4 Braeden Marshall 1/1 START 5 Ricky Barber 1/1 START 5 Randy Pittman Jr. 1/0 XXX 6 Isaiah Nixon 1/0 XXX 6 Kylan Fox 1/0 XXX 7 RJ Harvey 1/1 START 7 Antione Jackson 0/0 8 Demari Henderson 0/0 8 Demari Henderson 0/0 9 Sheldon Arnold, II 1/1 START 10 Quadric Bullard 1/1 XXX 11 Jacuri Brown 1/0 XXX 11 Jacuri Brown 1/0 XXX 11 Nyjalik Kelly 1/1 START 12 Bryal Brown 1/0 XXX				
5 Ricky Barber 1/1 START 5 Randy Pittman Jr. 1/0 XXX 6 Isaiah Nixon 1/0 XXX 7 RJ Harvey 1/1 START 7 Antione Jackson 1/0 XXX 8 Demari Henderson 0/0 8 Bredell Richardson 0/0 9 Ja'Varrius Johnson 0/0 9 Ja'Varrius Johnson 0/0 10 Quadric Bullard 1/1 START 10 Quadric Bullard 1/1 START 10 Quadric Bullard 1/1 START 10 Quadric Bullard 1/1 XXX 11 Jacurri Brown 1/0 XXX 11 Jacurri Brown 1/0 XXX 12 Bryal Rickelly 1/1 START 12 Bryal Rickelly 1/1 XXX 12 Ej Colson 0/0	4			START
5 Randy Pittman Jr. 1/0 XXX 6 Isaiah Nixon 1/0 XXX 6 Kylan Fox 1/0 XXX 7 RJ Harvey 1/1 START 7 Antione Jackson 1/0 XXX 8 Demari Henderson 0/0 8 Bredell Richardson 0/0 9 Ja'Varrius Johnson 0/0 9 Sheldon Arnold, II 1/1 START 10 Quadric Bullard 1/1 START 10 Dylan Rizk 0/0 11 Jacurri Brown 1/0 XXX 12 Bryalli Kelly 1/1 XXX 12 Bryalli Kelly 1/1 XXX				
6 Isaiah Nixon 1/0 XXX 6 Kylan Fox 1/0 XXX 7 RJ Harvey 1/1 START 7 Antione Jackson 1/0 XXX 8 Demari Henderson 0/0 8 Bredell Richardson 0/0 9 Ja'Varrius Johnson 0/0 9 Sheldon Arnold, II 1/1 START 10 Quadric Bullard 1/1 START 10 Dylan Rizk 0/0 11 Jacurri Brown 1/0 XXX 12 Bryal Brown 1/0 XXX 13 Ladarius Tennison 1/0 XXX <	5	1	:	
6 Kylan Fox 1/0 XXX 7 RJ Harvey 1/1 START 7 Antione Jackson 1/0 XXX 8 Demari Henderson 0/0 8 Bredell Richardson 0/0 9 Ja'Varrius Johnson 0/0 10 Quadric Bullard 1/1 START 10 Dylan Rizk 0/0 10 Dylan Rizk 0/0 11 Jacurri Brown 1/0 XXX 12 Bryal Brown 1/0 XXX 13 Ladarius Tennison 1/0 XXX 14 </td <td></td> <td>, ,</td> <td>1</td> <td></td>		, ,	1	
7 RJ Harvey 1/1 START 7 Antione Jackson 1/0 XXX 8 Demari Henderson 0/0 8 Bredell Richardson 0/0 9 Ja'Varrius Johnson 0/0 10 Quadric Bullard 1/1 START 10 Dylan Rizk 0/0 11 Jacurri Brown 1/0 XXX 12 Bryon Threats 1/0 XXX 12 Bryall Kelly 1/1 START 12 Bryall Kelly 1/1 XXX 13 Ladarius Tennison 1/0 XXX 14 Jesiah Pierre 1/0 XXX				
7 Antione Jackson 1/0 XXX 8 Demari Henderson 0/0 8 Bredell Richardson 0/0 9 Ja'Varrius Johnson 0/0 10 Quadric Bullard 1/1 START 10 Dylan Rizk 0/0 10 Dylan Rizk 0/0 11 Jacurri Brown 1/0 XXX 12 Bryon Threats 1/0 XXX 12 Bryon Threats 1/0 XXX 12 Bryon Threats 1/0 XXX 13 Ladarius Tennison 1/0 XXX 14 Jesiah Pierre 1/0 XXX 15 Tyree Patterson 0/0				
8 Demari Henderson 0/0 8 Bredell Richardson 0/0 9 Ja'Varrius Johnson 0/0 9 Sheldon Arnold, II 1/1 START 10 Quadric Bullard 1/1 START 10 Dylan Rizk 0/0 11 Jacurri Brown 1/0 XXX 12 Bryon Threats 1/0 XXX 12 Ej Colson 0/0 13 Ladarius Tennison 1/0 XXX 14 Jesiah Pierre 1/0 XXX 15 Tyree Patterson 0/0 15 Jaylan Dotson 1/0 XXX 15 Tyree Patterson 0/0 <tr< td=""><td></td><td></td><td></td><td></td></tr<>				
8 Bredell Richardson 0/0 9 Ja'Varrius Johnson 0/0 9 Sheldon Arnold, II 1/1 START 10 Quadric Bullard 1/1 START 10 Dylan Rizk 0/0 11 Jacurri Brown 1/0 XXX 11 Jacurri Brown 1/0 XXX 11 Bryon Threats 1/0 XXX 12 Bryon Threats 1/0 XXX 13 Ladarius Tennison 1/0 XXX 13 Ladarius Tennison 1/0 XXX 14 Jesiah Pierre 1/0 XXX 15 Daylan Dotson 1/0 XXX 15 Tyree Patterson 0/0 16 Jacoby Jones 1/0 XXX			:	
9 Ja'Varrius Johnson 0/0 9 Sheldon Arnold, II 1/1 START 10 Quadric Bullard 1/1 START 10 Dylan Rizk 0/0 11 Jacurri Brown 1/0 XXX 11 Nyjalik Kelly 1/1 START 12 Bryon Threats 1/0 XXX 12 EJ Colson 0/0 13 Ladarius Tennison 1/0 XXX 13 Ladarius Tennison 1/0 XXX 13 Ledarius Tennison 1/0 XXX 14 Jesiah Pierre 1/0 XXX 15 Daylan Dotson 1/0 XXX 15 Tyree Patterson 0/0 16 Jacoby Jones 1/0 XXX 15 Tyree Patterson 0/0 16 Jacoby Jones 1/0 XXX 17 Riley Trujillo 0/0				
9 Sheldon Arnold, II 1/1 START 10 Quadric Bullard 1/1 START 10 Dylan Rizk 0/0 11 Jacurri Brown 1/0 XXX 11 Nyjalik Kelly 1/1 START 12 Bryon Threats 1/0 XXX 12 Bryon Threats 1/0 XXX 12 Ej Colson 0/0 13 Ladarius Tennison 1/0 XXX 13 Ladarius Tennison 1/0 XXX 14 Jesiah Pierre 1/0 XXX 15 Daylan Boone 1/0 XXX 15 Daylan Dotson 1/0 XXX 15 Daylan Dotson 1/0 XXX 15 Tyree Patterson 0/0 16 Jacoby Jones 1/0 XXX 15 Tyree Patterson 0/0 16 Jacoby Jones 1/0 XXX				
10 Quadric Bullard 1/1 START 10 Dylan Rizk 0/0 11 Jacurri Brown 1/0 XXX 11 Jacurri Brown 1/0 XXX 11 Styalik Kelly 1/1 START 12 Bryon Threats 1/0 XXX 12 Ej Colson 0/0 13 Ladarius Tennison 1/0 XXX 13 Peny Boone 1/0 XXX 14 Jesiah Pierre 1/0 XXX 15 Daylan Dotson 1/0 XXX 15 Tyree Patterson 0/0 16 Jacoby Jones 1/0 XXX 15 Tyree Patterson 0/0 16 Jacoby Jones 1/0 XXX 17 TXXX 1/0 XXX 17 TXXX 1/0 XXX 17 Riley Trujillo 0/0 18 Ja				
10 Dylan Rizk 0/0 11 Jacurri Brown 1/0 XXX 11 Nyjalik Kelly 1/1 START 12 Bryon Threats 1/0 XXX 12 EJ Colson 0/0 13 Ladarius Tennison 1/0 XXX 13 Peny Boone 1/0 XXX 14 Jesiah Pierre 1/0 XXX 15 Daylan Dotson 1/0 XXX 15 Tyree Patterson 0/0 16 Jacoby Jones 1/0 XXX 15 Tyree Patterson 0/0 16 Jacoby Jones 1/0 XXX 15 Tyree Patterson 0/0 16 Jacoby Jones 1/0 XXX 17 Riland 1/0 XXX 17 Riland 1/0 XXX 17 Riland 1/0 XXX 17 Riland <td></td> <td></td> <td>1 1</td> <td></td>			1 1	
11 Jacurri Brown 1/0 XXX 11 Nyjalik Kelly 1/1 START 12 Bryon Threats 1/0 XXX 12 EJ Colson 0/0 13 Ladarius Tennison 1/0 XXX 13 Peny Boone 1/0 XXX 14 Jesiah Pierre 1/0 XXX 15 Daylan Dotson 1/0 XXX 15 Tyree Patterson 0/0 16 Jacoby Jones 1/0 XXX 16 Tyree Patterson 0/0 16 Jacoby Jones 1/0 XXX 16 Tyree Patterson 0/0 16 Jacoby Jones 1/0 XXX 17 Riley Trujillo 0/0 18 Jakob Gude 1/0 XXX 19 Jarrad Baker 1/0 XXX 19 Jarrad Baker 1/0 XXX 20 Mac McWilliams 1/1 START 20 Mac McWilliams	_	`		
11 Nyjalik Kelly 1/1 START 12 Bryon Threats 1/0 XXX 12 EJ Colson 0/0 13 Ladarius Tennison 1/0 XXX 13 Peny Boone 1/0 XXX 14 Jesiah Pierre 1/0 XXX 15 Daylan Dotson 1/0 XXX 15 Tyree Patterson 0/0 16 Jacoby Jones 1/0 XXX 16 Tyree Patterson 0/0 16 Jacoby Jones 1/0 XXX 16 Tyree Patterson 0/0 16 Jacoby Jones 1/0 XXX 17 Riley Trujillo 0/0 18 Jakob Gude 1/0 XXX 19 Jarrad Baker 1/0 XXX 19 Hudson Gibbs 1/0 XXX 20 Mac McWilliams 1/1 START 20 <td></td> <td>•</td> <td></td> <td></td>		•		
12 Bryon Threats 1/0 XXX 12 EJ Colson 0/0 13 Ladarius Tennison 1/0 XXX 13 Peny Boone 1/0 XXX 14 Jesiah Pierre 1/0 XXX 15 Daylan Dotson 1/0 XXX 15 Tyree Patterson 0/0 16 Jacoby Jones 1/0 XXX 16 Tyree Patterson 0/0 16 Jacoby Jones 1/0 XXX 16 Tyree Patterson 0/0 16 Jacoby Jones 1/0 XXX 16 Tyree Patterson 0/0 16 Jacoby Jones 1/0 XXX 17 TXX XXX XXX 17 Riley Trujillo 0/0 18 Jakob Gude 1/0 XXX 19 Hudson Gibbs 1/0 XXX 20 <td< td=""><td></td><td></td><td></td><td></td></td<>				
12 EJ Colson 0/0 13 Ladarius Tennison 1/0 XXX 13 Peny Boone 1/0 XXX 14 Jesiah Pierre 1/0 XXX 15 Daylan Dotson 1/0 XXX 15 Tyree Patterson 0/0 16 Jacoby Jones 1/0 XXX 16 Ty Bullard 1/0 XXX 16 Ty Bullard 1/0 XXX 17 Jaylen Heyward 1/0 XXX 17 Riley Trujillo 0/0 18 Jakob Gude 1/0 XXX 19 Jarrad Baker 1/0 XXX 20 Mac McWilliams 1/1 XXX 21 Hudson Gibbs 1/0 XXX 21 Hudson Gibbs 1/0 XXX 21 Hudson Gibbs 1/0 XXX 22 Myles Montgomer 1/0 XXX 23 <				
13 Ladarius Tennison 1/0 XXX 13 Peny Boone 1/0 XXX 14 Jesiah Pierre 1/0 XXX 15 Daylan Dotson 1/0 XXX 15 Tyree Patterson 0/0 16 Jacoby Jones 1/0 XXX 16 TJ Bullard 1/0 XXX 16 TJ Bullard 1/0 XXX 17 Riley Trujillo 0/0 18 Jakob Gude 1/0 XXX 19 Jarrad Baker 1/0 XXX 19 Hudson Gibbs 1/0 XXX 20 Mac McWilliams 1/1 START 20 Kameron Ingram 1/0 XXX 21 Cedrick Hawkins Jr. 1/0 XXX 21 Stacy Gage 1/0 XXX 22 Myles Montgomery 1/0 XXX 23 Tre'Quon Fegans 1/0 XXX 24<	_			
13 Peny Boone 1/0 XXX 14 Jesiah Pierre 1/0 XXX 15 Daylan Dotson 1/0 XXX 15 Tyree Patterson 0/0 16 Jacoby Jones 1/0 XXX 16 TJ Bullard 1/0 XXX 16 TJ Bullard 1/0 XXX 17 Riley Trujillo 0/0 18 Jakob Gude 1/0 XXX 19 Jarrad Baker 1/0 XXX 19 Hudson Gibbs 1/0 XXX 20 Mac McWilliams 1/1 START 20 Mac McWilliams 1/1 XXX 21 Cedrick Hawkins Jr. 1/0 XXX 22 Myles Montgomery 1/0 XXX 23 Tre'Quon Fegans 1/0 XXX 24 Xe'ree Alexander 1/0 XXX 25 Cam Vining 1/0 XXX 26 </td <td></td> <td></td> <td></td> <td></td>				
14 Jesiah Pierre 1/0 XXX 15 Daylan Dotson 1/0 XXX 15 Tyree Patterson 0/0 16 Jacoby Jones 1/0 XXX 16 Ty Bullard 1/0 XXX 17 Jaylen Heyward 1/0 XXX 17 Riley Trujillo 0/0 18 Jakob Gude 1/0 XXX 19 Jarrad Baker 1/0 XXX 20 Mac McWilliams 1/1 XXX 20 Mac McWilliams 1/1 XXX 21 Cedrick Hawkins Jr. 1/0 XXX 21 Stacy Gage 1/0 XXX 22 Myles Montgomery 1/0 XXX 23 Tre'Quon Fegans 1/0 XXX 24 Xe'ree Alexander 1/0 XXX 25 Cam Vining 1/0 XXX 26 Christian Peterson 0/0	_			
15 Daylan Dotson 1/0 XXX 15 Tyree Patterson 0/0 16 Jacoby Jones 1/0 XXX 16 TJ Bullard 1/0 XXX 17 Jaylen Heyward 1/0 XXX 17 Riley Trujillo 0/0 18 Jakob Gude 1/0 XXX 19 Jarrad Baker 1/0 XXX 20 Mac McWilliams 1/1 START 20 Mac McWilliams 1/1 XXX 21 Cedrick Hawkins Jr. 1/0 XXX 21 Stacy Gage 1/0 XXX 22 Myles Montgomery 1/0 XXX 23 Tre'Quon Fegans 1/0 XXX 24 Xe'ree Alexander 1/0 XXX 25 Cam Vining 1/0 XXX 26 Christian Peterson 0/0 27 Chasen Johnson 1/0 XXX		:	:	
15 Tyree Patterson 0/0 16 Jacoby Jones 1/0 XXX 16 TJ Bullard 1/0 XXX 17 Jaylen Heyward 1/0 XXX 17 Riley Trujillo 0/0 18 Jakob Gude 1/0 XXX 19 Jarrad Baker 1/0 XXX 20 Mac McWilliams 1/1 START 20 Mac McWilliams 1/1 XXX 21 Cedrick Hawkins Jr. 1/0 XXX 21 Cedrick Hawkins Jr. 1/0 XXX 22 Myles Montgomery 1/0 XXX 22 Qua Birdsong 1/0 XXX 23 Tre'Quon Fegans 1/0 XXX 24 Xe'ree Alexander 1/0 XXX 25 Cam Vining 1/0 XXX 26 Brock Hansel 0/0 26 Christian Peterson 0/0	_		:	
16 Jacoby Jones 1/0 XXX 16 TJ Bullard 1/0 XXX 17 Jaylen Heyward 1/0 XXX 17 Riley Trujillo 0/0 18 Jakob Gude 1/0 XXX 19 Jarrad Baker 1/0 XXX 20 Mac McWilliams 1/1 START 20 Kameron Ingram 1/0 XXX 21 Cedrick Hawkins Jr. 1/0 XXX 21 Stacy Gage 1/0 XXX 22 Myles Montgomery 1/0 XXX 22 Qua Birdsong 1/0 XXX 23 Tre'Quon Fegans 1/0 XXX 24 Xe'ree Alexander 1/0 XXX 25 Cam Vining 1/0 XXX 26 Brock Hansel 0/0 26 Christian Peterson 0/0 27 Chasen Johnson 1/0 XXX <				
16 TJ Bullard 1/0 XXX 17 Jaylen Heyward 1/0 XXX 17 Riley Trujillo 0/0 18 Jakob Gude 1/0 XXX 19 Jarrad Baker 1/0 XXX 19 Hudson Gibbs 1/0 XXX 20 Mac McWilliams 1/1 START 20 Kameron Ingram 1/0 XXX 21 Cedrick Hawkins Jr. 1/0 XXX 21 Stacy Gage 1/0 XXX 22 Myles Montgomery 1/0 XXX 22 Qua Birdsong 1/0 XXX 23 Tre'Quon Fegans 1/0 XXX 24 Xe'ree Alexander 1/0 XXX 25 Cam Vining 1/0 XXX 26 Brock Hansel 0/0 26 Christian Peterson 0/0 27 Chasen Johnson 1/0 XXX <		: *		
17 Jaylen Heyward 1/0 XXX 17 Riley Trujillo 0/0 18 Jakob Gude 1/0 XXX 19 Jarrad Baker 1/0 XXX 19 Hudson Gibbs 1/0 XXX 20 Mac McWilliams 1/1 START 20 Mac McWilliams 1/1 XXX 21 Cedrick Hawkins Jr. 1/0 XXX 21 Stacy Gage 1/0 XXX 22 Myles Montgomery 1/0 XXX 22 Qua Birdsong 1/0 XXX 23 Tre'Quon Fegans 1/0 XXX 24 Xe'ree Alexander 1/0 XXX 25 Cam Vining 1/0 XXX 26 Brock Hansel 0/0 26 Christian Peterson 0/0 27 Chasen Johnson 1/0 XXX 29 William Wells 1/0 XXX				
17 Riley Trujillo 0/0 18 Jakob Gude 1/0 XXX 19 Jarrad Baker 1/0 XXX 19 Hudson Gibbs 1/0 XXX 20 Mac McWilliams 1/1 START 20 Kameron Ingram 1/0 XXX 21 Cedrick Hawkins Jr. 1/0 XXX 21 Stacy Gage 1/0 XXX 22 Myles Montgomery 1/0 XXX 22 Qua Birdsong 1/0 XXX 23 Tre'Quon Fegans 1/0 XXX 24 Xe'ree Alexander 1/0 XXX 25 Cam Vining 1/0 XXX 26 Brock Hansel 0/0 26 Christian Peterson 0/0 27 Chasen Johnson 1/0 XXX 28 Andrew Harris 1/0 XXX 30 Kam Moore 1/0 XXX <td< td=""><td>_</td><td></td><td></td><td></td></td<>	_			
18 Jakob Gude 1/0 XXX 19 Jarrad Baker 1/0 XXX 19 Hudson Gibbs 1/0 XXX 20 Mac McWilliams 1/1 START 20 Kameron Ingram 1/0 XXX 21 Cedrick Hawkins Jr. 1/0 XXX 21 Stacy Gage 1/0 XXX 22 Myles Montgomery 1/0 XXX 22 Qua Birdsong 1/0 XXX 23 Tre'Quon Fegans 1/0 XXX 24 Xe'ree Alexander 1/0 XXX 25 Cam Vining 1/0 XXX 26 Christian Peterson 0/0 27 Chasen Johnson 1/0 XXX 29 William Wells 1/0 XXX 30 Kam Moore 1/0 XXX 31 DJ McCormick 0/0 32 Ethan Barr 1/1 START 3				
19 Jarrad Baker 1/0 XXX 19 Hudson Gibbs 1/0 XXX 20 Mac McWilliams 1/1 START 20 Kameron Ingram 1/0 XXX 21 Cedrick Hawkins Jr. 1/0 XXX 21 Stacy Gage 1/0 XXX 22 Myles Montgomery 1/0 XXX 22 Qua Birdsong 1/0 XXX 23 Tre'Quon Fegans 1/0 XXX 24 Xe'ree Alexander 1/0 XXX 25 Cam Vining 1/0 XXX 26 Brock Hansel 0/0 26 Christian Peterson 0/0 27 Chasen Johnson 1/0 XXX 29 William Wells 1/0 XXX 30 Kam Moore 1/0 XXX 31 DJ McCormick 0/0 32 Ethan Barr 1/1 START 33 Kaven Call 1/0 XXX 34 Terrell Jackson<				
19 Hudson Gibbs 1/0 XXX 20 Mac McWilliams 1/1 START 20 Kameron Ingram 1/0 XXX 21 Cedrick Hawkins Jr. 1/0 XXX 21 Stacy Gage 1/0 XXX 22 Myles Montgomery 1/0 XXX 22 Qua Birdsong 1/0 XXX 23 Tre'Quon Fegans 1/0 XXX 24 Xe'ree Alexander 1/0 XXX 25 Cam Vining 1/0 XXX 26 Brock Hansel 0/0 26 Christian Peterson 0/0 27 Chasen Johnson 1/0 XXX 28 Andrew Harris 1/0 XXX 30 Kam Moore 1/0 XXX 31 DJ McCormick 0/0 32 Ethan Barr 1/1 START 33 Kaven Call 1/0 XXX 3			:	
20 Mac McWilliams 1/1 START 20 Kameron Ingram 1/0 XXX 21 Cedrick Hawkins Jr. 1/0 XXX 21 Stacy Gage 1/0 XXX 22 Myles Montgomery 1/0 XXX 22 Qua Birdsong 1/0 XXX 23 Tre'Quon Fegans 1/0 XXX 24 Xe'ree Alexander 1/0 XXX 25 Cam Vining 1/0 XXX 26 Brock Hansel 0/0 26 Christian Peterson 0/0 27 Chasen Johnson 1/0 XXX 28 Andrew Harris 1/0 XXX 30 Kam Moore 1/0 XXX 31 DJ McCormick 0/0 32 Ethan Barr 1/1 START 33 Kaven Call 1/0 XXX 34 Terrell Jackson 0/0 <t< td=""><td>_</td><td></td><td>:</td><td></td></t<>	_		:	
20 Kameron Ingram 1/0 XXX 21 Cedrick Hawkins Jr. 1/0 XXX 21 Stacy Gage 1/0 XXX 22 Myles Montgomery 1/0 XXX 22 Qua Birdsong 1/0 XXX 23 Tre'Quon Fegans 1/0 XXX 24 Xe'ree Alexander 1/0 XXX 25 Cam Vining 1/0 XXX 26 Brock Hansel 0/0 26 Christian Peterson 0/0 27 Chasen Johnson 1/0 XXX 28 Andrew Harris 1/0 XXX 30 Kam Moore 1/0 XXX 31 DJ McCormick 0/0 32 Ethan Barr 1/1 START 33 Kaven Call 1/0 XXX 34 Terrell Jackson 0/0 35 Colton Boomer 1/0 XXX				
21 Cedrick Hawkins Jr. 1/0 XXX 21 Stacy Gage 1/0 XXX 22 Myles Montgomery 1/0 XXX 22 Qua Birdsong 1/0 XXX 23 Tre'Quon Fegans 1/0 XXX 24 Xe'ree Alexander 1/0 XXX 25 Cam Vining 1/0 XXX 26 Brock Hansel 0/0 26 Christian Peterson 0/0 27 Chasen Johnson 1/0 XXX 28 Andrew Harris 1/0 XXX 30 Kam Moore 1/0 XXX 31 DJ McCormick 0/0 32 Ethan Barr 1/1 START 32 Michael Carter 1/0 XXX 33 Kaven Call 1/0 XXX 34 Terrell Jackson 0/0 35 Colton Boomer 1/0 XXX	_			
21 Stacy Gage 1/0 XXX 22 Myles Montgomery 1/0 XXX 22 Qua Birdsong 1/0 XXX 23 Tre'Quon Fegans 1/0 XXX 24 Xe'ree Alexander 1/0 XXX 25 Cam Vining 1/0 XXX 26 Brock Hansel 0/0 26 Christian Peterson 0/0 27 Chasen Johnson 1/0 XXX 28 Andrew Harris 1/0 XXX 30 Kam Moore 1/0 XXX 31 DJ McCormick 0/0 32 Ethan Barr 1/1 START 32 Michael Carter 1/0 XXX 33 Kaven Call 1/0 XXX 34 Terrell Jackson 0/0 35 Colton Boomer 1/0 XXX				
22 Myles Montgomery 1/0 XXX 22 Qua Birdsong 1/0 XXX 23 Tre'Quon Fegans 1/0 XXX 24 Xe'ree Alexander 1/0 XXX 25 Cam Vining 1/0 XXX 26 Brock Hansel 0/0 26 Christian Peterson 0/0 27 Chasen Johnson 1/0 XXX 28 Andrew Harris 1/0 XXX 29 William Wells 1/0 XXX 30 Kam Moore 1/0 XXX 31 DJ McCormick 0/0 32 Ethan Barr 1/1 START 32 Michael Carter 1/0 XXX 33 Kaven Call 1/0 XXX 34 Terrell Jackson 0/0 35 Colton Boomer 1/0 XXX	_	•		
22 Qua Birdsong 1/0 XXX 23 Tre'Quon Fegans 1/0 XXX 24 Xe'ree Alexander 1/0 XXX 25 Cam Vining 1/0 XXX 26 Brock Hansel 0/0 26 Christian Peterson 0/0 27 Chasen Johnson 1/0 XXX 28 Andrew Harris 1/0 XXX 29 William Wells 1/0 XXX 30 Kam Moore 1/0 XXX 31 DJ McCormick 0/0 32 Ethan Barr 1/1 START 32 Michael Carter 1/0 XXX 33 Kaven Call 1/0 XXX 34 Terrell Jackson 0/0 35 Colton Boomer 1/0 XXX		, ,		
23 Tre'Quon Fegans 1/0 XXX 24 Xe'ree Alexander 1/0 XXX 25 Cam Vining 1/0 XXX 26 Brock Hansel 0/0 26 Christian Peterson 0/0 27 Chasen Johnson 1/0 XXX 28 Andrew Harris 1/0 XXX 29 William Wells 1/0 XXX 30 Kam Moore 1/0 XXX 31 DJ McCormick 0/0 32 Ethan Barr 1/1 START 32 Michael Carter 1/0 XXX 33 Kaven Call 1/0 XXX 34 Terrell Jackson 0/0 35 Colton Boomer 1/0 XXX			:	
24 Xe'ree Alexander 1/0 XXX 25 Cam Vining 1/0 XXX 26 Brock Hansel 0/0 26 Christian Peterson 0/0 27 Chasen Johnson 1/0 XXX 28 Andrew Harris 1/0 XXX 29 William Wells 1/0 XXX 30 Kam Moore 1/0 XXX 31 DJ McCormick 0/0 32 Ethan Barr 1/1 START 32 Michael Carter 1/0 XXX 33 Kaven Call 1/0 XXX 34 Terrell Jackson 0/0 35 Colton Boomer 1/0 XXX				
25 Cam Vining 1/0 XXX 26 Brock Hansel 0/0 26 Christian Peterson 0/0 27 Chasen Johnson 1/0 XXX 28 Andrew Harris 1/0 XXX 29 William Wells 1/0 XXX 30 Kam Moore 1/0 XXX 31 DJ McCormick 0/0 32 Ethan Barr 1/1 START 32 Michael Carter 1/0 XXX 33 Kaven Call 1/0 XXX 34 Terrell Jackson 0/0 35 Colton Boomer 1/0 XXX	_			
26 Brock Hansel 0/0 26 Christian Peterson 0/0 27 Chasen Johnson 1/0 XXX 28 Andrew Harris 1/0 XXX 29 William Wells 1/0 XXX 30 Kam Moore 1/0 XXX 31 DJ McCormick 0/0 32 Ethan Barr 1/1 START 32 Michael Carter 1/0 XXX 33 Kaven Call 1/0 XXX 34 Terrell Jackson 0/0 35 Colton Boomer 1/0 XXX				
26 Christian Peterson 0/0 27 Chasen Johnson 1/0 XXX 28 Andrew Harris 1/0 XXX 29 William Wells 1/0 XXX 30 Kam Moore 1/0 XXX 31 DJ McCormick 0/0 32 Ethan Barr 1/1 START 32 Michael Carter 1/0 XXX 33 Kaven Call 1/0 XXX 34 Terrell Jackson 0/0 35 Colton Boomer 1/0 XXX	_	-		XXX
27 Chasen Johnson 1/0 XXX 28 Andrew Harris 1/0 XXX 29 William Wells 1/0 XXX 30 Kam Moore 1/0 XXX 31 DJ McCormick 0/0 32 Ethan Barr 1/1 START 32 Michael Carter 1/0 XXX 33 Kaven Call 1/0 XXX 34 Terrell Jackson 0/0 35 Colton Boomer 1/0 XXX				
28 Andrew Harris 1/0 XXX 29 William Wells 1/0 XXX 30 Kam Moore 1/0 XXX 31 DJ McCormick 0/0 32 Ethan Barr 1/1 START 32 Michael Carter 1/0 XXX 33 Kaven Call 1/0 XXX 34 Terrell Jackson 0/0 35 Colton Boomer 1/0 XXX			0/0	
29 William Wells 1/0 XXX 30 Kam Moore 1/0 XXX 31 DJ McCormick 0/0 32 Ethan Barr 1/1 START 32 Michael Carter 1/0 XXX 33 Kaven Call 1/0 XXX 34 Terrell Jackson 0/0 35 Colton Boomer 1/0 XXX		•	1/0	
30 Kam Moore 1/0 XXX 31 DJ McCormick 0/0 32 Ethan Barr 1/1 START 32 Michael Carter 1/0 XXX 33 Kaven Call 1/0 XXX 34 Terrell Jackson 0/0 35 Colton Boomer 1/0 XXX				
31 DJ McCormick 0/0 32 Ethan Barr 1/1 START 32 Michael Carter 1/0 XXX 33 Kaven Call 1/0 XXX 34 Terrell Jackson 0/0 35 Colton Boomer 1/0 XXX	29	William Wells	1/0	XXX
32 Ethan Barr 1/1 START 32 Michael Carter 1/0 XXX 33 Kaven Call 1/0 XXX 34 Terrell Jackson 0/0 35 Colton Boomer 1/0 XXX	30		1/0	XXX
32 Michael Carter 1/0 XXX 33 Kaven Call 1/0 XXX 34 Terrell Jackson 0/0 35 Colton Boomer 1/0 XXX	31	DJ McCormick	0/0	
33 Kaven Call 1/0 XXX 34 Terrell Jackson 0/0 35 Colton Boomer 1/0 XXX	_	Ethan Barr	:	START
34 Terrell Jackson 0/0 35 Colton Boomer 1/0 XXX	32	Michael Carter	1/0	XXX
35 Colton Boomer 1/0 XXX	33	Kaven Call	1/0	XXX
36 Character 0/0	34	Terrell Jackson	0/0	
36 Chase Jarrett 0/0	35	Colton Boomer	1/0	XXX
	36	Chase Jarrett	0/0	

##	Player	GP-GS	UNH
37	Preston Foreman	0/0	
38	Jashad Presley	1/0	XXX
39	R.D. Cooper	0/0	
40	Mitch McCarthy	1/0	XXX
41	Gage King	1/0	XXX
41			7000
41	Jack Morgan	0/0	
43	Aidan Fedigan Tyler Wrenn	0/0	
44	Evan Morris	1	CTART
44	Matthew Alexander	1/1	START
45		1/0	
	Quentin Hatch	0/0	
46	Nicholas Antoine	0/0	
48	Troy Ford Jr.	0/0	
49	Quinten Johnson	1/0	XXX
50	Patrick Barnett	0/0	
51	Malachi Lawrence	1/1	START
51	Jack Bernstein	0/0	
52	Caden Kitler	1/1	START
53	Keeron Henderson	1/0	XXX
54	Waltclaire Flynn	0/0	
55	Cameron Kinnie	1/0	XXX
55	John Walker	0/0	
56	Jonathan Cline	0/0	
58	Josh Dorsainvil	1/0	XXX
59	Keyon Cox	1/0	XXX
62	Jabari Brooks	1/0	XXX
64	Shaheem Hill	0/0	
66	Colin Cook	0/0	
68	Ethan Higgins	0/0	
69	Paul Rubelt	1/1	START
70	Chase Malamala	0/0	
71	Thomas Gearity	0/0	
72	Marcellus Marshall	1/1	START
73	Wes Dorsey	1/0	XXX
74	Matthew Prigmore	1/0	XXX
75	Andrew Phelan	0/0	
76	Adrian Medley	1/1	START
77	Keegan Smith	1/0	XXX
78	Amari Kight	1/1	START
80	Trent Whittemore	1/1	START
80	Grant Reddick	1/0	XXX
81	Kason Stokes	0/0	
82	Jordyn Bridgewater	0/0	
83	Reece Adkins	0/0	
84	Thomas Wadsworth	1/0	XXX
85	Carson Hinshaw	0/0	
86	Jordan Davis	0/0	
87	Dwartney Wortham	1/0	XXX
87	Andrew Rumph	:	XXX
88	Grant Stevens	1/0 1/0 0/0 0/0 0/0 1/0	XXX
88	Derrick LeBlanc	0/0	
89	Caleb Rollerson	0/0	
90	Marcus Downs	0/0	
91	Keshaun Hudson	1/0	XXX
98	Kevin Carrigan	0/0	
98	Tyreek'e Robinson	1/0	XXX
	•		
99	Jamaal Johnson	1/0	XXX