Louis	ville Basket	ball Quick	Facts
Location	1	Louisville, I	Ky. 40292
	d / Enrollment		8 / 22,000
Nicknam	ne/Colors C	ardinals / Red	and Black
Confere	nce	America	an Athletic
Home Co	ourt KF	C Yum! Cente	er (22,000)
Presider			s Ramsey
Vice Pre	sident for Athle		om Jurich
Head Co		Rick Pitino (L	
U of L F			2 (13th yr.)
	Record) (29th yr.)
	ches Kevin Keatts		
	sketball Operati		ndre McGee
All Time	NCAA Tournan	1,708-870	70-40
All-Tille		arances, 10 F	
Three No	CAA Champions		
11110011	Important Pho		200, 2010)
Athletics			852-5732
Basketba		. ,	852-6651
	nformation Offic		852-6581
	nny Klein, cell		599-7865
	kenny@GoCard	ds.com	
	14 Schedul		
			" (FOT)
Date October	Opponent	10 1	ime (EST)
	KENTUCKY WESL	FYAN ~ WHAS	W 115-67
Novembe		LIAN ~ WIIAG	W 115-07
	PIKEVILLE ~	WHAS	W 90-61
Sat. 9	COL. OF CHARLE	STON WHAS	W 70-48
	HOFSTRA =		W 97-69
	CORNELL HARTFORD =		W 99-54 W 87-48
	Fairfield *		
	#24/19 North Card		
	SOUTHERN MISS	ISSIPPI WHAS	W 69-38
December			
	MISSOURI KANSA Louisiana lafa		
	WESTERN KENTU		
	MISSOURI STATE		
Sat. 21	at FIU		W 85-56
Sat. 28	at Kentucky		4 p.m.
Tues. 31 <i>January</i>	at UCF	ESPN2	5 p.m.
Sat. 4	at Rutgers	CBS SN	6 p.m.
Thur. 9	MEMPHIS	ESPN	7 p.m.
Sun. 12	SMU	CBS SN	1 p.m.
Thur. 16	HOUSTON		7 p.m.
Sat. 18 Wed. 22	at Connecticut at USF		9 p.m.
Thur. 30	CINCINNATI		7 p.m. 7 p.m.
February		. 201 11,201 112	. p
Sat. 1	UCF	ESPNU	9 p.m.
Wed. 5	at Houston		9 p.m.
Thur. 13	at Temple		7 p.m.
Sun. 16 Tues. 18	RUTGERS		6 p.m. 7 p.m.
Sat. 22	at Cincinnati		Noon
Thur. 27	TEMPLE		9 p.m.
March			
Sat. 1	at Memphis		2 p.m.
Wed. 5 Sat. 8	at SMU CONNECTICUT		7 p.m. 2 p.m.
Wed. 12-	at American Cham		Z μ.III. TBA
Sat. 15	(FedEx Forum, M		•
	ame Tipoff (Louisville	e, Ky.) ~ exhib	oition game
	ame Tipoff (Mohegan		Conn.)
" Billy Mir	nardi Classic (Louisvil	ie, Ky.)	



1980, 1986, 2013 NCAA Champions 🗆 10 NCAA Final Fours 🗆 39 NCAA Tournament Appearances

Sports Information • University of Louisville • Louisville, KY 40292 • www.GoCards.com Phone: (502) 852-6581 • Fax: (502) 852-7401 • email: kenny@GoCards.com • Twitter: @KKcards

Louisville Cardinals vs. Kentucky Wildcats

PROBABLE STARTING LINEUPS

Louisville (11-1)	Ht.	Wt.	Yr.	PPG	RPG	Hometown
F 20 Wayne BLACKSHEAR	6-5	230	Jr.	10.3	3.0	Chicago, III.
F 24 Montrezl HARRELL	6-8	235	So.	12.5	8.3	Tarboro, N.C.
C 12 Mangok MATHIANG	6-10	210	Fr.	5.0	4.7	Melbourne, Australia
G 0 Terry ROZIER	6-1	185	Fr.	5.8	3.3	Youngstown, Ohio
G 2 Russ SMITH	6-0	165	Sr.	16.8	3.2	Brooklyn, N.Y.
Kentucky (9-3)	Ht.	Wt.	Yr.	PPG	RPG	Hometown
Kentucky (9-3) G/F 1 James YOUNG	Ht. 6-6					Hometown Antioch, Calif.
		215	Fr.	13.4	3.8	
G/F 1 James YOUNG	6-6	215 244	Fr. So.	13.4 9.3	3.8 8.0	Antioch, Calif.
G/F 1 James YOUNG F 15 Willie CAULEY-STEIN	6-6 7-0	215 244 250	Fr. So. Fr.	13.4 9.3 18.2	3.8 8.0 11.3	Antioch, Calif. Olathe, Kan.
G/F 1 James YOUNG F 15 Willie CAULEY-STEIN F 30 Julius RANDLE	6-6 7-0 6-9 6-6	215 244 250 218	Fr. So. Fr. Fr.	13.4 9.3 18.2 15.1	3.8 8.0 11.3 3.3	Antioch, Calif. Olathe, Kan. Dallas, Texas

THIS GAME

Louisville plays its second of four consecutive road games as the Cardinals visit intrastate rival Kentucky in Lexington on Saturday in a matchup of the last two national champions. It is Louisville's final non-conference game of the season. Louisville won 85-56 at FIU last Saturday as Russ Smith scored 18 points for the Cardinals, hitting 4-of-7 three-pointers. The Wildcats (9-3), ranked 18th in the AP and USA Today polls, beat Belmont 93-80 on Dec. 21 in their last outing as freshman forward Julius Randle totaled 29 points and 10 rebounds, his ninth double-double of the season.

GAME FACTS

Date: Saturday, Dec. 28 Time: 4:00 p.m. ET Site: Rupp Arena (23,000),



Lexington, Ky. **Television:** CBS

Jim Nantz, play-by-play; Greg Anthony, analyst; Tracy Wolfson, reporter.

Radio: WKRD (790 AM)

Doug Ormay, play-by-play; Bob Valvano, analyst (also Sirius 86, XM 86) **Last Meeting:** UofL 80, Kentucky 77 (Dec. 29, 2012 at KFC Yum! Center) **Series Record:** UofL trails 15-30 (8-11 in Louisville, 5-16 in Lexington, 2-3 neutral)

UL National Ranking: 4th USA Today, 6th Associated Press

Officials: Tony Greene,

Mark Whitehead, Doug Sirmons Next U of L Game: Dec. 31 at UCF, Orlando, Fla., 5 p.m. ET (ESPN2)

BY THE NUMBERS

- 1 Louisville leads the nation in turnover margin (+9.4) and is fourth in fewest turnovers per game (9.2). UofL has committed 10 or fewer turnovers in 11 of its last 15 games dating back to last year. The Cardinals are generating an average of 23 points per game off turnovers.
- 11 Louisville's national ranking in steals (9.8). The Cardinals have collected double-digit steals in six of their 12 games this season. Louisville is the only team to rank among the nation's top 10 in steals each of the last three seasons.
- 11-1
 The Cardinals have started with at least an 11-1 record in six of Coach Rick Pitino's 13 seasons at UofL. Louisville has opened 11-1 for the last four years, extending to a 16-1 mark last year before dropping three in a row.
 - 13 Season-high three-point goals made by UofL against FIU, the Cardinals' seventh game with at least nine this season. Louisville made 13-of-24 threes for a season-best 54.2 percent from long range.
 - 4 Consecutive games scoring in double figures for Wayne Blackshear, the first time he has accomplished that feat in his career. He has hit 10-of-21 three-pointers over the last four games.
 - Days between Louisville's Dec. 17 game vs. Missouri State and its next home game on Jan. 9 vs. Memphis. It is UofL's longest stretch between home games since 1980-81.

■ About Kentucky —Louisville plays its second of four consecutive road games as the Cardinals visit intrastate rival Kentucky in Lexington on Saturday. The Wildcats (9-3), ranked 18th in the AP and USA Today polls, beat Belmont 93-80 on Dec. 21 in their last outing as freshman forward Julius Randle totaled 29 points and 10 rebounds.

Randle has nine double-doubles this season and averages a team-high 18.2 points and 11.3 rebounds. Sophomore forward Willie Cauley-Stein is fourth in the nation in blocked shots, swatting 50 shots on the season. Kentucky is fifth nationally in rebound margin

Series History	/
Overall	UL trails 15-30
Last Meeting	12/29/12
Result	UL 80, UK 77
Current Streak	UL 1
At Louisville	8-11
At Lexington	5-16
At Neutral Sites	2-3
Rick Pitino vs. k	Kentucky 5-8

Louisville - Kentucky

season. Kentucky is fifth nationally in rebound margin (+12.8), sixth in blocked shots (7.4), and 17th in field goal percentage defense (.381). Both teams fell to North Carolina this year; Louisville lost 93-84 on Nov. 24 and Kentucky fell 82-77 on Dec. 14.

Louisville trails the all-time series against Kentucky 15-30, but won last year's matchup in Louisville 80-77 (12/29/12) as Russ Smith led the Cardinals with 21 points and seven rebounds. The campuses are 78 miles apart, connected by Interstate 64.

- Cards-Cats Ties -- Louisville Coach Rick Pitino coached eight years at Kentucky (1989-97, 219-50 record), including guiding the Wildcats to the 1996 NCAA Championship and a 1997 national runner-up finish. A retired jersey hangs in his honor in Rupp Arena.
- ☐ Kentucky assistant coach Kenny Payne played at Louisville from 1985-89 and totaled 1,083 career points. He was a freshman on the Cardinals' 1986 NCAA Championship team. He averaged 14.5 points, 5.7 rebounds and shot 50.8 percent from the field as a senior. He had 10 points and five rebounds against UK his junior year (12/12/87) and totaled 16 points and five rebounds as a senior (12/31/88).
- ☐ UofL equipment manager Vinny Tatum was a student manager at UK under Pitino for four years (1990-93).
- ☐ UofL program assistant Wayne Turner helped Kentucky win the 1996 and 1998 national titles in his four seasons there (1995-99). UK's career leader in steals (238), Turner worked on UK's staff in 2010-11 while completing his undergraduate degree. He had 11 points, four assists and two steals vs. Louisville as a senior in 1998-99.
- ☐ Louisville began its run to the 2013 NCAA Championship in Kentucky's Rupp Arena last season, beating North Carolina A&T 79-48 in the second round and Colorado State 82-56 in the third round.
- Taking Care of the Ball -- Louisville is fourth in the nation in fewest turnovers per game (9.2) and is seventh in assists-to-turnovers ratio (1.68) through games of Dec. 22. Louisville has committed 10 or fewer turnovers in 11 of its last 15 games, including the last three games of the Cardinals' 2013 championship season. Louisville has committed just 110 turnovers in its 12 games this season.
- Cardinal Spurts Over its first 12 games of the season, Louisville has produced 32 runs of 8-0 or better, including first-half runs of 12-0 and 9-0 in its last game at FIU. The Cardinals have forced their opponents into 31 scoring droughts of three minutes or more, including holding FIU scoreless for over three minutes on three occasions in their last game. UofL had five scoring runs of 8-0 or better against Cornell, including a season-best 20-0 scoring blast early in the game.
- Road Trip With their Dec. 21 game at FIU, the Cardinals embarked on a fourgame stretch of road games. Louisville's next home game will be Jan. 9 against Memphis, a span of 23 days. It is the longest mid-season stretch between home games since the 1980-81 season, when UofL played a home game on Dec. 22 and returned to Freedom Hall on Jan. 17. It is the first time the Cardinals have played four straight true road games since 2000-01 (Feb. 14, 17, 21 and 24).
- Card File Louisville is 24-4 in the month of December over the last four years (since 2010) ... Eight Louisville players are averaging at least eight points over the last five games ... Albeit only through 12 games, the Cards' team scoring average of 86.2 points per game is just over the school record of 86.0 points per game, accomplished by the Cardinals' 1956 NIT Championship team. UofL has scored 90 or more points on five occasions this year, three more than during the entire 2012-13 season ... Louisville has won five games by a 30-point margin this season and nine of its 12 by at least 22 points. Louisville leads the nation in scoring margin (+26.0) ... UofL shot 51.5 percent from the field vs. Missouri State, its sixth game at 50 percent or better this year ... Louisville made a season-high 13 three-point goals against FIU, its seventh game with at least nine this season ... Montrezl Harrell has grabbed eight or more rebounds in eight games this season, includind a 17-point, eight rebound effort vs. Missouri State ... The remainder of Louisville's games this season will appear on national television.

Last Game

Louisville 85, FIU 56 Dec. 21, 2013 -- Miami, Fla.

Score by Periods 1st 2nd Total

25 31 56

39 46

85

FIU

Louisville

Louisville Plaver	e 85 min	FG	3FG	FT	Reb	A o t	то	DI	ет	DE	TP
Blackshear		3-9	3-7	4-4	3	0	1	0	0	2	13
Harrell	f 26	3-9 4-7	0-0	2-4	5	2	2	2	0	1	10
	c 23	2-4	0-0	2-4	7	0	0	2	0	3	6
Mathiang Rozier	g 18	2-4	2-3	2-3	0	3	0	0	1	2	8
Smith	g 18	2-5 6-12	2-3 4-7	2-2	1	3	3	0	0	1	18
Gill	y 32 7	1-1	1-1	1-2	i	0	0	0	0	1	4
Jones	29	1-6	1-3	2-4	2	6	0	0	5	3	5
Hancock	13	2-3		2-4	1	2	1	0	1	4	7
Handerson	4	2-3 1-1	1-2	0-0	1	0	0	0	0	0	3
	18	3-4	0-0	3-4	5	4	2	0	1	2	9
Behanan Jan Treese		1-2	0-0	0-0	5	0	0	2	1	2	2
Team	12	1-2	0-0	0-0	3	U	1	2	- 1	2	2
Totals	200	26-54	13-24	20-32		20	10	6	9	21	85
Total FG% 3-Pt. FG% F Throw %	1st H:	5-11	46.2% 45.5% 71.4%	2nd H	: 8-	13 6	1.5%	Ga	me:	54	.2%
FIU 56	min	EC	250	ET	Doh	Act	τn	DI	ет	DE	TD
Player	min	FG	3FG		Reb						TP
Player Frink	f 27	3-7	1-2	3-4	5	0	1	1	0	3	10
Player Frink Murphy	f 27 f 34	3-7 6-8	1-2 0-0	3-4 4-4	5 5	0	1	1	0	3	10 16
Player Frink Murphy Buckles	f 27 f 34 f 32	3-7 6-8 4-17	1-2 0-0 1-4	3-4 4-4 4-4	5 5 9	0 1 1	1 1 4	1 0 1	0 1 0	3 4 4	10 16 13
Player Frink Murphy Buckles Mavin	f 27 f 34 f 32 g 35	3-7 6-8 4-17 2-10	1-2 0-0 1-4 2-5	3-4 4-4 4-4 1-6	5 5 9 4	0 1 1 2	1 1 4 6	1 0 1	0 1 0 0	3 4 4 4	10 16 13 7
Player Frink Murphy Buckles Mavin Boswell	f 27 f 34 f 32 g 35 g 27	3-7 6-8 4-17 2-10 1-4	1-2 0-0 1-4 2-5 0-2	3-4 4-4 4-4 1-6 3-3	5 5 9 4 2	0 1 1 2 2	1 1 4 6 5	1 0 1 1 0	0 1 0 0	3 4 4 4 4	10 16 13 7 5
Player Frink Murphy Buckles Mavin Boswell Williams	f 27 f 34 f 32 g 35 g 27 22	3-7 6-8 4-17 2-10 1-4 1-5	1-2 0-0 1-4 2-5 0-2 0-1	3-4 4-4 4-4 1-6 3-3 0-1	5 5 9 4 2 7	0 1 1 2 2 0	1 1 4 6 5 0	1 0 1 1 0 0	0 1 0 0 0	3 4 4 4 4 1	10 16 13 7 5 2
Player Frink Murphy Buckles Mavin Boswell Williams Porcher	f 27 f 34 f 32 g 35 g 27 22 12	3-7 6-8 4-17 2-10 1-4	1-2 0-0 1-4 2-5 0-2	3-4 4-4 4-4 1-6 3-3	5 5 9 4 2	0 1 1 2 2	1 1 4 6 5	1 0 1 1 0	0 1 0 0	3 4 4 4 4	10 16 13 7 5
Player Frink Murphy Buckles Mavin Boswell Williams Porcher Jurkovic	f 27 f 34 f 32 g 35 g 27 22	3-7 6-8 4-17 2-10 1-4 1-5 1-2	1-2 0-0 1-4 2-5 0-2 0-1 1-2	3-4 4-4 4-4 1-6 3-3 0-1 0-0	5 5 9 4 2 7 0	0 1 1 2 2 0 0	1 1 4 6 5 0	1 0 1 1 0 0	0 1 0 0 0 1	3 4 4 4 4 1 0	10 16 13 7 5 2 3
Player Frink Murphy Buckles Mavin Boswell Williams Porcher Jurkovic Team	f 27 f 34 f 32 g 35 g 27 22 12	3-7 6-8 4-17 2-10 1-4 1-5 1-2	1-2 0-0 1-4 2-5 0-2 0-1 1-2	3-4 4-4 4-4 1-6 3-3 0-1 0-0	5 5 9 4 2 7 0 1 5	0 1 1 2 2 0 0	1 1 4 6 5 0 0 2	1 0 1 1 0 0	0 1 0 0 0 1 0	3 4 4 4 4 1 0	10 16 13 7 5 2 3
Player Frink Murphy Buckles Mavin Boswell Williams Porcher Jurkovic Team Totals Total FG%	f 27 f 34 f 32 g 35 g 27 22 12 11	3-7 6-8 4-17 2-10 1-4 1-5 1-2 0-1 18-54 8-26	1-2 0-0 1-4 2-5 0-2 0-1 1-2 0-1 5-17 30.8%	3-4 4-4 4-4 1-6 3-3 0-1 0-0 0-0	5 5 9 4 2 7 0 1 5 38	0 1 1 2 2 0 0 0 6	1 4 6 5 0 2 1 20	1 0 1 1 0 0 0 0 0 3 Ga	0 1 0 0 0 0 1 0 0	3 4 4 4 4 1 0 1	10 16 13 7 5 2 3 0 56
Player Frink Murphy Buckles Mavin Boswell Williams Porcher Jurkovic Team Totals Total FG% 3-Pt. FG%	f 27 f 34 f 32 g 35 g 27 22 12 11 200 1st H: 1st H:	3-7 6-8 4-17 2-10 1-4 1-5 1-2 0-1 18-54 8-26 4-8	1-2 0-0 1-4 2-5 0-2 0-1 1-2 0-1 5-17 30.8% 50.0%	3-4 4-4 1-6 3-3 0-1 0-0 0-0 15-22 2nd H 2nd H	5 5 9 4 2 7 0 1 5 38 : 10-:	0 1 1 2 2 0 0 0 0	1 4 6 5 0 2 1 20 5.7%	1 0 1 1 0 0 0 0 3 Ga	0 1 0 0 0 1 0 0 2	3 4 4 4 1 0 1 21 33 29	10 16 13 7 5 2 3 0 56 .3%
Player Frink Murphy Buckles Mavin Boswell Williams Porcher Jurkovic Team Totals	f 27 f 34 f 32 g 35 g 27 22 12 11	3-7 6-8 4-17 2-10 1-4 1-5 1-2 0-1 18-54 8-26 4-8	1-2 0-0 1-4 2-5 0-2 0-1 1-2 0-1 5-17 30.8%	3-4 4-4 1-6 3-3 0-1 0-0 0-0 15-22 2nd H 2nd H	5 5 9 4 2 7 0 1 5 38 : 10-:	0 1 1 2 2 0 0 0 0	1 4 6 5 0 2 1 20 5.7%	1 0 1 1 0 0 0 0 3 Ga	0 1 0 0 0 1 0 0 2	3 4 4 4 1 0 1 21 33 29	10 16 13 7 5 2 3 0 56 .3%

Attendance: 3,361

Lead Changes: 0

Ties: 1

■ Thieving Cardinals -- Louisville has picked up where it left off last season with good defensive pressure, leading the nation in turnover margin (+9.4) and ranking 11th nationally in steals (9.8 per game). Louisville is the top team nationally in Ken Pomeroy's ratings, with the Cards fifth nationally in adjusted defense and leads the nation in offense through Dec. 22. Last season, Louisville forced an average of 18.3 turnovers and collected double-digit steals in 28 of its 40 games. UofL, which was second in the nation in turnover margin (+5.9) and third in steals (10.8) a year ago, was rated as the top defense in the nation in Ken Pomeroy's 2012-13 rankings. Louisville is the only team to rank among the nation's top 10 in steals each of the last three seasons (8.8 steals in 2011-12, 7th in the nation: 9.3 steals in 2010-11. 7th in the nation). The Cardinals' 430 steals in 2012-13 was a new school record. Cardinal opponents had more turnovers than field goals in 14 games during the 2012-13 season, and that has occurred four times this season (against College of Charleston, Hartford, Fairfield and Southern Mississippi).

- Career Milestones With 18 points against FIU in its last game, Russ Smith moved up to No. 23 in career scoring at Louisville with 1,436 points, 15 behind John Turner (1,451, 1958-61) and 17 behind Allen Murphy (1,453, 1972-75) ... With three steals vs. Louisiana Lafayette, Russ Smith passed the career 200 steals mark. He is currently eighth in career steals at UofL with 203, 45 behind the career record of 254 set by Peyton Siva ... Against Western Kentucky, Luke Hancock passed 400 points in his second season with the Cardinals. Hancock has reached 1,014 career points between both George Mason and Louisville ... Montrezl Harrell needs 24 points for 400 in his career ... Stephan Van Treese passed 300 career rebounds two games ago.
- Special 'Color' Events Set -- University of Louisville men's basketball fans can participate in two "color" events later this season. A "White Out" is scheduled for the Jan. 9 game against No. 16 Memphis in the KFC Yum! Center, UofL's first American Athletic Conference home game. The annual "Wear Red for the Seniors" game is set for March 8 when the Cardinals face No. 9 Connecticut in the final home game of the season. Cardinal fans are encouraged to wear white and red attire on those respective days.
- Cards Among National Statistical Leaders

 Louisville ranks among the nation's top 12 in seven statistical categories through games of Dec. 22. Individually Wayne Blackshear is 41st in free throw percentage (.886), Luke Hancock is 52nd in free throw pct. (.878), Chris Jones is 48th in steals (2.0 spg), and Montrezl Harrell is eighth in field goal percentage (.639).

 Louisville in NCAA Statistics Nat'l. (through Dec. 22)
 Rank Category S

 1 Turnover Margin +26

 4 Turnovers 9

 7 Assists Turnover Ratio 1.1
- Cards Have Seven Ranked Teams Louisville and Duke are the only schools in the nation with its football and men's and women's basketball teams all currently ranked among the nation's AP Top 25 (MBB 6, WBB 7, FB 18; Duke MBB 8, WBB 2, FB 24). In addition, the Cardinals' men's soccer team finished 17th in the NSCAA rankings, field hockey 14th in the NFHCA poll, and the UofL men's (8th) and women's (13th)

Lo	uisville in NCAA Statis	tics
Nat	t'l. (through Dec. 22)	
Rai	nk Category	Stat
1	Turnover Margin	+9.4
1	Scoring Margin	+26.2
4	Turnovers	9.2
7	Assists Turnover Ratio	1.68
11	Steals	9.8
11	Scoring Offense	86.2
12	Scoring Defense	60.2
29	Rebound Margin	+7.3
37	FG Percentage Defense	.393
39	3 Pt Field Goals	8.3
44	Assists	15.4
60	Field Goal Percentage	.476

swimming and diving teams are both ranked in the CSCAA poll to give the Cardinals seven currently nationally ranked teams. UofL has won 2013 American Athletic Conference championships in men's cross country, field hockey, men's soccer and volleyball. Louisville's football team (11-1, 16th USA Today/18th AP) faces Miami (9-3, 25th USA Today) in the Russell Athletic Bowl on Dec. 28.

- Offensive Explosion Louisville's 113 points scored against Louisiana Lafayette was its most since a 114-82 victory over Western Kentucky on Dec. 22, 2010 and a record for scoring in the KFC Yum! Center. The Cardinals' 61.3 percent field goal accuracy was their best since shooting 64.6 percent in that same 2010 game against Western Kentucky. Louisville's 71.4 percent shooting from the field in the first half against ULL was UofL's highest in any half during Coach Rick Pitino's 13 seasons. Six Cardinals scored in double figures in the game. Louisville made 33-of-40 free throws in the game (.825), the fourth time in the previous five games that the Cardinals have shot 70 percent or better at the line.
- Hall of Fame Tipoff Louisville fell 93-84 to North Carolina in the championship game of the eight-team 2013 Naismith Memorial Hall of Fame Tipoff. Each team played two games at campus sites Nov. 11-20, as well as the final two games at Mohegan Sun Arena in Uncasville, Conn. on Nov. 23-24. Louisville participated in the Naismith Bracket with Fairfield, North Carolina and Richmond while the Springfield Bracket included Belmont, Hartford, Hofstra and Holy Cross. Louisville's Russ Smith and Chris Jones were named to the all-tournament team for the Naismith Bracket, which also included Richmond's Cedrick Lindsay and North Carolina's Marcus Paige (MVP) and Brice Johnson.
- Card Clips Two Cardinals are currently out of action. Kevin Ware is resting his right leg after being kicked late in the Missouri State game on Dec. 17. Akoy Agau was suspended indefinitely on Dec. 20 for a minor attitude issue ... After practice on Dec. 23, the team took two days off for the Christmas holidays ... Louisville opponents are averaging 27.0 points in the first half against UofL this season ... Louisville has held a rebounding advantage in nine games, but FIU had a 38-34 edge on the boards in the Cardinals' last game ... All nine of Louisville's steals against FIU came in the second half ... Montrezl Harrell has 27 dunks in 12 games this season, just 16 short of ranking among the top 10 for a single season at UofL. Chane Behanan (2012-13) and Pervis Ellison (1987-88) hold the single-season dunk record with 59 each.

■ Russ Arena -- Louisville's Russ Smith has posted significant numbers playing in Rupp Arena against Kentucky in the 2011-12 season and a pair of games in the 2013 NCAA Tournament. In three games within the arena, he has averaged 26.7 points and 4.3 steals while shooting 52.9 percent from the field (27-51), including 8-of-19 from three-point range (.421). He tied an NCAA Tournament record with eight steals against North Carolina A&T.

Russ Smith in Rupp Arena Pts Opponent Date FG-FGA Asst Stl Kentucky 12/31/11 10-20 0 3 30 N. Carolina A&T 3/21/13 10-16 8 25 3 Colorado State 3/23/13 7-15 27

- Happy Holidays The Cardinals have enjoyed success in recent years with their first game after Christmas. Louisville has won 18 of its last 20 games played after Christmas, including 11 of the last 12 under U of L Coach Rick Pitino. All but two of those have been UofL home games. The Cardinals beat Kentucky on Dec. 29, 2012 in U of L's first game after Christmas last season.
- Finals Over The last day of classes for the UofL fall semester was Dec. 9 and final examinations occurred Dec. 11-17. Classes for the spring semester begin on Jan. 6.
- Cards Among Nation's Best in Pitino Era Louisville is among 16 programs in the nation that have won at least 70 percent of its games over the last 13 years. Louisville has a .741 winning percentage since U of L Coach Rick Pitino took over the reins of the Cardinal program, ninth best in the nation.

Best Winning Percentage Last 13 Years Louisville is among the top 20 programs in the nation in winning percentage over the last 13 seasons under Pitino. (records through Dec. 22)

scasons unaci	i iuiio.	(ICCOIGS II	iiougii Dec	
School 20	013-14	2001-13	Total	Pct.
Kansas	8-3	363-71	371-74	.834
Duke	9-2	349-74	358-76	.825
Memphis	8-2	337-78	345-80	.812
Gonzaga	10-2	322-77	332-79	.808
Pittsburgh	11-1	319-97	330-98	.771
Syracuse	11-0	320-105	331-105	.759
Kentucky	9-3	316-103	325-106	.754
Florida	9-2	313-110	322-112	.742
Louisville	11-1	310-111	321-112	.741
Connecticut	10-1	297-112	307-113	.731
North Carolina	ı 8-3	309-115	317-118	.729
Wisconsin	12-0	291-113	303-113	.728
Ohio State	12-0	281-111	293-111	.725
Xavier	9-3	288-114	297-117	.717
Michigan State	e 10-1	301-125	311-126	.712
Texas	10-2	290-124	300-126	.704
Marquette	7-5	282-122	289-127	.695
Arizona	12-0	276-127	288-127	.694
Illinois	10-2	284-130	294-132	.690

Series vs. Kentucky

- Louisville trails the all-time series against Kentucky 15-30. UK has won four of the last five. The Wildcats hold a 21-11 advantage since the series resumed in 1983. Current U of L Coach Rick Pitino had a 6-2 record as the Wildcats' head coach in games against Louisville; and has a 5-8 record facing Kentucky.
- In last year's meeting, Louisville prevailed 80-77 over Kentucky in the KFC Yum! Center as Russ Smith led the Cardinals with 21 points, seven rebounds and three steals (12/29/12). Chane

Behanan added 20 points, seven rebounds and three steals for the Cardinals, who led 36-28 at halftime. Archie Goodwin scored a team-high 22 points for the Wildcats.

Statistical Comparison

Record9-3

Scoring Average 81.5

Points Allowed 66.3

Scoring Margin +15.2

FG Percentage482

Opp. FG Percentage. .381

3-Pt. Percentage317

FT Percentage675

Rebound Margin +12.8

Turnover Margin -2.5

UofL

11-1

86.2

60.2

+26.0

.476

.393

.359

.655

+7.3

+9.4

- Louisville has a 7-13 record in Rupp Arena, including a 4-12 record in games against the University of Kentucky (5-16 in games played in Lexington). In the last meeting in Lexington two years ago, Louisville's Russ Smith exploded for 30 points off the bench but Kentucky won 69-62 (12/31/11). Gorgui Dieng had six blocked shots in the game, and the Cardinals' defense totaled 12 steals. UK's Michael Kidd-Gilchrist produced a team-best 24 points and 19 rebounds, and Anthony Davis contributed 18 points and 10 rebounds. The Wildcats, who scored 32 points from the free throw line, were held to their lowest field goal percentage of the season (29.8 percent).
- The two teams had not met in regular season play for 62 years before the current series was renewed in 1983; the rivals have met all 31 seasons since.
- The two teams have met in NCAA Tournament competition on five occasions, with Louisville winning two. The Wildcats beat UofL 69-61 in the 2012 NCAA National Semifinals in New Orleans, La. UofL won 80-68 in overtime in the 1983 Mideast Regional championship in Knoxville, Tenn. in a game labeled as the first "Dream Game."
- UofL has a collective 83-64 all-time record against current members of the SEC and trails only three of the 14 teams in all-time series results. Louisville has won 15 of its last 20 games against SEC competition over the last 12 seasons.
- The Bluegrass Sports Commission presents an award to the Most Valuable Player of the UofL-UK game, an award won by Russ Smith last season.

Series vs. Kentucky (Won 15, Lost 30)

2013-14 University of Kentucky Wildcats Men's Basketball Roster

No. Name	Pos	Ht.	Wt.	Yr.	Hometown / Previous School
00 Marcus Lee	F	6-9	215	Fr.	Antioch, Calif. (Deer Valley)
 James Young 	G	6-6	215	Fr.	Rochester Hills, Mich. (Rochester)
2 Aaron Harrison	G	6-6	218	Fr.	Richmond, Texas (Travis)
3 Jarrod Polson	G	6-2	182	Sr.	Nicholasville, Ky. (West Jessamine)
4 Jon Hood	G	6-7	215	Sr.	Madisonville, Ky. (North Hopkins)
5 Andrew Harrison	G	6-6	215	Fr.	Richmond, Texas (Travis)
13 Sam Malone	G	5-11	185	Jr.	Scituate, Mass. (Scituate)
15 Willie Cauley-Stein	F	7-0	244	So.	Olathe, Kan. (Northwest)
21 Tod Lanter	G	6-2	190	Jr.	Lexington, Ky. (Gulf Coast State CC)
22 Alex Poythress	F	6-8	239	So.	Clarksville, Tenn. (Northeast)
24 EJ Floreal	G	6-3	195	Fr.	Lexington, Ky. (Dunbar)
25 Dominique Hawkins	G	6-0	193	Fr.	Richmond, Ky. (Madison Central)
30 Julius Randle	F	6-9	250	Fr.	Dallas, Texas (Prestonwood Christian)
32 Brian Long	G	5-9	155	Jr.	Dumont, N.J. (River Dell)
35 Derek Willis	F	6-9	205	Fr.	Mt. Washington, Ky. (Bullitt East)
44 Dakari Johnson	С	7-0	265	Fr.	Brooklyn, N.Y. (Montverde Academy)
Head Coach: John Calipa	ari As	st. Co	aches	: Orla	ando Antigua, Kenny Payne, John Robic

Last Meeting vs. Kentucky

Louisville 80, Kentucky 77 Dec. 29, 2012 -- KFC YUM! CENTER

D00. 23,	2012	IXI V		OLIV							
Louisvill			050		n - t-		Τ0	D.		D.F.	TD
Player	min f 31	FG 2-7	3FG 1-2	FT I 0-2	หย ม 7	Ast 0	TO	0	0	1	TP 5
Blackshear Behanan	f 35	2-7 8-13	0-0	0-2 4-6	7	3	1	1	3	3	20
Price	c 2	0-13	0-0	4-6 0-0	0	0	0	0	0	ა 1	20
Smith		9-20	0-0	3-6	7	3	3	0	3	4	21
Siva	g 30 g 31	6-11	2-4	5-5	2	1	3	0	1	5	19
Ware	14	1-4	0-0	0-0	0	1	0	0	2	2	2
Dieng	20	3-4	0-0	0-0	7	1	1	2	0	4	6
Hancock	14	0-0	0-0	0-0	1	2	i	0	0	0	0
Harrell	23	1-3	0-0	5-6	4	0	0	1	0	1	7
Team	20		0 0	0 0	i	٠	Ü		٥		•
Totals	200	30-62	3-7	17-25	36	11	9	4	9	21	80
Total FG%	1st H:	15-31	48.4%	2nd H:	15-	31 48	3.4%	Ga	ıme:	48	4%
3-Pt. FG%	1st H:	2- 3	66.7%	2nd H:	1-	4 25	5.0%	Ga	me:	42	.9%
FThrow %	1st H:	4- 6	66.7%	2nd H:	13-	19 68	3.4%	Ga	ıme:	68	.0%
Kentucky	77										
Player	min	FG	3FG	FT I	Reb	Ast	T0	BL	ST	PF	TP
Noel	f 31	4-5	0-0	0-1	8	0	2	2	2	4	8
Cauley-Ste		3-4	0-0	0-4	8	2	0	3	0	4	6
Goodwin	g 36		3-5	3-4	5	2	5	0	1	3	22
Harrow	g 39		1-1	4-6	5	3	0	0	2	4	17
Mays	g 35	1-8	1-6	0-0	3	2	2	0	0	3	3
Polson	2	0-0	0-0	0-0	1	0	0	0	0	0	0
Poythress	15	2-4	1-2			0	2	0	0	2	7
Wiltjer				2-6	5						
Team	19	4-7	4-7	2-0	3 1	1	3	0	0	1	14
	19 200			2-2	3		3		0		14 77
Team	200 1st H: 1st H:	28-58 10-27 3- 9	4-7	2-2 11-23 2nd H: 2nd H:	3 1 39 18-3 7-	10	3 1 15 3.1% 3.3%	0 5 Ga	5 ime:	1 21 48 47	77 .3% .6%

■ New Year's Eve, New Conference

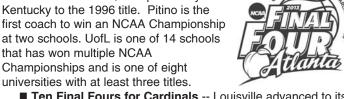
-- Louisville will play its first conference game of the season and its first game in the new American Athletic Conference when the Cardinals play at UCF (8-3) on Dec. 31.

The American is the seventh league in which the Cardinals have been a member and its fourth conference in the last 20 years. A special pregame ceremony at UCF will commemorate the initial league game for both schools in The American.

Conference realignment shifted the Cardinals from their eight-year affiliation in the BIG EAST Conference, in which a group of universities began a new league under that same name. The Cardinals' membership in the American will be for a short time, however, as Louisville accepted an invitation to join the Atlantic Coast Conference on Nov. 28, 2012 and will soon move on to join that 15-member league.

U of L's Conference Histo	ory
Conference	Years
Kentucky Intercollegiate Athl	etic . 1925-48
Ohio Valley	1948-49
Missouri Valley	1964-75
Metro	1975-95
Conference USA	1995-2005
BIG EAST	2005-2013
American Athletic	2013-current
Atlantic Coast	future

- 100th Season of Cardinal Basketball This year marks the 100th season of intercollegiate basketball at the University of Louisville. While the Cardinals played their first official men's basketball game on Jan. 28, 1912 when they lost 35-3 to Louisville YMCA, UofL did not field teams in 1916-17, 1922-23 or 1942-43. UofL has amassed an alltime 1,708-870 record its 100th season. The Cardinals are 12th among all NCAA schools in victories. The Cardinals have produced winning seasons in 65 of the last 68 years, including winning 20 or more games in the last 11 straight seasons.
- King Luke -- Luke Hancock, the Most Outstanding Player of the 2013 NCAA Final Four, was crowned as Homecoming King at the Cardinals' Oct. 19 homecoming game against UCF. He edged out teammate Russ Smith, who was also one of the five finalists for the honor. It was the third time in the last four years that a member of the men's basketball team was selected as homecoming king, joining Peyton Siva (2011) and Kyle Kuric U of L All-Time (2010) who also won the award.
- Cards Streak Reached 21 Louisville won 21 consecutive games dating back to last season -- setting a new school record -- before falling to North Carolina on Nov. 24. UofL closed its 2013 NCAA Championship season winning its last 16 games of the season. Seven of the Cards' 10 Final Four teams had winning streaks of at least 13 games during those years. After UofL ended its 1980 and 1986 NCAA title years with winning streaks, they both lost opening games the following years. The loss to North Carolina was UofL's first since Feb. 9.
- High Production Returns -- While the Cardinals miss departed starters C Gorgui Dieng (9.8 ppg, 9.4 rpg, 83 blocks) and G Peyton Siva (10.0 ppg, 5.7 apg), a large percentage of their total production will return. Louisville returns 75 percent of its scoring from the 2012-13 squad (2230 of 2978 points), 65 percent of its rebounding (952 of 1471), 49 percent of its assists (289 of 584) and 70 percent of the total minutes played (5689 of 8125).
- NCAA Championship in 2013 and its first in 27 years. The Cardinals also won the 1980 and 1986 NCAA titles. It was the fifth national championship in men's basketball for UofL, as the Cardinals won the 1956 NIT Championship and 1948 NAIB title. It was the second NCAA Championship for Coach Rick Pitino, who previously led Kentucky to the 1996 title. Pitino is the first coach to win an NCAA Championship at two schools. UofL is one of 14 schools that has won multiple NCAA



■ Third NCAA Title for Cardinals -- Louisville won its third

■ Ten Final Fours for Cardinals -- Louisville advanced to its 10th NCAA Final Four, reaching that plateau the last two years. Louisville is seventh in NCAA Final Four appearances. Louisville has reached the Elite Eight in four of the last six years. Only

three coaches have coached more Final Four teams than Pitino's seven, a feat matched by one other. Pitino became the first coach to lead three different teams to the Final Four in 2005. Louisville's NCAA Final Four teams: 1959, 1972, 1975, 1980, 1982, 1983, 1986, 2005, 2012, 2013.

■ Cards Won Record Total — Louisville won a school-record 35 games during 2012-13. UofL's 1980 NCAA Championship team (33-3) and 2005 Final Four team (33-

5) held the previous mark with two fewer wins. Louisville reached 30 wins on the season for the seventh time in school history and won 30 games in back-to-back seasons for the first time in school history (30-10 in 20011-12). Louisville is one of just four schools that has won 30 or more games in at least three of the last five seasons, joining Duke, Kansas and Syracuse. UofL coach Rick Pitino has won 30 or more games on seven occasions, tied for third most all-time.

U of L N	lost Vic	tories
Year	Record	NCAA Postseason
2012-13	35-5	Champion
1979-80	33-3	Champion
2004-05	33-5	Final Four
1982-83	32-4	Final Four
1985-86	32-7	Champion
2008-09	31-6	Elite Eight
2011-12	30-10	Final Four

Win	ning Streak
No.	Year
21	2012-13
18	1979-80
17	1985-86
17	2002-03
16	1982-83
15	1980-81
15	1976-77
15	1971-72

Multiple NCAA

UCLA 11

Kentucky8

Indiana 5

North Carolina ... 5

Louisville3

Connecticut 3

Duke3

Kansas 3

Cincinnati2

Florida 2

Michigan State .. 2

NC State2

Oklahoma State 2

San Francisco ... 2

Champions

- Louisville was the only school in the nation with its football and men's and women's basketball teams all ranked among the nation's AP Top 20.
- Louisville had 11 teams ranked among the nation's top 25 in final polls: Men's Basketball (USA Today, 1st); Women's Basketball (USA Today, 3rd); Men's Soccer (TopDrawerSoccer, 7th); Baseball (NCBWA, 9th); Football (AP, 13th): Men's Swimming & Diving (CSCAA Coaches, 14th); Women's Swimming & Diving (CSCAA Coaches, 15th); Volleyball (AVCA, 17th); Softball (USA Today/NFCA, 19th); Rowing (CRCA/USRowing, 20th); Field Hockey (NFHCA, 25th).
- Louisville is the only university in the nation over the last seven years (since 2007) to have participated in multiple BCS bowl games, College World Series, and men's and women's Final Fours.
- Louisville is one of just four schools in the BCS era (since 1998) to win football, men's basketball and baseball conference titles in the same season (Stanford 1999-00, Texas 2005-06, Louisville 2012-13, Kansas State 2012-13).
- Louisville athletics teams posted 49 victories over top 25 nationally ranked opponents during the 2012-13 season.
- Louisville's student-athletes achieved remarkable success in the classroom, posting a record 3.124 cumulative GPA for all 23 sports. Additionally, a school-best 355 student-athletes earned AD Honor Roll status for the 2012 fall semester (3.0 GPA).
- UofL accepted an invitation to join the Atlantic Coast Conference on Nov. 28,

- Year of the Cardinal -- Louisville's athletic teams experienced incredible success during the 2012-13 season.
- Louisville is the first university ever to win a BCS Bowl game, place both its men's and women's basketball teams in the NCAA Final Four and reach the College World Series in the same season. In addition to the Cardinals' NCAA men's basketball title. UofL's women's team was the national runner-up to Connecticut. The Cardinals' football team beat then No. 3/4 Florida 33-23 in the 2013 Sugar Bowl on Jan. 2. UofL's baseball team won a record 51 games while reaching a visit to Omaha.
- Louisville's combined 126 wins in its four highly visible sports (baseball, men's and women's basketball, and football) was just three wins short of the NCAA record for a single season (126-30, .808 winning percentage).
- Louisville's combined 75 wins in football and men's and women's basketball was just five victories shy of the NCAA record for a single season (75-21, .781 winning percentage).

2013-14 Louisville Cardinals Roster



. Name	Pos.	Ht.	Wt.	Yr.	Hometown (Previous School)
Terry Rozier	G	6-1	185	Fr.	Youngstown, Ohio (Hargave Military Acad.)
Anton Gill	G	6-3	185	Fr.	Raleigh, N.C. (Hargrave Military Academy)
Russ Smith	G	6-0	165	Sr.	Brooklyn, N.Y. (South Kent School)
Chris Jones	G	5-10	175	Jr.	Memphis, Tenn. (Northwest Florida St. College)
Dillon Avare	G	6-0	150	Fr.	Lexington, Ky. (Lexington Catholic HS)
Kevin Ware	G	6-2	175	Jr.	Bronx, N.Y. (Rockdale County HS, Ga.)
Luke Hancock	G/F	6-6	200	Sr.	Roanoke, Va. (George Mason)
Mangok Mathiang	F/C	6-10	210	Fr.	Melbourne, Australia (IMG Academy, Fla.)
Tim Henderson	G	6-2	190	Sr.	Louisville, Ky. (Christian Academy)
Wayne Blackshear	G/F	6-5	230	Jr.	Chicago, III. (Morgan Park HS)
Chane Behanan	F	6-6	250	Jr.	Cincinnati, Ohio (Bowling Green, Ky. HS)
Akoy Agau	F	6-8	230	Fr.	Omaha, Neb. (Omaha Central HS)
David Levitch	G	6-3	180	Fr.	Goshen, Ky. (North Oldham HS)
Montrezl Harrell	F	6-8	235	So.	Tarboro, N.C. (Hargrave Military Academy)
Stephan Van Treese	F	6-9	245	Sr.	Indianapolis, Ind. (Lawrence North HS)
	Anton Gill Russ Smith Chris Jones Dillon Avare Kevin Ware Luke Hancock Mangok Mathiang Tim Henderson Wayne Blackshear Chane Behanan Akoy Agau David Levitch Montrezl Harrell	Terry Rozier G Anton Gill G Russ Smith G Chris Jones G Dillon Avare G Kevin Ware G Luke Hancock G/F Mangok Mathiang F/C Tim Henderson G Wayne Blackshear G/F Chane Behanan F Akoy Agau F David Levitch G Montrezl Harrell F	Terry Rozier G 6-1 Anton Gill G 6-3 Russ Smith G 6-0 Chris Jones G 5-10 Dillon Avare G 6-0 Kevin Ware G 6-2 Luke Hancock G/F 6-6 Mangok Mathiang F/C 6-10 Tim Henderson G 6-2 Wayne Blackshear G/F 6-5 Chane Behanan F 6-6 Akoy Agau F 6-8 David Levitch G 6-3 Montrezl Harrell F 6-8	Terry Rozier G 6-1 185 Anton Gill G 6-3 185 Russ Smith G 6-0 165 Chris Jones G 5-10 175 Dillon Avare G 6-0 150 Kevin Ware G 6-2 175 Luke Hancock G/F 6-6 200 Mangok Mathiang F/C 6-10 210 Tim Henderson G 6-2 190 Wayne Blackshear G/F 6-5 230 Chane Behanan F 6-6 250 Akoy Agau F 6-8 230 David Levitch G 6-3 180 Montrezl Harrell F 6-8 235	Terry Rozier G 6-1 185 Fr. Anton Gill G 6-3 185 Fr. Russ Smith G 6-0 165 Sr. Chris Jones G 5-10 175 Jr. Dillon Avare G 6-0 150 Fr. Kevin Ware G 6-2 175 Jr. Luke Hancock G/F 6-6 200 Sr. Mangok Mathiang F/C 6-10 210 Fr. Tim Henderson G 6-2 190 Sr. Wayne Blackshear G/F 6-5 230 Jr. Chane Behanan F 6-6 250 Jr. Akoy Agau F 6-8 230 Fr. David Levitch G 6-3 180 Fr. Montrezl Harrell F 6-8 235 So.

Chane (Shane), Montrezl Harrell (mon-TREZ, silent "L"), Mangok Mathiang (Mango, silent "K", MATH-ee-ang), Levitch (LEV-itch), Rozier (row-ZEER), Stephan (STEE-vun)

Pronunciation: Akoy Agau (uh-KOY uh-GOW, like cow with a "G"), Avare (A-var),

- Hancock Reaches 1,000 Luke Hancock has reached the 1,000 career collegiate points plateau from two different schools. He scored 604 in two seasons at George Mason and has 410 at Louisville for a 1,014 career total.
- Jones Back From Injury Chris Jones sprained his right wrist in practice on Dec. 12. He missed the Dec. 14 WKU game, but returned to play vs. Missouri State on Dec. 17, scoring nine points in 19 minutes of action. The 2013 junior college player of the year, Jones has averaged 13.5 points (second on team) and 2.7 assists with only 14 turnovers in his 11 games. Jones had five points, six assists and a season-best five steals in his last game at FIU.
- Pitino a 2013 Hall of Fame Inductee U of L head coach Rick Pitino was enshrined in the Naismith Memorial Basketball Hall of Fame on Sept. 8, 2013 in Springfield, Mass. The Cardinals' coach was part of a 12-member class that included former NBA All-Stars Gary Payton, Bernard King and Richie Guerin; former ABA All-Star Roger Brown; former college coaches Jerry Tarkanian and Guy Lewis; former WNBA All-Star Dawn Staley; North Carolina women's coach Sylvia Hatchell; African-American basketball pioneer E.B. Henderson; NBA deputy commissioner Russ Granik; and former Brazilian great Oscar Schmidt.
- Academic Performance at All-Time High -- While the University of Louisville men's basketball team has performed well on the court, the Cardinals have excelled in the classroom as well. Louisville received an NCAA Public Recognition Award in 2013 for ranking among the top 10 percent in men's basketball in the Academic Progress Rate, which measures academic eligibility, retention and graduation for student-athletes. The team produced a collective 3.295 grade point average for the 2012-13 academic year, with a record 3.41 combined GPA for the fall semester, the highest ever for the Cardinals. A total of 14 of 16 Cardinals earned a 3.0 or better for the spring semester, with 15 of 17 attaining that mark in the fall semester.

The academic achievement is not new to the Cardinals. UofL's men's basketball team earned the last three BIG EAST Conference Team Academic Excellence Awards, which recognizes the highest collective grade-point averages in each of the conference's 23 sports. The men's basketball team has hovered around a collective 3.0 GPA for 10 straight semesters, including a 3.18 GPA for the most recent spring 2013 semester.

Major individual academic awards were also won as well over the past year. Peyton Siva was a Capital One CoSIDA Academic All-America second team selection and was named the 2013 BIG EAST Scholar-Athlete of the Year. Wayne Blackshear won the 2013 NCAA Men's Basketball Elite 89 Award, presented to the student-athlete with the highest cumulative grade-point average participating in the finals site for each of the NCAA championships. Russ Smith was honored with a 2013 Scholar Baller Academic Momentum Award, which is presented to an individual based on the level of academic improvement and the impact of that academic momentum.

HEAD COACH RICK PITINO

In 29 seasons as a collegiate head coach and 13 at Louisville, UofL Coach **Rick Pitino** has compiled a 675-240 overall record (321-112 at UofL). He is the first coach to take three



different schools to the NCAA Final Four -including his 2005, 2012 and 2013 Cardinal teams -- and first to win an NCAA Championship at two different schools after guiding Louisville to the 2013 NCAA title. Among active coaches, Pitino (Massachusetts '74) has the secondhighest winning percentage in NCAA Tournament games (.750 winning percentage, 48-16 record in 18 NCAA tournament appearances) and his overall .735 winning percentage ranks him 12th among active coaches. He guided Kentucky to three NCAA Final Four appearances in eight seasons (1989-97), winning the 1996 NCAA Championship and reaching the national title game in 1997. He has also served as head coach at Providence College (1985-87, 1987 Final Four), Boston University (1978-83), Hawaii (last six games in 1975-76) as well as the NBA New York Knicks (1987-89) and Boston Celtics (1997-2001). Pitino has a 5-8 record against Kentucky; he had a 6-2 record vs. Louisville as the UK coach.

- Tickets Available -- A limited number of tickets for UofL's home men's basketball games in the KFC Yum! Center are on sale. Tickets, \$39 each, are on sale at the UofL Ticket Office, located near Gate 2 of Papa John's Cardinal Stadium at 2800 South Floyd Street. The ticket office is open weekdays from 9 a.m. until 5 p.m. Cardinal fans may also purchase tickets by visiting Ticketmaster online, calling 1-800-745-3000 or by visiting any Ticketmaster Ticket Center.
- Cards Compete in American UofL athletic teams are competing in the American Athletic Conference during the 2013-14 season. Conference realignment shifted the Cardinals from their eight-year affiliation in the BIG EAST Conference, in which a group of universities began a new league under that same name. Louisville accepted an invitation to join the Atlantic

Coast Conference on Nov. 28, 2012 and will soon move on to join that 15-member league. The American's 2014 men's basketball postseason tournament will be played in Memphis' FedEx Forum.



- Cards Lost Two to NBA -- Two Cardinals who were starters on UofL's 2013 NCAA Championship team are rookies in the NBA. Guard Peyton Siva earned his degree and was drafted in the NBA second round and 56th overall by the Detroit Pistons. Center Gorgui Dieng departed after his junior season and was drafted in the NBA first round and 21st overall by the Utah Jazz and was subsequently traded to the Minnesota Timberwolves.
 - Cards Chosen First in American Preseason Poll U of L was the unanimous

choice to win the inaugural 2013-14 American Athletic Conference championship in a preseason poll of league coaches. UofL guard Russ Smith was honored as the preseason Player of the Year while teammate Chane Behanan was selected to the preseason all-conference first team and Montrezl Harrell was a second-team pick. SMU freshman guard Keith

1. Louisville	6. SMU
2. Connecticut	7. Houston
3. Memphis	8. UCF
Cincinnati	9. USF
5. Temple	10. Rutgers

2013-14 American Coaches' Poll

Frazier was named The American's preseason Rookie of the Year. The league championship will be staged March 12-15 at Memphis' FedEx Forum.

- Cards Sixth All-Time in the Polls Louisville has been ranked in the Associated Press poll on 555 occasions, sixth most all-time. U of L has been ranked among the nation's top 10 in the preseason poll for the last two years (second in 2012-13, ninth in 2011-12). Louisville has been ranked 17th or higher over the last 27 straight polls.
- Cards Have 11 Straight 20-Win Seasons Louisville is one of eight Division I schools in the nation which has won 20 or more games in each of the past 11 seasons. Kansas tops the list with 24 consecutive years, followed by Duke (17), Syracuse (16), Gonzaga (16), Florida (15), Pittsburgh (12), Utah State (12) and Louisville (11). UofL Coach Rick Pitino has won at least 20 games in a season on 21 occasions, ranking him sixth among active coaches in 20-win seasons and 16th overall. Pitino won 30 in a single season for the sixth time last year. UofL has won at least 20 games in 40 of the last 44 years.
- Cards Won Two BIG EAST Championships -- Louisville captured both the BIG EAST tournament championship and shared the league regular season title during the 2012-13 season. Louisville shared the regular season championship with Georgetown and Marquette, each of which posted a 14-4 conference record. It was the second regular season title for the Cardinals in their eight years in the league, also winning in 2009. Louisville won its second straight BIG EAST tournament championship in New York's Madison Square Garden, recovering from a 16-point deficit to beat Syracuse 78-61 in the title game. It was the Cardinals' third tournament title in the last five years, also winning the 2009 and 2012 championship. Louisville was the first repeat BIG EAST tournament champion in seven years, since Syracuse won the tournament title in 2005 and 2006. Louisville reached the championship game of the tournament for the fourth time in the last five years and third straight.

Louisville moved to the American Athletic Conference in 2013. The Cardinals will make another change later to the Atlantic Coast Conference, having accepted an invitation to join the ACC on Nov. 28, 2012.

■ Cards Led in BIG EAST Wins -- Louisville had the most BIG EAST Conference victories over the last eight years during the regular season, since the 2005-06 season when the Cardinals first joined the BIG EAST. Louisville had a 95-45 BIG EAST record, just ahead of Syracuse and Pittsburgh (both at 92-48) in league victories during the regular season. UofL won or finished second in the BIG EAST on four occasions, winning the league regular season title in 2009 and 2013.

UofL had the most victories in the BIG EAST Championship over the last four years, posting a 12-2 record (.857) with three titles (2009, 2012, 2013) over that stretch. The Cardinals have four more tournament wins than the next closest participant.

- Cards Have Been Tough on the Road Louisville had the most road victories in BIG EAST Conference games over the last seven years (38; six last year; five in 2011-12, three in 2010-11, four in '09-10, eight in 2008-09, and six in each of the previous two years). Overall, UofL has a 44-24 record over the last six years on their opponent's home court. Louisville has won 34 of its last 55 on the road, including seven vs. Top 25 ranked foes.
- Success vs. Top 25 Foes -- Louisville has won 19 of its last 29 against Associated Press ranked opponents, falling to No. 24 North Carolina in its last top 25 matchup. Louisville has a 37-24 record against Top 25 teams over the last six years, including a 23-20 record during the regular season (0-1 this year, 6-3 last year). UofL has been victorious six of the last 11 times it has faced an AP top-five opponent. UofL has won 15 of its last 30 games when facing Top 10 teams, spanning the last seven years.

'13-14 NATIONAL RANKINGS

13-14 NATION	AL NANNINUS
Associated Press	USA Today
(Dec. 23)	(Dec. 23)
1 Arizona	1 Arizona
2 Syracuse	2 Syracuse
3 Ohio State	3 Ohio State
2 Syracuse 3 Ohio State 4 Wisconsin 5 Michigan State	4 Louisville
5 Michigan State	5 Michigan State
6 Louisville	6 Wisconsin
7 Oklahoma St.	7 Oklahoma St.
8 Villanova	8 Wichita State
9 Duke	9 Duke
10 Wichita State	10 Oregon
11 Baylor	11 Villanova
12 Oregon	12 Baylor
13 Florida	13 Iowa State
14 Iowa State	14 Florida
15 Connecticut	15 Connecticut
16 Kansas	16 Kansas
17 Memphis	17 Memphis
18 Kentucky	18 Kentucky
19 North Carolina	19 North Carolina
20 San Diego St.	20 San Diego St.
21 Colorado	21 Gonzaga
22 Iowa	22 Massachusetts
23 Massachusetts	23 Iowa
24 Gonzaga	24 Colorado
25 Missouri	25 Missouri

	Louisv	ille in	the Po	lls	rv =	receivin	g votes
I	Date	AP	USAT	Date		AP	USAT
I	Preseas	on 3	3	Dec.	2	7	6
I	Nov. 11	3	3	Dec.	9	6	4
I	Nov. 18	3	2	Dec.	16 .	6	4
	Nov. 25						

■ Second Highest Preseason

Ranking -- Louisville's No. 3 preseason AP ranking is its second-highest ever. The Cardinals were No. 2 in the 2012-13 and 1986-87 seasons. The 1986-87 season marked the highest the Cardinals have been ranked in the preseason coaches' poll, when UofL was tabbed No. 1 in the 1986-87 UPI coaches poll. UofL was No. 2 in both the preseason AP and USA Today polls last season.

The Cardinals have been ranked as the No. 1 team in the nation on four occasions: in both the AP and USA Today polls on Jan. 14, 2013; in the ESPN/USA Today poll on March 15, 2009; in the final Associated Press poll that same 2008-09 season; and in the final USA Today coaches poll of 2012-13.

■ Ear It Pronunciations -- Trouble with pronunciations? Check out the Ear It pronunciations for the Cardinals' players from the men's basketball roster on www.GoCards.com. The links next to player names on the roster are supplied by TheNameEngine.com, an interactive audio service that provides proper audio pronunciations and phonetic spellings.

- Cards Seeking Rare Feat Louisville Coach Rick Pitino has talked about the possibility of the Cardinals creating a mini-dynasty should they be able to reach the NCAA Final Four for a third straight year and win a third straight conference tournament championship. In the last 35 years, only one school has accomplished that combined three-peat of consecutive Final Fours and conference tournament titles: UCLA from 2006-08. Louisville reached the 2012 Final Four, won the 2013 NCAA title and won the Big East Conference tournament championship each of the last two seasons.
- Billy Minardi Classic Champs Louisville beat Western Kentucky 79-63 on Dec. 14 to win the Billy Minardi Classic, presented by Kentucky One Health, Sun Tan City and Planet Fitness. The event originated in 2002 to honor the memory of Billy Minardi, brother-in-law of U of L Coach Rick Pitino who died in the Sept. 11 terrorist attack on the World Trade Center. Chane Behanan earned MVP honors with 11 points, seven rebounds and 5-of-6 shooting from the field off the bench. Louisville has won 11 championships in 12 years in the event, in which the Cardinals have a 15-1 record.
- Tough Schedule Louisville's 2012-13 schedule was ranked as the fourth toughest in the nation by the ratings percentage index (RPI). The Cardinals schedule this year may not reach that status, but 20 of Louisville's 31 games will be played against teams that won at least 18 games last season. Nearly half of the Cards' games will be played against teams that participated in postseason competition in 2013, including eight NCAA tournament participants. Four opponents are among the nation's current Associated Press Top 25.
- Smith a Senior CLASS Award Candidate UofL guard Russ Smith has been selected as one of 30 candidates for the 2013-14 Senior CLASS Award in collegiate basketball. An acronym for Celebrating Loyalty and Achievement for Staying in School, the Senior CLASS Award focuses on the total student-athlete and encourages students to use their platform in athletics to make a positive impact as leaders in their communities. To be eligible for the award, a student-athlete must be classified as an NCAA Division I senior and have notable achievements in four areas of excellence -community, classroom, character and competition. The candidates will be narrowed to 10 finalists midway through the regular season, and those names will be placed on the official ballot. Ballots will be distributed through a nationwide voting system to media, coaches and fans, who will select one men's finalist and one women's finalist who best exemplifies excellence in the four Cs of community, classroom, character and competition. The Senior CLASS Award winner will be announced during the 2014 NCAA Final Four.
- Non-Conference Success -- UofL has a 162-38 record (.810) against non-conference opponents in Coach Rick Pitino's 13 seasons (includes post-season), including a 115-10 record at home (14-6 away). UofL has a 42-4 mark at home in non-conference games over the last four seasons.
- Fourth Season in KFC Yum! Center -- Louisville is in its fourth season in the spectacular KFC Yum! Center, located on the banks of the Ohio River in downtown Louisville. The Cardinals had previously played basketball for 54 years in Freedom Hall (1956-2010). The 22,000-seat multi-purpose arena was built at a cost of \$238 million, includes 71 luxury suites, 62 four- or six-seat premium boxes, over 2,000 side-court club seats and four party suites with a seating capacity of 32 each.

U of L's men's and women's teams have permanent locker rooms. There are five additional team locker rooms, two officials locker rooms, five star dressing rooms, a full-function media work room and a full-sized basketball practice court on the event level. The seven levels of the arena (including the upper catwalk) include a collective 721,762 square feet, or roughly the area of 13 football fields.

After passing through the one and a half acre landscaped entry plaza that features a basketball-themed fountain, entering fans can visit the 2,500-square foot U of L adidas store, the 3,000-square foot U of L Hall of Honor, or head to their seats using one of the eight escalators or seven elevators within the building.

Lounge space is abundant within the arena. Four spacious donor rooms are available for Cardinal fans, including three that overlook the Ohio River. The 7.000-



square foot main concourse restaurant overlooks the river and a main concourse sports bar has views directly into the arena bowl. Two 4,000-square foot club lounges on the event level, as well as the terrace club and premium box lounges, provide amenities for their respective patrons. The KFC Yum! Center served as the site for the NCAA Men's Basketball Tournament second and third rounds in March 2012, will be the site for a similar event in March 2015 and was the site for the 2012 NCAA Women's Volleyball Championship on December 13 and 15.

MOST STEALS / CAREER

Rk. / Player	Years	Steals
 Peyton Siva 	2009-13	248
Darrell Griffith	1976-80	230
LaBradford Smith	1987-91	227
Tick Rogers	1992-96	220
Alvin Sims	1993-97	217
Terrence Williams	2005-09	210
DeJuan Wheat	1993-97	204
8. Russ Smith	2010-13	203
9. Lancaster Gordon	1980-84	192
Reece Gaines	1999-03	191

MOST POINTS / CAREER

Name	Years	Points
 Darrell Griffith 	1976-80	2333
DeJuan Wheat	1993-97	2183
Pervis Ellison	1985-89	2143
Reece Gaines	1999-03	1945
Milt Wagner	1981-86	1836
Derek Smith	1978-82	1826
LaBradford Smith	1987-91	1806
Charlie Tyra	1953-57	1728
Herbert Crook	1984-88	1723
10. Wes Unseld	1965-68	1686
20. Jim Price	1969-72	1490
21. Allen Murphy	1972-75	1453
22. John Turner	1958-61	1451
23. Russ Smith	2010-13	1436
24. Dwayne Morton	1991-94	1428
24. Rick Wilson	1974-78	1428

Note: Louisville is second nationally with 65 career 1,000 point scorers (North Carolina has 67). Chane Behanan is the next closest Cardinal to that plateau with 852 career points.

MOST FREE THROWS MADE / CAREER

Rk	. Player	Years	FTM
1.	LaBradford Smith	1987-91	491
2.	Reece Gaines	1999-03	456
3.	Charlie Tyra	1953-57	448
4.	Pervis Ellison	1985-89	428
5.	Wes Unseld	1965-68	426
6.	Herbert Crook	1984-88	411
7.	DeJuan Wheat	1993-97	410
8.	Billy Thompson	1982-86	383
9.	Derek Smith	1978-82	382
	Marques Maybin	1997-01	382
	Russ Smith	2010-13	368

Louisville Career Double-Doubles

10/4/10 11 545 11 556

Chane Behanan (12)

Mo. Kansas City	12/4/13	11 pts., 11 reb.
Cornell (H)	11/15/13	13 pts., 12 reb.
Notre Dame (A)	2/9/13	30 pts., 15 reb.
FIU (H)	12/19/12	14 pts., 11 reb.
Samford (H)	11/15/12	12 pts., 18 reb.
Davidson (N)	3/15/12	14 pts., 11 reb.
Rutgers (H)	2/4/12	23 pts., 11 reb.
Marquette (A)	1/16/12	10 pts., 12 reb.
Notre Dame (H)	1/7/12	17 pts., 10 reb.
Vanderbilt (H)	12/3/11	14 pts., 10 reb.
Lamar (H)	11/13/11	10 pts., 13 reb.
UT Martin (H)	11/11/11	14 pts., 12 reb.

Montrezl Harrell (1)

Fairfield (N) 11/23/13 14 pts., 12 reb.

Stephan Van Treese (1)

USF(A) 1/9/11 12 pts., 14 reb.

Russ Smith (3)

Western Ky. (H) 12/14/13 14 pts., 10 asst. Mo. Kansas City (H) 12/4/13 10 pts., 11 asst. Notre Dame (A) 2/9/13 21 pts., 10 reb.

■ UCF Awaits Next — Louisville will play its first conference game of the season and embark on its first game in the new American Athletic Conference when the Cardinals play at UCF in Orlando, Fla. on Dec. 31 (5 p.m. ET, ESPN2). It will be the first conference game played in the new league, with two others following that evening.

The Knights (8-3) are off for nine days following two games in the Jackson Hewitt UCF Holiday Classic. UCF has won its last five games -- all at home -- including a 90-62 victory over Valparaiso on Dec. 22 as Tristan Spurlock led UCF with 22 points. Four Knights are averaging double digits in scoring, led by senior guards Calvin Newell (14.8 ppg) and Isaiah Sykes (13.9 ppg). UCF is 7-1 in home games this season.


The Cardinals' football team is also spending time in Orlando, as UofL (11-1, 16th USA Today/18th AP) faces Miami (9-3, 25th USA Today) in the Russell Athletic Bowl on Dec. 28.

Louisville won its only previous meeting against UCF 78-58 in Louisville's Freedom Hall (12/15/99) as Tony Williams led the Cards with 16 points, 10 rebounds and three blocked shots. Williams participated in the UofL 2013 Fall Commencement ceremony after recently returning to complete his collegiate degree after 11 years of professional basketball in Turkey, Italy, France and Lebanon.

■ Russdiculous Covers — Louisville guard Russ Smith has been featured on the covers of multiple early season covers this year, including sharing the cover of one of four regional Sports Illustrated covers for the Nov. 18 college basketball preseason issue.









All-Time NCAA

Appearances

North Carolina, 18

UCLA17

Duke 15

Kentucky 15

Kansas 14 Ohio State 11

Louisville 10

Indiana 8

Michigan State .. 8

U of L in the NCAA Tournament

NCAA Tournament Appearances 39

(30 of the last 37 years; 18 of last 22)

All-Time NCAA Tourn. Record 70-40

Sweet 16 Appearances 19

Final Four Appearances 10

NCAA Championships 3

Pitino's NCAA Tourn. Record 48-16

Pitino's NCAA Tourn. Appearances . 18

Final Four

Cardinals in the NCAA Tournament

■ Louisville made its 39th NCAA Tournament appearance in 2013. The Cardinals have reached the NCAA Tournament 30 of the last 37 years (seven straight, 10 of the last 11, 12 of the last 15 years, 18 of last 22). The Cards have reached the Sweet 16 on 19 occasions and have advanced to the Elite Eight four of the last six seasons.

Louisville is sixth in tournament victories (70) and is fifth in NCAA Tournament appearances (39). UofL has a 70-40 overall NCAA Tournament record, reaching the Final Four 10 times.

- Only four teams -- Kentucky (52), North Carolina (44), UCLA (43), and Kansas (42) -- have more NCAA Tournament appearances than Louisville's 39.
- U of L Coach Rick Pitino has a 48-16 record in NCAA Tournament play (.750), ranking him second among active coaches in winning percentage and 10th all time. Only three coaches have coached more Final Four teams than Pitino's seven, a feat matched by one other. Pitino is the first coach to lead three different teams to the Final Four; is one of eight coaches to lead four different schools to the NCAA Tournament;

and one of 10 active collegiate coaches who have won an NCAA Championship.

- Only four teams have been to more Sweet 16 appearances than Louisville's 19 since the NCAA began Sweet 16 records in 1975 (North Carolina 25, Kentucky 24, Duke 23 and Kansas 20).
- U of L Coach Rick Pitino has guided 18 teams to NCAA tournament appearances, including 10 of his last 11 years at Louisville (seven straight). His last

six straight Kentucky teams reached the NCAA Tournament. The Wildcats won the 1996 NCAA title and were national runner-up in 1997 under his guidance.

■ Louisville advanced to its 19th NCAA Sweet 16 in 2012-13. Only four teams have been to more Sweet 16 appearances than Louisville's 19.

AMERICAN ATHLETIC CONFERENCE

(Standings through Dec. 27)				
School	AAC	Overall	Streak	
Louisville	0-0	11-1	W 6	
Connecticut	0-0	10-1	W 1	
Cincinnati	0-0	10-2	W 3	
SMU	0-0	10-2	W 5	
Memphis	0-0	8-2	W 1	
UCF	0-0	8-3	W 5	
USF	0-0	8-4	L 2	
Houston	0-0	8-5	W 1	
Temple	0-0	5-5	W 1	
Rutgers	0-0	6-7	W 2	

Upcoming Games in The American

Saturday, Dec. 28

Jackson State at Memphis – ESPNU	Noon
Eastern Washington at Connecticut	. 1:00
Louisville at Kentucky - CBS	. 4:00
Nebraska at Cincinnati - ESPN2	. 4:00
USF at Bradley	.8:00

Tuesday, Dec. 31

Louisville at UCF - ESPN2	5:00
Memphis at USF - ESPN2	7:00
Connecticut at Houston – ESPN2	9:00

Wednesday, Jan. 1

SMU at Cincinnati – ESPNU	. 6:00
Temple at Rutgers – ESPNU	. 8:00

Saturday Jan 4

Jaturuay, Jan. 4	
Cincinnati at Memphis – ESPN2	Noon
Connecticut at SMU - ESPNU	.2:00
Temple at UCF – ESPNews	.4:00
Houston at USF - CBSSN	.4:00
Louisville at Rutgers - CBSSN	.6:00

Louisville in AAC Statistics

Team Statistics	Stat	Rank
Scoring Offense	86.2	1
Scoring Defense	60.2	2
Scoring Margin	+26.0	1
FT Percentage	655	9
FG Percentage	476	3
FG Pct. Defense	393	4
3-Pt. Percentage	359	5
3-Pt. Percentage Defense.	325	6
Rebound Margin	+7.3	2
Blocked Shots	4.9	8
Assists	15.4	4
Steals	9.8	2
Turnover Margin	+9.4	1
Assists-Turnover Ratio	1.68	1
3FG Made	8.3	3

Scoring 5. Russ Smith 16.8 18. Chris Jones 13.5 22. Montrezl Harrell .. 12.5 27. Wayne Blackshear 10.3 Rebounding

3 Montrezi Harrell

13. Chane Behanan	6.2
Assists	

4. Russ Smith 5.0 **Blocked Shots** 8. Mangok Mathiang ... 1.3

Three-Point Goals

Wayne Blackshear .	2	.0
5. Russ Smith	2	.0
15 Chris Iones	1	5

Three-Pt. FG Percentage
5. Wayne Blackshear .453
13. Chris Jones405
Assists-Turnover Ratio
Assists-Turnover Ratio 4. Russ Smith2.07

4. Chris Jones2.1 10. Russ Smith 1.7 15. Wayne Blackshear 1.4

Field Goal Percentage 2. Chane Behanan673 5. Montrezl Harrell639

Free Throw Percentage 1. Wayne Blackshear .886

3. Luke Hancock878 15. Chris Jones 1.5 | 15. Chris Jones 742

■ All-America Russ -- Louisville senior guard Russ Smith was named to the Associated Press preseason, five-man All-America team. He is only the second Cardinal ever selected to the team joining Pervis Ellison, who was chosen on the first preseason team prior to the 1986-87 season. He is one of 16 on the US Basketball Writer's Association preseason Oscar Robertson Trophy Watch List, Naismith Trophy Watch List for national player of the year.

Smith is on the All-America first team by 2013-14 Blue Ribbon College Basketball Yearbook and graces the cover of the publication. The preseason American Athletic Conference Player of the Year, Smith is also a preseason first-team All-America selection by CBSSports.com.

The 2013 NCAA Midwest Regional Most Outstanding Player, Smith was named to three national All-America teams last season. He was named to the third team of All-America teams selected by the Associated Press, NABC, and The Sporting News. Smith was honored as the 2012-13 National Player of the Year by Ken Pomeroy.

■ Cardinals Have 101 Wins in Last Four Years --UofL has won a combined 101 victories over the last four seasons, fourth-most in the nation over that period behind Kansas (106), Ohio State (106) and Syracuse (102) (including this season, through games of Dec. 26). The Cards won a school-record 35 games last season while winning the NCAA title.

Most Wins. Last 4 Years Kansas 106-19 .848 Ohio State 106-19 .848 102-21 .829 Syracuse Louisville 101-26 .795 Duke 98-20 .831

U of L Radio Network Affiliates

WHAS 840 AM - Louisville. Kv. (Flagship Station)

WKRD 790 AM - Louisville, Ky.

WCKY 1530 AM - Cincinnati, Ohio

WMKJ 105.5 FM - Lexington, Ky.

WSFC 1240 AM - Somerset, Ky.

WKYW 1490 AM - Frankfort, Ky.

WLVK 105.5 FM - Elizabethtown, Ky.

WYMC 1430 AM - Mayfield, Ky.

WXCM 97.1 FM - Owensboro, Ky.

WPAD 1560 AM - Paducah, Ky.

WBGN 1340 AM - Bowling Green, Ky.

WXLR 104.9 FM - Pikeville, Ky.

WKDO 98.7 FM - Liberty, Ky.

WCCK 95.7 FM - Calvert City, Ky.

WQXQ 101.9 FM - Central City, Ky.

SIRIUS/XM Satellite Radio

The radio broadcast is also available for a fee through GoCards.com and CardsMobile. the Cards' official Android/iPhone app.

Last time an individual had	d	
	For Louisville	For A Louisville Opponent
30 or more points	36 by Russ Smith vs. North Carolina (11/24/13)	32 by Marcus Paige, North Carolina (11/24/13)
35 or more points	36 by Russ Smith vs. North Carolina (11/24/13)	36 by Scottie Reynolds, Villanova (1/11/10)
20 points in a half	22 by Russ Smith 1H vs. North Carolina (11/24/13)	24 by Austin Freeman, Georgetown, 2H (2/23/10)
15 or more rebounds	15 by Montrezl Harrell vs. Cornell (11/15/13)	15 by Rhamel Brown, Manhattan (11/11/12)
20 or more rebounds	23 by Ellis Myles vs. Tennessee St. (12/1/01)	21 by Dwayne Whitfield, Jackson St. (11/23/94)
A four-point play	Russ Smith vs. Kentucky (12/31/11)	Archie Goodwin, Kentucky (12/29/12)
12 made free throws	12 by Russ Smith vs. Oregon (3/29/13)	12 by Anthony Davis, Kentucky (12/31/11)
7 made three-point goals	7 by Preston Knowles vs. Syracuse (2/12/11)	7 by Anthony Mason Jr., St. John's (1/26/08)
10 or more assists	10 by Russ Smith vs. Western Ky. (12/14/13)	10 by Elfrid Payton, Louisiana Lafayette (12/7/13)
5 or more blocked shots	5 by Gorgui Dieng vs. Notre Dame (3/9/13)	5 by Cheikh Mbodj, Cincinnati (3/4/13)
5 or more steals	5 by Chris Jones vs. FIU (12/21/13)	6 by Jae Crowder, Marquette (1/16/12)

The Last Time a Team ...

	Louisville	Opponent
Scored 100 points	113-74 win over Louisiana Lafayette (12/7/13)	101-104 5OT loss to Notre Dame (2/9/13)
Scored less than 50 points	46-52 loss to Drexel (12/14/10)	69-38 victory over Southern Miss (11/29/13)
Scored 60 points in a half	61 vs. NW St.; 2nd H of 100-87 win (11/18/06)	60 by Tulane; 2nd H of 109-96 win (1/18/90)
Scored under 20 points in a half	17 vs. USF; 1st H of 51-58 loss (2/29/12)	13 by Sou Miss 1st H of 69-38 ULwin (11/29/13)
Had a +20 Rebound Margin	21 (51-30) vs. Missouri State (12/17/13)	26 (57-31) by Kentucky (12/31/11)
Grabbed 60 or more rebounds	60 vs. East Carolina (1/19/05)	60 by George Mason (1/4/94)
Grabbed less than 25 rebounds	24 vs. USF (1/12/12)	24 by Colorado State (3/23/13)
Shot 60% or better from the field	.613 (38-62) vs. Louisiana Lafayette (12/7/13).614 (43-70) by Charlotte (2/11/01)
Shot 30% or below from the field	.296 (16-54) vs. UNLV (12/31/08)	.289 (13-45) by Southern Miss (11/29/13)
Shot 70% from the field for a half	.714 (20-28) vs. La. Lafayette in 1st H (12/7/13)	.765 (13-17) by Georgetown in 2nd H (1/31/11)
Made 5 or less free throws	5 vs. FIU (12/19/12)	3 by Pittsburgh (1/28/13)
Made 15 three-point goals	16 vs. Western Kentucky (12/22/10)	17 by Notre Dame (2/4/06)
Made No three-point goals	0 vs. Wyoming (1/18/92)	0 by Connecticut (2/2/09)
Shot 60% from the three-point line	.739 (17-23) vs. Morgan State (12/27/10)	.600 (9-15) by Providence (1/10/12)
Handed out 25 or more assists	25 vs. Morgan State (12/27/10)	25 by Notre Dame (2/28/08)
Handed out 5 or less assists	5 vs. Texas A&M (3/17/07)	4 by USF (1/12/13)
Committed 25 or more turnovers	26 vs. West Virginia (1/31/09)	25 by Villanova (3/14/13)
Committed 5 or fewer turnovers	5 vs. Hofstra (11/12/13)	4 by Western Kentucky (12/22/12)
Blocked 10 or more shots	10 vs. St. John's (1/3/12)	14 by Connecticut (3/4/06)
Had No Blocked Shots	0 vs. North Carolina A&T (3/21/13)	0 by Louisiana Lafayette (12/7/13)
Had 15 or more steals	16 vs. Hartford (11/19/13)	18 by Alabama (11/30/00)
Had No Steals	0 vs. Saint Louis (2/12/03)	0 by Western Kentucky (12/14/13)

■ Cardinals' Basketball Signing Class Among Nation's Best -- Five impressive high school products, including one from abroad, have each signed a national letter-of-intent to continue their basketball playing careers at the University of Louisville, ranking this Cardinal group among the nation's top recruiting classes.

The list of highly-touted signees consists of Shaqquan Aaron, a 6-7, 175-pound guard from Rainier Beach High School in Seattle, Wash.; Jaylen Johnson, a 6-9, 215-pound forward from Ypsilanti (Mich.) High School; Chinanu Onuaku, a 6-10, 230-pound forward/center from Lanham, Md. and Riverdale Baptist High School; Quentin Snider, a 6-1, 170-pound guard from Ballard High School in Louisville; and Matz Stockman, a 7-2, 238-pound forward/center from Oslo, Norway.

Shaqquan Aaron averaged 17.7 points, 8.3 rebounds and 4.3 assists as a junior last season in helping Rainier Beach to a 25-4 record and the Washington Class 3A state championship. He had nine points and three rebounds in the 62-59 overtime victory in the title game over Lakeside.

A first-team AP Class 3A all-state selection as a junior, Aaron is ranked No. 14 nationally by 247Sports.com, 27th by Rivals.com, 34th by Scout.com and is No. 33 in the ESPN 100. His season scoring high as a junior was 38 points. He is the third Seattle product to play for the Cardinals in recent years, joining Peyton Siva (2009-13), UofL's starting point guard on the 2013 NCAA Championship team; and Terrence Williams (2005-09), who led UofL to two NCAA Elite Eight appearances and also played at Rainier Beach.

Jaylen Johnson averaged 13.8 points and 8.5 rebounds as a junior last season in helping Ypsilanti to a 20-5 record and the school's first regional championship since 1981. He averaged 19.7 points and 15.3 rebounds in three district games before Ypsilanti reached the state quarterfinals, where Johnson totaled 15 points and 12 boards.

A first-team all-county selection as a junior, Johnson is ranked No. 55 nationally by 247Sports.com, 56th by Rivals.com, 62nd by Scout.com and is No. 57 in the ESPN 100. His mother Janetta Johnson played for Wisconsin and professionally in Portugal. Her 130 blocked shots in 1988-89 is the Badgers' single-season record and she averaged a team-high 12.6 points and 8.5 rebounds that season.

Chinanu Onuaku (name pronounced Chih-NAH-noo On-ooh-AH-koo) averaged 8.2 points, 10.6 rebounds and 3.4 blocked shots as a junior last season in helping Riverdale Baptist achive a 26-10 record and the Capital Beltway League title.

Onuaku is ranked No. 64 nationally by 247Sports.com, 65th by Rivals.com, 69th by Scout.com and is No. 74 in the ESPN 100. He led his DC Assault AAU team to the Under Armour Summer Jam title as the event's second-leading rebounder. Also on the AAU circuit, he played on the Adidas Nations championship team and was named to the Reebok Breakout Classic All-Star game. His brother Arinze Onuaku played for Syracuse from 2005-10 and opened this season on the New Orleans Pelicans roster.

Quentin Snider averaged 19.3 points, 4.5 assists, 3.3 rebounds and 2.0 steals as a junior last season in helping Ballard High School to a 32-5 record and the Kentucky state championship game, where the Bruins fell 65-64 to Madison Central.

A first-team all-state selection and the seventh region player of the year as a junior, Snider is ranked No. 31 nationally by Rivals.com, 32nd by Scout.com, 35th in the ESPN 100 and 51st by 247Sports.com. He connected on 40.2 percent of his three-point goals and 78.2 percent of his free throw attempts last season.

DeJuan Wheat (1993-97), the Cardinals' No. 2 all-time scorer, and Jerry Eaves (1978-82), the starting point guard on UofL's 1980 NCAA Championship team, were also graduates of Ballard High School.

Matz Stockman (pronounced Motts) is currently enrolled at the Canarias Basketball Academy in Gran Canaraia in Spain's Canary Islands. He averaged 7.7 points, 5.3 rebounds and 2.5 blocked shots over nine games while playing for Norway in the 2013 U18 European Championships. He scored 18 points against Holland in 21 minutes for his top scoring effort in that event and blocked eight shots against Romania.

Stockman, who has a 7-6 wingspan, will be the first seven-footer to play for the Cardinals since Felton Spencer, a 7-0 center from Louisville who scored 1,168 points at UofL from 1986-90. David Schrag, a 7-1 center from Winterthur, Switzerland, who prepped at Maine Central Institute, initially signed to play with the Cardinals in 1997 but went to Vincennes instead.

■ Cards Men, Women in Top Ten -- Louisville is one of two schools in the nation with both its men's and women's teams ranked among the nation's top 10 teams, joining Duke with that distinction. Louisville was the only school in the nation last season with its football and men's and women's basketball teams all ranked among the nation's AP Top 20: Men's Basketball (USA Today, 1st); Women's Basketball (USA Today, 3rd); Football (AP, 13th).

■ Scoring Clamp -- Southern Miss' 13 points in the first half on Nov. 29 are tied for the fourth fewest points allowed in a half by Louisville since 1972-73. It equals the second half total by Samford on Nov. 15, 2012 (42-13). Southern Miss' 38 total points marked the seventh time in the last four years UofL has held an opponent under 40 points.

Fewest opponent points in a half, since 1972-73

- 1. 11 San Francisco 12.8.10 (36-11, 2nd)
- 1. 11 Cincinnati 3.7.81 (20-11, 2nd)
- 3. 12 Arkansas State 11.22.11 (22-12, 1st)
- 4. 13 Southern Miss 11.29.13 (34-13, 1st)
- 4. 13 Samford 11.15.12 (42-13, 1st)
- 6. 14 Cornell 11.15.13 (53-14, 1st)
- 6. 14 Morehead State 12.27.04 (53-14, 2nd)
- 6. 14 Morgan State 12.30.98 (46-14, 1st)
- 9. 15 USF 1.12.13 (38-15, 1st) 9. 15 - Arkansas State - 11.22.11 (32-15, 2nd)
- 9. 15 FIU 12.1.10 (48-15, 1st)
- 9. 15 East Carolina 1.19.05 (52-15, 1st)
- 9. 15 South Florida 1.10.04 (40-15, 1st)
- 9. 15 South Alabama 11.18.01 (47-15, 1st)

Note: Louisville held 10 opponents to 20 or fewer points in a half last season.

■ Smith, Harrell on Wooden Award

List -- Louisville's Russ Smith and Montrezl Harrell are among the John R. Wooden Award Preseason Top 50. Louisville is one of 10 schools with at least two candidates for the sport's prestigious honor. The players on the list are considered strong candidates for the midseason list and the official voting ballot, which will consist of approximately 20 top players who have proven they are also making progress toward graduation and maintaining at least a cumulative 2.0 GPA. The Wooden Award All American Team, consisting of the nation's top 10 players, will be announced the week of the NCAA Tournament regional final. Michigan's Trey Burke won the 2013 Wooden Award presented by Wendy's.

■ Smith, Harrell on Naismith Trophy Watch List -- Louisville's Russ Smith and Montrezl Harrell are also on the Naismith Trophy Early Season Watch List, announced by the Atlanta Tipoff Club. UofL is one of 13 schools with at least two candidates in contention for the prestigious national player of the year award.

UofL Statistical Comparison

Wins	Losses	Home	A/Neu
Record 11-0	0-1	9-0	2-1
Scoring Average 86.4	84.0	88.2	80.0
Points Allowed 57.2	93.0	57.3	68.7
Scoring Margin +29.2	-9.0	+30.9	+11.3
FG Percentage484	.388	.495	.414
Opp. FG Percentage378	.542	.387	.413
3-Pt. Percentage359	.355	.353	.377
FT Percentage640	.840	.629	.727
Rebound Margin +8.4	-5.0	+9.1	+1.7
Turnover Margin +10.3	0.0	+10.9	+5.0

■ 26 Former Pitino Assistants/Players Became Head Coaches -- UofL Coach Rick Pitino has had 26 of his former assistants or players rise to a collegiate head coaching position. Kareem Richardson, an assistant on the 2012-13 staff, became the latest to join that list when he was named the head coach at Missouri-Kansas City on on March 19. Pitino's son, Richard Pitino, added his name to that list in April of 2012 when he was named head coach at FIU and now is at Minnesota. There are eight additional former assistants as current head coaches to bring the total to 11 active, including Mick Cronin at Cincinnati; Scott Davenport at Bellarmine; Billy Donovan at Florida; Steve Masiello at Manhattan; Marvin Menzies at New Mexico State; Herb Sendek at Arizona St.; Reggie Theus at Cal State Northridge; Kevin Willard at Seton Hall; and Tubby Smith at Texas Tech. Four active coaches reached the NCAA Tournament in 2013 (Cronin, Donovan, Menzies and Smith). Pitino's 10 Division I former assistants as current head coaches is the most in the nation (Sendek second with eight).

Pitino has a collective 34-9 record in games against his former assistants (3-0 vs. Ralph Willard; 7-5 Tubby Smith; 7-0 Billy Donovan, 6-4 Mick Cronin, 1-0 Scott Davenport, 1-0 Marvin Menzies, 6-0 Kevin Willard, 1-0 Steve Masiello, 1-0 Richard Pitino, 1-0 Kareem Richardson). Davenport's team won the 2011 NCAA Division II Championship. Indiana Pacers head coach Frank Vogel was a student manager for Pitino at Kentucky and his video coordinator with the Celtics. Pitino coached current Golden State Warriors coach Mark Jackson at the New York Knicks. Six former Pitino players also became collegiate head coaches, four of which are currently active, including Travis Ford of Oklahoma St.; Sean Woods of Morehead St.; Donovan and Masiello. Including games against both his 25 former assistants and former players who went on to become collegiate head coaches, Pitino is 39-10 (record vs. former players as head coaches: 3-1 vs. Travis Ford, 2-0 vs. John Pelphrey and Donovan).

- Statistical Trends U of L is 135-9 over the last 13 seasons under Coach Rick Pitino when scoring 80 or more points (7-1 this season, 11-1 in 2012-13) ... Over the past 13 years under Pitino, Louisville is 109-6 when shooting 50 percent or better from the field (6-0 this year, 10-0 in 2012-13) ... U of L is 255-41 when holding its opponent below 70 points over the past 13 years under Pitino (10-0 this year, 32-1 in 2012-13).
- Don't Count the Cards Out Louisville has rallied from nine or more points down to win on 19 occasions over the last four seasons, including seven times last season. Two occurred in both games of the Final Four as Louisville trailed by 12 points to both Wichita State and Michigan before storming back to win both games. The Cardinals fell behind by 16 (45-29) with 15:51 to play in the second half against Syracuse in the the BIG EAST Championship game. A 27-3 run put Louisville up to stay and the Cardinals completed the remarkable recovery by outscoring Syracuse 56-26 in the second half. Also in 2012-13, the Cards trailed by 16 at Memphis before recovering, were down 13 in the first half against Illinois State on Dec. 1 before coming back, and Providence and Connecticut both led by 10 in the first half.

The Cardinals pulled off a dramatic comeback victory against Florida in the 2012 NCAA West Region Championship after trailing by 11 with 8:04 remaining (65-54), using an 18-3 closing run to cap the Louisville victory and sending the Cardinals to their ninth Final Four. Also in 2011-12, UofL was down 17 at DePaul with 5:17 left in the first half (34-17) before rallying for the win. One of the most improbable recoveries occurred two years ago when the Cardinals beat Marquette 71-70 on Jan. 15, 2011 after U of L had trailed by 18 with 5:44 to play.

UofL wins after trailing by nine or more, last three seasons 18 down (47-65) - 1.15.11 vs. Marquette (H) - W, 71-70

16 (29-45) - 3.15.13 vs. Syracuse (N) - W, 78-61 16 (9-25) - 12.15.12 vs. Memphis (A) - W, 87-78 16 (30-46) - 3.11.11 vs. Notre Dame (N) - W, 83-77 (OT) 13 (6-19) - 12.1.12 vs. Illinois State (H) - W, 69-66 13 (27-40 - 2.11.12 vs. West Virginia (A) - W, 77-74 13 (9-22) - 12.23.11 vs. Western Kentucky (H) - W, 70-60 12 (21-33) - 4.8.13 vs. Michigan (N) - W, 82-76

17 (17-34) - 2.18.12 vs. DePaul (A) - W, 90-82 (OT)

12 (21-33) - 4.8.13 vs. Michigan (N) - W, 82-76
12 (35-47) - 4.6.13 vs. Wichita State (N) - W, 72-68
12 (26-38) - 1.26.11 vs. West Virginia (H) - W, 55-54

11 (54-65) - 3.24.12 vs. Florida (N) - W, 72-68 10 (29-19) - 1.14.13 vs. Connecticut (A) - W, 73-58

10 (3-13) - 1.2.13 vs. Providence (H) - W, 80-62

9 (34-43) - 12.2.11 vs. Vanderbilt (H) - W, 62-60 (OT) 9 (2-11) - 3.10.11 vs. Marquette (N) - W, 81-56

9 (23-32) - 2.5.11 vs. DePaul (H) - W, 61-57

9 (43-52) - 1.29.11 vs. Connecticut (A) - W, 79-78 (2OT)

9 (36-45) - 12.11.10 vs. UNLV (H) - W, 77-69

■ Toy Collection

Successful — Cardinal fans contributed 2,606 new toys at the Cardinals's Dec. 17 home game. The collection was associated with UofL Athletics' CardsCARE program and Kyle's Korner for Kids, the community outreach established in 2011 by former Cards' forward Kyle Kuric two years ago. The toys will be delivered to kids at Kosair Children's Hospital on Christmas day by Luke Hancock and others.

- Horsing Around UofL Coach Rick Pitino has participated as a thoroughbred race horse owner since 1988 and over the last two years has named five of his horses in honor of Cardinal players. His most recent additions have been colts named "Megatrez" after Montrezl Harrell and "Three Point Luke" after Luke Hancock. Last year, he named three horses after Cardinals: "Russdiculous" after Russ Smith (Russdiculous was purchased by another owner after a claiming race last year); "Siva" after former UofL guard Peyton Siva; and "Gorgui" after former Cardinal center Gorqui Dieng. Four horses — Halory Hunter, The Groom is Red, AP Valentine and Goldencents — of which Pitino was a partial owner have won Grade I races. To put that success in perspective, just 0.6 percent of NorthAmerican thoroughbreds ever win a stakes race. Goldencents ran in the Kentucky Derby last year.
- Cards Will Open in Puerto Rico Next Season — UofL will open its 2014-15 season against Minnesota in the 2014 Armed Forces Classic, an ESPN-televised event which will be played on the U.S. Coast Guard base in Puerto Rico on Dec. 14. The game will be a father-son matchup of UofL Coach Rick Pitino and his son Richard Pitino, the first-year head coach of the Gophers. The United States Air Station Boringuen in Puerto Rico will be the site of the event, which serves as part of ESPN's America's Heroes: A Salute to Our Veterans initiative honoring the men and women who are serving and who have served in the United States military, both at home and abroad.
- Smith Pours in 36 All-America guard Russ Smith scored a career-high 36 points against North Carolina on Nov. 24. It is tied for the eighth most points ever scored by a Louisville player and was the most since Samardo Samuels scored 36 against Notre Dame on Feb. 17, 2010. His 22 first-half points were three short of a school record. Smith has moved up to 23rd on the all-time UofL scoring list with his current total of 1,436 career points; he needs 15 to move up to No. 22 and 17 to reach No. 21 on the Louisville career scoring list. It was the fifth time Smith has scored 30 or more in a game in his career and the second time this season, totaling 30 vs. Hofstra in the Cardinals' second game. He has scored 20 or more points in 22 games over the last two seasons. Smith has scored 20 or more in 10 of his last 21 games dating back to last season. In addition to his scoring, Smith is the Cardinals' leader in assists (5.2 apg).

0 Terry Rozier

IMUISTITUT

G 6-1 185 Fr. - HS Youngstown, Ohio (Hargrave Military Acad.)

- Over the last six games, he has averaged 8.2 points, 4.5 rebounds and 2.3 assists since his first start vs. Southern Mississippi.
- Made his third-consecutive start of the year, earning the nod against FIU and totaling eight points and three assists. For the third-straight game, he recorded a steal.
- Scored 11 points against Missouri State to match a season best, while grabbing eight rebounds and recording one block and one steal.
- Grabbed a season high 10 rebounds, all on the defensive end, against Western Kentucky. He also had four points and one steal after earning the start and playing a season-high 25 minutes.
- Had season bests of 11 points going 5-of-6 from the field and six assists against Louisiana-Lafayette.
 - Earned the start against UMKC, totaling six points and four rebounds.
- Earned first career start against Southern Miss and knocked down his first three 3-pointers. Along with nine points, he had three assists.
 - Scored seven points off the bench in the win over Hartford.
- Scored 18 points and totaled nine rebounds and four assists in 26 minutes against Kentucky Wesleyan, Louisville's first exhibition.
- Averaged 29.3 points, 7.8 rebounds and 5.6 assists for Hargrave Military Academy last season, where he played his final prep year in the same backcourt with fellow UofL freshman Anton Gill. Hargrave went 38-8 during the 2012-13 season.
- Top scoring effort was a school-record 69 points in a double overtime victory on Jan. 26. He scored 50 points against Louisburg College in the game.
- Averaged 25.6 points, 6.5 rebounds, 4.5 assists and 4.7 steals as a senior in leading Shaker Heights to a 21-3 record, the Erie League Championship and a berth in the regionals for the first time since 2002.
- An-All Lake Erie League selection for three years, Rozier was rated 74th overall in the 2012 ESPNU Top 100 players, and 68th by Scout.com.
- Originally signed with the Cardinals before spending last season at Hargrave Military Academy.

3-Point

■ Born March 17, 1994 ... Major is sport administration.

o lelly lloziel da	ilie-by-a	aiiic		3-F0IIIL						neboullus													
Opponent	Date	GS Min	FGI	FGA	Pct	FG	FGA	Pct	FT	FTA	Pct	Off	Def	Tot	Avg	PF	F0	Α	то	Blk	Stl	Pts	Avg
C OF CHARLESTON	11/09/13	3 17	1	6	.167	1	4	.250	0	0	.000	0	3	3	3.0	3	0	1	1	0	0	3	3.0
HOFSTRA	11/12/13	3 19	2	4	.500	1	3	.333	0	0	.000	0	5	5	4.0	0	0	3	0	0	0	5	4.0
CORNELL	11/15/13	3 11	1	2	.500	0	1	.000	0	2	.000	0	0	0	2.7	3	0	2	0	0	1	2	3.3
HARTFORD	11/19/13	3 14	2	6	.333	1	2	.500	2	2 1	.000	0	1	1	2.3	0	0	0	0	0	0	7	4.3
vs FAIRFIELD	11/23/13	3 18	1	7	.143	0	1	.000	1	2	.500	1	3	4	2.6	0	0	3	0	0	1	3	4.0
vs NORTH CAROLINA	11/24/13	3 6	0	4	.000	0	2	.000	0	0	.000	0	0	0	2.2	0	0	0	0	0	0	0	3.3
SOUTHERN MISS	11/29/13	3 * 19	3	5	.600	3	5	.600	0	0	.000	1	0	1	2.0	2	0	3	1	1	0	9	4.1
MO-KANSAS CITY	12/04/13	3 * 15	2	7	.286	1	3	.333	1	2	.500	1	3	4	2.3	0	0	1	0	0	0	6	4.4
LA-LAFAYETTE	12/07/13	3 23	5	6	.833	1	2	.500	0	0	.000	2	2	4	2.4	1	0	6	0	0	0	11	5.1
W. KENTUCKY	12/14/13	3 * 25	2	9	.222	0	4	.000	0	0	.000	0	10	10	3.2	1	0	0	0	0	1	4	5.0
MISSOURI ST.	12/17/13	3 * 24	4	8	.500	1	3	.333	2	3	.667	1	7	8	3.6	1	0	1	1	1	1	11	5.5
at FIU	12/21/13	3 * 18	2	5	.400	2	3	.667	2	2 1	.000	0	0	0	3.3	2	0	3	0	0	1	8	5.8

0 Terry Rozier Season/Career Highs

Points 11 vs. Louisiana Lafayette (12/7) vs. Missouri State (12/17)

Reb. 10 vs. Western Kentucky (12/14) Asst. 6 vs. Louisiana Lafayette (12/7)

Blocks 1 vs. Southern Miss (11/29)

vs. Missouri State (12/17)

Steals 1 (4 times) *latest:* vs. FIU (12/21) FGM 5 vs. Louisiana Lafayette (12/7)

FGA 9 vs. Western Kentucky (12/14) 3FGM 3 vs. Southern Miss (11/29)

3FGA 5 vs. Southern Miss (11/29)

FT 2 vs. Hartford (11/19) vs. Missouri State (12/17)

vs. FIU (12/21)

FTA 3 vs. Missouri State (12/17)

0 Terry Rozier Career Statistics

0 Terry Rozier Game-by-Game

Year	GP	GS	Min	Avg	FG	FGA	Pct	3FG 3	FGA	Pct	FT	FTA	Pct	OReb [OReb	Reb	Avg	PF	FO	Ast	TO	Blk	StI	Pts	Avg
2013-14	12	5	209	17.4	25	69	.362	11	33	.333	8	13	.615	6	34	40	3.3	13	0	23	3	2	5	69	5.8
TOTAL	12	5	209	17.4	25	69	.362	11	33	.333	8	13	.615	6	34	40	3.3	13	0	23	3	2	5	69	5.8

Rehounds

1 Anton Gill

G 6-3 185 Fr. - HS Raleigh, N.C. (Hargrave Military Acad.)

- Came off the bench in the last two games Missouri State and FIU and knocked down a 3-pointer in each contest. He had three points against Missouri State and four at FIU.
- Totaled a season-high seven points on 3-of-5 shooting against Missouri-Kansas City.
- Has come off the bench in 11 games this season, scoring in the last four.
- Scored first collegiate points against Cornell, totaling four points and also grabbing four rebounds in the win.
- Connected on four field goals, including two 3s, for 13 points in the exhibition victory over Kentucky Wesleyan.
- Averaged 28.2 points, 5.3 rebounds and 4.1 assists for Hargrave Military Academy, where he played his final prep year in the same backcourt with fellow UofL freshman Terry Rozier.
- Season-high scoring as a senior was a then Hargrave school record 56 points in a game, a week after he scored 50 in another game in which he hit 10 3-pointers and was 19-of-24 from the field.
- Averaged 18.1 points and 6.3 rebounds, 3.1 assists and 1.3 steals as a junior in leading Ravenscroft High School to a 31-4 record and the Class 3A North Carolina state championship.
- Helped Ravenscroft to a combined 78-14 record in three seasons, where he was on pace to become the school's all-time leading scorer before transferring.
- A first-team AP All-State selection as a junior, Gill was ranked No. 29 nationally in the Scout.com Top 100, 40th in the ESPN 100, and 48th nationally by Rivals Top 150.
 - Born Dec. 5, 1994 ... Major is undecided.

1 Anton Gill Game-by-Game 3-Point Rebounds Date GS Min FGFGA Pct FG FGA Pct FT FTA Pct Off Def Tot Avg PF FO A TO Blk Stl Pts Opponent C OF CHARLESTON 11/09/13 3 0 0 .000 HOFSTRA 11/12/13 0 2 .000 0 0 .000 0 1 1 0.5 0 0 0 1 0 0 0 8 0 3 .000 **CORNELL** 11/15/13 9 2 6 .333 0 4 .000 0 0 .000 3 4 1.7 1 0 1 0 0 0 0 .000 0 0 0 1.3 0 0 0 0 0 1 **HARTFORD** 11/19/13 5 0 1 .000 0 1 .000 1.0 vs FAIRFIELD 11/23/13 3 0 0 .000 0 0 .000 0 0 .000 0 0 0 1.0 2 0 0 0 0 0 vs NORTH CAROLINA 11/24/13 SOUTHERN MISS 11/29/13 2 0 0 .000 0 0 .000 0 0 .000 0 1 1 0.9 1 0 0 0 0 0 MO-KANSAS CITY 12/04/13 12 3 5 .600 1 3 .333 0 0 .000 1 2 3 1.1 5 1 0 1 0 0 7 1.4 LA-LAFAYETTE 12/07/13 5 0 0 .000 0 0 .000 3 4 .750 0 1 1 1.1 0 0 0 0 0 3 1.6 MISSOURI ST. 12/17/13 3 1 11.000 1 11.000 0 2 .000 0 0 0 1.0 0 0 0 0 0 3 at FIU 12/21/13 7 1 11.000 1 11.000 1 2 .500 0 1 1 1.0 1 0 0 0 0 0 4

1 Anton Gill Season/Career Highs

Points 7 vs. Missouri Kansas City (12/4)

Reb. 4 vs. Cornell (11/15)

Asst. 1 (3 times) latest: vs. Southern Miss (11/29)

Blocks none

Steals 1 vs. Hartford (11/19)

FGM 3 vs. Missouri Kansas City (12/4)

FGA 6 vs. Cornell (11/15)

3FGM 1 vs. Missouri Kansas City (12/4)

vs. Missouri State (12/17)

vs. FIU (12/21) 3FGA 4 vs. Cornell (11/15)

FT 3 vs. Louisiana Lafayette (12/7)

FTA 4 vs. Louisiana Lafayette (12/7)

and	also	

1 Anton Gill Career Statistics

Year	GP	GS	Min	Avg	FG	FGA	Pct :	3FG 3	FGA	Pct	FT	FTA	Pct	OReb D	Reb	Reb	Avg	PF	FO	Ast	TO	Blk	StI	Pts	Avg	
2013-14	11	0	59	5.4	7	17	.412	3	12	.250	4	10	.400	2	9	11	1.0	10	1	2	2	0	1	21	1.9	
TOTAL	11	0	59	5.4	7	17	.412	3	12	.250	4	10	.400	2	9	11	1.0	10	1	2	2	0	1	21	1.9	

2 Russ Smith

<u> LOUISVIIUI</u>

G 6-0 165 Sr. - 3L Brooklyn, N.Y. (South Kent School)

- Has scored 30 or more in a game five times in his career and twice this season. He has scored 20 or more points in 22 games over the last two seasons; and has scored 20 or more in 10 of his last 21 games dating back to last season.
- Has registered at least two steals in four of his last six games and sits just one shy of passing DeJuan Wheat (204, 1993-97) for No. 7 on the school's career steals list.
- Totaled 18 points, connecting on 4-of-7 treys, and dished out three assists at FIU. He passed Rick Wilson (1974-78) and Dwayne Morton (1991-94) to move into 23rd place on the school's career scoring list with 1,436 points.
 - Registered 11 points, eight assists, and two steals against Missouri State.
- Secured his third career double-double with 14 points and 10 assists against Western Kentucky.
- Ranks fifth in the AAC points per game (16.8), fourth in assist/turnover ratio (2.1) and in assists per game (5.0), and 10th in steals per game (1.7).
- Poured in 16 points and had three steals surpassing 200 career steals against Louisiana-Lafayette.
- Recorded his a career double-double, posting 10 points and 11 assists against UMKC, along with three steals. It was the first double-double of that kind since Peyton Siva had 15 points and 13 assists last season (Villanova, 1/22/13).
- Registered a career-best 36 points and totaled a personal-best six treys against North Carolina. He scored 22 points in the first half, four short of Larry O'Bannon's school record of 26 (Charlotte, 2005). It is tied for the eighth most points ever scored by a Louisville player and was the most since Samardo Samuels scored 36 against Notre Dame on Feb. 17, 2010.
- Scored 14 points against Hartford, surpassing 1,300 points in his 100th career
- First preseason AP All-America selection since Pervis Ellison in 1986 and has earned multiple other preseason accolades: Blue Ribbon College Yearbook and CBSSports.com All-American, Wooden Award Top 50, Senior CLASS Award, and AAC Preseason Player of the Year.
- Had 21 points in the first half against Hofstra and finished with 30, knocking down five 3-pointers.
 - Became the Cards' 65th career 1,000-point scorer with 17 points at DePaul.
- His 87 steals in 2011-12 was a school single-season record until Peyton Siva broke it last year.
 - Has a steal in 86 of 108 career games.
- UofL Coach Rick Pitino coined the name "Russdiculous" to describe Smith and Pitino named a thoroughbred race horse by that name.
 - Born April 19, 1991 ... Major is communication.

2 Russ Smith Gan	ne-by-Ga				3-	Point	:				F	Rebo	und	ls										
Opponent	Date	GS	Min	FGI	FGA	Pct	FG	FGA	Pct	FT	FTA	Pct	Off I	Def	Tot	Avg l	PF	FO.	Α	TO I	Blk	Stl	Pts	Avg
C OF CHARLESTON	11/09/13	*	31	7	17	.412	1	5	.200	6	6 1	.000	0	1	1	1.0	2	0	5	2	0	1	21	21.0
HOFSTRA	11/12/13	*	25	12	22	.545	5	12	.417	1	11	.000	2	1	3	2.0	3	0	5	1	0	2	30	25.5
CORNELL	11/15/13	*	21	3	8	.375	2	3	.667	2	3	.667	0	2	2	2.0	2	0	5	1	0	3	10	20.3
HARTFORD	11/19/13	*	25	6	14	.429	2	6	.333	0	0	.000	1	3	4	2.5	4	0	2	2	0	0	14	18.8
vs FAIRFIELD	11/23/13	*	24	3	9	.333	0	4	.000	4	6	.667	1	6	7	3.4	4	0	2	4	0	1	10	17.0
vs NORTH CAROLINA	11/24/13	*	37	11	24	.458	6	16	.375	8	9	.889	1	1	2	3.2	2	0	2	3	1	1	36	20.2
SOUTHERN MISS	11/29/13	*	22	5	8	.625	1	4	.250	0	0	.000	1	0	1	2.9	1	0	6	4	0	4	11	18.9
MO-KANSAS CITY	12/04/13	}	23	3	7	.429	1	4	.250	3	5	.600	1	5	6	3.3	3	0 1	1	1	0	3	10	17.8
LA-LAFAYETTE	12/07/13	*	22	6	11	.545	0	3	.000	4	4 1	.000	1	2	3	3.2	2	0	1	2	0	3	16	17.6
W. KENTUCKY	12/14/13	*	34	6	16	.375	2	5	.400	0	2	.000	1	3	4	3.3	3	0 1	0	2	0	0	14	17.2
MISSOURI ST.	12/17/13	*	26	4	11	.364	0	3	.000	3	6	.500	0	4	4	3.4	2	0	8	4	0	2	11	16.6
at FIU	12/21/13	*	32	6	12	.500	4	7	.571	2	3	.667	0	1	1	3.2	1	0	3	3	0	0	18	16.8



2 Russ Smith Season Highs

Points 36 vs. North Carolina (11/24) Reb. 7 vs. Fairfield (11/23)

Asst. 11 vs. Missouri Kansas City (12/4) Blocks 1 vs. North Carolina (11/24)

Steals 4 vs. Southern Miss (11/29)

FGM 12 vs. Hofstra (11/12) FGA 24 vs. North Carolina (11/24)

3FGM 6 vs. North Carolina (11/24) 3FGA 16 vs. North Carolina (11/24) FT 8 vs. North Carolina (11/24)

FTA 9 vs. North Carolina (11/24)

2 Russ Smith Career Highs

Points 36 vs. North Carolina (11/24/13)

Reb. 10 vs. Notre Dame (2/9/13) Asst. 11 vs. Missouri Kansas City (12/4/13)

Blocks 1 (5 times) latest: vs. North Carolina (11/24/13)

Steals 8 vs. North Carolina A&T (3/21/13)

FGM 12 vs. UMKC (12/8/12)

vs. Hofstra (11/12/13)

FGA 24 vs. North Carolina (11/24/13) 3FGM 6 vs. North Carolina (11/24/13)

3FGA 16 vs. North Carolina (11/24/13)

FT 13 vs. Notre Dame (2/9/13)

FTA 16 vs. Notre Dame (2/9/13)

2 Russ Smith Career Statistics GS Pct 3FG 3FGA Pct OReb DReb Reb Avg FO TO Blk Pts GP Min Avg FG FGA Pct FT FTA PF Ast Stl Year Avg 2010-11 17 0 96 5.6 14 41 .341 7 17 .412 3 5 .600 1 6 7 0.4 17 0 14 13 1 13 38 2.2 2011-12 39 7 837 21.5 149 419 .356 41 134 .306 110 144 .764 71 98 2.5 110 3 76 90 1 87 449 11.5 27 1211 232 560 189 276 83 2012-13 40 37 30.3 414 62 .328 222 .804 41 91 132 3.3 102 116 108 2 748 18.7 0 159 72 .733 29 29 2013-14 12 11 322 26.8 72 .453 24 .333 33 45 9 38 3.2 0 60 29 1 20 201 16.8 TOTAL 108 55 2466 22.8 467 1179 .396 134 412 .325 368 470 .783 78 197 275 2.5 258 3 266 240 5 203 1436 13.3

3 Chris Jones

G 5-10 175 Jr. - JC Memphis, Tenn. (NW Florida State College)

- Second-leading scorer for Louisville (13.5), scoring at least 15 points in five games this season. He has hit at least one 3-pointer in 10 of 11 games, including the last eight.
- Recorded five steals the highest of any UofL player this season five point, and six assists against FIU.
- Scored nine points against Missouri State after missing the Western Kentucky game with a sprained right wrist.
 - Finished with 19 points and two assists in the win over Louisiana-Lafayette.
- Matched a season high with 20 points against North Carolina, while knocking down four 3-pointers.
- Scored 18 points, matching a season-best four 3-pointers, in just 23 minutes against Southern Miss.
- Has recorded four steals against four different opponents this year. He is first on the team in steals (23), and he is fourth in the AAC and 48th nationally in steals per game (2.1).
- Was credited with his first turnover of the year against Cornell, playing 67 minutes without committing a turnover. He has only 14 turnovers in 11 games (280 total minutes).
 - Totaled season highs of 20 points and seven assists against Hofstra.
- Honored as the 2013 National Junior College Division I Player of the Year by the NABC, was a two-time first-team NJCAA All-America.
- Averaged 21.8 points, 5.1 rebounds, 4.1 assists and 3.0 steals as a sophomore last season in leading Northwest Florida State College in Niceville, Fla. to a 30-4 record and the second consecutive national runner-up position.
 - Led Northwest Florida to a combined 62-6 record in two seasons there.
- A top 50 prospect as a senior at Melrose (Tenn.) High School, Jones originally signed with Tennessee in the same class as current Cardinal Kevin Ware before opting for the junior college route.
- Rated as the nation's 10th-best point guard in high school by ESPN, Rivals and Scout, and the No. 39 prospect overall by Rivals.
- Averaged 20.5 points, 6.8 rebounds, and 6.1 assists per game as a junior in leading Melrose to the Tennessee Class AAA state title and a No. 15 finish in the ESPN Rise Fab 50 national rankings.
 - Born July 3, 1991 ... Major is communication.

25.5

119

TOTAL

3 Chris Jones Game-by-				3-	Point					F	lebo	und	ls											
Opponent Dat	е	GS	Min	FGI	FGA	Pct	FG	FGA	Pct	FT	FTA	Pct	Off I	Def	Tot	Avg	PF	FO	Α	то	Blk	Stl	Pts	Avg
C OF CHARLESTON 11/09/	13	*	30	5	13	.385	1	4	.250	1	3	.333	3	3	6	6.0	2	0	5	0	0	2	12	12.0
HOFSTRA 11/12/	13	*	25	7	13	.538	- 1	4	.250	5	7	.714	0	1	1	3.5	3	0	7	0	0	4	20	16.0
CORNELL 11/15/	13	*	22	4	6	.667	0	1	.000	1	2	.500	0	1	1	2.7	2	0	1	1	0	1	9	13.7
HARTFORD 11/19/	13	*	23	3	8	.375	1	11	.000	4	41	.000	2	1	3	2.8	2	0	4	1	0	4	11	13.0
vs FAIRFIELD 11/23/	13	*	32	6	13	.462	1	3	.333	2	21	.000	0	4	4	3.0	2	0	1	4	0	4	15	13.4
vs NORTH CAROLINA 11/24/	13	*	30	8	18	.444	4	8	.500	0	0	.000	0	4	4	3.2	1	0	1	2	0	1	20	14.5
SOUTHERN MISS 11/29/	13		23	5	10	.500	4	7	.571	4	41	.000	1	2	3	3.1	1	0	0	4	0	1	18	15.0
MO-KANSAS CITY 12/04/	13	*	24	4	7	.571	2	3	.667	0	0	.000	1	0	1	2.9	2	0	2	0	0	1	10	14.4
LA-LAFAYETTE 12/07/	13	*	23	8	16	.500	1	5	.200	2	3	.667	1	1	2	2.8	3	0	2	2	0	0	19	14.9
MISSOURI ST. 12/17/	13		19	3	9	.333	- 1	3	.333	2	21	.000	0	2	2	2.7	3	0	1	0	1	0	9	14.3
at FIU 12/21/	13		29	1	6	.167	1	3	.333	2	4	.500	0	2	2	2.6	3	0	6	0	0	5	5	13.5

3 Chris Jones Season/Career Highs

Points 20 vs. Hofstra (11/12)

vs. North Carolina (11/24)

Reb. 6 vs. Cof Charleston (11/9)

Asst. 7 vs. Hofstra (11/12)

Blocks 1 vs. Missouri State (12/17)

Steals 5 vs. FIU (12/21)

FGM 8 vs. North Carolina (11/24)

vs. Louisiana Lafayette (12/7)

FGA 18 vs. North Carolina (11/24) 3FGM 4 vs. North Carolina (11/24)

vs. Southern Miss (11/29)

3FGA 8 vs. North Carolina (11/24)

or CA..... o vs. North Carollia (1

FT 5 vs. Hofstra (11/12) FTA 7 vs. Hofstra (11/12)

Icai																									
3 Chris Joi Year	 			FG	FGA	Pct	3FG	3FGA	Pcl	F	T F	TA	Pct	OReb D	Reb	Reb	Avq	PF	FO	Ast	то	Blk	Stl	Pts	Avq
	12/2	. 1/ 10	23	1 0	.107	1 5	.333	2 4	.500	0 2	2 2	.0 3	0 6	0 0	5 5	13.3	'								

.742

2.6

30

23 148

13.5

4 Dillon Avare

G 6-0 150 Fr. - HS Lexington, Ky. (Lexington Catholic HS)

- Played six minutes in UofL's exhibition against Kentucky Wesleyan, scoring three points and collecting three rebounds.
 - Will likely redshirt this season.
- Averaged 11.2 points, 2.8 rebounds and a team-high 4.3 assists as a senior last season in helping Lexington Catholic post a 22-12 record and reach the 11th Region championship game.
 - Buried 82 three-point goals as a senior, connecting on 34 percent from that range.
- Lexington Catholic produced a 24-8 record during his junior year and a 27-8 mark in his sophomore year in 2010-11, winning the 11th Region title.
- Hit a three-pointer at the buzzer in the district finals to lift Lexington Catholic over Lafayette as a junior.
- Won the three-point competition at the 2013 Kentucky Derby Festival Basketball Classic all-star game.
- Played with fellow UofL walk-on David Levitch on the same AAU team before high school.
 - Born March 18, 1995 ... Major is business.

Avg

0.0

4 Dillon Avare Game-by-Game Date GS Min FGFGA Pct FG FGA Pct FT FTA Pct Off Def Tot Avg PF FO A TO Blk Stl Pts Avg Opponent

Pct 3FG 3FGA

0

0

4 Dillon Avare Season/Career Highs

Points none
Reb none
Asst none
Blocks none
Steals none
FGM none
FGA none
3FGM none
3FGA none
FT none
FTA none

Avg

Reb

0 0.0

0 0.0

0

0

Pct OReb DReb

.000

.000

- F F		 	-	 	
none					
none					
4 Dillon Avare Caree	r Statistics				

0 .000

0 .000

FG FGA

0

0 23 David Levitch

GP GS

0 0

Year 2013-14

TOTAL

Min

0 0.0

፲

FT FTA

0

Pct

.000

.000

G 6-3 180 Fr. - HS Goshen, Ky. (North Oldham HS)

- Grabbed two rebounds against Louisiana-Lafayette.
- Connected on his second career 3-point field goal against UMKC.
- Scored his first collegiate points on a 3 against Cornell with three minutes remaining in the game.
- Made all six free throws in eight minutes of action against Kentucky Wesleyan.
- Averaged 24.0 points, 5.7 rebounds and 4.3 assists as a senior last season in helping North Oldham High School produce an 18-11 record. His scoring average ranked him seventh in the state.
- Connected on 41.5 percent of his three-point attempts as a senior with his 68 threes ranking among the top 15 in the state.
 - An All-Eighth Region selection as a junior and senior.
- Scored nearly 2,000 career points at North Oldham while burying 220 three-point goals in four years.
- Played with fellow UofL walk-on Dillon Avare on the same AAU team before high
- Seventh in the state in free throw percentage as a junior, connecting on 81.7 percent from the line (151-of-185).
 - Born Sept. 28, 1994 ... Major is undecided.

22 David Lavitah Career Statistics

23 David Levitch (Game-by	-Game				3	-Poin	t				Rel	ooui	nds									
Opponent	Date	GS Min	FGF	GA	Pct	FG	FGA	Pct	FT	FTA	Pct	Off I	Def	Tot	Avg	PF	FO	Α	то	Blk	Stl	Pts	Avg
COF CHARLESTON	11/09/13	3 1	0	0	.000	0	0	.000	0	0	.000	0	0	0	0.0	1	0	0	0	0	0	0	0.0
HOFSTRA	11/12/13	3 2	0	0	.000	0	0	.000	0	0	.000	0	0	0	0.0	0	0	0	0	0	0	0	0.0
CORNELL	11/15/13	6	1	1	1.000	1	11	.000	0	0	.000	0	1	1	0.3	0	0	0	0	0	0	3	1.0
vs FAIRFIELD	11/23/13	3 1	0	0	.000	0	0	.000	0	0	.000	0	0	0	0.3	0	0	0	0	0	0	0	8.0
SOUTHERN MISS	11/29/13	3 1	0	1	.000	0	1	.000	1	2	.500	0	0	0	0.2	0	0	0	0	0	0	1	8.0
MO-KANSAS CITY	12/04/13	6	1	3	.333	1	2	.500	0	0	.000	0	0	0	0.2	0	0	0	1	0	1	3	1.2
LA-LAFAYETTE	12/07/13	3	0	0	.000	0	0	.000	1	2	.500	0	2	2	0.4	0	0	0	0	0	0	1	1.1

23 David Levitch Season/Career Highs

TO Blk Stl Pts

0 0

0 0

FO Ast

0

Avg

0.0

0

0

Points 3 vs. Cornell (11/15) vs. Missouri Kansas City (12/4) Reb. 2 vs. Louisiana Lafayette (12/7) Asst. none Blocks none Steals 1 vs. Missouri Kansas City (12/4) FGM 1 vs. Cornell (11/15) vs. Missouri Kansas City (12/4) FGA 3 vs. Missouri Kansas City (12/4) 3FGM 1 vs. Cornell (11/15) vs. Missouri Kansas City (12/4) 3FGA 2 vs. Missouri Kansas City (12/4) FT 1 vs. Southern Miss (11/29) vs. Louisiana Lafayette (12/7) FTA 2 vs. Southern Miss (11/29)

vs. Louisiana Lafayette (12/7)

23 Daviu i	-evitci	i Care	ei Siai	เอแบอ																						
Year	GP	GS	Min	Avg	FG	FGA	Pct	3FG 3	FGA	Pct	FT	FTA	Pct	OReb D	Reb	Reb	Avg	PF	FO	Ast	TO	Blk	Stl	Pts	Avg	
2013-14	7	0	20	2.9	2	5	.400	2	4	.500	2	4	.500	0	3	3	0.4	1	0	0	1	0	1	8	1.1	
TOTAL	7	0	20	20	2	5	400	2	1	500	2	1	500	0	2	2	0.4	- 1	0	0	- 1	٥	- 1	Q	1.1	

5 Kevin Ware

G 6-2 175 Jr. - 2L Bronx, N.Y. (Rockdale County HS, Ga.)

- Currently sidelined while resting his right leg, which is sore from being kicked during the Missouri State game.
 - Logged minutes in nine games this season.
- Went 2-of-3 from the field for four points in just five minutes against Missouri State.
- He is online search engine Bing's fourth most-searched American athlete in 2013. He also was the fourth-most searched athlete in the world through Google's search results.
- Came off the bench against Hartford, totaling four points, two steals, and one block.
- Played in first official game since injury against Duke, scoring five points and totaling two rebounds and one assist against Cornell.
- Reappeared in competition 220 days after his leg injury, playing and totaling six points and four boards in Louisville's exhibition victory over Pikeville.
- Had successful surgery to repair a gruesome broken right tibia on March 31, which he suffered with 6:33 remaining in the first half of the Cardinals' 85-63 victory over Duke. He had a rod inserted into the bone. The unfortunate injury, with his and his teammates' reaction to it, became an international story.
- Matched a season high with 11 points against Oregon in the NCAA Midwest Region semifinals, hitting 5-of-7 shots from the field.
- Handed out a career-high five assists and had two steals against Colorado State in the NCAA Tournament Third Round.
- Joined the team on Dec. 14, 2011 after he met his NCAA initial eligibility requirements to enroll for the 2012 spring semester in November.

■ Born Jan. 3, 1993 ... Major is communication.

5 Kevin Ware Gar	ne-by-Ga	ame				3-	Poin	t				F	Rebo	ounc	ls								
Opponent	Date	GS Min	FGF	GA	Pct	FG	FGA	Pct	FT	FTA	Pct	Off I	Def	Tot	Avg	PF	FO	Α	то	Blk	Stl	Pts	Avg
CORNELL	11/15/13	3 13	2	4	.500	0	1	.000	1	2	.500	0	2	2	2.0	2	0	1	2	0	0	5	5.0
HARTFORD	11/19/13	3 13	1	4	.250	0	0	.000	2	2 1	.000	1	0	1	1.5	1	0	1	0	1	2	4	4.5
vs FAIRFIELD	11/23/13	3 2	0	0	.000	0	0	.000	0	0	.000	0	0	0	1.0	1	0	0	0	0	1	0	3.0
vs NORTH CAROLINA	11/24/13	3 6	1	3	.333	0	1	.000	0	0	.000	0	2	2	1.3	2	0	1	2	0	0	2	2.8
SOUTHERN MISS	11/29/13	3 9	0	1	.000	0	0	.000	0	2	.000	0	0	0	1.0	0	0	0	1	0	0	0	2.2
MO-KANSAS CITY	12/04/13	3 4	0	1	.000	0	0	.000	0	0	.000	0	0	0	8.0	0	0	0	0	0	0	0	1.8
LA-LAFAYETTE	12/07/13	3 1	0	0	.000	0	0	.000	0	0	.000	0	0	0	0.7	0	0	0	0	0	0	0	1.6
W. KENTUCKY	12/14/13	3 0	0	0	.000	0	0	.000	0	0	.000	0	0	0	0.6	1	0	0	1	0	0	0	1.4
MISSOURI ST.	12/17/13	3 5	2	3	.667	0	0	.000	0	0	.000	0	0	0	0.6	0	0	0	0	0	0	4	1.7

5 Kevin Ware Season Highs

Points 5 vs. Cornell (11/15)

Reb. 2 vs. Cornell (11/15)

vs. North Carolina (11/24)

Asst. 1 (3 times) latest: vs. North Carolina (11/24)

Blocks 1 vs. Hartford (11/19) Steals 2 vs. Hartford (11/19)

FGM 2 vs. Cornell (11/15) FGA 4 vs. Cornell (11/15)

vs. Hartford (11/19)

3FGM none

3FGA 1 vs. Cornell (11/15)

vs. North Carolina (11/24) FT 2 vs. Hartford (11/19)

FTA 2 (3 times) *latest:* vs. Southern Miss (11/29)

5 Kevin Ware Career Highs

Points 11 vs. Oregon (3/29/13)

Reb. 7 vs. UMKC (12/8/12)

Asst. 5 vs. Colorado State (3/23/13)

Blocks 2 vs. DePaul (2/27/13)

Steals 4 vs. UMKC (12/8/12)

vs. Seton Hall (2/23/13)

FGM 5 vs. Oregon (3/29/13)

FGA 8 vs. Seton Hall (2/23/13)

3FGM 2 vs. Seton Hall (2/23/13)

vs. Syracuse (3/16/13)

3FGA 5 vs. Seton Hall (2/23/13)

FT 3 vs. Syracuse (3/2/13)

FTA 4 (4 times) latest: vs. Syracuse (3/16/13)

5 Kevin Ware Career Statistics

Year	GP	GS	Min	Avg	FG	FGA	Pct	3FG 3	FGA	Pct	FT	FTA	Pct	OReb I	DReb	Reb	Avg	PF	FO	Ast	TO	Blk	StI	Pts	Avg
2011-12	20	0	105	5.3	8	27	.296	0	5	.000	4	12	.333	4	10	14	0.7	12	0	9	21	4	7	20	1.0
2012-13	37	1	616	16.6	59	132	.447	15	37	.405	34	51	.667	16	50	66	1.8	58	1	31	42	4	39	167	4.5
2013-14	9	0	53	5.9	6	16	.375	0	2	.000	3	6	.500	1	4	5	0.6	7	0	3	6	1	3	15	1.7
TOTAL	66	1	774	11.7	73	175	.417	15	44	.341	41	69	.594	21	64	85	1.3	77	1	43	69	9	49	202	3.1

11 Luke Hancock

G/F 6-6 200 Sr. - 1L Roanoke, Va. (George Mason)

- Reached 1,000 points for his collegiate career with his second-consecutive double-digit scoring performance, totaling 10 against Louisiana-Lafayette. He had 604 points at George Mason and has 410 at Louisville. He blocked a career-best two shots in the win.
- Ranks third in free throw shooting in The American (.878) and 52nd nationally.
- Had seven points, three on a 3-pointer, and two assists against FIU in his last game.
 - Recorded 10 points against both Missouri-Kansas City and North Carolina.
- Posted a season-high 12 points and and four rebounds in just 14 minutes against Cornell.
- Made his season debut against Hofstra, totaling eight points knocking down two treys and three rebounds in 15 minutes.
 - Returned to practice Nov. 11 after nursing a left Achilles injury.
- Most Outstanding Player of the 2013 NCĀA Final Four, the first non-starter to earn the honor in the event's 75-year history.
- In the national championship game against Michigan, he totaled 22 points, three assists and two steals, hitting all five of his 3-point attempts. He had 20 points and four rebounds against Wichita State in the national semifinals.
 - Averaged 11.3 points in nine postseason games last year.
- Scored a career-high 22 points at Notre Dame with four rebounds and three assists.
- Averaged 10.9 points, 4.6 rebounds and a team-high 4.3 assists as a sophomore at George Mason. He was a third-team All-Colonial Athletic Association selection as a sophomore and a CAA all-rookie pick as a freshman.
- Finished his prep career playing for current U of L assistant Kevin Keatts for one season at Hargrave Military Academy when it was the national prep runner-up.

2 Daint

Doboundo

■ Born Jan. 30, 1990 ... Major is marketing with a minor in economics.

II LUKE HAIICOCK	onent Date					٠	3-P01	ΠL			ne	Doui	us										
Opponent	Date	GS Min	FG	FGA	Pct	FG	FGA	Pct	FT	FTA	Pct	Off	Def	Tot	Avg	PF	FO	Α	TO	Blk	Stl	Pts	Avg
HOFSTRA	11/12/13	3 15	2	4	.500	2	4	.500	2	3	.667	2	1	3	3.0	2	0	0	0	0	0	8	8.0
CORNELL	11/15/13	3 14	3	6	.500	0	2	.000	6	7	.857	1	3	4	3.5	2	0	0	1	0	0	12	10.0
HARTFORD	11/19/13	3 20	3	5	.600	2	4	.500	0	0	.000	1	2	3	3.3	3	0	4	0	0	1	8	9.3
vs FAIRFIELD	11/23/13	3 16	1	3	.333	0	2	.000	7	7 :	.000	0	0	0	2.5	4	0	0	1	0	0	9	9.3
vs NORTH CAROLINA	11/24/13	3 23	1	8	.125	1	3	.333	7	8	.875	2	1	3	2.6	4	0	2	0	0	1	10	9.4
SOUTHERN MISS	11/29/13	3 14	2	9	.222	1	8	.125	0	0	.000	1	0	1	2.3	1	0	1	1	0	0	5	8.7
MO-KANSAS CITY	12/04/13	3 15	2	11	.182	2	9	.222	4	4 1	.000	0	2	2	2.3	0	0	1	1	0	2	10	8.9
LA-LAFAYETTE	12/07/13	3 20	2	5	.400	0	3	.000	6	6 '	1.000	0	2	2	2.3	2	0	2	1	2	1	10	9.0
W. KENTUCKY	12/14/13	3 17	1	3	.333	1	1 .	1.000	2	2 1	.000	0	0	0	2.0	2	0	1	2	0	0	5	8.6
MISSOURI ST.	12/17/13	3 22	1	4	.250	0	2	.000	0	0	.000	1	0	1	1.9	1	0	1	0	1	0	2	7.9
at FIU	12/21/13	3 13	2	3	.667	1	2	.500	2	4	.500	0	1	1	1.8	4	0	2	1	0	1	7	7.8

11 Luke Hancock Season Highs

Points 12 vs. Cornell (11/15) Reb. 4 vs. Cornell (11/15)

Asst. 4 vs. Hartford (11/19)

Blocks 2 vs. Louisiana Lafayette (12/7) Steals 2 vs. Missouri Kansas City (12/4)

FGM 3 vs. Cornell (11/15)

vs. Hartford (11/19)

FGA 11 vs. Missouri Kansas City (12/4)

3FGM 2 (3 times) latest: Missouri Kansas City (12/4)

3FGA 9 vs. Missouri Kansas City (12/4)

FT 7 vs. Fairfield (11/23)

vs. North Carolina (11/24)

FTA 8 vs. North Carolina (11/24)

11 Luke Hancock Career Highs

Points 22 vs. Notre Dame (2/9/13)

vs. Michigan (4/8/13)

Reb. 8 vs. Providence (1/2/13)

Asst. 5 vs. UMKC (12/8/12)

Blocks 2 vs. Louisiana Lafayette (12/7/13)

Steals 4 vs. Manhattan (11/11/12)

FGM 7 vs. Notre Dame (2/9/13)

FGA 19 vs. Notre Dame (2/9/13) 3FGM 5 vs. Missouri (11/23/12)

vs. Michigan (4/8/13)

3FGA 13 vs. Notre Dame (2/9/13)

FT 7 (4 times) *latest:* North Carolina (11/24/13)

FTA 10 vs. Michigan (4/8/13)

11 Luke Hancock Career Statistics

11 Luko Hancock Gamo-by-Gamo

Year	GP	GS	Min	Avg	FG	FGA	Pct	3FG 3	3FGA	Pct	FT	FTA	Pct	OReb I	DReb	Reb	Avg	PF	FO	Ast	TO	Blk	StI	Pts	Avg
2012-13	40	8	897	22.4	97	226	.429	63	158	.399	67	88	.761	29	76	105	2.6	84	1	55	39	3	40	324	8.1
2013-14	11	0	189	17.2	20	61	.328	10	40	.250	36	41	.878	8	12	20	1.8	25	0	14	8	3	6	86	7.8
TOTAL	51	8	1086	21.3	117	287	.408	73	198	.369	103	129	.798	37	88	125	2.5	109	1	69	47	6	46	410	8.0

12 Mangok Mathiang

F/C 6-10 210 Fr. - RS Melbourne, Australia (IMG Academy)

- Pronounced MANG-go like the fruit, with a silent "K"; MATH-eena.
- Over the last five games, he is averaging 8.0 points, 5.8 rebounds and two blocked shots while hitting 15-of-21 shots from the field (.714).
- Recorded six points and seven rebounds against FIU in his sixth-straight start.
- Named the American Athletic Conference Rookie of the Week on Dec. 16 after he scored a season-best 13 points he was 5-of-5 from the field and totaled five rebounds and one block against Western Kentucky.
- Has blocked a shot in the last six games and is eighth in the AAC in blocked shots per game (1.3). He ranks seventh in the conference in offensive rebounds (2.8/game).
- Totaled eight points, nine rebounds six on the offensive end and two blocked shots in the win over Missouri State.
- Blocked a season high four shots against Louisiana-Lafayette, while scoring six points in the win.
 - Recorded seven points on 3-of-5 shooting against UMKC.
- Earned first career start, totaling seven rebounds and three blocks against Southern Miss.
- Had seven points and 10 rebounds in his collegiate debut and Louisville's season opener versus College of Charleston. It's only the second time in the last 13 years that a Louisville freshman has grabbed that many rebounds in a debut (Chane Behanan, 12 rebounds vs. UT Martin on Nov. 11, 2011).
 - Sat out the 2012-13 season while practicing with the Cards.
- Averaged 12 points, 10 rebounds and four blocked shots for the IMG Academy's postgraduate team, which posted a 28-2 record in 2011-12.
- Born in Sudan, Africa, Mathiang lived in Melbourne, Australia for many years before moving to the United States to play a season of high school basketball at Carbondale (III.) Brehm Prep School in 2010-11.
- While at Brehm Prep, he blocked an event-high seven shots against Princeton Day Academy in the 2011 National Prep School Invitational.
- Chose to attend UofL after also receiving offers from Kansas State, Georgia, Mississippi State, Auburn, and Central Michigan.
 - Born Oct. 8, 1992 ... Major is business management.

12 Mangok Mathian	g Game	e-by-Ga	me			3	3-Poir	ıt			Rel	ooun	ds										
Opponent	Date	GS Min	FGF	GA	Pct	FG	FGA	Pct	FT	FTA	Pct	Off I	Def	Tot	Avg	PF	FO	Α	то	Blk	Stl	Pts	Avg
C OF CHARLESTON 1	1/09/13	22	3	7	.429	0	0	.000	1	2	.500	7	3	10	10.0	0	0	0	0	1	0	7	7.0
HOFSTRA 1	1/12/13	14	0	2	.000	0	0	.000	2	4	.500	4	0	4	7.0	1	0	2	1	0	0	2	4.5
CORNELL 1	1/15/13	11	0	0	.000	0	0	.000	1	4	.250	1	1	2	5.3	2	0	0	0	1	1	1	3.3
HARTFORD 1	1/19/13	14	1	2	.500	0	0	.000	3	4	.750	1	2	3	4.8	0	0	0	1	0	0	5	3.8
vs FAIRFIELD 1	1/23/13	8	0	0	.000	0	0	.000	1	2	.500	0	0	0	3.8	0	0	0	0	1	0	1	3.2
vs NORTH CAROLINA 1	1/24/13	13	0	0	.000	0	0	.000	2	2 1	.000	1	0	1	3.3	3	0	1	1	0	0	2	3.0
SOUTHERN MISS 1	1/29/13	* 22	1	2	.500	0	0	.000	0	2	.000	3	4	7	3.9	2	0	1	0	3	0	2	2.9
MO-KANSAS CITY 1	2/04/13	* 19	3	5	.600	0	0	.000	1	3	.333	1	1	2	3.6	0	0	1	1	1	0	7	3.4
LA-LAFAYETTE 1	2/07/13	* 21	1	11	1.000	0	0	.000	4	5	.800	2	4	6	3.9	4	0	2	1	4	0	6	3.7
W. KENTUCKY 1	2/14/13	* 23	5	5 1	.000	0	0	.000	3	4	.750	4	1	5	4.0	3	0	0	1	1	0	13	4.6
MISSOURI ST. 1	2/17/13	* 20	4	6	.667	0	0	.000	0	0	.000	6	3	9	4.5	2	0	0	0	2	0	8	4.9
at FIU 1	2/21/13	* 23	2	4	.500	0	0	.000	2	5	.400	4	3	7	4.7	3	0	0	0	2	0	6	5.0

12 Mangok Mathiang Season/Career Highs

Points 13 vs. Western Kentucky (12/14) Reb. 10 vs. Cof Charleston (11/9) Asst. 2 vs. Hofstra (11/12)

vs. Louisiana Lafayette (12/7) Blocks 4 vs. Louisiana Lafayette (12/7)

Steals 1 vs. Cornell (11/15)

FGM 5 vs. Western Kentucky (12/14) FGA 7 vs. Cof Charleston (11/9)

3FGM none 3FGA none

FT 4 vs. Louisiana Lafayette (12/7)

FTA 5 vs. Louisiana Lafayette (12/7)

vs. FIU (12/27)

10	Manaak	Mothiona	Caraar	Ctatiation	

Year						FGA	Pct	3FG 3	FGA	Pct	FT	FTA	Pct	OReb D	OReb	Reb	Ava	PF	FO	Ast	TO	Blk	StI	Pts	Ava	
2013-14																										_
TOTAL	12	6	210	17.5	20	34	.588	0	0	.000	20	37	.541	34	22	56	4.7	20	0	7	6	16	1	60	5.0	_

15 Tim Henderson

G 6-2 190 Sr. - 3L Louisville, Ky. (Christian Academy)

- Surpassed his career-best for a season, knocking down his seventh 3-pointer of the year against FIU.
- Had a career game against Western Kentucky, playing a personal-high 22 minutes and totaling career highs in points (12), 3-pointers made (4) and assists (4).
- Hit a 3-pointer and tied a career best with two steals against UMKC.
 - Totaled three points and two assists in five minutes against Cornell.
- Hit back-to-back 3-pointers within 42 seconds against Wichita State in the national semifinals, helping the Cardinals recover from a 12-point deficit in the second half.
 - Played a season-high 14 minutes against Pittsburgh as a junior.
 - Scored six points against Missouri Kansas City last season on a pair of 3-pointers.
 - One of three Kentuckians on the Cardinals' roster.
 - Averaged 16.2 points and 8.0 rebounds as a senior at Christian Academy.
- His father Jeff was a swimmer at U of L (1976-79), his mother played tennis at U of L and his sister played basketball at Asbury College.
 - Born Sept. 15, 1991 ... Major is sport administration.

15 Tim Henderson	Game-b	y-Gam	е			3	3-Poir	nt			Re	bou	nds										
Opponent	Date	GS Min	FGF	GA	Pct	FG	FGA	Pct	FT	FT/	N Pct	Off	Def	Tot	Avg	PF	F0	Α	то	Blk	Stl	Pts	Avg
C OF CHARLESTON	11/09/13	1	0	0	.000	0	0	.000	0	0	.000	0	0	0	0.0	0	0	0	0	0	0	0	0.0
HOFSTRA	11/12/13	3	0	1	.000	0	1	.000	0	0	.000	2	1	3	1.5	0	0	0	1	0	0	0	0.0
CORNELL	11/15/13	5	1	2	.500	1	2	.500	0	0	.000	0	0	0	1.0	2	0	2	0	0	0	3	1.0
HARTFORD	11/19/13	6	0	1	.000	0	1	.000	0	0	.000	0	1	1	1.0	1	0	1	0	0	0	0	0.8
vs FAIRFIELD	11/23/13	3 1	0	0	.000	0	0	.000	0	0	.000	0	0	0	8.0	1	0	1	0	0	0	0	0.6
SOUTHERN MISS	11/29/13	3 4	0	1	.000	0	1	.000	0	0	.000	0	0	0	0.7	0	0	0	0	0	1	0	0.5
MO-KANSAS CITY	12/04/13	3 7	1	4	.250	1	3	.333	0	0	.000	0	1	1	0.7	0	0	1	0	0	2	3	0.9
LA-LAFAYETTE	12/07/13	6	0	1	.000	0	1	.000	0	0	.000	0	1	1	8.0	0	0	0	0	0	0	0	0.8
W. KENTUCKY	12/14/13	22	4	6	.667	4	6	.667	0	0	.000	1	1	2	0.9	3	0	4	0	0	1	12	2.0
MISSOURI ST.	12/17/13	6	0	1	.000	0	1	.000	2	2 1	.000	0	1	1	0.9	0	0	0	0	0	1	2	2.0
at FIU	12/21/13	3 4	1	1	1.000	1	11	.000	0	0	.000	0	1	1	0.9	0	0	0	0	0	0	3	2.1

15 Tim Henderson Season Highs

Points 12 vs. Western Kentucky (12/14)

Reb. 3 vs. Hofstra (11/12)

Asst. 4 vs. Western Kentucky (12/14)

Blocks none

Steals 2 vs. Missouri Kansas City (12/4)

FGM 4 vs. Western Kentucky (12/14)

FGA 6 vs. Western Kentucky (12/14)

3FGM 4 vs. Western Kentucky (12/14)

3FGA 6 vs. Western Kentucky (12/14)

FT 2 vs. Missouri State (12/17)

FTA 2 vs. Missouri State (12/17)

15 Tim Henderson Career Highs

Points 12 vs. Western Kentucky (12/14/13)

Reb. 3 (3 times) latest: vs. Hofstra (11/12/13)

Asst. 4 vs. Western Kentucky (12/14/13) Blocks 1 vs. UMKC (12/8/12)

Steals 2 (4 times) latest: vs. Missouri Kansas City (12/4/13)

FGM 4 vs. Western Kentucky (12/14/13)

FGA 7 vs. South Alabama (12/4/10)

3FGM 4 vs. Western Kentucky (12/14/13)

3FGA 6 vs. Western Kentucky (12/14/13) FT 2 vs. Missouri State (12/17/13)

FTA 2 (4 times) *latest:* vs. Missouri St. (12/17/13)

15 Tim Henderson Career Statistics

Year	GP	GS	Min	Avg	FG	FGA	Pct	3FG 3	FGA	Pct	FT	FTA	Pct	OReb	DReb	Reb	Avg	PF	FO	Ast	TO	Blk	StI	Pts	Avg
2010-11	18	0	63	3.5	7	21	.333	2	9	.222	1	2	.500	3	8	11	0.6	12	0	6	3	0	4	17	0.9
2011-12	11	0	57	5.2	4	11	.364	3	7	.429	3	6	.500	3	6	9	0.8	7	0	6	6	0	1	14	1.3
2012-13	27	0	101	3.7	8	23	.348	6	20	.300	0	0	.000	1	11	12	0.4	8	0	3	6	1	6	22	8.0
2013-14	11	0	65	5.9	7	18	.389	7	17	.412	2	2	1.000	3	7	10	0.9	7	0	9	1	0	5	23	2.1
TOTAL	67	0	286	4.3	26	73	.356	18	53	.340	6	10	.600	10	32	42	0.6	34	0	24	16	1	16	76	1.1

20 Wayne Blackshear

G/F 6-5 230 Jr. - 2L Chicago, III. (Morgan Park HS)

- Has scored in double digits in the four straight games for the first time in his career, connecting on 10-of-21 three-pointers in those last four games.
- Tallied 13 points against FIU, his fourth-consecutive game with double-digit points. He knocked down three treys in the win. It's the first time in his career he has scored in double digits in four-straight games.
- Leads the AAC in free throw percentage (.886; 41st nationally) and ranks fifth in 3-point percentage (.453) and 3-pointers made per game (2.0).
- Has hit at least one 3-pointer in 11 of 12 games this season, including 10 in the last four games.
- Registered 12 points and two steals against Western Kentucky. He hit two 3-pointers en route to his second-straight double-digit point performance. The last time he had consecutive games with double-digit points then a career best was last year (18 vs. FIU, 12/19/12; 17 vs. Western Kentucky, 12/22/12).
- Had one of his most complete games, totaling 15 points, five rebounds, and four steals against Louisiana-Lafayette. He made a career-best nine free throws on 10 attempts and hit two 3-pointers.
- Has scored 11 points against three opponents: Missouri State, Fairfield, and College of Charleston. He also had two blocks and two steals against College of Charleston.
- Scored a collegiate-best 20 against Cornell on 6-of-7 shooting, including four 3-pointers.
- Last season, he scored a season-high 19 points at Rutgers in just 14 minutes off the bench, making 7-of-11 field goals (3-of-5 threes).
- Earned the prestigious 2013 NCAA Elite 89 Award, presented to the studentathlete with the highest cumulative grade-point average participating at the finals site for each of the NCAA's championships. Blackshear has a cumulative 3.55 GPA.
- Suffered a torn labrum in his right shoulder on Oct. 28, 2011, and had surgery on Nov. 1, 2011. He was medically cleared to play on Feb. 8, 2012.
- Averaged 32.6 points, 14.6 rebounds, 5.6 assists and 3.7 steals as a senior to lead Morgan Park to a 20-7 record and the 3-A sectional finals.
- Suffered a dislocated left shoulder in a collision in practice prior to competing in the McDonald's All-American game. He had surgery soon thereafter to repair his injury.

2 Daint

■ Born Feb. 11, 1992 ... Major is communication.

20 wayne Blacksr	near Gan	ne-by-C	ame			3	3-Poir	1t				Reb	oun	as									
Opponent	Date	GS Mir	FGF	GA	Pct	FG	FGA	Pct	FT	FTA	Pct	Off [Def '	Tot	Avg	PF	FO	Α	TO	Blk	Stl	Pts	Avg
C OF CHARLESTON	11/09/13	3 * 37	3	14	.214	1	5	.200	4	41	.000	2	4	6	6.0	2	0	0	0	2	2	11	11.0
HOFSTRA	11/12/13	3 * 23	3	6	.500	3	5	.600	0	0	.000	0	3	3	4.5	1	0	2	0	2	3	9	10.0
CORNELL	11/15/13	3 * 18	6	7 .	.857	4	5	.800	4	7	.571	0	0	0	3.0	1	0	0	1	2	1	20	13.3
HARTFORD	11/19/13	3 * 15	5 2	4	.500	1	3	.333	0	0	.000	0	2	2	2.8	1	0	0	0	0	2	5	11.3
vs FAIRFIELD	11/23/13	3 * 24	. 3	9	.333	1	4	.250	4	4 1	.000	0	5	5	3.2	3	0	0	0	0	1	11	11.2
vs NORTH CAROLINA	11/24/13	3 * 17	0	1.	.000	0	1	.000	0	0	.000	0	0	0	2.7	4	0	0	0	0	0	0	9.3
SOUTHERN MISS	11/29/13	3 * 26	3	8	.375	3	5	.600	0	0	.000	1	4	5	3.0	2	0	2	0	0	2	9	9.3
MO-KANSAS CITY	12/04/13	3 * 14	1	7 .	.143	1	4	.250	4	41	.000	0	1	1	2.8	0	0	2	0	0	0	7	9.0
LA-LAFAYETTE	12/07/13	3 * 20	2	6	.333	2	4	.500	9	10	.900	1	4	5	3.0	3	0	0	1	0	4	15	9.7
W. KENTUCKY	12/14/13	3 * 23	3 4	8 .	.500	2	4	.500	2	21	.000	1	1	2	2.9	0	0	0	0	1	2	12	9.9
MISSOURI ST.	12/17/13	3 * 15	4	9 .	.444	3	6	.500	0	0	.000	1	3	4	3.0	3	0	1	2	0	0	11	10.0
at FIU	12/21/13	3 * 18	3	9 .	.333	3	7	.429	4	4 1	.000	0	3	3	3.0	2	0	0	1	0	0	13	10.3



Reb. 6 vs. Cof Charleston (11/9) Asst. 2 (3 times) *latest:* Missouri Kansas City (12/4)

Blocks 2 (3 times) latest: vs. Cornell (11/15)

Steals 4 vs. Louisiana Lafayette (12/7)

FGM 6 vs. Cornell (11/15) FGA 14 vs. Cof Charleston (11/9)

3FGM 4 vs. Cornell (11/15) 3FGA 7 vs. FIU (12/21)

FT 9 vs. Louisiana Lafayette (12/7)

FTA 10 vs. Louisiana Lafayette (12/7)

20 Wayne Blackshear Career Highs

Points 20 vs. Cornell (11/15/13)

Reb. 8 vs. FIU (12/19/12), WKU (12/22/12)

Asst. 3 vs. Northern Iowa (11/22/12) Blocks 2 (4 times) *latest:* vs. Cornell (11/15/13)

Steals 4 (3 times) latest: vs. Louisiana Lafayette (12/7/13)

FGM 7 (3 times) *latest:* vs. Rutgers (2/6/13)

FGA 13 vs. FIU (12/19/12)

3FGM 5 vs. Villanova (1/22/13)

3FGA 8 (3 times) *latest:* vs. Villanova (1/22/13)

FT 9 vs. Louisiana Lafayette (12/7/13)

FTA 10 vs. Louisiana Lafayette (12/7/13)

20 Wayne Blackshear Career Statistics

20 Wayna Blackshoor Come by Come

Year	GP	GS	Min	Avg	FG	FGA	Pct	3FG	BFGA	Pct	FT	FTA	Pct	OReb	DReb	Reb	Avg	PF	FO	Ast	TO	Blk	Stl	Pts	Avg
2011-12	15	1	105	7.0	12	41	.293	6	20	.300	7	12	.583	7	14	21	1.4	12	0	2	7	1	3	37	2.5
2012-13	39	34	782	20.1	105	248	.423	45	139	.324	43	62	.694	22	100	122	3.1	98	0	25	24	10	34	298	7.6
2013-14	12	12	250	20.8	34	88	.386	24	53	.453	31	35	.886	6	30	36	3.0	22	0	7	5	7	17	123	10.3
TOTAL	66	47	1137	17.2	151	377	.401	75	212	.354	81	109	.743	35	144	179	2.7	132	0	34	36	18	54	458	6.9

Dahaunda

21 Chane Behanan

*ЛОПКИПИ*З

F 6-6 250 Jr. - 2L Cincinnati, Ohio (Bowling Green HS)

- Has connected on 19-of-25 shots in his last five games (.760), averaging 9.2 points and 6.4 rebounds in those five.
- Had two dunks and finished with nine points, five rebounds, and a season-high four assists against FIU. He made 3-of-4 field goals for the second-straight contest. His two dunks moved his career total to 124. passing Alvins Sims for third (123, 1993-96).
- Named the Billy Minardi Classic MVP after totaling 11 points, seven rebounds, and two steals off the bench against Western Kentucky.
- Ranks second in the AAC in field goal shooting (.673), fourth in offensive rebounds per game (3.1), and 13th in rebounding (6.2/game).
- Produced his team-leading 12th career double-double with 11 points and 11 rebounds against UMKC. He tied a season high with two steals.
 - Had seven points and nine rebounds off the bench against North Carolina.
- Recorded his second-consecutive double-digit scoring total of the year with 11 points on 3-of-3 shooting against Hartford.
- Totaled a double-double with season highs of 13 points and 12 rebounds against Cornell.
- Played 14 minutes and scored four points against Hofstra in his return from an indefinite suspension, which lasted about a month.
- Earned American Athletic Conference first-team honors, his second-consecutive year earning league preseason honors.
 - Named to the NCAA Final Four All-Tournament team.
- His 59 dunks as a sophomore tied for the most ever in a single season at Louisville and his 124 career dunks ranks third at Louisville.
 - Earned the 2012-13 Dunk of the Year following a thunderous dunk at DePaul.
- Had career bests of 30 points and two blocks along with 15 boards at Notre Dame
- Collected six or more rebounds in 56 of 90 career games, blocked a shot in 33 games, and has been a double figure scorer on 41 occasions (17 games as a soph.).
- His career-high 18 rebounds against Samford, including nine off the offensive glass, were the most for a UofL player in seven years. He added 12 points.
 - Named the Most Outstanding Player of the 2012 NCAA West Regional.

3-Doint

■ Born Sept. 24, 1992 ... Major is communication.

333

638

.522

25.1

21 Chang Rohanan Game-hy-Game

TOTAL

90 74 2260

21 Chane Denana	ii Gaille-	by-Gaii	ie.			J	-POIII	ι				nei	Jou	IIus									
Opponent	Date	GS Min	FG	FGA	Pct	FG	FGA	Pct	FT	FTA	Pct	Off [Def	Tot	Avg	PF	FO	Α	то	Blk	Stl	Pts	Avg
HOFSTRA	11/12/13	3 14	2	4	.500	0	0	.000	0	4	.000	0	1	1	1.0	1	0	0	0	0	1	4	4.0
CORNELL	11/15/13	3 17	6	10	.600	0	0	.000	1	3	.333	6	6	12	6.5	1	0	0	1	0	2	13	8.5
HARTFORD	11/19/13	3 19	3	3	1.000	0	0	.000	5	10	.500	2	2	4	5.7	2	0	2	1	0	1	11	9.3
vs FAIRFIELD	11/23/13	3 19	3	5	.600	0	0	.000	2	6	.333	2	3	5	5.5	4	0	1	2	1	2	8	9.0
vs NORTH CAROLINA	11/24/13	3 23	2	3	.667	0	0	.000	3	4	.750	5	4	9	6.2	4	0	0	3	1	1	7	8.6
SOUTHERN MISS	11/29/13	3 18	0	2	.000	0	0	.000	2	4	.500	3	2	5	6.0	1	0	1	0	0	0	2	7.5
MO-KANSAS CITY	12/04/13	3 19	5	8	.625	0	0	.000	1	2	.500	8	3	11	6.7	0	0	0	2	1	2	11	8.0
LA-LAFAYETTE	12/07/13	3 15	3	3	1.000	0	0	.000	1	11	.000	1	2	3	6.3	1	0	1	0	0	0	7	7.9
W. KENTUCKY	12/14/13	3 24	5	6	.833	0	0	.000	1	5	.200	4	3	7	6.3	2	0	2	1	0	0	11	8.2
MISSOURI ST.	12/17/13	3 17	3	4	.750	0	0	.000	2	4	.500	2	4	6	6.3	2	0	1	1	0	1	8	8.2
at FIU	12/21/13	18	3	4	.750	0	0	.000	3	4	.750	1	4	5	6.2	2	0	4	2	0	1	9	8.3

21 Chane Behanan Season Highs Points 13 vs. Cornell (11/15) Reb. 12 vs. Cornell (11/15)

Asst. 4 vs. FIU (12/21)

Blocks 1 (3 times) latest: Missouri Kansas City (12/4)

Steals 2 (3 times) latest: Missouri Kansas City (12/4) FGM 6 vs. Cornell (11/15)

FGA 10 vs. Cornell (11/15)

3FGM none 3FGA none

FT 5 vs. Hartford (11/19)

FTA 10 vs. Hartford (11/19)

21 Chane Behanan Career Highs

Points 30 vs. Notre Dame (2/9/13)

Asst. 5 vs. Connecticut (1/14/13)

FGM 13 vs. Notre Dame (2/9/13)

3FGM 1 (7 times) latest: vs. Memphis (12/15/12)

3FGA 4 vs. Marquette (1/16/12)

FT 8 vs. Memphis (12/17/11)

Reb. 18 vs. Samford (11/15/12)

Blocks 2 (3 times) latest: vs. Notre Dame (2/9/13) Steals 4 (3 times) latest: Cincinnati (3/4/13)

FGA 20 vs. Notre Dame (2/9/13)

FTA 10 vs. Hartford (11/19/13)

Opponent	Date	GS Min	FGI	GA	Pct	FG	FGA	Pct	FT	FTA	Pct	Off	Def	Tot	Avg	PF	FO	Α	то	Blk	Stl	Pts	Avg
HOFSTRA	11/12/13	14	2	4	.500	0	0	.000	0	4	.000	0	1	1	1.0	1	0	0	0	0	1	4	4.0
CORNELL	11/15/13	17	6	10	.600	0	0	.000	1	3	.333	6	6	12	6.5	1	0	0	1	0	2	13	8.5
HARTFORD	11/19/13	19	3	3 .	1.000	0	0	.000	5	10	.500	2	2	4	5.7	2	0	2	1	0	1	11	9.3
vs FAIRFIELD	11/23/13	19	3	5	.600	0	0	.000	2	6	.333	2	3	5	5.5	4	0	1	2	1	2	8	9.0
vs NORTH CAROLINA	11/24/13	23	2	3	.667	0	0	.000	3	4	.750	5	4	9	6.2	4	0	0	3	1	1	7	8.6
SOUTHERN MISS	11/29/13	18	0	2	.000	0	0	.000	2	4	.500	3	2	5	6.0	1	0	1	0	0	0	2	7.5
MO-KANSAS CITY	12/04/13	19	5	8	.625	0	0	.000	1	2	.500	8	3	11	6.7	0	0	0	2	1	2	11	8.0
LA-LAFAYETTE	12/07/13	15	3	3 .	1.000	0	0	.000	1	1 1	1.000	1	2	3	6.3	1	0	1	0	0	0	7	7.9
W. KENTUCKY	12/14/13	3 24	5	6	.833	0	0	.000	1	5	.200	4	3	7	6.3	2	0	2	1	0	0	11	8.2
MISSOURI ST.	12/17/13	3 17	3	4	.750	0	0	.000	2	4	.500	2	4	6	6.3	2	0	1	1	0	1	8	8.2
at FIU	12/21/13	18	3	4	.750	0	0	.000	3	4	.750	1	4	5	6.2	2	0	4	2	0	1	9	8.3

7

48

.146

179

21 Chane Behanan Career Statistics FG FGA Pct 3FG 3FGA FTA FO TO Blk Year GP GS Min Avg Pct FT Pct OReb DReb Reb Avg PF Ast Stl Pts Avg 286 .510 .167 82 138 .594 298 7.5 76 2 32 72 18 32 380 2011-12 40 37 1039 26.0 146 6 36 117 181 9.5 2012-13 39 37 1018 26.1 152 300 .507 1 12 .083 76 139 .547 115 139 254 6.5 68 0 42 62 16 54 381 9.8 20 12 3 11 91 2013-14 11 0 203 18.5 35 52 .673 0 0 .000 21 47 .447 34 34 68 6.2 0 13 8.3

324

.552

266 354 6.9

164

620

2

86 147 37 97

852

9.5

Rehounds

22 Akov Agau

F 6-8 230 Fr. - HS Omaha, Neb. (Omaha Central HS)

- Pronounced uh-KOY uh-GOW; like cow with a "G"
- Was suspended indefinitely on Dec. 20 for a minor attitude matter.
- Scored his first collegiate bucket against UMKC, while also registering a block in his second-consecutive game. He finished with a season-high five rebounds.
 - Registered two blocks and two rebounds in four minutes against Southern Miss.
 - Has seen limited action in seven games this season.
- Had a complete game in Louisville's exhibition win over Kentucky Wesleyan, recording eight points, eight rebounds, three blocks, and two steals in just 13 minutes off the bench.
- Averaged 12.8 points, 6.1 rebounds and blocked 81 shots as a senior last season in leading Omaha Central to a 26-4 record and the fourth straight Nebraska Class A state championship.
- A three-time all-state selection, Agau ranked No. 84 nationally in the ESPN 100, 86th by Rivals.com, and was 18th nationally among centers by Scout.com.
 - First player in Nebraska Class A history to play on four state championship teams.
 - Speaks three languages: Dinka, Arabic and English.
- Originally from Sudan, Africa, Agau moved to Cairo, Egypt as a child before coming to the United States in 2002.
 - Born Dec. 5, 1994 ... Major is undecided.

22 Akoy Agau Game-by-Game 3-Point Rebounds Date GS Min FGFGA Pct FG FGA Pct FT FTA Pct Off Def Tot Avg PF FO A TO Blk Stl Pts Opponent C OF CHARLESTON 11/09/13 CORNELL 11/15/13 vs FAIRFIELD 11/23/13 SOUTHERN MISS 11/29/13 4 0 0 .000 0 0 .000 0 0 .000 0 2 2 0.5 0 0 0 MO-KANSAS CITY 12/04/13 $9 \ 1 \ 11.000 \ 0 \ 0.000 \ 0 \ 0.000 \ 2 \ 3 \ 5 \ 1.4 \ 0 \ 0 \ 0 \ 1 \ 0 \ 2$ LA-LAFAYETTE 12/07/13 6 0 0 .000 0 0 .000 0 0 .000 0 0 1.2 1 0 1 0 0 0 MISSOURI ST. 12/17/13

22 Akoy Agau Season/Career Highs

Points 2 vs. Missouri Kansas City (12/4)
Reb. 5 vs. Missouri Kansas City (12/4)
Asst. 1 vs. Louisiana Lafayette (12/7)
Blocks 2 vs. Southern Miss (11/29)
Steals none
FGM 1 vs. Missouri Kansas City (12/4)
FGA 1 vs. Missouri Kansas City (12/4)
3FGM none
3FGA none

FT none FTA none

22 Akoy Agau Career Statistics

Year	GP	GS	Min	Avg	FG	FGA	Pct	3FG 3F	FGA	Pct	FT	FTA	Pct	OReb D	Reb	Reb	Avg	PF	FO	Ast	TO	Blk	StI	Pts	Avg	
2013-14	7	0	36	5.1	1	1	1.000	0	0	.000	0	0	.000	2	5	7	1.0	1	0	1	1	3	0	2	0.3	
TOTAL	7	0	36	5.1	1	1	1.000	0	0	.000	0	0	.000	2	5	7	1.0	1	0	1	1	3	0	2	0.3	_

24 Montrezl Harrell

F 6-8 235 So. - 1L Tarboro, N.C. (Hargrave Military Academy)

- Pronounced mon-TREZ, with a silent "L."
- He is fifth in The American and eightth nationally in field goal percentage (.639). He has scored in double digits nine times this season, including two 20-point performances.
- Shooting 71.1 percent from the field over the last five games (27of-38).
- Has grabbed double-digit rebounds in three games this year. He is third in the AAC in rebounding, averaging 8.3 per game. He is second the conference in offensive rebounding (3.4/game) and is sixth in defensive rebounding (4.9).
- Totaled 10 points, five rebounds, and, for the second-straight game, two blocks, against FIU.
- Scored 17 points on 6-of-7 shooting, totaled eight rebounds and tied a seasonhigh with two blocked shots against Missouri State.
- Tied his career high with 20 points against Louisiana-Lafayette, going 9 of 10 from the field, and added eight rebounds and two blocks.
- Had 14 points against UMKC, including three dunks, while totaling seven rebounds and two steals.
- Nearly totaled his second career double double with 11 points and nine rebounds vs. Southern Miss.
- Collected a team-high 10 rebounds against North Carolina, marking the third time in his career he has grabbed double-digit rebounds.
- Matched a career best with 20 points and had nine rebounds against Hartford. He registered six dunks, one less than the single-game school record set by Pervis Ellison in 1988.
- Totaled career highs of 15 rebounds and three assists against Cornell in addition to seven points.
- Earned preseason second team all-American Athletic Conference honors. Also named to the Wooden Preseason Top 50, a third-team preseason All-America selection by *The Sporting News* and a second-team choice by USA Today.
 - Totaled 19 points against Hofstra, one point shy of his career high.
 - Averaged 6.4 points and 3.2 rebounds in nine postseason games a year ago.
- Scored a career-high 20 points and grabbed seven rebounds against Syracuse in the BIG EAST Tournament title game.
 - Scored 43 of his 97 field goals on dunks last season.
 - Has a seven-foot, six-inch wingspan.
- Won a gold medal with the 2013 USA Basketball Men's U-19 National Team in the 2013 FIBA U-19 World Championship, played in the summer in the Czech Republic.
 - Born Jan. 26, 1994 ... Major is sports medicine.

24 Montrezl Harrell Gan	ne-b	y-C	am	е			3-	Point				Re	bou	nds										
Opponent Da	ite	GS	Min	FGI	GA	Pct	FG	FGA	Pct	FT	FTA	Pct	Off	Def	Tot	Avg	PF	FO	Α	TO	Blk	Stl	Pts	Avg
C OF CHARLESTON 11/09	/13	*	33	4	7	.571	0	0	.000	2	6	.333	4	4	8	8.0	2	0	1	0	1	4	10	10.0
HOFSTRA 11/12	/13	*	26	7	9	.778	0	0	.000	5	51	.000	2	3	5	6.5	3	0	0	1	0	0	19	14.5
CORNELL 11/15	/13	*	26	3	5	.600	1	11	.000	0	2	.000	2	13	15	9.3	1	0	3	3	0	1	7	12.0
HARTFORD 11/19	/13	*	26	9	12	.750	0	0	.000	2	4	.500	4	5	9	9.3	2	0	3	1	1	2	20	14.0
vs FAIRFIELD 11/23	/13	*	25	6	13	.462	0	0	.000	2	21	.000	6	6	12	9.8	4	0	1	1	1	1	14	14.0
vs NORTH CAROLINA 11/24	/13	*	25	2	5	.400	0	0	.000	1	2	.500	5	5	10	9.8	5	1	1	3	2	1	5	12.5
SOUTHERN MISS 11/29	/13	*	24	4	8	.500	0	0	.000	3	6	.500	3	6	9	9.7	2	0	1	0	0	1	11	12.3
MO-KANSAS CITY 12/04	/13	*	20	7	11	.636	0	0	.000	0	0	.000	4	3	7	9.4	1	0	0	1	0	2	14	12.5
LA-LAFAYETTE 12/07	/13	*	21	9	10	.900	0	0	.000	2	3	.667	5	3	8	9.2	0	0	0	1	2	1	20	13.3
W. KENTUCKY 12/14	/13	*	18	1	3	.333	0	0	.000	1	2	.500	0	4	4	8.7	3	0	1	0	0	1	3	12.3
MISSOURI ST. 12/17	/13	*	26	6	7	.857	0	0	.000	5	11	.455	4	4	8	8.6	1	0	0	2	2	0	17	12.7
at FIU 12/21	/13	*	26	4	7	.571	0	0	.000	2	4	.500	2	3	5	8.3	1	0	2	2	2	0	10	12.5

24 Montrezl Harrell Season Highs

Points 20 vs. Hartford (11/19)

vs. Louisiana Lafayette (12/7)

Reb. 15 vs. Cornell (11/15)

Asst. 3 vs. Cornell (11/15)

vs. Hartford (11/19)

Blocks 2 (4 times) latest: vs. FIU (12/21)

Steals 4 vs. Cof Charleston (11/9)

FGM 9 vs. Hartford (11/19)

vs. Louisiana Lafayette (12/7)

FGA 13 vs. Fairfield (11/23) 3FGM 1 vs. Cornell (11/15)

3FGA 1 vs. Cornell (11/15)

FT 5 vs. Hofstra (11/12)

vs. Missouri State (12/17)

FTA 11 vs. Missouri State (12/17)

24 Montrezl Harrell Career Highs

Points 20 (3 times) latest: vs. Louisiana Lafayette (12/7/13)

Reb. 15 vs. Cornell (11/15/13)

Asst. 3 vs. Cornell (11/15/13)

vs. Hartford (11/19/13)

Blocks 4 vs. WKU (12/22/12)

Steals 4 vs. Cof Charleston (11/9/13)

FGM 9 vs. Hartford (11/19/13)

vs. Louisiana Lafayette (12/7/13)

FGA 13 vs. Syracuse (3/16/13)

vs. Fairfield (11/23/13)

3FGM 1 vs. Cornell (11/15/13)

3FGA 1 vs. Cornell (11/15/13)

FT 6 vs. Syracuse (3/16/13)

FTA 11 vs. Missouri State (12/17/13)

SOUTHERN MISS	11/29/13	*	24	4	8	.500	0	0	.0
MO-KANSAS CITY	12/04/13	*	20	7	11	.636	0	0	.0
LA-LAFAYETTE	12/07/13	*	21	9	10	.900	0	0	.0
W. KENTUCKY	12/14/13	*	18	1	3	.333	0	0	.0
MISSOURI ST.	12/17/13	*	26	6	7	.857	0	0	.0
at FIU	12/21/13	*	26	4	7	.571	0	0	.0

24 Montrezl Harrell Career Statistics GP GS Avg FG FGA Pct 3FG 3FGA Reb Avg Ast TO Blk Min Pct FT FTA Pct OReb DReb PF FO Stl Pts Year Avg 226 2012-13 3 16.2 97 168 .577 0 0 .000 32 63 .508 63 82 145 3.6 51 0 8 23 27 20 5.7 2013-14 12 12 296 24.7 62 97 .639 1.000 25 47 .532 41 59 100 8.3 25 13 15 11 14 150 12.5 .518 21 TOTAL 52 15 945 18.2 159 265 .600 1.000 57 110 141 245 4.7 76 38 38 34 376 7.2 1 104

44 Stephan Van Treese

6-9 245 Sr. - 3L Indianapolis, Ind. (Lawrence North HS)

- Has grabbed at least five rebounds in six games this season, including three of the last five.
- Recorded a season-high eight rebounds, while totaling four points against Missouri State. His dunk on an alley-oop in the first half made SportsCenter's Top 10 plays that night.
- Registered two blocks against FIU, his third multi-block game this season.
- Scored five points against Western Kentucky to surpass 200 for his career. He also had four rebounds and one block.
 - Tied a career best with three steals against Hartford.
- Totaled 10 points and six rebounds in the win over Cornell. It was the first time he reached double-digit points since Jan. 22, 2011, against Providence.
- Had six points and seven rebounds, and tied career highs with two blocks and three steals in the second half against College of Charleston.
- Averaged 3.7 rebounds in nine postseason games last year, including leading the Cardinals with eight rebounds against Villanova in the BIG EAST quarterfinals and grabbing seven boards against North Carolina A&T in the NCAA Second Round.
- His 11.2 rebounds per 40 minutes average last season was second on the team to Gorgui Dieng (12.1).
- Played a career-high 34 minutes off the bench against Illinois State last season, producing six points, eight rebounds, two steals and two blocked shots.
- His 70.5 percent field goal accuracy (31-of-44) in league games as a sophomore was among the BIG EAST leaders before he dropped below the per-game minimum.
- Produced career highs of 14 rebounds and 12 points against USF in his second career start (1/9/11), marking his first career double-double.
 - Born Sept. 26, 1990 ... Major is sport administration.

44 Stephan Van Tre	ese Ga	me-	by-0	Gam	Э		3-	Point					Reb	oun	ds									
Opponent	Date	GS	Min	FGF	GΑ	Pct	FG	FGA	Pct	FT	FTA	Pct	Off I	Def	Tot	Avg I	PF	FO	Α	то	Blk	Stl	Pts	Avg
C OF CHARLESTON 1	11/09/13	*	24	3	4	.750	0	0	.000	0	0	.000	4	3	7	7.0	2	0	0	0	2	3	6	6.0
HOFSTRA 1	11/12/13	*	26	0	0	.000	0	0	.000	0	0	.000	1	3	4	5.5	1	0	0	0	1	0	0	3.0
CORNELL 1	11/15/13	*	22	4	4	1.000	0	0	.000	2	21	.000	1	5	6	5.7	0	0	1	0	0	2	10	5.3
HARTFORD 1	11/19/13	*	20	1	2	.500	0	0	.000	0	0	.000	3	1	4	5.3	2	0	0	1	1	3	2	4.5
vs FAIRFIELD 1	11/23/13	*	22	0	1	.000	0	0	.000	0	0	.000	3	3	6	5.4	1	0	0	2	4	0	0	3.6
vs NORTH CAROLINA 1	11/24/13	*	18	1	1	1.000	0	0	.000	0	0	.000	1	1	2	4.8	4	0	0	0	0	0	2	3.3
SOUTHERN MISS 1	11/29/13		12	0	0	.000	0	0	.000	1	2	.500	1	2	3	4.6	2	0	1	0	0	0	1	3.0
MO-KANSAS CITY 1	2/04/13		13	0	0	.000	0	0	.000	0	0	.000	3	2	5	4.6	5	1	0	1	0	1	0	2.6
LA-LAFAYETTE 1	2/07/13		14	2	3	.667	0	0	.000	1	2	.500	3	1	4	4.6	2	0	0	0	0	0	5	2.9
W. KENTUCKY 1	2/14/13		14	2	3	.667	0	0	.000	1	11	.000	3	1	4	4.5	0	0	1	0	1	0	5	3.1
MISSOURI ST. 1	12/17/13		11	2	3	.667	0	0	.000	0	0	.000	5	3	8	4.8	3	0	1	1	0	0	4	3.2
at FIU 1	12/21/13		12	1	2	.500	0	0	.000	0	0	.000	2	3	5	4.8	2	0	0	0	2	1	2	3.1

44 Stephan Van Treese Season Highs

Points 10 vs. Cornell (11/15)

Reb. 8 vs. Missouri State (12/17)

Asst. 1 (4 times) *latest:* vs. Missouri St. (12/17)

Blocks 4 vs. Fairfield (11/23)

Steals 3 vs. Cof Charleston (11/9)

vs. Hartford (11/19)

FGM 4 vs. Cornell (11/15) FGA 4 vs. Cof Charleston (11/9)

vs. Cornell (11/15)

3FGM none

3FGA none

FT 2 vs. Cornell (11/15)

FTA 2 VS. (3 times) latest: vs. Louisiana Lafayette (12/7)

44 Stephan Van Treese Career Highs

Points 12 vs. USF (1/9/11)

Reb. 14 vs. USF (1/9/11) Asst. 2 vs. DePaul (2/5/11)

.... 2 VS. Deraul (2/3/11)

vs. Miami (Ohio) (11/18/12)

Blocks 4 vs. Fairfield (11/23/13)

Steals 3 (4 times) *latest:* vs. Hartford (11/19/13)

FGM 6 vs. USF (1/9/11)

FGA 10 vs. USF (1/9/11) 3FGM none

3FGA none

FT 2 (7 times) *latest:* vs. Cornell (11/15/13)

FTA 4 vs. South Alabama (12/4/10)

vs. Connecticut (2/18/11)

44 Stephan Van Treese Career Statistics

Year	GP	GS	Min	Avg	FG	FGA	Pct	3FG 3	FGA	Pct	FT	FTA	Pct	OReb	DReb	Reb	Avg	PF	FO	Ast	то	Blk	Stl	Pts	Avg
2009-10	16	0	44	2.8	4	6	.667	0	0	.000	0	1	.000	3	6	9	0.6	8	0	3	5	2	1	8	0.5
2010-11	33	12	440	13.3	44	63	.698	0	0	.000	9	29	.310	55	62	117	3.5	50	0	9	21	5	21	97	2.9
2011-12	3	0	20	6.7	1	3	.333	0	0	.000	2	4	.500	4	2	6	2.0	5	0	0	1	1	1	4	1.3
2012-13	37	1	415	11.2	26	40	.650	0	0	.000	12	17	.706	61	55	116	3.1	45	0	9	13	11	18	64	1.7
2013-14	12	6	208	17.3	16	23	.696	0	0	.000	5	7	.714	30	28	58	4.8	24	1	4	5	11	10	37	3.1
TOTAL	101	19	1127	11.2	91	135	.674	0	0	.000	28	58	.483	153	153	306	3.0	132	1	25	45	30	51	210	2.1



2013-14 Louisville Men's Basketball LOUISVILLE Combined Team Statistics (as of Dec 21, 2013) All games



RECORD:	OVERALL	HOME	AWAY	NEUTRAL
ALL GAMES	11-1	9-0	1-0	1-1
CONFERENCE	0-0	0-0	0-0	0-0
NON-CONFERENCE	11-1	9-0	1-0	1-1

					Total 3-Point		nt	F-Thro	w		Rebou	nds										
##	Player	gp-gs	min	avg	fg-fga	fg%	3fg-fga	3fg%	ft-fta	ft%	off	def	tot	avg	pf	dq	а	to	blk	stl	pts	avg
02	SMITH, Russ	12-11	322	26.8	72-159	.453	24-72	.333	33-45	.733	9	29	38	3.2	29	0	60	29	1	20	201	16.8
03	JONES, Chris	11-8	280	25.5	54-119	.454	17-42	.405	23-31	.742	8	21	29	2.6	24	0	30	14	1	23	148	13.5
24	HARRELL, Montrezl	12-12	296	24.7	62-97	.639	1-1	1.000	25-47	.532	41	59	100	8.3	25	1	13	15	11	14	150	12.5
20	BLACKSHEAR, Wayne	12-12	250	20.8	34-88	.386	24-53	.453	31-35	.886	6	30	36	3.0	22	0	7	5	7	17	123	10.3
21	BEHANAN, Chane	11-0	203	18.5	35-52	.673	0-0	.000	21-47	.447	34	34	68	6.2	20	0	12	13	3	11	91	8.3
11	HANCOCK, Luke	11-0	189	17.2	20-61	.328	10-40	.250	36-41	.878	8	12	20	1.8	25	0	14	8	3	6	86	7.8
00	ROZIER, Terry	12-5	209	17.4	25-69	.362	11-33	.333	8-13	.615	6	34	40	3.3	13	0	23	3	2	5	69	5.8
12	MATHIANG, Mangok	12-6	210	17.5	20-34	.588	0-0	.000	20-37	.541	34	22	56	4.7	20	0	7	6	16	1	60	5.0
44	VAN TREESE, Stepha	12-6	208	17.3	16-23	.696	0-0	.000	5-7	.714	30	28	58	4.8	24	1	4	5	11	10	37	3.1
15	HENDERSON, Tim	11-0	65	5.9	7-18	.389	7-17	.412	2-2	1.000	3	7	10	0.9	7	0	9	1	0	5	23	2.1
01	GILL, Anton	11-0	59	5.4	7-17	.412	3-12	.250	4-10	.400	2	9	11	1.0	10	1	2	2	0	1	21	1.9
05	WARE, Kevin	9-0	53	5.9	6-16	.375	0-2	.000	3-6	.500	1	4	5	0.6	7	0	3	6	1	3	15	1.7
23	LEVITCH, David	7-0	20	2.9	2-5	.400	2-4	.500	2-4	.500	0	3	3	0.4	1	0	0	1	0	1	8	1.1
22	AGAU, Akoy	7-0	36	5.1	1-1	1.000	0-0	.000	0-0	.000	2	5	7	1.0	1	0	1	1	3	0	2	0.3
	Team										8	4	12					1				
	Total	12	2400		361-759	.476	99-276	.359	213-325	.655	192	301	493	41.1	228	3	185	110	59	117	1034	86.2
	Opponents	12	2400		252-641	.393	69-212	.325	147-230	.639	135	271	406	33.8	254	-	108	223	23	43	722	60.2

TEAM STATISTICS	LOU	OPP
SCORING	1034	722
Points per game	86.2	60.2
Scoring margin	+26.0	-
FIELD GOALS-ATT	361-759	252-641
Field goal pct	.476	.393
3 POINT FG-ATT	99-276	69-212
3-point FG pct	.359	.325
3-pt FG made per game	8.3	5.8
FREE THROWS-ATT	213-325	147-230
Free throw pct	.655	.639
F-Throws made per game	17.8	12.3
REBOUNDS	493	406
Rebounds per game	41.1	33.8
Rebounding margin	+7.3	-
ASSISTS	185	108
Assists per game	15.4	9.0
TURNOVERS	110	223
Turnovers per game	9.2	18.6
Turnover margin	+9.4	-
Assist/turnover ratio	1.7	0.5
STEALS	117	43
Steals per game	9.8	3.6
BLOCKS	59	23
Blocks per game	4.9	1.9
ATTENDANCE	186298	19647
Home games-Avg/Game	9-20700	1-3361
Neutral site-Avg/Game	-	2-8143

Score by Periods	1st	2nd	Totals
LOUISVILLE	499	535	1034
Opponents	324	398	722

	Date	Opponent		Score	Att.
	11/09/13	COLLEGE OF CHARLESTON	W	70-48	20938
	11/12/13	HOFSTRA	W	97-69	20112
	11/15/13	CORNELL	W	99-54	19834
	11/19/13	HARTFORD	W	87-48	20226
	11/23/13	vs FAIRFIELD	W	71-57	8113
!	11/24/13	vs NORTH CAROLINA	L	84-93	8173
	11/29/13	SOUTHERN MISS	W	69-38	21416
	12/04/13	MISSOURI-KANSAS CITY	W	90-62	20269
	12/07/13	LOUISIANA-LAFAYETTE	W	113-74	20141
	12/14/13	WESTERN KENTUCKY	W	79-63	22027
	12/17/13	MISSOURI STATE	W	90-60	21335
	12/21/13	at FIU	W	85-56	3361

^{* -} Conference game

2013-14 Louisville Men's Basketball Results

REC	ORD:	111 Overall (America	n 0-	0, Home	10-0, Av	vay 0-0	Neutral 1-1)			
Date	Opp	onent	UL	Result	Margin	W-L	High Scorer	High Rebounder	High Assists	Attendance
01	KEN	TUCKY WESLEYAN	W	115-67	+48	exh.	20 Harrell	9 Rozier	4 Jones, Rozier	20,288
N 6	PIKE	VILLE	W	90-61	+29	exh.	19 Jones	9 Mathiang	7 Smith	19,227
N 9	COL	LEGE OF CHARLESTON	W	70-48	+21	1-0	21 Smith	10 Mathiang	5 Smith, Jones	20,938
N 12	HOF	STRA =	W	97-69	+28	2-0	30 Smith	5 Harrell, Rozier	7 Smith	20,112
N 15	COR	NELL	W	99-54	+45	3-0	20 Blackshear	15 Harrell	5 Smith	19,834
N 19	HAR	TFORD =	W	87-48	+39	4-0	20 Harrell	9 Harrell	4 Jones, Hancock	20,226
N 23	Fairfi	ield *	W	71-57	+14	5-0	15 Jones	12 Harrell	3 Rozier	8,113
N 24	North	n Carolina *	L	84-93	-9	5-1	36 Smith	10 Harrell	2 Smith, Hancock	8,173
N 30	SOU	THERN MISSISSIPPI	W	69-38	+31	6-1	18 Jones	9 Harrell	6 Smith	21,416
D 4	MISS	SOURI KANSAS CITY	W	90-62	+28	7-1	14 Harrell	11 Behanan	11 Smith	20,269
D 7	LOU	ISIANA LAFAYETTE	W	113-74	+39	8-1	20 Harrell	8 Harrell	6 Rozier	20,141
D 14	WES	TERN KENTUCKY ^	W	79-63	+16	9-1	14 Smith	10 Rozier	10 Smith	22,027
D 17	MISS	SOURI STATE	W	90-60	+30	10-1	17 Harrell	9 Mathiang	8 Smith	21,335
D 21	at FI	U	W	85-56	+29	11-1	18 Smith	8 Mathiang	6 Jones	3,361
Rema	ainino	Games								
Date		Opponent				Site		Time	Television	
Dece	mbe									
Sat.		at Kentucky				Lexi	ngton, Ky.	4 p.m.	CBS	
		at UCF					ndo, Fla.	5 p.m.	ESPN2	
Janu							,	- 1-		
Sat.		at Rutgers				Pisc	ataway, N.J.	6 p.m.	CBS Sports Networ	k
Thur		MEMPHIS					YUM! CENTE	<u> </u>	ESPN	
Sun.		SMU					YUM! CENTE	<u> </u>	CBS Sports Netwo	ork
Thur		HOUSTON					YUM! CENTE		CBS Sports Netwo	
Sat.	18	at Connecticut				Stor	rs, Conn.	9 p.m.	ESPN	
Wed.	22	at USF				Tam	pa, Fla.	7 p.m.	ESPNU	
Thur	. 30	CINCINNATI				KFC	YUM! CENTE	R 7 p.m.	ESPN or ESPN2	
Febr	uary									
Sat.	1	UCF				KFC	YUM! CENTE	R 9 p.m.	ESPNU	
Wed.	5	at Houston				Hou	ston, Texas	9 p.m.	ESPNU	
Thur.	13	at Temple				Phila	adelphia, Pa.	7 p.m.	ESPN or ESPN2	
Sun.		RUTGERS					YUM! CENTE	<u> </u>	ESPN2	
		USF					YUM! CENTE	<u> </u>	CBS Sports Netwo	ork
Sat.		at Cincinnati					innati, Ohio	Noon	CBS	
Thur	. 27	TEMPLE				KFC	YUM! CENTE	R 9 p.m.	ESPN or ESPN2	
Marc	h									
Sat.		at Memphis					nphis, Tenn.	2 p.m.	CBS	
Wed.		at SMU					as, Texas	7 p.m.	CBS Sports Networ	k
Sat.		CONNECTICUT					YUM! CENTE		CBS	
Wed. Sat.	. 12- 15	at American Champi	onsl	hip			nphis, Tenn. IEx Forum	TBA	ESPN/ESPN2/ESP	NU

⁼ Hall of Fame Tipoff (Louisville, Ky.)

^{*} Hall of Fame Tipoff (Atlantis, Paradise Island, Bahamas)

[^] Billy Minardi Classic (Louisville, Ky.)

2013-14 Louisville Men's Basketball Game-by-Game Team Statistics

Teams College of Charleston LOUISVILLE	FG-FGA 20-48 26-68	Pct .417 .382	3Pt-Att 4-14 4-18	Pct .286 .222	FT-FTA 4-10 14-23	Pct .400 .609	0 10 20	D 28 21	Reb 38 41	PF-D 22-1 14-0	Asst 8 13	T0 21 3	Blk 4 6	StI 0 12	1H 27 29	2H 21 41	0T T0T 48 70
Hofstra	25-55	.455	14-25	.560	5-7	.714	9	26	35	22-0	10	22	1	1	31	38	69
LOUISVILLE	35-68	.515	12-31	.387	15-24	.625	13	21	34	15-0	19	5	3	10	46	51	97
Cornell	19-65	.292	7-28	.250	9-17	.529	16	21	37	24-0	9	19	1	3	14	40	54
LOUISVILLE	36-61	.590	9-21	.429	18-34	.529	12	37	49	19-0	16	10	3	12	53	46	99
Hartford	18-43	.419	4-17	.235	8-14	.571	8	21	29	21-1	7	25	1	5	21	27	48
LOUISVILLE	31-62	.500	7-18	.389	18-26	.692	15	20	35	18-0	17	7	3	16	42	45	87
Fairfield	16-47	.340	5-15	.333	20-30	.667	8	25	33	27-1	6	19	4	7	23	34	57
LOUISVILLE	23-60	.383	2-14	.143	23-31	.742	17	30	47	26-0	9	14	7	11	37	34	71
North Carolina	32-59	.542	3-6	.500	26-38	.684	12	28	40	21-0	18	14	2	4	44	49	93
LOUISVILLE	26-67	.388	11-31	.355	21-25	.840	16	19	35	29-1	8	14	4	5	44	40	84
Southern Mississippi	13-45	.289	2-11	.182	10-13	.769	10	23	33	20-0	7	22	1	7	13	25	38
LOUISVILLE	23-55	.418	12-31	.387	11-22	.500	15	23	38	15-0	16	12	6	9	34	35	69
Missouri Kansas City	23-50	.460	5-17	.294	11-17	.647	4	25	29	16-0	8	20	0	5	27	35	62
LOUISVILLE	33-77	.429	10-31	.323	14-20	.700	22	27	49	16-2	19	9	3	14	43	47	90
Louisiana Lafayette	26-62	.419	9-26	.346	13-20	.650	15	14	29	23-1	13	17	0	4	47	27	74
LOUISVILLE	38-62	.613	4-18	.222	33-40	.825	16	25	41	19-0	15	8	8	9	54	59	113
Western Kentucky	20-55	.364	7-21	.333	14-22	.636	16	19	35	13-0	10	11	2	0	28	35	63
LOUISVILLE	30-59	.508	9-20	.450	10-18	.556	14	25	39	18-0	19	7		5	31	48	79
Missouri State	22-58	.379	4-15	.267	12-20	.600	10	20	30	24-3	6	13	4	5	24	36	60
LOUISVILLE	34-66	.515	6-19	.316	16-30	.533	20	31	51	18-0	14	11	7	5	47	43	90
Florida International	18-54	.333	5-17	.294	15-22	.682	17	21	38	21-0	6	20	3	2	25	31	56
LOUISVILLE	26-54	.481	13-24	.542	20-32	.625	12	22	34	21-0	20	10	6	9	39	46	85



2013-14 Louisville Men's Basketball LOUISVILLE Team Game-by-Game Comparison (as of Dec 21, 2013) All games



Opponent	1st	2nd	Score	Mar	Total FG	FG Pct	3-Pointers	3FG Pct	Free Throws	FT Pct	Rebo	unds	Assist	T/Over	Block	Steal	Fouls
COLLEGE OF CHARLESTON	29/27	41/21	70-48	+22	26-68/20-48	.382/.417	4-18/4-14	.222/.286	14-23/4-10	.609/.400	41/38	+3	13/8	3/21	6/4	12/0	14/22
HOFSTRA	46/31	51/38	97-69	+28	35-68/25-55	.515/.455	12-31/14-25	.387/.560	15-24/5-7	.625/.714	34/35	(1)	19/10	5/22	3/1	10/1	15/22
CORNELL	53/14	46/40	99-54	+45	36-61/19-65	.590/.292	9-21/7-28	.429/.250	18-34/9-17	.529/.529	49/37	+12	16/9	10/19	3/1	12/3	19/24
HARTFORD	42/21	45/27	87-48	+39	31-62/18-43	.500/.419	7-18/4-17	.389/.235	18-26/8-14	.692/.571	35/29	+6	17/7	7/25	3/1	16/5	18/21
FAIRFIELD	37/23	34/34	71-57	+14	23-60/16-47	.383/.340	2-14/5-15	.143/.333	23-31/20-30	.742/.667	47/33	+14	9/6	14/19	7/4	11/7	26/27
NORTH CAROLINA	44/44	40/49	84-93	(9)	26-67/32-59	.388/.542	11-31/3-6	.355/.500	21-25/26-38	.840/.684	35/40	(5)	8/18	14/14	4/2	5/4	29/21
SOUTHERN MISS	34/13	35/25	69-38	+31	23-55/13-45	.418/.289	12-31/2-11	.387/.182	11-22/10-13	.500/.769	38/33	+5	16/7	12/22	6/1	9/7	15/20
MISSOURI-KANSAS CITY	43/27	47/35	90-62	+28	33-77/23-50	.429/.460	10-31/5-17	.323/.294	14-20/11-17	.700/.647	49/29	+20	19/8	9/20	3/0	14/5	16/16
LOUISIANA-LAFAYETTE	54/47	59/27	113-74	+39	38-62/26-62	.613/.419	4-18/9-26	.222/.346	33-40/13-20	.825/.650	41/29	+12	15/13	8/17	8/0	9/4	19/23
WESTERN KENTUCKY	31/28	48/35	79-63	+16	30-59/20-55	.508/.364	9-20/7-21	.450/.333	10-18/14-22	.556/.636	39/35	+4	19/10	7/11	3/2	5/0	18/13
MISSOURI STATE	47/24	43/36	90-60	+30	34-66/22-58	.515/.379	6-19/4-15	.316/.267	16-30/12-20	.533/.600	51/30	+21	14/6	11/13	7/4	5/5	18/24
FIU	39/25	46/31	85-56	+29	26-54/18-54	.481/.333	13-24/5-17	.542/.294	20-32/15-22	.625/.682	34/38	(4)	20/6	10/20	6/3	9/2	21/21

Note: Game totals are displayed in the format TEAM/OPPONENT for each category

2013-14 Louisville Men's Basketball Individual Points-Rebounds-Assists

				00	01	02	03	05	11	12
Opponent	Date	Score		ROZIER,TER	GILL,ANTON	SMITH,RUSS	JONES,CHRI	WARE,KEVIN	HANCOCK,LU	MATHIANG,M
COLLEGE OF CHARLESTO	11/09/13	70-48	W	3-3-1	0-0-1	21-1-5	12-6-5	DNP	DNP	7-10-0
HOFSTRA	11/12/13	97-69	W	5-5-3	0-1-0	30-3-5	20-1-7	DNP	8-3-0	2-4-2
CORNELL	11/15/13	99-54	W	2-0-2	4-4-1	10-2-5	9-1-1	5-2-1	12-4-0	1-2-0
HARTFORD	11/19/13	87-48	W	7-1-0	0-0-0	14-4-2	11-3-4	4-1-1	8-3-4	5-3-0
vs FAIRFIELD	11/23/13	71-57	W	3-4-3	0-0-0	10-7-2	15-4-1	0-0-0	9-0-0	1-0-0
vs NORTH CAROLINA	11/24/13	84-93	L	0-0-0	0-0-0	36-2-2	20-4-1	2-2-1	10-3-2	2-1-1
SOUTHERN MISS	11/29/13	69-38	W	9-1-3	0-1-0	11-1-6	18-3-0	0-0-0	5-1-1	2-7-1
MISSOURI-KANSAS CITY	12/04/13	90-62	W	6-4-1	7-3-0	10-6-11	10-1-2	0-0-0	10-2-1	7-2-1
LOUISIANA-LAFAYETTE	12/07/13	113-74	W	11-4-6	3-1-0	16-3-1	19-2-2	0-0-0	10-2-2	6-6-2
WESTERN KENTUCKY	12/14/13	79-63	W	4-10-0	DNP	14-4-10	DNP	0-0-0	5-0-1	13-5-0
MISSOURI STATE	12/17/13	90-60	W	11-8-1	3-0-0	11-4-8	9-2-1	4-0-0	2-1-1	8-9-0
at FIU	12/21/13	85-56	W	8-0-3	4-1-0	18-1-3	5-2-6	DNP	7-1-2	6-7-0

				15	20	21	22	23	24	44
Opponent	Date	Score		HENDERSON,	BLACKSHEAR	BEHANAN,CH	AGAU,AKOY	LEVITCH,DA	HARRELL,MO	VAN TREESE
COLLEGE OF CHARLESTO	11/09/13	70-48	W	0-0-0	11-6-0	DNP	0-0-0	0-0-0	10-8-1	6-7-0
HOFSTRA	11/12/13	97-69	W	0-3-0	9-3-2	4-1-0	DNP	0-0-0	19-5-0	0-4-0
CORNELL	11/15/13	99-54	W	3-0-2	20-0-0	13-12-0	0-0-0	3-1-0	7-15-3	10-6-1
HARTFORD	11/19/13	87-48	W	0-1-1	5-2-0	11-4-2	DNP	DNP	20-9-3	2-4-0
vs FAIRFIELD	11/23/13	71-57	W	0-0-1	11-5-0	8-5-1	0-0-0	0-0-0	14-12-1	0-6-0
vs NORTH CAROLINA	11/24/13	84-93	L	DNP	0-0-0	7-9-0	DNP	DNP	5-10-1	2-2-0
SOUTHERN MISS	11/29/13	69-38	W	0-0-0	9-5-2	2-5-1	0-2-0	1-0-0	11-9-1	1-3-1
MISSOURI-KANSAS CITY	12/04/13	90-62	W	3-1-1	7-1-2	11-11-0	2-5-0	3-0-0	14-7-0	0-5-0
LOUISIANA-LAFAYETTE	12/07/13	113-74	W	0-1-0	15-5-0	7-3-1	0-0-1	1-2-0	20-8-0	5-4-0
WESTERN KENTUCKY	12/14/13	79-63	W	12-2-4	12-2-0	11-7-2	DNP	DNP	3-4-1	5-4-1
MISSOURI STATE	12/17/13	90-60	W	2-1-0	11-4-1	8-6-1	0-0-0	DNP	17-8-0	4-8-1
at FIU	12/21/13	85-56	W	3-1-0	13-3-0	9-5-4	DNP	DNP	10-5-2	2-5-0

Specialty Stats	Specialty Stats Game-by-Game (UL/Opp)														
Opponent	Date	Paint	Off TO	2nd Chnc	Fast Brk	Bench	Opponent	Date	Paint	Off TO	2nd Chnc	Fast Brk	Bench		
Col. of Charleston	11//9/13	36/18	27/6	11/0	10/0	10/48	Southern Miss	11/30/13	16/22	21/10	11/2	4/2	27/10		
Hofstra	11/12/13	44/16	32/7	17/7	20/2	19/11	Mo. Kansas City	12/4/13	44/24	29/12	22/2	2/6	46/20		
Cornell	11/15/13	52/24	29/8	13/11	19/8	43/27	La. Lafayette	12/7/13	60-34	32/14	27/17	13/2	37/22		
Harford	11/19/13	44/22	26/5	14/8	6/2	35/25	Western Kentucky	12/14/13	36/14	10/7	15/19	6/0	33/20		
Fairfield	11/23/13	40/14	20/16	13/6	7/4	21/29	Missouri State	12/17/13	46/28	15/10	21/13	2/0	32/26		
North Carolina	11/24/13	26/52	13/20	14/12	4/24	21/34	Fla. International	12/21/13	26/24	22/11	11/11	5/4	30/5		

2013-14 Box Scores

Louisville 115, Kentucky Wesleyan 67 (exhibition) Oct. 29, 2013 -- KFC YUM! CENTER

Louisville	Louisville 115													
Player	min	FG	3FG	FT	Reb	Ast	T0	BL	ST	PF	TP			
Blackshear	f 10	1-1	0-0	0-0	3	1	0	1	1	4	2			
Harrell	f 25	9-10	0-0	2-11	7	2	3	2	3	2	20			
Van Treese	c 17	1-1	0-0	2-2	2	0	0	2	0	2	4			
Smith	g 19	4-9	1-4	8-11	2	2	0	0	1	0	17			
Jones	g 24	6-9	2-2	2-7	5	4	3	0	2	3	16			
Rozier	26	5-13	2-5	6-8	9	4	0	0	1	0	18			
Gill	17	4-9	2-4	3-4	4	0	0	0	0	3	13			
Avare	6	1-2	0-1	1-1	3	1	3	0	0	2	3			
Mathiang	25	4-5	0-0	0-0	7	0	1	0	2	2	8			
Henderson	10	0-3	0-3	0-2	- 1	1	0	0	0	1	0			
Agau	13	3-4	0-0	2-4	8	0	3	3	2	3	8			
Levitch	8	0-0	0-0	6-6	0	1	1	0	0	1	6			
Team					0									
Totals	200	38-66	7-19	32-56	51	16	14	8	12	23	115			
Total FG%	1st H:	15-31	48.4%	2nd H	: 23-	35 6	5.7%	Ga	ıme:	57	.6%			
3-Pt. FG%	1st H:	4-11	36.4%	2nd H	: 3-	8 3	7.5%	Ga	ıme:	36	.8%			
F Throw %	1st H:	15-33	45.5%	2nd H	: 17-	23 7	3.9%	Ga	ıme:	57	.1%			

Kentucky	Wes	leyan (67								
Player	min	FG	3FG	FT	Reb	Ast	T0	BL	ST	PF	TP
Langford	f 31	1-10	0-4	3-5	8	2	5	0	2	2	5
Johnson	f 6	1-4	0-0	0-0	1	1	0	0	1	5	2
Dawson	c 19	1-2	0-0	1-1	5	0	2	0	0	5	3
Hayes	g 18	4-11	0-2	4-4	1	1	1	0	1	5	12
Young	g 20	1-4	0-0	0-1	3	2	8	0	1	5	2
Bosley	36	7-14	2-7	5-8	6	0	2	0	0	4	21
Barker	24	1-3	1-2	1-4	1	4	0	0	2	3	4
Shelley	5	0-5	0-4	1-2	0	0	- 1	0	1	1	1
Herzog	3	0-1	0-1	0-0	0	0	0	0	0	2	0
Neel	7	0-3	0-2	1-1	3	0	1	0	0	2	1
Jennings	13	2-3	1-2	0-0	7	0	4	0	0	2	5
Brown Team	18	3-4	0-0	5-6	3	0	0	0	0	5	11
Totals	200	21-64	4-24	21-32	-	10	24	0	8	41	67

Total FG% 1st H: 11-31 35.5% 2nd H: 10-33 30.3% Game: 32.8% 3-Pt. FG% 1st H: 2-10 20.0% 2nd H: 2-14 14.3% Game: 16.7% F Throw % 1st H: 9-13 69.2% 2nd H: 12-19 63.2% Game: 65.6%

Score by Periods 1st 2nd Total Attendance: 20,288 Kentucky Wesleyan 33 24 67 Louisville 49 66 115 Ties: 0 Lead Changes: 0

Louisville 90, Pikeville 61 (exhibition) Nov.6, 2013 -- KFC YUM! CENTER

Louisville 90

Player	min	FG	3FG	FT	Reb	Ast	T0	ΒL	ST	PF	TP
Blackshear	f 15	4-6	0-1	2-2	5	0	1	0	0	5	10
Harrell	f 29	7-8	0-0	4-6	6	0	0	1	1	3	18
Mathiang	c 25	3-4	0-0	3-5	9	1	1	2	1	1	9
Smith	g 28	3-7	0-1	6-7	1	7	3	0	2	0	12
Jones	g 23	9-17	1-5	0-1	6	3	0	0	0	2	19
Rozier	24	3-8	0-3	2-2	5	1	0	0	0	0	8
Gill	9	1-4	1-4	0-0	0	0	1	0	0	2	3
Avare	1	0-1	0-1	0-0	0	0	0	0	0	0	0
Ware	10	1-3	1-2	3-4	4	0	1	0	0	1	6
Henderson	12	2-3	1-2	0-0	1	0	1	0	1	1	5
Agau	4	0-1	0-0	0-0	1	0	0	0	0	0	0
Levitch	1	0-0	0-0	0-0	0	1	0	0	0	0	0
Van Treese	19	0-2	0-0	0-2	6	1	2	0	1	1	0
Team					0						
Totals	200	33-64	4-19	20-29	44	14	10	3	6	16	90
Total FG%	1st H:	17-33	51.5%	2nd H	16-	31 5	1.6%	Ga	ıme:	51	.6%
3-Pt. FG%	1st H:	3-9	33.3%	2nd H	: 1-1	10 1	0.0%	Ga	ıme:	21	.1%
F Throw %	1st H:	8-12	66.7%	2nd H	12-	17 7	0.6%	Ga	ıme:	69	.0%
Pikeville	61										

Player	min	FG	3FG	FT	Reb	Ast	T0	BL	ST	PF	TP
Reed	f 24	3-12	2-4	2-4	5	1	1	0	0	5	10
Cantino	f 31	3-9	0-1	1-5	12	0	1	0	1	4	7
Whitaker	g 29	2-7	1-3	2-2	5	2	4	0	1	0	7
Justice	g 35	0-7	0-3	1-2	3	4	1	0	1	1	1
King	g 32	9-17	2-6	1-3	7	1	6	0	1	4	21
Rakes	1	0-1	0-1	0-0	0	1	0	0	0	0	0
Eneh	7	0-0	0-0	0-0	1	0	0	0	0	1	0
Chapman	4	0-0	0-0	0-0	0	0	0	0	0	0	0
McCoy	1	0-0	0-0	0-0	1	0	0	0	0	0	0
Nunnally	16	4-8	3-6	0-0	2	0	2	0	2	4	11
Richardson	19	1-2	0-0	2-2	3	0	0	0	0	3	4
Cornett	1	0-0	0-0	0-0	0	0	0	0	0	0	0
Team					1		1				
Totals	200	22-63	8-24	9-18	40	9	16	0	6	22	61
Total FG%	1st H:	11-32	34.4%	2nd H	: 11-3	31 3	5.5%	Ga	ıme:	34	.9%
3-Pt. FG%	1st H:	4-8	50.0%	2nd H	: 4-1	16 2	5.0%	Ga	ıme:	33	.3%
F Throw %	1st H:	4-8	50.0%	2nd H	: 5-1	10 5	0.0%	Ga	me:	50	.0%

Score by Periods 1st 2nd Total Attendance: 19,227 Pikeville 30 31 61 Ties: 1 Lead Changes: 0 Louisville 45 45 90

Louisville 70, College of Charleston Nov.9. 2013 -- KFC YUM! CENTER

Louisville 70														
Player	min	FG	3FG	FT	Reb	Ast	T0	BL	ST	PF	TP			
Blackshear	f 37	3-14	1-5	4-4	6	0	0	2	2	2	11			
Harrell	f 33	4-7	0-0	2-6	8	1	0	1	4	2	10			
Van Treese	c 24	3-4	0-0	0-0	7	0	0	2	3	2	6			
Smith	g 31	7-17	1-5	6-6	1	5	2	0	1	2	21			
Jones	g 30	5-13	1-4	1-3	6	5	0	0	2	2	12			
Rozier	17	1-6	1-4	0-0	3	1	1	0	0	3	3			
Gill	3	0-0	0-0	0-2	0	1	0	0	0	0	0			
Mathiang	22	3-7	0-0	1-2	10	0	0	1	0	0	7			
Henderson	1	0-0	0-0	0-0	0	0	0	0	0	0	0			
Agau	1	0-0	0-0	0-0	0	0	0	0	0	0	0			
Levitch	1	0-0	0-0	0-0	0	0	0	0	0	0	0			
Team					0									
Totals	200	26-68	4-18	14-23	41	13	3	6	12	14	70			
Total FG%	1et H	10-20	34 5%	2nd H	. 16-	30 /1	N%	Ga	ma.	- 32	2%			

Total FG% 1st H: 10-29 34.5% 2nd H: 16-39 41.0% Game: 38.2% 3-Pt. FG% 1st H: 2-10 20.0% 2nd H: 2- 8 25.0% Game: 22.2% F Throw% 1st H: 7-12 58.3% 2nd H: 7-11 63.6% Game: 60.9%

College of Charleston

Player	min	FG	3FG	FT	Reb	Ast	T0	BL	ST	PF	TP
Baru	f 25	4-4	0-0	0-0	9	0	0	1	0	3	8
Hall	f 27	3-5	1-1	0-0	4	0	2	0	0	5	7
Chealey	g 24	3-10	0-1	2-3	4	3	7	0	0	4	8
Stitt	g 32	2-9	0-4	2-3	- 1	3	2	0	0	1	6
Barry	g 19	4-9	2-5	0-4	3	1	6	0	0	4	10
Cook	13	1-4	1-2	0-0	0	0	1	0	0	0	3
Thomas	27	2-6	0-1	0-0	5	0	1	0	0	2	4
Johnson, N.	0+	0-0	0-0	0-0	0	0	1	0	0	0	0
Johnson, T.	6	0-0	0-0	0-0	0	1	0	0	0	0	0
O'Donohue	6	0-0	0-0	0-0	- 1	0	1	1	0	1	0
Wishon	21	1-1	0-0	0-0	5	0	0	2	0	2	2
Team					6						
Totals	200	20-48	4-14	4-10	38	8	21	4	0	22	48

Total FG% 1st H: 11-29 37.9% 2nd H: 9-19 47.4% Game: 41.7% 3-Pt. FG% 1st H: 2- 9 22.2% 2nd H: 2- 5 40.0% Game: 28.6% F Throw % 1st H: 3- 4 75.0% 2nd H: 1- 6 16.7% Game: 40.0%

Score by Periods 1st 2nd Total Attendance: 20 938 Coll. of Charleston 27 21 48 Louisville 29 41 70 Ties: 9 Lead Changes: 6 Louisville

Louisville 97, Hofstra 69 Nov.12. 2013 -- KFC YUM! CENTER

Louisville 97

Player	min	FG	3FG	FT I	Reb	Ast	T0	BL	ST	PF	TP
Blackshear	f 23	3-6	3-5	0-0	3	2	0	2	3	1	9
Harrell	f 26	7-9	0-0	5-5	5	0	1	0	0	3	19
Van Treese	c 26	0-0	0-0	0-0	4	0	0	1	0	1	0
Smith	g 25	12-22	5-12	1-1	3	5	1	0	2	3	30
Jones	g 25	7-13	1-4	5-7	1	7	0	0	4	3	20
Rozier	19	2-4	1-3	0-0	5	3	0	0	0	0	5
Gill	8	0-3	0-2	0-0	1	0	1	0	0	0	0
Hancock	15	2-4	2-4	2-3	3	0	0	0	0	2	8
Mathiang	14	0-2	0-0	2-4	4	2	1	0	0	1	2
Henderson	3	0-1	0-1	0-0	3	0	1	0	0	0	0
Behanan	14	2-4	0-0	0-4	1	0	0	0	1	1	4
Levitch Team	2	0-0	0-0	0-0	0	0	0	0	0	0	0
Totals	200	35-68	12-31	15-24	34	19	5	3	10	15	97
Total FG%	1st H:		45.9%	2nd H:							.5%

3-Pt.FG% 1st H: 9-23 39.1% 2nd H: 3- 8 37.5% Game: 38.7% F Throw % 1st H: 3- 7 42.9% 2nd H: 12-17 70.6% Game: 62.5%

Hofstra 69

riayer	1111111	гu	งคน	ГІ	ทยม	ASI	10	DL	ðΙ	ГГ	IF
Allen	f 21	1-2	0-0	0-0	6	0	2	0	0	4	2
Kone	f 18	2-4	0-0	0-0	2	1	1	0	0	3	4
Upshaw	g 30	6-13	3-5	2-2	6	1	1	0	0	1	17
Nesmith	g 40	8-15	5-7	3-5	1	6	5	0	1	3	24
Robinson	g 35	4-10	3-4	0-0	3	1	5	0	0	4	11
Jenkins	27	3-10	3-9	0-0	1	0	2	0	0	3	9
Payen	11	0-0	0-0	0-0	5	1	4	0	0	0	0
Savion	1	0-0	0-0	0-0	0	0	0	0	0	0	0
Nwaukoni	17	1-1	0-0	0-0	9	0	2	1	0	4	2
Team					2						
Totals	200	25-55	14-25	5-7	35	10	22	1	1	22	69
Total FG%	1st H:	11-25	44.0%	2nd H	14-	30 46	5.7%	Ga	me:	45	.5%
3-Pt. FG%	1st H:	4- 8	50.0%	2nd H:	10-	17 58	3.8%	Ga	me:	56	.0%

Score by Periods 1st 2nd Total Attendance: 20,112 31 38 69 46 51 97 Hofstra Ties: 1 Louisville Lead Changes: 1

F Throw % 1st H: 5- 7 71.4% 2nd H: 0- 0 0.0% Game: 71.4%

Louisville 99, Cornell 54 Nov.15. 2013 -- KFC YUM! CENTER

Louisville 99

riayer	1111111	гu	งเน	ГІ	ոեո	ASI	10	DL	δI	ГГ	ıг
Blackshear	f 18	6-7	4-5	4-7	0	0	1	2	1	1	20
Harrell	f 26	3-5	1-1	0-2	15	3	3	0	1	1	7
Van Treese	c 22	4-4	0-0	2-2	6	1	0	0	2	0	10
Smith	g 21	3-8	2-3	2-3	2	5	1	0	3	2	10
Jones	g 22	4-6	0-1	1-2	1	1	1	0	1	2	ç
Rozier	11	1-2	0-1	0-2	0	2	0	0	1	3	2
Gill	9	2-6	0-4	0-0	4	1	0	0	0	1	4
Ware	13	2-4	0-1	1-2	2	1	2	0	0	2	5
Hancock	14	3-6	0-2	6-7	4	0	1	0	0	2	12
Mathiang	11	0-0	0-0	1-4	2	0	0	1	1	2	1
Henderson	5	1-2	1-2	0-0	0	2	0	0	0	2	3
Behanan	17	6-10	0-0	1-3	12	0	1	0	2	1	13
Agau	5	0-0	0-0	0-0	0	0	0	0	0	0	(
Levitch	6	1-1	1-1	0-0	1	0	0	0	0	0	3
Team					0						
Totals	200	36-61	9-21	18-34	49	16	10	3	12	19	99

min EG 3EG ET Roh Act TO RI ST DE TD

Total FG% 1st H: 19-31 61.3% 2nd H: 17-30 56.7% Game: 59.0% 3-Pt. FG% 1st H: 3- 6 50.0% 2nd H: 6-15 40.0% Game: 42.9% FThrow% 1st H: 12-24 50.0% 2nd H: 6-10 60.0% Game: 52.9%

Cornell 54

Player	min	FG	3FG	FT	Reb	Ast	T0	BL	ST	PF	TP
Onuorah	f 18	205	0-0	0-0	2	0	3	0	1	4	4
Tarwater	f 30	3-8	3-5	0-0	5	0	0	0	0	2	9
Cressler	g 27	4-17	0-5	2-2	8	1	3	0	0	3	10
Hatter	g 14	2-6	0-2	0-2	0	0	2	0	0	4	4
Cherry	g 22	0-4	0-2	0-0	4	2	5	0	0	3	0
Smith	7	1-2	0-0	0-0	1	1	1	0	0	0	2
LaMore	6	0-1	0-0	2-2	0	0	- 1	0	0	0	2
Scelfo	17	1-5	1-5	2-4	3	3	0	0	1	3	5
Bunce	8	1-2	0-0	0-0	3	0	0	1	0	0	2
Matthews	19	1-7	1-6	1-2	2	1	2	0	1	1	4
Mischler	7	2-2	2-2	0-0	1	0	0	0	0	1	6
Fallas	6	0-2	0-1	0-1	2	0	- 1	0	0	0	0
Blair	3	0-0	0-0	0-0	0	1	0	0	0	0	0
Tomic	3	0-0	0-0	1-2	2	0	- 1	0	0	2	- 1
Giddens	13	2-4	0-0	1-2	4	0	0	0	0	1	5
Team					0						
Totals	200	19-65	7-28	9-17	37	9	19	1	3	24	54

Total FG% 1st H: 15-32 15.6% 2nd H: 14-33 56.7% Game: 29.2% 3-Pt. FG% 1st H: 2-14 14.3% 2nd H: 5-14 35.7% Game: 25.0% F Throw % 1st H: 2- 7 28.6% 2nd H: 7-10 70.0% Game: 52.9%

Score by Periods 1st 2nd Total Attendance: 19.834 14 40 54 53 46 99 Cornell Louisville Ties: 1 Lead Changes: 0

Louisville 87, Hartford 48 Nov.19. 2013 -- KFC YUM! CENTER

Louisville 87

Player min FG 3FG FT Reb Ast TO BL ST PF													
ı	Player	min	FG	3FG	FT	Reb	Ast	T0	BL	ST	PF	TP	
	Blackshear	f 15	2-4	1-3	0-0	2	0	0	0	2	1	5	
	Harrell	f 26	9-12	0-0	2-4	9	3	1	1	2	2	20	
ı	Van Treese	c 20	1-2	0-0	0-0	4	0	1	1	3	2	2	
	Smith	g 25	6-14	2-6	0-0	4	2	2	0	0	4	14	
ı	Jones	g 23	3-8	1-1	4-4	3	4	1	0	4	2	11	
	Rozier	14	2-6	1-2	2-2	1	0	0	0	0	0	7	
ı	Gill	5	0-1	0-1	0-0	0	0	0	0	1	0	0	
ı	Ware	13	1-4	0-0	2-2	1	1	0	1	2	1	4	
ı	Hancock	20	3-5	2-4	0-0	3	4	0	0	1	3	8	
ı	Mathiang	14	1-2	0-0	3-4	3	0	1	0	0	0	5	
ı	Henderson	6	0-1	0-1	0-0	1	1	0	0	0	1	0	
	Behanan	19	3-3	0-0	5-10	4	2	1	0	1	2	11	
	Team					0							
	Totals	200	31-62	7-18	18-26	35	17	7	3	16	18	87	
	Total FG%	1st H:	15-30	50.0%	2nd H								
ı	3-Pt. FG%	1st H:	4- 9	44.4%	2nd H:	3-	9 3	3.3%	Ga	me:	38	.9%	

Hartford 48

Player min	FG	3FG	FT	Reb	Ast	T0	BL	ST	PF	TP
Nwakamma f 35	7-15	0-2	2-4	6	1	5	0	0	2	16
Faulk f 9	0-1	0-0	0-0	2	0	3	0	0	2	0
Wroe g 30	0-2	0-2	0-0	2	1	5	0	0	4	0
Dyson g 13	0-3	0-1	0-0	3	0	1	0	1	2	0
Moore II g 19	3-6	1-3	0-0	- 1	1	3	0	1	5	7
Cole 16	1-4	1-4	0-0	1	2	3	0	0	0	3
Graham 16	0-0	0-0	0-0	2	0	1	0	0	3	0
Kolo 17	3-6	1-3	5-7	8	1	1	0	1	1	12
Cooper 27	3-5	1-2	1-1	2	1	3	0	2	0	8
Schneck 8	1-1	0-0	0-2	2	0	0	1	0	2	2
Team				0						
Totals 200	18-43	4-17	8-14	29	7	25	1	5	21	48

F Throw % 1st H: 8-12 66.7% 2nd H: 10-14 71.4% Game: 69.2%

Total FG% 1st H: 7-21 33.3% 2nd H: 11-22 50.0% Game: 41.9% 3-Pt. FG% 1st H: 3-11 27.3% 2nd H: 1-2 6 16.7% Game: 23.5% F Throw % 1st H: 4- 5 80.0% 2nd H: 4- 9 44.4% Game: 57.1%

Score by Periods 1st 2nd Total Attendance: 20,226 21 27 48 42 45 87 Hartford Ties: 0 Louisville Lead Channes: 0

2013-14 Box Scores

Louisville 71, Fairfield 57 -- Hall of Fame Tipoff Nov.23, 2013 -- Mohegan Sun, Uncasville, CT

Louisville 71												
Player	min	FG	3FG	FT	Reb	Ast	T0	BL	ST	PF	TP	
Blackshear	f 24	3-9	1-4	4-4	5	0	0	0	1	3	11	
Harrell	f 25	6-13	0-0	2-2	12	1	1	1	1	4	14	
Van Treese	c 22	0-1	0-0	0-0	6	0	2	4	0	1	0	
Smith	g 24	3-9	0-4	4-6	7	2	4	0	1	4	10	
Jones	g 32	6-13	1-3	2-2	4	1	4	0	4	2	15	
Rozier	18	1-7	0-1	1-2	4	3	0	0	1	0	3	
Gill	3	0-0	0-0	0-0	0	0	0	0	0	2	0	
Ware	2	0-0	0-0	0-0	0	0	0	0	1	1	0	
Hancock	16	1-3	0-2	7-7	0	0	1	0	0	4	9	
Mathiang	8	0-0	0-0	1-2	0	0	0	1	0	0	1	
Henderson	1	0-0	0-0	0-0	0	1	0	0	0	1	0	
Behanan	19	3-5	0-0	2-6	5	1	2	1	2	4	8	
Agau	5	0-0	0-0	0-0	0	0	0	0	0	0	0	
Levitch	1	0-0	0-0	0-0	0	0	0	0	0	0	0	
Team					4							
Totals	200	23-60	2-14	23-31	47	9	14	7	11	26	71	
Total FG%	1st H:	10-25	40.0%	2nd H	: 13-	35 3	7.1%	Ga	ıme:	38	.3%	
3-Pt. FG%	1st H:	1- 7	14.3%	2nd H	: 1-	7 1	4.3%	Ga	ime:	14	.3%	

Fairfield !	57										
Player	min	FG	3FG	FT	Reb	Ast	T0	BL	ST	PF	TP
Sidibe	f 19	2-5	0-0	2-2	6	0	1	0	0	3	6
Johnson	f 30	306	0-0	0-1	6	0	2	1	0	3	6
Gilbert, Mar	g 20	3-8	1-3	4-6	4	0	3	0	0	4	11
Rose	g 28	0-1	0-0	5-9	0	1	8	0	3	3	5
Chappell	g 20	0-5	0-1	0-0	0	1	3	0	1	3	0
Jenkins	1	0-0	0-0	0-0	0	1	0	0	0	0	0
Davis	24	2-5	0-2	2-3	1	0	1	0	1	1	6
Barrow	19	3-8	2-4	6-7	2	1	0	0	1	4	14
Johnston	1	0-0	0-0	0-0	0	0	0	0	0	0	0
Smith	13	2-4	2-4	0-0	0	0	0	0	0	1	6
Gilbert, Mal	15	1-2	0-0	0-0	8	2	0	3	0	5	2
Grennan	10	0-2	0-1	1-2	- 1	0	0	0	1	0	1
Team					5		1				

F Throw % 1st H: 16-19 84.2% 2nd H: 7-12 58.3% Game: 74.2%

Score by Periods1st2ndTotalAttendance: 8,113Fairfield233457Ties: 3Louisville373471Lead Changes: 2

North Carolina 93, Louisville 84 Nov. 24, 2013 -- Mohegan Sun, Uncasville, CT Hall of Fame Tipoff Championship

Louisville 84 FT Reb Ast TO BL ST PF TP Player min FG 3FG 0-1 Blackshear f 17 0-1 0-0 0 0 0 0 0 4 0 1-2 Harrell f 25 2-5 0-0 10 3 2 1 5 5 1-1 0 Van Treese c 18 0-0 0-0 2 0 0 Smith g 37 11-24 6-16 8-9 36 g 30 8-18 Jones 4-8 0-0 4 0 20 Rozier 6 0-4 0-2 0-0 Λ Λ Λ 0 Λ Λ 0 0-0 0-0 0 0 0 0 Gill 2 0-0 0 0 0 Ware 6 1-3 0-1 0-0 2 0 Hancock 1-8 1-3 7-8 3 2 0 0 10 Mathiang 13 0-2 0-0 2-2 1 0 0 3 2 Behanan 23 2-3 0-0 3-4 9 0 3 1 1 4 Team 200 26-67 11-31 21-25 35 8 14 4 5 29 84 Totals

Total FG% 1st H: 13-32 40.6% 2nd H: 13-35 37.1% Game: 38.8% 3-Pt. FG% 1st H: 6-12 50.0% 2nd H: 5-19 26.3% Game: 35.5% FThrow % 1st H: 12-15 80.0% 2nd H: 9-10 90.0% Game: 84.0%

NUTUI Ga	ruiiiia	93									
Player	min	FG	3FG	FT	Reb	Ast	T0	BL	ST	PF	TP
Tokoto	f 21	1-5	0-0	2-4	4	1	0	0	0	4	4
James	f 11	2-4	0-0	1-1	6	0	0	0	0	1	5
McAdoo	f 34	3-11	0-0	3-6	2	1	1	0	0	0	9
Britt	g 26	3-9	0-0	3-4	2	5	4	0	0	3	9
Paige	g 36	9-12	3-5	11-11	2	2	4	0	2	4	32
Meeks	24	5-6	0-0	3-7	12	7	1	0	1	2	13
Davis	9	0-1	0-1	0-2	1	0	1	0	0	2	0
Johnson	21	6-7	0-0	1-1	5	1	1	2	1	4	13
Hubert	4	0-0	0-0	2-2	1	0	1	0	0	0	2
Simmons	5	2-2	0-0	0-0	0	0	0	0	0	0	4
Hicks	6	1-2	0-0	0-0	0	1	0	0	0	1	2
Moody	3	0-0	0-0	0-0	0	0	0	0	0	0	0
Team					5						

Totals 200 32-59 3-6 26-38 40 18 14 2 4 21 93

Total FG% 1st H: 15-29 51.7% 2nd H: 17-30 56.7% Game: 54.2% 3-Pt. FG% 1st H: 2-5 40.0% 2nd H: 1-1 100% Game: 50.0% FThrow% 1st H: 12-17 70.6% 2nd H: 14-21 66.7% Game: 68.4%

 Score by Periods
 1st
 2nd
 Total
 Attendance:
 8,173

 North Carolina
 44
 49
 93
 Ties:
 4

 Louisville
 44
 40
 84
 Lead Changes:
 8

Louisville 69, Southern Mississippi 38 Nov. 29, 2013 -- KFC YUM! CENTER

Louisville 69												
Player	min	FG	3FG	FT	Reb	Ast	TO	BL	ST	PF	TP	
Blackshear	f 26	3-8	3-5	0-0	5	2	0	0	2	2	9	
Harrell	f 24	4-8	0-0	3-6	9	1	0	0	1	2	11	
Mathiang	c 22	1-2	0-0	0-2	7	1	0	3	0	2	2	
Rozier	g 19	3-5	3-5	0-0	1	3	1	1	0	2	9	
Smith	g 22	5-8	1-4	0-0	1	6	4	0	4	1	11	
Gill	2	0-0	0-0	0-0	1	0	0	0	0	1	0	
Jones	23	5-10	4-7	4-4	3	0	4	0	1	1	18	
Ware	9	0-1	0-0	0-2	0	0	1	0	0	0	0	
Hancock	14	2-9	1-8	0-0	1	1	1	0	0	1	5	
Henderson	4	0-1	0-1	0-0	0	0	0	0	1	0	0	
Behanan	18	0-2	0-0	2-4	5	1	0	0	0	1	2	
Agau	4	0-0	0-0	0-0	2	0	1	2	0	0	0	
Levitch	1	0-1	0-1	1-2	0	0	0	0	0	0	1	
Van Treese	12	0-0	0-0	1-2	3	1	0	0	0	2	1	
Team					0							
Totals	200	23-55	12-31	11-22	38	16	12	6	9	15	69	
Total FG%	1st H:	12-29	41.4%	2nd H:	11-2	26 42	.3%	Ga	ıme:	41	.8%	
3-Pt. FG%	1st H:	7-17	41.2%	2nd H:	5-	14 35	.7%	Ga	ıme:	38	.7%	
F Throw %	1st H:	3- 6	50.0%	2nd H:	8-	16 50	1.0%	Ga	ıme:	50	.0%	
Southern	Miss	issipp	i 38									
Dlaver	min	EC	3EC	FT	Roh	Λet	TΠ	RI	ст	DE	TD	

Southern	Mis	sissip	pi 38								
Player	mii	1 FG	3FG	FT	Reb	Ast	T0	BL	ST	PF	TP
Boardinghan	n f 18	3 1-4	0-0	1-1	1	1	4	1	1	4	3
Brown	f 29	1-8	1-2	2-2	7	2	5	0	0	3	5
Watson	g 3	2 2-4	0-2	0-0	5	2	3	0	3	3	4
Brooks	g 3	5 2-7	1-5	2-2	3	1	2	0	1	1	7
Craig	g 2	3-6	0-0	3-3	4	1	3	0	0	4	9
Bingaya	10	1-3	0-0	0-0	1	0	0	0	0	0	2
Houston	12	2 0-3	0-0	2-4	3	0	0	0	0	1	2
Armelin		0-1	0-1	0-0	0	0	1	0	0	0	0
Carey	7	7 2-3	0-0	0-0	0	0	2	0	0	0	4
Chapman		I 0-1	0-1	0-1	0	0	0	0	0	1	0
Eason	2	1-4	0-0	0-0	5	0	1	0	2	3	2
Ifeanyichukv	vu ·	I 0-1	0-0	0-0	2	0	0	0	0	0	0
Team					2		1				
Totals	200	13-45	2-11	10-13	33	7	22	1	7	20	38

 Iotals
 200
 13-45
 2-11
 10-13
 33
 7
 22
 1
 7
 20
 38

 Total FG%
 1st H:
 4-17
 23.5%
 2nd H:
 9-28
 32.1%
 Game:
 28.9%

 3-Pt. FG%
 1st H:
 1 5 20.0%
 2nd H:
 1 6 16.7%
 Game:
 18.2%

 F Throw
 1st H:
 4 5 80.0%
 2nd H:
 6 8 75.0%
 Game:
 76.9%

 Score by Periods
 1st
 2nd
 Total
 Attendance: 21,416

 Southern Miss
 13
 25
 38
 Ties: 0

 Louisville
 34
 35
 69
 Lead Changes: 0

Louisville 90, Missouri Kansas City 62 Dec. 4, 2013 -- KFC YUM! CENTER

Louisville 90

Player	min	FG	3FG	FT	Reb	Ast	TO	BL	ST	PF	TP
Blackshear	f 14	1-7	1-4	4-4	1	2	0	0	0	0	7
Harrell	f 20	7-11	0-0	0-0	7	0	1	0	2	1	14
Mathiang	c 19	3-5	0-0	1-3	2	1	1	1	0	0	7
Rozier	g 15	2-7	1-3	1-2	4	1	0	0	0	0	6
Jones	g 24	4-7	2-3	0-0	1	2	0	0	1	2	10
Gill	12	3-5	1-3	0-0	3	0	1	0	0	5	7
Smith	23	3-7	1-4	3-5	6	11	1	0	3	3	10
Ware	4	0-1	0-0	0-0	0	0	0	0	0	0	0
Hancock	15	2-11	2-9	4-4	2	1	1	0	2	0	10
Henderson	7	1-4	1-3	0-0	1	1	0	0	2	0	3
Behanan	19	5-8	0-0	1-2	11	0	2	1	2	0	11
Agau	9	1-1	0-0	0-0	5	0	0	1	0	0	2
Levitch	6	1-3	1-2	0-0	0	0	1	0	1	0	3
Van Treese	13	0-0	0-0	0-0	5	0	1	0	1	5	0
Team					1						
Totals	200	33-77	10-31	14-20	49	19	9	3	14	16	90
Total FG%	1st H:	15-39	38.5%	2nd H	: 18-3	38 47	7.4%	Ga	me:	42	9%

Total FG% 1st H: 15-39 38.5% 2nd H: 18-38 47.4% Game: 42.9% 3-Pt. FG% 1st H: 6-17 35.3% 2nd H: 4-14 28.6% Game: 32.3% F Throw% 1st H: 7- 9 77.8% 2nd H: 7-11 63.6% Game: 70.0%

Missouri Kansas City 62

Player	min	FG	3FG	FT	Reb	Ast	T0	BL	ST	PF	TP
Kirksey	f 28	5-8	1-3	3-4	7	0	5	0	3	4	14
Hall	f 31	2-5	0-1	4-7	9	1	3	0	0	4	8
Chatmon	c 20	2-4	0-1	0-0	4	1	1	0	0	3	4
Washington	ı g 14	1-1	0-0	0-0	0	1	0	0	0	0	2
Harrison	g 30	5-11	1-3	3-4	2	1	4	0	0	1	14
Burke	7	1-2	0-1	0-0	0	0	1	0	0	0	2
Bledsoe	15	1-4	0-2	0-0	2	2	0	0	1	0	2
Williams	16	3-6	2-4	0-0	0	1	1	0	0	1	8
Levingston	3	0-0	0-0	0-0	0	1	0	0	1	1	0
Johnson	10	2-4	1-2	1-2	2	0	3	0	0	1	6
Brown	3	0-1	0-0	0-0	1	0	0	0	0	0	0
Kreuer	23	1-4	0-0	0-0	2	0	2	0	0	1	2
Team					0						
Totals	200	23-50	5-17	11-17	29	8	20	0	5	16	62
T-4-1 FO0/	4-4-11.	44.04	45 00/	0-411	40	00 44	2 00/	0-		40	00/

Total FG% 1st H: 11-24 45.8% 2nd H: 12-26 46.2% Game: 46.0% 3-Pt. FG% 1st H: 0- 5 0.0% 2nd H: 5-12 41.7% Game: 29.4% F Throw % 1st H: 5- 8 62.5% 2nd H: 6- 9 66.7% Game: 64.7%

 Score by Periods
 1st
 2nd
 Total
 Attendance:
 20,269

 Missouri Kansas City
 27
 35
 62
 Ties:
 0

 Louisville
 43
 47
 90
 Lead Changes:
 0

Louisville 113, Louisiana Lafayette 74 Dec. 7. 2013 -- KFC YUM! CENTER

500 , 2				. 0		•					
Louisville											
Player	min	FG	3FG	FT		Ast					TP
Blackshear	f 20	2-6	2-4	9-10	5	0	1	0	4	3	15
Harrell	f 21	9-10	0-0	2-3	8	0	1	2	1	0	20
Mathiang	c 21	1-1	0-0	4-5	6	2	1	4	0	4	6
Smith	g 22	6-11	0-3	4-4	3	1	2	0	3	2	16
Jones	g 23	8-16	1-5	2-3	2	2	2	0	0	3	19
Rozier	23	5-6	1-2	0-0	4	6	0	0	0	1	11
Gill	5	0-0	0-0	3-4	1	0	0	0	0	0	3
Ware	1	0-0	0-0	0-0	0	0	0	0	0	0	0
Hancock	20	2-5	0-3	6-6	2	2	1	2	1	2	10
Henderson	6	0-1	0-1	0-0	1	0	0	0	0	0	0
Behanan	15	3-3	0-0	1-1	3	1	0	0	0	1	7
Agau	6	0-0	0-0	0-0	0	1	0	0	0	1	0
Levitch	3	0-0	0-0	1-2	2	0	0	0	0	0	1
Van Treese	14	2-3	0-0	1-2	4	0	0	0	0	2	5
Team					0						
Totals	200	38-62	4-18	33-40	41	15	8	8	9	19	113
Total FG%	1st H:	20-28	71.4%	2nd H	: 18-	34 5	2.9%	Ga	ıme:	61	.3%
3-Pt. FG%	1st H:	2- 7	28.6%	2nd H	: 2-	11 18	8.2%	Ga	ıme:	22	.2%
F Throw %	1st H:	12-16	75.0%	2nd H	: 21-	24 8	7.5%	Ga	me:	82	.5%
Louisiana	ı Lafa	yette	74								
Player	min	FG	3FG	FT	Reb	Ast	T0	BL	ST	PF	TP
Long	f 29	11-19	2-5	1-2	5	0	3	0	0	5	25
Moore	f 14	0-2	0-0	2-4	5	0	4	0	1	3	2
Payton	g 35	3-11	0-2	6-10	5	10	5	0	2	3	12
Wronkoski	g 34	4-6	2-4	0-0	2	1	1	0	0	1	10

g 20 0 Brown 1-2 0-0 0 0 Kamber 3 0-1 0-1 0-0 0 0 0 0 0 2 Rimmer 21 0-3 0-0 0-0 2 n 4 n Shepherd 29 5-10 4-8 4-4 Λ 0 0 18 Register 4 0-4 0-4 0-0 1 Λ Λ 0 0 1 Λ 0-0 0-0 0-0 0 0 0 0 0 Kande 5 0 0-0 Davenport 6 2-4 0-0 2 0 1 0 0 1 Team 200 26-62 9-26 13-20 29 13 17 0 4 23 74 Totals

Total FG% 1st H: 19-31 61.3% 2nd H: 7-31 22.6% Game: 41.9% 3-Pt. FG% 1st H: 7-10 70.0% 2nd H: 2-16 12.5% Game: 34.6% F Throw % 1st H: 2-3 66.7% 2nd H: 11-17 64.7% Game: 65.0%

Score by Periods1st2ndTotalAttendance:20,141Louisiana Lafayette472774Ties:4Louisville5459113Lead Changes:6

Louisville 79, Western Kentucky 63 Dec. 14, 2013 -- KFC YUM! CENTER

Louisville 79 Player FG FT Reb Ast TO BL ST PF TP min 3FG Blackshear f 23 4-8 2-4 2-2 2 0 0 1 2 0 12 Harrell f 18 1-3 0-0 1-2 0 0 3 3 3 Mathiang 0-0 3-4 c 23 5-5 0 1 1 0 13 g 25 Rozier 2-0 0-4 0-0 10 0 0 0 1 g 34 Smith 6-16 2-5 0-2 4 0 10 0-0 Ware 0+ 0-0 0-0 0 0 0 Hancock 17 1-3 1-1 0 0 0 Henderson 22 4-6 4-6 0-0 2 4 0 n 3 12 Behanan 24 5-6 0-0 1-5 7 2 0 0 2 11 Van Treese 14 2-3 0-0 1-1 1 0 1 0 0 5 Team 200 30-59 9-20 10-18 39 19 7 3 5 18 79 Totals

Total FG% 1st H: 12-33 36.4% 2nd H: 18-26 69.2% Game: 50.8% 3-Pt. FG% 1st H: 3-12 25.0% 2nd H: 6- 8 75.0% Game: 45.0% FThrow % 1st H: 4- 9 44.4% 2nd H: 6- 9 66.7% Game: 55.6%

FT D-1 A-1 TO DI OT DE TD

Western Kentucky 63

Player	IIIII	n ru	3FG	ы	Ren	ASI	ΙU	ВL	δı	PF	IP
Adeoye	f 18	3 0-1	0-0	2-2	7	1	2	0	0	1	2
Fant	f 33	3 3-7	0-0	1-4	6	1	2	2	0	2	7
Jackson	g 2	8 2-13	1-4	1-4	1	2	2	0	0	1	6
Harris	g 1	8 1-2	0-1	2-2	4	1	1	0	0	1	4
Price	g 3	0 8-16	4-7	2-2	2	0	2	0	0	1	22
Hulsey	14	4 0-0	0-0	1-2	6	2	1	0	0	1	1
Dickerson	13	2 0-0	0-0	0-0	2	1	0	0	0	1	0
Rostov	2	4 2-6	0-1	5-6	4	1	1	0	0	3	9
Harrison-Do	ocks2	23 4-10	2-8	0-0	1	1	0	0	0	2	10
Team					2						*2
Totals	20	0 20-55	7-21	14-22	35	10	11	2	0	13	63

Total FG% 1st H: 9-24 37.5% 2nd H: 11-31 35.5% Game: 36.4% 3-Pt. FG% 1st H: 2- 7 28.6% 2nd H: 5-14 35.7% Game: 33.3% F Throw % 1st H: 8-12 66.7% 2nd H: 6-10 60.0% Game: 63.6%

 * - points scored by the other team (wrong basket)

Score by Periods1st2ndTotalAttendance:22,027Western Kentucky283563Ties:4Louisville314879Lead Changes:8

2013-14 Box Scores

Louisville 90, Missouri State 60 Dec. 17, 2013 -- KFC YUM! CENTER

Lo	uis	vill	е	90	

Player min FG 3FG FT Reb Ast TO BL ST PF TP 2 0 0 3 11 2 2 0 1 17 0 2 0 2 8 Blackshear f 15 4-9 3-6 0-0 4 1 Harrell f 26 6-7 0-0 5-11 8 4-6 0-0 9 0 Mathiang c 20 0-0 Rozier g 24 4-8 1-3 2-3 9 11 Smith g 26 4-11 0-3 3-6 8 0 2 Gill 1-1 1-1 0-2 0 Jones 19 3-9 1-3 0 Ware 2-3 0-0 0-0 0 0 0 0 Hancock 22 1-4 0-2 0-0 0 0 6 17 1 0 1 2 Henderson 0-1 0-1 2-2 0 0 3-4 0-0 2-4 8 Behanan 6 1 0 0-0 n 0 0 0 0 6 0-0 0-0 n n Anau Van Treese 11 2-3 0-0 0-0 1 0 0 3 8 1 Team 200 34-66 6-19 16-30 51 14 11 7 5 18 90 Totals

Total FG% 1st H: 18-33 54.5% 2nd H: 16-33 48.5% Game: 51.5% 3-Pt. FG% 1st H: 3- 9 33.3% 2nd H: 3-10 30.0% Game: 31.6% F Throw % 1st H: 8-15 53.3% 2nd H: 8-15 53.3% Game: 53.3%

Missouri State 60

Player min FG 3FG FT Reb Ast TO BL ST PF TP f 23 5-10 6 Addo f 11 1-2 0-0 1-2 3 0 0 0 0 5 McCullough c 18 2-2 0-0 0-1 0 0 2 0 Ruder g 25 2-6 1-5 0-0 6 0 0 Marshall 2-7 1-3 3-3 0 0 g 24 0 1-3 Pickens 0-0 2-3 2 n 2 14 2 0 Simpson 0-1 0-0 0-0 0 4 Mvouika 12 2-4 0-0 0-3 2-5 0-1 0-0 0 0 Thomas Thurman 12 2-5 0-1 0-0 0 0 Williams 15 1-5 1-2 0-0 0 Scheer 4 1-1 1-1 0-0 0 0 0 0 0 0 3 Marshall 4 0-1 0-0 0-0 0 0 0 0 0 2-2 n 0 Kirk 16 1-6 0-0 3 0 0 5 Team 200 22-58 4-15 12-20 30 6 13 4 5 24 60 Totals

Total FG% 1st H: 9-26 34.6% 2nd H: 13-32 40.6% Game: 37.9% 3-Pt. FG% 1st H: 1-5 20.0% 2nd H: 3-10 30.0% Game: 26.7% F Throw % 1st H: 5-7 71.4% 2nd H: 7-13 53.8% Game: 60.0%

Score by Periods1st2ndTotalAttendance:21,335Missouri State243660Ties:2Louisville474390Lead Changes:3

OVERALL

11-1

0-0

11-1

Louisville 85, FIU 56 Dec. 21, 2013 -- Miami, Fla.

Louisville 85

Player	min	FG	3FG	FT	Reb	Ast	10	ВL	ST	PF	ΤP
Blackshear	f 18	3-9	3-7	4-4	3	0	1	0	0	2	13
Harrell	f 26	4-7	0-0	2-4	5	2	2	2	0	1	10
Mathiang	c 23	2-4	0-0	2-5	7	0	0	2	0	3	6
Rozier	g 18	2-5	2-3	2-2	0	3	0	0	1	2	8
Smith	g 32	6-12	4-7	2-3	1	3	3	0	0	1	18
Gill	7	1-1	1-1	1-2	1	0	0	0	0	1	4
Jones	29	1-6	1-3	2-4	2	6	0	0	5	3	5
Hancock	13	2-3	1-2	2-4	1	2	1	0	1	4	7
Henderson	4	1-1	1-1	0-0	1	0	0	0	0	0	3
Behanan	18	3-4	0-0	3-4	5	4	2	0	1	2	9
Van Treese	12	1-2	0-0	0-0	5	0	0	2	1	2	2
Team					3		1				
Totals	200	26-54	13-24	20-32	34	20	10	6	q	21	85

Total FG% 1st H: 12-26 46.2% 2nd H: 14-28 50.0% Game: 48.1% 3-Pt. FG% 1st H: 5-11 45.5% 2nd H: 8-13 61.5% Game: 54.2% F Throw % 1st H: 10-14 71.4% 2nd H: 10-18 55.6% Game: 62.5%

FIU 56

HOME

9-0

0-0

9-0

Player	min	FG	3FG	FT	Reb	Ast	T0	BL	ST	PF	TP
Frink	f 27	3-7	1-2	3-4	5	0	1	1	0	3	10
Murphy	f 34	6-8	0-0	4-4	5	1	1	0	1	4	16
Buckles	f 32	4-17	1-4	4-4	9	1	4	1	0	4	13
Mavin	g 35	2-10	2-5	1-6	4	2	6	1	0	4	7
Boswell	g 27	1-4	0-2	3-3	2	2	5	0	0	4	5
Williams	22	1-5	0-1	0-1	7	0	0	0	1	1	2
Porcher	12	1-2	1-2	0-0	0	0	0	0	0	0	3
Jurkovic	11	0-1	0-1	0-0	1	0	2	0	0	1	0
Team					5		1				
Totals	200	18-54	5-17	15-22	38	6	20	3	2	21	56

Total FG% 1st H: 8-26 30.8% 2nd H: 10-28 35.7% Game: 33.3% 3-Pt. FG% 1st H: 4-8 50.0% 2nd H: 1- 9 11.1% Game: 29.4% F Throw % 1st H: 5-12 41.7% 2nd H: 10-10 100% Game: 68.2%

 Score by Periods
 1st
 2nd
 Total
 Attendance: 3,361

 FIU
 25
 31
 56
 Ties: 1

 Louisville
 39
 46
 85
 Lead Changes: 0



RECORD:

ALL GAMES

CONFERENCE

NON-CONFERENCE

2013-14 Louisville Men's Basketball LOUISVILLE Extended Season Box Score (as of Dec 21, 2013) All games

NEUTRAL

1-1

0-0

1-1

AWAY

1-0

0-0

1-0



					Total		3-Poin	t	F-Thro	w		Rebo	ınds													
##	Player	gp-gs	min	avg	fg-fga	fg%	3fg-fga	3fg%	ft-fta	ft%	off	def	tot	avg	pf	dq	а	a/g	to	to/g	a/to	blk	blk/g	stl stl/g	pts	avg
02	SMITH, Russ	12-11	322	26.8	72-159	.453	24-72	.333	33-45	.733	9	29	38	3.2	29	0	60	5.00	29	2.42	2.07	1	0.08	20 1.67	201	16.8
03	JONES, Chris	11-8	280	25.5	54-119	.454	17-42	.405	23-31	.742	8	21	29	2.6	24	0	30	2.73	14	1.27	2.14	1	0.09	23 2.09	148	13.5
24	HARRELL, Montrezl	12-12	296	24.7	62-97	.639	1-1	1.000	25-47	.532	41	59	100	8.3	25	1	13	1.08	15	1.25	0.87	11	0.92	14 1.17	150	12.5
20	BLACKSHEAR, Wayne	12-12	250	20.8	34-88	.386	24-53	.453	31-35	.886	6	30	36	3.0	22	0	7	0.58	5	0.42	1.40	7	0.58	17 1.42	123	10.3
21	BEHANAN, Chane	11-0	203	18.5	35-52	.673	0-0	.000	21-47	.447	34	34	68	6.2	20	0	12	1.09	13	1.18	0.92	3	0.27	11 1.00	91	8.3
11	HANCOCK, Luke	11-0	189	17.2	20-61	.328	10-40	.250	36-41	.878	8	12	20	1.8	25	0	14	1.27	8	0.73	1.75	3	0.27	6 0.55	86	7.8
00	ROZIER, Terry	12-5	209	17.4	25-69	.362	11-33	.333	8-13	.615	6	34	40	3.3	13	0	23	1.92	3	0.25	7.67	2	0.17	5 0.42	69	5.8
12	MATHIANG, Mangok	12-6	210	17.5	20-34	.588	0-0	.000	20-37	.541	34	22	56	4.7	20	0	7	0.58	6	0.50	1.17	16	1.33	1 0.08	60	5.0
44	VAN TREESE, Stephan	12-6	208	17.3	16-23	.696	0-0	.000	5-7	.714	30	28	58	4.8	24	1	4	0.33	5	0.42	0.80	11	0.92	10 0.83	37	3.1
15	HENDERSON, Tim	11-0	65	5.9	7-18	.389	7-17	.412	2-2	1.000	3	7	10	0.9	7	0	9	0.82	1	0.09	9.00	0	0.00	5 0.45	23	2.1
01	GILL, Anton	11-0	59	5.4	7-17	.412	3-12	.250	4-10	.400	2	9	11	1.0	10	1	2	0.18	2	0.18	1.00	0	0.00	1 0.09	21	1.9
05	WARE, Kevin	9-0	53	5.9	6-16	.375	0-2	.000	3-6	.500	1	4	5	0.6	7	0	3	0.33	6	0.67	0.50	1	0.11	3 0.33	15	1.7
23	LEVITCH, David	7-0	20	2.9	2-5	.400	2-4	.500	2-4	.500	0	3	3	0.4	1	0	0	0.00	1	0.14	0.00	0	0.00	1 0.14	8	1.1
22	AGAU, Akoy	7-0	36	5.1	1-1	1.000	0-0	.000	0-0	.000	2	5	7	1.0	1	0	1	0.14	1	0.14	1.00	3	0.43	0 0.00	2	0.3
	Total	12	2400		361-759	.476	99-276	.359	213-325	.655	192	301	493	41.1	228	3	185	15.42	110	9.17	1.68	59	4.92	117 9.75	1034	86.2
	Opponents	12	2400		252-641	.393	69-212	.325	147-230	.639	135	271	406	33.8	254	-	108	9.00	223	18.58	0.48	23	1.92	43 3.58	722	60.2

2013-14 Louisville Men's Basketball Miscellaneous Statistics

Louisville's Record When the Cardinals
Lead at halftime 11-0
Trail at halftime 0-0
Are tied at halftime 0-1
Shoot better from the field than opponent 9-0
Shoot worse from the field than opponent 2-1
Shoot 50 percent or better from the field 6-0
Shoot below 50 percent from the field 5-1
Opp. shoots 50 pct. or better from the field 0-1
Opp. shoots below 50 pct. from the field 11-0
Make 7 or fewer three-point goals 5-0
Make more than 7 three-point goals 6-1
Attempt 20 or fewer three-point goals 6-0
Attempt more than 20 three-point goals 5-1
Shoot more free throws than their opp 10-0
Opponent shoots more free throws 1-1
Outrebound their opponent 9-0
Are outrebounded by their opponent 2-1
Bench outscores the opponent bench 10-0
Opponent bench outscores their bench 1-1
Commit fewer turnovers than their opp 11-0
Commit more turnovers than their opp 0-0
Commit same number of turnover as opp 0-1
Commit 15 or fewer turnovers
Commit more than 15 turnovers
Lead with 5:00 Remaining
Trail with 5:00 Remaining
Tied with 5:00 Remaining
1-3 point margins 0-0
4-5 point margins 0-0
6-10 point margins 0-1
11-19 point margins
20 or more point margins
Overtime games
Vs. Top 25 teams 0-1
Home games
Away games
Neutral games
Score 59 or fewer points 0-0
Score 60-69 points
Score 70-79 points
Score 80-89 points
Score 90 or more points 5-0
Allow 59 or fewer points
Allow 60-69 points 4-0
Allow 70-79 points 1-0
Allow 80 or more points 0-1
Double-Doubles
Behanan2 Smith
Harrell1
Points Off Turnovers
Louisville276 Opponents 126
Bench Scoring
Louisville 354 (29.5) Opp 238 (19.8)
, , .,
Rebounding Advantage
Louisville 9 Opponents 3
• •
Attendance
Home 186,298 (20,700 avg.)
Away 3,361 (3,361 avg.)
Neutral 16,286 (8,143 avg.)
Total 205,945 (17,162 avg.)

isketdali ivii	S
Double-Figure Scoring Games Smith	9 7 4 1 1
Games Leading UL in Scoring Smith	1
Games Leading UL in Rebounding Harrell Mathiang Rozier Behanan	3
Games Leading UL in Assists Smith	1 2
Scored Louisville's First Points Who Smith	 1 2 2 1
Jumper2 Layup2 Three-pointer3 Free Throw	4 3
Dunks 55 Harrell 27 Behanan 15 Mathiang 2 Van Treese 2 Blackshear 2 Smith 2	7 5 4 4 2

	rille nents		(Harrell 4, Ma	athiang 3)		
Орроі	ienis	5					
	ng Lineups						
W-L	Forward	Forward	Center	Guard			
5-1	Blackshear		Van Treese	Jones	Smith		
4-0	Blackshear		Mathiang	Rozier	Smith		
1-0	Blackshear		Mathiang	Jones	Rozie		
1-0	Blackshear	Harrell	Mathiang	Jones	Smith		
Scorir	ng Summary						
		1st Half	2nd Half	ОТ То	otal		
Louisv		499	535	10	34		
Oppor	nents	324	398	7	'22		
l eads	and Deficits						
	Siggest Halftim	e Lead	39 vs. Corr	nell (11/15	5)		
	siggest Halftim						
	liggest Halftim		(/-		(
	come		0				
	Siggest 2nd Ha			vs. Corne	ell (11/15		
UL's Biggest 2nd Half Lead Blown . 4 (48-44) vs. North Carolina (11/24) UL's Biggest 2nd Half Deficit 16 (67-83) vs. North Carolina (11/24)							
	siggest 2nd Ha		()		(
	come		0				
UL's E	iggest Overall	Lead	40 (60-20)	ve Corne	AII /11/15		
UL's Biggest Overall Lead							
UL's E					eli (11/13		
UL's E			11 three tin	nes			
		lown	11 three tin latest: (23-12	nes 2) vs. La. La	fayette (12/		
UL's B	Siggest Lead B	Deficit	11 three tin latest: (23-12 16 (67-83)	nes 2) vs. La. La vs. North Ca	fayette (12/ arolina (11/2		
UL's B	siggest Lead B	Deficit	11 three tin latest: (23-12 16 (67-83)	nes 2) vs. La. La vs. North Ca	fayette (12/ arolina (11/2		
UL's E UL's E Home	Siggest Lead B Siggest Overall Siggest Deficit	Deficit Overcome	11 three tin latest: (23-12 16 (67-83) 5 (9-4) vs.	nes 2) vs. La. La vs. North Ca Fairfield (*	fayette (12/ arolina (11/2		
UL's B UL's B Home Halftin	Siggest Lead B Siggest Overall Siggest Deficit , Road and Hane Leads	Deficit Overcome alf Statistics	11 three tin latest: (23-12 16 (67-83) 5 (9-4) vs.	nes 2) vs. La. La vs. North Ca Fairfield (* Tied 1	fayette (12/ arolina (11/2		
UL's B UL's B Home Halftin FG% i	Siggest Lead B Siggest Overall Siggest Deficit , Road and Ha ne Leads n KFC Yum! C	Deficit Overcome alf Statistics	11 three tin latest: (23-12 16 (67-83) 5 (9-4) vs. L 11, Opp 0, 195 (286-578)	nes 2) vs. La. La vs. North Ca Fairfield (* Tied 1	fayette (12/ arolina (11/2		
UL's E UL's E Home Halftin FG% i	Siggest Lead B Siggest Overall Siggest Deficit , Road and Ha ne Leads n KFC Yum! C Away from Hor	Deficit Overcome alf Statistics	11 three tin latest: (23-12 16 (67-83) 5 (9-4) vs. L 11, Opp 0, 195 (286-578) 114 (75-181)	nes 2) vs. La. La vs. North Ca Fairfield (* Tied 1	fayette (12/ arolina (11/2		
UL's B UL's B Home Halftin FG% I 3 Pt F	Siggest Lead B Siggest Overall Siggest Deficit Frank Properties Frank Prop	Deficit Overcome alf Statistics	11 three tin latest: (23-12 16 (67-83) 5 (9-4) vs. L 11, Opp 0, 195 (286-578) 114 (75-181) 135 (73-207)	nes 2) vs. La. La vs. North Ca Fairfield (* Tied 1	fayette (12/		
UL's E UL's E Home Halftin FG% I 3 Pt F6	Siggest Lead B Siggest Overall Siggest Deficit Frank Properties of the Amade Amay From Hor Gw in KFC Yum Hor Gw in KFC Yum Gw Away from	Deficit Overcome alf Statistics	11 three tin latest: (23-12 16 (67-83) 5 (9-4) vs. L 11, Opp 0, 195 (286-578) 114 (75-181) 1353 (73-207) 1377 (26-69)	nes 2) vs. La. La vs. North Ca Fairfield (* Tied 1	fayette (12/		
UL's E UL's E Home Halftin FG% I 3 Pt F 3 Pt F 5 T% ii	Siggest Lead B Siggest Overall Siggest Deficit Frank Pand And Hand The Leads In KFC Yum! C Away from Hor G% in KFC Yum! C G% Away from The KFC Yum! C	Deficit Overcome alf Statistics	11 three tin latest: (23-12 16 (67-83) 5 (9-4) vs. L 11, Opp 0, 195 (286-578) 14 (75-181) 153 (73-207) 1677 (26-69) 1629 (149-237)	nes 2) vs. La. La vs. North Ca Fairfield (* Tied 1	fayette (12/		
UL's B Home Halftin FG% i FG% i 3 Pt F 3 Pt F 5 T% ii FT% i	Siggest Lead B Siggest Overall Siggest Deficit of Road and Hand Leads In KFC Yum! C Away from Hor G% in KFC Yum! C Away from Hor Naway from Hor	Deficit Overcome alf Statistics	11 three tin latest: (23-12 16 (67-83) 5 (9-4) vs. L 11, Opp 0, 195 (286-578) 14 (75-181) 153 (73-207) 1677 (26-69) 1629 (149-237)	nes 2) vs. La. La vs. North Ca Fairfield (* Tied 1	fayette (12/		
UL's B Home Halftin FG% i FG% i 3 Pt Fo 3 Pt Fo FT% in FT% A	siggest Lead B siggest Overall siggest Deficit , Road and Ha ne Leads n KFC Yum! C Away from Hor G% in KFC Yu G% Away from n KFC Yum! C Away from Hor g Average	Deficit	11 three tin latest: (23-12 16 (67-83) 5 (9-4) vs. L 11, Opp 0, 195 (286-578) 114 (75-181) 135 (73-207) 137 (26-69) 149-237) 136 (64-87)	nes 2) vs. La. La vs. North Ca Fairfield (* Tied 1	fayette (12/		
UL's B Home Halftin FG% 1 3 Pt F 3 Pt F 5 T % in FT% 1 Scorin in KF	siggest Lead B siggest Overall siggest Deficit Away from Hor G% in KFC Yum! C Way from Hor KFC Yum! C Way from Hor May from! C May from! Cente	Deficit	11 three tin latest: (23-12 16 (67-83) 5 (9-4) vs. L 11, Opp 0, 195 (286-578) 14 (75-181) 153 (73-207) 177 (26-69) 177 (26-69) 173 (64-87) 18.2 (794 pts.)	nes 2) vs. La. La vs. North Ca Fairfield (* Tied 1	fayette (12/		
UL's B Home Halftin FG% I 3 Pt Fo 3 Pt Fo FT% II FT% I Scorin in KF Scorin	siggest Lead B siggest Overall siggest Deficit Fraction Road and Hare Leads Fraction KFC Yum! Company from KFC Yum! Company from Hore Gway from Hore Gway from Hore G Average C Yum! Cente g Avg. on the	Deficit	11 three tin latest: (23-12 16 (67-83) 5 (9-4) vs. L 11, Opp 0, 195 (286-578) 14 (75-181) 153 (73-207) 177 (26-69) 177 (26-69) 173 (64-87) 18.2 (794 pts.)	nes 2) vs. La. La vs. North Ca Fairfield (* Tied 1	fayette (12/		
UL's B UL's B Home Halftin FG% i 3 Pt F 3 Pt F 3 Pt F 5 Scorin in KF Scorin Opp. S	siggest Lead B siggest Overall siggest Deficit , Road and Hance Leads n KFC Yum! CAWay from Hor G% in KFC Yum! CAWay from n KFC Yum! CAWay from Hor GW Away from Hor g Average C Yum! Cente g Avg. on the	Deficit	11 three tin latest: (23-12 16 (67-83) 5 (9-4) vs. L 11, Opp 0, 195 (286-578) 114 (75-181) 153 (73-207) 162-69) 177 (26-69) 173 (64-87) 18.2 (794 pts.) 19.0 (240 pts.)	nes 2) vs. La. La vs. North Ca Fairfield (* Tied 1	fayette (12/		
UL'S B UL'S B Halftin FG% I 3 Pt FG 3 Pt FG 5 PT I In KF Scorin Opp. S in KF	siggest Lead B siggest Overall siggest Deficit , Road and Hance Leads n KFC Yum! CAWay from Hor G% in KFC Yum! CAWay from HOR GW Away from Hor g Average GC Yum! Cente g Avg. on the GC Yum! Cente GC Yum! Cente	Deficit	11 three tin latest: (23-12 16 (67-83) 5 (9-4) vs. L 11, Opp 0, 195 (286-578) 114 (75-181) 153 (73-207) 162-69) 177 (26-69) 173 (64-87) 18.2 (794 pts.) 19.0 (240 pts.)	nes 2) vs. La. La vs. North Ca Fairfield (* Tied 1	fayette (12/		
UL's E UL's E Halftin FG% I 3 Pt Fo 3 Pt Fo FT% II FT% II Scorin in KF Scorin Opp. S	siggest Lead B siggest Overall siggest Deficit , Road and Hance Leads n KFC Yum! CAWay from Hor G% in KFC Yum! CAWay from HOR GW Away from Hor g Average C Yum! Cente g Avg. on the GC Yum! Cente GC Yum! Cente GC Yum! Cente	Deficit	11 three tin latest: (23-12 16 (67-83) 5 (9-4) vs. L 11, Opp 0, 195 (286-578) 14 (75-181) 153 (73-207) 177 (26-69) 177 (26-69) 177 (26-69) 178 (64-87) 179 (240 pts.) 179 (240 pts.) 179 (516 pts.)	nes 2) vs. La. La vs. North Ca Fairfield (* Tied 1	fayette (12/		
UL's E UL's E Halftin FG% i FG% / 3 Pt F 3 Pt F FT% ii FT% / Scorin in KF Scorin Opp. S in KF Opp. S	siggest Lead B siggest Overall siggest Deficit , Road and Hance Leads n KFC Yum! CAWay from Hor G% in KFC Yum! CAWay from Hor GWay from Hor g Average C Yum! Cente g Avg. on the GCOring Average C Yum! Cente GC Yum! Cente GC Yum! Cente GC Yum! Cente GC Yum! Cente GC Yum! Cente	Deficit	11 three tin latest: (23-12 16 (67-83) 5 (9-4) vs. L 11, Opp 0, 195 (286-578) 14 (75-181) 153 (73-207) 177 (26-69) 129 (149-237) 136 (64-87) 18.2 (794 pts.) 19.0 (240 pts.) 19.7 (516 pts.) 19.7 (206 pts.)	nes 2) vs. La. La vs. North Ca Fairfield (* Tied 1	fayette (12/ arolina (11/ 11/23)		
UL's E UL's E Home Halftin FG% i 3 Pt Fi 3 Pt Fi 5 Corin in KF Scorin Opp. S in KF Opp. S on th	siggest Lead B siggest Overall siggest Deficit , Road and Hance Leads n KFC Yum! CAWay from Hor G% in KFC Yum! CAWay from Hor GW Away from Hor GW Away from Hor GW Average CYum! Center GW Average GW Average	Deficit	11 three tin latest: (23-12 16 (67-83) 5 (9-4) vs. L 11, Opp 0, 195 (286-578) 14 (75-181) 153 (73-207) 177 (26-69) 129 (149-237) 136 (64-87) 18.2 (794 pts.) 19.3 (516 pts.) 19.3 (516 pts.) 19.4 vs. Louisian	nes 2) vs. La. La vs. North Ca Fairfield (Tied 1	fayette (12/7)		
UL's B UL's B Halftin FG% I 3 Pt FG 3 Pt FF 3 Pt FF Scorin in KF Scorin Opp. S in KF Opp. S on th Most 1	siggest Lead B siggest Overall siggest Deficit , Road and Hance Leads n KFC Yum! Comment Comment KFC Yum! Comment Commen	Deficit	11 three tin latest: (23-12 16 (67-83) 5 (9-4) vs. L 11, Opp 0, 195 (286-578) 14 (75-181) 153 (73-207) 177 (26-69) 129 (149-237) 136 (64-87) 8.2 (794 pts.) 0.0 (240 pts.) 17.3 (516 pts.) 18.7 (206 pts.) 19.7	nes 2) vs. La. La vs. North Ca Fairfield (Tied 1 Tied 1 a Lafayet a Lafayet	tte (12/7)		
UL's B UL's B Halftin FG% I 3 Pt FG 3 Pt FG 5 Scorin in KF Opp. S in KF Opp. S on th Most 1 Most 2 Fewes	siggest Lead B siggest Overall siggest Deficit A Road and Hate Leads In KFC Yum! CA Way from Hor G% in KFC Yum! CA Way from Hor g Average To Yum! Cente g Avg. on the Scoring Average C Yum! Cente G Scoring Average Road Ist Half Points at 1st Half Points at 1st Half Points	Deficit	11 three tin latest: (23-12 16 (67-83) 5 (9-4) vs. L 11, Opp 0, 195 (286-578) 14 (75-181) 153 (73-207) 167 (26-69) 169 (149-237) 16 (64-87) 17.3 (516 pts.) 17.3 (516 pts.) 18.7 (206 pts.) 19.8 (206 pts.) 19.8 (206 pts.) 19.9 vs. Louisian 19.9 vs. CofChar	nes 2) vs. La. La vs. North Ca Fairfield (Tied 1 Tied 1 Lafayet a Lafayet leston (1:	tte (12/7) tte (12/7)		
UL's B UL's B Home Halftin FG% i 3 Pt F 3 Pt F 5 Corin in KF Scorin Opp. S in KF Opp. S on th Most 1 Most 2 Fewes Fewes	siggest Lead B siggest Overall siggest Deficit , Road and Hance Leads n KFC Yum! Comment Comment KFC Yum! Comment Commen	Deficit	11 three tin latest: (23-12 16 (67-83) 5 (9-4) vs. L 11, Opp 0, 195 (286-578) 14 (75-181) 153 (73-207) 167 (26-69) 169 (149-237) 16 (64-87) 17.3 (516 pts.) 17.3 (516 pts.) 18.7 (206 pts.) 18.7 (206 pts.) 19.8	nes 2) vs. La. La vs. North Ca Fairfield (Tied 1 Tied 1 a Lafayet a Lafayet the ston (1: n Miss (1:	tte (12/7) tte (12/7)		

2013-14 Louisville Men's Basketball Team Superlatives


Louisville High	Louisville Low	Statistical Category	Opponent High	Opponent Low
113 vs. La. Lafayette (12/7)	69 vs. Southern Miss (11/29)	Points	93 by North Carolina (11/24)	38 by Southern Miss (11/29)
54 vs. La. Lafayette (12/7)	29 vs. Cof Charleston (11/9)	First Half Points	47 by La. Lafayette (12/7)	13 by Southern Miss (11/29)
59 vs. La. Lafayette (12/7)	35 vs. Southern Miss (11/29)	Second Half Points	49 by North Carolina (11/24)	21 by Cof Charleston (11/9)
38 vs. La. Lafayette (12/7)	23 vs. Southern Miss (11/29)	Field Goals	32 by North Carolina (11/24)	13 by Southern Miss (11/29)
77 vs. Missouri Kansas City (12/4)	59 vs. Western Ky. (12/14)	Field Goal Attempts	65 by Cornell (11/15)	43 by Hartford (11/19)
.613 vs. La. Lafayette (12/7)	.382 vs. Cof Charleston (11/9)	FG Percentage	.542 by North Carolina (11/24)	.289 by Southern Miss (11/29)
13 vs. FIU (12/21)	4 vs. Cof Charleston (11/9)	3-Point Field Goals	14 by Hofstra (11/12)	2 by Southern Miss (11/29)
	vs. La. Lafayette (12/7)			
31 four times	18 vs. Cof Charleston (11/9)	3-Point Field Goal Att.	28 by Cornell (11/15)	6 by North Carolina (11/24)
latest: vs. Missouri Kansas City (1	2/4) vs. Hartford (11/19)			
.542 vs. FIU (12/21)	.222 vs. Cof Charleston (11/9)	3-Point FG Percentage	.560 by Hofstra (11/12)	.182 by Southern Miss (11/29)
	vs. La. Lafayette (12/7)			
33 vs. La. Lafayette (12/7)	10 vs. Western Ky. (12/14)	Free Throws	26 by North Carolina (11/24)	4 by Cof Charleston (11/9)
40 vs. La. Lafayette (12/7)	18 vs. Western Ky. (12/14)	Free Throw Attempts	38 by North Carolina (11/24)	7 by Hofstra (11/12)
.840 vs. North Carolina (11/24)	.529 vs. Cornell (11/15)	Free Throw Percentage	.769 by Southern Miss (11/29)	.400 by Cof Charleston (11/9)
22 vs. Missouri Kansas City (12/4)	12 vs. Cornell (11/15)	Offensive Rebounds	16 by Cornell, Western Ky.	4 by Missouri Kansas City (12/4)
37 vs. Cornell (11/15)	19 vs. North Carolina (11/24)	Defensive Rebounds	28 by Cof Charleston (11/9)	14 by La. Lafayette (12/7)
			by North Carolina (11/24)	
51 vs. Missouri State (12/17)	34 vs. Hofstra (11/12)	Total Rebounds	40 by North Carolina (11/24)	29 three times
	vs. FIU (12/21)			latest: by La. Lafayette (12/7)
29 vs. North Carolina (11/24)	14 vs. Cof Charleston (11/9)	Fouls	24 by Cornell, Missouri State	13 by Western Ky. (12/14)
20 vs. FIU (12/21)	8 vs. North Carolina (11/24)	Assists	18 by North Carolina (11/24)	6 by Missouri State (12/17)
			by Southern Miss (11/29)	by FIU (12/21)
14 vs. North Carolina (11/24)	3 vs. Cof Charleston (11/9)	Turnovers	25 by Hartford (11/19)	11 by Western Ky. (12/14)
8 vs. La. Lafayette (12/7)	3 three times	Blocked Shots	4 by Cof Charleston (11/9)	1 six times
	latest: vs. Western Ky. (12/14)		by Missouri State (12/17)	latest: by La. Lafayette (12/7)
16 vs. Hartford (11/19)	5 vs. North Carolina (11/24)	Steals	7 by Southern Miss (11/29)	0 by Cof Charleston (11/9)
	vs. Missouri State (12/17)			by Western Ky. (12/14)

2013-14 Louisville Men's Basketball Individual Superlatives

	Louisville	Opponent
Points	36 by Russ Smith vs. North Carolina (11/24)	32 by Marcus Paige, North Carolina (11/24)
Field Goals Made	12 by Russ Smith vs. Hofstra (11/12)	11 by Shawn Long, La. Lafayette (12/7)
Field Goals Attempted	24 by Russ Smith vs. North Carolina (11/24)	19 by Shawn Long, La. Lafayette (12/7)
Highest FG Pct. (min. 5 made)	100 (5-5) by Mangok Mathiang vs. Western Ky. (12/14)	.857 (6-7) by Brice Johnson, North Carolina (11/24)
3-Point Field Goals Made	6 by Russ Smith vs. North Carolina (11/24)	5 by Dion Nesmith, Hofstra (11/12)
3-Point Field Goals Attempted	16 by Russ Smith vs. North Carolina (11/24)	9 by Chris Jenkins, Hofstra (11/12)
3-Point FG Pct. (min. 3 made)	.800 (4-5) by Wayne Blackshear vs. Cornell (11/15)	.750 (3-4) by Jamall Robinson, Hofstra (11/12)
Free Throws Made	9 by Wayne Blackshear vs. La. Lafayette (12/7)	11 by Marcus Paige, North Carolina (11/24)
Free Throws Attempted	11 by Montrezl Harrell vs. Missouri State (12/17)	11 by Marcus Paige, North Carolina (11/24)
Free Throw Pct. (min. 8 made)	.889 (8-9) by Russ Smith vs. North Carolina (11/24)	100 (11-11) by Marcus Paige, North Carolina (11/24)
Offensive Rebounds	8 by Chane Behanan vs. Missouri Kansas City (12/4)	4 three times latest: by George Fant, WKU (12/14)
Defensive Rebounds	13 by Montrezl Harrell vs. Cornell (11/15)	9 by Adjehi Baru, Cof Charleston (11/9)
		by Stephen Nwaukoni, Hofstra (11/12)
Total Rebounds	15 by Montrezl Harrell vs. Cornell (11/15)	12 by Kennedy Meeks, North Carolina (11/24)
Turnovers	4 by Smith & Jones vs. Fairfield (11/23), So. Miss (11/29)	8 by KJ Rose, Fairfield (11/23)
	by Russ Smith vs. Missouri State (12/17)	
Assists	11 by Russ Smith vs. Missouri Kansas City (12/4)	10 by Elfrid Payton, La. Lafayette (12/7)
Blocked Shots	4 by Stephan Van Treese vs. Richmond (11/23)	3 by Malcolm Gilbert, Fairfield (11/23)
	by Mangok Mathiang vs. La. Lafayette (12/7)	
Steals	5 by Chris Jones vs. FIU (12/21)	3 three times
		latest: by Nelson Kirksey, Missouri Kansas City (12/4)
Minutes Played (regulation game)	37 by Wayne Blackshear vs. Cof Charleston (11/9)	40 by Dion Nesmith, Hofstra (11/12)
	by Russ Smith vs. North Carolina (11/24)	
Minutes Played (overtime game)	none	none



Terry
Rozier
G 6-1 185 Fr.
Youngstown, Ohio
(Hargrave Mil. Acad.)



Anton
Gill
G 6-3 185 Fr.
Raleigh, N.C.
(Hargrave Mil. Acad.)



Russ Smith G 6-1 165 Sr. Brooklyn, N.Y. (South Kent School)



G 5-10 175 Jr.
Memphis, Tenn.
(NW Florida St. Col.)



Dillon Avare G 6-0 150 Fr. Lexington, Ky. (Lex. Catholic HS)



5 Kevin WareF 6-2 175 Jr.

Bronx, N.Y.

(Rockdale County HS)



11 Luke Hancock G/F 6-6 200 Sr. Roanoke, Va. (George Mason Univ.)



12 Mangok Mathiang F/C 6-10 210 Fr. Melbourne, Australia (IMG Academy/Fla.)



15 Tim Henderson F 6-2 190 Sr. Louisville, Ky. (Christian Academy)



20 Wayne Blackshear G/F 6-5 230 Jr. Chicago, III. (Morgan Park HS)



21 Chane Behanan F 6-6 250 Jr. Cincinnati, Ohio (Bowling Green HS)



22 Akoy Agau F 6-8 230 Fr. Omaha, Neb. (Omaha Central HS)



23 David Levitch G 6-3 180 Fr. Goshen, Ky. (North Oldham HS)



24 Montrezi Harreli F 6-8 240 So. Tarboro, N.C. (Hargrave Mil. Acad.)



44 Stephan
Van Treese
F 6-9 245 Sr.
Indianapolis, Ind.
(Lawrence North HS)

Pronunciations

Akoy Agau (uh-KOY uh-GOW, like cow with a "G") Avare (A-var) Chane (Shane) Montrezl (mon-TREZ, silent "L") Mangok Mathiang (Mango silent "K" MATH-ee-ang) Levitch (LEV-itch) Rozier (row-ZEER) Stephan (STEE-vun)

On The Bench



Rick Pitino Head Coach



Kevin KeattsAssistant Coach



Wyking Jones
Assistant Coach



Mike Balado Assistant Coach



Andre McGee
Dir. Basketball Oper.

