

-

張

KENT

nr V V



INAUGURAL SEASON

Stadium, Training Complex Under Construction

KENTUCKY WILDO.

KENTUCKY

ų.

APPER 1

1 a am

Shown above is a photo of the stadium in progress as of June. Artist renderings include the stadium exterior (left), the practice fields of the new complex (below), a conception of the look of the new stadium on gameday (next page, above), and interior views of the football complex (next page, lower right).

120

喉



FOOTBALL

Kentucky is in the process of completing a rejuvenation of Commonwealth Stadium that will feature:

- a redesigned exterior of Kentucky limestone
- wider concourses
- new concession stands and restrooms
- new premium spaces, featuring new loge boxes, two new club areas and more than 20 new suites
- new press box
- new recruiting room
- new playing surface

In addition, UK is constructing a new comprehensive football complex next to the stadium on the south side of the Nutter Field House.







FOOTBALL

2015 KENTUCKY FOOTBALL MEDIA GUIDE

THE 2015 SEASON

| Depth Chart4 |
|-------------------------------|
| Outlook |
| Alphabetical Roster8 |
| Numerical Roster |
| Cat Scratches |
| Quick Facts, Squad Analysis14 |

THE FOOTBALL STAFF

| Head Coach Mark Stoops |
|----------------------------|
| Assistant Coaches |
| Graduate Assistant Coaches |
| High Performance Staff |
| Football Support Staff |

THE WILDCATS

| Returning Players' Biographies | 6 |
|--------------------------------|---|
| Newcomers' Biographies | 0 |

THE 2014 SEASON IN REVIEW

| Game Recaps |
|--------------------------------|
| 2014 Final Statistics |
| 2014 Game-by-Game Statistics94 |
| 2014 Game-by-Game Starters |
| Honoring the Wildcats in 2014 |

THE HISTORY AND TRADITION

| History of Kentucky Football |
|------------------------------------|
| Wildcat Traditions 102 |
| All-Americans, All-SEC Players |
| Academic Honors |
| Miscellaneous Honors and Awards112 |
| Bowl History, Summaries |
| UK vs. Ranked Teams |
| UK Players in the NFL/AFL Drafts |
| Wildcats in the Pros |
| From UK to the Super Bowl |
| UK in the Polls |
| |

THE RECORDS

| Individual Records |
|------------------------------------|
| Team Records144 |
| Career, Season Leaders147 |
| Longest Plays 152 |
| 300-Yard Passers 153 |
| 100-Yard Receivers |
| 100-Yard Rushers154 |
| Commonwealth Stadium |
| List of Games at Commonwealth |
| Commonwealth Stadium Records |
| 300-Tackle Club |
| Year-by-Year Records161 |
| Annual Kentucky Statistics |
| Annual Opponent Statistics |
| All-Time Coaching Records |
| All-Time Assistant Coaches 165 |
| Kentucky vs. All Opponents |
| All-Time Series Scores |
| All-Time Series vs. 2014 Opponents |
| All-Time Lettermen |
| All-Time Results |
| |


THIS IS UK / THE MEDIA

| University of Kentucky 188 |
|---------------------------------------|
| Dr. Eli Capilouto, President |
| Mitch Barnhart, Director of Athletics |
| UK Athletics Staff 192 |
| Media Guidelines for Covering UK 196 |
| UK on the Air 199 |
| Covering the Cats |
| 2015 Opponent Information |
| 2015 SEC Schedule 203 |
| Compliance Message for UK Fans |



ON THE COVERS

Featured on the front and back covers are **Coach Mark Stoops**, offensive tackle **Jordan Swindle** (70), linebacker **Josh Forrest** (45), safety **A.J. Stamps** (1), offensive guard **Zach West** (75) and nose guard **Melvin Lewis** (90).



CREDITS

The 2015 University of Kentucky Football Media Guide @ 2015 is published by the University of Kentucky Athletics Department.

Written, compiled and edited by: Tony Neely, Susan Lax, Evan Crane, Brent Ingram, UK News and Public Relations

Principal photography by: UK Athletics/Chet White, Britney Howard, Barry Westerman, Aaron Borton, Elliott Hess

Additional photography by: David Coyle/Team Coyle Photography, UK News and Public Relations, UK Archives, National Football League

Layout and Design: Cailyn Huston

Printing: Welch Printing

The University of Kentucky is an Equal Opportunity Employer

2

CORNERBACK FRED TILLER

111

ENTUCION NENTUCION







FOOTBALL

POST-SPRING OFFENSIVE DEPTH CHART

(Subject to extensive change: **2014 primary starters** are in **bold face**; incoming players will be added in August)

| LEFT TACKLE | |
|--------------------|--|
|--------------------|--|

| LEFT TACKLE | | 2014 Notes |
|-------------|-------------------------------------|----------------------------------|
| 70 | Jordan Swindle, 6-7, 309, Sr-3L | Two-year starter at right tackle |
| 64 | George Asafo-Adjei, 6-5, 325, Fr-HS | Enrolled in January |
| 78 | Nick Richardson, 6-4, 285, Fr-RS | |

LEFT GUARD

| 68 | Nick Haynes, 6-3, 308, So-1L | Started one game |
|----|---------------------------------------|----------------------------------|
| 75 | Zach West, 6-4, 305, Sr-3L | Three-year starter at left guard |
| 65 | Jervontius Stallings, 6-3, 335, Fr-RS | |
| 55 | David Baumer, 6-5, 307, Fr-RS | |
| | | |

CENTER

| 72 | Jon Toth, 6-5, 310, Jr-2L | Returning starter |
|----|----------------------------------|--------------------------------|
| 57 | Zach Myers, 6-3, 300, Jr-Sq | |
| 62 | Dylan Greenberg, 6-2, 308, So-Tr | Eligible after transfer season |

LEFT GUARD

| 69 | Ramsey Meyers, 6-4, 320, So-1L | Returning starter at right guard |
|----|-----------------------------------|----------------------------------|
| 74 | Cole Mosier, 6-6, 335, So-1L | Started two games |
| 67 | Jarrett LaRubbio, 6-6, 297, Fr-RS | |

RIGHT TACKLE

| 73 | Kyle Meadows, 6-5, 298, So-1L | Started one game | |
|----|-------------------------------------|---------------------|--|
| 64 | George Asafo-Adjei, 6-5, 325, Fr-HS | Enrolled in January | |

RENTUCKY

TIGHT FND

| TIGHT END | | 2014 Statistics |
|-----------|------------------------------|--|
| 15 | C.J. Conrad, 6-5, 245, Fr-HS | Enrolled in January |
| 86 | Darryl Long, 6-4, 246, Fr-RS | |
| 85 | Greg Hart, 6-5, 240, So-Tr | Transfer from Nebraska, enrolled in Jan. |

WIDE RECEIVER

| 6 | Blake Bone, 6-5, 208, So-1L | 14 receptions for 194 yards, 2 TDs |
|----|-------------------------------------|------------------------------------|
| 10 | Thaddeus Snodgrass, 6-1, 190, Fr-RS | |

WIDE RECEIVER

| 9 | Garrett Johnson, 5-11, 182, So-1L | 22 receptions for 271 yards, 2 TDs |
|-------|-----------------------------------|------------------------------------|
| 1 | Ryan Timmons, 5-10, 192, Jr-2L | 45 receptions for 536 yards, 2 TDs |
| or 82 | T.V. Williams, 5-10, 155, So-1L | 4 receptions for 64 yards |
| 88 | Charles Walker, 5-11, 203, So-1L | 1 reception for 4 yards |
| 20 | Ryan Kendall, 5-10, 193, Fr-RS | |

WIDE RECEIVER

| 87 | Joey Herrick, 6-1, 203, Sr-2L | 8 receptions for 116 yards |
|----|---------------------------------------|--|
| 17 | Alexander Montgomery, 6-2, 210, So-1L | Inj. 2014; 16 for 137 yds, 2 TDs in 2013 |
| 83 | Cameron Fogle, 5-11, 203, So-Sq | |

WIDE RECEIVER

| 2 | Dorian Baker, 6-3, 208, So-1L | 19 receptions for 199 yards, 1 TD |
|----|--------------------------------|---|
| 13 | Jeff Badet, 6-0, 182, So-1L | Inj. 2014; 22 for 285 yards, 1 TD in 2013 |
| 31 | David Bouvier, 5-9, 161, Fr-RS | |

QUARTERBACK

| 14 | Patrick Towles, 6-5, 240, Jr-2L | Comp. 225 of 393, 2718 yards, 14 TDs |
|------|---------------------------------|--------------------------------------|
| or 7 | Drew Barker, 6-3, 225, Fr-RS | |
| 12 | Reese Phillips, 6-2, 225, So-1L | Comp. 2 of 9 for 45 yards |

RUNNING BACK

| | 18 | Stanley "Boom" Williams, 5-9, 196, So-1L | Rush 74-486, 5 TDs; rec. 17-162, 1 TD |
|---|------|--|---------------------------------------|
| 2 | or 3 | Jojo Kemp, 5-10, 200, Jr-2L | Rush 70-323 yards, 4 TDs; rec. 3-12 |
| | or 4 | Mikel Horton, 6-1, 226, So-1L | Rush 59 for 306 yards, 2 TDs |
| | 32 | William Mahone, 5-9, 190, So-Sq | |
| | | | |

FULLBACK

| 48 | Will Tom Collins, 5-11, 238, Jr-Sq |
|----|------------------------------------|
| 49 | Tanner Fink, 6-2, 233, Jr-Sq |

KICKER

| 99 | Austin MacGinnis, 5-10, 175, So-1L | 21 of 27 FGs, long of 54; 41 of 41 PATs |
|----|------------------------------------|---|
| 95 | Miles Butler, 5-9, 171, Fr-RS | |
| 44 | Max Strong, 5-11, 181, Jr-Sq | |

JUNIOR JON TOTH

is a two-year starter at center.





FOOTBALL

POST-SPRING DEFENSIVE DEPTH CHART

(Subject to extensive change: 2014 primary starters are in **bold face**; incoming players will be added in August)

DEFENSIVE END

2014 Statistics 91 Farrington Huguenin, 6-4, 282, Sr-3L 18 tackles, 1 TFL 99 Adrian Middleton, 6-3, 295, Fr-RS 20 Kengera Daniel, 6-5, 260, Fr-HS Enrolled in January

DEFENSIVE TACKLE

| 96 | Regie Meant, 6-4, 302, So-1L | 18 tackles, 2 TFL, 2 sacks, 1 FC, 1 FR |
|----|--------------------------------------|--|
| 67 | Cory "C.J." Johnson, 6-3, 300, Sr-1L | 10 tackles, 4 TFL, 2.5 sacks, 3 QB hurries |
| 98 | Tymere Dubose, 6-5, 315, Fr-RS | |
| 78 | Zane Williams, 6-4, 285, Jr-Sq | |

NOSE GUARD

| 90 | Melvin Lewis, 6-4, 332, Sr-1L | 37 tackles, 2.5 TFL, 0.5 sacks, 1 FC |
|----|-------------------------------|--------------------------------------|
| 69 | Matt Elam, 6-7, 360, So-1L | 10 tackles, 2 PBU |
| 66 | Jacob Hyde, 6-2, 320, So-Sq | Also can play fullback |

DEFENSIVE END / OUTSIDE LINEBACKER

| 47 | Jabari Johnson, 6-1, 272, Sr-2L | 20 tackles, 4 TFL, 1 fumble recovery |
|----|---------------------------------|--------------------------------------|
| 35 | Denzil Ware, 6-2, 255, Fr-RS | |
| 7 | Daron Blaylock, 6-1, 226, Sr-3L | 7 tackles |
| 43 | Logan Blue, 6-4, 246, Fr-RS | |

STRONGSIDE LINEBACKER

| 6 | Jason Hatcher, 6-3, 252, Jr-2L | 28 tackles, 5.5 TFL, 1.5 sacks, 1 hurry |
|---|--------------------------------|---|
| 8 | Kobie Walker, 6-3, 210, Fr-RS | |

MIDDLE LINEBACKER

| 45 Josh Forrest, 6-3, 255, Sr-3L | 110 tackles, 8 TFL, 1 sack, 2 int., 2 PBU | | | | | |
|-------------------------------------|---|--|--|--|--|--|
| 40 Nico Firios, 6-2, 230, Fr-RS | | | | | | |
| or14Dorian Hendrix, 6-0, 232, Fr-RS | | | | | | |
| or 51Courtney Love, 6-2, 245, So-Tr | Transfer from Nebraska, enrolled in Jan. | | | | | |

WEAKSIDE LINEBACKER

| 33 | Ryan Flannigan, 6-2, 225, Sr-1L | 57 tackles, 1.5 TFL, 0.5 sacks, 1 PBU |
|----|-----------------------------------|--|
| 22 | Khalid Henderson, 6-1, 235, Sr-3L | 53 tackles, 3.5 TFL, 2 PBU, 2 FR, 1 FC |
| 34 | Jordan Jones, 6-2, 215, Fr-HS | Enrolled in January |

CORNERBACK

| CC | DRNERBACK | 2014 Statistics | | | |
|----|-----------------------------------|---|--|--|--|
| 3 | Fred Tiller, 6-0, 180, Sr-3L | 46 tackles, 2 int., 9 PBU, 1 TFL, 0.5 sacks | | | |
| 11 | J.D. Harmon, 6-2, 197, Jr-2L | 29 tackles, 2 TFL, 2 FC, 1 FR | | | |
| 5 | Kendall Randolph, 6-0, 180, So-1L | 16 tckls, 2 TFL, 1 sack, 1 PBU, 1 FC | | | |
| 18 | Glenn Faulkner, 6-2, 208, Sr-3L | 9 tackles, 1 PBU | | | |

CORNERBACK

| 16 | Cody Quinn, 5-10, 180, Sr-3L | 35 tackles, 3 PBU |
|----|----------------------------------|-------------------|
| 19 | Jaleel Hytchye, 5-10, 175, Jr-1L | |
| 23 | Jared Tucker, 5-11, 175, Fr-RS | |

SAFETY

| 15 | Marcus McWilson, 6-0, 208, Jr-2L | 31 tackles, 3 int., 1 PBU, 1 TFL |
|----|----------------------------------|---|
| 24 | Blake McClain, 5-11, 195, Jr-2L | 28 tackles, 2 TFL, 2 sacks, 7 PBU, 3 hur. |
| 27 | Mike Edwards, 6-0, 200, Fr-RS | |
| 17 | Zack Blaylock, 6-0, 193, Jr-1L | |

SAFETY

| 1 | A.J. Stamps, 6-0, 205, Sr-1L | 56 tackles, 4 int., 5 PBU, 1 TFL, 1 hurry |
|----|--------------------------------|---|
| 25 | Darius West, 6-0, 206, Fr-RS | |
| 30 | Rhomel Fields, 6-2, 191, Fr-RS | |

PUNTER

| 9 | Landon Foster, 6-1, 178, Sr-3L | 42.6 average, long 60, 27 inside 20 |
|----|--------------------------------|-------------------------------------|
| 93 | Bryan Kirshe, 6-0, 150, Fr-RS | |

SENIOR CORNERBACK CODY QUINN

has broken up 14 passes during his career.



FOOTBALL

2015 OUTLOOK

Much progress has been made by the Kentucky football team over the last year, but as Coach Mark Stoops would be the first to say, there is much more progress to be made as the Wildcats head into the 2015 season.

"Our team really did improve (last season)," said Stoops, who saw his team advance to five victories in 2014 after a two-win season the year before. "I feel good about our team, the way they compete, the way they're trying to do things right.

"I think we're getting closer and closer to where we want to be. I know we're making strides, and we're going to continue to put our head down and go to work and get better. I'm very optimistic about the future."

Stoops welcomes back 14 primary returning starters from last season, seven each on offense and defense. And, as a byproduct of the team's youth over recent seasons, 34 returnees have started at least one game during their careers.

The optimism was bolstered with what Stoops saw during spring practice. "It's definitely the most consistent we've been for 15 practices," the coach said. "We had great energy and I was really pleased with the progress we've made. I feel like we have more depth. We have some good, young talent. Overall, it was a very productive, very good spring."

The Wildcats get the opportunity to resume practice on August 7. Four weeks later, the team will debut in the new Commonwealth Stadium against a formidable opponent -- UL Lafayette, winner of four consecutive bowl games.

OFFENSE

After Neal Brown departed to become head coach at Troy last December, Kentucky welcomed a new offensive coordinator in the spring as Shannon Dawson moved to UK from West Virginia.

Fortunately, the learning curve was much shorter than one might expect. Dawson is from the same coaching heritage as Brown and his offensive system at WVU is similar to the one Brown employed at UK.

"I was impressed with the balance of West Virginia's offense and how difficult they are to defend," Stoops said about hiring Dawson. "I love the continuity he brought to what we've been doing as we build on the progress we've made so far."

Dawson inherited a returning starter at quarterback in junior Patrick Towles, who accounted for more than 3,000 yards total offense last season. Showing the ability to connect on both long and short passes, he completed 57.3 of his passes for 2,718 yards and 14 touchdowns. Towles also showed notable running ability. Even with sack yardage factored in, he rushed for 303 net yards and six TDs.

However, it's not a cinch that Towles will retain the starting quarterback post. Redshirt freshman Drew Barker played well in the spring and the coaches indicated that they are comfortable with either one being the starter.

A third contender, sophomore Reese Phillips, missed the spring because of injury but should return in the fall.

Despite the departure of starting wide receivers Javess Blue and Demarco Robinson, there are nine returning lettermen -- six of whom caught at least 14 passes in one of the last two seasons.

Despite battling injuries last year, junior Ryan Timmons led the Wildcats in receiving with 45 catches for 536 yards and two TDs. A quartet of freshmen flashed exciting potential -- Garrett Johnson (22 catches for 271 yards and two TDs), Dorian Baker (19 for 199, one TD), Blake Bone (14 for 194, two TDs) and T.V. Williams (4 for 64). Senior Joey Herrick (8 for 116) has emerged as a contributor as well.

A huge bonus is the return of two sophomores who missed last season because of injury. In 2013, speedy Jeff Badet caught 22 for 285 yards and one TD while sure-handed Alexander Montgomery snagged 16 for 137 yards and two scores.

UK must rebuild the tight end position after the departure of both players who manned the spot a year ago. Redshirt freshman Darryl Long and mid-year freshman enrollee C.J. Conrad showed intriguing potential.

There is good talent and depth at the running back position. Stanley "Boom" Williams emerged as the team's leading rusher as a true freshman with 486 yards and five touchdowns. He lived up to his nickname with three touchdowns over 50 yards and he averaged an outstanding 6.6 yards per carry.

Junior Jojo Kemp continued his penchant for running hard, rushing for 323 yards and four TDs last season. Sophomore Mikel Horton brings a big back to the group, rushing for 306 yards and two TDs as a true freshman.

At fullback, juniors Will Tom Collins and Tanner Fink are competing.

QUARTERBACK PATRICK TOWLES

had more than 3,000 yards total offense and accounted for 20 touchdowns last season.



FOOTBALL

An interesting facet of the spring was working 6-2, 333-pound defensive tackle Jacob Hyde at the position, an experiment which will continue in August.

One of the goals since Stoops' arrival has been to build depth in the offensive line and that effort is beginning to bear fruit. Four starters return up front and additional good news is that three lettermen and three freshman redshirts bring quality competition to the group.

Senior Jordan Swindle, a two-year starter at right tackle, moved to left tackle in the spring. Swindle has some game experience as the blindside protector on the left side.

Sophomore Kyle Meadows was the team's third tackle a year ago and is a strong contender for the open tackle slot. Mid-year freshman enrollee George Asafo-Adjei made a big impact in the spring and appears to be game ready.

Both starting guards return, senior Zach West on the left side and sophomore Ramsey Meyers on the right side. West is a three-year starter and Meyers received SEC All-Freshman recognition last season.

West and Meyers have capable competiton. Sophs Cole Mosier and Nick Haynes each saw game action last year.

Junior Jon Toth is a two-year starter at center and the coaches commented on the improvement he made a year ago. Junior Zach Myers has some game experience at center and coaches noted the progress he displayed in the spring. Redshirt freshman Jervontius "Bunchy" Stallings brings additional competition and can play center or guard.

DEFENSE

Heading into the 2015 season, defensive coordinator D.J. Eliot is challenged by the departure of three starters in the defensive line -- including All-America end/linebacker Bud Dupree -- along with a starting safety.

However, 11 of the top 15 tacklers return from a year ago and there are 17 players on hand who have started at least one game as Wildcats.

Although Dupree, end Za'Darius Smith and tackle Mike Douglas are no longer available, there is some talent and experience returning up front.

Senior defensive tackle Melvin Lewis is the lone returning starter. He contributed 37 tackles, including 2.5 for loss last season, his first at UK after coming in as a junior college transfer. Another juco transfer, Cory Johnson, showed excellent ability to get into the backfield with four tackles for loss, 2.5 quarterback sacks and three QB hurries. Regie Meant turned in 18 tackles as a freshman last season, including two sacks.

Sophomore Matt Elam made 10 tackles last season and broke up a pair of passes. Sophomore Jacob Hyde and redshirt freshman Tymere Dubose are also in the mix.

There is some experience returning at end with seniors Farrington Huguenin (18 tackles last season) and Jabari Johnson (20 tackles, four TFL). Similar to Dupree, versatile Jason Hatcher has the athleticism to play end or linebacker and he contributed 28 tackles last season, including 5.5 TFL. Talented redshirt freshman Denzil Ware also has the hybrid end/linebacker ability.

There is abundant experience available at linebacker and the secondary. At middle linebacker, Josh Forrest made 110 tackles last season, including eight for loss, along with a pair of pass interceptions as he earned third-team All-SEC honors.

Seniors Khalid Henderson and Ryan Flannigan shared the weakside linebacker duties last season, combining for 110 tackles -- Flannigan with 57 and Henderson with 53.

LANDON FOSTER has been a dependable punter during his career, averaging more than 42 yards per punt while continuing to improve his punt placement.

Senior Daron Blaylock and redshirt freshmen Kobie Walker, Dorian Hendrix and Nico Firios give the team additional options, along with sophomore Courtney Love, who enrolled in January after transferring from Nebraska.

The secondary is well-stocked with veterans and promising newcomers. Former junior college transfer A.J. Stamps proved to be an exciting addition in his first season, coming up with four interceptions and five pass breakups. Juniors Marcus McWilson and Zach Blaylock and redshirt freshmen Darius West and Mike Edwards will compete for the open safety job and provide depth. McWilson had three interceptions last season.

The cornerbacks return intact. Seniors Fred Tiller (two interceptions, nine pass breakups last season) and Cody Quinn (six PBU) are the returning starters and junior J.D. Harmon (three PBU) is well-seasoned. Sophomore Kendall Randolph showed good potential as a freshman, breaking up three passes. Senior Glenn Faulkner, junior Jaleel Hytchye and redshirt freshman Jared Tucker will get a look as well.

Another key contributor in the secondary is junior Blake McClain, who can play safety or the corner. He's often called on as the team's nickelback when an extra defensive back is needed. He made seven pass breakups last season and also has been productive as a blitzer. Kendall Randolph also can handle the nickelback capably when he's not playing cornerback.

SPECIAL TEAMS

Much like offense and defense, there is a lot of experience available on special teams as there are returning starters at all specialist positions except punt returner and holder.

Steady senior Landon Foster has averaged over 42 yards per punt during his three years as the starting punter. He did an outstanding job last season of placing punts inside the opponent 20-yard line. Long snapper Kelly Mason has done a good job in his role.

One of the pleasant developments of last season was the performance of kicker Austin MacGinnis. MacGinnis made 21 of 27 field goals, including a school-record 54-yarder, and all 41 extra points en route to Freshman All-America and first-team All-Southeastern Conference honors.

Stanley "Boom" Williams averaged 26.9 yards per kickoff return last season and was named Freshman All-America as a kick returner. A new punt returner must be identified in 2015.





FOOTBALL

2015 ALPHABETICAL ROSTER

| No. | Name | Pos. | Ht. | Wt. | CI-Exp. | Hometown (High School/Previous College) |
|------------|---------------------|------------|------------|-----|----------------|--|
| | Josh Allen | LB | 6-5 | 210 | Fr-HS | Montclair, N.J. (Montclair) |
| 64 | George Asafo-Adjei | ОТ | 6-5 | 325 | Fr-HS | West Chester, Ohio (Lakota West) |
| 13 | Jeff Badet | WR | 6-0 | 182 | So-1L | Orlando, Fla. (Freedom) |
| | Derrick Baity | DB | 6-3 | 180 | Fr-HS | Tampa, Fla. (H.B. Plant) |
| 2 | Dorian Baker | WR | 6-3 | 208 | So-1L | Cleveland Heights, Ohio (Cleveland Heights) |
| 7* | Drew Barker | QB | 6-3 | 225 | Fr-RS | Burlington, Ky. (Conner) |
| 55 | David Baumer | ÔG | 6-5 | 307 | Fr-RS | Cincinnati, Ohio (LaSalle) |
| | Kei Beckham | DB | 5-11 | 170 | Fr-HS | Trotwood, Ohio (Trotwood-Madison) |
| | Alvonte Bell | DE | 6-5 | 260 | Jr-JC | Miramar, Fla. (Everglades/Pearl River Community College) |
| 7 * | Daron Blaylock | LB | 6-1 | 226 | Sr-3L | Marietta, Ga. (Walton) |
| 17 * | Zack Blaylock | S | 6-0 | 193 | Jr-1L | Marietta, Ga. (Walton) |
| 43 | Logan Blue | LB/LS | 6-4 | 246 | Fr-RS | Owensboro, Ky. (Owensboro) |
| 6 * | Blake Bone | WR | 6-5 | 208 | So-1L | Woodruff, S.C. (Woodruff) |
| 31 | David Bouvier | WR | 5-9 | 163 | Fr-RS | Lexington, Ky. (Lexington Catholic) |
| 01 | Eli Brown | LB | 6-2 | 208 | Fr-HS | Bowling Green, Ky. (Warren East) |
| 95 | Miles Butler | K | 5-9 | 171 | Fr-RS | Paducah, Ky. (Tilghman) |
| 48 | Will Thomas Collins | FB | 5-11 | 238 | Jr-Sq | Jackson, Ky. (Breathitt County/Pikeville) |
| 40 15 * | C.J. Conrad | TE | 6-5 | 245 | Fr-HS | LaGrange, Ohio (Keystone) |
| 20 * | Kengera Daniel | DE | 6-5 | 240 | Fr-HS | Raleigh, N.C. (Millbrook) |
| 20 98 | Tymere Dubose | DE | 6-5 | 315 | Fr-RS | |
| 90 27 | Mike Edwards | S | 6-0 | 200 | Fr-RS | Youngstown, Ohio (Youngstown Christian) Cincinnati, Ohio (Winton Woods) |
| 69 * | Matt Elam | NG | 6-7 | 360 | So-1L | |
| 69 18 * | | | 6-7 6-2 | | | Elizabethtown, Ky. (John Hardin) |
| | Glenn Faulkner | S | 6-2 6-2 | 208 | Sr-3L Fr-RS | East St. Louis, III. (East St. Louis) |
| 30 | Rhomel Fields | S TE/ED | | 191 | | Chicago, III. (Kenwood Academy) |
| 49 | Tanner Fink | TE/FB | 6-2 | 233 | Jr-Sq | Louisville, Ky. (North Oldham) |
| 40 | Nico Firios | LB | 6-2 | 230 | Fr-RS | Longwood, Fla. (Lyman) |
| 33 | Ryan Flannigan | LB | 6-2 | 225 | Sr-1L | Missouri City, Texas (Marshall/Blinn College) |
| 83 | Cameron Fogle | WR | 5-11 | 203 | So-Sq | Hebron, Ky. (Conner) |
| 45 | Josh Forrest | LB | 6-3 | 255 | Sr-3L | Paducah, Ky. (Tilghman) |
| 9 * | Landon Foster | P | 6-1 | 178 | Sr-3L | Franklin, Tenn. (Indepedence) |
| | Therrell Gosier | WR | 6-6 | 210 | Fr-HS | Pompano Beach, Fla. (Blanche Ely) |
| 62 | Dylan Greenberg | С | 6-2 | 308 | So-Sq | Tucson, Ariz. (Salpointe Catholic/Youngstown State) |
| | Jabari Greenwood | WR | 6-3 | 195 | Fr-HS | Washington, D.C. (Gonzaga) |
| 11 | J.D. Harmon | CB | 6-2 | 197 | Jr-2L | Paducah, Ky. (Tilghman) |
| 85 | Greg Hart | TE | 6-5 | 240 | So-Tr | Dayton, Ohio (Archbishop Alter/Nebraska) |
| 6 * | Jason Hatcher | DE/LB | 6-3 | 252 | Jr-2L | Louisville, Ky. (Trinity) |
| 68 | Nick Haynes | OG | 6-3 | 308 | So-1L | Niceville, Fla. (Niceville) |
| 22 | Khalid Henderson | LB | 6-1 | 235 | Sr-3L | Mableton, Ga. (Pebblebrook) |
| 14 * | Dorian Hendrix | LB | 6-0 | 232 | Fr-RS | Huber Heights, Ohio (Wayne) |
| 87 | Joey Herrick | WR | 6-1 | 203 | Sr-2L | Dripping Springs, Texas (Dripping Springs/Kilgore College) |
| 4 | Mikel Horton | RB | 6-1 | 226 | So-1L | West Chester, Ohio (Lakota West) |
| 91 | Farrington Huguenin | DE | 6-4 | 282 | Sr-3L | Columbia, S.C. (Dreher/North Carolina Tech) |
| 66 | Jacob Hyde | NG/FB | | 320 | So-Sq | Manchester, Ky. (Clay County) |
| 19 | Jaleel Hytchye | CB | 5-10 | 175 | Jr-1L | Cincinnati, Ohio (LaSalle) |
| | Will Jackson | DB | 6-3 | 200 | Fr-HS | Washington, D.C. (St. John's College High) |
| 67 * | Cory "C.J." Johnson | DT | 6-3 | 300 | Sr-1L | Columbia, S.C. (Chambersburg (Pa.)/ASA College) |
| 9 * | Garrett Johnson | WR | 5-11 | 182 | So-1L | Winter Garden, Fla. (West Orange) |
| 47 | Jabari Johnson | | | 272 | Sr-2L | Stone Mountain, Ga. (Stephenson) |
| 34 | Jordan Jones | LB | 6-2 | 215 | Fr-HS | Youngstown, Ohio (Cardinal Mooney) |
| | Marcelys Jones | OL | 6-4 | 315 | So-Tr | Cleveland, Ohio (Glenville/Ohio State) |
| 3 * | Jojo Kemp | RB | 5-10 | 200 | Jr-2L | DeLand, Fla. (DeLand) |
| 20 * | Ryan Kendall | WR | 5-10 | 193 | Fr-RS | Charlotte, N.C. (Cuthbertson) |
| | Sihiem King | RB | 5-9 | 172 | Fr-HS | Colquitt, Ga. (Colquitt County) |
| 93 | Bryan Kirshe | Р | 6-0 | 150 | Fr-RS | Sarasota, Fla. (Out of Door Academy) |
| 67 * | Jarrett LaRubbio | OG | 6-6 | 297 | Fr-RS | Middletown, Ohio (Lakota East) |
| 90 | Melvin Lewis | NG | 6-4 | 332 | Sr-1L | Compton, Calif. (Compton/Fullerton College) |
| | Levon Livingston | OL | 6-7 | 250 | Fr-HS | Washington, D.C. (Ballou) |
| 86 | Darryl Long | TE | 6-4 | 246 | Fr-RS | Westerville, Ohio (South) |
| 51 | Courtney Love | LB | 6-2 | 245 | So-Tr | Youngstown, Ohio (Cardinal Mooney/Nebraska) |
| 99 * | Austin MacGinnis | ĸ | 5-10 | 175 | So-1L | Wedowee, Ala. (Prattville) |
| 32 | William Mahone | RB | 5-9 | 190 | So-Sq | Cincinnati, Ohio (Lakota East) |
| 59 | Kelly Mason | LS | 6-3 | 235 | Sr-3L | Rockton, III. (Hononegah) |
| | , | | | | | · · · · · · · · · · · · · · · · · · · |



FOOTBALL

| 24 | Blake McClain | СВ | 5-11 | 195 | Jr-2L | Winter Park, Fla. (Winter Park) |
|------|-------------------------|-------|------|-----|-------|--|
| 15 * | Marcus McWilson | S | 6-0 | 208 | Jr-2L | Youngstown, Ohio (Cardinal Mooney) |
| 73 | Kyle Meadows | ОТ | 6-5 | 298 | So-1L | West Chester, Ohio (Lakota West) |
| 96 | Regie Meant | DT | 6-4 | 302 | So-1L | Cape Coral, Fla. (Baker) |
| 69 * | Ramsey Meyers | ÖG | 6-4 | 320 | So-1L | Orange Park, Fla. (Ridgeview) |
| 99 * | Adrian Middleton | DT | 6-3 | 295 | Fr-RS | Bowling Green, Ky. (South Warren) |
| 99 | Courtney Miggins | DT | 6-5 | 285 | Jr-JC | |
| 17 * | Alexander Montgomery | WR | 6-2 | 205 | So-1L | Lithonia, Ga. (Miller Grove/Pearl River Community College) Weston, Fla. (Cypress Bay) |
| 74 | Cole Mosier | OG | 6-6 | 335 | So-1L | |
| 57 | Zach Myers | C | 6-3 | 300 | Jr-Sq | Walton, Ky. (Walton-Verona) |
| 12 | 5 | QB | 6-2 | 225 | So-1L | Miamisburg, Ohio (Miamisburg) Signal Mauntain, Tann. (Signal Mauntain) |
| 12 | Reese Phillips | DT | 6-3 | | Fr-HS | Signal Mountain, Tenn. (Signal Mountain) |
| 10 | Javon Provitt | | | 305 | | Warren, Ohio (Warren G. Harding) |
| 16 | Cody Quinn | CB | 5-10 | 180 | Sr-3L | Middletown, Ohio (Middletown) |
| 5 | Kendall Randolph | CB | 6-0 | 180 | So-1L | Tallahassee, Fla. (Lincoln) |
| 78 * | Nick Richardson | OT | 6-4 | 285 | Fr-RS | Westerville, Ohio (Central) |
| 40 | Tavin Richardson | WR | 6-3 | 218 | Fr-HS | Duncan, S.C. (Byrnes) |
| 10 | Thaddeus Snodgrass | WR | 6-1 | 190 | Fr-RS | Springfield, Ohio (Springfield) |
| 65 | Jervontius Stallings | С | 6-3 | 335 | Fr-RS | Hoover, Ala. (Spain Park) |
| 1 * | A.J. Stamps | S | 6-0 | 205 | Sr-1L | Vicksburg, Miss. (Vicksburg/E. Mississippi Community College) |
| | Logan Stenberg | OL | 6-6 | 330 | Fr-HS | Madison, Ala. (James Clemens) |
| 44 | Max Strong | K | 5-11 | 181 | Jr-Sq | Louisville, Ky. (Trinity) |
| 70 | Jordan Swindle | OT | 6-7 | 309 | Sr-3L | St. Johns, Fla. (Creekside) |
| | Calvin Taylor Jr. | OL | 6-9 | 295 | Fr-HS | Augusta, Ga. (Augusta Christian) |
| 3 * | Fred Tiller | CB | 6-0 | 180 | Sr-3L | Homerville, Ga. (Clinch County) |
| 1 * | Ryan Timmons | WR | 5-10 | 192 | Jr-2L | Frankfort, Ky. (Franklin County) |
| 72 | Jon Toth | С | 6-5 | 310 | Jr-2L | Indianapolis, Ind. (Brebeuf Jesuit) |
| 14 * | Patrick Towles | QB | 6-5 | 240 | Jr-2L | Ft. Thomas, Ky. (Highlands) |
| 23 | Jared Tucker | CB | 5-11 | 175 | Fr-RS | Stone Mountain, Ga. (Stephenson) |
| 88 | Charles Walker | WR | 5-11 | 203 | So-1L | Louisville, Ky. (St. Xavier) |
| 8 | Kobie Walker | LB | 6-3 | 210 | Fr-RS | Baltimore, Md. (Our Lady of Good Counsel) |
| | Marcus Walker | DB | 6-1 | 185 | Fr-HS | Lake Wales, Fla. (Lake Wales) |
| 35 | Denzil Ware | DE/LB | 6-2 | 255 | Fr-RS | Crestview, Fla. (Senior) |
| 25 | Darius West | S | 6-0 | 206 | Fr-RS | Lima, Ohio (Central Catholic) |
| 75 | Zach West | OG | 6-4 | 305 | Sr-3L | Lexington, Ky. (Lexington Christian Academy) |
| 18 * | Stanley "Boom" Williams | RB | 5-9 | 196 | So-1L | Monroe, Ga. (George Walton Academy) |
| | Chris Westry | DB | 6-4 | 185 | Fr-HS | Orange Park, Fla. (Oakleaf) |
| 82 | T.V. Williams | WR | 5-10 | 155 | So-1L | McKinney, Texas (McKinney) |
| 78 * | Zane Williams | DT | 6-4 | 285 | Jr-Sq | Lexington, Ky. (Dunbar) |
| | Mason Wolfe | OL | 6-6 | 325 | Fr-HS | Henderson, Ky. (Henderson County) |
| | | | | | | |

NOTES: * denotes duplicate numbers ... Class is eligibility for 2015 season ... #L = number of letters earned ... Tr = transfer from a four-year school ... JC = junior college ... Sq = squad member who has not earned a varsity letter ... RS = redshirt ... HS = high school

KENTUCKY PRONUNCIATION GUIDE

George Asafo-Adjei: ah-SAH-fo ad-JAY Jeff Badet: bah-DETT Derrick Baity: same as "batey" Kei Beckham: same as "kee" Alvonte Bell: al-VON-tay Daron Blaylock: same as "Darren" Kengera Daniel: ken-JAIR-uh Tymere Dubose: du-BOSE Nico Firios: NEE-ko FEER-ee-ose Therrell Gosier: ther-RELL go-SEER Jabari Greenwood: jah-BAR-ee Khalid Henderson: kah-LEED Mikel Horton: my-KELL Farrington Huegenin: HUEG-in-in Jabari Johnson: jah-BAR-ee Sihiem King: sah-HEEM Jarrett LaRubbio: lah-RUE-bee-o Levon Livingston: luh-VON Regie Meant: same as "Reggie" Cole Mosier: MO-zher Javon Provitt: jah-VON PRO-vit Tavin Richardson: TAY-vin Jervontius Stallings: jer-VON-tee-us Jon Toth: TOETH (long "o" sound) Patrick Towles: TOLES (long "o" sound) Denzil Ware: den-ZEL



FOOTBALL

2015 NUMERICAL ROSTER

| No. | Name | Pos. | Ht. | Wt. | CI-Exp. | Hometown (High School/Previous College) |
|----------|--|---------|------------|------------|----------------|--|
| 1 * | Ryan Timmons | WR | 5-10 | 192 | Jr-2L | Frankfort, Ky. (Franklin County) |
| 1 * | A.J. Stamps | S | 6-0 | 205 | Sr-1L | Vicksburg, Miss. (Vicksburg/E. Mississippi Community College) |
| 2 | Dorian Baker | WR | 6-3 | 208 | So-1L | Cleveland Heights, Ohio (Cleveland Heights) |
| 3 * | Fred Tiller | CB | 6-0 | 180 | Sr-3L | Homerville, Ga. (Clinch County) |
| 3 * | Jojo Kemp | RB | 5-10 | 200 | Jr-2L | DeLand, Fla. (DeLand) |
| 4 | Mikel Horton | RB | 6-1 | 226 | So-1L | West Chester, Ohio (Lakota West) |
| 5 | Kendall Randolph | CB | 6-0 | 180 | So-1L | Tallahassee, Fla. (Lincoln) |
| 6 * | Jason Hatcher | DE/LB | | 252 | Jr-2L | Louisville, Ky. (Trinity) |
| 6 * | Blake Bone | WR | 6-5 | 208 | So-1L | Woodruff, S.C. (Woodruff) |
| 7 * | Drew Barker | QB | 6-3 | 225 | Fr-RS | Burlington, Ky. (Conner) |
| 7 * | Daron Blaylock | LB | 6-1 | 226 | Sr-3L | Marietta, Ga. (Walton) |
| 8 | Kobie Walker | LB | 6-3 | 210 | Fr-RS | Baltimore, Md. (Our Lady of Good Counsel) |
| 9 * | Landon Foster | Р | 6-1 | 178 | Sr-3L | Franklin, Tenn. (Independence) |
| 9 * | Garrett Johnson | WR | 5-11 | 182 | So-1L | Winter Garden, Fla. (West Orange) |
| 10 | Thaddeus Snodgrass | WR | 6-1 | 190 | Fr-RS | Springfield, Ohio (Springfield) |
| 11 | J.D. Harmon | CB | 6-2 | 197 | Jr-2L | Paducah, Ky. (Tilghman) |
| 12 | Reese Phillips | QB | 6-2 | 225 | So-1L | Signal Mountain, Tenn. (Signal Mountain) |
| 13 | Jeff Badet | WR | 6-0 | 182 | So-1L | Orlando, Fla. (Freedom) |
| 14 * | Patrick Towles | QB | 6-5 | 240 | Jr-2L | Ft. Thomas, Ky. (Highlands) |
| 14 * | Dorian Hendrix | LB | 6-0 | 232 | Fr-RS | Huber Heights, Ohio (Wayne) |
| 15 * | Marcus McWilson | S | 6-0 | 208 | Jr-2L | Youngstown, Ohio (Cardinal Mooney) |
| 15 * | C.J. Conrad | TE | 6-5 | 245 | Fr-HS | LaGrange, Ohio (Keystone) |
| 16 | Cody Quinn | CB | 5-10 | 180 | Sr-3L | Middletown, Ohio (Middletown) |
| 17 * | Zack Blaylock | S | 6-0 | 193 | Jr-1L | Marietta, Ga. (Walton) |
| 17 * | Alexander Montgomery | WR | 6-2 | 210 | So-1L | Weston, Fla. (Cypress Bay) |
| 18 * | Glenn Faulkner | S | 6-2 | 208 | Sr-3L | East St. Louis, III. (East St. Louis) |
| 18 * | Stanley "Boom" Williams | RB | 5-9 | 196 | So-1L | Monroe, Ga. (George Walton Academy) |
| 19 | Jaleel Hytchye | CB | 5-10 | 175 | Jr-1L | Cincinnati, Ohio (LaSalle) |
| 20 * | Ryan Kendall | WR | 5-10 | 193 | Fr-RS | Charlotte, N.C. (Cuthbertson) |
| 20 * | Kengera Daniel | DE | 6-5 | 260 | Fr-HS | Raleigh, N.C. (Millbrook) |
| 22 | Khalid Henderson | LB | 6-1 | 235 | Sr-3L | Mableton, Ga. (Pebblebrook) |
| 23 | Jared Tucker | CB | 5-11 | 175 | Fr-RS | Stone Mountain, Ga. (Stephenson) |
| 24 | Blake McClain | CB | 5-11 | 195 | Jr-2L | Winter Park, Fla. (Winter Park) |
| 25 | Darius West | S | 6-0 | 206 | Fr-RS | Lima, Ohio (Central Catholic) |
| 27 | Mike Edwards | S | 6-0 | 200 | Fr-RS | Cincinnati, Ohio (Winton Woods) |
| 30 | Rhomel Fields | S | 6-2 | 191 | Fr-RS | Chicago, III. (Kenwood Academy) |
| 31 | David Bouvier | WR | 5-9 | 163 | Fr-RS | Lexington, Ky. (Lexington Catholic) |
| 32 | William Mahone | RB | 5-9 | 190 | So-Sq | Cincinnati, Ohio (Lakota East) |
| 33 | Ryan Flannigan | LB | 6-2 | 225 | Sr-1L | Missouri City, Texas (Marshall/Blinn College) |
| 34 | Jordan Jones | LB | 6-2 | 215 | Fr-HS | Youngstown, Ohio (Cardinal Mooney) |
| 35 | Denzil Ware | DE/LB | | 255 | Fr-RS | Crestview, Fla. (Senior) |
| 40 | Nico Firios | LB | 6-2 | 230 | Fr-RS | Longwood, Fla. (Lyman) |
| 43 | Logan Blue | LB/LS | | 246 | Fr-RS | Owensboro, Ky. (Owensboro) |
| 44 | Max Strong | K | 5-11 | 181 | Jr-Sq | Louisville, Ky. (Trinity) |
| 45 | Josh Forrest | LB | 6-3 | 255 | Sr-3L | Paducah, Ky. (Tilghman) |
| 47 | Jabari Johnson | DE/LB | | 272 | Sr-2L | Stone Mountain, Ga. (Stephenson) |
| 48 | Will Thomas Collins | FB | 5-11 | 238 | Jr-Sq | Jackson, Ky. (Breathitt County/Pikeville) |
| 49 | Tanner Fink | TE/FB | | 233 | Jr-Sq | Louisville, Ky. (North Oldham) |
| 51 | Courtney Love | LB | 6-2 | 245 | So-Tr | Youngstown, Ohio (Cardinal Mooney/Nebraska) |
| 55 57 | David Baumer | OG | 6-5 | 307 | Fr-RS | Cincinnati, Ohio (LaSalle) |
| 57 50 | Zach Myers | C LS | 6-3 6-3 | 300 | Jr-Sq | Miamisburg, Ohio (Miamisburg) |
| 59 62 | Kelly Mason | | | 235 | Sr-3L | Rockton, III. (Hononegah) Tucson, Ariz. (Salpointe Catholic/Youngstown State) |
| 62 | Dylan Greenberg | C | 6-2 | 308 | So-Sq | |
| 64 65 | George Asafo-Adjei Jervontius Stallings | OT C | 6-5 6-3 | 325 335 | Fr-HS Fr-RS | West Chester, Ohio (Lakota West) |
| 66 66 | Jacob Hyde | NG/FB | | 335 320 | Fr-RS So-Sq | Hoover, Ala. (Spain Park) Manchester, Ky. (Clay County) |
| 67 * | Cory "C.J." Johnson | DT | 6-2 6-3 | 320 300 | So-Sq Sr-1L | Columbia, S.C. (Chambersburg (Pa.)/ASA College) |
| 67 * | Jarrett LaRubbio | OG | 6-6 | 297 | Fr-RS | Middletown, Ohio (Lakota East) |
| 68 | Nick Haynes | OG | 6-3 | 308 | So-1L | Niceville, Fla. (Niceville) |
| 69 * | Ramsey Meyers | OG | 6-3 6-4 | 300 | So-1L | Orange Park, Fla. (Ridgeview) |
| 69 * | Matt Elam | NG | 6-7 | 360 | So-1L | Elizabethtown, Ky. (John Hardin) |
| 70 | Jordan Swindle | OT | 6-7 | 309 | Sr-3L | St. Johns, Fla. (Creekside) |
| 10 | | 01 | 0-1 | 000 | | |



FOOTBALL

| 72 | Jon Toth | С | 6-5 | 310 | Jr-2L | Indianapolis, Ind. (Brebeuf Jesuit) |
|------|---------------------|----|------|-----|-------|--|
| 73 | Kyle Meadows | OT | 6-5 | 298 | So-1L | West Chester, Ohio (Lakota West) |
| 74 | Cole Mosier | OG | 6-6 | 335 | So-1L | Walton, Ky. (Walton-Verona) |
| 75 | Zach West | OG | 6-4 | 305 | Sr-3L | Lexington, Ky. (Lexington Christian Academy) |
| 78 * | Zane Williams | DT | 6-4 | 285 | Jr-Sq | Lexington, Ky. (Dunbar) |
| 78 * | Nick Richardson | OT | 6-4 | 285 | Fr-RS | Westerville, Ohio (Central) |
| 82 | T.V. Williams | WR | 5-10 | 155 | So-1L | McKinney, Texas (McKinney) |
| 83 | Cameron Fogle | WR | 5-11 | 203 | So-Sq | Hebron, Ky. (Conner) |
| 85 | Greg Hart | TE | 6-5 | 240 | So-Tr | Dayton, Ohio (Archbishop Alter/Nebraska) |
| 86 | Darryl Long | TE | 6-4 | 246 | Fr-RS | Westerville, Ohio (South) |
| 87 | Joey Herrick | WR | 6-1 | 203 | Sr-2L | Dripping Springs, Texas (Dripping Springs/Kilgore College) |
| 88 | Charles Walker | WR | 5-11 | 203 | So-1L | Louisville, Ky. (St. Xavier) |
| 90 | Melvin Lewis | NG | 6-4 | 332 | Sr-1L | Compton, Calif. (Compton/Fullerton College) |
| 91 | Farrington Huguenin | DE | 6-4 | 282 | Sr-3L | Columbia, S.C. (Dreher/North Carolina Tech) |
| 93 | Bryan Kirshe | Р | 6-0 | 150 | Fr-RS | Sarasota, Fla. (Out of Door Academy) |
| 95 | Miles Butler | Κ | 5-9 | 171 | Fr-RS | Paducah, Ky. (Tilghman) |
| 96 | Regie Meant | DT | 6-4 | 302 | So-1L | Cape Coral, Fla. (Baker) |
| 98 | Tymere Dubose | DT | 6-5 | 315 | Fr-RS | Youngstown, Ohio (Youngstown Christian) |
| 99 * | Austin MacGinnis | Κ | 5-10 | 175 | So-1L | Wedowee, Ala. (Prattville) |
| 99 * | Adrian Middleton | DT | 6-3 | 295 | Fr-RS | Bowling Green, Ky. (South Warren) |
| | Josh Allen | LB | 6-5 | 210 | Fr-HS | Montclair, N.J. (Montclair) |
| | Derrick Baity | DB | 6-3 | 180 | Fr-HS | Tampa, Fla. (H.B. Plant) |
| | Kei Beckham | DB | 5-11 | 170 | Fr-HS | Trotwood, Ohio (Trotwood-Madison) |
| | Alvonte Bell | DE | 6-5 | 260 | Jr-JC | Miramar, Fla. (Everglades/Pearl River Community College) |
| | Eli Brown | LB | 6-2 | 208 | Fr-HS | Bowling Green, Ky. (Warren East) |
| | Therrell Gosier | WR | 6-6 | 210 | Fr-HS | Pompano Beach, Fla. (Blanche Ely) |
| | Jabari Greenwood | WR | 6-3 | 195 | Fr-HS | Washington, D.C. (Gonzaga) |
| | Will Jackson | DB | 6-3 | 200 | Fr-HS | Washington, D.C. (St. John's College High) |
| | Marcelys Jones | OL | 6-4 | 315 | So-Tr | Cleveland, Ohio (Glenville/Ohio State) |
| | Sihiem King | RB | 5-9 | 172 | Fr-HS | Colquitt, Ga. (Colquitt County) |
| | Levon Livingston | OL | 6-7 | 250 | Fr-HS | Washington, D.C. (Ballou) |
| | Courtney Miggins | DT | 6-5 | 285 | Jr-JC | Lithonia, Ga. (Miller Grove/Pearl River Community College) |
| | Javon Provitt | DT | 6-3 | 305 | Fr-HS | Warren, Ohio (Warren G. Harding) |
| | Tavin Richardson | WR | 6-3 | 218 | Fr-HS | Duncan, S.C. (Byrnes) |
| | Logan Stenberg | OL | 6-6 | 330 | Fr-HS | Madison, Ala. (James Clemens) |
| | Calvin Taylor Jr. | OL | 6-9 | 295 | Fr-HS | Augusta, Ga. (Augusta Christian) |
| | Marcus Walker | DB | 6-1 | 185 | Fr-HS | Lake Wales, Fla. (Lake Wales) |
| | Chris Westry | DB | 6-4 | 185 | Fr-HS | Orange Park, Fla. (Oakleaf) |
| | Mason Wolfe | OL | 6-6 | 325 | Fr-HS | Henderson, Ky. (Henderson County) |
| | | | | | | |

NOTES: * indicates duplicate numbers ... Class is eligibility for the 2015 season ... #L = number of letters earned ... Tr = transfer from four-year school ... JC = junior college ... Sq = squad member who has not earned a letter ... RS = redshirt ... HS = high school

KENTUCKY PRONUNCIATION GUIDE

George Asafo-Adjei: ah-SAH-fo ad-JAY Jeff Badet: bah-DETT Derrick Baity: same as "batey" Kei Beckham: same as "kee" Alvonte Bell: al-VON-tay Daron Blaylock: same as "Darren" Kengera Daniel: ken-JAIR-uh Tymere Dubose: du-BOSE Nico Firios: NEE-ko FEER-ee-ose Therrell Gosier: ther-RELL go-SEER Jabari Greenwood: jah-BAR-ee Khalid Henderson: kah-LEED Mikel Horton: my-KELL Farrington Huegenin: HUEG-in-in Jabari Johnson: jah-BAR-ee Sihiem King: sah-HEEM Jarrett LaRubbio: lah-RUE-bee-o Levon Livingston: luh-VON Regie Meant: same as "Reggie" Cole Mosier: MO-zher Javon Provitt: jah-VON PRO-vit Tavin Richardson: TAY-vin Jervontius Stallings: jer-VON-tee-us Jon Toth: TOETH (long "o" sound) Patrick Towles: TOLES (long "o" sound) Denzil Ware: den-ZEL





FOOTBALL

CAT SCRATCHES



OFFENSIVE GUARD RAMSEY MEYERS (69) was one of three Wildcats who earned All-America or Freshman All-SEC honors last season.

14 STARTERS RETURN

A total of 14 offensive and defensive starters from 2014 return for the Wildcats, seven on each side of the ball.

On offense, UK has four starters back in the line, along with quarterback Patrick Towles and wide receivers Ryan Timmons and Joey Herrick.

The seven returning regulars on defense are tackle Melvin Lewis, end/ linebacker Jason Hatcher, linebackers Josh Forrest and Khalid Henderson, cornerbacks Fred Tiller and Cody Quinn, and safety A.J. Stamps.

A lot of young players have seen the field for UK in recent seasons. UK has 45 returning lettermen but it is interesting to note that 34 of those players have started at least one game on offense or defense during their careers.

A nice bonus is the return of several special teams starters – kicker Austin MacGinnis, punter Landon Foster, snapper Kelly Mason, and kickoff returner Stanley "Boom" Williams.

NEW OFFENSIVE COORDINATOR FOR THE WILDCATS

Kentucky brought in a new offensive coordinator during the offseason as Shannon Dawson takes over for Neal Brown, who is now the head coach at Troy.

The players' adaptation in the spring was not as drastic as one might think. Dawson and Brown have similar systems, each coming from the coaching tree whose roots are in the Hal Mumme offensive philosophy.

Dawson spent the previous four years at West Virginia, the last three as offensive coordinator, and the Mountaineers threw for more than 3,000 yards each season. In 2014, WVU ranked in the nation's top 12 in total offense and passing offense, averaging almost 500 yards and 33.5 points per game. In addition to the success throwing the ball, WVU also had a physical running attack, averaging more than 180 yards per game.

Dawson also was offensive coordinator at Stephen F. Austin (2008-10) and Millsaps College (2006-07). He built dynamic offenses while helping engineer dramatic turnarounds at each school, as those teams won four conference championships during that five-year period.

UK SETS SCHOOL RECORD FOR DEFENSIVE TDS

The Kentucky defense scored six touchdowns last season, setting a school record for most defensive TDs in a season.

Linebacker Khalid Henderson got the season off to a good start with an 89-yard fumble return for a score in the opener. In the season finale, tackle Mike Douglas returned a fumble for a TD at Louisville.

UK got four interception returns for a touchdown, one each by linebacker Josh Forrest, safety Marcus McWilson, defensive end Bud Dupree and cornerback Fred Tiller.

Dupree's pick-six was the biggest play of the season, the winning score of UK's dramatic 45-38 win over South Carolina, capping the largest fourth-quarter comeback in school history.

UK's six defensive touchdowns led the SEC and ranked second nationally in that category.

THREE CONTENDERS AT QUARTERBACK

"Who's the quarterback?" is usually the most popular question among fan bases and there are three contenders for the position.

Junior Patrick Towles has a leg up on the position, starting all 12 games last season while accounting for more than 3,000 yards total offense. He threw for 2,718 yards and 14 touchdowns while rushing for 303 net yards and six TDs.

Although Towles' success and experience are obvious assets, the answer to the QB question is far from settled. Redshirt freshman Drew Barker appears ready to play after a year of practice action. One of the nation's top QBs coming



FOOTBALL

out of high school, Barker has demonstrated a strong arm and the ability to throw the long ball. Sophomore Reese Phillips has played very well in practice, showing an accurate arm and calm demeanor, but missed the spring because of injury.

WILDCATS DIAL LONG DISTANCE

Kentucky turned in long-distance plays last season on offense, defense and special teams.

Offensively, quarterback Patrick Towles connected on an 83-yard pass to Javess Blue, tying for the seventh-longest pass play in school history. Freshman Stanley "Boom" Williams had three touchdown runs of at least 50 yards, one of only 10 players in the nation who achieved that distinction last season.

Defensively, linebacker Khalid Henderson alertly gathered a fumble in the season opener against UT Martin and returned it 89 yards for a touchdown.

On special teams, freshman kicker Austin MacGinnis tied the existing school record with a 53-yard field goal against Ohio. He followed with a 51-yard field goal at Florida, sending that game to overtime. Finally, he eclipsed the school record with a 54-yard blast at Tennessee.

\$165 MILLION OF FOOTBALL CONSTRUCTION

Kentucky has two major football construction projects in process, totaling \$165 million investment in the Wildcat program.

A \$120 million "reimagining" of Commonwealth Stadium is scheduled for completion in time for the 2015 season.

The project features a new look for the exterior of the stadium, wider and redesigned concourses, new concession stands and restrooms, new suites and other premium seating, a recruiting room and a new press box.

In addition, construction began in January 2015 on a new \$45 million practice/ office complex being built on the south side of the existing Nutter Field House. The comprehensive complex features state-of-the-art practice, office and support facilities for the players and coaches. Completion is planned in time for the 2016 season.

FRESHMEN MAKE BIG IMPACT

Kentucky had several freshmen make a big impact last season, boding well for the future of the Wildcats.

Two of the yearlings earned Freshman All-America honors, running back Stanley "Boom" Williams and kicker Austin MacGinnis.

Williams led the Wildcats in rushing, zipping for 486 yards and 6.6 yards per

carry, while living up to his nickname with three touchdown runs over 50 yards. He also returned kickoffs and was named Freshman All-America as a return man. MacGinnis nailed 21 of 27 field goals and set six school records.

In addition, MacGinnis and offensive guard Ramsey Meyers earned Freshman All-SEC honors. Four wide receivers provided immediate help at their position, while on the defensive side, first-year tackles Regie Meant and Matt Elam showed flashes of outstanding ability.

2015 SCHEDULE NOTES

• Kentucky will play eight home games in 2015, joining the 2007 season as the only years in school history that the Wildcats have had eight home contests.

 Kentucky has the nation's fifth most difficult schedule, according to the NCAA preseason evaluation.

• Kentucky's first nine opponents in 2015 advanced to postseason play last year. All totaled, 10 of UK's 12 opponents were in the postseason – nine bowl teams plus FCS playoff participant Eastern Kentucky.

• It will be Kentucky's first-ever meeting against UL Lafayette and Charlotte. Charlotte will play its first season as an FBS team (Conference USA) in 2015.

• For the second consecutive season, the UK-Louisville game will be on the final weekend of the regular season. Prior to 2014, the UK-UofL game had been played early in the season since the series renewed in 1994.

• Kentucky and Tennessee will face off in the month of October for the first time since 1909. It will only be the fourth time in UK's 125-year history it has faced Tennessee in the month of October.

• Kentucky will start SEC play against South Carolina for the first time in program history. UK had opened SEC play each of the past six seasons against Florida.

• The Wildcats will have a four-game home stretch from Sept. 19 to Oct. 15, marking the longest homestand since the 2001 team started the season with four straight home games.

• Kentucky's game against Auburn will be on Thursday, Oct. 15. It will be the first Thursday home game since 1939.

• UK ends the regular season with consecutive non-conference games for the first time since it entered the SEC in 1933.

UNITED TO A REAL OF A REAL



FOOTBALL

2015 TEAM INFORMATION

OFFENSE - 21

WIDE RECEIVERS

Jeff Badet, soph. Dorian Baker, soph. Blake Bone, soph. Joey Herrick, sr. Garrett Johnson, soph. Alexander Montgomery, soph. Ryan Timmons, jr. Charles Walker, soph. T.V. Williams, soph.

TIGHT ENDS

none

TACKLES

Kyle Meadows, soph. Jordan Swindle, sr.

GUARDS

Nick Haynes, soph. Ramsey Meyers, soph. Cole Mosier, soph. Zach West, sr.

CENTERS

Jon Toth, jr.

Reese Phillips, soph.

FULLBACKS none TAILBACKS

LETTERMEN RETURNING (45)

Mikel Horton, soph. Jojo Kemp, jr. Stanley "Boom" Williams, so.

DEFENSE - 21

ENDS

Farrington Huguenin, sr. Jabari Johnson, sr.

TACKLES

Matt Elam, soph. Cory "C.J." Johnson, sr. Melvin Lewis, sr. Regie Meant, soph.

LINEBACKERS

Daron Blaylock, sr. Ryan Flannigan, sr. Josh Forrest, sr. Jason Hatcher, jr. Khalid Henderson, sr.

QUARTERBACKS

Patrick Towles, jr.

CORNERBACKS Glenn Faulkner, sr. J.D. Harmon, jr. Jaleel Hytchye, jr. Cody Quinn, sr. Kendall Randolph, soph. Fred Tiller, sr.

SAFETIES

Zack Blaylock, jr. Blake McClain, jr. Marcus McWilson, jr. A.J. Stamps, sr.

SPECIALISTS - 3

KICKERS Austin MacGinnis, soph.

PUNTERS Landon Foster, sr.

SNAPPERS Kelly Mason, sr.

HOLDERS none

(Note: 2014 primary starters are listed in **bold**)

KENTUCKY FACTS

GENERAL INFORMATION

Location: Lexington, Ky. Enrollment: 30,000 President: Dr. Eli Capilouto (Alabama, 1971) Athletics Director: Mitch Barnhart (Ottawa, 1981) Faculty Representative: Joseph L. Fink III (Philadelphia College of Pharmacy and Science, 1970) Conference: Southeastern Conference, Eastern Division Nickname: Wildcats Colors: Blue and White (Blue PMS 286) Stadium: Commonwealth Stadium, constructed 1973 Stadium Capacity: 61,000 Surface: UBU Speed Series synthetic

COACHING STAFF

Head Coach: Mark Stoops Overall Record: 7-17 in two seasons UK Record: 7-17 in two seasons **Assistant Coaches:** Derrick Ansley, cornerbacks Jimmy Brumbaugh, defensive line Andy Buh, outside linebackers Jonathan Cooley, graduate assistant / defense Shannon Dawson, offensive coordinator, quarterbacks Max Drisko, graduate assistant / offense D.J. Eliot, defensive coordinator, inside linebackers Tommy Mainord, wide receivers Vince Marrow, tight ends, recruiting coordinator Mark Pelini, graduate assistant / offense John Schlarman, offensive line Chad Scott, running backs, running game coordinator

2015 SCHEDULE

| Sept. 5 | UL LAFAYETTE |
|----------|----------------------|
| Sept. 12 | at South Carolina |
| Sept. 19 | FLORIDA |
| Sept. 26 | MISSOURI |
| Oct. 3 | EASTERN KENTUCKY |
| Oct. 10 | open |
| Oct. 15 | AUBURN |
| Oct. 24 | at Mississippi State |
| Oct. 31 | TENNESSEE |
| Nov. 7 | at Georgia |
| Nov. 14 | at Vanderbilt |
| Nov. 21 | CHARLOTTE |
| Nov. 28 | LOUISVILLE |
| | |

OFFENSE - 13

WIDE RECEIVERS

Javess Blue Rashad Cunningham **Demarco Robinson**

TACKLES

Teven Fatmon-Nared **Darrian Miller**

GUARDS Max Godby

CENTERS none

TIGHT ENDS Steven Borden **Ronnie Shields**

QUARTERBACKS Maxwell Smith

FULLBACKS Darrell "D.J." Warren Jeff Witthuhn

LETTERMEN LOST (25)

TAILBACKS Josh Clemons **Braylon Heard**

DEFENSE - 11

ENDS Alvin "Bud" Dupree

Za'Darius Smith

TACKLES Christian Coleman **Michael Douglas**

LINEBACKERS

Tyler Brause Tre' Dunn TraVaughn Pascal

(Note: 2014 primary starters are listed in **bold**)

CORNERBACKS Rodney Cox Nate Willis

SAFETIES Eric Dixon Ashely Lowery

SPECIALISTS - 1

KICKERS

none

PUNTERS none

SNAPPERS none

HOLDERS

Jared Leet



ZZ.

15

FOOTBALL





FOOTBALL

HEAD COACH MARK **STOOPS**

Following Kentucky's upset of South Carolina last season -- the biggest fourth-quarter comeback in UK history -- Coach Mark Stoops excited the Big Blue Nation by proclaiming, "We're just getting started!"

Given the improvement evident on the field and the recruiting trail during his first two years on the job, and the blue-collar work ethic he displays daily, Stoops has a strong chance of fulfilling that vow. On the field, the Wildcats improved from two wins in his first season to five victories last season -- not the end result Stoops seeks, of course, but undeniable progress nonetheless.

Stoops' three recruiting classes have ranked higher in the Rivals.com rankings than any previous classes in the history of the recruiting evaluator.

With the reinvention of Commonwealth Stadium and construction of a new football training complex on the horizon. Stoops is continuing the enthusiasm and momentum he's inspired since being introduced as UK's head coach in December 2012. Now, Stoops turns his attention to his third season, where he will work to continue the turnaround of Wildcat on-field fortunes. Part of the acclaimed Stoops coaching family, he has a history of dramatic improvements during his time as defensive coordinator at Florida State and Arizona. Stoops was defensive coordinator at FSU from 2010-12, inheriting a unit ranked

108th in the NCAA in total defense and turning it into one of the nation's best. In the 2012 season, the Seminoles were second in the nation in total defense, allowing 254.1 yards per game, and sixth nationally in scoring defense at 14.7 points per game. Playing well against the run and the pass, FSU was third in the country in rushing defense and led the nation in pass defense. FSU led the ACC in seven defensive categories. Stoops also coached the defensive backs under head coach Jimbo Fisher.

Eight Seminoles on defense earned 2012 All-ACC honors, including four first-team selections, highlighted by one of the nation's top defensive end duos in Bjoern Werner and Cornellius Carradine, who combined for 24 sacks and 31 tackles for loss. Werner was a finalist for the 2012 Bronko Nagurski Award as the National Defensive Player of the Year and was among the national leaders in sacks with 13. Stoops also coached cornerback Ronald Darby to ACC Defensive Rookie of the Year.

The Seminoles' prowess was a continuation of the 2011 season, when Stoops' defenders led the nation in fewest yards allowed per carry (2.3), ranked fourth in the nation in total defense (275 yards per game), second in rushing defense (82.7 ypg), fourth in scoring defense (15.1 points per game), and eighth in tackles for loss (8.6 per game) and quarterback sacks (3.1 per game). FSU led the ACC in eight defensive categories.

Stoops overhauled the Florida State defense in 2010, his first season as defensive coordinator. The Seminoles gave up 19.6 points per game, third-best in the ACC and 20th nationally. FSU ranked 42nd nationally in total defense that season; in contrast, the team was 108th nationally in total defense and 94th in scoring defense in 2009, the year before Stoops' arrival. FSU improved its overall defense by more than 80 yards per game, primarily by limiting opponents to 75 fewer rushing yards per game. The Seminoles ranked third in the nation in guarterback sacks and were 21st in tackles for loss. In the secondary, Stoops coached Xavier Rhodes to ACC Defensive Rookie of the Year honors and National Defensive Freshman of the Year accolades.

During Stoops' three seasons, FSU went 10-4, 9-4 and 12-2, including wins over South Carolina in the 2010 Chick-fil-A Bowl, Notre Dame in the 2011 Champs Sports Bowl and Northern Illinois in the 2013 Orange Bowl.

Stoops was defensive coordinator and DBs coach at Arizona from 2004-09, working for his brother, Mike, who was head coach of the Wildcats. During Mark's time there, Arizona's records



FOOTBALL

improved steadily, going 3-8, 3-8, 6-6, 5-7, 8-5 and 8-5. The Wildcats advanced to the Las Vegas Bowl and Holiday Bowl during the last two years. Mark and Mike are also brothers of Oklahoma head coach Bob Stoops, with Mark being the youngest of the three. Mike is currently the defensive coordinator on Bob's staff at Oklahoma.

Stoops inherited an Arizona unit that was 109th in the nation in total defense and 107th in scoring defense in 2003, the year before he arrived. By the end of his term at Arizona, the Wildcats ranked in the nation's top 25 in total defense his final two seasons and ranked as high as 33rd in scoring defense.

Prior to Arizona, Stoops coached the defensive backs three years at Miami (Fla.). The 2001 national champion Hurricanes led the nation in pass efficiency defense, scoring defense and turnover margin. That team also established a school record with 27 interceptions and 45 total takeaways.

Stoops' 2002 secondary led the nation in pass defense and pass efficiency defense. Despite having to replace all four starters in the defensive backfield, the 2003 team led the nation in pass defense. In his three seasons, Miami went 35-3, including the 12-0 Rose Bowl title campaign, plus appearances in the Fiesta and Orange bowls. Ten Miami defensive backs who played at least one

season under Stoops were eventually selected in the National Football League draft – seven in the first round.

Stoops got his first experience in leading a defense as co-defensive coordinator at Houston in the 2000 season. He coached the secondary at

Wyoming from 1997-99 and the Cowboys notched three straight winning seasons. A highlight of his time there was a school-record 24 interceptions in the '97 season. His first fulltime coaching job was in 1996 at South Florida, helping USF in the start-up of its program before the Bulls had their first kickoff in '97.

Stoops has recruited and developed numerous outstanding defensive backs, many of whom went on to National Football League careers. Among the notables are Antoine Cason and Michael Johnson at Arizona, Miami's Philip Buchanon, Kelly Jennings, Brandon Meriweather, Ed Reed, Antrel Rolle, Mike Rumph and Sean Taylor and Wyoming's Brian Lee.

Stoops was raised in Youngstown, Ohio. Like his brothers, Mark played in the secondary at the University of Iowa for Hall of Fame coach Hayden Fry. He

participated in four bowl games as a player. Fry hired Stoops as a graduate assistant coach at Iowa in the 1990 and '91 seasons. The Hawkeyes won the 1990 Big Ten title and played in the Rose Bowl, duplicating feats Stoops also achieved as a player. Stoops went on to coach four years in high school before entering the collegiate ranks.

Stoops and his wife, Chantel, have two sons, Will and Zack.

STOOPS' COACHING HISTORY

| Year | School | Position | W-L | Postseason |
|---------|---------------|-------------------------------|--------|---------------|
| 1990 | lowa | Graduate Assistant | 8-4 | Rose |
| 1991 | lowa | Graduate Assistant | 10-1-1 | Holiday |
| 1992-95 | Nordonia HS | Defensive Backs | | |
| 1996 | South Florida | Defensive Backs | 0-0 | |
| 1997 | Wyoming | Defensive Backs | 7-6 | |
| 1998 | Wyoming | Defensive Backs | 8-3 | |
| 1999 | Wyoming | Defensive Backs | 7-4 | |
| 2000 | Houston | Co-Defensive Coord., Safeties | 3-8 | |
| 2001 | Miami (Fla.) | Defensive Backs | 12-0 | Rose |
| 2002 | Miami (Fla.) | Defensive Backs | 12-1 | Fiesta |
| 2003 | Miami (Fla.) | Defensive Backs | 11-2 | Orange |
| 2004 | Arizona | Defensive Coordinator, DBs | 3-8 | |
| 2005 | Arizona | Defensive Coordinator, DBs | 3-8 | |
| 2006 | Arizona | Defensive Coordinator, DBs | 6-6 | |
| 2007 | Arizona | Defensive Coordinator, DBs | 5-7 | |
| 2008 | Arizona | Defensive Coordinator, DBs | 8-5 | Las Vegas |
| 2009 | Arizona | Defensive Coordinator, DBs | 8-5 | Holiday |
| 2010 | Florida State | Defensive Coordinator, DBs | 10-4 | Chick-fil-A |
| 2011 | Florida State | Defensive Coordinator, DBs | 9-4 | Champs Sports |
| 2012 | Florida State | Defensive Coordinator, DBs | 12-2 | Orange |
| 2013 | Kentucky | Head Coach | 2-10 | |
| 2014 | Kentucky | Head Coach | 5-7 | |

STOOPS' IMPROVEMENTS AS DEF. COORDINATOR

* indicates the season before Stoops arrived

ARIZONA - NATIONAL RANKINGS

| | Total | Scoring | Rush | Pass | Pass |
|-------|---------|---------|---------|---------|-----------------|
| | Defense | Defense | Defense | Defense | Efficiency Def. |
| 2003* | 109 | 107 | 84 | 112 | 112 |
| 2004 | 61 | 55 | 30 | 101 | 83 |
| 2005 | 86 | 64 | 93 | 72 | 66 |
| 2006 | 49 | 35 | 42 | 69 | 62 |
| 2007 | 53 | 59 | 47 | 71 | 33 |
| 2008 | 24 | 33 | 39 | 23 | 14 |
| 2009 | 25 | 53 | 29 | 33 | 37 |

FLORIDA STATE - NATIONAL RANKINGS

| | Total | Scoring | Rush | Pass | Pass |
|-------|---------|---------|---------|---------|-----------------|
| | Defense | Defense | Defense | Defense | Efficiency Def. |
| 2009* | 108 | 94 | 108 | 77 | 110 |
| 2010 | 42 | 20 | 29 | 71 | 37 |
| 2011 | 4 | 4 | 2 | 20 | 25 |
| 2012 | 2 | 7 | 4 | 6 | 4 |



FOOTBALL

DERRICK ANSLEY

Now in his third season at Kentucky, Derrick Ansley has expanded responsibilities heading into the 2015 season.

Ansley, who coached cornerbacks the last two years, will guide the entire Wildcat secondary in the coming season.

With the exception of departed safety Ashely Lowery, Kentucky's secondary returns mostly intact. Three senior starters, safety A.J. Stamps and cornerbacks Fred Tiller and Cody Quinn, headline the returnees. Versatile junior Blake McClain has been a part-time starter at nickelback for two years and can play any position in the defensive backfield. Several more veterans provide plenty of competition, and additional redshirts and signees give Ansley significantly more depth and experience than he had a year aqo.

Last season, Ansley helped lead the UK defense which scored a school-record six defensive touchdowns and created 23 turnovers, ranking second in the SEC in turnover margin.

Ansley joined the Wildcat staff after a one-year term at Tennessee. In his one season, Ansley helped the Volunteers improve their national ranking in interceptions from 86th to 56th. He came to UT in Feb. 2012 after accepting the position of defensive back coach at Central Florida in Dec. 2011.

Ansley was a defensive graduate assistant coach with Alabama in 2010-11, helping the Crimson Tide to a 22-4 record, including the 2011 national championship season. Alabama went 10-3 in Ansley's first year en route to a win in the Capital One Bowl over Michigan State. The Tide won the 2011 national championship to finish a 12-1 season.

The Crimson Tide had one of the best defenses in the country both years Ansley was on staff, ranking fifth in total defense, third in scoring defense, sixth in pass efficiency defense and 13th in passing defense in 2010. In 2011, Alabama led the nation in total defense, scoring defense, passing defense and pass efficiency defense. Ansley also helped tutor Mark Barron, Dre Kirkpatrick and DeQuan Menzie to All-America honors in 2011.

Ansley spent five seasons coaching at NCAA Division III Huntingdon College in Montgomery, Ala. before taking the graduate assistant position with Alabama. During his five-year stint with the Hawks, Ansley helped guide the team to its firstever winning season and the school's first playoff appearance. The Hawks posted a winning record four of the five seasons he was on staff, including two eight-win seasons.

The year before Ansley got to Huntingdon, the team had 12 interceptions and 23 pass breakups. Those numbers improved to 15 interceptions and 44 pass breakups in year one. In Ansley's final season with Huntington, the Hawks had 22 interceptions and an impressive 56 pass breakups.

Ansley had a very successful collegiate playing career at Troy University, starting 40 consecutive games for the Trojans. The defensive back had a great junior season in 2003, finishing third in the nation in interceptions with nine pickoffs. He was first-team All-Sun Belt Conference in 2004, Troy's first season in the league. He graduated in 2005 with a bachelor's degree in broadcast journalism and was working on his master's in human environmental sciences at Alabama.

Ansley is originally from Tallassee, Ala. Derrick and his wife Alaea have a daughter, Selena.

THE DERRICK ANSLEY COACHING FILE

| Year | School | Position, Postseason |
|--------------|--------------------|--|
| 2005-07 | Huntingdon College | Defensive Backs |
| 2008-09 | Huntingdon College | Defensive Backs, Recruiting Coordinator; one Division III playoff appearance |
| 2010-11 | Alabama | Graduate Assistant / Defense; two bowl games, one national championship |
| 2012 | Tennessee | Cornerbacks |
| 2013-14 | Kentucky | Cornerbacks |
| 2015-present | Kentucky | Defensive Backs |



FOOTBALL

JIMMY BRUMBAUGH

The 2015 National Football League Draft was an exciting time for Kentucky defensive line coach Jimmy Brumbaugh, who saw two of his proteges selected. End/OLB Alvin "Bud" Dupree was taken in the first round by Pittsburgh Steelers. End Za'Darius Smith was tabbed in Round 4 by the Baltimore Ravens.

Dupree had earned All-Southeastern Conference honors the last two years, including first-team honors as a senior, and finished his career No. 2 on the UK career sack list.

A former All-SEC player himself, Brumbaugh has had three players earn the honor during his two years at Kentucky as Smith and tackle Donte Rumph also were chosen in 2013.

For the coming season, Brumbaugh begins the rebuilding process with one returning starter, nose guard Melvin Lewis, and several additional lettermen.

As a former professional football player, a protege of legendary defensive line coach Pete Jenkins, and a member of the LSU staff when the Tigers won the 2007 national championship, Brumbaugh has a pedigree of success.

Prior to UK, Brumbaugh's most recent major-college stop was a two-year stint at Syracuse, where he coached defensive tackles in 2011 and the defensive line in 2010. Brumbaugh helped guide the team to an 8-5 record his first season and a victory over Kansas State in the 2010 New Era Pinstripe Bowl.

SU showed drastic improvements in national defensive rankings in 2010 under Brumbaugh, moving from 81st in scoring defense to 17th and 37th in total defense to seventh. One of the reasons for the defensive improvements was two-time All-Big East defensive end Chandler Jones, who was drafted 21st overall by the New England Patriots in the 2012 NFL Draft.

Prior to Syracuse, Brumbaugh coached the defensive line at Louisiana Tech in 2008 and 2009, helping the Bulldogs to an 8-5 record, including a win in the 2008 Independence Bowl over Northern Illinois. Brumbaugh took over a defensive front that ranked 46th nationally against the rush in 2007 and moved that ranking to 13th at the conclusion of 2008.

Brumbaugh's line was led by D'Anthony Smith, who was a two-time first-team All-Western Athletic Conference performer. Louisiana Tech earned 27 sacks in 2008, which was the most by a Bulldog team in nearly a decade. Tech also recorded its first shutout since 1996, spanning 148 games.

In addition to coaching, the native of Keystone Heights, Fla., also has experience in strength and conditioning. Brumbaugh served two seasons as an assistant strength and conditioning coordinator at LSU in 2006 and 2007, helping the Tigers to the 2007 national championship. While with LSU, Brumbaugh helped produce 12 NFL draft selections, including five first-round picks.

Brumbaugh got his first coaching role at Jacksonville State as a student assistant as the Gamecocks won the 2004 Ohio Valley Conference championship and a 9-2 record. He spent the 2005 season at Tennessee-Chattanooga as the defensive line coach.

In 2012, Brumbaugh was at East Mississippi Community College, where he was in charge of the defensive line and the strength and conditioning coordinator. Brumbaugh helped lead the Lions to a top-10 national ranking with an 8-2 record and the Missisippi North Division championship. Brumbaugh's defensive line combined for 224 tackles, including 44.5 tackles for loss, 21.5 sacks and seven fumbles forced. For the season, the EMCC defense allowed just 74.5 rushing yards per game and only 15.3 points per game.

In just one season, Brumbaugh developed six defensive linemen who signed Division I scholarships, including end Za'Darius Smith at Kentucky. Smith was rated as the nation's No. 1 junior college strongside defensive end prospect by JCGridiron.com.

During his playing days at Auburn, Brumbaugh started 44 of his 48 career games, gathering 291 tackles and 15 sacks as a nose tackle and defensive tackle. Brumbaugh was named Freshman All-SEC in 1995, second-team All-SEC in 1996 and first-team All-SEC in 1997. He helped the Tigers earn the 1997 SEC Western Division championship and play in three bowl games, winning two.

After his collegiate career ended, Brumbaugh signed a free-agent deal with the San Francisco 49ers in 2000 although most of his professional playing career was spent in the XFL with the Birmingham Bolts and in arena football with the Georgia Force and Birmingham Steel Dogs.

Brumbaugh graduated from Auburn with a degree in health and human performance. He is married to the former Kelly Jones. They have two sons, Legend and Nash.

THE JIMMY BRUMBAUGH COACHING FILE

| COACHING EAPERIE | INCE | |
|------------------|-----------------------|--|
| Year | School | Position, Postseason |
| 2004 | Jacksonville State | Student Assistant / Defensive Line; Division I-AA playoffs |
| 2005 | Tennessee-Chattanooga | Defensive Line |
| 2006-07 | LSU | Assistant Strength & Conditioning Coordinator; two bowl games, one national champ. |
| 2008-09 | Louisiana Tech | Defensive Line, one bowl game |
| 2010 | Syracuse | Defensive Line, one bowl game |
| 2011 | Syracuse | Defensive Tackles |
| 2012 | East Mississippi CC | Defensive Line, Strength and Conditioning Coordinator; junior college state playoffs |
| 2013-present | Kentucky | Defensive Line |
| | | |



FOOTBALL

ANDY **BUH**

Andy Buh, who has been defensive coordinator or co-defensive coordinator at Stanford, Nevada and California, also coached for a Big Ten champion at Wisconsin, has joined the Kentucky staff as outside linebackers coach.

Buh's coaching legacy includes helping engineer major turnarounds at Stanford and Nevada, making four consecutive bowl appearances from 2009-12 and sending numerous players to the NFL.

Buh (pronounced same as "boo") coached most recently at California, where he was the defensive coordinator and linebackers coach in 2013. The Golden Bear defense was ravaged by injuries that year as 16 players from the team's preseason two-deep were sidelined for a total of 109 games. A highlight was the performance of All-Pac-12 defensive lineman Deandre Coleman, who now plays for the Miami Dolphins.

Buh was the linebackers coach at Wisconsin in 2012 and the UW defense ranked in the nation's top 25 in several statistical categories, including 15th in the nation in total defense and 17th in scoring defense.

Individually, Wisconsin linebacker Mike Taylor ranked 25th in the nation in total tackles. Linebacker Chris Borland received All-Big Ten honors. Borland played for the San Francisco 49ers and Taylor was a member of the reserve squad for Seattle.

Prior to Wisconsin, Buh was defensive coordinator and linebackers coach at Nevada in 2010-11. In his first season, Buh helped lead Nevada to arguably the greatest season in school history with a 13-1 record, tying for the Western Athletic Conference championship and defeating Boston College in the Kraft Fight Hunger Bowl. Defensive end Dontay Moch led the WAC with 22 tackles for loss. Moch, Kaelin Burnett, Brandon Marshall and James Michael Johnson all went on to the NFL.

The Wolf Pack went 7-6 in his second season and played Southern Mississippi in the Hawaii Bowl, limiting the nation's No. 15 scoring offense to 13 points and 125 yards below its season average. Nevada was led by first-team All-America defensive tackle Brett Roy.

Buh's success came after inheriting a unit that had ranked 91st nationally in total defense in 2009, the season before his arrival. By 2011, Nevada had improved to 52nd nationally in total defense. Buh also was part of a major turnaround during his term at Stanford. He was linebackers coach in 2007 for a team that had gone 1-11 the year before. The 2007 squad improved to four wins, including one of the greatest upsets in college football history – as a 41-point underdog, the Cardinal scored a 24-23 road victory at Southern California.

Buh was promoted by then-head coach Jim Harbaugh to co-defensive coordinator for his final two seasons. In his first year as co-defensive coordinator, Stanford improved to five wins. In 2009, Stanford played in the Sun Bowl, the school's first bowl appearance since 2001, and had four players receive All-Pac-12 honors, including NFL All-Pro cornerback Richard Sherman.

A native of Escondido, Calif., Buh played linebacker for two seasons at Palomar College, where he helped the team to a share of the 1991 Junior College Grid-Wire national championship as a freshman. He was a juco All-American as a sophomore. Buh went on to play at Nevada in 1993-94 and was part of a Big West championship team as a senior.

After a year coaching at his high school alma mater, Buh began collegiate coaching at Nevada. He was a defensive administrative assistant at California in 2000-01.

Buh coached linebackers at San Diego State at 2002-05. At SDSU, Buh coached six players who advanced to the NFL, including Kirk Morrison, a first-team All-American and two-time Mountain West Conference Defensive Player of the Year. Morrison went on to play eight years in the NFL. Buh coached one season at Fresno State before going to Stanford.

Buh's wife, Kelly, is a native of New Albany, Ind. They have two sons, Luke and Logan.

THE ANDY BUH COACHING FILE

| COACHING EXPER | IENCE | |
|----------------|-----------------|--|
| Year | School | Position, Postseason |
| 1996 | Orange Glen HS | |
| 1997-98 | Nevada | Graduate Assistant |
| 1999 | Nevada | Defensive Backs, Special Teams |
| 2000-01 | California | Defensive Administrative Assistant |
| 2002-05 | San Diego State | Linebackers |
| 2006 | Fresno State | Graduate Assistant |
| 2007 | Stanford | Linebackers |
| 2008-09 | Stanford | Co-Defensive Coordinator, Linebackers, one bowl game |
| 2010-11 | Nevada | Defensive Coordinator, Linebackers, two bowl games |
| 2012 | Wisconsin | Linebackers, one bowl game |
| 2013 | California | Defensive Coordinator, Linebackers |
| 2015-present | Kentucky | Outside Linebackers |
| | | |



FOOTBALL

SHANNON DAWSON

Shannon Dawson, who helped build some of the nation's most prolific offenses at West Virginia, has joined the Kentucky staff as offensive coordinator and quarter-backs coach.

Dawson spent four seasons at WVU, including the last three as offensive coordinator. A year ago, West Virginia ranked 12th in the nation in total offense, averaging 499.8 yards per game, and was ninth nationally in passing offense with 317 yards per contest. The Mountaineers tallied 33.5 points per game and set a school record by scoring at least 30 points in eight consecutive games. WVU also averaged more than 182 rushing yards per game.

Individually, quarterback Clint Trickett threw for more than 3,000 yards. Wide receiver Kevin White caught 109 passes for 1,447 yards and 10 touchdowns en route to first-team All-America honors. Three running backs rushed for at least 450 yards each.

> Dawson's first season at WVU was 2011 when he joined the staff of Dana Holgorsen as inside receivers coach. WVU went 10-3 and was co-champion of the Big East Conference, one of five league title teams Dawson has helped coach during his career. WVU ranked in the nation's top 15 teams in scoring offense, total offense and passing offense that season. The Mountaineers capped the campaign with a 70-33 win over Clemson in the Orange Bowl, setting the bowl's scoring record. Dawson's role expanded to offensive coordinator in 2012 as the Mountaineers rated top-10 nationally in scoring offense (39.5 points per game), total offense

(502 yards per game) and passing (330.1 yards per game). WVU advanced to the Pinstripe Bowl. Dawson coached the receiving duo of Tavon Austin and Stedman Bailey, who each earned All-America recognition and combined to tie or break 26 school records. Bailey caught 114 passes for 1,622 yards while leading the nation with 25 touchdown receptions. Austin also caught 114 balls and topped the 1,000-yard receiving mark. Austin was the Paul Hornung Award winner for college football's most versatile player and the Jet Award for the top returner in the nation. Both players were selected by St. Louis in the NFL Draft, Austin as the eighth pick of the first round and Bailey in the third round.

In addition to his coordinator responsibilities, Dawson coached the quarterbacks in 2013-14 and WVU threw for more than 3,000 yards each season.

A native of Clinton, La., Dawson played his college football at Wingate (N.C.) University as a quarterback and wide receiver. He began his coaching career as receivers coach at his alma mater in 2002.

Dawson linked with former Kentucky head coach Hal Mumme in 2003-04, helping revive a program at Southeastern Louisiana that had been dormant for 17 years. He also coached with Mumme at New Mexico State in 2005.

Dawson went to Millsaps College as offensive coordinator and quarterbacks coach in 2006-07. The Majors won the Southern Collegiate Athletic Conference championship both years, the first back-to-back titles in school history, and quarterback Juan Joseph was two-time SCAC Offensive Player of the Year. Millsaps played in the NCAA Division III playoffs in 2006.

Dawson moved to Stephen F. Austin University as offensive coordinator and quarterbacks coach from 2008-10. Coming off a winless season and only 16 points per game in 2007, Dawson orchestrated an amazing turnaround in SFA's offensive fortunes. In his first season, the Lumberjacks ranked third in the nation in passing offense, 13th in total offense and 14th in scoring offense.

SFA won or shared the Southland Conference championship the next two seasons, advancing to the Football Championship Subdivision playoffs both years. In 2009 and '10, SFA led the nation in passing offense while ranking in the top six nationally in total offense and scoring. Quarterback Jeremy Moses was a two-time All-American, two-time Southland Conference Offensive Player of the Year and won the Walter Payton Award as the FCS National Player of the Year. Wide receivers Dominique Edison and Contrevious Parks went on to play in the NFL.

Shannon and his wife, Chelsea, have a daughter, Acelyn.

THE SHANNON DAWSON COACHING FILE

| COACHING EXPERIENCE | | |
|---------------------|---------------------|--|
| Year | School | Position, Postseason |
| 2002 | Wingate | Wide Receivers |
| 2003 | Southeast Louisiana | Offensive Quality Control |
| 2004 | Southeast Louisiana | Running Backs |
| 2005 | New Mexico State | Graduate Assistant / Offense |
| 2006-07 | Millsaps | Offensive Coordinator, Quarterbacks, one Division III playoffs |
| <u>2008-10</u> | Stephen F. Austin | Offensive Coordinator, Quarterbacks, two FCS playoffs |
| 2011 | West Virginia | Inside Receivers, one bowl game |
| 2012 | West Virginia | Offensive Coordinator, Receivers, one bowl game |
| 2013-14 | West Virginia | Offensive Coordinator, Quarterbacks, one bowl game |
| 2015-present | Kentucky | Offensive Coordinator, Quarterbacks |



FOOTBALL

DEFENSIVE COORD., INSIDE LINEBACKERS

D.J. Eliot, who sparked Kentucky to a school-record six defensive touchdowns last season, is in his third year as defensive coordinator and inside linebackers coach.

Kentucky's 2014 defense created 23 turnovers, including the record six returned for TDs, as the Wildcats finished second in the Southeastern Conference in turnover margin. UK made a significant improvement in yards allowed per play, jumping 45 places in the rankings from 2013 to 2014, finishing in the top half of the nation in that statistic. The Cats also improved to sixth in the SEC in quarterback sacks.

In his first two years with UK, Eliot has seen five of his defensive players earn All-SEC recognition and three have become NFL draft choices. In 2015, Alvin "Bud" Dupree was taken in the first round by Pittsburgh and Za'Darius Smith was a fourth-round pick by Baltimore.

Eliot's top linebackers, Avery Williamson in 2013 and Josh Forrest in 2014, each totaled more than 100 tackles, finished among the SEC's top-five tacklers and earned All-SEC honors.

Prior to UK, Eliot helped Mark Stoops orchestrate a magnificent revival of the defense at Florida State, where Eliot coached defensive ends from 2010-12. In 2012, he helped lead FSU to one of the best defensive campaigns in school history en route to a 12-2 record, the Atlantic Coast Conference championship and a 2013 Orange Bowl victory.

The year before Eliot and Stoops arrived in Tallahassee, the Seminoles ranked 108th in total defense and rushing defense. But in 2012, FSU ranked second nationally in total defense (254.1 yards per game) and sixth in scoring defense (14.7 points per game). FSU also allowed only 3.86 yards per play, leading the nation in that category. In each of Eliot's first two years on the job, FSU ranked among the nation's top-10 teams in sacks and the top 25 in tackles for loss. Eliot's players also had outstanding individual achievements.

 Bjoern Werner had 13 sacks in 2012, leading the ACC and tying for third nationally in sacks. He was firstteam All-America and the ACC Defensive Player of the Year. He was a first-round pick in the 2013 NFL Draft.

 Brandon Jenkins earned All-ACC honors in 2010 and '11 before sustaining a season-ending injury in the 2012 opener. Despite not playing the remainder of the year, he was still a fifth-round selection in the NFL Draft.

 After Jenkins' injury, Cornellius Carradine went from FSU backup to joining Werner as first-team All-ACC. He had 11 sacks, second in the ACC behind his teammate, and 15th nationally. He went in the second round of the NFL Draft.

• Under Eliot's guidance, Markus White had a breakout season in 2010 and played three seasons in the NFL.

Werner and Carradine formed the top defensive end tandem in the nation in 2012 with a combined 24 sacks and 31 total tackles for loss. In 2011, FSU limited opponents to just 2.35 yards per carry, which led the nation in that category. In Eliot's first season at FSU, the 'Noles tied for the national lead for most sacks with 48.

Eliot and Stoops first became acquainted at Wyoming, where Stoops coached the defensive backs while Eliot played linebacker. The two coached together at Wyoming as Eliot was a graduate assistant in 1999.

The two continued to work together in 2000 when Stoops joined the staff at the University of Houston as the co-defensive coordinator/safeties coach and Eliot was a graduate assistant. Eliot remained at Houston through 2001 before rejoining Stoops in 2002 at Miami (Fla.) as a grad assistant. The two helped lead the Canes to a 12-1 record and a berth in the Fiesta Bowl.

Eliot earned his first full-time coaching position in 2003 at Texas State. The Bobcats went from a 4-8 record to 5-6 to 11-3 in the 2005 season, which featured a Southland Conference championship and a berth in the semifinals of the Division I-AA playoffs.

Eliot helped lead a defensive turnaround at Texas State. In his first season, TSU gave up 34.8 points per game, 394.6 yards per game and 191.3 rushing yards per game. Two years later, the Bobcats gave up only 20.3 points per game, 313.9 yards per game and 136.2 rushing yards per game.

Eliot moved from Texas State to Tulsa, helping lead the Golden Hurricane to an 8-5 record and an appearance in the 2006 Armed Forces Bowl. As linebackers coach, Eliot developed Nick Bunting into the Conference USA Defensive Player of the Year and all three of his LBs, Bunting, Nelson Coleman and Chris Chamberlain, earned All-CUSA honors. Chamberlain played several years in the NFL.

After Tulsa, Eliot coached three seasons (2007-2009) at Rice as the recruiting coordinator and defensive line coach. His best year was in 2008 when the Owls went 10-3 and won the Texas Bowl. It was a historic season, serving as the Owls' first 10-win season since 1949 and first bowl victory since 1950.

Two of the players Eliot recruited and developed were defensive ends Scott Solomon and Cheta Ozougwu, who led Conference USA linemen in 2009 with 124 combined tackles along with 21 tackles for loss and 11 sacks. Both Solomon and Ozougwu became All-CUSA selections and are in the NFL.

A native of Edmond, Okla., Eliot graduated from Wyoming with a degree in natural science. He earned a master's degree in education at Houston. He and his wife, Miekel, have one son, Dawson, and three daughters, Drue, Page and Reace.

THE **D.J. ELIOT** COACHING FILE

| Year | School | Position, Postseason |
|--------------|---------------|---|
| 1999 | Wyoming | Graduate Assistant |
| 2000-01 | Houston | Graduate Assistant |
| 2002 | Miami (Fla.) | Graduate Assistant, one bowl game |
| 2003 | Texas State | Defensive Backs |
| 2004-05 | Texas State | Linebackers, Division I-AA playoffs |
| 2006 | Tulsa | Linebackers, one bowl game |
| 2007-09 | Rice | Recruiting Coordinator, Defensive Line; one bowl game |
| 2010-12 | Florida State | Defensive Ends; three bowl games |
| 2013-present | Kentucky | Defensive Coordinator, Inside Linebackers |



FOOTBALL

TOMMY **MAINORD**

Tommy Mainord continues to develop a deeper, more experienced group of pass catchers in his third season as wide receivers coach at Kentucky.

Mainord has seven lettermen returning, plus two players who missed last season because of injury. With an infusion of talented newcomers as well, Mainord is poised to take another step in developing a top-flight set of receivers.

Mainord brought several years of offensive coaching success to Lexington, including 2010-12 with Texas Tech. In every season in Lubbock, Mainord helped lead TTU to top-10 national rankings in passing offense, top 15 in total offense and top 25 in scoring offense. The Red Raiders increased their production in all three categories every season under Mainord, including finishing the 2012 season ranked second in passing offense (355.9 yards per game), 13th in total offense (495.8 ypg) and 20th in scoring offense (37.5 points per game). Mainord coached two of the best receivers in college football in 2012. Darrin Moore finished 12th nationally in receptions per game with 92 catches for 1,032

yards and 13 touchdowns, while Eric Ward was 19th with 82 catches for 1,053 yards and 12 TDs.

The success in 2012 was spurred off the solid season the Red Raider offense posted in 2011, when TTU finished seventh in passing offense, racking up 4,145 passing yards. Mainord's squad also performed well in his first season, including Lyle Leong, who ranked second nationally with 19 touchdown catches. Before his stint in

Lubbock, Mainord was named the offensive coordinator at Lamar in Sept. 2008 as the Cardinals' program began preparation to return to the field in 2010 after being dormant for more than 20 years.

Mainord had a three-year stint at Sam Houston State in 2005-07, spending three seasons as an assistant coach for wide receivers or running backs. In 2007, SHS ranked 16th in the country in passing offense and 21st in total offense. Following the '07 season, Mainord was promoted to co-offensive coordinator but he departed before the next season began.

Mainord tutored several talented players while with the Bearkats, including D.D. Terry, who rushed for a school-record 1,328 yards to rank seventh in the Football Championship Subdivision and pace the Southland Conference. Terry was honored as the Southland Conference Offensive Player of the Year and was one of 16 finalists for the Walter Payton Award, which honors the Division I FCS Offensive Player of the Year.

Mainord cut his teeth in coaching at his alma mater, spending six seasons at Tarleton State. Mainord began his coaching career as a student assistant in 1999, followed by two years as a graduate assistant from 2000-01, helping the team to the Lone Star Conference Championship in '01 with a 10-3 record. The Texans also won the LSC North Division Title in 2002 and 2003.

Tarleton State had a solid offensive season in 2004 while Mainord was coaching quarterbacks and running backs. Derrick Ross, who earned NCAA Division II honorable mention All-America honors and was an NCAA All-Region and All-Lone Star Conference first-team selection. Ross gained 1,560 yards in 10 games for the Texans, which was the best rushing total by an LSC back in 14 seasons.

The Texans also had a great offensive season in 2001, gathering 1,773 yards and scoring 24 touchdowns on the ground en route to a top-10 national ranking and advancing to the NCAA Division II quarterfinals.

Mainord played baseball at TSU before joining the football program as a student assistant coach. He graduated with a bachelor's degree in health and sports science in 2000 and his master's degree in education in 2001.

Mainord grew up with the game of football as his father, Carlos, was a National Football League coach with Chicago, New Orleans, Carolina and St. Louis and also coached in college at Texas Tech, Miami (Fla.) and Rice.

Mainord and his wife, Tiffany, have a daughter, Maecee, and a son, Davis.

THE TOMMY MAINORD COACHING FILE

| COACHING EXPERIENCE | | | | |
|---------------------|-------------------|--|--|--|
| Year | School | Postion, Postseason | | |
| 1999 | Tarleton State | Student Assistant | | |
| 2000-01 | Tarleton State | Graduate Assistant; one appearance Division II playoffs | | |
| 2002-04 | Tarleton State | Quarterbacks, Running Backs; one appearance Division II playoffs | | |
| 2005 | Sam Houston State | Wide Receivers | | |
| 2006 | Sam Houston State | Running Backs | | |
| 2007 | Sam Houston State | Wide Receivers | | |
| 2008-09 | Lamar | Offensive Coordinator | | |
| 2010-12 | Texas Tech | Outside Receivers, two bowl games | | |
| 2013-present | Kentucky | Wide Receivers | | |



TIGHT ENDS, RECRUITING COORDINATOR

In addition to his contributions as tight ends coach at Kentucky, Vince Marrow is also the recruiting coordinator for the Wildcats.

When bringing Marrow to Kentucky, head coach Mark Stoops spoke prophetically -- "His diverse experiences as a coach and NFL player will be invaluable to our players and our program. He also is a great recruiter, especially with his outstanding connections in Ohio."

Kentucky's three recruiting classes under the current staff are UK's three highest-rated groups in the history of the Rivals.com evaluation. Marrow has played a key role in those efforts, spearheaded with numerous signees who hail from the Buckeye State.

Stoops and Marrow, both from Youngstown, Ohio, knew each other as children before playing football together at Cardinal Mooney High School. Marrow went on to have a successful playing career collegiately and professionally as a tight end before entering the coaching ranks.

Marrow (pronounced the same as in the term "bone marrow") came to UK from Nebraska, where he coached the Cornhuskers' tight ends for two years. In 2012, Marrow helped guide NU's tight ends to a combined 48 catches for 651 yards and five touchdowns, while their blocking ability helped NU rank eight in the country in rushing offense. Two of Marrow's tight ends, Ben Cotton and Kyler Reed, who ranked fourth and sixth on the team respectively in receiving, earned honorable-mention All-Big Ten honors. The Huskers went 10-4 and played in the Capital One Bowl.

Marrow's knowledge and coaching had an impact on the Nebraska offense as the Cornhuskers ranked 26th in total offense and 28th in scoring offense nationally, an improvement from 44th in total offense and 39th in scoring offense the year before he arrived.

Marrow showed an impact on the Huskers' offense in his first season, helping Nebraska average nearly 30 points per game in 2011, scoring at least two touchdowns in every game throughout the season, a feat that an NU team had accomplished only twice in the past 10 seasons. The Cornhuskers went 9-4, including a trip to the Capital One Bowl.

Although Marrow's title was graduate assistant in his term at Nebraska, he had an expanded role in the spring of 2012, getting to hit the recruiting trail after Nebraska was granted a waiver from the NCAA to allow Marrow to recruit off campus while associate head coach Barney Cotton was unable to recruit because of surgery. Marrow made an immediate impact on NU's recruiting in Ohio.

Prior to his stint at Nebraska, Marrow spent six years in the coaching ranks, mostly in professional football with NFL Europe and the United Football League. The year before joining the staff at NU, Marrow was tight ends coach with the Omaha Nighthawks of the UFL.

Before serving as the head coach of Holland High School in Springfield, Ohio in 2009, Marrow earned his first collegiate coaching position at his alma mater, Toledo, in 2008. Marrow coached the Rockets' tight ends, helping John Allen and Tom Burzine to finish third and fifth on the team in receiving, respectively.

Marrow began his coaching career in NFL Europe, coaching tackles and tight ends with the Rhein Fire (Düsseldorf, Germany) from 2006-07 before holding the same position with the Berlin Thunder from 2005-06.

Marrow had a professional playing career as a member of NFL rosters on five teams, including Buffalo, Carolina, New York Jets, Chicago and San Francisco. After his NFL days ended, Marrow played for the Frankfurt Galaxy of NFL Europe in 1998, earning all-league honors with 32 receptions for 345 yards. He also played for the Orlando Rage in the XFL in 2001.

Marrow began his collegiate playing career at Youngstown State before transferring to Toledo. Marrow played two seasons at Toledo, earning second-team All-Mid-American Conference honors in 1991 before being drafted by the Bills in 1992.

Marrow graduated from Toledo with a degree in criminal justice. He and his wife, Dr. Monique Marrow, have five children, Mike, Phylica, Merrisa, Victoria and Aryanna.

THE VINCE MARROW COACHING FILE

| Year | Team/School | Position, Postseason |
|--------------|--------------------------------|---|
| 2005-06 | Berlin (NFL Europe) | Tackles, Tight Ends |
| 2006-07 | Rhein (NFL Europe) | Tackles, Tight Ends |
| 2008 | Toledo | Tight Ends |
| 2009 | Holland HS | Head Coach |
| 2010 | Omaha (United Football League) | Tight Ends |
| 2011-12 | Nebraska | Graduate Assistant/Tight Ends; two bowl games |
| 2013 | Kentucky | Tight Ends |
| 2014-present | Kentucky | Tight Ends, Recruiting Coordinator |





FOOTBALL

JOHN SCHLARMAN

John Schlarman, a former All-Southeastern Conference offensive guard at the University of Kentucky, is in his third year as offensive line coach at his alma mater.

Schlarman has turned in a solid performance while rebuilding the Wildcat forward wall. In 2014, UK improved its offensive output by more than 11 points per game and more than 69 yards of total offense per game over the 2012 season, the year before Schlarman arrived.

Looking ahead, Schlarman returns four starters from last season, and with the addition of several newcomers, has the goal of building a deeper line in 2015. Two of the building blocks are center Jon Toth and guard Ramsey Meyers, each of whom have earned SEC All-Freshman team honors -- Toth in 2013, Meyers in 2014.

Schlarman came to UK from Troy University, where he coached the offensive line from 2007-12,

adding the duty of running game coordinator in 2010. He helped Troy win or share four Sun Belt Conference championships and advance to three bowl games.

Troy had one of the nation's most productive offenses during Schlarman's term, ranking among the nation's top 26 in total offense in five of his six seasons at the school. The Trojans hit a No. 3 ranking in total offense in 2009 with 485.7 yards per game. Troy averaged 498.8 yards per game in 2012, ranking 13th nationally.

Featuring pass-oriented offenses, the Trojans rated as high as No. 4 in the nation in passing yardage, accomplished in 2009 at 336.5 yards per game. Troy was eighth nationally in passing in 2012 with 331.5 yards per game.

Troy also had complementary running games with Schlarman, averaging at least 149 yards per game in five of his six seasons. featuring a high mark of 182.6 yards per contest in 2007. All the yardage also has resulted in point production as the team averaged at least 30 points per game in five of his six years.

Individually, Schlarman coached eight firstteam All-Sun Belt selections, including at least one first-teamer each season. Two of his linemen, Dion Small and Tyler Clark, were two-time first-team All-SBC. Another All-SBC lineman, James Brown, went on to the National Football League and played for the Chicago Bears.

Schlarman originally came to the University from Highlands High School in Ft. Thomas, Ky., where he was an all-state offensive lineman. He was a four-year starter at Kentucky from 1994-97, earning first-team All-SEC honors as a senior. He also was a member of the SEC All-Freshman Team in 1994 and was chosen the team's most outstanding offensive lineman in 1995 and '96. Following his junior season, he was chosen for the "Unsung Hero All-America Team" by the *College Football Chronicle*.

Also an outstanding student, Schlarman was a three-year member of the SEC Academic Honor Roll and was a finalist for Academic All-America in 1997 after earning a place on the Academic All-District Team. He graduated with a degree in mathematics and later earned his master's in sports management.

Schlarman entered coaching at Bourbon County High School, coaching the defensive line in 1998 and '99, helping guide the team to the state playoffs both seasons. He returned to UK as a graduate assistant coach from 2000-02, helping with the offensive line all three seasons. He also had sole responsibility of the tight ends in the '02 campaign when the Wildcats compiled a 7-5 record.

Schlarman re-entered the high-school ranks in 2003 as head coach at Campbell County for two seasons. He moved to Newport HS in 2004-05 and had a two-year record of 19-6, including two state playoff appearances and a district title. The best season was 2005, when Newport went 11-2 and reached the state playoff quarterfinals before losing to the eventual state champion. He was named District Coach of the Year in 2005 by the Kentucky Football Coaches Association.

Schlarman is married to the former Lee Anne Federspiel, daughter of former UK linebacker Joe Federspiel. They have three sons, Joseph, Benjamin and Matthew.

THE JOHN SCHLARMAN COACHING FILE

| Years | School | Position, Postseason | |
|--------------|--------------------|---|--|
| 1998-99 | Bourbon County HS | Defensive Line | |
| 2000-01 | Kentucky | Graduate Assistant / Offensive Line | |
| 2002 | Kentucky | Graduate Assistant / Tight Ends, Offensive Line | |
| 2003-04 | Campbell County HS | Head Coach | |
| 2005-06 | Newport HS | Head Coach | |
| 2007-09 | Troy | Offensive Line, two bowl games | |
| 2010-12 | Troy | Offensive Line, Running Game Coordinator; one bowl game | |
| 2013-present | Kentucky | Offensive Line | |
| | | | |



FOOTBALL

CHAD SCOTT

Now in his third season on the Kentucky coaching staff, Chad Scott serves as running backs coach and running game coordinator.

Scott works closely with offensive coordinator Shannon Dawson in the development of the ground game. In spring practice, UK implemented the offensive attack that worked well for Dawson at West Virginia, highlighted by a physical rushing presence.

Under the guidance of Scott, the running back position has become one of the deepest positions on the team. The group features the team's leading rusher from each of the last two seasons, Stanley "Boom" Williams in 2014 and Jojo Kemp in 2013. Sophomore Mikel Horton showed exciting potential last season and freshman Sihiem King adds more talent to the mix.

Himself a former running back at Kentucky, Scott ventured back to the Bluegrass after spending 2010-12 at Texas Tech. While TTU was known for great success throwing the ball, Scott's running backs made significant contributions to the offense as well. The Red Raiders rushed for 135.7 yards per game and scored 52 rushing touchdowns during his three seasons. TTU's primary running backs averaged 5.0 yards per rushing attempt.

Scott inherited a running attack that ranked 115th in rushing offense in 2009 at 84 yards per game, improving that mark in his first season to 75th nationally with 141.3 yards per contest. The team's leading rusher, Baron Batch, was drafted by the Pittsburgh Steelers and spent three years with that team.

The improvements continued in Scott's second season as Texas Tech was on pace to have its best year rushing since the late 1990s before Tech's top two rushers both sustained season-ending injuries. The Red Raider running backs still rushed for 1,516 yards on the season.

In 2012, TTU averaged 139.9 yards per game on the ground with three backs rushing for more than 400 yards each. Overall, Texas Tech won the TicketCity Bowl over Northwestern following the 2010 season and defeated Minnesota in the Meineke Car Care Bowl of Texas in 2012.

Scott earned his first full-time coaching job at Troy as an assistant coach for running backs from 2007-09, helping lead the Trojans to three consecutive Sun Belt Conference Championships and a pair of appearances in the New Orleans Bowl.

Scott was a part of an offensive turnaround at Troy, inheriting an offense that ranked 66th in rushing offense and 77th in total offense prior to his arrival. In just one season, Troy moved

to 35th nationally in rushing offense with 182.6 yards per game and 16th in total offense with 452.8 yards per contest. In his final season at Troy, the Trojans ranked third in the nation in total offense.

In each of Scott's first two seasons he coached an All-Sun Belt Conference player in Kenny Cattouse and DuJuan Harris. Harris ranked second in the conference in rushing in 2008 with 1,077 yards and plays for the Minnesota Vikings. In Scott's last season at Troy he coached Shawn Southward, who rushed for 602 yards and 12 touchdowns, to Sun Belt Conference Freshman of the Year honors.

In his six seasons at Troy and Texas Tech, Scott's teams averaged 34.1 points per game.

A native of Plant City, Fla., Scott enrolled at Kentucky in 2000, rushing for 611 yards as a true freshman en route to All-SEC Freshman Team honors and third-team Freshman All-America honors. Scott's sophomore season with UK was limited because of injury and he transferred to North Carolina to complete his collegiate career.

With the Tar Heels, Scott rushed for 182 yards as a junior. In a solid senior campaign, Scott ranked seventh in the Atlantic Coast Conference in rushing with 796 yards and eight rushing touchdowns.

Scott spent time in the National Football League with Cleveland and Pittsburgh before returning to his alma mater in 2006 as a graduate assistant video analyst.

Scott graduated from UNC with a degree in sociology. He is married to the former Shambrica Jones, who played basketball at Kentucky, and the couple has a daughter, Kori, and a son, Jakobe.

THE CHAD SCOTT COACHING FILE

| COACHING EXPERIENCE | | |
|---------------------|----------------|---|
| Year | School | Position, Postseason |
| 2006 | North Carolina | Graduate Assistant / Video Analyst |
| 2007-09 | Troy | Running Backs, two bowl games |
| 2010-12 | Texas Tech | Running Backs, two bowl games |
| 2013 | Kentucky | Running Backs |
| 2014-present | Kentucky | Running Backs, Running Game Coordinator |



FOOTBALL

GRADUATE ASSISTANT COACHES



JONATHAN **COOLEY** GRADUATE ASSISTANT/DEFENSE

Jonathan Cooley enters his first season at Kentucky as a graduate assistant for the defense.

Cooley came to Kentucky from his alma mater, John Carroll University (Cleveland, Ohio), where he spent two seasons as a graduate assistant coach in charge of the

secondary. With Cooley's help, the Blue Streaks' defense finished in the top five nationally both seasons, including a No. 1 ranking in 2013. That year, JCU went 9-1 overall and earned a spot in the NCAA Division III Championships for the first time since 2002. Under Cooley's tutelage, defensive back Randy Greenwood earned D3football.com second-team All-America and first-team all-region honors. He also was named the 2013 Lee J. Tressel Most Outstanding Defensive Back.

In 2014, the Blue Streaks finished 11-2 overall and advanced to the quarterfinals of the Division III NCAA Championship. A school-record 20 players earned all-conference honors, including three of Cooley's defensive backs. First-team all-region returner Aramis Greenwood went on to be named a D3football.com honorable mention All-American.

Prior to returning to his alma mater, Cooley coached safeties and was the equipment manager for Bluffton University (Bluffton, Ohio) in 2012 and was the defensive backs coach and assistant special teams coordinator at Millikin University (Decatur, III.) in 2011.

As a student-athlete at John Carroll, Cooley was a four-year letterwinner and three-year starter, finishing in the top 10 all time in career pass breakups. He also was elected as a Unity Council Member all four years of his collegiate career.

The Columbus, Ohio native earned his bachelor's degree in finance from John Carroll in 2011 and a master's in business administration in 2014. He will work on a second master's degree in sport leadership at UK.



MAX **DRISKO** graduate assistant/offense

Max Drisko, in his third season on the Kentucky staff, is in his second year as a graduate assistant coach for the offense.

Drisko moved into a graduate assistant coaching role last season after serving as a graduate assistant manager in 2013. Before coming to Kentucky, he worked as a stu-

dent assistant coach at Texas Tech from 2010-13 under former UK offensive coordinator Neal Brown. While at Tech, he also worked closely with UK assistant coaches Chad Scott and Tommy Mainord and was hands-on in helping the Red Raiders become one of the best offensive teams in the country. TTU ranked sixth nationally in passing in 2010, seventh in 2011 and second in 2012, and won two straight bowl games while Drisko was a part of the staff.

Originally from Raleigh, N.C, Drisko is a former spread offense quarterback at Middle Creek High School in Apex, N.C. He chose to attend Texas Tech to further his knowledge in the spread offense with hopes of pursuing a career in coaching.

Drisko graduated from Texas Tech in 2013 with a bachelor's degree in exercise and sports science. He is currently working on his master's degree in kinesiology and health promotion.

MARK **PELINI** GRADUATE ASSISTANT/OFFENSE

Former Nebraska standout Mark Pelini joins the Kentucky football staff as graduate assistant for the offense. Pelini played in 30 career games at center with 13 starting assignments from 2011-14. As a senior, he started the first 11 games before suffering a season-ending ankle

injury. Prior to the injury, he was a key part of an offensive line that powered record-setting performances in 2014. The Huskers ranked among the top 20 units in scoring and rushing offense, and running back Ameer Abdullah became NU's all-time leader in all-purpose yardage, while ranking second in career rushing yards. Pelini, who started his collegiate career as a walk-on before earning a scholarship during his junior season, was on the 2014 Rimington Trophy and Campbell Trophy Watch Lists because of his stellar play in the middle.

Pelini also excelled in the classroom and in the community at Nebraska. He was a four-time Academic All-Big Ten selection and was named to the Nebraska Scholar-Athlete Honor Roll eight times during his career. He went on to earn degrees in history and mathematics from Nebraska in December of 2014. He is currently working on a master's degree in sport leadership at UK.

Off the field, Pelini was named to the Brook Berringer Citizenship Team and Tom Osborne Citizenship Team in 2014 because of his involvement in the community. He volunteered his time with School is Cool Week, Huskers Heroes, Husker Hotline, Super Hero Day, NFL Fuel Up to Play 60 and local school and hospital outreach activities.

The Youngstown, Ohio, native was a key cog of the offensive line at Cardinal Mooney High School, where his play helped Mooney to a perfect 15-0 record and Ohio Division III state title in 2009.



FOOTBALL

HIGH PERFORMANCE STAFF



ERIK KOREM HIGH PERFORMANCE COACH

After spending the last decade developing some of the best athletes in the world – from football All-Americans to Olympic medalists – Erik Korem enters his third season with the University of Kentucky football program as its high performance coach, overseeing all

aspects of performance: physical, mental, technical, tactical and intellectual development.

Korem works closely with strength and conditioning coach Corey Edmond, director of sports sciences Chris Ronald, nutritionist Monica Fowler and all of UK football's support staff on player development. Under Korem and his staff's direction, UK football players have seen positive changes to not only their on-field ability and strength, but off-the-field training and conditioning habits that will have an immediate impact on the student-athletes and strengthen their lives beyond football as well.

The Dallas, Texas, native has traveled abroad where the application of sports science is both more widespread and advanced to help develop Kentucky's High Performance program. Korem and his staff use the latest in athlete-tracking technology to help student-athletes reach and enhance their potential, while the program also educates players on sports psychology principles and how to apply them to help manage in-game stress and decision-making processes.

Korem's impressive resume includes work with some of the best athletes in the world, including world-class track and field sprinters and Olympic medalists. Korem served as a speed development consultant during the 2008 Olympic year.

Prior to joining UK's staff, Korem spent three seasons at Florida State University, where he started as the speed and nutrition specialist for the football program before being elevated to the director of sport science and football operations. While with the Seminoles, FSU had three very successful seasons on the field, winning a bowl game all three seasons and finishing with one of the best defensive units in the nation.

Before joining FSU's staff, Korem spent time at Mississippi State as an assistant strength and conditioning coach and as a professor in the Exercise Science Department. Korem also served as the director of athletic performance at the University of the Pacific and was the head strength and conditioning coach at Fort Valley State University.

Korem graduated with a bachelor's degree in applied exercise physiology from Texas A&M University in 2003 before serving as an intern and graduate assistant from 2004-06 at the University of Arkansas, where he completed his master's degree in exercise science. He is currently working on his doctorate in exercise science at UK with a research focus on sleep and performance.

Korem and his wife, Hayle Lynn, have a son, Cooper Jet. Hayle earned her doctorate of physical therapy from UK in 2014.



COREY EDMOND STRENGTH AND CONDITIONING COACH

With over 20 years of experience in college football, including six years at Arizona with University of Kentucky head coach Mark Stoops, Corey Edmond is entering his third season as the head strength and conditioning coach with the UK football program. This past season, footballscoop.com and ProGrassTurf.com named Edmond runner-up for National Strength Coach of the Year. He was named a semifinalist for the same award in 2009 by footballscoop.com while at Arizona.

Edmond joined the Kentucky staff in 2013 with a great pedigree and outstanding credentials on improving player development. The native of Sussex, Va., has served directly in player development for the last 19 years, including a stop at perennial national power Oklahoma as the assistant director of performance enhancement. While at OU, Edmond helped the Sooners win a national championship in 2000 and finish as the national runners-up in 2003. Edmond also worked one season at his alma mater, North Carolina State, as the head strength and conditioning coach.

Prior to his year at N.C. State, Edmond spent eight successful years at Arizona under Mike Stoops, Mark's older brother, starting as an assistant strength and conditioning coach in 2004 before being promoted to director of performance enhancement in 2005. In 2010, Edmond was named associate athletics director.

Edmond started coaching in 1994 at Tennessee-Chattanooga as an outside linebacker/defensive end coach for three seasons before serving as head strength coach from 1996-99. Before his time at UTC, Edmond had a successful playing career with N.C. State from 1987-90, playing in multiple bowl games. He signed a free-agent deal with the Houston Oilers in 1991, staying with the organization for two seasons before returning to N.C. State to finish his degree in 1993.

Edmond and his wife, Laurie, have a daughter, Leah, and a son, Darren.



CHRIS **RONALD** DIRECTOR OF SPORTS SCIENCES

Chris Ronald is entering his third season with the Kentucky football program as its director of sports sciences.

Ronald, who is a certified strength and conditioning specialist by the National Strength and Conditioning

Association, works closely with high performance coach Erik Korem and strength and conditioning coach Corey Edmond to maximize player development.

Ronald came to Kentucky after spending a year as a strength and conditioning coach with the Jacksonville Jaguars of the NFL. While with the Jaguars, Ronald assisted with the implementation of the competition period of training and rehabilitation program, while also setting up, executing and collecting data for the Catapult GPS tracking system.

Before his time in the NFL, Ronald worked in collegiate athletics at several different universities as a strength and conditioning coach. Ronald started coaching at the University of South Florida, where he served as an intern strength and conditioning coach for USF's nationally ranked football program.

After a short stint with USF, Ronald spent two years as a graduate assistant coach at Marshall University, where he handled nearly all Olympic sports while completing his master's degree in sports administration in 2010. Ronald then coached at three universities in 2011, including short stints with Detroit-Mercy and Memphis, before serving as a football strength and conditioning coach at North Texas during the 2011 season. While at North Texas, Ronald assisted the director of football performance in designing and implementing the strength and conditioning program for the Mean Green.

The native of Guelph, Ontario, earned his bachelor's of science in recreation and leisure studies with honors from Brock University in St. Catharines, Ontario in 2007.



FOOTBALL



DONALD HORTON ASSISTANT STRENGTH AND CONDITIONING COACH

Former Arizona football standout Donald Horton is in his third season at Kentucky as an assistant strength and conditioning coach.

Horton came to the Bluegrass in 2013 after serving one year as an assistant strength coach for the football program at North Carolina State. Before that, he spent three years at his alma mater, where he served as an assistant strength coach, working with football, women's basketball, women's soccer and baseball. He also stepped in to be the assistant interim defensive line coach for the Wildcats' 2010 Alamo Bowl appearance.

Horton was a four-year letterman and two-year starter at defensive tackle for head coach Mike Stoops at Arizona. He played on the 2008 Pioneer Las Vegas Bowl championship team and was a member of the 2009 Pacific Life Holiday Bowl squad, where he was chosen as the keynote speaker for the Fellowship of Christian Athletes bowl breakfast. He also was a nominee for the Pac-10 Sportsmanship Award in 2010 and for the NCAA Leadership Conference in 2007.

Horton is married to former Arizona volleyball standout, Tiffany Owens, of San Bernardino, Calif. They have one son, Josiah.



TONY **SANDOVAL** ASSISTANT STRENGTH AND CONDITIONING COACH

Tony Sandoval is in his first season as a member of Erik Korem's high performance staff as an assistant strength and conditioning coach.

Sandoval comes to Kentucky after spending two seasons at Colorado as the assistant director of sports performance, working primarily with football, men's golf and spirit programs.

Prior to Colorado, he spent seven years as the director of athletic performance at the University of the Pacific (Stockton, Calif) where he oversaw the Tigers' 16 varsity sports programs. He also served as an assistant director of strength and conditioning at Sacramento State from 2005-07, where he earned a master's degree in sports performance in December of 2006.

While at Sacramento State, Sandoval also worked with UCLA on a mentorship program that allowed him to travel to Los Angeles approximately once a month to work with the Bruin athletics department.

The Los Angeles, Calif., native earned his bachelor's degree in exercise science from Cal State San Bernardino in 2004. During his undergraduate studies, he served as the boxing coach and the boxing strength and conditioning coach for the city of Chino, Calif.

Sandoval is a certified strength and conditioning specialist by the National Strength and Conditioning Association and also holds a Level 1 certification through USA Weightlifting and the American Red Cross in CPR. He also is certified through the Titleist Performance Institute (TPI) as a Level I performance coach. It is considered the "gold standard" in current training and performance for golfers, and Sandoval utilizes what he learned there and incorporates it into some aspects for football training.



MONICA FOWLER REGISTERED DIETITIAN

Monica Fowler is in her fourth season at Kentucky as the Wildcats' registered dietitian. She is responsible for the nutritional aspects of all 22 athletic teams at UK, which includes nutritional counseling and assessments, meal planning and maintaining nutritional supplements.

Prior to working with the development of Nutrition

Department at UK, she served as a clinical dietitian from 2010-12 for RD Associates of Kentucky.

In 2009, Fowler developed a color coding program called "Connect the Dots" which helps local elementary students chose balanced, nutritious meals. This system has now been implemented in every elementary school in Fayette County.

The "Dots" program which consists of dairy/milk (blue), breads/grains (orange), meat/protein alternative (purple), vegetables (green) and fruits (red), relies on the USDA's MyPlate model, which color-codes the food groups and illustrates proper portion sizes. Students continue to have the freedom to make their own selections; the "offer vs. serve" provision in Fayette County Public Schools allows young customers to choose a helping from three, four or all five food groups.

Fowler, originally of Leitchfield, Ky., has volunteered numerous hours to the Lexington community since arriving in 1980. She has served as the president of the Bluegrass Academy of Nutrition and Dietetics, chaired the planning committee for the Phi Upsilon Omicron Honor Society Biennial Convention and served on the board of directors for the Living Arts and Science Center. She also was president of the Maxwell Elementary Parent Teacher Association for two years.

Fowler earned her bachelor's degree in dietetics in 2010 and a master's degree in hospitality and dietetics administration from UK in 2012. She became a certified specialist in sports dietetics in 2013.

Fowler is a member of several professional organizations, including Academy of Nutrition and Dietetics, Bluegrass Academy of Nutrition and Dietetics, Kentucky Academy of Nutrition and Dietetics, Sports, Cardiovascular and Wellness Nutrition and School Nutrition Association.

She and her husband Shane have two children, a son Satchel and a daughter Rebecca.



FOOTBALL

FOOTBALL SUPPORT STAFF



GABE **AMPONSAH** HEAD ATHLETIC TRAINER / FOOTBALL

Gabe Amponsah enters his seventh year in his current stint at the University of Kentucky. He was promoted to head athletic trainer for football in 2015 after serving previously with the football team as senior athletic trainer.

Amponsah, who was a graduate assistant with the Kentucky athletic training staff in 2006 and 2007, returned to UK in '09 after spending a year at Florida State, working with the Seminoles' football team.

Before graduating from UK with a master's degree in athletic training in May 2008, Amponsah completed his undergraduate studies in the same discipline at Duquesne University. He also served as an athletic training intern for the NFL's Pittsburgh Steelers.

Amponsah is certified by the National Athletic Trainers Association and in the state of Kentucky.



DANIEL BEREZOWITZ DIRECTOR OF FOOTBALL RECRUITING

Dan Berezowitz enters his third year at Kentucky as the director of football recruiting operations.

In this role, he manages all aspects of recruiting

administration for the football program, including managing the recruiting staff, coordinating recruit visits and handling all aspects of on-campus recruiting.

OPERATIONS

In his first full year as director of recruiting, Kentucky's 2014 recruiting class was ranked in the top 20 by multiple recruiting publications and considered one of the best recruiting classes in UK football history.

Prior to Kentucky, Berezowitz spent six seasons at Arizona with Mike Stoops, including the last four as the recruiting coordinator. He played a key role in helping Arizona garner consecutive Top-20 recruiting classes in 2005 and 2006. Berezowitz managed all aspects of the football recruiting process and worked with operations in regard to compliance issues in recruiting and other office responsibilities.

In 2007, he left Arizona to become the recruiting coordinator at the University of Minnesota, where he helped the Gophers bring in the nation's 14th-best recruiting class in 2008.

He also worked under head coach Mack Brown at both North Carolina and Texas, serving as the Tar Heels' director of video operations and football center director from 1994-97 and the director of football operations at Texas from 1998-99.

Berezowitz, originally from Whitewater, Wisc., was a four-year letterman at quarterback for the University of Wisconsin-Whitewater, where he earned a degree in athletic administration in 1994. He coached at UW-Whitewater as an assistant from 1992-94.

Overall, Berezowitz has 21 years of experience in college athletics and has been a part of seven bowl games, including North Carolina at the 1994 Sun Bowl, the 1995 Carquest Bowl, and the 1996 and 1997 Gator Bowls; with Texas at the 1998 Cotton Bowl; and the 2008 and 2009 Insight Bowls at Minnesota.

Berezowitz and his wife, Jane, have four sons, twins Bryan and Brayden, Zachary, Jordan and a daughter, Alexa Grace.



FRANK BUFFANO

DIRECTOR OF FOOTBALL OPERATIONS

Having spent a majority of his coaching career with current UK head coach Mark Stoops, including working directly under Stoops at Arizona for five seasons, Frank Buffano has again teamed up with the UK head coach as he enters his third season as the director of football operations

at Kentucky.

A native of Youngstown, Ohio, and a graduate of Cardinal Mooney High School along with Stoops and tight ends coach Vince Marrow, Buffano already has a relationship with much of UK's football staff. He assists Coach Stoops in all daily football operations and administrative duties.

Prior to UK, Buffano served as an assistant coach at Youngstown State, coaching linebackers in 2012 and 2011 after serving as the secondary coach in 2010. During his time with the Penguins, YSU defeated its first-ever BCS opponent while he led multiple players to all-conference honors. One of his players, cornerback Brandian Ross, went on to the National Football League and is in his third season with the Oakland Raiders. Buffano also recruited tight end Will Shaw, who has completed his career at YSU and signed a free-agent contract with the Philadelphia Eagles.

Prior to his stint at YSU, Buffano spent five seasons with Stoops at Arizona, serving as a defensive graduate assistant coach his last two seasons after three years of working as a video graduate assistant with the Wildcats. During his time with UA, Buffano helped Stoops with all aspects of Arizona's defense, including breaking down game film and developing weekly game plans.

While in high school, Buffano was a member of Cardinal Mooney's state championship team in 1987. He attended Youngstown State in the early 1990s while helping coach at Cardinal Mooney from 1990-96 and was in private business in Ohio and Florida before joining the Arizona program. Buffano graduated with a bachelor's degree in geography and regional development from Arizona in 2006.

Frank and his wife, Kelley, have three daughters, Isabella, Gabriella and Olivia.

JON DENIO

DIRECTOR OF EQUIPMENT OPERATIONS

Jon Denio is in his fifth year at Kentucky as the director of equipment operations for Kentucky athletics. He came to the Bluegrass after serving seven years as an assistant director of equipment at the University of Oklahoma.

As the director of equipment operations for UK, Denio

handles the management of UK's Nike account, working directly with each coaching staff in UK's 22-sport intercollegiate athletics program. He also oversees the department's inventory control software system as well as contract purchasing any athletic equipment needed by the athletic department.

In his seven years at OU, the native of Mexico, Mo., served as the men's basketball equipment director as well as the liaison to the Lloyd Noble Center for both the men's and women's basketball teams. He started at OU in 2004 as a graduate assistant equipment manager, working with the football, softball and wrestling programs.

Prior to OU, Denio worked two seasons as an assistant equipment manager for the Washington Redskins, in charge of on-field setup and maintenance, and player footwear. He also spent four years as a student equipment manager working with the football team at his alma mater, the University of Missouri.



FOOTBALL

Denio spent the 1999 and 2000 summers as a college intern with the New York Jets equipment department and was responsible for setting up practice, prepping for travel and handling laundry.

Denio earned a degree from Missouri in economics, personal finance and sociology in 2002. He is married to the former Brooke Holt of Fremont, Neb.



TAYLOR EAVENSON

ASSISTANT ATHLETIC TRAINER

Taylor Eavenson is in her second season as an assistant athletic trainer at the University of Kentucky. She works primarily with the Wildcat football team and also oversees the graduate assistant covering men's and women's tennis and cheerleading.

She came to Kentucky after serving as a graduate assistant athletic trainer at LSU for two seasons. In Baton Rouge, she worked with the nationally renowned football program and served as the athletic trainer for the swimming and diving teams. In addition, she was a teaching assistant for the kinesiology department at LSU.

Eavenson, a native of Scott Depot, W. Va., began her athletic training career as an undergraduate student at West Virginia. She worked with various sports during her four-year stint in Morgantown, including baseball, men's soccer, women's tennis and football.

She graduated from WVU in 2012 with a degree in athletic training and earned a master's of science in kinesiology with an emphasis in sports pedagogy and psychosocial science from LSU in 2014.

Eavenson is certified by the National Athletic Trainers Association and is a licensed athletic trainer by the Kentucky State Board of Medical Examiners. She also is a performance enhancement specialist through American College of Sports Medicine, is a certified Graston manual therapy technician and is CPR/ AED professional rescuer and healthcare provider for the American Red Cross.



JOSH ESTES-WAUGH ASSISTANT DIRECTOR OF RECRUITING OPERATIONS

Josh Estes-Waugh enters his seventh season overall with the Kentucky football program, his second as the assistant director of recruiting. He assists director of football recruiting operations Dan Berezowitz in all areas of recruiting.

Estes-Waugh is very familiar with the UK football program as he spent three years as a student manager for the Wildcats from 2009-11. Along with managerial duties, he served as student assistant coach for the wide receivers and provided game preparation and film breakdown for the defensive coaches.

He moved into a graduate assistant/video analyst role for special teams in 2012, helping develop game plans and scouting reports for the Wildcats and then in 2013, was named the offensive analyst under offensive coordinator Neal Brown. Under Brown, Estes-Waugh assisted with opponent breakdown, developed recruiting boards and charted offensive play goals.

The Paris, Ky., native attended Paris High School where he was a three-sport standout in football, baseball and basketball.

He earned a bachelor's degree from Kentucky in economics in 2012 and is currently working on a master's degree in sport leadership.



SHANE **FANNIN** DIRECTOR OF SPORTS VIDEO

Shane Fannin is in his eighth year at the University of Kentucky as the director of sports video.

Prior to joining the UK team in 2007, Fannin owned and operated Digital Blue, a video production business. He also spent time as a member of WKYT-TV in Lexington.

Fannin graduated from Morehead State University with a major in communications and a minor in marketing/ public relations. A native of Morehead, Ky., he is married to Ganan Fannin. The couple has three children, Clay, Cali and Ciah.



CHRISTIAN FIERO SPORTS VIDEO PRODUCTION COORDINATOR

Christian Fiero is in his second year as the football video coordinator at Kentucky.

He came to the Bluegrass in 2014 with over seven years of experience, four of which came in the sports video

department at Florida State. For three years he served as the assistant director of video operations and football video coordinator and in 2013 was voted the Atlantic Coast Conference Co-Video Coordinator of the Year by his peers. Before being promoted to assistant director, he was the coaches video assistant at FSU from 2010-11, and prior to moving to Tallahassee, Fla., was the sports video graduate assistant at Marshall University in Huntington, W. Va., for two seasons.

The Midway, Ky., native, received his bachelor's degree in broadcasting and electronic media in 2008 from Eastern Kentucky and was a student football video coordinator for Colonels during the 2007-08 season.

Fiero is an active member of the Collegiate Sports Video Association.

GREG GORHAM

SPORTS VIDEO PRODUCTION COORDINATOR

Greg Gorham is in his fifth year as a member of the University of Kentucky staff as the sports video production coordinator.

Prior to joining UK in 2011, Gorham was the founder/ owner of KSN Media, a video production business, located in Lexington, Ky. He also produced projects for PGA of America, CBS Sports, Lexmark and co-produced the award-winning "Inside Kentucky Basketball: All-Access" before the 2008-09 season for the Big Blue Sports Network.

From 2004-08, Gorham lived in Washington, D.C. where he served as a feature editor for the nationally syndicated "George Michael Sports Machine" while also editing "The Joe Gibbs Show."

Prior to moving to Washington, Gorham spent three years as a sports photographer/producer at WKYT-TV and 10 years in the same position at WLEX-TV in Lexington.

Gorham is a native of Nashville, Tenn., where he attended Father Ryan High School. He is married to the former Chelsea Wells and they have two daughters, Harper and Iris.



FOOTBALL



TYLER **HANCOCK** graduate assistant/video analyst

Tyler Hancock enters his fourth season at Kentucky, his second as a graduate assistant/video analyst. Hancock works primarily with special teams. He spent

two seasons as defensive quality control and a recruiting assistant for the Wildcats as he worked with the defensive

coaches, broke down opponent and self-scout film and organized daily meeting review tapes. He also assisted in on-campus recruiting and built defensive recruiting boards.

Prior to UK, he served as the quarterbacks coach and co-passing game coordinator at Kentucky Wesleyan College and was the assistant quarterbacks coach for one season at his high school alma mater, Lexington Catholic. He played quarterback for the Knights and was a member of the 2005 state championship team. Hancock earned all-district honors as a senior and holds several school passing records.

Hancock, a Lexington, Ky., native, graduated from Kentucky Wesleyan in 2012 with a degree in communications and is currently working on a master's degree in sport leadership from UK.



MARC HILL EXECUTIVE ASSOCIATE DIRECTOR OF ATHLETICS

Marc Hill is in his 17th year at the University of Kentucky and in his fifth year in his current role as executive associate director of athletics.

Hill serves as the primary sport administrator for the UK

football program, overseeing day-to-day operations and budget, assisting the coaching and support staff and functioning as the liaison between the program and the UK Athletics Department.

In addition, Hill oversees the internal operations of UK Athletics, including business and accounting, human resources, event and facility operations, capital projects, sports turf, sport equipment operations and strength and conditioning programs.

Hill also is working with the \$120 million renovation of Commonwealth Stadium and the planning and construction of the new \$45 million football practice/office complex. Previously, he helped oversee the development of three new facilities, the John Cropp Softball Stadium, the Wendell and Vickie Bell Soccer Complex and the UK Golf House.

Prior to his current role, Hill spent two years as the sport administrator for UK baseball, including the 2012 campaign that was the most successful season in the history of the team.

Hill arrived at Kentucky in 1999, spending 11 years as director of strength and conditioning for all of UK's 22 sports, including direct supervision of football. During his term as a strength coach, Hill helped UK advance to five bowl games, including three victories. In Hill's final eight seasons working as the director of strength and conditioning, a Kentucky player was named to the All-America Strength Team by the National Strength Coaches Association.

Hill came to UK from the University of Arizona, where he worked from 1995-99 as the strength coach for the men's basketball and baseball teams and assistant strength coach in football. During Hill's time in Tucson, Arizona went to three bowl games, and as strength coach for the men's basketball team, he worked with the 1997 national championship team. He also was a graduate assistant coach in the 1994-95 school year and has completed his master's degree.

Hill is a native of Mt. Pleasant, Iowa. He went on to Iowa Wesleyan College, where he was a four-year starter at linebacker from 1990-93.

Hill and his wife, Jenny, have sons Dalton and Cogan and a daughter, Brooke. Jenny, a former athlete at the University of Arizona, was the 1996 national player of the year in college softball.



TOM KALINOWSKI

EQUIPMENT MANAGER

Tom Kalinowski enters his 38th year as equipment manager for the Kentucky football program.

Kalinowski, a native of Middletown, Conn., received his undergraduate degree from Kentucky in 1978. He had served as a student manager at UK, beginning in 1974 until

his graduation. Kalinowski was named head football equipment manager in 1978.

Kalinowski is a Certified Equipment Manager as designated by the American Equipment Managers Association. He has served on advisory boards for two equipment manufacturing companies, Shutt and Bike.

He graduated from Xavier High School in Middletown in 1974. He was the student manager there for the football, baseball and basketball programs. Kalinowski and his wife, Vicki, have two sons, lan and Cody.

JIM **MADALENO**

DIRECTOR OF SPORTS MEDICINE

Jim Madaleno enters his 11th year as director of sports medicine at Kentucky, his 19th year overall with the Wildcats' athletic training staff.

Madaleno came to UK from Valdosta State University, where he was head athletic trainer from 1989-97 and also served as assistant athletics director for sports medicine.

Madaleno also worked as the undergraduate curriculum director for an athletic training education program that has been accredited nationally.

Madaleno began his athletic training career as a student athletic trainer at Michigan State University, where he graduated in 1980. He was a graduate assistant athletic trainer at Florida State in 1980-81 and earned a master's in the department of movement science.

Madaleno first went to Valdosta State in 1982 with the inception of the school's football program as the school's first full-time athletics trainer.

In 1985, Madaleno took an assistant athletics trainer's position with the New York Giants. He was with the team when the Giants defeated Denver in the 1987 Super Bowl.

In 1988, Madaleno joined the renowned Hughston Sports Medicine Clinic in Columbus, Ga. He specialized in high school relations and promoted the need for certified athletic trainers on the high school level. However, Madaleno missed the day-to-day relationships with athletes and the excitement of competition, so he returned to Valdosta State in 1989.

Over his career, Madaleno has mentored hundreds of students in their pursuit of athletic training. Four of his former Kentucky assistants are now head athletic trainers for football in the Southeastern Conference - Jeff Allen at Alabama, Paul Silvestri at Florida, Owen Stanley at Texas A&M and Matt Summers at Arkansas.

In addition to his bachelor's and master's degrees, Madaleno is certified by the National Athletic Trainers Association and in the state of Kentucky.

He is a native of Dearborn, Mich. Jim and his wife, Paddy, have two children, Kiley Ann and Ryan James.



FOOTBALL



BRITTANY **MULLINS**

GRADUATE ASSISTANT/RECRUITING Brittany Mullins is in her fourth season working in the Kentucky football recruiting office, her first as a graduate assistant.

An integral part of day-to-day operations in the UK football offices for the last four years, Mullins' current duties include managing all recruiting mailings and UK's in-house football

social media platforms. She also oversees student workers in the recruiting office and assists in the coordination of registration for recruiting visits.

Mullins started in the football office as an operations intern in 2012 and 2013, serving as an assistant to the entire UK coaching and support staff. She then served as the recruiting assistant from 2013-14.

Mullins, a native of Lewisburg, Ohio, is working on her master's degree in sport leadership. She earned a bachelor of science degree in sports management from Eastern Kentucky University in 2012 with a minor in business.



NICHOLAS **PAPAS**

GRADUATE ASSISTANT/VIDEO ANALYST

Nicholas Papas is entering his second season as a graduate assistant/video analyst, working primarily in the UK football recruiting office.

Papas spent the last two years at Northwestern State University in Natchitoches, La., where he last served as the assistant director of football operations in 2013. In the fall of

2012, he served as a graduate assistant for marketing at NSU, helping execute the athletic department's marketing plan for football, men's basketball, women's basketball and women's soccer.

Prior to NSU, Papas spent three years as an assistant football coach at Central Academy in his hometown of Macon, Miss., helping coach the junior high and high school offensive and defensive lines and special teams.

Papas graduated from Mississippi State in 2009 with a degree in communications before receiving his master's degree in health and human

performance with a concentration in sport administration in 2014 from Northwestern State. He is currently working on a second degree in sport leadership from UK.



JOSH **PRUITT**

DIRECTOR OF PLAYER DEVELOPMENT

Josh Pruitt enters his third season on the UK coaching staff, his first in a new role as the director of player development. Prior to being promoted to his current position in April, he served as a graduate assistant for the offense. Pruitt came to Kentucky from Kilgore Junior College

where he was the assistant head coach. He ran the offense at Kilgore that saw 2013 transfer Steven Borden, head coach Mark Stoops' first signee at Kentucky, catch 11 passes for 181 yards and four touchdowns as a sophomore. Pruitt also coached Division I signee Ed'Marques Batties to All-America and first-team all-conference honors.

Under Pruitt's tutelage, Kilgore went 8-3 in 2012 and earned an invitation to the inaugural Brazos Valley Bowl at Kyle Field in College Station, Texas. Four of his offensive players went on to earn all-conference awards that season.

Pruitt played for two seasons at Garden City (Kan.) Community College before transferring to Troy. He was a member of the 2006 Sun Belt championship and the 2006 New Orleans Bowl championship team.

After his playing days, Pruitt moved into a graduate assistant role for the Trojans. Pruitt helped coach the 2009 squad that ranked third nationally in total offense, fourth in passing and 16th in scoring. Troy went on to win four conference championships and appear in the 2008 New Orleans Bowl and 2009 GMAC Bowl.

Before Kilgore, Pruitt had coaching stints at Catholic University in Washington D.C. and East Mississippi Junior College in Scooba, Miss. While at East Mississippi Junior College, he helped sign transfer Za'Darius Smith, a 2015 NFL Draft Pick by the Baltimore Ravens.

Pruitt, a native of Ellsworth, Kan., received his undergraduate degree in criminal justice and a master's degree in criminal law, both from Troy.





FOOTBALL







Sandy Griffin Staff Support Associate

Jordan Aumiller Intern





Evan Browne Student Recruiting Assistant



Ben Gulley Recruiting Assistant



lan Kalinowski Student Recruiting Assistant

MEDICAL SUPPORT



Cody James

Recruiting Assistant



Jeffery Poe Intern

SUPPORT TEAM



Tessa Simpson Student Recruiting Assistant



Luke Walerius **Raven Timmons** Student Recruiting Student Recruiting Assistant



W. Scott Black, M.D. Team Physician University Health Service



Rob Hosey, M.D. Head Team Physician

Associate Physician



Darren

Johnson, M.D

Professor/Chief of

Orthopaedic Surgery

GAMEDAY STAFF



Christian Lattermann, M.D. Asst. Professor of Orthopaedic Surgery

MEDICAL SUPPORT



Scott

Mair. M.D.

Asst. Professor of

Dylan Koesling Graduate Asst.

Athletic Trainer



Assistant

Alex Green Graduate Asst. Athletic Trainer



Dan Peters Statistics Director



Carl Nathe Public Address Announcer



Public Address

Spotter

Mike Fannin Scoreboard Spotter



Kyle Smoot, M.D. Head Team



TUCKY

FOOTBALL

WIDE RECEIVER RYAN TIMMONS

2015 KENTUCKY WILDCATS



FOOTBALL

2015 PLAYER BIOGRAPHIES

GEORGE ASAFO-ADJEI

Offensive Tackle, 6-5, 325, Fr-HS **WEST CHESTER, OHIO** (LAKOTA WEST)



Graduated a semester early and enrolled at Kentucky in January ... Made a great impression during spring practice and could earn a spot in the playing rotation ... Was tried at both guard and tackle ... Very strong for a player coming out of high school ... Also light on his feet.

High School: Physical offensive line prospect who brings SEC size to the Bluegrass out of Lakota West High School in West Chester, Ohio ... Two-year starter

on the offensive line and also played some on the defensive line ... Four-star prospect by 247sports.com and three-star player by Scout.com, Rivals.com and ESPN.com ... Scout.com ranks him the 27th-best offensive guard in the class of 2015 and the second best in the state of Ohio ... Rivals.com and 247Sports.com rank him the No. 21 overall prospect in the state of Ohio ... Scout.com says he is a "natural bender with the ability to pull and reach his target while keeping



Jeff Badet

balance and getting great explosion from the hips along with his physical size and strength to overpower defenders" ... Was a 2014 All-Ohio first-team selection ... First-team All-Southwest Ohio in 2013 and 2014 ... Also first-team Greater Miami Conference ... Participated in the Semper Fidelis All-American Bowl in January 2015 after being named a Semper Fidelis All-American ... Named the Anthony Munoz Foundation Offensive Lineman of the Year this past season ... Blocking helped guide Lakota West to the Elite 8 of the state playoffs as a senior, the best finish in school history ... His pass protection helped the team shatter the school's single-season passing record in 2014 ... Coached by Larry Cox ... "George's success had a direct correlation with his character," Cox said. "As great a football player he is, he is an even better human being. He is the hardest worker and strongest player we have had here in this program and that is broad ranging because I have players that have started for Texas, Alabama and Ohio State. He has only been playing football since his freshman season and has just scratched the surface of his potential. The sky is the limit for him and it has been very rewarding for me to see him go from a first-time player his freshman season to a High School All-American" ... Asafo-Adjei will rejoin former Lakota West teammates Mikel Horton and Kyle Meadows at UK

... Also wrestled in high school one season, winning several varsity meets ... Chose Kentucky over Louisville, Florida, Ohio State and Nebraska. **Personal:** Born in the Bronx, N.Y. ... Last name pronounced "ah-SAH-fo ah-JAY" ... Son of Kate Boadi ... Major is sociology.

George Says ... Other than the NFL, my dream job is: to take care of underprivileged kids ... My favorite part of the game is: fourth quarter ... The coolest thing about UK is: the fan base ... The one thing I like most about football is: it teaches core values such as attitude and character ... What's the best advice you've ever received? Work hard in all aspects of life.

JEFF BADET

Wide Receiver, 6-0, 182, So-1L orlando, fla. (freedom)



Returned to action in the spring after missing last season because of injury ... Earned playing time as a true freshman ... Showed exciting potential, most notably with his breakaway speed ... Best game of his first season came in the finale vs. Tennessee, indicating his promise for the future.

2014 (Sophomore): Was injured in spring practice and ended up redshirting.

2013 (Freshman): Finished third on the team in receiving with 22 receptions for 285 yards and one touchdown ... Best game came in season finale vs. Tennessee with a season-best six catches for 47 yards ... Posted a season-best 80 yards against Miami, including a 56-yard touchdown reception ... Averaged 13 yards per reception.

High School: Possesses great quickness and a sudden burst that help him project as an ideal receiver ... Has displayed great hands, body control and the awareness that make him great at making tough catches in traffic ... Caught 63 passes for 881 yards, 10 receiving touchdowns and six rushing scores as a senior ... Played for Coach Andy Johnson, helping Freedom HS to a 7-4 record and state playoff berth as a senior ... Junior stats featured 46 catches for 718 yards and 11 TDs ... Ranked No. 13 on the *Orlando Sentinel* Central Florida "Super 60" ... Finished fifth in the long jump at the Florida state track and field



FOOTBALL

championships.

Personal: Born in Orlando ... Son of Malouse Badet and Julien Petit-Frere ... Last name pronounced "bah-DETT" ... Major is agricultural economics. **Community Cats:** Participated in Read Across America (2014).

Jeff Says ... Other than the NFL, my dream job is: CEO of a company ... I couldn't live without my: mom ... My favorite part of game day is: another opportunity to play ... My hidden talent is: I can dance ... What's the best advice you've ever received? Big time players make big time plays in big time games.

Badet Career Statistics

| Year | Position | G-GS | Rec. | Yds. | Avg. | TD | Long |
|------|---------------|------|------|------|------|----|------|
| 2013 | Wide Receiver | 9-5 | 22 | 285 | 13.0 | 1 | 56 |

Badet Game-by-Game Statistics 2013

| Opponent | Rec. | Yds. | TD | Long |
|----------------------|------|------|----|------|
| vs. WKU | | DNP | | |
| vs. Miami (Ohio) | 3 | 80 | 1 | 56 |
| vs. Louisville | 3 | 44 | 0 | 27 |
| vs. Florida | 0 | 0 | 0 | 0 |
| at South Carolina | 1 | 1 | 0 | 1 |
| vs. Alabama | | DNP | | |
| at Mississippi State | | DNP | | |
| vs. Alabama State | 4 | 48 | 0 | 22 |
| vs. Missouri | 2 | 25 | 0 | 14 |
| at Vanderbilt | 2 | 17 | 0 | 18 |
| at Georgia | 1 | 23 | 0 | 0 |
| vs. Tennessee | 6 | 47 | 0 | 17 |
| Totals | 22 | 285 | 1 | 56 |

DORIAN BAKER

Wide Receiver, 6-3, 208, So-1L cleveland heights, ohio (cleveland heights)



Made his way into the playing rotation as a true freshman ... Showed the ability to be a physical receiver ... Also a physical blocker in the running game.

Freshman (2014): Played in 10 games, starting three ... Totaled 19 receptions for 199 yards and one touchdown ... Caught two passes in the win over Ohio, an eight-yard TD catch along with a 33-yarder that was his season long ... Caught four passes for 37 yards at Florida.

High School: A four-star prospect according to Rivals.com who is a mixture of size and speed at wide receiver ... Rivals.com ranks him the 16th-best prospect in the state of Ohio and 42nd-best wide receiver in the nation ... Had 24 receptions as a senior for 573 yards and six touchdowns ... Averaged 23.9 yards per reception his senior year, including a season-long reception of 66 yards ... Helped lead his team to the state playoffs two of his last three seasons, including the school's first-ever playoff win his senior season ... Four-year letterman and three-year starter ... Coached by Jeff Rotsky ... His recruiting finalists included Indiana, Minnesota, Pittsburgh, Illinois and Vanderbilt ... Honor-roll student.

Personal: Born in Cleveland, Ohio ... Son of Melanie Mathis and Rinaldo Baker ... A cousin, Larry Kennedy, played at the University of Florida ... Currently enrolled in undergraduate studies.

Dorian Says ... If I could trade places with any athlete, it would be: nobody

My favorite part of game day is: coming out of the tunnel ... The one thing I like most about football is: the grind ... My non-sports talent is: everything ... What's the best advice you've ever received? Be yourself.

Baker Career Statistics

| Year | Position | G-GS | Rec. | Yds. | Avg. | TD | Long |
|------|---------------|------|------|------|------|----|------|
| 2014 | Wide Receiver | 10-3 | 19 | 199 | 10.5 | 1 | 33 |

DREW BARKER

Quarterback, 6-3, 225, Fr-RS BURLINGTON, KY. (CONNER)



Showed noteworthy potential during his redshirt season and in spring practice as he competes for the starting role ... Has a strong arm and the ability to throw the deep ball accurately ... Graduated from high school in December 2013 and enrolled in January of '14 ... Was an early commitment to UK so he could help encourage other high-school stars to come to Lexington ... Played a lead role in uniting his signing class through social media and with frequent visits to UK during recruiting periods.

2014 (Freshman): Redshirted.

High School: One of the most prolific performers in Kentucky high school history ... Strong-armed, accurate passer who also made plays with his legs ... Four-year letterman and three-year starter at Conner HS in Hebron, Ky. ... Led Conner to the state quarterfinals as a sophomore and the second round of the playoffs as a junior and senior ... During his career, completed 65.9 percent of his passes for 6,264 yards and 62 touchdowns ... Ran for 3,931 yards and 51 TDs ... Threw for 2,671 yards and 34 scores during stellar senior season ... First-team all-state by The Associated Press ... Named to the "Class of the Commonwealth" team by the Lexington Herald-Leader ... Finalist for "Mr. Football" ... District Player of the Year ... Four-star prospect according to Rivals.com, Scout.com and ESPN.com ... The No. 1 prospect in Kentucky according to Rivals and the No. 5 quarterback in the nation ... Attended the Elite 11 Quarterback Camp during the summer of 2013, where he earned a No. 7 final ranking ... Played in the U.S. Army All-American Bowl in San Antonio in January, 2014 ... Completed 4 of 6 passes for 54 yards and led two touchdown drives for the winning West team ... Coached by Dave Trosper, who said, "Drew has an exceptional arm, one of the best I've seen in 22 years (of coaching), and great touch. I've always said that good players become great by being a hard worker and student of the game. That's what separates him - he's a student of the game." ... All-district honoree in basketball ... Honor-roll student ... Member of the Future Business Leaders of America ... Did community service work with the Never Give Up Foundation ... After numerous scholarship offers, chose Kentucky over South Carolina and Tennessee.

Personal: Born in Edgewood, Ky. ... Son of Terry and Ellie Barker ... Currently enrolled in undergraduate studies.

Community Cats: Participated in Read Across America (2014) and the Polar Bear Plunge for Special Olympics (2015).

Drew Says ... I wear number 7 because: I have since seventh grade ... Other than the NFL, my dream job is: being a pro golfer ... I couldn't live without my: family ... The coolest thing about being at UK is: being able to represent the whole state ... Something people might not know about me is: I have a pet turtle named Nemo ... What's the best advice you've ever received? Stay humble and hungry.



FOOTBALL

DAVID BAUMER

Offensive Guard, 6-5, 307, Fr-RS **CINCINNATI**, OHIO (LASALLE)



Stationed at offensive guard during his redshirt season and can play either guard position ... Picked up approximately 10 pounds over the last year ... Plays with good technique and has competed well in practice ... Smart player who picks up the system well.

2014 (Freshman): Enrolled at UK in January 2014 and went through spring practice ... Redshirted. **High School**: A two-year starter on the offensive line at

LaSalle High School in Cincinnati ... A first-team All-Greater Catholic League selection as a senior ... Was a member of the GCL South champions as a sophomore ... Coached by Tom Grippa ... Also lettered in track and field as a shot putter his sophomore and senior seasons ... Honor student.

Personal: Born in Cincinnati ... Son of Tim and Anita Baumer ... Considering a major in business management.

Community Cats: Participated in food packing and delivery for God's Pantry and Walk a Kid to School Day, (2014) ... Visitor to Indian Summer Camp for children's cancer survivors (2014) ... Visitor to UK Children's Hospital (2014). **David Says ...** I couldn't live without my: parents ... If I could witness any event, past, present, or future, it would be: the "Miracle on Ice" U.S. hockey win vs. Russia ... The coolest thing about being at UK is: waking up every day knowing I'm part of the BBN ... The one thing I like most about football is: making great friends on the team ... Were you named after someone? Named after my uncle and my dad's cousin.

DARON BLAYLOCK

Linebacker, 6-1, 226, Sr-3L MARIETTA, GA. (WALTON)



Solid contributor on special teams ... A safety his first two years at UK, he moved to weakside linebacker in 2014 ... Working for more playing time at linebacker after a year at the position ... Twin brother of fellow Wildcat Zack Blaylock ... Has played in 35 games, including one start ... Career totals include 38 tackles and two pass breakups.

2014 (Junior): Played in all 12 games, mostly on special teams ... Made seven tackles, including a season high of three in the win over UT Martin.

2013 (Sophomore): Posted 17 tackles playing in all 12 games ... Recorded a tackle in 10 of his 12 games ... Posted four tackles vs. Alabama State for a season high ... Spent a majority of snaps on special teams.

2012 (Freshman): Played in last 11 games of the season, including one start ... Made 14 tackles, with a season high of five at Arkansas ... Had four tackles and a pass breakup in his first collegiate game, UK's win over Kent State ... Also broke up a pass at Tennessee.

High School: Played both safety and linebacker in high school ... Second-team all-state in Class AAAAA by the Georgia Sports Writers Association ... Played at Walton HS in Marietta, Ga. ... Helped Walton to a 14-1 record and state



Daron Blaylock

runner-up finish in Class AAAAA ... Ranked as the No. 31 inside linebacker in the nation by 24/7 Sports ... One of the nation's top-100 linebackers by Scout. com ... Posted 75 tackles and an interception during his junior season ... Has been timed in the 4.5-second range in the 40-yard dash, an excellent time for a linebacker ... Coached by Rocky Hidalgo ... Also ran track in high school, competing in the 100- and 4-400-meter dashes, along with the 4x100-meter relay.

Personal: Born in Atlanta, Ga. ... Name pronounced same as "Darren" ... Son of Janelle Woods and John Woods ... Also son of Mookie Blaylock, who played 13 years in the NBA with New Jersey, Atlanta and Golden State ... Major is communication.

Community Cats: Worked at the Big Blue U Move-In (2012) ... Participated in an event with the Special Olympics (2013).

Daron Says ... Other than the NFL, my dream job is: professional fisherman ... My favorite part of game day is: kickoff ... If I could witness any event, past, present or future, it would be: Woodstock ... My non-sports talent is: X Box ... Something people might not know about me is: I take vocal lessons for a Broadway show I am preparing for.

Blaylock Career Statistics

| Year | Position | G-GS | Tackles | IntYds. | PBU | FR | FC |
|-------|------------|------|---------|---------|-----|----|----|
| 2012 | Safety | 11-1 | 14 | 0 | 2 | 0 | 0 |
| 2013 | Safety | 12-0 | 17 | 0 | 0 | 0 | 0 |
| 2014 | Linebacker | 12-0 | 7 | 0 | 0 | 0 | 0 |
| Total | | 35-1 | 38 | 0 | 2 | 0 | 0 |

ZACK BLAYLOCK

Safety, 6-0, 193, Jr-1L MARIETTA, GA. (WALTON)



Returned to action last season after a redshirt year ... Coaching staff tried to redshirt him in 2012 as a true freshman but injuries in the defensive backfield pressed him into service ... Ended up seeing a lot of action that season, including three starts ... Twin brother of fellow Wildcat Daron Blaylock ... Has played in nine games, starting three, and has made 15 tackles.

2014 (Sophomore): Played in two games.







Zack Blaylock

2013 (Sophomore): Redshirted.

2012 (Freshman): Played in the last seven games and received three starting assignments ... Made 15 tackles, including a high of seven vs. Georgia. **High School:** Big-play performer from his safety position ... Intercepted 11 passes as a senior, returning five for touchdowns ... First-team all-state in Class AAAAA by the *Atlanta Journal-Constitution* and Georgia Sports Writers Association ... Played at Walton HS in Marietta, Ga. ... Helped Walton to a 14-1 record and state runner-up finish in Class AAAAA ... Defensive Player of the Year by the Atlanta Touchdown Club ... Cobb County Defensive Player of the Year ... Also started as a wide receiver during his senior season ... Rated the No. 34 safety in the nation by Rivals.com ... Rated No. 52 nationally by Scout. com ... One of the top-40 prospects in Georgia by *SuperPrep* ... Coached by

Rocky Hidalgo ... Ran track in high school, competing in the long jump, triple jump and 4x100-meter relay.

Personal: Born in Atlanta, Ga. ... Son of Janelle Woods and John Woods ... Also son of Mookie Blaylock, who played 13 years in the NBA with New Jersey, Atlanta and Golden State ... Major is management.

Community Cats: Worked at the Big Blue U Move-In (2012).

Zack Says ... If I could trade places with any athlete, it would be: Ed Reed ... I couldn't live without my: family, God, Xbox ... My favorite part of game day is: kickoff ... Something people might not know about me is: I like to snowboard ... What's the best advice you've ever received? Life is like a box of chocolates. You never know what you're going to get.

Blaylock Career Statistics

| Year | Position | G-GS | Tackles | IntYds. | PBU | FR | FC |
|-------|----------|------|---------|---------|-----|----|----|
| 2012 | Safety | 7-3 | 15 | 0 | 0 | 0 | 0 |
| 2014 | Safety | 2-0 | 0 | 0 | 0 | 0 | 0 |
| Total | | 9-3 | 15 | 0 | 0 | 0 | 0 |

LOGAN BLUE

Linebacker/Long Snapper, 6-4, 246, Fr-RS **owensboro, KY.** (**owensboro**)



Talented all-around athlete joined the team a year ago ... Plays the hybrid linebacker/end position, a spot which places a premium on his combination of size and athleticism ... Had a quarterback sack in one of the spring scrimmages ... Also provides depth at long snapper.

2014 (Freshman): Redshirted.

High School: Three-year starter at Owensboro High

School for former UK football alumnus, Joe Prince ... Senior year stats featured 130 tackles, one interception and four forced fumbles ... Also had an impressive junior year as he charted 150 tackles, six interceptions, five forced fumbles with three fumble recoveries and one safety ... Named honorable mention all-state by The Associated Press and Courier- Journal as a senior ... 2013 and 2014 National Guard Border Bowl Kentucky All-Star ... 2013 Best of the Bluegrass All-Star ... Two-time first-team all-area selection ... Participated in sprints for the track and field team, lettering in 2011 ... Member of the National Honor Society and was a three-time KHSAA Academic All-State member ... Graduated summa cum laude with an honors diploma.

Personal: Born in Owensboro, Ky. ... Son of Ken and Kristi Blue ... Double major is economics and finance.

Logan Says ... My nickname is: Big Blue ... The coolest thing about UK is: meeting all the new people ... My biggest accomplishment so far is: still in the making ... Something people might not know about me is: I like to golf and hunt ... What's the best advice you've ever received? Fall down eight times, stand up nine.



FOOTBALL

BLAKE BONE

Wide Receiver, 6-5, 208, So-1L woodruff, s.c. (woodruff)



Brings outstanding height to the wide receiver position ... Showed an ability to pull down the contested ball as a freshman ... Plenty of additional playing time is available this season following the graduation of two starting receivers.

2014 (Freshman): Played in all 12 games ... Made 14 receptions for 194 yards and two touchdowns ... Caught two passes for 65 yards in the season-opening win over UT Martin, including a 29-yard TD on his first collegiate

catch ... Also had a season-long 36-yarder vs. the Skyhawks ... Had a 12-yard TD catch in the win over ULM ... Had a season-best three catches vs. No. 1-ranked Mississippi State.

High School: A four-star recruit by Rivals.com and three-star prospect by 247Sports.com, Scout.com and ESPN.com ... Rivals.com ranked him the ninthbest player in the state of South Carolina and the 49th-best wide receiver in the nation ... ESPN.com gave him high marks for his hands and catching in traffic ... First-team Class AAA all-state as a senior by the *High School Sports Report* ...



Blake Bone

Region Player of the Year ... Had 72 receptions for 1,247 yards and eight touchdowns ... Was selected to play in the 2014 Offense-Defense All-American Bowl ... Also played in the Shrine Bowl of the Carolinas, matching the South Carolina vs. North Carolina all-stars, and caught seven passes for 55 yards ... Great junior year featured 65 catches for 1,150 yards and 14 touchdowns ... Was named all-state, all-conference and all-county as a sophomore with 60 receptions for 1,057 yards and 10 touchdowns, helping his team to the state title game ... Coached by Brian Lane ... Also an all-state performer in basketball as a junior and senior ... School's Male Athlete of the Year ... Picked Kentucky after offers from Arkansas, Clemson, Louisville, Ole Miss and South Carolina.

Personal: Born in Spartanburg, S.C. ... Son of Denise Bone and Ron Harris ... Currently enrolled in undergraduate studies.

Blake Says ... My nickname is: Ghost ... I wear uniform number 8 because: it represents infinity if you turn it sideways ... I couldn't live without my: family ... My favorite part of game day is: seeing everyone focused ... The celebrity I'd like to be best friends with is: Kevin Hart.

Bone Career Statistics

| Year | Position | G-GS | Rec. | Yds. | Avg. | TD | Long | | | | |
|------|---------------|------|------|------|------|----|------|--|--|--|--|
| 2014 | Wide Receiver | 12-0 | 14 | 194 | 13.9 | 2 | 36 | | | | |

DAVID BOUVIER

Wide Receiver, 5-9, 163, Fr-RS LEXINGTON, KY. (LEXINGTON CATHOLIC)



Earned a spot on the team last season ... Displayed a good work ethic and reliable hands as a pass catcher ... Intelligent, coachable player who picked up the system quickly ... Has added about 10 pounds through his work in the weight room.

2014 (Freshman): Redshirted.

High School: Played for Bill Letton at Lexington Catholic HS, where he helped lead the Knights to a combined

33-9 record in his three seasons as a starter ... Knights' all-time leader in receptions and receiving yards after compiling an impressive 3,156 yards on 215 catches ... First-team all-city as a junior after catching 78 passes for 1,138 yards and 11 touchdowns ... Helped the Knights win three region championships ... 2014 National Guard Border Bowl Kentucky All-Star ... Also was an all-state track performer as a senior, finishing fourth in the 400 meter dash, 10th in the 200 meters and sixth in the 4x400 relay ... Honor-roll student and member of the Beta Club, Service Club and Spanish Honors Society.

Personal: Born in Lexington, Ky. ... Name is pronounced "boo-VEER" ... Son of Joe and Jeanne Bouvier ... Major is business.

David Says ... My nickname is "Bouv" ... My favorite part of game day is: the game! ... My non-sports talent is: I can sing ... If I could trade places with Coach Stoops one day, I would: throw a party ... Is there a special meaning to your name? Named for King David of the Bible.



FOOTBALL

MILES BUTLER

Kicker, 5-9, 171, Fr-RS **PADUCAH**, KY. (TILGHMAN)



Displayed consistent accuracy on his field goals in practice during his freshman season ... Has shown steady improvement in his fundamentals ... Working to improve his leg strength.

2014 (Freshman): Redshirted. **High School:** Three-year starter at Paducah Tilghman under Coach Randy Wyatt, who played at Kentucky in the 1990s ... Finished his career as a kicker with

212 points, the most in school history ... Holds school records for longest field goal (49 yards), most field goals made in a season (13) and a career (26) ... Ranks fourth in the state for field goals made in a season and is fifth in field goals made in a career ... Two-time all-conference selection ... Also a starter in soccer and a pitcher/utility player in baseball ... Named Mr. Tilghman, and was selected as the Paducah Sun Teen of the Year for 2013-14 ... Graduated as Tilghman's salutatorian with a 4.0+ grade point average ... Member of the National Honor Society, Beta Club and Student Council. **Personal:** Born in Paducah, Ky. ... Son of Dr. Danny and Lori Butler ... Major is economics.

Miles Says ... My nickname is: Money Man Miles ... Other than the NFL, my dream job is: lawyer ... The coolest thing about being at UK is: Big Blue Nation support ... The one thing I like most about football is: the pressure to perform ... What's the best advice you've ever received? Life is all about choices.

WILL THOMAS COLLINS

Fullback, 5-11, 238, Jr-Sq JACKSON, KY. (BREATHITT COUNTY/PIKEVILLE)



Transfer from Pikeville who earned a place on the squad in 2013 ... A linebacker at Pikeville, he has moved to fullback at Kentucky ... Brings high energy to practice and is very coachable ... His aggressiveness helps him be a good blocker.

2014 (Redshirt Sophomore): Practiced with the team. **2013 (Sophomore):** Practiced with the team ... Redshirted.

At Pikeville: Played in two games during the 2012 season and was credited with two tackles.

High School: Totaled 29 touchdowns and 2,908 all-purpose yards as a senior ... Earned third-team all-state honors from the *Louisville Courier-Journal* ... Rushed for 23 touchdowns and 1,407 yards as a junior ... Coached at BCHS by Mike Holcomb ... Played his freshman and sophomore seasons at Lexington Christian Academy ... Led his team with 105 tackles as a sophomore, helping LCA win the state championship with a 14-1 record ... Coached at LCA by Paul Rains ... Also played one year of baseball while at Breathitt County. **Personal:** Son of Jon and Betty Collins ... Betty was a high jumper at UK and still ranks seventh on the all-time list with a clearance at 5-8 ... Major is elementary education.

Community Cats: Participated in Walk a Kid to School Day (2014).

Will Thomas Says ... My favorite homecooked meal is: anything momma makes ... I couldn't live without my: family The coolest thing about being at UK is: the fact that I have dreamed of playing here since I was little ... My non-sports talent is: singing ... The celebrity I'd like to be best friends with is: John Wayne ... What's the best advice you've ever received: Go through life slow enough to be able to hear God's voice.

C.J. CONRAD

Tight End, 6-5, 245, Fr-HS LAGRANGE, OHIO (KEYSTONE)



Graduated a semester early and enrolled at Kentucky in January ... During spring practice he showed the ability to get open and also make catches in traffic ... Pass catching and mobility skills indicated by the fact that he also played split end and returned punts while in high school ... Has opportunity to earn playing time following the departure of both tight ends from last season.

High School: A four-star prospect by Scout.com, Rivals. com and 247Sports.com ... Three-star player by ESPN.

com ... Considered by all four services to be one of the best tight end prospects in the nation, including ranked seventh by Scout.com, who says he "naturally catches the football well and tracks it and adjusts to passes" ... Helped lead his team to a conference championship in 2013, the first for the school since 1971 ... In 2014, Keystone went 8-2 and qualified for the Division IV playoffs for the first time in school history ... Lettered all four years and on top of playing tight end also played free safety, defensive end and split end his freshman and sophomore seasons ... Started varsity midway through his freshman season and ended his career with 180 catches for 2,436 yards, 32 receiving touchdowns and two punt returns for a touchdown ... Senior season ended with 55 receptions for 752 yards, 10 receiving touchdowns, one rushing touchdown and one punt return for a TD ... Included in those stats was an impressive performance in the school's first-ever playoff game, making nine catches for 114 yards and one touchdown, adding 12 tackles and two sacks on defense

... Had 47 catches for 579 yards and six receiving touchdowns as a junior and 59 catches for 924 yards and 14 touchdowns as a sophomore ... On the defensive side, he had 170 career tackles and six interceptions ... Participated in the 2014 Columbus Nike Football Training Camp and won the MVP award for the tight ends and receivers group ... Earned an invitation to Nike's exclusive The Opening 2014 ... Was awarded the annual Lorain County Golden Helmet Award, which is presented to the county's top senior football player ... Only the second player in school history to earn the award, with the last coming in 1972 ... He was named 2014 All-Ohio second team, and the 2014 All-Northeast Lakes District, All-Lorain County and All-Patriot Athletic Conference first teams ... Named the PAC's Offensive Player of the Year and earned a PAC Scholar-Athlete Award ... All-Ohio special mention his junior season and All-Ohio third team his sophomore season ... Coached by Rob Clarico, who said, "C.J. is blessed with a lot of physical talent and add on his work ethic and that makes him a very special player. He is a natural leader and really works at that, but also spends time developing his craft. He never misses a workout and put in a lot of extra time to become a better player throughout the year" ... A four-year varsity letterman in basketball, helping the team to the conference championship his freshman season and earning several all-county, all-conference and alldistrict honors ... Honor roll student that was named to the scholar-athlete list every season, keeping a 3.5 GPA or higher ... Chose Kentucky over Ole Miss, Illinois, Indiana, Arkansas and Duke.



FOOTBALL

Personal: Born in Fairview, Ohio ... Son of Mike and Lois Conrad ... Both played basketball at Tiffin University in Ohio ... Currently enrolled in undergraduate studies.

C.J. Says ... If I could trade places with any athlete, it would be: Gronk ... I couldn't live without my: family ... My favorite part of game day is: adrenaline ... The one thing I like most about football is: the team aspect ... What's the best advice you've ever received? Never give up.

KENGERA DANIEL

Defensive End, 6-5, 260, Fr-HS RALEIGH, N.C. (MILLBROOK)



Graduated a semester early and enrolled at Kentucky in January ... Showed flashes of outstanding ability in the spring ... Has an impressive explosive burst ... Also has a frame that can handle additional size and strength.

High School: Defensive end prospect only began playing football in high school and shows plenty of potential ... Battled injuries in high school that limited his stats but still posted 65 tackles and 19 sacks in

2014 ... Had 13 sacks and one interception in limited time in 2013 ... A threestar recruit by all four major recruiting databases ... Scout.com ranks him the fourth-best defensive end prospect in the state of North Carolina, while Rivals. com, 247Sports.com and ESPN.com all rank him a top-25 player in the state of North Carolina ... Versatile athlete played defensive end, linebacker, tight end and fullback in high school ... Two-year letterman who helped his team break the school's single-season sack record in 2014 ... Guided Millbrook to finish second in the conference and advance to the guarterfinals of the state playoffs ... Best career game came against Heritage High School when he had 12 solo tackles, including five tackles for loss and two sacks ... The Fayetteville Observer named him the No. 16 best recruit in August 2014, saying "Daniel is a pure speed rusher who comes off the edge like a rocket ... and once he gets his big hands on a ballcarrier, they're going nowhere but to the ground" ... High school head coach Clarence Inscore said, "First off, he is the ultimate team player and did everything that we ever asked of him, as you can tell by him playing defensive end, linebacker, tight end and fullback. He played defensive end mainly last year but we did put him in at tight end some and he caught a touchdown pass, which shows you how athletic he is. I think his best football is in front of him because he has only been playing football for three years and he is improving every day" ... All-around athlete also lettered two years in basketball at center/power forward ... Honor-roll student ... Was very active outside of athletics, working with an outreach club in high school that spent time over at a local middle school tutoring ... Chose Kentucky over Louisville, NC State, Virginia and Alabama.

Personal: Born in Coral Springs, Fla. ... Name is pronounced "ken-JAIR-ah" (jair like hair with a "j" sound) ... Son of Gerald and Kenyatta Daniel ... Plans a major in biosystems engineering.

Kengera Says ... If I could trade places with any athlete, it would be: no one ... Other than the NFL, my dream job is: neurologist ... I couldn't live without my: parents ... My non-sports talent is: playing the piano ... Is there a special meaning to your first name? It's a combination of my mom and dad's name.

TYMERE DUBOSE

Defensive Tackle, 6-5, 315, Fr-RS YOUNGSTOWN, OHIO (YOUNGSTOWN CHRISTIAN)



Came to UK as a defensive end, his size is a better fit to play inside ... Added about 15 pounds over the last year ... Has excellent speed and athleticism for a player of his build.

2014 (Freshman): Redshirted.

High School: A three-star recruit by Rivals.com, Scout. com, 247sports.com and ESPN.com ... Ranked as the 40th-best player in the state of Ohio and 33rd-best

strongside defensive end in the nation by Rivals.com ... Considered the 46th-best defensive end in nation by Scout.com ... Big, physical player that played on the defensive line and at tight end in high school ... Second-team Division VII All-Ohio in 2013 by The Associated Press ... Still has a lot of upside as he played only two years of high school football ... Coached by Brian Marrow

... Also was a star basketball player in high school ... Picked Kentucky after offers from Michigan State and West Virginia.

Personal: Born in Youngstown, Ohio ... Name is pronounced "du-BOSE" ... Son of Kambria Brown ... Currently enrolled in undergraduate studies.

Community Cats: Salvation Army bellringer and assisted with God's Pantry (2014).

Tymere Says ... My nickname is: Mere-cat ... If I could trade places with any athlete, it would be: Nobody (I'm me) ... I couldn't live without my: mom, dad ... My favorite part of game day is: kickoff ... My non-sports talent is: everything.

MIKE EDWARDS III

Safety, 6-0, 200, Fr-RS cincinnati, ohio (winton woods)



Eager to hit the field after a redshirt season ... Played well in the spring, now needs game experience ... Has outstanding instincts for the football ... Also changes directions quickly, giving him the potential to be a standout in pass coverage ... Has worked hard to add approximately 15 pounds in the offseason.

2014 (Freshman): Redshirted.

High School: A four-star prospect by Rivals.com

and Scout.com ... Three-star prospect by 247Sports.com and ESPN.com ... Ranked as the 14th-best prospect in the state of Ohio and 25th-best safety in the nation by Rivals.com ... Scout.com ranked him the 29th best cornerback in the nation and 256th-best prospect in the country ... Great senior season with seven interceptions, two fumble recoveries and 46 tackles to go along with 13.7 yards per punt return including three for touchdowns ... Had two interceptions in his team's first round playoff game in 2013, helping the squad advance to the second round ... Named first-team Division II All-Ohio as a defensive back ... Had 92 tackles his junior year with five interceptions, including three returned for touchdowns and two fumbles forced ... Returned nine kickoffs junior year for 248 yards and one touchdown ... Was named special-mention all-state his junior year ... Coached by Andre Parker ... Four-sport athlete in high school ... Also a guard on the basketball team and a shortstop in baseball ... In track and field







Matt Elam

he was on the 4x100- and 4x400-meter relays and competed in the high jump ... Chose UK over Louisville, Missouri, West Virginia, Wisconsin, Nebraska and Vanderbilt.

Personal: Born in Cincinnati ... Son of Terri and Mike Edwards Jr. ... A cousin, Marcus Evans, played football at Youngstown State and Tennessee ... Currently enrolled in undergraduate studies.

Mike Says ... My nickname is: Badger ... Other than the NFL, my dream job is: a physical therapist ... The one thing I like most about football is: playing the game in front of a bunch of fans ... My biggest accomplishment so far is: making it this far and being able to play Division I football ... Were you named after someone? I was named after my dad.

MATT ELAM

Nose Guard, 6-7, 360, So-1L ELIZABETHTOWN, KY. (JOHN HARDIN)



Earned playing time as a true freshman, a good accomplishment for a first-year defensive lineman ... Displayed his combination of size and athleticism ... Experience should help him contend for more action in the coming season.

2014 (Freshman): Played in all 12 games ... Totaled 10 tackles ... Top performance came in the win over ULM ... Had a season-high three stops vs. the Warhawks and also deflected a pass which landed in the hands of Josh

Forrest, who returned the interception 29 yards for the go-ahead touchdown. **High School:** A five-star recruit by 247Sports.com and four-star prospect by Scout.com and ESPN.com ... Rivals.com ranked him the No. 2 prospect in Kentucky ... 247Sports.com ranked him the No. 13 defensive tackle in the nation and No. 164 prospect in the nation ... Scout.com rated him the 11th-best defensive tackle prospect in the nation ... Named a MaxPreps 2013 Medium Schools All-American ... Named second-team All-USA by *USA Today* ... Won the Paul Hornung Award as the Kentucky Player of the Year as a senior, totaling 85 tackles and four quarterback sacks ... First-team all-state by The Associated Press and the *Louisville Courier-Journal* ... Selected to the "Class of the Commonwealth" team by the *Lexington Herald-Leader* ... Played in the U.S. Army All-American Bowl ... Had 65 tackles as a sophomore with 19 tackles for loss, four sacks and three fumbles forced ... Helped lead his high school to the semifinals of the 5A state playoffs his sophomore, junior and senior seasons ... Was named first-team all-state by the Associated Press as a sophomore ... Fouryear letterman who played every position in the offensive and defensive lines at some point during his career ... Coached by Chad Lewis ... Picked Kentucky over Alabama and Notre Dame, also considered Indiana, Louisville, Ohio State and Tennessee.

Personal: Born in Elizabethtown, Ky. ... Son of Mamie Reed ... Currently enrolled in undergraduate studies.

Matt Says ... My nickname is: Big Daddy ... I wear number 69 because: my high school number ... I couldn't live without my: mom and grandma ... My favorite part of game day is: when the whistle blows ... The celebrity I'd like to be best friends with is: LeBron James.

Elam Career Statistics

| Year | Position | G-GS | Tackles | Sacks-Yds. | TFL-Yds. | FC | FR | PBU | |
|------|-------------|------|---------|------------|----------|----|----|-----|--|
| 2014 | Def. Tackle | 12-0 | 10 | 0 | 0 | 0 | 0 | 2 | |



Glenn Faulkner

GLENN FAULKNER

Safety, 6-2, 208, Sr-3L EAST ST. LOUIS, ILL. (EAST ST. LOUIS)



Has become a solid performer on special teams ... Also contributes occasionally at safety ... Hopes to earn more playing time this season following the departure of starting safety Ashely Lowery ... Has become a more physical player, adding approximately 20 pounds since arriving at UK ... Has played in 33 games during his career, starting two.



FOOTBALL

2014 (Junior): Played in 10 games ... Made nine tackles ... Tied his career high with four tackles in the win over UT Martin ... Also had a pass breakup vs. the Skyhawks.

2013 (Sophomore): Played in all 12 games with starts vs. Vanderbilt and Georgia ... Recorded seven tackles ... Career-high four tackles vs. Vanderbilt. 2012 (Sophomore): Sat out the season because of injury ... Redshirted. 2011 (Freshman): Played in 11 games on special teams, making one tackle. High School: The No. 1 prospect in Illinois as evaluated by Rivals.com ... Also the No. 8 safety and overall No. 128 player in the nation by Rivals ... One of the nation's top-300 players by Scout.com ... Totaled 63 tackles and three interceptions as a senior for East St. Louis (III.) High School ... Made 60 tackles and four interceptions, returning two for touchdowns, as a junior ... Also had two kickoff returns for touchdowns during his career ... Named all-conference and All-Metro St. Louis as a senior ... Received the Larry Hughes Award as an outstanding player in the St. Louis area ... Played for the Class AAAAAAA state championship team as a sophomore with a 13-1 record ... In his senior year, East St. Louis was 11-0 and ranked No. 1 in the state when forced to leave the playoffs because of an ineligible player ... Played in the U.S. Army All-American Bowl, only the second future Wildcat to do so ... Coached by Darren Sunkett

... "Glenn is a very rangy free safety, covers a lot of ground from sideline to sideline," Sunkett said. "He has a natural instinct for being around the ball." ... An all-district honoree in basketball ... Competed in the high jump and long jump for the track team, which won the state championship his freshman year. **Personal:** Born in East St. Louis, III. ... Son of Karen Stewart ... Major is community and leadership development.

Community Cats: Participated in an event at a children's cancer survivor camp (2010), with God's Pantry (2012) and the Big Blue U Move-In (2012). **Glenn Says ...** My nickname is: Bubba. I got my nickname from my uncle ... Other than the NFL, my dream job is: to coach ... I couldn't live without my: family and friends ... The coolest thing about being at UK is: teammates and coaches ... What's the best advice you've ever received? Men do what they have to do and boys do what they want to.

Faulkner Career Statistics

| Year | Position | G-GS | Tackles | IntYds. | PBU | FR | FC | |
|-------|----------|------|---------|---------|-----|----|----|--|
| 2011 | Safety | 11-0 | 1 | 0 | 0 | 0 | 0 | |
| 2013 | Safety | 12-2 | 7 | 0 | 0 | 0 | 0 | |
| 2014 | Safety | 10-0 | 9 | 0 | 1 | 0 | 0 | |
| Total | | 33-2 | 17 | 0 | 1 | 0 | 0 | |

RHOMEL FIELDS

Safety, 6-2, 191, Fr-RS chicago, ill. (KENWOOD ACADEMY)



Made a good impression on the coaches with his speed and athleticism ... Also has good size for a safety ... Hard worker who brings a coachable mindset to practice.

2014 (Freshman): Redshirted.

High School: Three-year starter at quarterback and defensive back at Kenwood Academy under Coach Darnell Jones ... Team compiled a 16-11 record in his final three seasons of high school ... Also participated in

track, wrestling and baseball, and was a member of the debate team. **Personal:** Born in Chicago, Ill. ... Son of JeTaun Morrow and Cleodis Fields ... Major is civil engineering.

Rhomel Says ... My nickname is: Roe ... Other than the NFL, my dream job is: to own a business ... The coolest thing about being at UK is: the individuals

I meet ... My non-sports talent is: writing ... Something people might not know about me is: I write poetry ... What's the best advice you've ever received? Attitude is everything.

TANNER FINK

Tight End, 6-2, 233, Jr-Sq LOUISVILLE, KY. (NORTH OLDHAM)



Has shown toughness and a blue-collar work ethic in practice ... Also can play fullback in addition to his work at tight end ... Combines strength and good hands.

2014 (Sophomore): Member of the scout team ... Twotime winner of Scout Team Player of the Week. **High School:** Lettered two seasons and started one for Coach Billy Martin at tight end and middle linebacker ... Named all-district as a tight end during his senior season

... Also a member of North Oldham's lacrosse team. **Personal:** Born in Meridian, Miss. ... Son of Brian and Kim Fink ... Brian played football at James Madison University ... Major is political science.

Tanner Says ... Other than the NFL, my dream job is: flying fighter jets for the military ... My favorite part of game day is: defensive third-down stops ... The coolest thing about UK is: the opportunity it provides ... The one thing I like most about football is: competing on the field and working hard in the offseason ... If I could trade places with Coach Stoops for one day, I would: take the team to an amusement park.

NICO FIRIOS

Linebacker, 6-2, 230, Fr-RS LONGWOOD, FLA. (LYMAN)



Showed good development both on the field and in the weight room during his redshirt season ... Has excellent quickness and displayed great instinct for finding the ball ... Put on about 10 pounds in the weight room since his arrival.

2014 (Freshman): Redshirted.

High School: Four-star recruit by ESPN.com and three-star prospect by Rivals.com, Scout.com and

247Sports.com ... ESPN.com ranked him the 19th-best linebacker in the nation ... Scout.com said strengths are aggressiveness, lateral movement and tackling technique ... Jamie Newberg of Scout.com: "Firios is a tough and physical linebacker that is really good against the run. When things come his way he can fill the hole and make the play. Firios can shed the blocker and get to the ball. He can play sideline to sideline and get to the perimeter ... He plays with outstanding instincts and is a good, sound tackler" ... Ranked No. 7 in the *Orlando Sentinel's* 2014 Central Florida Super60 ... Named First-Team Class 8A Preseason All-State by FloridaHighSchoolFootball.com ... Had 40 tackles his sophomore season with nine tackles for loss, one sack and two fumbles forced ... Coached by Jeff Gierke ... Had many offers but eventually chose Kentucky over Louisville, Wisconsin and Arizona.

Personal: Born in Redwood City, Calif. ... Name is pronounced "NEE-ko FEER-ee-ose" ... Son of Ted and Diane Firios ... Plans a major in integrated strategic communication.





Nico Says ... My favorite part of game day is: first defensive series ... The one thing I like most about football is: the brotherhood I have with my teammates ... Is there a special meaning to your first name: my first name means victorious in Greek ... What's the best advice you've ever received? Success is not final. Failure is not fatal.

RYAN FLANNIGAN

Linebacker, 6-2, 225, Sr-1L missouri city, texas (marshall/blinn college)



Finished last season with double-digit tackling performances in the final two games, a hopeful harbinger of things to come heading into his senior year ... Parttime starter in 2014, his first at UK after transferring as a junior college player ... Earned more playing time while last season progressed as he gained familiarity with the defense ... Athleticism is indicated by the fact that he played some defensive back as well as linebacker in junior college ... His speed helps him get to the football

quickly

2014 (Junior): Played in all 12 games, including four starts ... Fourth on the team in tackles with 57 stops ... Finished the season strong with 12 tackles at Tennessee and 11 tackles and a pass breakup at Louisville ... Shared a quarterback sack in the win over Ohio.



Ryan Flannigan

Junior College: Three-star prospect by Rivals.com, 247Sports.com and ESPN. com ... No. 90 in Rivals.com juco Top 100 and No. 18 juco inside linebacker ... Played at Blinn College in Branham, Texas ... Strong freshman year with 45 tackles, three tackles for loss and one sack ... Played only three games his sophomore season because of injury, but still made 22 tackles with two interceptions, including one for a touchdown ... Also saw some playing time at defensive back ... Coached by Ronny Feldman ... Chose Kentucky after offers from Arizona State, Cincinnati, Houston and Texas Tech.

High School: Had a great career at Marshall High School (Missouri City, Texas), earning all-district and all-state honors ... Was on the Rivals.com Texas Top 11 and ESPN Top 200 out of high school, ranked as the sixth-best outside linebacker in the state of Texas ... Recorded 120 tackles with eight sacks, two fumble recoveries and one touchdown as a junior ... Senior year he had 101 tackles with three sacks and two touchdowns ... Coached by James Williams ... Member of Young Life.

Personal: Born in Houston, Texas ... Son of Sabrina Flannigan and Everett Johnson ... Major is community and leadership development.

Ryan Says ... My nickname is: Gucci ... Other than the NFL, my dream job is: coaching at the college level ... The coolest thing about UK is: the fans are amazing and they are very supportive ... The one thing I like most about football is: it's so fun, I can't get enough of the competition ... My non-sports talent is: I can eat 100 wings in 20 minutes ... My biggest accomplishment so far is: making it to this university and being able to represent for my family.

Flannigan Career Statistics

| Year | Position | G-GS | Tackles | TFL-Yds. | Sacks-Yds | . FC | FR | PBU |
|------|------------|------|---------|----------|-----------|------|----|-----|
| 2014 | Linebacker | 12-4 | 57 | 1.5-8 | 0.5-5 | 0 | 0 | 1 |

Flannigan Game-by-Game Statistics 2014

| Opponent | Tackles | STFL-Yds. | Sacks-Yds. | FC | FR | PBU |
|---------------|---------|-----------|------------|----|----|-----|
| UT-Martin | 6 | 0-0 | 0-0 | 0 | 0 | 0 |
| Ohio | 2 | 0.5-5 | 0.5-5 | 0 | 0 | 0 |
| at Florida | 4 | 0-0 | 0-0 | 0 | 0 | 0 |
| Vanderbilt | 3 | 0-0 | 0-0 | 0 | 0 | 0 |
| S. Carolina | 5 | 0-0 | 0-0 | 0 | 0 | 0 |
| ULM | 2 | 0-0 | 0-0 | 0 | 0 | 0 |
| at LSU | 0 | 0-0 | 0-0 | 0 | 0 | 0 |
| Miss. St. | 3 | 0-0 | 0-0 | 0 | 0 | 0 |
| at Missouri | 6 | 1-3 | 0-0 | 0 | 0 | 0 |
| Georgia | 3 | 0-0 | 0-0 | 0 | 0 | 0 |
| at Tennessee | 12 | 0-0 | 0-0 | 0 | 0 | 0 |
| at Louisville | 11 | 0-0 | 0-0 | 0 | 0 | 1 |
| Totals | 57 | 1.5-8 | 0.5-5 | 0 | 0 | 1 |
| | | | | | | |

CAMERON FOGLE

Wide Receiver, 5-11, 203, So-Sq HEBRON, KY. (CONNER)



Saw his first game action last season and looks for more in the coming campaign ... Intelligent, coachable player ... Plays hard and has shown good hands ... Made some big plays in scrimmages this spring, including a touchdown catch.

2014 (Redshirt Freshman): Played in one game, the win over UT Martin.



FOOTBALL

2013 (Freshman): Redshirted.

High School: Made 55 receptions for 865 yards and seven touchdowns, and rushed 79 times for 865 yards and 16 touchdowns, as a senior at Conner High School ... Was named Northern Kentucky Player of the Year and honorablemention all-state as a senior ... District Player of the Year in 2012 ... Rushed 69 times for 717 yards and 12 touchdowns as a junior and made 45 catches for 537 yards with seven touchdowns ... Made 45 receptions for 558 yards and four touchdowns during his sophomore season ... Totaled seven interceptions during his career, three apiece his final two seasons ... Three years on the all-area team as chosen by the *Cincinnati Enquirer* ... Part of the district championship team at Conner as a senior ... Coached by Dave Trosper ... Lettered four years in baseball as a centerfielder, earning all-state recognition and Northern Kentucky Player of the Year honors.

Personal: Born in Burlington, Ky. ... Son of Jeff and Cindy Fogle ... Father, Jeff, was a member of the track and field team at Eastern Kentucky ... Brother Ryan played football at Georgetown ... Major is journalism.

Community Cats: Participated in Read Across America (2014).

Cameron Says ... Other than the NFL, my dream job is: country music singer ... If I could trade places with any athlete, it would be: Bubba Watson ... I couldn't live without my: parents and brothers ... The one thing I like most about football is: relationships ... What's the best advice you've ever received? Don't let anyone tell you that you can't do something.

JOSH FORREST

Linebacker, 6-3, 255, Sr-3L PADUCAH, KY. (TILGHMAN)

All-SEC third team by Phil Steele's College Football (2014)

SEC Academic Honor Roll (2012)



His emergence at middle linebacker was one of the best developments of the 2014 season ... Led the team in tackles and ranked third in the SEC in tackles per game ... Began his college career as a freshman receiver before moving to defense in 2012 ... Contributed as a reserve linebacker and on special teams as a redshirt freshman and sophomore ... As a former wide receiver, has the speed to play linebacker and also has a good feel for defending the passing game ... Has added more weight in order to enhance his physicality ... Only

began playing football as a junior in high school ... Has played in 33 games, starting 12 ... Totals 139 career tackles, including 9.5 tackles for loss, and has three interceptions ... Has completed his degree in community and leadership development, will work toward a second major in communications in the fall.

2014 (Junior): Led the team in tackles with 110 stops and ranked third in the SEC in tackles per game ... Had double-figure tackles in five games, topped by 20 stops at Tennessee and 15 in the upset win over South Carolina ... Totaled eight tackles for loss, second on the team in that category ... Had a 29-yard interception return for the go-ahead touchdown in the come-from-behind win over ULM ... Also had a pickoff vs. Mississippi State.

2013 (Sophomore): Played in all 12 games, seeing time at linebacker and on special teams ... Ended the season with 16 tackles, 0.5 tackles for loss ... Intercepted a pass vs. Florida and returned it 39 yards ... Blocked two kicks, a field goal vs. Louisville and a punt vs. Alabama State ... The blocked punt set up a touchdown vs. ASU ... Season best three tackles vs. South Carolina, Alabama and Vanderbilt.

2012 (Redshirt Freshman): Played in nine games, missing three because of injury ... Totaled 13 tackles, with a career high of four at Arkansas and at Missouri ... Made a three-yard tackle for loss against Vanderbilt.
2011 (Freshman): Redshirted ... Began the season as a wide receiver, then

moved to the hybrid linebacker/safety position midway through the season. **High School:** First-team all-state as a senior by the *Louisville Courier-Journal* ... Also named to the *Lexington Herald-Leader* "Class of the Commonwealth" listing of the top-22 players in Kentucky ... Won three regional player of the year awards ... Dual-threat ability showed on both offense and defense ... At wide receiver, caught 46 passes for 855 yards and 14 touchdowns as a senior

... As a defensive back, he picked off seven passes during his senior season and returned three for touchdowns ... Also had an 85-yard fumble return for a TD ... Gifted athlete who was a star in both football and basketball ... A longtime basketball standout, he began playing football as a junior and excelled immediately ... Earned honorable-mention all-state honors in his first year in football, an indication of his quick aptitude for the sport, while helping lead Tilghman High School to the Class AAA state championship ... Intercepted three passes in the state championship game as the Tilghman defense posted a shutout ... Coached by Randy Wyatt, who played at Kentucky in the mid-1990s ... "The first thing about Josh is that he is such a good person - wellmannered, coachable, a quiet leader," Wyatt said. "He's such an athlete and a very physical player, the sky's the limit for him." ... Honorable-mention allstate in basketball as a junior and senior, leading Tilghman to the First Region championship and a berth in the Sweet 16 state tournament during his junior year ... Participated in track in the 400-meter dash and a pair of relays. Personal: Born in Paducah, Ky. ... Son of Iris Horice and Tony Horice ... Has completed his degree in community and leadership development, now adding a second major in communications.

Community Cats: Participated in the Big Blue U Move-In (2011, '12), with God's Pantry (2012) and a Salvation Army bellringer (2012, '13).

Josh Says ... If I could witness one event, past, present or future, it would be: Michael Jordan playing for the Bulls ... My favorite part of game day is: winning / family seeing me play ... If I could trade places with Coach Stoops for one day, I would: give Josh all of my watches ... What's the best advice you've ever received? Proper planning prevents poor performance.

Forrest Career Statistics

| Year | Position | G-GS | Tackles | TFL-Yds. | Sacks-Yds. | FC | Int. | PBU |
|-------|------------|-------|---------|----------|------------|----|------|-----|
| 2012 | Linebacker | 9-0 | 13 | 1-3 | 0 | 0 | 0 | 0 |
| 2013 | Linebacker | 12-0 | 16 | 0.5-0 | 0 | 0 | 1-39 | 0 |
| 2014 | Linebacker | 12-12 | 110 | 8-27 | 1-9 | 1 | 2-32 | 2 |
| Total | | 33-12 | 139 | 9.5-30 | 1-9 | 1 | 3-71 | 2 |

Forrest Game-by-Game Statistics 2014

| FOIT | | | | | | | | |
|---------------|---------|----------|------------|----|----|------|-----|---|
| Opponent | Tackles | TFL-Yds. | Sacks-Yds. | FC | FR | Int. | PBU | |
| UT-Martin | 6 | 1-1 | 0-0 | 0 | 0 | 0 | 0 | _ |
| Ohio | 4 | 0.5-2 | 0-0 | 0 | 0 | 0 | 0 | |
| at Florida | 10 | 1-2 | 0-0 | 0 | 0 | 0 | 0 | |
| Vanderbilt | 6 | 0.5-5 | 0.5-5 | 0 | 0 | 0 | 1 | |
| S. Carolina | 15 | 0-0 | 0-0 | 0 | 0 | 0 | 0 | |
| ULM | 5 | 2-12 | 0.5-4 | 0 | 0 | 1 | 0 | |
| at LSU | 10 | 0-0 | 0-0 | 0 | 0 | 0 | 1 | |
| Miss. St. | 9 | 0-0 | 0-0 | 0 | 0 | 1 | 0 | |
| at Missouri | 10 | 2-3 | 0-0 | 1 | 0 | 0 | 0 | |
| Georgia | 7 | 1-2 | 0-0 | 0 | 0 | 0 | 0 | |
| at Tennessee | 20 | 0-0 | 0-0 | 0 | 0 | 0 | 0 | |
| at Louisville | 8 | 0-0 | 0-0 | 0 | 0 | 0 | 1 | |
| Totals | 110 | 8-27 | 1-9 | 1 | 0 | 2 | 2 | _ |



FOOTBALL

LANDON FOSTER

Punter, 6-1, 178, Sr-3L FRANKLIN, TENN. (INDEPENDENCE)

- Academic All-America second team by the College Sports Information Directors of America (2014)
- SEC Academic Honor Roll (2013, 2014)
- Freshman All-America first team by Scout.com (2012)
- Freshman All-America second team by CollegeFootballNews.com (2012)
- Freshman All-SEC by SEC Coaches (2012)



Three-year starting punter ... Could become only the third player in school history to be a four-year starter at the position ... Won the starting punter job as a true freshman and earned Freshman All-America honors ... Combined good distance and hang time as he set the Kentucky freshman record for highest punting average ... Has shown good composure in handling the duty ... Also does a fine job of punt placement near the goal line ... Has played in 36 games ... Outstanding student earned

second-team Academic All-America honors last season ... Extremely active in community service, see list below ... Participated in a unique experience in May 2014, with a one-week educational/service trip to Ethiopia.

2014 (Junior): Averaged 42.6 yards per punt ... Had a career-long 60-yard boot at Louisville ... Totaled 27 punts inside the 20-yard line during the season ... Top game was a 47.8-yard average vs. Mississippi State ... Dropped five punts inside the 20 in the win over ULM.

2013 (Sophomore): Punted 68 times for a 41.3-yard average ... Had 15 punts inside the opponents 20-yard line ... Booted a career-long 59-yard punt vs. Vanderbilt ... Best game was five punts for a 49-yard average in the win over Alabama State.

2012 (Freshman): Averaged 42.9 yards per punt, highest ever by a Kentucky freshman ... Received Freshman All-America and All-SEC honors, see above for list ... Set a single-game school record with a 48.4-yard average at Arkansas (min. eight punts) ... Long punt was 58 yards at Arkansas ... Averaged a season-high 50.7 yards in the win over Kent State ... Had 13 punts inside the 20-yard line.

High School: Named first-team all-state in Class AAAAAA as a kicker by the Tennessee Sports Writers' Association ... Picked as the punter for the all-state "Dream Team," covering all classifications, by the Nashville Tennessean ... Made 11 of 16 field goals as a senior with a long of 49 ... Averaged 41.3 yards per punt ... 50 of his 56 kickoffs went for touchbacks and four of the others were on-side kicks ... Named his team's Most Valuable Player, a rare honor for a kicking specialist ... Independence HS went 8-3 his senior year and reached the state playoffs in Class AAAAAA ... Three-year starter as the team's punter and kicker ... Rated the No. 8 kicker in the nation by Scout.com and the No. 12 kicker by 24/7 Sports ... The No. 10 prospect in the state of Tennessee by SuperPrep, which wrote, "Technically strong with good hang times and directional ability. Also performs well under pressure." ... Played for the winning West team in the Tennessee East-West All-Star Game ... Coached by Kevin Dyson ... Has worked with former Tennessee Titans punter Craig Hentrich ... Also played soccer his first two years in high school ... Played on a regional all-star team that had matches in Mexico, England and Costa Rica ... Began receiving college scholarship offers in soccer as a sophomore but gave up the game the final two seasons to concentrate on football ... Principal's List student ... Member of the National Honor Society ... Member of the National Technical

Honor Society for his studies in medical science.

Personal: Born in Franklin, Tenn. ... Son of Cliff and Tina Foster ... Cliff played college football at Tennessee ... Major is in finance.

Community Cats: Participated in the Big Blue U Move-In (2012), events at the Indian Summer Camp for children's cancer survivors (2012, '13, '14), Bucks for Backpacks, Dance Blue, Northern Elementary School, Picadome Elementary School, Booker T. Washington Elementary School, God's Pantry, YMCA, Cats Cultivating Character, Trunk-or-Treat, Breakfast With Santa, making and distributing blankets at UK Children's Hospital (2014) ... Participated in a one-week service/educational trip to Ethiopia in May, 2014, which inspired him to sponsor a teenage orphan in that country.

Landon Says ... Other than the NFL, my dream job is: athletic director/SEC commissioner ... I couldn't live without my: long snapper ... The coolest thing about UK is: Keeneland / connecting with amazing athletic administrators ... My non-sports talent is: lip syncing ... Were you named after someone? named after Michael Landon ... What's the best advice you've ever received? Proverbs 27:17 "Iron sharpens iron, just as one man sharpens another."



Landon Foster



FOOTBALL

Foster Career Statistics

| Year | Position | G | Punts | Yards | Avg. | Long | Ins. 20 |
|-------|----------|----|-------|-------|------|------|---------|
| 2012 | Punter | 12 | 61 | 2,617 | 42.9 | 58 | 13 |
| 2013 | Punter | 12 | 68 | 2,807 | 41.3 | 59 | 15 |
| 2014 | Punter | 12 | 66 | 2,810 | 42.6 | 60 | 27 |
| Total | | 36 | 195 | 8.234 | 42.2 | 60 | 55 |

DYLAN GREENBERG

Center, 6-2, 308, So-Sq tucson, ariz. (salpointe catholic/ youngstown state)



Now eligible for game action after transferring to Kentucky in January 2014 ... Intelligent player who picked up the system quickly ... Has played well in practice, particularly with his run blocking.

2014 (Redshirt Freshman): As a transfer student, was not eligible to play in games but did practice with the team.

At Youngstown State: Redshirted his freshman season

in 2013.

High School: A first-team Division II All-Arizona selection as a senior by azcentral.com ... Was named to the Section II, Division II squad by the Arizona Football Coaches Association ... Named first-team all-conference and first-team all-region ... Team captain as a senior ... Lancers posted a 12-2 record and won the regional championship in 2012 ... The 12 wins tied the school mark ... The offense set a school record with 546 points scored ... As a junior was a second-team all-league and all-region pick ... Three-year letterman ... Coach was Dennis Bene ... Honor-roll student.

Personal: Born in Tucson, Ariz. ... Son of Dean Greenberg and Mel Greenberg ... Dean played lacrosse and football at Washington and Lee University ... Plans a major in finance.

Dylan Says: I wear uniform number 62 because: I've always worn it ... I couldn't live without my: family ... If I could witness any event, past, present or future, it would be: Miracle on Ice in 1980 ... The coolest thing about being at UK is: being part of the Big Blue family ... Something people might not know about me is: I am Jewish ... My hidden talent is: I'm good at ping pong.


J.D. HARMON

Cornerback, 6-2, 197, Jr-2L PADUCAH, KY. (TILGHMAN)



One of several experienced contenders at cornerback ... Has excellent size for a cornerback, combines that with good coverage skills ... His story was one of the pleasant developments of the 2012 season ... Came to UK as a walk-on, won a spot on the team as a true freshman, and eventually earned a starting role by the end of the season ... Has played in 24 games, including three starts ... Career totals include 53 tackles, two interceptions and four pass breakups.

2014 (Sophomore): Played in all 12 games ... Made 29 tackles, including two



J.D. Harmon

for loss in the win over UT Martin ... Caused fumbles in the wins over UT Martin and Vanderbilt ... Credited with three quarterback hurries on the cornerback blitz.

2013 (Sophomore): Redshirted.

2012 (Freshman): Played in all 12 games, starting the final three ... Led the team in interceptions with two, both pickoffs coming at Missouri ... Tied for second on the team in pass breakups with four, two of which came in the win over Kent State ... Totaled 24 tackles with his season high of seven coming at Missouri.

High School: All-around athlete at Tilghman High School, where he started on the football, basketball and track and field teams ... Played football with current Wildcat Josh Forrest ... Played wide receiver and safety in high school

... Incredible senior season with 11 interceptions and 32 touchdowns, making highlights on both sides of the field ... Had seven interceptions his junior season and three his sophomore season ... Helped lead his team to the Class AAA state championship his sophomore season ... Was a four-year letterwinner and starter in high school ... Coached by Randy Wyatt, who played for Kentucky in the mid-1990s ... Won the state championship in the long jump and triple jump in both his junior and senior years ... Helped his high school track team to the overall state championship his senior season ... Played basketball for four years.

Personal: Born in Paducah, Ky. ... Son of Johnny Harmon and Valerie George ... Plans a major in communication.

Community Cats: Helped with Big Blue U Move-in (2012) ... Helped pack food for God's Pantry program (2014).

J.D. Says ... I wear uniform number 11 because: one is so nice, I had to rock it twice ... I couldn't live without my: mom ... Other than the NFL, my dream job is: to be a model / actor ... My hidden talent is: I can sing and can dance ...



FOOTBALL

If I could trade places with Coach Stoops for one day, I would: take the week off and visit Italy ... Something people might not know about me is: I have 17 siblings.

Harmon Career Statistics

| Year | Position | G-GS | Tackles | IntYds. | PBU | FR | FC | |
|--------|------------|------|---------|---------|-----|----|----|--|
| 2012 | Cornerback | 12-3 | 24 | 2-8 | 4 | 0 | 0 | |
| 2013 | Cornerback | 12-0 | 29 | 0 | 0 | 1 | 2 | |
| Totals | ; | 24-3 | 53 | 2-8 | 4 | 1 | 2 | |

Harmon Game-by-Game Statistics 2014

| Opponent | Tackles | Sacks | TFL-Y | FC | PBU | Int. | |
|---------------|---------|-------|-------|----|-----|------|--|
| UT-Martin | 6 | 0-0 | 2-4 | 1 | 0 | 0 | |
| Ohio | 0 | 0-0 | 0-0 | 0 | 0 | 0 | |
| at Florida | 6 | 0-0 | 0-0 | 0 | 0 | 0 | |
| Vanderbilt | 5 | 0-0 | 0-0 | 1 | 0 | 0 | |
| S. Carolina | 1 | 0-0 | 0-0 | 0 | 0 | 0 | |
| ULM | 4 | 0-0 | 0-0 | 0 | 0 | 0 | |
| at LSU | 2 | 0-0 | 0-0 | 0 | 0 | 0 | |
| Miss. St. | 2 | 0-0 | 0-0 | 0 | 0 | 0 | |
| at Missouri | 1 | 0-0 | 0-0 | 0 | 0 | 0 | |
| Georgia | 1 | 0-0 | 0-0 | 0 | 0 | 0 | |
| at Tennessee | 1 | 0-0 | 0-0 | 0 | 0 | 0 | |
| at Louisville | 0 | 0-0 | 0-0 | 0 | 0 | 0 | |
| Totals | 29 | 0-0 | 2-4 | 2 | 0 | 0 | |

GREG HART

Tight End, 6-5, 240, So-Tr dayton, ohio (archbishop alter/nebraska)



Transferred to Kentucky in January after two seasons at Nebraska ... Missed spring practice because of injury but expects to be back in the fall ... Brings needed experience to a position that saw both players from last season depart ... Potential eligibility for the 2015 season is in the process of being determined.

At Nebraska: Played in nine game in 2014, mostly on special teams ... Redshirted his first year with the

Huskers ... Named to Tom Osborne Citizenship Team in 2014 and Nebraska Scholar-Athlete Honor Roll in the fall of 2013 and spring of 2014 ... Coached by Bo Pelini ... Active in the community, volunteered his time with Big Brothers/ Big Sisters, Uplifting Athletes, Husker Heroes, Husker Hotline and several local hospitals, elementary school and community rec centers.

High School: Was a standout two-way player at Archbishop Alter High School in Dayton ... Behind his efforts, Archbishop Alter posted an 8-2-1 record in 2012 and reached the first round of the state playoffs ... Ended his senior season with better than 30 receptions for approximately 300 yards and three touchdowns ... All-around athlete who also played defensive end and had better than 60 tackles, including a league-leading 10 sacks and an interception ... Earned conference defensive lineman of the year honors and was a Division III All-Ohio choice ... Impressive junior season, helping the team to a 10-1 record ... Alter ended regular season with a perfect record in 2011 before losing in the first round of the state playoffs ... Coached by Ed Domsitz ... Coming out of high school, he was regarded as one of the top 30 tight end prospects in the country and one of the top 40 overall prospects in the state of Ohio.

Personal: Born in Kettering, Ohio ... Son of Thomas and Linda Hart ... Plans a major in integrated strategic communication.

Greg Says ... My favorite homecooked meal is: Mexican chicken ... If I could trade places with any athlete, it would be: LeBron James ... Other than the NFL, my dream job is: CEO ... My favorite part of game day is: pre-game ... The one thing like most about football is: the atmosphere with a team ... My non-sports talent is: playing guitar.

JASON HATCHER

Def. End/Linebacker, 6-3, 252, Jr-2L LOUISVILLE, KY. (TRINITY)



Plays a key role with his ability to play outside linebacker or defensive end ... A part-time starter last season, he has the opportunity to greatly increase his playing time with the departure of starting end Za'Darius Smith and end/linebacker Bud Dupree ... Was able to earn significant playing time in his first season, a nice feat for a true freshman defensive lineman ... Has played in 21 games, including six starts ... Career totals feature 47 tackles, 8.5 tackles for loss and 3.5 quarterback sacks.



Jason Hatcher



FOOTBALL

2014 (Sophomore): Participated in 11 games, including six starts, while playing defensive end and outside linebacker ... Notched a career-best five tackles in the win over South Carolina ... Had 2.5 tackles for loss in the victory over Ohio and two TFL at Florida.

2013 (Freshman): Solid season with 19 tackles, three tackles for loss, two sacks and three quarterback hurries ... Saved the best game for last, recording four tackles vs. Tennessee with two tackles for loss and a sack ... Had three tackles and a sack vs. South Carolina ... Saw action in 10 games.

High School: One of the nation's top prospects at defensive end ... Rated No. 8 in the country by Rivals.com, #10 by Scout.com, #14 by ESPN.com and #16 by 247Sports.com ... Helped lead Trinity High School to three-consecutive Class 6A state championships and a three-year record of 41-2 ... First-team all-state as a senior by the *Louisville Courier-Journal* and The Associated Press ... Made 37 tackles as a senior, including 13.5 quarterback sacks and four additional tackles for loss ... Played in the U.S. Army All-American Bowl in San Antonio, Texas following senior campaign ... One of the nation's top-200 prospects by ESPN ... Scout.com's Scott Kennedy says Hatcher "has the speed to play outside linebacker and the frame to grown into an every down defense end. He is tremendously quick off the line and fast in pursuit. He relies on speed and quickness rather than strength." ... Had 40 tackles his junior and sophomore seasons, including 12 sacks his junior year and 11.5 TFL his sophomore season ... Coached by Bob Beatty.

Personal: Born in Louisville, Ky. ... Son of Jason Hatcher Sr. and Donna Curry ... Major is political science.

Jason Says ... My nickname is: Hatch Attack ... If I could trade places with any athlete, it would be: Floyd Mayweather ... My non-sports talent is: dance/rap ... If I could attend any event, past, present or future, it would be: President Obama's inauguration ... My favorite part of game day is: Cat Walk.

Hatcher Career Statistics

| Year | Position | G-GS | Tackles | TFL-Yds. | Sacks-Yds. | FC | FR | PBU | |
|--------|-------------|------|---------|----------|------------|----|----|-----|--|
| 2013 | Def. End | 10-0 | 19 | 3-16 | 2-15 | 0 | 0 | 0 | |
| 2014 | Def. End/LB | 11-6 | 28 | 5.5-19 | 1.5-7 | 0 | 0 | 0 | |
| Totals | 6 | 21-6 | 47 | 8.5-35 | 3.5-22 | 0 | 0 | 0 | |

Hatcher Game-by-Game Statistics 2014

| Opponent | Tkls. | TFL-Yds. | Sacks-Yds. | FC | FR | Int. | QBH |
|---------------|-------|----------|------------|-----|----|------|-----|
| UT-Martin | 1 | 0-0 | 0-0 | 0 | 0 | 0 | 0 |
| Ohio | 4 | 2.5-9 | 0.5-5 | 0 | 0 | 0 | 0 |
| at Florida | 4 | 2-6 | 1-2 | 0 | 0 | 0 | 0 |
| Vanderbilt | 3 | 0-0 | 0-0 | 0 | 0 | 0 | 0 |
| S. Carolina | 5 | 0-0 | 0-0 | 0 | 0 | 0 | 0 |
| ULM | 1 | 1-4 | 0-0 | 0 | 0 | 0 | 1 |
| at LSU | 1 | 0-0 | 0-0 | 0 | 0 | 0 | 0 |
| Miss. St. | 2 | 0-0 | 0-0 | 0 | 0 | 0 | 0 |
| at Missouri | | | | DNP | | | |
| Georgia | 1 | 0-0 | 0-0 | 0 | 0 | 0 | 0 |
| at Tennessee | 4 | 0-0 | 0-0 | 0 | 0 | 0 | 0 |
| at Louisville | 2 | 0-0 | 0-0 | 0 | 0 | 0 | 0 |
| Totals | 28 | 5.5-19 | 1.5-7 | 0 | 0 | 0 | 1 |

NICK HAYNES

Guard, 6-3, 308, So-1L NICEVILLE, FLA. (NICEVILLE)



Hopes to earn more playing time in 2015 after seeing his first game action last season ... Has shown good athleticism and football smarts ... Has a lot of upside after not having begun playing football until his junior year of high school.

2014 (Redshirt Freshman): Played in all 12 games ...Got his first collegiate start in the win over Vanderbilt.2013 (Freshman): Redshirted.

High School: Second-team all-state by The Associated Press ... Ranked as the nation's No. 40 guard by Rivals.com ... Only began playing as a junior ... Extremely versatile player who had experience as a tackle, tight end, fullback and defensive lineman in high school ... Excels as a run blocker as he compiled an impressive tally of pancake blocks in high school ... Relies on great footwork as he also lettered in basketball as a prepster ... Attended Niceville (Fla.) High School, helping team to a winning record both seasons he played ... Coach by John Hicks ... Four-year letterman in basketball who was a two-year all-county honoree ... Competed in the shot put for the track and field team ... Participated for the school weightlifting team and advanced to the state meet ... Named the District Athlete of the Year, covering all sports.

Personal: Born in Peoria, III. ... Son of Stephen and DeDe Haynes ... Plans to major in economics.

Community Cats: Participated in Walk a Child to School Day (2014). **Nick Says** ... My favorite homecooked meal is: biscuits and gravy ... Other than the NFL, my dream job is: being the governor of Florida ... If I could witness any event, past, present or future, it would be: the resurrection of Jesus Christ ... The one thing I like most about football is: competition ... What's the best advice you've ever received? "Scared money doesn't make any money."

KHALID HENDERSON

Linebacker, 6-1, 235, Sr-3L MABLETON, GA. (PEBBLEBROOK)



Has been a starter at weakside linebacker for much of the past two seasons ... Must continue to play well to retain a starting role, as there are several contenders at linebacker ... Earned playing time as a true freshman ... Has great desire to be an outstanding player ... Has played in 36 games, starting 15 ... Career totals feature 130 tackles, 6.5 tackles for loss, four pass breakups, three fumbles caused and two fumble recoveries.

2014 (Junior): Played in 12 games, including eight starts ... Made 53 tackles, including 3.5 tackles for loss ... Got the season off to a good start by picking up a fumble and returning it 89 yards for a touchdown vs. UT Martin ... Had season highs with eight tackles against UT Martin and Florida.

2013 (Sophomore): Played in all 12 games, starting seven ... Finished with 51 tackles, featuring three tackles for loss, one sack, one interception, one pass breakup and two fumbles forced ... First career interception at Georgia, adding five tackles ... Career-best 10 tackles vs. WKU ... Had three or more tackles



FOOTBALL

nine times.

2012 (Freshman): Played in all 12 games as a reserve linebacker ... Collected 26 tackles, getting a season high of five against Vanderbilt and Mississippi State ... Also recovered a fumble vs. VU ... Had a pass breakup in the win over Samford. **High School:** Linebacker who combined good size with outstanding athleticism ... Has been timed as fast as 4.51 seconds in the 40-yard dash ... Four-year letterman, three-year starter at Pebblebrook HS in Mableton, Ga. ... Made 85 tackles with three interceptions as a senior ... Also played running back and wide receiver ... Scored 10 offensive touchdowns and three defensive TDs in high school ... All-county selection ... The No. 19 outside linebacker in the nation by ESPN and the No. 17 prospect in Georgia ... Rated as the No. 51 outside linebacker in the nation by Scout.com ... One of the top-60 prospects in Georgia by 24/7 Sports ... Chosen for a national all-star game but did not play

... Coached by Randall Smith ... Participated in track, competing in the 100- and 200-meter dashes, 110- and 300-meter hurdles, the long jump and triple jump ... National Honor Society ... Participated in community service activities, including mentoring children, with the American Legion and South Fulton Masonic Lodge. **Personal:** Born in Austell, Ga. ... Named is pronounced "kah-LEED" ... Son of Jacquia Henderson, Larry Conley and Valencia Conley ... Major is media arts and studies.

Community Cats: Participated in the Big Blue U Move-In (2012) and packed bags for God's Pantry (2014).

Khalid Says ... Other than the NFL, my dream job is: film director ... My favorite part of game day is: first play from scrimmage ... My non-sports talent is: DJ-ing parties, making films ... The one thing I like most about footall is: the big hits, ability to change momentum by making an interception or forcing a fumble ... Is there a special meaning to your name? My first name means "everlasting angel" and middle name Malik means "great messenger."

Henderson Career Statistics

at South Carolina

| Year | Position | G-GS | Tackles | TFL-Yds.S | acks-Yds | . FC | FR | PBU |
|-------|------------|-------|---------|-----------|----------|------|----|-----|
| 2012 | Linebacker | 12-0 | 26 | 0 | 0 | 0 | 1 | 1 |
| 2013 | Linebacker | 12-7 | 51 | 3-7 | 1-5 | 2 | 0 | 1 |
| 2014 | Linebacker | 12-8 | 53 | 3.5-7 | 0 | 1 | 1 | 2 |
| Total | | 36-15 | 130 | 6.5-14 | 1-5 | 3 | 2 | 4 |

Henderson Game-by-Game Statistics 2012

| Tackles | TFL-Yds. | Sacks-Yds | . PBU | FR | FC |
|---------|--|---|--|---|---|
| 0 | 0-0 | 0-0 | 0 | 0 | 0 |
| 3 | 0-0 | 0-0 | 0 | 0 | 0 |
| 1 | 0-0 | 0-0 | 0 | 0 | 0 |
| 3 | 0-0 | 0-0 | 0 | 0 | 0 |
| 1 | 0-0 | 0-0 | 0 | 0 | 0 |
| 5 | 0-0 | 0-0 | 0 | 0 | 0 |
| 0 | 0-0 | 0-0 | 0 | 0 | 0 |
| 1 | 0-0 | 0-0 | 0 | 0 | 0 |
| 3 | 0-0 | 0-0 | 0 | 0 | 0 |
| 5 | 0-0 | 0-0 | 0 | 1 | 0 |
| 3 | 0-0 | 0-0 | 1 | 0 | 0 |
| 1 | 0-0 | 0-0 | 0 | 0 | 0 |
| 26 | 0-0 | 0-0 | 1 | 1 | 0 |
| | | | | | |
| Tackles | TFL-Yds. | Sacks-Yds | . PBU | FR | FC |
| 10 | 0 | 0 | 0 | 0 | 1 |
| 0 | 0 | 0 | 0 | 0 | 0 |
| 0 | 0 | 0 | 0 | 0 | 0 |
| 4 | 0 | 0 | 0 | 0 | 0 |
| | 0 3 1 5 0 1 3 5 3 1 26 Tackles 10 0 0 | 0 0-0 3 0-0 1 0-0 3 0-0 1 0-0 5 0-0 0 0-0 1 0-0 5 0-0 1 0-0 3 0-0 1 0-0 3 0-0 1 0-0 26 0-0 10 0 0 0 0 0 0 0 0 0 | 0 0-0 0-0 3 0-0 0-0 1 0-0 0-0 3 0-0 0-0 3 0-0 0-0 1 0-0 0-0 1 0-0 0-0 1 0-0 0-0 5 0-0 0-0 1 0-0 0-0 3 0-0 0-0 3 0-0 0-0 3 0-0 0-0 3 0-0 0-0 3 0-0 0-0 3 0-0 0-0 1 0-0 0-0 26 0-0 0 0 0 0 0 0 0 0 0 0 | 0 0-0 0-0 0 3 0-0 0-0 0 1 0-0 0-0 0 3 0-0 0-0 0 3 0-0 0-0 0 3 0-0 0-0 0 1 0-0 0-0 0 5 0-0 0-0 0 0 0-0 0-0 0 1 0-0 0-0 0 3 0-0 0-0 0 3 0-0 0-0 0 3 0-0 0-0 0 3 0-0 0-0 0 3 0-0 0-0 0 3 0-0 0-0 0 3 0-0 0-0 0 3 0-0 0-0 0 4 0-0 0 0 5 0-0 0 0 0 6 0 | 0 0-0 0-0 0 0 3 0-0 0-0 0 0 1 0-0 0-0 0 0 3 0-0 0-0 0 0 3 0-0 0-0 0 0 3 0-0 0-0 0 0 3 0-0 0-0 0 0 1 0-0 0-0 0 0 0 0-0 0-0 0 0 1 0-0 0-0 0 0 3 0-0 0-0 0 0 3 0-0 0-0 0 0 3 0-0 0-0 0 0 1 0-0 0-0 0 0 1 0-0 0-0 0 0 26 0-0 0 0 0 0 0 0 0 0 0 0 </td |

0

0

0

0 0

4



Khalid Henderson

| vs. Alabama | | 3 | 0 | 0 | 0 | 0 | 0 | |
|-------------------|---------|----------|------------|-----|----|------|-----|--|
| at Mississippi St | ate | 5 | 1-1 | 0 | 1 | 0 | 0 | |
| vs. Alabama Sta | te | 5 | 1-5 | 1-5 | 0 | 0 | 0 | |
| vs. Missouri | | 1 | 0 | 0 | 0 | 0 | 0 | |
| at Vanderbilt | | 8 | 0 | 0 | 0 | 0 | 0 | |
| at Georgia | | 5 | 0 | 0 | 0 | 0 | 0 | |
| vs. Tennessee | | 6 | 1-1 | 0 | 0 | 0 | 1 | |
| Totals | | 51 | 3-7 | 1-5 | 1 | 0 | 2 | |
| | | | | | | | | |
| 2014 | | | | | | | | |
| Opponent | Tackles | TFL-Yds. | Sacks-Yds. | FC | FR | Int. | QBH | |
| UT-Martin | 8 | 0-0 | 0-0 | 0 | 1 | 0 | 0 | |
| Ohio | 5 | 0-0 | 0-0 | 0 | 1 | 0 | 0 | |
| at Florida | 8 | 0-0 | 0-0 | 0 | 0 | 0 | 0 | |
| Vanderbilt | 3 | 0-0 | 0-0 | 0 | 0 | 0 | 0 | |
| S. Carolina | 5 | 0.5-0 | 0-0 | 0 | 0 | 0 | 0 | |
| ULM | 6 | 1-1 | 0-0 | 0 | 0 | 0 | 0 | |
| at LSU | 4 | 1-3 | 0-0 | 0 | 0 | 0 | 0 | |
| Miss. St. | 6 | 0-0 | 0-0 | 0 | 0 | 0 | 0 | |
| at Missouri | 2 | 0-0 | 0-0 | 0 | 0 | 0 | 0 | |
| Georgia | 3 | 1-3 | 0-0 | 1 | 0 | 0 | 0 | |
| at Tennessee | 2 | 0-0 | 0-0 | 0 | 0 | 0 | 0 | |
| at Louisville | 1 | 0-0 | 0-0 | 0 | 0 | 0 | 0 | |
| Totals | 53 | 3.5-7 | 0-0 | 0 | 2 | 0 | 0 | |
| | | | | | | | | |



FOOTBALL

DORIAN HENDRIX

Linebacker, 6-0, 232, Fr-RS HUBER HEIGHTS, OHIO (WAYNE)



Ready to compete for playing time after a redshirt season ... Hard worker who has picked up the system well ... Graduated a semester early from high school and enrolled at Kentucky in January 2014 ... Stationed at middle linebacker.

2014 (Freshman): Redshirted. **High School:** The first commitment of Kentucky's 2014 signing class ... Two-year All-Southwest Ohio linebacker at Wayne HS in Huber Heights, Ohio ... Helped lead

Wayne to an 11-2 record and a berth in the Division I (largest classification) state quarterfinals as a senior ... Made 126 tackles as a senior, with three quarterback sacks, two fumbles caused and two blocked kicks ... Totaled approximately 125 tackles as a junior ... Earned first-team All-Greater Western Ohio Conference honors both years ... Four-year letterman and three-year starter ... The nation's No. 26 inside linebacker according to Rivals.com ... Rated No. 15 at the Best of the Midwest combine ... Coached by Jay Minton

... "It takes a special player to play in the SEC and he has that ability," Minton said. "He is explosive to the football and has awareness of the game. He has great character and leadership. He's a competitor." ... Also involved with track and field and basketball ... Ran the 4x100- and 4x200-meter relays and was an all-conference performer in the shot put ... President of the junior class and member of the student council ... Honor-roll student ... Received the Rotary Club Scholastic Achievement Award ... Also considered Illinois and Indiana, and was receiving significant interest from numerous other schools, but decided to commit early and go with UK.

Personal: Born in Dayton, Ohio ... Son of Devonna Hendrix and Darryl Brooks ... Major is political science.

Dorian Says ... My favorite homecooked meal is: my mother's cooking ... Other than the NFL, my dream job is: changing people's lives ... The coolest thing about being at UK is: being part of the BBN ... My favorite part of game day is: winning a game and celebrating ... Something people might not know about me is: I meditate every day ... Is there a special meaning to your first name? It means the Golden One.

JOEY HERRICK

Wide Receiver, 6-1, 203, Sr-2L DRIPPING SPRINGS, TEXAS (DRIPPING SPRINGS/ KILGORE COLLEGE)



His steady play significantly increased his playing time last season ... Dependable route runner and blocker ... Walked on with the Wildcats in the fall of 2013 and has proved to be a nice addition to the receiving corps ... Former junior-college player got into the playing rotation in his first season with the Wildcats ... Has played in 19 games, including five starts ... Career totals include 11 catches for 138 yards.

2014 (Junior): Played in all 12 games, starting five ... Had eight receptions for

116 yards, an average of 14.5 yards per catch ... Best game was two catches for 59 yards at Louisville, including a 42-yarder that is his longest as a Wildcat ... Caught two for 20 yards in the win over South Carolina.

2013 (Sophomore): Played in seven games ... Made three catches for 22 yards ... Caught two for 15 in the win over Alabama State ... Also had a seven-yard reception vs. Alabama.

Junior College: Played his freshman season at Kilgore (Texas) College ... Made 30 receptions for 292 yards and two touchdowns ... Team advanced to the Brazos Valley Bowl ... Was a teammate of former Wildcat Steven Borden ... Coached by J.J. Eckert.

High School: Two-year starter at Dripping Springs (Texas) HS ... Had approximately 1,200 receiving yards and 18 touchdowns as a senior, averaging about 27 yards per catch ... Named first-team all-district ... Coached by Bob Schultz.

Personal: Born in Framingham, Mass. ... Son of Glenn and Nancy Herrick ... Major is communication.

Community Cats: Participated Walk a Child to School Day (2014).

Joey Says ... If I could trade places with any athlete, it would be: Gronk ... I couldn't live without: my family ... My favorite part of game day is: running out of the tunnel ... The coolest thing about UK is: the fans ... Something people might not know about me is: I love to wake surf.

Herrick Career Statistics

| Year | Position | G-GS | Rec. | Yds. | Avg. | TD | Long |
|-------|---------------|------|------|------|------|----|------|
| 2013 | Wide Receiver | 7-0 | 3 | 22 | 7.3 | 0 | 9 |
| 2014 | Wide Receiver | 12-5 | 8 | 116 | 14.5 | 0 | 42 |
| Total | | 19-5 | 11 | 138 | 12.5 | 0 | 42 |

MIKEL HORTON

Running Back, 6-1, 226, So-1L west chester, ohio (lakota west)



His abilities became apparent when he was able to earn playing time in a crowded backfield as a true freshman ... Showed good speed to go along with his powerful build ... Has credited UK's high-performance program for helping him lose weight and improving his overall athleticism ... Graduated from high school a semester early and enrolled at Kentucky in January 2014.

2014 (Freshman): Played in all 12 games as a reserve ... Rushed for 306 yards and averaged 5.2 yards per

carry ... Ran for 45 yards and two touchdowns in his first collegiate game, UK's win over UT Martin ... Carried 10 times for a season-high 62 yards, including a season-long 27-yard run, at Missouri.

High School: A four-star prospect by Rivals.com, who also ranks him as the No. 3 prospect in Ohio and No. 12 running back in the nation ... Four-year letterman and three-year starter at Lakota West HS in West Chester, Ohio ... Rushed for 178 times for 1,203 yards, an average of 6.8 yards per carry, and 13 touchdowns as a senior ... The team's leading receiver with 19 catches for 249 yards and two TDs ... Helped lead his team to a championship of the Greater Miami Conference ... First-team all-conference as a junior and senior ... First-team All-Southwest Ohio as a senior ... Played in the Semper Fidelis All-American game in Carson, Calif., in Jan. 2014 and caught a 13-yard touchdown pass ... Rejoined former teammate Kyle Meadows at UK ... Lakota West also produced former UK fullback John Conner, five-year NFL veteran now with the Buffalo Bills ... Coached at LWHS by Larry Cox ... "Mikel's combination of size,







Mikel Horton

speed and pure athleticism sets him apart," Cox said. "What takes him a notch higher is his ability to catch the ball." ... Participated in wrestling and track and field ... Competed in the 4x100-meter relay, 200-meter dash and 110-meter hurdles ... Member of the school's leadership program board ... Selected UK with final consideration to Florida State, Louisville, Michigan State and Vanderbilt.

Personal: Name is pronounced "my-KELL" ... Born in Cincinnati ... Son of Donty Horton and Mimi Horton ... Donty played college baseball in New Mexico ... An uncle, Rodney Heath, played football at the University of Minnesota and in the NFL for Atlanta and Cincinnati ... Major is sociology.

Mikel Says ... My nickname is: Peezy ... I wear uniform number 4 because: I love single-digit numbers and my grandfather wore it ... I couldn't live without my: family and team ... If I could witness any event, past, present or future, it would be: when UK beat LSU ... The coolest thing about being at UK is: we are setting a tradition ... Were you named after someone? Michael, an angel in the Bible.

Horton Career Statistics

| Year | Pos. | Att. | Yds. | Avg. | TD | Long | Rec. | Yds. | Avg. | TD | Long |
|------|------|------|------|------|----|------|------|------|------|----|------|
| 2014 | RB | 59 | 306 | 5.2 | 2 | 27 | 2 | -6 | -3.0 | 0 | -2 |

Horton Game-by-Game Statistics 2014

| 2014 | | | | |
|---------------|------|------|----|------|
| Opponent | Att. | Yds. | TD | Long |
| UT-Martin | 7 | 45 | 2 | 18 |
| Ohio | 10 | 45 | 0 | 22 |
| at Florida | 0 | 0 | 0 | 0 |
| Vanderbilt | 6 | 31 | 0 | 9 |
| S. Carolina | 8 | 44 | 0 | 22 |
| ULM | 2 | 7 | 0 | 4 |
| at LSU | 5 | 29 | 0 | 20 |
| Miss. St. | 1 | 0 | 0 | 0 |
| at Missouri | 10 | 62 | 0 | 27 |
| Georgia | 6 | 22 | 0 | 6 |
| at Tennessee | 2 | 18 | 0 | 18 |
| at Louisville | 2 | 3 | 0 | 2 |
| Totals | 57 | 306 | 2 | 27 |

FARRINGTON HUGUENIN

Defensive End, 6-4, 282, Sr-3L COLUMBIA, S.C. (DREHER/NORTH CAROLINA TECH)



Has great opportunity following the graduation of senior ends Bud Dupree and Za'Darius Smith ... Has proved to be a dependable contributor during his three seasons as a reserve, he hopes to enlarge his role this year ... Has worked hard in the weight room, putting on approximately 40 pounds since his arrival ... Has played in 36 games with two starts ... Has completed his degeree in communication, will work toward a second major during the fall semester.

2014 (Junior): Made 18 tackles, his best season as a Wildcat ... Played in all 12 games ... Had season-high three tackles in the wins over South Carolina and ULM and also had three stops at Missouri ... Had his first collegiate tackle for loss vs. ULM.

2013 (Sophomore): Made 14 tackles, one pass breakup and one quarterback hurry ... Played in 12 games with one start ... Start came vs. Alabama ... Season high of three tackles vs. the Crimson Tide and in the win over Miami (Ohio).
2012 (Redshirt Freshman): Played in all 12 games ... Got his first starting assignment in the season finale at Tennessee ... Collected 11 tackles during the season ... Best game was four tackles and a fumble recovery against Mississippi State ... Credited with three quarterback hurries.
2011 (Freshman): Redshirted.

Prep School: Attended North Carolina Tech Preparatory Christian Academy in Charlotte for the 2010 season ... Totaled an astounding 17 quarterback sacks during the season ... Coached at North Carolina Tech by Tim Newman. **High School:** Combined excellent size with noteworthy speed as he originally signed with UK in 2010 ... Has moved his 6-4 frame as fast as 4.56 seconds in the 40-yard dash and has notched consistent times below 4.7 ... Started at linebacker his senior year at Dreher High School in Columbia, S.C. ... Totaled 121 tackles and four sacks as a senior, along with four caused fumbles, two recoveries and a pass interception ... Started at defensive end as a sophomore and junior ... Notched 82 tackles and 11 sacks during junior season ... Turned in an impressive performance in the summer of 2009 at the Elite 100 Camp in Charlotte, N.C. ... "Has a great first step and is explosive," wrote Mike Farrell,



Farrington Huguenin



FOOTBALL

a recruiting analyst for Rivals.com ... Coached at Dreher by Bill Bacon ... Also wrestled in high school, winning a pair of tournaments in the 215-pound class ... Participated for the track and field team in the 200-meter dash, 4x100-meter relay, shot put and discus throw ... Regional champion in the shot put as a junior ... Member of the school's Finance Club.

Personal: Born in Columbia, S.C. ... Son of Lawrence Huguenin and Valerie Huguenin ... Last name pronounced "HUE-guh-nin" ... Has completed his degeree in communication, now plans to add a second major.

Community Cats: Participated in events with the Big Blue U Move-In (2011, '12), God's Pantry (2012, '13). Indian Summer Camp (2012), UK Children's Hospital (2013) and Shooting at Success (2013) ... Guest speaker to a youth football team (2014).

Farrington Says ... My nickname is: Faro ... Other than the NFL, my dream job is: to fly planes ... I coudn't live without my: family ... My favorite part about game day is: seconds before coming out of the tunnel ... The one thing I like most about football is: the brothers creed ... My biggest accomplishment so far is: getting a college degree ... What's the best advice you've ever received? Learn from yesterday, live for today, pray for tomorrow.

Huguenin Career Statistics

| Year | Position | G-GS | Tackles | TFL-Yds. | Sacks-Yds. | FC | FR | PBU |
|-------|----------|------|---------|----------|------------|----|----|-----|
| 2012 | Def. End | 12-1 | 11 | 0 | 0 | 0 | 1 | 0 |
| 2013 | Def. End | 12-1 | 14 | 0 | 0 | 0 | 0 | 1 |
| 2014 | Def. End | 12-0 | 18 | 1-2 | 0 | 0 | 0 | 0 |
| Total | | 36-2 | 43 | 1-2 | 0 | 0 | 1 | 1 |

JACOB HYDE

Nose Guard/Fullback, 6-2, 320, So-Sq manchester, Ky. (CLAY COUNTY)



One of the more intriguing stories of spring practice ... Got a trial at fullback and was an instant "hit" ... Coaches and teammates were very enthusiastic about his potential to contribute, except for the defensive players who had to take on a 320-pound fullback ... Will begin preseason drills as a nose guard and fullback ... Has demonstrated a solid work ethic in practice and also has made good gains in strength in UK's high-performance program ... In the defensive line, he does a good job

holding his own at the point of attack.

2014 (Redshirt Freshman): Played in one game, the win over UT Martin. **2013 (Freshman):** Redshirt season.

High School: Was Kentucky's first verbal commitment of the 2013 signing class ... One of the nation's top-50 defensive tackles by Rivals.com and 247Sports. com ... First-team all-state as a senior as chosen by The Associated Press ... Comes to Lexington from Clay County High School, where he played for head coach Evan Napier ... Played defensive tackle and offensive guard in high school, but is projected on the defensive side for Kentucky ... Helped Clay County finish 8-4 his sophomore season en route to an appearance in the Class AAAAA state playoffs ... Helped lead Kentucky all-stars to a 29-27 win over Tennessee in the National Guard Border Bowl ... Played for the USA national team in the International Bowl on Feb. 5 in Austin, Tex. ... Also attended the USA national team summer camp in the summer between his junior and senior years ... Named All-SEKC by MaxPreps.com ... Also chosen first team on the All-Mountain squad.

Personal: Born in Lexington ... Son of Patricia and Mackey Hyde ... Plans a

major in social work, hopes to eventually work with children. Community Cats: Visitor at nursing home (2015).

Jacob Says: I wear uniform number 66 because: it has sentimental value ... Other than the NFL, my dream job is: warden at a prison / major case worker ... I couldn't live without my: family, God ... If I could witness any event, past, present or future, it would be: UK vs. LSU in 2007 ... The coolest thing about UK is: seeing all the different cultures spread throughout the campus ... Something people might not know about me is: passion for mentoring children.

JALEEL HYTCHYE

Cornerback, 5-10, 175, Jr-1L cincinnati, ohio (la salle)



Seeking more game action but the cornerback positions are among the deepest, most competitive on the team ... Earned playing time as a true freshman ... Has good speed and coaches believe he has the potential to become a regular contributor.

2014 (Sophomore): Played in one game, the win over UT Martin.

2013 (Freshman): Played in eight games with one start ... Ended the season with nine tackles, including eight solo tackles ... Season

best seven tackles vs. Georgia, where he earned his first start. **High School:** Talented athlete who also had a successful track career at La Salle High School in Cincinnati ... One of the nation's top-25 cornerbacks as evaluated by ESPN.com, which gives him a positive rating in man coverage, zone coverage, ballhandling and instincts ... ESPN.com ranks him as the 20th-best prospect in Ohio and wrote, "Hytchye has the coverage skills to see early playing time at the BCS level of competition." ... Finished the 2012 season with two interceptions – one for a touchdown – and a fumble recovery ... Second-team all-conference in the highly competitive Greater Catholic League

...During his junior campaign in 2011, he posted four interceptions and 14 pass breakups ... Helped Lancers to third-place finish in the city in 2010 with a 9-2 record and a 7-3 record his junior season ... Coached by Tom Grippa ... Has been timed as low as 4.38 seconds in the 40-yard dash and is considering running track at Kentucky ... Participated with the track team, competing in the 100- and 200-meter dashes ... Had best times of 10.73 in the 100 and a schoolrecord 21.51 in the 200.

Personal: Born in Cincinnati ... Son of Karen and Doyle Hytchye ... Plans to major in integrated strategic communication ... Last name is pronounced "HICH," same as the word "hi" plus the "ch" sound.

Community Cats: Participated in an event with UK Children's Hospital (2013). **Jaleel Says** ... My nickname is: The Real Deal ... I couldn't live without my: family ... If I could witness any event, past, present or future, it would be: Dr. King marching ... My biggest accomplishment so far is: my next accomplishment ... My non-sports talent is: rapping, song writing.

Hytchye Career Statistics

| Year | Position | G-GS | Tackles | IntYds. | PBU | FR | FC | |
|--------|------------|------|---------|---------|-----|----|----|--|
| 2013 | Cormerback | 8-1 | 9 | 0 | 0 | 0 | 0 | |
| 2014 | Cornerback | 1-0 | 0 | 0 | 0 | 0 | 0 | |
| Totals | 6 | 9-1 | 9 | 0 | 0 | 0 | 0 | |



FOOTBALL

CORY "C.J." JOHNSON

Defensive Tackle, 6-3, 300, Sr-1L columbia, s.c. (CHAMBERSBURG (PA.)/ ASA COLLEGE)



Goal is to earn more playing time after the graduation of starting tackle Mike Douglas ... Former junior-college player who saw significant action in his first season at UK ... His ability to shed blockers and make plays in the opponent backfield reflected in the fact that his 10 tackles from last season featured four for loss ... Standout junior-college performer graduated in December, 2013 and enrolled at Kentucky in January, 2014.

2014 (Junior): Made 10 tackles, including four tackles for loss and 2.5 quarterback sacks ... Top game came in the win over ULM -- three tackles, 2.5 TFL, two sacks ... Shared a sack in the win over Vanderbilt ... Had three QB hurries during the season.

Junior College: Had a great two years at ASA College in Brooklyn, N.Y. ... Firstteam All-Northeast Football Conference as a sophomore ... Paced ASA College in tackles with 49 stops, including 15 tackles for loss, 4.5 sacks and a pass



C.J. Johnson

breakup ... Leading the team in tackles is a rare feat for a defensive lineman ... Played in seven games as a true freshman with the Avengers, posting 23 tackles, including 9.5 tackles for loss, one fumble forced and one fumble recovery ... Helped lead ASA to a two-year record of 18-2, including two NFC championships with spotless 5-0 records each season ... Helped the Avengers to the first postseason win in school history with a 23-3 victory over the College of DuPage in the 2013 Carrier Dome Bowl ... ASA won their last nine in a row en route to a 9-1 record and achieved a final ranking of No. 7 in the nation ... Only loss was to Georgia Military College, which advanced to the 2013 national championship game ... ASA led the National Junior College Athletic Association in scoring defense, allowing just 9.1 points per game ... ASA head coach is Dennis Orlando ... A four-star recruit according to Rivals.com and 247Sports.com, while Scout. com and ESPN.com rank him a three-star prospect ... Ranked as the 31st-best junior college player in the ESPN.com Junior College Top 50 ... ESPN.com ranks him the eighth-best juco defensive lineman, while 247Sports rates him the ninthbest at his position ... Chose UK over Miami (Fla.) and Texas Tech. High School: Originally from Columbia, S.C., he played three years at Chambersburg (Pa.) High School under Coach Mark Saunders ... Played defensive tackle and end ... Had more than 100 tackles his senior season, including a single-game high of 20 stops ... Also participated in the shot put on the school's track and field team ... Set the indoor school record in that event ... Signed with Temple out of high school before going to junior college. Personal: Born in Columbia, S.C.... Son of Centuria Johnson and Carl and Angela Johnson ... Major is community leadership and development. Community Cats: Guest speaker at elementary school (2014).

C.J. Says ... I wear uniform number 67 because: I had to have that number in junior college ... My favorite part of game day is: playing the game ... The one thing I like most about football is: overpowering another man ... My biggest accomplishment so far is: getting here ... My non-sports talent is: being real.

Johnson Career Statistics

| Year | Position | G-GS | Tackles | TFL-Yds. | Sacks-Yds. | FC | FR | PBU | |
|------|-------------|------|---------|----------|------------|----|----|-----|--|
| 2014 | Def. Tackle | 12-0 | 10 | 4-23 | 2.5-18 | 1 | 0 | 1 | |

GARRETT JOHNSON

Wide Receiver, 5-11, 182, So-1L winter garden, fla. (west orange)

SEC Freshman of the Week vs. Florida by the SEC Office (2014)



Made great strides during spring practice as coaches and teammates frequently mentioned his progress ... One of the four true freshman receivers who showed impressive ability last season ... Led UK's frosh receivers in catches and yardage ... His breakout performance at Florida is an indication of his potential.

2014 (Freshman): Totaled 22 catches for 271 yards and two touchdowns ... Earned SEC Freshman of the Week

honors at Florida when he had six catches for 154 yards, including TD plays of 60 and 33 yards ... The 154 yards is a UK freshman record ... First UK freshman to have two scoring catches in a game since Randall Cobb in 2008. **High School:** First-team all-state as a senior by The Associated Press ... Ended senior season with 59 receptions for 1,421 yards and 24 touchdowns ... A three-star recruit by Rivals.com, 247Sports.com, Scout.com and ESPN.com ... Rivals. com ranked him the 96th-best player in the state of Florida and the 99th-best

wide receiver in the nation ... ESPN.com rated him the 84th-best prospect in







Garrett Johnson

Florida and 64th-best wide receiver in the nation ... Jamie Newberg from Scout. com said, "Johnson does a real nice job of catching the ball and getting up field. Johnson has good speed but better quickness. As a pass catcher he looks natural and it seems to come easy for him. He shows he can be explosive and get behind a secondary" ... Great sophomore season with 58 receptions for 1,014 yards and 11 touchdowns and followed that with 49 receptions his junior season for 685 yards and seven touchdowns ... Also rushed some in high school with nearly 500 yards rushing and seven rushing touchdowns ... Named all-area his senior year by the *Orlando Sentinel* ... Coached by Bob Head ... Picked Kentucky after offers from Arizona, Boston College, Florida, Georgia Tech, Iowa State, Northwestern, South Florida and Vanderbilt.

Personal: Born in Winter Garden, Fla. ... Son of Mary Coates ... Currently enrolled in undergraduate studies.

Garrett Says ... My nickname is: Juice ... I wear uniform number 9 because: I'm a single-digit guy and 9 looks good on me ... Other than the NFL, my dream job is: rapper ... I couldn't live without my: family ... My non-sports talent is: dancing ... What's the best advice you've ever received? It's not where you come from, it's where you're going.

Johnson Career Statistics

| Year | Position | G-GS | Rec. | Yds. | Avg. | TD | Long |
|------|---------------|------|------|------|------|----|------|
| 2014 | Wide Receiver | 12-2 | 22 | 271 | 12.3 | 2 | 60 |

Johnson Game-by-Game Statistics

| 2014 | | | | | |
|---------------|------|------|----|------|--|
| Opponent | Rec. | Yds. | TD | Long | |
| UT-Martin | 3 | 25 | 0 | 13 | |
| Ohio | 0 | 0 | 0 | 0 | |
| at Florida | 6 | 154 | 2 | 60 | |
| Vanderbilt | 2 | 2 | 0 | 2 | |
| S. Carolina | 2 | 29 | 0 | 23 | |
| ULM | 0 | 0 | 0 | 0 | |
| at LSU | 2 | 30 | 0 | 16 | |
| Miss. St. | 1 | 9 | 0 | 9 | |
| at Missouri | 2 | 12 | 0 | 14 | |
| Georgia | 2 | -1 | 0 | 3 | |
| at Tennessee | 1 | 4 | 0 | 4 | |
| at Louisville | 1 | 7 | 0 | 7 | |
| Totals | 22 | 271 | 2 | 60 | |
| | | | | | |

JABARI JOHNSON

Def. End/Linebacker, 6-1, 272, Sr-2L **stone mountain, ga.** (**stephenson**)



Returns to practice in August after missing the spring while recovering from a foot injury ... Emerged as a significant contributor last season ... His versatile athleticism has enabled him to play defensive tackle, end and linebacker during his career ... Is a natural fit for the hybrid end/linebacker post ... Enrolled at Kentucky in January 2011 as a grayshirt ... Originally signed with the Wildcats in Feb. 2010 ... Has played in 14 games, starting two ... Has completed his degree in

community and leadership development and is now adding a second major in communication.

2014 (Junior): Played in all 12 games, including two starts ... Totaled 20 tackles, including four tackles for loss ... Top game was a career-high five tackles, with 1.5 TFL, against No. 1 Mississippi State ... Recovered a fumble in the win over UT Martin.

2013 (Sophomore): Moved from linebacker to defensive tackle ... Continued to practice with the team.

2012 (Redshirt Freshman): Saw action in two games, the win over Kent State and at Arkansas ... Made a tackle vs. KSU.

2011 (Freshman): Redshirted as a linebacker.

High School: Primarily a linebacker in high school ... "May be the best-looking kid on the hoof on a team with over 25 DI (Division I) prospects," wrote recruiting analyst Barry Every of Rivals.com, who also tabbed Johnson as a "big-time sleeper" ... Has been clocked as fast as 4.6 seconds in the 40-yard dash, a terrific time for a linebacker ... Also played strong safety, fullback and tight end

... Three-year letterman, two-year starter ... Helped Stephenson HS to an 11-1 record as a senior (2009) in Class AAAAA, the largest classification in Georgia ... Totaled 76 tackles as a senior, with five quarterback sacks, eight tackles for loss, two fumbles caused and one recovery ... First-team all-region ... Selected for the DeKalb County All-Star Game ... Coached by Ron Gartrell ... "Jabari's athletic ability is outstanding," Gartrell said. "He has great reaction skills and really understands the game on both sides of the ball." ... Teammate of former Wildcats Raymond Sanders and Ronnie Shields ... Also participated on the track and field team, competing in the 400-meter run and hurdles events. **Personal:** Born in Atlanta. Ga. ... Name is pronounced "iah-BAR-ee" ... Son





of Melvin Johnson and Veronica Johnson ... A cousin, Trey Buice, played football at Ball State ... Has completed his degree in community and leadership development and is now adding a second major in communication. **Community Cats:** Participated in the Big Blue U Move-In (2011, '12) ... Delivered food for God's Pantry (2014).

Jabari Says ... My favorite homecooked meal is: everything my mom makes ... My ideal vacation spot is: China ... Other than the NFL, my dream job is: coaching ... My favorite part of game day is: running out of the tunnel with my teammates ... My biggest accomplishment so far is: graduating ... Something people might not know about me is: I've played every skill position in football ... What's the best advice you've ever received? Life is all about choices.

Johnson Career Statistics

| Year | Position | G-GS | Tackles | TFL-Yds. | Sacks-Yds. | FC | FR | PBU | |
|--------|------------|------|---------|----------|------------|----|----|-----|--|
| 2012 | Linebacker | 2-0 | 1 | 0 | 0 | 0 | 0 | 0 | |
| 2014 | Def. End | 12-2 | 20 | 4-5 | 0 | 0 | 1 | 0 | |
| Totals | | 14-2 | 21 | 4-5 | 0 | 0 | 1 | 0 | |

Johnson Game-by-Game Statistics 2014

| Opponent | Tackles | TFL-Yds. | Sacks-Yds. | FC | FR | Int. | QBH | |
|------------|---------|----------|------------|----|----|------|-----|--|
| UT-Martin | 1 | 0-0 | 0-0 | 0 | 1 | 0 | 0 | |
| Ohio | 1 | 0-0 | 0-0 | 0 | 0 | 0 | 0 | |
| at Florida | 0 | 0-0 | 0-0 | 0 | 0 | 0 | 0 | |



Jabari Johnson

| Vanderbilt | 0 | 0-0 | 0-0 | 0 | 0 | 0 | 0 | |
|---------------|----|-------|-----|---|---|---|---|---|
| S. Carolina | 0 | 0-0 | 0-0 | 0 | 0 | 0 | 0 | |
| ULM | 1 | 0.5-0 | 0-0 | 0 | 0 | 0 | 0 | |
| at LSU | 2 | 0-0 | 0-0 | 0 | 0 | 0 | 0 | |
| Miss. St. | 5 | 1.5-3 | 0-0 | 0 | 0 | 0 | 0 | |
| at Missouri | 2 | 0-0 | 0-0 | 0 | 0 | 0 | 0 | |
| Georgia | 4 | 0-0 | 0-0 | 0 | 0 | 0 | 0 | |
| at Tennessee | 3 | 1-1 | 0-0 | 0 | 0 | 0 | 0 | |
| at Louisville | 1 | 1-1 | 0-0 | 0 | 0 | 0 | 0 | |
| Totals | 53 | 4-5 | 0-0 | 0 | 1 | 0 | 0 | - |

JORDAN JONES

Linebacker, 6-2, 215, Fr-HS YOUNGSTOWN, OHIO (CARDINAL MOONEY)



Graduated a semester early and enrolled at Kentucky in January ... Displayed his speed and overall athleticism in spring practice ... Has a frame that should easily carry additional size and strength.

High School: A four-star prospect by Scout.com and three-star recruit by 247Sports.com, ESPN.com and Rivals.com ... A top-20 player in the state of Ohio by 247Sports.com and ESPN ... Ranked as one of the

top 40 best outside linebackers in the class by all four databases ... Strong senior season with 185 tackles, including 10 sacks, five fumbles forced and four fumbles recovered ... Also had a great junior season with 123 tackles, 10 sacks, five fumbles forced, three fumbles returned for touchdowns and 27 tackles for loss ... Was named to Big 22 Class of 2014, which honors the best 22 players in the states of Ohio and Pennsylvania ... Named first-team All-Ohio Division IV as a junior and senior ... Was 2014 Division IV Defensive Player of the Year ... Started at linebacker and tailback in his two years at Cardinal Mooney ... Head coach was P.J. Fecko ... High school defensive coordinator Chris Amill said, "Jordan is a hard worker, probably the hardest worker that we have had come through Mooney. His explosiveness is really what stands out to me. He can move from sideline to sideline with ease and can gain on you in the blink of an eye, which should really help him at the next level. He is a special player because even if he does make a little mistake, his athletic ability, speed, quickness, explosiveness and relentlessness will make up for it" ... Played his freshman and sophomore seasons at Reynoldsburg HS in Columbus, Ohio, starting at running back both years ... Also ran track two years at Reynoldsburg, competing in the 100- and 400-meter dashes ... Played three years of basketball as a power forward ... Picked Kentucky after considering Miami (Fla.), Michigan State and Oklahoma.

Personal: Born in Columbus, Ohio ... Son of Robert Jones and Vanessa Lang ... Robert played defensive end at Ohio State during his collegiate days ... Plans a major in management.

Jordan Says ... I wear uniform number 34 because: I had to have this number my junior year of high school and it turned out to be my lucky number ... My favorite part of game day is: entertaining the fans ... The coolest thing about UK is: how many people love the color blue ... The one thing I like most about football is: that it's my go-to sport for when I'm stressed ... My biggest accomplishment so far is: making it here.



FOOTBALL

JOJO KEMP

Running Back, 5-10, 200, Jr-2L **DELAND**, **FLA**. (**DELAND**)

SEC Academic Honor Roll (2014)



Has the most experience among UK's young and talented set of running backs ... Team's leading rusher as a true freshman added more highlights in his sophomore season ... Best asset is his difficulty to get to the ground ... Combines strength and great determination to stay on his feet ... Has played in 23 games with one start and has 805 career rushing yards.

2014 (Sophomore): Played in 11 games, including his first collegiate start in the win over Ohio ... Best game

came in the upset of South Carolina Rushed 17 times for 131 yards and three touchdowns, career bests in each category ... Carried eight times for 60 yards in the win over Vanderbilt ... Against USC and VU he ran out the clock with game-clinching first downs.

2013 (Freshman): Great freshman season, leading the team in rushing with 100 carries for 482 yards and three touchdowns ... Averaged 4.8 yards per rush ... Had five carries for a season-high 80 yards vs. Louisville ... Picked up 78 yards on 12 carries in the win over Miami (Ohio) ... Ended the season with nine catches for 56 yards.

High School: Earned Associated Press all-state first-team honors his senior season ... Rushed 255 times as a senior for 1,469 yards and 23 touchdowns

... Equally as impressive his junior season when he rushed 178 times for 1,163 yards and 14 touchdowns ... Had a great game on the big stage, rushing for 210 yards and two touchdowns on a game televised by ESPN2, which featured several Division I prospects on defense ... Rated the nation's No. 10 multipurpose back by Rivals.com ... The No. 28 running back by ESPN.com ... Scout.com's Mike Bakas said Kemp "has enough size to grow into a potential 210-plus pound running back who will be able carry to carry the rock 20 times a game and get the tough yards inside." ... Bakas also said Kemp is "a tremendous athlete who can make a lot of people miss in space ... changes directions well ... can catch the ball very well out of the backfield ... he's just a good football player with plus athleticism." ... No. 10-ranked player in the *Orlando Sentinel's* 2013 Central Florida "Super60" prospects ... Coached by Al Manning ... Member of the school's weightlifting team and advanced to the state meet.

Personal: Born in Miami, Fla. ... Son of Joseph Kemp and Angela Frazier ... Major is community and leadership development.

Community Cats: Participated in Read Across America and an event at West Jessamine Elementary School (2014).

Jojo Says ... I wear uniform number 3 because: I've been wearing it since I was 5 ... I couldn't live without my: family ... My favorite part of game day is: winning ... My non-sports talent is: cooking ... What's the best advice you've ever received? When you fall, get back up.

Kemp Career Statistics

| Year | Pos. | Att. | Yds. | Avg. | TD | Long | Rec. | Yds. | Avg. | TD | Long |
|-------|------|------|------|------|----|------|------|------|------|----|------|
| 2013 | RB | 100 | 482 | 4.8 | 3 | 47 | 9 | 56 | 6.2 | 0 | 18 |
| 2014 | RB | 70 | 323 | 4.6 | 4 | 43 | 3 | 12 | 4.0 | 0 | 8 |
| Total | | 170 | 805 | 4.7 | 7 | 47 | 12 | 68 | 5.7 | 0 | 18 |

Kemp Game-by-Game Statistics

| 2013 | | | | | | |
|----------------------|------|------|----|------|------|----|
| Opponent | Att. | Yds. | TD | Rec. | Yds. | TD |
| vs WKU | 1 | 9 | 0 | 0 | 0 | 0 |
| vs. Miami (Ohio) | 12 | 78 | 0 | 0 | 0 | 0 |
| vs. Louisville | 5 | 80 | 0 | 1 | 11 | 0 |
| vs. Florida | 3 | 19 | 0 | 0 | 0 | 0 |
| at South Carolina | 12 | 40 | 0 | 1 | 9 | 0 |
| vs. Alabama | 11 | 34 | 0 | 0 | 0 | 0 |
| at Mississippi State | 15 | 63 | 1 | 0 | 0 | 0 |
| vs. Alabama State | 13 | 67 | 1 | 0 | 0 | 0 |
| vs. Missouri | 8 | 45 | 0 | 2 | 17 | 0 |
| at Vanderbilt | 7 | 20 | 1 | 1 | 5 | 0 |
| at Georgia | 8 | 5 | 0 | 1 | 8 | 0 |
| vs. Tennessee | 5 | 22 | 0 | 3 | 6 | 0 |
| Totals | 100 | 482 | 3 | 9 | 56 | 0 |

2014

| Opponent | Att. | Yds. | TD | Long | |
|---------------|------|------|----|------|--|
| UT-Martin | 8 | 31 | 1 | 8 | |
| Ohio | 9 | 41 | 0 | 16 | |
| at Florida | 8 | 23 | 0 | 6 | |
| Vanderbilt | 8 | 60 | 0 | 30 | |
| S. Carolina | 17 | 131 | 3 | 43 | |
| ULM | 6 | 11 | 0 | 10 | |
| at LSU | 4 | 3 | 0 | 2 | |
| Miss. St. | 3 | 14 | 0 | 10 | |
| at Missouri | 1 | -1 | 0 | -1 | |
| Georgia | | DNP | | | |
| at Tennessee | 5 | 12 | 0 | 6 | |
| at Louisville | 1 | -2 | 0 | -2 | |
| Totals | 70 | 323 | 4 | 43 | |



Jojo Kemp



FOOTBALL

RYAN KENDALL

Wide Receiver, 5-10, 193, Fr-RS **waxhaw**, **n.c.** (cuthbertson)



Showed promise in 2014 preseason practice before an injury derailed his season ... Returned in the spring ... Proved to be a hard worker in practice ... Intelligent player and has displayed good hands.

2014 (Freshman): Redshirted. **High School:** Four-year starter at wide receiver, quarterback and kicker for Coach David Johnson ... Set the Cavaliers' career record with over 1,000 yards in

passing, receiving and rushing ... Also set the school's single-season record (8) and career field goals made (19) record ... Union County Player of the Year and first-team all-county as a junior and senior ... 2013 Bronko Nagurski Athlete of the Year finalist ... Also a standout player and four-year letterwinner in lacrosse ... Four-time all-conference selection in lacrosse ... Ranks as one of the top-10 LAX scorers in the state of North Carolina ... Set the school record for goals scored in a game, season and career ... Originally committed to play lacrosse at Mercer University ... Honor-roll student ... Member of the Fellowship of Christian Athletes and Beta Club.

Personal: Born in Florence, S.C. ... Son of Brian and Kim Kendall ... Major is business management.

Ryan Says ... I couldn't live without my: family ... My favorite part of game day is: running through the tunnel ... The coolest thing about being at UK is: playing football, being in a fraternity ... Something people might not know about me is: I'm good at snowboarding ... What's the best advice you've ever received? You can sleep when you die.

BRYAN KIRSHE

Punter, 6-0, 150, Fr-RS sarasota, fla. (out-of-door academy)



Made an excellent impression last season as a freshman ... Has noteworthy height and length on his punts ... Earned the backup punter role but was able to redshirt because of the steady presence of Landon Foster.

2014 (Freshman): Redshirted.

High School: Three-year starter for Coach Jimmy McGuire at Out-of-Door Academy in Sarasota, Fla. Rated the No. 1 punter in 2014 by Prokicker.com ... Had

an impressive senior season, averaging 49.5 yards on 56 punts with a 4.7 hang time; 34 of which landed inside the 20 ... 2013 Florida all-state presented by American Family Insurance... Two-time first-team All-American by Prokicker... AP Class 3A all-state first team ... High school jersey number was retired. **Personal:** Born in Boston, Mass. ... Son of Nancy and Scott Kirshe... Major is undeclared.

Bryan Says ... I couldn't live without my: family ... The coolest thing about UK is: the tradition with fans ... The one thing I like most about football is: getting to prove yourself ... Something people might not know about me is: I love shoes ... What's the best advice you've ever received? Never quit.

JARRETT LaRUBBIO

Offensive Guard, 6-6, 297, Fr-RS MIDDLETOWN, OHIO (LAKOTA EAST)



Took advantage of his redshirt season to add about 10 pounds through his work in the weight room ... Proved to be an aggressive blocker in practice ... Finishes his blocks well.

2014 (Freshman): Redshirted.

High School: A three-star prospect by Rivals.com, Scout. com, 247Sports.com and ESPN.com ... Rivals.com ranked him the 27th-best player in the state of Ohio and

20th-best offensive guard in the nation ... Scout.com ranked him the 28th-best offensive guard in the nation ... Had a great senior season, helping his high school team rush for nearly 3,000 yards, averaging 6.2 yards per carry ... Named first-team Division I All-Ohio by The Associated Press, also all-conference and All-Southwest Ohio... Had approximately 80 pancake blocks in both his junior and senior seasons ... Helped his team win eight games his junior year, including its first-round playoff game ... Junior honors included all-conference and second-team All-Southwest Ohio ... Three-year starter ... Coached by Rick Haynes ... ESPN. com gives him high marks for his space blocking and physicality ... Named to the U.S. National Football Team ... Chose UK over North Carolina State, Pittsburgh, Wisconsin, Nebraska, North Carolina, Washington, Louisville, Maryland, Georgia Tech and Arizona State.

Personal: Born in Youngstown, Ohio ... Name is pronounced "lah-RUE-bee-o" ... Son of Anthony LaRubbio and Jenniffer LaRubbio ... Currently enrolled in undergraduate studies.

Jarrett Says ... My favorite part of game day is: the game ... I couldn't live without my: family ... Other than the NFL, my dream job is: movie star / movie maker ... The celebrity I'd like to be best friends with is: Mark Wahlberg ... What's the best advice you've ever received? Keep God first.

MELVIN LEWIS

Nose Guard, 6-4, 332, Sr-1L compton, calif. (compton/fullerton college)



Only returning starter in the defensive line ... Former junior college player who redshirted his first season at Kentucky ... Does a good job of holding his position at the point of attack ... Emerged as a starter last year and did a good job ... Coaches said he continued to improve in the spring ... Has completed his bachelor's degree in community and leadership development, will work toward a second major in sociology during the fall.

2014 (Junior): Started all 12 games ... Accumulated 37 tackles, including 2.5 for loss ... Season high of nine stops at LSU ... Made seven tackles and caused a fumble vs. Mississippi State ... Shared a quarterback sack at Florida. **2013 (Junior):** Redshirt season.

Junior College: First-team all-state and All-Southern Conference during his sophomore season at Fullerton (Calif.) College ... Made 41 tackles and six tackles for loss, including 3.5 quarterback sacks ... Also had a blocked kick ...



FOOTBALL

Played defensive end and defensive tackle ... Helped Fullerton win its last five games in a row as the Hornets posted a 7-4 record, were Southern Conference co-champions and won the Western State Bowl ... Made seven tackles during his freshman season ... Coached by Tim Byrnes ... Also played some for the Fullerton basketball team during his sophomore season.

High School: Was an offensive and defensive tackle at Compton (Calif.) High School ... Earned all-conference honors ... Coached by Calvin Bryant ... Also played basketball in high school.

Personal: Born in Compton, Calif. ... Son of Vernon and Kim Lewis ... Has graduated with a degree in community and leadership development and is working toward a second major in sociology.

Community Cats: Participated in events with God's Pantry, Read Across America and Walk a Child to School Day (2014) ... Visitor to Indian Summer Camp for children's cancer survivors (2014) ... Guest speaker to youth football team (2014).

Melvin Says ... I wear uniform number 90 because: my younger brother and I decided to wear the same number ... Other than the NFL, my dream job is: doing anything to help my community ... I couldn't live without my: God, parents, brothers ... The coolest thing about being at UK is: being a part of this team ... My biggest accomplishment so far is: graduating from junior college and from Kentucky ... Something people might not know about me is: I like to think I'm funny ... What's the best advice you've ever received? Compete with yourself and not anyone else.

Lewis Career Statistics

| Year | Position | G-GS | Tackles | TFL-Yds. | Sacks-Yds. | FC | FR | PBU | |
|------|-------------|-------|---------|----------|------------|----|----|-----|--|
| 2014 | Def. Tackle | 12-12 | 37 | 2.5-6 | 0.5-2 | 0 | 1 | 0 | |

Lewis Game-by-Game Statistics 2014

| LOIT | | | | | | | | |
|---------------|---------|----------|------------|----|----|------|-----|--|
| Opponent | Tackles | TFL-Yds. | Sacks-Yds. | FC | FR | Int. | QBH | |
| UT-Martin | 3 | 0-0 | 0-0 | 0 | 0 | 0 | 0 | |
| Ohio | 1 | 0-0 | 0-0 | 0 | 0 | 0 | 0 | |
| at Florida | 3 | 1-3 | 0.5-2 | 0 | 0 | 0 | 0 | |
| Vanderbilt | 2 | 1-2 | 0-0 | 0 | 0 | 0 | 0 | |
| S. Carolina | 2 | 0-0 | 0-0 | 0 | 0 | 0 | 0 | |
| ULM | 2 | 0-0 | 0-0 | 0 | 0 | 0 | 0 | |
| at LSU | 9 | 0-0 | 0-0 | 0 | 0 | 0 | 0 | |
| Miss. St. | 7 | 0.5-1 | 0-0 | 1 | 0 | 0 | 0 | |
| at Missouri | 2 | 0-0 | 0-0 | 0 | 0 | 0 | 0 | |
| Georgia | 1 | 0-0 | 0-0 | 0 | 0 | 0 | 0 | |
| at Tennessee | 3 | 0-0 | 0-0 | 0 | 0 | 0 | 0 | |
| at Louisville | 2 | 0-0 | 0-0 | 0 | 0 | 0 | 0 | |
| Totals | 37 | 2.5-6 | 0.5-2 | 1 | 0 | 0 | 0 | |

DARRYL LONG

Tight End, 6-4, 246, Fr-RS westerville, ohio (south)



Has great opportunity to win playing time following the departure of both of UK's tight ends from last season ... Took advantage of his redshirt season to add approximately 20 pounds without sacrificing his notable athleticism ... Comes from an athletic family, with a grandfather and uncle who played in the NFL.

2014 (Freshman): Redshirted.

High School: Three-star tight end by Rivals.com, Scout.com, 247Sports.com and ESPN.com ... ESPN.com rated him the 19th-best tight end in the nation and the 33rd-best prospect in the state of Ohio ... Caught 22 passes as a senior, earning *Columbus Dispatch* All-Metro Team special mention ... Had 24 receptions as a junior, 42 catches as a sophomore ... Helped his team win eight games and a conference championship his junior season ... Coached by Rocky Pentello ... Chose Kentucky over a host of schools, including offers from Louisville, Missouri, Minnesota, Indiana, North Carolina, Purdue, Illinois and Boston College ... Also was a forward on the basketball team ... Was a shot putter in track and field ... Member of the Rotary Club and the Student-Athlete Merit Roll.

Personal: Born in Westerville, Ohio ... Son of Darryl and Lucretia Long ... Darryl's grandfather, Bob Kelly, played in the NFL with Houston, Kansas City and Cincinnati ... A cousin, Joe Kelly, played in the NFL with Cincinnati, New York Jets, Los Angeles Raiders, Los Angeles Rams, Green Bay and Philadelphia ... An uncle, Bobby Kelly, played football at Georgetown (Ky.) College ... Currently enrolled in undergraduate studies.

Darryl Says ... My nickname is: D-Raw ... Other than the NFL, my dream job is: sports performance trainer ... If I could witness any event, past, present or future, it would be: Martin Luther King speech ... The coolest thing about UK is: the family atmosphere ... My hidden talent is: arguing and persuasive writing ... Somthing people might not know about me is: I am a very spiritual person ... Were you named after someone? My father ... What's the best advice you've ever received? Grind now to shine later.

COURTNEY LOVE

Linebacker, 6-2, 245, So-Tr youngstown, ohio (cardinal mooney/ nebraska)



Transferred to Kentucky in January after two seasons at Nebraska ... Participated in spring practice ... Has good size and build for an inside linebacker ... Potential eligibility for the 2015 season is in the process of being determined.

At Nebraska: Played in 12 games in 2014 with six total tackles, including one tackle for loss ... Sat out the 2013 season as a redshirt ... Was a standout on the practice

field and earned Scout Team Defensive MVP honors that season ... Coached by Bo Pelini ... Also earned a 2014 Nebraska Student-Athlete HERO Leadership Award and named to the Tom Osborne Citizenship Team ... Was active in the community, volunteering his time with Uplifting Athletes, Husker Heroes, Make-A-Wish, Husker Hotline, and local hospital and community rec center outreach events.

High School: A two-time All-Ohio selection at Cardinal Mooney High School who posted impressive numbers as a senior, registering 110 tackles, 19 tackles for loss and nine sacks ... Also forced four fumbles and had two pass breakups, despite missing one game because of injury ... Was honored for his efforts as a first-team Division III All-Ohio selection for the second straight year ... Played a key role in Cardinal Mooney winning the Division III state title his junior season, recording 130 tackles with seven sacks, two forced fumbles and a fumble recovery ... Was Mooney's leading tackler in the state title game victory over Springfield Shawnee ... Strong junior season in 20111 led to first-team All-Ohio honors and Division III Co-Defensive Player-of-the-Year recognition Was regarded as one of the nation's top 30 linebackers by multiple recruiting services and was listed among the top 30 overall prospects in the state of Ohio



FOOTBALL

... Coached by P.J. Fecko ... Initially chose Nebraska over Florida State, Ohio State, USC, Oklahoma, Notre Dame, Michigan State, Illinois and Indiana ... Rejoins former high school teammate Marcus McWilson at UK.

Personal: Born in Youngstown, Ohio ... Son of Cory Love ... Major is community and leadership development.

Courtney Says ... I couldn't live without my: family ... The best part of game day is: running out on the field ... The one thing I like most about football is: the brotherhood ... My non-sports talent is: eating ... If I could trade places with Coach Stoops for one day, I would: call a team meeting and not show up ... Something people might not know about me is: I used to play quarterback.

AUSTIN MacGINNIS

Kicker, 5-10, 175, So-1L wedowee, ala. (prattville)

- Freshman All-America first team by Scout.com (2014)
- All-SEC first team by The Associated Press, SEC Coaches, Phil Steele's College Football (2014)
- Freshman All-SEC first team by SEC Coaches (2014)
- National Placekicker of the Week for the Louisville game by the College Football Performance Awards (2014)
- SEC Academic Honor Roll (2014)




Had an outstanding season in his year as the Wildcat placekicker ... Set school records for most points in a season (104), most field goals in a season (21), most extra points in a season without a miss (41 of 41), most kickoff touchbacks in a season (25), longest field goal in school history (54 yards) and consecutive field goals made (9) ... Earned first-team Freshman All-America honors and first-team All-SEC accolades ... Will continue to work on his distance and consistency in the coming

season ... Had an interesting experience in May with a one-week service/ educational trip to Ethiopia.

2014 (Redshirt Freshman): Made 21 of 27 field goals and all 41 extra point tries ... Set six school records, see above for list ... Named first-team All-SEC and first-team Freshman All-America ... Top game came in the season finale at Louisville, when he made 4-of-4 field goals and 4-of-4 extra points ... Named National Placekicker of the Week by the College Football Performance Awards ... Made school-record 54-yard field goal at Tennessee ... Earlier in the season he tied the school record with a 53-yard FG vs. Ohio ... Nailed a clutch 51-yarder at Florida to send the game into overtime.

2013 (Freshman): Redshirt season.

High School: One of the nation's top three kicker prospects according to Rivals.com and 247Sports.com ... Played his senior season at Prattville (Ala.) High School under Coach Chad Anderson ... Handled punts, field goals and kickoffs for the Lions, making seven of 10 field goals, including a 50-yarder ... 76 percent of kickoffs went for touchbacks ... Named to the all-area team ... Participated for the winning National team in the Offense-Defense All-America Bowl in Houston following his senior campaign ... Played at Randolph County High School before moving to Prattville his senior season ... Converted six of nine field goals and made all of his extra points as a junior, with 81 percent touchbacks on kickoffs ... Participated in the National Underclassmen Challenge and performed well ... According to ChrisSailerKicking.com, MacGinnis "is a tremendous kicker. He has a huge leg ... kickoffs are Division-I ready right now.



Austin MacGinnis

A great competitor that kicks well under pressure." ... Spent time with One-on-One Kicking.

Personal: Born in Sacramento, Calif. ... Son of Kevin and Becky MacGinnis ... Plans a major in finance.

Community Cats: Participated in the Bud Asher's Kick Back to Central Florida Clinic (2015) ... Participated in a one-week service/educational trip to Ethiopia in May, 2015.

Austin Says ... I wear uniform number 99 because: it is the definition of kicker swag ... Other than the NFL, my dream job is: professional soccer ... I couldn't live without my: parents ... The coolest thing about being at UK is: the fans #BBN ... My hidden talent is: wakeboarding ... What's the best advice you've ever received? "Go Big or Go Home."

MacGinnis Career Statistics

| Year | FG | PAT | Points | Long FG | ТВ | |
|------|-------|-------|--------|---------|----|--|
| 2014 | 21-27 | 41-41 | 104 | 54 | 25 | |

WILLIAM MAHONE III

Running Back, 5-9, 190, So-Sq cincinnati, ohio (lakota east)



Has made a solid impression on the coaching staff ... Does a good job of putting himself in position to make plays ... Understands blocking schemes and has the patience to hit the hole at the right time ... Runs routes well and has shown good hands in the passing game.

2014 (Redshirt Freshman): Continued to practice with the team.

2013 (Freshman): Redshirted.

High School: First-team all-conference and second-team All-Southwest Ohio as a senior ... Rushed for 1,203 yards on 200 carries as a senior ... Totaled 857 yards on 127 carries his junior season ... Ran for 528 yards on 103 gives



FOOTBALL

as a sophomore ... Three-year starter at Lakota East HS ... Coached by Rick Haynes ... Three-year letterman for the track and field team, competing on the sprint relays and as a long jumper ... Member of the school's Student-Athlete Leadership Team ... Also received a character award.

Personal: Born in Cincinnati ... Son of William and Kim Mahone ... Father, William, played football at Cumberland College ... Major is kinesiology. Community Cats: Visited patients at the Veterans Hospital (2014). William Says ... I couldn't live without my: family ... The one thing I like most about football is: the thrill I get from playing ... The coolest thing about being at UK is: being on the football team and campus life ... Were you named after someone? I am the third (III), named after my dad and my grandfather ... What's the best advice you've ever received? Live every day like it's your last.

KELLY MASON

Long Snapper, 6-3, 235, Sr-3L ROCKTON, ILL. (HONONEGAH)

SEC Academic Honor Roll (2012, 2013, 2014)



Three-year starter as the team's long snapper for punts and placekicks ... Has been consistent with his accuracy ... All three seasons, his efforts have helped a UK kicker and/or punter make significant accomplishments ... Outstanding student who is a three-year member of the SEC Academic Honor Roll ... Has completed his degree with a double major in finance and marketing, now working toward a third major in accounting ... Very active in community service, see list at the end of his

biography.

2014 (Junior): Played in all 12 games ... His capable snapping helped Austin MacGinnis set school records for most points in a season, most field goals in a season, most consecutive field goals, most extra points in a season without a miss and longest field goal in school history ... Made one tackle in kick coverage.


2013 (Sophomore): Played in 11 games, missing one game due to injury ... Sustained a badly strained hamstring in the season opener but played with the injury the rest of the season because UK's backup snapper also got injured ... His accurate snaps helped Joe Mansour have one of the best seasons in UK kicking history, making 12 of 14 field goals.

2012 (Redshirt Freshman): Starting long snapper for all 12 games, handling placekicks and punts ... Helped Craig McIntosh become one of the top 10 scorers in school history and Landon Foster become a Freshman All-American.
 2011 (Freshman): Redshirted.

High School: Offensive lineman and long snapper for two years for the Hononegah Indians in 7A football in Illinois ... Started at long snapper his junior and senior seasons, while starting on the offensive line his senior year

... Helped the team finish second in the conference his senior year ... Coached by Tim Schrouge ... Won the National Long Snapping Competition in Las Vegas, featuring more than 100 long snappers ... Also competed in wrestling, baseball and track, lettering in wrestling and track ... Was a conference wrestling champion as a sophomore ... Member of National Honor Society and Reduce the Use of Drugs in Everyone ... Graduated with a 4.0 GPA.

Personal: Born in Ft. Lauderdale, Fla. ... Son of Tonia Mason and Robert Ruefer ... Had two uncles play collegiate football ... Has graduated with a double major in finance and marketing, now adding a third major in accounting. **Community Cats:** Salvation Army bellringer (2011, '14) ... Helped with the



Kelly Mason

God's Pantry program (2012, '13, '14, '15) and the Big Blue U Move-In (2012) ... Helped make blankets for UK Children's Hospital (2014) ... Participated in Trunk or Treat event and Walk a Child to School Day (2014) ... Visitor to UK Children's Hospital and Indian Summer Camp for children's cancer survivors (2014). **Kelly Says** ... If I could trade places with any athlete, it would be: Bud Dupree ... Other than the NFL, my dream job is: being a fishing guide ... If I could witness any event, past, present or future, it would be: the "Miracle" U.S. Olympic hockey game against the USSR ... The one thing I like most about football is: being part of the team ... My non-sports talent is: I can sing like a bird ... My biggest accomplishment so far is: earning a scholarship after being a walk-on two years ... If I could trade places with Coach Stoops one day, I would: let me play quarterback at practice ... What's the best advice you've ever received? One day your life will flash before your eyes, make sure it's worth watching.



FOOTBALL

BLAKE McCLAIN

Safety, 5-11, 195, Jr-2L WINTER PARK, FLA. (WINTER PARK)



Extremely versatile and valuable member of the Wildcat secondary ... Officially listed as a safety, he has evolved into the team's nickelback, a combination defensive back/linebacker that requires excellence in pass defense and run support ... Also can play cornerback if needed ... An effective blitzer in addition to his pass coverage skills ... As a true freshman, his performance was one of the pleasant developments of the 2013 season ... Played so well that the coaches started him for the final 11 games of the season, seldom using a third linebacker because

of the efficiency of his play ... Has played in 24 games, starting 17.

2014 (Sophomore): Played in all 12 games, starting six at safety or nickelback ... Made 28 tackles ... Turned in a couple of guarterback sacks and three QB hurries on blitzes ... Second on the team in pass breakups with seven ... Had season-high five tackles and three hurries at Florida.

2013 (Freshman): Turned in a fine performance at nickelback, recording 59 tackles, which was tied for the third-most on the squad ... Tied for the team lead in pass breakups with five ... Had one sack and one fumble forced ... Career high 12 tackles vs. Georgia ... Had five or more tackles six times ... Played all 12 games, starting the last 11 of the season.

High School: Versatile defensive back could be either a cornerback or safety on the collegiate level ... Considered the nation's No. 66 safety by ESPN.com. which



Blake McClain

says McClain's strengths are zone coverage, ball skills and run support ... The No. 61 cornerback by Rivals.com ... Good senior season at Winter Park (Fla.) HS, gathering 60 tackles and three interceptions, including one for a touchdown ... Ended his high school career with nine picks ... Also played wide receiver, with two receiving touchdowns his senior season ... Ranked as the No. 25 prospect on the Orlando Sentinel's 2013 Central Florida Super60 ... The Orlando Sentinel wrote that McClain "has top-notch footwork and an ability to keep his hips parallel to the line of scrimmage to keep guarterbacks at bay." ... Named a Central Florida All-Star ... Coached by Larry Gergley ... Has been timed at 4.5 seconds in the 40-yard dash ... All-around athlete who also played basketball. Personal: Born in Orlando, Fla. ... Son of Marlon McClain and Kelli Edwards ... Major is communication.

Community Cats: Participated in Read Across America (2014).

Blake Says ... My nickname is: Ice ... Other than the NFL, my dream job is: be an athletic director or do marketing for a pro team ... I couldn't live without my: family ... My favorite part of game day is: coming out of the tunnel with your brothers ... My non-sports talent is: whistling.

McClain Career Statistics

| Year | Position | G-GS | Tackles | Sacks-Yds. | IntYds. | PBU | FR | FC |
|-------|---------------|-------|---------|------------|---------|-----|----|----|
| 2013 | Nickelback | 12-11 | 59 | 1-9 | 0 | 5 | 0 | 1 |
| 2014 | Safety/Nickel | 11-6 | 28 | 2-16 | 0 | 7 | 0 | 0 |
| Total | | 23-17 | 87 | 3-25 | 0 | 12 | 0 | 1 |

McClain Game-by-Game Statistics

2013

| 2013 | | | | | | |
|----------------------|---------|----------|----------|----|----|-----|
| Opponent | Tackles | Int-Yds. | TFL-Yds. | FC | FR | PBU |
| vs. WKU | 7 | 0 | 0 | 1 | 0 | 0 |
| vs. Miami (Ohio) | 6 | 0 | 0 | 0 | 0 | 1 |
| vs. Louisville | 2 | 0 | 0 | 0 | 0 | 1 |
| vs. Florida | 1 | 0 | 0 | 0 | 0 | 1 |
| at South Carolina | 4 | 0 | 1-9 | 0 | 0 | 0 |
| vs. Alabama | 3 | 0 | 0 | 0 | 0 | 0 |
| at Mississippi State | 5 | 0 | 0 | 0 | 0 | 1 |
| vs. Alabama State | 3 | 0 | 0 | 0 | 0 | 0 |
| vs. Missouri | 7 | 0 | 0 | 0 | 0 | 0 |
| at Vanderbilt | 4 | 0 | 0 | 0 | 0 | 0 |
| at Georgia | 12 | 0 | 0 | 0 | 0 | 0 |
| vs. Tennessee | 5 | 0 | 0 | 0 | 0 | 1 |
| Totals | 59 | 0 | 1-9 | 1 | 0 | 5 |

| 2014 | | | | | | | |
|---------------|-------|----------|-------|-----|----|------|-----|
| Opponent | Tkls. | TFL-Yds. | Sacks | PBU | FR | Int. | QBH |
| UT-Martin | 0 | 0-0 | 0-0 | 0 | 0 | 0 | 0 |
| Ohio | 3 | 0-0 | 0-0 | 0 | 0 | 0 | 0 |
| at Florida | 5 | 0-0 | 0-0 | 0 | 0 | 0 | 3 |
| Vanderbilt | 2 | 1-8 | 1-8 | 1 | 0 | 0 | 0 |
| S. Carolina | 2 | 0-0 | 0-0 | 1 | 0 | 0 | 0 |
| ULM | 3 | 0-0 | 0-0 | 2 | 0 | 0 | 0 |
| at LSU | 3 | 0-0 | 0-0 | 0 | 0 | 0 | 0 |
| Miss. St. | 4 | 0-0 | 0-0 | 2 | 0 | 0 | 0 |
| at Missouri | 1 | 0-0 | 0-0 | 1 | 0 | 0 | 0 |
| Georgia | | | DNP | | | | |
| at Tennessee | 0 | 0-0 | 0-0 | 0 | 0 | 0 | 0 |
| at Louisville | 5 | 1-8 | 1-8 | 0 | 0 | 0 | 0 |
| Totals | 28 | 2-16 | 2-16 | 7 | 0 | 0 | 3 |



FOOTBALL

MARCUS McWILSON

Safety, 6-0, 208, Jr-2L YOUNGSTOWN, OHIO (CARDINAL MOONEY)



Will contend for a starting role at safety following the departure of Ashely Lowery ... Significantly increased his playing time as a sophomore, seeing plenty of action as a part-time starter and reserve ... Also can play the nickelback when needed ... Has shown good instincts for being around the ball ... Has played in 20 games, starting three ... Had an interesting experience in May with a one-week service/educational trip to Ethiopia.

2014 (Sophomore): Played in all 12 games, drawing three starting assignments ... Totaled 31 tackles, with a career-high 10 stops and an interception at LSU ... Intercepted a pass and returned it 36 yards for a touchdown in the win over ULM ... Also got an interception in the win over Vanderbilt.

2013 (Freshman): Played in eight games with nine tackles, two tackles for loss, 0.5 sacks and one fumble recovery ... Had two tackles vs. Florida and Mississippi State ... Sack came vs. Mississippi State, while the fumble recovery was against Missouri.

High School: Physical, athletic safety who is ranked as one of the nation's top-20 safeties by Scout.com and Rivals.com ... Ranked No. 18 nationally in the athlete category by 247Sports.com ... The No. 10 player in talent-rich Ohio by Rivals ... Played at Cardinal Mooney HS in Youngstown, Ohio, the alma mater of new UK head coach Mark Stoops and tight ends coach Vince Marrow ... Helped Cardinal Mooney to a Division III state championship his junior and freshman seasons ... Team went 15-0 his freshman season and 11-3 his junior year ... First-team All-Ohio in 2012 ... Had nine interceptions as a junior, two picks as a sophomore ... Also punted and played running back in high school, including posting 157 rushing yards and three touchdowns in a single game last fall ... Coach P.J. Fecko told the *Tribune-Chronicle* before the 2012 season that, "Marcus is a tremendous athlete. He does a lot of different things. He kicks the ball. He returns the ball. He's a defensive guy. He's a receiver. He's a running back." ... Member of the 4x100- and 4x200-meter relay teams that advanced to the state meet his senior year.



Kyle Meadows

Personal: Born in Youngstown, Ohio ... Son of Cynthia and Marvin McWilson and grandson of Dertha Clinkscale ... Major is psychology.

Marcus Says ... If I could trade places with anyone it would be: no one -- I want to make it on my own ... Other than the NFL, my dream job is: child psychology/ counseling ... If I could witness any event, past, present or future, it would be: return of Jesus ... The coolest thing about UK is: the fans and the support ... My non-sports talent is: walk on my hands ... Something people might not know about me is: a friend signed me up to play football ... What's the best advice you've ever received? What we do in life echos in eternity.

McWilson Career Statistics

| Year | Position | G-GS | Tackles | IntYds. | PBU | FR | FC | |
|-------|----------|------|---------|---------|-----|----|----|--|
| 2013 | Safety | 8-0 | 9 | 0 | 0 | 1 | 0 | |
| 2014 | Safety | 12-3 | 31 | 3-47 | 1 | 0 | 0 | |
| Total | | 20-3 | 40 | 3-47 | 1 | 1 | 0 | |

McWilson Game-by-Game Statistics 2014

| Opponent | Tkls. | TFL-Yds. | Sacks | PBU | FR | Int. | |
|---------------|-------|----------|-------|-----|----|------|--|
| UT-Martin | 2 | 0-0 | 0-0 | 0 | 0 | 0 | |
| Ohio | 0 | 0-0 | 0-0 | 0 | 0 | 0 | |
| at Florida | 0 | 0-0 | 0-0 | 0 | 0 | 0 | |
| Vanderbilt | 0 | 0-0 | 0-0 | 0 | 0 | 1 | |
| S. Carolina | 2 | 0-0 | 0-0 | 0 | 0 | 0 | |
| ULM | 2 | 0-0 | 0-0 | 0 | 0 | 1 | |
| at LSU | 10 | 0-0 | 0-0 | 0 | 0 | 1 | |
| Miss. St. | 2 | 0-0 | 0-0 | 0 | 0 | 0 | |
| at Missouri | 2 | 0-0 | 0-0 | 0 | 0 | 0 | |
| Georgia | 2 | 0-0 | 0-0 | 0 | 0 | 0 | |
| at Tennessee | 4 | 1-2 | 0-0 | 0 | 0 | 0 | |
| at Louisville | 5 | 0-0 | 0-0 | 1 | 0 | 0 | |
| Totals | 31 | 1-2 | 0-0 | 1 | 0 | 3 | |

KYLE MEADOWS

Offensive Tackle, 6-5, 298, So-1L **west chester, ohio** (Lakota west)



Served as the team's top reserve at tackle last season ... Will be a prime contender for a starting role this season at right tackle now that Jordan Swindle has moved over to the left side ... Came to UK with good lower-body strength and pass protection skills ... Has improved his upper-body strength and run blocking, putting on about 15 additional pounds in the offseason.

2014 (Redshirt Freshman): Played in seven games ... Drew a starting assignment in the season-opening 59-14

win over UT Martin.

2013 (Freshman): Redshirt season.

High School: No. 38 overall offensive tackle according to Scout.com \ldots The

No. 31-ranked player in the 247Sports composite of the talent-rich state of Ohio ... Ranked No. 5 among the top 50 players in the *Cincinnati Enquirer's* Greater Cincinnati to watch list of the 2013 ... Played for Larry Cox at Lakota West High School ... Helped his team to an 8-2 record as a senior ... Honorable-mention all-state ... First-team all-district and all-conference ... A former basketball player who exhibits an all-around combination of quickness, balance and strength ... Went to the same high school as former UK fullback John Conner, now a member



FOOTBALL

of the New York Giants ... Member of the track and field team, competing in the shot put and discus.

Personal: Born in Cincinnati ... Son of Latonia Meadows ... Major is psychology.

Kyle Says ... If I could trade places with any athlete, it would be: Rob Gronkowski ... Other than the NFL, my dream job is: forensic psychologist ... I couldn't live without my: food ... The one thing I like most about football is: the relationships ... My non-sports talent is: solve Rubic's cube in a minute and 30 seconds ... Were you named after someone? My middle name is Nelson Mandela.

REGIE MEANT

Defensive Tackle, 6-4, 302, So-1L CAPE CORAL, FLA. (BAKER)



Made solid contributions last season in a reserve role, will compete for more playing time this year ... Participated in non-contact drills in the spring as he recovered from an injury ... Has the size and athletic ability to play multiple positions in the defensive line ... Has worked hard in the weight room, adding approximately 30 pounds since arriving at UK.

2014 (Redshirt Freshman): Played in 11 games ... Made 18 tackles ... Best came against UT Martin, as he

made four tackles, including two quarterback sacks, and caused a fumble ... Recovered a fumble in the win over ULM and returned it 12 yards.

2013 (Freshman): Redshirt season.

High School: A speedy defensive line prospect with a huge frame to go along with quickness ... Has been timed at 4.7 seconds in the 40-yard dash, a remarkable time for a defensive lineman ... With his great combination of size and speed he could project as a defensive tackle or end ... Second-team all-state in Florida Class AAAAA as a senior ... Did not begin playing football



Ramsey Meyers

until high school ... Attended Ida Baker High School, where he played just three seasons for Coach Brian Conn ... Totaled 68 tackles, 16 tackles for loss, two sacks, a caused fumble and two quarterback hurries his senior season ... Finished junior season with 23 tackles, four sacks and three caused fumbles. **Personal:** Born in Boston, Mass. ... Son of Rose Malbranche ... Major is community and leadership development ... Name pronounced same as "Reggie." **Regie Says ...** My nickname is: Zoe ... If I could trade places with any athlete, it would be: Jason Pierre-Paul ... I couldn't live without my: mom ... My hidden talent is: motor engineering ... Something people might not know about me is: I am Haitian.

Meant Career Statistics

| Year | Position | G-GS | Tackles | TFL-Yds. | Sacks-Yds. | FC | FR | PBU | |
|------|-------------|------|---------|----------|------------|----|----|-----|--|
| 2014 | Def. Tackle | 11-0 | 18 | 2-9 | 2-9 | 1 | 1 | 0 | |

RAMSEY MEYERS

Offensive Guard, 6-4, 320, So-1L orange park, fla. (Ridgeview)

Freshman All-SEC by SEC Coaches (2014)



Returning starter at right guard ... Won the job last season as a redshirt freshman ... Continuing to add weight and strength ... A tough, physical run blocker who has made good progress with his pass protection.

2014 (Redshirt Freshman): Started all 12 games at right guard ... Voted to the Freshman All-SEC team by league coaches ... Helped the Wildcats average 29.2 points per game, up from 20 points per game the season

before ... Also helped five Wildcats rush for more than 300 yards each, first time UK has accomplished that since 1977. **2013 (Freshman):** Redshirt season.

High School: First-team all-state senior season in Florida Class 6A ... Physical attributes could help him project into multiple offensive line positions ... The nation's No. 60 guard prospect by 247Sports and ranked No. 61 by Scout. com ... Played for Coach Tom McPherson and the Ridgeview Panthers in Orange Park, Fla. ... Helped Ridgeview to a 9-2 mark and a spot in the state playoffs his senior year ... Senior honors also included All-First Coast, All-County and the Florida Times-Union "Super 24" ... Played in the Florida Athletic Coaches Association North-South All-Star Classic following senior campaign ... Honorable-mention all-state as a junior ... Named the top sleeper at the Nike Elite Camp last spring ... A first-team all-combine performer at the US Army combine in 2012 ... The first Southeastern Conference signee in school history ... Participated in the shot put for the track and field team ... Advanced to the

regional meet three years. **Personal:** Born in Japan ... Son of Raymond and Malerie Meyers ... Major is psychology.

Ramsey Says ... Otrher than the NFL, my dream job is: pro rapper ... If I could witness any event, past, present or future, it would be: the Martin Luther King "I Have a Dream" speech ... Is there a special meaning to your name? I am named after a king ... What's the best piece of advice you've ever received? Stand up for what is right, even if you're the only one standing.



FOOTBALL

ADRIAN MIDDLETON

Defensive Tackle, 6-3, 295, Fr-RS BOWLING GREEN, KY. (SOUTH WARREN)



Showed good fundamentals and attention to detail in practice during his redshirt season ... Also improved his conditioning through the high-performance program ... Has ability to get into the opponent backfield.

2014 (Freshman): Redshirted. **High School:** Three-star prospect by Rivals.com, Scout. com, 247Sports.com and ESPN.com ... Ranked the fourth-best player in the Commonwealth of Kentucky ... Considered the 55th-best defensive tackle in the nation

by ESPN.com ... Max Preps 2013 Small Schools All-American First-Team Defense honoree ... First-team all-state as a senior by The Associated Press and the *Louisville Courier-Journal* ... Class of the Commonwealth selection by the *Lexington Herald-Leader* ... Had 67 total tackles as a senior, including an astounding 26 tackles for loss, with nine quarterback sacks ... Had two fumble recoveries, one for a touchdown ... Helped his team advance to the KHSAA state quarterfinals his junior and senior seasons ... Finished 11-2 his senior season

... Had 59 tackles as a junior with nine sacks ... Played in the 2014 Offense-Defense All-American Bowl ... Coached by Mark Nelson ... Chose Kentucky after scholarship offers from Louisville, Indiana and Missouri ... First player in the three-year history of the school to sign a scholarship with a Division I university. **Personal:** Born in Bowling Green, Ky. ... Son of Audrey Middleton ... Currently enrolled in undergraduate studies.

Adrian Says ... Other than the NFL, my dream job is: graphic designer ... My favorite part of game day is: coming and seeing the fans ... The coolest thing about being at UK is: playing football ... Something people might not know about me is: I'm a big fan of anime ... What's the best advice you've ever received? Find a way to get it done.

ALEXANDER MONTGOMERY

Wide Receiver, 6-2, 210, So-1L **WESTON, FLA. (CYPRESS BAY)**



Returned to practice in the spring after redshirting last season ... His emergence as a dependable receiver was one of the good stories of the 2013 season ... Showed ability to get open and catch the ball ... A knee injury derailed his impressive rookie campaign and eventually forced him to sit out 2014 ... Had an interesting experience in May with a one-week service/educational trip to Ethiopia.

2014 (Sophomore): Redshirted.

2013 (Freshman): Was having a strong season before an injury in the Alabama State game sidelined him for the remainder of the season ... Had 16 catches for 137 yards and two touchdowns before the injury ... Recorded a catch in all eight games before the injury, including four receptions vs. Miami (Ohio) and Florida ... Had a season-best 47 receiving yards against the Gators ... Played in eight games ... Caught a touchdown pass against Louisville, his only starting assignment.



Alexander Montgomery

High School: First-team all-state wide receiver from Cypress Bay High School, where he helped his team to the 8A state championship game his senior season, regional semifinals his junior year and state semifinals his sophomore season ... Ended his high school career in fine fashion with a tremendous performance in the 8A state championship game ... Had nine catches for 199 yards and three touchdowns in the final, including a nifty one-handed touchdown catch ... His 199 receiving yards was a state finals record ... Also played defensive back and had what appeared to be the game-winning interception in the state championship game before a late penalty nullified the play ... In the two playoff games before the state final, Montgomery returned an interception for a touchdown in each, first for 34 yards and then 56 yards ... Had 42 catches for 892 yards and seven touchdowns his senior year en route to first-team allstate honors by the Miami Herald ... Ended his junior campaign with 27 catches for 556 yards and 10 touchdowns ... Coached by Mark Guandolo ... ESPN.com lists key traits as good hands and speed ... Ranked as the nation's No. 51 wide receiver by Rivals.com.

Personal: Born in Ft. Lauderdale, Fla. ... Grandson of Ruby Montgomery ... Currently enrolled in undergraduate studies.

Alexander Says ... Other than the NFL, my dream job is: to have a business of my own ... I couldn't live without my: grandparents ... My favorite part of game day is: during the game, being in the moment ... The coolest thing about UK is: getting a degree ... The one thing I like most about football is: catching everything that comes my way, making people believe in my ability ... My non-sports talent is: sleeping.

Montgomery Career Statistics

| Year | Position | G-GS | Rec. | Yds. | Avg. | TD | Long | |
|--------|---------------|------|------|------|------|----|------|--|
| 2013 V | Vide Receiver | 8-1 | 16 | 137 | 8.6 | 2 | 21 | |



FOOTBALL

COLE MOSIER

Offensive Guard, 6-6, 335, So-1L WALTON, KY. (WALTON-VERONA)



Coaches frequently complimented the progress he has made during his first two seasons ... Saw extensive playing time last season ... Came to UK with very good strength as a true freshman and uses that power well ... Also has athleticism to go along with his outstanding size, indicated by the fact that he was the punter and also played on the tennis team in high school.

2014 (Redshirt Freshman): Played in all 12 games ... Received starting assignments against Ohio and Florida

... Helped the Wildcats score 29.2 points per game, up from 20.5 points per game in 2013.

2013 (Freshman): Redshirted.

High School: Three-year starter at Walton-Verona High School, helping the Bearcats to the district championship as a senior ... Played offensive tackle, defensive tackle and punter ... Totaled 62 tackles with nine sacks during senior season as the team went 10-3 ... Totaled 50 tackles including three sacks as a junior ... Made 67 tackles with four sacks in his sophomore season ... Was his class' most valuable player his junior and senior seasons ... An all-state honorable mention selection as a senior ... Won the Anthony Muñoz Foundation Northern Kentucky Offensive Lineman of the Year Award for 2012 ... First-team All-Northern Kentucky offensive and defense lineman ... Coached by Jeff Barth ... Lettered twice as a center in basketball ... Also put the shot for the track and field team and participated on the tennis team.

Personal: Born in Ohio ... Son of Jeff Mosier and Conni Nixon ... Major is psychology.

Cole Says ... My nickname is: Como ... Other than the NFL, my dream job is: FBI agent ... If I could witness any event, past, present or future, it would be: Miracle on Ice, US vs. Russia ... My favorite part of game day is: playing a game that I love with my football family ... The coolest thing about UK is: the fans and how much they love the Big Blue Nation ... What's the best advice you've ever received? Respect is not given it is earned.

ZACH MYERS

Center, 6-3, 300, Jr-Sq miamisburg, ohio (miamisburg)

SEC Academic Honor Roll (2014)



Provides veteran depth at center ... Had another productive offseason, adding about 15 pounds of additional strength which will help him hold his own against the huge defensive tackles of the Southeastern Conference ... Smart player who has done a good job picking up the offensive system ... Fiery competitor and son of a former Wildcat lineman ... Has played in four games, including one start.

2014 (Sophomore): Played in two games, UK wins over UT Martin and ULM. 2013 (Redshirt Freshman): Played in two games, including a start vs. WKU.

2012 (Freshman): Redshirted.

High School: Combines good athletic ability with offensive line skills ... Fouryear starter at offensive guard and tackle at Miamisburg (Ohio) HS ... Could become a center as a collegian ... Rated as the No. 52 offensive guard in the nation by Rivals.com ... Also the No. 79 guard by 24/7 Sports and the No. 85 guard by Scout.com ... One of the top 60 prospects in the talent-rich state of Ohio by Rivals ... Named second-team All-Southwest Ohio ... Coached by Tim Lewis ... Also played basketball ... Honor-roll student.

Personal: Born in Dayton, Ohio ... Son of Brad and Julie Myers ... Brad was an offensive lineman at UK from 1984-87 ... Brad blocked for three of the top rushers in Kentucky history – George Adams, Mark Higgs and Marc Logan ... Julie played basketball at Dayton ... Major is communication.

Community Cats: Helped with the Big Blue U Move-In (2012) ... Volunteer at UK Children's Hospital "Breakfast With Santa" (2013) ... Participated in events with God's Pantry, Northern Elementary School and West Jessamine Elementary School (2014) ... Visited patients at UK Children's Hospital and Cardinal Hill Rehabilitation Center (2014) ... Visitor at Indian Summer Camp for Children (2014) ... Volunteer at Trunk or Treat and Walk a Child to School Day (2014) ... Guest speaker at Sand Springs Baptist Church (2014).

Zach Says ... My nickname is: Butch ... My game-day superstition is: my grandpa's jersey in my sock ... The coolest thing about being at UK is: being part of the Big Blue Nation and the brotherhood I have with my teammates ... If I could trade places with Coach Stoops for one day, I would: order all the Nike gear possible.

REESE PHILLIPS

Quarterback, 6-2, 225, So-1L signal mountain, tenn. (signal mountain)

SEC Academic Honor Roll (2014)



Missed spring practice because of injury but looks to begin practicing in August ... Saw his first game action last season and hopes to earn more in the coming season ... Has shown consistent accuracy and poise in practice ... Graduated from high school a semester early, in December 2012, and enrolled at UK in January 2013.

2014 (Redshirt Freshman): Played in three games, including the wins over UT Martin and ULM ... Completd two passes for 45 yards against UT Martin, including a

42-yarder. 2013 (Freshman): Redshirt season.

High School: Two-year all-state quarterback at Signal Mountain (Tenn.) High School ... Led team to a 7-4 record as a senior and an appearance in the Tennessee Class AAAA state playoffs ... Completed 172 of 274 passes for 2,274 yards, 15 touchdowns and only three interceptions to earn all-state honors from the Tennessee Sports Writers Association ... District Player of the Year ... Was named the MVP of the Tennessee High School East/West All-Star Classic after going 10-for-10 for 95 yards and a touchdown ... Led the East to a 41-20 win, setting a record for most points in the all-star game ... Solid junior season as a first-year starting quarterback, throwing for 1,895 yards, 21 TDs and four interceptions while completing 71 percent of his passes ... Was named a first-team all-state performer in 2011 by Tennessee Sports Writers Association ... Started at tight end and defensive back as a freshman and sophomore,

including sophomore campaign which saw Signal Mountain win the Class AA state championship with a 14-0 record (SMHS competed in 4A during his junior



FOOTBALL

and senior seasons) ... Known for a strong arm and consistent accuracy ... Coached by Bill Price ... "Reese is a very intelligent kid with a work ethic that is tremendous," Price said. "He has a very strong arm and his accuracy is a big plus." ... A two-year all-district performer in baseball, playing shortstop and pitching ... Junior year pitching stats featured a 7-1 record with an 0.85 earned run average, striking out 60 in 49 innings of work ... Honor-roll student and member of the Beta Club

Personal: Born in Chattanooga, Tenn. ... Son of Stan Phillips and Elaine Reese ... Reese Phillps' grandfather, Harry, and great uncle, Dick, were members of the football team at Georgia ... Plans a major in media arts and studies. Reese Says ... My nickname is: Reesey F ... Other than the NFL, my dream job is: actor ... My favorite part of game day is: winning ... The coolest thing about UK is: foootball season ... What's the best advice you've ever received? Never quit.

Phillips Career Statistics

| Year | G-GS | Comp. | Att. | Int. | Pct. | Yds. | TD | Long | |
|------|------|-------|------|------|------|------|----|------|--|
| 2014 | 3-0 | 2 | 9 | 1 | 22.2 | 45 | 0 | 42 | |

CODY QUINN

Cornerback, 5-10, 180, Sr-3L MIDDLETOWN, OHIO (MIDDLETOWN)



Has been a full-time or part-time starter since his arrival at UK ... Almost all of the cornerbacks return from last season, so there will continue to be plenty of competition ... Has shown excellent coverage ability and good tackling ability ... Continuing to improve his physicality in the weight room ... Has played in 32 games, including 24 starts ... Career totals feature 87 tackles and 14 pass breakups.

2014 (Junior): Started all 12 games ... Totaled 35 tackles, with a season high of six vs. Mississippi State ... Broke up six passes, including two in the win over Vanderbilt.

2013 (Sophomore): Saw time in nine games with six starts ... Battled some injuries throughout the season ... Had three pass breakups ... Tied a career-best seven tackles against Alabama ... Had 1.5 tackles for loss.

2012 (Freshman): Was pressed into service as a true freshman when injuries struck the defensive backfield ... Responded well and his performance was one of the pleasant developments of the 2012 season ... Played in 11 games, including six starts ... Made 25 tackles, with a high of seven stops at Arkansas ... Led the team in pass breakups with five.

High School: Helped Middletown (Ohio) HS to three-consecutive 10-win seasons and berths in the state playoffs ... Third-team All-Ohio by The Associated Press as a senior ... Intercepted two passes, returning one for a touchdown, and had 10 pass breakups ... Ran the 40-yard dash in 4.37 seconds ... His speed also indicated by the fact that he returned two kickoffs for touchdowns as a junior ... Three-year starter ... Had five interception returns for touchdowns during his career ... Was invited to play in the Ohio North-South All-Star Game and the "Big 33" Ohio vs. Pennsylvania All-Star Game ... The No. 63 prospect in Ohio by ESPN and also the nation's No. 68 cornerback ... The No. 102 prospect in the six-state Midwest area by SuperPrep ... Coached by Troy Everhart and Jason Krause ... Ran in the 100-meter dash and the 4x100- and 4x200-meter relays ... Best time in the 100 is a swift 10.5 seconds. Personal: Born in Middletown, Ohio ... Son of Tia Herndon ... Cousin of Kelly Herndon, who played in the NFL for Seattle, Denver and Tennessee ... Major is



Cody Quinn

communication.

Community Cats: Helped with the Big Blue U Move-In (2012) and Read Across America (2013).

Cody Says ... Other than the NFL, my dream job is: college coaching ... If I could witness any event, past, present or future, it would be: when Jesus comes back ... The one thing I like about football is: everything ... My non-sports talent is: I can draw ... The celebrity I'd like to be best friends with is: myself.

Ouinn Career Statistics

| • | | | | | | | | |
|-------|------------|-------|---------|---------|-----|----|----|--|
| Year | Position | G-GS | Tackles | IntYds. | PBU | FR | FC | |
| 2012 | Cornerback | 11-6 | 25 | 0 | 5 | 0 | 0 | |
| 2013 | Cornerback | 9-6 | 27 | 0 | 3 | 0 | 0 | |
| 2014 | Cornerback | 12-12 | 35 | 0 | 6 | 0 | 0 | |
| Total | | 32-24 | 87 | 0 | 14 | 0 | 0 | |

Quinn Game-by-Game Statistics 2012

| EUIE | | | | | | |
|--------------------|---------|----------|----------|----|----|-----|
| Opponent | Tackles | Int-Yds. | TFL-Yds. | FC | FR | PBU |
| at Louisville | | | DNP | | | |
| vs. Kent State | 0 | 0-0 | 0-0 | 0 | 0 | 0 |
| vs. WKU | 0 | 0-0 | 0-0 | 0 | 0 | 0 |
| at Florida | 3 | 0-0 | 0-0 | 0 | 0 | 1 |
| vs. South Carolina | 3 | 0-0 | 0-0 | 0 | 0 | 0 |
| vs. Miss. State | 2 | 0-0 | 0-0 | 0 | 0 | 1 |
| at Arkansas | 7 | 0-0 | 0-0 | 0 | 0 | 1 |
| vs. Georgia | 4 | 0-0 | 0-0 | 0 | 0 | 0 |
| at Missouri | 0 | 0-0 | 0-0 | 0 | 0 | 0 |
| vs. Vanderbilt | 1 | 0-0 | 0-0 | 0 | 0 | 0 |
| vs. Samford | 1 | 0-0 | 0-0 | 0 | 0 | 1 |
| at Tennessee | 4 | 0-0 | 0-0 | 0 | 0 | 1 |
| Totals | 25 | 0-0 | 0-0 | 0 | 0 | 5 |

2013

| Opponent | Tackles | Int-Yds. | TFL-Yds. | FC | FR | PBU |
|-------------------|---------|----------|----------|----|----|-----|
| vs. WKU | | | DNP | | | |
| vs. Miami (Ohio) | | | DNP | | | |
| vs. Louisville | 1 | 0 | 0 | 0 | 0 | 1 |
| vs. Florida | 4 | 0 | 0 | 0 | 0 | 0 |
| at South Carolina | 3 | 0 | 0 | 0 | 0 | 0 |





| Totals | 27 | 0 | 0.5-1 | 0 | 0 | 3 | |
|----------------------|----|---|-------|---|---|---|--|
| vs. Tennessee | 1 | 0 | 0 | 0 | 0 | 0 | |
| at Georgia | | | DNP | | | | |
| at Vanderbilt | 5 | 0 | 0 | 0 | 0 | 1 | |
| vs. Missouri | 4 | 0 | 0 | 0 | 0 | 0 | |
| vs. Alabama State | 2 | 0 | 0 | 0 | 0 | 0 | |
| at Mississippi State | 0 | 0 | 0 | 0 | 0 | 0 | |
| vs. Alabama | 7 | 0 | 0.5-1 | 0 | 0 | 1 | |
| | | | | | | | |

2014

| Opponent | Tackles | Tackles TFL-Yds. | | PBU | FR | Int. | QBH |
|---------------|---------|------------------|-----|-----|----|------|-----|
| UT-Martin | 1 | 0-0 | 0-0 | 0 | 0 | 0 | 0 |
| Ohio | 5 | 0-0 | 0-0 | 0 | 0 | 0 | 0 |
| at Florida | 5 | 0-0 | 0-0 | 1 | 0 | 0 | 0 |
| Vanderbilt | 1 | 0-0 | 0-0 | 2 | 0 | 0 | 0 |
| S. Carolina | 4 | 0-0 | 0-0 | 1 | 0 | 0 | 0 |
| ULM | 2 | 0-0 | 0-0 | 0 | 0 | 0 | 0 |
| at LSU | 0 | 0-0 | 0-0 | 1 | 0 | 0 | 0 |
| Miss. St. | 6 | 0-0 | 0-0 | 0 | 0 | 0 | 0 |
| at Missouri | 1 | 0-0 | 0-0 | 0 | 0 | 0 | 0 |
| Georgia | 3 | 0-0 | 0-0 | 1 | 0 | 0 | 0 |
| at Tennessee | 5 | 0-0 | 0-0 | 0 | 0 | 0 | 0 |
| at Louisville | 2 | 0-0 | 0-0 | 0 | 0 | 0 | 0 |
| Totals | 35 | 0-0 | 0-0 | 6 | 0 | 0 | 0 |

KENDALL RANDOLPH

Cornerback, 6-0, 180, So-1L TALLAHASSEE, FLA. (LINCOLN)



Earned playing time as a true freshman, displaying his impressive potential ... Played both cornerback and the nickelback position ... Showed good coverage skills and the ability to be an effective blitzer when called upon ... Has improved his physicality by adding approximately 10 pounds in the last year.

2014 (Freshman): Played in all 12 games as a reserve cornerback and nickelback ... Made 16 tackles ... Had

a great game in the win over UT Martin, making a season-high four tackles, including one tackle for loss, recovering a fumble, and knocking loose a fumble that Khalid Henderson picked up and returned for an 89-yard touchdown ... Had a pass breakup at Tennessee and a guarterback sack vs. Mississippi State. High School: Four-star prospect by Rivals.com and ESPN.com ... Rivals. com ranked him the 50th-best prospect in the state of Florida ... ESPN.com rated him the 48th-best prospect in Florida and the 21st-best cornerback in the nation ... No. 284 in ESPN's Top 300 ... ESPN gave him high praise for his zone coverage, ball skills, run support and instincts ... Senior season featured 59 tackles, three tackles for loss, one interception, seven pass breakups and one fumble recovery ... Semper Fidelis All-American ... First-team Class 7A all-state by The Associated Press ... Junior year had 27 tackles, two tackles for loss, six interceptions, seven pass breakups and one fumble recovery ... Skilled kickoff and punt returner ... Also played some at quarterback, completing over 60 percent of his passes ... Team won the 7A state championship as a freshman and was 7A runner-up his junior season ... Four-year letterman, threeyear starter ... Coached by Yusuf Shakir ... List of offers included Oklahoma, Alabama, Arkansas, Auburn, Florida State, Georgia, Louisville, Miami (Fla.), Ole Miss, South Carolina, Stanford, Tennessee, UCLA and Vanderbilt ... Versatile

athlete on the track and field team, competing in the 100- and 200-meter dashes, 4x100-meter relay, high jump and long jump.

Personal: Born in Tallahassee, Fla. ... Son of Gail Randolph and Kendall Randolph ... Plans a major in communication.

Kendall Says ... My nickname is: Kenji ... I couldn't live without my: mom ... My favorite part of game day is: coming out of the tunnel ... The one thing I like most about football is: the competition, it isn't for everyone ... Were you named after someone? Named after my dad.

Randolph Career Statistics

| Year | Position | G-GS | Tackles | IntYds. | PBU | FR | FC | |
|------|------------|------|---------|---------|-----|----|----|--|
| 2014 | Cornerback | 12-0 | 16 | 0 | 1 | 1 | 1 | |



Kendall Randolph

NICK RICHARDSON

Offensive Tackle, 6-4, 285, Fr-RS westerville, ohio (central hs)



Competing for the open starting job at tackle ... Has played with good technique in practice ... Over the past year, has added approximately 10 pounds through his work in the weight room.

2014 (Freshman): Redshirted. **High School:** Talented offensive lineman who is a fourstar prospect by Rivals.com ... Ranked as the eighth-





best player in the state of Ohio and the No. 217 overall prospect in Rivals.com Top 250 ... Three-star prospect by Scout.com, 247Sports.com and ESPN.com ... Played in the 2014 Offense-Defense All-American Bowl ... Named first-team Division I All-Ohio by The Associated Press ... Helped Westerville Central High School to a 10-2 record and conference championship his senior season ... His blocking helped the Warhawks rush for over 237 yards per game and score 44 rushing touchdowns ... Helped lead the team to the second round of the state playoffs and a No. 28 final state ranking ... First-team all-conference as a junior and senior ... Coached by John Magistro ... Also participated on the hockey, baseball and track and field teams in high school ... Chose UK over Cincinnati, Illinois, Michigan State, Ole Miss, Vanderbilt and West Virginia.

Personal: Born in Columbus, Ohio ...Son of Clete and Connie Richardson ... Clete played football and Connie was a basketball player, both at Heidelberg University...Currently enrolled in undergraduate studies.

Nick Says ... If I could witness any event, past, present or future, it would be: baseball in the 1920s and '30s ... The best part about game day is: the atmosphere ... Something people might not know about me is: I like to golf and fish ... What's the best advice you've ever received? Play like you are older than you are.

THADDEUS SNODGRASS

Wide Receiver, 6-1, 190, Fr-RS **SPRINGFIELD**, OHIO (SPRINGFIELD)



Would likely have played last season as a true freshman but was held back by some minor injuries ... Put the redshirt season to good use by adding 10 pounds, improving his physicality ... Made some big plays during spring practice, including a long touchdown catch in one of the open scrimmages ... Graduated from high school a semester early, in December 2013, and enrolled at Kentucky in January '14.

2014 (Freshman): Redshirted.

High School: Four-star prospect by all the national recruiting services ... Rivals. com ranked him No. 13 in the state of Ohio while ESPN.com praised him for his impressive speed, route running, ability to catch in traffic and a knack for getting yards after the catch ... Four-year letterman and three-year starter at Springfield (Ohio) HS ... Caught 29 passes for 535 yards and six touchdowns as a senior ... Snagged 18 balls for approximately 400 yards as a junior ... Two-year member of the Greater Western Ohio Conference and two-year special mention All-Southwest Ohio ... Played in the Offense-Defense All-America Bowl following his senior season ... Coached by Eric Gillespie ... "Thaddeus is extremely athletic, running 4.33 (seconds) in the 40 (yard dash). His explosive athletic ability gives him all the potential in the world to be a great player in college." ... Scout.com recruiting analyst Dave Berk wrote that Snodgrass "brings great speed to the field with the ability to beat defenders at the line of scrimmage with a quick move." ... Three-year member of the track team, running the 100- and 200-meter dashes ... Honor-roll student ... Tabbed Kentucky over West Virginia, Louisville and South Carolina.

Personal: Born in Springfield, Ohio ... Son of Rentia Snodgrass and Thaddeus Traylor ... A cousin, Keith Traylor, played 16 years in the NFL with Miami, New England, Chicago, Denver, Kansas City and Green Bay ... Another cousin, Mykel Traylor-Bennett, plays football at Akron ... Major is community and leadership development.

Thaddeus Says ... I wear uniform number 10 because: DeSean Jackson ... I couldn't live without my: family ... Other than the NFL, my dream job is: sports

commentator ... My favorite part of game day is: winning ... My non-sports talent is: pretty good shower singer ... Were you named after someone? My dad.

JERVONTIUS "BUNCHY" STALLINGS

Center, 6-3, 335, Fr-RS HOOVER, ALA. (SPAIN PARK)



Currently stationed at center but also can play guard if needed ... Has done a good job as a physical player in practice ... Also has good athleticism, which he has continued to improve through the high-performance program ... Comes from a football family, is the son and brother of former NFL players.

2014 (Freshman): Redshirted.

High School: A three-star prospect by 247Sports.com ... 247Sports.com ranks him one of the top-20 offensive centers in the nation and a top-40 recruit in the state of Alabama ... Helped his team to the 6A Region 4 Championship as a senior ... Won the team's Coaches Award and Leadership Award ... Coached by Shawn Raney ... Started high school career at South Pike High School in Magnolia, Miss., before moving to Alabama ... Was a four-year starter in high school ... Has a unique recruiting story, as UK coaches were caught in a rare Alabama snowstorm, abandoned their car, and hiked the last mile to the school ... UK coaches and hundreds of students stayed overnight at the school ... Jervontius said the dedication of the UK coaches was a significant factor in his commitment ... Picked Kentucky over Mississippi State and Colorado ... Name is pronounced "jer-VON-tee-us" ... Also played basketball and baseball Member of the Fellowship of Christian Athletes.

Personal: Born in McComb, Miss. ... Son of Robert and Cynthia Stallings ... Robert Stallings played at Southern Miss and the NFL's St. Louis Cardinals ... Brother of Tre' Stallings, former offensive lineman at Ole Miss and the NFL's Kansas City Chiefs, who now works for the Tennessee Titans ... Currently enrolled in undergraduate studies.

Jervontius Says ... My nickname is: "Bunchy" ... I wear uniform number 65 because: it was Coach Schlarman's number – "make it legendary" ... I couldn't live wtihout my: God, family ... My non-sports talent is: music ... The one thing I like most about football is: it gives me countless opportunities ... What's the best advice you've ever received? Do whatever you have to do to get the job done.

A.J. STAMPS

Safety, 6-0, 205, Sr-1L vicksburg, miss. (vicksburg/ EAST mississippi cc)



When he came to Kentucky, Wildcat coaches predicted that Stamps would be a big-play performer and that prediction was fulfilled ... Coaches moved him from cornerback to safety in spring 2014 and the central position enabled him to stay around the ball ... Led the team in interceptions ... His 103 interception return yards were the most for a Wildcat in one season since 1981 ... His addition of approximately 10 pounds in the offseason



FOOTBALL

should improve his physicality as a tackler ... Graduated from junior college in December, 2013, and enrolled at Kentucky in January '14.

2014 (Junior): Started all 12 games at safety ... Led the team in interceptions with four pickoffs ... Had a spectacular one-handed grab vs. UT Martin -- his first game as a Wildcat -- that made ESPN's Top 10 Plays of the Day ... Helped clinch UK's win over Vanderbilt with a fourth-quarter interception ... Had an interception and two pass breakups in the upset of South Carolina ... Totaled five PBU during the season ... Led the UK secondary in tackles with 56 stops, with a season high of eight vs. UT Martin.

Junior College: Key member of the East Mississippi Community College team that won the 2013 national championship ... Led the team's defensive backs with 51 tackles, including one sack, seven tackles for loss, one fumble forced

... Strong pass defender with four interceptions and nine pass breakups ... Returned one pickoff for a touchdown and also returned a punt for another TD ... Part of the NJCAA's No. 2-ranked defense, allowing a mere 9.8 points per contest ... Earned NJCAA All-Region 23 honors and was honorable-mention All-America ... Was a wide receiver in 2012 for EMCC, making nine catches for 73 yards before moving to defensive back for his sophomore season ... Head coach at EMCC is Buddy Stephens ... Was teammates with former UK defensive end Za'Darius Smith in 2012 at EMCC and was a player at EMCC when current UK defensive line coach Jimmy Brumbaugh was on staff ... Chose Kentucky over Ohio State.

High School: Played safety and wide receiver at Vicksburg (Miss.) High School ... First-team all-state as a senior by the MAC and second-team all-state by the *Jackson Clarion-Ledger* ... Senior stats included 114 tackles, two pass interceptions and three pass breakups on defense; at receiver he caught 77 passes for 1,289 yards and 19 touchdowns ... Was named one of the top individual performances of the 2011 season by MaxPreps.com when he had 19 receptions for 285 yards and five TDs vs. Northwest Rankin ... Final two years he totaled 112 receptions for 2,310 years and 29 touchdowns ... Had 210 tackles his final two years of high school, including two interceptions, seven pass breakups and two fumble recoveries ... Played in the Mississippi-Alabama All-Star Game ... Coached at Vicksburg by Alonzo Stevens ... Also played basketball (guard/ forward) and baseball (right field) ... Helped the basketball team advance to the state championship game his junior year ... Member of the Key Club.

Personal: Born in Vicksburg ... Son of Paulette Stamps and Alvin Stamps, Sr. ... A.J.'s uncle, Sylvester Stamps, played college football at Jackson State and for the NFL's Atlanta Falcons and Tampa Bay Buccaneers ... Plans to major in information communication technology.

A.J. Says ... I couldn't live without my: family ... The coolest thing about being at UK is: the love from the fans ... My favorite part of game day is: the whole day ... My biggest accomplishment so far is: making my family proud ... The one thing I like most about football is: everything about it.

Stamps Career Statistics

| Year | Position | G-GS | Tackles | IntYds. | PBU | FR | FC |
|------|----------|-------|---------|---------|-----|----|----|
| 2014 | Safety | 12-12 | 56 | 4-103 | 5 | 0 | 0 |

Stamps Game-by-Game Statistics 2014

| Opponent | Tackles | Sacks | TFL-Yds. | PBU | FR | Int. |
|-------------|---------|-------|----------|-----|----|------|
| UT-Martin | 8 | 0-0 | 1-3 | 0 | 0 | 1 |
| Ohio | 6 | 0-0 | 0-0 | 1 | 0 | 0 |
| at Florida | 6 | 0-0 | 0-0 | 0 | 0 | 0 |
| Vanderbilt | 0 | 0-0 | 0-0 | 0 | 0 | 1 |
| S. Carolina | 7 | 0-0 | 0-0 | 2 | 0 | 1 |
| ULM | 0 | 0-0 | 0-0 | 0 | 0 | 0 |
| at LSU | 5 | 0-0 | 0-0 | 0 | 0 | 0 |
| Miss. St. | 6 | 0-0 | 0-0 | 0 | 0 | 0 |

| at Missouri | 4 | 0-0 | 0-0 | 0 | 0 | 0 |
|---------------|----|-----|-----|---|---|---|
| Georgia | 6 | 0-0 | 0-0 | 0 | 0 | 0 |
| at Tennessee | 3 | 0-0 | 0-0 | 1 | 0 | 0 |
| at Louisville | 5 | 0-0 | 0-0 | 1 | 0 | 1 |
| Totals | 56 | 0-0 | 1-3 | 5 | 0 | 4 |

MAX STRONG

Kicker, 5-11, 181, Jr-Sq LOUISVILLE, KY. (TRINITY)

SEC Academic Honor Roll (2013, 2014)



Provides depth at placekicker ... Joined the team in the fall of 2012 ... Has worked out as a kicker and punter ... Has shown great desire and work ethic to learn and improve ... Very active in community service, see list at end of bio.

2014 (Sophomore): Continued to practice with the team.2013 (Redshirt Freshman): Practiced with the team.2012 (Freshman): Redshirted.

High School: Member of Trinity High School teams that won state championships his junior and senior seasons ... Combined 27-1 record last two seasons ... Named first team all-district, All-Catholic and Academic All-State ... Played kicker, punter and defensive back ... Three-year letterwinner and twoyear starter under Coach Bob Beatty ... Senior year stats featured 23 tackles, 40-for-49 touchbacks and a 40.1-yard punt average ... Also played one year of basketball ... Member of the National Honor Society, Beta Club, student council and honor roll ... Three-year winner of the Shamrock Award for academic success.

Personal: Born in Louisville, Ky. ... Son of Mark and Jackie Strong ... Double major in management and finance.

Community Cats: Assisted with Big Blue U Move-In (2012) ... Participated in an event at Indian Summer Camp for child cancer survivors (2013, '14) ... Also helped at an event at Picadome Elementary School, UK Children's Hospital Breakfast With Santa and several events with Cats Cultivating Character (2014)

... Visited patients at UK Children's Hospital and a nursing home (2015). **Max Says** ... My favorite part of game day is: seeing the fans celebrate after a big play ... The coolest thing about being at UK is: playing for the school my whole family attended ... My non-sports talent is: art ... My biggest accomplishment so far is: starting a fundraiser to assist a family very close to me pay their medical bills ... Something people might not know about me is: I want to own a tiger.



FOOTBALL

JORDAN SWINDLE

Offensive Tackle, 6-7, 309, Sr-3L **ST. JOHNS, FLA. (CREEKSIDE**)

SEC Academic Honor Roll (2013, 2014)



Two-year starter at right tackle ... Following the departure of Darrian Miller, spent a lot of time at left tackle in the spring ... Has played the position before when Miller was not in the game ... Has shown plenty of toughness and competitive fire ... Team's top reserve at offensive tackle as a true freshman ... Very intelligent player whose toughness enabled him to play his first season ... Has played in 35 games, starting 24 ... Aspires to be a doctor.

2014 (Junior): Started every game, one at left tackle and the final 11 on the right side ... In his two seasons as a starter, the UK offense has improved from 18 points per game, to 20 ppg, to 29 ppg last season ... UK had five players rush for at least 300 yards, first time that has happend since 1977.

2013 (Sophomore): Started every game at right tackle ... Big, physical tackle that helped three different UK players rush for 400-plus yards.

2012 (Freshman): Played in 11 games as a reserve tackle and on special teams. **High School:** Second-team all-state as a senior in Florida Class AAAAA by The Associated Press ... Big offensive line prospect ... His height and long reach are



Fred Tiller

ideal for pass protection ... Two-year starter at offensive tackle at Creekside HS in St. Johns, Fla. ... Helped lead Creekside to an 8-4 record as a senior and the first state playoff win in school history ... Named All-First Coast (all-area) by the *Florida Times-Union* ... Also named to the *Florida Times-Union* "Super 24" list of top area prospects ... One of the nation's top-100 offensive tackles as evaluated by ESPN ... Coached by Greg Stanton ... Participated in the shot put and discus throw for the track and field team ... Also played lacrosse ... Honor-roll student

... Member of the Fellowship of Christian Athletes and the Senior Men's Club. **Personal:** Born in Jacksonville, Fla. ... Son of Bob and Mary Swindle ... Major is kinesiology and has a goal of becoming a doctor.

Community Cats: Participated with the Big Blue U Move-In (2012) and Read Across America (2013, '14) ... Also participated in events at West Jessamine Elementary School (2014) and a nursing home (2015).

Jordan Says ... My nickname is: Swindiesel ... Other than the NFL, my dream job is: orthopedic surgeon ... I couldn't live without my: food, water and shelter ... If I could witness any event, past, present or future, it would be: Woodstock ... My non-sports talent is: I can solve a Rubic's cube in about a minute ... My favorite part of game day is: winning.

FRED TILLER

Cornerback, 6-0, 180, Sr-3L HOMERVILLE, GA. (CLINCH COUNTY)

SEC Academic Honor Roll (2014)



Two-year starter at cornerback ... Will continue to be challenged, however, given the depth UK has at the position ... Has shown good coverage and tackling ability ... Also has a knack for anticipation of plays, leading the team in pass breakups last season ... Earned playing time as a true freshman and held his own ... Has played in 35 games in his career, including 23 starts, totaling two interceptions and 15 pass breakups.

2014 (Junior): Started all 12 games ... Led the team in pass breakups with nine, including two each vs. Mississippi State and Louisville ... Intercepted a pass at Louisville and returned it 40 yards for a touchdown ... Also had an interception in the win over UT Martin.

2013 (Sophomore): Played in all 12 games with 11 starts ... Had 49 tackles, four tackles for loss, four pass breakups and two fumble recoveries ... Career high nine tackles and two tackles for loss against Mississippi State ... Had two pass breakups and a tackle for loss against Alabama State ... Posted seven tackles and a fumble recovery against WKU that set up a touchdown.
2012 (Freshman): Played in 11 games as a reserve cornerback and on special teams ... Made 27 tackles and had two pass breakups ... Season high of eight tackles vs. Georgia ... Both breakups came against Mississippi State.
High School: Outstanding athlete could play either side of the ball in college

... Three-year starter at receiver and defensive back at Clinch County (Ga.) HS ... First-team all-state by the *Atlanta Journal-Constitution* and Georgia Sports Writers Association as a senior ... Helped Clinch to a perfect 15-0 record and Class A state championship as a junior ... Caught 31 passes for 736 yards and nine touchdowns during that junior year, along with 65 tackles and five interceptions on defense ... Two years all-region ... Rated the No. 45 athlete in the nation by Rivals.com ... Coached by Jim Dickerson ... An all-region player in basketball ... Track athlete in the long jump, high jump, triple jump and the 4x100- and 4x400-meter relays.

Personal: Born in Homerville, Ga. ... Son of Diane McNair ... Major is





community and leadership development.

Community Cats: Participated with the Big Blue U Move-In (2012) and Read Across America (2013).

Fred Says ... My nickname is: Fredo ... I wear uniform number 3 because: of Andre' Woodson ... Other than the NFL, my dream job is: coaching ... The one thing I like most about football is: everything ... Something people might not know about me is: I'm the first person from my school to sign in the SEC ... My biggest accomplishment so far is: making the SEC Academic Honor Roll ... What's the best advice you've ever received: Never give up.

Tiller Career Statistics

| Year | Position | G-GS | Tackles | IntYds. | PBU | FR | FC |
|-------|------------|-------|---------|---------|-----|----|----|
| 2012 | Cornerback | 11-0 | 27 | 0 | 2 | 0 | 0 |
| 2013 | Cornerback | 12-11 | 49 | 0 | 4 | 2 | 0 |
| 2014 | Cornerback | 12-12 | 46 | 2-69 | 9 | 0 | 0 |
| Total | | 35-23 | 122 | 2-69 | 15 | 2 | 0 |

Tiller Game-by-Game Statistics 2012

| Opponent | Tackles | Int-Yds. | TFL-Yds. | FC | FR | PBU | |
|--------------------|---------|----------|----------|----|----|-----|--|
| at Louisville | 1 | 0-0 | 0-0 | 0 | 0 | 0 | |
| vs. Kent State | 5 | 0-0 | 0-0 | 0 | 0 | 0 | |
| vs. WKU | | | DNP | | | | |
| at Florida | 3 | 0-0 | 0-0 | 0 | 0 | 0 | |
| vs. South Carolina | 0 | 0-0 | 0-0 | 0 | 0 | 0 | |
| vs. Miss. State | 3 | 0-0 | 0-0 | 0 | 0 | 2 | |
| at Arkansas | 1 | 0-0 | 0-0 | 0 | 0 | 0 | |
| vs. Georgia | 8 | 0-0 | 0-0 | 0 | 0 | 0 | |
| at Missouri | 3 | 0-0 | 0-0 | 0 | 0 | 0 | |
| vs. Vanderbilt | 2 | 0-0 | 0-0 | 0 | 0 | 0 | |
| vs. Samford | 0 | 0-0 | 0-0 | 0 | 0 | 0 | |
| at Tennessee | 1 | 0-0 | 0-0 | 0 | 0 | 0 | |
| Totals | 27 | 0-0 | 0-0 | 0 | 0 | 2 | |
| 2013 | | | | | | | |
| Opponent | Tackles | Int-Yds. | TFL-Yds. | FC | FR | PBU | |
| vs. WKU | 7 | 0 | 0 | 0 | 1 | 0 | |
| | 0 | 0 | 0 | 0 | 0 | 0 | |

| Totals | 49 | 0 | 4-4 | 0 | 2 | 4 | |
|----------------------|----|---|-----|---|---|---|--|
| vs. Tennessee | 6 | 0 | 0 | 0 | 0 | 0 | |
| at Georgia | 4 | 0 | 0 | 0 | 0 | 1 | |
| at Vanderbilt | 5 | 0 | 1-1 | 0 | 0 | 0 | |
| vs. Missouri | 2 | 0 | 0 | 0 | 0 | 0 | |
| vs. Alabama State | 4 | 0 | 1-1 | 0 | 0 | 2 | |
| at Mississippi State | 9 | 0 | 2-2 | 0 | 0 | 0 | |
| vs. Alabama | 1 | 0 | 0 | 0 | 1 | 1 | |
| at South Carolina | 1 | 0 | 0 | 0 | 0 | 0 | |
| vs. Florida | 3 | 0 | 0 | 0 | 0 | 0 | |
| vs. Louisville | 4 | 0 | 0 | 0 | 0 | 0 | |
| vs. Miami (Ohio) | 3 | 0 | 0 | 0 | 0 | 0 | |
| vs. WKU | 7 | 0 | 0 | 0 | 1 | 0 | |

²⁰¹⁴

| Opponent | Tackles | TFL-Yds. | Sacks | PBU | FC | FR | Int. |
|-------------|---------|----------|-------|-----|----|----|------|
| UT-Martin | 3 | 0-0 | 0-0 | 1 | 0 | 0 | 1 |
| Ohio | 5 | 0-0 | 0-0 | 1 | 0 | 0 | 0 |
| at Florida | 11 | 0.5-1 | 0-0 | 1 | 0 | 0 | 0 |
| Vanderbilt | 2 | 0-0 | 0-0 | 0 | 0 | 0 | 0 |
| S. Carolina | 6 | 0-0 | 0-0 | 0 | 0 | 0 | 0 |
| ULM | 3 | 0-0 | 0-0 | 0 | 0 | 0 | 0 |
| at LSU | 0 | 0-0 | 0-0 | 1 | 0 | 0 | 0 |
| Miss. St. | 2 | 0-0 | 0-0 | 2 | 0 | 0 | 0 |

| Totals | 46 | 1-7 | 0.5-6 | 9 | 0 | 0 | 2 | |
|---------------|----|-------|-------|---|---|---|---|--|
| at Louisville | 1 | 0-0 | 0-0 | 1 | 0 | 0 | 1 | |
| at Tennessee | 6 | 0-0 | 0-0 | 1 | 0 | 0 | 0 | |
| Georgia | 3 | 0-0 | 0-0 | 0 | 0 | 0 | 0 | |
| at Missouri | 4 | 0.5-6 | 0.5-6 | 0 | 0 | 0 | 0 | |

RYAN TIMMONS

Wide Receiver, 5-10, 192, Jr-2L FRANKFORT, KY. (FRANKLIN COUNTY)

✓ SEC Academic Honor Roll (2014)



Team's leading receiver last season and second-leading pass catcher as a freshman ... Led the team in receiving in 2014 despite having to overcome injuries during the season ... Sat out the spring while recovering but should be ready to go for the season ... Has outstanding speed and athleticism ... Also has experience as a punt and kickoff returner ... Has played in 24 games with 15 starts ... Has totaled 77 receptions for 874 yards and four touchdowns.

2014 (Sophomore): Played in 12 games, starting nine ... Led the Wildcats with 45 receptions for 536 yards and two touchdowns ... Had a career-high 10 catches for 95 yards in the win over Ohio ... Had five receptions for a career-high 114 yards vs. Mississippi State ... Had touchdown catches in the wins over Vanderbilt and South Carolina.

2013 (Freshman): Played in all 12 games with six starts ... Second on the team in receiving with 32 catches for 338 yards and two touchdowns ... First career touchdown at South Carolina, where he caught four passes for 36 yards ... Career-high six catches against Florida ... Caught three passes for a career-best 72 yards vs. Louisville ... Rushed the ball 12 times for 91 yards, including a 33-yard run against WKU.

High School: Dynamic playmaker who was all over the field offensively ... Played running back, wide receiver and returned kicks ... Produced eye-popping numbers ... First-team all-state as a junior and senior by the Louisville Courier-Journal ... Also all-state as a senior by The Associated Press and a member of the Lexington Herald-Leader "Class of the Commonwealth" ... Rushed for 1,306 yards and 25 touchdowns his senior season, averaging an amazing 15.7 yards per attempt ... Caught 33 passes for 1,004 yards and 16 TDs, averaging more than 30 yards per reception ... Opponents kicked off to him only three times and he returned them all for touchdowns ... Had equally incredible numbers his junior season ... Rushed 62 times for 1,382 yards, averaging 22.3 yards per carry, and 20 touchdowns ... Also had 38 receptions for 1,100 yards, a 28.9 average, and 18 touchdowns his junior campaign ... Versatility made him difficult to define as he ranks as the nation's No. 23 running back by 247Sports.com, the No. 28 athlete by ESPN.com and the No. 46 wide receiver by Scout.com ... Five-time state champion in track ... Won the 100-meter dash as a sophomore, junior and senior ... Also the 200-meter state titlist as a junior and senior.

Personal: Born in Frankfort, Ky. ... Son of Melinda Watts ... Major is communication and leadership development.

Community Cats: Participated in Read Across America and an event at West Jessamine Elementary School (2014).

Ryan Says ... My nickname is: Rimmons ... The one thing I like most about football is: competition and the SEC ... I couldn't live without my: family ... My hidden talent is: I can fish ... Something people might not know about me is: I have a twin sister ... What's the best advice you've ever received? There is a



FOOTBALL

reason for everything.

Timmons Career Statistics

| Year | Pos. | Rec. | Yds. | Avg. | TD | Long | Att. | Yds. | Avg. | TD | Long |
|--------|------|------|------|------|----|------|------|------|------|----|------|
| 2013 | WR | 32 | 338 | 10.6 | 2 | 51 | 12 | 91 | 7.6 | 0 | 33 |
| 2014 | WR | 45 | 536 | 11.9 | 2 | 56 | 5 | -9 | -1.8 | 0 | 0 |
| Totals | | 77 | 874 | 11.4 | 4 | 56 | 17 | 82 | 4.8 | 0 | 33 |

Timmons Game-by-Game Statistics 2013

| Opponent | Rec. | Yds. | TD | Att. | Yds. | TD |
|----------------------|------|------|----|------|------|----|
| vs WKU | 1 | 6 | 0 | 1 | 33 | 0 |
| vs. Miami (Ohio) | 5 | 55 | 0 | 4 | 37 | 0 |
| vs. Louisville | 3 | 72 | 0 | 2 | 9 | 0 |
| vs. Florida | 6 | 40 | 0 | 1 | 9 | 0 |
| at South Carolina | 4 | 36 | 1 | 0 | 0 | 0 |
| vs. Alabama | 1 | 0 | 0 | 0 | 0 | 0 |
| at Mississippi State | 5 | 69 | 1 | 3 | 1 | 0 |
| vs. Alabama State | 2 | 17 | 0 | 0 | 0 | 0 |
| vs. Missouri | 0 | 0 | 0 | 0 | 0 | 0 |
| at Vanderbilt | 0 | 0 | 0 | 1 | 2 | 0 |
| at Georgia | 1 | 8 | 0 | 0 | 0 | 0 |
| vs. Tennessee | 4 | 35 | 0 | 0 | 0 | 0 |
| Totals | 32 | 338 | 2 | 12 | 91 | 0 |

2014

| Opponent | Rec. | Yds. | TD | |
|---------------|------|------|----|--|
| UT-Martin | 3 | 75 | 0 | |
| Ohio | 10 | 95 | 0 | |
| at Florida | 4 | 42 | 0 | |
| Vanderbilt | 3 | 34 | 1 | |
| S. Carolina | 5 | 61 | 1 | |
| ULM | 2 | 8 | 0 | |
| at LSU | 4 | 24 | 0 | |
| Miss. St. | 5 | 114 | 0 | |
| at Missouri | 4 | 40 | 0 | |
| Georgia | 1 | 15 | 0 | |
| at Tennessee | 4 | 28 | 0 | |
| at Louisville | 0 | 0 | 0 | |
| Totals | 45 | 536 | 2 | |


JON TOTH

Center, 6-5, 310, Jr-2L INDIANAPOLIS, IND. (BREBEUF JESUIT)

- SEC Offensive Lineman of the Week for the UT Martin game by the league office (2014)
- SEC All-Freshman Team by SEC Coaches (2013)
- SEC Academic Honor Roll (2013, 2014)




Got an opportunity as the starting center in the second game of the 2013 season and has never let go ... Has started 23 games in a row ... Diligent competitor who stays with his blocks until the whistle ... Has done a good job with the mental challenges of directing the offensive line ... Has continued to improve his physicality by adding strength in the weight room ... Has played in 24 games, starting 23.











Patrick Towles

2014 (Sophomore): Started all 12 games ... Named SEC Offensive Lineman of the Week in the season-opening win as he helped the Wildcats roll up 59 points and 656 yards; the 656 yards is the fourth-highest single-game mark in school history ... For the season, UK improved from 20 points per game in 2013 to 29 ppg in 2014.

2013 (Redshirt Freshman): Played in all 12 games, starting the final 11 contests ... Named to the SEC All-Freshman Team by league coaches ... Played well at the center position, helping three different UK players rush for 400-plus yards.

2012 (Freshman): Redshirted.

High School: Named to the Indiana Football Coaches Association all-state team ... Played at Brebeuf Jesuit in Indianapolis, Ind. ... Helped Brebeuf advance to the state playoffs each year he was on the varsity ... Ranked as the No. 11 player in Indiana and the No. 33 offensive guard in the nation by 24/7 Sports ... Rated the nation's No. 60 offensive tackle by Scout.com ... Coached by Ryan Gallogly ... Also participated in track and field, basketball and lacrosse ... Put the shot and threw the discus for the track and field team, advancing to the state meet his senior year ... Honor-roll student.

Personal: Born in Indianapolis ... Name is pronounced "TOETH" with a long "o" sound ... Son of Jon Toth and Stacy Reifeis ... An uncle, Craig Reifeis, played college football at Miami (Fla.) ... Major is mechanical engineering.

Community Cats: Participated with the Big Blue U Move-In (2012), Read Across America (2013, '14) and an event at West Jessamine Elementary School (2014).

Jon Says ... My nickname is: Chief Jon Standing Bear ... I wear uniform number 72 because: everyone has to wear a number ... I couldn't live without my: brain ... My favorite part of game day is: the first kickoff ... The one thing I like most about football is: playing it ... My non-sports talent is: singing ... If I could trade places with Coach Stoops for one day, I would: sit on an iron throne.

PATRICK TOWLES

Quarterback, 6-5, 240, Jr-2L FT. THOMAS, KY. (HIGHLANDS)

SEC Academic Honor Roll (2013)



Returning starter at quarterback ... Accounted for more than 3,000 yards total offense last season -- joining Tim Couch, Dusty Bonner and Jared Lorenzen as the only players in school history to top the 3,000-yard mark in their first season as a starter ... Remade his throwing mechanics during the winter of 2014, particularly his footwork and quickness of his release, providing the springboard for his emergence last season ... In addition to his passing skills, he is adept as a runner ... Redshirted

his second year at UK ... Was projected to redshirt in 2012 as a true freshman but was pressed into service when injuries struck at quarterback ... Grandson of Jim Bunning, a Hall of Fame baseball pitcher and former United States Senator.

2014 (Sophomore): Started all 12 games ... Had 3,021 yards total offense ... Completed 57.8 percent of his passes for 2,718 yards and 14 touchdowns ... Ran for 303 net yards and six more TDs ... Threw for 377 yards against UT Martin in his first collegiate start and his 407 yards total offense was only two yards shy of the school record for most total yards in a first start ... Threw for 369 yards and three touchdowns at Florida, making him the first QB in school history to throw for at least 360 yards twice in his first three starts ... Threw for a career-high 390 yards vs. Mississippi State ... Also rushed for a career-high 76 yards and two TDs against the Bulldogs ... Threw 159 consecutive passes without an interception, the second-longest streak in school history.

2013 (Sophomore): Redshirt season.

2012 (Freshman): Played in five games ... Completed 19 of 40 passes for 233 yards and a touchdown ... First career drive against Mississippi State was impressive, completing 5-of-5 passes for 71 yards, capped by a 32-yard TD pass ... Completed 4-of-6 passes for 47 yards in the win over Samford. **High School:** Named to the *Parade* magazine All-America team ... "Mr.



FOOTBALL

Football" for the Commonwealth of Kentucky ... Gatorade Player of the Year in Kentucky ... Won the Paul Hornung Award as the Kentucky Player of the Year ... Finalist for the National Scholar-Athlete Award by the National Football Foundation ... Big, strong-armed quarterback who also has notable running ability ... Led Highlands HS to three consecutive state championships as the starting quarterback, Class AAAA as a senior and Class AAAAA as a sophomore and junior ... Team compiled a three-year record of 44-1, including 38-1 with Towles as the starter ... As a senior completed 171 of 279 passes (61.3 percent) for 3,820 yards with 42 touchdowns and only one interception ... Also rushed for 589 yards and 15 TDs ... Career totals feature 7,429 passing yards and 73 touchdown passes while rushing for 1,718 yards and 38 TDs ... The No. 1 prospect in Kentucky and one of the top-10 pro-style quarterbacks in the country by Rivals.com and 24/7 Sports ... Athleticism is such that ESPN rated his college position as "athlete" instead of quarterback ... Coached by Dale Mueller ... Highlands' guarterbacks coach was former UK QB Jared Lorenzen ... Also played basketball, in which he earned all-region, and track and field, competing in the high jump ... Member of the National Honor Society ... Math tutor for elementary-school students.

Personal: Born in Bellevue, Ky. ... Last name is pronounced "TOLES" ... Son of Terry and Amy Towles ... Strong arms are in Patrick's heritage as he is the grandson of Baseball Hall of Fame pitcher (and United States Senator) Jim Bunning ... Patrick's uncle, Jim Bunning Jr., played football at Indiana ... Patrick's brother, Thomas, played baseball at Transylvania ... Major is political science.

Community Cats: Participated with the Big Blue U Move-In (2012) and events with God's Pantry (2013) and Beaumont Middle School Fellowship of Christian Athletes (2013).

Patrick Says ... My nickname is: Patty Ice ... I wear uniform number 14 because: my grandfather wore it ... Other than the NFL, my dream job is: mission work ... I couldn't live without my: God ... My non-sports talent is: I'm learning the harmonica ... The coolest thing about being at UK is: representing my home state ... If I could trade places with Coach Stoops for one day, I would: get free ice cream for everyone!!! ... Something people might not know about me is: I actually have blue blood ... Were you named after anyone: my uncle.

Towles Career Statistics

| Year | G-GS | Comp. | Att. | Int. | Pct. | Yds. | TD | Long |
|--------|-------|-------|------|------|------|-------|----|------|
| 2012 | 5-0 | 19 | 40 | 1 | 47.5 | 233 | 1 | 32 |
| 2014 | 12-12 | 225 | 393 | 9 | 57.3 | 2,718 | 14 | 83 |
| Totals | 17-12 | 244 | 433 | 10 | 56.4 | 2,951 | 15 | 83 |

Towles Game-by-Game Statistics 2014

| Opponent | CompAttInt. | Yds. | TD | Long | |
|---------------|-------------|-------|----|------|--|
| UT-Martin | 20-29-0 | 377 | 1 | 79 | |
| Ohio | 17-31-0 | 170 | 1 | 33 | |
| at Florida | 24-45-3 | 369 | 3 | 60 | |
| Vanderbilt | 23-30-1 | 201 | 1 | 20 | |
| S. Carolina | 20-29-0 | 208 | 1 | 48 | |
| ULM | 16-28-0 | 216 | 3 | 83 | |
| at LSU | 19-36-0 | 146 | 0 | 33 | |
| Miss. St. | 24-43-0 | 390 | 2 | 67 | |
| at Missouri | 19-37-1 | 158 | 1 | 32 | |
| Georgia | 16-31-1 | 139 | 1 | 17 | |
| at Tennessee | 13-25-1 | 168 | 0 | 39 | |
| at Louisville | 14-29-2 | 176 | 0 | 50 | |
| Totals | 225-393-9 | 2,718 | 14 | 83 | |

JARED TUCKER

Cornerback, 5-11, 175, Fr-RS stone mountain, ga. (stephenson hs)



Put his redshirt season to good use ... Showed a lot of ability on the field while adding about 15 pounds in the weight room ... Combination of speed and agility gives him the potential to be a good cover corner.

2014 (Freshman): Redshirted.

High School: Three-star recruit by Rivals.com, Scout. com, 247Sports.com and ESPN.com ... Led his team to the second round of the playoffs his senior year, while advancing to the quarterfinals his junior season ...

Made two interceptions as a senior, along with a strong showing in kickoff and punt returns ... Great junior season with 50 tackles with five interceptions and 12 pass breakups ... Four interceptions and 17 PBU as a sophomore ... Two-year all-county pick ... Rejoined former Stephenson stars Ronnie Shields and Jabari Johnson at UK ... Coached by Ron Gartrell ... Also an outstanding track athlete at Stephenson High School, competing in the 100- and 200-meter dashes and the 4x100 relay ... Region champion in the 100 and 200 ... Relay unit advanced to the state meet ... Picked Kentucky after offers from Cincinnati, Connecticut, Florida State, Indiana, Ohio State, South Carolina, South Florida and Vanderbilt. **Personal:** Born in Chattanooga, Tenn. ... Son of Darrell Tucker and Deirdre Chambliss ... Cousin of Keionta Davis, who plays football at Chattanooga ... Currently enrolled in undergraduate studies.

Jared Says ... Other than the NFL, my dream job is: sports agent ... My favorite part of game day is: the Cat Walk ... The one thing I like most about football is: the brotherhood... My hidden talent is: singing ... What's the best advice you've ever received? Compete on and off the field. Hold nothing back.

CHARLES WALKER

Wide Receiver, 5-11, 203, So-1L LOUISVILLE, KY. (ST. XAVIER)



Accomplished a rare feat in 2014 ... Joined the team as a non-scholarship player and earned playing time as a true freshman ... Success is even more impressive when one considers that he primarily played running back in high school ... Has solid fundamentals and the athleticism needed to compete in the SEC ... Has improved his physicality by adding approximately 15 pounds in the weight room ... Contributes on special teams as well as wide receiver.

2014 (Freshman): Played in all 12 games ... Caught a four-yard pass in the win over Vanderbilt ... Made three tackles on special teams during the season. **High School:** Three-year starter at St. Xavier, a perennial power in the Kentucky 6A ranks ... Played mostly running back in high school, also a wide receiver and safety ... Honorable-mention all-state as a junior and senior ... Rushed for approximately 500 yards as a senior, missing five games because of injury ... District Player of the Year as a junior after rushing for more than 1,000 yards ... Coached by Mike Glaser and Will Wolford ... Played guard for the basketball



FOOTBALL

team and a centerfielder in baseball ... Honor student who also was a member of the student council.

Personal: Born in Louisville ... Son of David and Jane Walker ... Plans a major in finance.

Charles Says ... My favorite part of game day is opening kickoff/kick return ... The coolest thing about UK is: close to family ... The one thing I like most about football is: the brotherhood made throughout the team ... My non-sports talent is: billiards ... Something people might not know about me is: I'm good at pingpong ... Were you named after someone? my father's middle name.

Walker Career Statistics

| Year | Position | G-GS | Rec. | Yds. | Avg. | TD | Long |
|------|---------------|------|------|------|------|----|------|
| 2014 | Wide Receiver | 12-0 | 1 | 4 | 4.0 | 0 | 4 |

KOBIE WALKER

Linebacker, 6-3, 210, Fr-RS BALTIMORE, MD. (OUR LADY OF GOOD COUNSEL)



Extremely athletic linebacker ... Uses his speed to be an effective blitzer ... His quickness enables him to play well in pass coverage ... Improving his physicality in the weight room as he has added about 10 pounds since his arrival.

2014 (Freshman): Redshirted.

High School: Three-star prospect by Rivals.com, Scout. com, 247Sports.com and ESPN.com ... ESPN.com ranked

him the No. 11 player in Maryland and No. 35 safety in the nation ... 2013 Private School First-Team All-State ... Had 35 tackles as a senior, including seven for loss, two fumbles caused, a pass interception and four pass breakups ... Good junior year with 29 tackles and two interceptions ... Helped his team to a state championship his sophomore season and an 11-1 record his junior year that featured a conference title ... Was selected to play in the 2014 Offense-Defense All-American Bowl ... Coached by Bob Milloy ... Also a sprinter on the track team ... Chose Kentucky after offers from Boston College, Hawaii, Miami (Fla.), N.C. State, Oklahoma State, Old Dominion, Rutgers, Syracuse and Wisconsin.

Personal: Born in Brooklyn, N.Y. ... Son of Angela Walker and Kwaku Walker ... Currently enrolled in undergraduate studies.

Kobie Says ... My nickname is: K-Walk ... I wear uniform number 8 because: I'm swaggy ... I couldn't live without my: family ... My non-sports talent is: singing ... Other than the NFL, my dream job is: civil engineering ... What's the best advice you've ever received? Be humble.

DENZIL WARE

Defensive End/Linebacker, 6-2, 255, Fr-RS **CRESTVIEW**, FLA. (SENIOR)



Proved to be tough to block during his redshirt season ... Gave the offense fits in his work on the scout team ... Moves well for a player his size, a combination that is ideal for the hybrid outside linebacker/end positions.

2014 (Freshman): Redshirted.

High School: A four-star prospect by 247Sports.com, Scout.com and ESPN.com and a three-star recruit by Rivals.com ... Scout.com ranked him the No. 26 defensive end in the nation ... ESPN.com ranked him No. 113 in its

ESPN Top 300 list ... ESPN.com ranks him the 20th-best prospect in Florida and the 12th-best defensive end in the nation ... Class 7A third-team all-state as a senior ... Accumulated 56 tackles, 12 quarterback sacks and three caused fumbles ...

Was a first-team all-state selection as a junior and second-team all-state as a soph ... Selected to play in the 2014 Offense-Defense All-American Bowl ... Three-year starter ... Coached by Tim Hatten ... Played power forward and center on the basketball team ... Selected to the school's Minority Council ... Chose Kentucky over Alabama, Clemson, Florida, Florida State, Georgia, Georgia Tech, Ohio State, Ole Miss, Texas, USC and Vanderbilt.

Personal: Born in Enterprise, Ala. ... Son of Keena Ware ... Currently enrolled in undergraduate studies.

Denzil Says ... I wear uniform number 35 because: my cousin has the same number ... Other than the NFL, my dream job is: coach ... I couldn't live without my: mother ... My non-sports talent is: eating ... Something people might not know about me is: I watch "Orange is the New Black" ... What's the best advice you've ever received? Always keep a smile on my face.

DARIUS WEST

Safety, 6-0, 206, Fr-RS LIMA, OHIO (CENTRAL CATHOLIC)



Ready to hit the field after a redshirt season ... Already a physical player, he added about 10 pounds in the weight room ... Also very fast, his combination of speed and physicality makes him extremely explosive ... Coaches are pleased with the potential they've seen from him.

2014 (Freshman): Redshirted. High School: Four-star recruit by Rivals.com, Scout.

com, 247Sports.com and ESPN.com ... Ranked as the No. 219 overall prospect in Rivals.com Top 250 and ninth-best in the state of Ohio ... ESPN.com ranked him the eighth-best player in the state of Ohio and the 18th-best cornerback in the nation ... ESPN.com also ranks him No. 248 on the ESPN Top 300 ... Scout.com ranks him the No. 21 safety in the nation ... Played in only two games as a senior because of injury ... Had 47 tackles as a junior with five interceptions, two fumbles forced, one fumble recovery and one interception returned for a touchdown leading his team to the second round of the state tournament ... Earned all-conference honors while helping team win league championship ... As a sophomore, he had 69 tackles, one interception

77



FOOTBALL

and one fumble forced as his team went to the state semifinals ... Won the team's Sophomore Leadership Award ... Coached by Jerry Cooper ... Played forward on the basketball team ... A sprinter for the track team ... Picked Kentucky over Cincinnati, Illinois, Louisville, Michigan State, Minnesota, Penn State, Pittsburgh, Purdue, Vanderbilt, West Virginia and Wisconsin.

Personal: Born in Lima, Ohio ... Son of Yvonne Robinson and Doug West ... Doug played college football at North Dakota State ... A cousin, William White, played 11 years in the NFL with Detroit, Kansas City and Atlanta ... Currently enrolled in undergraduate studies.

Darius Says ... Other than the NFL, my dream job is: big-time coach ... My nonsports talent is: drawing ... My biggest accomplishment so far is: keeping God first ... Something people might not know about me is: I like to fish ... What's the best advice you've ever received? Stay focused.

ZACH WEST

Offensive Guard, 6-4, 305, Sr-3L LEXINGTON, KY. (LEXINGTON CHRISTIAN ACADEMY)

SEC Academic Honor Roll (2012, 2014)



Three-year starter at left guard ... Showed toughness by battling through injuries last season ... Hoping for a healthy senior season ... Has played in 32 games, starting 30 ... Good student who has completed his degree in political science and is now working toward a second major in sociology ... Two-year member of the SEC Academic Honor Roll.

2014 (Junior): Started all nine games in which he played ... Missed three games with injury but bounced back to

start the last eight games in a row ... Helped five players rush for at least 300 yards last season, first time that was accomplished at UK in 37 years. **2013 (Sophomore):** Played in 11 games with nine starts ... Helped three different UK players rush for 400-plus yards.

2012 (Redshirt Freshman): Started all 12 games at left guard ... Helped UK tailbacks average 4.9 yards per carry during the season.

2011 (Freshman): Redshirted.

High School: Projected as the No. 17 offensive guard in the nation by Scout. com ... Named to the MaxPreps/U.S. Air Force Small Schools All-America Team ... First-team all-state as a junior and senior by the *Louisville Courier-Journal*

... Tabbed to the *Lexington Herald-Leader* "Class of the Commonwealth" listing of the top-22 players in Kentucky ... District Player of the Year ... Four-year starter at Lexington Christian Academy ... Played offensive tackle his first three seasons, then center and guard his senior year ... Played multiple positions in the defensive line ... LCA won the Class A state championship his junior season with a 14-1 record ... Also first-team all-state as a junior by The Associated Press ... Team advanced to the state finals his freshman season ... LCA posted a 46-12 record during his four campaigns ... Played in the Kentucky vs. Tennessee Border Bowl ... Coached by Ray Graham and Paul Rains ... "Zach has a rare combination of tremendous size, strength and athletic ability," Graham said. "He has character, gives his best and is a leader. He's the total package." ... Also competed in the shot put and discus throw for the track and field team ... Two-year regional champion in the shot put, advancing to the state meet ... Earned the distinction of Eagle Scout ... A volunteer at Bluegrass Christian Camp ... Member of the Fellowship of Christian Athletes.

Personal: Born in Lexington ... Son of Roger and Ginger West ... Has completed a bachelor's degree in political science, now adding second major in sociology.

Community Cats: Participated in the Big Blue U Move-In (2011, '12), the God's Pantry project (2012, '13, '14) and Read Across America (2014) ... Salvation Army bellringer (2012) and volunteer at the UK Athletics Back-to-School picnic (2012) ... Participated in events at Northern Elementary School and West Jessamine Elementary School (2014).

Zach Says ... My nickname is: Big Boy ... Other than the NFL, my dream job is: federal agent ... My favorite part of game day is: the playing of My Old Kentucky Home after we win ... If I could trade places with any athlete, it would be: Sebastian Schweinsteiger ... My non-sports talent is: fishing ... If I could trade places with Coach Stoops for one day, I would: take over the seven kingdoms ... What's the best advice you've ever received? Quit your whining.

STANLEY "BOOM" WILLIAMS

Running Back, 5-9, 196, So-1L monroe, gla. (george walton academy)

- First-Team Freshman All-America as a kickoff returner by Phil Steele's College Football (2014)
- First-Team True Freshman All-America as a kickoff returner by The Sporting News (2014)



When he signed with Kentucky, Coach Mark Stoops said Williams had the ability to "change the scoreboard" and he lived up to that billing ... Led the team in rushing as a freshman while producing three touchdown runs over 50 yards ... Has outstanding speed but also can be a physical runner when needed ... Also handled kickoff returns last season.

2014 (Freshman): Led the team in rushing with 486 yards ... One of only 10 players in the nation with three

touchdown runs of at least 50 yards ... His long-distance runs helped him average 6.6 yards per carry during the season, an outstanding figure ... Had a season-high 126 yards and two touchdowns at Louisville ... Rushed for 104 yards against ULM, including a 58-yard run that was his longest of the season ... Ran for 98 yards against Georgia, highlighted by a 56-yarder ... Caught 17 passes for 162 yards, including a marvelous 25-yarder in overtime at Florida when he took a short pass on the right side and cut back all the way across the field, evading several tacklers en route to the TD ... Averaged 26.9 yards on kickoff returns, including a 75-yarder, while earning Freshman All-America honors as a KO returner.

High School: Four-star recruit by Rivals.com, 247Sports.com and ESPN.com ... Ranked as the No. 118 overall prospect in Rivals.com Top 250 and the eighth-best player in the state of Georgia ... At one point, Rivals.com ranked him the No. 1 allpurpose back in the nation ... Ranked No. 208 in ESPN.com's Top 300 ... ESPN. com rankd him the 16th-best running back in the nation and 19th-best player in the state of Georgia ... Played in the 2014 Offense-Defense All-American Bowl, rushing six times for 45 yards and a touchdown, earning Most Valuable Player honors in the process ... Rushed for 1,416 yards and 21 touchdowns as a senior ... *Atlanta Journal-Constitution* All-Metro first-team selection in 2013 ... Great junior season with 207 carries for 1,948 yards and 24 rushing touchdowns ... Four-year starter



FOOTBALL

... Burst on the scene as a freshman when he accumulated almost 500 all-purpose yards in one game ... Coached by Don Williams ... Ran the 100-meter dash for the track team ... Member of the National Honor Society ... Originally committed to Georgia before coming to Kentucky and chose the Wildcats over offers from Auburn, Clemson, Florida, Florida State, Georgia, Georgia Tech, LSU, Middle Tennessee, Mississippi State, Missouri, Notre Dame, Oregon, South Carolina, Tennessee and West Virginia.

Personal: Born in Monroe, Ga. ... Son of Stanley Sr. and Mildred Williams ... Currently enrolled in undergraduate studies.

Stanley Says ... I wear uniform number 18 because: follow the legacy of Randall Cobb and Jacob Tamme ... I couldn't live without my: phone, family, God ... The coolest thing about UK is: the people ... The one thing I like most about football is: the brotherhood ... Were you named after anyone? my dad ... My non-sports talent is: playing drums ... What's the best advice you've ever received? Do things right all the time.

Williams Career Statistics

| Year | Position | Att. | Yds. | Avg. | TD | Long | Rec. | Yds. | Avg. | TD | Long |
|------|----------|------|------|------|------|------|------|------|------|----|------|
| 2014 | RB | 74 | 486 | 6.6 | 5 | 58 | 17 | 162 | 9.5 | 1 | 25 |
| | | | | | | | | | | | |
| Year | KOR | | Yds. | | Avg. | TD | | Long | | | |
| 2014 | 19 | | 511 | | 26.9 | 0 | | 75 | | | |

Williams Game-by-Game Statistics 2014

| E014 | | | | | | |
|---------------|------|------|-----|------|------|----|
| Opponent | Att. | Yds. | TD | Rec. | Yds. | TD |
| UT-Martin | 4 | 10 | 0 | 0 | 0 | 0 |
| Ohio | 5 | 60 | 1 | 0 | 0 | 0 |
| at Florida | 2 | 2 | 0 | 2 | 36 | 1 |
| Vanderbilt | 5 | 27 | 0 | 3 | 39 | 0 |
| S. Carolina | | | DNP | | | |
| ULM | 7 | 104 | 1 | 0 | 0 | 0 |
| at LSU | 7 | 19 | 0 | 3 | 15 | 0 |
| Miss. St. | | | DNP | | | |
| at Missouri | 12 | 39 | 0 | 5 | 58 | 0 |
| Georgia | 9 | 98 | 1 | 1 | 1 | 0 |
| at Tennessee | 5 | 1 | 0 | 0 | 0 | 0 |
| at Louisville | 18 | 126 | 2 | 3 | 13 | 0 |
| Totals | 74 | 486 | 5 | 17 | 162 | 1 |

T.V. WILLIAMS

Wide Receiver, 5-10, 155, So-1L mckinney, texas (mckinney)



Scored playing time as a true freshman ... A year of experience should help him improve his contributions in the coming season ... Swift wide receiver who has been timed as fast as 4.31 seconds in the 40-yard dash ... Has shown his explosive ability with some long plays in practice ... Graduated a semester early from high school in December 2013 and enrolled in January 2014.

2014 (Freshman): Played in six games ... Caught four

passes for 64 yards ... Caught two passes for 45 yards in the win over UT Martin, including a 42-yard play.

High School: Caught 30 passes for 454 yards and five touchdowns as a senior at McKinney (Texas) HS ... Caught 45 balls for 789 yards and 10 scores as a junior ... First-team all-district as a senior, second team as a junior ... Also played running back and some wildcat quarterback in high school ... Three-year starter ... Most Valuable Player of the National Underclassman Camp ... Played in the USA vs. Canada All-Star Game in January, 2013 ... Invited to the Texas vs. the USA All-Star Game and the NUC All-Star Game ... Coached by Jeff Smith ... "T.V. is one of the most explosive players I've ever coached," Smith said. "He is so quick and so fast with a lot of big-play ability. He also understands the game, a savvy, heady player who can read coverages and adjust routes."

... Three-year letterman in track ... Best time of 10.6 seconds in the 100-meter dash ... Also competed in the 4x100- and 4x200-meter relays ... Honor-roll student ... Chose Kentucky over Houston, Oregon State, Nebraska and Iowa. **Personal:** Born in Bakersfield, Calif. Son of A.C. and Santa Williams ... Comes from an athletic family ... A.C. played college baseball at Southern University ... A cousin of Homer Bush, who played major-league baseball for the New York Yankees, Toronto Blue Jays and Florida Marlins ... Plans a major in management.

T.V. Says ... If I could witness any event, past, present or future, it would be: the Civil War ... My favorite part of game day is: warmups ... The coolest thing about being at UK is: school pride ... My non-sports talent is: singing ... The one thing I like most about football is: scoring.

Williams Career Statistics

| Year | Position | G-GS | Rec. | Yds. | Avg. | TD | Long |
|------|---------------|------|------|------|------|----|------|
| 2014 | Wide Receiver | 6-0 | 4 | 64 | 16.0 | 0 | 42 |

ZANE WILLIAMS

Defensive Tackle, 6-4, 285, Jr-Sq LEXINGTON, KY. (DUNBAR)

SEC Academic Honor Roll (2013, 2014)



Joined the team in 2012 and has three years of practice experience ... Has the size to be a defensive lineman in the SEC and continues to build the strength necessary for the position ... Good student who has earned a place on the SEC Academic Honor Roll the last two years.

2014 (Sophomore): Continued to work with the team.2013 (Redshirt Freshman): Practiced with the team.2012 (Freshman): Redshirted.

High School: Named academic all-state all four years at Paul Laurence Dunbar ... Three-year starter for Coach Derrick Thomas ... Career-best game came against Tates Creek where he recorded six tackles and three guarterback sacks

... Senior year stats featured 55 tackles and 10 quarterback sacks ... Played primarily defensive tackle and defensive end for the Bulldogs.

Personal: Born in Lexington, Ky. ... Son of Brian and Kelly Williams ... Father played baseball for the Wildcats ... Major is kinesiology.

Community Cats: Assisted with Big Blue U Move-In, helping students move into their dorms (2012).

Zane Says ... My nickname is: Zulu ... Other than the NFL, my dream job is: own a Fortune 500 company ... I couldn't live without my: family ... My non-sports talent is: playing piano ... What's the best advice you've received? Yesterday is history, tomorrow is a mystery, today is the day to determine the legacy.



FOOTBALL

2015 NEWCOMER BIOGRAPHIES

Note: Six newcomers, George Asafo-Adjei, C.J. Conrad, Kengera Daniel, Greg Hart, Jordan Jones and Courtney Love, enrolled in January and are in the returning players section.

JOSH ALLEN

Linebacker, 6-5, 210, Fr-HS **MONTCLAIR**, N.J. (MONTCLAIR)

High School: Explosive prospect led the state of New Jersey in quarterback sacks ... First-team all-state as a senior by MSGvarsity.com ... A high school defensive end, his athleticism enables him to play linebacker or end in the collegiate ranks ... An all-around athlete, playing wide receiver as well ... Has been timed at 4.6 seconds in the 40-yard dash ... Had 23 receptions for 500 yards and five touchdowns his senior season at Montclair, including an 80-yard grab

... As a defensive end, he had 75 total tackles with 21 tackles for loss plus 22.5 sacks ... Also had six passes defended and one fumble recovery ... Coached by John Fiore ... Helped Montclair claim its third-straight North Jersey Section 1, Group 5 Championship in 2014 ... Named All-Super Essex Conference first-team defense in 2014 ... Played first three years of high school in Alabama before moving back to his hometown his senior season ... Was first-team all-state wide receiver for Abbeville (Ala.) High School as a junior ... Chose Kentucky over Buffalo and Monmouth.

Personal: Born in Cumberland County, Va. ... Son of Kim Allen and Robert Allen ... Josh's sister, Myisha Hines-Allen, plays basketball at Louisville ... Another sister, LaTorri Hines-Allen, played basketball at Virginia Tech ... An uncle, Gregory Hines, played college basketball at Hampton and went on to a 12-year professional career ... Considering a major in communications.

DERRICK BAITY JR.

Defensive Back, 6-3, 180, Fr-HS TAMPA, FLA. (H.B. PLANT)

High School: First-team all-state as a senior ... Three-star prospect by ESPN. com, which ranks him as one of the top 200 players in the talent-rich state of Florida and 83rd-best cornerback in the nation ... ESPN.com scouting reports says he "Is a solid run support player. Recognizes run and will set the edge. Is not a vicious tackler but gets the job done. Baity is of very good height for a corner. Sees the game well. Is quick to react to the run and will easily stay in his back pedal when it is pass. Knows how to key through the line into the QB. Baity is a good prospect because of his physical tools" ... Florida High School Athletic Association 8A All-State First-Team Defense ... Had 66 tackles his senior season with three tackles for loss, six interceptions (three returned for touchdowns) and three fumbles recovered ... Had three interceptions, returning one for a TD, as a junior with one fumble recovery and 40 tackles ... All-around athlete that also played wide receiver and had success his senior season with 33 receptions for 730 vards and 12 touchdowns, including a season-best 77-yard reception ... Three-year letterman and two-year starter ... Helped lead his team to a 12-2 record his junior year, advancing deep into the state playoffs ... Coached by Robert Weiner ... Member of the school's Student Advisory Council and English Honor Society ... Served in the school's mentor program ... Chose Kentucky after offers from Indiana, Iowa State, Louisville, Minnesota, South Florida, Syracuse, UCF and Wisconsin.

Personal: Name pronounced same as "Batey" ... Born in Tampa ... Son of Tasha Moore and Derrick Baity Sr. ... A cousin of former Kentucky quarterback Shane Boyd ... Considering a major in psychology.

KEI BECKHAM

Defensive Back, 5-11, 170, Fr-HS **TROTWOOD**, OHIO (TROTWOOD-MADISON)



High School: First-team all-state player had nine interceptions as a senior, returning five for touchdowns ... A three-star prospect by all four major recruiting services ... Rivals.com lists him as the 20th-best player in the state of Ohio and the 44th best cornerback in the nation ... Scout.com lists Beckham as the fourth-best safety in the state of Ohio and 81st-best safety in the nation ... ESPN.com's scouting report of Beckham says he "Plays with acceptable strength as he can body position

himself vs. WRs. Speed is good as he will close on a receiver quickly. He is athletic enough to be an early contributor" ... Added 34 tackles in 2014 with three fumbles forced and two fumbles recovered ... Strong senior season led him to Southwest Ohio Division III Defensive Player of the Year honors and was a first team all-state selection ... Justin Rowland from Rivals.com said this about Beckham in a scouting report, "Big players make big plays, and the difference between a great corner and a good one is sometimes the difference between an interception and a pass breakup. When Beckham had the opportunity to make a big play he made the best play that could be made, so he rose to the occasion"

... Selected as a Fox 45 Top 22, which picks the best 22 seniors prior to the start of the season ... Had eight interceptions his junior year with a pick six, 32 tackles and four fumble recoveries ... Four-year letterman and three-year starter ... Helped his team to state title his freshman season ... Honor-roll student ...

Picked Kentucky after offers from Cincinnati, Illinois, Indiana, Minnesota, Purdue and others ... Name is pronounced "key."

Personal: Born in Dayton, Ohio ... Son of David White and Natasha White ... Considering a major in communications.

Kei Says ... If I could trade places with any athlete, it would be: LeBron James ... Other than the NFL, my dream job is: sports broadcaster or journalist ... I couldn't live without my: brothers and cell phone ... My favorite part of game day is: listening to music before the game ... My biggest accomplishment so far is: winning a state championship in high school.

ALVONTE BELL

Defensive End, 6-5, 260, Jr-JC miramar, fla. (everglades/pearl river community college)

Junior College: Played two years at Pearl River Community College ... Had 16 tackles as a sophomore with two sacks, 1.5 tackles for loss and one fumble forced ... Had 12 tackles his first season in juco, adding two sacks and one



FOOTBALL

tackle for loss \dots Teammate of current Wildcat Courtney Miggins \dots Coached by William Jones.

High School: Explosive defensive end at Everglades High School in Miramar, Fla., where he was coached by Rodney Rumph ... The nation's No. 24 weakside defensive end by Rivals.com ... The No. 34 overall defensive end according to Scout.com ... "Bell is a raw athlete with speed, length, and quickness that attracts attention his way. He has long arms to get into passing lanes, he can move well in space, and he really pursues the ball well," according to Scout analyst Chad Simmons ... Was timed at 4.88 in the 40 with a 27-inch vertical ... Made 40 tackles as a junior, with his 18 total tackles for loss including 11 quarterback sacks ... Received all-state honors as a junior ... Helped led the team to the Florida Class 6A regional quarterfinals his freshman and sophomore seasons ... Missed much of his senior season because of injury ... Began high school career as a basketball star before making the move to football ... Also participated on the track and field team, competing in the 100-meter dash, 4x100-meter relay, shot put and discus throw.

Personal: Name is pronounced "al-VON-tay" ... Born at Edwards Air Force Base, California ... Son of Okima Bryant ... Major is undeclared.

ELI BROWN

Linebacker, 6-2, 208, Fr-HS BOWLING GREEN, KY. (WARREN EAST)



High School: Four-star recruit by all four major recruiting services ... Scout.com ranks him the No. 1 outside linebacker in the state of Kentucky and the second-best overall prospect in the state ... ESPN.com ranks Brown the 15th-best outside linebacker in the nation and No. 244 in the ESPN Top 300 ... ESPN.com's scouting report says, "Brown is an athletic linebacker prospect with a lot of natural ability and upside. He can run, close and hit at an upper-tier level. May not be an immediate

impact guy, but his upside is very high" ... Picked for the U.S. Army All-American Bowl, arguably the most prestigious high school football all-star game ... Had a great senior season with 50 tackles, adding 10 tackles for loss, an interception, two pass breakups and one fumble recovery ... Also had 50 tackles his junior season with two tackles for loss, two interceptions and a fumble forced ... Solid running back for his high school team, rushing 83 times for 687 yards and 11 touchdowns in 2014 and 132 times for 1,186 yards and 15 touchdowns his junior season ... Caught 14 passes his junior and season seasons combined for 192 yards ... Named to The Courier-Journal's 2014 All-State Football Team ... A 2014 Herald-Leader Class of the Commonwealth honoree ... 2014 Associated Press All-State first-team selection ... Helped his team to the state playoffs all four years of high school, including the state semifinals his sophomore season

... Coached by Steve Long ... Also played basketball four years in high school ... Chose Kentucky over Ohio State, Ole Miss, Penn State, Louisville, WKU and Vanderbilt.

Personal: Born in Florida ... Son of Eric and Sara Brown ... Major is undeclared.

Eli Says ... Other than the NFL, my dream job is: FBI ... If I could trade places with any athlete, it would be: King James ... My favorite part of game is: when the fans get hyped ... The coolest thing about being at UK is: close to home ... My biggest accomplishment so far is: U.S. Army All-American Game.

THERRELL GOSIER

Wide Receiver, 6-6, 210, Fr-HS **POMPANO BEACH**, FLA. (BLANCHE ELY)

High School: Three-star wide receiver by ESPN.com who is one of the top 200 players in the talent-rich state of Florida and the 165th-best wide receiver in the nation ... ESPN.com's scouting report says he, "possesses outstanding overall measurables. Long arms and legs. Possesses a wide catch radius on a frame that is capable of carrying more bulk. Is a galloping strider that builds to top end speed. Is a big, rangy athlete" ... Scout.com ranks him the 16th-best wide receiver in the state of Florida and 75th-best wide receiver in the 2015 class ... Fine athlete also is a star for his high school basketball team ... No. 33 in The Sun Sentinel's Top 50 seniors ... Named on watch list for The Opening 2014 ... Chose Kentucky over offers from Clemson, Marshall, Miami (Fla.), Nebraska, South Florida, Syracuse and West Virginia ... Name pronounced "ther-RELL go-SEER."

JABARI GREENWOOD

Wide Receiver, 6-3, 195, Fr-HS **washington d.c.** (**gonzaga**)



High School: A three-star wide receiver prospect with great size ... Scout.com ranks him the top wide receiver in the Washington, D.C. area and the No. 7 overall player in the area ... Rivals.com ranks him the fourth-best player in the D.C. area and the 51st-best wide receiver in the nation ... ESPN.com's scouting report says, "He is tall and long with some functional strength and brings physicality to the game. There's a lot to like about Greenwood. He makes plays when the ball comes

his way" ... Led high school in receiving each of his final three seasons ... Had 50 receptions his senior year for 754 yards and nine touchdowns ... Named All-Washington Catholic Athletic Conference second team as a senior ... A 2015 U.S. Army All-American Bowl nominee ... Was named the team's Outstanding Offense Player of the Week in a 49-21 victory over Bishop O'Connell ... Had 30 catches for 487 yards and four touchdowns his junior season and 31 catches for 437 yards and four touchdowns his sophomore season ... Earned second-team All-WCAC honors as a junior and third-team honors as a sophomore ... Four-year letterman, three-year starter ... Also played strong safety in addition to wide receiver ... Coached by Aaron Brady ... Three-year letterman in basketball, helping lead his team to a conference championship ... Picked Kentucky over Michigan State, Virginia Tech, Iowa, Maryland, Pittsburgh and others. **Personal:** Born in Washington, D.C. ... Son of Kim and Ronald Greenwood ... Major is undecided.

Jabari Says ... I wear uniform number 9 because: that's the number I wore in eighth grade when I started playing wideout ... Other than the NFL, my dream job is: real estate ... I couldn't live without my: brothers ... The coolest thing about being at UK is: the fans/spirit ... The best advice I've ever received is: be your own man.





WILL JACKSON

Defensive Back, 6-3, 200, Fr-HS washington d.c. (st. john's college high)

High School: Combination athlete in high school, playing cornerback and wide receiver ... 247Sports.com lists him as an athlete and ranks him the 16th-best prospect in Washington D.C. ... Named first-team Washington Catholic Athletic Conference as a defensive back in 2014 ... Had three interceptions and six pass breakups ... Had 30 catches for 500 yards as a sophomore ... Three-year starter ... Coached by Joseph Patterson ... Member of the track and field team for two years, competing in the 200- and 400-meter dashes and the long jump ... Honor-roll student ... Chose Kentucky over offers from Western Michigan, Connecticut, Nevada, North Carolina State, Old Dominion and Toledo. **Personal:** Born in Washington, D.C. ... Son of Venetia Holman ... Will's sister, Danielle, was a swimmer at North Carolina A&T ... Major is undeclared.

MARCELYS JONES

Offensive Lineman, 6-4, 315, So-Tr cleveland, ohio (glenville/ohio state)



Freshman (2014): Played in two games for Ohio State as a true freshman, wins over Kent State and Illinois ... Ohio State went on to win the national championship ... Originally enrolled at OSU in January 2014 ... Transferred to Kentucky in summer 2015.

High School: Named first-team Associated Press Division II all-state as a senior ... Rated among the top 50 offensive tackles by both Scout (No. 39) and ESPN (No. 49) and he was listed as the No. 13 guard by 247Sports and the No. 17 guard nationally by Rivals ... Was

selected to play in the U.S. Army All-American Bowl ... Was the foundation of the offensive line in Glenville's 13-2 campaign that included a berth in the state championship game ... Also played end and tackle on defense ... Three-year letterman and three-year starter ... Coached by Ted Ginn.

Personal: Born in Cleveland ... Grandson of Rosietta Jones Harry ... Comes from a football family ... A cousin, John Hicks, played at Ohio State and for the New York Giants ... A cousin, Aundrey Walker, played at Southern California and is now with the Miami Dolphins ... Another cousin, Donovan Munger, currently plays for Ohio State ... Marcelys plans a major in sociology.

SIHIEM KING

Running Back, 5-9, 172, Fr-HS COLQUITT, GA. (COLQUITT COUNTY)



High School: Swift running back was the Georgia Offensive Player of the Year as selected by the Georgia Sports Writers Association ... A three-star prospect by Rivals.com and ESPN.com ... ESPN.com's scouting report says, "(King) is an elusive threat at the RB position with quickness and speed. Goes from 0-to-60 in a hurry. Quick to get into second level and utilize his bigplay speed. Displays powerful balance slipping arm tackles. King is a speedy all-purpose back with hybrid slot/RB skill set that could be ultra-productive in a spread offense. Best asset is his versatility and ability to motion out in the slot and produce in the passing game" ... Impressive senior stats featured 279 rushes for 2,090 yards in 15 games, scoring 37 TDs and totaling 11 100-yard rushing performances ... Averaged 139.3 yards per game while leading Colquitt HS to a 15-0 record and the Class AAAAAA state championship ... Rushed for 1,439 yards and 17 touchdowns as a junior ... Three-year career stats feature 601 carries for 3,781 yards and 55 TDs ... Has an ability to be a threat in the passing game, totaling 94 catches for 796 yards and four TDs ... Played on defense as a freshman ... Coached by Rush Propst ... Three-year letterman in basketball and track ... Chose Kentucky over West Virginia, Wake Forest, Washington State and Middle Tennessee.

Personal: Name pronounced "sah-HEEM" ... Born in Moultrie, Ga. ... Son of Ann King and Ronald Bell ... Plans a major in business.

Sihiem Says ... My nickname is: Sifi ... I wear uniform number 22 because: it's a family tradition ... My favorite part of game day is: that nervous feeling ... The coolest thing about UK is: everything ... My biggest accomplishment so far is: winning the state championship ... The best advice I've ever received is: don't settle for less.

LEVON LIVINGSTON

Offensive Lineman, 6-7, 250, Fr-HS WASHINGTON D.C. (BALLOU)

High School: Three-star offensive line prospect by all four major recruiting services that played some defensive end as well ... Scout.com ranks him the No. 1 offensive tackle in the Washington D.C. area ... ESPN.com scouting report says, "flashes good pull/trap ability and if can maintain mobility as he add size, can possess good range as run blocker" ... A 2015 U.S. Army All-American Bowl nominee ... Had a great junior season with 19.5 sacks on defense and helped the Ballou offense rush for over 1,300 yards and advance to the state playoffs ... Second-team All-Metropolitan Area as a junior and senior ... Invited to compete in the U.S. Army National Combine in San Antonio in January 2014 ... Coached by Jason Lane ... Also played basketball, soccer and baseball ... Honor-roll student ... Member of the Chess Club ... Picked Kentucky over offers from Charlotte, North Carolina State and West Virginia ... Name pronounced "luh-VON."

Personal: Born in Washington, D.C. ... Son of Steve Washington and LaVester Livingston ... Levon's brother, Anthony, played college basketball at Arkansas State ... A cousin, Leonard Livingston, played college basketball at Miami (Ohio) ... Major is undecided.

COURTNEY MIGGINS

Defensive Tackle, 6-5, 285, Jr-JC LITHONIA, GA. (MILLER GROVE/PEARL RIVER COM-MUNITY COLLEGE)

Junior College: Had nine tackles his freshman season at Pearl River and four tackles as a sophomore with two pass breakups ... Among juco players, 247Sports.com ranks him 44th overall and the eight-best defensive tackle ... Was a teammate of current Wildcat Alvonte Bell ... Coached by William Jones ... Chose Kentucky over N.C. State and Mississippi State.



FOOTBALL

High School: Was a three-star recruit by ESPN.com before going to junior college ... First team all-region selection as a senior at Miller Grove High, playing for coach Damien Wimes ... Had 36 tackles with four sacks and 13 TFL as a senior ... Registered 40 tackles with eight quarterback sacks and 10 TFL as a junior to earn a spot in the RisingSeniors.com Junior Bowl ... Originally signed with UL Lafayette out of high school.

Personal: Born in Brooklyn, N.Y. ... Son of Veronike Simon ... Major is undeclared.

JAVON PROVITT

Defensive Tackle, 6-3, 305, Fr-HS WARREN, OHIO (WARREN G. HARDING)

High School: A three-star defensive line prospect by Rivals.com, Scout.com, 247Sports.com and ESPN.com ... ESPN.com ranks him the 37th-best prospect in the state of Ohio and the 61st-best defensive tackle in the nation ... ESPN. com scouting report says, "Provitt possesses very good size at this stage with a build that can support additional good mass with time in a college weight program and allow him to play comfortable in the 300-pound range. Displays very good playing strength. Flashes a good initial burst." ... Three-year starter, playing offensive tackle in addition to his defensive work ... Helped team to conference championship his soph season ... Named to the 2014 Ohio High School Football Players Watch List ... Coached by Steve Arnold ... Also a member of the basketball and track and field teams ... Participated in the throwing events in track and field ... Picked Kentucky over Cincinnati, Purdue and Toledo. **Personal:** Name is pronounced "jah-VON PRO-vit" ... Born in Warren, Ohio ... Son of Angela McCollough ... Plans a major in communications.

TAVIN RICHARDSON

Wide Receiver, 6-3, 218, Fr-HS GREER, S.C. (BYRNES)



High School: Three-star recruit ... ESPN.com ranks him the 12th-best player in the state of South Carolina and 72nd-best wide receiver in the 2015 class ... ESPN. com scouting report says he, "possesses height, length and bulk. Is athletics and rangy with good overall flexibility and body control given his size. Possesses really good, strong hands. Secures the football with purpose. Can contort his body and adjust to poorly thrown balls. Catches the ball with his hands extended away from

his frame, but will cradle and use his frame to secure the ball in traffic if necessary" ... Rivals.com ranks him the ninth-best player in South Carolina and 20th-best tight end in the 2015 class ... Played in the prestigious Shrine Bowl of the Carolinas ... Had 43 receptions his senior season for 457 yards and five touchdowns ... Had 21 kickoff returns for 457 yards his senior season ... Strong junior season with 63 receptions for 836 yards and eight touchdowns ... Had 600 receiving yards as a sophomore with four touchdowns ... No. 17 on High School Sports Report Top 100 Rising Senior List ... All-Region II-4A selection ... Named second-team all-area ... Was named to the High School Sports Report All-Rookie Team in 2012 ... Four-year starter ... Coached by Brian Lane ... Played five years for the varsity basketball team, earning all-conference honors three years ... Chose Kentucky over offers from Central Florida, Arkansas, Florida, Louisville, Miami (Fla.), Mississippi State and Ole Miss.

Personal: Name pronounced "TAY-vin" ... Born in Greer, S.C. ... Son of Latis Richardson and Kelvin Richardson ... Considering a major in sports management.

Tavin Says ... I wear uniform number 11 because: my dad wore that number ... Other than the NFL, my dream job is: coaching ... I couldn't live without my: parents ... My favorite part of game day is: walking down the tunnel ... The coolest thing about being at UK is: the fan base ... Something people might not know about me is: I like singing.

LOGAN STENBERG

Offensive Lineman, 6-6, 330, Fr-HS **madison, ala.** (James Clemens)



High School: A three-star offensive line prospect by all four major recruiting services ... Scout.com ranks him the second-best offensive tackle in the state of Alabama ... ESPN.com lists Stenberg as the 42nd-best prospect in the state of Alabama and the 134th-best offensive tackle in the nation ... ESPN.com's scouting report says, "massive o-line prospect with very good height and a lot of bulk packed on his frame. Displays very good playing strength. Has size and strength to engulf and maul

defenders at times and will try to deliver a blow and as well as finish at times" ... Behind his strong blocking his high school team rushed for nearly 2,000 yards last season while totaling over 3,300 yards of total offense ... Named second-team all-state in 2014 by Alabama Sports Writers Association ... Cleared the way for his running back to rush for over 1,300 yards in 2014 and earn first-team all-state honors by the Alabama Sports Writers Association ... Totaled 34 pancake blocks for the season ... Had two quarterback sacks and forced two fumbles on defense ... Played in the Alabama-Mississippi All-Star Game in 2014 and impressed there ... Four-year starter ... Coached by Wade Waldrop ... Chose Kentucky over offers from Southern Miss and Troy.

Personal: Born in Madison, Ala. ... Son of Kimberly Stenberg and David Stenberg ... Plans a major in business management.

Logan Says ... If I could trade places with any athlete, it would be: Rob Gronkowski ... Other than the NFL, my dream job is: CEO of a major organization ... The coolest thing about being at UK is: the coaches and staff ... My favorite part of game day is: the fans getting hyped.

CALVIN TAYLOR JR.

Offensive Lineman, 6-9, 295, Fr-HS **AUGUSTA, GA.** (**AUGUSTA CHRISTIAN**)



High School: Huge offensive line prospect ... Threeyear starter at Augusta (Ga.) Christian High School ... Played defensive end and left tackle on offense ... Named to the All-Central Savannah River Area team as a senior ... Senior year defensive stats featured 46 tackles, seven tackles for loss, two quarterback sacks and one fumble recovery ... Helped his team to a state championship his sophomore season ... Coached by Keith Walton ... Four-year letterman in basketball ...



FOOTBALL

Team won state championship his junior year ... All-state and all-region in basketball ... Member of the Spanish Club and Quiz Bowl team.

Personal: Born in Orangeburg, S.C. ... Son of Deborah Nickens and Calvin Taylor Sr. ... Plans a major in business administration.

Calvin Says ... My favorite homecooked meal is: anything my mom cooks ... Other than the NFL, my dream job is: owner of a sports complex ... The one thing I like most about football is: it gives you a chance to step outside your comfort zone ... If I could trade places with Coach Stoops for one day, I would: let me catch a TD ... The best advice I've ever received is: surround yourself with positive people.

MARCUS WALKER

Defensive Back, 6-1, 185, Fr-HS LAKE WALES, FLA. (LAKE WALES)



High School: A four-star recruit by ESPN.com that ranks him the 214th-best prospect in their Top 300 ... ESPN.com ranks him the 39th-best player in the talent-rich state of Florida and the 15th-best safety in the class of 2015 ... ESPN.com scouting report says, "Tall, athletic safety with very good height, length and a strong build. Plays with great functional strength and should continue to fill out well and develop. Runs well; closes fast and displays very good range. Speed and move-

ments are somewhat straight-line but faster than his testing times indicate. Has good play speed" ... Rivals.com Justin Rowland says, "Explosive, ball hawk, physical. Describe him however you want. Walker can play. From an athletic and skills standpoint Walker is one of the best safeties Kentucky has had in the modern era. He's the definition of Florida speed," ... A Bright House Sports Network Top 20 football player in the Tampa Bay area at No. 17 ... Missed some of his senior season with an injury but returned and helped Lake Wales to the regional quarterfinals ... Had six interceptions his junior and sophomore seasons ... Saw a lot of time as a kick returner and did well with nearly 600 all-purpose yards his junior season ... Named second-team all-state by Herald-Tribune ... Four-year starter who saw time at wide receiver in addition to free safety ... Coached by Tavaris Johnson ... Played basketball four years ... Competed in the 200-meter dash for the track and field team ... Studied in the international baccalaureate program ... Member of the principal's council ... Picked Kentucky after offers from Tennessee, Arkansas, Michigan State, Florida, Ole Miss, UCLA, Mississippi State and many others.

Personal: Born in Winter Haven, Fla. ... Son of Marcus Walker Sr. and Lashelia Nelson ... Plans a major in kinesiology.

Marcus Says ... I wear uniform number 4 because: I've been wearing it since little league and the best wear 4 ... Other than the NFL, my dream job is: physical trainer or college coach ... My biggest accomplishment so far is: making it out and being the first college athlete in my family ... Something you might not know about me is: I'm competitive and I'm a hard worker. You can always count on me.

CHRIS WESTRY

Defensive Back, 6-4, 185, Fr-HS **ORANGE PARK, FLA.** (OAKLEAF)



High School: – Three-star recruit by Rivals.com, Scout. com, 247Sports.com and ESPN.com ... Evaluated as a safety in high school, he also could play cornerback in college ... Scout.com ranks him the 17th-best safety in the state of Florida ... ESPN.com's scouting report says, "Westry has very good size for a DB. He is what the power conference schools look for in a DB. Long in body and arms. Plays with good strength as he continually defeats stack blocks to make the tackle. His top end

speed is very good. Westry is the kind of player the big time power conference schools like" ... Had 34 total tackles his senior season with one interception and 12 passes defended ... Blocked two field goals his senior season ... Named


Times-Union's 2014 All-First Coast honorable mention ... A Super 24 selection ... Three-year starter in the defensive backfield ... Helped team to the district championship as a senior ... Coached by Derek Chipoletti ... Two-year member of the track team ... Picked Kentucky over offers from Auburn, Florida, South Florida, UCF, FIU, Ohio and Charlotte.

Personal: Born in Orange Park, Fla. ... Son of Tera Horne and Samuel Westry ... Major is undeclared.

Chris Says ... If I could trade places with any athlete, it would be: Usain Bolt or Floyd Mayweather ... Other than the NFL, my dream job is: physical trainer ... The coolest thing about being at UK is: the Big Blue Nation ... The one thing I like most about football is: the vibe and the relationship you can make with the guys ... My favorite part of game day is: kickoff.

MASON WOLFE

Offensive Lineman, 6-6, 325, Fr-HS HENDERSON, KY., (HENDERSON COUNTY)



High School: A three-star prospect by Rivals.com, Scout.com, 247sports.com and ESPN.com ... Helped his team to the state playoffs all four years of high school, including the quarterfinals his freshman season ... Scout. com ranks him the No. 1 offensive tackle in the state of Kentucky and sixth-best overall player in the state ... Rivals.com ranks him the fifth-best player in the state ... ESPN.com report on Wolfe says, "good height and bulk at this stage with room to rework body comp some and

still add good mass to frame" ... His blocking helped Henderson County rush for 1,592 yards his senior season with 23 rushing touchdowns ... Helped the Colonels rush for 1,863 yards his junior season and 26 rushing touchdowns ... Named first-team all-state by The Associated Press and Louisville Courier-Journal in 2014 ... A 2014 Herald-Leader Class of the Commonwealth honoree ... Three-year starter in the offensive and defensive lines ... Coached by Tony Lewis ... Picked Kentucky over California, Louisville, Missouri and Purdue. **Personal:** Born in Evansville, Ind. ... Son of Ron and Julie Wolfe ... Major is undecided.

Mason Says ... I couldn't life without my: family ... My favorite part of gameday is: game time ... The one thing I like most about football is: being part of a team ... The best advice I've ever received is: fight through adversity.

FOOTBLL

Bud Dupree heads for the endzone with his game-winning touchdown interception return against South Carolina.

KENTUCK

SEASON BEASON IN REVIEW





2014 GAME RECAPS

KENTUCKY 59, UT MARTIN 14

AUG. 30, 2014 • LEXINGTON, KY.



Bravlon Heard's first-half touchdown runs of 73 and 43 vards spurred Kentucky to a season-opening, 59-14 rout of Tennessee-Martin.

Quarterback Patrick Towles added a TD passing and running in his first career start for Kentucky, which outgained the Skyhawks 656-398. The Wildcats' sophomore threw for 377 yards and accounted for 407 yards total offense. Kentucky's tailbacks set the tone by flying through huge holes and scoring virtually untouched, especially Heard, the junior transfer whose TDs were his only carries of the day. The scores propelled Kentucky to a 35-0 halftime lead and the Wildcats never looked back.

True freshman Mikel Horton also scored twice and sophomore Jojo Kemp added a TD run for Kentucky. Linebacker Khalid Henderson returned a

third-quarter fumble 89 yards for a score. UT Martin spoiled Kentucky's bid for its first shutout since September 2009 as Najee Ray and Caylo Weathers scored fourth-quarter TDs on 1-yard run and 15-yard reception,

Ray and Caylo Wearlet's scored router quarter tipe on a year and the second score respectively. By then the Wildcats had already overwhelmed the Skyhawks on both sides of the ball. The Wildcats' 656 yards were their fourth-highest total in a game. Besides the lopsided yardage margin, the UK defense claimed five turnovers, two interceptions and three fumble recoveries. Safety A.J. Stamps, a junior-college transfer in his first UK contest, made a spectacular one-handed interception and a tackle for loss. Stamps and the domain with eight tackles each Henderson shared game-high honors with eight tackles each.

Towles was great in his first career start, completing 20 of 29 attempts without an intercep-tion and the backfield rushed for 234 yards and ended up showing the scheme's big-play poten-tial. Heard demonstrated that on both TDs, blazing through big holes on consecutive drives to put Kentucky up 21-0 after Kemp started the scoring with a two-yard rush. True freshman Blake Bone and Horton added touchdowns before halftime to give the Videote 27 Ole The Without diduct big the started the score and the backfilled to give the

Wildcats a 35-0 lead. The Wildcats didn't let off the gas coming out of the locker room as UK forced a fumble on the opening kickoff and Towles rushed in from 23 yards out three plays later to put UK up 42-0.

Freshman kicker Austin MacGinnis nailed a 20-yard field goal later in the third quarter before Henderson's fumble return for a touchdown gave UK a 52-0 lead.

11

SCORING SUMMARY

| UT Martin | 0 | 0 | 0 | 14 | - | 14 | |
|---|--|--|--|---|--|--|--|
| Kentucky | 14 | 21 | 17 | 7 | - | 59 | |
| UK – Hortor UK – Towles UK – MacGi UK – Hende UTM – Ray | 73 run (N 43 run (N 29 pass f 1 18 run (5 23 run (5 23 run (7 rson 89 f 1 run (Rea | MacGinr MacGinr from Tov (MacGin (MacGin G 6: fumble i dditt kick | nis kick) nis kick) wles (Ma unis kick) nnis kick 10 3rd qi return (M k) 12:0 | 1:44 13:10 cGinnis) 0:54) 12:0 tr. lacGinn 17 4th qt | 1st qtr 0 2nd c s kick) 4 2nd q 02 3rd nis kick r. | ıtr. 8:10 2nd (ıtr. qtr.) 1:13 3rd | |
| LITM _ Weat | | | | | | 5.49 Ath atr | |

Λ

11

UK – Horton 14 run (MacGinnis kick) ... 4:13 4th qtr.

| TEAM STATISTICS | UK | UTM |
|--------------------|---------|---------|
| First Downs | 25 | 24 |
| | | |
| Rush Att./Net Rush | 47/183 | 28/234 |
| Passing C/A/I | 23/34/2 | 22/33/0 |
| Offensive Plays | 81 | 61 |
| Total Offense | 398 | 656 |
| Fumbles/Lost | 3/3 | 0/0 |
| Penalties/Yards | 7/51 | 6/59 |
| Punts/Average | 5/41.2 | 1/46.0 |
| Third-Down Conv. | 4 of 14 | 8 of 14 |
| Time of Possession | 36:18 | 23:42 |

INDIVIDUAL STATISTICS

Rushing (ATT-YARD-TD)

UTM – Toure 17-81, Garland 7-38, Duckworth 7-27, Ray 6-21-1, Fair 5-18, Favre 2-(-1), Neal 3-(-1) UK – Heard 2-116-2, Horton 7-45-2, Kemp 8-31-1, Towles 3-30-1, Williams 4-10, Clemons 2-5

Passing (COMP-ATT-INT-YARDS-TD) UTM – Neal 18-25-0-173-1, Favre 5-9-2-42-0

UK - Towles 20-29-0-377-1, Phillips 2-4-0-45-0

Receiving (REC-YARDS-TD) UTM – Tanner 4-61, Jordan 4-59, Fair 3-10, Weathers 2-23-1, Kerrick 2-8, Wright 1-18, Toure 1-12, Stewart 1-11, Axline 1-9, Ratliff 1-9, Garland 1-(-1), Ray 1-(-2), Patrick 1-(-2)

WK – Timmons 3-75, Borden 3-32, Baker 3-29, Johnson 3-25, Bone 2-65-1, T.V. Williams 2-45, Blue 2-42, Shields 2-18, D. Robinson 1-79, Herrick 1-12

Tackles

UTM - Fears-Perez 7, Carlton 5, Bell 5, Landry 5, Barnett 5, Clemons 5 **UK** – Henderson 8, Stamps 8, Harmon 6, Forrest 6, Flannigan 6

KENTUCKY 20, OHIO 3 2

SEPT. 6, 2014 • LEXINGTON, KY.



Kentucky quarterback Patrick Towles threw for 170 yards and rushed for 59 more to lead the Wildcats to a 20-3 win over Ohio on Saturday at Commonwealth Stadium.

Towles completed 17-of-31 passes and one touchdown and led the Wildcats to their first 2-0 start since 2011. He got the Wildcats off to a fast start with touchdown drives on the first two possessions, including an 8-yard touchdown tonses for the inst two possessions, including an 8-yard touchdown torse to freshman wide receiver Dorian Baker, followed by a 53-yard scoring burst by freshman run-ning back Stanley "Boom" Williams. Williams, Jojo Kemp, Josh Clemons and Mikel Horton split time in the backfield in the absence of starter Braylon Heard, who missed the some because of a correlated antike.

the game because of a sprained ankle. Williams led the Wildcats with 60 yards rushing on five carries, including the 53-yard TD. Towles and the backs combined to rush for 232 yards, UK's second-consecutive game over the 200-yard rushing mark.

Ing mark. Towles had six rushes of 10 yards or more on 22 attempts, including a 16-yard jaunt in the second quarter. Towles made successful completions to four different receivers, with sophomore receiver Ryan Timmons catching 10 passes for 95 yards, both career highs. Baker had two catches for 41 yards, including the touchdown. Redshirt freshman kicker Austin MacGinnis added a pair of field goals, including a 53-yarder in the second quarter that tied Doug Pelfrey's school record for longest field and in school history.

goal in school history. Meanwhile, the Kentucky defense kept the visitors out of the end zone as the Wildcats

held consecutive opponents scoreless in the first half for the first time since 1988. UK limited Ohio to just 223 total yards. Safety A.J. Stamps was the leading tackler with six stops and he was one of five Wildcats who had a pass breakup. Sophomore defensive end Jason Hatcher had 2.5 tackles for loss.

Ohio avoided the shut out on Josiah Yazdani's 44-yard field goal at the 12:12 mark of the third quarter.

SCORING SUMMARY

| Ohio | 0 | 0 | 3 | 0 | - | 3 |
|----------|----|---|---|---|---|----|
| Kentucky | 14 | 3 | 3 | 0 | - | 20 |

UK - Baker 8 pass from Towles (MacGinnis kick) ... 11:27 1st gtr.

UK - S. Williams 53 run (MacGinnis kick) ... 8:24 1st qtr.

UK – MacGinnis 53 FG ... 1:45 2nd qtr. OHIO – Yazdani 44 FG ... 12:12 3rd qtr. UK – MacGinnis 33 FG ... 6:17 3rd qtr.

| TEAM STATISTICS | OHIO | UK 24 |
|--------------------|---------|-----------------|
| First Downs | 13 | |
| Rush Att./Net Rush | 28/74 | 52/232 |
| Passing C/A/I | 14/32/0 | 17/31/0 |
| Offensive Plays | 60 | 83 |
| Total Offense | 223 | 402 |
| Fumbles/Lost | 2/1 | 0/0 |
| Penalties/Yards | 5/46 | 4/45 |
| Punts/Average | 8/46.8 | 5/44.8 |
| Third-Down Conv. | 4 of 14 | 9 of 20 |
| Time of Possession | 21:34 | 38:26 |

INDIVIDUAL STATISTICS

Rushing (ATT-YARD-TD)

OHIO – Patterson 14-44, Vick 2-21, Sprague 6-20, Ouellette 1-4, Windham 1-(-1), Edmond 3-(-3), team 1-(-11)
 UK – S. Williams 5-60-1, Towles 22-59, Horton 10-45, Kemp 9-41, Clemons 5-27,

Timmons 1-0

Passing (COMP-ATT-INT-YARDS-TD)

OHIO – Sprague 13-25-0-143-0, Vick 0-6-0-0, Windham 1-1-0-6-0 UK – Towles 17-31-0-170-1

Receiving (REC-YARDS-TD)

OHIO - Cope 4-57, Patterson 3-29, Bruins 2-30, Smith 1-15, Mangen 1-8, Cochran 1-7, Smith 1-5, Ouellette 1-(-2) UK - Timmons 10-95, Baker 2-41-1, Bone 1-13, Kemp 1-7, Herrick 1-6, T.V. Williams 1-4, Robinson 1-4

Tackles

OHIO – Johnson 12, Poling 10, Brown 10 UK - Stamps 6, Tiller 5, Quinn 5, Lowery 5, Henderson 5





4

FOOTBALL

FLORIDA 36, KENTUCKY 30 (3 OT) З

SEPT. 13, 2014 • GAINESVILLE, FLA.



Matt Jones' 1-yard touchdown plunge in the third overtime gave Florida a 36-30 home victory over Kentucky, ending one of the most

After Kentucky missed a field goal to begin the third frame, Jones followed with three runs that put Florida at the 1 and then slammed through the line on second down for the game-winner.

Overtime began with UK's Stanley "Boom" Williams taking a short pass, reversing field, and outrunning several tacklers to score from 25 yards out. Florida countered when Jeff Driskel hit Demarcus

trom 25 yards out. Florida countered when Jett Dinskel hit Demarcus Robinson in the corner of the endzone on 4th-and-7 from the UK 9-yard line. The teams exchanged field goals in the second overtime. The game began with a defensive struggle and was tied at 3-3 at halftime, Kentucky's third-consecutive game without allowing a touchdown in the first half. A third-quarter offensive explosion saw both teams score two touchdowns, includ-ing Wildcat freshman wide receiver Garrett Johnson hauling in TD tosses of 60 and 33 yards from Patrick Towles. Johnson finished the game with six catches for 154 yards, a UK freshman record. Towles completed 24-of-45 passes for 369 yards and three touch-downs downs

Kentucky kicker Austin MacGinnis, who made three field goals in the game, hit a clutch 51-yarder with 3:52 left in the game to deadlock it at 20-20. Florida missed a 52-yarder on the final play of regulation to put it to extra time.

Florida was led by Driskel, who threw for 295 yards and three touchdowns. Robinson caught 15 passes for 216 yards and two scores, while Jones had a game-high 156 rushing yards.

SCOPING SUMMARY

| Kentucky Florida | 0 | 3 | | | | |
|---------------------|-------|-----|-----------|--|--|--|
| | 25 EC | 7.4 | 7 and atr | | | |

- UF Velez 35 FG ... 7:47 2nd qtr. UK MacGinnis 35 FG ... 00:00 2nd qtr. UF Velez 22 FG ... 7:32 3rd qtr. UK Johnson 60 pass from Towles (MacGinnis kick) ... 5:32 3rd qtr. UF Westbrook 10 pass from Diskel (Velez kick) ... 4:27 3rd qtr. UK Johnson 33 pass from Towles (MacGinnis kick) ... 3:21 3rd qtr. UK Robinson 9 pass from Driskel (Velez kick) ... 0:25 3rd qtr. UK MacGinnis 51 FG ... 3:52 4th qtr. UK S. Williams 25 pass from Towles (MacGinnis kick) ... 10T UF Robinson 9 pass from Driskel (Velez kick) ... 10T

- UF Robinson 9 pass from Driskel (Velez kick) ... 10T UF Velez 20 FG ... 20T
- UK MacGinnis 26 FG ... 20T

| U | F – J | lones | 1 | run | | 3OT | |
|---|-------|-------|---|-----|--|-----|--|
|---|-------|-------|---|-----|--|-----|--|

| TEAM STATISTICS | UK | FLORIDA |
|--------------------|---------|---------|
| First Downs | 23 | 28 |
| Rush Att./Net Rush | 33/81 | 50/237 |
| Passing C/A/I | 24/45/3 | 25/44/1 |
| Offensive Plays | 78 | 94 |
| Total Offense | 450 | 532 |
| Fumbles/Lost | 1/0 | 0/0 |
| Penalties/Yards | 8/61 | 8/78 |
| Punts/Average | 6/39.8 | 6/48.7 |
| Third-Down Conv. | 6 of 16 | 5 of 17 |
| Time of Possession | 26:21 | 33:39 |

INDIVIDUAL STATISTICS

Rushing (ATT-YARD-TD) UF – Jones 29-156-1, Taylor 15-64, Driskel 6-17

UK – Heard 12-39, Kemp 8-23, Towles 9-22, S. Williams 2-2, Timmons 2-(-5)

Passing (COMP-ATT-INT-YARDS-TD)

UF – Driskel 25-43-1-295-3 UK – Towles 24-45-3-369-3

Receiving (REC-YARDS-TD)

UTM – Tanner 4-61, Jordan 4-59, Fair 3-10, Weathers 2-23-1, Kerrick 2-8, Wright 1-18, Toure 1-12, Stewart 1-11, Axline 1-9, Ratliff 1-9, Garland 1-(-1), Ray 1-(-2), Patrick 1-(-2)

UK - Timmon's 3-75, Borden 3-32, Baker 3-29, Johnson 3-25, Bone 2-65-1, T.V. Williams 2-45, Blue 2-42, Shields 2-18, D. Robinson 1-79, Herrick 1-12

Tackles

UF - Morrison 10, Maye 9 UK - Tiller 11, Z. Smith 11, Forrest 10

KENTUCKY 17, VANDERBILT 7

SEPT. 27, 2014 • LEXINGTON, KY.



A stifling defensive effort limited Vanderbilt to 139 yards of total offense and propelled Kentucky to a 17-7 win on a perfect Saturday afternoon in front of a season-best 56,940 at Commonwealth Stadium.

Kentucky posted its first league win in the head coach Mark Stoops era, while showcasing a dominating defense that handcuffed Vanderbilt into just 85 passing and 54 rushing yards. In holding Vandy to just 139 yards, it marked the fewest yards allowed by UK in

Vandy to just 139 yards, it marked the fewest yards allowed by UK in an SEC game since holding the Commodores to 91 yards in 1996. The Wildcats jumped out to the lead on a 20-yard pass from UK sophomore quarterback Patrick Towles to wide receiver Ryan Timmons, completing a 13-play, 99-yard drive. Towles was 9-for-9 on the drive, connecting with eight different receivers. The 'Dores evened the game on a 13-yard interception return for a touchdown by Darrius Sims in the second quarter. UK answered immediately on the strength of a 44-yard field goal from freshman Austin MacGinnis, completing an 11-play, 47-yard drive. UK stretched the lead to the final margin with a 66-yard drive that concluded with Towles plunging in on third and one with eight seconds remaining in the first half. It improved UK's stretch of outscoring foes in the first half through four games to 72-10, with the UK defense not allowing a touchdown on the campaign. With the Commodores facing a 10-point hole after intermission. UK's defense went to

With the Commodores facing a 10-point hole after intermission, UK's defense went to work, picking off three passes in the fourth quarter to clinch the conference win for UK, improving the Wildcats to 3-0 at home in 2014.

UK's defense totaled three interceptions and six pass breakups, charting four sacks and forcing VU quarterback Wade Freebeck into an 8-for-25 game. UK's front seven was paced by 1.5 sacks from senior defensive end Alvin "Bud" Dupree, with Ashely Lowery, Marcus McWilson and A.J. Stamps each recording interceptions. The interception for

McWilson, a sophomore safety, marked his first career pick. A native of Ft. Thomas, Ky., Towles was 23-for-30 from the air for 201 yards, notching rushing and receiving touchdowns. Senior Javess Blue hauled in a game-high four catch-

rushing and receiving touchdowns. Senior Javess Blue hauled in a game-nigh four catch-es, collecting 35 yards. Timmons, who notched his third career touchdown and his first of the year, finished with three catches for 34 yards. On the ground, junior Braylon Heard rushed a career-best 15 times for 64 yards, with sophomore Jojo Kemp totaling 60 yards on eight carries. Freshman Mikel Horton rushed six times for 31 yards, with freshman Stanley Williams charting 27 rushing yards on five carries, 39 yards on three catches and 56 yards on two kick returns.

SCORING SUMMARY

| Vanderbilt | 0 | 7 | 0 | 0 | - | 7 |
|------------|---|----|---|---|---|----|
| Kentucky | 7 | 10 | 0 | 0 | - | 17 |

UK - Timmons 20 pass from Towles (MacGinnis kick) ... 6:10 1st gtr.

VU – Sims 13 interception return (Openshaw kick) ... 10:19 2nd qtr. UK – MacGinnis 44 FG ... 6:09 2nd qtr.

UK - Towles 1 run (MacGinnis kick) ... :08 2nd qtr.

| TEAM STATISTICS | VANDERBILT | UK |
|--------------------|-------------------|-----------|
| First Downs | 8 | 23 |
| Rush Att./Net Rush | 22/54 | 50/183 |
| Passing C/A/I | 8/25/3 | 23/30/1 |
| Offensive Plays | 47 | 80 |
| Total Offense | 139 | 384 |
| Fumbles/Lost | 1/0 | 4/2 |
| Penalties/Yards | 2/10 | 5/55 |
| Punts/Average | 8/44.8 | 5/46.8 |
| Third-Down Conv. | 2 of 12 | 6 of 15 |
| Time of Possession | 21:38 | 38:22 |

INDIVIDUAL STATISTICS

Rushing (ATT-YARD-TD)

VU – Webb 13-44, Seymour 3-33, Team 1-0, Freebeck 5-(-23) UK – Heard 15-62, Kemp 8-60, Horton 6-31, S. Williams 5-27, Towles 15-3-1, Timmons 1-0

Passing (COMP-ATT-INT-YARDS-TD)

VU - Freebeck 8-25-3-85-0 UK - Towles 23-30-1-201-1

Receiving (REC-YARDS-TD) VU – Duncan 3-48, Rayford 2-21, Scheu 1-7, Dorrell 1-6, Webb 1-3 UK – Blue 4-35, S. Williams 3-39, Timmons 3-34-1, Robinson 3-34, Baker 2-15, Heard 2-6, Johnson 2-2, T.V. Williams 1-15, Warren 1-9, Kemp 1-8, Walker 1-4

Tackles

VU – Bowden 9, Cunningham 9, Herring 8, Williamson 8 UK – Forrest 6, Dupree 5, Harmon 5



FOOTBALL

KENTUCKY 45, SOUTH CAROLINA 38

OCT. 4, 2014 • LEXINGTON, KY.



Alvin "Bud" Dupree's six-yard interception return for a touchdown with 2:29 remaining capped the biggest fourth-quarter comeback win in school history, a 45-38 victory over South Carolina at Commonwealth Stadium.

In front of 62,135, Patrick Towles threw for 208 yards and a touchdown and Jojo Kemp had 131 yards rushing and three scores - most of them out of the Wildcat formation - to lead the Wildcats to their second consecutive Southeastern Conference victory Kentucky improved to 4-1 and 2-1 in league play, while South

Kentucky improved to 4-1 and 2-1 in league play, while South Carolina fell to 3-3 and 2-2 in the SEC. Kentucky found itself down by two scores twice, but continued to battle back. Trailing 38-24 early in the fourth quarter, UK tallied 21 unanswered points that was the game changer. UK's offense found the end zone on consecutive drives, both Kemp touchdown runs, to tie the game at 38-38. It was on South Carolina's possession after Kentucky tied the game that the UK defense made its biggest statement yet. With the Gamecocks on their own 20-yard line, defensive tackle Mike Douglas tipped a pass which Dupree gathered at the six-yard line and the senior went untouched into the end zone for the game-winning touchdown. The Kentucky defense followed with another crucial stop, an Ashely Lowery interception on UK's 30-yard line with just over 1:30 to play that all but sealed the Wildcats victory. South Carolina scored the first 14 points of the game, with touchdowns on its first two possessions. A Mike Davis one-yard run capped a 19-play, 79-yard drive to open the night to give the Gamecocks a 7-0 lead. After Kentucky punted on its next possession, Davis scored from two yards out to end a 72-yard drive 18 seconds into the second quarter.

quarter.

Kemp rushed in on UK's following drive to cut the lead in half and after a SC field goal made it 17-7, UK's Braylon Heard scored and A.J. Stamps had a key interception late in the half to set up a 47-yard field goal to tie the game 17-17 at the break.

SCOPING SUMMARY

| South Carolina | 7 | 10 | 14 | 7 | - | 38 |
|----------------|---|----|----|----|---|----|
| Kentucky | 0 | 17 | 7 | 21 | - | 45 |

- SC Davis 1 run (Fry kick) ... 7:04 1st qtr. SC Davis 1 run (Fry kick) ... 14:42 2nd qtr. UK Kemp 3 run (MacGinnis kick) ... 9:15 2nd qtr. SC Fry 31 FG ... 4:45 2nd qtr. UK Heard 38 run (MacGinnis kick) ... 3:39 2nd qtr. UK MacGinnis 47 FG ... 00:00 2nd qtr. UK Timmons 48 pass from Towles (MacGinnis kick) ... 11:45 3rd qtr. SC Carson 25 run (Fry kick) ... 9:40 3rd qtr. SC Cooper 12 pass from Thompson (Fry kick) ... 1:48 3rd qtr. SC Davis 26 run (Fry kick) ... 11:45 4th qtr. UK Kemp 1 run (MacGinnis kick) ... 8:06 4th qtr. UK Kemp 5 run (MacGinnis kick) ... 2:29 4th qtr.

| TEAM STATISTICS | SC | UK |
|------------------------|---------|---------|
| First Downs | 32 | 22 |
| Rush Att./Net Rush | 48/282 | 36/239 |
| Passing C/A/I | 23/37/3 | 20/30/0 |
| Offensive Plays | 85 | 66 |
| Total Offense | 500 | 447 |
| Fumbles/Lost | 1/0 | 2/1 |
| Penalties/Yards | 4/35 | 8/80 |
| Punts/Average | 3/38.9 | 4/39.8 |
| Third-Down Conv. | 9 of 15 | 5 of 10 |
| Time of Possession | 34:20 | 25:40 |
| Time of Possession | 34:20 | 25:40 |

INDIVIDUAL STATISTICS Rushing (ATT-YARD-TD) SC – Davis 23-183-3, Carson 4-37-1, Thompson 7-33, Wilds 8-28, Williams 5-19, team 1-(-18) UK – Kemp 17-131-3, Heard 6-67-1, Horton 8-44, team 2-(-1)Towles 3-(-2)

Passing (COMP-ATT-INT-YARDS-TD)

SC - Thompson 23-37-3-218-1 UK – Towles 20-29-0-208-1

Receiving (REC-YARDS-TD)

SC - Cooper 6-83-1, Jones 5-32, Byrd 4-24, Anderson 3-31, Davis 2-8, Gibson 1-27, Williams 1-9, Wilds 1-4 UK - Timmons 5-61-1, Blue 3-39, Robinson 3-37, Heard 3-21, Johnson 2-29,


Herrick 2-20, Bone 1-4, Kemp 1-(-3)

Tackles

SC - Moore 9, Gurley 8 UK - Forrest 15, Stamps 7, Tiller 6, Dupree 6

KENTUCKY 48, ULM 14 6

OCT. 11, 2014 • LEXINGTON, KY.



Led by a strong defensive effort that included two intercep-tions returned for touchdowns, the Kentucky football team scored 45 unanswered points to defeat ULM, 48-14, at Commonwealth Stadium.

UK overcame a slow start to eclipse at least 45 points for the third time in 2014, the most since 2010. All but three of those points came

after Kentucky spotted ULM a 14-3 advantage in the first quarter. The UK defense, which had two interceptions returned for touch-downs in a game for the first time since 1986, held the Warhawks to 187 yards passing and just 77 yards on the ground. ULM was forced to punt eight times and fumbled five times, one which Kentucky

recovered

Kentucky entered the second quarter trailing 14-3, but after the UK defense forced ULM to punt with less than 10 minutes remaining in the quarter the Wildcats quickly began to cut away at the deficit. Patrick Towles hit Javess Blue for an 83-yard touchdown

began to cut away at the deficit. Patrick Towles hit Javess Blue for an 83-yard touchdown pass, the longest play of the season for Kentucky, to bring UK within four. On the next ULM possession, linebacker Josh Forrest returned an interception 29 yards to give UK a 17-14 lead. Following Forrest's pick-six that resulted in the go-ahead score, the UK defense forced ULM into a three-and-out, and six plays later, Blake Bone caught a four-yard touchdown pass from Towles to give UK a 24-14 halftime lead. UK scored three consecutive touchdowns in the third quarter -- Blue made a spectacular one-handed 21-yard grab from Towles; safety Marcus McWilson had a 36-yard interception return for a TD; and Stanley "Boom" Williams raced 58 yards for a score, part of his career-high 104 rushing yards. The TDs by Forrest and McWilson marked the first time since 2008 that UK returned two turnovers for touchdowns in one game, while the four defensive touchdowns are the most in one season since 2008. four defensive touchdowns are the most in one season since 2008.

SCORING SUMMARY

| ULM | 14 | 0 | 0 | 0 | - | 14 |
|----------|----|----|----|---|---|----|
| Kentucky | 3 | 21 | 21 | 3 | | 48 |
| | | | | | | |

UK - MacGinnis 37 FG ... 13:30 1st gtr.

ULM – Holley 12 from Thomas (Manton kick) ... 7:42 1st qtr. ULM – Jackson 9 pass from Thomas (Manton kick) ... 0:00 1st qtr.

- ULM Jackson 9 pass from Thomas (Manton Kick) 0:00 rst qtr. UK Blue 83 pass from Towles (MacGinnis kick) 8:52 2nd qtr. UK Forrest 29 interception return (MacGinnis kick) 7:47 2nd qtr. UK Bone 4 pass from Towles (MacGinnis kick) 4:08 2nd qtr. UK Blue 21 from Towles (MacGinnis kick) 7:17 3rd qtr. UK McWilson 36 interception return (MacGinnis kick) 5:49 3rd qtr. UK S. Williams 58 run (MacGinnis kick) 4:07 3rd qtr. UK MacGinnis 30 FG ... 14:10 4th qtr.

| TEAM STATISTICS | ULM | UK |
|------------------------|---------|---------|
| First Downs | 15 | 15 |
| Rush Att./Net Rush | 40/77 | 29/136 |
| Passing C/A/I | 22/39/2 | 16/30/1 |
| Offensive Plays | 79 | 59 |
| Total Offense | 264 | 352 |
| Fumbles/Lost | 5/1 | 5/0 |
| Penalties/Yards | 5/41 | 6/54 |
| Punts/Average | 8/37.9 | 5/35.2 |
| Third-Down Conv. | 8 of 20 | 1 of 12 |
| Time of Possession | 35:14 | 24:46 |

INDIVIDUAL STATISTICS

Rushing (ATT-YARD-TD) ULM - Watson 8-32, Meadors 6-25, Cain 8-23, Brown 5-12, Thomas 12-(-7),

team 1-(-8) UK – S. Williams 7-104-1, T.V. Williams 0-17, Kemp 6-11, Horton 2-7, Phillips 2-1, Towles 8-0, Heard 3-(-2), Clemons 1-(-2)

Passing (COMP-ATT-INT-YARDS-TD)

ULM – Thomas 20-31-1-167-2, Brown 2-8-1-20-0 UK – Towles 16-28-0-216-3, Phillips 0-1-0-0, Kemp 0-1-1-0-0

Receiving (REC-YARDS-TD)

ULM – Jackson 8-73-1, Ceaser 6-24, Holley 4-68-1, Cain 4-22 UK – Robinson 4-37, Blue 3-109-2, Baker 3-38, Bone 2-16-1, Heard 2-8, Timmons 2-8

Tackles

ULM - Smith 6, Johnson 6, Lane 6 UK - Lowery 7. Henderson 6. Paschal 6



FOOTBALL

LSU 41, KENTUCKY 3

OCT. 18, 2014 • BATON ROUGE, LA.



Facing arguably its toughest test of the season, the Kentucky football team suffered a 41-3 loss to LSU Saturday night in front of 101,581 at Tiger Stadium.

The Wildcats (5-2, 2-2 Southeastern Conference) were held to 217 yards offensively, with 146 coming through the air and 71 rushing yards. UK quarterback Patrick Towles was 19-36 for 146 yards in addition to 16 yards rushing. Demarco Robinson caught three passes for 52 yards, while Ryan Timmons had four catches for 24 yards. On the ground, Mikel Horton led Kentucky with 29 yards.

Defensively, three Wildcats had 10 tackles apiece. Marcus McWilson had an interception, his third pick of the season, along

with a career-best 10 tackles. Za'Darius Smith added a sack. The Tigers (6-2, 2-2 SEC) had 423 total yards, including 303 on the ground and 120 passing. LSU's offensive production was led by Terrence Magee, who ran for 127 yards and two touchdowns in addition to hauling in three passes for 44 yards. Quarterback Anthony Jennings was 7-14 for 120 yards and one touchdown.

LSU scored on the game's opening drive to give the Tigers an early 7-0 lead. The touchdown marked just the second time this season that UK has allowed a game-opening touchdown drive by its opponent. The Tigers' Tre'Davious White also returned a 67-yard punt for a touchdown to make it 17-0. Kentucky got on the board with 1:15 left in the first quarter on an Austin MacGinnis 33-yard field goal to cut LSU's lead to 17-3. The score capped a 13-play, 66-yard drive for the Wildcat offense. LSU went ahead 27-3 at the half. The halftime deficit was the first time this season UK has a toticat drive for the Wildcat offense.

has trailed after 30 minutes.

The Tigers scored two touchdowns in the third quarter, both Magee runs, for the final scores of the contest.

SCODING SUMMADY

| Kentucky | 3 | 0 | 0 | 0 | 2 | 3 |
|---|-------------------------|-------------------------------|----|---|---|----|
| LSU | 17 | 10 | 14 | 0 | | 41 |
| LSU – Fournette 1 ru LSU – Delahoussaye LSU – White 67 puni UK – MacGinnis 33 | e 21`FG t return (De | 7:30 1st qtr. Iahoussaye I | | | | |

LSU – Dural 32 pass from Jennings (Delahoussaye kick) ... 0:44 2nd qtr. LSU – Delahoussaye 35 FG ... 0:07 2nd qtr. LSU – Magee 9 run (Delahoussaye kick) ... 10:37 3rd qtr. LSU – Magee 23 run (Delahoussaye kick) ... 3:27 3rd qtr.

| TEAM STATISTICS | UK | LSU |
|--------------------|---------|---------|
| First Downs | 12 | 20 |
| Rush Att./Net Rush | 27/71 | 51/303 |
| Passing C/A/I | 19/36/0 | 7/15/1 |
| Offensive Plays | 63 | 66 |
| Total Offense | 217 | 423 |
| Fumbles/Lost | 0/0 | 1/0 |
| Penalties/Yards | 5/55 | 10/80 |
| Punts/Average | 8/40.6 | 4/44.5 |
| Third-Down Conv. | 5 of 17 | 7 of 13 |
| Time of Possession | 27:02 | 32:58 |
| Time of Possession | 27:02 | 32:58 |

INDIVIDUAL STATISTICS

Rushing (ATT-YARD-TD) UK - Horton 5-29, Williams 7-19, Towles 7-16, Heard 3-4, Kemp 4-3, Clemons 1-0

LSU - Magee 9-127-2, Williams 10-61, Jennings 7-40, Fournette 15-40-1, Hilliard 7-29, Harris 1-8, Jones 1-1, team 1-(-3)

Passing (COMP-ATT-INT-YARDS-TD)

UK – Towles 19-36-0-146-0 LSU – Jennings 7-14-0-120-1, Harris 0-1-1-0-0

Receiving (REC-YARDS-TD)

UK – Timmons 4-24, Robinson 3-52, S. Williams 3-15, Johnson 2-30, Bone 2-15, Heard 2-(-5), Blue 1-11, Warren 1-6, Horton 1-(-2) LSU – Magee 3-44, Dural 2-39-1, Dickson 1-27, Hilliard 1-10

Tackles

UK – Forrest 10. Paschal 10. McWilson 10 LSU – Beckwith 9, Adams 8, Mills 6, Martin 6, Hunter 6

MISSISSIPPI STATE 45, KENTUCKY 31 8

OCT. 25, 2014 • LEXINGTON, KY.



A career outing by sophomore quarterback Patrick Towles was not enough for Kentucky to pull off an upset of visiting No. 1 Mississippi State at Commonwealth Stadium. Towles' career-high numbers included total touchdowns (4), passing yards (390), rushing yards (76) and total offensive yards (466) but it was not enough to offset a 45-31 victory by the Bulldogs. Towles was 24-of-43 for 390 yards with two touchdowns through the air. The Ft. Thomas, Ky., native logged 76 yards on 23 attempts and a pair of scores on the ground which included a career-long rush of 48 yards in the third quarter. Senior Alvin 'Bud' Dupree led the

of 48 yards in the third quarter. Senior Alvin Bud Dupree led the defensive charge with 10 total tackles. He accounted for 1.5 tackles for a loss, including a sack in the second quarter. He had two quarterback hurries, one which forced an interception and another on a fourth-down play, turning the ball

over on downs.

The Bulldogs were led by quarterback Dak Prescott, who passed for 216 yards and a touchdown. He added 88 rushing yards and a pair of scores. Running back Josh Robinson rushed for 198 yards and two touchdowns.

After Mississippi State drove 82 yards for a touchdown on its first possession, the Wildcats utilized a five-play 78-yard drive to counter the top-ranked Bulldogs. Towles found senior Demarco Robinson on a route to the sidelines, and he tip-toed the sideline before racing 67 yards for the score.

Kentucky's defense forced a three-and-out on the Bulldogs' next drive, but suffered a fumble at its own 19-yard line on its second play giving the ball back to State. UK's defense limited the Bulldogs to a 26-yard field goal giving the visitors a 10-7 lead with 2:41 remain-

in the opening quarter. Mississippi State started the second quarter by going 68 yards over 10 plays capped by a two-yard plunge by Prescott to lift the Bulldogs to a 17-7 advantage. Kentucky answered with a 12-play, 58-yard drive of its own which ended in a 34-yard field goal by freshman Austin MacGinnis.

Austin MacGinnis. Mississippi State began the second half with an 11-play, 75-yard scoring drive to take a 24-10 lead. Prescott scampered 12-yards for the score, his second rushing TD of the game. The Wildcats answered with an eight-play, 86-yard scoring drive. A career-long 48-yard dash by Towles highlighted the drive. The QB scurried for a 10-yard score on third down to make it 24-17 in favor of the visitors with 8:33 remaining in the third quarter. After trading three-and-outs, Mississippi State capitalized on an 81-yard drive with an eight-yard touchdown pass from Prescott to Brandon Hill for a 31-17 advantage. Kentucky fired back with a gorgeous pitch-and-catch from Towles to senior wideout Javess Blue for 58 yards and the touchdown to make it a one score game yet again. With the Wildcats within striking distance, MSU's Robinson broke free for a 73-yard touchdown run with 11:47 remaining in the game to give the visitors a two-possession lead at 38-24.

at 38-24.

Kentucky made it a one-score game with 2:31 to go after Towles rushed for his second TD of the game on a four-yard charge. On the ensuing kickoff, Kentucky attempted an on-side kick which was picked up and returned 61 yards for the game-clinching score by Christian Holmes.

SCORING SUMMARY

| Mississippi State | 10 | 7 | 14 | 14 | - | 45 |
|-------------------|----|---|----|----|---|----|
| Kentucky | 7 | 3 | 14 | 7 | - | 31 |

MSU – Robinson 12 rush (Sobiesk kick) ... 8:38 1st qtr UK – Robinson 67 pass from Towles (MacGinnis kick) ... 6:25 1st qtr MSU – Sobiesk 26 FG ... 2:41 1st qtr MSU – Prescott 2 rush (Sobiesk kick) ... 10:20 2nd qtr UK – MacGinnis 34 FG ... 6:18 2nd qtr MSU – Prescott 11 rush (Sobiesk kick) ... 11:54 3rd qtr UK – Towles 10 rush (MacGinnis kick) ... 8:33 3rd qtr MSU – Hill 8 pass from Prescott (Sobiesk kick) ... 4:44 3rd qtr UK – Blue 58 pass from Towles (MacGinnis kick) ... 3:32 3rd qtr MSU – Holinson 73 rush (Sobiesk kick) ... 14:7 4th qtr UK – Towles 4 rush (MacGinnis kick) ... 2:31 4th qtr MSU – Holem 61 kickoff return (Sobiesk kick) ... 2:22 4th qtr

| TEAM STATISTICS | MSU | UK |
|--------------------|---------|---------|
| First Downs | 30 | 23 |
| Rush Att./Net Rush | 51/326 | 32/103 |
| Passing C/A/I | 18/33/1 | 25/44/0 |
| Offensive Plays | 84 | 76 |
| Total Offense | 542 | 504 |
| Fumbles/Lost | 4/0 | 4/1 |
| Penalties/Yards | 2/20 | 3/25 |
| Punts/Average | 4/49.0 | 6/47.8 |
| Third-Down Conv. | 8 of 16 | 5 of 14 |
| Time of Possession | 34:29 | 25:31 |

INDIVIDUAL STATISTICS MSU – Robinson 23-198-2, Prescott 18-88-2, Griffin 3-19, Myles 2-12, Shumpert 2-9, Holloway 1-2, team 2-(-2) UK – Towles 23-76-2, Kemp 3-14, Heard 5-13, Horton 1-0

Passing (COMP-ATT-INT-YARDS-TD) MSU – Prescott 18-33-1-216-1 UK – Towles 24-43-0-390-2, Johnson 1-1-0-11-0

Receiving (REC-YARDS-TD) MSU – Ross 5-51, Brown 3-37, Johnson 2-44, Wilson 2-30, Johnson 2-21, Myles 2-14, Robinson 1-11, Hill 1-8-1 UK – Timmons 5-114, Robinson 4-86-1, Heard 4-28, Bone 3-35, Baker 3-22, Blue 2-81-1, Towles 1-11, Shields 1-11, Johnson 1-9, Herrick 1-4

Tackles MSU – Brown 8, Smith 6, Holmes 5, Eulls 5 UK – Dupree 10, Forrest 9, Smith 8



FOOTBALL

MISSOURI 20, KENTUCKY 10

NOV. 1, 2014 • COLUMBIA, MO.



The Kentucky football team's late-game comeback fell short in a 20-10 loss on Faurot Field at Missouri. Trailing 20-3, the Wildcats scored with 3:26 remaining in the game, recovered the ensuing onside kick, and drove to the 21-yard line, but could not any closer after the Tigers stopped UK on fourth down. Kentucky's touchdown came on a 12-play, 80-yard drive that was capped by a Javess Blue 1-yard touchdown pass from sopho-more Patrick Towles.

The Kentucky defense held Missouri to 320 total yards. Junior linebacker Josh Forrest led UK with 10 tackles, two tackles for loss and caused a fumble. Senior DE/LB Alvin "Bud" Dupree finished with five tackles, a career-high 2.5 tackles for loss and 1.5 quarterback

sacks

Offensively, Towles was 19-of-37 for 158 yards with one touchdown. Towles hit freshman Stanley "Boom" Williams five times for 58 yards, including a long of 32 yards. Freshman Mikel Horton led UK on the ground with 62 yards on 10 attempts. Towles also threw one interception, ending a streak of 159 consecutive passes without a pickoff, the second-longest streak in school history.

After both teams punted twice to open the game, Missouri got on the board first with a 3-yard touchdown pass from Maty Mauk to Bud Sasser with 12:56 left in the second quarter. On the following drive, freshman Austin MacGinnis hit a 47-yard field goal to cap

a four-play, 45-yard drive. Mizzou answered on its next drive with another touchdown, a 26-yard pass from Mauk to Sasser, to take a 14-3 lead. The Tigers got on the board again late in the third quarter with a 41-yard field goal before another field goal with 7:23 left in the fourth quarter to make it 20-3. It was on the next drive that the Wildcats answered with the game's final score

SCORING SUMMARY

| Kentucky | 0 | 3 | 0 | 7 | - | 10 |
|-----------------------|-------|----------|-----------|-------|---------|----|
| Missouri | 0 | 14 | 3 | 3 | | 20 |
| MU – Sasser 3 pass fr | om Ma | uk (Bago | gett kick | 12:56 | 2nd qtr | |

UK – MacGinnis 47 FG ... 9:35 2nd qtr

MU – Sasser 26 pass from Mauk (Baggett kick) ... 5:26 2nd qtr MU – Baggett 41 FG ... 3:42 3rd qtr MU – Baggett 21 FG ... 7:23 4th qtr

UK - Blue 1 pass from Towles (MacGinnis kick) ... 3:26 4th qtr

| TEAM STATISTICS | UK | MU |
|--------------------|---------|-------------------|
| First Downs | 14 | 21 |
| Rush Att./Net Rush | 35/100 | 45/156 |
| Passing C/A/I | 19/37/1 | 18/33/0 |
| Offensive Plays | 72 | 78 |
| Total Offense | 258 | 320 |
| Fumbles/Lost | 1/0 | 1/0 |
| Penalties/Yards | 9/65 | 5/50 |
| Punts/Average | 7/45.0 | 8/34.4 |
| Third-Down Conv. | 2-of-16 | 10-of-20 |
| | | 10-of-20 34:15 |

INDIVIDUAL STATISTICS

Rushing (ATT-YARD-TD) UK – Horton 10-62, S. Williams 12-39, Towles 11-0, Heard 1-0, Kemp 1-(-1) MU - Mauk 14-75, Murphy 13-52, Hansbrough 15-19, Witter 2-11, team 1-(-1)

Passing (COMP-ATT-INT-YARDS-TD) UK – Towles 19-37-1-158-1 MU – Mauk 18-33-0-164-2

Receiving (REC-YARDS-TD)

UK - S. Williams 5-58, Timmons 4-40, Blue 3-29-1, Heard 3-10, Johnson 2-12, Baker 1-6, Robinson 1-3

MU - Sasser 6-67-2, Culkin 4-30, Brown 3-27, Hansbrough 3-26, Hunt 1-13, Murphy 1-1

Tackles

MK – Forrest 10, Douglas 6, Willis 6, Smith 6, Lowery 6, Flannigan 6 MU – Brothers 13, Scherer 13

GEORGIA 63, KENTUCKY 31

10 NOV. 8, 2014 • LEXINGTON, KY.



The Kentucky football team was unable to overcome an early 21-0 deficit in a 63-31 loss to No. 17 Georgia in UK's final home contest Commonwealth Stadium of the 2014 season. The Wildcats trailed the Bulldogs 21-0 just 10 minutes into the game, but quickly rallied back to score 24 second-quarter points

to trail 35-24 at halftime. Georgia scored four unanswered touchdowns in the second half to extend its lead and clinch the verdict.

UK second-quarter spurt began with a three-yard touchdown run by Braylon Heard. Heard's rush capped a 16-play, 74-yard drive that took 6:15, UK's longest scoring drive of the year in number of plays and time of possession. On the ensuing kickoff,

Georgia couldn't gain control of the ball, and UK's J.D. Harmon recovered to give the Wildcats possession on UGA's 23-yardline. Eight plays later, Austin MacGinnis hit a 38-yard field goal.

The Bulldogs scored a touchdown on their next drive, but the Wildcats answered. On the blindogs scored a folicitown on their next drive, but the whiceas answered. On the third play of the drive, Stanley 'Boom' Williams found a hole and ran for a 56-yard touchdown. Williams finished the day with exactly 100 rushing yards, his second game of the season at the century mark. UK's next possession featured a 13-play, 75-yard touchdown drive capped by a 1-yard quarterback sneak by Patrick Towles. On the day, Towles passes for 139 yards, including an 9-yard TD to Javess Blue in the fourth quarter, and the UK QB also rushed for 60 net yards. Georgia guarterback Hutson Mason threw for 174 yards and four touchdowns while

Georgia quarterback Hutson Mason threw for 174 yards and four touchdowns while tailback Nick Chubb led all rushers with 170 yards and a TD. Isaiah McKenzie returned a kickoff and a punt for touchdowns.

SCOPING SUMMARY

| Georgia Kentucky | 21 | 14 | 21 | 7 | - | 63 |
|---------------------|----|----|----|---|---|----|
| Kentucky | 0 | 24 | 0 | 7 | - | 31 |

UGA – McKenzie 90 kickoff return (Morgan kick) ... 14:49 1st qtr UGA – Conley 15 pass from Mason (Morgan kick) ... 8:29 1st qtr UGA – Chubb 18 run (Morgan kick) ... 4:57 1st qtr UK – Heard 3 run (MacGinnis kick) ... 13:33 2nd qtr UK – MacGinnis 38 FG ... 9:46 2nd qtr UGA – Mitchell 23 pass from Mason (Morgan kick) ... 6:34 2nd qtr UGA – Williams 56 run (MacGinnis kick) ... 5:55 2nd qtr UGA – Conley 4 pass from Mason (Morgan kick) ... 4:04 2nd qtr UK – Towles 1 run (MacGinnis kick) ... 0:16 2nd qtr UGA – Blazevich 10 pass from Mason (Morgan kick) ... 12:56 3rd qtr UGA – McKenzie 59 punt return (Morgan kick) ... 11:09 3rd qtr UGA – Michel 23 rush (Morgan kick) ... 155 3rd qtr UGA – Blazevich 8 pass from Ramsey (Morgan kick) ... 9:49 4th qtr UK – Blue 9 pass from Towles (MacGinnis kick) ... 3:22 4th qtr

| Time of Possession 26:22 33:38 | Third-Down Conv. 8-of-8 9 | 47/214 16/31/1 78 353 1/0 3/25 5/209 9-of-18 33:38 |
|--------------------------------|---------------------------|--|
|--------------------------------|---------------------------|--|

INDIVIDUAL STATISTICS Rushing (ATT-YARD-TD)

UGA – Čhubb 13-170-1, Michel 16-84-1, Douglas 7-31, McKenzie 1-12, Mason 1-8, team 1-0

UK - Williams 9-98-1, Towles 17-60-1, Heard 14-38-1, Horton 6-22, Timmons 1-(-4)

Passing (COMP-ATT-INT-YARDS-TD) UGA – Mason 13-16-0-174-4, Ramsey 5-5-0-80-1 UK – Towles 16-31-1-139-1

Receiving (REC-YARDS-TD)

UGA – Rumph 4-81, Mitchell 4-55-1, Conley 3-58-2, Blazevich 3-29-2, Bennett 2-11, Tibbs 1-13, Davis 1-7 UK – Robinson 5-43, Blue 3-39-1, Heard 2-16, Johnson 2-(-1), Herrick 1-15, Timmons 1-15, Baker 1-11, Williams 1-1

Tackles

UGA - Wilson 12, Carter 9, Herrera 7 UK - Forrest 7, Lowery 7, Stamps 6



FOOTBALL

TENNESSEE 50, KENTUCKY 16

NOV. 15, 2014 • KNOXVILLE, TENN.



Josh Dobbs threw for 297 yards and rushed for 48, amassing four total touchdowns to lead Tennessee to a 50-16 win over Kentucky in UK's final Southeastern Conference game of the year, on a cold Saturday evening at Neyland Stadium.

Kentucky quarterback Patrick Towles was 13-for-25 and threw for 168 yards. The sophomore also rushed for 29 yards, including a two-yard touchdown run in the second guarter. Wide receiver Javess Blue caught six passes for 131 yards. On the game's opening drive, the senior became the 23rd player in program history to eclipse 1,000 career receiving yards. Blue recorded his second

game with at least 100 yards receiving in 2014 and third of his career. Ryan Timmons added four catches for 28 yards.

Defensively, junior linebacker Josh Forrest had a career-high 20 tackles. Senior Bud Dupree recorded a career-best 14 total tackles, including a sack and two tackles for loss. With 22.5 sacks in his career, Dupree has recorded the most sacks among current SEC players

Redshirt freshman Austin MacGinnis had three field goals, including a school-record 54-yard kick to close out the first half. It was MacGinnis' third field goal of 50 or more yards, joining two other kickers in the NCAA to achieve the feat this season.

The Wildcats got on the board first on the game's opening drive. To cap a 12-play, 77yard drive, MacGinnis hit his first of three field goals, a 32-yarder, to give Kentucky a 3-0 lead. The Volunteers came back with 30 points before UK found the end zone with 1:27 left in the first half on a two-yard run by Towles. The touchdown run, Towles' sixth of the season, was set up thanks to a pair of big receptions by Blue. He hauled in catches of 39 and 30 yards to put UK at the Tennessee 15. Four plays later, Towles' legs found the goal line

As time expired on the first half, MacGinnis nailed the 54-yard try. His third field goal, a 30-yarder, came on UK's first possession of the third quarter.

| SCORING SU Kentucky Tennessee | UMMARY 3 14 | 10 19 | 3 17 | 0 0 | : | 16 50 |
|--|--|---|---|-------------------------------------|---------------------|----------|
| UK – MacGin UT – Pearson UT – Randolp UT – Pearson UT – Medley 3 UT – Dobbs 9 UK – Towles UT – Medley 2 UK – MacGin UT – Croom 5 UK – MacGin | 21 pass fro h 23 interce 16 pass fro 38 FG 8:3 run (Medley 2 run (Me | m Dobbs (N ption return m Dobbs (k 31 2nd qtr / kick) 8: Ginnis kick 14 2nd qtr 0:00 2nd Dobbs (Me 11:40 3rc | Medley kick) (Medley kick ick failed) 31 2nd 2) 1:27 2n otr edley kick) | د) 5:07 13:21 3r d qtr | 7 1st qtr rd qtr | |

UT – Medley 39 FG ... 3:17 3rd qtr UT – Hurd 4 run (Medley kick) ... 0:20 3rd qtr

| , | | |
|--------------------|---------|---------|
| TEAM STATISTICS | UK | UT |
| First Downs | 15 | 28 |
| Rush Att./Net Rush | 34/94 | 51/214 |
| Passing C/A/I | 13/29/2 | 19/29/0 |
| Offensive Plays | 63 | 80 |
| Total Offense | 262 | 511 |
| Fumbles/Lost | 1/0 | 2/0 |
| Penalties/Yards | 5/35 | 3/40 |
| Punts/Average | 8/40.2 | 4/43.5 |
| Third-Down Čonv. | 3-of-14 | 7-of-17 |
| Time of Possession | 25:58 | 34:02 |

INDIVIDUAL STATISTICS

Rushing (ATT-YARD-TD) UK – Towles 14-29-1, Horton 2-18, Heard 6-17, Phillips 2-17, Kemp 5-12, Williams 5-1 UT – Hurd 24-118-1, Dobbs 10-48-1, Pickett 6-25, Summerhill 6-18, Lane 3-5, Howard 2-0

Passing (COMP-ATT-INT-YARDS-TD)

UK – Towies 13-25-1-188-0, Phillips 0-4-1-0-0 UT – Dobbs 19-27-0-297-3, Peterman 0-1-0-0-0, team 0-1-0-0-0

Receiving (REC-YARDS-TD)

UK – Blue 6-131, Timmons 4-28, Robinson 1-4, Johnson 1-4, Heard 1-1 UT – Howard 4-43, Croom 3-87-1, Pearson 3-44-2, Wolf 2-39, Ellis 2-26, Malone 2-9, Lane 1-28, Hurd 1-11, Helm 1-10

Tackles

UK – Forrest 20, Dupree 15, Flannigan 12 UT – Randolph 8, Barnett 7, McNeil 6

LOUISVILLE 44, KENTUCKY 40 12

NOV. 29, 2014 / LOUISVILLE, KY.



Brandon Radcliff ran for a 4-yard touchdown with 2:47 remaining and Louisville held on to earn a wild 44-40 victory over Kentucky at Papa John's Cardinal Stadium.

No lead was safe in a back-and-forth game as there were four fourth-quarter lead changes alone. The Cardinals ultimately got the win by driving 81 yards for the game-winning score that capped their fourth and final comeback against the Wildcats.

Kentucky freshman tailback Boom Williams rushed for 126 yards two TDs, barging through several tackles for a 14-yard go-ahead score for a 40-37 lead with 5:31 left.

But the Wildcats left too much time for Louisville and redshirt freshman Kyle Bolin to work with, as he completed three straight passes for 46 yards to James Quick, Kai DeLa Cruz and DeVante Parker (26 yards) before Radcliff ran it in two plays later.

Bolin finished 21 of 31 passing for 381 yards in relief of freshman Reggie Bonnafon, who left the game in the second guarter with a knee injury and did not return. Louisville outgained Kentucky 472-327.

Kentucky got defensive TDs on Fred Tiller's 40-yard interception return and Mike Douglas' 30-yard fumble return along with four Austin MacGinnis field goals. Defensive end Bud Dupree was magnificent in his final game in a Wildcat uniform as he totaled three tackles for loss, had a guarterback sack and forced two fumbles.

SCODING SUMMADY

| JUOKIN | 3011111AN | | | | | |
|------------|-----------|----|---|----|---|----|
| Kentucky | 6 | 14 | 3 | 17 | - | 40 |
| Louisville | 0 | 21 | 7 | 16 | - | 44 |

UK – MacGinnis 22 FG ... 6:52 1st qtr UK – MacGinnis 45 FG ... 1:07 1st qtr

UK - Williams 11 run (MacGinnis kick) ... 12:39 2nd gtr

UL – Parker 45 pass from Bolin (Wallace kick) ... 11:00 2nd qtr UL – Dyer 3 run (Wallace kick) ... 6:38 2nd qtr UK – Tiller 40 interception return (MacGinnis kick) ... 3:30 2nd qtr

UK – Tiller 40 interception return (MacGinnis kick) ... 3:30 2nd qtr UL – Parker 33 pass from Bolin (Wallace kick) ... 0:45 2nd qtr UL – Parker 33 pass from Bolin (Wallace kick) ... 9:53 3rd qtr UK – MacGinnis 40 FG ... 1:40 3rd qtr UK – MacGinnis 27 FG ... 9:48 4th qtr UK – Douglas 30 fumble return (MacGinnis kick) ... 9:32 4th qtr UL – Parker 45 pass from Bolin (Bolin pass intercepted) ... 7:58 4th qtr UL – Wallace 36 FG ... 6:30 4th qtr UL – Williams 14 run (MacGinnis kick) ... 5:31 4th qtr UL – Radcliff 4 run (Wallace kick) ... 2:47 4th qtr

| TEAM STATISTICS | UK | UL |
|------------------------|---------|---------|
| First Downs | 14 | 22 |
| Rush Att./Yds. | 41/151 | 39/83 |
| Passing C/A/I | 14/29/2 | 22/35/2 |
| Offensive Plays | 70 | 74 |
| Total Offense | 327 | 472 |
| Fumbles/Lost | 1/0 | 2/2 |
| Penalties/Yards | 4/45 | 3/15 |
| Punts/Average | 6/45.7 | 5/30.8 |
| Third-Down Conv. | 3-of-16 | 7-of-14 |
| Time of Possession | 28:54 | 31:06 |

INDIVIDUAL STATISTICS

Rushing (Att.-Yd.-TD) UK – Williams 18-126-2, Heard 6-14, Towles 13-10, Horton 2-3, Robinson 1-0, Kemp 1-(-2) UL - Radcliff 21-67-2, Bolin 5-6, Dyer 7-6-1, Johnson 1-4, Bonnafon 5-0

Passing (Comp.-Att.-Int.-Yds.-TD) UK – Towles 14-29-2-176-0 UL – Bolin 21-31-1-381-3, Bonnafon 1-4-1-8-0

Receiving (Rec.-Yds.-TD) UK – Williams 3-13, Robinson 2-59, Herrick 2-59, Blue 2-9, Heard 1-21, Bone 1-11, Johnson 1-7, Borden 1-1, Horton 1-(-4) UL – Parker 6-180-3, Rogers 5-61, Quick 3-50, DeLa Cruz 3-35, Christin 2-20, Dyer 1-32, Standberry 1-8, Radcliff 1-3

Tackles

UK - Flannigan 11, Forrest 8, Dupree 7 UL - Kelsey 10, Sample 7, Rankin 6



FOOTBALL

2014 KENTUCKY FOOTBALL STATISTICS

| RECORD: | OVERALL | HOME | AWAY | NEUTRAL |
|----------------|----------------------|-------|------------|------------|
| ALL GAMES | 5-7-0 | 5-2-0 | 0-5-0 | 0-0-0 |
| CONFERENCE | 2-6-0 | 2-2-0 | 0-4-0 | 0-0-0 |
| NON-CONFERENCE | 3-1-0 | 3-0-0 | 0-1-0 | 0-0-0 |
| DATE | OPPONENT | W/L | SCORE | ATTENDANCE |
| Aug 30, 2014 | UT MARTIN | W | 59-14 | 50398 |
| Sep 06, 2014 | OHIO | W | 20-3 | 51910 |
| * Sep 13, 2014 | at Florida | L 3 | 3 OT 30-36 | 88334 |
| * Sep 27, 2014 | VANDERBILT | W | 17-7 | 56940 |
| * Oct 04, 2014 | SOUTH CAROLINA | W | 45-38 | 62135 |
| Oct 11, 2014 | ULM | W | 48-14 | 56676 |
| * Oct 18, 2014 | at LSU | L | 3-41 | 101581 |
| * Oct 25, 2014 | #1 MISSISSIPPI STATE | L | 31-45 | 64791 |
| * Nov 01, 2014 | at Missouri | L | 10-20 | 62004 |
| * Nov 08, 2014 | #17 GEORGIA | L | 31-63 | 60152 |
| * Nov 15, 2014 | at Tennessee | L | 16-50 | 102455 |
| Nov 29, 2014 | at #24 Louisville | L | 40-44 | 55118 |

| RUSHING | GP | ATT | GAIN | LOSS | NET | AVG | TD | LONG | AVG/G |
|------------------|----|-----|------|------|------|------|----|------|-------|
| Stanley Williams | 10 | 74 | 501 | 15 | 486 | 6.6 | 5 | 58 | 48.6 |
| Braylon Heard | 11 | 73 | 379 | 11 | 368 | 5.0 | 4 | 73 | 33.5 |
| Jojo Kemp | 11 | 70 | 354 | 31 | 323 | 4.6 | 4 | 43 | 29.4 |
| Mikel Horton | 12 | 59 | 311 | 5 | 306 | 5.2 | 2 | 27 | 25.5 |
| Patrick Towles | 12 | 145 | 559 | 256 | 303 | 2.1 | 6 | 48 | 25.2 |
| Josh Clemons | 9 | 9 | 32 | 2 | 30 | 3.3 | 0 | 9 | 3.3 |
| Reese Phillips | 3 | 4 | 19 | 1 | 18 | 4.5 | 0 | 13 | 6.0 |
| T.V. Williams | 6 | 0 | 17 | 0 | 17 | 0.0 | 0 | 0 | 3.4 |
| Demarco Robinson | 12 | 1 | 0 | 0 | 0 | 0.0 | 0 | 0 | 0.0 |
| Team | 12 | 4 | 0 | 4 | -4 | -1.0 | 0 | 0 | -2.0 |
| Ryan Timmons | 12 | 5 | 0 | 9 | -9 | -1.8 | 0 | 0 | -0.8 |
| Total | 12 | 444 | 2172 | 334 | 1838 | 4.1 | 21 | 73 | 153.2 |
| Opponents | 12 | 511 | 2595 | 301 | 2294 | 4.5 | 20 | 73 | 191.2 |

| TEAM STATISTICS | UK | OPP |
|-------------------------|------------|------------|
| FIRST DOWNS | 231 | 270 |
| Rushing | 105 | 127 |
| Passing | 108 | 125 |
| Penalty | 18 | 18 |
| RUSHING YARDAGE | 1838 | 2294 |
| Rushing Attempts | 444 | 511 |
| Average Per Rush | 4.1 | 4.5 |
| Average Per Game | 153.2 | 191.2 |
| TDs Rushing | 21 | 20 |
| PASSING YARDAGE | 2774 | 2589 |
| Comp-Att-Int | 228-405-11 | 217-377-15 |
| Average Per Pass | 6.8 | 6.9 |
| Average Per Catch | 12.2 | 11.9 |
| Average Per Game | 231.2 | 215.8 |
| TDs Passing | 14 | 22 |
| TOTAL OFFENSE | 4612 | 4883 |
| Average Per Play | 5.4 | 5.5 |
| Average Per Game | 384.3 | 406.9 |
| KICK RETURNS: #-YARDS | 37-845 | 39-878 |
| PUNT RETURNS: #-YARDS | 27-185 | 20-253 |
| INT RETURNS: #-YARDS | 15-309 | 11-180 |
| FUMBLES-LOST | 20-4 | 25-8 |
| PENALTIES-YARDS | 66-604 | 58-499 |
| PUNTS-AVG | 66-42.6 | 63-41.7 |
| TIME OF POSSESSION/GAME | 28:40 | 31:20 |
| 3RD-DOWN CONVERSIONS | 62/183 | 79/181 |
| 4TH-DOWN CONVERSIONS | 10/24 | 9/14 |

| PASSING | G | EFFIC | CMP-ATT-INT | PCT | YDS | TD | LNG | AVG/G |
|-----------------|----|---------|-------------|-------|------|----|-----|-------|
| Patrick Towles | 12 | 122.52 | 225-393-9 | 57.3 | 2718 | 14 | 83 | 226.5 |
| Reese Phillips | 3 | 42.00 | 2-9-1 | 22.2 | 45 | 0 | 42 | 15.0 |
| Jojo Kemp | 11 | -200.00 | 0-1-1 | 0.0 | 0 | 0 | 0 | 0.0 |
| Team | 12 | 0.00 | 0-1-0 | 0.0 | 0 | 0 | 0 | 0.0 |
| Garrett Johnson | 12 | 192.40 | 1-1-0 | 100.0 | 11 | 0 | 11 | 0.9 |
| Total | 12 | 119.81 | 228-405-11 | 56.3 | 2774 | 14 | 83 | 231.2 |
| Opponents | 12 | 126.55 | 217-377-15 | 57.6 | 2589 | 22 | 52 | 215.8 |

| RECEIVING | G | NO. | YDS | AVG | TD | LONG | AVG/G |
|------------------|----|-----|------|------|----|------|-------|
| Ryan Timmons | 12 | 45 | 536 | 11.9 | 2 | 56 | 44.7 |
| Demarco Robinson | 12 | 33 | 501 | 15.2 | 1 | 79 | 41.8 |
| Javess Blue | 11 | 29 | 525 | 18.1 | 5 | 83 | 47.7 |
| Garrett Johnson | 12 | 22 | 271 | 12.3 | 2 | 60 | 22.6 |
| Braylon Heard | 11 | 21 | 108 | 5.1 | 0 | 21 | 9.8 |
| Dorian Baker | 10 | 19 | 199 | 10.5 | 1 | 33 | 19.9 |
| Stanley Williams | 10 | 17 | 162 | 9.5 | 1 | 32 | 16.2 |
| Blake Bone | 12 | 14 | 194 | 13.9 | 2 | 36 | 17.6 |
| Joey Herrick | 12 | 8 | 116 | 14.5 | 0 | 42 | 9.7 |
| T.V. Williams | 6 | 4 | 64 | 16.0 | 0 | 42 | 12.8 |
| Steven Borden | 9 | 4 | 33 | 8.2 | 0 | 16 | 3.3 |
| Ronnie Shields | 11 | 3 | 29 | 9.7 | 0 | 21 | 2.9 |
| Jojo Kemp | 11 | 3 | 12 | 4.0 | 0 | 8 | 1.1 |
| D.J. Warren | 12 | 2 | 15 | 7.5 | 0 | 9 | 1.2 |
| Mikel Horton | 12 | 2 | -6 | -3.0 | 0 | 0 | -0.5 |
| Patrick Towles | 12 | 1 | 11 | 11.0 | 0 | 11 | 0.9 |
| Charles Walker | 11 | 1 | 4 | 4.0 | 0 | 4 | 0.3 |
| Total | 12 | 228 | 2774 | 12.2 | 14 | 83 | 231.2 |
| Opponents | 12 | 217 | 2589 | 11.9 | 22 | 52 | 215.8 |

| PUNTING | NO. | YDS | AVG | LONG | TB | FC | 120 | BLKD |
|------------------|-----|------|------|------|----|----|------|------|
| Landon Foster | 66 | 2810 | 42.6 | 60 | 4 | 22 | 27 | 0 |
| Total | 66 | 2810 | 42.6 | 60 | 4 | 22 | 27 | 0 |
| Opponents | 63 | 2625 | 41.7 | 63 | 5 | 21 | 19 | 1 |
| PUNT RETURNS | | ю. | YDS | AVG | | TD | LONG | • |
| Demarco Robinson | | 24 | 178 | 7.4 | | 0 | 22 | |
| Ryan Timmons | | 1 | 13 | 13.0 | | 0 | 13 | |
| Team | | 1 | -6 | -6.0 | | 0 | 0 | |
| Javess Blue | | 1 | 0 | 0.0 | | 0 | 0 | |
| Total | | 27 | 185 | 6.9 | | 0 | 22 | |
| Opponents | | 20 | 253 | 12.6 | | 2 | 67 | |

| INTERCEPTIONS | NO. | YDS | AVG | TD | LONG |
|-----------------|-----|-----|------|----|------|
| A.J. Stamps | 4 | 103 | 25.8 | 0 | 50 |
| Marcus McWilson | 3 | 47 | 15.7 | 1 | 36 |
| Fred Tiller | 2 | 69 | 34.5 | 1 | 40 |
| Ashely Lowery | 2 | 25 | 12.5 | 0 | 17 |
| Josh Forrest | 2 | 32 | 16.0 | 1 | 29 |
| Nate Willis | 1 | 27 | 27.0 | 0 | 27 |
| Alvin Dupree | 1 | 6 | 6.0 | 1 | 6 |
| Total | 15 | 309 | 20.6 | 4 | 50 |
| Opponents | 11 | 180 | 16.4 | 2 | 65 |

| KICK RETURNS | NO. | YDS | AVG | TD | LONG |
|------------------|-----|-----|------|----|------|
| Stanley Williams | 19 | 511 | 26.9 | 0 | 75 |
| Demarco Robinson | 10 | 195 | 19.5 | 0 | 4 |
| J.D. Harmon | 3 | 72 | 24.0 | 0 | 27 |
| Jabari Johnson | 2 | 17 | 8.5 | 0 | 1 |
| Braylon Heard | 2 | 33 | 16.5 | 0 | 20 |
| Garrett Johnson | 1 | 17 | 17.0 | 0 | 17 |
| Total | 37 | 845 | 22.8 | 0 | 7 |
| Opponents | 39 | 878 | 22.5 | 2 | 90 |

| FIELD GOALS | FGM-FGA | РСТ | 01-19 | 20-29 | 30-39 | 40-49 | 50-99 | LG | BLK | |
|------------------|---------|------|-------|-------|-------|-------|-------|----|-----|--|
| Austin MacGinnis | 21-27 | 77.8 | 0-0 | 4-5 | 9-10 | 5-7 | 3-5 | 54 | 0 | |



FOOTBALL

| | | | | P | ATS — | | | | | | |
|------------------|----|-------|-------|------|-------|------|-----|-----|-----|--------------------|----|
| SCORING | TD | FGS | кіск | RUSH | RCV | PASS | DXP | SAF | PTS | SCORE BY QUARTER | S |
| Austin MacGinnis | 0 | 21-27 | 41-41 | 0-0 | 0 | 0-0 | 0 | 0 | 104 | — Kentuckv | |
| Patrick Towles | 6 | 0-0 | 0-0 | 0-0 | 0 | 0-0 | 0 | 0 | 36 | | |
| Stanley Williams | 6 | 0-0 | 0-0 | 0-0 | 0 | 0-0 | 0 | 0 | 36 | Opponents | |
| Javess Blue | 5 | 0-0 | 0-0 | 0-0 | 0 | 0-0 | 0 | 0 | 30 | | |
| Braylon Heard | 4 | 0-0 | 0-0 | 0-0 | 0 | 0-0 | 0 | 0 | 24 | ALL PURPOSE | G |
| Jojo Kemp | 4 | 0-0 | 0-0 | 0-0 | 0 | 0-0 | 0 | 0 | 24 | — Stanley Williams | 10 |
| Garrett Johnson | 2 | 0-0 | 0-0 | 0-0 | 0 | 0-0 | 0 | 0 | 12 | | 40 |
| Ryan Timmons | 2 | 0-0 | 0-0 | 0-0 | 0 | 0-0 | 0 | 0 | 12 | Demarco Robinson | 12 |
| Blake Bone | 2 | 0-0 | 0-0 | 0-0 | 0 | 0-0 | 0 | 0 | 12 | Total | 12 |
| Mikel Horton | 2 | 0-0 | 0-0 | 0-0 | 0 | 0-0 | 0 | 0 | 12 | Opponents | 12 |
| Mike Douglas | 1 | 0-0 | 0-0 | 0-0 | 0 | 0-0 | 0 | 0 | 6 | | |
| Marcus McWilson | 1 | 0-0 | 0-0 | 0-0 | 0 | 0-0 | 0 | 0 | 6 | _ | |
| Alvin Dupree | 1 | 0-0 | 0-0 | 0-0 | 0 | 0-0 | 0 | 0 | 6 | TOTAL OFFENSE | G |
| Josh Forrest | 1 | 0-0 | 0-0 | 0-0 | 0 | 0-0 | 0 | 0 | 6 | Patrick Towles | 12 |
| Demarco Robinson | 1 | 0-0 | 0-0 | 0-0 | 0 | 0-0 | 0 | 0 | 6 | Stanley Williams | 10 |
| Khalid Henderson | 1 | 0-0 | 0-0 | 0-0 | 0 | 0-0 | 0 | 0 | 6 | — Total | 12 |
| Dorian Baker | 1 | 0-0 | 0-0 | 0-0 | 0 | 0-0 | 0 | 0 | 6 | | |
| Fred Tiller | 1 | 0-0 | 0-0 | 0-0 | 0 | 0-0 | 0 | 0 | 6 | Opponents | 12 |
| Total | 41 | 21-27 | 41-41 | 0-0 | 0 | 0-0 | 0 | 0 | 350 | | |
| Opponents | 48 | 14-20 | 45-46 | 0-0 | 0 | 0-1 | 0 | 0 | 375 | | |

| SCORE BY QUARTER | S | 1 ST | 2ND | 3RD | 4TH | от | TOTAL | |
|------------------|----|------|------|-----|-----|-----|-------|-------|
| Kentucky | | 57 | 129 | 82 | 72 | 10 | 350 | |
| Opponents | | 83 | 105 | 110 | 61 | 16 | 375 | |
| | | | | | | | | |
| ALL PURPOSE | G | RUSH | REC | PR | KOR | IR | тот | AVG/G |
| Stanley Williams | 10 | 486 | 162 | 0 | 511 | 0 | 1159 | 115.9 |
| Demarco Robinson | 12 | 0 | 501 | 178 | 195 | 0 | 874 | 72.8 |
| Total | 12 | 1838 | 2774 | 185 | 845 | 309 | 5951 | 495.9 |
| Opponents | 12 | 2294 | 2589 | 253 | 878 | 180 | 6194 | 516.2 |
| | | | | | | | | |

| TOTAL OFFENSE | G | PLAYS | RUSH | PASS | TOTAL | AVG/G |
|------------------|----|-------|------|------|-------|-------|
| Patrick Towles | 12 | 538 | 303 | 2718 | 3021 | 251.8 |
| Stanley Williams | 10 | 74 | 486 | 0 | 486 | 48.6 |
| Total | 12 | 849 | 1838 | 2774 | 4612 | 384.3 |
| Opponents | 12 | 888 | 2294 | 2589 | 4883 | 406.9 |

| | | | | TACKL | ES | | PASS | DEF | | FUMBL | ES —— | | |
|------------------------|-------|------|-----|-------|----------|-------------------|---------|------|-----|---------|-------|--------------|-----|
| DEFENSIVE LEADERS | GP-GS | SOLO | AST | TOTAL | TFL/YDS | SACKS NO-YARDS | INT-YDS | BRUP | QBH | RCV-YDS | FF | BLKD KICK | SAF |
| 45 Josh Forrest | 12-12 | 63 | 47 | 110 | 8.0-27 | 1.0-9 | 2-32 | 2 | 2 | RCV-103 | 1 | RICK | JAI |
| 2 Alvin Dupree | 12-12 | 45 | 29 | 74 | 12.5-62 | 7.5-44 | 1-6 | 1 | 5 | | 2 | 1 | |
| 94 Za'Darius Smith | 12-12 | 26 | 35 | 61 | 7.5-44 | 4.5-38 | | 2 | 4 | 1-8 | 2 | | |
| 33 Ryan Flannigan | 12-12 | 28 | 29 | 57 | 1.5-8 | 0.5-5 | | 1 | | 1-0 | | | |
| 1 A.J. Stamps | 12-4 | 41 | 15 | 56 | 1.0-3 | 0.5-5 | 4-103 | 5 | . 1 | | | | |
| 22 Khalid Henderson | 12-12 | 27 | 26 | 53 | 3.5-7 | | 4-105 | 2 | | 2-89 | . 1 | | |
| 5 Ashely Lowery | 12-0 | 20 | 28 | 48 | 0.5-3 | 0.5-3 | 2-25 | 2 | • | 2-03 | 1 | | |
| 3 Fred Tiller | 12-12 | 31 | 15 | 46 | 1.0-7 | 0.5-6 | 2-23 | . 9 | • | | • | • | |
| 90 Melvin Lewis | 12-12 | 14 | 23 | 37 | 2.5-6 | 0.5-0 | 2-09 | 9 | · · | | . 1 | | |
| | 12-12 | 24 | 11 | 35 | 2.3-0 | 0.3-2 | | 6 | | | I | | |
| 16 Cody Quinn | 12-12 | | | | | | | 3 | | | | | |
| 50 Mike Douglas | | 20 | 13 | 33 | 1.5-7 | 1.0-5 | | | 6 | 1-30 | • | | |
| 15 Marcus McWilson | 12-3 | 17 | 14 | 31 | 1.0-2 | • | 3-47 | 1 | | | | | |
| 11 J.D. Harmon | 12-0 | 17 | 12 | 29 | 2.0-4 | | | | 3 | 1-0 | 2 | | |
| 24 Blake McClain | 11-6 | 14 | 14 | 28 | 2.0-16 | 2.0-16 | | 7 | 3 | | | | |
| 6 Jason Hatcher | 11-6 | 20 | 8 | 28 | 5.5-19 | 1.5-7 | | | 1 | | | | |
| 21 Nate Willis | 12-0 | 14 | 10 | 24 | • | • | 1-27 | 4 | | | | | |
| 41 TraVaughn Paschal | 12-0 | 11 | 11 | 22 | 1.0-4 | 1.0-4 | | 1 | | | | | |
| 47 Jabari Johnson | 12-2 | 10 | 10 | 20 | 4.0-5 | | | | | 1-0 | | | |
| 96 Regie Meant | 11-0 | 9 | 9 | 18 | 2.0-9 | 2.0-9 | | | | 1-12 | 1 | | |
| 91 Farrington Huguenin | 12-0 | 10 | 8 | 18 | 1.0-2 | | | | | | | | |
| 29 Kendall Randolph | 12-0 | 11 | 5 | 16 | 2.0-5 | 1.0-3 | | 1 | 3 | 1-0 | 1 | | |
| 69 Matt Elam | 12-0 | 7 | 3 | 10 | | | | 2 | | | | | |
| 67 Cory Johnson | 12-0 | 4 | 6 | 10 | 4.0-23 | 2.5-18 | | 1 | 3 | | 1 | | |
| 18 Glenn Faulkner | 10-0 | 4 | 5 | 9 | | | | 1 | | | | | |
| 7 Daron Blaylock | 12-0 | 5 | 2 | 7 | | | | | | | | | |
| 28 Eric Dixon | 12-0 | 2 | 4 | 6 | | | | | | | | | |
| 10 Tyler Brause | 11-0 | 3 | 2 | 5 | | | | | | | 1 | | |
| 92 Christian Coleman | 4-0 | 2 | 1 | 3 | | | | | | | | | |
| 88 Charles Walker | 11-0 | 2 | 1 | 3 | | | | | | | | | |
| 8 Javess Blue | 11-10 | 2 | | 2 | | | | | | | | 1 | |
| 6 Blake Bone | 12-0 | 1 | | 1 | | | | | | | | | |
| 64 Max Godby | 12-0 | | 1 | 1 | | | | | | | | | |
| 59 Kelly Mason | 12-0 | | 1 | 1 | | | | | | | | | |
| 19 Garrett Johnson | 12-1 | 1 | | 1 | | | | | | | | | |
| 14 Patrick Towles | 12-12 | 1 | | 1 | | | | | | | | | |
| 3 Jojo Kemp | 11-1 | 1 | | 1 | | | | | | | | | |
| 9 Demarco Robinson | 12-12 | 1 | | 1 | | | | | | | | | |
| Total | 12-0 | 508 | 399 | 907 | 64-263 | 27-173 | 15-309 | 49 | 31 | 8-139 | 11 | 2 | |
| Opponents | 12-0 | 451 | 432 | 883 | 82.0-334 | 34-217 | 11-180 | 63 | 28 | 4-0 | 9 | | |





2014 GAME-BY-GAME STATISTICS

| GAME | SCORE | FIRST DOWNS | TIME OF POSSESSION | RUSHING (NO-YDS-TD) | PASSING (CMP-ATT-INT-YDS-TD) | TOTAL OFFENSE (PLAYS-YDS-TD) | 3RD DOWN CONVERSIONS | FUMBLES- LOST |
|-----------------|-------|----------------|-----------------------|------------------------|---------------------------------|---------------------------------|-------------------------|------------------|
| KENTUCKY | 59 | 24 | 23:42 | 28-234-6 | 22-33-0-422-1 | 61-656-7 | \8-of-14 | 0-0 |
| vs. UT Martin | 14 | 25 | 36:18 | 47-183-1 | 23-34-2-215-1 | 81-398-2 | 4-of-14 | 3-3 |
| KENTUCKY | 20 | 24 | 38:26 | 52-232-1 | 17-31-0-170-1 | 83-402-2 | 9-of-20 | 0-0 |
| vs. Ohio | 3 | 13 | 21:34 | 28-74-0 | 14-32-0-149-0 | 60-223-0 | 4-of-14 | 2-1 |
| KENTUCKY | 30 | 23 | 26:21 | 33-81-0 | 24-45-3-369-3 | 78-450-3 | 6-of-16 | 1-0 |
| at Florida | 36 | 28 | 33:39 | 50-237-1 | 25-44-1-295-3 | 94-532-4 | 5-of-17 | 0-0 |
| KENTUCKY | 17 | 23 | 38:22 | 50-183-1 | 23-30-1-201-1 | 80-384-2 | 6-of-15 | 4-2 |
| vs. Vanderbilt | 7 | 8 | 21:38 | 22-54-0 | 8-25-3-85-0 | 47-139-0 | 2-of-12 | 1-0 |
| KENTUCKY | 45 | 22 | 25:40 | 36-239-4 | 20-30-0-208-1 | 66-447-5 | 5-of-10 | 2-1 |
| vs. S. Carolina | 38 | 32 | 34:20 | 48-282-4 | 23-37-3-218-1 | 85-500-5 | 9-of-15 | 1-0 |
| KENTUCKY | 48 | 15 | 24:46 | 29-136-1 | 16-30-1-216-3 | 59-352-4 | 1-of-12 | 5-0 |
| vs. ULM | 14 | 15 | 35:14 | 40-77-0 | 22-39-2-187-2 | 79-246-2 | 8-of-20 | 5-1 |
| KENTUCKY | 3 | 12 | 27:02 | 27-71-0 | 19-36-0-146-0 | 63-217-0 | 5-of-17 | 0-0 |
| at LSU | 41 | 20 | 32:58 | 51-303-3 | 7-15-1-120-1 | 66-423-4 | 7-of-13 | 1-0 |
| KENTUCKY | 31 | 23 | 25:31 | 32-103-2 | 25-44-0-401-2 | 76-504-4 | 5-of-14 | 4-1 |
| vs. Miss. State | 45 | 30 | 34:29 | 51-326-4 | 18-33-1-216-1 | 84-542-5 | 8-of-16 | 4-0 |
| KENTUCKY | 10 | 14 | 25:45 | 35-100-0 | 19-37-1-158-1 | 72-258-1 | 2-of-16 | 1-0 |
| at Missouri | 20 | 21 | 34:15 | 45-156-0 | 18-33-0-164-2 | 78-320-2 | 10-of-20 | 1-0 |
| KENTUCKY | 31 | 22 | 33:38 | 47-214-3 | 16-31-1-139-1 | 78-353-4 | 9-of-18 | 1-0 |
| vs. Georgia | 63 | 28 | 26:22 | 39-305-2 | 18-21-0-254-5 | 60-559-7 | 8-of-8 | 3-1 |
| KENTUCKY | 16 | 15 | 25:58 | 34-94-1 | 13-29-2-168-0 | 63-262-1 | 3-of-14 | 1-0 |
| at Tennessee | 50 | 28 | 34:02 | 51-214-2 | 19-29-0-297-3 | 80-511-5 | 7-of-17 | 2-0 |
| KENTUCKY | 40 | 14 | 28:54 | 39-151-2 | 14-29-2-176-0 | 70-327-2 | 3-of-16 | 1-0 |
| at Louisville | 44 | 22 | 31:06 | 39-83-3 | 22-35-2-389-3 | 74-472-6 | 7-of-14 | 2-2 |





GAME-BY-GAME RUSHING

| (NO-YDS-TD) | CLEMONS | HEARD | HORTON | KEMP | TOWLES | S. WILLIAMS |
|-----------------|----------|----------|---------|----------|----------|-------------|
| vs. UT Martin | 2-5-0 | 2-116-2 | 7-45-2 | 8-31-1 | 3-30-1 | 4-10-0 |
| vs. Ohio | 5-27-0 | DNP | 10-45-0 | 9-41-0 | 22-59-0 | 5-60-0 |
| at Florida | 0-0-0 | 12-39-0 | 0-0-0 | 8-23-0 | 9-22-0 | 2-2-0 |
| vs. Vanderbilt | DNP | 15-62-0 | 6-31-0 | 8-60-0 | 15-3-1 | 5-27-0 |
| vs. S. Carolina | DNP | 6-67-1 | 8-44-0 | 17-131-3 | 3-(-2)-0 | DNP |
| vs. ULM | 1-(-2)-0 | 3-(-2)-0 | 2-7-0 | 6-11-0 | 8-0-0 | 7-104-1 |
| at LSU | 1-0-0 | 3-4-0 | 5-29-0 | 4-3-0 | 7-16-0 | 7-19-0 |
| vs. Miss. State | DNP | 5-13-0 | 1-0-0 | 3-14-0 | 23-76-2 | DNP |
| at Missouri | DNP | 1-0-0 | 10-62-0 | 1-(-1)-0 | 11-0-0 | 12-39-0 |
| vs. Georgia | 0-0-0 | 14-38-1 | 6-22-0 | DNP | 17-60-1 | 9-98-1 |
| at Tennessee | 0-0-0 | 6-17-0 | 2-18-0 | 5-12-0 | 14-29-1 | 5-1-0 |
| at Louisville | 0-0-0 | 6-14-0 | 2-3-0 | 1-(-2)-0 | 13-10-0 | 18-126-2 |
| | | | | | | |

GAME-BY-GAME RECEIVING

| (REC-YDS-TD) | BAKER | BLUE | BORDEN | BONE | HERRICK | JOHNSON | ROBINSON | SHIELDS | TIMMONS | WALKER | WARREN | S.WILLIAMS | T.WILLIAM |
|-----------------|--------|---------|--------|--------|---------|----------|----------|---------|---------|--------|--------|------------|-----------|
| vs. UT Martin | 3-29-0 | 2-42-0 | 3-32-0 | 2-65-1 | 1-12-0 | 3-25-0 | 1-79-0 | 2-18-0 | 3-75-0 | 0-0-0 | 0-0-0 | 0-0-0 | 2-45-0 |
| vs. Ohio | 2-41-1 | DNP | 0-0-0 | 1-13-0 | 1-6-0 | 0-0-0 | 1-4-0 | 0-0-0 | 10-95-0 | 0-0-0 | 0-0-0 | 0-0-0 | 1-4-0 |
| at Florida | 4-37-0 | 0-0-0 | 0-0-0 | 2-35-0 | 0-0-0 | 6-154-2 | 5-63-0 | 0-0-0 | 4-42-0 | 0-0-0 | 0-0-0 | 2-36-1 | 0-0-0 |
| vs. Vanderbilt | 2-15-0 | 4-35-0 | 0-0-0 | 0-0-0 | 0-0-0 | 2-2-0 | 3-34-0 | 0-0-0 | 3-34-1 | 1-4-0 | 1-9-0 | 3-39-0 | 1-15-0 |
| vs. S. Carolina | DNP | 3-39-0 | 0-0-0 | 1-4-0 | 2-20-0 | 2-29-0 | 3-37-0 | 0-0-0 | 5-61-1 | 0-0-0 | 0-0-0 | DNP | 0-0-0 |
| vs. ULM | 3-38-0 | 3-109-2 | 0-0-0 | 2-16-1 | 0-0-0 | 0-0-0 | 4-37-0 | 0-0-0 | 2-8-0 | 0-0-0 | 0-0-0 | 0-0-0 | 0-0-0 |
| at LSU | 0-0-0 | 1-11-0 | 0-0-0 | 2-15-0 | 0-0-0 | 2-30-0 | 3-52-0 | 0-0-0 | 4-24-0 | 0-0-0 | 1-6-0 | 3-15-0 | 0-0-0 |
| vs. Miss. State | 3-22-0 | 2-81-1 | DNP | 3-35-0 | 1-4-0 | 1-9-0 | 4-86-1 | 1-11-0 | 5-114-0 | 0-0-0 | 0-0-0 | DNP | 0-0-0 |
| at Missouri | 1-6-0 | 3-29-1 | DNP | 0-0-0 | 0-0-0 | 2-12-0 | 1-3-0 | 0-0-0 | 4-40-0 | 0-0-0 | 0-0-0 | 5-58-0 | 0-0-0 |
| vs. Georgia | 1-11-0 | 3-39-1 | DNP | 0-0-0 | 1-15-0 | 2-(-1)-0 | 5-43-0 | 0-0-0 | 1-15-0 | 0-0-0 | 0-0-0 | 1-1-0 | 0-0-0 |
| at Tennessee | 0-0-0 | 6-131-0 | 0-0-0 | 0-0-0 | 0-0-0 | 1-4-0 | 1-4-0 | 0-0-0 | 4-28-0 | 0-0-0 | 0-0-0 | 0-0-0 | 0-0-0 |
| at Louisville | 0-0-0 | 2-9-0 | 1-1-0 | 1-11-0 | 2-59-0 | 1-7-0 | 2-59-0 | 0-0-0 | 0-0-0 | 0-0-0 | 0-0-0 | 3-13-0 | 0-0-0 |

| GAME-BY-GAME | PASSING | | GAME-BY-GAME P | UNTING | GAME-BY-GAM | GAME-BY-GAME FIELD GOALS | | | |
|----------------------|---------------|------------|----------------------|-----------------|--------------------|--------------------------|--|--|--|
| (CMP-ATT-INT-YDS-TD) | TOWLES | PHILLIPS | (NO-YDS-AVG-LG-IN2O) | FOSTER | FG MADE (MISS) | MACGINNIS | | | |
| vs. UT Martin | 20-29-0-377-1 | 2-4-0-45-0 | vs. UT Martin | 1-46-46.0-46-0 | vs. UT Martin | (41) 20 | | | |
| vs. Ohio | 17-31-0-170-1 | DNP | vs. Ohio | 5-224-44.8-49-3 | vs. Ohio | (28) 53 33 (35) | | | |
| at Florida | 24-45-3-369-3 | DNP | at Florida | 6-239-39.8-42-5 | at Florida | 35 51 26 (41) | | | |
| vs. Vanderbilt | 23-30-1-201-1 | DNP | vs. Vanderbilt | 5-234-46.8-55-2 | vs. Vanderbilt | 44 | | | |
| vs. S. Carolina | 20-29-0-208-1 | DNP | vs. S. Carolina | 4-159-39.8-47-2 | vs. S. Carolina | 47 | | | |
| vs. ULM | 16-28-0-216-3 | 0-1-0-0-0 | vs. ULM | 5-176-35.0-46-5 | vs. ULM | 37 (52) 30 | | | |
| at LSU | 19-36-0-146-0 | DNP | at LSU | 8-325-40.6-49-0 | at LSU | 33 | | | |
| vs. Miss. State | 24-43-0-390-2 | DNP | vs. Miss. State | 6-287-47.8-58-3 | vs. Miss. State | 34 (50) | | | |
| at Missouri | 19-37-1-158-1 | DNP | at Missouri | 7-315-45.0-50-2 | at Missouri | 47 | | | |
| vs. Georgia | 16-31-1-139-1 | DNP | vs. Georgia | 5-209-41.8-46-3 | vs. Georgia | 38 | | | |
| at Tennessee | 13-25-1-168-0 | 0-4-1-0-0 | at Tennessee | 8-322-40.2-52-0 | at Tennessee | 32 54 30 | | | |
| at Louisville | 14-29-2-176-0 | DNP | at Louisville | 6-274-45.7-60-2 | at Louisville | 22 45 40 27 | | | |





DEFENSIVE LINE

| (TACKLES, TACK | LES-FOR-LOSS | , SACKS) | | | | | | | | |
|-----------------|--------------|-----------|---------|-------|-----------|------------------|------------------|---------|-------|------------|
| GAME | DOUGLAS | DUPREE | COLEMAN | ELAM | HATCHER | J.JOHNSON | C.JOHNSON | LEWIS | MEANT | SMITH |
| vs. UT Martin | 4-1-1 | 4-0-0 | 2-0-0 | 2-0-0 | 1-0-0 | 1-0-0 | 1-0-0 | 3-0-0 | 4-2-2 | 5-0-0 |
| vs. Ohio | 2-0.5-0 | 3-1-0 | 0-0-0 | 0-0-0 | 4-2.5-0.5 | 1-0-0 | 0-0-0 | 1-0-0 | 2-0-0 | 3-0-0 |
| at Florida | 4-0-0 | 5-0-0 | 0-0-0 | 0-0-0 | 4-2-1 | 0-0-0 | 0-0-0 | 3-1-0.5 | 0-0-0 | 11-0.5-0.5 |
| vs. Vanderbilt | 0-0-0 | 5-1.5-1.5 | 0-0-0 | 0-0-0 | 3-0-0 | 0-0-0 | 1-0.5-0.5 | 2-1-0 | 0-0-0 | 4-0-0 |
| vs. S. Carolina | 1-0-0 | 6-0.5-0 | 0-0-0 | 1-0-0 | 5-0-0 | 0-0-0 | 0-0-0 | 2-0-0 | 2-0-0 | 4-0-0 |
| vs. ULM | 0-0-0 | 5-1.5-1.5 | 0-0-0 | 3-0-0 | 1-1-0 | 1-0.5-0 | 3-2.5-2 | 2-0-0 | 2-0-0 | 5-1.5-1 |
| at LSU | 6-0-0 | 7-0-0 | 0-0-0 | 0-0-0 | 1-0-0 | 2-0-0 | 0-0-0 | 9-0-0 | 0-0-0 | 5-1-1 |
| vs. Miss. State | 4-0-0 | 10-1.5-1 | 0-0-0 | 0-0-0 | 2-0-0 | 5-1.5-0 | 2-1-0 | 7-0.5-0 | 1-0-0 | 8-2.5-1 |
| at Missouri | 6-0-0 | 5-2.5-1.5 | 0-0-0 | 1-0-0 | DNP | 2-0-0 | 2-0-0 | 2-0-0 | 3-0-0 | 6-1-0 |
| vs. Georgia | 1-0-0 | 3-0-0 | 1-0-0 | 1-0-0 | 1-0-0 | 4-0-0 | 0-0-0 | 1-0-0 | DNP | 3-0-0 |
| at Tennessee | 2-0-0 | 14-1-1 | 0-0-0 | 2-0-0 | 4-0-0 | 3-1-0 | 0-0-0 | 3-0-0 | 2-0-0 | 2-0-0 |
| at Louisville | 3-0-0 | 7-3-1 | 0-0-0 | 0-0-0 | 2-0-0 | 1-1-0 | 1-0-0 | 2-0-0 | 1-0-0 | 5-1-1 |

LINEBACKERS

(TACKLES, TACKLES-FOR-LOSS, SACKS, PASS BREAKUPS)

| GAME | D.BLAYLOCK | BRAUSE | FORREST | FLANNIGAN | HENDERSON | PASCHAL |
|-----------------|-------------------|---------|-------------|-------------|-----------|----------|
| vs. UT Martin | 3-0-0-0 | 2-0-0-0 | 6-1-0-0 | 6-0-0-0 | 8-0-0-0 | 2-0-0-0 |
| vs. Ohio | 0-0-0-0 | 0-0-0-0 | 4-0.5-0-0 | 2-0.5-0.5-0 | 5-0-0-1 | 1-0-0-0 |
| at Florida | 0-0-0-0 | 0-0-0-0 | 10-1-0-0 | 4-0-0-0 | 8-0-0-0 | 0-0-0-0 |
| vs. Vanderbilt | 0-0-0-0 | 0-0-0 | 6-0.5-0.5-0 | 3-0-0-0 | 3-0-0-0 | 0-0-0-1 |
| vs. S. Carolina | 0-0-0-0 | 0-0-0 | 15-0-0-1 | 5-0-0-0 | 5-0.5-0-0 | 0-0-0-0 |
| vs. ULM | 0-0-0-0 | 3-0-0-0 | 5-2-0.5-0 | 2-0-0-0 | 6-1-0-0 | 6-1-1-0 |
| at LSU | 1-0-0-0 | 0-0-0 | 10-0-0-0 | 0-0-0-0 | 4-1-0-0 | 10-0-0-0 |
| vs. Miss. State | 0-0-0-0 | 0-0-0 | 9-0-0-0 | 3-0-0-0 | 6-0-0-0 | 0-0-0-0 |
| at Missouri | 1-0-0-0 | 0-0-0-0 | 10-2-0-0 | 6-1-0-0 | 2-0-0-1 | 1-0-0-0 |
| vs. Georgia | 0-0-0 | 0-0-0 | 7-1-0-0 | 3-0-0-0 | 3-1-0-0 | 2-0-0-0 |
| at Tennessee | 0-0-0 | 0-0-0 | 20-0-0-0 | 12-0-0-0 | 2-0-0-0 | 0-0-0-0 |
| at Louisville | 2-0-0-0 | 0-0-0 | 8-0-0-1 | 11-0-0-1 | 0-0-0-0 | 0-0-0-0 |
| | | | | | | |

DEFENSIVE BACKS

(TACKLES, PASS BREAKUPS, INT.)

| GAME | DIXON | FAULKNER | HARMON | LOWERY | MCCLAIN | MCWILSON | QUINN | RANDOLPH | STAMPS | TILLER | WILLIS |
|-----------------|-------|----------|--------|--------|---------|----------|-------|----------|--------|--------|--------|
| vs. UT Martin | 1-0-0 | 4-1-0 | 6-0-0 | 3-0-0 | 0-0-0 | 2-0-0 | 1-0-0 | 4-0-0 | 8-0-1 | 3-2-1 | 2-0-0 |
| vs. Ohio | 0-0-0 | 0-0-0 | 0-0-0 | 5-0-0 | 3-0-0 | 0-0-0 | 5-0-0 | 0-0-0 | 6-1-0 | 5-1-0 | 1-0-0 |
| at Florida | 0-0-0 | 0-0-0 | 6-0-0 | 5-0-0 | 5-0-0 | 0-0-0 | 5-1-0 | 0-0-0 | 6-0-0 | 11-1-0 | 1-1-1 |
| vs. Vanderbilt | 1-0-0 | 0-0-0 | 5-0-0 | 3-0-1 | 2-1-0 | 0-0-1 | 1-2-0 | 1-0-0 | 0-0-1 | 2-0-0 | 1-0-0 |
| vs. S. Carolina | 1-0-0 | 2-0-0 | 1-0-0 | 3-0-1 | 2-1-0 | 2-0-0 | 4-1-0 | 2-0-0 | 7-2-1 | 6-0-0 | 1-0-0 |
| vs. ULM | 2-0-0 | 2-0-0 | 4-0-0 | 7-0-0 | 3-2-0 | 2-0-1 | 2-0-0 | 1-0-0 | 0-0-0 | 3-0-0 | 3-1-0 |
| at LSU | 1-0-0 | 0-0-0 | 2-0-0 | 6-0-0 | 3-0-0 | 10-0-1 | 0-1-0 | 0-0-0 | 5-0-0 | 0-1-0 | 2-0-0 |
| vs. Miss. State | 0-0-0 | 0-0-0 | 2-0-0 | 1-0-0 | 4-2-0 | 2-0-0 | 6-0-0 | 1-0-0 | 6-0-0 | 2-2-0 | 3-0-0 |
| at Missouri | 0-0-0 | 0-0-0 | 1-0-0 | 6-0-0 | 1-1-0 | 2-0-0 | 1-0-0 | 3-0-0 | 4-0-0 | 4-0-0 | 6-2-0 |
| vs. Georgia | 0-0-0 | 0-0-0 | 1-0-0 | 7-0-0 | DNP | 2-0-0 | 3-1-0 | 3-0-0 | 6-0-0 | 3-0-0 | 3-0-0 |
| at Tennessee | 0-0-0 | 0-0-0 | 1-0-0 | 1-0-0 | 0-0-0 | 4-0-0 | 5-0-0 | 1-1-0 | 3-1-0 | 6-1-0 | 1-0-0 |
| at Louisville | 0-0-0 | 0-0-0 | 0-0-0 | 1-0-0 | 5-0-0 | 5-1-0 | 2-0-0 | 0-0-0 | 5-1-1 | 1-1-1 | 0-0-0 |



FOOTBALL

2014 GAME-BY-GAME STARTERS

RETURNING PLAYERS IN BOLD FACE

OFFENSIVE STARTERS

| | TE/WR | LT | LG | С | RG | RT | WR | WR/TE | WR | RB | QB |
|-------------------|---------|---------|--------|------|--------|---------|----------|---------|-------|----------|--------|
| UTM | Borden | Swindle | West | Toth | Meyers | Meadows | Robinson | Timmons | Blue | Heard | Towles |
| Ohio | Herrick | Miller | Mosier | Toth | Meyers | Swindle | Robinson | Timmons | Baker | Kemp | Towles |
| Florida | Borden | Miller | Mosier | Toth | Meyers | Swindle | Robinson | Timmons | Blue | Heard | Towles |
| Vanderbilt | Borden | Miller | Haynes | Toth | Meyers | Swindle | Robinson | Timmons | Blue | Heard | Towles |
| South Carolina | Herrick | Miller | West | Toth | Meyers | Swindle | Robinson | Timmons | Blue | Heard | Towles |
| ULM | Borden | Miller | West | Toth | Meyers | Swindle | Robinson | Shields | Blue | Heard | Towles |
| LSU | Herrick | Miller | West | Toth | Meyers | Swindle | Robinson | Timmons | Blue | Heard | Towles |
| Mississippi State | Shields | Miller | West | Toth | Meyers | Swindle | Robinson | Timmons | Blue | Heard | Towles |
| Missouri | Herrick | Miller | West | Toth | Meyers | Swindle | Robinson | Baker | Blue | Williams | Towles |
| Georgia | Johnson | Miller | West | Toth | Meyers | Swindle | Robinson | Timmons | Blue | Heard | Towles |
| Tennessee | Baker | Miller | West | Toth | Meyers | Swindle | Robinson | Timmons | Blue | Heard | Towles |
| Louisville | Borden | Miller | West | Toth | Meyers | Swindle | Robinson | Herrick | Blue | Heard | Towles |

DEFENSIVE STARTERS

| | DE | DT | DT | DE | MLB | WLB | NICKEL/SLB | СВ | S | S | СВ |
|-------------------|--------|-------|---------|-------|---------|-----------|------------|--------|--------|----------|-------|
| UTM | Dupree | Lewis | Douglas | Smith | Forrest | Henderson | McClain | Tiller | Stamps | Lowery | Quinn |
| Ohio | Dupree | Lewis | Douglas | Smith | Forrest | Henderson | McClain | Tiller | Stamps | Lowery | Quinn |
| Florida | Dupree | Lewis | Douglas | Smith | Forrest | Henderson | Hatcher | Tiller | Stamps | McClain | Quinn |
| Vanderbilt | Dupree | Lewis | Douglas | Smith | Forrest | Henderson | Hatcher | Tiller | Stamps | Lowery | Quinn |
| South Carolina | Dupree | Lewis | Douglas | Smith | Forrest | Henderson | Hatcher | Tiller | Stamps | McClain | Quinn |
| ULM | Dupree | Lewis | Douglas | Smith | Forrest | Flannigan | McClain | Tiller | Stamps | Lowery | Quinn |
| LSU | Dupree | Lewis | Douglas | Smith | Forrest | Henderson | J. Johnson | Tiller | Stamps | McWilson | Quinn |
| Mississippi State | Dupree | Lewis | Douglas | Smith | Forrest | Henderson | Hatcher | Tiller | Stamps | McWilson | Quinn |
| Missouri | Dupree | Lewis | Douglas | Smith | Forrest | Flannigan | McClain | Tiller | Stamps | Lowery | Quinn |
| Georgia | Dupree | Lewis | Douglas | Smith | Forrest | Flannigan | J. Johnson | Tiller | Stamps | Lowery | Quinn |
| Tennessee | Dupree | Lewis | Douglas | Smith | Forrest | Henderson | Hatcher | Tiller | Stamps | Lowery | Quinn |
| Louisville | Dupree | Lewis | Douglas | Smith | Forrest | Flannigan | Hatcher | Tiller | Stamps | McWilson | Quinn |





FOOTBALL

HONORING THE WILDCATS IN 2014

STEVEN BORDEN, TE

· Played in the Medal of Honor Bowl

ALVIN "BUD" DUPREE, DE

- Third-Team All-America by Phil Steele's College Football
- First-Team All-SEC by The Associated Press, SEC Coaches, *Phil Steele's* College Football
- National Defensive Lineman of the Week for the Louisville game by the College Football Performance Awards
- SEC Defensive Lineman of the Week for the South Carolina and Louisville games by the league office
- Selected to play in the Senior Bowl (DNP because of injury)

JOSH FORREST, LB

Third-Team All-SEC by Phil Steele's College Football

LANDON FOSTER, P

 Second-Team Academic All-America by Capital One/College Sports Information Directors of America

MAX GODBY, OG

- National Good Works Team by AFCA/Allstate
- SEC Community Service Team
- Winner of the VanMeter Award for community service by the Univ. of Kentucky
- · Winner of the Sullivan Medallion for humanitarian service by Univ. of Kentucky

GARRETT JOHNSON, WR

· SEC Freshman of the Week for the Florida game by SEC office

AUSTIN MACGINNIS, K

- · First-Team Freshman All-America by Scout.com
- First-Team All-SEC by The Associated Press, SEC Coaches, *Phil Steele's* College Football
- SEC All-Freshman Team by SEC Coaches
- National Placekicker of the Week for the Louisville game by the College Football Performance Awards

RAMSEY MEYERS, OG

SEC All-Freshman Team by SEC Coaches

DARRIAN MILLER, OT

- SEC Offensive Lineman of the Week for the Vanderbilt game
- Played in the East-West Shrine Game

DEMARCO ROBINSON, WR

Played in the NFLPA Collegiate Bowl

ZA'DARIUS SMITH, DE

- · Most Valuable Defensive Player of the East-West Shrine Game
- · Played in the Senior Bowl

JON TOTH, C

· SEC Off. Lineman of the Week by the league office for the UT Martin game

STANLEY "BOOM" WILLIAMS, RB / KOR

- First-Team Freshman All-America kickoff returner by Phil Steele's College FB
- First-Team True Freshman All-America kickoff returner by The Sporting News

SEC ACADEMIC HONOR ROLL

In order to earn a place on the SEC Academic Honor Roll, a studentathlete must meet several qualifications, including a 3.0 grade-point average for his entire career or the previous academic year. Kentucky had 24 players on the 2014 list.

Steven Borden, TE Tyler Brause, LB Mike Douglas, DT Tre Dunn, LB Alvin "Bud" Dupree, DE Landon Foster, P Max Godby, C J. Gruenschlaeger, OG Jojo Kemp, RB Austin MacGinnis, K Kelly Mason, LS Zach Myers, C Reese Phillips, QB Maxwell Smith, QB Za'Darius Smith, DE Max Strong, K Jordan Swindle, OT Fred Tiller, CB Ryan Timmons, WR Jon Toth, C D.J. Warren, FB Zach West, OG Zane Williams, DT Jeff Witthuhn, FB

DEFENSIVE END BUD DUPREE

earned third-team All-America and first-team All-SEC accolades.



UGURAL SEASON

ISIOR PANDI

99

LI FOUNDATION hat Still UNIVERSITY OF KENTUCKY UNIVERSITY OF KENTY AS A MEMBER OF THE 2015 COLLEGE FOOTBALL HALL OF L December 8. 2015 - 0





KENTUCKY FOOTBALL HISTORY



From UK's first All-American, Clyde Johnson, to its most recent, Bud Dupree; from Professor A.M. Miller to Coach Mark Stoops; from old Stoll Field to Commonwealth Stadium; from the Southern Intercollegiate Athletic Association to the Southeastern Conference; and with all the ensuing changes, Kentucky football holds a unique and storied tradition that began in 1881.

UK football holds a captivating list of firsts: UK was the first Southeastern Conference team to introduce football, which it did in 1881; UK played in the first and only Great Lakes Bowl in 1947, defeating Villanova, 24-14; Kentucky tackle Bob Gain was awarded the 1950 Outland Trophy, making him the first player from the SEC to claim the honor; the Wildcats' Nat Northington was the first African-American player to sign with a Southeastern Conference institution and the first to play in a league contest – vs. Ole Miss in 1967, and in 1969 Wilbur Hackett became the first African-American captain for any SEC team. Then, in 1989, UK became the first SEC school to win the coveted College Football Association Academic Achievement Award for highest graduation rate. In 124 seasons, Kentucky has participated in

the clumsy score of 7 1/4 to 1. The game of football resembled more of a rugby form and the scoring procedure is still unclear. Though football came to Kentucky in 1881, it quickly vanished after the three-game season. UK finished 1-2 in the inaugural campaign, but the lid was shut on UK football for the next nine seasons.

Football returned to the University of Kentucky in 1891, when UK defeated Georgetown College, 8-2, on April 10, 1891. The sport would not again be interrupted until the 1943 season because of World War II.

The first known head football coach at Kentucky was Professor A.M. Miller, who the students asked to coach despite his admitted limited knowledge of the game. Miller began the 1892 season, then graciously stepped aside later in the year for John A. Thompson, who had more experience with the sport.

Some successful years in the early 1900s dot the UK record book. Kentucky finished 7-1 in 1903 under Coach C.A. Wright; 9-1 in 1904 under Coach F.E. Schact; 9-1-1 in 1907 with Coach J. White Guyn, and 9-1 in 1909 under E.R. Sweetland.

The greatest UK team of that era was the 1898 squad, known simply to Kentuckians as "The

One of the most impressive collegiate staffs assembled was Blanton Collier's 1959 coaching staff.

From left: Ed Rutledge, Howard Schnellenberger, Ermal Allen, Collier, Don Shula, John North, Bob Cummings, and Bill Arnsparger.

compiled a 23-5 mark in three seasons (1909-10, 12). His best year was 9-1 in '09. Gamage took the reins of the UK program in 1927 and remained until following the 1933 campaign. In between, Gamage led the Wildcats to a combined 32-25-5 record. His best season was 6-1-1 in '29.

One of Gamage's brightest moments came during the 1930 season. During the 57-0 blanking of Maryville, UK running back Shipwreck Kelly rushed for a school-record 280 yards in leading the Cats.

More than a decade after Gamage had left UK, a young man by the name of Paul "Bear" Bryant arrived on the scene at Lexington in 1946. Bryant quickly grabbed the UK program by the collar and turned the Cats into a national power.

Bryant took UK to eight consecutive winning seasons (1946-53) and helped the Wildcats claim their first national championship and Southeastern Conference championship in 1950. He also sent UK squads to four bowl games which included the 1947 Great Lakes Bowl, 1950 Orange Bowl, 1951 Sugar Bowl, and the 1952 Cotton Bowl.

The biggest win in UK football history came under Bryant. After leading Kentucky to its first SEC title and a 10-1 regular-season record, UK found itself matched

> with defending national champion Oklahoma in the 1951 Sugar Bowl. The Wildcats scored early and held off the Sooners, 13-7, breaking

Kentucky has claimed one national championship, won two SEC championships, and appeared in 15 bowls.

1,230 contests. UK football has won one national championship, two Southeastern Conference championships and appeared in 15 bowls.

UK football has had 16 National Football League first-round draft choices, one Outland Trophy winner, 24 first-team All-Americans (selected 28 times), 15 Academic All-Americans (selected 18 times), 75 first-team All-SEC players (selected 101 times), and 564 Academic All-SEC selections.

Kentucky football got its start on Nov. 12, 1881. Kentucky, known in those days as A&M College, Kentucky State College and/or State University of Kentucky, defeated Kentucky University by Immortals." To this day, the Immortals remain the only undefeated, untied, and unscored upon team in UK football history. The Immortals were coached by W.R. Bass and ended the year a perfect 7-0-0, despite an average weight of 147 pounds per player. Victories came easily for this squad, as the Immortals raced by Kentucky University (18-0), Georgetown (28-0), Company H of the 8th Massachusetts (59-0), Louisville Athletic Club (16-0), Centre (6-0), 160th Indiana (17-0) and Newcastle Athletic Club (36-0).

Besides Bass, two of the most successful coaches in the early stages of UK football were E.R. Sweetland and Harry Gamage. Sweetland

Oklahoma's 31-game winning streak which is currently the ninth-longest in NCAA history.

In the 1990s, research by Jeff Sagarin, who compiles the Sagarin Computer Ratings for USA Today, indicated that UK is the national champion for the 1950 season under that ranking system.

Also under Bryant, tackle Bob Gain became the first UK and SEC player to win the Outland Trophy in 1950. Other standouts in the Bryant era included George Blanda, All-American Babe Parilli, and eventual UK coach Jerry Claiborne.

Bryant left Kentucky following the 1953 season.





Coach Bear Bryant guided Kentucky to eight consecutive winning seasons and four bowl games from 1946-53.

He compiled an impressive 60-23-5 record in eight years. Bryant's 60 victories are still a UK football record for head coaches.

Blanton Collier had the task of following in Bryant's footsteps. He stayed eight years at UK as well, etching a 41-36-3 record from 1954 to 1961. Kentuckians best remember Collier for his 5-2-1 record against arch-rival Tennessee. He coached All-Americans Lou Michaels (1957-58) and Howard Schnellenberger (1955) at UK. Charlie Bradshaw became the head mentor at UK in time for the 1962 season. Bradshaw, a UK graduate who lettered four years (1946-49), managed only a 25-41-4 record in seven seasons. One highlight of his term at UK came in 1964, a 27-21 upset of No. 1-ranked Ole Miss in Jackson, Miss.

John Ray entered the scene in 1969 as head coach. In four years, Ray was 10-33. His biggest win came during his first year as Kentucky again victimized Ole Miss and Archie Manning. The Cats upset the Rebels, 10-9, in Lexington.

The Fran Curci era began in 1973, the same year Kentucky moved from ancient Stoll Field/McLean Stadium to spacious Common-wealth Stadium. Though Curci had only one winning campaign during his first three years, things got interesting beginning with the 1976 season. UK ended the '76 year with an 8-3 record and its second SEC championship.

Kentucky helped secure its second league title on the strength of a 62-yard touchdown pass from Derrick Ramsey to Greg Woods to beat Tennessee, 7-0, at Knoxville, Tenn. The victory clinched a berth in the Peach Bowl against North Carolina, UK's first postseason appearance in 25 years. Before a UK contingent estimated at 25,000, the Cats blanked the Tar Heels, 21-0.

The following year, Kentucky went on NCAA probation. Despite an early season loss at Baylor, the Wildcats rolled to an impressive 10-1 record doing it the hard way. Kentucky defeated Penn State (24-20) in University Park, Pa., defeated LSU (33-13) in Baton Rouge, La., blanked Georgia (33-0) in Athens, Ga., and beat Florida (14-7) in Gainesville, Fla.

In the Curci era, players like Sonny Collins (UK career leader with 3,835 yards rushing), All-Americans Warren Bryant and Art Still and multi-talented Derrick Ramsey, wore the blue and white. In all, Curci worked nine years, the longest term of any UK head coach.

Jerry Claiborne answered the call of his alma mater in December of 1981 and was named the school's 31st head football coach. Claiborne had played at UK from 1946-49 and was an assistant coach under Bryant at UK in 1952-53.

After an 0-10-1 mark in Claiborne's first season, his 1983 squad tied for the nation's most improved program with a regular-season record of 6-4-1 and a berth in the Hall of Fame Bowl.

Kentucky improved in 1984, finishing with a 9-3 record which included a thrilling 20-19 win over Wisconsin in the '84 Hall of Fame Bowl.

Claiborne won 41 games during his eight seasons with the Wildcats. Claiborne and Bryant are the only two UK coaches to win at least five games in seven consecutive seasons.



Other legendary Kentucky football names include Art Still (above), who earned consensus first-team All-America honors at defensive end in 1977 and All-America quarterback Tim Couch (left), who led Kentucky to its first New Year's Day Bowl appearance in 47 years in the 1999 Outback Bowl.

During Claiborne's tenure, Kentucky captured the 1989 CFA Academic Achievement Award. UK led the SEC in SEC Academic Honor Roll selections (68) during the Claiborne era, including a then-league record of 17 players named to the 1989 honor roll.

Individually, quarterback Bill Ransdell played under Claiborne and left as UK's all-time leader in passing and total offense. Mark Higgs departed as the school's second-leading rusher and tackle Oliver Barnett set a UK record with 26 quarterback sacks.

After Claiborne's retirement, Bill Curry took over as head coach in 1990. The highlight of Curry's term came in 1993 as the Wildcats played in the Peach Bowl.

In 1994, the Wildcats faced intrastate rival Louisville for the first time in 70 years and defeated the Cardinals 20-14 in front of a then-record 59,162 fans in Commonwealth Stadium.

The 1995 season was highlighted by tailback Moe Williams, who rushed for 1,600 yards, broke three SEC records, and broke or tied 15 school records. Williams had 429 all-purpose yards in a win at South Carolina, the second-highest single-game total in NCAA history.

The arrival of Coach Hal Mumme in 1997 unleashed a lightning bolt of enthusiasm for Kentucky football. Mumme's dynamic "Air Raid" offense put UK among the national leaders in passing yardage and total offense and the '97 team broke or tied 51 school records and 15 Southeastern Conference records.

Kentucky returned to the bowl scene in 1998 when

the Wildcats won seven games. Quarterback Tim Couch was a first-team All-American, SEC Player of the Year, and a finalist for the Heisman Trophy while rewriting NCAA, SEC, and UK record books. Wide receiver Craig Yeast became the leading pass catcher in SEC history. The Wildcats capped their season by playing Penn State in the Outback Bowl, the school's first New Year's Day bowl game in 47 years.

Following the Outback Bowl season, Commonwealth Stadium was expanded. UK enclosed both end zones and added personal suites in time for the 1999 season, boosting seating capacity to 67,606. The Wildcats celebrated the stadium expansion with another bowl season. All-America tight end James Whalen helped lead UK to the 1999 HomePoint.com Music City Bowl, marking the school's first back-to-back bowl appearances since 1983-84.

Guy Morriss coached the Wildcats in 2001-02. He guided UK to seven wins in '02, but the Wildcats could not go to a bowl game because of NCAA probation. Derek Abney returned six kicks for touchdowns, more than any player in one season in NCAA history, and was named first-team All-



America along with punter Glenn Pakulak. Pakulak emerged as the best punter in school history and won the Mosi Tatupu Award as National Special Teams Player of the Year.

Inheriting a roster weakened by probation was the major obstacle for Rich Brooks when he took over as head coach in 2003. Brooks' rebuilding efforts began bearing fruit in 2006. The Wildcats had their best season in 22 years by winning eight games, including a 28-20 upset of highly favored Clemson in the Gaylord Hotels Music City Bowl.

Led by quarterback Andre' Woodson, tailback Rafael Little, wide receiver Keenan Burton, tight end Jacob Tamme and linebacker Wesley Woodyard, the 2007 season contained some of the most exciting moments in school history.

UK notched its first win over a Top-10 opponent in 30 years with a dramatic comeback victory over No. 9 Louisville. UK reached the Top-10 rankings for the first time since 1977 and the popular "ESPN GameDay" crew made its first visit to campus. UK also knocked off No. 1-ranked LSU -- the eventual national champion -- with a 43-37 triple-overtime thriller. The campaign was capped with another Music City Bowl win, this time over traditional power Florida State.

FOOTBALL

Kentucky capped the 2008 season with a win over East Carolina in the AutoZone Liberty Bowl, the first time in school history that UK won bowl games in three consecutive seasons.

Brooks retired following the 2009 season, handing the reins to former Wildcat player and long-time assistant coach Joker Phillips. Sparked by All-America receiver Randall Cobb, Phillips became the first head coach in UK history to take the Wildcats to a bowl game in his first season, completing a school-record streak of five-straight postseason appearances. Another highlight of Phillips' term was ending the 26-year losing streak vs. Tennessee with a 10-7 win over the Volunteers in 2011.

A new era began in 2013 with the hiring of Mark Stoops as head coach. Stoops and his staff are making a huge impact in recruiting as he works to rebuild the program.

WILDCAT TRADITIONS & LEGENDS

Below is a closer look at some of the traditions and history which has molded the past 124 seasons of Kentucky football. Some of the anecdotes were derived from the book, "The Wildcats," which was written by former UK Sports Information Director Russell Rice.

1A AND 1B

During the course of his legendary career, Coach Paul "Bear" Bryant was known as an innovator of introducing changes in the game of football. One change Bryant introduced during his tenure at Kentucky was the use of a unique



Rich Brooks led the Wildcats to an unprecedented four consecutive bowl appearances and three bowl victories during his seven-year tenure (2003-09) as UK's head coach.

number system to identify twins Harry and Larry Jones, who both lettered three years (1950-52) with the Wildcats. Harry wore 1A and Larry wore 1B. Harry led the Wildcats in all-purpose yardage in 1951 with 964 while Larry led UK in kickoff returns (21.1 avg) in 1952.

BLUE AND WHITE

The University of Kentucky adopted blue and white as its official colors in 1892. Originally, UK students had decided on blue and yellow prior to the Kentucky-Centre football game on Dec. 19, 1891. The shade of blue came about when a student asked the question, "What color blue?" Richard C. Stoll, who

lettered on the 1893-94 football teams, pulled off his necktie and held it up. The students adopted that particular shade of blue in Stoll's necktie. A year later, UK students dropped yellow for white.

RICH BROOKS

Rich Brooks coached the Wildcats from 2003-09 and became the first coach in school history to go to four-straight bowl games. After enduring three years of rebuilding caused by an NCAA probation, Brooks guided UK to postseason play from 2006-09, winning a school-record three straight bowls following the 2006, '07 and '08 seasons.



Coach Jerry Claiborne gets a victory ride following UK's win at Tennessee in 1984. Claiborne was inducted into the College Football Hall of Fame in 2000.

PAUL "BEAR" BRYANT

Paul Bryant, one of the greatest coaches in college football history, spent eight years at UK (1946-53) and produced a 60-23-5 (.710 pct.) record. The 60 victories are the most by any UK football coach. He led the Wildcats to four bowl games and their first Southeastern Conference title in 1950. He coached such UK stars as George Blanda, Jerry Claiborne, Bob Gain, Babe Parilli, Doug Moseley, Wilbur Jamerson and Steve Meilinger.



FOOTBALL

UK CHEERLEADERS 20-TIME NATIONAL CHAMPIONS

The Kentucky cheerleading squad won an unprecedented 20th national cheerleading championship in 2014 at the competition sponsored by the Universal Cheerleaders Association. The cheerleaders have won the UCA national title in 1985, 1987, 1988, 1992, 1995-2002, 2004-06, 2008-10, 2012 and 2014. They have been the runners-up on six occasions. Jomo Thompson is coach of the cheerleaders and T. Lynn Williamson is the cheerleader advisor. A total of 40 students comprise the squad, 16 of whom represent the school at the championship.

JERRY CLAIBORNE

After lettering three years (1946-49) as a player and serving two seasons (1952-53) as an assistant coach at Kentucky, Jerry Claiborne returned to his alma mater in 1982 as UK's 31st head football coach. Claiborne stepped down after 28 years as a collegiate head coach in 1989. He led the Wildcats to two bowls and four non-losing seasons. During his era, Kentucky placed more players (68) on the SEC Academic Honor Roll than any league school, including a then-record 17 in 1989. Claiborne also led UK to a national academic title by capturing the 1989 CFA Academic Achievement Award. His eight-year UK record was 41-46-3. Overall, Claiborne finished 21st among Division I coaches with 179 career victories and 179-122-8 in all games. He was inducted into the College Football Hall of Fame in Aug. 2000.

CFA ACADEMIC ACHIEVEMENT AWARD

The University of Kentucky became the first Southeastern Conference institution to win the College Football Association Academic Achievement Award after claiming the prestigious honor in 1989. The Academic Achievement Award is given to the CFA institution with the highest graduation rate of its football program based on a five-year period. UK had graduated 90 percent (18 of 20) of its incoming freshman signee class of 1983, thus earning the honor in May, 1989. A year earlier (1988), UK finished second with a graduation rate of 90.5 percent. Kentucky earned honorable mention honors in 1988, '91, '93, '94 and 2010, for having graduated better than 70 percent of its incoming freshman class.

BLANTON COLLIER AND THE STAFF

Blanton Collier had the challenge of following Paul Bryant as head football coach at the University of Kentucky. But, Collier posted a fine 41-36-3 record in eight seasons at UK. Kentuckians best remember Collier for his record against arch-rival Tennessee which stood at 5 wins, 2 losses, and 1 tie. Standouts such as Howard Schnellenberger, Lou Michaels, Tom Hutchinson, Bobby Cravens, Calvin Bird and Irv Goode played under Collier. One fascinating item in Collier's tenure was the football coaching staff he assembled in 1959. The 1959 UK staff included Collier, Ed Rutledge, Howard Schnellenberger, Ermal Allen, Don Shula, John North, Bob Cummings and Bill Arnsparger.



The goalposts came down after UK's 1997 overtime win against Alabama.



Bear Bryant's Sugar Bowl champion Wildcats earned the 1950 national title, according to the Sagarin computer ratings.

FRAN CURCI

The Fran Curci era (1973-81) was one of ups and downs at the University of Kentucky. Curci remained at UK for nine seasons, the longest tenure of any UK football coach, and posted a 47-51-2 record. The ups consisted of sharing the 1976 Southeastern Conference title with Georgia, a 21-0 blanking of North Carolina in the '76 Peach Bowl, and a 1977 squad which boasted a 10-1 record and No. 5 national ranking. The down was probation which forced the '77 squad to miss a certain bowl invitation.

DIGIURO SCHOLARSHIP

The Trent DiGiuro Memorial Scholarship was established in the autumn of 1994 in honor of the Wildcat offensive guard who died in July of that year. The scholarship is awarded each year to a walk-on football player who has completed his eligibility, maintained a cumulative grade point average of at least 2.5, and has exemplified the dedication, determination, hard work and leadership typified by Trent DiGiuro. If there is no suitable walk-on candidate that year, the scholarship will go to a team manager or trainer who meets the above criteria. The scholarship was established by DiGiuro's family and friends. The 2014 winner of the scholarship was manager Michael Burchett.

FORWARD PASS

The first forward pass attempted by a University of Kentucky football player was thrown on Oct. 13, 1906, by quarterback Earl Stone as the Wildcats faced Eminence Athletic Club. This was the first year the forward pass was legalized by national rules. Accounts from this early contest do not indicate if the first forward UK pass was completed.



FOOTBALL

GOALPOSTS

The Commonwealth Stadium goalposts have been torn down twice since the stadium opened in 1973.

They were first toppled on Oct. 4, 1997, following Kentucky's 40-34 overtime win vs. Alabama. It was Kentucky's first victory against the Crimson Tide in 75 years, prompting the UK student body to storm the field. "If I weren't so old, I'd have torn them down myself," said then-UK Athletics Director C. M. Newton.

It happened again on Nov. 4, 2006, after the Wildcats' dramatic 24-20 triumph over Georgia. It was UK's first win over the Bulldogs in 10 years and the crowd brought down the east goalpost.

Citing safety concerns, UK has installed collapsible goalposts, which will prevent repeats of the popular -- but potentially dangerous -- celebration ritual.

GOVERNOR'S CUP


The Governor's Cup was created in 1994 as the trophy for the winner of the Kentucky-Louisville game. Donated by Kroger at a cost of \$23,000, the Governor's Cup stands 33 inches tall and weighs 110 pounds. The trophy's base and upright columns are hand-milled black marble. The glass components are comprised of Optic grade crystal. All metal parts are 23-karat, gold-plated brass. The cup itself is solid pewter with a 23-karat gold-plated finish. The Governor's Cup was designed by Kendall Costner and sculpted by James Corcoran of Bruce Fox, Inc. The UK-U of L series was renewed in 1994 with the Wildcats winning the game, 20-14.

HOMECOMING GAMES

As is the case of most institutions, Homecoming football games are special. Kentucky is no exception. Alumni and old friends converge on the UK campus each fall for Homecoming Day, highlighted by a Kentucky football game. The first Homecoming Day occurred on Nov. 25, 1915, as Kentucky defeated Tennessee, 6-0. Though records are sketchy, Kentucky has hosted a Homecoming game every year since 1946 and owns a 48-21 record in those 69 contests.

THE IMMORTALS

Simply known as "The Immortals," the 1898 University of Kentucky football squad still remains as the only undefeated, untied, and unscored on Wildcats club in school history. The Immortals outscored opponents 180-0 while posting a perfect 7-0-0 record. Roscoe Severs served as team captain under coach W.R. Bass. The closest of all seven games was a 6-0 victory over Centre College.



In 1965, Nate Northington became the first African-American football player to sign with an SEC school.

CAWOOD LEDFORD

The legendary "Voice of the Wildcats" was none other than Cawood Ledford. For 39 years, Cawood called Wildcats football and basketball. His voice alone symbolized UK Athletics. Cawood called his last UK football game vs. Tennessee on Nov. 23, 1991, and retired from the microphone following the 1991-92 basketball season.

MASCOTS

The Wildcat mascot originated during the 1976-77 year at Kentucky. Gary Tanner was the original Wildcat, entertaining fans at Commonwealth Stadium, Rupp Arena and Memorial Coliseum during athletic events.

Today, the Wildcat mascot also attends academic functions and generally serves as a friendly ambassador for the University.

Scratch, another costumed mascot, was unveiled in August of 1996. During UK games, the Wildcat and Scratch entertain with enthusiastic dances and cheers.

In the past, UK had a live wildcat mascot that has resided in the Kentucky Department of Fish and Wildlife's Salato Wildlife Center three miles west of Frankfort on US 60. The most recent live mascot was named "Blue." Through the years, UK has had other official live mascots with colorful names. Records indicate that the first wild animal, named "Tom," was given to the University in 1921. Other live mascots followed, including "TNT," "Whiskers," "Hot Tamale" and "Colonel."

MINUS NINETY-THREE

The University of Kentucky holds the Southeastern Conference record for fewest yards

allowed rushing in a single game. Kentucky limited Kansas State to minus-93 yards on the ground as UK defeated Kansas State, 16-3, on Sept. 19, 1970, in Lexington. Kentucky defenders sacked KSU quarterbacks Lynn Dickey (2) and Max Arreguin (5) seven times while intercepting three of their passes. Ironically, KSU outgained UK in total offense 214-107 as Dickey and Arreguin combined for 307 yards in the air.

NATIONAL CHAMPIONS

Kentucky is the 1950 national champion, according to Jeff Sagarin, who handles computer rankings for USA Today. Sagarin, who has generated computer ratings since the 1970s, has reconstructed earlier seasons and his computer rates the Wildcats as tops for the 1950 campaign.

At the time, the national champs were crowned after the regular season but before the bowl games. UK finished the regular season with a 10-1 record and No. 7 ranking before knocking off No. 1 Oklahoma, 13-7, in the Sugar Bowl. Four teams can lay claim to the 1950 title, according to the official NCAA record book. Six selectors went with Oklahoma (final record 10-1), six picked Tennessee (11-1), two chose Princeton (9-0), and one – the Sagarin ratings – named Kentucky (11-1).

THE FIRST NIGHT GAME

The University of Kentucky was one of the first institutions to play intercollegiate football at night. The first UK home night game was played on Oct. 5, 1929, at Stoll Field as Kentucky defeated Maryville, 40-0. Kentucky did not play more than one home night game per season until 1946.

NIGHT GAMES

Kentucky began holding its October home football games during the evening hours in 1949. UK and Keeneland Race Course, located in Lexington, have enjoyed a close relationship through the years and assist in giving UK faithful an opportunity to enjoy two of the Commonwealth's best-loved events in October football and horse racing. With the traditional post time at Keeneland for the thoroughbred races at 1:15 p.m., UK began moving its October home games to night during the 1949 season. The only occasion UK has not conducted its October home games in the evening is to accommodate live national or regional television.

NATE NORTHINGTON

Nate Northington of Louisville became the first black player to sign with the University of Kentucky and a Southeastern Conference institution. Northington signed a national letter-of-intent with UK in December of 1965. He later became the first African-American football player to play in



FOOTBALL

an SEC vs. SEC game, appearing in the UK-Ole Miss game in Lexington on Sept. 30, 1967.

Northington, who was known as "Nat" during his playing days, has written an autobiography, Still Running, that was published in 2014.

OUTLAND TROPHY

Two-time All-American Bob Gain is the only player in University of Kentucky football history to be awarded the Outland Trophy, signifying the best interior lineman in collegiate football. Gain was awarded the 1950 Outland Trophy after helping lead UK to its first Southeastern Conference title and a 10-1 regular-season record. Besides being the first UK player to claim the award, Gain was also the first SEC player to be given the award.

THE PRINCE OF WALES

The Kentucky Wildcats gave Prince Charles, the Prince of Wales, his first taste of American football on Oct. 22, 1977. That's right, Prince Charles' first football game was the UK-Georgia matchup at Athens. Prince Charles was introduced to UK Coach Fran Curci and All-American Art Still at halftime. After looking at the 6-6 Still, Prince Charles said, "You're a tall one aren't you?" Still and Co. blanked the Bulldogs on this day, 33-0, on their way to a 10-1 record.

RED DOC, BLACK DOC

A pair of cousins named William Rodes played football for the University of Kentucky during the early 1900s. To distinguish one from the other, one was nicknamed "Red Doc" and the other "Black Doc." William "Red Doc" Rodes lettered three years (1909, 11-12) as a 140-pound halfback and defensive end. William "Black Doc" Rodes lettered two years (1915-16) as quarterback. Black Doc was considered by many to be one of the best open-field runners in that era. He also placekicked and personally delivered UK's 6-0 victory over Tennessee in 1915 with field goals of 45 and 43 yards.

RUSSELL RICE

Longtime UK sports information director Russell Rice was recognized as the historian of Wildcats football. Rice retired from the UK Athletics Department in 1989 after serving 18 years as sports information director. He came to UK in 1967 as assistant SID, then was named sports information director in 1969. Rice authored the book, "The Wildcats," which details Kentucky football and its history. After his retirement from UK, Rice wrote a weekly historical column for *The Cats' Pause* magazine and continued to be a rich historical resource for the UK media relations office. He was inducted into the UK Athletics Hall of Fame in 2012. Rice passed away in 2015.

KENTUCKY FIGHT SONG

On, on U of K, we are right for the fight today,

Hold that ball and hit that line, Every Wildcat star will shine, We'll fight, fight, fight, For the blue and white, As we roll to that goal, varsity, And we'll kick, pass and run, 'til the battle is won, And we'll bring home the victory.

MY OLD KENTUCKY HOME

The sun shines bright on my old Kentucky home, 'Tis summer, the people are gay; The corntop's ripe and the meadow's in the bloom, While the birds make music all the day.

(Chorus)

Weep no more, my lady! Oh! Weep no more today! We will sing one song for my old Kentucky home, For my old Kentucky home far away. The young folks roll on the little cabin floor, All merry, all happy, and bright; By-n-by hard times come a-knocking

at the door,

Then my old Kentucky home, goodnight!

UK ALMA MATER

Hail Kentucky, Alma Mater! Loyal sons and daughters sing; Sound her praise with voice united; To the breeze her colors fling. To the Blue and White be true; Badge triumphant age on age; Blue, the sky that o'er us bends; White, Kentucky's stainless page.

STOLL FIELD/MCLEAN STADIUM

Stoll Field/McLean Stadium was the first home for Kentucky football. The stadium was located adjacent to Memorial Coliseum and served as UK's football home since 1916. The University Board of Trustees voted to name the playing field "Stoll Field" and the actual grandstand structures as "McLean Stadium," thus the often confusing double names. Stoll Field was named in honor of the late Judge Richard C. Stoll, a prominent alumnus, trustee and benefactor of UK. Stoll Field was dedicated on Oct. 14, 1916. McLean Stadium was dedicated on Nov. 1, 1924, in memory of Price Innes McLean, a regular center on the 1923 UK squad who died as a result of injuries sustained in the Kentucky-Cincinnati game on Nov. 6, 1923. The final seating capacity of Stoll Field/McLean Stadium was 37,000 during its last year of use, 1972.

THE THIN THIRTY

When Blanton Collier stepped down as head football coach at Kentucky following the 1961 season, UK promptly named former Wildcats player Charlie Bradshaw as its 28th coach. Bradshaw inherited a squad of 88 players left from Collier's 5-5-0 team in '61. Bradshaw promised his new UK squad hard work and talked of training to an absolute peak of condition. His conditioning tactics took their toll as more than 50 players left the squad, leaving 30 to open the season against Florida State and prompting the name "Thin Thirty." The Thin Thirty finished 3-5-2 with victories over Detroit (27-8), Vanderbilt (7-0) and arch-rival Tennessee (12-10). The ties were against Florida State (0-0) and Georgia (7-7).

WILDCATS NICKNAME

The nickname "Wildcats" became synonymous with UK shortly after a 6-2 football victory at Illinois on Oct. 9, 1909. Commandant Philip Carbusier, then head of the military department, told a group of students in a chapel service following the game that the Kentucky football team had "fought like wildcats." The nickname grew in popularity and was adopted by the university.



Stoll Field/McLean Stadium was home to Kentucky football for 56 years (1916-1972).



FOOTBALL

WINNING STREAK

Kentucky ended one of the longest winning streaks in college football history when the Wildcats faced Oklahoma in the 1951 Sugar Bowl.

Kentucky was coming off its first Southeastern Conference title and brought in a 10-1 record. Oklahoma entered as national champions and riding a 31-game winning streak. A pair of Wilbur Jamerson scores - a 22-yard pass from Babe Parilli and a one-yard run - was all UK needed in picking up a 13-7 upset of the Sooners.

At the time, the 31-game winning streak was the fifth-longest in NCAA history and today it still ranks as the ninth-longest in NCAA history.

THE YEAR (1977-78)

Perhaps the most successful year in UK Athletics occurred during the 1977-78 academic year at the University of Kentucky. The 1977 Wildcats football squad, under Fran Curci, raced to a 10-1 record and ended the year ranked No. 5 by The Sporting News. Highlights were victories over North Carolina (10-7), West Virginia (28-13), Penn State (24-20), LSU (33-13), Georgia (33-0), Florida (14-7) and Tennessee (21-17). On the basketball side, UK wrapped up its fifth NCAA title by defeating Duke, 94-88, at St. Louis. The UK basketballers ended the campaign with a 30-2 record under Joe B. Hall.

THE YEAR (1950-51)

An argument to the most successful year in UK Athletics is the 1950-51 academic year. UK football, under Paul Bryant, ended the 1950 regular season with a 10-1 record and ranked No. 7 nationally by both A.P. and U.P.I. The Wildcats then proceeded to snap national champion Oklahoma's 31-game winning streak with a 13-7 victory in the Sugar Bowl. Kentucky has been named national champion for the 1950 season by the Sagarin Ratings. On the basketball front, Adolph Rupp gave UK its third national title by defeating Kansas State, 68-58, at Minneapolis, Minn. The Wildcats ended the year 32-2.

Kentucky Superfan JIM BROMN

If it has to do with Kentucky football, Jim Brown has seen it all.

When the 96-year-old Brown began attending UK football games, Franklin D. Roosevelt was president, bread cost a few cents a loaf, and Bear Bryant was just a cub.

With one exception we'll get to later, Brown was present for every UK home football game from 1938 until his streak ended during the 2009 season -- a total of 412 home games.

"I'm all for Kentucky football," Brown said. "I liked football from an early age, when I was a little kid in Western Kentucky. Football was the big thing in the 1920s and I followed UK in the sports pages."

Brown's streak began in 1938 when he enrolled as a UK freshman. A standout halfback in high school, he had hoped to play for the Wildcats, but was unable to try out for the team because he had to work his way through school. That didn't stop him from going to the games. In fact, it took a world war to separate Brown from Kentucky football.

"I was in a race with Uncle Sam to graduate before I got inducted into the service," Brown said. "I graduated in 1942 and got sent to Wright Field in Dayton. You couldn't get gasoline, and I didn't have a car anyway, so I caught the train from Dayton to Cincinnati to Lexington to see the games that season. I didn't miss any games in 1943 because, like a lot of schools, UK didn't field a team that year."

World War II finally got bigger than Kentucky football in 1944. Brown was a navigator/bombardier on a B-25 in Asia, part of a squadron called the "Burma Bridge Busters," definitely too far for a weekend excursion to catch the Cats. But he was discharged just in time for the 1945 season, and he didn't miss a home game for 64 straight seasons. (An interesting side note is that the "Burma Bridge Busters" were the subject of a 2003 documentary by the History Channel. Brown was one of the members of the squadron who was interviewed and featured in the documentary.)

A member of what has become known as "The Greatest Generation," Brown helped build America – literally. He was involved with the construction business, a lumber company, and in real estate.

Even his marriage had a tie to Kentucky football. He married Caroline Rodes, daughter of William "Black Doc" Rodes, a UK football star in 1914-16.

The Browns didn't always live in Lexington but all the while he kept turning out to see his favorite team.

"I always worked on Saturday mornings (at the lumber company). I left a lot of people standing in the store, saying 'I have to go to Lexington," Brown recalled with a laugh. "I wasn't trying to set a record. It just happened."

Brown's favorite gridiron memories involve the 1949-50-51 teams that played in the Orange, Sugar and Cotton Bowls, along with the mid-1970s teams that won an SEC championship and a Peach Bowl.

"People who go back that far feel that our 1950 team probably was our best," said Brown, referring to the Wildcat squad that is the 1950 national champion, according to the Sagarin computer ratings. "(Quarterback) Babe Parilli was as good at deception as anyone I've ever seen. I was in a game in Atlanta against Georgia Tech, and a Tech fan was sitting beside me. He said, 'It looks like Parilli is shaking hands with everybody in the backfield before he hands the ball off.'

"That bunch in 1977 was probably the second-best team we've had," Brown continued. "They had a lot of terrific athletes, especially (future NFL stars) Art Still and Derrick Ramsey."

As much as he enjoys talking about the past, Brown is just as excited about the present and future. After 52 years of marriage, wife Caroline passed away in 1999. He married again in 2002, and new wife Mary Anne Goodson Brown also is a UK grad.

Brown is happy with the progress made at the University.

"We're going in the right direction with Mltch Barnhart ... The whole university is charting an exciting course."

Brown's streak finally came to an end when an illness forced him to miss the Alabama game in 2009. However, he continues to go to Kentucky games when health permits. And, he's a model of faithfulness in more than football. He had a decadeslong streak of perfect attendance at the Lexington Rotary Club. He's also a pillar of Crestwood Christian Church, where he is an elder emeritus. Asked about his consistency, Brown replied in what must be the understatement of the year.

"I've always had a tendency to be loyal," he said.





UK'S ALL-AMERICA & ALL-SEC SELECTIONS

FIRST-TEAM ALL-AMERICANS

| 1942 | Clyde Johnson, Tackle (AP) |
|--------------|---|
| 1949 | Bob Gain, Tackle (All-Players, NY Sun, NEA) |
| 1950 | Bob Gain, Tackle |
| | (AP, UPI, INS, Camp, NEA, CP, FWAA-Look, AAB, FD,NYNews) |
| 1950 | Babe Parilli, Quarterback |
| | (AP, INS, Camp, Colliers, |
| 1951 | NY News, <i>Sporting News</i> , AAB) Babe Parilli, Quarterback |
| | (UP, INS, Camp, NEA, CP, AAB, |
| 1051 | NY News, All-Players) |
| 1951 1952 | Doug Moseley, Center (AP, FWAA-Look) Steve Meilinger, End (NEA, All-Players) |
| 1952 | Steve Meilinger, End (NEA, Colliers, AAB) |
| 1953 | Ray Correll, Guard |
| 1000 | (FWAA-Look, Chicago Tribune) |
| 1955 | Howard Schnellenberger, End (AP) |
| 1956 | Lou Michaels, Tackle |
| | (UPI, NA, Camp, Colliers,NY News) |
| 1957 | Lou Michaels, Tackle |
| | (AP, NEA, Camp, FWAA-Look, |
| 1001 | Coaches, NY News, Sporting News) |
| 1961 1963 | Irv Goode, Center (Time) |
| 1965 | Herschel Turner, Tackle (Time) Sam Ball, Tackle |
| 1305 | (UPI, NEA, Camp, FWAA-Look, |
| | Coaches, Time, <i>Sporting News</i>) |
| 1965 | Rodger Bird, Halfback |
| | (Time, NBC) |
| 1965 | Rick Norton, Quarterback |
| | (Time, NBC) |
| 1974 | Elmore Stephens, Tight End (Time) |
| 1974 | Rick Nuzum, Center (NEA) |
| 1976 1977 | Warren Bryant, Tackle (Coaches, Camp) Art Still, End (AP, UPI, NEA, Coaches, |
| 1977 | FWAA, Camp, Sporting News, |
| | Football News) |
| 1989 | Mike Pfeifer, Off. Tackle |
| | (Football News, Mizlou) |
| 1998 | Tim Couch, Quarterback |
| | (Camp, FWAA, AAFF) |
| 1999 | James Whalen, Tight End |
| | (AP, Camp, FWAA, AAFF, |
| 2002 | CNN/SI, CBS SportsLine) Derek Abney, Kick Returner (AP, |
| 2002 | FWAA, Camp, Sporting News, |
| | ESPN, CBS SportsLine, |
| | CNN/SI, College Football News) |
| 2002 | Glenn Pakulak, Punter |
| | (CBS SportsLine) |
| 2010 | Randall Cobb, All-Purpose Player |
| | (AP, SI.com, ESPN.com) |
| 2010 | Danny Trevathan, Linebacker |

2010 Danny Trevathan, Linebacker (CollegeFootballNews.com)


ALL-SEC (AP, UPI, COACHES)

| FIRST | TEAM |
|-------|---------------------------------------|
| 1933 | Ralph Kercheval, Back (AP) |
| 1934 | Bert Johnson, Back (AP) |
| 1942 | Clyde Johnson, Tackle (AP) |
| 1944 | Wash Serini, Tackle (AP) |
| 1946 | Wallace Jones, End (AP) |
| 1947 | Jay Rhodemyre, Center (AP) |
| 1949 | Bob Gain, Tackle (AP) |
| 1949 | Harry Ulinski, Center (AP) |
| 1950 | Bob Gain, Tackle (AP, UPI) |
| 1950 | Babe Parilli, Quarterback (AP, UPI) |
| 1951 | Doug Moseley, Center (AP, UPI) |
| 1951 | Steve Meilinger, End (AP, UPI) |
| 1951 | Babe Parilli, Quarterback (AP, UPI) |
| 1951 | Gene Donaldson, Guard (AP) |
| 1952 | Steve Meilinger, End (AP, UPI) |
| 1953 | Ray Correll, Guard (AP) |
| 1953 | Steve Meilinger, End (AP, UPI) |
| 1954 | Bob Hardy, Quarterback (AP) |
| 1955 | Howard Schnellenberger, End (AP, UPI) |
| 1956 | Lou Michaels, Tackle (AP, UPI) |

1957 Lou Michaels, Tackle (AP, UPI)

1960 Tom Hutchinson, End (AP)


- 1961 Tom Hutchinson, End (AP, UPI)
- 1962 Tom Hutchinson, End (AP, UPI)
- 1962 Junior Hawthorne, Tackle (AP) 1963 Herschel Turner, Tackle (UPI)
- 1964 Rodger Bird, Halfback (AP, UPI)
- 1964 Rick Kestner, End (AP, UPI)
- 1965 Sam Ball, Tackle (AP, UPI)
- 1965 Rodger Bird, Halfback (AP, UPI)
- 1965 Rick Kestner, End (UPI)
- 1967 Dicky Lyons, Fullback (UPI)
- 1968 Dicky Lyons, Halfback (AP, UPI)
- 1969 Dave Roller, Def. Tackle (AP, UPI)
- 1970 Dave Roller, Def. Tackle (AP, UPI)
- 1971 Joe Federspiel, Linebacker (AP, UPI)
- 1973 Sonny Collins, Tailback (AP, UPI)
- 1973 Darryl Bishop, Def. Back (UPI)
- 1973 Jim "Bubba" McCollum, Def. Line (UPI)
- 1974 Warren Bryant, Off. Tackle (AP, UPI)
- 1974 Sonny Collins, Tailback (AP, UPI)
- 1975 Warren Bryant, Off. Tackle (AP, UPI)
- 1975 Sonny Collins, Tailback (AP, UPI)
- 1976 Warren Bryant, Off. Tackle (AP, UPI)
- 1976 Art Still, Def. End (UPI)



Tackle Clyde Johnson was Kentucky's first All-American in 1942.







In 1950, UK All-American Bob Gain became the first Southeastern Conference player to win the Outland Trophy as the nation's best lineman.

Tom Dornbrook, Off. Guard (AP) 1977 1977 Derrick Ramsey, Quarterback (AP, UPI) Art Still, Def. End (AP, UPI) 1977 Mike Siganos, Def. Back (AP, UPI) 1977 Dallas Owens, Def. Back (AP) 1977 Jim Kovach, Linebacker (AP, UPI) 1978 1978 Dan Fowler, Off. Guard (UPI) 1978 Richard Jaffe, Noseguard (UPI) 1979 Richard Jaffe, Noseguard (AP, UPI) 1980 Ken Roark, Center (AP) 1981 Andy Molls, Def. Back (AP) 1983 Paul Calhoun, Punter (AP) 1984 George Adams, Tailback (AP, UPI) 1984 Paul Calhoun, Def. Back (AP, UPI, Coaches) 1987 Jerry Reese, Def. Line (Coaches) 1988 Randy Holleran, Linebacker (AP) 1989 Oliver Barnett, Def. Line (AP, UPI, Coaches) 1989 Mike Pfeifer, Off. Tackle (AP, UPI, Coaches) 1990 Randy Holleran, Linebacker (AP, Coaches) 1991 Doug Pelfrey, Kicker (AP) 1993 Marcus Jenkins, Safety (Coaches) 1993 Marty Moore, Linebacker (AP, Coaches) 1994 Melvin Johnson, Free Safety (AP) 1995 Moe Williams, Tailback (AP, Coaches) 1997 John Schlarman, Offensive Guard (AP) 1998 Tim Couch, Quarterback (AP, Coaches) 1998 Craig Yeast, Wide Receiver (AP, Coaches) 1998 Kris Comstock, Off. Tackle (AP) Andy Smith, Punter (AP, Coaches) 1999 1999 James Whalen, Tight End (AP, Coaches) Jeff Snedegar, Linebacker (Coaches) 1999 Derek Smith, Tight End (AP, Coaches) 2000 2000 Omar Smith, Offensive Lineman (AP) 2001 Derek Abney, All-Purpose (AP) 2001 Dennis Johnson, Defensive End (AP) 2001 Glenn Pakulak, Punter (AP) 2002 Derek Abney, Kick Returner (AP, Coaches) 2002 Antonio Hall, Off. Tackle (Coaches) 2002 Glenn Pakulak, Punter (AP, Coaches) 2002 Artose Pinner, Running Back (AP, Coaches)

- 2003 Derek Abney, Kick Returner (AP, Coaches) 2003 Antonio Hall, Off. Tackle (AP, Coaches) 2005 Rafael Little, All-Purpose (AP) Keenan Burton, All-Purpose (AP) 2006 2006 Jacob Tamme, Tight End (AP, Coaches) 2006 Wesley Woodyard, Linebacker (Coaches) 2007 Jacob Tamme, Tight End (AP, Coaches) 2007 Wesley Woodyard, LB (AP, Coaches) 2008 Micah Johnson, Linebacker (Coaches)
- 2008 Trevard Lindley, Cornerback (AP, Coaches)
- 2008 Tim Masthay, Punter (AP, Coaches)
- 2009 Randall Cobb, All-Purpose Player (AP)
- 2009 Corey Peters, Defensive Tackle (Coaches)
- 2010 Randall Cobb, All-Purpose (AP, Coaches)
- 2010 Danny Trevathan, Linebacker (AP, Coaches)
- 2011 Danny Trevathan, Linebacker (AP)
- 2014 Alvin "Bud" Dupree, DE/LB (AP, Coaches)
- 2014 Austin MacGinnis, Kicker (AP, Coaches)

SECOND TEAM

Joe Rupert, End (AP) 1933 Bob Davis, Back (AP) 1935 1936 Stanley Nevers, Tackle (AP) Ed Sydnor, Guard (AP) 1937 1937 Bob Davis, Back (AP) 1938 Dave Zoeller, Back (AP) 1939 John Eibner, Tackle (AP) 1945 Wash Serini, Tackle (AP) 1947 Wash Serini, Tackle (AP) 1948 Bob Gain, Tackle (AP) 1949 Babe Parilli, Quarterback (AP) 1950 Doug Moseley, Center (AP) Bill Wannamaker, Guard (AP, UPI) 1950 Al Bruno, End (AP) 1950 Bill Leskovar, Back (AP, UPI) 1950 1951 Jim MacKenzie, Tackle (AP) 1952 Tommy Adkins, Linebacker (AP) Ralph Paolone, Back (AP) 1953 1953 Ray Correll, Guard (UPI) 1954 Bradley Mills, End (UPI) 1954 Bob Hardy, Quarterback (UPI) 1955 Bob Hardy, Quarterback (AP, UPI) 1956 J.T. Frankenberger, Tackle (AP) 1956 Dave Kuhn, Center (AP) 1957 Bobby Cravens, Back (AP) 1958 Bobby Cravens, Back (AP, UPI) 1959 Calvin Bird, Back (AP) 1962 Darrell Cox, Back (AP) 1962 Junior Hawthorne, Tackle (UPI) 1965 Doug Davis, Off. Guard (AP) 1965 Larry Seiple, Back (AP) 1965 Mike McGraw, Linebacker (AP) 1965 Terry Beadles, Def. Back (AP) 1966 Jeff Van Note, Def. End (AP) Dicky Lyons, Def. Back (AP) 1966 Jerry Davis, Def. Back (AP) 1966 Dick Palmer, Def. End (AP) 1968 Dave Roller, Def. Guard (AP) 1968 1969 Dick Palmer, Def. End (AP) Joe Federspiel, Linebacker (AP) 1969 Dave Hardt, Def. End (AP) 1970 Darryl Bishop, Def. Back (AP) 1972 1973 Harvey Sword, Off, Tackle (AP) 1973 Darryl Bishop, Def. Back (AP)

FOOTBALL

SECOND-TEAM ALL-AMERICANS

- 1949 Bob Gain, Tackle (FWAA-Look)
- 1956 Lou Michaels, Tackle (FWAA-Look)
- 1970 Dave Roller, Def. Tackle (NEA)
- 1971 Joe Federspiel, Linebacker (AP)
- 1972 Sonny Collins, Tailback (NEA) 1976 Warren Bryant, Off. Tackle
- (AP, *Football News*, NEA) 1983 Paul Calhoun, Safety/Punter
- (The Sporting News)
- 1990 Randy Holleran, Linebacker (*Football* News)
- 1994 Melvin Johnson, Free Safety (Gannett News Service)
- 1998 Tim Couch, Quarterback (AP, Football News)
- 1999 James Whalen, Tight End (*Football* News)
- 2002 Glenn Pakulak, Punter (Camp, College *Football News*)
- 2003 Derek Abney, Kick Returner (AP)
- 2008 Trevard Lindley, Cornerback (Camp, CollegeFootballNews.com)
- 2010 Randall Cobb, All-Purpose Player (Rivals.com, CollegeFootballNews.com, *Phil Steele's College Football*)
- 2011 Danny Trevathan, Linebacker (SI.com)

THIRD-TEAM ALL-AMERICANS

- 1950 Al Bruno, End (AP, UPI)
- 1962 Tom Hutchinson, End (Coaches)
- 1963 Herschel Turner, Tackle (UPI)
- 1974 Sonny Collins, Tailback (Football News)
- 1975 Warren Bryant, Off. Tackle (Football News)
- 1976 Derrick Ramsey, Quarterback (AP, Football News)
- 1984 Paul Calhoun, Safety/Punter (AP)
- 1989 Oliver Barnett, Def. Tackle (AP)
- 1998 Craig Yeast, Wide Receiver (Football News)
- 1999 James Whalen, Tight End (*The Sporting News*)
- 2001 Dennis Johnson, Def. End (Football News)
- 2001 Glenn Pakulak, Punter (Football News)
- 2002 Glenn Pakulak, Punter (AP)
- 2008 Trevard Lindley, Cornerback (Phil Steele's College Football)
- 2011 Danny Trevathan, Linebacker (Rivals.com)
- 2012 Larry Warford, Off. Guard (AP, Phil Steele's College Football)
- 2014 Alvin "Bud" Dupree, DE/LB (Phil Steele's College Football)
- 1974 Rick Nuzum, Center (AP)
- 1974 Mike Fanuzzi, Quarterback (AP)
- 1974 John Tatterson, Punter (AP)
- 1975 Jim Kovach, Linebacker (AP)
- 1976 Jim Kovach, Linebacker (AP)
- 1976 Mike Siganos, Def. Back (AP)
- 1977 Dave Trosper, Wide Receiver (AP)
- 1977 Jerry Blanton, Def. Tackle (AP)



FOOTBALL

Richard Jaffe, Noseguard (AP) 1977 1978 Tom Kearns, Off. Guard (AP) 1978 Richard Jaffe, Noseguard (AP) Larry Carter, Def. Back (AP) 1978 1979 Felix Wilson, Wide Receiver (AP) 1979 Tom Kearns, Off. Guard (AP) 1979 Larry Carter, Def. Back (AP) 1981 Don Fielder, Def. End (AP) 1982 Andy Molls, Def. Back (AP) 1983 Kerry Baird, Def. Back (AP) 1984 Cam Jacobs, Linebacker (AP) 1985 Jim Reichwein, Off. Guard (AP) 1985 Brian Williams, Def. End (AP) 1985 Russell Hairston, Def. Back (AP) 1986 Joey Worley, Placekicker (AP) 1987 Mark Higgs, Tailback (AP) 1987 Dermontti Dawson, Off. Guard (AP) 1987 Jerry Reese, Def. Tackle (AP) 1987 Greg Kunkel, Off. Tackle (AP) 1988 Oliver Barnett, Def. Tackle (AP) 1988 Chris Chenault, Linebacker (AP) 1989 Joel Mazzella, Off. Guard (AP) 1989 Alfred Rawls, Tailback (AP) 1990 Al Baker, Tailback (AP) 1990 Rodney Jackson, Tight End (AP) 1990 Joel Mazzella, Off. Guard (AP) 1991 Joey Couch, Noseguard (AP) 1992 Doug Pelfrey, Kicker (AP, Coaches) 1992 Marty Moore, Linebacker (AP) 1992 Todd Perry, Off. Guard (AP) 1993 Marcus Jenkins, Safety (AP) 1993 Moe Williams, Tailback (AP) 1994 Melvin Johnson, Free Safety (Coaches) 1995 Reggie Rusk, Free Safety (AP, Coaches) 1996 Van Hiles, Cornerback (AP) 1996 Chris Ward, Def. End (AP) 1997 Tim Couch, Quarterback (AP) 1997 Tremavne Martin, Strong Safety (AP, Coaches) 1997 John Schlarman, Offensive Guard (Coaches) 1997 Craig Yeast, Wide Receiver (AP, Coaches) 1998 Kris Comstock, Offensive Tackle (Coaches) 1999 Dennis Johnson, Def. End (AP) 1999 Anthony Wajda, Free Safety (Coaches) 2000 Omar Smith, Offensive Lineman (Coaches) 2001 Glenn Pakulak, Punter (Coaches) 2002 Vincent Burns, Def. End (AP) 2002 Antonio Hall, Off. Tackle (AP) Jared Lorenzen, Quarterback (AP, Coaches) 2002 2002 Dewayne Robertson, Def. Tackle (AP, Coaches) 2003 Muhammad Abdullah, Free Safety (Coaches) 2003 Vincent Burns, Def. End (AP) 2004 Muhammad Abdullah, FS/SS (AP, Coaches) 2005 Muhammad Abdullah, FS (AP, Coaches) 2005 Rafael Little, Tailback (Coaches) 2006 Michael Aitcheson, Off. Tackle (Coaches) 2006 Keenan Burton, Wide Receiver (AP, Coaches) 2006 Andre' Woodson, Quarterback (AP, Coaches) 2007 Jeremy Jarmon, Def. End (Coaches) 2007 Jason Leger, Off. Guard (AP) 2007 Garry Williams, Off. Tackle (Coaches) 2007 Andre' Woodson, Quarterback (AP, Coaches)

2008 Myron Pryor, Def. Tackle (AP, Coaches)

NTUCK

Linebacker Wesley Woodyard, currently playing for the Tennessee Titans, earned first-team All-SEC honors in 2006 and 2007.

- 2008 Garry Williams, Off. Tackle (AP, Coaches) 2009 Zipp Duncan, Off. Tackle (Coaches)
- 2009 Micah Johnson, Linebacker (Coaches) 2009 Trevard Lindley, Cornerback (Coaches)
- 2009 Derrick Locke, All-Purpose Player (AP)
- 2009 Sam Maxwell, Linebacker (AP)
- 2009 Corey Peters, Defensive Tackle (AP)
- 2010
- Larry Warford, Off. Guard (AP, Coaches) 2011
- Winston Guy, Safety (AP, Coaches)
- 2011 Danny Trevathan, Linebacker (Coaches) 2011
- Larry Warford, Off. Guard (AP, Coaches) Larry Warford, Off. Guard (AP, Coaches) 2012
- 2013 Alvin "Bud" Dupree, Defensive End (AP)
- Avery Williamson, Linebacker (AP, Coaches) 2013

THIRD TEAM

- 1934 Joe Rupert, End (AP)
- 1935 Stanley Nevers, Tackle (AP)
- 1936 Bob Davis, Back (AP)
- 1938 Sherman Hinkebein, Center (AP)
- 1938 Bill McCubbin, End (AP)
- 1939 Bill McCubbin, End (AP)
- 1940 John Eibner, Tackle (AP)
- 1940 Charles Ishmael, End (AP)
- 1941 Noah Mullins, Back (AP)
- 1944 Norman Klein, Back (AP)
- 1946 Jay Rhodemyre, Center (AP)
- 1947 Leo Yarutis, Guard (AP)

- 1948 Wallace Jones, End (AP)
- 1949 Don Phelps, Back (AP)
- 1950 Pat James, Guard (AP, UPI)
- 1950 Wilbur Jamerson, Back (AP, UPI)
- 1950 Ben Zaranka, End (UPI)
- 1950 Pat James, Guard (UPI)
- 1951 Bob Fry, End (AP)
- 1951 Emery Clark, Back (AP)
- 1951 John Ignarski, Guard (UPI)
- Bob Fry, Tackle (AP) 1952
- 1954 Howard Schnellenberger, End (AP)
- Lou Michaels, Tackle (AP) 1955
- 1956 Bob Dougherty, Back (AP)
- J. T. Frankenberger, Tackle (UPI) 1956
- Dave Kuhn, Center (UPI) 1956
- 1957 Bobby Cravens, Back (UPI)
- 1958 Bob Lindon, Tackle (AP)
- 1959 Bob Talamini, Guard (AP)
- 1959 Calvin Bird, Back (UPI)
- 1960 Lloyd Hodge, Guard (AP, UPI)
- 1960 Tom Hutchinson, End (UPI)
- 1960 Calvin Bird, Back (UPI)
- 1961 Dave Gash, End (UPI)
- 1961 Irv Goode, Center (UPI)
- 1961 Jerry Woolum, Quarterback (UPI)
- 1962 Darryl Cox, Back (UPI)





ACADEMIC ALL-AMERICANS, ALL-SEC

ACADEMIC ALL-AMERICA

- 1971 Rick Muench, LB (CoSIDA, second team)
- 1974 Tom Ranieri, NG (CoSIDA)
- 1978 Jim Kovach, LB (CoSIDA)
- 1978 Mark Keene, C (CoSIDA)
- 1979 Leon Shadowen, C (CoSIDA, second team)
- 1985 Ken Petrowiak, C (CoSIDA)
- 1989 Greg Lahr, OT (CoSIDA, second team)
- 1991 Greg Lahr, OT (CFA)
- 1992 Doug Pelfrey, PK (CFA) 1992 Dean Wells, DE (CFA)
- 1992 Dean Wells, DE (CFA)1995 Mike Schellenberger, LB (CoSIDA, s
- 1995 Mike Schellenberger, LB (CoSIDA, second tm.)1998 Jeff Zurcher, FS (CoSIDA)
- 2005 Taylor Begley, K (CoSIDA)
- 2005 Havden Lane, OT (CoSIDA)
- 2005 Antoine Huffman, CB (CoSIDA, second team)
- 2006 Hayden Lane, OT (CoSIDA)
- 2007 Jacob Tamme, TE (CoSIDA)
- 2007 Tim Masthay, P (CoSIDA, second team)
- 2008 Tim Masthay, P (CoSIDA)
- 2014 Landon Foster, P (CoSIDA, second team)

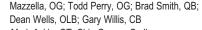
SEC SCHOLAR-ATHLETE OF THE YEAR

- 2006 Hayden Lane, OT
- 2007 Jacob Tamme, TE

ACADEMIC ALL-SEC

Bill Wheeler, T (Pre-Law, B+) 1954 1955 Bill Wheeler, T (Pre-Law, B+) 1956 J. T. Frankenberger, T (Pre-Law, B) Jim Urbaniak, E (Pre-Medicine, A) 1957 1963 Rick Norton, QB (Commerce, B+) Rick Kestner, E (History, B) 1964 1964 John Andrighetti, E (Science, B) 1967 Joe Jacobs, SE (Pre-Dental, B+) 1969 Roger Gann, FB (Mech. Eng., A) 1970 Dave Hanson, T (Commerce, 3.68) 1970 Dave Hunter, FL (Pre-Medicine, 3.00) Rick Muench, LB (Mech. Eng., 4.00) 1970 1971 Lee Clymer, WB (Bus. Adm., 3.17) 1971 Rick Muench, LB (Civil Eng., 3.84) Tom Ranieri, NG (Allied Health, 3.65) 1974 1974 Jim Kovach, LB (Pre-Medicine, 3.30) 1975 Tom Ranieri, NG (Allied Health, 3.08) 1975 Jim Kovach, LB (Biology, 3.58) 1976 Ed Smolder, G (Agriculture, 3.81) 1976 Jim Kovach, LB (Biology, 3.81) 1977 Kevin Kelly, P (Education, 3.00) 1978 Craig Roberts, DL (History, 3.66) 1978 Jim Kovach, LB (Medicine, 3.60) 1979 Leon Shadowen, G (Acct./Pre-Law, 3.79) 1981 Keith Martin, T (Bus., 3.16) 1982 Rob Mangas, TE (Political Science, 3.81) 1982 Keith Martin, DL (Accounting, 3.10) 1982 Scott Schroeder, LB (Accounting, 3.00) 1983 Ron Bojalad, OL (Bus., 3.00) 1983 Keith Martin, DL (Accounting, 3.30) 1983 Scott Schroeder, LB (Accounting, 3.05)

- SEC ACADEMIC HONOR ROLL
 - 1984 Brian Davis, DE; Gordon Jackson, DB; Matt Lucas, TE; Ken Pietrowiak, C; Jim Reichwein, OG; Gary Sexton, S; Mark Wheeler, TE; Brian Williams, DE
 - 1985 Chris Derry, FB; Kevin Dooley, QB; Eric Haas, S; Richard Ledford, WR; Matt Lucas, TE; Ken Pietrowiak, C; Bill Ransdell, QB; James Reichwein, OG; Gary Sexton, S; Tom Wilkins, DG
 - 1986 Kevin Dooley, QB; John Groves, FB; Scott Haire, G; Tim Jones, SE; Ken Lange, C; Matt Lucas, TE; Larry Smith, LB; Joe David Turner, G; Tom Wilkins, G
 - 1987— Kevin Dooley, QB; Mark Higgs, TB; Jim Hill, C; Tim Jones, SE; Brad Myers, C; Mike Robinson, DE; Ken Willis, PK
 - 1988 Craig Benzinger, LB; Chuck Broughton, QB; Mike Cahill, LB; Doug Houser, DT; Mike Meiners, DG; Todd Meyer, CB; Jeff Nelson, P; Mike Pfeifer, OT; Bo Smith, OT; Tim Smith, TB; Ken Willis, PK
 - 1989 Craig Benzinger, LB; Darren Bilberry, FB; Chuck Broughton, QB; Tom Crumrine, OT; Doug Houser, DT; Bill Hulette, OG; Mike Knox, FB; Greg Lahr, OT; Freddie Maggard, QB; Mike Meiners, DG; Andy Murray, FB; Todd Perry, OG; Mike Pfeifer, OT; Ron Robinson, FS; Dean Wells, OLB; Ken Willis, PK; Tony Zigman, OLB
 - 1990 Jim Graves, DE; Ryan Hockman, QB; Randy Holleran, LB; Bill Hulette, OG; Greg Hunt, FL; Larry Jackson, ROV; Greg Lahr, OT; Freddie Maggard, QB; Joel



- 1991 Mark Askin, OT; Chip Garner, C; Jim Graves, DE; Bill Hawk, P; Ryan Hockman, QB; Larry Jackson, ROV; Greg Lahr, OT; Freddie Maggard, QB; Doug Pelfrey, K; Todd Perry, OG; Brad Smith, QB; Derrick Thomas, DE; Jeff Weihe, OT; Dean Wells, STR; Gary Willis, CB
- 1992 Brad Armstead, FS; Mark Askin, OT; Andy Britt, OG; Mark Chatmon, SE; Dude Harper, C; Ryan Hockman, QB; Cale Langford, FS; Marty Moore, LB; David Parks, OG; Doug Pelfrey, PK; Don Robinson, CB; Reggie Smith, LB; Dean Wells, DE
- 1993 Mark Askin, OT; Tim Calvert, FL; Brent Claiborne, PK; Trent DiGiuro, OG; Dude Harper, C; Chad Hayes, FB; Cale Langford, FS; Rob Manchester, SS; Ray McLaurin, TB/WB; Marty Moore, LB; Darren Murray, FB; David Parks, OL; Mike Schellenberger, LB; Jeff Speedy, QB
- 1994 Mark Askin, OT; Leman Boyd, SS; Dude Harper, C; Barry Jones, OG; Rob Manchester, SS; Ray McLaurin, WB; Mike Schellenberger, LB; Jaysuma Simms, SE; Jeff Speedy, QB; Roger Sullivan, DT; James Tucker, LB; Eric Wright, LB
- 1995 Dele Ali, SS; Ben Bird, DE; Harold Dennis, WR; Billy Jack Haskins, QB; Barry Jones, OT; Rob Manchester, FS; Ray McLaurin, TB; Antonio O'Ferral, WR; Mike Schellenberger, LB; John Schlarman, C; Mike Schlegel, DT; Brian Sivinski, K; David Snardon, LB; Jeff Speedy, QB; Jason Thomas, DE
- 1996 Brent Allen, WR; Cliff Bailey, OG; David Berringer, OG; Buddy Berry, CB; Ben Bird, DE;



BA

Jim Kovach (left), Kentucky's all-time leading tackler, was an Academic All-American and has been named to the Academic All-America Hall of Fame. He also played several years in the NFL and earned his medical and law degrees. Linebacker Ronnie Riley (right) was named to the SEC Academic Honor Roll and has completed his doctoral degree at UK while working for the U.S. Department of Defense.



Jimmy Carter, P; Bill Coleman, K; Kris Comstock, OT; Harold Dennis, WR; Bob Holmberg, LB; Raymond McLaurin, TB; Kio Sanford, WR; Mike Schellenberger, LB; John Schlarman, OG; Tyler Siddens, WR; Jaysuma Simms, WR; Kurt Supe, DE; Miguel Viera, LB; Stephan Walters, FS; Jeff Zurcher, SS

- 1997 Cliff Bailey, OT; David Berringer, OT; Jimmy Carter, P; Kris Comstock, OT; Andy Dreisbach, LB; Bob Holmberg, LB; Jonas Liening, OT; John Rader, LB; John Schlarman, OG; Tyler Siddens, WR; Stephan Walters, FS; Littleton Ward, CB; Marc Wilson, CB; Alexander Wunder, SN; Jeff Zurcher, SS
- 1998 David Berringer, OT; Dusty Bonner, QB; Jimmy Carter, P; Kris Comstock, OT; Garry Davis, WR; Corry Doyle, QB; Willie Gary, FS; Chris Gayton, SS; Seth Hanson, K; Jonas Liening, OT; Lance Mickelsen, WR; Mike Riddle, OG; Marc Samuel, K; A. J. Simon, HB; Andy Smith, P; Grayson Smith, DE; Jeremy Streck, OG; Stephan Walters, LB; Jeff Zurcher, FS
- 1999 Mike Beirne, WR; Dusty Bonner, QB; Neal Brown, WR; Corry Doyle, QB; Chris Gayton, LB; Seth Hanson, K; Vincent Harrison, WR; Anthony Kelly, WR; Morris Lane, LB; Josh Parrish, OG; Mark Perry, QB; Marc Samuel, K; A. J. Simon, HB; Patrick Wiggins, SS
- 2000 Mike Beirne, WR; Neal Brown, WR; Aaron Daniel, C; Nolan DeVaughn, C; Corry Doyle, TE; Willie Gary, FS; Seth Hanson, K/P; Alex Herman, WR; Derek Homer, HB; Martez Johnson, FB; Anthony Kelly, WR; Eric Kelly, CB; Morris Lane, LB; Matt Layow, DE; Kyle McDuffie, WR; Josh Parrish, OG; Mark Perry, QB; John Robinson, DT; Grayson Smith, DE; Patrick Wiggins, SS
- 2001 Derek Abney, WR; Dougie Allen, WR; Coleman Barnes, SNAP; Mike Beirne, LB; James Benson, CB; Neal Brown, WR; Corry Doyle, QB; Willie Gary, FS; Seth Hanson, K/P; Tom Malloy, WR; Josh Parrish, OG; Matt Reardon, LB; Ronnie Riley, LB; Grayson Smith, DE; Jermaine White, TE: Patrick Wiggins, SS
- 2002 Derek Abney, WR; Tayo Agboke, S; Coleman Barnes, SN; Taylor Begley, K; Mike Beirne, LB; Aaron Boone, WR; Matt Brown, OT; Daniel Burnett, C; Alexis Bwenge, RB; Jeremy Caudill, DT; Tommy Cook, WR; Nolan DeVaughn, C; Jeremiah Drobney, TE; Chris Gayton, S; Otis Grigsby, DE; Seth Hanson, K; Justin Haydock, LB; Daniel Hopewell, WR; Matt Huff, OT; Antoine Huffman, CB; Gary Hughes, WR; Mike Kamphake, RB; Anthony Kelly, WR; Brandon Lesniewski, OG; Gerad Parker, WR; Ronnie Riley, LB; John Robinson, DT; Jason Rollins, OG; Nigel Smith, FS; Jacob Steuber, DE; Anthony Thornton, P; Daniel Wetzel, P; Patrick Wiggins, S
- 2003 Derek Abney, WR; Taylor Begley, K; Chris Bernard, WR; Shane Boyd, QB; Joe Brady, OG; Daniel Burnett, C; Alexis Bwenge, RB; Dominick DeVastey, WR; Jeremiah Drobney, TE; Clem Fennell, CB; Justin Haydock, LB; Matt Huff, OT; Antoine Huffman, CB; Hayden Lane, OT; Brandon Lesniewski, OG; Kurt Myers, TE; Gerad Parker, WR; Clint Ruth, K; Justin Sprowles, FB; Jacob Steuber, DE; Sevin Sucurovic, P; Anthony Thornton, P; Russ Throckmorton, FS



Hayden Lane (above) was first-team Academic All-America in 2005 and 2006. He also was the SEC Scholar-Athlete of the Year.

- 2004 Trey Barclay, QB; Taylor Begley, K; Alexis Bwenge, RB; Draak Davis, TB; Jeremiah Drobney, TE; Clem Fennell, CB; Richard Gray, NT; Dallas Greer, FS; Justin Haydock, LB; Andrew Hopewell, TB; Matt Huff, OG; Antoine Huffman, CB; Kurt Jackson, TE; Hayden Lane, OT; Lamar Mills, NT; Gerad Parker, WR; Jon Sumrall, LB; Jacob Tamme, WR; Anthony Thornton, P; Russ Throckmorton, SS; Sevin Sucurovic, P; Trai Williams, OG
- 2005 Michael Aitcheson, OG; Arliss Beach, TB; Taylor Begley, K; Karl Booker, FS; Keenan Burton, WR; Alexis Bwenge, FB; Terry Clayton, LB; Tommy Cook, WR; Patrick Daly, OT; Draak Davis, TB; Jeremiah Drobney, TE; Richard Gray, DT; Dallas Greer, SS; Antoine Huffman, CB; Hayden Lane, OT; Rocco Maragas, QB; Matt McCutchan, C; Martin McPherson, FS; Lamar Mills, DT; Eric Mueller, DE; Brian Scott, K; Eric Scott, DE; Travis Slaydon, C; Jacob Tamme, TE
- 2006 Michael Aitcheson, OT; Patrick Barnette, LB; Terry Clayton, LB; Jason Dickerson, SN; Dallas Greer, FS; J. J. Housley, K; Brad Hart, SN; Hayden Lane, OT; Rocco Maragas, QB; Tim Masthay, P; Robbie McAtee, WR; Martin McPherson, FS; Lamar Mills, DT; Austin Moss, DT; Adam Richey, SS; Michael Schwindel, SS; Brian Scott, K; Travis Slaydon, C; Jacob Tamme, TE; Durrell White, DE; Trai Williams, OG; Wesley Woodyard, LB
- 2007 Jess Beets, OG; Trey Bowland, TB; Anthony Cecil, WR; Terry Clayton, LB; Greg Curtin, LS; Marcus Davis, C; Daryl Faulkner, CB; Brad Hart, LS; J. J. Housley, K; Rafael Little, TB; Jayce Long, WR; Dicky Lyons, WR; Tim Masthay, P; Robbie McAtee, CB; Martin McPherson, FS; Shomari Moore, CB; Austin Moss, DT; Sean Murphy, WR; A.J. Nance, LB; Clay Pear, LS; Corey Peters, DT; Michael Schwindel, SS; Jacob Tamme, TE; Brandon Thurmond, LB; Wesley Woodyard, LB;

FOOTBALL

Chris Wraley, WR

- 2008 Jess Beets, OG; Ross Bogue, TE; Marcus Davis, C; Brad Durham, OT; Daryl Faulkner, CB; Antwane Glenn, DT; Ahmad Grigsby, CB; Brad Hart, LS; J.J. Helton, LS; Stuart Hines, OG; J.J. Housley, K; Ventrell Jenkins, DE; Matt Lentz, SS; Ricky Lumpkin, DT; Dicky Lyons, WR; Tim Masthay, P; Robbie McAtee, CB; Luke McDermott, DT; Greg Meisner, DE; Josh Minton, DE; Shomari Moore, CB; Austin Moss, DE; Billy Joe Murphy, OT; A.J. Nance, LB; Nii Adjei Oninku, DE; Corey Peters, DT; Tyler Sargent, QB; Michael Schwindel, LB; Alfonso Smith, TB; Taiedo Smith, SS; Brandon Thurmond, LB
- 2009 Stephen Ball, FB; Ross Bogue, TE; Clay Cecil, SS; Marcus Davis, C; Jacob Dufrene, LB; Brad Durham, OT; Daryl Faulkner, CB; Antwane Glenn, DT; Stuart Hines, OG; Matt Lentz, SS; Greg Meisner, DE; Anthony Mosley, CB; Billy Joe Murphy, OT; A.J. Nance, FB; Corey Peters, DT; Tyler Sargent, QB; Patrick Simmons, K; Taiedo Smith, S; Brandon Thurmond, LB
- 2010 Brian Adams, WR; Ed Berry, WR; Marcus Davis, C; Steven Duff, OG; Brad Durham, OT; Alex Dutton, WR; Nathan Dutton, WR; Antwane Glenn, DT; Stuart Hines, OG; Jake Lanefski, OG; Derrick Locke, TB; Luke McDermott, DT; Craig McIntosh, K; Greg Meisner, FB; Ryan Mossakowski, QB; Billy Joe Murphy, OT; Morgan Newton, QB; Tyler Sargent, QB; Patrick Simmons, K; Matt Smith, C; Taiedo Smith, S; Ronnie Sneed, LB
- 2011— Brian Adams, WR; Tyler Brause, LB; Steven Duff, OG; Antwane Glenn, DL; Max Godby, OG; Stuart Hines, OG; Lionel Inanzala, DT; Cody Jones, FB; Jake Lanefski, OG; Jake Lewellen, DE; Joe Mansour, K; Luke McDermott, DT; Craig McIntosh, K; Anthony Mosley, CB; Billy Joe Murphy, OT; Morgan Newton, QB; Toba Omotinugbon, FB; Jacob Russell, QB; Patrick Simmons, K; Matt Smith, C; Taiedo Smith, S
- 2012— Matthew Adolph, LS; Tyler Brause, LB; Kory Brown, LB; Kyle Budde, LS; Tyler Davenport, OT; Steven Duff, OG; Josh Forrest, LB; Max Godby, OG; Jack Gruenschlaeger, OG; Cody Jones, FB; Jared Leet, HOL; Patrick Ligon, TE; Joe Mansour, K; Kelly Mason, LS; Craig McIntosh, K; Morgan Newton, QB; Tyler Robinson, TE; Matt Smith, C; Zack West, OG; Taylor Wyndham, DE
- 2013— John Ballis, TE; Steven Borden, TE; Tyler Brause, LB; Alvin Davis, DE; Bill Davis, OL; Eric Dixon, S; Landon Foster, P; Max Godby, OG; Cody Jones, FB; Patrick Ligon, TE; Joe Mansour, K; Kelly Mason, LS; Zach Myers, C; Max Strong, K; Jordan Swindle, OT; Jon Toth, C; Patrick Towles, QB; Dakotah Tyler, S; D.J. Warren, FB; Jordan Watson, OG; Jalen Whitlow, QB; Zane Williams, DT; Jeff Witthuhn, FB
- 2014— Steve Borden, TE; Tyler Brause, LB; Mike Douglas, DT; Tre Dunn, LB; Alvin "Bud" Dupree, DE; Landon Foster, P; Max Godby, OG; John Gruenschlaeger, OG; Jojo Kemp, RB; Austin MacGinnis, K; Kelly Mason, LS; Zach Myers, C; Reese Phillilps, QB; Maxwell Smith, QB; Za'Darius Smith, DE; Max Strong, K; Jordan Swindle, OT; Fred Tiler, CB; Ryan Timmons, WR; Jon Toth, C; D.J. Warren, FB; Zach West, OG; Zane Wiliiams, DT; Jeff Witthuhn, FB



FOOTBALL

MISCELLANEOUS HONORS AND AWARDS

KENTUCKY HONOR ROLL

NATIONAL FOOTBALL FOUNDATION COLLEGE HALL OF FAME

The National Football Foundation inducts former great coaches and players into the College Football Hall of Fame.

| Concyc i o | |
|------------|--------------------------|
| 1947-50 | Bob Gain Tackle |
| 1949-51 | Babe Parilli Quarterback |
| 1946-53 | Paul "Bear" Bryant Coach |
| 1951-53 | Steve Meilinger End |
| 1955-57 | Lou Michaels Tackle |
| 1973-77 | Art Still Defensive End |
| 1982-89 | Jerry Claiborne Coach |
| | |

NATIONAL FOOTBALL FOUNDATION SCHOLAR-ATHLETE AWARD

The National Football Foundation and

Hall of Fame annually, beginning in 1951, honors scholar-athletes from universities around the nation and presents them with scholarships for post-graduate work.

| 1982 | Rob Mangas |
|------|--------------------------|
| 1979 | Leon Shadowen Off. Guard |
| 1998 | Jeff Zurcher Free Safety |
| 2007 | Jacob TammeTight End |
| | |

NCAA POST-GRADUATE SCHOLARSHIP

The National Collegiate Athletic Association annually, beginning in 1964, honors scholar-athletes from universities around the nation and presents them with post-graduate scholarships.

| 1976 | Tom RanieriLinebacker |
|------|-------------------------|
| 1979 | Jim Kovach Linebacker |
| 1983 | Keith Martin Def. Guard |

OUTLAND TROPHY

| The Outland Trophy is presented annually | | |
|---|--|--|
| to the ou | to the outstanding interior lineman in | |
| collegiate football by the Football Writers | | |
| Association of America. | | |
| 1950 | Bob Gain Tackle | |

MOSI TATUPU AWARD

The Mosi Tatupu Award was presented annually to the outstanding senior special teams player in collegiate football by the Hula Bowl Maui.

2002 Glenn PakulakPunter

BOBBY BOWDEN AWARD

The Bobby Bowden Award is presented annually by the Fellowship of Christian Athletes to a Division I football player who epitomizes a student-athlete and conducts himself as a faith model in the community, in the classroom and on the field. 2007 Jacob Tamme......Tight End

RUDY AWARD

The Rudy Award is presented by The Rudy Foundation to the most inspirational player in America.

2007 Terry ClaytonLinebacker

REGIONAL COACH OF THE YEAR

1984 Jerry Claiborne . . AFCA Region 2
1997 Hal Mumme AFCA Region 2
1999 Hal Mumme Football News South/SW Region

SEC COACH OF THE YEAR

The SEC Coach of the Year award selected by The Associated Press and league coaches. The award was sponsored by the *Nashville Banner* from 1933-97.

| Il Bryant AP | 1950 |
|----------------------|------|
| nton Collier Coaches | 1954 |
| n Curci AP | 1977 |
| ry Claiborne AP | 1983 |

SEC PLAYER OF THE YEAR

| The SEC Player of the Year award as select- | | | |
|---|---|--|--|
| ed by lea | ed by league coaches. The award was spon- | | |
| sored by the Nashville Banner from 1933-97. | | | |
| 1950 | Babe Parilli Quarterback | | |
| 1957 | Lou Michaels Tackle | | |
| 1973 | Sonny Collins Running Back | | |
| 1998 | Tim Couch Quarterback | | |

"UNSUNG HERO" ALL-AMERICAN COLLEGE FOOTBALL CHRONICLE

1996John Schlarman Offensive Guard1997Bamidele Ali Defensive End

ALL-AMERICA FARM TEAM

| UCCE | SSFUL FARMING MAGAZINE |
|------|----------------------------------|
| 1996 | Jonas Liening, OT First Team |
| 1997 | Jonas Liening, OT First Team |
| 1998 | Jonas Liening, OT First Team |
| 1998 | Lance Mickelsen, WR Hon. Mention |
| 1999 | Jeff Snedegar, LB First Team |
| 2000 | Nolan DeVaughn, C Second Team |
| | |

ATLANTA TOUCHDOWN CLUB AWARD

The Atlanta Touchdown Club Awards have been given since 1939 to the outstanding players in the Southeast.

| 1949 | Bob Gain Lineman |
|------|----------------------|
| 1950 | Babe Parilli Back |
| 1957 | Lou Michaels Lineman |
| 1995 | Moe Williams Back |



Quarterback Vito "Babe" Parilli is one of seven Wildcats in the College Football Hall of Fame, along with Coach Paul "Bear" Bryant, Bob Gain, Steve Meilinger, Lou Michaels, Art Still and Coach Jerry Claiborne.

| 1998 | Tim Couch Back |
|------|----------------------------|
| 2002 | Derek Abney Special Teams |
| 2010 | Randall Cobb Special Teams |

ATLANTA CONSTITUTION AWARD

| 1950 | Babe Parilli Quarterback |
|------|--------------------------|
| 1951 | Babe Parilli Quarterback |
| 1951 | Doug MoseleyCenter |
| 1953 | Ray Correll Guard |

BILL FAULKNER AWARD

| 1 | | |
|------|-----------------------|--|
| 1992 | Jerry Claiborne Coach | |
| 1993 | Brent ClaibornePK | |

BIRMINGHAM POST-HERALD AWARD

1974 Sonny Collins Running Back

BIRMINGHAM QB CLUB QUARTER-CENTURY

| ALL-SEC | TEAM (1950-74) |
|---------|---------------------|
| 1951-53 | Steve Meilinger End |
| 1947-50 | Bob Gain Tackle |
| 1955-57 | Lou Michaels Tackle |

BIRMINGHAM

 QUARTERBACK CLUB AWARD

 The Birmingham QB Club annually selects

 the outstanding back and lineman in the SEC.

 1949
 Bob Gain..... Lineman

| 1950 | Babe Parilli Back |
|------|---------------------------|
| 1956 | Lou Michaels Lineman |
| 1977 | Derrick Ramsey Back |
| 2002 | Derek Abney Special Teams |

BIRMINGHAM

TOUCHDOWN CLUB AWARD

| The Birm | ingham Toucho | down Club selected |
|------------|------------------|---------------------|
| the outsta | anding senior pl | layer and assistant |
| coach in | the SEC. | |
| 1077 | Art Still | Defensive En |

| 1977 | Art StillDefensive End |
|------|-------------------------|
| 1988 | Terry StrockAsst. Coach |

ESPN "ALL-MAYDAY" TEAM

A national team selected by ESPN in honor of players who show extraordinary toughness and determination during their collegiate football careers.

- 2005 Tommy CookWide Receiver
- 2006 Lamar Mills . . . Defensive Tackle
- 2007 Keenan Burton . . . Wide Receiver

HELMS FOUNDATION

| AME AWAKD |
|--------------------------|
| Harry Gamage Coach |
| Babe Parilli Quarterback |
| ou Michaels |
| F |



FOOTBALL

JACOBS TROPHY

The Jacobs Trophy has been given annually since 1935 by Dr. W.J. Jacobs of Clinton, S.C., to the outstanding blocker in the Southeastern Conference based on a poll of league coaches.

1976 Warren Bryant. Off. Tackle

WASHINGTON TOUCHDOWN CLUB

| AWAR | D |
|---------|-------------------------------------|
| 1950 | Babe Parilli Quarterback |
| 1957 | Lou MichaelsTackle |
| | |
| | MAN ALL-AMERICA |
| | E 1986) |
| | Ron Robinson, DB |
| | porting News (1st Team) |
| | Jerry Bell, DG |
| | all News (1st Team) |
| | Greg Lahr, OT |
| | all News (1st Team) |
| | Chuck Bradley, OT |
| Footba | all News (1st Team) |
| | Moe Williams, TB |
| | all News (2nd Team) |
| | Willie Gary, FS |
| The S | p <i>orting News</i> (1st Team) |
| | Matt Brown, OT |
| | porting News (3rd Team) |
| | David Johnson, SS |
| | p <i>orting News</i> (1st Team) |
| | Dennis Johnson, DE |
| The S | porting News (2nd Team) |
| 1999 | Kip Sixbery, OG |
| The S | porting News (1st Team) |
| Footba | all News (2nd Team) |
| 2000 | Antonio Hall, OT |
| Rivals. | .com (1st Team) |
| The S | porting News (3rd Team) |
| | Chad Scott, RB |
| The S | porting News (3rd Team) |
| 2003 | Lamar Mills, NT |
| The S | porting News (1st Team) |
| 2003 | Durrell White, LB |
| The S | porting News (3rd Team) |
| 2004 | Ricky Abren, NT |
| Rivals. | .com (2nd Team) |
| Colleg | eSportsReport.com (3rd team) |
| | Braxton Kelley, LB |
| | .com (2nd Team) |
| The S | porting News (3rd Team) |
| | Trevard Lindley, CB |
| Rivals. | .com , TSN, FWAA (1st Team) |
| 2009 | Taylor Wyndham, DE |
| Phil St | teele's College Football (2nd Team) |
| | eFootballNews.com (3rd Team) |
| 2010 | Jordan Aumiller, TE |
| Phil St | teele's College Football (4th Team) |
| 2010 | Qua Huzzie, LB |
| Phil St | teele's College Football (5th Team) |
| 2012 | Landon Fostor, D |

2012 Landon Foster, P

Rivals.com (1st Team)

ALL-TIME KENTUCKY TEAMS SELECTED IN 1990 FOR THE 100TH SEASON OF KENTUCKY FOOTBALL

| Lexington Herald-Leader | | | |
|--|--|--|--|
| OFFENSE | OFFENSE | | |
| E OL OL OL OL E QB Back Back Back Back Kicker | Tom Hutchinson Warren Bryant Sam Ball Ray Correll Irv Goode Doug Moseley Steve Meilinger Babe Parilli Rodger Bird Sonny Collins Shipwreck Kelly Joey Worley | | |
| DEFENSE | | | |
| DL DL DL DL DL LB DB DB DB DB DB Ret. | Bob Gain Lou Michaels Art Still Dave Roller Jeff Van Note Joe Federspiel Jay Rhodemyre Paul Calhoun Jerry Claiborne Darryl Bishop Mike Siganos Dicky Lyons | | |
| CollegeFoot | ballNews.com (2nd team) | | |

CollegeFootballNews.com (2nd team) 2014 Austin MacGinnis, K Scout.com (1st team)

2014 Stanley "Boom" Williams, KOR Phil Steele's College Football (1st Team) The Sporting News (1st team)

COACHES' SEC ALL-FRESHMAN TEAM

| COACH | 1ES' SEC ALL-FRESHMAN TEAM |
|-------|------------------------------------|
| 2000 | Derek AbneyWide Receiver |
| | Antonio Hall Offensive Tackle |
| | Dewayne Robertson Defensive Tackle |
| | Chad Scott Running Back |
| 2001 | Ellery Moore Defensive Tackle |
| 2002 | Taylor Begley Kicker |
| | Deion Holts Defensive End |
| 2003 | Lamar Mills Nose Tackle |
| | Durrell White Linebacker |
| 2004 | Wesley WoodyardLinebacker |
| 2005 | David Jones Cornerback |
| | Braxton KelleyLinebacker |
| | Shomari Moore Cornerback |
| 2006 | Justin Jeffries Offensive Tackle |
| | Micah Johnson Linebacker |
| | Trevard Lindley Cornerback |
| | Lones Seiber Kicker |
| 2008 | Randall Cobb QB/WR |
| 2009 | Larry Warford Offensive Guard |
| 2010 | Jordan AumillerTight End |
| 2011 | Maxwell Smith Quarterback |
| 2012 | Landon FosterPunter |
| 2013 | Jon Toth Center |
| 2014 | Austin MacGinnis Kicker |
| | Ramsey Meyers Offensive Guard |
| | |

| Louisville Courier-Journal | | |
|----------------------------|------------------|--|
| OFFENSE | | |
| E | Tom Hutchinson | |
| Т | Sam Ball | |
| Т | Warren Bryant | |
| G | Gene Donaldson | |
| G | Dermontti Dawson | |
| С | Jay Rhodemyre | |
| E | Steve Meilinger | |
| QB | Babe Parilli | |
| Back | Bob Davis | |
| Back | Sonny Collins | |
| Back | Mark Higgs | |
| Kicker | Joey Worley | |

DEFENSE DL

| DL | Bob Gain |
|----|-----------------|
| DL | Lou Michaels |
| DL | Art Still |
| DL | Ray Correll |
| DL | Jeff Van Note |
| LB | Joe Federspiel |
| LB | Jim Kovach |
| LB | Frank LeMaster |
| DB | Mike Siganos |
| DB | Paul Calhoun |
| DB | Rodger Bird |
| Р | Ralph Kercheval |
| | |

KNOXVILLE NEWS-SENTINEL SEC ALL-FRESHMAN TEAM

| JEC A | LE-FRESHMAN IEAM |
|-------|--------------------------------------|
| 1986 | Vic AdamsDefensive Guard |
| | Ron RobinsonDefensive Back |
| 1987 | Chris Tolbert Defensive Back |
| 1988 | Greg Lahr Offensive Tackle |
| | Jerry BellDefensive Guard |
| 1989 | Kurt Johnson Flanker |
| | Chuck Bradley Offensive Tackle |
| 1990 | Terry SamuelsFullback |
| 1991 | Mark Askin Offensive Tackle |
| | Damon BetzNose Guard |
| | Melvin Johnson Free Safety |
| 1992 | David Snardon Bandit |
| 1993 | Moe Williams |
| 1994 | Chad HudsonLinebacker |
| | Kio Sanford Kick Returner |
| | John Schlarman Offensive Guard |
| 1995 | Jonas Liening Offensive Tackle |
| | Marvin Major Defensive Tackle |
| | Craig YeastWide Receiver |
| 1996 | David De La Perralle OffensiveTackle |
| | Derick LoganTailback |
| | George Massey Defensive Tackle |
| | Chad SpencerTight End |
| 1997 | Willie Gary Free Safety |
| | Seth Hanson Kicker |
| | Derek Homer Halfback |
| 1998 | Matt Brown Offensive Tackle |
| | David Johnson Strong Safety |
| 1999 | Kip Sixbery Offensive Guard |
| 2000 | Derek AbneyWide Receiver |
| | Antonio Hall Offensive Tackle |

| | Jared Lorenzen Quarterback |
|------|------------------------------------|
| | Dewayne Robertson Defensive Tackle |
| | Chad Scott Running Back |
| 2001 | Ellery Moore Defensive Tackle |
| 2002 | Taylor Begley Kicker |
| 2003 | Keenan BurtonWide Receiver |
| | Lamar Mills Nose Tackle |
| | Durrell White Linebacker |
| | |

THE SPORTING NEWS SEC ALL-FRESHMAN TEAM

| JEC AL | L FREJHMAN IEAM |
|--------|-------------------------------|
| 2004 | Ricky Abren Nose Tackle |
| | Aaron Miller Offensive Tackle |
| 2005 | Braxton KelleyLinebacker |
| 2006 | Trevard Lindley Cornerback |
| | |

LAKELAND (FLA.) LEDGER 25-YEAR ALL-SEC TEAM (1961-85)

| 1973-76 | Warren Bryant Off. Line | eman |
|---------|-------------------------|------|
| 1974-77 | Art Still | eman |

SOUTHEASTERN CONFERENCE OFFENSE/DEFENSE/SPECIAL TEAMS OFFENSIVE LINEMAN/DEFENSIVE LINEMAN/FRESHMAN PLAYER OF THE WEEK BY SEC OFFICE

| THE WEEK DI SEC OFFICE |
|---|
| Oct. 11, 1985 Mike Velotta, DT, |
| vs. Misssissippi State |
| Nov. 8, 1986 Ivy Joe Hunter, TB, |
| vs. Vanderbilt |
| Nov. 15, 1986 Bill Ransdell, QB, |
| vs. Florida |
| Oct. 10, 1987 Mark Higgs, TB, |
| vs. Mississippi |
| Oct. 22, 1988 Alfred Rawls, TB, |
| vs. Georgia |
| Nov. 5, 1988 Randy Holleran, LB, |
| vs. Vanderbilt |
| Nov. 11, 1989 Oliver Barnett, DT, |
| at Vanderbilt |
| Sept. 1, 1990Joey Couch, NG, |
| vs. Central Michigan |
| Oct. 27, 1990Al Baker, FB, |
| vs. Georgia |
| Nov. 16, 1991 Don Robinson, CB, |
| at Florida |
| Sept. 19, 1992 Dean Wells, DE, |
| vs. Indiana |
| Sept. 11, 1993 Marty Moore, LB, |
| vs. Florida |
| Sept. 23, 1995Moe Williams, TB, at South Carolina |
| |
| Oct. 26, 1996 Mike Schellenberger, LB, |
| vs. Georgia |
| Aug. 30, 1997 Tim Couch, QB, vs. Louisville |
| Oct. 4, 1997 Tim Couch, QB, |
| vs. Alabama |
| Sept. 26, 1998 Craig Yeast, WR, |
| at Florida |
| Oct. 17, 1998 Tim Couch, QB, |
| at LSU |
| ut 200 |



FOOTBALL

- Oct. 16, 1999..... Anthony Wajda, FS, Oct. 10, 2009..... Corey Peters, DT, vs. LSU (defensive lineman award) vs. S. Carolina Nov. 13, 1999 Patrick Wiggins, SS, Oct. 17, 2009..... Micah Johnson, LB, vs. Vanderbilt Sept. 1, 2002.....Taylor Begley, K, vs. Louisville Sept. 7, 2002..... Jared Lorenzen, QB, vs. Texas-El Paso Sept. 28, 2002..... Derek Abney, KR, vs. Florida Oct. 19, 2002..... Derek Abney, KR, vs. Arkansas Nov. 2, 2002 Derek Abney, KR, vs. Mississippi State Sept. 20, 2003.... Anthony Thornton, P, vs. Indiana Oct. 25, 2003..... Derek Abney, KR, vs. Mississippi State Sept. 18, 2004 Matt McCutchan, C, vs. Indiana Oct. 29, 2005..... Rafael Little, TB, vs. Mississippi State Nov. 12, 2005 Rafael Little, KR, vs. Vanderbilt Sept. 16, 2006 Andre' Woodson, QB, vs. Ole Miss Oct. 28, 2006..... Keenan Burton, KR, vs. Mississippi State Nov. 4, 2006 Trevard Lindley, CB, (freshman) vs. Georgia Nov. 11, 2006 Andre' Woodson, QB, vs. Vanderbilt Nov. 18, 2006 Matt McCutchan, C, vs. Louisiana-Monroe Sept. 8, 2007..... Jason Leger, OG, vs. Kent State Sept. 15, 2007.... Andre' Woodson, QB, vs. Louisville Sept. 22, 2007.... Wesley Woodyard, LB, vs. Arkansas Sept. 22, 2007.... Jason Leger, OG, vs. Arkansas Sept. 29, 2007.....Garry Williams, OT, vs. Florida Atlantic Oct. 13, 2007..... Andre' Woodson, QB, vs. LSU
 - vs. Auburn Oct. 24, 2009.....Jorge Gonzalez, C, vs. University of Louisiana at Monroe Nov. 7, 2009 Morgan Newton, QB, (freshman award) vs. Eastern Kentucky Nov. 14, 2009 Corey Peters, DT, (defensive lineman award) vs. Vanderbilt Nov. 21, 2009 Sam Maxwell, LB, vs. Georgia Sept. 4, 2010.....Danny Trevathan, LB, vs. Louisville Oct. 16, 2010......Mike Hartline, QB, vs. South Carolina Nov. 13, 2010 DeQuin Evans, DE, (defensive lineman award) vs. Vanderbilt Sept. 1, 2011..... Luke McDermott, DT, (defensive lineman award) vs. WKU Sept. 10, 2011.... Josh Clemons, TB, (freshman award) vs. Central Michigan Nov. 5, 2011 Maxwell Smith, QB, (freshman award) vs. Ole Miss Nov. 19, 2011 Danny Trevathan, LB, vs. Georgia Sept. 8, 2012.... Larry Warford, OG, vs. Kent State Nov. 17, 2012 Donte Rumph, DT, (defensive lineman award) vs. Samford
 - Sept. 7, 2013..... Kevin Mitchell, OG, Aug. 30, 2014 Jon Toth, C, Sept. 13, 2014 Garrett Johnson, WR,
 - (freshman award) vs. Florida Oct. 4, 2014.... Alvin "Bud" Dupree, DE,
 - (defensive lineman award) vs. S. Carolina

Nov. 29, 2014 ... Alvin "Bud" Dupree, DE, (defensive lineman award) vs. Louisville

SOUTHEAST AREA ALL-TIME

FOOTBALL TEAM (1920-69) 1949-51 Babe Parilli Quarterback 1931-33 Ralph Kercheval Punter

NATIONAL ASSOCIATION OF

ACADEMIC ADVISORS AWARD 1994 Delandual Conwell . . . Linebacker

COLLEGE FOOTBALL ASSOCIATION "GOOD WORKS" TEAM

| 1992 | Doug Pelfrey | Kicker |
|------|--------------|----------------|
| 1994 | Leon Smith | Split End |
| 1996 | Kurt Supe | .Defensive End |
| 1998 | Jimmy Carter | Punter |

AFCA "GOOD WORKS TEAM"

| 1999 | Seth Hanson Kicker |
|------|-------------------------------|
| 2000 | Matt Layow Defensive End |
| 2002 | Antonio Hall Offensive Tackle |
| 2004 | Antoine Huffman Cornerback |
| 2006 | Jacob Tamme |
| 2008 | Tim Masthay Punter |
| 2011 | Jake Lewellen Defensive End |
| 2014 | Max Godby Offensive Guard |
| | |

SOUTHEASTERN CONFERENCE "GOOD WORKS" TEAM

| 1994 | Leon Smith Split End |
|------|-----------------------------|
| 1995 | Leon Smith Wide Receiver |
| 1996 | Littleton Ward Cornerback |
| 1997 | Jimmy Carter Punter |
| 1998 | Jeff Zurcher Free Safety |
| 1999 | Seth Hanson Kicker |
| 2000 | Jimmy RobinsonWide Receiver |
| 2001 | Anthony KellyWide Receiver |

2002 Antonio Hall Offensive Tackle 2003 Daniel Burnett Center 2004 Antoine Huffman Cornerback 2005 Jeremiah Drobney. Tight End 2006 Jacob Tamme.....Tight End Keenan Burton . . . Wide Receiver 2007 2008 David Jones Cornerback Alfonso SmithTailback 2009 Marcus Davis Center/Guard 2010 2011 Stuart Hines ... Offensive Guard Morgan Newton. . . . Quarterback 2012 2013 Avery Williamson. . . . LInebacker Max Godby . . . Offensive Guard 2014

ALL-TIME SUGAR BOWL TEAM

| 1951 | Bob GainTackle |
|------|----------------------|
| 1951 | Walt Yowarsky Tackle |

ALL-TIME COTTON BOWL TEAM

| 1952 | Babe Parilli Quarterback |
|------|--------------------------|
| 1952 | Ray Correll Guard |
| 1952 | Emery Clark Halfback |

PEACH BOWL HALL OF FAME

| Jerry Cla | iborne | | | Coach |
|-----------|--------|------|--------------|--------|
| Art Stil | | | .Defensi | ve End |

ALL-STAR GAMES

ALL-AMERICAN BOWL

| 1959 | Bobby Cravens Halfback |
|-------|--------------------------|
| 1960* | Calvin Bird Halfback |
| 1968 | Dicky Lyons Halfback |
| 1969 | Dick Palmer End |
| 1970 | Dave Hardt Punter |
| | Dave Roller Tackle |
| 1971 | Joe FederspielLinebacker |
| | |



Antoine Huffman, shown here during a hospital visit during his time at UK, is one of 12 Wildcats who have been named to the National Good Works Team. UK ranks third all-time for the most players chosen for the Good Works Team.

vs. Miami (Ohio) vs. UT Martin

Nov. 10, 2007 Jeremy Jarmon, DE, (defensive lineman award) vs. Vanderbilt Aug. 31, 2008 Myron Pryor, DT,

(defensive player award) vs. Vanderbilt

Sept. 13, 2008.....Mike Hartline, QB, vs. Middle Tennessee

Sept. 27, 2008.....Garry Williams, OT, vs. Western Kentucky

Oct. 18, 2008. . . . Randall Cobb, WR/QB (freshman) vs. Arkansas

Nov. 1, 2008 Ventrell Jenkins, DE, (defensive lineman award) vs. Miss. State Sept. 5, 2009..... Trevard Lindley, CB, vs. Miami (Ohio)

Sept. 19, 2009..... Derrick Locke, KR, vs. Louisville



FOOTBALL

1975 Vin HooverTight End Steve CampassiTailback * most valuable back

THOSE VAIUADLE DACK

ALL-STAR GRIDIRON CLASSIC

| | IDO, FLA.) |
|------------|--------------------------------|
| 1998 | Kris Comstock Offensive Tackle |
| 1999 | James Whalen** Tight End |
| | Anthony White Running Back |
| 2000 | Derek Homer Running Back |
| | Eric Kelly Cornerback |
| | Matt Layow Defensive End |
| | Marlon McCree Linebacker |
| 2004 | Vincent Burns Defensive End |
| ** injured | , did not play |

BATTLE OF FLORIDA

(BOCA RATON, FLA.)

| 2011 | Taiedo Smith |
|------|-------------------------|
| | Ronnie Sneed Linebacker |

BLUE-GRAY GAME {MONTGOMERY, ALA.}

| {MON | IGOMERT, ALA. |
|------|----------------------------|
| 1939 | Luke Lindon Tackle |
| 1940 | Joe Bailey Center |
| 1942 | Clyde Johnson Tackle |
| | Clark Wood Tackle |
| 1944 | Wash Serini Tackle |
| 1946 | Wash Serini Tackle |
| | Leo Yarutis Guard |
| 1947 | Jay RhodemyreCenter |
| | Wash Serini Tackle |
| | Paul "Bear" BryantStaff |
| 1952 | John Griggs Center |
| 1953 | Tommy Adkins Center |
| | Ralph PaoloneFullback |
| | Paul "Bear" BryantStaff |
| 1954 | Neil Lowry Guard |
| 1955 | Bob Hardy Quarterback |
| | Dick Moloney Halfback |
| | Howard Schellenberger End |
| 1958 | Bobby Cravens Halfback |
| | Jim Miller Guard |
| | Blanton Collier Head Coach |
| 1959 | George Boone Tackle |
| 1960 | Jerry Eisaman Quarterback |
| | Lloyd Hodge Guard |
| 1961 | Bob ButlerTackle |
| 1962 | Charlie BradshawStaff |
| 1963 | Herschel Turner Tackle |
| 1966 | Calvin Withrow Center |
| | Larry SeipleWide Receiver |
| 1968 | Dicky Lyons Halfback |
| | Jeff Van Note End |
| 1972 | Ken King Linebacker |
| 1977 | Will Grant Center |
| 1978 | Chris Hill Running Back |
| 1979 | Richard Jaffe Nose Guard |
| 1980 | Ken RoarkCenter |
| 1985 | Jon Dumbauld Def. Tackle |
| 1000 | Maurice Douglass Def. Back |
| 1986 | Jerry Claiborne |
| | |



Lou Michaels was the Most Outstanding Lineman of the Hula Bowl following the 1957 season. Michaels went on to a long career in pro football and was named to the College Football Hall of Fame.

| 1987 | Cornell Burbage W. Receiver Mark HiggsTailback Dermontti Dawson Off. Guard Jerry Reese Def. Tackle |
|------|---|
| 1988 | Ivy Joe Hunter |
| | David Johnson Cornerback |
| 1989 | Oliver Barnett Def. Tackle |
| | Alfred Rawls |
| 1990 | Al Baker |
| | Phil Logan Split End |
| | Randy Holleran Linebacker |
| 1992 | Doug Pelfrey Kicker |
| | Dean Wells Def. End |
| | Chuck Bradley Off. Tackle |
| 1995 | Donté KeyLinebacker |
| 1996 | Van Hiles Cornerback |
| | Chris Ward Def. End |
| 1997 | Kio Sanford Wide Receiver |
| 2003 | Jeremy Caudill Def. End |
| | Nick Seitze Center |

CANADIAN-AMERICAN GAME (TAMPA, FLA.)

 1977
 Mike Martin
 Linebacker

 1978
 James Ramey
 Def. Tackle

CASINO DEL SOL ALL-STAR GAME (TUCSON, ARIZ.)

 2011 Chandler Burden....Off. Tackle Anthony Mosley Cornerback
 2012 Taylor Wyndham. Defensive End

CHARITY GAME

(NEW YORK CITY, N.Y.) 1930 Floppy Forquer Guard Conrad Rose Tom Phipps.....Fullback

COACHES ALL-AMERICA GAME

| (LUBB | OCK, | TEXAS) |
|--------|------|--------|
| 10 - 1 | ~ | |

| 1954 | Steve Meilinger End | |
|------|----------------------|--|
| | Ray Correll Guard | |
| 1963 | Tom Hutchinson End | |
| | Blanton Collier | |
| 1966 | Sam Ball | |
| | Rodger BirdTailback | |
| 1970 | Dick Palmer Def. End | |
| 1971 | Dave Hardt Def. End | |
| | | |

COLLEGE ALL-STAR GAME (CHICAGO, ILL.)

| • | |
|----------|--------------------------|
| 1948* | Jay RhodemyreCenter |
| 1950 | Harry Ulinski Center |
| 1951 | Bob Gain Tackle |
| | Walt Yowarsky Tackle |
| 1952* | Babe Parilli Quarterback |
| | Doug MoseleyCenter |
| | Jim Mackenzie Tackle |
| 1954 | Steve Meilinger End |
| 1958 | Lou Michaels Tackle |
| 1962 | Irv Goode Center |
| 1963 | Tom Hutchinson End |
| 1966 | Sam Ball |
| | Rodger Bird |
| * most v | aluable player |
| | |

COPPER BOWL

| (PHOENIX, ARIZ.) | | | |
|------------------|----------------------|--|--|
| 1960 | Calvin Bird Halfback | | |

CRUSADE BOWL (BALTIMORE, MD.)

1962 Junior Hawthorne Tackle

EAST-WEST SHRINE GAME (SAN FRANCISCO THROUGH '06; HOUSTON 2007-PRESENT)

| 1954 | Ray Correll Guard |
|----------|---------------------------------|
| | Steve Meilinger End |
| 1957 | Bob Dougherty Back |
| | J.T. Frankenberger Tackle |
| | Dave Kuhn Center |
| 1958 | Lou Michaels Tackle |
| 1961 | Irv Goode Center |
| 1962 | Tom Hutchinson End |
| 1972 | Dan NealCenter |
| 1973 | Bubba McCollum Nose Guard |
| 1974 | Rick Nuzum Center |
| 1975 | Wally PesuitOff. Tackle |
| | Sonny Collins Running Back |
| 1977 | Derrick Ramsey Quarterback |
| | Art Still Def. End |
| | Dallas Owens Def. Back |
| | Fran CurciStaff |
| 1984 | George AdamsTailback |
| 1985 | Russell Hairston Def. Back |
| 1990 | Randy Holleran**Linebacker |
| 1992 | Todd PerryOff. Guard |
| | Dean Wells Def. End |
| 1993 | Marty Moore Linebacker |
| 1994 | Melvin Johnson Free Safety |
| 1999 | Anthony White Running Back |
| 2003 | Antonio Hall Off. Tackle |
| 2008 | Myron Pryor Def. Tackle |
| | Johnny Williams Linebacker |
| 2014 | Darrian Miller Offensive Tackle |
| | *Za'Darius Smith Defensive End |
| | luable defensive player |
| *did not | play because of injury |
| | |

HULA BOWL

| (HONC | DLULU/MAUI, HAWAII) | |
|-------|----------------------------|--|
| 1951 | Babe Parilli Quarterback | |
| 1954 | Steve Meilinger End | |
| 1957* | Lou MichaelsTackle | |
| 1961 | Calvin Bird Halfback | |
| 1962 | Irv Goode Center | |
| 1963 | Tom Hutchinson End | |
| 1964 | Bill Jenkins End | |
| 1970 | Dave Roller Def. Tackle | |
| 1973 | Darryl Bishop Free Safety | |
| 1974 | Rick Nuzum Center | |
| 1975 | Sonny Collins Running Back | |
| 1976 | Warren Bryant Off. Tackle | |
| 1977 | Art Still Def. End | |
| | Fran CurciStaff | |
| 1978 | Jim Kovach Linebacker | |
| 1979 | Larry Carter Def. Back | |
| 1981 | Jim CampbellTight End | |
| 1982 | Andy Molls Def. Back | |
| 1983 | Kerry Baird Def. Back | |
| 1984 | Paul Calhoun Free Safety | |
| | | |

| 1985 | Jon Dumbauld Def. Tackle |
|--------|--------------------------|
| 1987 | Mark Higgs |
| 1998 | Kris ComstockOff. Tackle |
| 2000 | Kenneth Grant Cornerback |
| | Derek Homer Running Back |
| | Marlon McCree Linebacker |
| 2002 | Glenn Pakulak Punter |
| 2003 | Nick Seitze Center |
| * most | outstanding lineman |

INTAJUICE ALL-STAR GAME (HOUSTON, TEX.)

| 2006 | Michael AitchesonOT |
|------|----------------------------|
| | Matt McCutchan Center |
| | Durrell White Def. End |
| | Rich BrooksAsst. Coach |
| | Joker Phillips Asst. Coach |
| | |

JAPAN BOWL (TOKYO, JAPAN)

| 1976 | Sonny Collins Running Back |
|-----------|----------------------------------|
| | Fran CurciStaff |
| 1977* | Art Still Def. End |
| 1978 | Kelly Kirchbaum Linebacker |
| 1981 | Jim CampbellTight End |
| 1982 | Andy Molls Def. Back |
| 1984 | Paul Calhoun Free Safety |
| 1988 | Ivy Joe Hunter |
| 1990** | Randy Holleran Linebacker |
| 1991 | Greg Lahr Off. Tackle |
| 1992 | Todd PerryOff. Guard |
| * outstan | iding defensive player **injured |

MAGNOLIA GRIDIRON CLASSIC (JACKSON, MISS.)

2005 Scott Mitchell Wide Receiver Joker Phillips Head Coach

(CARSON, CALIF.) 2012 Craig McIntosh Kicker Avery Williamson. . . . Linebacker 2013 2014 Demarco Robinson . . . Wide Rec. NORTH-SOUTH SHRINE GAME (MIAMI, FLA.) 1932 Frank Seale Center 1933 Ralph Kercheval Def. Back 1952 Bob Fry Tackle Jerry Woolum Quarterback 1962

2014 Steven BordenTight End

MEDAL OF HONOR BOWL

NFLPA COLLEGIATE BOWL


(CHARLESTON, S.C.)

| | Dave Gash End |
|--------|---------------------------|
| | Junior Hawthorne Tackle |
| 1963 | Darrell Cox Halfback |
| 1965 | Sam Ball |
| | Rodger BirdTailback |
| 1969 | Dick Palmer End |
| 1970 | Dave Hardt Punter |
| | Dave Roller Def. Tackle |
| 1971* | Joe FederspielLinebacker |
| | Bill Bushong Tackle |
| 1973 | Darryl Bishop Free Safety |
| | Frank LeMasterLinebacker |
| most v | aluable player |

PARADISE BOWL (ST. GEORGE, UTAH)

200

| 02 | Aaron BooneWide Receiver | |
|----|----------------------------|--|
| | Otis Grigsby Defensive End | |
| | Chase HarpTight End | |



Linebacker Joe Federspiel was named the team's Most Valuable Player in 1970 and 1971.



FOOTBALL

2009

2010

2012

1961

1962

1963

1964

1965

1966

1967

1968

1969 1970

1971

1972

1973

1974

1975

1976 1977

1978

Zipp Duncan . . . Offensive Tackle

Ricky Lumpkin Defensive Tackle

Chris Matthews . . . Wide Receiver

La'Rod KingWide Receiver

Martavius Neloms Def. Back

Matt Smith. Center

Collins Ukwu.....Defensive End

Tom Hutchinson End

Tommy Simpson.....Center

Darrell Cox Halfback

Jim FoleyLinebacker

Rick Norton Quarterback

Larry Seiple. Wingback

Dicky LyonsTailback

Dick PalmerDefensive End

Dave Roller... Defensive Tackle

Wilbur HackettLinebacker Joe FederspielLinebacker

Joe FederspielLinebacker Darryl Bishop ...Defensive Back

James McCollum . . Defensive Tackle

James McCollumNoseguard

Mike Fanuzzi. Quarterback Steve Campassi . . Running Back

Warren Bryant. . Offensive Tackle

Derrick Ramsey ... Quarterback

Jim Kovach Linebacker

TEAM AWARDS

MOST VALUABLE PLAYER

PLAYERS ALL-STAR GAME (LITTLE ROCK, ARK.)

| 2011 | Danny TrevathanLinebacker | |
|------|---------------------------|--|
| | Rvan Tvdlacka Punter | |

SENIOR BOWL

(MOBILE, ALA.)

| MODIL | E, PEP.) |
|--------|---------------------------------|
| 1951 | Bob Gain Tackle |
| 1952 | Babe Parilli Quarterback |
| 1953 | John Griggs Center |
| 1954 | Ray Correll Guard |
| 1955 | Bob Hardy Quarterback |
| | Howard Schellenberger End |
| 1963 | Herschel Turner Tackle |
| 1966 | Rodger Bird Halfback |
| | Rick Kestner End |
| | Sam Ball |
| 1975 | Wally PesuitOff. Tackle |
| 1977 | *Randy Burke Split End |
| | Dallas Owens Def. Back |
| 1984 | George AdamsTailback |
| 1985 | Jon Dumbauld Def. Tackle |
| 1987 | Dermontti Dawson Off. Guard |
| 1989 | Oliver Barnett Def. Tackle |
| 1992 | Chuck Bradley Off. Tackle |
| | Todd PerryOff. Guard |
| | Dean Wells Def. End |
| 1994 | **Melvin Johnson Free Safety |
| 1997 | Kio Sanford Wide Receiver |
| 1998 | Craig YeastWide Receiver |
| 2000 | Omar Smith Off. Lineman |
| 2007 | Rafael LittleTailback |
| | Jacob TammeTight End |
| | Andre' Woodson Quarterback |
| | Wesley Woodyard Linebacker |
| | ***Keenan Burton .Wide Receiver |
| 2009 | John Conner |
| | Trevard Lindley Cornerback |
| 2010 | Derrick LockeTailback |
| 2014 | ***Alvin "Bud" Dupree Def. End |
| | Za'Darius Smith Defensive End |
| | luable offensive player |
| | aluable defensive player |
| ****** | Caller Receiver of Caller |

***did not play because of injury

SENIOR CHRISTIAN BOWL (MURFREESBORO, TENN.)

| / | |
|------|---------------------------|
| 1955 | Bill Wheeler |
| | Ray Callahan Guard |
| | Blanton Collier |
| 1956 | Bob DoughertyFullback |
| | Dave Kuhn Center |
| | J.T. Frankenberger Tackle |
| 1957 | Lou Michaels |
| | Blanton Collier |
| 1961 | Irv Goode Center |
| 1962 | Tom Hutchinson End |
| | |

TEXAS VS. THE NATION

| (EL PAS | 50, TEXA | S) | | | | | |
|---------|------------|----|--|--|--|--|--|
| 2007 | Eric Scott | | | | | | |

Marcus McClinton . . . Free Safety

. Center

| ranbaon | | |
|----------|------|---------------------------------|
| ight End | 1979 | Rick JaffeNoseguard |
| rterback | 1980 | Ken RoarkCenter |
| ebacker | 1981 | Andy Molls Safety |
| Receiver | 2003 | Derek AbneyWide Rec., Kick Ret. |
| | | |

2003 Derek Abney...Wide Rec., Kick Ret.
2004 Muhammad Abdullah SS/FS
2005 Rafael Little......Tailback/KR
2006 Andre' Woodson... Quarterback
2007 Andre' Woodson... Quarterback
2008 Trevard Lindley.... Cornerback
2009 Randall Cobb ..WR/QB/PR/KOR

MOST VALUABLE SENIOR AWARD

| 1963 | Darrell Cox Halfback |
|------|---------------------------|
| 1964 | Jim FoleyLinebacker |
| | Bill Jenkins End |
| 1965 | Sam Ball Off. Tackle |
| 1966 | Rich Machel Def. Tackle |
| 1967 | Kerry Curling Def. Tackle |
| 1968 | Jeff Van Note Def. End |
| 1969 | Roger Gann Halfback |
| 1970 | Wilbur HackettLinebacker |
| 1971 | Joe FederspielLinebacker |
| 1972 | Tom Clark Off. Guard |
| 1973 | Frank LeMasterLinebacker |
| 1974 | Rick NuzumCenter |
| 1975 | Tom RanieriNose Guard |
| 1976 | Greg Woods Def. Back |
| 1977 | Art Still Def. End |
| 1978 | Jim Kovach Linebacker |
| 1979 | Lester Boyd Linebacker |
| | |

2008

1956

1957

1958

1959

1960

1961

1962

1963

1964

1965

1966

1967

1968

1969

1970 1971

1972

1973

1974

1975

1976

1977

1978

1979

1980

1981

1982

1983

1984

1985

1986

1987

1988

1989

1990

1991

1992

1993

1994

1995

1996

2003

2004

2005

2006

2007

2008

2009

2003

2004

OUTSTANDING DE



FOOTBALL

| 2005 | Bo Smith Cornerback |
|------|----------------------------|
| 2006 | Wesley Woodyard Linebacker |
| 2007 | Wesley Woodyard Linebacker |
| | Jeremy Jarmon Def. End |
| 2008 | Braxton Kelley Linebacker |
| 2009 | Corey Peters Def. Tackle |

OUTSTANDING DEFENSIVE LINEMAN

| 1982 | Dave Lyons End |
|------|-----------------------|
| 1983 | Keith Martin Guard |
| 1984 | Frank Hare Guard |
| | Brian Williams End |
| 1985 | Brian Williams End |
| 1986 | Carwell Gardner End |
| 1987 | Jerry Reese Tackle |
| 1988 | Oliver Barnett Tackle |
| 1989 | Oliver Barnett Tackle |
| 1990 | Joey CouchNose Guard |
| | Dean Wells Strike |
| 1991 | Joey CouchNose Guard |
| 1992 | Dean Wells Strike |
| 1993 | Zane Beehn End |
| | Jon Collins Tackle |
| 1994 | Robert Stinson Tackle |
| 1995 | Mike Schlegel Tackle |
| 1996 | Chris Ward End |

OUTSTANDING LINEBACKER

| 1990 | Randy Holleran Linebacker |
|------|--------------------------------|
| 1991 | Marty Moore Linebacker |
| 1992 | Marty Moore Linebacker |
| 1993 | Marty Moore Linebacker |
| 1994 | David SnardonLinebacker |
| 1995 | Mike Schellenberger Linebacker |
| 1996 | Mike Schellenberger Linebacker |

OUTSTANDING DEFENSIVE BACK

| 1956 | Bob Dougherty Defensive Back |
|------|---------------------------------|
| 1957 | Bobby Cravens Defensive Back |
| 1958 | Bobby Cravens Defensive Back |
| 1959 | Lloyd Hodge Defensive Back |
| 1960 | Jimmy Poynter Defensive Back |
| 1961 | Darrell Cox Defensive Back |
| 1962 | Darrell Cox Defensive Back |
| 1963 | Bob Kosid Defensive Back |
| 1964 | Tom BechererDefensive Back |
| 1965 | Tom BechererDefensive Back |
| 1966 | Jerry Davis Safety |
| 1967 | Al Phaneuf Defensive Back |
| 1968 | David Hunter Safety |
| 1969 | Dave Van Meter . Defensive Back |
| 1970 | Buzz Burnam Defensive Back |
| 1971 | Joe Federspiel Linebacker |
| 1972 | Darryl Bishop Safety |
| 1973 | Darryl Bishop Safety |
| 1974 | Ben Thomas Defensive Back |
| 1975 | Ray Carr Defensive Back |
| 1976 | Mike Siganos Defensive Back |
| 1977 | Dallas Owens Defensive Back |
| 1978 | Larry Carter Defensive Back |
| 1979 | Larry Carter Def. Back |
| | |

| 1980 1981 1982 1983 | Chris Jacobs Def. Back Andy Molls Def. Back Andy Molls Def. Back Kerry Baird Def. Back |
|------------------------------|---|
| 1984 | Paul Calhoun Def. Back |
| | Cam Jacobs Linebacker |
| 1985 | Larry Smith Linebacker |
| 1986 | Larry Smith Linebacker |
| 1987 | Jeff Kremer Linebacker |
| 1988 | Randy Holleran Linebacker |
| 1989 | Ron Robinson Free Safety |
| 1990 | Gary Willis Cornerback |
| 1991 | Brad Armstead Free Safety |
| 1992 | Brad Armstead Free Safety |
| 1993 | Marcus Jenkins Strong Safety |
| 1994 | Melvin Johnson Free Safety |
| 1995 | Leman Boyd Strong Safety |
| 1996 | Leman Boyd Strong Safety |

OUTSTANDING KICKING GAME/ SPECIAL TEAMS AWARD

| SPECIA | AL IEAMS AWAKD |
|--------|------------------------------|
| 1982 | David Meers Safety |
| 1983 | Paul Calhoun Punter |
| 1984 | Paul Calhoun Punter/Safety |
| 1985 | Joey Worley Kicker |
| 1986 | Joey Worley Kicker |
| 1987 | Joey Worley Kicker |
| 1988 | Ken Willis Kicker |
| 1989 | Ken Willis Kicker |
| | Kurt Johnson Kick Returner |
| 1990 | Neal Clark Split End |
| 1991 | Sterling Ward Rover |
| 1992 | Travis Powers Rover |
| 1993 | James Tucker Linebacker |
| 1994 | James Tucker Linebacker |
| 1995 | George Harris Strong Safety |
| 1996 | Jeff Snedegar Linebacker |
| 2003 | Derek Abney Kick Returner |
| 2004 | Wesley WoodyardLinebacker |
| 2005 | Taylor Begley Kicker |
| | Draak DavisTailback |
| 2006 | Jason Dickerson Snapper |
| 2007 | Tim Masthay Punter/KO/Holder |
| 2008 | Tim Masthay Punter/KO/Holder |
| 2009 | John Conner |
| | |

MOST IMPROVED PLAYER

| 2003 | Chad AndersonLinebacker |
|------|-------------------------------|
| 2004 | Karl Booker Cornerback |
| 2005 | Roger Williams Strong Safety |
| 2006 | Dicky LyonsWide Receiver |
| | Durrell White Defensive End |
| 2007 | Steve JohnsonWide Receiver |
| | Corey Peters Defensive Tackle |
| 2008 | Jorge GonzalezCenter |
| | David Jones Cornerback |
| 2009 | Stuart Hines Offensive Guard |
| | Danny TrevathanLinebacker |
| | |

UK SENIOR SCHOLASTIC AWARD

| 1950 | Dick Martin | Halfback |
|------|-------------|----------|
| 1951 | Ed Hamilton | Halfback |

| 1980 | Tim Gooch Def. Tackle |
|-------|-----------------------------|
| | |
| 1981 | Jim CampbellTight End |
| 1982 | Andy Molls Strong Safety |
| 1983 | Scott Schroeder Linebacker |
| 1984 | George AdamsTailback |
| | Paul Calhoun Free Safety |
| 1985 | Ken Pietrowiak Center |
| | Brian Williams Def. End |
| 1986 | Cornell Burbage W. Receiver |
| | Tom Wilkins Def. Guard |
| 1987 | Mark Higgs |
| 1988 | Bo Smith Off. Tackle |
| | David Johnson Cornerback |
| 1989 | Oliver Barnett Def. Tackle |
| 1990 | Randy HolleranLinebacker |
| | Al Baker |
| 1991 | Neal Clark Split End |
| 1992 | Dean Wells Def. End |
| 1993 | Marty Moore Linebacker |
| 1994 | Melvin Johnson Free Safety |
| 1995 | James Tucker Wide Receiver |
| | Reggie Rusk Free Safety |
| 1996 | Chris Ward Def. End |
| | |
| JERRY | CLAIBORNE AWARD |
| 2003 | Derek Abney WR, Kick Ret. |
| | |

| <u>JERRY</u> | CLAIBORNE AWARD |
|--------------|-------------------------------|
| 2003 | Derek Abney WR, Kick Ret. |
| 2004 | Russ Throckmorton Safety |
| 2005 | Arliss BeachTailback |
| 2006 | Hayden Lane Off. Lineman |
| 2007 | Jacob Tamme |
| 2008 | Tim Masthay Punter |
| 2009 | Ross BogueTight End |
| | Corey Peters Defensive Tackle |
| | |

OUTSTANDING OFFENSIVE PLAYER

| 2003 | Jared Lorenzen Quarterback |
|------|----------------------------|
| 2004 | Glenn HoltWide Receiver |
| 2005 | Rafael LittleTailback |
| 2006 | Keenan BurtonWide Receiver |
| 2007 | Andre' Woodson Quarterback |
| 2008 | Dicky LyonsWide Receiver |
| 2009 | Randall Cobb WR/QB |
| | |

OUTSTANDING OFFENSIVE BACK

| 1982 | George Adams |
|------|--------------------------------|
| 1983 | Randy Jenkins Quarterback |
| 1984 | George Adams |
| 1985 | Bill Ransdell Quarterback |
| 1986 | Marc Logan |
| 1987 | Mark Higgs |
| 1988 | Alfred Rawls |
| 1989 | Alfred Rawls |
| 1990 | Al BakerTailback |
| 1991 | Craig WalkerTailback |
| 1992 | Pookie Jones Quarterback |
| 1993 | Moe Williams |
| 1994 | Moe Williams Halfback |
| 1995 | Moe Williams |
| 1996 | Billy Jack Haskins Quarterback |
| | |

Phil Logan..... Split End

OUTSTANDING RECEIVER

1990

| 1991 | Neal Clark Split End |
|------|--------------------------------|
| 1992 | Kurt Johnson Flanker |
| 1993 | Alfonzo Browning Wingback |
| 1994 | Leon Smith Split End |
| 1995 | Antonio O'Ferral Wide Receiver |
| 1996 | Isaac Curtis IIITight End |

J. T. Frankenberger Tackle

Lou Michaels..... Tackle

Bobby Lindon Tackle

George Boone. Tackle

Junior Hawthorne Tackle

Irv Goode Center

Junior Hawthorne Tackle

Rick Kestner End

Sam Ball Tackle Calvin Withrow Center

Dennis Drinnen Tackle

Dennis Drinnen Tackle

Pat Eckenrod Center Tom Clark Guard

Tom Crowe Guard

Tom Clark Guard

Rich Allen Tackle

Warren Bryant. Tackle

Wally Pesuit Tackle

Warren Bryant. Tackle

Tom Dornbrook..... Guard

Tom Kearns Tackle

Ken Roark.....Center

Ken Roark.....Center

Gerald Smyth Tackle

John Maddox Center

OUTSTANDING OFFENSIVE LINEMAN

| Don Corbin Tackle |
|-------------------------|
| Ken Petrowiak Center |
| Ken Petrowiak Center |
| Greg Kunkel Tackle |
| Dermontti Dawson Guard |
| Bo Smith |
| Joel Mazzella Guard |
| Joel Mazzella Guard |
| Todd Perry Guard |
| Todd Perry Guard |
| Wes Jackson Center |
| Barry Jones Guard |
| John Schlarman Center |
| John Schlarman Guard |
| Jason Rollins Guard |
| Jason Rollins Guard |
| Matt McCutchan Center |
| Garry Williams Tackle |
| Jason Leger Guard |
| Garry Williams Tackle |
| Zipp Duncan Tackle |
| Jorge GonzalezCenter |
| |
| ANDING DEFENSIVE PLAYER |
| Vincent Burns Def. End |
| Trey Mielsch Def. End |
| |
| 1 |
| |
| |



FOOTBALL

| 1952 | Harry Jones | Halfback |
|------|---------------------|--------------|
| 1002 | Larry Jones | |
| 1953 | Herb Hunt | |
| 1954 | Dick Mitchell | |
| 1955 | Bill Wheeler | |
| 1956 | Jack Freeman | |
| 1957 | Jim Urbaniak | |
| 1958 | Bill Livings | |
| 1959 | Lowell Hughes | |
| 1960 | Jerry Eisaman | |
| | Tom Rodgers | |
| 1961 | Mark Thompson | |
| 1962 | Gary Steward | |
| 1963 | Vince Semary | |
| 1964 | Bob Brown | |
| 1965 | John Andrighetti | |
| 1966 | Roger Walz | |
| 1967 | Terry Beadles | |
| 1968 | Louis Wolf | Off. Guard |
| 1969 | Roger Gann | |
| 1970 | Stan Forston | Quarterback |
| 1971 | Rick Muench | Linebacker |
| 1972 | Gary Knutson | |
| 1973 | Marty Marks | |
| 1974 | Roger Peterman | |
| 1975 | Tom Ranieri | |
| 1976 | Ed Smolder | Off. Guard |
| 1977 | Joe Bryant | Place Kicker |
| 1978 | Mark Keene | |
| 1979 | Leon Shadowen | Off. Guard |
| 1980 | Greg Motley | Def. Back |
| 1981 | Rick Strein | Place Kicker |
| 1982 | Rob Mangas | Tight End |
| 1983 | Keith Martin | . Def. Guard |
| 1984 | Ken Petrowiak | Center |
| 1985 | Eric Haas | Safety |
| 1986 | Matt Lucas | Tight End |
| 1987 | Jim Hill | Center |
| 1988 | Bo Smith | Tackle |
| 1989 | Ken Willis | Kicker |
| 1990 | Mike Meece | Tight End |
| 1991 | Greg Lahr | Off. Tackle |
| 1992 | Ryan Hockman | Quarterback |
| | Doug Pelfrey | Kicker |
| | Dean Wells | Strike |
| 1993 | Marty Moore | Linebacker |
| 1994 | Mark Askin | |
| | Dude Harper | |
| 1995 | Barry Jones | |
| 1996 | Mike Schellenberger | rLinebacker |
| | | |

HOST COMMUNICATIONS SR. SCHOLAR-ATHLETE AWARD

| 1998 | Jeff Zurcher Free Safety |
|------|----------------------------|
| 1999 | Seth Hanson Kicker |
| 2000 | Matt Layow Defensive End |
| 2001 | Patrick Wiggins Safety |
| 2002 | Ronnie Riley Linebacker |
| 2003 | Derek AbneyWide Receiver |
| 2004 | Gerad ParkerWide Receiver |
| 2005 | Taylor Begley Kicker |
| | Antoine Huffman Cornerback |



Offensive tackle Warren Bryant won the team's Freshman Leadership Award in 1973 and went on to become an All-American.

OUTSTANDING FIRST-YEAR PLAYER

| 2003 | Lamar Mills Nose Tackle |
|------|-------------------------------|
| 2004 | Aaron Miller Offensive Tackle |
| 2005 | Braxton Kelley Linebacker |
| 2006 | Alfonso Smith |
| | Trevard Lindley Cornerback |
| 2007 | Derrick LockeTailback |
| 2008 | Randall Cobb QB/WR/PR |
| 2009 | DeQuin Evans Defensive End |
| | Morgan Newton Quarterback |
| | |

WILDCAT PRIDE

| 1990 | Randy HolleranLinebacker Dean Wells Outside LB |
|------|---|
| | Joey CouchNose Guard |
| | Al BakerTailback |
| | Steve Phillips Split End |
| 1991 | Tim Calvert Split End |
| | Neal Clark Split End |
| | Bill Hawk Punter |
| | Marty Moore Linebacker |
| | Dean Wells Strike |
| 1992 | Tim Calvert Split End |
| | Kurt Johnson Flanker |

MOST INSPIRATIONAL PLAYER

2003 Jamie Saylor.....Linebacker 2004 Gerad ParkerWide Receiver 2005 Tommy CookWide Receiver 2006 Michael Aitcheson....Off. Tackle

| 2007 | Jacob TammeTight End |
|------|---------------------------|
| 2008 | Tony Dixon |
| 2009 | Randall Cobb WR/QB/PR/KOR |
| | Sam Maxwell Linebacker |
| | |

OUTSTANDING SCOUT TEAM PLAYER

| JOI31 | ANDING SCOUL LEAM FLATER |
|--------------|-------------------------------|
| 1989 | Matt RiazziTailback |
| | Barry Rich Def. Tackle |
| 1990 | Pookie Jones Quarterback |
| | Jon Lawson Def. Tackle |
| 1991 | Antonio O'Ferral Quarterback |
| | David Snardon Bandit |
| 1992 | Jon CollinsNose Guard |
| | Randy Wyatt Flanker |
| 1993 | John Schlarman Guard |
| | Littleton Ward Cornerback |
| 1994 | Timothy Holmes Halfback |
| | Raymond JonesLinebacker |
| 1995 | Andy Dreisbach Linebacker |
| | Mike Fisher Fullback |
| | Anthony Watson Defensive End |
| | Kevin Wright Quarterback |
| 1996 | Marvin Major Def. Tackle |
| | Mike Riddle Off. Guard |
| 2003 | J.J. Bennett |
| | Travis DayDefensive End |
| 2004 | Sean Murphy Wide Receiver |
| | Nii Adjei OninkuDefensive End |
| 2005 | Richard Gray Defensive Tackle |
| | Alfonso Smith |
| | |

| 2006 | Robbie McAtee Wide Receiver |
|------|----------------------------------|
| | Austin Moss Defensive Tackle |
| 2007 | Curtis Pulley Quarterback |
| | Ronnie SneedLinebacker |
| 2008 | William Johnson Linebacker |
| | Trevino Woods . Offensive Tackle |
| 2009 | Mister Cobble . Defensive Tackle |
| | Sam Simpson Center |

FRESHMAN LEADERSHIP AWARD

| гкеэп | MAN LEAVERSHIP AWARD |
|-------|--------------------------------|
| 1963 | J. D. Smith Quarterback |
| 1964 | George Katzenback Tackle |
| 1965 | John Harris Center |
| 1966 | Stan Forston Quarterback |
| 1967 | Frank Rucks Linebacker |
| 1968 | Jim GrantDefensive End |
| 1969 | Tom Clark Offensive Tackle |
| 1970 | Mike Fanuzzi Quarterback |
| 1971 | Tom RanieriLinebacker |
| 1972 | Steve Campassi Wingback |
| 1973 | Warren Bryant Offensive Tackle |
| 1974 | Jim Kovach Linebacker |
| 1975 | Rod Stewart Running Back |
| 1976 | Tim Gooch Defensive Tackle |
| 1977 | Earl Wilson Defensive Tackle |
| 1978 | Jim CampbellTight End |
| 1979 | Jeff Dennis Defensive End |
| 1980 | Randy Jenkins Quarterback |
| 1981 | Doug Williams Offensive Tackle |
| | |

FCA AWARD (FELLOWSHIP OF **CHRISTIAN ATHLETES**)

| 1982 | John MaddoxCenter |
|------|---------------------------|
| 1983 | Rick MassieWide Receiver |
| 1984 | Steve Mazza Def. End |
| 1985 | Rick LedfordWide Receiver |
| | Steve Mazza Def. End |
| 1986 | Greg Doll Wide Receiver |
| 1987 | Bill Shehan Flanker |
| | Bryan McKenzie Tight End |
| 1989 | Albert Burks Cornerback |
| 1990 | Chris Tolbert Cornerback |
| 1991 | Brent Claiborne Kicker |
| | Doug Pelfrey Kicker |
| 1992 | Doug Pelfrey Kicker |
| 1993 | Brent Claiborne Kicker |
| 1994 | Jeff Tanner Def. End |
| 1995 | Kris Comstock Off. Tackle |
| 1996 | Jimmy Carter Punter |
| | |

UNSUNG HERO AWARD

| 1982 | Gerald SmythOff. Tackle |
|------|--------------------------|
| 1983 | Don CorbinOff. Tackle |
| 1984 | Bob ShurtleffOff. Tackle |
| 1985 | Jim Reichwein Off. Guard |
| 1986 | Larry Smith Linebacker |
| 1987 | Brad Myers Center |
| 1988 | Bo Smith Off. Tackle |
| 1989 | David Crane Center |





KENTUCKY BOWL HISTORY

VENTUCKY

Andre' Woodson was named Most Valuable Player of Kentucky's 2006 and 2007 Music City Bowl championships.



ALL-TIME RECORD: 8-7 GREAT LAKES BOWL

Dec. 6, 1947: UK 24, Villanova 14

ORANGE BOWL Jan. 2, 1950: Santa Clara 21,UK 13

SUGAR BOWL Jan. 1, 1951: UK 13, Oklahoma 7 MVP: Walt Yowarsky

COTTON BOWL

Jan. 1, 1952: Kentucky 20, TCU 7 **MVPs:** Emery Clark, Ray Correll, Babe Parilli

PEACH BOWL Dec. 31, 1976: UK 21, North Carolina 0 Off. MVP: Rod Stewart Def. MVP: Mike Martin

HALL OF FAME BOWL Dec. 22, 1983: West Virginia 20, UK 16 UK MVP: George Adams

HALL OF FAME BOWL Dec. 29, 1984: UK 20, Wisconsin 19 MVP: Marc Logan

PEACH BOWL Dec. 31, 1993: Clemson 14, UK 13 UK Offensive MVP: Pookie Jones UK Defensive MVP: Zane Beehn

OUTBACK BOWL Jan. 1, 1999: Penn State 26, UK 14

HOMEPOINT.COM MUSIC CITY BOWL Dec. 29, 1999: Syracuse 20, UK 13

GAYLORD HOTELS MUSIC CITY BOWL Dec. 29, 2006: UK 28, Clemson 20

MVP: Andre' Woodson

GAYLORD HOTELS MUSIC CITY BOWL Dec. 31, 2007: UK 35, Florida State 28 MVP: Andre' Woodson

AUTOZONE LIBERTY BOWL Jan. 2, 2009: UK 25, East Carolina 19 MVP: Ventrell Jenkins UK Offensive MVP: Mike Hartline UK Defensive MVP: Braxton Kelley

GAYLORD HOTELS MUSIC CITY BOWL Dec. 27, 2009: Clemson 21, UK 13

BBVA COMPASS BOWL Jan. 8, 2011: Pittsburgh 27, UK 10

Walt Yowarsky was named the Most Valuable Player of UK's 1951 Sugar Bowl triumph over Oklahoma, ending the Sooners' 31-game win streak.

> Jim Howe (above) returns a kickoff in Kentucky's first bowl appearance, a 24-14 victory over Villanova in the 1947 Great Lakes Bowl.

The Wildcats celebrate their 20-19 win over Wisconsin in the 1984 Hall of Fame Bowl.



FOOTBALL

14

24

KENTUCKY BOWL SUMMARIES

0

SCORING SUMMARY

0

UK - Boller, 15 run (Blanda PAT)

VU - Shehhan, 9 pass from Gordon VU - Pasgunriello, 10 run

UK - Boller, 49 interception return (Blanda PAT)

VILLANOVA

KENTUCKY

UK - Blanda, 27 FG UK - Howe, 29 run (Blanda PAT)

Attendance - 14.908

1947 • GREAT LAKES BOWL // KENTUCKY 24, VILLANOVA 14

The Kentucky Wildcats made their first appearance on the bowl scene in the 1947 Great Lakes Bowl and came away with a 24-14 victory over Villanova before a crowd of 14,908 at Cleveland Municipal Stadium.

Kentucky, in its second year under head coach Paul "Bear" Bryant, finished at 8-3 on the season with the victory. Quarterback/kicker George Blanda gave Kentucky a 3-0 lead in the first quarter. Blanda connected on a 27-yard field goal to put the Cats up and it remained that way until

halftime.

In the third quarter, UK's Jim Howe scampered 29 yards for a score. Kentucky led 10-0 after three periods.

Bill Boller scored both Kentucky touchdowns in the fourth period, romping 15 yards on a handoff from Blanda and racing 49 yards to paydirt with an interception. Blanda added both PATs to round out the Kentucky scoring.

Villanova also added a pair of fourth-quarter touchdowns, but it was not enough as Kentucky captured its first bowl victory in school history.

1950 • ORANGE BOWL // SANTA CLARA 21, KENTUCKY 13

Kentucky committed three turnovers and let a seven-point halftime lead slip away in dropping its first major bowl game, 21-13, to Santa Clara in the 1950 Orange Bowl before a crowd of 64,816.

The Wildcats, 9-3, scored their first touchdown early in the second quarter as a result of a Santa Clara turnover. UK's John Netoskie recovered at fumble at the Wildcat 49 to set up Kentucky's first score. The Wildcats drove 51 yards in 14 plays as Wilbur Jamerson hammered over from two yards. Bobby Brooks added the PAT to make it 7-0.

Kentucky wasted a golden scoring opportunity late in the second quarter when Babe Parilli found Bill Leskovar for a 45-yard completion to the SC 3 with time running out. Leskovar and runningmate Don Phelps each were stopped short on their respective rush attempts and the clock ran out before UK could score. The Wildcats led 7-0 at halftime.

UK coach Paul "Bear" Bryant said afterward he should have sent in a pass play just before the half. "If it failed," he said, "the clock was killed then we could have tried a field goal."

A short 9-yard punt by Phelps set up Santa Clara's first score in the third quarter. After taking over on the SC 46, Bronco quarterback John Pasco hit Larry Williams on a 25-yard pass. Santa Clara eventually scored on a 1-yard sneak by Pasco to tie the game, 7-7.

Santa Clara scored again later in the third period, thanks in part to a pass interference call against Kentucky. Hall Haynes went over from 4 yards to make it 14-7 after three quarters.

Parilli led Kentucky right back, hitting Emery Clark on a 52-yard touchdown strike. Brooks, however, missed the tying PAT, breaking a personal streak of 18 straight, as Santa Clara led 14-13 with 12 minutes left in the contest.

Santa Clara managed to hold off the Cats and added an insurance score with less than a minute left, a 16-yard TD run by Buster Wraith.

| | SCORING SUMMA | ARY | | | |
|---|--|-------------------------------------|-------------------|---|----------|
| | KENTUCKY 0 SANTA CLARA0 UK - Jamerson, 2 run (Bro SC - Pasco, 1 run (Vargas SC - Haynes, 4 run (Varga UK - Clark, 52 pass from I SC - Wraith, 16 run (Varga Attendance - 64,816 | s PAT) as PAT) Parilli (PAT i | 6 7 missed) | _ | 13 21 |
| 1 | | | | | |

1951 • SUGAR BOWL // KENTUCKY 13, OKLAHOMA 7

Kentucky arrived on the national football scene and stunned national champion Oklahoma, 13-7, to capture the 1951 Sugar Bowl before 82,000 in New Orleans.

The Wildcats, 11-1, displayed a tough defense and opportunistic offense in snapping Oklahoma's 31-game winning streak, the longest in the nation at that time. More than 13,000 Kentucky fans made the long trip to New Orleans to watch the Southeastern Conference champions pick up their school record 11th win.

Under the direction of coach Paul "Bear" Bryant, Kentucky continually confused the favored Sooners with different defensive looks. The Wildcats used three tackles much of the time, causing OU quarterback Claude Arnold to hasten his playmaking.

Inflicting the most damage on the Sooners was Walt Yowarsky, a tackle who had played less than five minutes on the defensive side of the football in 1950. Yowarsky operated at left end, next to Outland Trophy winner Bob Gain, and repeatedly sliced into the Sooner backfield to break up passes and to make Arnold hurry his handoffs and laterals.

Yowarsky recovered a fumble on the OU 22 that set up UK's first touchdown. On the very next play, Babe Parilli hit Wilbur Jamerson in the right corner of the end zone for the score. Gain added the PAT to make it 7-0 in the first quarter.



All-America quarterback Vito "Babe" Parilli led the Wildcats to the Orange, Sugar, and Cotton bowls in consecutive seasons.



Mike Martin was the Defensive Most Valuable Player of the 1976 Peach Bowl when the Wildcats shut out North Carolina.



Marc Logan was the MVP of Kentucky's 1984 Hall of Fame Bowl win over Wisconsin.



FOOTBALL

Kentucky marched 81 yards in the second quarter to go up 13-0. Jamerson dove over from the one to cap the drive, but Gain missed wide on the PAT.

The Wildcat defense, ranked number two in the nation, showed Oklahoma why late in the third quarter. The Sooners drove 67 yards with the second-half kickoff, sitting at the UK 3 with a first-and-goal. Yowarsky helped UK turn back the Sooners, throwing an OU runner for a 5-yard loss on third down and Oklahoma eventually turned the ball over on downs.

Yowarsky, voted the game's MVP, thwarted another Oklahoma scoring threat in the fourth quarter as he recovered a fumbled punt.

Oklahoma did score with seven minutes to play as Billy Vessels hit Merrill Green on a 17-yard pass for the touchdown. Jim Weatherall added the PAT.

The Wildcats managed to hold on to the football for all but one play the rest of the way to claim a stirring 13-7 win.

| SCORING SUMMARY | | |
|--|---|---------|
| OKLAHOMA 0 0 7 KENTUCKY 7 6 0 0 UK - Jamerson, 22 pass from Parilli (Gain PAT) UK - Jamerson, 1 run (PAT missed) 0U - Green, 17 pass from Vessels (Weatherall PAT) Attendance - 82,000 82,000 82,000 82,000 82,000 | _ | 7 13 |

1952 • COTTON BOWL // KENTUCKY 20, TCU 7

Quarterback Babe Parilli threw for two touchdowns to lead the Kentucky Wildcats to a 20-7 victory over the TCU Horned Frogs in the 1952 Cotton Bowl before a crowd of 75,349 in Dallas, Texas.

Parilli, who completed 8-of-20 passes for 85 yards, tossed both touchdown strikes to Emery Clark. With the victory, the Wildcats ended the season at 8-4.

Kentucky got on the scoreboard first, as Parilli found Clark for the first of two TDs. Parilli hit Clark with a 5-yard toss to culminate a 53-yard scoring march. Harry Jones added the PAT and Kentucky led 7-0 after one quarter.

In the second period, UK got its second touchdown when Parilli and Clark hooked up again. This time, Parilli found Clark on a 13-yard TD strike to cap a 57-yard drive. Jones missed on the PAT attempt and UK settled for a 13-0 lead in the second period with a little over 10 minutes left.

The Wildcat defense made that 13-point lead stand up until halftime as the Horned Frogs drove four times deep into UK territory. Led by All-American guard Ray Correll, the Wildcats turned TCU away on drives to the UK 4, 24, 5 and 2-yard lines to take a 13-0 lead at intermission.

TCU's Bobby Jack Floyd sliced the UK lead to 13-7 when he galloped 43 yards on a sweep. Floyd's run capped an 80yard scoring drive which took only four plays. Keith Flowers

added the PAT with 1:12 left in the third period. Kentucky ended any thoughts of a TCU comeback,

| SCORING | SUM | 1MARY | , , | | | |
|-----------------|----------|---------------|------------|---|---|----|
| KENTUCKY | 7 | 6 | 0 | 7 | _ | 20 |
| TCU | 0 | 0 | 7 | 0 | _ | 7 |
| UK - Clark, 5 p | ass fron | n Parilli (Jo | ones PAT) | | | |
| UK - Clark, 13 | pass fro | m Parilli (F | PAT missed |) | | |
| TC - Floyd, 43 | run (Flo | wers PAT) | | | | |
| UK - Hamilton, | 3 run (J | ones PAT |) | | | |
| Attendance - | 75,349 | | | | | |
| | | | | | | |

1976 • PEACH BOWL // KENTUCKY 21, NORTH CAROLINA O

Kentucky tailback Rod Stewart scored three touchdowns to lead the Wildcats to a 21-0 blanking of North Carolina before a sellout crowd of 54,132 in the 1976 Peach Bowl in Atlanta, Ga.

The Wildcats, after a 25-year absence from the postseason bowl scene, returned in fine fashion as Kentucky completely smothered the Tar Heels. Kentucky outgained North Carolina 334-108 in total yards, limiting the Tar Heels to just five first downs and forcing five UNC turnovers.

After a scoreless first half, Kentucky went to work in the third period after UNC quarterback Matt Kupec fumbled at the Tar Heel 21. UK's James Ramey recovered and the Wildcats were in business.

Seven plays later, Stewart busted over from the one for the touchdown. John Pierce added the PAT and Kentucky led 7-0 after three quarters.

Stewart sent the 37,000-plus Kentuckians, who had followed UK to the Peach Bowl, into a frenzy with his second touchdown early in the fourth quarter. The Wildcats marched 57 yards in 9 plays as Stewart capped the drive with a 13-yard gallop behind All-American tackle Warren Bryant. Pierce was good on the PAT and Kentucky led 14-0 with 13:01 left to play.

The Big Blue had to go only 47 yards for their final score. Kentucky faced a fourth-and-one from the UNC 3 with a little over three minutes remaining. Once again, Stewart (104 yards on 19 carries) got the call and he picked up both - the first down and the touchdown. Pierce was true on the PAT

and UK had put the game away.

Stewart tied the Peach Bowl record for most touchdowns and scoring with the three TDs and 18 points. He was named the game's MVP. The Most Valuable Defensive Player of the game was UK linebacker Mike Martin, who helped hold UNC to just over 100 yards.

SCORING SUMMARY

| · 21 | | | | | | |
|---|--|--|--|--|--|--|
| | | | | | | |
| UK - Stewart, 1 run (Pierce PAT) UK - Stewart, 13 run (Pierce PAT) | | | | | | |
| | | | | | | |
| Attendance - 54,132 | | | | | | |
| | | | | | | |

BOWL GAME RECORDS

TEAM RECORDS

RUSHING

Rush Attempts: 42 (Music City, 2009) Net Rushing Yards: 318 (Peach, 1976) Touchdowns Rushing: 3 (Great Lakes, 1947; Peach, 1976)

PASSING

Pass Attempts: 50 (Music City, 2007) Pass Completions: 32 (Music City, 2007) Had Intercepted: 2 (Orange, 1950; Outback, 1999) Passing Yards: 358 (Music City, 2007) Touchdowns Passing: 4 (Music City, 2007)

TOTAL OFFENSE

Offensive Plays: 82 (Music City, 2007) Total Yards: 501 (Music City, 2007)

SCORING

Points Scored: 35 (Music City, 2007) Most Touchdowns: 5 (Music City, 2007) Most Field Goals: 2 (Hall of Fame, 1984; Peach, 1993; Music City, 1999, 2009; Liberty, 2009)

FIRST DOWNS

Most First Downs: 29 (Music City, 2007) First Downs by Rush: 17 (Peach, 1976) First Downs by Pass: 19 (Music City, 2007)

FUMBLES

Most Fumbles: 5 (Music City, 2007) Fumbles Lost: 3 (Music City, 2007)



FOOTBALL

1983 • HALL OF FAME BOWL // WEST VIRGINIA 20, KENTUCKY 16

Kentucky won much of the statistical battle but lost the war in dropping a tough 20-16 decision to the West Virginia Mountaineers in the 1983 Hall of Fame Bowl in Birmingham, Ala.

The Wildcats, in a bowl for the first time since 1976, outgained West Virginia 306-288 in total offense and held the edge in first downs 19-18 and passing yards 216-88. But 17 second-half points by West Virginia were too much for the Wildcats to overcome.

WVU scratched first as placekicker Paul Woodside connected on a 39-yard field goal late in the first quarter. Kentucky countered with 10 points in the second stanza to take a 10-3 lead at halftime.

The Wildcats marched 54 yards in eight plays for their first score. Facing a third-and-three from the Mountaineers' 26, Kentucky used some razzle-dazzle as Tony Mayes swept right, then threw-back to quarterback Randy Jenkins in the left corner of the endzone for the TD. John Hutcherson added the PAT and UK led 7-3 with 10:59 left in the second period.

Jenkins hit two big passes late in the second quarter to help set up a 32-yard field goal by Hutcherson. Jenkins connected with Joe Phillips for a 19-yard pass play and then hit George Adams for a 14-yarder as Hutcherson connected with 38 seconds left in the half.

WVU kicker Paul Woodside fooled everyone to begin the second half. Woodside tried an on-side kick to start the half and then recovered it to give the Mountaineers the football at the UK 48. Eight plays later, QB Jeff Hostetler found Rich Hollins for a 16-yard TD strike. Woodside added the PAT and it was 10-10 with 11:10 left in the third quarter.

West Virginia scored twice in a span of two minutes early in the fourth quarter to take a commanding 20-10 lead. Hostetler capped off a 10-play, 81-yard drive with a 2-yard scoring toss to Rob Bennett to make it 17-10 with 11:15 left to play.

Two plays later, West Virginia took over after an interception of a Jenkins pass at the UK 16. The interception set up a 23-yard field goal by Woodside as the Mountaineers went up 20-10 with 9:18 remaining.

Kentucky freshman quarterback Bill Ransdell led the Wildcats back, marching UK 92 yards in 11 plays following the kickoff. Ransdell hit Phillips for a 13-yard scoring toss to make it 20-16 with 5:50 left. Hutcherson missed the PAT.

The Wildcats got one more shot, but could get no further than the UK $37.\,$

| SCORING | SUMM | ARY |
|---------|------|-----|
| | | |

| W. VIRGINIA | 3 | 0 | 7 | 10 | _ | 20 |
|------------------|------------|------------|------------|------------|----------|----|
| KENTUCKY | 0 | 10 | 0 | 6 | — | 16 |
| WV - Woodside | , 39 FG | 3:54-1Q | | | | |
| UK - Jenkins, 2 | 6 pass fi | om Mayes | (Hutcher | son PAT) | 10:59-2Q | |
| UK - Hutcherso | n, 32 FG | 0: 38-2C | 2 | | | |
| WV -Hollins, 16 | pass fro | m Hostetle | er (Woods | side PAT) | 11:10-3Q | |
| WV - Bennett, 2 | 2 pass fro | om Hostet | er (Woods | side PAT) | 11:15-4Q | |
| WV - Woodside | e, 23 FG | 9:18-4Q | | | | |
| UK - Phillips, 1 | 3 pass fr | om Ransd | ell (PAT m | nissed) 5: | 50-4Q | |
| Attendance - 4 | 2,000 | | | | | |
| | | | | | | |

1984 • HALL OF FAME BOWL // KENTUCKY 20, WISCONSIN 19

Kentucky's Joey Worley booted a career-long 52-yard field goal with just under nine minutes remaining to give the Wildcats a thrilling 20-19 victory over the Wisconsin Badgers in the 1984 Hall of Fame Bowl in Birmingham, Ala.

Worley, a freshman, helped Kentucky overcome a nine-point deficit in the second half with his school and bowl record field goal.

Wisconsin jumped on top early, scoring twice in the first quarter. Todd Gregoire nailed a 40-yard field goal just under four minutes into the game and Michael Howard hit Thad McFadden with a 3-yard TD pass. Gregoire added the PAT and the Badgers led 10-0 with 5:34 left in the opening period.

Gregoire added another field goal, this one from 27 yards, to make it 13-0 with 7:05 left in the second period.

Kentucky got on the board after safety Paul Calhoun intercepted a Howard pass to give UK possession at the Badger 42. It took Kentucky just five plays to score as Marc Logan went over from nine yards. Worley added the PAT to cut the deficit to 13-7 with 1:29 left in the half.

Wisconsin was not through. The Badgers used four running plays, two passes and a costly 15-yard penalty to move the football to the UK 3 with two seconds left in the half. From there, Wisconsin decided on a Gregoire field goal (20-yarder) to take a 16-7 edge at halftime.

Kentucky narrowed the gap to 16-10 on a 22-yard field goal by Worley with 11:28 left in the third quarter. But Gregoire responded with a 40-yarder two minutes later to move the count back to nine, 19-10.

Behind UK quarterback Bill Ransdell, the Wildcats marched 82 yards in 11 plays later in the quarter to get within two, 19-17. Ransdell hit Logan on a screen pass to cover the final 27 yards and with the Worley PAT, UK was back in it with 26 seconds left in the third quarter.

The next time Kentucky got the ball, Ransdell moved the Cats into position for Worley's 52-yarder. Starting from the UK 22, tailback Mark Higgs got the call four consecutive times, then it was Adams' turn the next four plays. Facing a fourth-and-two at the UW 34, Worley nailed the game-winner with 8:55 left.

Wisconsin came back and marched to the UK 8 with less than two minutes left. With the Badgers facing a fourth-and-six, Gregoire was called on for his fifth field goal attempt. This time, the snap from center was bobbled and UK sealed the victory.

| SCORING | SUM | MARY | , | | | |
|---------------------------------|-----------|---------------|-------------|-----------|----------|----|
| | 10 | 6 | 3 | 0 | - | 19 |
| KENTUCKY UW - Gregoire | - | / 11·32-10 | 10 | 3 | — | 20 |
| UW - McFadde UW - Gregoire | en, 3 pas | s from Ho | ward (Greg | oire PAT) | 5:34 -1Q | |
| UK - Logan, 9 | run (Woi | ley PAT) | 1:29-2Q | | | |
| UW - Gregoire UK - Worley, 2 | | | | | | |
| UW - Gregoire | , 40 FG | 9:04-3Q | | | | |
| UK - Logan, 2 UK - Worley, 5 | | | ell (Worley | PAT) 0:2 | 26-3Q | |
| Attendance - | | | | | | |

BOWL GAME RECORDS

INDIVIDUAL RECORDS

RUSHING

- 152 Rafael Little (28 att.), Music City, 2007
- 104 Rod Stewart (19 att.),
- Peach, 1976 89 Tony Dixon (28 att.), Liberty, 2009

PASS ATTEMPTS

- 50 André Woodson (32 comp.), Music City, 2007
- 48 Tim Couch (30 comp.), Outback, 1999
- 43 Dusty Bonner (30 comp.), Music City, 1999

PASS COMPLETIONS

- 32 André Woodson (50 att.), Music City, 2007
- 30 Dusty Bonner (43 att.), Music City, 1999
- 30 Tim Couch (48 att.), Outback, 1999

PASSING YARDS

- 358 André Woodson (32 of 50), Music City, 2007
- 336 Tim Couch (30 of 48), Outback, 1999
- 308 Dusty Bonner (30 of 43) Music City, 1999

OFFENSIVE PLAYS

- 58 Tim Couch (8 rush, 48 pass), Outback, 1999
- 54 André Woodson (4 rush, 50 pass), Music City, 2007
- 52 Dusty Bonner (9 rush, 43 pass), Music City, 1999

TOTAL YARDS

- 344 Tim Couch (8 rush, 336 pass), Outback, 1999
- 332 André Woodson (-26 rush, 358 pass), Music City, 2007
- 324 Dusty Bonner (16 rush, 308 pass), Music City, 1999

RECEPTIONS

- 8 Anthony White (85 yards), Music City, 1999
- 8 Rafael Little (50 yards), Music City, 2007

RECEIVING YARDS

- 124 Steve Johnson (7 rec.), Music City, 2007
- 85 Anthony White (8 rec.), Music City, 1999
- 79 James Whalen (4 rec.), Music City, 1999





1993 • PEACH BOWL // CLEMSON 14, KENTUCKY 13

The Wildcats met the 24th-ranked Clemson Tigers in the 26th annual Peach Bowl and came within one minute of winning their sixth bowl in eight tries. But a Clemson TD in the closing seconds sent UK home with a 14-13 loss.

Kentucky took the opening kickoff and marched down the field to the Clemson 2-yard line, where what appeared to be a QB Pookie Jones-to-WB Alfonzo Browning TD was instead a turnover when Browning fumbled the ball while attempting to extend it over the goal line.

Clemson took over on its own one and proceeded to march 99 yards for the game's first score, a 2-yard TD plunge by TB Emory Smith. The PAT gave the Tigers a 7-0 lead. Clemson ran the ball 15 times and attempted only three passes in the drive. Kentucky was stopped again at the 1-yard line before the Wildcats finally scored on Nicky Nickels' 34-yard FG in the second period, making the score Clemson 7, Kentucky 3.

UK captured the lead early in the fourth quarter when Jones hit WR Mark Chatmon with a 5-yard TD pass, making it UK 10, Clemson 7. Nickels added another FG, this one from 26 yards, to extend UK's lead to 13-7. But after Dan Ariza's

55-yard punt pinned the Tigers inside their own 18-yard line, QB Patrick Sapp hit Smith with a 57-yard screen pass to move Clemson into scoring position. With less than a minute remaining, LB Marty Moore intercepted a Sapp pass, but fumbled it back, giving Clemson a second chance. The Tigers capitalized when Sapp hit WR Henry Smith with the game-winning 21-yard TD pass. Kentucky got the ball back with less than 20 seconds remaining, but could move no farther than its own 40.

| SCORING | SUN | IMARY | , | | | |
|--|--|---------------------|------------|---|---|----------|
| CLEMSON KENTUCKY CU - Smith, 2 UK - Nickels, 3 UK - Chatmon UK - Nickels 2 CU - Smith, 2 Attendance - | 34 F`G-2 , 5 pass 6 FG-40 I pass fr | Q from Jone ຊ | s (Nickels | ŕ | Ξ | 14 13 |
| | | | | | | |

1999 • OUTBACK BOWL // PENN STATE 26, KENTUCKY 14

Playing on New Year's Day for the first time in 47 years, the Kentucky Wildcats jumped out to an early lead, but the Penn State Nittany Lions rallied for a 26-14 victory in the Outback Bowl in Tampa, Fla.

Although the game was played in Tampa, the Wildcats certainly felt at home. Heavy ticket demand gave the Outback Bowl its first sellout ever, as more than 40,000 UK fans were packed among the 66,005 patrons in Raymond James Stadium.

Kentucky got on the board first with 7:36 remaining in the first quarter. At the PSU 36-yard line, under heavy pressure, quarterback Tim Couch lofted a rainbow into the end zone that wide receiver Lance Mickelsen caught for a touchdown.

Later in the opening period, UK stretched the lead to 14-3 with a 64-yard drive, capped by a 16-yard TD pass from Couch to halfback Anthony White. Key plays on the drive included a 22-yard pass from Couch to wide receiver Kevin Coleman and a 30-yard aerial to Mickelsen.

From the second quarter, however, Penn State chipped away. Quarterback Kevin Thompson hit flanker Joe Nastasi with a 56-yard touchdown bomb. A second field goal from Travis Forney narrowed the UK advantage to 14-13 at halftime.

The Nittany Lions took the lead for good in the third quarter on two more field goals by Forney, giving him four on the day. Penn State put the game away in the fourth quarter with a 19-yard end-around TD run by Chafie Fields.

Meanwhile, the PSU defense shut out the Wildcats the last three quarters. Kentucky continued to move the ball, but three scoring opportunities came up empty - one on an interception, one on a missed field goal, and the other when the Wildcats were held on downs.

Kentucky actually outgained Penn State, 441 yards to 420. UK might have done even better, but the Wildcats offensive line was missing three senior starters, all of whom were replaced by freshmen.

Couch paced the attack by completing 30-of-48 passes for 336 yards and two TDs, completing his streak of at least 300 passing yards and at least one TD pass in every game of the season. Running backs Anthony White and Derek Homer caught seven balls each. White totaled 101 yards on the day, with eight rushes for 61 yards and seven receptions for 40 yards.

SCORING SUMMARY

| KENTUCKY | 14 | 0 | 0 | 0 | _ | 14 |
|-----------------|-------------|--------------|----------|-------------|----------|----|
| PENN STATE | 3 | 10 | 6 | 7 | — | 26 |
| UK - Mickelsen | , 36 pass f | from Couch | (Hanso | n kick), 7: | :43 1Q | |
| PSU - Forney, 4 | 43 FG, 5:2 | 5 1Q | | | | |
| UK - A. White, | 16 pass fro | om Couch (| Hanson | kick), 3:5 | 1 1Q | |
| PSU - Nastasi, | 56 pass fr | om Thomps | son (For | ney kick), | 12:33 2Q | |
| PSU - Forney, 2 | 26 FG, 1:0 | 3 2Q | | | | |
| PSU - Forney, 2 | 21 FG, 7:5 | 1 3Q | | | | |
| PSU - Forney, 2 | 25 FG, 0:1 | 3 3Q | | | | |
| PSU - Fields, 1 | 9 run (Fori | ney kick), 1 | 1:03 4Q | | | |
| Attendance - 6 | 6,005 | | | | | |
| | | | | | | |



Pookie Jones threw for 154 yards and a touchdown in the 1993 Peach Bowl.



Lance Mickelsen made a beautiful leaping catch for a 36-yard touchdown reception against Penn State in the Outback Bowl.



FOOTBALL

1999 • HOMEPOINT.COM MUSIC CITY BOWL // SYRACUSE 20, KENTUCKY 13

Playing in back-to-back bowl games for the first time since 1983-84, the Kentucky Wildcats went down to the wire before falling to Syracuse, 20-13, in the HomePoint. com Music City Bowl in Nashville, Tenn. Kentucky played before a heavily partisan crowd, as almost all of the 59,221 fans were pulling for the Wildcats.

Kentucky blazed to a 10-0 lead in the first quarter. The Wildcats took the opening kickoff and maneuvered 79 yards for a touchdown. Tight end James Whalen set up the TD with a 45-yard reception and Kendrick Shanklin ran it in from the 3-yard line.

The Wildcats held on defense, forcing a punt. Quarterback Dusty Bonner again drove the Wildcats inside the 10-yard line before settling for a 22-yard field goal by Marc Samuel. Whalen, however, was injured during the series and was lost for the remainder of the game. Already having caught four passes for 79 yards midway through the first quarter, his presence was sorely missed.

The Kentucky defense continued to stop Syracuse, including two fumble recoveries and a blocked field goal, but the Orangemen got on the board late in the second quarter. The Wildcats led at halftime, 10-7.

A scoreless third quarter led to a dramatic final stanza. Samuel extended the UK lead to 13-7 with a 35-yard field goal. Syracuse countered with two scoring runs by James Mungro, taking a 20-13 lead.

Kentucky got its last chance by taking over on its own 4-yard line with only 1:35 remaining and no timeouts. Bonner did a great job of moving the team to the Syracuse 41-yard line, but ran out of time, and a desperation heave on the game's final play fell incomplete.

Bonner led the UK attack by completing 30 of 43 passes for 308 yards and he also ran for 16 yards. In his final game as a Wildcat, running back Anthony White caught eight passes for 85 yards – both figures setting UK bowl records.



Kendrick Shanklin bulled his way into the end zone for a 3-yard touchdown run.



Dennis Johnson (56) blocked this Syracuse field goal attempt. Later in the game, Jamal White (47) also blocked a field goal attempt.

Linebacker Ryan Murphy led the defense in tackles with a career-high 15 stops. Linebacker Marlon McCree had an outstanding game. He tied his career high for tackles with 10, including two tackles for loss and a quarterback sack, caused two fumbles and recovered a fumble. Defensive tackle George Massey (nine) and free safety Anthony Wajda (eight) each tied his career high for tackles.

The Wildcats blocked two field goals, one each by defensive end Dennis Johnson and another by linebacker Jamal White.

SCORING SUMMARY SYRACUSE 0 7 0 13 — KENTUCKY 10 0 0 3 — UK – Shanklin 3 run (Samuel kick)...11:58 1st Qtr UK Samuel 22 FG...6:31 1st Qtr SU Johnson 2 run (Trout kick)...1:56 2nd Qtr UK – Samuel 35 FG...10:39 4th Qtr SU – Mungro 32 run (Trout kick)...9:08 4th Qtr SU – Mungro 20 run (Brown run failed)...1:42 4th Qtr Attendance - 59.221 SU SU</t



TEAM STATS

| | UK | Syracuse |
|--------------------|---------|----------|
| First Downs | 18 | 19 |
| Rush Attempts/ | | |
| Net Rushing Yrds | 23/57 | 47/276 |
| Passing C/A/I | 30/43/1 | 11/15/0 |
| Net Passing Yrds | 308 | 128 |
| Offensive Plays | 68 | 62 |
| Total Offense | 365 | 404 |
| Fumbles/Lost | 3/1 | 3/2 |
| Penalties/Yards | 4/20 | 3/20 |
| Punts/Average | 4/45 | 3/33 |
| Third Down | 8 of 17 | 6 of 12 |
| Conversions | | |
| Time of Possession | 28:36 | 31:24 |

INDIVIDUAL STATS

RUSHING

Kentucky: Homer 1-24, Bonner 9-16, Pinner 7-5, Shanklin 1-3-1 Syracuse: Mungro 12-162-2, Brown 22-87, Johnson 6-28-1

PASSING

Kentucky: Bonner 30/43/1/308/0, team 0/2/0/0/0

Syracuse: Nunes 11/15/0/128/0

RECEIVING

Kentucky: White 8-85, D. Smith 5-56, Shanklin 5-34, Whalen 4-79

Syracuse: Spotwood 5-77, Woodcock 2-37

TACKLES

20

13

Kentucky: Murphy 15, McCree 10, Massey 9, Wajda 8

Syracuse: Bullock 20, Pettijohn 10, Ford 8, McIntosh 8



FOOTBALL

2006 • GAYLORD HOTELS MUSIC CITY BOWL // KENTUCKY 28, CLEMSON 20

Kentucky quarterback André Woodson threw for 299 vards with three touchdowns and the Wildcats won their first bowl game in 22 years with a 28-20 victory over Clemson in front of a record 68,024 fans at the 2006 Gavlord Hotels Music City Bowl in Nashville, Tenn.

Woodson, the game's Most Valuable Player, completed 20-of-28 passes and finished the season with 31 touchdown strikes, joining Tim Couch as the only Wildcats in school history to reach 30 TD tosses in a season. Woodson directed an offense that gave the Wildcats their sixth bowl win in school history by setting a UK record for most points scored in a bowl game.

Kentucky, making its first postseason appearance since 1999, used some offensive wrinkles to score its first-half points. The Wildcats quickly got on the board with a oneyard run by Micah Johnson less than four minutes into the game. Johnson, normally a linebacker, was called upon in the short-yardage situation and the 270-pounder bulldozed his way into the end zone for his first collegiate score.

The Wildcat defense gave ground early, but Clemson stayed off the scoreboard after a pair of missed field goals. The Tigers finally tallied and came within one, 7-6, after a 32-yard pass by quarterback Will Proctor to Durrell Barry in the second quarter.

From there, both teams combined for four turnovers on the next seven plays, but UK closed the half with another surprise maneuver. Facing fourth down and four yards to go from his own 20-yard line, Wildcat punter Tim Masthay faked a punt and completed a 10-yard pass

to Marcus McClinton for the first down. On the next play, Woodson followed with a 70-yard bomb to receiver DeMoreo Ford to go into the locker room up 14-6.

Meanwhile, the Kentucky defense stiffened, stopping the Tigers on six consecutive possessions in the second and third quarters. The Wildcat offense took advantage, making it 21-6 early in the second half after a Clemson fumble. Woodson found wide receiver Dicky Lyons Jr. on a short sideline pass and Lyons took it the rest of the way for a 24-yard score. UK built its lead to 28-6 with a touchdown pass to tight end Jacob Tamme with 11:29 remaining in the game.

Trading yardage for time, Kentucky gave up a pair of clock-eating scoring drives and clinched the victory when Tamme recovered an onside kick with less than a minute to go. That set off a wild celebration among the Wildcats and the 50,000-plus UK fans who packed LP Field.

SCORING SUMMARY

| CLEMSON | 0 | 6 | 0 | 14 | - | 20 |
|---------------------|-----------|---------------|------------|---------------|-----------|------------|
| KENTUCKY | 7 | 7 | 7 | 7 | - | 28 |
| JK – M. Johns | son 1 rui | n (Seiber kic | k) 11: | 04 1st qtr. | | |
| CU – Barry 32 | pass fro | om Proctor (| Early kicl | (failed) | 8:14 2nd | qtr. |
| JK – Ford 70 | pass fro | m Woodson | (Seiber I | kick) 2:1 | 4 2nd qtr | ·. |
| JK – Lyons 24 | l pass fr | om Woodso | n (Seiber | kick) 8: | 09 3rd qt | tr. |
| JK – Tamme | 13 pass | from Woods | on (Seib | er kick) | 11:29 4tł | n qtr. |
| CU – Grisham | 17 pass | from Procto | r (Procto | r rush faileo | d) 7:25 | 5 4th qtr. |
| CU – Kelly 17 p | ass from | Proctor (Pal | mer pass | from Procto | or) 0:44 | 4 4th qtr. |
| Attendance - | 68,024 | | | | | |
| | | | | | | |





TEAM STATS

| | Clemson | UK |
|--------------------|---------|---------|
| First Downs | 19 | 21 |
| Rush Attempts/ | | |
| Net Rushing Yds. | 25/130 | 40/100 |
| Passing C/A/I | 23/39/1 | 21/29/0 |
| Net Passing Yards | 272 | 309 |
| Offensive Plays | 64 | 69 |
| Total Offense | 402 | 409 |
| Fumbles/Lost | 3/3 | 2/2 |
| Penalties/Yards | 5/50 | 8/84 |
| Punts/Average | 3/43.7 | 4/25.0 |
| Third-Down | 4-of-11 | 7-of-14 |
| Conversions | | |
| Time of Possession | 26:16 | 33:44 |

INDIVIDUAL STATS

RUSHING

K

| Kentucky: | Little 17-57, Bankhead |
|-----------|---------------------------|
| | 3-37, Dixon 8-29, Conner |
| | 1-1, M. Johnson 2-1-1, |
| | team 1-0, Woodson 8-(-22) |
| Clemson: | Davis 8-53, Proctor 9-32, |
| | Spiller 5-24, Ford 1-15, |
| | Stuckey 1-5, |
| | Merriweather 1-1 |
| PASSIN | c |
| | |

| сепциску: | woodson 20-28-0-299-3, |
|-----------|------------------------|
| | Masthay 1-1-0-10-0 |
| Clemson: | Proctor 23-39-1-272-3 |

RECEIVING

| Kentucky: | Burton 5-30, Tamme 4-59-1, S. Johnson 3-67, Lyons 2-50-1, Little 2-15, Dixon 2-2, Ford 1-70-1, McClinton 1-10, Pulley 1-6 |
|-----------|---|
| Clemson: | Kelly 6-66-1, Stuckey 5-93, Grisham 5-49-1, Davis 2-13, Barry 1-32-1, Ford 1-8, Harris 1-5, Merriweather 1-4, Palmer 1-2 |
| ACKLES | i |
| Kentucky: | Woodyard 12, McClinton 9, R. Williams 7 |
| Clemson: | Hamlin 13, Scott 8, Watkins 6, Adams 6, |

Gaddis 6



FOOTBALL

2007 • GAYLORD HOTELS MUSIC CITY BOWL // KENTUCKY 35, FLORIDA STATE 28

It was a case of "Deja Blue" as Kentucky defeated perennial national power Florida State, 35-28, in the 2007 Gaylord Hotels Music City Bowl.

For the second consecutive year, the Wildcats claimed the Music City Bowl championship, quarterback Andre' Woodson won the Most Valuable Player Award and a heavily blue-tinted record sellout crowd of 68,661 packed LP Field in Nashville, Tenn.

Woodson capped his UK career in fine fashion, completing 32 of 50 passes for 358 yards and four touchdowns. And, as was typical of the season, a variety of players contributed to UK tallying its most points ever in a bowl game.

Versatile tailback Rafael Little had one of his best games as a Wildcat, rushing for 152 yards while catching eight passes for 50 yards and a touchdown. Wide receiver Steve Johnson caught seven balls for 124 yards and two TDs. Not expected to participate because of a knee injury, determined wideout Keenan Burton played anyway and also snagged seven passes. Linebacker Wesley Woodyard checked in with his usual solid performance, a game-high 15 tackles.

Kentucky struck quickly and never trailed. Safety Roger Williams blocked a punt on the first possession of the game and tight end Jacob Tamme got the Wildcats on the board with a 14-yard touchdown catch. However, a fumble near the FSU goal line and a missed field goal ruined other UK scoring chances and the teams were tied at 14 apiece at halftime.

Like the year before, Kentucky took control in the third quarter. Woodson directed a pair of 80-yard touchdown drives, with Little scoring on a two-yard pass reception



Defensive tackle Corey Peters enjoyed a rare treat for a defensive lineman when he intercepted a pass.



Andre' Woodson was the Music City Bowl Most Valuable Player for the second-consecutive year.

and tailback Tony Dixon running it home from four yards away.

UK made the score 35-21 in the fourth quarter on a 38-yard pass to Johnson, but just like the previous year, the opponent rallied late. FSU drove for a touchdown, got the ball back and was able to throw a bomb to the end zone on the game's final play, but cornerback David Jones knocked down the pass to preserve the victory.

The win marked some big milestones for the Kentucky football program. This was the first time since the 1950 and '51 seasons that the Wildcats notched bowl victories in consecutive years. It was the first time since 1976-77 that UK won eight games in back-to-back seasons.

| SCORING | SUM | 1MARY | , | | | |
|--|---|---|---|--|--|-------------------------------|
| KENTUCKY | 7 | 7 | 14 | 7 | _ | 35 |
| FLORIDA ST. | 7 | 7 | 0 | 14 | — | 28 |
| UK – Tamme 1 FSU – Weathe UK – S. Johns FSU – Carter 2 UK – Little 2 pr UK – Dixon 4 FSU – Weathe UK – S. Johns FSU – Carr 7 p Attendance - 6 | ford 6 r on 13 pa 4 interco ass from un (Seib ford 1 r on 38 pa ass fror | un (Cismes ass from W eption retu Woodson ber kick) un (Cismes ass from W | sia kick) loodson (S rn (Cismes (Seiber kic 0:04 3rd q sia kick) loodson (S | 1:49 1st c eiber kick) sia kick) ck) 6:49 tr. 8:02 4th c eiber kick) | qtr.) 8:28 2 3:28 2nd) 3rd qtr. qtr.) 5:19 4 | 2nd qtr. ∣qtr. ↓th qtr. |



TEAM STATS

| First Down | | UK 29 | FSU 22 |
|---|---|---|--|
| Rush Attempts/ Net Rushing Yds. Passing C/A/I Net Passing Yards Offensive Plays Total Offense Fumbles/Lost Penalties/Yards Punts/Average Third-Down Conversions Time of Possession | | 86 501 5-3 7/45 5/39.8 6-of-14 | 33-204 22/50/2 276 83 480 1-0 10/102 6/41.7 6-of-16 29:35 |
| RUSHIN | | 100.20 | 20.00 |
| KOSHIN Kentucky: | Little 2 Dixon 4 | | |
| FSU: | Smith 7 Weathe Parker | 17-156 erford 12-4 | |
| PASSIN | G | | |
| Kentucky: | Woods | on 32-50- | 1-358-4 |
| FSU: | | erford 22-4 0-1-0-0-0 | 18-2-276-1 |
| RECEIVI | NG | | |
| Kentucky: | Burton Lyons | nson 7-124 7-56 5-78 e 3-35-1 1-8 | 4-2 |
| FSU: | Parker Carr 6- Fagg 5 Owens Smith 7 | 99-1 -51 2-10 | |
| TACKLES | 5 | | |
| Kentucky: | Woody Kelley Moore | ard | 15 6 6 |

| кепциску. | woodyard | 15 |
|-----------|-----------|----|
| | Kelley | 6 |
| | Moore | 6 |
| | Warford | 5 |
| | McClinton | 5 |
| FSU: | Nicholson | 13 |
| | Williams | 10 |
| | Rolle | 8 |
| | Hayes | 8 |
| | | |



FOOTBALL

2009 • AUTOZONE LIBERTY BOWL // KENTUCKY 25, EAST CAROLINA 19

Defensive end Ventrell Jenkins scored the game-winning touchdown on a 56-yard fumble return as the Kentucky Wildcats defeated East Carolina 25-19 in the AutoZone Liberty Bowl and won their third-straight bowl game for the first time in school history.

With the game tied at 19 and less than four minutes remaining, UK defensive tackle Myron Pryor knocked the ball away from an ECU running back. The 6-foot-2, 285pound Jenkins scooped up the ball, stiff-armed a Pirate lineman, and thundered his way down the sideline towards the end zone. The senior from Columbia, S.C., pulled a double move on East Carolina quarterback Patrick Pinkney with a devastating stiff arm – knocking an earpad out of Pinkney's helmet – and a high step. Jenkins said the next thing he remembered was lying in the end zone with his teammates on top of him.

Jenkins' return capped a big Kentucky comeback. East Carolina led 16-3 at halftime, but senior cornerback David Jones gave a huge lift to the Wildcats by opening the second half with a 99-yard kickoff return for a touchdown. It set a record for the longest kickoff return in the 50-year history of the Liberty Bowl.

Kentucky's lone offensive touchdown came minutes after Jones' kickoff return. Sophomore wide receiver Kyrus Lanxter caught a pass from quarterback Mike Hartline, broke a tackle, and made a nice inside move to avoid another defender and get into the end zone for a 19-yard touchdown reception. Lones Seiber's extra point tied the game at 16 and the teams traded field goals before Jenkins' game-winning fumble rumble.

Following Jenkins' TD, Kentucky got a huge break when East Carolina accidentally downed the kickoff on its own one-yard line. With the help of two pass breakups from freshman cornerback Randall Burden, who was subbing for injured All-American Trevard Lindley, the UK defense forced a punt. UK took over with 2:34 to play and senior tailback Tony Dixon clinched the victory with six straight running plays, grinding out two first downs to run out the clock.

Dixon led all rushers with 89 yards on a career-high 28 carries. Hartline completed 19 of 31 passes for 204 yards



David Jones changed the game's momentum by opening the second half with a 99-yard kickoff return for a touchdown, the longest return in the 50-year history of the Liberty Bowl.



Defensive end Ventrell Jenkins scored the game-winning touchdown with his 56-yard "fumble rumble," including a stiffarm that knocked an earpad out of the opponent's helmet.

and a touchdown. Lanxter set career highs with five catches for 46 yards.

Kentucky's defense held up its end of the bargain with several big plays, totaling nine tackles for loss, three quarterback sacks, seven pass breakups and the game's decisive touchdown. Senior linebacker Braxton Kelley made eight tackles, 2.5 tackles for loss and one sack. Defensive tackle Myron Pryor went out with a bang with a career-high seven tackles, one for loss, the caused fumble and a pass breakup.

East Carolina took an early 10-0 lead in the first quarter after a Ben Hartman field goal and a 28-yard rushing touchdown by Brandon Simmons. Kentucky got on the board midway through the second quarter with a 21-yard field goal by Seiber, but 12 seconds later East Carolina increased its lead with an 80-yard touchdown pass from Pinkney to Darryl Freeney. That gave the Pirates a 16-3 lead at halftime and set the stage for UK's second-half heroics.

Jenkins was named the game's overall Most Valuable player, while Hartline and Kelley were selected UK's most outstanding offensive and defensive players, respectively. After all the bowl games were completed, Jones and Pryor were named to "All-Bowl Teams" by various college football websites in honor of their outstanding performances.

| SCORING | SUM | MARY | | | | |
|--|---|--|---|-----------------------------------|-----------------------------------|----|
| KENTUCKY | 0 | 3 | 13 | 9 | _ | 25 |
| E. CAROLINA | 3 | 13 | 3 | 0 | — | 19 |
| ECU – Hartmai ECU – Simmor UK – Seiber 21 ECU – Freeney UK – Jones 99 UK – Lanxter 1 ECU – Hartmai UK – Seiber 34 UK – Jenkins 5 Attendance - 5 | rs 28 run FG 8: v 80 pass kickoff re 9 pass fro h 43 FG FG 14 6 fumble | (Hartman I 59 2nd qtr from Pinki turn (kick I om Hartline 0:06 3rd 4:07 4th qt | kick) 1 ney (kick blocked) e (Seiber qtr. r. | blocked) . 14:48 3 kick) 8: | 8:47 2n Ird qtr. 13 3rd qtr | |



TEAM STATS

| | UK | ECU |
|--------------------|---------|---------|
| First Downs | 16 | 17 |
| Rushing Attempts/ | | |
| Net Rushing Yards | 37/106 | 31/101 |
| Passing C/A/I | 19/31/1 | 18/36/0 |
| Net Passing Yards | 204 | 296 |
| Offensive Plays | 68 | 67 |
| Total Offense | 310 | 397 |
| Fumbles/Lost | 1/0 | 2/1 |
| Penalties/Yards | 4/35 | 4/17 |
| Punts/Average | 6/41.8 | 8/47.8 |
| Third-Down | 7-of-17 | 3-of-15 |
| Conversations | | |
| Time of Possession | 30:43 | 29:17 |
| | | |

RUSHING

Kentucky: Dixon 28-89-0 Smith 5-28-0 Conner 1-1-0 Hartline 3-(-12)-0 E. Carolina: Simmons 10-44-1 Whitley 7-31-0 Rogers 3-23-0 Bowman 1-3-0 Pinkney 10-0-0

PASSING

Kentucky: Hartline 19-31-1-204-1 E. Carolina: Pinkney 18-36-0-296-1

RECEIVING

Kentucky: Lanxter 5-46-1 McCaskill 3-64-0, Dixon 3-17-0, Smith 3-11-0, Adeyemi 2-31-0, Grinter 1-16-0, Drake 1-15-0, Conner 1-4-0 E. Carolina: Drew 5-120-0

Freeney 5-112-1, Simmons 3-23-0, Bowman 2-20-0, Womack 1-15-0, Gidrey 1-4-0 Rogers 1-2-0

TACKLES

Kentucky: Kelley 8, Pryor 7, McClinton 7, M. Johnson 6, Harrison 5, Jarmon 5



FOOTBALL

2009 • GAYLORD HOTELS MUSIC CITY BOWL // CLEMSON 21, KENTUCKY 13

The exciting duo of Derrick Locke and Randall Cobb combined for 224 all-purpose yards and senior Lones Seiber kicked two field goals, but Clemson downed the Kentucky 21-13 in what would turn out to be head coach Rich Brooks' final game on the sidelines.

Played at Nashville's LP Field before a crowd of 57,280, the game was primarily dominated by the defenses. Kentucky gained 277 total yards and Clemson's potent attack was limited to 321 total yards.

Kentucky got on the board on its first possession of the game. True freshman quarterback Morgan Newton drove the Wildcats 61 yards, the final 17 on a touchdown pass to junior wide receiver Chris Matthews. Seiber provided the rest of the scoring for the Wildcats, booting field goals of 39 and 44 yards.

Clemson, champion of the Atlantic Division of the Atlantic Coast Conference, gradually moved back into contention. The Tigers tied the score at 7-7 on a 32-yard touchdown pass from Kyle Parker to Jacoby Ford, then went ahead 14-10 at halftime with one-yard run by Jamie Harper.

Trailing 14-13 to start the fourth quarter, the Wildcats forced a three-and-out and took over at their own 13yard line. Newton completed a short pass, but Clemson linebacker Kavell Konnor forced the ball loose and the Tigers recovered the only turnover of the game. All-America tailback C.J. Spiller scored three plays later as Clemson went up 21-13.

Kentucky tried to battle back on the following possession, keeping the drive alive on a fourth-down conversion by punter Ryan Tydlacka. Four plays later, Newton came up inches short on a fourth-and-eight scramble, and the Wildcats turned the ball over on downs. Clemson was able to run out the remaining time on the clock.



Chris Matthews got the scoring started with a 17-yard touchdown reception from Morgan Newton.



Coach Rich Brooks concluded his career by taking Kentucky to a school-record four-straight bowl games.

Spiller, the ACC Player of the Year, was the game's Most Valuable Player. Despite his gaudy numbers entering the game and Heisman-caliber resume, the Kentucky defense did a solid job on Spiller, allowing him just 67 rushing yards and one TD.

Sophomore linebacker Danny Trevathan led the UK defense with eight tackles, including one for loss, and caused one fumble. Junior cornerback Paul Warford and senior linebacker Micah Johnson added five tackles each.

The loss snapped Kentucky's three-game bowl winning streak, the longest in school history. Following the game, Brooks announced he probably would step down as head coach and turn the headset over to offensive head coach, and selected coach-in-waiting, Joker Phillips. Brooks finalized the decision a week later.

The game marked the second time in four seasons Kentucky played Clemson in the Music City Bowl. The Wildcats won the previous meeting in 2006, 28-20.

| SCORING | SUM | IMARY | , | | | |
|---|---|--|---------------------------------------|---------------------|---|----------|
| KENTUCKY CLEMSON | 7 7 | 3 7 | 3 0 | 0 7 | - | 13 21 |
| UK – Matthew CU – Ford 32 UK – Seiber 3 CU – Harper 1 UK – Seiber 4 CU – Spiller 8 Attendance - | pass fror 9 FG run (Jac 4 FG run (Jac | n Parker (. 7:29 2nd q kson kick) 10:15 3rd d | Jackson kid tr. 5:19 2r qtr. | ck) 0:16 nd qtr. | | it qtr. |



TEAM STATS

| | UK | |
|-------------------|---------|---------|
| Clemson | | |
| First Downs | 19 | 14 |
| Rush Attempts/ | | |
| Net Yards | 42-167 | 33-180 |
| Passing C/A/I | 15/26/0 | 8/14/0 |
| Net Passing Yards | 110 | 141 |
| Offensive Plays | 68 | 47 |
| Total Offense | 277 | 321 |
| Fumbles/Lost | 1-1 | 2-0 |
| Penalties/Yards | 3-15 | 7-75 |
| Punts/Average | 4-29.2 | 4-36.5 |
| Third-Down | | |
| Conversions | 6 of 16 | 4 of 10 |
| Time of | | |
| Possession | 34:26 | 25:34 |
| | | |

RUSHING

| Locke 18-64 |
|--|
| Newton 10-37 R. Cobb 10-36 Allen 2-19 Tydlacka 1-9 Conner 1-2 |
| Harper 8-79-1 Spiller 15-67-1 Ellington 4-20 Parker 3-16 Ford 1-2, team 2-(-4) |
| |

PASSING

| Kentucky: | Newton 13-23-0-98-1 |
|-----------|---------------------|
| | R. Cobb 2-3-0-12-0 |
| Clemson: | Parker 8-14-0-141-1 |

RECEIVING

| Kentucky: | Locke 6-30 |
|-----------|-----------------|
| | McCaskill 4-31 |
| | R. Cobb 2-20 |
| | Grinter 2-12 |
| | Matthews 1-17-1 |
| Clemson: | Spiller 3-58 |

Ford 3-44-1 Palmer 2-39

TACKLES

Kentucky: Trevathan 8 P. Warford 5 M. Johnson 5 Peters 4



FOOTBALL

2010 • BBVA COMPASS BOWL // PITTSBURGH 27, KENTUCKY 10

In what would eventually be his final game as a Kentucky Wildcat, UK All-American Randall Cobb earned a game-high 204 all-purpose yards, breaking the Southeastern Conference single-season record as Kentucky fell 27-10 to Big East tri-champion Pittsburgh in the 2011 BBVA Compass Bowl.

The bowl appearance was the school-record fifth consecutive for the Wildcats, who have now appeared in postseason play a total of 15 times with an 8-7 record. The bowl appearance for head coach Joker Phillips marked the first time in school history that a UK coach has gone to a bowl game in his first season on the job.

Kentucky entered the game with new faces on the coaching staff and at quarterback as co-defensive coordinator Rick Minter coached his first game with the Wildcats, while sophomore Morgan Newton gained his first start of the season at quarterback after the suspension of senior Mike Hartline.

Minter's defense performed well in the game, limiting Pittsburgh to 96 passing yards on just nine completions while Randall Burden grabbed a key interception in the first quarter. Danny Trevathan led UK in tackles with 14, while Winston Guy had eight tackles, a tackle-for-loss and a pass breakup.

On the offensive side, Newton was 21-for-36 for 211 yards, while senior Derrick Locke paced UK in rushing and receiving with 12 rushes for 71 yards and six receptions for 61 yards. Cobb ended his UK career with three rushes for 23 yards and five catches for 62 yards.

The game started with Pittsburgh receiving the ball and marching 53 yards down the field before Tino Sunseri



Randall Cobb broke the SEC single-season record for all-purpose yardage, finishing the season with 2,396 allpurpose yards.



Moncell Allen celebrates his touchdown run.

was picked off by Burden to swing momentum to the Wildcats. After Newton completed three consecutive passes and Locke had a brilliant 28-yard rush into Pitt territory, the Wildcats made their only turnover of the game and fumbled the ball. The Panthers then went three and out and on the ensuing position, Craig McIntosh drilled a 50yard field goal to give the Wildcats their lone lead of the game 3-0.

Pittsburgh took the lead late in the second quarter 6-3 after Dan Hutchins hit back-to-back field goals from 21 and 33 yards. The Panthers scored their first touchdown late in the quarter on a one-yard quarterback sneak by Sunseri to go up 13-3 at halftime.

The teams traded touchdowns in the third quarter. On Pitt's first possession of the half, Sunseri hit Brock DeCicco for a touchdown to give the Panthers their biggest lead of the game at 20-3.

The Wildcats put together a good drive later in the quarter. Newton guided the Cats 74 yards on 14 plays, capped when senior fullback Moncell Allen bulldozed in from one-yard out to cut the lead to 20-10. Pittsburgh tacked on its final touchdown in the fourth quarter.

| SCORING | SUM | MARY | | | | |
|--|---|---|--|--------------------|---------|----------|
| PITTSBURGH | 0 | 13 | 7 | 7 | - | 27 |
| KENTUCKY | | 0 | 7 | 0 | - | 10 |
| UK – McIntosh PITT – Hutchin PITT – Hutchin PITT – Sunseri PITT – DeCicco UK – Allen 1 ru PITT – Lewis 2 Attendance - 4 | s 21 FG . s 33 FG . 1 run (Hu o 13 pass in (McInto run (Huto | 11:29 2nd 3:30 2nd itchins kick from Sunse sh kick) | d qtr. qtr.) 00:34 eri (Hutchin 00:41 3rd | ns kick) . qtr. | 10:47 : | 3rd qtr. |



TEAM STATS

| | PITT | UK |
|-------------------|---------|---------|
| First Downs | 20 | 20 |
| Rush Attempts/ | | |
| Net Yards | 46-261 | 32-104 |
| Passing C/A/I | 9/19/1 | 21/36/0 |
| Net Passing Yards | 96 | 211 |
| Offensive Plays | 65 | 68 |
| Total Offense | 357 | 315 |
| Fumbles/Lost | 0-0 | 1-1 |
| Penalties/Yards | 3-30 | 5-55 |
| Punts/Average | 3-39.3 | 2-25.0 |
| Third-Down | | |
| Conversions | 6 of 12 | 5 of 13 |
| Time of | | |
| Possession | 32:38 | 27:22 |

RUSHING

| Kentucky: | Locke 12-71 |
|-------------|----------------|
| | Cobb 3-23 |
| | Newton 12-18 |
| | Sanders 3-3 |
| | Allen 1-1-1 |
| | Roark 1-(-12) |
| Pittsburgh: | Lewis 22-105-1 |
| | Graham 17-90 |
| | Sunseri 4-53-1 |
| | Street 2-15 |
| | Team 1-(-2) |

PASSING

Kentucky: Newton 21-36-0-211-0 Pittsburgh: Sunseri 9-19-1-96-1

RECEIVING

| Kentucky: | Locke 6-61 |
|-------------|----------------|
| | Cobb 5-62 |
| | Matthews 4-28 |
| | King 3-42 |
| | Kendrick 2-19 |
| | Sanders 1-(-1) |
| Pittsburgh: | Cruz 2-24 |
| | Hynoski 2-19 |
| | Graham 1-14 |
| | DeCicco 1-13 |
| | Baldwin 1-12 |
| | Shanahan 1-12 |
| | Street 1-2 |
| TACKLES | i |

Kentucky: Trevathan 14 Guy 8 Wilson 6



FOOTBALL

KENTUCKY VS. RANKED TEAMS

KENTUCKY VS. NO. 1-RANKED TEAMS

| 1950 | 回 | vs. Oklahoma (Sugar Bowl)W | 13-7 |
|------|---------------|----------------------------|--------------|
| 1951 | 75 | at TennesseeL | 0-28 |
| 1958 | ₿ | AuburnL | 0-8 |
| 1959 | LSU | LSUL | 0-9 |
| 1960 | Ob Miss | vs. Ole Miss (Memphis)L | 6-21 |
| 1964 | Ob Miss | vs. Ole Miss (Jackson)W | 27-21 |
| 1980 | \mathcal{A} | vs. Alabama (Birmingham) L | 0-45 |
| 1996 | 8 | at Florida | 0-65 |
| 1997 | 0 | Florida | 28-55 |
| 1998 | 7 | at TennesseeL | 21-59 |
| 2007 | LSU | LSUW | 43-37 (3 OT) |
| 2009 | 8 | Florida | 7-41 |
| 2011 | LSU | at LSU | 7-35 |
| 2013 | \mathcal{A} | AlabamaL | 7-48 |
| 2014 | TETATE | Mississippi State L | 31-45 |
| | | | |

Kentucky has played 239 games against teams ranked in The Associated Press Top 20/25 Poll. The Wildcats own a 39-195-5 record against ranked opponents.

1936 (0-1)

| at #17 | Ten | nesse | eL | 6-7 |
|--------|-----|-------|----|-----|

1937 (0-1)

at #3 AlabamaL 0-41

1938 (0-2)

| #18 AlabamaL | 6-26 |
|------------------|------|
| at #4 TennesseeL | 0-46 |

1939 (0-1-1)

| at #19 Alabama T | 7-7 |
|------------------|------|
| #4 TennesseeL | 0-19 |

1940 (0-1)

| at #6 TennesseeL | | 0-33 | |
|------------------|--|------|--|
| | | | |

1941 (0-1) at #15 Alabama.....L 0-30

| 1 | 942 | (0-3 |
|---|-------|------|
| - | · · - | |

| #3 AlabamaL | 0-14 |
|---------------------|------|
| at #3 Georgia TechL | 7-47 |
| at #11 TennesseeL | 0-26 |

1944 (0-2)

| at #18 Mississippi StL | 0-26 |
|------------------------|------|
| #15 TennesseeL | 7-21 |

| 1 | 9 | 45 | (0 | -2) |
|---|---|----|----|-----|
|---|---|----|----|-----|

| #4 AlabamaL | 19-60 |
|----------------|-------|
| #14 TennesseeL | 0-14 |
| | |

1946 (0-3)

at #8 Georgia.....L 13-28

| 1947 (2-1) | |
|-------------------|---|
| #9 Georgia | W |
| at #10 Vanderbilt | W |
| #18 Alabama | L |
| 1949 (0-2) | |
| at #17 SMU | L |

at #7 TennesseeL

at #11 Alabama.....L 7-21

7-20 #15 Santa Clara (Orange Bowl) L. 13-21

1950 (2-1)

| #17 FloridaW | 40-6 |
|----------------------------|------|
| at #9 TennesseeL | 0-7 |
| #1 Oklahoma (Sugar Bowl) W | 13-7 |

1951 (3-2)

| #11 Georgia TechL | 7-13 |
|-------------------------|-------|
| #12 VillanovaW | 35-13 |
| #19 Miami (Fla.)W | 32-0 |
| #1 TennesseeL | 0-28 |
| *#11 TCU (Cotton Bowl)W | 20-7 |

1952 (0-1-1) at #7 Tennessee T 14-14 at #15 Florida. 0-27

| | 0 21 |
|--------------|------|
| 1953 (2-0-1) | |
| at #14 LSU T | 6-6 |

| #20 Mississippi StateW | 32-13 |
|------------------------|-------|
| at #12 RiceW | 19-13 |
| | |

| 1954 (1-2) | |
|----------------------|-------|
| #3 MarylandL | 0-20 |
| at #9 Ole MissL | 9-28 |
| at #15 Georgia TechW | 13- 6 |

1955 (2-0-1) #8 Ole Miss

| #8 OIE IVIISS | ZI-14 |
|-----------------|-------|
| at #14 Auburn T | 14-14 |
| #17 TennesseeW | 23-0 |
| | |

14/ 01 14

<u>1956 (</u>0-3)

| #4 Georgia TechL | 6-14 |
|------------------|------|
| at #9 Ole MissL | 7-37 |
| at #2 TennesseeL | 7-20 |

1957 (1-4)

| at #11 Georgia TechL | 0-13 |
|----------------------|------|
| #19 Ole MissL | 0-15 |
| at #9 AuburnL | 0-6 |
| at #17 LSUL | 0-21 |
| #12 TennesseeW | 20-6 |

1958 (0-3)

0-7

26-0

14-0

0-13

| at #9 Ole MissL | 6-27 |
|-----------------|------|
| #1 AuburnL | 0-8 |
| at #9 LSUL | 7-32 |

1959 (1-3)

| #4 Ole MissL | 0-16 |
|----------------|------|
| at #14 AuburnL | 0-33 |
| #1 LSUL | 0-9 |
| #20 TennesseeW | 20-0 |

1960 (0-1)

| at #1 | Ole | MissL | 6-21 |
|-------|-----|-------|------|
| | | | |

| 1961 (0-2) | |
|--------------|-------|
| #2 Ole MissL | 6-20 |
| at #10 LSUL | 14-24 |

| 1962 (0-2) | |
|-----------------|------|
| at #7 Ole MissL | 0-14 |
| #4 LSUL | 0-7 |

1964 (2-1)

| at #1 Ole MissW | 27-21 |
|-----------------|-------|
| #7 AuburnW | 20-0 |
| #9 LSUL | 7-27 |

1965 (1-0) #10 Georgia W 28-10

| 1967 (0-2) | |
|---------------|------|
| #6 GeorgiaL | 7-31 |
| #2 TennesseeL | 7-17 |

1968 (1-3)

| #20 Oregon StateW | 35-34 |
|-------------------|-------|
| at #20 LSUL | 3-13 |
| #8 GeorgiaL | 14-35 |
| at #8 TennesseeL | 7-24 |
| | |

1969 (1-5)

#14 Indiana 30-58

| #8 Ole MissW | 10-9 |
|-----------------|-------|
| #9 LSUL | 10-37 |
| at #13 GeorgiaL | 0-30 |
| at #15 FloridaL | 6-31 |
| #9 TennesseeL | 26-31 |

1970 (1-4)

| #13 Kansas StateW | 16-3 |
|-------------------|-------|
| at #5 Ole MissL | 17-20 |
| #12 AuburnL | 15-33 |
| at #15 LSUL | 7-14 |
| at #8 TennesseeL | 0-45 |
| | |

1971 (0-4)

| at #5 AuburnL | 6-38 |
|----------------|-------|
| #12 LSUL | 13-17 |
| at #8 GeorgiaL | 0-34 |
| #11 TennesseeL | 7-21 |
| | |

1972 (0-3)

| at #7 AlabamaL | 0-35 |
|-------------------|------|
| at #7 LSUL | 0-10 |
| at #12 TennesseeL | 7-17 |

1973 (1-2)

| #4 AlabamaL | 14-28 |
|--------------|-------|
| at #9 LSUL | 21-28 |
| #14 Tulane W | 34-7 |

1974 (1-1)

| at #10 AuburnL | 13-31 |
|----------------|-------|
| #9 FloridaW | 41-24 |

1975 (0-2-1)

| #20 MarylandT | 10-10 |
|--------------------|-------|
| at #10 Penn StateL | 3-10 |
| at #14 FloridaL | 7-48 |

1976 (4-3)

| at #13 KansasL | 16-37 |
|----------------------|-------|
| #20 Penn State W | 22-6 |
| #16 LSU W | 21-7 |
| #10 GeorgiaL | 7-31 |
| at #5 MarylandL | 14-24 |
| #15 Florida W | 28-9 |
| *#19 North CarolinaW | 21-0 |
| * Peach Bowl | |
| | |

1977 (3-0)

| #17 West Virginia W | 28-13 |
|---------------------|-------|
| at #4 Penn State W | 24-20 |
| at #16 LSUW | 33-13 |

1978 (0-4)

| at #15 MarylandL | 3-20 |
|------------------|-------|
| #5 Penn StateL | 0-30 |
| #16 LSUL | 0-21 |
| #16 GeorgiaL | 16-17 |



FOOTBALL

1980 (0-4)

| at #4 OklahomaL | 7-29 |
|-----------------|------|
| at #1 AlabamaL | 0-45 |
| #6 GeorgiaL | 0-27 |
| #20 FloridaL | |

1981 (0-3)

10-19 #12 AlabamaL #14 ClemsonL 3-21 at #7 Georgia.....L 0-21

1982 (0-2)

| #16 LSUL | 10-34 |
|-------------|-------|
| #3 GeorgiaL | 14-27 |

1983 (0-4)

| #7 AuburnL | 21-49 |
|---------------------|-------|
| at #7 GeorgiaL | 21-47 |
| at #14 FloridaL | 7-24 |
| *#18 West VirginiaL | 16-20 |
| * Hall of Fame Bowl | |

1984 (1-3)

| #10 LSUL ' | 10-36 |
|---------------------|-------|
| #13 GeorgiaL | 7-37 |
| #5 FloridaL | 17-25 |
| *#19 WisconsinW | 20-19 |
| * Hall of Fame Bowl | |

1985 (0-3)

| at #17 LSUL | 0-10 |
|-----------------|-------|
| at #11 FloridaL | 13-15 |
| #16 TennesseeL | 0-42 |

| 1986 (0-1) |
|------------|
|------------|

#12 LSUL 16-25

| | 1 | 9 | 8 | 7 | (0-3) |
|--|---|---|---|---|-------|
|--|---|---|---|---|-------|

| at #6 LSUL | 9-34 |
|-----------------|-------|
| at #12 GeorgiaL | 14-17 |
| #18 TennesseeL | 22-24 |

1988 (1-3)

| at #7 AuburnL | 10-20 |
|---------------|-------|
| #12 AlabamaL | 27-31 |
| at #19 LSUL | 12-15 |
| #11 GeorgiaW | 16-10 |

1989 (0-3)

| at #15 AlabamaL | 3-15 |
|-----------------|-------|
| #11 AuburnL | 12-24 |
| #8 TennesseeL | 10-31 |

1990 (0-2)

| #6 FloridaL | 15-47 |
|-------------------|-------|
| at #10 TennesseeL | 28-42 |

1991 (0-2)

| at #5 FloridaL | 26-35 |
|----------------|-------|
| #10 TennesseeL | 7-16 |

1992 (0-4)

| 19-35 |
|-------|
| 7-40 |
| 36-37 |
| 13-34 |
| |

1993 (1-3)

| #7 FloridaL | 20-24 |
|---------------------------|-------|
| #25 Ole Miss W | 21-0 |
| #7 TennesseeL | 0-48 |
| #24 Clemson (Peach Bowl)L | 13-14 |

1994 (0-2)

| at #2 FloridaL | 7-73 |
|----------------|-------|
| at #9 AuburnL | 14-41 |

1995 (0-3)

| #5 FloridaL | 7-42 |
|---------------|-------|
| #12 AuburnL | 21-42 |
| #4 TennesseeL | 31-34 |

1996 (0-4)

| at #1 FloridaL | 0-65 |
|------------------|-------|
| at #13 AlabamaL | 7-35 |
| at #17 LSUL | 14-41 |
| at #9 TennesseeL | 10-56 |

1997 (1-4)

| #1 FloridaL | 28-55 |
|-------------------|-------|
| #20 Alabama (OT)W | 40-34 |
| at #16 GeorgiaL | 13-23 |
| #16 LSUL | 28-63 |
| #5 TennesseeL | 31-59 |
| | |

1998 (1-5)

| at #8 FloridaL | 35-51 |
|------------------------------|-------|
| at #22 ArkansasL | 20-27 |
| at #21 LSU W | 39-36 |
| #11 GeorgiaL | 26-28 |
| at #1 TennesseeL | 21-59 |
| #22 Penn St. (Outback Bowl)L | 14-26 |
| | |

1999 (1-4)

| #3 FloridaL | 10-38 |
|--------------------------|-------|
| #20 ArkansasW | 31-20 |
| at #14 GeorgiaL | 34-49 |
| at #8 Mississippi StateL | |
| #7 TennesseeL | 21-56 |
| | |

2000 (0-3)

| at #3 FloridaL | 31-59 |
|-----------------------|-------|
| #12 GeorgiaL | 30-34 |
| #8 Mississippi StateL | 17-35 |

2001 (0-4)

| #2 FloridaL | 10-44 |
|------------------------|-------|
| at #13 South CarolinaL | 6-42 |
| at #17 GeorgiaL | 29-43 |
| #6 TennesseeL | 35-38 |
| | |

2002 (1-3)

| at #17 LouisvilleW | 22-17 |
|--------------------|-------|
| at #7 FloridaL | 34-41 |

| 2003 (0-3) | 30-33 |
|-------------------------------------|-------|
| #5 GeorgiaL #16 Louisiana StateL | |

21-24 #25 FloridaL at #6 Georgia.....L 10-30 #7 Tennessee.....L 7-20

2004 (0-4)

| at #16 FloridaL | 3-20 |
|-------------------|-------|
| at #3 AuburnL | 10-42 |
| #8 GeorgiaL | 17-62 |
| at #15 TennesseeL | 31-37 |

2005 (0-4)

| #12 LouisvilleL | 24-31 |
|-----------------|-------|
| #5 FloridaL | 28-49 |
| #17 AuburnL | 27-49 |
| at #14 GeorgiaL | 13-45 |

2006 (0-4)

| at #13 LouisvilleL | 28-59 |
|--------------------|-------|
| at #5 FloridaL | 7-26 |
| at #16 LSUL | 0-49 |
| at #19 TennesseeL | 12-17 |

00.50

2007 (2-4)

| #9 LouisvilleW | 40-34 |
|------------------------|-------|
| at #11 South CarolinaL | 23-38 |
| #1 LSU (3 OT)W | 43-37 |
| #14 FloridaL | 37-45 |
| at #8 GeorgiaL | 13-24 |
| #19 Tennessee (4 OT)L | 50-52 |

2008 (0-3)

| at #2 AlabamaL | 14-17 |
|----------------|-------|
| at #5 FloridaL | 5-63 |
| #14 GeorgiaL | 38-42 |

2009 (0-3)

| #1 FloridaL | 7-41 |
|------------------------|-------|
| #3 AlabamaL | 20-38 |
| at #25 South CarolinaL | 26-28 |

2010 (1-3)

| at #9 FloridaL | 14-48 |
|---------------------------|-------|
| #8 AuburnL | 34-37 |
| #10 South CarolinaW | 31-28 |
| at #21 Mississippi StateL | 17-24 |
| | |

2011 (0-4)

| #15 FloridaL | 10-48 |
|------------------------|-------|
| at #1 LSUL | 7-35 |
| at #18 South CarolinaL | 3-54 |
| at #13 GeorgiaL | 10-19 |

2012 (0-5)

| at #25 LouisvilleL | 14-32 |
|------------------------|-------|
| at #14 FloridaL | 0-38 |
| #6 South CarolinaL | 17-38 |
| #20 Mississippi StateL | 14-27 |
| #13 GeorgiaL | 24-29 |

2013 (0-5)

| 13-27 |
|-------|
| 7-24 |
| 28-35 |
| 7-48 |
| 17-48 |
| |

2014 (0-3)

| #1 Mississippi StateL | 31-45 |
|-----------------------|-------|
| #17 GeorgiaL | 31-63 |
| at #24 LouisvilleL | 40-44 |

KENTUCKY VS. RANKED TEAMS

| Орро | nent | W | L | т |
|---------------|-------------------|----|----|---|
| \mathcal{A} | Alabama | 1 | 17 | 1 |
| | Arkansas | 1 | 1 | 0 |
| ₿ | Auburn | 1 | 14 | 1 |
| ÷. | Clemson | 0 | 2 | 0 |
| | Florida | 3 | 31 | 0 |
| G | Georgia | 3 | 2 | 0 |
| GI | Georgia Tech | 1 | 4 | 0 |
| Þ | Indiana | 0 | 1 | 0 |
| | Kansas | 0 | 1 | 0 |
| 5 | Kansas State | 1 | 0 | 0 |
| LSU | LSU | 4 | 24 | 1 |
| | Louisville | 2 | 4 | 0 |
| A | Maryland | 0 | 3 | 1 |
| U. | Miami, Fla. | 1 | 0 | 0 |
| STATEL | Mississippi State | e1 | 6 | 0 |
| | Missouri | 0 | 1 | 0 |
| (<u>7</u>) | North Carolina | 1 | 0 | 0 |
| Ø | Oklahoma | 1 | 1 | 0 |
| Ob Miss | Ole Miss | 4 | 9 | 0 |
| Ø | Oregon State | 1 | 0 | 0 |
| | Penn State | 2 | 3 | 0 |
| | Rice | 1 | 0 | 0 |
| | Santa Clara | 0 | 1 | 0 |
| | South Carolina | 1 | 6 | 0 |
| SMU | SMU | 0 | 1 | 0 |
| 1CU | TCU | 1 | 0 | 0 |
| אר | Tennessee | 3 | 34 | 1 |
| | Tulane | 1 | 0 | 0 |
| X | Vanderbilt | 1 | 0 | 0 |
| W | Villanova | 1 | 0 | 0 |
| ≫ | West Virginia | 1 | 1 | 0 |
| W | Wisconsin | 1 | 0 | 0 |



FOOTBALL

UK PLAYERS IN THE NFL/AFL DRAFT

1937

Bert Johnson, 5th, Dodgers Gene Myers, 8th, Giants Stan Nevers, 10th, Steelers

1939

Sherm Hinkebein, 8th, Cards

1940

Bill McCubbin, 12th, Bears Luke Lindon, 20th, Rams

1941

Jim Hardin, 11th, Bears John Eibner, 15th, Steelers Charlie Ishmael, 18th, Lions Joe Bailey 21st, Packers

1942

Noah Mullins, 10th, Bears

1943

Clyde Johnson, 5th, Rams Clark Wood, 13th, Bears

1944

Charley Walker, 13th, Redskins Charley Kuhn, 26th, Rams Bill Portwood, 26th, Yankees

1945

Gene Meeks, 9th, Cardinals Jim Little, 16th, Giants Bill Griffin, 20th, Rams **1946**

Jess Tunstill, 26th, Bears

1947

Ermal Allen, 3rd, Cardinals Phil Cutchin, 27th, Eagles

1948

Jay Rhodemyre, 7th, Packers

1949

Wallace Jones, 7th, Bears Dick Hensley, 11th, Giants George Blanda, 12th, Bears

1950

Harry Ulinski, 4th, Redskins Don Phelps, 5th, Browns Lloyd McDermott, 6th, Eagles



Randall Cobb was selected by the Green Bay Packers in the second round of the 2011 National Football League Draft. He was named to the 2011 NFL All-Rookie Team.

Jack Butler, 17th, Rams

Howard Schnellenberger,

Bradley Mills, 25th, Colts

J. T. Frankenberger,

Dave Kuhn, 17th, 49ers

Lou Michaels, 1st, Rams

Henry Herzog, 29th, Lions

Jim Bowie, 22nd, Eagles

Glenn Shaw, 11th, Bears

Calvin Bird, 6th, Chargers

Calvin Bird, 17th, Browns

Tom Rodgers, 12th, Lions

Irv Goode, 1st, Cardinals

Irv Goode, 4th, Chiefs

Junior Hawthorne,

18th, Vikings

Bob Butler, 9th, Eagles

Dave Gash, 25th, Bills

Charles Sturgeon,

10th, Broncos

6th, Redskins

Bill Wheeler, 25th, Cardinals

21st, Redskins

1957

1958

1959

1960

1961

1962

Ralph Genito, 18th, 49ers Jim Howe, 20th, Packers Lee Truman, 25th, Cardinals Ben Zaranka, 29th, Packers

1951

Bob Gain, 1st, Packers Walt Yowarsky, 3rd, Redskins Al Bruno, 3rd, Eagles Bob Pope, 11th, Eagles Bill Leskovar, 14th, Cardinals Clay Webb, 15th, Steelers Bill Wanamaker, 15th, Yankees Dom Fucci, 18th, Redskins Dick Martin, 28th, Cardinals

1952

Babe Parilli, 1st, Packers Jim Mackenzie, 6th, Giants Ed Hamilton, 13th, Eagles John Griggs, 17th, Rams Frank Fuller, 26th, Rams Doug Moseley, 28th, Yankees

1953

Bob Fry, 3rd, Rams Gene Donaldson, 3rd, Browns Ralph Charney, 11th, Bears Ray Correll, 23rd, Steelers Ralph Paolone, 29th, Eagles

1954

Steve Meilinger, 1st, Redskins Thomas Adkins, 17th, Colts

1956

Dick Moloney, 11th, Giants Dick Shatto, 15th, Rams 1963

Tom Hutchinson, 1st, Browns Tom Hutchinson, 2nd, Bills

1964

Herschel Turner, 2nd, Cardinals

1966

Sam Ball, 1st, Colts Sam Ball, 2nd, Jets Rick Norton, 2nd, Browns Rick Norton, 1st, Dolphins Rodger Bird, 1st, Raiders Rick Kestner, 18th, Dolphins Rick Kestner, 3rd, Colts Doug Davis, 5th, Vikings

1967

Bob Windsor, 2nd, 49ers Larry Seiple, 7th, Dolphins Pat Riley, 11th, Cowboys

1968

Dwight Little, 11th, Lions

1969

Dicky Lyons, 4th, Falcons Jeff Van Note, 11th, Falcons

1970

Dick Palmer, 10th, Colts Dick Beard, 17th, Jets

1971

Dave Hardt, 6th, Patriots Dave Roller, 13th, Giants Ray Makin, 15th, Steelers Dave Purcell, 16th, 49ers

1972

Joe Federspiel, 4th, Saints Bill Bushong, 7th, Packers

1973

Ken King, 9th, Cardinals Dan Neal, 11th, Colts

1974

Frank LeMaster, 4th, Eagles Cecil Bowens, 14th, Patriots Darryl Bishop, 16th, Bengals Dave Margavage, 16th, Colts

1975

Elmore Stephens, 2nd, Chiefs Rick Nuzum, 5th, Rams Tom Ehlers, 13th, Eagles

1976

Sonny Collins, 2nd, Falcons Wally Pesuit, 5th, Cowboys Steve Campassi, 16th, Eagles

1977

Warren Bryant, 1st, Falcons Randy Burke, 1st, Colts

1978

Art Still, 1st, Chiefs Derrick Ramsey, 5th, Raiders Mike Martin, 9th, Bears Will Grant, 10th, Bills Dallas Owens, 10th, Colts Gerald Blanton, 11th, Bills

1979

James Ramey, 3rd, Browns Jim Kovach, 4th, Saints Kelly Kirchbaum, 5th, Jets Rod Stewart, 6th, Bills (supplemental) Bob Winkel, 7th, Vikings Robert Hawkins, 8th, Raiders Dan Fowler, 10th, Giants David Stephens, 12th, Vikings

1980

Larry Carter, 3rd, Broncos Lester Boyd, 6th, Saints Tom Kearns, 7th, Patriots





Quarterback Tim Couch was the overall first pick of the 1999 NFL Draft.

1981

Tim Gooch, 9th, Colts

1982

Jim Campbell, 11th, Oilers

1984

John Grimsley, 6th, Oilers

1985

George Adams, 1st, Giants Cam Jacobs, 5th, Steelers Oliver White, 10th, Steelers Jeff Smith, 11th, Chargers

1986

Maurice Douglass, 8th, Bears Jon Dumbauld, 10th, Saints

1987

Tony Mayes, 5th, Buccaneers Marc Logan, 5th, Bengals Bill Ransdell, 12th, Jets

1988

Dermontti Dawson, 2nd, Steelers Jerry Reese, 5th, Steelers Mark Higgs, 8th, Cowboys Greg Kunkel, 12th, Raiders

1989

David Johnson, 7th, Steelers Ivy Joe Hunter, 7th, Colts Chris Chenault, 8th, Bengals Charlie Darrington, 9th, Redskins

1990

Oliver Barnett, 3rd, Falcons Donnie Gardner, 7th, **Buccaneers** Andy Murray, 7th, Oilers

1991

Al Baker, 10th, Jets Jeff Brady, 12th, Steelers

1993

Dean Wells, 4th, Seahawks Todd Perry, 4th, Bears Chuck Bradley, 6th, Oilers Doug Pelfrey, 8th, Bengals

1994

Terry Samuels, 6th, Cardinals Zane Beehn, 7th, Chargers Marty Moore, 7th, Patriots

1995

Melvin Johnson, 2nd, **Buccaneers**

1996

Moe Williams, 3rd, Vikings Reggie Rusk, 7th, Buccaneers

1997

Van Hiles, 5th, Bears Chris Ward, 7th, Ravens

1998

Kio Sanford, 7th, Chargers

1999

Tim Couch. 1st. Browns Craig Yeast, 4th, Bengals

2000

James Whalen, 5th, **Buccaneers**

2001

Eric Kelly, 3rd, Vikings Marlon McCree, 7th, Jaguars Quentin McCord, 7th, Falcons

2002

Dennis Johnson, 3rd, Cardinals

2003

Dewayne Robertson, 1st, Jets Artose Pinner, 4th, Lions

2004

Derek Abney, 7th, Ravens

2005

Sweet Pea Burns, 3rd, Colts

2008

Jacob Tamme, 4th, Colts Keenan Burton, 4th, Rams Andre' Woodson, 6th, Giants Steve Johnson, 7th, Bills

2009

Jeremy Jarmon, 3rd, Redskins (supplemental) Myron Pryor, 6th, Patriots

2010

Corey Peters, 3rd, Falcons Trevard Lindley, 4th, Eagles John Conner, 5th, Jets

2011

Randall Cobb. 2nd. Packers

2012

Winston Guy, 6th, Seahawks Danny Trevathan, 6th, Broncos

2013

Larry Warford, 3rd, Lions

2014

Avery Williamson, 5th, Titans

2015

Bud Dupree, 1st, Steelers Za'Darius Smith, 4th, Ravens

FOOTBALL

NFL FIRST-ROUND DRAFT CHOICES




Kentucky has had 16 players selected in the first round of the National Football League draft. In 1966, the Wildcats had a school-record three players selected in the first round. In 1999, Tim Couch was the first player selected.

| Year | Player, Pos. (Selection) | NFL Team |
|------|--------------------------------|---------------|
| 1951 | Bob Gain, T (5) | Green Bay |
| 1952 | Babe Parilli, QB (4) | Green Bay |
| 1954 | Steve Meilinger, E (8) | Washington |
| 1958 | Lou Michaels, T (4) | 🔊 Los Angeles |
| 1962 | Irv Goode, C (12) | St. Louis |
| 1963 | Tom Hutchinson, E (9) | Cleveland |
| 1966 | Sam Ball, T (15) | Baltimore |
| 1966 | Rick Norton, QB (2) | 🔊 Miami |
| 1966 | Rodger Bird, DB (NA) | Cakland |
| 1977 | Warren Bryant, OT (6) | Atlanta |
| 1977 | Randy Burke, WR (26) | Baltimore |
| 1978 | Art Still, DT (2) | Kansas City |
| 1985 | George Adams, TB (19) | N.Y. Giants |
| 1999 | Tim Couch, QB (1) | Cleveland |
| 2003 | Dewayne Robertson, DT (4) | N.Y. Jets |
| 2015 | Alvin "Bud" Dupree, LB/DE (22) | Pittsburgh |



FOOTBALL

UK PLAYERS IN THE PROS



Jacob Tamme has been one of the NFL's top pass-catching tight ends.

GEORGE ADAMS, RB New York Giants 1985-89 New England Patriots 1990-91

ERMAL ALLEN, QB Cleveland Browns 1947

SAM BALL, T Baltimore Colts 1966-70

OLIVER BARNETT, DT Atlanta Falcons 1990-92 Buffalo Bills 1993-94 San Francisco 49ers 1995

ARLISS BEACH, RB Green Bay Packers 2006

RODGER BIRD, DB Oakland Raiders 1966-68

GEORGE BLANDA, QB-PK Chicago Bears 1949-58 Baltimore Colts 1950 Houston Oilers 1960-66 Oakland Raiders 1967-75

JERRY BLANTON, LB Kansas City Chiefs 1979-85

SHANE BOYD, QB Arizona Cardinals 2006 Houston Texans 2007

CHUCK BRADLEY, OT Cincinnati Bengals 1993 JEFF BRADY, LB Pittsburgh Steelers 1991 Green Bay Packers 1992 Los Angeles Rams 1993 San Diego Chargers 1993 Tampa Bay Buccaneers 1994 Minnesota Vikings 1995-97 Carolina Panthers 1998 Indianapolis Colts 1999

WARREN BRYANT, OT Atlanta Falcons 1977-84 Los Angeles Raiders 1984

CORNELL BURBAGE, WR Dallas Cowboys 1987-89

RANDY BURKE, WR Baltimore Colts 1978-81

VINCENT BURNS, DT Indianapolis Colts 2005

KEENAN BURTON, WR St. Louis Rams 2008-09

BOB BUTLER, G Philadelphia Eagles 1962 New York Jets 1963

RANDALL COBB, WR Green Bay Packers 2011-14

SONNY COLLINS, RB Atlanta Falcons 1976

JOHN CONNER, RB New York Jets 2010-12, 14 Cincinnati Bengals 2012 New York Giants 2013 TIM COUCH, QB Cleveland Browns 1999-2003

BOB DAVIS, B Cleveland Rams 1938 Philadelphia Eagles 1942 Boston Yanks 1944-46

DOUG DAVIS, T Minnesota Vikings 1966-72

DERMONTTI DAWSON, C Pittsburgh Steelers 1988-2000

CHRIS DEMAREE, DE San Diego Chargers 2002 Carolina Panthers 2003

GENE DONALDSON, G Cleveland Browns 1953

THOM DORNBROOK, OG-C Pittsburgh Steelers 1979 Miami Dolphins 1980

BOB DOUGHERTY, LB Los Angeles Rams 1957 Pittsburgh Steelers 1958 Oakland Raiders 1960-63

MAURICE DOUGLASS, DB Chicago Bears 1986-94 New York Giants 1995-96

JON DUMBAULD, DE New Orleans Saints 1986, 88 Philadelphia Eagles 1987-88

TOM EHLERS, LB Philadelphia Eagles 1975-77 Buffalo Bills 1978

JOHN EIBNER, T Philadelphia Eagles 1941-42, 46

JOE FEDERSPIEL, LB New Orleans Saints 1972-80 Baltimore Colts 1981

DON FIELDER, DE Tampa Bay Buccaneers 1985

DAN FOWLER, OG New York Giants 1979

BOB FRY, T Los Angeles Rams 1953-59 Dallas Cowboys 1960-64

DOM FUCCI, B Detroit Lions 1955 FRANK FULLER, DT Los Angeles Rams 1953, 55, 57-58 Chicago Cardinals 1959 St. Louis Cardinals 1960-62 Philadelphia Eagles 1963

BOB GAIN, T Cleveland Browns 1952, 1954-64

CARWELL GARDNER, DE Buffalo Bills 1990-95

DONNIE GARDNER, DT Miami Dolphins 1991

WILLIE GARY, DB St. Louis Rams 2001

IRV GOODE, C St. Louis Cardinals 1962-71 Miami Dolphins 1973-74

WILL GRANT, C Buffalo Bills 1978-85, 87 Seattle Seahawks 1986

OTIS GRIGSBY, DE Miami Dolphins 2003 Carolina Panthers 2006-07 Minnesota Vikings 2007-08

JOHN GRIMSLEY, LB Houston Oilers 1984-90 Miami Dolphins 1991-93

WINSTON GUY, S Seattle Seahawks 2012 Jacksonville Jaguars 2013-14

RUSSELL HAIRSTON, WR Pittsburgh Steelers 1987

STEVEN HALL, CB Indianapolis Colts 1996 Minnesota Vikings 1996

DICK HENSLEY, E New York Giants 1949 Pittsburgh Steelers 1952 Chicago Bears 1953

MARK HIGGS, RB Dallas Cowboys 1988 Philadelphia Eagles 1989 Miami Dolphins 1990-93 Arizona Cardinals 1994-95

VAN HILES, DB Chicago Bears 1997

GLENN HOLT, WR Cincinnati Bengals 2006-08 IVY JOE HUNTER, TB

Indianapolis Colts 1989-90 New England Patriots 1991

TOM HUTCHINSON, WR Cleveland Browns 1963-65 Atlanta Falcons 1966

CAM JACOBS, LB Tampa Bay Buccaneers 1987

JEREMY JARMON, DE Washington Redskins 2009-10

BERT JOHNSON, B Brooklyn Dodgers 1937 Chicago Bears 1938-39 Chicago Cardinals 1939-41 Philadelphia Eagles 1942

CLYDE JOHNSON, T Los Angeles Rams 1946-47

DAVID JOHNSON, CB Pittsburgh Steelers 1989-93 Atlanta Falcons 1994-96

DENNIS JOHNSON, DE Arizona Cardinals 2002-03 San Francisco 49ers 2004

MELVIN JOHNSON, FS Tampa Bay Buccaneers 1995-97 Kansas City Chiefs 1998

MICAH JOHNSON, LB Miami Dolphins 2010

STEVE JOHNSON, WR Buffalo Bills 2008-13 San Francisco 49ers 2014

ERIC KELLY, CB Minnesota Vikings 2001-03

SHIPWRECK KELLY, RB New York Giants 1932 Brooklyn Dodgers 1933-34, 37

RALPH KERCHEVAL RB-K Brooklyn Dodgers 1934-40

DON KING, T

Cleveland Browns 1954 Green Bay Packers 1956 Philadelphia Eagles 1956 Denver Broncos 1960

KELLY KIRCHBAUM, LB Kansas City Chiefs 1980 Philadelphia Eagles 1987

DOUG KOTAR, RB New York Giants 1974-81

134

JIM KOVACH, LB New Orleans Saints 1979-85 San Francisco 49ers 1985

FRANK LEMASTER, LB Philadelphia Eagles 1974-82

TREVARD LINDLEY, CB Philadelphia Eagles 2010

LUKE LINDON, T Detroit Lions 1944-45

JIM LITTLE, T New York Giants 1945

MARC LOGAN, RB Cincinnati Bengals 1987-88 Miami Dolphins 1989-91 San Francisco 49ers 1992-94 Washington Redskins 1995-97

JARED LORENZEN, QB New York Giants 2005-07

RICKY LUMPKIN, DT Arizona Cardinals 2012 Oakland Raiders 2013-14

DICKY LYONS, S New Orleans Saints 1970

RICK MASSIE, WR Denver Broncos 1987-88

TIM MASTHAY, P Green Bay Packers 2010-14

CHRIS MATTHEWS, WR Seattle Seahawks 2014

TONY MAYES, DB St. Louis Cardinals 1987

BUBBA MCCOLLUM, DT Houston Oilers 1974

QUENTIN MCCORD, WR Atlanta Falcons 2001-03

MARLON MCCREE, DB Jacksonville Jaguars 2001-03 Houston Texans 2003-04 Carolina Panthers 2005 San Diego Chargers 2006-07 Denver Broncos 2008

LLOYD MCDERMOTT, T Detroit Lions 1950 Chicago Cardinals 1950-51

JOHN MCVEIGH, DL Seattle Seahawks 1987

STEVE MEILINGER, E Washington Redskins 1956-57 Green Bay Packers 1958-60 Pittsburgh Steelers 1961 LOU MICHAELS, DE-K Los Angeles Rams 1958-60 Pittsburgh Steelers 1961-63 Baltimore Colts 1964-69 Green Bay Packers 1971

MARTY MOORE, LB New England Patriots 1994-99, 2001 Cleveland Browns 2000

NOAH MULLINS, B Chicago Bears 1946-48 New York Giants 1949

DAN NEAL, C Baltimore Colts 1973-74 Chicago Bears 1975-83

RICK NORTON, QB Miami Dolphins 1966-69 Green Bay Packers 1970

RICK NUZUM, C Los Angeles Rams 1977 Green Bay Packers 1978

GLENN PAKULAK, P New Orleans Saints 2008 Washington Redskins 2009

DICK PALMER, LB Miami Dolphins 1970 Buffalo Bills 1972 New Orleans Saints 1972-73 Atlanta Falcons 1974

BABE PARILLI, QB Green Bay Packers 1952-53, 57-58 Cleveland Browns 1956 Oakland Raiders 1960 Boston Patriots 1961-67 New York Jets 1968-69

DOUG PELFREY, PK Cincinnati Bengals 1993-99

TODD PERRY, OG Chicago Bears 1993-2000 Miami Dolphins 2001-03

WALLY PESUIT, OT-C Atlanta Falcons 1976 Miami Dolphins 1977-78 Detroit Lions 1979-80

COREY PETERS, DT Atlanta Falcons 2010-14

DON PHELPS, B Cleveland Browns 1950-52

JOKER PHILLIPS, WR Washington Redskins 1985, 87

ARTOSE PINNER, RB Detroit Lions 2003-05 Minnesota Vikings 2006 Atlanta Falcons 2007



MYRON PRYOR, DT New England Patriots 2009-11

BRAD PYATT, WR Indianapolis Colts 2003-04

JAMES RAMEY, DE St. Louis Cardinals 1979 Tampa Bay Buccaneers 1987

DERRICK RAMSEY, TE Oakland Raiders 1978-81 Los Angeles Raiders 1982-83 New England Patriots 1983-85 Detriot Lions 1987

BILL RANSDELL, QB Indianapolis Colts 1988

JERRY REESE, DE Pittsburgh Steelers 1988

JAY RHODEMYRE, C Green Bay Packers 1948-49, 51-52

DICK RICHARDS, WB Brooklyn Dodgers 1933

TOM RICHEY, OG Cincinnati Bengals 1987

DEWAYNE ROBERTSON, DT New York Jets 2003-07 Denver Broncos 2008

JIMMY ROBINSON, WR New Orleans Saints 2001

DAVE ROLLER, DT New York Giants 1971-74 Green Bay Packers 1975-78 Minnesota Vikings 1979-80

REGGIE RUSK, FS Tampa Bay Buccaneers 1996-97 Seattle Seahawks 1997 San Diego Chargers 1999-2000

TERRY SAMUELS, TE Arizona Cardinals 1994-95

LARRY SEIPLE, P Miami Dolphins 1967-77

WASHINGTON SERINI, G Chicago Bears 1948-51 Green Bay Packers 1952

JOHN SHANNON, DE Chicago Bears 1988-89

GLENN SHAW, RB Chicago Bears 1960 Minnesota Vikings 1961 Los Angeles Rams 1962 Oakland Raiders 1963-64

FOOTBALL

Wesley Woodyard was special teams captain for the Denver Broncos.

ALFONSO SMITH, RB Arizona Cardinals 2010-13 San Francisco 49ers 2014

LARRY SMITH, LB Houston Oilers 1987

OMAR SMITH, C New York Giants 2002-03

ART STILL, DE Kansas City Chiefs 1978-87 Buffalo Bills 1988-89

BOB TALAMINI, G Houston Oilers 1960-67 New York Jets 1968

JACOB TAMME, TE Indianapolis Colts 2008-11 Denver Broncos 2012-14

DANNY TREVATHAN, LB Denver Broncos 2012-14

HERSCHEL TURNER, G St. Louis Cardinals 1964-65

HARRY ULINSKI, C Washington Redskins 1950-51, 53-56

JEFF VAN NOTE, C Atlanta Falcons 1969-86

CHRIS WARD, DE Baltimore Ravens 1997

LARRY WARFORD, OG Detroit Lions 2013-14

DEAN WELLS, LB Seattle Seahawks 1993-98 Carolina Panthers 1999-2001

JAMES WHALEN, TE Dallas Cowboys 2000-03

MARK WHEELER, TE Detroit Lions 1987 GARRY WILLIAMS, OT Carolina Panthers 2009-14

MOE WILLIAMS, RB Minnesota Vikings 1996-2000, 02-05 Baltimore Ravens 2001

AVERY WILLIAMSON, LB Tennessee Titans 2014

KEN WILLIS, K Dallas Cowboys 1990-91 Tampa Bay Buccaneers 1992 New York Giants 1992

EARL WILSON, DE San Diego Chargers 1985-87

BOB WINDSOR, TE San Francisco 49ers 1967-71 New England Patriots 1972-75

BOB WINKEL, DT New York Jets 1979-80

CAL WITHROW, C San Diego Chargers 1970 Green Bay Packers 1971-73 St. Louis Cardinals 1974

WESLEY WOODYARD, LB Denver Broncos 2008-13 Tennessee Titans 2014

RALPH WRIGHT Brooklyn Dodgers 1933

CRAIG YEAST, WR Cincinnati Bengals 1999-2000 New York Jets 2001

WALT YOWARSKY, E Washington Redskins 1951-54 Detroit Lions 1955 New York Giants 1955-57 San Francisco 49ers 1958






UK PLAYERS IN THE SUPER BOWL



30 Wildcats have played for teams that advanced to the **Super Bowl** a total of **40 times.** Carwell Gardner leads the list with four Super Bowl appearances with Buffalo and Larry Seiple played in three Super Bowls with Miami.







LOU MICHAELS BALTIMORE COLTS 1969

DANNY TREVATHAN DENVER BRONCOS 2014

TIM MASTHAY GREEN BAY PACKERS 2011

SUPER BOWL WILDCATS

Here is the list of players, the teams for which they played, and the Super Bowls in which the teams played:

| Player | Team(s) | Super Bowl(s) | |
|------------------|-----------------|------------------------|--|
| George Adams | New York Giants | 1987 | |
| Sam Ball | Baltimore | 1969, 1971 | |
| Oliver Barnett | Buffalo | 1994 | |
| Rodger Bird | Oakland | 1968 | |
| George Blanda | Oakland | 1968 | |
| Alfonzo Browning | San Francisco | 1995 | |
| Doug Davis | Minnesota | 1970 | |
| Dermontti Dawson | Pittsburgh | 1996 | |
| Chris Demaree | Carolina | 2004 | |
| Thom Dornbrook | Pittsburgh | 1980 | |
| Carwell Gardner | Buffalo | 1991, 1992, 1993, 1994 | |
| Willie Gary | St. Louis | 2002 | |
| Irv Goode | Miami | 1974 | |
| Frank LeMaster | Philadelphia | 1981 | |
| Marc Logan | Cincinnati | 1989 | |
| | San Francisco | 1995 | |
| Jared Lorenzen | New York Giants | 2008 | |
| Rick Massie | Denver | 1988 | |
| Tim Masthay | Green Bay | 2011 | |
| Chris Matthews | Seattle | 2015 | |
| Lou Michaels | Baltimore | 1969 | |
| Marty Moore | New England | 1997, 2002 | |
| Babe Parilli | New York Jets | 1969 | |
| Joker Phillips | Washington | 1988 | |
| Myron Pryor | New England | 2012 | |
| Derrick Ramsey | Oakland | 1981 | |
| | New England | 1986 | |
| Larry Seiple | Miami | 1972, 1973, 1974 | |
| Bob Talamini | New York Jets | 1969 | |
| Jacob Tamme | Indianapolis | 2010 | |
| | Denver | 2014 | |
| Danny Trevathan | Denver | 2014 | |
| Wesley Woodyard | Denver | 2014 | |

SAM BALL BALTIMORE COLTS 1969 AND 1971

DERRICK RAMSEY OAKLAND RAIDERS 1981 NEW ENGLAND PATRIOTS 1986

137



FOOTBALL

KENTUCKY IN THE POLLS

KENTUCKY IN THE WEEKLY A.P. RANKINGS

| Date | Rank | Record | No. Votes | 1st Place Votes |
|----------------------------------|--------------|----------------|--------------|--------------------|
| Oct. 30, 1939 | 15th | 5-0-0 | 22 | |
| Nov. 6, 1939 | 18th | 5-0-1 | 23 | |
| Oct. 7, 1946 | 19th | 3-0-0 | 17 | |
| Oct. 13, 1947 | 20th | 3-1-0 | 19 | |
| Oct. 20, 1947 | 14th | 4-1-0 | 82 | |
| Oct. 27, 1947 | 13th | 5-1-0 | 79 | |
| Oct. 3, 1949 | 15th | 3-0-0 | 75 | 1 |
| Oct. 10, 1949 Oct. 17, 1949 | 8th 7th | 4-0-0 5-0-0 | 436 798 | 8 3 |
| Oct. 24, 1949 | 14th | 5-1-1 | 83 | |
| Oct. 31, 1949 | 13th | 6-1-0 | 75 | |
| Nov. 7, 1949 | 14th | 7-1-0 | 79 | |
| Nov. 14, 1949 | 11th | 8-1-0 | 150 | |
| Nov. 21, 1949 | 20th | 8-2-0 | 28 | |
| Nov. 28, 1949 | 11th | 9-2-0 | 222 | |
| Preseason 1950 | 13th | | 143 | |
| Oct. 2, 1950 | 6th | 3-0-0 | 539 | 5 |
| Oct. 9, 1950 | 5th | 4-0-0 | 837 | 11 |
| Oct. 16, 1950 | 4th | 5-0-0 | 1191 | 9 |
| Oct. 23, 1950 Oct. 30, 1950 | 4th 5th | 6-0-0 7-0-0 | 1286 1632 | 15 17 |
| Nov. 6, 1950 | 4th | 8-0-0 | 1920 | 35 |
| Nov. 13, 1950 | 5th | 9-0-0 | 2001 | 43 |
| Nov. 20, 1950 | 3rd | 10-0-0 | 2346 | 55 |
| Nov. 27, 1950 | 7th | 10-1-0 | 1167 | 7 |
| Preseason 1951 | 6th | | 316 | 1 |
| Oct. 1, 1951 | 17th | 1-2-0 | 34 | |
| Oct. 22, 1951 | 17th | 3-3-0 | 47 | 1 |
| Oct. 29, 1951 | 14th | 4-3-0 | 60 | 1 |
| Nov. 5, 1951 | 12th | 5-3-0 | 171 | 3 |
| Nov. 12, 1951 | 9th | 6-3-0 | 249 | 4 |
| Nov. 19, 1951 | 9th 17th | 7-3-0 | 339 | 4 |
| Nov. 26, 1951 Dec. 3, 1951 | 15th | 7-4-0 7-4-0 | 73 87 | |
| Nov. 24, 1952 | 19th | 5-3-2 | 25 | |
| Dec. 1, 1952 | 20th | 5-3-2 | 41 | |
| Oct. 19, 1953 | 16th | 2-2-1 | 33 | |
| Oct. 26, 1953 | 19th | 3-2-1 | 42 | |
| Nov. 2, 1953 | 14th | 4-2-1 | 159 | |
| Nov. 9, 1953 | 13th | 5-2-1 | 81 | 1 |
| Nov. 16, 1953 | 13th | 6-2-1 | 130 | 3 |
| Nov. 23, 1953 | 13th | 7-2-1 | 237 | 5 |
| Nov. 30, 1953 | 16th | 7-2-1 | 155 | 3 |
| Oct. 3, 1955 | 19th | 2-1-0 | 22 | |
| Oct. 10,1955 | 20th | 2-1-1 | 12 | |
| Oct. 31, 1955 Preseason 1957 | 17th 20th | 4-2-1 | 29 39 | |
| Sept. 22, 1958 | 17th | 1-0-0 | 75 | 2 |
| Oct. 5, 1964 | 5th | 3-0-0 | 255 | 5 |
| Sept. 20, 1965 | 10th | 1-0-0 | 78 | |
| Sept. 27, 1965 | 6th | 2-0-0 | 168 | 1 |
| Nov. 1, 1965 | 10th | 5-2-0 | 49 | |
| Nov. 8, 1965 | 10th | 6-2-0 | 73 | |
| Jan. 4, 1977 | 18th | 8-4-0 | 30 | |
| Oct. 3, 1977 | 16th | 3-1-0 | 100 | |
| Oct. 10, 1977 | 12th | 4-1-0 | 184 | |
| Oct. 17, 1977 | 8th | 5-1-0 | 369 | 1 |
| Oct. 24, 1977 Oct. 31, 1977 | 7th 7th | 6-1-0 7-1-0 | 610 569 | 1 |
| Nov. 7, 1977 | 7th | 8-1-0 | 568 | 1 |
| Nov. 14, 1977 | 7th | 9-1-0 | 548 | 1 |
| Nov. 21, 1977 | 7th | 10-1-0 | 600 | 1 |
| Nov. 28, 1977 | 7th | 10-1-0 | 527 | 1 |
| Jan. 3, 1978 | 6th | 10-1-0 | 605 | |
| Preseason 1978 | 15th | | 419 | |
| Sept. 12, 1978 | 17th | 0-0-0 | 299 | |
| Oct. 9, 1984 | 19th | 4-0-0 | 156 | |
| Oct. 16, 1984 | 16th | 5-0-0 | 288 | |
| Jan. 3, 1985 | 19th | 9-3-0 | 152 | |
| Sept. 16, 2007 | 21st | 3-0 4-0 | 338 708 | |
| Sept. 23, 2007 Sept. 30, 2007 | 14th 8th | 4-0 5-0 | 1,143 | |
| Oct. 7, 2007 | 17th | 5-0 5-1 | 612 | |
| Oct. 14, 2007 | 8th | 6-1 | 1,098 | |
| Oct. 21, 2007 | 14th | 6-2 | 719 | |
| Nov. 4, 2007 | 24th | 6-3 | 127 | |
| Nov. 11, 2007 | 22nd | 7-3 | 283 | |
| | | | | |

FINAL AP POLLS

| Year | Rank | Record |
|-------|--------|--------|
| 1949* | . 11th | 9-3 |
| 1950* | 7th | 1-1 |
| 1951* | . 15th | 8-4 |
| 1952* | . 20th | 5-4-2 |
| 1953* | . 16th | 7-2-1 |
| 1976 | . 18th | 9-3 |
| 1977 | 6th | 11-1 |
| 1984 | . 19th | 9-3 |


FINAL UPI POLLS

| Year | Rank | Record |
|-------|------|--------|
| 1950* | 7th | 11-1 |
| 1951* | 17th | 8-4 |
| 1952* | 19th | 5-4-2 |
| 1953* | 15th | 7-2-1 |
| 1965 | 18th | 6-4 |
| 1976 | 19th | 9-3 |
| 1984 | 19th | 9-3 |

* Final polls selected after regular season but before bowl games

KENTUCKY IN THE WEEKLY ESPN/USA TODAY RANKINGS

| | | | No. | 1st Place |
|----------------|------|--------|-------|-----------|
| Date | Rank | Record | Votes | Votes |
| Sept. 20, 1998 | 25th | 3-0 | 96 | |
| Nov. 15, 1998 | 25th | 7-3 | 70 | |
| Sept. 16, 2007 | 23rd | 3-0 | 16 | |
| Sept. 23, 2007 | 14th | 4-0 | 545 | |
| Sept. 30, 2007 | 8th | 5-0 | 971 | |
| Oct. 7, 2007 | 18th | 5-1 | 493 | |
| Oct. 14, 2007 | 13th | 6-1 | 874 | |
| Oct. 21, 2007 | 15th | 6-2 | 604 | |
| Oct. 28, 2007 | 23rd | 6-3 | 159 | |
| Nov. 4, 2007 | 22nd | 6-3 | 197 | |
| Nov. 11, 2007 | 20th | 7-3 | 204 | |



Quarterback Derrick Ramsey led the Wildcats to a 10-1 record and No. 6 ranking in the final 1977 Associated Press poll.



The Wildcats won their first five games of the 2007 season and reached the national top-10 rankings. Dicky Lyons (above) got the Wildcats off to a fast start by catching this 51-yard touchdown bomb on the first offensive play of the season against Eastern Kentucky.



4

FOOTBALL

STANLEY "BOOM" WILLIAMS

XENTUCKY





RUSHING TOUCHDOWNS

Most Touchdowns Rushing, Career

26 Note Williams, 1933-95 26 Sonny Collins, 1972-75 25 Mark Higgs, 1984-87 25 George Adams, 1981-84 25 Derrick Ramsey, 1975-77 Most Touchdowns Rushing, Season 47 Mac Milliams 1005

Moe Williams, 1995

100-YARD RUSHING GAMES Most 100-Yard Rushing Games, Career 18 Sonny Collins, 1972-75 13 Rafael Little, 2004-07 13 Moe Williams, 1993-95

11 Artose Pinner, 1999-2002 10 George Adams, 1981-84 Most 100-Yard Rushing Games, Season 8 Artose Pinner, 2002 7 Moe Williams, 1995 6 Dece Ul little

Rafael Little, 2007

Most Passes Attempted, Career

Most Passes Attempted, Season 559 Jared Lorenzen (321 comp.), 2000

Most Passes Attempted, Game

553 Tim Couch (400 comp.), 1998

1514 Jared Lorenzen (862 comp.) 2000-03 1278 Andre' Woodson (791 comp.), 2004-07

Andre Woodsoff (795 comp.), 1996-98
 Mike Hartline (523 comp.), 2007-10
 Bill Ransdell (469 comp.), 1983-86

Tim Couch (363 comp.), 1997

518 Andre' Woodson (327 comp.), 2007

Tasses Attempted, Cathering, Cont. 2010;
 Tim Couch vs. Arkansas (47), Oct. 3, 1998
 Tim Couch vs. LSU (41), Nov. 1, 1997
 Dusty Bonner vs. Louisville (34), Sept. 4, 1999

Andre' Woodson vs. Tennessee (39), Nov. 24, 2007

465 Dusty Bonner (303 comp.), 1999

PASS COMPLETIONS Most Passes Completed, Career 862 Jared Lorenzen (1514 att.), 2000-03

 Most Passes Completed, Season

 400
 Tim Couch (553 att.), 1998

 363
 Tim Couch (547 att.), 1997

Most Passes Completed, Game

Tim Couch (1184 att.), 2000-98 Andre' Woodson (1278 att.), 2004-07 Mike Hartline (855 att.), 2007-10 Bill Ransdell (816 att.), 1983-86

Andre' Woodson (518 att.), 2007 Jared Lorenzen (559 att.), 2000 Dusty Bonner (465 att.), 1999

NET PASSING YARDS Most Yards Passing, Career 10,354 Jared Lorenzen (862/1514), 2000-03

Asses Completed, Game Tim Couch vs. Arkansas (67), Oct. 3, 1998 Tim Couch vs. Vanderbilt (53), Nov. 14, 1998 Tim Couch vs. LSU (66), Nov. 1, 1997 Tim Couch vs. Georgia (55), Oct. 25, 1997 Tim Couch vs. Florida (61), Sept. 26, 1998

Mark Higgs, 1987 George Adams, 1984 Sonny Collins, 1975

Moe Williams, 1995
 Artose Pinner, 2002
 George Adams, 1984
 Derrick Ramsey, 1977
 Sonny Collins, 1973
 Most Touchdowns Rushing, Game
 Artose Pinner vs. Vanderbilt, Nov. 16, 2002
 Moe Williams vs. South Carolina, Sept. 23, 1995
 Sonny Collins vs. Miss. State, Oct. 6, 1973
 Rodger Bird vs. Vanderbilt, Nov. 6, 1965

LONGEST RUSHING PLAY Longest Run From Scrimmage, Game to Harry Jones vs. George Washington, Nov. 17, 1951

Jalen Whitlow vs. Alabama State, Nov. 2, 2013 Bernie Scruggs vs. Georgia, Oct. 24, 1970 Bill Ransdell vs. Xavier, Nov. 12, 1960

PASSING

26 Moe Williams, 1993-95

UK INDIVIDUAL OLD-TIME RECORDS (1891-1945)

RUSHING

Most Yards Rushing, Career 2083 Bob Davis, 1935-37

- Most Yards Rushing, Game280Shipwreck Kelly vs. Maryville, 1930267Bob Davis vs. Wash.& Lee, 1937246Bob Davis vs. Maryville, 1936
- Most Touchdowns Rushing, Game 5 Jim Park vs. Earlham, 1914

PASSING Most Pass Attempts, Game 27 Jim Park vs. Earlham, 1914

Most Pass Completions, Game 19 Jim Park vs. Earlham, 1914

Most Touchdown Passes Thrown, Game 5 Jim Park vs. Earlham, 1914

SCORING Most Points Scored, Career 180 Bob Davis, 1935-37

Most Points Scored, Season 75 Carey Spicer, 1930

Most Points Scored, Game 43 Cecil Tuttle vs. Maryville, 1914 (six TDs, seven extra points)

Most Touchdowns, Career 30 Bob Davis, 1935-37

Most Touchdowns, Season 11 Bob Davis, 1936

- 11
- Bob Davis, 1937 Carey Spicer, 1930 11

Most Touchdowns, Game 6 Cecil Tuttle vs. Maryville, 1914

PUNTING Most Punts, Career 234 Ralph Kercheval, 1931-33

Most Punts, Season 101 Ralph Kercheval, 1933

Most Punts, Game 30 Bert Johnson vs. Wash. & Lee, 1934

Most Punting Yards, Career 9749 Ralph Kercheval, 1931-33

Most Punting Yards, Season 4394 Ralph Kercheval, 1933

Most Punting Yards, Game 1155 Bert Johnson vs. Wash.& Lee, 1934

Best Punting Average, Career 44.8 Ralph Kercheval (234/9749), 1931-33

LONG PLAYS Rushing

- 83 Bob Davis vs. Maryville, 1936

- Bob Davis vs. Waryvine, 1930
 Bob Davis vs. Wash. & Lee, 1937
 Noah Mullins vs. S'western, 1941
 Jim Parrott vs. Tennessee, 1944
 Bob Davis vs. Georgia Tech, 1935
 Bob Davis vs. Xavier, 1936
- Noah Mullins vs. Xavier, 1939 75

Passing

- 84 Bert Johnson/Bob Davis vs. Xavier,1936 80 Ermal Allen/Junior Jones vs. Georgia, 1939
- Kickoff Returns
- Noah Mullins vs. Wash. & Lee, 1940 Noah Mullins vs. Geo. Wash., 1940 95 90

Punts

78 Ralph Kercheval vs. Ga. Tech, 1933

Interception Returns 100 Bob Davis vs. Wash. & Lee, 1937 100 Charles Hughes vs. Alabama, 1924

INDIVIDUAL RECORDS

17

t88 88

t88

6

6

6 6

1184

547

62

795 791

523

469

327

321

303

47

44

41 41

40

PASS ATTEMPTS

TOTAL OFFENSE

OFFENSIVE PLAYS

- OFFENSIVE PLATS

 Most Offensive Plays, Career

 1793
 Jared Lorenzen (10,637 yards), 2000-2003

 1510
 Andre' Woodson (8870 yards), 2004-07

 1338
 Tim Couch (8160 yards), 1996-98

 996
 Bill Ransdell (5456 yards), 1983-86

 930
 Mike Hartline (5660 yards), 2007-10

 Most Offensive Plays, Season
 635

 635
 Jared Lorenze (3827 wards), 2000

- Most Orrensive Plays, Season
 635
 Jared Lorenzen (3827 yards), 2000
 617
 Tim Couch (4151 yards), 1998
 613
 Tim Couch (3759 yards), 1997
 587
 Andre' Woodson (3516 yards), 2007
 576
 Dusty Bonner (3125 yards), 1999
 Most Offensive Plays, Game
 74
 Tim Couch vs. LSU (392), Nov. 1, 1997
 74
 Dusty Bonner vs. Louisville (409), Sept. 4, 1999
 Most Offensive Plays, Game
 74
 Tim Couch vs. LSU (392), Nov. 1, 1997
 74
 Dusty Bonner vs. Louisville (409), Sept. 4, 1999

- TOTAL YARDS Most Total Offensive Yards, Career
 Most Total Offensive Yards, Career

 10,637
 Jared Lorenzen (1793 plays), 2000-2003

 8870
 Andre' Woodson (1510 plays), 2004-07

 8160
 Tim Couch (1338 plays), 1996-98

 5660
 Mike Hartline (930 plays), 2007-10

 5456
 Bill Ransdell (996 plays), 1983-86

 Most Total Offensive Yards, Season
 4151

 4151
 Tim Couch (617 plays), 1998

 3827
 Jared Lorenzen (635 plays), 2000

 3759
 Tim Couch (613 plays), 1997

 3516
 Andre' Woodson (587 plays), 2007

 3378
 Andre' Woodson (489 plays), 2007

 3378
 Andre' Woodson (489 plays), 2006

 Most Total Offensive Yards, Game
 Most Total Offensive Yards, Game

- Andre Woodson (489 plays), 2006
 Most Total Offensive Vards, Game
 525 Jared Lorenzen vs. Georgia (62), Oct. 21,2000
 498 Tim Couch vs. Louisville (42), Sept. 5, 1998
 492 Tim Couch vs. Vanderbilt (57), Nov. 14, 1998
 485 Jared Lorenzen vs. Vanderbilt (42), Nov. 10, 2001
 475 Tim Couch vs. Tennessee (59), Nov. 22, 1997

RUSHING

RUSHING ATTEMPTS Most Rush Attempts, Career

- 777
- 638
- Sonny Collins (3835 yards), 1972-75 George Adams (2648 yards), 1981-84 Moe Williams (3333 yards), 1993-95 618

- 618 Moe Williams (3333 yards), 1993-9; 580 Rafael Little (2996 yards), 2004-07 Most Rush Attempts, Season 294 Moe Williams (1600 yards), 1995 283 Artose Pinner (1414 yards), 2002 253 George Adams (1085 yards), 1984 248 Sonny Collins (1150 yards), 1975 Most Pueb Attempte Gene

Most Rush Attempts, Game

- 41
- Derick Logan vs. Mississippi State (186), Nov. 9, 1996 Derick Logan vs. Georgia (140), Oct. 26, 1996 Moe Williams vs. Cincinnati (272), Nov. 11, 1995 41
- 40

 1213
 Sonny Collins (224 att.), 1973

 Most Rushing Yards, Game
 299

 299
 Moe Williams vs. South Carolina (40), Sept. 23, 1995

 272
 Moe Williams vs. Cincinnati (40), Nov. 11, 1995

 238
 Moe Williams vs. Mississippi State (35), Oct. 28, 1995

 238
 Ivy Joe Hunter vs. Vanderbilt (30), Nov. 8, 1986

AVERAGE YARDS PER ATTEMPT Best Average Per Rushing Attempt, Career (min. 200) 5.76 Randall Cobb (228/1313), 2008-10 5.43 Mark Higgs (532/2892), 1984-87 5.39 Moe Williams (618/3333), 1993-95 5.17 Rafael Little (580/2996), 2004-07 Best Average Der Buching Attempt Sassen (min. 100)

 5.17
 Rafael Little (580/290), 2004-07

 Best Average Per Rushing Attempt, Season (min. 100)
 6.62

 6.62
 Mark Higgs (193/1278), 1987

 6.02
 Ivy Joe Hunter (103/621), 1986

 5.74
 Ralph Paolone (108/620), 1953

 5.73
 Tom Fillion (117/671), 1951

140

40 Moe Williams vs. South Carolina (299), Sept. 23, 1995

NET YARDS RUSHING

- NET YARDS RUSHING

 Most Rushing Yards, Career

 3835
 Sonny Collins (777 att.), 1972-75

 3333
 Moe Williams (618 att.), 1993-95

 2996
 Rafael Little (580 att.), 2004-07

 2892
 Mark Higgs (532 att.), 1984-87

 Most Rushing Yards, Season
 1600

 1600
 Mee Williams (294 att.), 1995

 1414
 Artose Pinner (283 att.), 2002

 1278
 Mark Higgs (193 att.), 1987

 1213
 Sonny Collins (224 att.), 1973





 Most All-Purpose Yards Gained, Season

 2396
 Randall Cobb (198 plays), 2010

 1982
 Rafael Little (267 plays), 2005

 1922
 Derek Abney (109 plays), 2002

 1841
 Craig Yeast (116 plays), 1998

 1845
 Keenan Burton (113 plays), 2006

 Most All-Purpose Yards Gained, Game
 429

 429
 Moe Williams vs. South Carolina (45 plays), Sept. 23, 1995

 370
 Rafael Little vs. Vanderbill (35 plays), Nov. 12, 2005

372 Rafael Little vs. Vanderbilt (35 plays), Nov. 12, 2005

SCORING

Taylor Begley (36/g/118pat), 2002-05
 Taylor Begley (36/g/118pat), 2008-10
 Most Points Scored, Season
 Austin MacGinnis (21fg/41pat), 2014
 Moe Williams (17td), 1995
 Lones Seiber (16fg/51pat), 2007
 Most Points Scored, Game
 Calvin Bird vs. Hawaii (4td/1pat), Sept. 13, 1958
 Artose Pinner vs. Vanderbilt (4td), Nov. 16, 2002
 Artose Pinner vs. Middle Tennessee (4td), Sept. 21, 2002
 Artose Pinner vs. Middle Tennessee (4td), Sept. 21, 2002
 Artose Pinner vs. Middle Tennessee (4td), Sept. 21, 2002
 Artose Pinner vs. Middle Tennessee (4td), Sept. 21, 2002
 Artose Pinner vs. Middle Tennessee (4td), Sept. 23, 1995
 Craig Yeast vs. Indiana (4td), Sept. 20, 1997
 Moe Williams vs. South Carolina (4td), Sept. 23, 1995
 Sonny Collins vs. Miss. State (4td), Oct. 6, 1973
 Rodger Bird vs. Vanderbilt (4td), Nov. 6, 1965
 Don Phelps vs. Michigan St. (4td), Nov. 6, 1965
 Don Phelps vs. Michigan St. (4td), Nov. 2, 1946
 Al Bruno vs. N.Dakota (4td), Nov. 18, 1950
 Most Points Scored By Kicker, Career
 Sot Lones Seiber (49fg/158pat), 2006-09
 Joey Worley (57fg/75pat), 1984-87
 Seth Hanson (316/127pat), 1997-98, 2000-01
 Most Points Scored By Kicker, Season
 Austin MacGinnis (21fg/41pat), 2014
 Lones Seiber (14fg/351pat), 2007
 Seth Hanson (11 fg/48 pat), 1998
 Tokar Carneed Jy Kicker, Game
 Doug Pelfrey vs. Miss. State (5/3), Oct. 31, 1992
 Austin MacGinnis vs. Louisville (4/4), Nov. 29, 2014
 Ken Willis vs. Rutgers (4/3), Oct. 41, 1989
 Taylor Begley vs. Indiana (3/6), Sept. 18, 2004

 AVERAGE YARDS PER PLAY

 Best Yards Per Play Average, Career (min. 300)

 14.83
 Derek Abney (395/5856), 2000-03

 9.76
 Randall Cobb (479/4674), 2008-10

 8.44
 Calvin Bird (318/2686), 1958-60

 Best Yards Per Play Average, Season (min. 150)
 12.10

 12.10
 Randall Cobb (198/2396), 2010

 9.84
 Randall Cobb (198/2396), 2010

 9.84
 Randall Cobb (170/1673), 2009

 7.51
 Dicky Lyons Sr. (188/1413), 1967

 POINTS SCORED

 Most Points Scored, Career

 305
 Lones Seiber (49fg/158pat), 2006-09

 246
 Joey Worley (57fg/75pat), 1984-87

 232
 Seth Hanson (35fg/127pat), 1997-98, 2000-01

 226
 Taylor Begley (36fg/118pat), 2002-05

 226
 Randall Cobb (37td/2pat), 2008-10

 Most Period
 Second

AVERAGE YARDS PER PLAY

POINTS SCORED

TOUCHDOWNS

37 32 27

27 27 27

17 15

15 15

4

57

49

36

35 34

Most Touchdowns Scored, Career

Randall Cobb, 2008-10 Craig Yeast, 1995-98 Moe Williams, 1993-95

George Adams, 1981-84 Rodger Bird, 1963-65 Derrick Locke, 2007-10

Most Touchdowns Scored, Season

Moe Williams, 1995 Randall Cobb, 2009

Artose Pinner, 2002

Craig Yeast, 1998

FIELD GOALS Most Field Goals Made, Career

15 Craig Yeast, 1998 Most Touchdowns Scored, Game 4 Artose Pinner vs. Vanderbilt, Nov. 16, 2002 4 Artose Pinner vs. Middle Tennesse, Sept. 21, 2002 4 James Whalen vs. Georgia, Oct. 23, 1999 4 Craig Yeast vs. Indiana, Sept. 20, 1997 4 Moe Williams vs. South Carolina, Sept. 23, 1995 4 Sonny Collins vs. Miss. State, Oct. 6, 1973 4 Rodger Bird vs. Vanderbilt, Nov. 6, 1965 4 Colvin Bird vs. Hauraii Sept. 13, 1968

Calvin Bird vs. Hawaii, Sept. 13, 1958 Al Bruno vs. North Dakota, Nov. 18, 1950 Don Phelps vs. Michigan St., Nov. 2, 1946

Joey Worley (85 att.), 1984-87 Lones Seiber (79 att.), 2006-09 Taylor Begley (53 att.), 2002-05 Seth Hanson (48 att.), 1997-98, 2000-01 Doug Pelfrey (52 att.), 1990-92

9360 Andre' Woodson (791/1278), 2004-07 8435 Tim Couch (795/1184), 1996-98 5680 Mike Hartline (523/855), 2007-10 5664 Bill Ransdell (469/816), 1983-86 Most Yards Passing, Season 4275 Tim Couch (400/553), 1998 3884 Tim Couch (363/547), 1997 3709 Andre' Woodson (327/518), 2007 3687 Jared Lorenzen (321/559), 2000 3515 Andre' Woodson (26/4/19), 2006 Most Yards Passing. Game

Most Yards Passing, Game

- Visit fards Passing, Game

 528
 Jared Lorezen vs. Georgia (39/58), Oct. 21, 2000

 499
 Tim Couch vs. Arkansas (47/67), Oct. 3, 1998

 498
 Tim Couch vs. Louisville (29/39), Sept. 5, 1998

 492
 Tim Couch vs. Vanderbilt (44/53), Nov. 14, 1998

 476
 Tim Couch vs. Tennessee (35/50), Nov. 22, 1997

COMPLETION PERCENTAGE

- COMPLETION PERCENTAGE

 Best Completion Percentage, Career (min. 300 comp.)

 .671 Tim Couch (795/1184), 1996-98

 .653 Dusty Bonner (313/479), 1997, 99

 .619 Andre' Woodson (791/1278), 2004-07

 .611 Mike Hartline (523/855), 2007-10

 .575 Bill Ransdell (499/816), 1983-86

 Best Completion Percentage, Season (min. 100 comp.)

 .723 Tim Couch (400/553), 1998

 .687 Maxwell Smith (103/150), 2012

 .664 Tim Couch (363/547), 1997

 .652 Dusty Bonner (303/465), 1999

 Best Completion Percentage, Game (min. 10 comp.)

 .652 Mike Hartline (268/405), 2010

 .652 Mike Randling (20/23) vs. Florida, Nov. 15, 1986

 .866 Kevin Dooley (13/15) vs. Indiana, Sept. 19, 1987

- CONSECUTIVE COMPLETIONS Most Consecutive Completions, Game 16 Dusty Bonner vs. Connecticut (34/40), Sept. 11, 1999 13 Tim Couch vs. Georgia (34/46), Oct. 24, 1998 13 Tim Couch vs. Eastern Kentucky (32/41), Sept. 12, 1998 13 Tim Couch vs. Tennessee (35/50), Nov. 22, 1997

TOUCHDOWN PASSES

TOUCHDOWN PASSES Most Touchdown Passes Thrown, Career 79 Andre' Woodson, 2004-07 78 Jared Lorenzen, 2000-03 74 Tim Couch, 1996-98 50 Babe Parilli, 1949-51 38 Mike Hartline, 2007-10 Most Touchdown Passes Thrown, Season

- Andre' Woodson, 2007 Tim Couch, 1997 Tim Couch, 1998 40 37
- 36

31 Andre' Wodson, 2006 26 Dusty Bonner, 1999 Most Touchdown Passes Thrown, Game

- 6
- Tim Couch vs. Indiana, Sept. 20, 1997 Tim Couch vs. Louisville, Sept. 5, 1998 Andre' Woodson vs. Tennessee, Nov. 24, 2007 Jared Lorenzen vs. Vanderbilt, Nov. 10, 2001
- 6 Tim Couch vs. Northeast Louisiana, Oct. 18, 1997

LONGEST PASS

- LONGEST PASS Longest Pass From Scrimmage, Game 197 Tim Couch/Craig Yeast vs. Florida, Sept 26, 1998 192 Dave Bair/Dicky Lyons vs. Georgia, Oct. 26, 1968 93 Jared Lorenzen/Derek Smith vs. Georgia, Oct 21, 2000 188 Max Smith/Javess Blue vs. Miami (Ohio), Sept. 7, 2013 187 Tim Couch/Kio Sanford vs. Tennessee, Nov. 22, 1997

INTERCEPTIONS THROWN Most Interceptions Thrown, Career 53 Randy Jenkins, 1979-83 44 Rick Norton, 1963-65 41 Jared Lorenzen, 2000-03

Most Interceptions Thrown, Season

- Dave Bair, 1967 Jared Lorenzen, 2000 21 21

- 20 Randy Jenkins, 1982 19 Tim Couch, 1997 Most Interceptions Thrown, Game 6 Bernie Scruggs vs. West Virginia, Nov. 1, 1969
 - 6
 - Rick Norton vs. LSU, Oct. 16, 1965 Dave Bair vs. Tennessee, Nov. 25, 1967 Dusty Bonner vs. Tennessee, Nov. 20, 1999

CONSECUTIVE PASSES WITHOUT INTERCEPTION

- Andre' Woodson, 2006 159
- Patrick Towles, 2014 Andre' Woodson, 2004-05 Jared Lorenzen, 2002
- 153 152

RECEIVING

RECEPTIONS

- Most Pass Receptions, Career

- Most Pass Receptions, Career

 208
 Craig Yeast (2899 yards), 1995-98

 197
 Derek Abney (2339 yards), 2000-03

 194
 Anthony White (1520 yards), 1996-99

 189
 Keenan Burton (2376 yards), 2003-07

 144
 Randail Cobb (1661 yards), 2008-10

 Most Pass Receptions, Season
 90

 90
 James Whalen (1019 yards), 1998

 84
 Randail Cobb (1017 yards), 2010

 78
 Anthony White (582 yards), 1998

 87
 Keenan Burton (1036 yards), 2006

 Most Pass Receptions, Game
 16

 77
 Keenan Burton (1036 yards), 2006

 Mathematic Pass Receptions, Game
 16

 16
 Craig Yeast (269) vs. Vanderbilt, Nov. 14, 1998

 13
 Randail Cobb (116) vs. Tennessee, Nov. 27, 201
 Randall Cobb (116) vs. Tennessee, Nov. 27, 2010 Matt Roark (116) vs. Mississippi State, Oct. 29, 2011 13
 - 13

 Nost Receiving Yards, Game

 269
 Craig Yeast vs. Vanderbilt (16), Nov. 14, 1998

 206
 Craig Yeast vs. Florida (6), Sept. 26, 1998

 185
 Rick Kestner vs. Ole Miss (9), Sept. 26, 1964

 177
 Chris Matthews vs. South Carolina (12), Oct. 16, 2010

 171
 Keenan Burton vs. Vanderbilt (11), Nov. 11, 2006

AVERAGE YARDS PER RECEPTION Best Yards Per Reception Average, Career (min. 40) 19.7 Larry Seiple (72/1422), 1964-66 16.7 Felix Wilson (90/1508), 1977-79 16.7 Steve Johnson (72/1200), 2006-07 16.5 Aaron Boone (59/974), 2001-02 Rect Yarde Ber Besching Austrage Sassao (min. 20)

Best Yards Per Reception Average, Season (min. 20) 23.5 Larry Seiple (27/635), 1965 18.1 Javess Blue (29/525), 2014

Allan Watson (30/536), 1980 Larry Seiple (28/499), 1966 Quentin McCord (45/799), 2000

TOUCHDOWN RECEPTIONS Most Touchdown Pass Receptions, Career 28 Craig Yeast, 1995-98 25 Keenan Burton, 2003-07 18 Derek Abney, 2000-03 17 Steve Meilinger, 1951-53 17 La'Rod King, 2009-12 Most Touchdown Pass Receptions, Season 14 Craig Yeast 1998

Craig Yeast, 1998
 Steve Johnson, 2007
 Keenan Burton, 2006
 Most Touchdown Pass Receptions, Game
 Al Bruno vs. North Dakota, Nov. 18, 1950
 Craig Yeast vs. Indiana, Sept. 20, 1997
 James Whalen vs. Georgia, Oct. 23, 1999

 ALL PURPOSE PLAYS

 Most All-Purpose Plays, Career

 799
 Sonny Collins (4123 yards), 1972-75

 778
 Rafael Little (5343 yards), 2004-07

 758
 George Adams (4080 yards), 1981-84

 668
 Derrick Locke (4973 yards), 2007-10

 Most All-Purpose Plays, Season
 320

 320
 Artose Pinner (1678 yards), 2002

 317
 Moe Williams (1826 yards), 1995

 301
 George Adams (1689 yards), 1984

 267
 Rafael Little (1982 yards), 2005

 IOTAL NET TAKDS

 Most All-Purpose Yards Gained, Career

 5856
 Derek Abney (395 plays), 2000-2003

 5343
 Rafael Little (778 plays), 2004-07

 4973
 Derrick Locke (668 plays), 2007-10

 4674
 Randall Cobb (479 plays), 2008-10

 4290
 Cricit Xacat (287 plays), 2008-10

Craig Yeast (287 plays), 1995-98

141

ALL-PURPOSE YARDAGE

14 Craig Yeast, 1998

ALL PURPOSE PLAYS

TOTAL NET YARDS

4280

179 178

17.8

- NET RECEIVING YARDS Most Receiving Yards, Career 2899 Craig Yeast (208 rec.), 1995-98
- 2899
 Craig Veast (208 rec.), 1995-98

 2376
 Keenan Burton (189 rec.), 2003-07

 2339
 Derek Abney (197 rec.), 2000-03

 1752
 Dicky Lyons Jr. (141 rec.), 2004, 2006-08

 1743
 Quentin McCord (112 rec.), 1996, 1998-2000

 Most Receiving Yards, Season
 1311

 1311
 Craig Yeast (85 rec.), 1998

 1041
 Steve Johnson (60 rec.), 2007

 1036
 Keenan Burton (77 rec.), 2006

 1019
 James Whalen (90 rec.), 1999

 1017
 Randall Cobb (84 rec.), 2010

 Most Receiving Yards, Game
 Categorian



FOOTBALL

Best Average Yards Per Punt, Game (min. 5)

Best Average Yards Per Punt, Game (min. 10)

LONG PUNTS

Longest Punts, Game

PUNT RETURNS Most Punts Returned, Career

PUNT RETURN YARDS

148 136

32.5

6

2

t88

95

74 74

67

LONG RETURNS Longest Punt Returns, Game

56.50 Bill Hawk vs. Tennessee (6/339), Nov. 23, 1991
 53.80 Bill Hawk vs. Vanderbilt (5/269), Nov. 9, 1991
 53.00 Lou Michaels vs. Florida (5/265), Oct. 5, 1957

 53.00
 Lou Michaels Vs. Florida (5/265), Oct. 5, 1957

 51.00
 John Tatterson vs. Vanderbilt (5/255), Nov. 9, 1974

 Best Average Yards Per Punt, Game (min. 8)

 48.38
 Landon Foster vs. Arkansas (8/387), Oct. 13, 2012

 47.22
 Paul Calhoun vs. Vandersit (9/425), Oct. 30, 1982

 46.50
 Glenn Pakulak vs. Indiana (8/372), Dec. 1, 2001

 45.66
 Rodger Bird vs. Vanderbilt (9/411), Nov. 9, 1963

 Paet Average Varide Bar Punt, Game (min. 8)

42.90 Dave Hardt vs. Georgia (11/472), Oct. 25, 1969 42.40 Ryan Tydlacka vs. LSU (10/424), Oct. 1, 2011 42.36 Paul Calhoun vs. Georgia (11/466), Oct. 27, 1984

80 Paul Calhoun vs. Indiana, Sept. 27, 1983

 Most Punts Returned, Career

 113
 Mike Siganos (785 yards), 1974-77

 88
 Derek Abney (1042 yards), 2000-03

 69
 Dicky Lyons Sr. (1065 yards), 1966-68

 Most Punts Returned, Season
 43

 43
 Mike Siganos (308 yards), 1977

 40
 Mike Siganos (216 yards), 1976

 36
 Derek Abney (544 yards), 2002

 Most Punts Returned, Game
 9

 9
 Mike Siganos ye, repnassea (85) Nov.

 PUNT RETURN YARDS

 Most Punt Return Yards, Career

 1065
 Dicky Lyons Sr. (69 ret.), 1966-68

 1042
 Derek Abney (88 ret.), 2000-03

 854
 Rafael Little (60 ret.), 2004-07

 Most Punt Return Yards, Season
 544

 544
 Derek Abney (36 ret.), 2002

 420
 Andy Molls (33 ret.), 1981

 419
 Dicky Lyons Sr. (25 ret.), 1966

 Most Punt Return Yards, Game
 195

 195
 Andry Molls (37 ret.), 2047

195 Andy Molls vs. Vanderbilt (6), Nov. 11, 1981 Rafael Little vs. Texas State (6), Sept. 9, 2006 Derek Abney vs. Mississippi State (4), Nov. 2, 2002

 AVERAGE YARDS PER RETURN

 Best Average Yardage Per Punt Return, Career (min. 40)

 15.4
 Dicky Lyons Sr. (69/1065), 1966-68

 14.2
 Rafael Little (60/854), 2004-07

 12.2
 Don Phelps (64/780), 1946-49

 Best Average Yardage Per Punt Return, Season (min. 10)

 22.64
 Rafael Little (14/317), 2006

 19.13
 Don Phelps (15/287), 1946

 16.90
 Rafael Little (14/317), 2005

 Best Average Yardage Per Punt Return, Game (min. 3)

 34.0
 Derek Abney vs. Mississippi State (4/136), Nov. 2, 2002

 33.3
 Kio Sanford vs. Louisville (3/100), Aug. 31, 1996

 32.5
 Andy Molis vs. Vanderbilt (6/195), Nov. 7, 1981

Andy Molls vs. Vanderbilt (6/195), Nov. 7, 1981

2 Derek Abney vs. Mississippi State, Nov. 2, 2002

KICKOFF RETURNS

t97 Dicky Lyons Sr. vs. Houston, Nov. 12, 1966 t88 Larry Carter vs. Virginia Tech, Nov. 4, 1978 Don Phelps vs. Marquette, Nov. 9, 1946

Career Derek Abney (2315 yards), 2000-03 Kurt Johnson (1560 yards), 1989-92 Kio Sanford (1669 yards), 1994-97 Keenan Burton (1715 yards), 2003-07

PUNT RETURN TOUCHDOWNS

Most Punt Return Touchdowns, Career

Derek Abney, 2000-03 Dicky Lyons Sr., 1966-68 Larry Carter, 1976-79

Most Punt Return Touchdowns, Season 4 Derek Abney, 2002 2 Larry Carter, 1978

Dicky Lyons Sr., 1966 Calvin Bird, 1959

Most Punt Return Touchdowns, Game

MOST KICKOFF RETURNS Most Kickoff Returns, Career


78 Randy Jenkins vs. Tennessee, Nov. 19, 1983

PUNT RETURNS

Mike Siganos vs. Tennessee (85), Nov. 20, 1976
 Chris Jacobs vs. LSU (88), Oct. 18, 1980

SEE MOE GO FOR 429 YARDS

Moe Williams enjoyed the greatest day ever by a UK running back on September 23, 1995, in the Wildcats' 35-30 win at South Carolina ... Williams compiled 429 all-purpose yards (299 rushing, 57 receiving, 73 kickoff returns) - the second highest total in NCAA history ... Williams set three SEC records and broke or tied five school records ... He was named National Player of the Week by the National Football Foundation and National Offensive Player of the Week by Sports Illustrated.



MOE WILLIAMS

Most Field Goals Made, Season

- 21 Austin MacGinnis (27 att.), 2014
- 19 17
- Joey Worley (28 att.), 1985 Ken Willis (22 att.), 1989 Joey Worley (25 att.), 1986

- 17
 Joey Worley (22 att.), 1980

 Most Field Goals Made, Game
 5
 Doug Pelfrey vs. Miss. State (7), Oct. 31, 1992

 4
 Austin MacGinnis vs. Louisville (4), Nov. 29, 2014
 Ken Willis vs. Rutgers (4), Oct. 41, 1989

 4
 Joey Worley vs. So.Miss. (4), Oct. 4, 1986
 Joey Worley vs. BGSU (4), Sept. 14, 1985

 4
 Joey Worley vs. Glemeon (4), Oct. 51, 1985
 Jage Worley Vs. Glemeon (4), Oct. 51, 1985
- 4 Joey Worley Vs. BGSO (4), Sept. 14, 1985 4 Joey Worley vs. Clemson (4), Oct. 5, 1985 Most Field Goals Attempted, Career 85 Joey Worley (57 made), 1984-87 79 Lones Seiber (49 made), 2006-09 55 John Pierce (24 made), 1974-76 53 Taylor Begley (36 made), 2002-05 Most Field Goals Attempted, Season 28 Locy Worley (19 made) 1985

- 28
- Joey Worley (19 made), 1985 Austin MacGinnis (21 made), 2014 27
- John Pierce (10 made), 1975
- 25 Lones Seiber (16 made), 2007 25 Joey Worley (17 made), 1986 Most Field Goals Attempted, Game
- Most Field Goals Attempted, Game 7 Doug Pelfrey vs. Miss. State (5), Oct. 31, 1992 Best Field Goal Percentage, Career (min. 10 made) .857 Joe Mansour (12/14), 2010-13 .824 Marc Samuel (14/17), 1997, 99 .778 Austin MacGinnis (21/27), 2014-present .729 Seth Hanson (35/48), 1997-98, 2000-01 .707 Ken Willis (29/41), 1987-89 Poet Field Goal Percentage Sesson (min.5.made)
- Best Field Goal Percentage, Season (min. 5 made) .882 Seth Hanson (15/17), 2000 .857 Joe Mansour (12/14), 2013

 - .857
 - 833
 - Craig McIntosh (12/14), 2011 Bob Jones (10/12), 1970 Marc Samuel (14/17), 1999 .824

Longest Field Goals 54 Austin MacG

- Longest Field Goals
 4 Austin MacGinnis vs. Tennessee, Nov. 15, 2014
 3 Austin MacGinnis vs. Ohio, Sept. 6, 2014
 5 Doug Pelfrey vs. Indiana, Sept. 21, 1991
 5 Doug Pelfrey vs. Cincinnati, Nov. 2, 1991
 Consecutive Field Goals Made
 9 Austin MacGinnis, 2014
 Constant Packary 2005

- 9 Taylor Begley, 2005
- Craig McIntosh, 2010 Craig McIntosh, 2011 8 7

- PATS BY KICKING

 Most PATs Made By Kicking, Career

 158
 Lones Seiber (164 att.), 2006-09

 127
 Seth Hanson (135 att.), 1997-98, 2000-01

 118
 Taylor Begley (125 att.), 2002-05

 Most PATs Made By Kicking, Season
 51

 51
 Lones Seiber (54 att.), 2007

 48
 Seth Hanson (51 att.), 1998

 41
 Austin MacGinnis (41 att.), 2014

 Most PATs Made By Kicking, Game

- 41 Austin MacGinnis (41 att.), 2014
 Most PATs Made By Kicking, Game
 10 Bob Gain vs. North Dakota (10), Nov. 18, 1950
 Most PATs Attempted By Kicking, Career
 164 Lones Seiber (158 made), 2006-09
 135 Seth Hanson (127 made), 1997-98, 2000-01
 125 Taylor Begley (118 made), 2002-05
 Most PATs Attempted by Kicking, Season
 54 Lones Seiber (51 made), 2007
 51 Seth Hanson (48 made), 1998
 41 Austin MacGinois (41 made), 2014

- Austin MacGinnis (41 made), 2014
- 41
- Lones Seiber (40 made), 2009 Bob Gain (37 made), 1950 41
- Most PATs Attempted by Kicking, Game 10 Bob Gain vs. North Dakota (10), Nov. 18, 1950

- 10 Bob Gain vs. North Dakota (10), 1 Best PAT Percentage, Career (min. 30) 1.000 Austin MacGinnis (41/41), 2014 1.000 Brian Johnson (40/40), 1995-97 .986 Joey Worley (75/76), 1984-87 Best PAT Percentage, Season (min. 40) 1.000 Austin MacGinnis (41/41), 2014 1.000 Taylor Begley (40/40), 2003 1.000 Taylor Begley (20/20), 2004 Consecutive PATs Made, Career 92 Taylor Begley 2002-05

- - 92 Taylor Begley, 2002-05 63 Joey Worley, 1984-87

PUNTING

PUNTS

- PUNIS

 Most Total Punts, Career

 248
 Dave Hardt (9737 yards), 1968-70

 229
 Jimmy Carter (8828 yards), 1995-98

 212
 Ryan Tydlacka (8880 yards), 2008-11

 207
 Tim Masthay (8313 yards), 2005-08

 Most Total Punts, Season
 91

 91
 Immy Corter (2607 yards), 1996

- Jimmy Carter (3597 yards), 1996 Dave Hardt (3471 yards), 1970 Dave Hardt (3257 yards), 1970 Ryan Tydlacka (3448 yards), 2011 91
- 90 80
- 79
- Most Total Punts, Game 13 Jimmy Carter vs. Florida (539), Sept. 28, 1996 13 Dave Hardt vs. Kansas State (537), Sept. 19, 1970

 - 13 Jay Tesar vs. LSU (449), Oct. 19, 1985

TOTAL PUNTING YARDS

- Total Punting Yards, Career

 9737
 Dave Hardt (248 punts), 1968-70

 8880
 Ryan Tydlacka (212 punts), 2008-11

 8282
 Jimmy Carter (229 punts), 1995-98

 8432
 Paul Calhoun (198 punts), 1981-84

 7507
 Dirgeny Conter (01 punts), 1981-94

- 3597
- Jimmy Carter (91 punts), 1996 Dave Hardt (90 punts), 1970 Ryan Tydlacka (79 punts), 2011 3471
- 3448
- Dave Hardt (80 punts), 1969 3257

PUNTING AVERAGE

44 50

Most Total Punting Yards, Game 539 Jimmy Carter vs. Florida (13), Sept. 28, 1996 537 Dave Hardt vs. Kansas St. (13), Sept. 19, 1970 472 Dave Hardt vs. Georgia (11), Oct. 25, 1969 466 Paul Calhoun vs. Georgia (11), Oct. 27, 1984

 Best Average Yards Per Punt, Career (min. 75)

 44.43
 Glenn Pakulak (134/5954), 2000-02

42.58 Paul Calhoun (198/8432), 1981-84 42.22 Landon Foster (195/8234), 2012-present 41.89 Ryan Tydlacka (212/8880), 2008-11

40.16 Tim Masthay (207/8313), 2005-08 Best Average Yards Per Punt, Season (min. 30) 45.58 Glenn Pakulak (66/3008), 2002

Glenn Pakulak (56/2492), 2001

142

45.23 Tim Masthay (53/2397), 2008 44.61 Paul Calhoun (60/2677), 1984



Most Kickoff Returns, Season

- Kendrick Shanklin (730 yards), 2000
- 33 Kio Sanford (820 yards), 1994 Derek Abney (739 yards), 2001
- Most Kickoff Returns, Game
 - Kio Sanford vs. Tennessee (133), Nov. 19, 1994
 Mychal Bailey vs. Florida (148), Sept. 24, 2011

- KICKOFF RETURN YARDS Most Kickoff Return Yards, Career 2315 Derek Abney (95 ret.), 2000-03
- 1715 Keenan Burton (67 ret.), 2003-07 1669 Kio Sanford (74 ret.), 1994-97 Most Kickoff Return Yards, Season

- Kio Sanford (33 ret.), 1994
 Derek Abney (30 ret.), 2002
 Keenan Burton (31 ret.), 2006
- Most Kickoff Return Yards, Game
 - 191 Derrick Locke vs. Louisville (4), Sept. 9, 2009 185 Keenan Burton vs. Louisville (5), Sept. 3, 2006
 - 166 Roger Gann vs. Indiana (4), Sept. 20, 1969

- AVERAGE YARDS PER RETURN Best Average Yardage Per Kickoff Return, Career (min. 30) 27.11 Derrick Locke (54/1464), 2007-10 27.05 Calvin Bird (37/1001), 1958-60 25.60 Keenan Burton (67/1715), 2003-07 24.88 Craig Yeast (42/1045), 1995-98 Best Average Yardage Per Kickoff Return, Season (min. 10) 30.42 Calvin Bird (14/426), 1959 30.18 Rodger Bird (11/332), 1963 29.29 Craig Yeast (14/410), 1998

KICKOFF RETURN TOUCHDOWNS Most Kickoff Return Touchdowns, Career 3 Craig Yeast, 1995-98

- Most Kickoff Return Touchdowns, Season
- 2 Derek Abney, 2002 Most Kickoff Return Touchdowns, Game

 - Derick Abiley, 2002 **Cickoff Return Touchdowns, Game** Derrick Locke vs. Louisville (100), Sept. 19, 2009 David Jones vs. East Carolina (99), Jan. 2, 2009 Derrick Locke vs. Western Kentucky (100), Sept. 27, 2008 Keenan Burton vs. Louisville (100), Sept. 3, 2006 Rafael Little vs. Idaho State (99), Sept. 10, 2005 Derek Abney vs. Vanderbilt (95), Nov. 16, 2002 Derek Abney vs. Florida (100), Sept. 28, 2002 Craig Yeast vs. Vanderbilt (97), Nov. 15, 1997 Craig Yeast vs. Vanderbilt (97), Nov. 15, 1997 Craig Yeast vs. South Carolina (95), Oct. 12, 1996 Kio Sanford vs. Northeast Louisiana (96), Nov. 12, 1994 Kurt Johnson vs. Georgia (100), Oct. 28, 1989 Doug Kotar vs. Clemson (98), Sept. 11, 1971 Roger Gann vs. Indiana (95), Sept. 20, 1969 Dicky Lyons Sr. vs. LSU (95), Oct. 21, 1967 Rodger Bird vs. Va. Tech (92), Sept. 21, 1963 Calvin Bird vs. Xavier (89), Nov. 14, 1959 Don Phelps vs. Mich. St. (85), Nov. 2, 1946

- LONG RETURNS Longest Kickoff Returns, Game t100 Derrick Locke vs. Louisville, Sept. 19, 2009 t100 Derrick Locke vs. Western Kentucky, Sept. 27, 2008 t100 Keenan Burton vs. Louisville, Sept. 3, 2006 t100 Derek Abney vs. Florida, Sept. 28, 2002 t100 Craig Yeast vs. Florida, Sept. 26, 1998 t100 Krut Johnson vg. Coarsio Det 29, 1090

 - t100 Kurt Johnson vs. Georgia, Oct. 28, 1989

INTERCEPTIONS

MOST INTERCEPTIONS

- MOST INTERCEPTIONS

 Most Interceptions, Career

 14
 Darryl Bishop (376 yards), 1971-73

 11
 Wilbur Jamerson (310 yards), 1947-50

 11
 Tony Mayes (74 yards), 1983-86

 Most Interceptions, Season
 9

 9
 Jerry Claiborne (130 yards), 1949

 7
 Paul Calhoun (91 yards), 1984

 6
 Sam Maxwell (92 yards), 2009

 6
 Marcus Jenkins (45 yards), 1993

 Most Intercentions. Game

- Marcus Jenkins (45 yards), 1993
 Most Interceptions, Game
 Greg Long vs. N. Texas (155 yards), Sept. 5, 1981
 Clayton Webb vs. Xavier (71 yards), Sept. 25, 1948
 Marcus Jenkins vs. Florida (34 yards), Sept. 11, 1993
 Terry Beadles vs. Missouri (21 yards), Sept. 18, 1965
 Bradley Mills vs. Tulane (2 yards), Nov. 8, 1952
 Consecutive Games With an Interception
 Russell Hairston, 1985
 by several players, last by Danny Trevathan, 2011



FOOTBALL

Chris Chenault vs. Vanderbilt, Nov. 7, 1987

Jeff Kremer vs. Georgia, Oct. 24, 1987 Jeff Kremer vs. Ole Miss, Oct. 10, 1987

solos and assists not kept in 1990-92

QUARTERBACK SACKS (SINCE 1971)

9 Jeremy Jarmon, 2007 9 Oliver Barnett, 1988 Most Quarterback Sacks, Game 5 Dean Wells vs. Indiana, Sept. 19, 1992

TACKLES FOR LOSS (SINCE 1971) Most Tackles For Loss, Season 22 Art Still, 1977

Dennis Johnson, 2001 18 Vincent Burns, 2003 14.5 Vincent Burns, 2002

Most Tackles For Loss, Game

MOST PASS BREAKUPS

Most Pass Breakups, Season 13 Eric Kelly, 1999 13 Gary Willis, 1990 12 Trevard Lindley, 2006 11 Trevard Lindley, 2008

MOST BLOCKED KICKS

Most Total Blocked Kicks, Career 7 Lonnell Dewalt, 2004

Matt Roark, 2008-11

4 Curtis Pulley, 2005-06 Most Total Blocked Kicks. Season

Lonnell Dewalt, 2004

Most Blocked PATs, Career 6 Matt Roark, 2008-11 2 Raymond Fontaine, 2002-05

Most Blocked PATs, Season 2 Matt Roark, 2008, 2009 Most Blocked PATs, Game

1 by many players Most Blocked Punts, Career 2 Jacob Tamme, 2004-07

Most Blocked Punts, Game 1 by many players Most Blocked Field Goals, Career 6 Lonnell Dewalt, 2004 Most Blocked Field Goals, Season

6 Lonnell Dewalt, 2004 Most Blocked Field Goals, Game

Curtis Pulley vs. Ole Miss, Oct. 22, 2005

Andrew Hopewell, 2002-04 2 Dustin Williams, 2001-04 Most Blocked Punts, Season 2 Jacob Tamme, 2005

Andrew Hopewell, 2004 Dustin Williams, 2002

Nost Total Blocked Kicks, Game 2 Curtis Pulley vs. Ole Miss, Oct. 22, 2005 2 Lonnell Dewalt vs. Tennessee, Nov. 27, 2004

Trevard Lindley, 2007

David Johnson, 1987 Jeremy Bowie, 2001

Most Pass Breakups, Career 43 Trevard Lindley, 2006-09

Antoine Huffman, 2002-05 Leonard Burress, 2000-03 Eric Kelly, 1997-2000 Van Hiles, 1993-96

Kurt Supe vs. Indiana, Sept. 16, 1995 Dave Lyons vs. Vanderbilt, Nov. 6, 1982

Marlon McCree vs. Florida, Sept. 26, 1998 Art Still vs. Georgia, Oct. 22, 1977 Vincent Burns vs. Murray State, Sept. 6, 2003 Ryan Murphy vs. Indiana, Sept. 20, 1997 Rick Hayden vs. LSU, Oct. 21, 1978

PASS BREAKUPS (SINCE 1981)

BLOCKED KICKS (SINCE 1997)

lost Quarterback Sacks, Career 26 Oliver Barnett, 1986-89 23.5 Alvin "Bud" Dupree, 2011-14 19 Dennis Johnson, 1998-2001

17.5 Jeremy Jarmson, 2006-08 Most Quarterback Sacks, Season 12 Dennis Johnson, 2001 10.5 Chris Ward, 1996 10 Dean Wells, 1992

Most Assisted Tackles, Game

16

13 13

4

19

6 5

4

27 25

25

25

11

11 11

7

- INTERCEPTION RETURN YARDS Most Interception Return Yards, Career 376 Darryl Bishop (14 int.), 1971-73 310 Wilbur Jamerson (11 int.), 1947-50 221 Greg Long (6 int.), 1978-81 Most Interception Return Yards, Season 107 Dave Jurger (2 int.) 166

- Most interception Return Yards, Seaso 197 Dave Hunter (3 int.), 1968 176 Greg Long (4 int.), 1981 149 Darryl Bishop (5 int.), 1972 Most Interception Return Yards, Game 155 Greg Long (3), vs. N.Texas, Sept. 5, 1981

- AVERAGE YARDS PER INTERCEPTION RETURN

 Best Average Yards Per Return, Career (min. 8)

 28.18
 Wilbur Jamerson (11/310), 1947-50

 26.86
 Darryl Bishop (14/376), 1971-73

 17.60
 Larry Carter (10/176), 1977-79

 Best Average Yards Per Return, Season (min. 4)

 44.00
 Greg Long (4/176), 1981

 29.80
 Darryl Bishop (5/149), 1972

 26.00
 Dallas Owens (4/104), 1977

 Best Average Yards Per Return, Game (min. 3)
 51.67

 Greg Long (3/155) vs. N.Texas, Sept. 5, 1981
- INTERCEPTION RETURN TOUCHDOWNS Most Interception Return Touchdowns, Career 3 Dallas Owens, 1974-77 2 Darryl Bishop, 1971-73

- 2 Dally District, 1971-73 2 Greg Long, 1978-81 Most Interception Return Touchdowns, Season 2 Dallas Owens, 1977 Most Interception Return Touchdowns, Game
 - several occasions last by Fred Tiller (40 yds.), Nov. 29, 2014

482 475 462

29 28

25 24 24

LONG RETURNS Longest Interception Returns, Game t100 Dave Hunter vs. West Virginia, Nov. 2, 1968

TOTAL TACKLES (SINCE 1971) Most Total Tackles, Career 521 Jim Kovach, 1974-76, 78

Chris Chenault, 1985-88 Jeff Kremer, 1984-87 Marty Moore, 1990-93

 402
 Marty Moore, 1990-93

 Most Total Tackles, Season
 183

 183
 Marty Moore, 1991

 180
 Jeff Kremer (90 solo/90 asst), 1987

 174
 Tom Ehlers (91 solo/83 asst), 1974

 174
 Randy Holleran, 1990

 164
 Jim Kovach (92 solo/72 asst), 1978

 Most Total Tackles, Game
 20

 20
 Bandy Holleran ye, ISU Oct 20, 15

Randy Holleran vs. LSU, Oct. 20, 1990 Chris Chenault vs. Vanderbilt, Nov. 7, 1987

 Solo Tackles
 (SINCE 1971)

 Most Solo Tackles, Career
 298
 Jim Kovach (S21 total), 1974-76,78

 284
 Jim Kovach (S21 total), 1985-88
 260
 John Grimsley (437 total), 1980-83

 259
 Wesley Woodyard (395 total), 2004-07
 Most Solo Tackles, Season
 102
 Randy Holleran (161 total), 1988
 94
 Jim Kovach (143 total), 1976
 92
 Jim Kovach (164 total), 1978

 Most Solo Tackles, Game
 16
 Jeff Zurcher vs. Georgia, Oct. 24, 1998
 16
 Larry Smith vs. Tulane, Sept. 22, 1984
 15
 Chad Anderson vs. Alabama, Sept. 13, 2003
 15
 Lester Boyd vs. Georgia, Oct. 27, 1979
 15
 Scolt Schroeder vs. Florida, Nov. 13, 1982
 *
 Solos and assists not kept in 1990-92

Solos and assists not kept in 1990-92

143

ASSISTED TACKLES (SINCE 1971) Most Assisted Tackles, Career 223 Jim Kovach (521 total), 1974-76,78 222 Jeff Kremer (475 total), 1984-87 218 Chris Chenault (482 total), 1985-88 182 Kevin McClelland (416 total), 1980-83 Most Applied Tackles Space

Most Assisted Tackles, Season 90 Jeff Kremer (180 total), 1987 83 Chris Chenault (160 total), 1987 83 Tom Ehlers (174 total), 1974

Jeff Kremer vs. Georgia, Oct. 24, 1987 Scott Schroeder vs. Florida, Nov. 13, 1982 Chris Chenault vs. Tennessee, Nov. 19, 1988

- t97
 - t95
 - Darryl Bishop vs. Miss.State, Oct. 7, 1972 David Johnson vs. Cincinnati, Sept. 27, 1986 Rodger Bird vs. Auburn, Oct. 3, 1964 t95

TACKLES





TEAM RECORDS

FOOTBALL

UK UPSETS NO. 1 OLE MISS BEHIND KESTNER

Rick Kestner hauled in nine passes for 185 yards and three touchdowns in leading the Wildcats to a 27-21 upset of No. 1-ranked Ole Miss at Mississippi Memorial Stadium in Jackson in 1964 . . . In the third quarter, Kestner was on the receiving end of a 32-yard halfback pass from Rodger Bird to give UK a 13-7 lead . . . Kestner added two additional scores on tosses from QB Rick Norton (60 and 23) as the Wildcats rallied from 14-13 and 21-20 deficits late in the second half for the upset.



RICK KESTNER

TOTAL OFFENSE

OFFENSIVE PLAYS

Most Offensive Plays, Season

- 1013 in 2007 911 in 1998
- 910 in 2010 869 in 2000
- 849 in 2014
- Most Offensive Plays, Game 110 vs. Tennessee, Nov. 24, 2007 (4 OT)
- 95 vs. LSU, Nov. 1, 1997 94 vs. Florida, Nov. 14, 1981
- 92 vs. Arkansas, Oct. 3, 1998

NET TOTAL YARDS

Most Net Total Yards Gained, Season 5876 in 1998 5764 in 2007 5562 in 2010 5214 in 1997 4900 in 2000 Most Net Total Yards Gained, Game 801 vs. Louisville, Sept. 5, 1998 vs. Vanderbilt, Nov. 14, 1998 679 675 vs. Miami (Ohio), Sept. 7, 2013 656 vs. UT Martin, Aug. 30, 2014 646 vs. Tenn.Tech, Sept. 15, 1951 vs. Tennessee, Nov. 22, 1997

AVERAGE YARDS PER PLAY

Best Average Per Offensive Play, Season 6.45 in 1998 (911/5876)

- 6.11 in 2010 (910/5562) 5.95 in 1997 (876/5214) 5.76 in 2006 (847/4879) 5.75 in 2001 (732/4211)
- AVERAGE YARDS PER GAME Best Average Yards Gained Per Game, Season 534.2 in 1998 (11/5876) 474.0 in 1997 (11/5214) 445.5 in 2000 (11/4900)
- 443.4 in 2007 (13/5764)

FIRST DOWNS

TOTAL FIRST DOWNS

- Most First Downs, Season 335 in 2007
 - 292 in 1998
 - 289 in 2010
- 281 in 1997
- 257 in 2000
- Most First Downs, Game
 - 37 vs. Tennessee, Nov. 24, 2007 (4 OT) vs. Louisville, Sept. 5, 1998 37
 - vs. Vanderbilt, Nov. 11, 2000 33
 - 31 10 times

FIRST DOWNS RUSHING (SINCE 1952)

- Most First Downs by Rushing, Season
 - 153 in 1975 149 in 1976
 - 143 in 2009
 - 143 in 1974

Most First Downs by Rushing, Game 24 vs. Indiana, Sept. 15, 1984 23 vs. Miami (Fla.), Nov. 25, 1949

- 22 vs. Virginia Tech, Sept. 13, 1975
- 22 vs. Virginia Tech, Sept. 14, 1974

FIRST DOWNS PASSING (SINCE 1952)

- Most First Downs by Passing, Season
 - 196 in 1998 182 in 2007
 - 180 in 1997
 - 162 in 2010

- Nost First Downs by Passing, Game 27 vs. Tennessee, Nov. 24, 2007 (4 OT) 24 vs. Louisville, Sept. 5, 1998

 - vs. Vanderbilt, Nov. 14, 1998 23
 - 22 vs. Northeast Louisiana, Oct. 18, 1997

FIRST DOWNS BY PENALTY

- Most First Downs by Penalty, Season
 - 24 in 1997 23 in 2007

 - 22 in 1998 22 in 2000
- Most First Downs by Penalty, Game
- 7 vs. Miss. State, Nov. 7, 1998
 6 vs. Florida, Nov. 14, 1987
 6 vs. Miss State, Nov. 4, 2000

RUSHING

RUSH ATTEMPTS

Most Rush Attempts, Season

- 724 in 1975 654 in 1976
- 638 in 1977
- 632 in 1974
- Most Rush Attempts, Game 77 vs. Virginia Tech, Sept. 14, 1974
 - vs. Penn State, Oct. 2, 1976
 - 74 vs. Virginia Tech, Sept. 13, 1975

NET RUSHING YARDS

- Most Net Rushing Yards, Season
- 3124 in 1974
- 2960 in 1976
- 2661 in 1975 2638 in 1979
- Most Net Rushing Yards, Game 446 vs. Tenn.Tech, Sept. 15, 1951

441 vs. Virginia Tech, Sept. 14, 1974

144

416 vs. Geo.Washington, Nov. 17, 1951 409 vs. Vanderbilt, Nov. 7, 1953 400 vs. Ohio, Oct. 3, 1987 Least Net Rushing Yards, Season 830 in 1999 1006 in 1967 1012 in 1964 Least Net Rushing Yards, Game -50 vs. Georgia, Oct. 23, 1999

AVERAGE YARDS PER ATTEMPT

Best Average Per Rushing Attempt, Season 4.94 in 1974 (632/3124) 4.86 in 1987 (481/2340)

AVERAGE YARDS PER GAME

Best Rushing Average Per Game, Season 284.0 in 1974 (11/3124) 269 1 in 1976 (11/2960) 241.9 in 1975 (11/2661)

RUSHING TOUCHDOWNS

Most Touchdowns Rushing, Season

- 29 in 1949
- 27 in 1950 26 in 2009
- Most Touchdowns Rushing, Game 9 vs. Tenn. Tech, Sept. 15, 1951

PASSING

PASS ATTEMPTS

Most Passes Attempted, Season 574 in 1998

Most Passes Attempted, Game

PASS COMPLETIONS Most Passes Completed, Season

Most Passes Completed, Game

47 vs. Vanderbilt, Nov. 14, 1998
47 vs. Arkansas, Oct. 3, 1998
42 vs. LSU, Nov. 1, 1997

41 vs. Georgia, Oct. 25, 1997

INTERCEPTIONS THROWN

Most Interceptions Thrown, Season

Most Interceptions Thrown, Game vs. West Virginia, Nov. 1, 1969

6 vs. LSU, Oct. 16, 1965

Most Yards Passing, Game 585 vs. Vanderbilt, Nov. 14, 1998

571 vs. Louisville, Sept. 5, 1998

528 vs. Georgia, Oct. 21, 2000

499 vs. Arkansas, Oct. 3, 1998

NET PASSING YARDS

Most Yards Passing, Season 4534 in 1998

6 vs. Rutgers, Sept. 8, 1990

414 in 1998

374 in 1997

331 in 2007 322 in 2000

304 in 1999

33 in 1967

28 in 1982

25 in 1980

6

4019 in 1997

3743 in 2007

3689 in 2000

3597 in 2006

67 vs. Arkansas, Oct. 3, 1998

67 vs. LSU, Nov. 1, 1997 63 vs. Louisville, Sept. 4, 1999 62 vs. Tennessee, Nov. 24, 2007 (4 OT)

vs. Mississippi State, Sept. 6, 1997

- 564 in 2000
- 562 in 1997 528 in 2007 468 in 1999

62



FOOTBALL

BISHOP'S THEFT GIVES UK VICTORY

Darryl Bishop of Louisville, whose final season was 1973, remains the UK leader in career interceptions with 14 . . . One of his most notable interceptions took place on Nov. 6, 1971, at Dudley Field in Nashville ... With UK and Vanderbilt knotted at 7-7 and less than 50 seconds to play, Kentucky elected to punt facing a 4th-and-8 situation from its own 44 . . . Walter Overton made a fair catch at the Commodore 30, giving Vandy a first down ... After QB Steve Burger lost four yards on the first play, the Commodores elected not to use a timeout . . . Then as time expired, Burger lofted a pass toward receiver Gary Chesley . . . The ball never got to Chesley as Bishop picked off the aerial and raced 43 yards for the winning score, giving UK a 14-7 victory on the game's final play.



DARRYL BISHOP

Least Yards Passing, Season

- 556 in 1975 576 in 1974
- 712 in 1952
- Least Yards Passing, Game -3 vs. Tennessee, Nov. 19, 1949

COMPLETION PERCENTAGE

| Best Co | ompletion Percentage, Season | |
|---------|------------------------------|--|
| .721 | in 1998 (414/574) | |
| .665 | in 1997 (374/562) | |
| .651 | in 2010 (298/458) | |
| | | |

PASSING AVERAGE PER GAME

Best Passing Average Per Game, Season 412.2 in 1998 (11/4534) 365.4 in 1997 (11/4019) 335.2 in 2000 (11/3689) 299.0 in 1999 (11/3289)

TOUCHDOWNS PASSES THROWN

- Most Touchdown Passes Thrown, Season 40 in 2007 39 in 1998 37 in 1997 31 in 2006
- Most Touchdown Passes Thrown, Game 8 vs. North Dakota, Nov. 18, 1950

SCORING

POINTS SCORED

Most Points Scored, Season 475 in 2007

- 417 in 1998
- 406 in 2010
- 385 in 2002
- 380 in 1950 Most Points Scored, Game
- 83 vs. North Dakota, Nov. 18, 1950 77 vs. Texas-El Paso, Sept. 7, 2002 72 vs. Tenn.Tech, Sept. 15, 1951
- vs. So.Miss., Sept. 17, 1949 vs. Xavier, Oct. 5, 1946 71 70
- Most Points Scored, Half
- 56 vs. North Dakota, Nov. 18, 1950 42 vs. Western Kentucky, Sept. 11, 2010
- vs. Kent State, Sept. 8, 2007 42
- 42 vs. Texas-El Paso, Sept. 7, 2002 Most Points Scored, Quarter 35 vs. North Dakota, Nov. 18, 1950
- vs. Vanderbilt, Nov. 14, 1998 31
- Most Points Scored, 1st Quarter
 - vs. Vanderbilt, Nov. 12, 2005 vs. Vanderbilt, Nov. 16, 2002 21 21

 - vs. Northeast Louisiana, Oct. 18, 1997 21
 - 21 vs. Louisville, Aug. 30, 1997
- 21 21 vs. Marshall, Oct. 8, 1960 vs. North Dakota, Nov. 18, 1950
- Most Points Scored, 2nd Quarter
- 35 vs. North Dakota, Nov. 18, 1950
- 28 vs. Western Kentucky, Sept. 11, 2010 28 vs. Georgia, Oct. 23, 1965 Most Points Scored, 3rd Quarter

- vs. Vanderbilt, Nov. 14, 1998 31
- 28 vs. Florida, Sept. 28, 2002
- vs. Texas-El Paso, Sept. 7, 2002 vs. Indiana, Sept. 20, 1997 28 28
- 28 vs. Cincinnati, Oct. 14, 1950
- Most Points Scored, 4th Quarter
 - 28 vs. Connecticut, Sept. 11, 1999
 21 vs. Arkansas, Sept. 22, 2007
 21 vs. Kent State, Sept. 8, 2007

 - vs. Vanderbilt, Nov. 11, 2006 21
 - vs. Miss. State, Oct. 25, 2003
 - 21 21
 - vs. Kent, Sept. 4, 1993 vs. Miss. State, Oct. 6, 1973 21

POINTS PER GAME

- Best Points Per Game Average, Season 37.9 in 1998 (11/417)
- 36.5 in 2007 (13/475)
- 34.5 in 1950 (11/380)
- 32.1 in 2002 (12/385) 31.6 in 1997 (11/348)

PUNTS

PUNTS

- Most Punts, Season 94 in 1996
 - 90 in 1970

84 in 1969

- Most Punts, Game
 - 13 vs, Florida, Sept. 28, 1996 13 vs. LSU. Oct. 19, 1985
 - vs. Kansas State, Sept. 19, 1970 13
 - 13 vs. LSU, Oct. 17, 1959

PUNTING YARDS

- Most Punting Yards, Season 3597 in 1996
- 3471 in 1970
- 3459 in 2012
- Most Punting Yards, Game 539 vs. Florida, Sept. 28, 1996
 - 537 vs. Kansas State, Sept. 19, 1970
- 490 vs. Missouri, Sept. 21, 1968

PUNTING AVERAGE

Best Average Yards Per Punt, Season

145

- 44.6 in 1984 (60/2677)
- 44.4 in 2001 (58/2575) 44.3 in 2002 (71/3143)

NET PUNTING

- Best Net Average Yards Per Punt, Season 41.32 in 2011 (80/3306)
- 40.44 in 2012 (61/2467
- 40.10 in 2002 (71/2847)
- Most Punts Returned, Season
 - 49 in 1950
 - 49 in 1947
- Most Punts Returned, Game 10 vs. Tennessee, Nov. 20, 1976

PUNT RETURNS

KICKOFF RETURNS

PUNT RETURN YARDAGE

- Most Punt Return Yards, Season 625 in 2002
- 478 in 1949
- 456 in 1947
- Most Punt Return Yards, Game 195 vs. Vanderbilt, Nov. 7, 1981

148 vs. Florida State, Nov. 4, 1961

148 vs. Texas State, Sept. 9, 2006

Best Average Yards Per Punt Return, Season

AVERAGE PER PUNT RETURN

20.4 in 2006 (18/368)

17.2 in 2005 (23/395)

15.6 in 2002 (40/625)

62 in 2000

59 in 2010

1394 in 2007

1343 in 2010

1263 in 1994

203

11

Most Kickoffs Returned, Season 63 in 2007

Most Kickoffs Returned, Game

vs. Florida, Sept. 10, 1994

9 vs. Florida, Sept. 23, 2000 9 vs. Georgia, Nov. 6, 2004 9 vs. Florida, Sept. 24, 2012

KICKOFF RETURN YARDAGE Most Kickoff Return Yards, Season

Most Kickoff Return Yards, Game 287 vs. Idaho State, Sept. 10, 2005

254 vs. Louisville, Sept. 19, 2009

202 vs. Florida, Sept. 10, 1994

26.40 in 2005 (42/1109) 26.39 in 2008 (44/1161)

25.6 in 1983 (24/615)

28 in 1949

27 in 1950

22 in 1970

in 1951

21

6 5

5

719 in 1949

387 in 1950

338 in 1948

25.5 in 1986 (9/230)

Most Interceptions Made, Season

Most Interceptions Made, Game

vs. Florida, Sept, 11, 1993 vs. Xavier, Sept. 25, 1948 vs. Virginia Tech, Oct. 30, 1971

5 vs. North Dakota, Nov. 18, 1950

INTERCEPTION RETURN YARDAGE

Most Interception Return Yards, Season

Most Interception Return Yards, Game

vs. Memphis State, Nov. 13, 1954

240 vs. Ole Miss, Oct. 1, 1949 (NCAA Record) 160 vs. Cincinnati, Sept. 27, 1986

AVERAGE PER INTERCEPTION RETURN

Best Average Yards Per Int. Return, Season

vs. Florida, Sept. 28, 2002

AVERAGE PER KICKOFF RETURN Best Average Yards Per Kickoff Return, Season

INTERCEPTIONS





KENTUCKY'S SEC STATISTICAL CHAMPIONS

| | IING | | | | | SCOR | |
|-------|---|----------------------|-------------------|-----------------------|-----------------|---------------------|----------------------------------|
| 1073 | Player Sonny Collins | G 11 | Att 224 | Yards | PGAvg. 110.3 | Year | Gan |
| 1973 | Sonny Collins Sonny Collins | 9 | 177 | 1213 970 | 10.3 | 1949 1950 | 11 11 |
| | Moe Williams | 11 | 294 | 1600 | 145.5 | 1998 | 11 |
| 2002 | Artose Pinner | 12 | 283 | 1414 | 117.8 | SCOR | ING |
| PASS | ING YARDAGE | AND | EFFIC | ENCY(*L | ED LEAGUE) | Year | Gan |
| Year | Player | Att | Comp | Yards E * 1081 | ff.Rating | 1949 | 11 |
| | Babe Parilli Babe Parilli | 150 203 | 81 114 | * 1081 * 1627 | _ | 1977 | 11 |
| | Babe Parilli | 203 | 136 | * 1643 | - | PASSI | NG (|
| | Bob Hardy | 108 | 57 | * 887 | _ | Year | Gan |
| 1964 | Rick Norton | 202 | 106 | * 1514 | | 1950 1960 | 11 10 |
| 1997 | Tim Couch | 547 | 363 | * 3884 * 4275 * | 141.4 153.3 | 1964 | 10 |
| 1990 | Tim Couch Dusty Bonner Jared Lorenzen Andre' Woodson Andre' Woodson | 465 | 303 | * 3266 * | 133.3 | 1997 | 11 |
| 2000 | Jared Lorenzen | 559 | 321 | * 3687 | 116.5 | 1998 | 11 |
| 2006 | Andre' Woodson | 419 | 264 | * 3515 | 154.5 | 1999 2000 | 11 11 |
| 2007 | Andre' Woodson | 518 | 327 | * 3709 | 144.5 | 2000 | 13 |
| PASS | RECEIVING | | | | | 2007 | 13 |
| Year | Player | Rec | Yards | Avg. | | ΤΟΤΑΙ | |
| 1958 | Calvin Bird Tom Hutchinson | 21 32 | 373 543 | 17.7 16.9 | | Year | Gan |
| 1998 | Craig Yeast | 85 | 1311 | 15.4 | | 1998 | 1 |
| 1999 | James Whalen | 90 | 1019 | 11.3 | | 2000 | 1 |
| 2010 | Randall Cobb | 84 | 1017 | 12.1 | | RUSH | ING |
| ΤΟΤΑ | L OFFENSE | | | | | Year | Gai |
| | Player | Rus | | Pass | Total | 1949 | 1 |
| | Babe Parilli Rick Norton | -19 | 54 05 | 1627 1514 | 1681 | 1977 | - |
| | Tim Couch | -1: | | 3884 | 1319 3759 | PASSI | |
| 1998 | Tim Couch | -12 | | 4275 | 4151 | Year 1981 | Gan 1 |
| 1999 | Dusty Bonner | -14 | 41 | 3266 | 3125 | 1901 | 1 |
| | Jared Lorenzen | | | 3687 | 3827 | TOTAL | |
| 2006 | Andre' Woodson | -1: | 37 | 3515 | 3378 | Year 1949 | Gan 1 |
| | RING | | | | | 1950 | 1 |
| | Player Bob Dovio | TD 11 | PAT | | Pts | 1977 | 1 |
| | Bob Davis Bob Davis | 9 | 0 0 | 0 0 | 66 54 | PUNT | RETL |
| | Wilbur Jamerson | | Õ | Õ | 60 | Year | Gan |
| | Al Bruno | 10 | 0 | 0 | 60 | 1989 | 1 |
| 1965 | Rodger Bird | 13 11 | 0 4 | 0 1 | 78 | 1999 | 1 ⁻ 12 |
| 1967 | Dicky Lyons Sr. Dicky Lyons Sr. | | 4 | 0 | 73 66 | 2002 2005 | 1. |
| 1973 | Sonny Collins | 13 | 1 | ŏ | 80 | 2005 | 1: |
| 1995 | Moe Williams | 17 | 0 | 0 | 102 | KICKO | |
| PUN | TING | | | | | Year | Gam |
| | | unts | Yards | | | 1994 | 1 |
| | Paul Calhoun | 69 50 | 2981 | 43.2 | | 2008 | 1; |
| | Glenn Pakulak Glenn Pakulak | 56 66 | 2492 3008 | 44.5 45.6 | | PENA | LTY) |
| 2008 | Tim Masthay | 53 | 2397 | 45.2 | | Year | Gan |
| | T RETURNS | | | | | 1991 | 1 |
| | Player | No. | Yard | ls Avg. | TD | 1993 1995 | 1 ⁻ 1 ⁻ |
| | Chris Tolbert | 16 | 21 | | 1 | 2009 | 1: |
| | Kendrick Shankli | | 21 | | 1 | FIRST | |
| | Derek Abney Rafael Little | 36 21 | 54 35 | | 4 0 | Year | Gan |
| | | 21 | J | 10.9 | 0 | 1997 | 1 |
| KICK | OFF RETURNS | la V | | A | TD | 1998 | 1 |
| | Player I Craig Yeast | lo. Y a 14 | ards 410 | Avg. 29.3 | TD 1 | 2007 | 1; |
| 2002 | Derek Abney | 30 | 804 | 26.8 | 2 | TIME | OF P |
| 2003 | Derek Abney | 32 | 772 | 24.1 | 0 | Year 1998 | |
| ALL-F | PURPOSE YARD | AGE | | | | | |
| Year | Player | Plays | Yards | | J. | NET P | |
| | | 317 | 1826 | | | Year 1999 | Pu 4 |
| | Derek Abney Rafael Little | 123 267 | 1821 1982 | | | 2002 | 7 |
| | | 198 | 2396 | | | TUDN | OVE |
| | | | | | | TURN Year | Gan |
| TACK | | | Annt | Tetal | DCA | 2006 | 13 |
| 1 ear | Player Prima Wes. Woodyard | ary 1 78 | Asst 61 | Total 139 | PGAvg. 10.7 | FEWE | |
| 2010 | Danny Trevathar | 85 | 59 | 139 | 11.1 | Year | Gan |
| | Danny Trevathar | | 76 | 143 | 11.9 | 2008 | 13 |
| | | | | | | кіско | DEE C |
| | L PASSES DEFE Player Pl | nded BU | Int. | Total | PGAvg. | Year | |
| | Trevard Lindley | 11 | 4 | 15 | 1.15 | 2008 | 61 |
| | | | | | | | |

| SCOR | | ENSE | | | |
|---------------------|------------------|---------------------|-------------------|--------------------|---------------------|
| Year | Games | | PGAvg. | | |
| 1949 1950 | 11 11 | 304 380 | 27.6 34.5 | | |
| 1998 | 11 | 417 | 37.9 | | |
| SCOR | ING DEF | ENSE | | | |
| Year | Games | | PGAvg. | | |
| 1949 1977 | 11 11 | 53 111 | 4.8 10.1 | | |
| | | | 10.1 | | |
| Year | ING OFF Games | Att | Comp | Yards | PGAvg. |
| 1950 | 11 | 230 | 125 | 1714 | 155.8 |
| 1960 1964 | 10 10 | 220 230 | 114 114 | 1633 1609 | 163.3 160.9 |
| 1997 | 11 | 562 | 374 | 4019 | 365.4 |
| 1998 | 11 | 574 | 414 | 4534 3289 | 412.2 299.0 |
| 1999 2000 | 11 11 | 468 564 | 304 322 | 3689 | 299.0 335.4 |
| 2006 | 13 | 436 | 273 | 3597 | 276.7 |
| 2007 | 13 | 528 | 331 | 3743 | 287.9 |
| | L OFFENS | | Varde | PCAve | |
| Year 1998 | Games 11 | Att 911 | Yards 5876 | PGAvg. 534.2 | |
| 2000 | 11 | 869 | 4900 | 445.5 | |
| | IING DEF | | | | |
| Year 1949 | Games | Atts 455 | Yards 788 | PGAvg. 71.6 | |
| 1949 | 11 | 493 | 1322 | 120.2 | |
| | ING DEF | | | | |
| Year | Games | Att | Comp | Yards | PGAvg. |
| 1981 | 11 | 236 | 123 | 1405 | 127.7 |
| | L DEFENS | | Vanda | DCA | |
| Year 1949 | Games 11 | Att 661 | Yards 1692 | PGAvg 153.8 | • |
| 1950 | 11 | 674 | 1895 | 172.2 | |
| 1977 | 11 | 728 | 2590 | 235.5 | |
| | RETURN | IS No. | Verde | тр | |
| Year 1989 | Games | No. 33 | Yards 398 | TD 1 | Avg. 12.1 |
| 1999 | 11 | 18 | 248 | 1 | 13.8 |
| 2002 2005 | 12 11 | 40 23 | 625 395 | 4 0 | 15.6 17.2 |
| 2005 | 13 | 18 | 368 | 1 | 20.4 |
| кіск | OFF RETU | IRNS | | | |
| Year | Games | No. | Yards | TD | Avg. |
| 1994 2008 | 11 13 | 54 44 | 1263 1161 | 1 2 | 23.4 26.4 |
| | | | 1101 | 2 | 20.4 |
| Year | Games | Pen. | Yards | Yds/Gm | 1 |
| 1991 | 11 | 38 | 342 | 31.09 | |
| 1993 1995 | 11 11 | 38 64 | 320 508 | 29.09 46.18 | |
| 2009 | 13 | 58 | 502 | 38.62 | |
| | | | | | |
| Year 1997 | | First Do 281 | |)/Gm 5.5 | |
| 1997 | 11 | 281 | 2 | 6.5 | |
| 2007 | 13 | 335 | 2 | 5.8 | |
| | OF POSS | | | | |
| Year 1998 | | | oer Game 32:56 | • | |
| | | | 02.00 | | |
| NET F Year | PUNTING Punts | Net Yo | ds. Av | /g. | |
| 1999 | 49 | 1956 | 39 | .9 | |
| 2002 | 71 | 2847 | 40 | .1 | |
| TURN Year | Games | | d Lost | Margin | PGAvg. |
| 2006 | 13 | 32 | 17 | +15 | +1.15 |
| | ST SACK | | | | |
| Year | Games | No. | Yards | PGAvg. | |
| 2008 | 13 | 13 | 88 | 1.0 | |
| KICK | OFF COV | | Ret. Yd | s. TB | Not Ava |
| 2008 | Kickoffs 61 | Yds. 4078 | 730 | s. 1B 23 | Net Avg. 47.3 |
| | | | | | |

BLOCKED KICKS (SINCE 1997)


| Most To 9 8 | otal Blocked Kicks, Season |
|---|--|
| Q | in 2004 |
| | in 2002 |
| 6 Most To | in 2005 otal Blocked Kicks, Game |
| 3 | vs. Florida, Sept. 28, 2002 |
| | locked PATs, Season |
| 2 | in 2012 |
| 2 2 | in 2009 in 2008 |
| 2 | in 2006 |
| 2 | in 2004 |
| 2 | in 2002 |
| Most BI | locked PATs, Game |
| 2 2 | vs. Florida, Sept. 27, 2006 vs. Florida, Sept. 28, 2002 |
| | locked Field Goals, Season |
| 6 | in 2004 |
| 3 | in 2005 |
| 3 | in 1997 |
| MOST BI | ocked Field Goals, Game vs. Ole Miss, Oct. 22, 2005 |
| ∠ Most Bl | ocked Punts, Season |
| 4 | in 2002 |
| 2 | in 2005 |
| 2 | in 2003 |
| | ocked Punts, Game several times |
| I | several unles |
| | |
| | FUMBLES |
| Most Fu | umbles, Season |
| 56 | in 1952 |
| 47 | in 1979 |
| 44 Moot Eu | in 1973 umbles, Game |
| 11 11 | vs. Mississippi State, Oct. 18, 1952 |
| 9 | vs. Central Michigan, Sept. 3, 1988 |
| 9 | vs. Florida, Dec. 6, 1952 |
| 29 | in 1952 |
| 27 24 24 | in 1953 umbles Lost, Game |
| 27 24 24 Most Fu 6 | in 1973 in 1953 umbles Lost, Game vs. Georgia, Oct. 28, 1961 |
| 27 24 24 Most Fu 6 6 | in 1973 in 1953 umbles Lost, Game vs. Georgia, Oct. 28, 1961 |
| 27 24 24 Most Fu 6 | in 1973 in 1953 umbles Lost, Game |
| 27 24 24 Most Fu 6 6 | in 1973 in 1953 Jmbles Lost, Game vs. Georgia, Oct. 28, 1961 vs. Memphis St., Nov. 14, 1953 vs. Mississippi State, Oct. 18, 1952 |
| 27 24 24 Most Fu 6 6 | in 1973 in 1953 umbles Lost, Game vs. Georgia, Oct. 28, 1961 |
| 27 24 24 Most Fu 6 6 6 | in 1973 in 1953 J umbles Lost, Game vs. Georgia, Oct. 28, 1961 vs. Memphis St., Nov. 14, 1953 vs. Mississippi State, Oct. 18, 1952 PENALTIES |
| 27 24 24 Most Fu 6 6 6 | in 1973 in 1953 umbles Lost, Game vs. Georgia, Oct. 28, 1961 vs. Memphis St., Nov. 14, 1953 vs. Mississippi State, Oct. 18, 1952 PENALTIES enalties, Season |
| 27 24 24 Most Fu 6 6 6 | in 1973 in 1953 J umbles Lost, Game vs. Georgia, Oct. 28, 1961 vs. Memphis St., Nov. 14, 1953 vs. Mississippi State, Oct. 18, 1952 PENALTIES |
| 27 24 24 Most Fu 6 6 6 6 8 8 8 8 8 8 8 8 8 8 8 8 8 8 8 | in 1973 in 1953 Jumbles Lost, Game vs. Georgia, Oct. 28, 1961 vs. Memphis St., Nov. 14, 1953 vs. Mississippi State, Oct. 18, 1952 PENALTIES enalties, Season in 1998 in 2002 in 1999 |
| 27 24 24 Most Fu 6 6 6 6 8 Most Pe 107 106 101 Most Pe | in 1973 in 1953 umbles Lost, Game vs. Georgia, Oct. 28, 1961 vs. Memphis St., Nov. 14, 1953 vs. Mississippi State, Oct. 18, 1952 PENALTIES enalties, Season in 1998 in 2002 in 1999 enalties, Game |
| 27 24 24 Most Fu 6 6 6 6 Most Pe 107 107 101 101 Most Pe 18 | in 1973 in 1953 umbles Lost, Game vs. Georgia, Oct. 28, 1961 vs. Memphis St., Nov. 14, 1953 vs. Mississippi State, Oct. 18, 1952 PENALTIES enalties, Season in 1998 in 2002 in 1999 enalties, Game vs. Arkansas, Oct. 3, 1998 |
| 27 24 24 Most Fu 6 6 6 6 8 107 106 107 106 101 Most Pe 18 18 | in 1973 in 1953 Jumbles Lost, Game vs. Georgia, Oct. 28, 1961 vs. Memphis St., Nov. 14, 1953 vs. Mississippi State, Oct. 18, 1952 PENALTIES enalties, Season in 1998 in 2002 in 1999 enalties, Game vs. Arkansas, Oct. 3, 1998 vs. Georgia Tech, Oct. 6, 1951 |
| 27 24 24 Most Fu 6 6 6 6 6 8 107 106 101 Most Pe 18 18 18 | in 1973 in 1953 Jumbles Lost, Game vs. Georgia, Oct. 28, 1961 vs. Memphis St., Nov. 14, 1953 vs. Mississippi State, Oct. 18, 1952 PENALTIES enalties, Season in 1998 in 2002 in 1999 enalties, Game vs. Arkansas, Oct. 3, 1998 vs. Georgia Tech, Oct. 6, 1951 vs. LSU, Oct. 16, 1999 |
| 27 24 24 Most Fu 6 6 6 6 6 8 107 106 101 Most Pe 18 18 18 | in 1973 in 1953 jmbles Lost, Game vs. Georgia, Oct. 28, 1961 vs. Memphis St., Nov. 14, 1953 vs. Mississippi State, Oct. 18, 1952 PENALTIES enalties, Season in 1999 enalties, Game vs. Arkansas, Oct. 3, 1998 vs. Georgia Tech, Oct. 6, 1951 vs. LSU, Oct. 16, 1999 enalties, Season in 1972 |
| 27 24 24 Most Fu 6 6 6 6 6 8 107 106 107 106 101 Most Pe 18 18 18 16 Least P 38 | in 1973 in 1953 Jumbles Lost, Game vs. Georgia, Oct. 28, 1961 vs. Memphis St., Nov. 14, 1953 vs. Mississippi State, Oct. 18, 1952 PENALTIES Penalties, Season in 1998 in 1999 enalties, Game vs. Arkansas, Oct. 3, 1998 vs. Georgia Tech, Oct. 6, 1951 vs. LSU, Oct. 16, 1999 enalties, Season in 1972 in 1997, 1991 and 1966 |
| 27 24 24 Most Fi 6 6 6 6 107 106 107 106 101 Most Pe 18 18 18 16 Least P 37 | in 1973 in 1953 Jumbles Lost, Game vs. Georgia, Oct. 28, 1961 vs. Memphis St., Nov. 14, 1953 vs. Mississippi State, Oct. 18, 1952 PENALTIES enalties, Season in 1998 in 2002 in 1999 enalties, Game vs. Arkansas, Oct. 3, 1998 vs. Georgia Tech, Oct. 6, 1951 vs. LSU, Oct. 16, 1999 enalties, Season in 1972 in 1993, 1991 and 1966 |
| 27 24 24 Most Fu 6 6 6 6 107 106 107 106 107 106 107 106 107 106 107 106 107 106 107 106 107 106 107 106 107 106 107 108 108 107 108 107 108 108 107 108 108 108 108 108 108 108 108 108 108 | in 1973 in 1953 jmbles Lost, Game vs. Georgia, Oct. 28, 1961 vs. Memphis St., Nov. 14, 1953 vs. Mississippi State, Oct. 18, 1952 PENALTIES enalties, Season in 1998 in 2002 in 1999 enalties, Game vs. Arkansas, Oct. 3, 1998 vs. Georgia Tech, Oct. 6, 1951 vs. LSU, Oct. 16, 1999 enalties, Season in 1972 in 1993, 1991 and 1966 in 1967 and 1963 |
| 27 24 44 Most Ft 6 6 6 6 6 7 107 107 106 101 108 107 106 101 108 Ft 8 40 9 PENA | in 1973 in 1953 umbles Lost, Game vs. Georgia, Oct. 28, 1961 vs. Memphis St., Nov. 14, 1953 vs. Mississippi State, Oct. 18, 1952 PENALTIES enalties, Season in 1998 enalties, Game vs. Arkansas, Oct. 3, 1998 vs. Georgia Tech, Oct. 6, 1951 vs. LSU, Oct. 16, 1999 enalties, Season in 1972 in 1993, 1991 and 1966 in 1967 and 1963 |
| 27 24 44 Most Ft 6 6 6 6 6 7 107 107 106 101 108 107 106 101 108 Ft 8 40 9 PENA | in 1973 in 1953 Jumbles Lost, Game vs. Georgia, Oct. 28, 1961 vs. Memphis St., Nov. 14, 1953 vs. Mississippi State, Oct. 18, 1952 PENALTIES PENALTIES enalties, Season in 1998 in 2002 in 1999 enalties, Game vs. Arkansas, Oct. 3, 1998 vs. Georgia Tech, Oct. 6, 1951 vs. LSU, Oct. 16, 1999 enalties, Season in 1972 in 1993, 1991 and 1966 in 1967 and 1963 ILTY YARDS ards Penalized, Season |
| 27 24 44 Most Fi 6 6 6 6 6 107 107 106 101 107 106 101 108 18 18 18 18 18 18 18 18 40 PENA IS | in 1973 in 1953 umbles Lost, Game vs. Georgia, Oct. 28, 1961 vs. Memphis St., Nov. 14, 1953 vs. Mississippi State, Oct. 18, 1952 PENALTIES enalties, Season in 1998 enalties, Game vs. Arkansas, Oct. 3, 1998 vs. Georgia Tech, Oct. 6, 1951 vs. LSU, Oct. 16, 1999 enalties, Season in 1972 in 1993, 1991 and 1966 in 1967 and 1963 LTY YARDS ards Penalized, Season in 2002 in 1909 |
| 27 24 44 Most Ft 6 6 6 6 6 7 107 107 107 107 107 107 107 107 107 1 | in 1973 in 1953 jmbles Lost, Game vs. Georgia, Oct. 28, 1961 vs. Memphis St., Nov. 14, 1953 vs. Mississippi State, Oct. 18, 1952 PENALTIES enalties, Season in 1998 in 2002 in 1999 enalties, Game vs. Arkansas, Oct. 3, 1998 vs. Georgia Tech, Oct. 6, 1951 vs. LSU, Oct. 16, 1999 enalties, Season in 1972 in 1993, 1991 and 1966 in 1967 and 1963 LTY YARDS ards Penalized, Season in 2002 in 1999 in 1999 in 1997 |
| 27 24 44 Most Fu 6 6 6 6 0 107 107 106 101 101 101 101 101 101 101 101 101 | in 1973 in 1953 Jimbles Lost, Game vs. Georgia, Oct. 28, 1961 vs. Memphis St., Nov. 14, 1953 vs. Mississippi State, Oct. 18, 1952 PENALTIES enalties, Season in 1998 in 2002 in 1999 enalties, Game vs. Arkansas, Oct. 3, 1998 vs. Georgia Tech, Oct. 6, 1951 vs. LSU, Oct. 16, 1999 enalties, Season in 1972 in 1993, 1991 and 1966 in 1967 and 1963 LTY YARDS ards Penalized, Season in 2002 in 1997 in 2001 |
| 27 24 44 Most Fi 6 6 6 6 0 0 0 0 107 106 107 106 107 107 106 107 107 106 107 107 106 107 107 106 107 107 106 107 107 106 107 107 106 107 107 106 107 107 106 107 107 106 107 107 106 107 107 106 107 107 106 107 107 106 107 107 106 107 107 106 107 107 106 107 107 106 107 107 106 107 107 106 107 107 106 107 107 107 106 107 107 107 107 107 107 107 107 107 107 | in 1973 in 1953 umbles Lost, Game vs. Georgia, Oct. 28, 1961 vs. Memphis St., Nov. 14, 1953 vs. Mississippi State, Oct. 18, 1952 PENALTIES enalties, Season in 1998 in 2002 in 1999 enalties, Game vs. Arkansas, Oct. 3, 1998 vs. Georgia Tech, Oct. 6, 1951 vs. LSU, Oct. 16, 1999 enalties, Season in 1972 in 1993, 1991 and 1966 in 1967 and 1963 LTY YARDS ards Penalized, Season in 2002 in 1999 in 1999 in 1997 in 2001 ards Penalized, Game |
| 27 24 42 Most Ft 6 6 6 6 7 7 7 106 101 106 101 107 106 101 108 108 108 108 108 108 108 108 108 | in 1973 in 1953 jmbles Lost, Game vs. Georgia, Oct. 28, 1961 vs. Memphis St., Nov. 14, 1953 vs. Mississippi State, Oct. 18, 1952 PENALTIES enalties, Season in 1998 in 2002 in 1999 enalties, Game vs. Arkansas, Oct. 3, 1998 vs. Georgia Tech, Oct. 6, 1951 vs. LSU, Oct. 16, 1999 enalties, Season in 1972 in 1993, 1991 and 1966 in 1967 and 1963 ETY YARDS ards Penalized, Season in 2002 in 1999 in 1997 in 2001 ards Penalized, Game vs. Tulane. Nov. 1, 1980 |
| 27 24 42 Most Ft 6 6 6 6 7 7 7 106 101 106 101 107 106 101 108 108 108 108 108 108 108 108 108 | in 1973 in 1953 jmbles Lost, Game vs. Georgia, Oct. 28, 1961 vs. Memphis St., Nov. 14, 1953 vs. Mississippi State, Oct. 18, 1952 PENALTIES enalties, Season in 1998 in 2002 in 1999 enalties, Game vs. Arkansas, Oct. 3, 1998 vs. Georgia Tech, Oct. 6, 1951 vs. LSU, Oct. 16, 1999 enalties, Season in 1972 in 1993, 1991 and 1966 in 1967 and 1963 ETY YARDS ards Penalized, Season in 2002 in 1999 in 1997 in 2001 ards Penalized, Game vs. Tulane. Nov. 1, 1980 |
| 27 24 44 Most Fi 6 6 6 6 7 107 107 106 101 101 101 101 101 101 101 101 101 | in 1973 in 1953 Jumbles Lost, Game vs. Georgia, Oct. 28, 1961 vs. Memphis St., Nov. 14, 1953 vs. Mississippi State, Oct. 18, 1952 PENALTIES Penalties, Season in 1998 enalties, Game vs. Arkansas, Oct. 3, 1998 vs. Georgia Tech, Oct. 6, 1951 vs. LSU, Oct. 16, 1999 enalties, Season in 1972 in 1993, 1991 and 1966 in 1967 and 1963 LTY YARDS ards Penalized, Season in 2002 in 1999 in 1997 in 2001 ards Penalized, Game vs. Arkansas, Oct. 3, 1988 vs. Arkansas, Oct. 3, 1988 vs. Arkansas, Oct. 3, 1998 vs. Arkansas, Oct. 3, 1998 vs. Miami (Fla.), Oct. 30, 1959 |
| 27 24 42 Most Ft 6 6 6 6 7 7 7 106 101 106 101 107 106 101 108 108 108 108 108 108 108 108 108 | in 1973 in 1953 jmbles Lost, Game vs. Georgia, Oct. 28, 1961 vs. Memphis St., Nov. 14, 1953 vs. Mississippi State, Oct. 18, 1952 PENALTIES PENALTIES enalties, Season in 1998 in 2002 in 1999 enalties, Game vs. Arkansas, Oct. 3, 1998 vs. Georgia Tech, Oct. 6, 1951 vs. LSU, Oct. 16, 1999 enalties, Season in 1972 in 1993, 1991 and 1966 in 1967 and 1963 ETY YARDS ards Penalized, Season in 2002 in 1999 in 1997 in 2001 ards Penalized, Game vs. Tulane, Nov. 1, 1980 vs. Arkansas, Oct. 3, 1998 vs. Miami (Fla.), Oct. 30, 1959 ards Penalized, Season in 1992 |
| 27 24 44 Most Fi 6 6 6 6 6 101 107 106 101 107 106 101 101 Most Pe 8 8 8 7 7 38 8 0 0 9 PENAA Most Y: 8 36 8 37 38 40 PENA 9 107 107 106 101 107 107 106 101 107 107 106 101 107 107 106 101 107 107 106 101 107 106 107 107 106 107 107 106 107 107 106 107 107 106 107 107 107 107 107 107 107 107 107 107 | in 1973 in 1953 umbles Lost, Game vs. Georgia, Oct. 28, 1961 vs. Memphis St., Nov. 14, 1953 vs. Mississippi State, Oct. 18, 1952 PENALTIES enalties, Season in 1998 enalties, Game vs. Arkansas, Oct. 3, 1998 vs. Georgia Tech, Oct. 6, 1951 vs. LSU, Oct. 16, 1999 enalties, Season in 1972 in 1993, 1991 and 1966 in 1967 and 1963 LTY YARDS ards Penalized, Season in 2001 in 2001 ards Penalized, Game vs. Tulane, Nov. 1, 1980 vs. Arkansas, Oct. 3, 1998 vs. Miami (Fla.), Oct. 30, 1959 ards Penalized, Season |



FOOTBALL

CAREER LEADERS

| | CAREER TOTAL OFFENSE LEADERS | | | | | | | | |
|-----|------------------------------|---------|------|--------|-------|--------|--|--|--|
| No. | Player | Years | Rush | Pass | Plays | Yards | | | |
| 1. | Jared Lorenzen | 2000-03 | 283 | 10,354 | 1793 | 10,637 | | | |
| 2. | Andre' Woodson | 2004-07 | -490 | 9360 | 1510 | 8870 | | | |
| 3. | Tim Couch | 1996-98 | -275 | 8435 | 1338 | 8160 | | | |
| 4. | Mike Hartline | 2007-10 | -20 | 5680 | 930 | 5660 | | | |
| 5. | Bill Ransdell | 1983-86 | -108 | 5564 | 996 | 5456 | | | |
| 6. | Pookie Jones | 1991-93 | 854 | 3459 | 871 | 4313 | | | |
| 7. | Rick Norton | 1963-65 | -375 | 4514 | 812 | 4139 | | | |
| 8. | Babe Parilli | 1949-51 | -248 | 4351 | 684 | 4103 | | | |
| 9. | Randy Jenkins | 1979-83 | -306 | 4148 | 870 | 3842 | | | |
| 10. | Sonny Collins | 1972-75 | 3835 | 0 | 777 | 3835 | | | |





Jared Lorenzen (left) is Kentucky's all-time leader in passing and total offense, while Sonny Collins is UK's all-time rushing leader with 3,835 yards.

| | CAREER RUSHING LEADERS | | | | | | | | | |
|-----|------------------------|-----------|-----|-------|-----|----|--|--|--|--|
| No. | Player | Years | Att | Yards | Avg | TD | | | | |
| 1. | Sonny Collins | 1972-75 | 777 | 3,835 | 4.9 | 26 | | | | |
| 2. | Moe Williams | 1993-95 | 618 | 3,333 | 5.4 | 26 | | | | |
| 3. | Rafael Little | 2004-07 | 580 | 2,996 | 5.2 | 16 | | | | |
| 4. | Mark Higgs | 1984-87 | 532 | 2,892 | 5.4 | 25 | | | | |
| 5. | George Adams | 1981-84 | 638 | 2,648 | 4.2 | 25 | | | | |
| 6. | Derrick Locke | 2007-10 | 518 | 2,618 | 5.1 | 22 | | | | |
| 7. | Artose Pinner | 1999-2002 | 438 | 2,105 | 4.8 | 17 | | | | |
| 8. | Marc Logan | 1983-86 | 389 | 1,769 | 4.5 | 11 | | | | |
| 9. | Derrick Ramsey | 1975-77 | 446 | 1,764 | 3.9 | 25 | | | | |
| 10. | Anthony White | 1996-99 | 364 | 1,758 | 4.8 | 11 | | | | |
| 11. | Rodger Bird | 1963-65 | 397 | 1,699 | 4.2 | 21 | | | | |
| 12. | Derek Homer | 1997-2000 | 353 | 1,689 | 4.8 | 11 | | | | |

| ANN | UAL TOTAL | OFF | ENSE | LEA | DERS |
|--------------|----------------------------------|-------------|--------------|------------|--------------|
| Yr | Player | Rush | Pass | Plays | Yds |
| 2014 | Patrck Towles | 303 | 2718 | 538 | 3021 |
| 2013 | Jalen Whitlow | 457 | 1033 | 266 | 1490 |
| 2012 | Jalen Whitlow | 206 | 801 | 229 | 1007 |
| 2011 2010 | Morgan Newton | 272 -35 | 793 | 252 | 1065 3143 |
| 2010 | Mike Hartline Derrick Locke | -35 907 | 3178 41 | 437 196 | 948 |
| 2009 | Mike Hartline | -9 | 1666 | 335 | 1657 |
| 2007 | Andre' Woodson | -193 | 3708 | 587 | 3516 |
| 2006 | Andre' Woodson | -137 | 3515 | 489 | 3378 |
| 2005 | Andre' Woodson | -133 | 1644 | 310 | 1511 |
| 2004 | Shane Boyd | 297 | 1328 | 365 | 1625 |
| 2003 | Jared Lorenzen | 75 -51 | 2221 | 425 | 2296 |
| 2002 2001 | Jared Lorenzen Jared Lorenzen | -51 119 | 2267 2179 | 367 346 | 2251 2298 |
| 2001 | Jared Lorenzen | 140 | 3687 | 635 | 3827 |
| 1999 | Dusty Bonner | -141 | 3266 | 576 | 3125 |
| 1998 | Tim Couch | -124 | 4275 | 617 | 4151 |
| 1997 | Tim Couch | -125 | 3884 | 613 | 3759 |
| 1996 | Billy Jack Haskins | 23 | 967 | 259 | 990 |
| 1995 1994 | Moe Williams Antonio O'Ferral | 1600 167 | 0 642 | 294 162 | 1600 809 |
| 1994 1993 | Pookie Jones | 288 | 042 1071 | 293 | 1359 |
| 1992 | Pookie Jones | 295 | 1434 | 343 | 1729 |
| 1991 | Pookie Jones | 271 | 954 | 235 | 1225 |
| 1990 | Freddie Maggard | -23 | 1051 | 224 | 1028 |
| 1989 | Freddie Maggard | -69 | 1515 | 334 | 1446 |
| 1988 | Glenn Fohr | 9 | 1260 | 255 | 1269 |
| 1987 1986 | Mark Higgs Bill Ransdell | 1278 30 | 0 1610 | 193 347 | 1278 1640 |
| 1985 | Bill Ransdell | -24 | 1744 | 273 | 1720 |
| 1984 | Bill Ransdell | -60 | 1748 | 301 | 1688 |
| 1983 | Randy Jenkins | -85 | 1272 | 242 | 1187 |
| 1982 | Randy Jenkins | -93 | 933 | 234 | 840 |
| 1981 | Randy Jenkins | -177 | 1079 | 209 | 902 |
| 1980 | Larry McCrimmon | 0 | 1060 | 159 | 1060 |
| 1979 1978 | Shawn Donigan Larry McCrimmon | 847 -65 | 0 752 | 187 160 | 847 687 |
| 1970 | Derrick Ramsey | 618 | 892 | 315 | 1510 |
| 1976 | Derrick Ramsey | 771 | 659 | 290 | 1430 |
| 1975 | Sonny Collins | 1150 | 0 | 248 | 1150 |
| 1974 | Mike Fanuzzi | 909 | 438 | 262 | 1347 |
| 1973 | Sonny Collins | 1213 | 0 | 224 | 1213 |
| 1972 | Dinky McKay | 94 374 | 879 | 286 | 973 972 |
| 1971 1970 | Bernie Scruggs Bernie Scruggs | 115 | 554 1181 | 216 308 | 1246 |
| 1969 | Bernie Scruggs | 31 | 969 | 299 | 1000 |
| 1968 | Stan Forston | 78 | 643 | 177 | 721 |
| 1967 | Dave Bair | 85 | 634 | 210 | 719 |
| 1966 | Terry Beadles | 109 | 725 | 214 | 834 |
| 1965 | Rick Norton | -117 | 1823 | 271 | 1706 |
| 1964 1963 | Rick Norton Rick Norton | -195 -63 | 1514 1177 | 272 269 | 1319 1114 |
| 1963 | Jerry Woolum | -03 -133 | 1100 | 209 | 967 |
| 1961 | Jerry Woolum | -75 | 892 | 152 | 817 |
| 1960 | Jerry Woolum | 26 | 767 | 162 | 793 |
| 1959 | Charles Sturgeon | 417 | 0 | 101 | 417 |
| 1958 | Jerry Eisaman | 83 | 449 | 87 | 532 |
| 1957 1956 | Bobby Cravens | 669 | 12 | 142 | 681 |
| 1956 | Bobby Cravens Bob Hardy | 338 64 | 0 777 | 78 192 | 338 841 |
| 1955 | Bob Hardy | 122 | 887 | 192 | 1009 |
| 1953 | Ralph Paolone | 620 | 0 | 108 | 620 |
| 1952 | Allen Felch | 623 | 0 | 130 | 623 |
| 1951 | Babe Parilli | -161 | 1643 | 269 | 1482 |
| 1950 | Babe Parilli | 54 | 1627 | 234 | 1681 |
| 1949 1948 | Babe Parilli George Blanda | -141 -49 | 1081 967 | 181 136 | 940 918 |
| 1946 1947 | Don Phelps | -49 416 | 967 89 | 84 | 505 |
| 1946 | Phil Cutchin | 140 | 399 | 110 | 539 |
| | | | | | |

13. 14. 15. 16. 17. 18. 19. 20. 21. 22. 23. 24. 25. 26. 27. 28. 29. 30. 31. 32. 33.



FOOTBALL

ANNUAL RUSHING LEADERS

| Yr | Player | Att | Yards | Avg | TD |
|--------------|--------------------------------|------------|-------------|------------|---------|
| 2014 | S. "Boom" Williams | 74 | 486 | 6.6 | 5 |
| 2013 | Jojo Kemp | 100 | 482 | 4.8 | 3 |
| 2012 | Raymond Sanders | 125 | 669 | 5.4 | 5 |
| 2011 | CoShik Williams | 118 | 486 | 4.1 | 3 |
| 2010 | Derrick Locke | 166 | 887 | 5.3 | 10 |
| 2009 | Derrick Locke | 195 | 907 | 4.7 | 6 |
| 2008 | Tony Dixon | 132 | 430 | 3.3 | 7 |
| 2007 | Rafael Little | 190 | 1013 | 5.3 | 3 |
| 2006 | Rafael Little | 140 | 673 | 5.0 | 3 |
| 2005 2004 | Rafael Little Shane Boyd | 197 102 | 1045 297 | 5.3 2.9 | 9 5 |
| 2004 | Arliss Beach | 102 | 366 | 2.9 3.6 | 8 |
| 2003 | Artose Pinner | 283 | 1414 | 5.0 | 13 |
| 2002 | Artose Pinner | 100 | 441 | 4.4 | 4 |
| 2000 | Chad Scott | 130 | 611 | 4.7 | 4 |
| 1999 | Anthony White | 121 | 562 | 4.6 | 5 |
| 1998 | Derek Homer | 137 | 716 | 5.2 | 7 |
| 1997 | Anthony White | 129 | 723 | 5.6 | 4 |
| 1996 | Derick Logan | 190 | 700 | 3.7 | 5 |
| 1995 | Moe Williams | 294 | 1600 | 5.4 | 17 |
| 1994 | Moe Williams | 160 | 805 | 5.0 | 4 |
| 1993 | Moe Williams | 164 | 928 | 5.7 | 5 |
| 1992 | Terry Samuels | 98 77 | 380 | 3.9 | 4 |
| 1991 | Terry Samuels | 77 170 | 307 780 | 4.0 | 1 10 |
| 1990 1989 | Al Baker Alfred Rawls | 185 | 780 893 | 4.6 4.8 | 9 |
| 1988 | Alfred Rawls | 105 | 693 477 | 4.0 4.7 | 9 7 |
| 1987 | Mark Higgs | 193 | 1278 | 6.6 | 10 |
| 1986 | Ivy Joe Hunter | 103 | 621 | 6.0 | 6 |
| 1985 | Marc Logan | 175 | 715 | 4.1 | 3 |
| 1984 | George Adams | 253 | 1085 | 4.2 | 13 |
| 1983 | George Adams | 166 | 763 | 4.6 | 7 |
| 1982 | George Adams | 185 | 720 | 3.9 | 5 |
| 1981 | Lawrence Lee | 78 | 275 | 3.5 | 1 |
| 1980 | Randy Brooks | 166 | 578 | 3.5 | 3 |
| 1979 | Shawn Donigan | 187 | 847 | 4.5 | 4 |
| 1978 | Freddie Williams | 89 | 313 | 3.5 | 1 |
| 1977 | Derrick Ramsey | 159 | 618 | 3.9 | 13 |
| 1976 1975 | Derrick Ramsey | 187 248 | 771 1150 | 4.1 4.6 | 10 5 |
| 1975 | Sonny Collins Sonny Collins | 240 177 | 970 | 4.0 5.5 | 5 |
| 1973 | Sonny Collins | 224 | 1213 | 5.4 | 13 |
| 1972 | Sonny Collins | 128 | 502 | 3.9 | 3 |
| 1971 | Lee Clymer | 96 | 455 | 4.7 | 3 |
| 1970 | Lee Clymer | 118 | 441 | 3.7 | 0 |
| 1969 | Roger Gann | 180 | 646 | 3.6 | 3 |
| 1968 | Dicky Lyons | 134 | 392 | 2.9 | 8 |
| 1967 | Dicky Lyons | 138 | 473 | 3.4 | 8 |
| 1966 | Bob Windsor | 101 | 356 | 3.5 | 2 |
| 1965 | Rodger Bird | 179 | 646 | 3.6 | 12 |
| 1964 | Rodger Bird | 133 | 671 | 5.0 | 7 |
| 1963 | Rodger Bird | 85 01 | 382 | 4.5 | 2 |
| 1962 1961 | Darrell Cox Gary Steward | 81 79 | 363 285 | 4.4 3.6 | 1 3 |
| 1961 | Charles Sturgeon | 79 58 | 205 291 | 5.0 5.0 | 3 |
| 1959 | Charles Sturgeon | 101 | 417 | 4.1 | 2 |
| 1958 | Bobby Cravens | 104 | 441 | 4.2 | 2 |
| 1957 | Bobby Cravens | 141 | 669 | 4.7 | 4 |
| 1956 | Bobby Cravens | 78 | 338 | 4.3 | 0 |
| 1955 | Bob Dougherty | 94 | 401 | 4.3 | 0 |
| 1954 | Dick Rushing | 75 | 369 | 4.9 | 2 |
| 1953 | Ralph Paolone | 108 | 620 | 5.7 | 4 |
| 1952 | Allen Felch | 130 | 623 | 4.8 | 0 |
| 1951 | Tom Fillion | 117 | 671 | 5.7 | 4 |
| 1950 | Bill Leskovar | 118 | 673 | 5.7 | 3 |
| 1949 | Bill Leskovar | 152 | 722 | 4.7 | 5 |
| 1948 | Ralph Genito | 54 | 327 | 6.0 | - |
| 1947 1946 | Don Phelps Don Phelps | 80 57 | 416 271 | 5.2 4.7 | - |
| 1340 | Don i neips | 57 | 211 | +.7 | |

| CAREER RUSHING LEADERS (CONTINUED) | | | | | | | | |
|------------------------------------|---------------|-----|-------|-----|----|--|--|--|
| Ivy Joe Hunter | 1985-88 | 361 | 1,687 | 4.7 | 19 | | | |
| Bill Leskovar | 1949-51 | 324 | 1,664 | 5.1 | 9 | | | |
| Steve Campassi | 1972-75 | 370 | 1,609 | 4.3 | 8 | | | |
| Al Baker | 1986-90 | 378 | 1,534 | 4.1 | 15 | | | |
| Mike Fanuzzi | 1971-74 | 344 | 1,484 | 4.3 | 16 | | | |
| Bobby Cravens | 1956-58 | 323 | 1,448 | 4.5 | 6 | | | |
| Tony Dixon | 2004, 2006-08 | 345 | 1,388 | 4.0 | 16 | | | |
| Alfred Rawls | 1988-89 | 286 | 1,370 | 4.8 | 16 | | | |
| Randy Brooks | 1976-80 | 358 | 1,314 | 3.7 | 6 | | | |
| Don Phelps | 1946-49 | 295 | 1,297 | 4.4 | 15 | | | |
| Randall Cobb | 2008-10 | 228 | 1,313 | 5.8 | 22 | | | |
| Chris Hill | 1975-78 | 260 | 1,264 | 4.9 | 4 | | | |
| Rod Stewart | 1975-78 | 268 | 1,250 | 4.7 | 9 | | | |
| Doug Kotar | 1971-73 | 293 | 1,167 | 3.9 | 5 | | | |
| Damon Hood | 1991-94 | 281 | 1,144 | 4.1 | 9 | | | |
| Shawn Donigan | 1978-82 | 264 | 1,120 | 4.2 | 4 | | | |
| Raymond Sanders | 2010-13 | 340 | 1,542 | 4.5 | 11 | | | |
| Roger Gann | 1967-69 | 281 | 1,047 | 3.7 | 4 | | | |
| Dicky Lyons | 1966-68 | 328 | 1,042 | 3.2 | 18 | | | |
| Tom Fillion | 1951-53 | 208 | 1,017 | 4.9 | 8 | | | |
| Terry Samuels | 1990-93 | 247 | 1,012 | 4.1 | 5 | | | |

CAREER PASSING LEADERS

| No. | Player | Years | Com | Att | Int | Pct | Yards | TD |
|-----|-----------------|--------------------|-----|------|-----|------|--------|----|
| 1. | Jared Lorenzen | 2000-03 | 862 | 1514 | 41 | .569 | 10,354 | 78 |
| 2. | Andre' Woodson | 2004-07 | 791 | 1278 | 25 | .619 | 9360 | 79 |
| 3. | Tim Couch | 1996-98 | 795 | 1184 | 35 | .671 | 8435 | 74 |
| 4. | Mike Hartline | 2007-10 | 523 | 855 | 25 | .612 | 5680 | 38 |
| 5. | Bill Ransdell | 1983-86 | 469 | 816 | 29 | .575 | 5564 | 22 |
| 6. | Rick Norton | 1963-65 | 298 | 598 | 44 | .498 | 4514 | 26 |
| 7. | Babe Parilli | 1949-51 | 331 | 592 | 37 | .559 | 4351 | 50 |
| 8. | Randy Jenkins | 1979-83 | 363 | 699 | 53 | .519 | 4148 | 24 |
| 9. | Pookie Jones | 1991-93 | 263 | 504 | 19 | .522 | 3459 | 16 |
| 10. | Dusty Bonner | 1997, 99 | 313 | 479 | 13 | .653 | 3380 | 26 |
| 11. | Maxwell Smith | 2011-13 | 292 | 486 | 9 | .608 | 3070 | 21 |
| 12. | Patrick Towles | 2012, 2014-present | 244 | 433 | 10 | .564 | 2951 | 15 |
| 13. | Jerry Woolum | 1960-62 | 216 | 407 | 24 | .531 | 2759 | 11 |
| 14. | Bernie Scruggs | 1969-71 | 239 | 493 | 31 | .485 | 2704 | 13 |
| 15. | Freddie Maggard | 1988-91 | 239 | 419 | 19 | .570 | 2566 | 12 |





CAREER RECEPTIONS LEADERS

| No. | Player | Years | Rec | Yards | Avg | TD |
|-----|------------------|-------------|-----|-------|------|----|
| 1. | Craig Yeast | 1995-98 | 208 | 2899 | 13.9 | 28 |
| 2. | Derek Abney | 2000-03 | 197 | 2339 | 11.9 | 18 |
| 3. | Anthony White | 1996-99 | 194 | 1520 | 7.8 | 8 |
| 4. | Keenan Burton | 2003-07 | 189 | 2376 | 12.6 | 25 |
| 5. | Randall Cobb | 2008-10 | 144 | 1661 | 11.5 | 13 |
| 6. | Dicky Lyons, Jr. | 2004, 06-08 | 141 | 1752 | 12.5 | 18 |
| 7. | La'Rod King | 2009-12 | 134 | 1706 | 12.7 | 17 |
| 8. | Jacob Tamme | 2004-07 | 133 | 1417 | 10.7 | 11 |
| 9. | Rafael Little | 2004-07 | 131 | 1324 | 10.1 | 4 |
| 10. | Derek Homer | 1997-2000 | 129 | 1052 | 8.2 | 2 |

CAREER RECEIVING YARDAGE LEADERS

| No. | Player | Years | Rec | Yards | Avg | TD |
|-----|------------------|-----------------|-----|-------|------|----|
| 1. | Craig Yeast | 1995-98 | 208 | 2,899 | 13.9 | 28 |
| 2. | Keenan Burton | 2003-07 | 189 | 2,376 | 12.6 | 25 |
| 3. | Derek Abney | 2000-03 | 197 | 2,339 | 11.9 | 18 |
| 4. | Dicky Lyons, Jr. | 2004, 2006-08 | 141 | 1,752 | 12.4 | 18 |
| 5. | Quentin McCord | 1996, 1998-2000 | 112 | 1,743 | 15.6 | 15 |
| 6. | La'Rod King | 2009-12 | 134 | 1,706 | 12.7 | 17 |
| 7. | Randall Cobb | 2008-10 | 144 | 1,661 | 11.5 | 13 |
| 8. | Anthony White | 1996-99 | 194 | 1,520 | 7.8 | 8 |
| 9. | Felix Wilson | 1977-79 | 90 | 1,508 | 16.8 | 10 |
| 10. | Tom Hutchinson | 1960-62 | 94 | 1,483 | 15.7 | 9 |
| 11. | Kevin Coleman | 1995-98 | 107 | 1,428 | 13.3 | 13 |
| 12. | Larry Seiple | 1964-66 | 72 | 1,422 | 19.8 | 10 |
| 13. | Jacob Tamme | 2004-07 | 133 | 1,417 | 10.6 | 11 |
| 14. | Rafael Little | 2004-07 | 131 | 1,324 | 10.1 | 5 |
| 15. | James Whalen | 1997-99 | 120 | 1,324 | 11.0 | 13 |
| 16. | Rick Kestner | 1963-65 | 82 | 1,280 | 15.6 | 10 |
| 17. | Chris Matthews | 2009-10 | 93 | 1,289 | 13.9 | 12 |
| 18. | Derek Smith | 1999-2001 | 89 | 1,224 | 13.8 | 9 |
| 19. | Phil Logan | 1987-90 | 83 | 1,219 | 14.7 | 7 |
| 20. | Steve Meilinger | 1951-53 | 75 | 1,210 | 16.1 | 17 |
| 21. | Steve Johnson | 2006-07 | 72 | 1,200 | 16.6 | 14 |
| 22. | Javess Blue | 2013-14 | 72 | 1,111 | 15.4 | 9 |
| 23. | Derek Homer | 1997-2000 | 129 | 1,052 | 8.2 | 2 |
| 24. | Demarco Robinson | 2011-14 | 86 | 1,028 | 12.0 | 3 |

CAREER ALL-PURPOSE YARDAGE LEADERS

| No. | Player | Years | Rush | Rec | PRET | KOR | Yards |
|-----|------------------|---------|------|------|------|------|-------|
| 1. | Derek Abney | 2000-03 | 160 | 2339 | 1042 | 2315 | 5856 |
| 2. | Rafael Little | 2004-07 | 2996 | 1324 | 854 | 169 | 5343 |
| 3. | Derrick Locke | 2007-10 | 2618 | 883 | 8 | 1464 | 4973 |
| 4. | Randall Cobb | 2008-10 | 1313 | 1661 | 619 | 1081 | 4674 |
| 5. | Craig Yeast | 1995-98 | 125 | 2899 | 211 | 1045 | 4280 |
| 6. | Keenan Burton | 2003-07 | 25 | 2376 | 90 | 1715 | 4206 |
| 7. | Sonny Collins | 1972-75 | 3835 | 105 | 0 | 183 | 4123 |
| 8. | George Adams | 1981-84 | 2648 | 609 | 0 | 823 | 4080 |
| 9. | Moe Williams | 1993-95 | 3333 | 313 | 0 | 73 | 3719 |
| 10. | Dicky Lyons, Sr. | 1966-68 | 1042 | 287 | 1065 | 1188 | 3582 |

| | ANNUAL PA | SSING L | EAC | DERS | |
|------|--------------------|-------------|------|------|--------|
| Yr | Player | Com-Att-Int | Pct. | Yds | TD |
| 2014 | Patrick Towles | 225-393-9 | .573 | 2718 | 14 |
| 2013 | Maxwell Smith | 105-183-1 | .574 | 1276 | 9 |
| 2012 | Maxwell Smith | 103-150-4 | .687 | 975 | 8 |
| 2011 | Maxwell Smith | 84-153-4 | .549 | 819 | 4 |
| 2010 | Mike Hartline | 268-405-9 | .662 | 3178 | 23 |
| 2009 | Mike Hartline | 79-133-7 | .594 | 802 | 6 |
| 2008 | Mike Hartline | 172-311-8 | .553 | 1666 | 9 |
| 2007 | Andre' Woodson | 327-518-11 | .631 | 3709 | 40 |
| 2006 | Andre' Woodson | 264-419-7 | .630 | 3515 | 31 |
| 2005 | Andre' Woodson | 146-253-6 | .577 | 1644 | 6 |
| 2004 | Shane Boyd | 138-263-9 | .525 | 1328 | 7 |
| 2003 | Jared Lorenzen | 191-336-8 | .568 | 2221 | 16 |
| 2002 | Jared Lorenzen | 183-327-5 | .560 | 2267 | 24 |
| 2001 | Jared Lorenzen | 167-292-7 | .572 | 2179 | 19 |
| 2000 | Jared Lorenzen | 321-559-21 | .574 | 3687 | 19 |
| 1999 | Dusty Bonner | 303-465-13 | .652 | 3266 | 26 |
| 1999 | Tim Couch | 400-553-15 | .723 | 4275 | 36 |
| 1998 | Tim Couch | 363-547-19 | .664 | 3884 | 30 |
| | | | .004 | | |
| 1996 | Billy Jack Haskins | 93-175-5 | | 967 | 5 |
| 1995 | Billy Jack Haskins | 93-154-6 | .604 | 1176 | 4 |
| 1994 | Antonio O'Ferral | 48-107-6 | .449 | 642 | 7 |
| 1993 | Pookie Jones | 85-163-7 | .522 | 1071 | 8 |
| 1992 | Pookie Jones | 97-203-8 | .478 | 1434 | 5 |
| 1991 | Pookie Jones | 81-138-4 | .587 | 954 | 3 |
| 1990 | Freddie Maggard | 109-188-7 | .580 | 1051 | 6 |
| 1989 | Freddie Maggard | 130-231-12 | .563 | 1515 | 6 |
| 1988 | Glenn Fohr | 91-201-12 | .453 | 1260 | 5 |
| 1987 | Glenn Fohr | 74-163-8 | .454 | 973 | 6 |
| 1986 | Bill Ransdell | 151-256-9 | .589 | 1610 | 3 |
| 1985 | Bill Ransdell | 133-231-6 | .576 | 1744 | 5 |
| 1984 | Bill Ransdell | 148-266-11 | .556 | 1748 | 11 |
| 1983 | Randy Jenkins | 118-203-10 | .581 | 1272 | 10 |
| 1982 | Randy Jenkins | 92-187-2 | .492 | 933 | 2 |
| 1981 | Randy Jenkins | 84-170-8 | .494 | 1079 | 6 |
| 1980 | Larry McCrimmon | 69-137-10 | .504 | 1060 | 3 |
| 1979 | Terry Henry | 30-76-6 | .395 | 408 | 5 |
| 1978 | Larry McCrimmon | 35-106-11 | .330 | 752 | 8 |
| 1977 | Derrick Ramsey | 74-156-6 | .484 | 892 | 6 |
| 1976 | Derrick Ramsey | 51-103-6 | .495 | 659 | 7 |
| 1975 | Cliff Hite | 35-101-3 | .495 | 430 | 2 |
| 1975 | Mike Fanuzzi | 32-83-5 | .347 | 430 | 4 |
| | Mike Fanuzzi | | | | 4 5 |
| 1973 | | 33-84-4 | .393 | 572 | 1 |
| 1972 | Dinky McKay | 80-185-15 | .432 | 879 | - |
| 1971 | Bernie Scruggs | 44-102-8 | .431 | 554 | 3 |
| 1970 | Bernie Scruggs | 115-209-12 | .550 | 1181 | 7 |
| 1969 | Bernie Scruggs | 80-183-11 | .430 | 969 | 3 |
| 1968 | Stan Forston | 48-129-12 | .372 | 643 | 1 |
| 1967 | Dave Bair | 66-164-21 | .403 | 634 | 3 |
| 1966 | Terry Beadles | 47-113-13 | .416 | 725 | 5 |
| 1965 | Rick Norton | 113-214-16 | .528 | 1823 | 11 |
| 1964 | Rick Norton | 106-202-10 | .524 | 1514 | 9 |
| 1963 | Rick Norton | 79-182-18 | .412 | 1177 | 6 |
| 1962 | Jerry Woolum | 83-157-9 | .528 | 1100 | 4 |
| 1961 | Jerry Woolum | 70-125-7 | .560 | 892 | 4 |
| 1960 | Jerry Woolum | 63-125-8 | .504 | 767 | 3 |
| 1959 | Lowell Hughes | 30-67-5 | .448 | 375 | 1 |
| | Jerry Eisaman | 29-71-5 | .414 | 310 | 4 |
| 1958 | Jerry Eisaman | 30-53-2 | .566 | 449 | 3 |
| | Lowell Hughes | 36-72-6 | .500 | 437 | 2 |
| 1957 | Lowell Hughes | 40-83-9 | .482 | 447 | 2 |
| 1956 | Delmar Hughes | 14-42-3 | .333 | 206 | 3 |
| 1955 | Bob Hardy | 58-106-5 | .535 | 777 | 8 |
| 1955 | Bob Hardy | 57-108-11 | .527 | 887 | 5 |
| | | | | | э 5 |
| 1953 | Bob Hardy | 24-47-3 | .510 | 418 | |
| 1952 | Dick Shatto | 19-54-3 | .354 | 221 | 2 |
| 1951 | Babe Parilli | 136-239-12 | .569 | 1643 | 19 |
| 1950 | Babe Parilli | 114-203-12 | .561 | 1627 | 23 |
| 1949 | Babe Parilli | 81-150-13 | .540 | 1081 | 8 |
| 1948 | George Blanda | 67-128-6 | .523 | 967 | 7 |
| 1947 | George Blanda | 53-114-10 | .465 | 484 | 5 |
| 1946 | Phil Cutchin | 26-56-4 | .464 | 399 | - |
| | | | | | |





1.

2.

3.

4.

6. 7. 8. 9.

FOOTBALL

Pts


305

246

232



Derek Abney (above) set numerous NCAA, SEC, and Kentucky records for kick returns and all-purpose yardage. Craig Yeast (below) ended his Wildcat career as the all-time SEC leader in pass receptions.



| Player | Years | TD | FG | PAT |
|--------------|------------------|----|----|-----|
| Lones Seiber | 2006-09 | 0 | 49 | 158 |
| Joey Worley | 1984-87 | 0 | 57 | 75 |
| Seth Hanson | 1997-98, 2000-01 | 0 | 35 | 127 |

CAREER SCORING LEADERS

| Taylor Begley | 2002-05 | 0 | 36 | 118 | 226 |
|----------------|---------|----|----|-----|-----|
| Randall Cobb | 2008-10 | 37 | 0 | 2 | 226 |
| Craig Yeast | 1995-98 | 32 | 0 | 0 | 192 |
| Craig McIntosh | 2009-12 | 0 | 31 | 81 | 174 |
| Doug Pelfrey | 1990-92 | 0 | 34 | 65 | 167 |
| George Adams | 1981-84 | 27 | 0 | 2 | 166 |
| Moe Williams | 1993-95 | 27 | 0 | 1 | 164 |

CAREER PUNTING LEADERS (MIN. 75)

| No. | Player | Years | Punts | Yards | Avg | Long |
|-----|------------------|--------------|-------|-------|--------|------|
| 1. | Glenn Pakulak | 2000-02 | 134 | 5954 | 44.4 | 71 |
| 2. | Paul Calhoun | 1981-84 | 198 | 8432 | 42.6 | 80 |
| 3. | Landon Foster | 2012-present | 195 | 8234 | 42.2 | 60 |
| 4. | Ryan Tydlacka | 2008-09 | 212 | 8880 | 41.9 | 73 |
| 5. | Tim Masthay | 2005-08 | 207 | 8313 | 40.159 | 72 |
| 6. | Anthony Thornton | 2002-04 | 95 | 3815 | 40.158 | 58 |
| 7. | George Blanda | 1946-48 | 149 | 5926 | 39.771 | 62 |
| 8. | Lou Michaels | 1955-57 | 122 | 4852 | 39.770 | 71 |
| 9. | Bill Hawk | 1989-91 | 185 | 7348 | 39.71 | 75 |
| 10. | Jay Tesar | 1985-88 | 157 | 6229 | 39.67 | 67 |

CAREER PUNT RETURN LEADERS (MIN. 40)

| No. | Player | Years | Ret. | Yards | Avg | TD | LP |
|-----|------------------|---------|------|-------|--------|----|----|
| 1. | Dicky Lyons, Sr. | 1966-68 | 69 | 1065 | 15.43 | 3 | 97 |
| 2. | Rafael Little | 2004-07 | 60 | 854 | 14.23 | 1 | 84 |
| 3. | Don Phelps | 1946-49 | 64 | 780 | 12.187 | 1 | 88 |
| 4. | Andy Molls | 1979-82 | 43 | 524 | 12.186 | 1 | 87 |
| 5. | Derek Abney | 2000-03 | 88 | 1042 | 11.84 | 6 | 86 |

CAREER KICKOFF RETURN LEADERS (MIN. 30)

| No. | Player | Years | Ret. | Yards | Avg | TD | LP |
|-----|---------------|---------|------|-------|-------|----|-----|
| 1. | Derrick Locke | 2007-10 | 54 | 1464 | 27.11 | 2 | 100 |
| 2. | Calvin Bird | 1958-60 | 37 | 1001 | 27.05 | 1 | 89 |
| 3. | Keenan Burton | 2003-07 | 67 | 1715 | 25.60 | 1 | 100 |
| 4. | Craig Yeast | 1995-98 | 42 | 1045 | 24.88 | 3 | 100 |
| 5. | Randall Cobb | 2008-10 | 44 | 1081 | 24.57 | 0 | 46 |

| | CAREER INTERCEPTION LEADERS | | | | | | | | |
|-----|-----------------------------|---------|-----|-------|------|----|--|--|--|
| No. | Player | Years | Int | Yards | Avg | TD | | | |
| 1. | Darryl Bishop | 1971-73 | 14 | 376 | 26.9 | 2 | | | |
| 2. | Wilbur Jamerson | 1947-50 | 11 | 310 | 28.2 | 1 | | | |
| | Tony Mayes | 1983-86 | 11 | 74 | 6.7 | 0 | | | |
| 4. | Larry Carter | 1977-79 | 10 | 176 | 17.6 | 0 | | | |
| | Buzz Burnam | 1970-72 | 10 | 57 | 5.7 | 0 | | | |
| | Marcus McClinton | 2004-08 | 10 | 55 | 5.5 | 0 | | | |





SEASON TOTAL OFFENSE LEADERS

| No. | Player | Year | Rush | Pass | Plays | Yards |
|-----|----------------|------|------|------|-------|-------|
| 1. | Tim Couch | 1998 | -124 | 4275 | 617 | 4151 |
| 2. | Jared Lorenzen | 2000 | 140 | 3687 | 635 | 3827 |
| 3. | Tim Couch | 1997 | -125 | 3884 | 613 | 3759 |
| 4. | Andre' Woodson | 2007 | -193 | 3709 | 587 | 3516 |
| 5. | Andre' Woodson | 2006 | -137 | 3515 | 489 | 3378 |
| 6. | Mike Hartline | 2010 | -35 | 3178 | 437 | 3143 |
| 7. | Dusty Bonner | 1999 | -141 | 3266 | 576 | 3125 |
| 8. | Patrick Towles | 2014 | 303 | 2718 | 538 | 3021 |
| 9. | Jared Lorenzen | 2001 | 119 | 2179 | 346 | 2298 |
| 10. | Jared Lorenzen | 2003 | 75 | 2221 | 425 | 2296 |

SEASON RUSHING LEADERS

| No. | Player | Year | Rec | Yards | Avg | TD |
|-----|---------------|------|-----|-------|-----|----|
| 1. | Moe Williams | 1995 | 294 | 1600 | 5.4 | 17 |
| 2. | Artose Pinner | 2002 | 283 | 1414 | 5.0 | 13 |
| 3. | Mark Higgs | 1987 | 193 | 1278 | 6.6 | 10 |
| 4. | Sonny Collins | 1973 | 224 | 1213 | 5.4 | 13 |
| 5. | Sonny Collins | 1975 | 248 | 1150 | 4.6 | 5 |
| 6. | George Adams | 1984 | 253 | 1085 | 4.2 | 13 |
| 7. | Rafael Little | 2005 | 197 | 1045 | 5.3 | 9 |
| 8. | Rafael Little | 2007 | 190 | 1013 | 5.3 | 3 |
| 9. | Sonny Collins | 1974 | 177 | 970 | 5.5 | 5 |
| 10. | Moe Williams | 1993 | 164 | 928 | 5.7 | 5 |

SEASON PASSING LEADERS

| | | | | | | _ | | |
|-----|----------------|------|-----|-----|-----|------|-------|----|
| No. | Player | Year | Com | Att | Int | Pct | Yards | TD |
| 1. | Tim Couch | 1998 | 400 | 553 | 15 | .723 | 4275 | 36 |
| 2. | Tim Couch | 1997 | 363 | 547 | 19 | .664 | 3884 | 37 |
| 3. | Andre' Woodson | 2007 | 327 | 518 | 11 | .631 | 3709 | 40 |
| 4. | Jared Lorenzen | 2000 | 321 | 559 | 21 | .573 | 3687 | 19 |
| 5. | Andre' Woodson | 2006 | 264 | 419 | 7 | .630 | 3515 | 31 |
| 6. | Dusty Bonner | 1999 | 303 | 465 | 13 | .652 | 3266 | 26 |
| 7. | Mike Hartline | 2010 | 268 | 405 | 9 | .662 | 3178 | 23 |
| 8. | Patrick Towles | 2014 | 225 | 393 | 9 | .573 | 2718 | 14 |
| 9. | Jared Lorenzen | 2002 | 183 | 327 | 5 | .560 | 2267 | 24 |
| 10. | Jared Lorenzen | 2003 | 191 | 336 | 8 | .568 | 2221 | 16 |

SEASON RECEIVING LEADERS

| No. | Player | Year | Rec | Yards | Avg | TD |
|-----|----------------|------|-----|-------|------|----|
| 1. | James Whalen | 1999 | 90 | 1019 | 11.3 | 10 |
| 2. | Craig Yeast | 1998 | 85 | 1311 | 15.4 | 14 |
| 3. | Randall Cobb | 2010 | 84 | 1017 | 12.1 | 7 |
| 4. | Anthony White | 1998 | 78 | 582 | 7.5 | 1 |
| 5. | Keenan Burton | 2006 | 77 | 1036 | 13.5 | 12 |
| 6. | Craig Yeast | 1997 | 73 | 873 | 12.0 | 10 |
| 7. | Derek Abney | 2001 | 66 | 741 | 11.2 | 6 |
| | Keenan Burton | 2007 | 66 | 741 | 11.2 | 9 |
| 9. | Chris Matthews | 2010 | 61 | 925 | 15.2 | 9 |
| 10. | Steve Johnson | 2007 | 60 | 1041 | 17.4 | 13 |

| A | NNUAL REC | EIVI | NG LE | ADER | S |
|--------------|----------------------------|----------|------------|--------------|---------|
| Yr | Player | Rec | Yards | Avg | TC |
| 2014 | Ryan Timmons | 45 | 536 | 11.9 | 2 |
| 2013 | Javess Blue | 43 | 586 | 13.6 | 4 |
| 2012 | La'Rod King | 48 | 488 | 10.2 | 4 |
| 2011 | La'Rod King | 40 | 598 | 14.9 | 7 |
| 2010 | Randall Cobb | 84 | 1017 | 12.1 | 7 |
| 2009 | Randall Cobb | 39 | 447 | 11.5 | . 4 |
| 2008 | Dicky Lyons, Jr. | 33 | 264 | 8.0 | 2 |
| 2000 | Keenan Burton | 66 | 741 | 11.2 | 9 |
| 2006 | Keenan Burton | 77 | 1036 | 13.5 | 12 |
| 2008 | Rafael Little | 46 | 449 | 9.8 | 0 |
| 2005 | Glenn Holt | 40 | 449 | 9.8 8.5 | 3 |
| | | 49 51 | 616 | 12.1 | 5 |
| 2003 | Derek Abney Aaron Boone | 51 41 | 706 | | 5 10 |
| 2002 2001 | Derek Abney | 66 | 700 | 17.2 11.2 | 6 |
| | | 50 | 741 | | 5 |
| 2000 | Derek Smith | | | 14.3 | - |
| 1999 | James Whalen | 90 | 1019 | 11.3 | 10 |
| 1998 | Craig Yeast | 85 | 1311 | 15.4 | 14 |
| 1997 | Craig Yeast | 73 | 873 | 12.0 | 10 |
| 1996 | Craig Yeast | 26 | 378 | 14.5 | 2 |
| 1995 | Craig Yeast | 24 | 337 | 14.0 | 2 |
| 1994 | Leon Smith | 27 | 375 | 13.9 | 2 |
| 1993 | Alfonzo Browning | 20 | 335 | 16.8 | 4 |
| | Mark Chatmon | 20 | 294 | 14.7 | 1 |
| 1992 | Kurt Johnson | 20 | 318 | 15.9 | 1 |
| 1991 | Neal Clark | 47 | 647 | 13.8 | 3 |
| 1990 | Phil Logan | 37 | 565 | 15.3 | 4 |
| 1989 | Phil Logan | 28 | 337 | 12.0 | 1 |
| 1988 | Ivy Joe Hunter | 17 | 160 | 9.4 | 0 |
| 1987 | Charlie Darrington | 26 | 365 | 14.0 | 2 |
| 1986 | Cornell Burbage | 24 | 331 | 13.8 | 0 |
| 1985 | Marc Logan | 32 | 314 | 9.8 | 2 |
| 1984 | George Adams | 33 | 330 | 10.0 | 1 |
| 1983 | Oliver White | 26 | 252 | 9.7 | 0 |
| 1982 | Robert Mangas | 22 | 293 | 13.2 | 2 |
| 1981 | Rick Massie | 29 | 448 | 15.4 | 1 |
| 1980 | Jim Campbell | 33 | 394 | 11.9 | 4 |
| 1979 | Felix Wilson | 33 | 534 | 16.2 | 3 |
| 1978 | Felix Wilson | 43 | 727 | 16.9 | 4 |
| 1977 | Dave Trosper | 25 | 340 | 13.6 | 2 |
| 1976 | Randy Burke | 15 | 152 | 10.1 | 0 |
| 1975 | Vin Hoover | 18 | 198 | 11.0 | 1 |
| 1974 | Randy Burke | 12 | 127 | 10.6 | 1 |
| 1973 | Elmore Stephens | 16 | 282 | 17.6 | 4 |
| 1972 | Jack Alvarez | 41 | 487 | 11.9 | 0 |
| 1971 | Jim Grant | 10 | 205 | 20.5 | 1 |
| | Lee Clymer | 10 | 155 | 15.5 | 1 |
| 1970 | Jim Grant | 24 | 251 | 10.4 | 0 |
| | David Hunter | 24 | 224 | 9.3 | 2 |
| 1969 | Jim Grant | 33 | 344 | 10.4 | 1 |
| 1968 | Phil Thompson | 29 | 397 | 13.7 | 0 |
| | Vic King | 29 | 375 | 12.9 | 1 |
| 1967 | Phil Thompson | 36 | 377 | 10.5 | 2 |
| 1966 | Larry Seiple | 28 | 499 | 17.8 | 4 |
| 1965 | Bob Windsor | 30 | 435 | 14.2 | 2 |
| 1964 | Rick Kestner | 42 | 639 | 15.2 | 6 |
| 1963 | Darrell Cox | 20 | 333 | 16.7 | 2 |
| 1962 | Tom Hutchinson | 32 | 485 | 15.1 | 1 |
| 1962 | Tom Hutchinson | 32 | 405 543 | 16.9 | 4 |
| 1961 | Tom Hutchinson | 32 30 | 543 455 | 15.2 | 4 |
| 1960 | Calvin Bird | 30 16 | 400 151 | 15.2 9.4 | 4 |
| 1959 | Calvin Bird | 21 | 373 | 9.4 17.8 | 4 |
| 1958 | Jim Urbaniak | 13 | 373 194 | 17.8 | 4 |
| 1907 | | | | | 3 0 |
| 1050 | Bobby Cravens | 13 | 143 | 11.0 | - |
| 1956 | Doug Shively | 7 | 107 | 15.3 | 1 |
| 1955 | H. Schnellenberger | 20 | 287 | 14.3 | 6 |
| 1954 | H. Schnellenberger | 19 | 254 | 13.4 | 3 |
| 1953 | Steve Meilinger | 18 | 308 | 17.1 | 3 |
| 1952 | Steve Meilinger | 16 | 326 | 20.4 | 6 |
| 1951 | Steve Meilinger | 41 | 576 | 14.0 | 8 |
| 1950 | Al Bruno | 38 | 589 | 15.5 | 10 |
| 1949 | Al Bruno | 12 | 224 | 18.7 | 0 |
| | Nick Odlivak | 12 | 108 | 9.0 | 1 |
| | NICK OUIIVAK | | | | |
| 1948 | Wallace Jones | 19 | 243 | 12.8 | 5 |
| | | | | 12.8 10.3 | 5 2 |



FOOTBALL

Ryan Tydlacka vs. South Carolina, 2008

Taylor Begley vs. Florida, 2004

Joe Bryant vs. Georgia, 1977

51

51

51

51

50

50

50

50

50

50

50

50

t97

t88

t88

t87

t86

t85

t84

t84

t80

t78

t73

t73

t72

t72

t71

t69

67

t64

64

62

62

t62

61 t61

t60

t100

t100

t100

t100

t100

t100

t99

t99 t98

t97

96

t96

t95

t95

t95

t95 93

t92

91

91

LONGEST PLAYS

ANNUAL ALL-PURPOSE LEADERS

| Yr | Player | Rush | Rec | PRet | KOR | Total | |
|--------------|--------------------------------|------------|-------------|------------|------------|----------------|--|
| 2014 | S. "Boom" William | | 162 | 0 | 511 | 1,159 | |
| 2013 | Javess Blue | 19 | 586 | 20 | 510 | 1,135 | |
| 2012 | Raymond Sanders | | 111 | 0 | 223 | 1,003 | |
| 2011 | Mychal Bailey | 0 | 0 | 0 219 | 600 | 600 | |
| 2010 | Randall Cobb | 424 | 1017 | | 736 | 2,396 | |
| 2009 | Derrick Locke | 907 | 284 | 0 0 | 639 | 1,830 | |
| 2008 | Derrick Locke | 303 | 195 | 127 | 314 | 812 | |
| 2007 | Rafael Little | 1013 | 347 | | 0 | 1,487 | |
| 2006 2005 | Keenan Burton Rafael Little | -7 1045 | 1036 449 | 51 355 | 765 133 | 1,845 1,982 | |
| 2003 | Glenn Holt | 1045 | 445 | 0 | 0 | 532 | |
| 2004 | Derek Abney | 148 | 616 | 285 | 772 | 1,821 | |
| 2003 | Derek Abney | 5 | 569 | 203 544 | 804 | 1,922 | |
| 2002 | Derek Abney | 0 | 741 | 212 | 739 | 1,692 | |
| 2000 | Chad Scott | 611 | 263 | 0 | 23 | 895 | |
| 1999 | Anthony White | 562 | 469 | 0 | 134 | 1,165 | |
| 1998 | Craig Yeast | 87 | 1311 | 33 | 410 | 1,841 | |
| 1997 | Craig Yeast | 14 | 873 | 109 | 345 | 1,341 | |
| 1996 | Derick Logan | 700 | 63 | 0 | 0 | 763 | |
| 1995 | Moe Williams | 1,600 | 153 | 0 | 73 | 1,826 | |
| 1994 | Kio Sanford | -5 | 145 | 202 | 820 | 1,162 | |
| 1993 | Moe Williams | 928 | 41 | 0 | 020 | 969 | |
| 1992 | Kurt Johnson | -3 | 318 | 187 | 330 | 832 | |
| 1991 | Kurt Johnson | 52 | 385 | 129 | 406 | 972 | |
| 1990 | Al Baker | 780 | 317 | 0 | 0 | 1,097 | |
| 1989 | Alfred Rawls | 893 | 182 | 0 | 0 | 1,075 | |
| 1988 | Ivy Joe Hunter | 451 | 160 | 0 | 272 | 883 | |
| 1987 | Mark Higgs | 1,278 | 123 | 0 | 0 | 1,401 | |
| 1986 | Marc Logan | 546 | 155 | 0 | 158 | 859 | |
| 1985 | Marc Logan | 715 | 314 | 0 | 285 | 1,314 | |
| 1984 | George Adams | 1,085 | 330 | 0 | 274 | 1,689 | |
| 1983 | George Adams | 763 | 154 | 0 | 151 | 1,068 | |
| 1982 | George Adams | 720 | 43 | 0 | 345 | 1,108 | |
| 1981 | Rick Massie | 0 | 448 | 0 | 0 | 448 | |
| 1980 | Randy Brooks | 578 | 180 | 0 | 42 | 800 | |
| 1979 | Chris Jones | 770 | 85 | 0 | 17 | 872 | |
| 1978 | Felix Wilson | 0 | 727 | 0 | 0 | 727 | |
| 1977 | Derrick Ramsey | 618 | 0 | 0 | 0 | 618 | |
| 1976 | Chris Hill | 606 | 93 | -7 | 270 | 962 | |
| 1975 | Sonny Collins | 1,150 | -1 | 0 | 40 | 1,189 | |
| 1974 | Sonny Collins | 970 | 23 | 0 | 73 | 1,066 | |
| 1973 | Sonny Collins | 1,213 | 64 | 0 | 70 | 1,347 | |
| 1972 | Doug Kotar | 361 | -1 | 0 | 244 | 604 | |
| 1971 | Doug Kotar | 375 | 40 | 0 | 589 | 1,004 | |
| 1970 | David Hunter | 49 646 | 224 | 0 | 489 301 | 762 | |
| 1969 | Roger Gann | 646 302 | 329 | 0 256 | 391 447 | 1,366 | |
| 1968 | Dicky Lyons | 392 | 201 | 256 | 447 474 | 1,396 | |
| 1967 1966 | Dicky Lyons Larry Seiple | 473 256 | 76 499 | 390 0 | 474 120 | 1,413 875 | |
| 1965 | Larry Seiple | 200 446 | 499 635 | 0 | 120 | 075 1,240 | |
| 1965 | | 671 | 191 | 147 | 195 | 1,240 | |
| 1963 | Rodger Bird Rodger Bird | 382 | 208 | 45 | 332 | 967 | |
| 1962 | Darrell Cox | 363 | 310 | 131 | 296 | 1,100 | |
| 1961 | Tom Hutchinson | 0 | 543 | 0 | 290 | 543 | |
| 1961 | Calvin Bird | 129 | 222 | 119 | 344 | 814 | |
| 1959 | Calvin Bird | 336 | 151 | 169 | 426 | 1,082 | |
| 1958 | Calvin Bird | 168 | 373 | 109 | 231 | 790 | |
| 1957 | Bobby Cravens | 669 | 143 | 78 | 231 | 1,129 | |
| 1956 | Bobby Cravens | 338 | 0 | 90 | 180 | 608 | |
| 1955 | Don Netoskie | 276 | 112 | 119 | 175 | 682 | |
| 1954 | Dick Mitchell | 361 | 27 | 109 | 158 | 655 | |
| 1953 | Steve Meilinger | 336 | 308 | 67 | 127 | 838 | |
| 1952 | Steve Meilinger | 382 | 326 | 0 | 41 | 749 | |
| 1951 | Harry Jones | 361 | 104 | 64 | 435 | 964 | |
| | | | | | | | |

| RUSH | ING |
|------|---|
| t91 | Harry Jones vs. George Washington, 1951 |
| t88 | Jalen Whitlow vs. Alabama Staet, 2013 |
| 88 | Bernie Scruggs vs. Georgia, 1970 |
| t88 | Bill Ransdell vs. Xavier, 1960 |
| t87 | Josh Clemons vs. Central Michigan, 2011 |
| t85 | Mark Higgs vs. Utah State, 1987 |
| t85 | Don Phelps vs. Michigan State, 1946 |
| t84 | Mark Higgs vs. Vanderbilt, 1984 |
| t83 | Derrick Locke vs. Vanderbilt, 2010 |
| t83 | Ralph Genito vs. Miami (Fla.), 1948 |
| t82 | Pete Venable vs. Bowling Green, 1979 |
| t82 | Bob Kosid vs. Detroit, 1963 |
| t80 | Quentin McCord vs. South Carolina, 1998 |
| t80 | Ken Northington vs. Vanderbilt, 1974 |
| t79 | Donald Russell vs. Eastern Kentucky, 2009 |
| 76 | Moe Williams vs. South Carolina, 1995 |
| t76 | Mark Higgs vs. Rutgers, 1984 |
| t76 | Rodger Bird vs. LSU, 1964 |
| t73 | Braylon Heard vs. UT Martin, 2014 |
| t73 | Randall Cobb vs. Vanderbilt, 2010 |
| t73 | Alfred Rawls vs. LSU, 1989 |
| 73 | Rod Stewart vs. Georgia, 1978 |
| 70 | Derick Logan vs. Vanderbilt, 1996 |
| t70 | Moe Williams vs. Florida, 1993 |
| t70 | Larry Seiple vs. Ole Miss, 1965 |
| t70 | Norman Klein vs. Xavier, 1948 |
| | |

PASSING

| t97 | Tim Couch/Craig Yeast vs. Florida, 1998 |
|-----|---|
| t92 | Dave Bair/Dicky Lyons Sr. vs. Georgia, 1968 |
| 89 | Jared Lorenzen/Derek Smith vs. Georgia, 2000 |
| t88 | Maxwell Smith/Javess Blue vs. Miami (Ohio), 2013 |
| t87 | Tim Couch/Kio Sanford vs. Tennessee, 1997 |
| t86 | Jared Lorenzen/Ernest Simms vs. Georgia, 2000 |
| t83 | Patrick Towles/Javess Blue vs. ULM, 2014 |
| t83 | Randy Jenkins/Allan Watson vs. Indiana, 1980 |
| 82 | Bill Ransdell/Cisco Bryant vs. BGSU, 1985 |
| t80 | Andre' Woodson/Dicky Lyons Jr. vs. Louisville, 2006 |
| t80 | Dusty Bonner/Quentin McCord vs. Vanderbilt, 1999 |
| t80 | Tim Couch/Kio Sanford vs. Louisville, 1997 |
| t80 | Larry McCrimmon/Felix Wilson vs. Florida, 1978 |
| 79 | Patrick Towles/Demarco Robinson vs. UT Martin, 2014 |
| t79 | Andre' Woodson/Scott MItchell vs. Indiana, 2005 |
| t79 | Matt Mumme/Garry Davis vs. Indiana, 1998 |
| t78 | Matt Mumme/Vincent Harrison vs. Vanderbilt, 1998 |
| 78 | Terry Beadles/Larry Seiple vs. Tennessee, 1966 |
| t77 | Pookie Jones/Tim Calvert vs. Cincinnati, 1992 |
| t77 | Derrick Ramsey/Dave Trosper vs. Tennessee, 1975 |
| t77 | Jerry Woolum/Tom Hutchinson vs. LSU, 1961 |
| t76 | Rick Norton/Bob Windsor vs. Auburn, 1965 |
| t75 | Jared Lorenzen/Quentin McCord vs. Georgia, 2000 |
| 75 | Dicky Lyons Sr./Dan Spanish vs. Vanderbilt, 1966 |
| t75 | Rick Norton/Larry Seiple vs. Houston, 1965 |
| | |

PUNTS

ť

| UNIS | |
|------|---|
| 80 | Paul Calhoun vs. Indiana, 1983 |
| 78 | Randy Jenkins vs. Tennessee, 1983 |
| 75 | Bill Hawk vs. Tennessee, 1991 |
| 73 | Ryan Tydlacka vs. Ole Miss, 2010 |
| 72 | Tim Masthay vs. Mississippi State, 2008 |
| 71 | Glenn Pakulak vs. Tennessee, 2002 |
| 71 | Kevin Kelly vs. Mississippi State, 1977 |
| 71 | John Tatterson vs. LSU, 1972 |
| 71 | Dave Hardt vs. Virginia Tech, 1969 |
| 71 | Lou Michaels vs. Florida, 1957 |
| | |
| | |

FIELD GOALS

| 54 | Austin MacGinnis vs. Tennessee, 2014 |
|----|--|
| 53 | Austin MacGinnis vs. Ohio, 2014 |
| 53 | Doug Pelfrey vs. Indiana, 1991 |
| 53 | Doug Pelfrey vs. Cincinnati, 1991 |
| 52 | Taylor Begley vs. Alabama, 2004 |
| 52 | Doug Pelfrey vs. LSU, 1992 |
| 52 | Doug Pelfrey vs. Mississippi State, 1992 |
| 52 | Doug Pelfrey vs. Florida, 1991 |
| 52 | Joey Worley vs. Wisconsin, 1984 |
| 52 | Rick Strein vs. Kansas, 1981 |
| 52 | Joe Bryant vs. Virginia Tech, 1977 |
| 52 | John Pierce vs. Florida, 1974 |
| 51 | Austin MacGinnis vs. Florida, 2014 |
| | |

Joe Bryant vs. Georgia, 1977 Craig McIntosh vs. Ole Miss, 2010 Craig McIntosh vs. Pittsburgh, 2010 Doug Pelfrey vs. Florida, 1992 Doug Pelfrey vs. LSU, 1991 Doug Pelfrey vs. Central Michigan, 1990 Ken Willis vs. North Carolina, 1989 Joey Worley vs. Vanderbilt, 1984 Chris Caudell vs. Kansas State, 1983 **PUNT RETURNS** Dicky Lyons Sr. vs. Houston, 1966 Larry Carter vs. Virginia Tech, 1978 Don Phelps vs. Marquette, 1946 Andy Molls vs. Vanderbilt, 1981 Derek Abney vs. Arkansas, 2002 Craig Yeast vs. South Carolina, 1997 Rafael Little vs. Louisiana-Monroe, 2006 Darrell Cox vs. Florida State, 1961 Derek Abney vs. Mississippi State, 2003 Bill Mitchell vs. Maryland, 1956 Randall Cobb vs. Louisiana-Monroe, 2009 Larry Carter vs. Ole Miss, 1978 Dicky Lyons Sr. vs. Tennessee, 1966 Harry Jones vs. Villanova, 1952 Dicky Lyons Sr. vs. Auburn, 1967 Derek Abney vs. Mississippi State, 2002 Andy Molls vs. Vanderbilt, 1981 Dee Smith vs. Utah State, 1987 Andy Molls vs. Virginia Tech, 1982 Kio Sanford vs. Louisville, 1996 Dicky Lyons Sr. vs. West Virginia, 1966 Calvin Bird vs. Tennessee, 1959 Mike Siganos vs. Georgia, 1975 Emery Clark vs. Georgia, 1949 Larry Carter vs. Bowling Green, 1979 **KICKOFF RETURNS** Derrick Locke vs. Louisville, 2009 Derrick Locke vs. Western Kentucky, 2008 Keenan Burton vs. Louisville, 2006 Derek Abney vs. Florida, 2002 Craig Yeast vs. Florida, 1998 Kurt Johnson vs. Georgia, 1989 David Jones vs. East Carolina, 2008 season (2009 bowl) Rafael Little vs. Idaho State, 2005 Doug Kotar vs. Clemson, 1971 Craig Yeast vs. Vanderbilt, 1997 Winston Guy vs. Georgia, 2008 Kio Sanford vs. Northeast Louisiana, 1994 Derek Abney vs. Vanderbilt, 2002 Craig Yeast vs. South Carolina, 1996 Roger Gann vs. Indiana, 1969 Dicky Lyons Sr. vs. LSU, 1967 Keenan Burton vs. Idaho State, 2005 Rodger Bird vs. Virginia Tech, 1963 Don Phelps vs. Georgia, 1949 Don Phelps vs. Ole Miss, 1946

INTERCEPTION RETURNS

- David Hunter vs. West Virginia, 1968 100
- t97 Darryl Bishop vs. Miss. State, 1972 David Johnson vs. Cincinnati, 1986
- t95 t95 Rodger Bird vs. Auburn, 1964
- Don Frampton vs. Ole Miss, 1949 t93
- Greg Long vs. North Texas State, 1981 t91
- Joe Stephan vs. Florida, 1969 t89
- Darryl Bishop vs. Miss. State, 1973 83
- t82 Quentus Cumby vs. Indiana, 2002
- t81 Dallas Owens vs. LSU. 1977

t80 John Netoskie vs. Miami (Fla.), 1949

t-touchdown



FOOTBALL

300-YARD PASSERS / 100-YARD RECEIVERS


300-YARD PASSERS

Player/Game Yards Jared Lorenzen vs. Georgia, 2000 (39-58-2, 2 TD) 528 Tim Couch vs. Arkansas, 1998 (47-67-1, 3 TD) 499 Tim Couch vs. Louisville, 1998 (29-39-0, 7 TD) 498 Tim Couch vs. Vanderbilt, 1998 (44-53-3, 5 TD) 492 Tim Couch vs. Tennessee, 1997 (35-50-3, 2 TD) 476 453 Jared Lorenzen vs. Vanderbilt, 2001 (26-37-0, 6 TD) 450 Andre' Woodson vs. Vanderbilt, 2006 (29-42-0, 4 TD) 446 Dusty Bonner vs. Louisville, 1999 (34-62-2, 3 TD) Andre' Woodson vs. Tennessee, 2007 (39-62-2, 6 TD) 430 428 Tim Couch vs. Northeast Louisiana, 1997 (34-43-1, 6 TD) 421 Dusty Bonner vs. Georgia, 1999 (33-52-1, 4 TD) Andre' Woodson vs. Florida, 2007 (35-50-0, 5 TD) 415 Tim Couch vs. Louisiana State, 1997 (41-66-3, 4 TD) 410 406 Jared Lorenzen vs. Tennessee, 2001 (34-53-1, 4 TD) 406 Tim Couch vs. Florida, 1998 (40-61-2, 3 TD) 398 Tim Couch vs. Louisville, 1997 (36-50-1, 4 TD) Tim Couch vs. Louisiana State, 1998 (37-50-1, 3 TD) 391 Patrick Towles vs. Mississippi State, 2014 (24-43-0, 2 TD) 390 Jared Lorenzen vs. Vanderbilt. 2000 (33-55-1, 2 TD) 385 Jared Lorenzen vs. South Florida, 2000 (30-57-1, 3 TD) 382 377 Patrick Towles vs. UT Martin, 2014 (20-29-0, 1 TD) Jared Lorenzen vs. Georgia, 2001 (32-54-2, 3 TD) 377 373 Rick Norton vs. Houston, 1965 (19-35-4, 2 TD) 372 Tim Couch vs. Eastern Kentucky, 1998 (32-41-0, 5 TD) Patrick Towles vs. Florida, 2014 (24-45-3, 3 TD) 369 Jared Lorenzen vs. Florida, 2000 (35-59-2, 2 TD) 363 361 Dusty Bonner vs. Tennessee, 1999 (32-50-5, 3 TD) Andre' Woodson vs. Louisiana-Monroe, 2006 (25-35-0, 3 TD) 359 358 Andre' Woodson vs. Florida State, 2007 (32-50-1, 4 TD) 357 Pookie Jones vs. Mississippi State, 1992 (19-32-0, 1 TD) 355 Tim Couch vs. Alabama, 1997 (32-49-3, 4 TD) 354 Maxwell Smith vs. Kent State, 2012 (30-39-0, 4 TD) 353 Mike Hartline vs. Georgia, 2010 (27-43-1, 4 TD) 349 Mike Hartline vs. South Carolina, 2010 (32-42-0, 4 TD) 349 Tim Couch vs. Mississippi State, 1997 (39-61-1, 4 TD) Tim Couch vs. Florida, 1997 (33-59-3, 2 TD) 348 339 Jared Lorenzen vs. Indiana, 2000 (33-48-0, 2 TD) 339 Dusty Bonner vs. Connecticut, 1999 (34-40-0, 4 TD) 338 Tim Couch vs. Mississippi State, 1998 (35-45-1, 2TD) 338 Babe Parilli vs. Cincinnati, 1950 (18-29-0, 5 TD) 337 Tim Couch vs. Tennessee, 1998 (35-56-1, 2 TD) 336 Tim Couch vs. Penn State, 1998 (30-48-2, 2 TD) 335 Andre' Woodson vs. Auburn. 2005 (26-43-1, 1 TD) 334 Tim Couch vs. Indiana, 1997 (24-34-0, 7 TD) Maxwell Smith vs. WKU, 2012 (37-60-4, 2 TD) 332 328 Jared Lorenzen vs. Tennessee, 2000 (24-46-2, 2 TD) 326 Jared Lorenzen vs. Arkansas, 2003 (28-49-1, 2 TD) 326 Tim Couch vs. Georgia, 1998 (34-46-2, 2 TD) Jared Lorenzen vs. Indiana, 2001 (26-47-1, 2 TD) 324 324 Tim Couch vs. Georgia, 1997 (41-55-3, 1TD) 322 Jared Lorenzen vs. Louisville, 2000 (22-34-3, 3 TD) 322 Bill Ransdell vs. Vanderbilt, 1985 (30-56-0, 1 TD) 320 Jared Lorenzen vs. Mississippi State, 2001 (26-46-2 ,2 TD) Tim Couch vs. South Carolina, 1998 (29-42-0, 3 TD) 315 313 Bill Ransdell vs. Bowling Green, 1985 (15-34-1, 1 TD) Maxwell Smith vs. Miami (Ohio), 2013 (15-23-0, 3 TD) 310 Jared Lorenzen vs. Middle Tennessee, 2002 (22-311, 3 TD) 305 304 Jared Lorenzen vs. South Carolina, 2000 (34-52-2, 1 TD) 304 Dusty Bonner vs. Indiana, 1999 (24-31-1, 5 TD) Bill Ransdell vs. Tulane, 1985 (22-34-2, 0 TD) 302 Andre' Woodson vs. Florida Atlantic, 2007 (26-33-1, 5 TD) 301 301 Tim Couch vs. Indiana, 1998 (38-53-4, 1 TD) 300 Mike Hartline vs. Ole Miss, 2010 (27-46-1, 2 TD) Bill Ransdell vs. Cincinnati, 1985 (16-26-2, 2TD) 300

100-YARD RECEIVERS

Yds. Player/Game

- 269 Craig Yeast vs. Vanderbilt, 1998 (16)
- 206 Craig Yeast vs. Florida, 1998 (6)
- 185 Rick Kestner vs. Ole Miss, 1964 (9)
- 177 Chris Matthews vs. South Carolina, 2010 (12)
- 171 Randall Cobb vs. Mississippi State, 2010 (12)
- 171 Keenan Burton vs. Vanderbilt, 2006 (11)
- 170 Dee Smith vs. Tennessee, 1987 (7)



Tim Couch threw for 300 yards in 21 of 23 games during the 1997 and 1998 seasons.

Larry Seiple vs. Houston, 1965 (5) 167 Quentin McCord vs. Tennessee 2000 (6) 157 157 Felix Wilson vs. Florida, 1979 (6) Al Bruno vs. Cincinnati, 1950 (6) 155 Garrett Johnson vs. Florida, 2014 (6) 154 151 James Whalen vs. Georgia, 1999 (10) Larry Seiple vs. Tennessee, 1966 (7) 151 Craig Yeast vs. Louisville, 1998 (9) 150 Kio Sanford vs. Tennessee, 1997 (9) 147 144 Greg Wimberly vs. Florida, 1980 (6) 140 Jim Campbell vs. Bowling Green, 1980 (11) Larry Seiple vs. West Virginia, 1966 (6) 136 135 Steve Parrish vs. Tennessee, 1969 (9) 135 Larry Seiple vs. Auburn, 1965 (3) Steve Johnson vs. LSU, 2007 (7) 134 Javess Blue vs. Tennessee, 2014 (6) 131 131 Lance Mickelsen vs. Northeast Louisiana, 1997 (6) Cornell Burbage vs. Miss. State, 1985 (7) 131 Derek Smith vs. Vanderbilt, 2001 (4) 130 Craig Yeast vs. Northeast Louisiana, 1997 (7) 130 130 Tim Calvert vs. Cincinnati, 1992 (3) 130 Dicky Lyons Sr. vs. Georgia, 1968 (3) Calvin Bird vs. Ole Miss, 1958 (10) 130 Felix Wilson vs. Florida, 1978 (5) 129 128 Steve Johnson vs. Florida, 2007 (8) Phil Logan vs. Florida, 1990 (8) 128 Keenan Burton vs. Louisville, 2006 (4) 127 Quentin McCord vs. Georgia, 2000 (7) 126 125 Craig Yeast vs. Florida, 1997 (10) Steve Johnson vs. Florida State, 2007 (7) 124 124 Dicky Lyons Jr. vs. Florida, 2007 (8) Keenan Burton vs. Central Michigan, 2006 (9) 124 124 Kendrick Shanklin vs. Georgia, 1999 (8) 123 Derek Abney vs. Mississippi State, 2001 (12) Darrell Cox vs. Detroit, 1963 (6) 123 122 Rafael Little vs. Auburn, 2005 (6) 122 Craig Yeast vs. Louisiana State, 1998 (7) James Whalen vs. Indiana, 1999 (10) 121 Jacob Tamme vs. Tennessee, 2006 (7) 120 Quentin McCord vs. South Florida, 2000 (6) 120 120 Kio Sanford vs. Louisville, 1997 (6) 119 James Whalen vs. South Carolina, 1999 (9) Derek Abney vs. Tennessee, 2001 (10) 118

- 118 Eric Pitts vs. Cincinnati, 1985 (6)
- 118 Bob Windsor vs. Auburn, 1965 (5)
- 117 Dicky Lyons Jr. vs. Mississippi State, 2006 (8)
- 117 Anthony White vs. South Carolina, 1998 (8)

ANNUAL PUNTING LEADERS

| Yr | Player | No | Yards | Avg | Long | | | |
|--------------|----------------------------------|----------|----------------|--------------|----------|--|--|--|
| 2014 | Landon Foster | 66 | 2,810 | 42.2 | 60 | | | |
| 2013 | Landon Foster | 68 | 2,807 | 41.3 | 59 | | | |
| 2012 | Landon Foster | 61 | 2,617 | 42.9 | 58 | | | |
| 2011 | Ryan Tydlacka | 79 | 3,448 | 43.6 | 64 | | | |
| 2010 2009 | Ryan Tydlacka Ryan Tydlacka | 47 64 | 2,059 | 43.8 | 73 59 | | | |
| 2009 | Tim Masthay | 64 53 | 2,557 2,397 | 40.0 45.2 | 59 72 | | | |
| 2000 | Tim Masthay | 50 | 1,992 | 39.8 | 63 | | | |
| 2006 | Tim Masthay | 50 | 1,959 | 39.2 | 60 | | | |
| 2005 | Tim Masthay | 54 | 1,965 | 36.4 | 59 | | | |
| 2004 | Sevin Sucurovic | 34 | 1,493 | 43.9 | 61 | | | |
| 2003 | Anthony Thornton | 65 | 2,715 | 41.5 | 58 | | | |
| 2002 | Glenn Pakulak | 66 | 3,008 | 45.6 | 71 | | | |
| 2001 | Glenn Pakulak | 56 | 2,492 | 44.5 | 69 | | | |
| 2000 1999 | Seth Hanson | 33 47 | 1,223 | 37.1 42.7 | 55 | | | |
| 1999 | Andy Smith Jimmy Carter | 47 38 | 2,009 1,491 | 42.7 39.2 | 59 58 | | | |
| 1997 | Jimmy Carter | 39 | 1,569 | 40.2 | 64 | | | |
| 1996 | Jimmy Carter | 91 | 3,597 | 39.5 | 68 | | | |
| 1995 | Jimmy Carter | 61 | 2,171 | 35.6 | 65 | | | |
| 1994 | Nicky Nickels | 64 | 2,554 | 39.9 | 58 | | | |
| 1993 | Nicky Nickels | 28 | 1,073 | 38.3 | 68 | | | |
| 1992 | Jason Todd | 57 | 2,198 | 38.6 | 55 | | | |
| 1991 | Bill Hawk | 54 | 2,255 | 41.8 | 75 | | | |
| 1990 | Bill Hawk | 67 | 2,701 | 40.3 | 68 | | | |
| 1989 1988 | Bill Hawk Jeff Nelson | 64 33 | 2,392 1,355 | 37.4 41.1 | 59 58 | | | |
| 1987 | Jay Tesar | 53 54 | 2,152 | 39.9 | 60 | | | |
| 1986 | Jeff Nelson | 41 | 1,648 | 40.2 | 67 | | | |
| 1985 | Jay Tesar | 68 | 2,758 | 40.6 | 67 | | | |
| 1984 | Paul Calhoun | 60 | 2,677 | 44.6 | 62 | | | |
| 1983 | Paul Calhoun | 69 | 2,981 | 43.2 | 80 | | | |
| 1982 | Paul Calhoun | 59 | 2,446 | 41.5 | 60 | | | |
| 1981 | Randy Jenkins | 66 | 2,542 | 37.7 | 60 | | | |
| 1980 | Randy Jenkins | 45 | 1,783 | 39.6 | 67 | | | |
| 1979 1978 | Chris Poulton Kevin Kelly | 51 58 | 1,884 2,007 | 36.9 34.6 | 55 52 | | | |
| 1977 | Kevin Kelly | 58 | 2,305 | 39.7 | 71 | | | |
| 1976 | Pete Gemmill | 48 | 1,847 | 38.5 | 64 | | | |
| 1975 | Pete Gemmill | 61 | 2,276 | 37.3 | 66 | | | |
| 1974 | John Tatterson | 52 | 2,164 | 41.6 | 56 | | | |
| 1973 | John Tatterson | 64 | 2,337 | 36.5 | 55 | | | |
| 1972 | John Tatterson | 75 | 2,992 | 39.9 | 71 | | | |
| 1971 | Gary Knutson | 65 | 2,345 | 36.1 | 48 | | | |
| 1970 | Dave Hardt | 90 | 3,471 | 38.6 | 65 | | | |
| 1969 1968 | Dave Hardt Dave Hardt | 80 78 | 3,257 3,009 | 40.7 38.4 | 71 56 | | | |
| 1967 | Dicky Lyons | 46 | 1,733 | 38.5 | 67 | | | |
| 1966 | Larry Seiple | 40 64 | 2,443 | 38.2 | 64 | | | |
| 1965 | Larry Seiple | 55 | 2,188 | 39.8 | 66 | | | |
| 1964 | Larry Seiple | 35 | 1,475 | 42.1 | 63 | | | |
| 1963 | Rodger Bird | 42 | 1,469 | 34.9 | 63 | | | |
| 1962 | Darrell Cox | 58 | 2,142 | 36.9 | 65 | | | |
| 1961 | Darrell Cox | 50 | 1,746 | 34.9 | 53 | | | |
| 1960 | Charles Sturgeon | 33 | 1,192 | 36.1 | 51 | | | |
| 1959 1958 | Charles Sturgeon Doug Shively | 43 40 | 1,442 1,420 | 33.5 35.5 | 52 54 | | | |
| 1958 | Lou Michaels | 40 47 | 1,420 | 40.6 | 71 | | | |
| 1956 | Lou Michaels | 57 | 2,185 | 38.3 | 61 | | | |
| 1955 | Lou Michaels | 18 | 757 | 42.1 | 67 | | | |
| 1954 | Bradley Mills | 29 | 1,000 | 34.5 | - | | | |
| 1953 | Steve Meilinger | 35 | 1,288 | 36.8 | - | | | |
| 1952 | Jim Mayo | 34 | 1,091 | 32.1 | - | | | |
| 1951 | Babe Parilli | 63 | 2,284 | 34.7 | - | | | |
| 1950 | Dom Fucci | 50 36 | 2,047 | 40.9 35.6 | - | | | |
| 1949 1948 | Dom Fucci George Blanda | 36 58 | 1,282 2,346 | 35.6 40.4 | | | | |
| 1940 | George Blanda | - | 2,040 | 39.4 | _ | | | |
| 1946 | George Blanda | 28 | 1,106 | 39.5 | - | | | |
| | | | | | | | | |

- 117 Ray Barga vs. Indiana, 1972 (7)
- 116 Matt Roark vs. Ole Miss, 2011 (7)
- 116 Matt Roark vs. Mississippi State, 2011 (13)
- 116 Randall Cobb vs. Tennessee, 2010 (13)
- 116 Steve Parrish vs. Vanderbilt, 1969 (10)
- 115 Keenan Burton vs. Louisiana-Monroe. 2006 (9)
- 115 Tommy Cook vs. Indiana, 2001 (7)
- 115 Quentin McCord vs. Florida, 2000 (5)



100-YARD RECEIVERS, CONT.

FOOTBALL

186

176

171

170

169 168

167

166

165 164

163

161

160

160 159

159 159

158

157 156

153

152

151

151 151

148

147

147 145

145

144 144

144

143

143

143

141 140

140 139

138 137

137

136

135

135 135

135

134

133 133

133

133

132

132 132

131

131

130

130

130

130

130

130

130

129

129

128

128 128

128

ANNUAL SCORING LEADERS

| | | | | 1 11 | |
|--------------|--------------------------------|----------|---------|---------|----------|
| Yr | Player | TD | PAT | FG | Pts |
| 2014 | Austin MacGinnis | 0 | 41 | 21 | 104 |
| 2013 | Joe Mansour | 1 | 28 | 12 | 70 |
| 2012 | Craig McIntosh | 0 | 27 | 8 | 51 |
| 2011 | Craig McIntosh | 0 13 | 20 2 | 12 0 | 56 82 |
| 2010 2009 | Randall Cobb Randall Cobb | 13 15 | 2 | 0 | 82 90 |
| 2003 | Lones Seiber | 0 | 34 | 11 | 67 |
| 2007 | Lones Seiber | 0 | 51 | 16 | 99 |
| 2006 | Keenan Burton | 13 | 0 | 0 | 78 |
| 2005 | Taylor Begley | 0 | 27 | 12 | 63 |
| 2004 | Taylor Begley | 0 | 20 | 9 | 47 |
| 2003 | Taylor Begley | 0 | 40 | 6 | 58 |
| 2002 | Artose Pinner | 15 7 | 0 0 | 0 0 | 90 |
| 2001 2000 | Derek Abney Seth Hanson | 0 | 23 | 15 | 42 68 |
| 1999 | Marc Samuel | 0 | 35 | 14 | 77 |
| 1998 | Craig Yeast | 15 | 0 | 0 | 90 |
| 1997 | Craig Yeast | 12 | 0 | 0 | 72 |
| 1996 | Brian Johnson | 0 | 16 | 5 | 31 |
| 1995 | Moe Williams | 17 | 0 | 0 | 102 |
| 1994 | Moe Williams | 5 | 0 | 0 | 30 |
| 1993 1992 | Pookie Jones Doug Pelfrey | 6 0 | 0 21 | 0 14 | 36 63 |
| 1992 | Doug Pelfrey | 0 | 21 | 14 | 63 50 |
| 1991 | Al Baker | 12 | 20 | 0 | 72 |
| 1989 | Ken Willis | 0 | 13 | 17 | 64 |
| 1988 | Ken Willis | 0 | 21 | 12 | 57 |
| 1987 | Joey Worley | 0 | 26 | 14 | 68 |
| 1986 | Joey Worley | 0 | 19 | 17 | 70 |
| 1985 | Joey Worley | 0 14 | 15 0 | 19 0 | 72 84 |
| 1984 1983 | George Adams George Adams | 14 8 | 1 | 0 | 04 50 |
| 1982 | George Adams | 5 | 1 | 0 | 32 |
| 1981 | Tom Griggs | 0 | 14 | 6 | 32 |
| 1980 | Tom Griggs | 0 | 16 | 9 | 43 |
| 1979 | Chris Jones | 7 | 2 | 0 | 46 |
| 1978 | Tom Griggs | 0 | 15 | 6 | 33 |
| 1977 | Derrick Ramsey | 13 10 | 1 0 | 0 0 | 80 60 |
| 1976 1975 | Derrick Ramsey John Pierce | 0 | 12 | 10 | 42 |
| 1974 | Mike Fanuzzi | 11 | 0 | 0 | 66 |
| 1973 | Sonny Collins | 13 | 1 | Ő | 80 |
| 1972 | Gary Knutson | 6 | 0 | 0 | 36 |
| 1971 | Lee Clymer | 4 | 0 | 0 | 24 |
| 1970 | Bob Jones | 0 | 9 | 10 | 39 |
| 1969 | Bob Jones | 0 11 | 8 0 | 4 0 | 20 66 |
| 1968 1967 | Dicky Lyons Dicky Lyons | 11 | 4 | 1 | 00 73 |
| 1966 | Larry Seiple | 5 | 2 | 0 | 34 |
| 1965 | Rodger Bird | 13 | 0 | 0 | 78 |
| 1964 | Rodger Bird | 10 | 0 | 0 | 60 |
| 1963 | Rodger Bird | 4 | 0 | 0 | 24 |
| | Darrell Cox | 4 | 0 | 0 | 24 |
| 1060 | Ken Bocard | 4 4 | 0 0 | 0 0 | 24 24 |
| 1962 1961 | Perky Bryant Tom Hutchinson | 4 | 3 | 0 | 24 30 |
| 1960 | Tom Hutchinson | 5 | 0 | 0 | 30 |
| | Calvin Bird | 5 | 0 0 | 0 | 30 |
| | Bill Ransdell | 5 | 0 | 0 | 30 |
| 1959 | Calvin Bird | 8 | 7 | 0 | 55 |
| 1958 | Calvin Bird | 10 | 5 | 0 | 65 |
| 1957 | Bobby Cravens | 4 | 0 | 0 | 24 |
| 1956 1955 | Delmar Hughes | 2 9 | 14 8 | 0 0 | 26 62 |
| 1955 1954 | Bob Hardy Bob Hardy | 9 4 | o 5 | 0 | 62 29 |
| 1953 | Bob Hardy | 5 | 7 | 0 | 37 |
| 1952 | Steve Meilinger | 8 | 0 | 0 | 48 |
| 1951 | Harry Jones | 5 | 29 | 1 | 62 |
| 1950 | Wilbur Jamerson | 12 | 0 | 0 | 72 |
| 1949 | Don Phelps | 7 | 1 | 0 | 43 |
| 1948 | W. Jones/C. Webb | 5 | 0 | 0 | 30 |
| 1947 1946 | Don Phelps Don Phelps | 5 7 | 0 0 | 0 0 | 30 42 |
| 1340 | Don Frieips | 1 | 0 | 0 | 42 |
| | | | | | |

| 115 | James Whalen vs. Louisville, 1999 (8) |
|-----|---|
| 115 | Allan Watson vs. Tulane, 1980 (5) |
| 114 | Ryan Timmons vs. Mississippi State, 2014 (5) |
| 114 | Javess Blue vs. Miami (Ohio), 2013 (6) |
| 114 | Chris Matthews vs. Florida, 2010 (6) |
| 114 | Rafael Little vs. Vanderbilt, 2006 (8) |
| 114 | James Whalen vs. Tennessee, 1999 (8) |
| 114 | Howard Schnellenberger vs. Vanderbilt, 1954 (8) |
| 113 | Dicky Lyons Jr. vs. Eastern Kentucky, 2007 (6) |
| 113 | Derek Abney vs. Vanderbilt, 2001 (7) |
| 113 | |
| | Craig Yeast vs. Eastern Kentucky, 1998 (7) |
| 113 | Tom Hutchinson vs. Georgia, 1961 (5) |
| 112 | Aaron Boone vs. Louisiana State, 2002 (3) |
| 112 | Allan Watson vs. Georgia, 1980 (7) |
| 112 | Rick Kestner vs. Tennessee, 1964 (7) |
| 111 | Steve Johnson vs. Arkansas, 2007 (7) |
| 111 | Scott Mitchell vs. Tennessee, 2004 (9) |
| 111 | Aaron Boone vs. Middle Tennessee, 2002 (6) |
| 110 | Joe Jacobs vs. Virginia Tech, 1967 (7) |
| 110 | Dave Chapman vs. Xavier, 1960 (4) |
| 110 | Howard Schnellenberger vs. Villanova, 1955 (7) |
| 109 | Javess Blue vs. ULM, 2014 (3) |
| 109 | Alfonso Smith vs. Arkansas, 2008 (5) |
| 109 | Keenan Burton vs. Kent State, 2007 (7) |
| 109 | Dave Gash vs. Georgia, 1960 (4) |
| 108 | Randall Cobb vs. Ole Miss, 2010 (6) |
| 108 | Derrick Locke vs. Ole Miss, 2010 (8) |
| 108 | Alfonso Smith vs. Arkansas, 2008 (5) |
| 108 | |
| | Rafael Little vs. Tennessee, 2007 (11) |
| 108 | Derek Smith vs. Georgia, 2000 (5) |
| 108 | Chris Derry vs. Tulane, 1985 (7) |
| 108 | Dan Spanish vs. Vanderbilt, 1966 (4) |
| 108 | Steve Meilinger vs. Ole Miss, 1952 (4) |
| 108 | Steve Meilinger vs. Villanova, 1951 (4) |
| 107 | Rick Massie vs. Clemson, 1981 (7) |
| 106 | Rafael Little vs. Georgia, 2004 (6) |
| 106 | Rick Massie vs. Tennessee, 1981 (4) |
| 106 | Dan Spanish vs. Ole Miss, 1965 (7) |
| 106 | Steve Meilinger vs. Florida, 1953 (5) |
| 105 | Kevin Coleman vs. Arkansas, 1998 (6) |
| 104 | Jacob Tamme vs. Tennessee, 2007 (9) |
| 104 | Allan Watson vs. Indiana, 1980 (2) |
| 103 | Kevin Coleman vs. Mississippi State, 1998 (8) |
| 103 | Derek Homer vs. Alabama, 1997 (3) |
| 103 | Andy Murray vs. LSU, 1986 (6) |
| 103 | Greg Wimberly vs. Vanderbilt, 1980 (4) |
| 102 | La'Rod King vs. Ole Miss, 2011 (3) |
| 102 | Aaron Boone vs. Arkansas, 2002 (7) |
| 102 | Derek Smith vs. Mississippi State, 2000 (6) |
| 102 | |
| | Craig Yeast vs. Tennessee, 1998 (7) |
| 101 | Randall Cobb vs. Charleston Southern, 2010 (4) |
| 101 | Neal Clark vs. Florida, 1991 (8) |
| 100 | Aaron Boyd vs. Kent State, 2012 (11) |
| 100 | La'Rod King vs. Central Michigan, 2011 (5) |
| 100 | Keenan Burton vs. Florida Atlantic, 2007 (6) |
| 100 | Keenan Burton vs. Auburn, 2005 (7) |
| 100 | Chris Bernard vs. Indiana, 2003 (3) |
| 100 | Kevin Coleman vs. Georgia, 1998 (6) |
| 100 | Craig Yeast vs. Georgia, 1998 (8) |
| 100 | Jimmy Robinson vs. LSU, 1997 (8) |
| 100 | John Bolden vs. LSU, 1988 (3) |
| 100 | JUINT DUILETT VS. LOU, 1300 (J) |

100-YARD RUSHERS


ards Player/Game 99 Moe Williams vs. South Carolina, 1995 2 Moe Williams vs. Cincinnati, 1995 Moe Williams vs. Mississippi State, 1995 88 Ivy Joe Hunter vs. Vanderbilt, 1986 88 9 Sonny Collins vs. Mississippi State, 1973 Artose Pinner vs. Vanderbilt, 2002 Mike Fanuzzi vs. Miami (Ohio), 1974 Rafael Little vs. Vanderbilt, 2005 8 12 Alfred Rawls vs. LSU, 1989 Mark Higgs vs. Ole Miss, 1987 Sonny Collins vs. LSU, 1975 192

Derick Logan vs. Mississippi State, 1996 Sonny Collins vs. Tulane, 1973 Bill Leskovar vs. LSU, 1950 Randall Cobb vs. Vanderbilt, 2010 Mark Higgs vs. Ohio, 1987 Mark Higgs vs. Virginia Tech, 1987 Sonny Collins vs. Tulane, 1974 Derrick Locke vs. Akron, 2010 Dicky Lyons Sr. vs. Tennessee, 1967 Moe Williams vs. Auburn, 1995 Artose Pinner vs. Middle Tennessee, 2002 Sonny Collins vs. Maryland, 1975 Sonny Collins vs. Indiana, 1974 Mike Fanuzzi vs. Tennessee, 1973 Moe Williams vs. Georgia, 1993 Al Baker vs. LSU, 1990 Larry Seiple vs. Ole Miss, 1965 Mark Higgs vs. Utah State, 1987 Rodger Bird vs. Virginia Tech, 1963 Sonny Collins vs. Georgia, 1973 Bobby Cravens vs. Georgia Tech, 1958 Rafael Little vs. Florida State, 2007 Rafael Little vs. Louisville, 2007 Moe Williams vs. Tennessee, 1995 Al Baker vs. Vanderbilt, 1990 CoShik Williams vs. Jacksonville State, 2011 Moe Williams vs. Georgia, 1994 Sonny Collins vs. Georgia, 1974 Derrick Locke vs. Vanderbilt, 2010 George Adams vs. Indiana, 1984 Derrick Locke vs. Vanderbilt, 2009 George Adams vs. North Texas State, 1984 Charles Sturgeon vs. Georgia, 1959 Dyshawn Mobley vs. Tennessee, 2013 Artose Pinner vs. Louisiana State, 2002 George Adams vs. Tulane, 1984 Artose Pinner vs. Indiana, 2002 Derick Logan vs. Georgia, 1996 Sonny Collins vs. Penn State, 1975 Ralph Genito vs. Miami (Fla.), 1948 Shawn Donigan vs. LSU, 1979 Derek Homer vs. Tennessee, 1997 Mark Higgs vs. Tennessee, 1987 Gary Knutson vs. Mississippi State, 1972 Rafael Little vs. South Carolina, 2007 Rafael Little vs. Eastern Kentucky, 2007 George Adams vs. Vanderbilt, 1983 George Adams vs. Vanderbilt, 1982 Chris Jones vs. Bowling Green, 1979 Al Baker vs. Georgia, 1990 Mark Higgs vs. Vanderbilt, 1987 Sonny Collins vs. Kansas, 1975 Rodger Bird vs. Vanderbilt, 1965 Rafael Little vs. Vanderbilt. 2006 Derick Logan vs. Vanderbilt, 1996 Alfred Rawls vs. Alabama, 1988 Jojo Kemp vs. South Carolina, 2014 Anthony White vs. Indiana, 1997 Shane Boyd vs. Indiana, 2004 Artose Pinner vs. Ole Miss, 2001 Anthony White vs. Indiana, 1999 Derek Homer vs. Mississippi State, 1998 Pookie Jones vs. Kent. 1993 Alfred Rawls vs. North Carolina, 1989 Darrell Cox vs. Miami (Fla.), 1963 Moe Williams vs. East Carolina, 1993 Bob Windsor vs. West Virginia, 1966 Alfred Rawls vs. Georgia, 1988 Mark Higgs vs. Vanderbilt, 1984 Ivy Joe Hunter vs. Southern Mississippi, 1986 Sonny Collins vs. North Carolina, 1973

- 127 Sonny Collins vs. Auburn, 1974
- Stanley "Boom" Williams vs. Louisville, 2014 126
- Josh Clemons vs. Central Michigan, 2011 126
- Derrick Locke vs. Auburn, 2009 126 Artose Pinner vs. Florida, 2000 125
- Mark Higgs vs. Mississippi State, 1985 125
- 125
- Chris Jones vs. Vanderbilt, 1979







Anthony White (left) and Rafael Little (right) are the only Wildcats who have 100 rushing and 100 receiving yards in the same game. Little accomplished the feat twice.

110

109

125 Bill Ransdell vs Xavier 1960 124 Matt Roark vs. Tennessee, 2011 124 Rafael Little vs. Auburn, 2005 Alfred Rawls vs. Rutgers, 1989 124 Raymond Sanders vs. Samford, 2012 123 Derek Homer vs. Louisville, 1998 123 122 Chris Jones vs. Ole Miss, 1979 Terry Henry vs. LSU, 1979 122 Randy Brooks vs. LSU, 1977 121 Derrick Ramsey vs. Tennessee, 1975 121 Rafael Little vs. South Carolina, 2005 120 120 Moe Williams vs. Indiana, 1995 Shawn Donigan vs. Ole Miss, 1979 120 120 Sonny Collins vs. Virginia Tech, 1975 Rafael Little vs. Tennessee, 2006 119 Chad Scott vs. Ball State, 2001 119 119 Chad Scott vs. Mississippi State, 2000 119 Anthony White vs. Connecticut, 1999 119 Bill Leskovar vs. North Texas State, 1950 Derrick Ramsey vs. Vanderbilt, 1976 118 Sonny Collins vs. Indiana, 1972 118 118 Rodger Bird vs. West Virginia, 1965 117 Artose Pinner vs. South Carolina, 2002 Anthony White vs. Alabama, 1997 117 Moe Williams vs. Georgia, 1995 117 117 Moe Williams vs. South Carolina, 1994 117 Allen Felch vs. Cincinnati, 1952 Braylon Heard vs. UT Martin, 2014 116 Artose Pinner vs. Texas-El Paso, 2002 116 116 Mark Higgs vs. Rutgers, 1984 Larry Seiple vs. Auburn, 1966 116 Raymond Sanders vs. Kent State, 2012 115 Marc Logan vs. Mississippi State, 1985 115 Rafael Little vs. Mississippi State, 2005 114 114 George Adams vs. Rutgers, 1984 George Adams vs. Kansas, 1982 114 114 Mike Fanuzzi vs. Indiana, 1974 Sonny Collins vs. Vanderbilt, 1972 113 112 Rafael Little vs. Florida Atlantic, 2007 Marc Logan vs. Cincinnati, 1985 112 112 Terry Henry vs. Utah State, 1980 Chris Jones vs. Tennessee, 1979 112 Sonny Collins vs. Indiana, 1973 112 112 Bob Kosid vs. Detroit, 1963 112 Sonny Collins vs. Virginia Tech, 1974 Rodger Bird vs. Auburn, 1964 112 CoShik Williams vs. Ole Miss, 2011 111 111 Artose Pinner vs. Georgia, 2002 Derrick Ramsey vs. Vanderbilt, 1977 111 111 Mike Fanuzzi vs. Virginia Tech, 1974 Larry Seiple vs. West Virginia, 1965 111 111 Darrell Cox vs. Tennessee, 1962

Donald Russell vs. Charleston Southern, 2010

George Adams vs. Tennessee, 1984

110

110

109 Arliss Beach vs. Vanderbilt, 2003 Moe Williams vs. Florida, 1993 109 109 Matt Riazzi vs. Tennessee, 1992 109 Randy Brooks vs. Utah State, 1980 109 Sonny Collins vs. Auburn, 1975 109 Roger Gann vs. West Virginia, 1969 Arliss Beach vs. Texas-El Paso, 2002 108 Anthony White vs. South Carolina, 1998 108 108 Damon Hood vs. Louisville, 1994 108 Tom Fillion vs. Ole Miss, 1951 Derek Homer vs. South Carolina, 1997 107 107 Raymond McLaurin vs. LSU, 1995 Alfred Rawls vs. Indiana, 1989 107 Chad Scott vs. South Florida, 2000 106 106 Moe Williams vs. LSU, 1993 106 George Adams vs. Kent State, 1984 106 Chris Hill vs. Penn State, 1976 106 Terry Beadles vs. North Carolina, 1966 106 Norman Klein vs. Xavier, 1948 105 Tony Dixon vs. Indiana, 2004 105 Artose Pinner vs. South Carolina, 2001 105 Lawrence Lee vs. Vanderbilt, 1981 Lawrence Lee vs. Tennessee, 1981 105 105 Rod Stewart vs. Georgia, 1978 105 Larry Jones vs. Clemson, 1952 105 Steve Meilinger vs. Tulane, 1952 Stanley "Boom" Williams vs. ULM, 2014 104 104 Derrick Locke vs. Louisville, 2010 Rafael Little vs. Idaho State, 2005 104 Artose Pinner vs. Mississippi State, 2002 104 Donnie Redd vs. Indiana, 1992 104 104 Marc Logan vs. Indiana, 1984 Pete Venable vs. Bowling Green, 1979 104 Rod Stewart vs. North Carolina, 1976 104 104 Steve Campassi vs. Maryland, 1975 Bernie Scruggs vs. Georgia, 1970 104 104 Rodger Bird vs. LSU, 1964 103 Derrick Locke vs. Florida, 2010 103 Derrick Locke vs. Mississippi State, 2009 103 Rod Stewart vs. Penn State, 1976 103 Roger Gann vs. Vanderbilt, 1969 103 Bob Dougherty vs. Tennessee, 1955 102 Derrick Locke vs. Western Kentucky, 2010 102 Rafael Little vs. Kent State, 2007 Glenn Shaw vs. Mississippi State, 1958 102 Jalen Whitlow vs. Alabama State, 2013 101 101 Randall Cobb vs. Tennessee, 2009 Rodger Bird vs. Detroit, 1964 101 100 Ivy Joe Hunter vs. Indiana, 1987 100 George Adams vs. LSU, 1983

Steve Meilinger vs. Florida, 1952

Randall Cobb vs. Auburn, 2009


ANNUAL KICKOFF RETURN LEADERS

| Yr | Player | No | Yds | Avg | TD | Long |
|--------------|-----------------------------------|----------|------------|--------------|--------|----------|
| 2014 | S. "Boom" Williams | 19 | 511 | 26.9 | 0 | 75 |
| 2013 | Javess Blue | 25 | 510 | 20.4 | 0 | 42 |
| 2012 | DeMarcus Sweat | 25 | 512 | 20.5 | 0 | 51 |
| 2011 | Mychal Bailey | 29 | 600 | 20.7 | 0 | 36 |
| 2010 | Derrick Locke | 15 | 395 | 26.3 | 0 | 40 |
| 2009 | Derrick Locke | 23 | 639 | 27.8 | 1 | 100 |
| 2008 2007 | Winston Guy Keenan Burton | 10 28 | 291 679 | 29.1 24.2 | 0 0 | 96 42 |
| 2007 | Keenan Burton | 31 | 765 | 24.2 | 1 | 100 |
| 2005 | Draak Davis | 18 | 461 | 25.6 | 0 | 39 |
| 2004 | Draak Davis | 23 | 438 | 19.0 | 0 | 29 |
| 2003 | Derek Abney | 32 | 772 | 24.1 | 0 | 48 |
| 2002 | Derek Abney | 30 | 804 | 26.8 | 2 | 100 |
| 2001 | Derek Abney | 33 | 739 | 22.4 | 0 | 38 |
| 2000 1999 | Kendrick Shanklin Dougie Allen | 34 8 | 730 246 | 21.5 30.8 | 0 0 | 45 53 |
| 1998 | Craig Yeast | 14 | 410 | 29.3 | 1 | 100 |
| 1997 | Craig Yeast | 15 | 345 | 23.0 | 1 | 97 |
| 1996 | Kio Sanford | 15 | 240 | 16.0 | 0 | 33 |
| 1995 | Kio Sanford | 23 | 554 | 24.1 | 0 | 57 |
| 1994 | Kio Sanford | 33 | 820 | 24.9 | 1 | 96 |
| 1993 | Clyde Rudolph | 10 | 209 | 20.9 | 0 | 44 |
| 1992 | Kurt Johnson | 19 | 330 | 17.4 | 0 0 | 29 |
| 1991 1990 | Kurt Johnson John Bolden | 21 21 | 406 407 | 19.3 19.4 | 0 | 52 43 |
| 1989 | Kurt Johnson | 21 | 537 | 25.6 | 1 | 100 |
| 1988 | Ivy Joe Hunter | 12 | 272 | 22.7 | 0 | 37 |
| 1987 | Dee Smith | 12 | 291 | 24.3 | 0 | 75 |
| 1986 | Cornell Burbage | 15 | 347 | 23.1 | 0 | 57 |
| 1985 | Marc Logan | 17 | 285 | 16.8 | 0 | 36 |
| 1984 1983 | Marc Logan Tony Mayes | 11 14 | 289 375 | 26.2 26.7 | 0 0 | 44 48 |
| 1982 | George Adams | 14 | 345 | 20.7 | 0 | 40 55 |
| 1981 | Tom Petty | 6 | 144 | 24.0 | Ő | 33 |
| 1980 | Tom Petty | 12 | 219 | 18.3 | 0 | 41 |
| 1979 | Tom Petty | 19 | 382 | 20.1 | 0 | 49 |
| 1978 | Henry Parks | 14 | 334 | 23.9 | 0 | 57 |
| 1977 | Dallas Owens | 8 13 | 120 | 15.0 | 0 0 | 24 |
| 1976 1975 | Chris Hill Steve Campassi | 10 | 270 195 | 20.5 19.5 | 0 | 31 28 |
| 1974 | Dallas Owens | 15 | 301 | 20.1 | Ő | 37 |
| 1973 | Greg Woods | 11 | 158 | 14.4 | 0 | 33 |
| 1972 | Steve Campassi | 15 | 277 | 18.5 | 0 | 43 |
| 1971 | Doug Kotar | 24 | 589 | 24.5 | 1 | 98 |
| 1970 | David Hunter | 25 | 489 | 19.2 | 0 | - |
| 1969 1968 | Roger Gann | 18 22 | 391 447 | 21.7 20.3 | 1 0 | 95 34 |
| 1967 | Dicky Lyons Dicky Lyons | 18 | 447 | 20.3 | 1 | 95 |
| 1966 | Dicky Lyons | 16 | 267 | 16.8 | Ó | 31 |
| 1965 | Rodger Bird | 18 | 382 | 21.2 | 0 | 36 |
| 1964 | Frank Antonini | 11 | 222 | 20.1 | 0 | 39 |
| 1963 | Rodger Bird | 11 | 332 | 30.1 | 1 | 92 |
| 1962 | Darrell Cox | 14 | 296 | 21.1 | 0 | 37 |
| 1961 | Bill Ransdell Billy Bird | 7 7 | 161 149 | 23.0 21.2 | 0 0 | 31 28 |
| 1960 | Calvin Bird | 14 | 344 | 24.5 | 0 | 66 |
| 1959 | Calvin Bird | 14 | 426 | 30.4 | 1 | 89 |
| 1958 | Calvin Bird | 9 | 231 | 23.6 | 0 | 40 |
| 1957 | Bobby Cravens | 12 | 239 | 20.0 | 0 | 32 |
| 1956 | Bobby Cravens | 9 | 180 | 20.0 | 0 | 35 |
| 1955 | Don Netoskie | 9 | 175 | 19.5 | 0 | 26 |
| 1954 1953 | Dick Mitchell Steve Meilinger | 9 7 | 158 127 | 17.7 18.1 | 0 0 | - |
| 1953 | Larry Jones | 11 | 232 | 21.1 | 0 | - |
| 1951 | Harry Jones | 17 | 435 | 25.6 | 0 | - |
| 1950 | Not reported | | | | | |
| 1949 | Don Phelps | 7 | 231 | 33.0 | 0 | - |
| 1948 | Ralph Genito | 6 | 124 | 20.6 | 0 | - |
| 1947 | Don Phelps | 9 | 163 | 18.8 | 0 | - |
| 1946 | Bill Chambers | 8 | 242 | 30.2 | - | - |





COMMONWEALTH STADIUM



Commonwealth Stadium is undergoing a \$120 million renovation that is scheduled to be complete in time for the 2015 season.

The renovation includes a new look for the exterior of the stadium, along with redesigned concourses, new concession stands and restrooms, additional suites, new loge boxes, two new club areas, a new press box a new recruiting room and upgraded team support facilities. A new artificial turf playing surface also is being installed, providing sure footing regardless of the weather or time of year.

Commonwealth Stadium has had several upgrades over the years and the most recent change was in 2011 as new video boards were installed in each end zone of the stadium. The two boards, each measuring 39 by 79 feet, bring a total of 6,162 square feet of video capability to the stadium. Installed by Daktronics, the project cost approximately \$6 million dollars. Along with the video boards, a "ribbon board" was installed around the upper deck of the stadium, adding more information and enjoyment to the fan experience.

The updates further enhance the home

Commonwealth Stadium is undergoing a \$120 million renovation in time for the 2015 season.

> of Kentucky football, which is now in its 43rd season as the lair of the Wildcats. When constructed in 1973, Commonwealth Stadium had a capacity of 57,800 and was completed at a cost of \$12 million by the firm of Huber, Hunt and Nichols. The stadium and parking areas rest on an 86-acre plot that was once part of the UK Experimental Station Farm Grounds.

> The stadium was officially opened on Sept. 15, 1973, as the Wildcats moved into their new home after spending 48 years at Stoll Field/McLean Stadium across from Memorial Coliseum. Kentucky defeated Virginia Tech in the stadium opener, 31-26, as quarterback Ernie Lewis ran for two touchdowns and threw for another TD to lead the Wildcats. Since its opening, Kentucky has played 270 games in the friendly confines, including a 143-123-4 (.537) record.

The playing area was named C.M. Newton Field, in honor of the former UK director of athletics, in 2001.

The stadium was expanded in 1999. Both

end zones were enclosed, along with the construction of 40 suites, 10 in each corner of the stadium. The project was handled by HNTB

of Kansas City, Mo., and Turner Construction of Cincinnati, Ohio. A total of \$27.6 million was allocated for the expansion, which also included the original Mitsubishi Diamond Vision video boards, new scoreboards and additional restrooms and concession stands. The attendance capacity was 67,942 in 2012 but will be less this year as construction has eliminated an undetermined number of seats.

Since the 1999 expansion, UK has averaged 63,408 fans per game and ranked in the nation's top 25 teams in attendance for 11 seasons. Every single game and season attendance record has been broken in recent years.

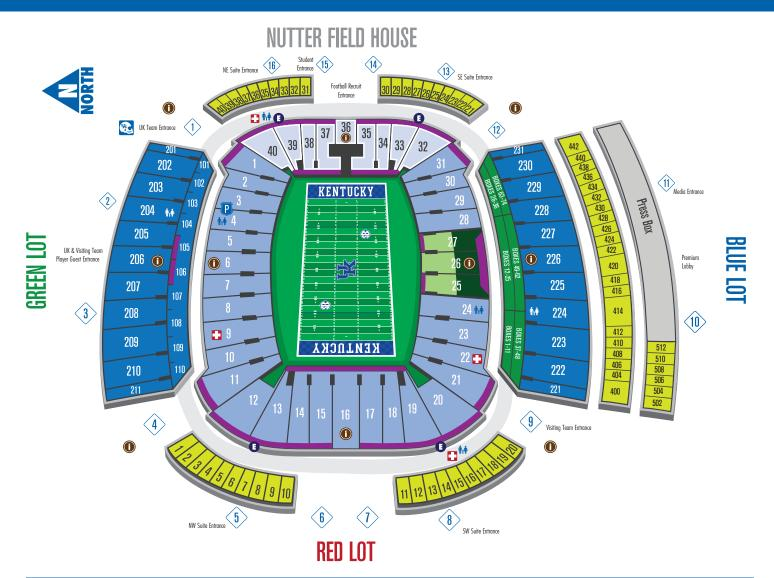
Media will enjoy a spacious new press box in the new stadium. In addition to the main media area, there are television and radio broadcast booths, coaches booths, an instant replay facility and additional suites.

There is also a field-level room to service photographers, located on the south concourse.





Former Kentucky linebacker Terry Clayton, who is deaf, could not hear the roar of the crowd at Commonwealth Stadium. "But," Clayton said, "I can feel the rumble!"



| | KENTUCKY FOOTBALL ATTENDANCE IN COMMONWEALTH STADIUM | | | | | | | | | | | | | |
|------|--|---------|-----------|------|---|---------|-----------|-----------|-----------|-------------------|-----------|--|--|--|
| Year | G | Total | Avg./Game | Year | G | Total | Avg./Game | Year | G | Total | Avg./Game | | | |
| 1973 | 5 | 250,055 | 50,011 | 1988 | 7 | 337,972 | 48,292 | 2003 | 7 | 454,457 | 64,922 | | | |
| 1974 | 6 | 328,785 | 54,797 | 1989 | 7 | 374,248 | 53,464 | 2004 | 6 | 374,002 | 62,334 | | | |
| 1975 | 6 | 341,204 | 56,867 | 1990 | 6 | 332,840 | 55,473 | 2005 | 6 | 374,697 | 62,450 | | | |
| 1976 | 7 | 393,483 | 56,211 | 1991 | 6 | 327,250 | 54,542 | 2006 | 7 | 401,307 | 57,330 | | | |
| 1977 | 5 | 288,990 | 57,798 | 1992 | 6 | 324,875 | 54,146 | 2007 | 8 | 550,588 | 68,824 | | | |
| 1978 | 6 | 346,341 | 57,723 | 1993 | 6 | 318,178 | 53,030 | 2008 | 7 | 486,038 | 69,434 | | | |
| 1979 | 5 | 289,042 | 57,808 | 1994 | 7 | 352,012 | 50,287 | 2009 | 7 | 487,156 | 69,594 | | | |
| 1980 | 7 | 392,898 | 56,128 | 1995 | 6 | 299,772 | 49,446 | 2010 | 7 | 462,488 | 66,070 | | | |
| 1981 | 6 | 334,837 | 55,809 | 1996 | 6 | 243,884 | 40,647 | 2011 | 7 | 420,052 | 60,007 | | | |
| 1982 | 6 | 329,207 | 54,867 | 1997 | 6 | 354,662 | 59,110 | 2012 | 7 | 347,838 | 49,691 | | | |
| 1983 | 7 | 395,365 | 56,480 | 1998 | 6 | 346,422 | 57,737 | 2013 | 7 | 416,303 | 59,472 | | | |
| 1984 | 7 | 387,959 | 55,422 | 1999 | 6 | 406,536 | 67,756 | 2014 | 7 | 403,002 | 57,571 | | | |
| 1985 | 7 | 398,788 | 56,969 | 2000 | 6 | 392,772 | 65,462 | Total | 270 | 15,644,278 | 57,942 | | | |
| 1986 | 7 | 384,802 | 54,971 | 2001 | 6 | 380,881 | 63,480 | Since 19 | 999 108 | 6,807,201 | 63,030 | | | |
| 1987 | 6 | 331,923 | 55,321 | 2002 | 7 | 449,084 | 64,155 | (Note: st | adium was | expanded in 1999) | | | | |





RECAP OF GAMES PLAYED AT THE HOME OF THE WILDCATS

| | | | NLC | | GAMES | | | | | | | | | | | |
|--|---|---|--|--|---|-----------------------|---|--|--|---|---|--|---|---|--|--|
| 1973 Sept. 15 Sept. 22 Oct. 13 Nov. 3 | Opponent Va. Tech Alabama No. Carolina Tulane | UK-Op W 31-26 L 14-28 L 10-16 W 34-7 | Attend 44,865 53,209 51,655 47,105 | 1984 Sept. 8 Oct. 6 Oct. 20 Oct. 27 | Opponent Kent State Rutgers LSU Georgia | W W L L | UK-Op 42- 0 27-14 10-36 7-37 | Attend 56,402 58,010 57,252 56,032 | Oct. 29 Nov. 5 Nov. 12 | | L 7-47 L 6-24 L <u>14-21</u> 115-222 | 49,500 40,500 32,000 | Sept. 24 Oct. 29 Nov. 5 Nov. 26 | Florida L Mississippi State W Auburn L Tennessee L | 28-49 13-7 27-49 <u>8-27</u> 141-192 | 66,820 55,163 60,519 61,924 |
| Nov. 24 1974 Sept. 28 | Tennessee Opponent Indiana | L <u>14-16</u> 103-93 UK-Op W 28-22 | 53,221 Attend 56,191 | Nov. 3 Nov. 10 Nov. 17 | N. Texas St. Vanderbilt Florida | W W L | 31- 7 27-18 <u>17-25</u> 161-137 | 54,328 53,112 52,823 | 1995 Sept. 2 Sept. 9 Sept. 30 Oct. 14 | Florida Auburn LSU V | UK-Op L 10-13 L 7-42 L 21-42 V 24-16 | Attend 58,967 53,524 58,250 51,500 | 2006 Sept. 9 Sept. 16 | Opponent Texas State W Ole Miss W | UK-Op 41-7 31-14 | Attend 57,136 60,338 |
| Oct. 5 Oct. 19 Oct. 26 Nov. 9 Nov. 16 | Miami (Ohio) LSU Georgia Vanderbilt Florida | L 10-14 W 20-13 L 20-24 W 38-12 W <u>42-24</u> | 53,859 56,535 54,362 56,449 51,389 | 1985 Sept. 14 Sept. 21 Sept. 28 Oct. 5 | Opponent BGSU Tulane Cincinnati Clemson | L W W W | UK-Op 26-30 16-11 27- 7 26- 7 | Attend 57,620 56,812 57,192 58,230 | Nov. 11 Nov. 18 1996 | Tennessee Opponent | N 33-14 L <u>31-34</u> 126-161 UK-Op | 25,231 52,300 Attend | Sept. 30 Oct. 7 Nov. 4 Nov. 11 Nov. 18 | Central Michigan W South Carolina L Georgia W Vanderbilt W Louisiana-Monroe W | 45-36 17-24 24-20 38-26 <u>42-40</u> | 54,566 61,449 62,120 52,235 53,463 |
| 1975 Sept. 13 Sept. 20 Sept. 27 | Opponent Va. Tech Kansas Maryland | 158-109 <u>UK-Op</u> W 27- 8 L 10-14 T 10-10 | Attend 57,149 57,504 55,292 | Oct. 12 Nov. 2 Nov. 23 | Miss. State E. Tennessee Tennessee Opponent | W W L | 33-19 23-13 <u>0-42</u> 151-129 UK-Op | 58,345 53,429 57,160 Attend | Aug. 31 Sept. 21 Oct. 12 Oct. 26 Nov. 9 Nov. 16 | Louisville Indiana V South Carolina Georgia V Mississippi State V Vanderbilt V | L 14-25 N 24-17 | 59,384 40,500 50,500 34,000 26,500 33,000 | 2007 Sept. 1 Sept. 8 Sept. 15 | Opponent Eastern Kentucky W Kent State W Louisville W | 238-167 UK-Op 50-10 56-20 40-34 | Attend 66,512 67,380 70,857 |
| Oct. 11 Nov. 1 Nov. 22 | Auburn Tulane Tennessee | L 9-15 W 23-10 L <u>13-17</u> 92-74 | 57,722 57,050 56,487 | Sept. 13 Sept. 20 Oct. 4 Oct. 18 Oct. 25 | Rutgers Kent State So. Miss. LSU Georgia | T W W L L | 16-16 37-12 32- 0 16-25 9-31 | 57,424 54,865 58,102 57,201 56,820 | 1997 Aug. 30 Sept. 27 | Opponent Louisville V | 104-101 UK-Op | Attend 59,186 59,224 | Sept. 13 Sept. 29 Oct. 13 Oct. 20 Oct 27 Nov. 24 | Florida Atlantic W LSU (3 OT) W Florida L Mississippi State L Tennessee (4 OT) L | 40-34 45-17 43-37 37-45 14-31 50-52 | 65,927 70,902 71,024 68,173 69,813 |
| 1976 Sept. 11 Sept. 25 Oct. 2 Oct. 16 | Oregon State W. Virginia Penn State LSU | UK-Op W 38-13 W 14-10 W 22- 6 W 21- 7 | Attend 54,367 57,672 57,730 57,732 | Nov. 8 Nov. 15 1987 | Vanderbilt Florida Opponent | W W | 34-22 <u>10- 3</u> 154-109 UK-Op | 48,230 52,160 | Oct. 4 Oct. 18 Nov. 1 Nov. 22 | Alabama (1 OT) NE Louisiana LSU | N 40-34 | 59,226 57,500 58,450 61,076 | 2008 Sept. 6 Sept. 13 | Opponent Norfolk State W Middle TennesseeW | 335-245 UK-Op 38-3 20-14 | Attend 69,118 68,612 |
| Oct. 23 Nov. 6 Nov. 13 | Georgia Vanderbilt Florida | L 7-31 W 14- 0 W <u>28- 9</u> 144-76 | 57,733 56,042 52,207 | Sept. 12 Sept. 19 Oct. 3 Oct. 10 Oct. 31 | Utah State Indiana Ohio Ole Miss Va. Tech | W W W W | 41- 0 34-15 28- 0 35- 6 14- 7 | 55,279 57,924 53,329 57,832 50,432 | 1998 Sept. 12 Sept. 19 Oct. 10 | Opponent Eastern Kentucky V Indiana V South Carolina V | N 31-27 N 33-28 | Attend 57,776 57,788 57,739 | Sept. 27 Oct. 11 Oct. 18 Nov. 8 Nov. 15 | Western KentuckyW South Carolina L Arkansas W Georgia L Vanderbilt L | 41-3 17-24 21-20 38-42 <u>24-31</u> | 70,731 70,822 70,534 70,626 65,595 |
| 1977 Sept. 10 Sept. 24 Oct. 8 Oct. 29 Nov. 19 | Opponent No. Carolina W. Virginia Miss. State Va. Tech Tennessee | UK-Op W 10- 7 W 28-13 W 23- 7 W 32- 0 W 21-17 | Attend 57,720 57,791 57,793 57,793 57,893 | Nov. 21 1988 Sept. 3 Sept. 24 | Tennessee Opponent C. Michigan Kent State | W | 22-24 174-52 UK-Op 18- 7 38-14 | 57,127 Attend 41,736 47,989 | Oct. 24 Nov. 7 Nov. 14 1999 | Georgia Mississippi State V Vanderbilt V | | 57,838 57,760 57,521 Attend | 2009 Sept. 19 Sept. 26 Oct. 3 | Opponent Louisville W Florida L Alabama L | 199-137 UK-Op 31-27 7-41 20-38 | Attend 70,988 71,011 70,967 |
| 1978 Sept. 23 Oct. 7 | Opponent Baylor Penn State | 114-44 UK-Op W 25-21 L 0-30 | Attend 57,849 57,968 | Oct. 1 Oct. 22 Oct. 29 Nov. 5 Nov. 12 | Alabama Georgia So. Illinois Vanderbilt Florida | L W W U | 27-31 16-10 24-10 14-13 <u>19-24</u> | 53,442 50,416 50,093 44,105 50,191 | Sept. 4 Sept. 11 Sept. 25 Oct. 2 Oct. 16 | Louisville Connecticut V | L 28-56 N 45-14 L 10-38 N 31-20 N 31-5 | 70,692 63,879 70,971 62,602 67,370 | Oct. 24 Oct. 31 Nov. 7 Nov. 28 | Louisiana-Monroe W Mississippi State L Eastern Kentucky W Tennessee (1 OT) L | 36-13 24-31 37-12 <u>24-30</u> 179-192 | 68,203 67,953 67,053 70,981 |
| Oct. 21 Oct. 28 Nov. 11 Nov. 18 | LSU Georgia Vanderbilt Florida | L 0-21 L 16-17 W 53- 2 L <u>16-18</u> 110-109 | 57,849 57,022 57,800 57,853 | 1989 Sept. 9 Sept. 16 | Opponent Indiana N. Carolina | WW | 156-109 UK-Op 17-14 13- 6 | Attend 58,216 50,174 | Nov. 20 2000 Sept. 9 Sept. 40 | Opponent South Florida | | 71,022 Attend 63,821 | 2010 Sept. 11 Sept. 18 Oct. 9 | Opponent Western KentuckyW Akron W Auburn L | UK-Op 63-28 47-10 34-37 | Attend 66,584 64,014 70,776 |
| 1979 Sept. 15 Sept. 29 Oct. 13 Nov. 3 | Opponent Miami (Ohio) Maryland Ole Miss BGSU | UK-Op L 14-15 W 14- 7 W 14- 3 W 20-14 | Attend 57,849 57,847 57,847 57,847 57,500 | Oct. 7 Oct. 14 Oct. 21 Nov. 4 Nov. 25 | Auburn Rutgers LSU Cincinnati Tennessee | L W W L | 12-24 33-26 27-21 31- 0 <u>10-31</u> 143-122 | 55,688 54,771 53,967 46,195 55,237 | Sept. 16 Oct. 7 Oct. 21 Nov. 4 Nov. 11 | South Carolina Georgia Mississippi State | V 41-34 L 17-20 L 30-34 L 17-35 L <u>20-24</u> 152-156 | 70,776 69,334 68,565 62,159 58,117 | Oct. 16 Oct. 23 Nov. 6 Nov. 13 | South Carolina W Georgia L Charleston South. W Vanderbilt W | 31-28 31-44 49-21 <u>38-20</u> 293-188 | 67,955 70,884 61,884 60,391 |
| Nov. 24 1980 Sept. 6 | Tennessee Opponent Utah State | L <u>17-20</u> 79-59 UK-Op W 17-10 | 57,999 Attend 57,900 | 1990 Sept. 1 Sept. 15 Oct. 13 | Opponent C. Michigan Indiana Miss. State | W L W | UK-Op 20-17 24-45 17-15 | Attend 57,550 58,150 56,375 | 2001 Sept. 1 Sept. 8 Sept. 22 | Ball State V | UK-Op L 10-36 | Attend 70,838 61,523 66,126 | 2011 Sept. 10 Sept. 27 Sept. 24 Oct. 22 | Opponent Central Michigan W Louisville L Florida L Jacksonville State W | UK-Op 27-13 17-24 10-48 38-14 | Attend 58,022 68,170 65,134 54,098 |
| Sept. 20 Sept. 27 Oct. 18 Oct. 25 Nov. 8 | Indiana BGSU LSU Georgia Vanderbilt | L 30-36 W 21-20 L 10-17 L 0-27 W 31-10 | 57,808 55,627 57,853 57,239 54,705 | Oct. 27 Nov. 10 Nov. 17 | Georgia Vanderbilt Florida | W W L | 26-24 28-21 <u>15-47</u> 130-169 | 55,225 50,400 55,140 | Sept. 29 Oct. 13 Nov. 17 | Louisiana State Tennessee | L 31-42 L 25-29 L <u>35-38</u> 139-209 | 60,814 52,471 69,109 | Oct. 29 Nov. 5 Nov. 26 | Mississippi State L Ole Miss W Tennessee W | 16-28 30-13 <u>10-7</u> 148-147 | 57,891 56,882 59,855 |
| Nov. 15 1981 Sept. 5 Sept. 19 | Florida Opponent N. Texas St. Alabama | L <u>15-17</u> 124-137 W 28- 6 L 10-19 | 51,766 Attend 53,276 57,853 | 1991 Sept. 7 Sept. 28 Oct. 5 Oct. 19 Nov. 2 | Opponent Miami (Ohio) Kent State Ole Miss LSU Cincinnati | W W L L W | UK-Op 23-20 24-6 14-35 26-29 20-17 | Attend 58,100 56,150 56,375 53,650 45,850 | 2002 Sept. 7 Sept. 14 Sept. 21 Oct. 12 Oct. 26 | | N 27-17 | Attend 59,213 70,347 60,584 70,547 71,017 | 2012 Sept. 8 Sept. 15 Sept. 29 Oct. 6 Oct. 20 | Opponent Kent State W WKU (1 OT) L South Carolina L Mississippi State L Georgia L | UK-Op 47-14 31-32 17-38 14-27 24-29 | Attend 48,346 53,980 49,810 49,498 54,553 |
| Oct. 3 Oct. 10 Oct. 31 Nov. 21 | Clemson So. Carolina Va. Tech Tennessee | L 3-21 L 14-28 L 3-29 W <u>21-10</u> 79-113 | 57,071 57,553 54,500 54,604 | Nov. 23 1992 Sept. 5 | Tennessee Opponent Central Michigan | L | <u>7-16</u> 114-123 UK-Op 21-14 | 57,125 Attend 56,800 | Nov. 9 Nov. 16 | | L 30-33 | 66,262 51,114 | Nov. 3 Nov. 17 2013 | Vanderbilt L Samford W | 0-40 <u>34-3</u> 167-183 UK-Op | 44,902 46,749 Attend |
| 1982 Sept. 18 Sept. 25 Oct. 16 Oct. 23 | Opponent Oklahoma Kansas LSU Coorria | UK-Op L 8-29 T 13-13 L 10-34 L 14-27 | Attend 57,850 54,942 55,557 56,697 | Sept. 19 Sept. 26 Oct. 24 Oct. 31 Nov. 7 | Indiana South Carolina Georgia Mississippi State Vanderbilt | L | 37-25 13-9 7-40 36-37 <u>7-20</u> 121-145 | 58,450 55,700 58,200 50,375 45,350 | Aug. 31 Sept. 6 Sept. 27 Oct. 18 Oct. 25 Nov. 1 | Murray State V Florida Ohio V Mississippi State V | L 21-24 N 35-14 N 42-17 | 70,467 63,306 70,579 61,107 57,141 | Sept. 7 Sept. 14 Sept. 28 Oct. 12 Nov. 2 Nov. 9 | Miami (Ohio) W Louisville L Florida L Alabama L Alabama State W Missouri L | 41-7 13-27 7-24 7-48 48-14 17-48 | 54,846 65,445 62,076 69,873 53,797 55,280 |
| Oct. 23 Nov. 6 Nov. 13 | Georgia Vanderbilt Florida Opponent | L 14-27 L 10-23 L <u>13-39</u> 68-165 UK-Op | 56,697 55,102 49,059 Attend | 1993 Sept. 4 Sept. 11 Oct. 2 | Opponent Kent Florida Ole Miss | W L W | UK-Op 35-0 20-24 21-0 | Attend 55,800 58,175 57,075 | Nov. 1 Nov. 29 2004 Sept. 18 | Tennessee Opponent | L 63-71 L <u>7-20</u> 229-192 UK-Op V 51-32 | 66,124 65,733 <u>Attend</u> 65,532 | Nov. 9 Nov. 30 2014 Aug. 30 | Missouri L Tennessee L Opponent UT Martin W | 17-48 <u>14-27</u> 167-183 UK-Op 59-14 | 55,280 54,986 Attend 50,398 |
| Sept. 3 Sept. 10 Sept. 17 Sept. 24 Oct. 8 | C. Michigan Kansas State Indiana Tulane Auburn | W 31-14 W 31-12 W 24-13 W 26-14 L 21-49 | 51,232 56,123 56,825 57,424 57,987 | Oct. 16 Nov. 13 Nov. 20 | LSU East Carolina Tennessee | W W L | 35-17 6-3 <u>0-48</u> 117-92 | 54,750 34,500 57,878 | Oct. 2 Oct. 9 Oct. 16 Nov. 6 Nov. 13 | Ohio Alabama South Carolina Georgia | L 16-28 L 17-45 L 7-12 L 17-62 W <u>14-13</u> | 61,514 65,482 63,086 63,110 55,278 | Sept. 6 Sept. 27 Oct. 4 Oct. 11 Oct. 25 | Ohio W Vanderbilt W South Carolina W ULM W Mississippi State L | 20-3 17-7 45-38 48-14 31-45 | 51,910 56,940 62,135 56,676 64,791 |
| Oct. 29 Nov. 19 | Cincinnati Tennessee | T 13-13 L <u>0-10</u> 146-125 | 57,789 57,985 | 1994 Sept. 3 Sept. 17 Sept. 24 Oct. 22 | Opponent Louisville Indiana South Carolina Georgia | W L L L | UK-Op 20-14 29-59 9-23 30-34 | Attend 59,162 57,825 56,900 56,125 | 2005 Sept. 4 Sept. 10 | | 122-192 UK-Op L 24-31 V 41-29 | Attend 70,752 59,519 | Nov. 9 | Georgia L | <u>31-63</u> 251-184 | 60,152 |



FOOTBALL

COMMONWEALTH STADIUM RECORDS

KENTUCKY VS. ALL OPPONENTS IN COMMONWEALTH STADIUM

| Teem | ~ | W | | т | Det | Chrook |
|----------------------|---------------|-----------|--------|--------|----------------------|-----------------|
| Team Akron | <u>G</u> 1 | <u>vv</u> | 0 | 0 | <u>Pct.</u> 1.000 | Streak Won 1 |
| Alabama | 7 | 1 | 6 | 0 | .143 | Lost 3 |
| Alabama State | 1 | 1 | 0 | 0 | 1.000 | Won 1 |
| Arkansas | 3 | 2 | 1 | Ő | .667 | Won 1 |
| | 6 | 0 | 6 | Ő | .000 | Lost 6 |
| Ball State | 1 | 1 | õ | Õ | 1.000 | Won 1 |
| Baylor | 1 | 1 | õ | ŏ | 1.000 | Won 1 |
| | 3 | 2 | 1 | Õ | .667 | Lost 1 |
| Central Michigan | 6 | 6 | 0 | 0 | 1.000 | Won 6 |
| Charleston Southern | 1 | 1 | 0 | 0 | 1.000 | Won 1 |
| Cincinnati | 5 | 4 | 0 | 1 | .900 | Won 4 |
| Clemson | 2 | 1 | 1 | 0 | .500 | Won 1 |
| Connecticut | 1 | 1 | 0 | 0 | 1.00 | Won 1 |
| East Carolina | 1 | 1 | 0 | 0 | 1.000 | Won 1 |
| Eastern Kentucky | 3 | 3 | 0 | 0 | 1.000 | Won 3 |
| East Tennessee State | 1 | 1 | 0 | 0 | 1.000 | Won 1 |
| Florida 2 | | 3 | 17 | 0 | .150 | Lost 13 |
| Florida Atlantic | | 1 | 0 | 0 | 1.000 | Won 1 |
| Georgia 2 | | 4 | 17 | 0 | .190 | Lost 4 |
| Idaho State | 1 | 1 | 0 | 0 | 1.000 | Won 1 |
| | 3 | 10 | 3 0 | 0 | .769 | Won 5 |
| Jacksonville State | 1 2 | 1 | 1 | 0 1 | 1.000 .250 | Won 1 |
| KansasKansas State | 2 | 0 1 | 0 | 0 | 1.000 | Tied 1 Won 1 |
| Kent State | 7 | 7 | 0 | 0 | 1.000 | Won 7 |
| Louisiana Monroe | • | 4 | 1 | 0 | .800 | Won 4 |
| | 6 | 7 | 9 | 0 | .438 | Won 4 Won 1 |
| Louisville 1 | | 4 | 8 | 0 | .333 | Lost 2 |
| Maryland | | 1 | Õ | 1 | .750 | Won 1 |
| Miami (Ohio) | | 2 | 2 | Ó | .500 | Won 2 |
| Middle Tennessee | | 2 | 0 | 0 | 1.000 | Won 2 |
| Mississippi | 7 | 5 | 2 | 0 | .714 | Won 2 |
| Mississippi State 1 | 5 | 7 | 8 | 0 | .467 | Lost 5 |
| Missouri | 1 | 0 | 1 | 0 | .000 | Lost 1 |
| Murray State | 1 | 1 | 0 | 0 | 1.000 | Won 1 |
| Norfolk State | 1 | 1 | 0 | 0 | 1.000 | Won 1 |
| North Carolina | 3 | 2 | 1 | 0 | .667 | Won 2 |
| | 2 | 2 | 0 | 0 | 1.000 | Won 2 |
| 01110 | 4 | 3 | 1 | 0 | .750 | Won 1 |
| Oklahoma | 1 | 0 | 1 | 0 | .000 | Lost 1 |
| Oregon State | 1 2 | 1 1 | 0 1 | 0 | 1.000 .500 | Won 1 |
| | 2 | 2 | 0 | 0 1 | .833 | Lost 1 Won 1 |
| Samford | 3 1 | 1 | 0 | 0 | 1.000 | Won 1 |
| | 3 | 4 | 9 | 0 | .308 | Won 1 |
| South Florida | | 1 | 0 | 0 | 1.000 | Won 1 |
| Southern Illinois | 1 | 1 | Ő | Ő | 1.000 | Won 1 |
| Southern Mississippi | 1 | 1 | Õ | Ő | 1.000 | Won 1 |
| Tennessee | | 3 | 18 | Õ | .143 | Lost 1 |
| Tennessee Martin | 1 | 1 | 0 | Ō | 1.000 | Won 1 |
| Texas-El Paso | 1 | 1 | 0 | 0 | 1.000 | Won 1 |
| Texas State | 1 | 1 | 0 | 0 | 1.000 | Won 1 |
| 1 414110 | 4 | 4 | 0 | 0 | 1.000 | Won 4 |
| Utah State | | 2 | 0 | 0 | 1.000 | Won 2 |
| Vanderbilt 2 | 21 | 15 | 6 | 0 | .714 | Won 1 |
| Virginia Tech | 5 | 4 | 1 | 0 | .800 | Won 1 |
| Western Kentucky | 3 | 2 | 1 | 0 | .667 | Lost 1 |
| | 2 | 2 | 0 | 0 | 1.000 | Won 2 |
| Totals 27 | U | 143 | 123 | 4 | .537 | Lost 2 |

COACHES' RECORDS IN COMMONWEALTH STADIUM

| Coach | G | W | L | Т | Pct. |
|----------------------------|----|----|----|---|------|
| Fran Curci (1973-81) | 53 | 29 | 23 | 1 | .557 |
| Jerry Claiborne (1982-89) | | 32 | 19 | 3 | .620 |
| Bill Curry (1990-96) | 43 | 21 | 22 | 0 | .488 |
| Hal Mumme (1997-2000) | 24 | 13 | 11 | 0 | .542 |
| Guy Morriss (2001-02) | 13 | 5 | 8 | 0 | .385 |
| Rich Brooks (2003-09) | 48 | 25 | 23 | 0 | .521 |
| Joker Phillips (2010-12) | 21 | 11 | 10 | 0 | |
| Mark Stoops (2013-present) | | 7 | 7 | 0 | .500 |

COMMONWEALTH STADIUM RECORDS



TEAM RECORDS

- Miscellaneous, Single Game
- Most UK Points 77 vs. Texas-El Paso (2002)
- Most Opponent Points 63 by LSU (1997)
- Most Opponent Points (overtime) 71 by Arkansas (2003)
- Most Combined Points 94 vs. Texas-El Paso (2002, UK 77, UTEP 17)
- Most Combined Points (overtime) 134 vs. Arkansas (2003, UA 71, UK 63)
- Widest UK Margin of Victory 60 vs. Texas-El Paso (2002, UK 77, UTEP 17)
- Widest UK Margin of Defeat 48 by Tennessee (1993, UT 48, UK 0)

MISCELLANEOUS, SEASON

Most UK Wins — 6 in 1976 and 2006 (7 games) Most UK Losses — 6 in 1994 (7 games) Most UK Consecutive Wins - 8

- (from Nov. 6, 1976 vs. Vanderbilt through Sept. 23, 1978 vs. Baylor; also from Nov. 4, 2006
- vs. Georgia through Oct. 13, 2007 vs. LSU)
- Most UK Consecutive Losses 9

(from Sept. 17, 1994 vs. Indiana through Sept. 30, 1995 vs. Auburn)

INDIVIDUAL RECORDS

Kentucky, Single Game Most Rushing Yards - 272, Moe Williams vs. Cincinnati, 1995 Most Passing Yards - 528, Jared Lorenzen vs. Georgia, 2000 Most Receptions — 16, Craig Yeast vs. Vanderbilt, 1998

Most Receiving Yards - 269, Craig Yeast vs. Vanderbilt, 1998

Opponent, Single Game

- Most Rushing Yards 252, Anthony Dixon (Mississippi State), 2009
- Most Passing Yards 523, Peyton Manning (Tennessee), 1997
- Most Receptions 15, Keith Edwards (Vanderbilt), 1984 Most Receiving Yards - 223, Harry Douglas
- (Louisville), 2007

LONG PLAYS

Kentucky

Rushing — t88, Jalen Whitlow vs. Alabama State, 2013

- Passing 89, Jared Lorenzen/Derek Smith vs. Georgia, 2000
- Field Goal 53, Doug Pelfrey vs. Cincinnati, 1991; Austin MacGinnis vs. Ohio. 2014
- Punt 80, Paul Calhoun vs. Indiana, 1983
- KO Return t100, Derrick Locke vs. Western Kentucky, 2008
- Punt Return t84, Rafael Little vs. Louisiana-Monroe, 2006
- Interception Return t91, Greg Long vs. North Texas, 1981

Opponents

Rushing — t86, Henry Josey (Missouri), 2013 Passing — t91, Buck Belue/Amp Arnold (Georgia), 1980

- Field Goal 54, Hap Hines (Georgia), 1996
- KO Return t100, Willie Shelby (Alabama), 1973; Tyrone Prothro (Alabama), 2004; Trent Guy (Louisville), 2007; Brandon Boykin (Ga.), 2010
- Punt Return t74, Todd Kinchen (LSU), 1991;
- 74, Thomas Flowers (Georgia), 2004

COMMONWEALTH STADIUM FIRSTS

- First Game Sept. 15, 1973 (UK vs. Virginia Tech) First Victory — UK 31, Virginia Tech 26 (Sept. 15, 1973)
- First UK TD Run Sonny Collins, 7 yards, vs. Virginia Tech (1973)
- First UK TD Pass Ernie Lewis/Ray Barga, 13 yards, vs. Virginia Tech (1973)
- First Overtime Game Oct. 4, 1997 (UK 40, Alabama 34)



FOOTBALL

300-TACKLE CLUB

Total

Total

Total

Total

Total

Total

Total

Total

Total

| JIM KOVACH, LINEBACKER | | | DANNY TREVATHAN, LINEBAG | CKER |
|----------------------------------|------------------|-------------------|---|------|
| Year Solo | Asst | Total | Year Solo | As |
| 974 | 34 | 70 | 2008 | |
| 975 | 68 | 144 | 2009 | 3 |
| 976 | 49 | 143 | 2010 | Ę |
| 978 | 72 | 164 | 2011 | - |
| otals | 223 | 521 | Totals | 17 |
| Oldis 290 | 223 | 521 | Totals | 14 |
| HRIS CHENAULT, LINEBACKI | | | RICHARD JAFFE, NOSEGUARD | |
| 'ear Solo | Asst | Total | Year Solo | As |
| 985 | 36 | 92 | 1976 | 2 |
| 986 | 33 | 96 | 197771 | (|
| 98777 | 83 | 160 | 197860 | : |
| 988 | 66 | 134 | 1979 | ; |
| otals 264 | 218 | 482 | Totals 240 | 1 |
| EFF KREMER, LINEBACKER | | | BRIAN WILLIAMS, DEFENSIVE | ENI |
| /ear Solo | Asst | Total | Year | As |
| 984 | 50 | 84 | 1982 | |
| 985 | 46 | 137 | 1983 | |
| 986 | 36 | 74 | 1984 | |
| | | | | |
| 98790 | 90 | 180 | 1985 | |
| otals | 222 | 475 | Totals 217 | 1 |
| MARTY MOORE, LINEBACKER | | | TOM EHLERS, LINEBACKER | |
| /ear Solo | Asst | Total | Year Solo | A |
| 990 | _ | 15 | 1972 | |
| 991 | _ | 183 | 1973 | |
| 992 | | 148 | 1974 | |
| 993 | 35 | 140 | Totals 196 | 1 |
| | | | Totals 190 | |
| fotals | n/a | 462 | DARRYL BISHOP, SAFETY | |
| IOHN GRIMSLEY, LINEBACKE | R | | Year Solo | A |
| (ear Solo | Asst | Total | 1971 | |
| 1980 | 3 | 7 | 1972 | |
| 981 | 64 | 153 | 1973 | |
| | ÷ . | | | |
| 1982 | 66 | 156 | Totals 193 | 1 |
| 1983 | 44 177 | 121 437 | | |
| | | 457 | LARRY SMITH, LINEBACKER Year Solo | A |
| KEVIN MCCLELLAN, LINEBACI | KER | | 1983 | |
| (ear Solo | Asst | Total | 1984 | |
| 1980 | 8 | 18 | 1985 | |
| 1981 | 62 | 141 | 1986 | |
| 982 | | | Totals | 1 |
| | 49 | 120 | 10tais 100 | 1 |
| 98374 | 63 | 137 | | |
| Totals 234 | 182 | 416 | TOM RANIERI, LINEBACKER | Δ. |
| WESLEY WOODYARD, LINEBA | CKER | | Year Solo 197265 | A |
| (ear Solo | Asst | Total | 1974 | |
| 2004 | 8 | 34 | 1975 | |
| 2005 | 25 | 100 | Totals | 1 |
| | 42 | | 10(015) | ' |
| 2006 | | 122 | | |
| 2007 | 61 136 | 139 | ART STILL, DEFENSIVE END | |
| Utais | 130 | 395 | Year Solo 1974 | A |
| IERRY BLANTON, NOSEGUAR | D | | 1975 | |
| fear Solo | Asst | Total | 1976 | |
| 1974 | 38 | 81 | 1977 | |
| 975 | 52 | 105 | Totals | 1 |
| 1976 | 38 | 100 | | |
| 1977 | 49 | 103 | VEITH MADTIN DEELNGIVE TA | CHI |
| Fotals | 177 | 389 | KEITH MARTIN, DEFENSIVE TA Year Solo | |
| | | 200 | 1980 1 | A |
| RANDY HOLLERAN, LINEBACI | KER | | 1981 | |
| (ear Solo | Asst | Total | 1982 | |
| 1987 | 18 | 44 | 1983 | |
| | 10 | | | |
| | 50 | 161 | Totals 4F4 | |
| 1988 | 59 | | Totals 151 | 1 |
| 988 | | IJURED | Totals 151 | 1 |
| 1988 | IN | IJURED 174 | Totals 151 | 1 |
| 1988 | | IJURED | Totals 151 | 1 |

| AN | NUAL PUNT | RET | URN | LE/ | DE | 25 |
|--------------|----------------------------------|----------|------------|--------------|--------|----------|
| Yr | Player | No | Yds. | Avg | TD | LG |
| 2014 | Demarco Robinson | 24 | 178 | 7.4 | 0 | 22 |
| 2013 | Demarco Robinson | 11 | 114 | 10.4 | Ő | 33 |
| 2012 | Demarco Robinson | 18 | 117 | 6.5 | 0 | 27 |
| 2011 | Randall Burden | 15 | 26 | 1.7 | 0 | 11 |
| 2010 | Randall Cobb | 28 | 219 | 7.8 | 1 | 50 |
| 2009 2008 | Randall Cobb | 24 20 | 308 247 | 12.8 12.4 | 1 0 | 73 44 |
| 2008 | Dicky Lyons Jr. Rafael Little | 20 19 | 127 | 6.7 | 0 | 44 18 |
| 2007 | Rafael Little | 14 | 317 | 22.6 | 1 | 84 |
| 2005 | Rafael Little | 21 | 355 | 16.9 | 0 | 57 |
| 2004 | Dicky Lyons | 12 | 55 | 4.6 | 0 | 14 |
| 2003 | Derek Abney | 29 | 285 | 9.8 | 1 | 80 |
| 2002 | Derek Abney | 36 | 544 | 15.1 | 4 | 86 |
| 2001 2000 | Derek Abney Kendrick Shanklin | 22 14 | 212 16 | 9.6 1.1 | 1 0 | 47 8 |
| 2000 | Kendrick Shanklin | 14 | 216 | 13.5 | 1 | о 56 |
| 1998 | Craig Yeast | 11 | 33 | 3.0 | 0 | 12 |
| 1997 | Craig Yeast | 7 | 109 | 15.6 | 1 | 85 |
| 1996 | Kio Sanford | 16 | 126 | 7.9 | 0 | 62 |
| 1995 | Antonio O'Ferral | 13 | 67 | 5.2 | 0 | 13 |
| 1994 | Kio Sanford | 24 | 202 | 8.4 | 0 | 36 |
| 1993 | Matt Riazzi | 26 | 140 | 5.4 | 0 | 22 |
| 1992 1991 | Kurt Johnson Kurt Johnson | 25 17 | 187 129 | 7.5 7.6 | 0 0 | 35 39 |
| 1991 | Chris Tolbert | 17 | 129 | 7.0 8.3 | 0 | 39 31 |
| 1990 | Chris Tolbert | 16 | 212 | 13.3 | 1 | 58 |
| 1988 | Chris Tolbert | 32 | 250 | 7.8 | 0 | 49 |
| 1987 | Dee Smith | 24 | 242 | 10.1 | 1 | 64 |
| 1986 | Cornell Burbage | 25 | 167 | 6.7 | 0 | 35 |
| 1985 | Brian Williams | 20 | 223 | 11.2 | 1 | 57 |
| 1984 | Brian Williams | 11 | 63 | 5.7 | 0 | 28 |
| 1983 1982 | Brian Williams Andy Molls | 29 11 | 284 104 | 9.8 8.9 | 0 0 | 47 64 |
| 1962 | Andy Molls | 33 | 420 | 0.9 13.4 | 1 | 04 87 |
| 1980 | Chris Jacobs | 28 | 127 | 4.5 | 0 | 22 |
| 1979 | Larry Carter | 31 | 221 | 7.1 | 1 | 60 |
| 1978 | Larry Carter | 29 | 354 | 12.2 | 2 | 88 |
| 1977 | Mike Siganos | 43 | 308 | 7.2 | 0 | 43 |
| 1976 | Mike Siganos | 40 | 216 | 5.4 | 0 | 19 |
| 1975 1974 | Mike Siganos | 30 24 | 261 192 | 8.7 8.0 | 0 0 | 66 47 |
| 1974 | Ben Thomas Jeff Woodcock | 24 26 | 41 | 0.0 1.6 | 0 | 47 15 |
| 1972 | Steve Phillips | 17 | 187 | 11.0 | 0 | 39 |
| 1971 | Emmett Burnam | 7 | 35 | 5.0 | Ő | 12 |
| 1970 | Jim Lett | 10 | 76 | 7.6 | 0 | - |
| 1969 | Paul Martin | 17 | 121 | 7.1 | 0 | 44 |
| 1968 | Dicky Lyons | 20 | 256 | 12.8 | 0 | 59 |
| 1967 | Dicky Lyons | 24 | 390 | 16.3 | 1 | 71 |
| 1966 1965 | Dicky Lyons Terry Beadles | 25 16 | 419 185 | 16.8 11.6 | 2 0 | 97 25 |
| 1965 | Rodger Bird | 10 | 165 | 12.2 | 0 | 25 47 |
| 1963 | Rodger Bird | 4 | 45 | 11.2 | 0 | 15 |
| | Darrell Cox | 4 | 17 | 4.2 | Ő | 8 |
| 1962 | Darrell Cox | 13 | 131 | 10.1 | 0 | 26 |
| 1961 | Darrell Cox | 21 | 281 | 13.4 | 1 | 86 |
| 1960 | Calvin Bird | 11 | 119 | 10.8 | 0 | 34 |
| 1050 | Jimmy Poynter | 11 | 116 | 10.5 | 0 | 21 |
| 1959 1958 | Calvin Bird Glenn Shaw | 10 5 | 169 46 | 16.9 9.2 | 2 0 | 62 15 |
| 1958 | Bobby Cravens | 9 | 40 78 | 9.2 8.2 | 0 | 23 |
| 1956 | Billy Mitchell | 11 | 175 | 15.9 | 1 | 78 |
| 1955 | Don Netoskie | 10 | 119 | 11.9 | 0 | 38 |
| 1954 | Dick Mitchell | 13 | 109 | 8.4 | 0 | - |
| 1953 | Steve Meilinger | 8 | 67 | 8.4 | 0 | - |
| 1952 | Wallace Mitchell | 14 | 156 | 11.1 | 0 | - |
| 1951 | Emery Clark | 17 | 128 | 6.9 | 0 | - |
| 1950 1949 | Dom Fucci Don Phelps | 16 24 | 91 201 | 5.7 8.4 | 0 0 | - |
| 1949 | Wilbur Jamerson | 24 15 | 147 | 0.4 9.8 | 0 | - |
| 1940 | Don Phelps | 20 | 224 | 11.2 | 0 | - |
| 1946 | Don Phelps | 15 | 287 | 19.0 | 1 | 88 |
| | | | | | | |



KENTUCKY

YEAR-BY-YEAR RECORDS

1881-1932

ANNUAL INTERCEPTION LEADERS

| Yr | Player | No | Yds | Avg | TD | Long |
|--------------|---|----------|------------|--------------|--------|----------|
| 2014 | A.J. Stamps | 4 | 103 | 25.8 | 0 | 50 |
| 2013 | Three players with one | | • | 4.0 | • | 0 |
| 2012 | J.D. Harmon | 2 4 | 8 72 | 4.0 18.2 | 0 0 | 8 28 |
| 2011 2010 | Danny Trevathan Winston Guy | 4 | 73 -2 | -0.7 | 0 | 20 |
| 2009 | Sam Maxwell | 6 | 92 | 15.3 | 1 | 56 |
| 2008 | Trevard Lindley | 4 | 55 | 13.8 | 1 | 28 |
| | Marcus McClinton | 4 | 20 | 5.0 | Ó | 20 |
| 2007 | Trevard Lindley | 3 | 33 | 11.0 | 0 | 33 |
| 2006 | Marcus McClinton | 4 | 13 | 3.3 | 0 | 13 |
| 2005 | Bo Smith | 2 | 54 | 27.0 | 0 | 31 |
| 2004 | Muhammad Abdullah | 3 | 20 | 6.7 | 0 | 20 |
| 2003 | Muhammad Abdullah | 4 | 6 | 1.5 | 0 | 6 |
| 2002 2001 | Three players with two e David Johnson | 2 2 | 29 | 14.5 | 0 | 17 |
| 2000 | Five players with one ea | | 23 | 14.5 | 0 | 17 |
| 1999 | Anthony Wajda | 5 | 98 | 19.6 | 0 | 46 |
| 1998 | David Johnson | 2 | 51 | 25.5 | Õ | 42 |
| 1997 | Tremayne Martin | 5 | 0 | 0.0 | Ō | 0 |
| 1996 | Van Hiles | 3 | 20 | 6.7 | 0 | 20 |
| 1995 | Leman Boyd | 3 | 4 | 1.3 | 0 | 4 |
| 1994 | Van Hiles | 3 | 61 | 20.3 | 1 | 61 |
| 1993 | Marcus Jenkins | 6 | 45 | 7.5 | 0 | 19 |
| 1992 | Willie Cannon | 3 | 54 | 18.0 | 0 | 29 |
| 1991 | Brad Armstead | 4 20h | 92 | 23.0 | 0 | 52 |
| 1990 1989 | Four players with one e Ron Robinson | acn 3 | 54 | 18.0 | 0 | 37 |
| 1909 | Albert Burks | 3 3 | 54 31 | 10.0 | 0 | 37 14 |
| | Jeff Brady | 3 | 1 | 0.3 | 0 | 4 |
| 1988 | Jay Dortch | 2 | Ó | 0.0 | ŏ | 0 |
| 1987 | Tony Massey | 4 | 69 | 17.3 | 1 | 38 |
| 1986 | Tony Mayes | 4 | 33 | 8.3 | 0 | 30 |
| 1985 | Russell Hairston | 4 | 26 | 6.5 | 0 | 20 |
| 1984 | Paul Calhoun | 7 | 91 | 13.0 | 0 | 36 |
| 1983 | Kerry Baird | 3 | 56 | 18.6 | 1 | 35 |
| 1982 | Two players with two ea | | 170 | 44.0 | 4 | 04 |
| 1981 | Greg Long | 4 4 | 176 | 44.0 | 1 0 | 91 22 |
| 1980 | Kerry Baird Chris Jacobs | 4 | 55 60 | 14.3 20.0 | 0 | 22 36 |
| 1980 | Larry Carter | 3 | 75 | 20.0 | 0 | 30 45 |
| .010 | Andy Molls | 3 | 27 | 9.0 | Ő | 23 |
| | John Bow | 3 | 24 | 8.0 | ŏ | 16 |
| 1978 | Larry Carter | 5 | 62 | 12.4 | 0 | 22 |
| 1977 | Dallas Owens | 4 | 104 | 26.0 | 2 | 81 |
| 1976 | Dave Hayden | 5 | 69 | 13.8 | 0 | 28 |
| 1975 | Ray Carr | 4 | 0 | 0.0 | 0 | 0 |
| 1974 | Ben Thomas | 5 | 82 | 16.4 | 0 | 25 |
| 1973 | Darryl Bishop | 5 5 | 123 149 | 24.6 29.8 | 0 1 | 83 97 |
| 1972 1971 | Darryl Bishop Jeff Woodcock | 5 6 | 37 | 29.8 6.2 | 0 | 97 32 |
| 1971 | Emmett Burnam | 5 | 43 | 8.6 | 0 | 28 |
| | Wilbur Hackett | 5 | 22 | 4.4 | ŏ | 7 |
| | Jasper Swindle | 5 | 22 | 4.4 | Õ | 12 |
| 1969 | Dave Van Meter | 3 | 0 | 0.0 | 0 | 0 |
| 1968 | Dave Hunter | 3 | 197 | 65.7 | 1 | 100 |
| 1967 | Charles Blackburn | 2 | 5 | 2.5 | 0 | 5 |
| 1966 | Jerry Davis | 4 | 41 | 10.3 | 0 | 22 |
| 1965 | Terry Beadles | 6 | 77 | 12.8 | 0 | 32 |
| 1964 1963 | Rodger Bird Bob Kosid | 3 4 | 97 30 | 32.3 | 1 | 95 13 |
| 1903 | Bob Kosid Talbot Todd | 4 | 30 12 | 7.5 3.0 | 0 0 | 13 12 |
| 1962 | Darrell Cox | 4 | 12 | 5.0 5.0 | 0 | 12 |
| 1961 | Darrell Cox | 4 | 0 | 0.0 | 0 | 0 |
| 1960 | Tom Hundley | 3 | 63 | 21.0 | ŏ | 28 |
| | Jerry Eisaman | 3 | 60 | 20.0 | Õ | 35 |
| | Leeman Bennett | 3 | 44 | 14.6 | 0 | 36 |
| 1959 | 12 players with one eac | | | | | |
| 1958 | Two players with two ea | | | | | |
| 1957 | Lowell Hughes | 3 | 52 | 17.3 | 0 | 25 |
| 1050 | Kenny Robertson | 3 | 7 | 2.3 | 0 | 4 |
| 1956 | Four players with two es | | 10 | 6.0 | 0 | 0 |
| 1955 | Dave Kuhn | 3 3 | 18 20 | 6.0 | 0 | 9 |
| 1954 1953 | Dave Kuhn Steve Meilinger | 3 4 | 29 69 | 9.7 17.3 | 0 0 | - |
| 1953 | Bradley Mills | 4 | 89 30 | 5.0 | 0 | - |
| 1951 | Doug Moseley | 5 | 37 | 7.4 | 0 | - |
| 1950 | Dom Fucci | 4 | 63 | 15.8 | 1 | |
| 1949 | Jerry Claiborne | 9 | 130 | 14.4 | Ó | - |
| 1948 | Three players with three | - | | | | |
| 1947 | Bill Moseley | 4 | 37 | 9.3 | - | - |
| | Bill Boller | 4 | 66 | 16.5 | - | - |
| | | | | | | |

| PRE-SOUTHEASTERN CONFERENCE YEARS | | | | | | | | |
|-----------------------------------|----------------|-------|-------------------------------|--|--|--|--|--|
| Year | Overall Record | Conf. | Head Coach (Almater) | | | | | |
| 1881 | 1-2 | — | Unknown | | | | | |
| 1891 | 1-1 | — | Unknown | | | | | |
| 1892 | 2-4-1 | — | Prof. A.M. Miller (Princeton) | | | | | |
| 1893 | 5-2-1 | — | John A. Thompson (Purdue) | | | | | |
| 1894 | 5-2 | — | W.P. Finney (Purdue) | | | | | |
| 1895 | 4-5 | — | Charles Mason (Cornell) | | | | | |
| 1896 | 3-6 | SIAA | Dudley Short (Cornell) | | | | | |
| 1897 | 2-4 | SIAA | Lyman B. Eaton (Cincinnati) | | | | | |
| 1898 | 7-0 | SIAA | W.R. Bass (Cincinnati) | | | | | |
| 1899 | 5-2-2 | SIAA | W.R. Bass (Cincinnati) | | | | | |
| 1900 | 4-6 | SIAA | W.H. Kiler (Illinois) | | | | | |
| 1901 | 2-6-1 | SIAA | W.H. Kiler (Illinois) | | | | | |
| 1902 | 3-5-1 | SIAA | E.W. McLeod (Michigan) | | | | | |
| 1903 | 7-1 | SIAA | C.A. Wright (Columbia) | | | | | |
| 1904 | 9-1 | SIAA | F.E. Schact (Minnesota) | | | | | |
| 1905 | 6-3-1 | SIAA | F.E. Schact (Minnesota) | | | | | |
| 1906 | 4-3 | SIAA | J. White Guyn (Kentucky) | | | | | |
| 1907 | 9-1-1 | SIAA | J. White Guyn (Kentucky) | | | | | |
| 1908 | 4-3 | SIAA | J. White Guyn (Kentucky) | | | | | |
| 1909 | 9-1 | SIAA | E.R. Sweetland (Cornell) | | | | | |
| 1910 | 7-2 | SIAA | E.R. Sweetland (Cornell) | | | | | |
| 1911 | 7-3 | SIAA | P.P. Douglass (Michigan) | | | | | |
| 1912 | 7-2 | SIAA | E.R. Sweetland (Cornell) | | | | | |
| 1913 | 6-2 | SIAA | Alpha Brumage (Kansas) | | | | | |
| 1914 | 5-3 | SIAA | Alpha Brumage (Kansas) | | | | | |
| 1915 | 6-1-1 | SIAA | J.J. Tigert (Vanderbilt) | | | | | |
| 1916 | 4-1-2 | SIAA | J.J. Tigert (Vanderbilt) | | | | | |
| 1917 | 3-5-1 | SIAA | S.A. Boles (Vanderbilt) | | | | | |
| 1918 | 2-1 | SIAA | Andy Gill (Indiana) | | | | | |
| 1919 | 3-4-1 | SIAA | Andy Gill (Indiana) | | | | | |
| 1920 | 3-4-1 | SIAA | W.J. Juneau (Wisconsin) | | | | | |
| 1921 | 4-3-1 | SC | W.J. Juneau (Wisconsin) | | | | | |
| 1922 | 6-3 | SC | W.J. Juneau (Wisconsin) | | | | | |
| 1923 | 4-3-2 | SC | J.J. Winn (Princeton) | | | | | |
| 1924 | 4-5 | SC | Fred J. Murphy (Yale) | | | | | |
| 1925 | 6-3 | SC | Fred J. Murphy (Yale) | | | | | |
| 1926 | 2-6-1 | SC | Fred J. Murphy (Yale) | | | | | |
| 1927 | 3-6-1 | SC | Harry Gamage (Illinois) | | | | | |
| 1928 | 4-3-1 | SC | Harry Gamage (Illinois) | | | | | |
| 1929 | 6-1-1 | SC | Harry Gamage (Illinois) | | | | | |
| 1930 | 5-3 | SC | Harry Gamage (Illinois) | | | | | |
| 1931 | 5-2-2 | SC | Harry Gamage (Illinois) | | | | | |
| 1932 | 4-5 | SC | Harry Gamage (Illinois) | | | | | |
| 1002 | τv | 00 | Thany Gamage (IIII1013) | | | | | |

SIAA-Southern Intercollegiate Athletic Association SC-Southern Conference

1933-PRESENT

| | SOUTH | EASTE | RN CONI | FERENCE YEARS |
|------|------------------|--------------|---------------|------------------------------|
| Year | Overall W-L-T | SEC W-L-T | SEC Finish | Head Coach (Alma Mater) |
| 1933 | 5-5 | 2-3 | t9th | Harry Gamage (Illinois) |
| 1934 | 5-5 | 1-3 | 9th | C.A. Wynne (Notre Dame) |
| 1935 | 5-4 | 3-3 | t6th | C.A. Wynne (Notre Dame) |
| 1936 | 6-4 | 1-3 | 10th | C.A. Wynne (Notre Dame) |
| 1937 | 4-6 | 0-5 | 12th | C.A. Wynne (Notre Dame) |
| 1938 | 2-7 | 0-4 | 12th | A.D. Kirwan (Kentucky) |
| 1939 | 6-2-1 | 2-2-1 | 6th | A.D. Kirwan (Kentucky) |
| 1940 | 5-3-2 | 1-2-2 | 9th | A.D. Kirwan (Kentucky) |
| 1941 | 5-4 | 0-4 | 12th | A.D. Kirwan (Kentucky) |
| 1942 | 3-6-1 | 0-5 | t11th | A.D. Kirwan (Kentucky) |
| | No Team (V | Var Year) | | |
| 1944 | 3-6 | 1-5 | 9th | A.D. Kirwan (Kentucky) |
| 1945 | | 0-5 | 12th | Bernie Shively (Illinois) |
| 1946 | 7-3 | 2-3 | 8th | Paul "Bear" Bryant (Alabama) |
| 1947 | | 2-3 | t9th | Paul "Bear" Bryant (Alabama) |
| 1948 | 5-3-2 | 1-3-1 | 9th | Paul "Bear" Bryant (Alabama) |
| 1949 | | 4-1 | 2nd | Paul "Bear" Bryant (Alabama) |
| 1950 | | 5-1 | 1st | Paul "Bear" Bryant (Alabama) |
| 1951 | | 3-3 | 5th | Paul "Bear" Bryant (Alabama) |
| 1952 | 5-4-2 | 1-3-2 | 9th | Paul "Bear" Bryant (Alabama) |
| 1953 | 7-2-1 | 4-1-1 | t2nd | Paul "Bear" Bryant (Alabama) |
| 1954 | 7-3-0 | 5-2 | t3rd | Blanton Collier (Georgetown) |
| 1955 | 6-3-1 | 3-3-1 | t7th | Blanton Collier (Georgetown) |
| 1956 | 6-4 | 4-4 | t6th | Blanton Collier (Georgetown) |
| 1957 | 3-7 | 1-7 | 12th | Blanton Collier (Georgetown) |
| 1958 | 5-4-1 | 3-4-1 | t6th | Blanton Collier (Georgetown) |
| 1959 | 4-6 | 1-6 | 9th | Blanton Collier (Georgetown) |



Harry Gamage had a record of 32-25-5 as UK head coach from 1927-33.

| 1960 5-4-1 2-4 1961 5-5 2-2 1962 3-5-2 2-3 1963 3-6-1 0-5 1964 5-5 4- 1965 6-4 3- 1963 3-6-1 2- 1966 3-6-1 2- 1967 2-8 1- 1968 3-7 0- 1969 2-8 1- 1970 2-9 0- 1971 3-8 2- 1973 5-6 3- 1976 9-3 5- 1977 10-1 6 1978 4-6-1 2- 1979 5-6 1- 1979 5-6 1- 1981 3-8 2- 1982 5-6 1- 1984 9-3 3- 1985 5-6 1- 1986 5-5 1- 1988 5-6 | $ \begin{array}{cccccccccccccccccccccccccccccccccccc$ | Blanton Collier (Georgetown) Blanton Collier (Georgetown) Charlie Bradshaw (Kentucky) Charlie Bradshaw (Kentucky) John Ray (Olivet) John Ray (Olivet) John Ray (Olivet) John Ray (Olivet) John Ray (Olivet) Fran Curci (Miami) Fran Curci (Miami) Jerry Claiborne (Kentucky) Jerry Claiborne (Kentucky) Bill Curry (Ga. Tech) Bill Curry (Ga. Tech) Bil |
|--|---|--|
| * Eastern Division finish G Great Lakes Bowl Cotton Bowl E Liberty Bowl | O Outback Bowl | & Music City Bowl S Sugar Bowl н Hall of Fame Bowl |



FOOTBALL

ANNUAL KENTUCKY STATISTICS

| RUSHIN | G | | | | PAS | SIN | 5 | | | | | тот | AL OFI | FENSE | | | | | |
|------------------------|------------|--------------|----------|----------------|------------|------------|-----------|---------------|--------------|-----------|----------------|------------|---------------|----------------|----------------|------------|------------|------------|--------------|
| Year FD | Att | Yards | TD | Ypg | Com | Att | Int | Yards | Pct. | TD_ | Ypg | Plays | Yards | Ypg | Fum-L | Pen_ | Yds | Pts_ | Ppg |
| 2014 231 2013 212 | 444 431 | 1838 1775 | 21 16 | 153.2 147.9 | 226 204 | 405 343 | 11 6 | 2774 2319 | .563 .595 | 14 14 | 231.2 193.2 | 849 774 | 4612 4074 | 384.3 341.2 | 20-4 19-9 | 66 69 | 604 591 | 350 246 | 29.2 20.5 |
| 2013 212 2012 | 403 | 1665 | 13 | 138.8 | 204 | 387 | 10 | 2115 | .568 | 13 | 176.2 | 790 | 3780 | 315.0 | 19-6 | 55 | 496 | 240 | 17.9 |
| 2011 170 | 428 | 1490 | 9 | 124.2 | 171 | 336 | 12 | 1627 | .509 | 12 | 135.6 | 764 | 3117 | 259.8 | 22-12 | 59 | 482 | 190 | 15.8 |
| 2010+ 289 | 452 | 2061 | 26 | 158.5 | 298 | 458 | 9 | 3501 | .651 | 26 | 269.3 | 910 | 5562 | 427.8 | 16-11 | 72 | 597 | 406 | 31.2 |
| 2009+ 249 2008+ 212 | 551 444 | 2486 1657 | 26 18 | 191.2 127.5 | 180 227 | 326 415 | 11 13 | 1824 2234 | .552 .547 | 13 11 | 140.3 171.8 | 877 859 | 4310 3891 | 331.5 299.3 | 16-9 19-8 | 58 69 | 502 562 | 339 294 | 26.1 22.6 |
| 2008+ 212 2007+ 335 | 444 | 2021 | 20 | 155.5 | 331 | 415 528 | 12 | 3743 | .627 | 40 | 287.9 | 1013 | 5764 | 299.3 443.4 | 30-16 | 83 | 717 | 475 | 36.5 |
| 2006+ 254 | 411 | 1282 | 12 | 98.6 | 273 | 436 | 7 | 3597 | .626 | 31 | 276.7 | 847 | 4879 | 375.3 | 20-10 | 80 | 687 | 347 | 26.7 |
| 2005 176 | 391 | 1415 | 21 | 128.6 | 178 | 304 | 9 | 1857 | .586 | 6 | 168.8 | 695 | 3272 | 297.5 | 29-16 | 52 | 452 | 239 | 21.7 |
| 2004 176 2003 217 | 355 434 | 1185 1501 | 11 24 | 107.7 125.1 | 193 206 | 353 381 | 11 10 | 1845 2426 | .547 .541 | 9 18 | 167.7 202.2 | 708 815 | 3030 3927 | 275.5 327.2 | 28-14 17-8 | 80 81 | 614 672 | 173 328 | 15.7 27.3 |
| 2003 217 | 430 | 1782 | 19 | 148.5 | 195 | 350 | 6 | 2387 | .557 | 24 | 198.7 | 780 | 4169 | 347.4 | 17-0 | 106 | 836 | 385 | 32.1 |
| 2001 216 | 286 | 1180 | 10 | 107.3 | 252 | 446 | 13 | 3031 | .565 | 23 | 275.5 | 732 | 4211 | 382.8 | 11-8 | 98 | 767 | 259 | 23.5 |
| 2000 257 | 305 | 1211 | 9 | 110.1 | 322 | 564 | 21 | 3689 | .571 | 19 | 335.4 | 869 | 4900 | 445.5 | 23-11 | 89 | 716 | 254 | 23.1 |
| 1999 230 1998 292 | 368 337 | 830 1342 | 11 11 | 75.5 122.0 | 304 414 | 468 574 | 13 16 | 3289 4534 | .650 .721 | 26 39 | 299.0 412.2 | 836 911 | 4119 5876 | 374.5 534.2 | 26-15 25-11 | 101 107 | 817 976 | 315 417 | 28.6 37.9 |
| 1997 281 | 314 | 1195 | 8 | 108.6 | 374 | 562 | 19 | 4019 | .665 | 37 | 365.4 | 876 | 5214 | 474.0 | 17-6 | 99 | 788 | 348 | 31.6 |
| 1996 128 | 430 | 1098 | 9 | 99.8 | 126 | 261 | 7 | 1298 | .483 | 7 | 118.0 | 691 | 2396 | 217.8 | 23-13 | 80 | 658 | 138 | 12.6 |
| 1995 187 1994 160 | 511 411 | 2156 1709 | 24 10 | 196.0 155.4 | 118 115 | 217 255 | 8 18 | 1390 1368 | .544 .451 | 6 8 | 126.4 124.4 | 728 666 | 3546 3077 | 322.4 279.7 | 18-8 23-15 | 64 56 | 508 585 | 223 149 | 20.3 13.6 |
| 1994 100 | 545 | 2315 | 17 | 210.5 | 108 | 200 214 | 11 | 1305 | .505 | 9 | 124.4 | 759 | 3620 | 329.1 | 25-15 | 38 | 320 | 207 | 18.8 |
| 1992 190 | 501 | 1894 | 15 | 172.2 | 118 | 243 | 14 | 1684 | .486 | 6 | 153.1 | 744 | 3578 | 325.3 | 26-11 | 42 | 313 | 207 | 18.8 |
| 1991 210 | 426 | 1423 | 13 | 129.4 | 176 | 312 | 11 | 2017 | .564 | 9 | 183.4 | 738 | 3440 | 312.7 | 25-15 | 38 | 342 | 190 | 17.3 |
| 1990 216 1989 187 | 447 476 | 1433 1519 | 14 15 | 130.3 138.1 | 216 145 | 390 263 | 17 17 | 2152 1695 | .554 .551 | 14 6 | 195.6 154.1 | 837 739 | 3585 3214 | 325.9 292.2 | 17-8 18-5 | 52 80 | 416 674 | 228 212 | 20.8 19.3 |
| 1988 172 | 430 | 1440 | 19 | 130.9 | 131 | 288 | 17 | 1758 | .455 | 6 | 159.8 | 718 | 3198 | 290.7 | 27-11 | 70 | 585 | 217 | 19.7 |
| 1987 212 | 481 | 2340 | 20 | 212.7 | 121 | 254 | 11 | 1624 | .476 | 9 | 147.6 | 735 | 3964 | 360.4 | 21-10 | 91 | 752 | 258 | 23.5 |
| 1986 219 | 518 | 2036 | 20 | 185.1 | 160 | 282 | 10 | 1748 | .567 | 3 | 158.9 | 800 | 3784 | 344.0 | 27-12 | 73 | 633 | 228 | 20.7 |
| 1985 194 1984 211 | 441 481 | 1469 2263 | 12 22 | 133.5 184.7 | 189 168 | 353 304 | 12 13 | 2318 1975 | .535 .552 | 7 12 | 210.7 179.5 | 794 785 | 3787 4007 | 344.3 364.3 | 22-13 20-14 | 63 83 | 580 697 | 194 273 | 17.6 24.8 |
| 1983 169 | 437 | 1402 | 13 | 127.5 | 156 | 269 | 13 | 1763 | .580 | 13 | 160.2 | 705 | 3165 | 287.7 | 17-12 | 61 | 436 | 212 | 19.3 |
| 1982 145 | 400 | 1054 | 6 | 95.6 | 139 | 286 | 28 | 1496 | .486 | 6 | 136.0 | 686 | 2550 | 231.8 | 40-22 | 56 | 475 | 96 | 8.7 |
| 1981 154 1980 187 | 472 494 | 1044 1679 | 7 10 | 94.9 152.6 | 114 133 | 246 284 | 16 25 | 1502 1861 | .463 .468 | 6 10 | 136.5 169.2 | 718 778 | 2546 3540 | 231.4 321.8 | 34-20 35-19 | 43 55 | 410 540 | 134 167 | 12.2 15.2 |
| 1979 179 | 608 | 2638 | 15 | 239.8 | 65 | 204 154 | 25 | 908 | .400 | 7 | 82.5 | 762 | 3540 | 321.0 | 47-23 | 55 | 540 544 | 180 | 16.4 |
| 1978 168 | 502 | 1515 | 11 | 137.7 | 103 | 239 | 20 | 1638 | .431 | 13 | 148.9 | 741 | 3153 | 286.7 | 26-11 | 40 | 444 | 193 | 17.5 |
| 1977 200 | 638 | 2486 | 22 | 228.7 | 83 | 183 | 7 | 1053 | .454 | 8 | 95.7 | 821 | 3539 | 321.7 | 25-13 | 49 | 452 | 252 | 22.9 |
| 1976 192 1975 190 | 654 724 | 2960 2661 | 18 12 | 269.1 241.9 | 57 44 | 121 126 | 10 8 | 729 556 | .471 .349 | 7 3 | 66.3 50.5 | 775 850 | 3689 3217 | 335.4 292.5 | 38-22 43-14 | 55 44 | 578 425 | 188 132 | 17.1 12.0 |
| 1974 180 | 632 | 3124 | 24 | 284.0 | 43 | 110 | 10 | 576 | .391 | 4 | 52.4 | 742 | 3700 | 336.4 | 35-20 | 46 | 421 | 248 | 22.5 |
| 1973 172 | 592 | 2518 | 21 | 229.0 | 56 | 128 | 8 | 889 | .433 | 8 | 80.8 | 719 | 3407 | 309.7 | 44-24 | 52 | 398 | 226 | 20.5 |
| 1972 156 | 549 | 1765 | 16 | 160.5 | 95 | 230 | 23 | 1050 | .396 | 1 | 95.4 | 779 | 2815 | 255.9 | 32-15 | 37 | 438 | 131 | 11.9 |
| 1971 161 1970 153 | 557 498 | 2252 1287 | 13 7 | 204.7 117.0 | 53 157 | 154 303 | 11 18 | 837 1575 | .409 .518 | 4 7 | 76.1 143.2 | 711 801 | 3089 2862 | 280.8 260.2 | 28-16 29-12 | 44 55 | 383 479 | 144 131 | 13.1 11.9 |
| 1969 147 | 459 | 1132 | 7 | 113.2 | 144 | 326 | 22 | 1692 | .442 | 5 | 169.2 | 785 | 2514 | 251.4 | 23-16 | 48 | 504 | 104 | 10.4 |
| 1968 130 | 460 | 1249 | 13 | 124.9 | 93 | 245 | 23 | 1234 | .379 | 6 | 123.4 | 695 | 2483 | 248.3 | 25-17 | 62 | 640 | 141 | 14.1 |
| 1967 138 1966 108 | 404 447 | 1006 1056 | 10 8 | 100.6 105.6 | 110 72 | 277 161 | 33 15 | 1142 1075 | .397 .447 | 4 5 | 114.2 107.5 | 606 608 | 2148 2141 | 214.8 214.1 | 15- 4 25-12 | 40 38 | 392 393 | 111 107 | 11.1 10.7 |
| 1965 166 | 426 | 1140 | 17 | 114.0 | 123 | 235 | 19 | 1902 | .523 | 11 | 190.2 | 671 | 3042 | 304.2 | 10- 8 | 51 | 478 | 199 | 19.9 |
| 1964 159 | 394 | 1012 | 11 | 101.2 | 116 | 230 | 12 | 1609 | .504 | 10 | 160.9 | 624 | 2621 | 262.1 | 26-11 | 54 | 479 | 150 | 15.0 |
| 1963 134 | 385 | 1193 | 12 | 119.3 | 88 | 198 | 20 | 1266 | .444 | 6 | 126.6 | 583 | 2459 | 245.9 | 24-13 | 40 | 517 | 142 | 14.2 |
| 1962 130 1961 135 | 407 429 | 1054 1327 | 7 12 | 105.4 132.7 | 89 95 | 167 187 | 9 12 | 1220 1265 | .533 .508 | 4 5 | 122.0 126.5 | 574 616 | 2274 2592 | 227.4 259.2 | 26-11 20-13 | 41 57 | 440 623 | 85 138 | 8.5 13.8 |
| 1960 147 | 383 | 1391 | 15 | 139.1 | 114 | 220 | 14 | 1633 | .518 | 13 | 163.3 | 603 | 3024 | 302.4 | 18-13 | 62 | 581 | 206 | 20.6 |
| 1959 114 | 441 | 1554 | 12 | 155.4 | 67 | 167 | 14 | 752 | .404 | 5 | 75.2 | 608 | 2306 | 230.6 | 23-11 | 56 | 683 | 140 | 14.0 |
| 1958 129 1957 126 | 426 428 | 1652 1813 | 14 12 | 165.2 181.3 | 79 57 | 151 121 | 9 12 | 1019 715 | .523 .470 | 6 5 | 101.9 71.5 | 577 605 | 2671 2528 | 267.1 252.8 | 27-15 26-18 | 45 50 | 491 540 | 136 128 | 13.6 12.8 |
| 1956 113 | 515 | 1724 | 11 | 172.4 | 24 | 71 | 5 | 360 | .338 | 5 | 36.0 | 586 | 2084 | 208.4 | 28-14 | 53 | 555 | 119 | 11.9 |
| 1955 138 | 468 | 1674 | 16 | 167.4 | 69 | 129 | 7 | 928 | .535 | 9 | 92.8 | 597 | 2602 | 260.2 | 24-16 | 46 | 460 | 178 | 17.8 |
| 1954 153 | 447 | 1755 | 16 | 175.5 | 83 | 158 | 17 | 1148 | .525 | 6 | 114.8 | 605 | 2903 | 290.3 | 28-19 | 68 | 668 | 151 | 15.1 |
| 1953 160 1952 174 | 506 586 | 2147 2437 | 19 15 | 214.7 221.5 | 55 41 | 118 122 | 8 11 | 867 712 | .466 .336 | 11 8 | 86.7 64.7 | 624 708 | 3014 3149 | 301.4 286.3 | 43-24 56-29 | 62 53 | 500 573 | 201 161 | 20.1 14.6 |
| 1952 174 | 610 | 2437 | 25 | 202.0 | 151 | 279 | 13 | 1802 | .530 | 21 | 150.2 | 889 | 4226 | 352.2 | 33-22 | 80 | 629 | 314 | 26.2 |
| 1950** 209 | 545 | 2452 | 28 | 204.3 | 134 | 242 | 14 | 1819 | .554 | 28 | 151.5 | 787 | 4271 | 355.9 | 39-27 | 67 | 631 | 393 | 32.8 |
| 1949** 163 | 616 | 2333 | 30 | 194.4 | 100 | 188 | 16 | 1351 | .531 | 10 | 112.5 | 804 | 3684 | 307.0 | 39-20 | 83 | 711 | 317 | 26.4 |
| 1948 110 1947* 127 | 409 422 | 1666 1928 | _ | 166.6 175.2 | 84 69 | 169 152 | 11 15 | 1185 728 | .497 .454 | 13 | 118.5 66.2 | 578 574 | 2851 2656 | 285.1 241.4 | 38-20 36-20 | 42 48 | 352 500 | 199 175 | 19.9 15.9 |
| 1946 93 | 338 | 1351 | _ | 135.1 | 64 | 145 | 10 | 1100 | .441 | _ | 110.0 | 483 | 2451 | 245.1 | 32-17 | 67 | 631 | 233 | 23.3 |
| | | | * | 11-game tot | als includ | ing bowl | statistic | s • ** 12-gar | ne totals ir | cluding b | oowl statistic | s•+13-g | ame totals in | cluding bowl | statistics | | | | |



FOOTBALL

ANNUAL OPPONENT STATISTICS

| RUS | HINC | ; | | | | PAS | SIN | 5 | | | | | тот | AL OF | FENSE | | | | | |
|------------------|------------|------------|--------------|----------|----------------|------------|------------|----------|--------------|--------------|----------|----------------|------------|--------------|----------------|----------------|----------|------------|------------|--------------|
| | FD | | Yards | TD | Ypg | Com | Att | Int | Yards | Pct. | TD | Ypg | Plays | Yards | Ypg | Fum-L | Pen | Yds | Pts | Ppg |
| | 270 | 511 | 2294 | 20 | 191.2 | 217 | 377 | 15 | 2589 | .576 | 22 | 215.8 | 888 | 4883 | 406.9 | 25-8 | 59 | 499 | 375 | 31/2 |
| | 256 | 483 | 2368 | 26 | 197.3 | 221 | 336 | 3 | 2758 | .658 | 22 | 229.8 | 819 | 5126 | 427.2 | 22-12 | 71 | 604 | 374 | 31.2 |
| | 268 234 | 481 487 | 1935 2198 | 25 14 | 161.2 183.2 | 247 175 | 367 342 | 5 15 | 2757 2326 | .673 .512 | 21 19 | 229.8 193.8 | 848 829 | 4692 4524 | 391.0 377.0 | 18-8 18-10 | 64 74 | 477 639 | 372 296 | 31.0 24.7 |
| | 236 | 501 | 2302 | 30 | 177.1 | 172 | 319 | 9 | 2302 | .539 | 14 | 177.1 | 820 | 4604 | 354.2 | 16-7 | 74 | 625 | 369 | 28.4 |
| | 233 | 509 | 2378 | 18 | 182.9 | 163 | 336 | 16 | 2298 | .485 | 17 | 176.8 | 845 | 4676 | 359.7 | 17-6 | 70 | 633 | 295 | 22.7 |
| 2008+ | 209 | 477 | 1810 | 15 | 139.2 | 188 | 359 | 12 | 2511 | .524 | 18 | 193.2 | 836 | 4321 | 332.4 | 27-14 | 74 | 685 | 279 | 21.5 |
| | 288 | 543 | 2484 | 20 | 191.1 | 236 | 431 | 17 | 2679 | .548 | 24 | 206.1 | 974 | 5163 | 397.2 | 24-10 | 84 | 737 | 385 | 29.6 |
| | 292 | 476 | 2398 | 24 | 184.5 | 235 | 406 | 14 | 3496 | .579 | 24 | 268.9 | 882 | 5894 | 453.4 | 35-18 | 83 | 658 | 369 | 28.4 |
| | 231 231 | 439 500 | 2159 2477 | 22 26 | 196.3 225.2 | 239 157 | 384 276 | 5 12 | 2676 2235 | .622 .569 | 24 13 | 243.3 203.2 | 823 776 | 4835 4712 | 439.5 428.4 | 22-11 22-11 | 74 77 | 675 644 | 375 341 | 34.1 31.0 |
| | 248 | 536 | 2240 | 23 | 186.7 | 186 | 330 | 11 | 2233 | .564 | 14 | 195.6 | 866 | 4587 | 382.2 | 16-6 | 84 | 616 | 321 | 26.7 |
| | 249 | 495 | 2092 | 13 | 174.3 | 174 | 369 | 10 | 2723 | .472 | 23 | 226.9 | 864 | 4815 | 401.2 | 23-12 | 87 | 785 | 301 | 25.1 |
| | 267 | 442 | 1958 | 20 | 178.0 | 228 | 380 | 5 | 3271 | .600 | 28 | 297.4 | 822 | 5229 | 475.4 | 19-8 | 81 | 714 | 367 | 33.4 |
| | 230 | 413 | 1795 | 22 | 163.2 | 175 | 308 | 5 | 2670 | .568 | 25 | 242.7 | 721 | 4465 | 405.9 | 25-15 | 69 | 598 | 383 | 34.8 |
| | 217 204 | 377 382 | 1633 1641 | 25 19 | 148.5 149.2 | 189 157 | 366 322 | 16 6 | 2478 2606 | .516 .488 | 17 24 | 225.3 236.9 | 743 704 | 4111 4247 | 373.7 386.1 | 23-15 20-10 | 96 93 | 734 751 | 323 349 | 29.4 31.7 |
| | 204 | 421 | 1879 | 23 | 170.8 | 178 | 311 | 9 | 2436 | .400 | 24 | 220.5 | 732 | 4315 | 392.3 | 21-11 | 69 | 594 | 362 | 32.9 |
| | 198 | 422 | 1667 | 21 | 151.6 | 172 | 309 | 12 | 2222 | .557 | 14 | 202.0 | 731 | 3889 | 353.6 | 24-17 | 77 | 714 | 322 | 29.3 |
| 1995 | 207 | 416 | 1664 | 16 | 151.3 | 190 | 326 | 12 | 2233 | .583 | 13 | 203.0 | 742 | 3897 | 354.3 | 25-13 | 68 | 611 | 269 | 24.5 |
| | 255 | 526 | 2994 | 32 | 272.2 | 167 | 270 | 7 | 1957 | .619 | 19 | 177.9 | 796 | 4951 | 450.1 | 14-6 | 100 | 849 | 405 | 36.8 |
| | 182 | 385 467 | 1707 2274 | 11 17 | 155.2 206.7 | 177 | 344 274 | 20 12 | 2089 | .515 | 11 15 | 189.9 175.1 | 729 741 | 3796 4200 | 345.1 | 21-9 19- 5 | 75 64 | 703 490 | 195 280 | 17.7 25.5 |
| | 205 246 | 407 510 | 2485 | 17 | 206.7 | 159 165 | 274 279 | 11 | 1926 2346 | .580 .591 | 16 | 213.3 | 789 | 4200 | 381.8 439.2 | 19-5 | 67 | 490 594 | 260 | 25.5 24.4 |
| | 202 | 476 | 2064 | 15 | 187.6 | 131 | 255 | 4 | 2093 | .514 | 18 | 190.3 | 731 | 4157 | 377.9 | 14-7 | 76 | 641 | 316 | 28.7 |
| 1989 | 192 | 482 | 1782 | 14 | 162.0 | 151 | 280 | 10 | 1741 | .539 | 9 | 158.3 | 762 | 3523 | 320.3 | 25-10 | 71 | 659 | 220 | 20.0 |
| | 179 | 522 | 1932 | 14 | 175.6 | 134 | 250 | 10 | 1535 | .536 | 11 | 139.6 | 772 | 3467 | 315.2 | 39-19 | 71 | 612 | 208 | 18.9 |
| | 173 | 464 | 1545 | 9 | 140.5 | 146 | 286 | 14 | 1769 | .511 | 13 | 160.8 | 750 | 3314 | 301.3 | 26-6 | 75 | 734 | 189 | 17.2 |
| | 191 199 | 434 463 | 1769 1713 | 13 13 | 160.8 155.7 | 156 179 | 280 338 | 9 17 | 1826 2087 | .557 .529 | 10 12 | 166.0 189.7 | 714 801 | 3595 3800 | 335.9 345.5 | 33-16 26-16 | 70 73 | 638 620 | 207 211 | 18.8 19.2 |
| | 218 | 457 | 1781 | 10 | 161.9 | 189 | 343 | 18 | 2352 | .525 | 8 | 213.8 | 800 | 4133 | 375.7 | 27-20 | 69 | 617 | 202 | 18.4 |
| 1983 | 204 | 520 | 2176 | 20 | 197.8 | 141 | 276 | 12 | 1669 | .511 | 5 | 151.7 | 796 | 3845 | 349.5 | 18-9 | 48 | 384 | 217 | 19.7 |
| | 221 | 597 | 2400 | 11 | 218.1 | 146 | 258 | 9 | 1832 | .565 | 18 | 166.5 | 855 | 4232 | 384.7 | 33-14 | 70 | 543 | 287 | 26.1 |
| | 201 | 583 | 2004 | 20 | 182.1 | 123 | 236 | 14 | 1405 | .521 | 4 | 127.7 | 819 | 3409 | 309.9 347.4 | 31-12 | 62 | 536 | 222 | 20.1 |
| | 202 156 | 567 490 | 2224 1731 | 19 10 | 202.1 157.4 | 110 107 | 219 229 | 10 15 | 1598 1235 | .502 .467 | 11 6 | 145.3 112.3 | 786 719 | 3822 2966 | 347.4 269.6 | 31-16 32-15 | 48 54 | 470 510 | 280 143 | 25.4 13.0 |
| | 201 | 543 | 1707 | 10 | 155.2 | 151 | 288 | 17 | 1825 | .524 | 8 | 165.9 | 831 | 3532 | 321.1 | 33-12 | 59 | 506 | 189 | 17.2 |
| | 160 | 493 | 1322 | 7 | 120.2 | 116 | 235 | 14 | 1268 | .494 | 5 | 115.3 | 728 | 2590 | 235.5 | 32-13 | 54 | 439 | 111 | 10.1 |
| | 161 | 564 | 1976 | 15 | 179.6 | 85 | 189 | 11 | 1031 | .450 | 5 | 93.7 | 753 | 3007 | 273.4 | 23-13 | 58 | 555 | 137 | 12.5 |
| | 154 | 516 | 1917 | 16 | 174.3 | 75 | 156 | 11 | 1241 | .481 | 5 | 112.8 | 672 | 3158 | 287.1 | 35-18 | 50 | 436 | 183 | 16.6 |
| | 196 188 | 589 532 | 2277 1898 | 15 19 | 207.0 172.5 | 97 119 | 186 240 | 15 10 | 1386 1376 | .522 .496 | 8 5 | 126.0 125.1 | 775 732 | 3663 3274 | 333.0 297.6 | 28-18 30-17 | 48 41 | 445 356 | 194 196 | 17.6 17.8 |
| | 216 | 561 | 2257 | 14 | 205.2 | 114 | 238 | 13 | 1569 | .479 | 12 | 142.6 | 799 | 3826 | 347.8 | 31-17 | 49 | 475 | 232 | 21.1 |
| 1971 | 221 | 600 | 2292 | 24 | 208.4 | 106 | 196 | 20 | 1476 | .541 | NA | 134.2 | 796 | 3768 | 342.5 | 22-12 | 43 | 416 | 284 | 25.8 |
| | 199 | 520 | 1508 | NA | 137.1 | 154 | 301 | 22 | 2101 | .512 | NA | 191.0 | 821 | 3609 | 328.1 | 31-17 | 49 | 462 | 233 | 21.2 |
| | 194 | 486 | 1576 | NA | 157.6 | 163 | 279 | 11 | 1960 | .584 | NA | 196.0 | 765 | 3536 | 353.6 | 29-18 | 55 | 534 | 295 | 29.5 |
| | 180 167 | 539 525 | 1591 1816 | NA NA | 159.1 181.6 | 122 102 | 225 179 | 10 6 | 1526 1206 | .542 .570 | NA NA | 152.6 120.6 | 764 704 | 3117 3022 | 311.7 302.2 | 31-19 21-10 | 53 58 | 596 615 | 206 230 | 20.6 23.0 |
| | 154 | 492 | 2049 | NA | 204.9 | 80 | 161 | 7 | 1116 | .497 | NA | 111.6 | 653 | 3165 | 316.5 | 18-12 | 35 | 357 | 196 | 19.6 |
| 1965 | 135 | 436 | 1601 | NA | 160.1 | 95 | 185 | 12 | 1036 | .514 | NA | 103.6 | 621 | 2637 | 263.7 | 23-18 | 50 | 503 | 160 | 16.0 |
| | 141 | 432 | 1507 | NA | 150.7 | 71 | 149 | 10 | 887 | .477 | NA | 88.7 | 577 | 2394 | 293.4 | 25-11 | 55 | 495 | 194 | 19.4 |
| | 167 | 433 | 1736 | NA | 173.6 | 108 | 214 | 19 | 1330 | .505 | NA | 133.0 | 647 | 3066 | 306.6 | 21-12 | 60 | 605 | 168 | 16.8 |
| | 139 111 | 439 399 | 1595 1171 | NA NA | 159.5 117.1 | 76 67 | 172 136 | 13 14 | 853 893 | .442 .493 | NA NA | 85.3 89.3 | 611 535 | 2448 2064 | 244.8 206.4 | 24-14 24-15 | 47 57 | 430 572 | 101 123 | 10.1 12.3 |
| 1960 | 98 | 421 | 1309 | NA | 130.9 | 47 | 124 | 17 | 522 | .379 | NA | 52.2 | 545 | 1831 | 183.1 | 17-10 | 48 | 439 | 81 | 8.1 |
| 1959 | 101 | 426 | 1427 | NA | 142.7 | 58 | 146 | 12 | 626 | .397 | NA | 62.6 | 572 | 2053 | 205.3 | 25-16 | 42 | 418 | 157 | 15.7 |
| | 109 | 422 | 1488 | NA | 148.8 | 66 | 139 | 10 | 849 | .475 | NA | 84.9 | 561 | 2337 | 233.7 | 22-12 | 52 | 500 | 115 | 11.5 |
| | 134 | 470 | 1893 | NA | 189.3 | 37 | 115 | 14 | 531 | .322 | NA | 53.1 | 585 | 2424 | 242.4 | 25-13 | 49 | 448 | 127 | 12.7 |
| | 130 125 | 442 451 | 1709 1832 | NA NA | 170.9 183.2 | 59 36 | 142 96 | 14 13 | 766 479 | .415 .375 | NA NA | 76.6 47.9 | 584 547 | 2475 2311 | 247.5 231.1 | 29-21 20-13 | 44 46 | 355 500 | 105 117 | 10.5 11.7 |
| | 138 | 427 | 1609 | NA | 160.9 | 48 | 135 | 17 | 643 | .356 | NA | 64.3 | 562 | 2252 | 225.2 | 26-10 | 49 | 549 | 125 | 12.5 |
| 1953 | 135 | 460 | 1486 | NA | 148.6 | 59 | 147 | 21 | 724 | .401 | NA | 72.4 | 607 | 2210 | 221.0 | 28-14 | 50 | 399 | 116 | 11.6 |
| 1952 | 170 | 520 | 1541 | NA | 140.1 | 125 | 209 | 13 | 1644 | .598 | NA | 149.5 | 739 | 3185 | 289.5 | 28-13 | 61 | 582 | 173 | 15.7 |
| 1951** | 121 | 480 | 1463 | NA | 121.9 | 83 | 215 | 22 | 1101 | .386 | NA | 91.7 | 695 | 2564 | 213.7 | 41-25 | 69 | 520 | 121 | 10.1 |
| 1950** 1949** | 134 | 544 NA | 1210 941 | NA | 100.8 78.4 | 74 78 | 197 206 | 29 29 | 912 984 | .376 .379 | NA | 76.0 82.0 | 741 NA | 2122 1925 | 176.8 160.4 | 48-25 38-22 | 50 60 | 482 470 | 69 74 | 5.7 6.2 |
| | 109 | NA NA | 94 1 1237 | NA NA | 78.4 123.7 | 78 65 | 206 156 | 29 18 | 984 868 | .379 .417 | NA NA | 82.0 86.8 | NA NA | 2105 | 210.5 | 38-22 19-6 | 60 40 | 470 317 | 74 128 | 0.2 12.8 |
| | 108 | NA | 1289 | NA | 117.2 | 77 | 172 | 22 | 807 | .448 | NA | 73.4 | NA | 2096 | 190.5 | 30-13 | 39 | 365 | 73 | 6.6 |
| 1946 | 94 | NA | 1095 | NA | 109.5 | 68 | 184 | 25 | 805 | .370 | NA | 80.5 | NA | 1900 | 190.0 | 34-16 | 54 | 446 | 91 | 9.1 |
| | | | | | | | | | | | | | | | | | | | | |

* 11-game totals including bowl statistics • ** 12-game totals including bowl statistics • + 13-game totals including bowl statistics 163



FOOTBALL

ALL-TIME COACHING RECORDS

ALL-TIME KENTUCKY COACHING RECORDS

| Years | Coach (Alma Mater) | Yrs/UK | W | L | Т | Pct. |
|---------------|-------------------------------|--------|-----|-----|----|------|
| 1881 | Unknown | 1 | 1 | 2 | 0 | .333 |
| 1891 | Unknown | 1 | 1 | 1 | 0 | .500 |
| 1892 | Prof. A.M. Miller (Princeton) | 1 | 2 | 4 | 1 | .357 |
| 1892-93 | John A. Thompson (Purdue) | 1 | 5 | 2 | 1 | .688 |
| 1894 | W.P. Finney (Purdue) | 1 | 5 | 2 | 0 | .714 |
| 1895 | Charles Mason (Cornell) | 1 | 4 | 5 | 0 | .444 |
| 1896 | Dudley Short (Cornell) | 1 | 3 | 6 | 0 | .333 |
| 1897 | Lyman B. Eaton (Cincinnati) | 1 | 2 | 4 | 0 | .333 |
| 1898-99 | W.R. Bass (Cincinnati) | 2 | 12 | 2 | 2 | .813 |
| 1900-01 | W.H. Kiler (Illinois). | 2 | 6 | 12 | 1 | .342 |
| 1902 | E.W. McLeod (Michigan) | 1 | 3 | 5 | 1 | .389 |
| 1903 | C.A. Wright (Columbia) | 1 | 7 | 1 | 0 | .875 |
| 1904 | F.E. Schact (Minnesota) | 2 | 15 | 4 | 1 | .775 |
| 1906-08 | J. White Guyn (Kentucky) | 3 | 17 | 7 | 1 | .700 |
| 1909-1910, 12 | R. Sweetland (Cornell) | 3 | 23 | 5 | 0 | .821 |
| 1911 | P.P. Douglass (Michigan) | 1 | 7 | 3 | 0 | .700 |
| 1913-14 | Alpha Brumage (Kansas) | 2 | 11 | 5 | 0 | .688 |
| 1915-16 | J.J. Tigert (Vanderbilt) | 2 | 10 | 2 | 3 | .767 |
| 1917 | S.A. Boles (Vanderbilt) | 1 | 3 | 5 | 1 | .389 |
| 1918-19 | Andy Gill (Indiana) | 2 | 5 | 5 | 1 | .500 |
| 1920-22 | W.J. Juneau (Wisconsin) | 3 | 13 | 10 | 2 | .560 |
| 1923 | J. Winn (Princeton) | 1 | 4 | 3 | 2 | .556 |
| 1924-26 | Fred J. Murphy (Yale) | 3 | 12 | 14 | 1 | .463 |
| 1927-33 | Harry Gamage (Illinois) | 7 | 32 | 25 | 5 | .556 |
| 1934-37 | C.A. Wynne (Notre Dame) | 4 | 20 | 19 | 0 | .513 |
| 1938-42, 44 | A.D. Kirwan (Kentucky) | 6 | 24 | 28 | 4 | .464 |
| 1943 | NO-TEAM-WAR YEAR | | | | | |
| 1945 | Bernie Shively (Illinois) | 1 | 2 | 8 | 0 | .200 |
| 1946-53 | Paul Bryant (Alabama) | 8 | 60 | 23 | 5 | .710 |
| 1954-61 | Blanton Collier (Georgetown) | 8 | 41 | 36 | 3 | .531 |
| 1962-68 | Charlie Bradshaw (Kentucky) | 7 | 25 | 41 | 4 | .386 |
| 1969-72 | John Ray (Olivet) | 4 | 10 | 33 | 0 | .233 |
| 1973-81 | Fran Curci (Miami) | 9 | 47 | 51 | 2 | .480 |
| 1982-89 | Jerry Claiborne (Kentucky) | 8 | 41 | 46 | 3 | .472 |
| 1990-96 | Bill Curry (Georgia Tech) | 7 | 26 | 52 | 0 | .333 |
| 1997-2000 | Hal Mumme (Tarleton State) | 4 | 20 | 26 | 0 | .435 |
| 2001-02 | Guy Morriss (Texas Christian) | 2 | 9 | 14 | 0 | .391 |
| 2003-09 | Rich Brooks (Oregon State) | 7 | 39 | 47 | 0 | .453 |
| 2010-12 | Joker Phillips (Kentucky) | 3 | 13 | 24 | 0 | .351 |
| 2013-present | Mark Stoops (Iowa) | 2 | 7 | 17 | 0 | .292 |
| Totals | 124 Seasons | | 587 | 599 | 44 | .495 |





UK coaches Paul "Bear" Bryant (top) and Jerry Claiborne have been inducted into the College Football Hall of Fame.







Fran











Charlie Bradshaw

Rich Brooks Blanton Collier

Curci

Bill Curry

Guy Morriss

Hal Mumme

Phillips

John Ray




FOOTBALL

ALL-TIME ASSISTANT COACHES

Name ADAMS, Tom ADOLPH. Dave ARCHER, Mike ALLEN, Ermal ANSLEY, Derrick ARNSPARGER, Bill ATKINSON, Joe BAILEY Charlie BALITSARIS, Mike BASSETT Claude BENNETT, Leeman BLACKLEDGE, Ron BOONE. George BOWDEN, Tommy BRADFORD, Vic BRADSHAW. Charlie BRINSON, Larry BROWN, Neal BROWN, Steve **BRUMBAUGH**, Jimmy BUH, Andy CAIN, Ron CALLAHAN, Ray CAMPBELL, Whitey CARAGHER, Ron CARMODY, Jim CARR, Fletcher CARR, Gerald CASSITY, Mike CATAVOLOS, George CHAPMAN, George CLAIBORNE, Jerry CONDE, Bill COOPER, John COUGHLIN. Don CROPP, John CUMMINGS, Bob CUTCHIN, Phil DAWSON, Shannon DEEB Norm DEVLIN John DICKEY, Daryl DIFTZEL Paul DORR, Ray DUNN, Paul DRAKE Mike EISAMAN, Jerry ELIOT, D.J. ENGLISH, Wally FANOGA, Mike FITZGERALD, Denny FORD, Bob FRANKLIN, Tony FUCCI, Dominic FUGETT, Todd FULLER, Leon GALAT, Joe GARBER, Chip GIBBS, Alex GLASER, Bill GOODNER, John GRAY, Michael GUY, John HAERING, Joe HALLUM, John (Jake) HAM, Frank HART, Dave HATCHER. Chris HAWKINS, Ralph HEGGINS, Jimmy HIGHSMITH. Scott HOEFER, Larry HOLWAY, Richard HUDSON Ron HUNTER, Hal HUNTRESS, Carroll JACKSON, Harold JAMES, Pat JASPER, Bill

Alma Mater Years/UK 1997-2002 (Rice, '82) 1969-72 (Akron '59) (Miami, Fla. '75) 1993-95; 2003-06 (Kentucky '42) 1947-62 (Troy 2005) 2013-(Miami, O. '50) 1954-61 1946-49 (Vanderbilt '42) 1975-81 (Tampa '62) (Tennessee '42) (BYU '78) 1946-47 1997-2000 (Kentucky '60) 1962 65 (Bowling Green '60) 1973-75 (Kentucky '61) 1961-65 (West Virginia '76) 1990 (Alabama '39) 1951 1954-58 (Kentucky '50) (Florida '82) 2007-10 (Massachusetts 2002) 2013-14 (Oregon '83) 2003-11 (Auburn 2000) 2013-(Nevada '95) 2015-(Kentucky '59) 1969-70 (Kentucky '56) 1963-66 (Miami U. '57) 1969-70 (UCLA '90) 2003-06 (Tulane '55) 1963 (Tampa '73) 1973-75 (S. Illinois, '81) 2001-2002 (Kentucky '75) 1980-81; 2012 (Purdue '67) 1977-81 (Georgia '35) 1950 (Kentucky '50) 1952-53 (Kentucky '52) 1967-68 (lowa St. '62) 1973-76 (Miami U. '62) 1973-76.78 (Vanderbilt '61) 1991 (Vanderbilt '48) 1959-60 1952-53 (Kentucky '43) (Wingate, 2001) 2015-1959-61 (Fastern '59) (West Chester '59) 1982-83 (Tennessee '85) (Miami, O, '47) 1990-94 1951-52 (W. Va. Weslyan '65) 1993-96 (Pittsburgh '83) 2003-04 (W. Michigan '80) 1995-96 (Kentucky '60) 1982-89 (Wyoming '99) 2013-1966-68 (Louisville '57) (Texas-El Paso, '87) 1997-98 (Michigan '62) 1969-70 (Memphis St. '55) 1962-65 (Murray State '79) 1997-2000 (Kentucky '48) 1956-58 (E. C. Oklahoma '85) 1990-91 (Alabama '60) 1966-68 (Miami, O. '62) 1973, 75 (Maryland '78) 1982-89 1971-72 (Davidson '83) 1977-96 (Bellarmine '65) (SW Okla. State '67) 2001-2002 (Oregon '84) 2003-04 (N. C. A&T '73) 1990-91 (Bucknell '64) 1970-72 (Newberry '60) 1982-89 (Olivet '40) 1969-72 (St. Vincent '50) 1962-63 (Valdosta State, '95) 1999 (Maryland '57) 1962-65 (Florida State '78) 2005-09 (Howard Payne '77) 1999-2000 (McMurry '73) 2001-2002 (Kentucky '50) 1950 2003-04 (California '69) (Pittsburg '55) 1971-72 (N. Hampshire '49) 1969-72 (Jackson State '68) 2001-2002 (Kentucky '51) 1951 (Tennessee '52) 1963-64

Position DTs, D-Line Off. Line Def. Coord., LBs Off. Backs Cornerbacks, DBs Off. Line Guards Def. Coord. Ends Recr. Coord. Off Backs Off. Line Def Line Off. Coord. Backs Off Backs **Running Backs** Offensive Coord., QBs Def. Backs, Def. Coord. **Defensive Line Outside Linebackers** Receivers Off. Line Def. Backs RBs, Recruiting Coord. Fr. Coord. Centers Asst. HC. RBs Def. Backs Def. Backs Def. Line Def. Backs, LBs Off. Line Def. Backs Def. Line Tight Ends Def. Backs Backs Offensive Coordinator, QBs Fresh Line Linebackers Off. Coord/QBs Assistant RBs OBs Run Coord./OL Running Backs Quarterbacks Def. Coord., Linebackers Quarterbacks D-Line, O-Line Def. Coord. Def. Coord. Off. Coord., RBs, Rec., QB's Def. Backs Ban/Rov Def. Backs Def. Line Def. Backs Secondary Def. Line Def. Coord./LBs Def. Line Outside LBs Off. Backs Off. Line Adm. Asst. Def. Coord. QBs/Receivers Def. Backs Offensive Line WRs RBs Safeties Off. Coord./QBs Off. Line Off. Line Wide Receivers l ine



Former UK player and assistant coach Charlie McClendon became long-time head coach at Louisiana State and is in the College Football Hall of Fame.

| Name | Alma Mater | Years/UK | Position |
|--------------------|-------------------------|----------------|--------------------------|
| KEANE, Tim | (Arkansas St. '68) | 1997-2000 | CBs, DBs |
| KIRKSEY, Larry | (Eastern '73) | 1977-81 | Receivers |
| KNOX. Chuck | (Juniata '54) | 1961-62 | Off. Line |
| LAIR, Matt | (Kentucky '48) | 1954-58, 62-63 | Asst. H.C. |
| LANCASTER, Chris | (Clemson '89) | 2001-2002 | D.Ends/O-Line |
| LANGLEY, J.D. | (Chattanooga '43) | 1951 | Off. Line |
| LASLIE, Carney | (Alabama '33) | 1946-51 | Tackles |
| LEACH, Mike | (BYU, '83) | 1997-98 | Off. Coord./Rec. |
| LEAL, Dan | (Gannon Col. '60) | 1973-74 | Recruiting |
| LEWIS, Joseph | (Western '79) | 1984-85 | Receivers |
| LEWIS, Walter | (Alabama '84) | 1990-91 | Off. Backs |
| LIKINS, Dave | (Centre '80) | 1982-89 | Outside LBs |
| LIMBAUGH, Tommy | (Alabama '67) | 1990-94 | Asst. H.C./T.E. |
| LOCKWOOD, David | (West Virginia '89) | 2007 | Defensive Backs |
| LOUNSBURY, Dan | (Arkansas '74) | 2000 | TEs, Spec. Tms. |
| MAGAZU, Dave | (Springfield '80) | 1995-96 | Centers, Guards |
| MAINORD, Tommy | (Tarleton State 2000) | 2013- | Wide Receivers |
| MAJOR, Mike | (S.F. Austin '73) | 1997-2000 | Def. Coord/LBs |
| MARROW, Vince | (Toledo '92) | 2013- | Tight Ends, Recr. Coord. |
| MARTIN, Tee | (Tenn./US Sp. Ac. 2003) | | Wide Receivers |
| McBRIDE, Ron | (San Jose State '64) | 2003-04 | Inside LBs |
| McCLENDON, Charles | (Kentucky '51) | 1951 | Ends |
| McCUBBIN, Bill | (Kentucky '40) | 1951 | Fresh. Coord. |
| McCULLERS, Charlie | (Tampa '60) | 1979-80 | Off. Line |
| McGRIFF, Wesley | (Savannah State '90) | 2001-2002 | RBs/CBs |
| MILLER, Calvin | (Oklahoma St., '75) | 1995-96 | Def. Ends |
| MINTER, Rick | (Henderson State '77) | 2011-12 | Defensive Coordinator |
| MIRILOVICH, Jon | (Miami U. '60) | 1973-76, 79 | Off. Coord. |
| MITCHELL, Billy | (Kentucky '57) | 1973-79 | Receivers |
| MOORE, Bud | (Alabama '61) | 1962-64 | Asst. Line |



FOOTBALL


| Name |
|----------------------|
| MORAN, Paul |
| MORRISS, Guy |
| MOSELEY, Bill |
| MOSELEY, Frank |
| MOSS, Joe |
| MOSS, Perry |
| NAIVAR, Craig |
| NARDUZZI, Bill |
| NELSON, Mark |
| NEW, Larry |
| NIBLACK, Jim |
| NICOLAU, Nick |
| NORD, Greg |
| NORTH, John |
| ORTMAYER, Steve |
| OWEN, Phil |
| OWENS, Jim |
| PARDUE, Steve |
| PATTERSON, Darrell |
| PEASE, Brent |
| PELL, Charley |
| PETRI, Rick |
| PEVETO, Bradley Dale |
| PHILLIPS, Joker |
| POYNTER, Jim |
| REDDING, Dick |
| RHOADES, Rick |
| RICE, Homer |
| RILEY, Don |
| ROPER, Kurt |
| RUTLEDGE, Ed |
| |

| Alma Mater | Years/UK |
|-----------------------|------------------|
| (Cent. Conn. St. '68) | 1972 |
| (TCU '73) | 1997-2000 |
| (Kentucky '45) | 1954-55 |
| (Alabama '33) | 1946-51 |
| (Virginia Tech '61) | 1965-66 |
| (Illinois '48) | 1976-78, 81 |
| (Hardin-Simmons '94) | 2014 |
| (Miami, O. '59) | 1973-74 |
| (E.C. Oklahoma '80) | 2001-2002 |
| (Illinois '65) | 1990-92 |
| (Florida '51) | 1977-78 |
| (So. Conn. '57) | 1973-75 |
| (Kentucky '80) | 1982-89; 2010-12 |
| (Vanderbilt '48) | 1956-61 |
| (La Verne '67) | 2003-09 |
| (Georgetown '53) | 1964-68 |
| (Oklahoma '50) | 1951-53 |
| (Austin Peay '85) | 2011-12 |
| (TCU '84) | 1997-2000 |
| (Montana '90) | 2001-2002 |
| (Alabama '63) | 1965-68 |
| (Missouri-Rolla '76) | 2005-09 |
| (SMU '86) | 2013 |
| (Kentucky '86) | 1991-96; 2003-09 |
| (Kentucky '61) | 1965-68 |
| (Springfield '40) | 1982-89 |
| (C. Missouri St. '70) | 1990-92 |
| (Centre '51) | 1962-65 |
| (E. Tenn. State '56) | 1992-94 |
| (Rice '95) | 2005 |
| (Western '41) | 1956-61 |

| Position |
|---|
| Assistant |
| Asst. H.C./O-Line |
| Backfield |
| Backfield |
| _ine |
| Off. Coord. |
| Special Tms. Coord./Safeties |
| Def. Coord. |
| S. Tms./TE/DE |
| Def. Coord. |
| Off. Line |
| Off. Backs |
| Off. Backs/Sp. Tms./TEs Ends |
| |
| Asst. HC/Sp.Tms. Coord./TEs Freshmen |
| Ends |
| Running Backs |
| Safeties, DEs |
| Off. Coord./QBs |
| Def. Line |
| Def. Line |
| Spec. Tms. Coord./Safeties |
| NR/Recr. Coord./Off. Coord. |
| Off. Backs |
| Recruiting |
| Off. Coord. |
| Off. Coord. |
| Off. Line |
| Quarterbacks |
| Ends |



UK running backs coach Chad Scott earned Freshman All-SEC honors during his first season with the Wildcats.



John Schlarman, UK offensive line coach, was a first-team All-Southeastern Conference guard for the Wildcats in 1997.

| Name | Alma Mater | Years/UK | Position |
|---------------------|-------------------------|-----------------------|---------------------------------|
| SANDERS, Randy | (Tennessee '88) | 2006-12 | QBs/Off. Coord./Recr. Coord. |
| SCHLARMAN, John | (Kentucky '97) | 2013- | Offensive Line |
| SCHNELLENBERGER, | | | |
| Howard | (Kentucky '58) | 1959-60 | Ends |
| SCOTT, Chad | (North Carolina 2005) | 2013- | Running Game Coord., RBs |
| SEFCIK, George | (Notre Dame '62) | 1969-72 | Off. Coord. |
| SEKANOVICH, Dan | (Tennessee '54) | 1971-72 | Def. Line |
| SENGEL, George | (Kentucky '48) | 1961-68 | Ends |
| SHANNON, J.R. | (Kentucky '59) | 1959-61 | Recruiting |
| SHARPLESS, Rod | (Maryland '75) | 1982-89 | Def. Tackles |
| SHERIDAN, Farrell | (Minnesota '73) | 1982-89 | Off. Tackles |
| SHIVELY, Doug | (Kentucky '59) | 1966-68 | Def. Ends |
| SHULA, Don | (John Carroll '51) | 1959 | Off. Backs |
| SMITH, Chuck | (Kentucky '81) | 2005-12 | Linebackers/Recr. Coord. |
| SMITH, Lovie | (Tulsa '80) | 1992 | Def. Ends |
| SMITH, Rick | (Florida State '71) | 1990-96 | Def. Backs |
| | | 2001 | Asst.HC/Recr.Coor./Def Backs |
| SNYDER, Charles | (Marshall '48) | 1958 | Off. Backs |
| STROCK, Terry | (Virginia Tech. '62) | 1983-89 | Linebackers |
| SUMMERS, Mike | (Georgetown [Ky.], '78) | 2010-12 | Offensive Line |
| TATE, Dick | (Illinois '67) | 1971-72 | Freshmen |
| THURMOND, Chris | (Tulsa '75) | 2008-10 | Def. Backs |
| TURCHETTA, Tom | (Miami U. '72) | 1979-81 | Tight Ends |
| TURNER, David | (Davidson '85) | 1993-94, 2010-12 | Defensive Ends, Def. Line |
| UNDERWOOD, Clarence | (Marshall '38) | 1948-55, 65-68, 73-76 | |
| UZELAC, Elliot | (W. Michigan '80) | 1995-96 | Off. Coord./Tackles. Tight Ends |
| VIADELLA, Joe | (Rhode Island '83) | 1984-85 | Receivers |
| VOOLETICH, Milan | (Geneva '64) | 1996 | Linebackers |
| WELLS, David | (Ole Miss '66) | 1974-76 | Receivers |
| WALDRON, Ro | (Virginia Tech '81) | 1984-85 | Centers Wilds Descision |
| WASHINGTON, Pat | (Auburn '87) | 2012 | Wide Receivers |



FOOTBALL

KENTUCKY VS. ALL OPPONENTS

| | | | | | | | | | First | Last | | | _ | | | _ | | |
|---------------------------------------|-------------|----------------|--------------|---------|---------|--------|---|--------------|----------------|--------------------|---------------|----------|----------|--------------|-----------------------------------|----------|---------------|------------|
| OPPONEN | IT SE | | | COI | RDS | 5 | <u>Opponent</u> Marquette | Game 3 | es Met 1945 | <u>Met</u> 1948 | <u>W</u> 2 | <u>L</u> | <u>T</u> | | NNUAL TACK | LEL | EADE | RS |
| Opponent | Game | First s Met | Last Met | W | L | т | Marshall Maryland | 6 7 | 1905 1931 | 1960 1979 | 6 2 | 0 3 | 0 2 | Yr | Player | Solo | Asst | Total |
| Akron | 1 | 2010 | 2010 | 1 | 0 | 0 | Maryville | 20 | 1907 | 1938 | 19 | 0 | 1 | 2014 | Josh Forrest | 63 | 47 | 110 |
| Alabama | 39 | 1917 | 2013 | 2 | 36 | 1 | Memphis State | 4 | 1953 | 1957 | 4 | 0 | 0 | 2013 | Avery Williamson | 46 | 56 | 102 |
| Alabama State All-Kentucky | 1 1 | 2013 1900 | 2013 1900 | 1 0 | 0 1 | 0 0 | Miami (Florida) Miami (Ohio) | 8 13 | 1948 1894 | 1963 2013 | 5 8 | 3 4 | 0 1 | 2012 | Avery Williamson | 70 | 65 | 135 |
| Alumni | 1 | 1899 | 1899 | 1 | Ó | 0 | Michigan | 1 | 1908 | 1908 | 0 | 1 | 0 | 2011 | Danny Trevathan | 67 | 76 | 143 |
| Arkansas | 7 | 1998 | 2012 | 4 | 3 | Õ | Michigan State | 4 | 1944 | 1947 | 2 | 2 | 0 | 2010 | Danny Trevathan | 85 | 59 | 144 |
| Auburn | 32 | 1934 | 2010 | 6 | 25 | 1 | Middle Tennessee | 2 | 2002 | 2008 | 2 | 0 | 0 | 2009 | Micah Johnson | 51 49 | 54 | 105 98 |
| Avondale Baldwin-Wallace | 2 1 | 1900 1940 | 1901 1940 | 0 1 | 2 0 | 0 0 | Mississippi Mississippi State | 42 42 | 1944 1914 | 2011 2014 | 14 21 | 27 21 | 1 0 | 2008 2007 | Braxton Kelley Wesley Woodyard | 49 78 | 49 61 | 90 139 |
| Ball State | 1 | 2001 | 2001 | 1 | 0 | 0 | Missouri | 5 | 1965 | 2014 | 2 | 3 | Ő | 2007 | Wesley Woodyard | 80 | 42 | 122 |
| Baylor | 4 | 1963 | 1977 | 2 | 2 | 0 | Mooney School | 1 | 1902 | 1902 | 0 | 1 | 0 | 2000 | Wesley Woodyard | 75 | 25 | 100 |
| Berea College | 5 1 | 1903 | 1909 | 5 | 0 0 | 0 0 | Morris-Harvey Murray State | 2 1 | 1907 2003 | 1911 2003 | 2 1 | 0 0 | 0 0 | 2000 | Jon Sumrall | 49 | 23 | 72 |
| Bethany Boston College | 1 | 1904 1937 | 1904 1937 | 1 0 | 1 | 0 | Nashville University | | 1902 | 1902 | Ó | 1 | Ő | 2003 | Chad Anderson | 73 | 52 | 125 |
| Bowling Green | 3 | 1979 | 1985 | 2 | 1 | Õ | Newcastle | 1 | 1898 | 1898 | 1 | 0 | 0 | 2002 | Quentus Cumby | 52 | 35 | 87 |
| Butler College | 4 | 1913 | 1917 | 4 | 0 | 0 | Norfolk State | 1 | 2008 | 2008 | 1 5 | 0 5 | 0 0 | 2001 | Chris Gayton | 52 | 41 | 93 |
| Carson-Newman | 2 2 | 1928 1896 | 1929 1905 | 2 1 | 0 1 | 0 0 | North Carolina North Carolina Stat | 10 e 2 | 1910 1909 | 1990 1970 | 5 1 | 5 1 | 0 | 2000 | Marlon McCree | 65 | 20 | 85 |
| Catlettsburg Central Michigan | 6 | 1983 | 2011 | 6 | 0 | 0 | North Dakota | 1 | 1950 | 1950 | 1 | 0 | Ő | 1999 | Jeff Snedegar | 63 | 21 | 84 |
| Central University | 15 | 1892 | 1911 | 4 | 10 | 1 | North Texas State | 3 | 1950 | 1984 | 3 | 0 | 0 | 1998 | Jeff Zurcher | 75 | 13 | 88 |
| Centre College | 30 | 1891 | 1929 | 11 | 18 | 1 | Northwestern Oglethorpe | 1 2 | 1928 1938 | 1928 1938 | 0 2 | 1 0 | 0 0 | 1997 | Jeff Snedegar | 62 | 35 | 97 |
| Charleston Southerr Chicago | า 1 1 | 2010 1925 | 2010 1925 | 1 0 | 0 1 | 0 0 | Ohio Northern | 1 | 1913 | 1913 | 1 | 0 | 0 | 1996 | Leman Boyd | 77 | 20 | 97 |
| Cincinnati | 34 | 1894 | 1925 | 22 | 9 | 3 | Ohio State | 3 | 1895 | 1935 | 0 | 3 | 0 | 1995 | Mike Schellenberger | | 41 | 104 |
| Cincinnati YMCA | 2 | 1893 | 1912 | 2 | 0 | 0 | Ohio University | 6 3 | 1910 | 2014 1982 | 4 | 2 | 0 0 | 1994 | Melvin Johnson | 88 | 41 | 129 |
| Citadel | 1 | 1949 | 1949 | 1 | 0 | 0 | Oklahoma Oregon State | 3 2 | 1895 1968 | 1962 | 1 2 | 2 0 | 0 | 1993 | Marty Moore | 81 | 35 | 116 |
| Clemson Company H of 8th Ma | 13 | 1925 1898 | 2006 1898 | 8 1 | 5 0 | 0 0 | Paris | 1 | 1904 | 1904 | 1 | Õ | Õ | 1992 | Marty Moore | - | - | 148 |
| Connecticut | ass. 1 1 | 1999 | 1999 | 1 | 0 | 0 | Penn State | 5 | 1975 | 1998 | 2 | 3 | 0 | 1991 1990 | Marty Moore Randy Holleran | - | - | 183 174 |
| Cumberland | 1 | 1905 | 1905 | 1 | Ō | Ō | Pittsburgh Purdue | 1 3 | 2010 1895 | 2010 1915 | 0 1 | 1 2 | 0 0 | 1990 | Craig Benzinger | - 77 | - 82 | 159 |
| Cynthiana | 2 | 1903 | 1905 | 2 | 0 | 0 | O&C Railroad | 1 | 1902 | 1902 | 1 | 0 | 0 | 1988 | Randy Holleran | 102 | 59 | 161 |
| Dayton DePauw | 1 1 | 1950 1895 | 1950 1895 | 1 0 | 0 1 | 0 0 | Rice | 2 | 1953 | 1955 | 2 | 0 | 0 | 1987 | Jeff Kremer | 90 | 90 | 180 |
| Detroit | 4 | 1959 | 1964 | 4 | 0 | Ő | Rose Polytechnical | | 1908 | 1909 | 2 2 | 0 2 | 0 | 1986 | Larry Smith | 64 | 70 | 134 |
| Duke | 4 | 1930 | 1933 | 0 | 4 | 0 | Rutgers St. Mary's College | 5 1 | 1984 1909 | 1990 1909 | 2 | 2 | 1 0 | 1985 | Larry Smith | 82 | 70 | 152 |
| Earlham | 3 2 | 1913 1993 | 1915 2008 | 3 2 | 0 0 | 0 0 | St. Louis University | 2 | 1905 | 1910 | 0 | 2 | Ō | 1984 | Cam Jacobs | 88 | 57 | 145 |
| East Carolina Eastern Kentucky | 2 | 1993 | 2008 | 2 | 0 | 0 | Samford | 1 | 2012 | 2012 | 1 | 0 | 0 | 1983 | Kevin McClelland | 74 | 63 | 137 |
| East Tennessee Sta | | 1985 | 1985 | 1 | Õ | Ő | Santa Clara Sewanee | 1 13 | 1950 1908 | 1950 1933 | 0 7 | 1 3 | 0 3 | 1982 | John Grimsley | 91 | 65 | 156 |
| Eminence | 1 | 1906 | 1906 | 1 | 0 | 0 | South Carolina | 26 | 1937 | 2014 | 8 | 17 | 1 | 1981 | John Grimsley | 89 | 64 | 153 |
| Evansville Florida | 1 65 | 1947 1917 | 1947 2014 | 1 17 | 0 48 | 0 0 | South Florida | 1 | 2000 | 2000 | 1 | 0 | 0 | 1980 | Scott Schroeder | 82 | 62 | 144 |
| Florida Atlantic | 1 | 2007 | 2014 | 1 | 40 | 0 | Southern Illinois Southern Methodisi | 1 t 1 | 1988 1949 | 1988 1949 | 1 0 | 0 1 | 0 0 | 1979 | Lester Boyd | 77 | 55 | 132 |
| Florida State | 6 | 1960 | 2007 | 4 | 1 | 1 | Southern Mississip | | 1949 | 1949 | 2 | 0 | 0 | 1978 | Jim Kovach | 92 | 72 | 164 |
| Frankfort A.C. | 1 | 1895 | 1895 | 1 | 0 | 0 | Southwestern | 3 | 1920 | 1941 | 3 | Ō | 0 | 1977 | Mike Martin | 69 | 56 | 125 |
| Georgetown (KY.) George Washington | 24 3 | 1891 1940 | 1924 1951 | 23 3 | 1 0 | 0 0 | Syracuse | 1 | 1999 | 1999 | 0 | 1 | 0 | 1976 1975 | Jim Kovach | 94 76 | 49 68 | 143 154 |
| Georgia | 68 | 1939 | 2014 | 12 | 54 | 2 | Tennessee Tennessee Martin | 110 1 | 1893 2014 | 2014 2014 | 24 1 | 77 0 | 9 0 | 1975 | Jim Kovach Tom Ehlers | 76 91 | 83 | 154 174 |
| Georgia Tech | 19 | 1923 | 1960 | 7 | 11 | 1 | Tennessee Tech | 1 | 1951 | 1951 | 1 | Õ | Õ | 1974 | Frank LeMaster | 82 | 68 | 150 |
| Hanover Hawai'i | 2 1 | 1907 1958 | 1912 1958 | 2 1 | 0 0 | 0 0 | Texas | 1 | 1951 | 1951 | 0 | 1 | 0 | 1972 | Darryl Bishop | 79 | 57 | 136 |
| Houston | 2 | 1956 | 1956 | 0 | 2 | 0 | Texas A&M Texas Christian | 2 1 | 1952 1952 | 1953 1952 | 1 1 | 1 0 | 0 0 | 1971 | Darryl Bishop | 73 | 73 | 146 |
| Idaho State | 1 | 2005 | 2005 | 1 | 0 | Õ | Texas-El Paso | 1 | 2002 | 2002 | 1 | Ő | Ő | 1970 | Joe Federspiel | 82 | 43 | 125 |
| Illinois | 2 | 1909 | 1913 | 1 | 1 | 0 | Texas State | 1 | 2006 | 2006 | 1 | 0 | 0 | | | | | |
| Indiana 160th Indiana | 36 1 | 1892 1898 | 2005 1898 | 17 1 | 18 0 | 1 0 | Transylvania | 21 | 1881 | 1911 | 14 9 | 6 6 | 1 0 | | - | - | 67 | |
| Jacksonville State | 1 | 2011 | 2011 | 1 | 0 | 0 | Tulane Utah State | 15 3 | 1910 1970 | 1985 1987 | 9 2 | 1 | 0 | | | | | |
| Jeffersonville A.C | 1 | 1894 | 1894 | 1 | Ō | 0 | Vanderbilt | 87 | 1896 | 2014 | 42 | 41 | 4 | | | | | |
| Kansas | 4 | 1975 | 1982 | 0 | 3 | 1 | Villanova | 9 | 1947 | 1972 | 7 | 1 | 1 | | 1 | and a | F | |
| Kansas State Kent State | 4 7 | 1961 1984 | 1983 2012 | 3 7 | 1 0 | 0 0 | Virginia V.M.I. | 1 16 | 1930 1892 | 1930 1944 | 1 12 | 0 4 | 0 0 | | CA N | 3/ | 110 | |
| Kentucky Wesleyan | | 1897 | 1927 | 5 | 1 | 0 | Virginia Tech | 19 | 1926 | 1987 | 11 | 6 | 2 | 1 | (RA A) | | | 1 |
| K.M.I. | 4 | 1903 | 1906 | 4 | 0 | 0 | Washington & Lee | 18 | 1899 | 1942 | 9 | 7 | 2 | 1 × | | 1/2 | - 1 | 1 |
| Lexington A.C. | 1 | 1896 | 1896 | 0 | 1 | 0 | Western Kentucky | 5 | 2008 | 2013 | 3 | 2 | 0 | | No la | | - All | 10 |
| Lexington High Louisiana Monroe | 1 5 | 1911 1994 | 1911 2014 | 1 4 | 0 1 | 0 0 | West Virginia West Virginia Wesl | 20 evan 1 | 1905 1924 | 1983 1924 | 11 0 | 8 1 | 1 0 | | AV-E | | + | * |
| Louisiana State | 57 | 1994 | 2014 | 16 | 40 | 1 | Wilmington | 2 | 1913 | 1914 | 2 | 0 | 0 | | 116-2 | - | | 7 |
| Louisville | 27 | 1912 | 2014 | 14 | 13 | 0 | Winchester | 1 | 1907 | 1907 | 1 | 0 | 0 | | | 2 | in the second | |
| Louisville A.C. | 4 | 1892 | 1898 | 3 | 1 | 0 | Wisconsin Xavier (Ohio) | 1 20 | 1984 1903 | 1984 1962 | 1 18 | 0 2 | 0 0 | | | | | |
| Louisville YMCA Manhattan | 4 2 | 1900 1936 | 1902 1937 | 2 1 | 2 1 | 0 0 | Totals | 1230 | 1903 1881 | | 587 | | 44 | | 1 | | | |
| Manual High | 1 | 1907 | 1907 | 1 | 0 | 0 | | | | | | | | | Lester B | Bovd | | |
| Marietta | 2 | 1903 | 1906 | 1 | 1 | 0 | | | | | | | | | | ., | | |
| | | | | | | | | | | | | | | | | | | |



FOOTBALL

ALL-TIME SERIES SCORES

.W .W

w W

. L L .W .W Т

.W

.W .W

.W w

..W

Ŵ . L

W

. L .W

.W .W

. L W W

.w L .W

.W

(.. L

(W W

.W Т .W .W

w

.W .W .W

.W .W

. L W W w .W .W

.W

(. L .W

| AKRON | heses) (1-0-0) | CARSON-NEWMAN 1928 | W |
|--|---|--|----------|
| 2010W | 47-10 | 1929 | W. |
| LABAMA | (2-36-1) 0-27 | CATLETTSBURG, A.C. 1896 | _ |
| 17L 22W | 6-0 | 1905 | |
| 23L | 8-16 | | |
| 24L | 7-42 0-31 | CENTRAL | |
| 25L 26L | 0-31 | 1892 1892 | Ļ |
| 27L | 6-21 | 1892 | |
| 28L | 0-14 13-24 | 1893 | Ļ |
| 9L 0L | 0-19 | 1894 1896 | .W. |
| 81L | 7-9 | 1897 | L |
| 32L | 7-12 | 1899 | Ļ |
| 33L 34L | 0-20 14-34 | 1900 1900 | Ļ |
| 35L | 0-3 | 1901 | Ľ |
| 36L | 0-14 | 1902 | L |
| 37L 38L | 0-41 6-26 | 1904 1904 | W |
| 39T | 7-7 | 1904 | |
| 40L | 0-25 | 1000 | |
| 41L | 0-30 0-14 | CENTRAL MICHIGAN | |
| 42L 44L | 0-14 0-41 | 1983 | W |
| 45L | 0-19 | 1988 1990 | N. |
| 46L | 7-21 | 1992 | M |
| 47L 72L | 0-13 0-35 | 2006 | |
| 73L | 14-28 | 2011 | M |
| 80L | 0-45 | CENTRE | |
| 81L 88L | 10-19 27-31 | 1891 | |
| 89L | 3-15 | 1893 | |
| 96L | 7-35 | 1894 1895 | |
| 97W 03L | 40-34(OT) 17-27 | 1895 | L |
| 03L | 17-45 | 1896 | |
| 08L | 14-17 | 1896 1897 | |
| 09L | 20-38 | 1898 | W |
| 13L | 7-48 | 1899 | T |
| ABAMA STATE | (1 -0-0) | 1900 | |
| 3W | 48-14 | 1906 1907 | |
| | | 1908 | W |
| -KENTUCKY | (0-1-0) | 1909 | |
| 10L | 0-5 | 1910 1911 | . L W |
| UMNI | (1-0-0) | 1916 | W |
| 9W | 6-5 | 1917 | |
| | | 1918 1919 | |
| KANSAS 08L | (4-3-0) 20-27 | 1920 | L |
| 99L 99W | 31-20 | 1921 | L |
|)2W | 29-17 | 1922 1923 | |
| D3L D7W | 61-73 (7 OT) 42-29 | 1923 | |
| 07W | 42-29 21-20 | 1925 | W |
| 2L | 7-49 | 1926 | |
| | | 1927 1928 | |
| BURN | | 1929 | |
| | (6-25-1) | 1929 | |
| e Page 170-171 | | CHARLESTON SOUTHERN | |
| e Page 170-171 ONDALE A.C. | (0-2-0) 5-11 | | |
| e Page 170-171 ONDALE A.C. | (0-2-0) | CHARLESTON SOUTHERN 2010 CHARLOTTE | |
| Page 170-171 DNDALE A.C. 0L 1L DWIN-WALLACE | (0-2-0) 5-11 6-17 (1-0-0) | CHARLESTON SOUTHERN 2010 | |
| Page 170-171 DNDALE A.C. 0L 1L DWIN-WALLACE | (0-2-0) 5-11 6-17 | CHARLESTON SOUTHERN 2010 CHARLOTTE See Page 170-171 CHICAGO | .W |
| Page 170-171 ONDALE A.C. 0L 1L DWIN-WALLACE 0W L STATE | (0-2-0) 5-11 6-17 (1-0-0) 59-7 (1-0-0) | CHARLESTON SOUTHERN 2010 CHARLOTTE See Page 170-171 | .W |
| Dage 170-171 DNDALE A.C. 0L L UWIN-WALLACE 0W LL STATE | (0-2-0) 5-11 6-17 (1-0-0) 59-7 | CHARLESTON SOUTHERN 2010 CHARLOTTE See Page 170-171 CHICAGO 1925 CINCINNATI YMCA | . W |
| e Page 170-171 ONDALE A.C. 00. L 101 | (0-2-0) 5-11 6-17 (1-0-0) 59-7 (1-0-0) 28-20 | CHARLESTON SOUTHERN 2010 See Page 170-171 CHICAGO 1925 CINCINNATI YMCA 1893 | |
| e Page 170-171 ONDALE A.C. D0L DWIN-WALLACE 00W LL STATE D1W YLOR | (0-2-0) 5-11 6-17 (1-0-0) 59-7 (1-0-0) | CHARLESTON SOUTHERN 2010 CHARLOTTE See Page 170-171 CHICAGO 1925 CINCINNATI YMCA | |
| Dage 170-171 ONDALE A.C. 0. L UWIN-WALLACE 0. W LL STATE 1. V VIOR 13. W 4. L | (0-2-0) 5-11 6-17 (1-0-0) 59-7 (1-0-0) 28-20 (2-2-0) (2-2-0) 19-7 15-17 | CHARLESTON SOUTHERN 2010 CHARLOTTE See Page 170-171 CHICAGO 1925 CINCINNATI YMCA 1893 | |
| Page 170-171 DNDALE A.C. DL DWIN-WALLACE DW L STATE 1W YLOR 3W 4L 7L | (0-2-0) 5-11 6-17 (1-0-0) 59-7 (1-0-0) 28-20 (2-2-0) 19-7 15-17 6-21 | CHARLESTON SOUTHERN 2010 CHARLOTTE See Page 170-171 CHICAGO 1925 CINCINNATI YMCA 1893 1912 CINCINNATI 1894 | |
| a Page 170-171 ONDALE A.C. U U U U U U U U U U U U U U U U U U | (0-2-0) 5-11 6-17 (1-0-0) 59-7 (1-0-0) 28-20 (2-2-0) (2-2-0) 19-7 15-17 | CHARLESTON SOUTHERN 2010 CHARLOTTE See Page 170-171 CHICAGO 1925 CINCINNATI YMCA 1893 1912 CINCINNATI 1894 1900 | |
| e Page 170-171 VONDALE A.C. 00. L 01. L UDWIN-WALLACE 40. W UL STATE 01 | (0-2-0) 5-11 6-17 (1-0-0) 59-7 (1-0-0) 28-20 (2-2-0) 19-7 15-17 6-21 | CHARLESTON SOUTHERN 2010 CHARLOTTE See Page 170-171 CHICAGO 1925 CINCINNATI YMCA 1893 1912 CINCINNATI 1884 1900 1901 | |
| We Page 170-171 /ONDALE A.C. 00. L 01. L ALDWIN-WALLACE W 40. W ALL STATE 01 01. W AYLOR 63. 64. L 778. W IREA 03. | (0-2-0) 5-11 6-17 (1-0-0) 28-20 (2-2-0) (2-2-0) (3-2-0) (3-2-0) (5-2-1) (5-0-0) (1-0-0) (5-0-0) (1 | CHARLESTON SOUTHERN 2010 CHARLOTTE See Page 170-171 CHICAGO 1925 CINCINNATI YMCA 1893 1912 CINCINNATI 1894 1900 | |
| we Page 170-171 VONDALE A.C. 00. L 01. L NUDWIN-WALLACE W 40. W NUL STATE W 01. W VOR W 63. W 64. L 77. L 78. W IREA W 03. W 04. W | (0-2-0) 5-11 6-17 (1-0-0) 28-20 (1-0-0) 28-20 (2-2-0) 19-7 15-17 15-17 15-17 15-17 (5-20) 17-0 42-0 | CHARLESTON SOUTHERN 2010 CHARLOTTE See Page 170-171 CHICAGO 1925 CINCINNATI YMCA 1893 1912 CINCINNATI YMCA 1894 1900 1901 1902 1904 | |
| We Page 170-171 VONDALE A.C. 00. L 01. L ALDWIN-WALLACE W 40. W Mult STATE W 01. W VYLOR 63. 63. W 64. L 77. L 78. W W W 03. W 04. W 05. W | (0-2-0) 5-11 6-17 (1-0-0) 28-20 (2-2-0) (2-2-0) 19-7 15-17 6-21 25-21 (5-0-0) 17-0 42-0 42-0 46-0 | CHARLESTON SOUTHERN 2010 CHARLOTTE See Page 170-171 CHICAGO 1925 CINCINNATI YMCA 1883 1912 CINCINNATI 1884 1900 1901 1901 1902 1904 1911 | |
| wondale A.C. 000. L 001. L ALDWIN-WALLACE W 40. W ALL STATE W 63. W 64. L 777. L 778. W 003. W 004. W 005. W 0068. W | (0-2-0) 5-11 6-17 (1-0-0) 28-20 (1-0-0) 28-20 (2-2-0) 19-7 15-17 15-17 15-17 15-17 (5-20) 17-0 42-0 | CHARLESTON SOUTHERN 2010 CHARLOTTE See Page 170-171 CHICAGO 1925 CINCINNATI YMCA 1893 1912 CINCINNATI YMCA 1894 1901 1901 1901 1904 1912 | |
| Be Page 170-171 VONDALE A.C. 000. L 001. L ALDWIN-WALLACE W 440. W ALL STATE W 63. W 663. W 87663. W 978. W 878. W 903. W 904. W 905. W 906. W 909. W | (0-2-0) 5-11 6-17 (1-0-0) 28-20 (2-2-0) (2-2-0) (2-2-0) (2-2-0) (5-0-0) (5-0-0) 17-0 42-0 46-0 17-0 28-0 | CHARLESTON SOUTHERN 2010 CHARLOTTE See Page 170-171 CHICAGO 1925 CINCINNATI YMCA 1893 1912 CINCINNATI YMCA 1894 1901 1901 1901 1902 1904 1912 1913 1914 | |
| ee Page 170-171 VONDALE A.C. 000L 001L ALDWIN-WALLACE 440W ALL STATE 001W AYLOR 063W 064L 178W EREA 003W USAW USA | (0-2-0) 5-11 6-17 (1-0-0) 28-20 (2-2-0) 19-7 15-17 6-21 25-21 (5-0-0) 17-0 42-0 46-0 17-0 28-0 (1-0-0) | CHARLESTON SOUTHERN 2010 CHARLOTTE See Page 170-171 CHICAGO 1925 CINCINNATI YMCA 1893 1912 CINCINNATI YMCA 1894 1900 1901 1902 1904 1914 1915 | |
| Page 170-171 PONDALE A.C. 00. L 01. L 01. L 040. W 040. W 050. W | (0-2-0) 5-11 6-17 (1-0-0) 28-20 (2-2-0) (2-2-0) (2-2-0) (2-2-0) (5-0-0) (5-0-0) 17-0 42-0 46-0 17-0 28-0 | CHARLESTON SOUTHERN 2010 CHARLOTTE See Page 170-171 CHICAGO 1925 CINCINNATI YMCA 1893 1912 CINCINNATI 1894 1900 1901 1901 1902 1904 1911 1912 1913 1914 1915 1916 | |
| Be Page 170-171 VONDALE A.C. 000. L 001. L ALDWIN-WALLACE W V40. W ALL STATE W O01. W AYLOR M P63. W V64. L V778. W EREA W 005. W 0068. W 005. W 004. W 004. W 004. W | (0-2-0) 5-11 6-17 (1-0-0) 28-20 (1-0-0) 28-20 (2-2-0) 19-7 15-17 6-21 25-21 (5-0-0) 17-0 42-0 42-0 42-0 17-0 42-0 17-0 42-0 17-0 42-0 17-0 42-0 17-0 42-0 17-0 42-0 17-0 42-0 17-0 17-0 42-0 17-0 17-0 17-0 19-7 | CHARLESTON SOUTHERN 2010 CHARLOTTE See Page 170-171 CHICAGO 1925 CINCINNATI YMCA 1893. 1912. CINCINNATI YMCA 1894. 1900. 1901. 1902. 1904. 1914. 1914. 1914. 1915. 1916. 1919. 1920. | |
| e Page 170-171 VONDALE A.C. 00. L 01. L VINIWIN-WALLACE 40. W VILL STATE 01. W VILOR 63. W 64. L 77. L 78. W REA 03. W 04. W 05. W 09. W THANY 04. W 05. W W | (0-2-0) 5-11 6-17 (1-0-0) 28-20 (2-2-0) 19-7 15-17 6-21 25-21 (5-0-0) 17-0 42-0 46-0 17-0 28-0 (1-0-0) | CHARLESTON SOUTHERN 2010 CHARLOTTE See Page 170-171 CHICAGO 1925 CINCINNATI YMCA 1893 1912 CINCINNATI 1894 1901 1901 1902 1904 1912 1913 1914 1915 1916 1919 1920 1922 | |
| e Page 170-171 /ONDALE A.C. 00. L 01. L L L L L L L L L L L L L L L L L L L | (0-2-0) 5-11 6-17 (1-0-0) 59-7 (1-0-0) 28-20 (2-2-0) 19-7 19-7 15-17 6-21 25-21 (5-0-0) 17-0 42-0 46-0 17-0 28-0 (1-0-0) 6-0 (0-1-0) 0-13 | CHARLESTON SOUTHERN 2010 CHARLOTTE See Page 170-171 CHICAGO 1925 CINCINNATI YMCA 1893 1912 CINCINNATI YMCA 1894 1900 1901 1902 1904 1915 1916 1918 1919 1920 1921 1931 1944 1915 1916 1919 1922 1923 | |
| e Page 170-171 VONDALE A.C. 00. L 01. L UDWIN-WALLACE 40. W ULL STATE 01. W VYLOR 63W 64. L 77. L 78W REA 03. W 05. W 04. W 05. W | (0-2-0) 5-11 6-17 59-7 (1-0-0) 28-20 (2-2-0) (2-0-0) (2-0-0) (2-0-0) (2-0-0) (2-0-0) (2-0-0) (2-0-0) (2-0-0) (2-0-0) (2-0-0) (2-1- | CHARLESTON SOUTHERN 2010 CHARLOTTE See Page 170-171 CHICAGO 1925 CINCINNATI YMCA 1893 1912 CINCINNATI 1894 1900 1901 1901 1901 1902 1904 1915 1914 1915 1919 1920 1922 1923 1933 | |
| e Page 170-171 /ONDALE A.C. 00. L 01. L L UDWIN-WALLACE 40. W LL STATE 01. W VILOR 63. W 64. L 77. L 78. W 64. L 03. W 64. L 03. W 04. W 05. L D STON COLLEGE 37. L D WUNG GREEN 79. W | (0-2-0) 5-11 6-17 (1-0-0) 59-7 (1-0-0) 28-20 (2-2-0) 19-7 15-17 6-21 25-21 (5-0-0) 17-0 46-0 17-0 28-0 (1-0-0) 6-0 (0-1-0) 0-13 (2-1-0) 20.14 | CHARLESTON SOUTHERN 2010 CHARLOTTE See Page 170-171 CHICAGO 1925 CINCINNATI YMCA 1893. 1912. CINCINNATI YMCA 1894. 1900. 1901. 1901. 1902. 1914. 1914. 1915. 1916. 1919. 1920. 1922. 1923. 1933. 1934. 1945. | |
| e Page 170-171 /ONDALE A.C. 00. L 01. L VIDWIN-WALLACE 40. W VILL STATE 01. W VILOR 63. W 64. L 77. L 78. W REA 03. W 04. W 05. W 09. W THANY 04. W 05. W 09. W THANY 04. W 05. W 09. W THANY 04. W 05. W 09. W | (0-2-0) 5-11 6-17 59-7 (1-0-0) 28-20 (2-2-0) 19-7 15-17 6-21 25-21 (5-0-0) 17-0 42-0 46-0 17-0 28-0 (1-0-0) (0-1-0) 0-13 (2-1-0) 20-14 20-14 20-14 20-14 20-14 20-14 20-14 20-14 20-14 20-14 20-14 20-14 20-14 20-14 20-14 20-14 20-16 20-16 20-16 20-16 20-16 20-17 | CHARLESTON SOUTHERN 2010 CHARLOTTE See Page 170-171 CHICAGO 1925 CINCINNATI YMCA 1893 1912 CINCINNATI YMCA 1893 1912 CINCINNATI YMCA 1894 1900 1901 1902 1904 1911 1914 1915 1916 1919 1920 1922 1923 1934 1945 1945 | |
| e Page 170-171 VONDALE A.C. D0. L D0. L UDWIN-WALLACE 40. W LL STATE D1. W YLOR 53. W 44. L 77. L 78. W REA 03. W 54. L 77. L 78. W REA 04. W 55. W 54. W 55. W 54. W 55. W 55 | (0-2-0) 5-11 6-17 (1-0-0) 59-7 (1-0-0) 28-20 (2-2-0) 19-7 15-17 6-21 25-21 (5-0-0) 17-0 46-0 17-0 28-0 (1-0-0) 6-0 (0-1-0) 0-13 (2-1-0) 20.14 | CHARLESTON SOUTHERN 2010 CHARLOTTE See Page 170-171 CHICAGO 1925 CINCINNATI YMCA 1893 1912 CINCINNATI YMCA 1894 1900 1901 1902 1904 1914 1915 1916 1919 1922 1923 1933 1934 1945 1945 1945 | |
| e Page 170-171 ONDALE A.C. D0. L D | (0-2-0) 5-11 6-17 59-7 (1-0-0) 28-20 (2-2-0) 19-7 15-17 6-21 25-21 (5-0-0) 17-0 42-0 46-0 17-0 28-0 (1-0-0) 0-13 (2-1-0) 20-14 20-14 20-14 20-14 20-14 20-14 20-14 20-14 20-14 20-14 20-14 20-14 20-14 20-14 20-14 20-14 20-14 20-14 20-16 20-16 20-16 20-16 20-16 20-16 20-17 20-17 20-17 20-20 2 | CHARLESTON SOUTHERN 2010 CHARLOTTE See Page 170-171 CHICAGO 1925 CINCINNATI YMCA 1893 1912 CINCINNATI YMCA 1894 1900 1901 1901 1902 1914 1915 1915 1914 1915 1919 1920 1923 1934 1945 1945 1946 1947 1947 | |
| e Page 170-171 VONDALE A.C. 00. L 01. L LDWIN-WALLACE 40. W LL STATE 01. W YLOR 33. W 44. L 77. L 78. W REA 03. W 44. L 77. L 79. L 70. L 71. L 70. L 71. L 71. L 72. L 73. W 73. W | (0-2-0) 5-11 6-17 59-7 (1-0-0) 28-20 (2-2-0) (2-2-0) 19-7 15-17 6-21 25-21 (5-0-0) 17-0 42-0 46-0 17-0 0-13 (2-1-0) 20-14 21-7 | CHARLESTON SOUTHERN 2010 CHARLOTTE See Page 170-171 CHICAGO 1925 CINCINNATI YMCA 1893 1912 CINCINNATI YMCA 1894 1900 1901 1901 1902 1904 1915 1916 1917 1918 1923 1933 1934 1945 1945 1946 1947 1948 1949 | |
| e Page 170-171 /ONDALE A.C. 00. L 01. L L UDWIN-WALLACE 40. W LL STATE 01. W VILOR 63. W 64. L 77. L 78. W 64. L 03. W 64. L 03. W 04. W 05. L D STON COLLEGE 37. L D WUNG GREEN 79. W | (0-2-0) 5-11 6-17 59-7 (1-0-0) 28-20 (2-2-0) 19-7 15-17 6-21 25-21 (5-0-0) 17-0 42-0 46-0 17-0 28-0 (1-0-0) 0-13 (2-1-0) 20-14 20-14 20-14 20-14 20-14 20-14 20-14 20-14 20-14 20-14 20-14 20-14 20-14 20-14 20-14 20-14 20-14 20-14 20-16 20-16 20-16 20-16 20-16 20-16 20-17 20-17 20-17 20-20 2 | CHARLESTON SOUTHERN 2010 CHARLOTTE See Page 170-171 CHICAGO 1925 CINCINNATI YMCA 1893 1912 CINCINNATI YMCA 1893 1912 CINCINNATI YMCA 1894 1900 1901 1902 1904 1914 1915 1916 1917 1918 1920 1922 1923 1934 1945 1945 1946 1948 | |

| | 1983T | 13-13 |
|---|---|---|
| (2-0-0) | 1985W | 27-7 |
| 61-0 | 1986W | 37-20 |
| 58-0 | 1989. W | 31-0 |
| (| 1991W | 20-17 |
| (1-1-0) 4-6 | 1992L | 17-13 |
| | 1995W | 33-14 |
| 23-0 | 1996L | 3-24 |
| (4.10.1) | | |
| (4-10-1) | CITADEL | (1-0-0) |
| 6-8 | 1949W | 44-0 |
| 4-8 6-10 | | |
| 36-48 | CLEMSON | (8-5-0) |
| 38-10 | 1925W | 19-6 |
| 62-0 | 1929W | 44-6 |
| 0-18 | 1934W | 7-0 |
| 0-5 | 1936W | 7-6 |
| 0-6 | 1938L | 0-14 |
| 0-11 | 1952W | 27-14 |
| 0-5 | 1971W | 13-10 |
| 0-15 | 1981L | 3-21 |
| 40-0 | 1982L | 6-24 |
| 81-0 | 1985W | 26-7 |
| 11-11 | 1993L | 13-14 |
| | 2006W | 28-20 |
| (6-0-0) | 2009L | 13-21 |
| 31-14 | | |
| 18-7 | COMPANY H OF 8TH MASS | |
| 20-17 | 1898W | 59-0 |
| 21-14 | | |
| 45-36 | | (1-0-0) |
| 27-13 | 1999W | 45-14 |
| /11 | | |
| (11-18-1) | CUMBERLAND | (1-0-0) |
| 0-10 | 1905W | 12-0 |
| 4-6 0-67 | | |
| 0-67 | CYNTHIANA | (2-0-0) |
| 0-16 | 1903W | 39-0 |
| 0-32 | 1905W | 52-0 |
| 0-32 | | |
| 0-36 | DAYTON | (1-0-0) |
| 6-0 | 1950W | 40-0 |
| 11-11 | | |
| 0-5 | DEPAUW | (0-1-0) |
| 6-12 | 1895L | 0-18 |
| 11-0 | | |
| 40-0 | DETROIT | (4-0-0) |
| 15-6 | 1959W | 32-7 |
| 6-12 | 1962W | 27-8 |
| 8-5 | 1963W | 35-18 |
| 68-0 | 1964W | 13-6 |
| 0-3 | | |
| Cancelled | DUKE | (0-4-0) |
| | | |
| 0-56 | 1930L | 7-14 |
| 0-49 | 1931L | 0-7 |
| 0-49 0-55 | 1931L 1932L | 0-7 0-13 |
| 0-49 0-55 3-27 | 1931L | 0-7 |
| 0-49 0-55 3-27 0-10 | 1931L 1932L 1933L | 0-7 0-13 7-14 |
| 0-49 0-55 3-27 0-10 0-7 | 1931L 1932L 1933L EARLHAM | 0-7 0-13 7-14 (3-0-0) |
| 0-49 0-55 3-27 0-10 0-7 16-0 | 1931L 1932L 1933L EARLHAM 1913W | 0-7 0-13 7-14 (3-0-0) 28-10 |
| 0-49 0-55 3-27 0-10 0-7 | 1931L 1932L 1933L EARLHAM 1913W 1914W | 0-7 0-13 7-14 (3-0-0) 28-10 81-3 |
| 0-49 0-55 3-27 0-10 0-7 16-0 0-7 | 1931L 1932L 1933L EARLHAM 1913W | 0-7 0-13 7-14 (3-0-0) 28-10 |
| 0-49 0-55 3-27 0-10 0-7 16-0 0-7 53-0 8-0 | 1931L 1932L 1933L EARLHAM 1913W 1914W 1915W | 0-7 0-13 7-14 (3-0-0) 28-10 81-3 54-13 |
| 0-49 0-55 3-27 0-10 0-7 16-0 0-7 53-0 | 1931. L 1932. L 1933. L EARLHAM 1913. 1914. W 1915. W EAST CAROLINA W | 0-7 0-13 7-14 (3-0-0) 28-10 81-3 54-13 (2-0-0) |
| 0-49 0-55 3-27 0-10 0-7 16-0 0-7 53-0 8-0 33-0 | 1931. L 1932. L 1933. L EARLHAM 1913. 1913. W 1914. W 1915. W 1915. W 1913. W 1913. W 1913. W 1914. W 1915. W 1915. W 1933. W | 0-7 0-13 7-14 (3-0-0) 28-10 81-3 54-13 (2-0-0) 6-3 |
| 0-49 0-55 3-27 0-10 0-7 16-0 0-7 53-0 8-0 33-0 (1-0-0) | 1931. L 1932. L 1933. L EARLHAM 1913. 1914. W 1915. W EAST CAROLINA W | 0-7 0-13 7-14 (3-0-0) 28-10 81-3 54-13 (2-0-0) |
| 0-49 0-55 3-27 0-10 0-7 16-0 0-7 53-0 8-0 33-0 | 1931. L 1932. L 1933. L EARLHAM W 1913. W 1914. W 1915. W 1993. W 2008. W | 0-7 0-13 7-14 (3-0-0) 28-10 81-3 54-13 (2-0-0) 6-3 25-19 |
| 0-49 0-55 3-27 0-10 0-7 16-0 0-7 53-0 8-0 33-0 (1-0-0) | 1931. L 1932. L 1933. L 1913. W 1914. W 1914. W 1913. W 2008. W EAST CAROLINA 1993. W 2008. W EASTERN KENTUCKY | 0-7 0-13 7-14 (3-0-0) 28-10 81-3 54-13 (2-0-0) 6-3 |
| 0-49 0-55 3-27 0-10 0-7 16-0 0-7 53-0 8-0 33-0 (1-0-0) 49-21 | 1931. L 1932. L 1933. L EARLHAM W 1913. W 1914. W 1915. W 1993. W 2008. W | 0-7 0-13 7-14 (3-0-0) 28-10 81-3 54-13 (2-0-0) 6-3 25-19 |
| 0-49 0-55 3-27 0-10 0-7 16-0 0-7 53-0 8-0 33-0 (1-0-0) 49-21 | 1931. L 1932. L 1933. L EARLHAM 1913. 1914. W 1915. W 1993. W 2008. W EASTERN KENTUCKY See Page 170-171 | 0-7 0-13 7-14 (3-0-0) 81-3 54-13 (2-0-0) 6-3 25-19 (3-0-0) |
| 0-49 0-55 3-27 0-10 16-0 7 16-0 0-7 16-0 9 8-0 33-0 (1-0-0) 49-21 (0-0-0) | 1931. L 1932. L 1933. L 1913. W 1914. W 1915. W EAST CAROLINA 1993. 1993. W 2008. W EAST CAROLINA 1993. 1993. W 2008. W EASTERN KENTUCKY See Page 170-171 EAST TENNESSEE STATE East TENNESSEE STATE | 0-7 0-13 7-14 (3-0-0) 28-10 81-3 54-13 (2-0-0) 6-3 25-19 (3-0-0) (3-0-0) (1-0-0) |
| 0-49 0-55 3-27 0-10 16-0 16-0 16-0 16-0 33-0 (1-0-0) 49-21 (0-0-0) | 1931. L 1932. L 1933. L EARLHAM 1913. 1914. W 1915. W 1993. W 2008. W EASTERN KENTUCKY See Page 170-171 | 0-7 0-13 7-14 (3-0-0) 81-3 54-13 (2-0-0) 6-3 25-19 (3-0-0) |
| 0.49 0.55 3.27 0.10 0.7 16.0 1.53.0 2.53.0 2.8.0 3.3.0 2.49.21 (0-0-0) (0-1-0) | 1931. L 1932. L 1933. L 1933. L 1913. W 1914. W 1915. W EAST CAROLINA 1993. 1993. W 2008. W EAST CAROLINA 1993. 1993. W 2008. W EASTERN KENTUCKY See Page 170-171 EAST TENNESSEE STATE 1985. | 0-7 0-13 0-13 7-14 (3-0-0) 28-10 81-3 54-13 (2-0-0) (3-0-0) (1-0-0) 23-13 |
| 0.49 0.55 3.27 0.10 0.7 16.0 1.53.0 2.53.0 2.8.0 3.3.0 2.49.21 (0-0-0) (0-1-0) | 1931. L 1932. L 1933. L EARLHAM 1914. 1914. W 1915. W EAST CAROLINA 1993. 1993. W 2008. W EAST CAROLINA 1993. 1993. W 2008. W EASTERN KENTUCKY See Page 170-171 EAST TENNESSEE STATE 1985. 1985. W EMINENCE A.C. W | 0-7 0-13 7-14 (3-0-0) 28-10 81-3 54-13 54-13 (3-0-0) (3-0-0) (3-0-0) 23-13 (1-0-0) |
| 0-49 0-55 3-27 0-10 0-7 16-0 0-9 16-0 0-9 16-0 10-9 16-0 10-9 16-0 10-9 16-0 10-9 16-0 10-9 16-0 16- | 1931. L 1932. L 1933. L 1933. L 1913. W 1914. W 1915. W EAST CAROLINA 1993. 1993. W 2008. W EAST CAROLINA 1993. 1993. W 2008. W EASTERN KENTUCKY See Page 170-171 EAST TENNESSEE STATE 1985. | 0-7 0-13 0-13 7-14 (3-0-0) 28-10 81-3 54-13 (2-0-0) (3-0-0) (1-0-0) 23-13 |
| 0.49 0.55 3.27 0.10 0.7 16.0 7 53.0 8.0 33.0 (1-0-0) (0-0-0) (0-1-0) 0.9 (2-0-0) | 1931. L 1932. L 1933. L 1933. L 1913. W 1914. W 1914. W 1914. W 1993. W 2008. W EAST CAROLINA W 2008. W EASTERN KENTUCKY See Page 170-171 EAST TENNESSEE STATE 1985. 1985. W EMINENCE A.C. 1906. | 0-7 0-13 7-14 (3-0-0) 28-10 81-3 54-13 54-13 (2-0-0) 6-3 25-19 (3-0-0) (3-0-0) 23-13 (1-0-0) 48-0 |
| 0-49 0-55 3-27 0-10 0-7 16-0 0-9 16-0 0-9 16-0 10-9 16-0 10-9 16-0 10-9 16-0 10-9 16-0 10-9 16-0 16- | 1931. L 1932. L 1933. L 1933. W 1914. W 1915. W EAST CAROLINA W 1993. W 2008. W EAST CAROLINA W 1993. W 2008. W EAST FRN KENTUCKY See Page 170-171 EAST TENNESSEE STATE 1985. W 1985. W EMINENCE A.C. 1906. W EVANSVILLE | 0-7 0-13 7-14 (3-0-0) 28-10 81-3 54-13 54-13 (3-0-0) (3-0-0) (3-0-0) 23-13 (1-0-0) 48-0 (1-0-0) |
| 0.49 0.55 3.27 0.10 0.7 16.0 0.7 5.3.0 (0.7 8.0 3.3.0 (1-0-0) 0.9 (0-0-0) (0-1-0) 0.9 (2-0-0) (22-9-3) | 1931. L 1932. L 1933. L 1933. L 1913. W 1914. W 1914. W 1914. W 1993. W 2008. W EAST CAROLINA W 2008. W EASTERN KENTUCKY See Page 170-171 EAST TENNESSEE STATE 1985. 1985. W EMINENCE A.C. 1906. | 0-7 0-13 7-14 (3-0-0) 28-10 81-3 54-13 54-13 (2-0-0) 6-3 25-19 (3-0-0) (3-0-0) 23-13 (1-0-0) 48-0 |
| 0.49 0.55 3.27 0.10 0.7 16.0 53.0 4.9 33.0 (1-0-0) (0-0-0) (0-1-0) 0.9 (2-0-0) 14.4 56.0 (22-9-3) 32.4 | 1931. L 1932. L 1933. L 1933. L 1913. W 1914. W 1914. W 1914. W 1915. W EAST CAROLINA 1993. 1993. W 2008. W EAST CAROLINA 1993. 1993. W EAST CAROLINA 1993. 1993. W EAST CAROLINA W EAST CAROLINA W EAST FERNEKENTUCKY See Page 170-171 EAST TENNESSEE STATE 1985. 1985. W EMINENCE A.C. 1906. 1906. W EVANSVILLE 1947. | 0-7 0-13 7-14 (3-0-0) 28-10 81-3 54-13 (2-0-0) 6-3 25-19 (3-0-0) (3-0-0) 23-13 (1-0-0) 48-0 (1-0-0) 36-0 |
| 0-49 0-55 3-27 0-10 0-7 16-0 0-7 153-0 33-0 (1-0-0) (1-0-0) (0-1-0) 0-9 (2-0-0) 1444 56-0 (22-9-3) 32-4 20-6 | 1931. L 1932. L 1933. L EARLHAM 1913. 1914. W 1915. W 1914. W 1993. W 2008. W EAST CAROLINA 1993. 1993. W 2008. W EAST CAROLINA 1993. 1993. W 2008. W EASTERN KENTUCKY See Page 170-171 EAST TENNESSEE STATE 1985. 1906. W EVANSVILLE 1947. 1947. W FLORIDA FLORIDA | 0-7 0-13 7-14 (3-0-0) 28-10 81-3 54-13 54-13 (3-0-0) (3-0-0) (3-0-0) 23-13 (1-0-0) 48-0 (1-0-0) |
| 0.49 0.55 3.27 0.10 0.7 16.0 5.30 5.30 4.80 3.30 (1-0-0) 4.9-21 (0-0-0) (0-1-0) 0.9 (0-1-0) 0.9 (2-0-0) 14.4 5.60 (22-9-3) 32.4 20-6 0.0 | 1931. L 1932. L 1933. L 1933. L 1913. W 1914. W 1914. W 1914. W 1915. W EAST CAROLINA 1993. 1993. W 2008. W EAST CAROLINA 1993. 1993. W EAST CAROLINA 1993. 1993. W EAST CAROLINA W EAST CAROLINA W EAST FERNEKENTUCKY See Page 170-171 EAST TENNESSEE STATE 1985. 1985. W EMINENCE A.C. 1906. 1906. W EVANSVILLE 1947. | 0-7 0-13 7-14 (3-0-0) 28-10 81-3 54-13 (2-0-0) 6-3 25-19 (3-0-0) (3-0-0) 23-13 (1-0-0) 48-0 (1-0-0) 36-0 |
| 0.49 0.55 3.27 0.10 0.7 1.60 0.7 1.53.0 8.0 3.3.0 (1.0-0) (0-0-0) (0-1-0) 0.9 (2-0-0) 1.444 5.60 (22-9-3) 32.4 20 | 1931. L 1932. L 1933. L 1933. W 1914. W 1914. W 1914. W 1914. W 1915. W EAST CAROLINA 1993. 1993. W 2008. W EAST CAROLINA 1993. 1993. W EAST CAROLINA 1993. 1993. W EAST CAROLINA W EAST CAROLINA W EAST CAROLINA W EAST CAROLINA W EAST FERNESE STATE 1985. 1985. W EMINENCE A.C. 1906. 1947. W FLORIDA See Page 170-171 | 0-7 0-13 0-13 7-14 (3-0-0) 28-10 81-3 54-13 (1-0-0) 6-3 25-19 (1-0-0) 23-13 (1-0-0) 48-0 (1-0-0) 36-0 (1-0-0) 36-0 (1-0-0) |
| 0.49 0.55 3.27 0.10 0.7 16.0 5.30 3.30 (1-0-0) 4.330 (0-0-0) (0-0-0) (0-1-0) 0.9 (0-0-0) (2-0) (2-0-0) | 1931. L 1932. L 1933. L 1933. L 1943. W 1914. W 1915. W 1914. W 1993. W 2008. W 2008. W EAST CAROLINA 1993. 1993. W 2008. W EAST CAROLINA 1993. 1993. W 2008. W EAST CAROLINA 1993. 1993. W EAST CAROLINA W EAST CAROLINA W EMINENCE A.C. 1906. 19047. W FLORIDA See Page 170-171 FLORIDA See Page 170-171 | 0-7 0-13 7-14 (3-0-0) 28-10 81-3 54-13 (2-0-0) 6-3 25-19 (3-0-0) (1-0-0) (1-0-0) (17-48-0) (1-0-0) |
| 0.49 0.55 3.27 0.10 0.7 16.0 5.3.0 5.3.0 5.3.0 4.9.21 (0-0-0) (0-1-0) 0.9 (2-0-0) 7.14.4 5.6.0 7.14.4 5.6.0 7.14.4 5.6.0 7.14.4 5.6.0 7.14.4 7 | 1931. L 1932. L 1933. L 1933. W 1914. W 1914. W 1914. W 1914. W 1915. W EAST CAROLINA 1993. 1993. W 2008. W EAST CAROLINA 1993. 1993. W EAST CAROLINA 1993. 1993. W EAST CAROLINA W EAST CAROLINA W EAST CAROLINA W EAST CAROLINA W EAST FERNESE STATE 1985. 1985. W EMINENCE A.C. 1906. 1947. W FLORIDA See Page 170-171 | 0-7 0-13 0-13 7-14 (3-0-0) 28-10 81-3 54-13 (1-0-0) 6-3 25-19 (1-0-0) 23-13 (1-0-0) 48-0 (1-0-0) 36-0 (1-0-0) 36-0 (1-0-0) |
| 0.49 0.55 3.27 0.10 0.7 16.0 0.7 5.3.0 (0.7 4.9.21 (0.00) (0.10) (0.10) (0.10) (0.10) (0.10) (22.9-3) (22.9-3) (20.6 0.160 6.66 11.0 6.0 | 1931. L 1932. L 1933. L 1933. L 1941. W 1915. W 1915. W 1915. W 1993. W 2008. W EAST CAROLINA 1993. 1993. W 2008. W EAST CAROLINA 1993. 1993. W EAST CAROLINA W EAST CAROLINA W EAST CAROLINA W EAST CAROLINA W EAST FERN KENTUCKY See Page 170-171 EMINENCE A.C. 1947. W 1947. W FLORIDA See Page 170-171 FLORIDA ATLANTIC 2007. | 0-7 0-13 7-14 (3-0-0) 28-10 8-13 54-13 (2-0-0) (-3 25-19 (3-0-0) (1-0-0) (1-0-0) 48-0 (11-0-0) (11-0-0) 45-17 |
| 0.49 0.55 3.27 0.10 0.7 16.0 5.3.0 1.55.0 1.55.0 1. | 1931. L 1932. L 1933. L 1933. L 1933. L 1941. W 1913. W 1914. W 1915. W EAST CAROLINA 1993. 1993. W EAST CAROLINA W EMINENCE A.C. W EVANSVILLE 1947. 1947. W FLORIDA See Page 170-171 FLORIDA ATLANTIC 2007. W FLORIDA STATE | 0-7 0-13 7-14 (3-0-0) 28-10 81-3 54-13 25-19 (3-0-0) (3-0-0) (1-0-0) 23-13 (1-0-0) 48-0 (17-48-0) (17-48-0) (17-48-0) (11-0-0) 45-17 (4-1-1) |
| 0.49 0.55 3.27 0.10 0.7 1.60 0.7 1.530 8.0 1.330 1.49-21 (0-0-0) (0-1-0) 0.9 (2-0-0) 1.444 5.60 (22-9-3) 32:4 20:6 1.60 6.66 11-10 6.91 19-13 27.7 | 1931. L 1932. L 1933. L 1933. L 1933. L 1913. W 1913. W 1914. W 1915. W EAST CAROLINA 1993. 1993. W 2008. W EAST CAROLINA 1993. 1993. W EAST CAROLINA 1993. 1993. W EAST CAROLINA W EMINENCE A.C. 1906. 1947. W FLORIDA STATE 1960. 1960. W | 0-7 0-13 7-14 (3-0-0) 28-10 81-3 54-13 (2-0-0) 6-3 25-19 (3-0-0) (1-0-0) 48-0 (1-0-0) 48-0 (1-0-0) 48-0 (1-0-0) 45-17 45-17 45-17 2-3-0 |
| 0.49 0.55 3.27 0.10 0.7 16.0 0.7 3.30 (1-0-0) 1.44 0.99 (0-0-0) (0-0-0) (0-0-0) (0-1-0) 0.9 (2-0-0) 1.44 20-6 0.00 1.6-6 1.1-0 0.6-6 1.1-0 0.6-6 1.1-0 0.6-7 1.4-7 1.4-7 | 1931. L 1932. L 1933. L 1933. L 1933. L 1913. W 1914. W 1915. W 1914. W 1915. W EAST CAROLINA 1993. 1993. W 2008. W EAST CAROLINA 1993. 1993. W 2008. W EAST CAROLINA 1993. 1993. W EAST CAROLINA W EAST CAROLINA W EAST CAROLINA W EMINENCE A.C. 1906. 1947. W FLORIDA See Page 170-171 FLORIDA ATLANTIC 2007. W FLORIDA STATE 1960. W | 0-7 0-13 7-14 (3-0-0) 28-10 81-3 54-13 (2-0-0) 6-3 25-19 (3-0-0) (1-0-0) (3-0-0) (1-0-0) 48-0 (17-48-0) (17-48-0) (1-0-0) 45-17 (4-1-1) 23-0 20-0 |
| 0.49 0.55 3.27 0.10 0.7 16.0 3.30 3.30 (1-0-0) (0-1-0) 0.9 (0-1-0) 0.9 (2-0-0) 144 56.0 (22-9-3) 324 20-6 16.0 6.6 11.0 6.6 19-13 2.27.7 | 1931. L 1932. L 1933. L 1933. L 1933. L 1913. W 1914. W 1915. W 1914. W 1915. W 1993. W 1993. W 2008. W EAST CAROLINA W EAST CAROLINA W EAST CAROLINA W BeStrain KENTUCKY See Page 170-171 EAST CAROLINA W Bee Page 170-171 W FLORIDA ATLANTIC 2007 2007 W FLORIDA STATE 1960 1962 T | 0-7 0-13 7-14 (3-0-0) 28-10 81-3 54-13 25-19 (3-0-0) (1-0-0) 23-13 (1-0-0) 48-0 (1-0-0) (17-48-0 |
| 0.49 0.55 3.27 0.10 0.7 16.0 53.0 53.0 53.0 49.21 (0-0-0) (0-1-0) 0.9 (2-0-0) 7 14.4 56.0 (22-9-3) 7 14.4 56.0 0.0 14.4 56.0 0.0 14.4 56.0 11.0 6.6 6.6 6.1 1.0 6.7 7 14.7 7 27.7 7 27.6 | 1931. L 1932. L 1933. L 1933. L 1933. L 1913. W 1914. W 1915. W 1914. W 1915. W 2008. W 2008. W EAST CAROLINA 1993. 1993. W 2008. W EAST CAROLINA 1993. 1993. W EAST CAROLINA 1993. 1993. W EAST CAROLINA W EAST CAROLINA W EMINENCE A.C. 1906. 1947. W FLORIDA See Page 170-171 FLORIDA ATLANTIC 2007. W 1960. W 1961. 1966. W 1962. T 1964. L L | 0-7 0-13 7-14 (3-0-0) 28-10 81-3 54-13 (2-0-0) 6-3 25-19 (3-0-0) (3-0-0) (1-0-0) 23-13 (1-0-0) 48-0 (17-48-0) (17-48-0) (17-48-0) (1-0-0) 45-17 (4-1-1) 23-00 (1-0-0) 45-17 (4-1-1) 23-00 (0-0) 6-48 |
| 0.49 0.55 3.27 0.10 0.7 16.0 0.7 5.3.0 (0.7 4.9-21 (0.00) (0.10) (0.10) (0.10) (0.10) (2.00) (2.00) (2.00) (2.00) (2.00) (14.4 2.06 0.6 6.6 11.0 6.6 11.0 6.0 19.13 19.13 27.7 14.7 27.7 14.7 27.6 3.20 | 1931. L 1932. L 1933. L 1933. L 1933. L 1913. W 1914. W 1915. W 1914. W 1915. W EAST CAROLINA 1993. 1993. W 2008. W EAST CAROLINA 1993. 1993. W EAST CAROLINA 1993. 1993. W EAST CAROLINA W EAST FENK KENTUCKY See Page 170-171 EAST TENNESSEE STATE 1985. 1947. W FLORIDA See Page 170-171 FLORIDA ATLANTIC 2007. 2007. W 1960. W 1961. W 1962. T 1964. L 1965. W | 0-7 0-13 7-14 (3-0-0) 28-10 81-3 54-13 25-19 (3-0-0) (1-0-0) 23-13 (1-0-0) 23-13 (1-0-0) 48-0 (17-48-0) (17-48-0) (17-48-0) (17-48-0) (1-0-0) 3-6-0 (17-48-0) (1-0-0) 3-6-0 (1-0-0) 3-6-0 (1-0-0) 3-6-0 (1-0-0) 3-6-0 (1-0-0) 3-6-0 (1-0-0) 3-6-0 (1-0-0) 3-6-0 (1-0-0) 3-6-0 (1-0-0) 3-6-0 (1-0-0) 3-6-0 (1-0-0) 3-6-0 (1-0-0) 3-6-0 (1-0-0) 3-6-0 (1-0-0) 3-6-0 (1-0-0) 3-6-0 (1-0-0) 3-6-0 (1-0-0) 3-6-0 (1-0-0) 3-6-0 (1-0-0) 3-6-0 3-7-0 3- |
| 0.49 0.55 3.27 0.10 0.7 16.0 5.3.0 4.6 3.3.0 (1-0-0) (0-0-0) (0-1-0) 0.9 (0-1-0) 0.9 (2-0-0) (2-0) (2-0-0) (2- | 1931. L 1932. L 1933. L 1933. L 1933. L 1913. W 1914. W 1915. W 1914. W 1915. W 2008. W 2008. W EAST CAROLINA 1993. 1993. W 2008. W EAST CAROLINA 1993. 1993. W EAST CAROLINA 1993. 1993. W EAST CAROLINA W EAST CAROLINA W EMINENCE A.C. 1906. 1947. W FLORIDA See Page 170-171 FLORIDA ATLANTIC 2007. W 1960. W 1961. 1966. W 1962. T 1964. L L | 0-7 0-13 7-14 (3-0-0) 28-10 81-3 54-13 (2-0-0) 6-3 25-19 (3-0-0) (3-0-0) (1-0-0) 23-13 (1-0-0) 48-0 (17-48-0) (17-48-0) (17-48-0) (1-0-0) 45-17 (4-1-1) 23-00 (1-0-0) 45-17 (4-1-1) 23-00 (0-0) 6-48 |
| 0.49 0.55 3.27 0.10 0.7 16.0 0.7 53.0 (0.7 49.21 (0.00) (0.10) (0.10) (0.10) (0.10) (22.9-3) (23.9-3 | 1931. L 1932. L 1933. L 1933. L 1943. W 1913. W 1914. W 1915. W 1914. W 1915. W 1914. W 1915. W 1916. W EAST CAROLINA 1993. 1993. W 2008. W EAST CAROLINA W 1993. W EAST CAROLINA W EAST CAROLINA W EAST CAROLINA W EAST CAROLINA W EMINENCE A.C. 1006. 1947. W FLORIDA See Page 170-171 FLORIDA ATLANTIC 2007. W 1961. W 1062. T 1964. L 1065. W 2007. W 2007. W | 0-7 0-13 7-14 (3-0-0) 28-10 81-3 54-13 (2-0-0) 6-3 25-19 (3-0-0) (3-0-0) (3-0-0) (3-0-0) (3-0-0) (3-0-0) (3-0-0) (3-0-0) 48-0 (1-0-0) 48-0 (1-0-0) 48-0 (1-0-0) 48-17 (4-1-1) 23-10 20-0 0-0 6-48 26-24 35-28 |
| 0.49 0.55 3.27 0.10 0.7 16.0 1.53.0 (1-0-0) 1.44 0.9 (0-0-0) 1.44 1.44 56.0 (22-9-3) 1.27-7 1.44 2.0-6 0.00 1.6-6 1.10 0.00 1.6-0 1.1-0 1.6-0 1.1-0 1.6-0 1.1-0 1.1-0 1.6-0 1.1 | 1931. L 1932. L 1933. L 1933. L 1933. W 1913. W 1914. W 1915. W 1914. W 1915. W 1914. W 1915. W 1917. W 1993. W EAST CAROLINA 1993. 1993. W EAST CAROLINA W 1993. W EAST CAROLINA W EAST CAROLINA W EMINENCE A.C. W FLORIDA ATLANTIC 2007 1960. W 1961. W 1962. T 1964. L 1965. W 2007. W FRANKFORT A.C. | 0-7 0-13 7-14 (3-0-0) 28-10 81-3 54-13 25-19 (3-0-0) (1-0-0) 23-13 (1-0-0) 48-0 (11-0-0) 36-0 (11-0-0) 48-0 (11-0-0) 36-0 (11-0-0) 45-17 (4-1-1) 23-0 20-0 (10-0) 45-17 (4-1-1) 23-0 20-0 (10-0) 45-17 (4-1-1) 23-0 20-0 (10-0) 23-10 (10-0) 23-13 (10-0) (10 |
| 0.49 0.55 3.27 0.10 0.7 1.60 0.7 5.30 4.90 (1-0-0) (0-0-0) (0-1-0) (0-1-0) (0-0-0) (2-0) | 1931. L 1932. L 1933. L 1933. L 1943. W 1913. W 1914. W 1915. W 1914. W 1915. W 1914. W 1915. W 1916. W EAST CAROLINA 1993. 1993. W 2008. W EAST CAROLINA W 1993. W EAST CAROLINA W EAST CAROLINA W EAST CAROLINA W EAST CAROLINA W EMINENCE A.C. 1006. 1947. W FLORIDA See Page 170-171 FLORIDA ATLANTIC 2007. W 1961. W 1062. T 1964. L 1065. W 2007. W 2007. W | 0-7 0-13 7-14 (3-0-0) 28-10 81-3 54-13 (2-0-0) 6-3 25-19 (3-0-0) (3-0-0) (3-0-0) (3-0-0) (3-0-0) (3-0-0) (3-0-0) (3-0-0) 48-0 (1-0-0) 48-0 (1-0-0) 48-0 (1-0-0) 48-17 (4-1-1) 23-10 20-0 0-0 6-48 26-24 35-28 |
| 0.49 0.55 3.27 0.10 0.7 16.0 0.7 53.0 (1-0-0) 0.9 0.9 (0-0-0) (0-1-0) 0.9 (0-0-0) (2-0-0) (2-0-0) (2-0-0) 14.4 56.0 (22-9-3) (2-0-0) 14.4 56.0 (22-9-3) 14.4 56.0 (22-9-3) 14.4 56.0 14.7 14.0 14.7 14.0 14.0 14.0 14.0 14.7 14.0 14.7 14.0 14.7 14.0 14.7 14.0 14.7 14.0 14.7 14.0 14.7 14.0 14.7 14.0 14.7 14.0 14.7 14.0 14.7 14.0 14.7 14.0 14.7 | 1931. L 1932. L 1933. L 1933. L 1933. W 1914. W 1915. W 1914. W 1915. W EAST CAROLINA 1993. 1993. W 2008. W EAST CAROLINA 1993. 1993. W EAST CAROLINA 1993. 1993. W EAST CAROLINA W EAST CAROLINA 1993. 1993. W EAST CAROLINA W EAST CAROLINA W EMINENCE A.C. 1906. 1947. W FLORIDA See Page 170-171 FLORIDA ATLANTIC 2007. 2007. W 1961. W 1962. T 1964. L 1965. W 2007. W FRANKFORT A.C. </td <td>0-7 0-13 7-14 (3-0-0) 28-10 81-3 54-13 (2-0-0) 6-3 25-19 (3-0-0) (3-0-0) (3-0-0) (3-0-0) (3-0-0) (1-0-0) (1-0-0) 48-10 (1-0-0) 45-17 (4-1-1) 23-0 20-0 0-0 6-48 26-24 35-28 (1-0-0) 10-0</td> | 0-7 0-13 7-14 (3-0-0) 28-10 81-3 54-13 (2-0-0) 6-3 25-19 (3-0-0) (3-0-0) (3-0-0) (3-0-0) (3-0-0) (1-0-0) (1-0-0) 48-10 (1-0-0) 45-17 (4-1-1) 23-0 20-0 0-0 6-48 26-24 35-28 (1-0-0) 10-0 |
| 0.49 0.55 3.27 0.10 0.7 1.60 0.7 1.60 1.330 (1-0-0) 1.44 0.09 (0-0-0) (0-1-0) 0.9 (0-1-0) 0.9 (2-0-0) 1.44 2.0-6 1.44 2.0-6 1.44 0.00 1.6-0 | 1931. L 1932. L 1933. L 1933. L 1933. W 1913. W 1914. W 1915. W 1915. W 1914. W 1915. W 1915. W 1917. W 1993. W 1993. W EAST CAROLINA W 1993. W EAST CAROLINA W 1993. W EAST CAROLINA W EMINENCE A.C. W I960. W I961. W I962. W I964. L 1965. W GEORGETOWN (KY) | 0-7 0-13 0-13 7-14 (3-0-0) 28-10 81-3 54-13 25-19 (3-0-0) (1-0-0) (1-0-0) (1-0-0) (1-0-0) (1-0-0) (1-0-0) (1-0-0) (1-0-0) (23-10) (23-1-0) |
| 0.49 0.55 3.27 0.10 0.7 1.60 3.30 (1-0-0) (0-0-0) (0-1-0) (0-1-0) (0-1-0) (0-1-0) (0-1-0) (2-0-0) | 1931. L 1932. L 1933. L 1933. L 1933. W 1913. W 1914. W 1915. W 1914. W 1915. W 2008. W 2008. W 2008. W EAST CAROLINA 1993. 1993. W 2008. W EAST CAROLINA W 1993. W EAST CAROLINA W EAST CAROLINA W EAST CAROLINA W EAST CAROLINA W EMINENCE A.C. W 1947. W HORIDA See Page 170-171 FLORIDA ATLANTIC 2007. W 1965. W 2007. 2007. W FRANKFORT A.C. 1895. W GEORGETOWN (KY) | 0-7 0-13 7-14 (3-0-0) 28-10 81-3 54-13 (2-0-0) 6-3 25-19 (3-0-0) (3-0-0) (3-0-0) (3-0-0) (3-0-0) (3-0-0) (3-0-0) (3-0-0) (1-0-0) 48-0 (1-0-0) 48-0 (1-0-0) (23-10) 48-0 (1-0-0) 0-0 6-48 26-24 35-28 (1-0-0) 10-0 (23-10) 8-2 |
| 0.49 0.55 3.27 0.10 0.7 16.0 0.7 5.3.0 (1-0-0) 0.9 (0-0-0) (0-0) | 1931. L 1932. L 1933. L 1933. L 1933. W 1914. W 1915. W 1914. W 1915. W 1914. W 1915. W 1915. W 1917. W 1993. W 2008. W EAST CAROLINA 1993. 1993. W EAST CAROLINA 1993. 1993. W EAST CAROLINA 1993. 1985. W EVANSVILLE 1947. 1947. W FLORIDA ATLANTIC 2007. 2007. W PRANKFORT A.C. 1895. 1895. W GEORGETOWN (KY) 1891. 1893. W | 0-7 0-13 7-14 (3-0-0) 28-10 81-3 54-13 25-19 (3-0-0) (1-0-0) 23-13 (1-0-0) 23-13 (1-0-0) (17-48-0) (17-48-0) (17-48-0) (17-48-0) (17-48-0) (17-48-0) (10-0) (17-48-0) (10-0) (10-0) 45-17 (4-1-1) 23-0 20-0 (10-0) (23-1-0) 8-2 80-0 |
| 0.49 0.55 3.27 0.10 0.7 1.60 0.7 5.30 4.90 (1-0-0) (0-0-0) (0-0-0) (0-0-0) (0-1-0) 0.9 (2-0-0) | 1931. L 1932. L 1933. L 1933. L 1933. L 1914. W 1915. W 1914. W 1915. W EAST CAROLINA 1993. 1993. W 2008. W EAST CAROLINA 1993. 1993. W EAST CAROLINA 1993. 1993. W EAST FENNESSEE STATE 1985. 1986. W EVANSVILLE 1947. 1947. W FLORIDA ATLANTIC 2007. 2007. W FLORIDA STATE 1960. 1961. W 1962. T 1965. W 2007. W FRANKFORT A.C. 1895. 1891. W 1894. W | 0-7 0-13 7-14 (3-0-0) 28-10 81-3 54-13 (2-0-0) 6-3 25-19 (3-0-0) (3-0-0) (3-0-0) (3-0-0) (3-0-0) (3-0-0) (3-0-0) (3-0-0) (1-0-0) 48-0 (1-0-0) 48-0 (1-0-0) (23-10) 48-0 (1-0-0) 0-0 6-48 26-24 35-28 (1-0-0) 10-0 (23-10) 8-2 |
| 0.49 0.55 3.27 0.10 0.7 1.60 0.7 3.30 (1-0-0) (0-0-0) (0-0-0) (0-0-0) (0-0-0) (0-0-0) (0-0-0) (0-0-0) (2 | 1931. L 1932. L 1933. L 1933. L 1933. L 1941. W 1915. W 1993. W 2008. W 2008. W 2008. W 2008. W 2008. W EAST CAROLINA 1993. 1993. W 2008. W EAST FENNESSE STATE 1985. 1906. W EMINENCE A.C. 1906. 1947. W FLORIDA See Page 170-171 FLORIDA ATLANTIC 2007. W 1961. W 1961. 1961. W 1965. W 2007. W FRANKFORT A.C. 1895. 1891. W 1894. W 1895. L 1895. W | 0-7 0-13 7-14 (3-0-0) 28-10 81-3 54-13 (2-0-0) 6-3 25-19 (3-0-0) (3-0-0) (3-0-0) (1-0-0) 48-0 (10-0) 48-0 (17-48-0) (17-48-0) (17-48-0) (17-48-0) (17-48-0) (10-0) 45-17 (4-1-1) 23-00 0-0 6-48 26-24 35-28 (1-0-0) 0-0 0-6 428 26-24 35-28 35-2 |
| 0.49 0.55 3.27 0.10 0.7 1.60 0.7 1.60 1.330 (1-0-0) 1.44 0.9 (0-0-0) 1.44 1.44 20.6 1.44 20.6 1.44 20.6 1.44 20.6 1.44 20.6 1.44 2.60 1.44 2.7-0 1.60 1.44 2.7-0 1.60 1.44 2.7-0 1.60 1.10 1.60 1.10 1.60 1.10 | 1931. L 1932. L 1933. L 1933. L 1943. W 1913. W 1914. W 1915. W 1914. W 1915. W 1914. W 1915. W 1915. W EAST CAROLINA 1993. 1993. W 2008. W EAST CAROLINA 1993. 1993. W EAST CAROLINA 1993. 1985. W EMINENCE A.C. 1947. 1947. W FLORIDA See Page 170-171 FLORIDA ATLANTIC 2007. W 1961. W 1962. T 1965. W 2007. W FLORIDA STATE 1965. W 1965. W 2007. W FRANKFORT A.C. 1895. W 1893. W 1894. W < | 0-7 0-13 7-14 (3-0-0) 28-10 81-3 54-13 (2-0-0) 6-3 25-19 (3-0-0) (3-0-0) (1-0-0) |
| 0.49 0.55 3.27 0.10 0.7 1.60 0.7 3.30 (1-0-0) (0-0-0) (0-0-0) (0-0-0) (0-0-0) (0-0-0) (0-0-0) (0-0-0) (2 | 1931. L 1932. L 1933. L 1933. L 1933. L 1941. W 1915. W 1993. W 2008. W 2008. W 2008. W 2008. W 2008. W EAST CAROLINA 1993. 1993. W 2008. W EAST FENNESSE STATE 1985. 1906. W EMINENCE A.C. 1906. 1947. W FLORIDA See Page 170-171 FLORIDA ATLANTIC 2007. W 1961. W 1961. 1961. W 1965. W 2007. W FRANKFORT A.C. 1895. 1891. W 1894. W 1895. L 1895. W | 0-7 0-13 7-14 (3-0-0) 28-10 28-10 6-3 25-19 (3-0-0) (3-0-0) (3-0-0) (1-0-0) 48-0 (1-0-0) 48-0 (1-0-0) 48-0 (1-0-0) 45-17 (4-1-1) 20-0 0-0 0-0 0-6-48 26-24 35-28 (1-0-0) 10-0 0-6-48 26-24 35-28 (1-0-0) 10-0 0-6-48 26-24 35-28 (1-0-0) 0-0 0-6-48 26-24 35-28 (1-0-0) 0-0 0-6-48 26-24 35-28 (1-0-0) 0-0 0-6-48 26-24 35-28 (1-0-0) 0-7 (1-0-0) 20-0 (1-0-0) 20-0 (1-0-0) 20-0 20-0 20-0 20-0 20-0 20-0 20-0 |
| 0.49 0.55 3.27 0.10 0.7 1.60 0.7 1.60 1.330 (1-0-0) 1.44 0.9 (0-0-0) 1.44 1.44 20.6 1.44 20.6 1.44 20.6 1.44 20.6 1.44 20.6 1.44 2.60 1.44 2.7-0 1.60 1.44 2.7-0 1.60 1.44 2.7-0 1.60 1.10 1.60 1.10 1.60 1.10 | 1931. L 1932. L 1933. L 1933. L 1943. W 1913. W 1914. W 1915. W 1914. W 1915. W 1914. W 1915. W 1915. W EAST CAROLINA 1993. 1993. W 2008. W EAST CAROLINA 1993. 1993. W EAST CAROLINA 1993. 1985. W EMINENCE A.C. 1947. 1947. W FLORIDA See Page 170-171 FLORIDA ATLANTIC 2007. W 1961. W 1962. T 1965. W 2007. W FLORIDA STATE 1965. W 1965. W 2007. W FRANKFORT A.C. 1895. W 1893. W 1894. W < | 0-7 0-13 7-14 (3-0-0) 28-10 81-3 54-13 (2-0-0) 6-3 25-19 (3-0-0) (3-0-0) (1-0-0) |

| 899W | | JACKSONVILE STATE | (1-0-0 |
|---|--|--|---|
| 900 | | 2011W | 27-1 |
| 902V | | JEFFERSONVILLE A.C. | (1-0-0 |
| 903V | | 1894W | (1-0-0 64 |
| 904V | | 1094 | 04 |
| 906W | | KANSAS | (0-3- 1 |
| 907W 909W | | 1975L | 10-1 |
| 909 | | 1976L | 16-3 |
| 911W | | 1981L | 16-2 |
| 918W | | 1982T | 13-1 |
| 919W | | | |
| 921W | | KANSAS STATE 1961W | (3-1-0 |
| 922W | | 1961W | 21- 16- |
| 923W 924W | | 1982 L | 9-2 |
| 924V | 42-0 | 1983W | 31-1 |
| EORGE WASHINGTON | (3-0-0) | | |
| 940W | 24-0 | KENT STATE | (7-0-0 |
| 942W | | 1984W | 42 |
| 951W | / 47-13 | 1986W | 37-1 |
| | | 1988W 1991W | 38- 24 |
| EORGIA | (12-54-2) | 1993W | 35 |
| ee Page 170-171 | | 2007W | 56-2 |
| EORGIA TECH | (7 | 2012W | 47-1 |
| 23T | (7-11-1) 3-3 | | |
|)32W | | KENTUCKY MILITARY | (4-0-0 |
| 933W | / 7-6 | 1903W 1904W | 18 |
| 935W | | 1904W 1905W | 11- 12- |
| 936 L 937 L | | 1905W | 16-1 |
| 137L 138L | | | 10- |
| 139L | | KENTUCKY WESLEYAN | (5-1-0 |
| 940W | / 26-7 | 1897L | 0 |
|)41L | 13-20 | 1907W | 17 |
| 942L | | 1909W 1910W | 18 42 |
| 950W 951L | | 1910W | 42 |
| 951L 954W | | 1927W | 13 |
| 956L | | | .0 |
| 957L | | LEXINGTON A.C. | (0-1-0 |
| 958W | | 1896L | 0-1 |
| 959 L 960 L | | | |
| 00L | 15=25 | LEXINGTON HIGH SCHOOL | (1-0-0 |
| ANOVER | (2-0-0) | 1911W | 17- |
| ANOVER 907W | / 40-0 | LOUISIANA LAFAYETTE | (0-0-0 |
| 912W | / 64-0 | See Page 170-171 | |
| | | | |
| | | See Lage 110-111 | |
| AWAI'I | (1-0-0) | LOUISIANA MONROE | (4-1-0 |
| AWAI'I 958W | (1-0-0) / 51-0 | LOUISIANA MONROE | 14-2 |
| 958W | / 51-0 | LOUISIANA MONROE 1993L 1997W | 14-2 49-1 |
| 958W | / 51-0 | LOUISIANA MONROE 1993L 1997W 2006W | 14-2 49-1 42-4 |
| AWAI'I 958W OUSTON 965L 966L | / 51-0 (0-2-0) 21-38 | LOUISIANA MONROE 1993L 1997W | 14-2 49-1 |
| 958W OUSTON 965L 966L | (0-2-0) 21-38 18-56 | LOUISIANA MONROE 1993L 1997W 2006W 2009W 2009W 2014W | 14-2 49-1 42-4 36-1 48-1 |
| 0 USTON 065 L 066 L DAHO STATE | / 51-0 (0-2-0) 21-38 18-56 (1-0-0) | LOUISIANA MONROE 1993. L 1997. W 2006. W 2009. W 2014. W LOUISIANA STATE | 14-2 49-1 42-4 36-1 48-1 (16-40-1 |
| 0 USTON 065 L 066 L DAHO STATE | / 51-0 (0-2-0) 21-38 18-56 (1-0-0) | LOUISIANA MONROE 1993L 1997W 2006W 2009.W 2014W LOUISIANA STATE 1949.W | 14-2 49- 42-4 36- 48- (16-40- 1 19 |
| VIS8 W OUSTON W V65 L V66 L VAHO STATE W | / 51-0 (0-2-0) 21-38 18-56 (1-0-0) / 41-29 | LOUISIANA MONROE 1993L 1997W 2006W 2009W 2014.W LOUISIANA STATE 1949W 1950.W | 14-2 49- 42-4 36- 48- (16-40- 1 19 14 |
| VIS8 W OUSTON W V65 L V66 L VAHO STATE W | / 51-0 (0-2-0) 21-38 18-56 (1-0-0) / 41-29 | LOUISIANA MONROE 1993L 1997W 2006W 2009W 2014W LOUISIANA STATE 1949W 1950W 1952L 1953T | 14-2 49- 42-4 36- 48- (16-40- 1 19 14 7- 6 |
| 558 | / 51-0 (0-2-0) 21-38 18-56 (1-0-0) / 41-29 (1-1-0) / 6-2 | LOUISIANA MONROE 1993 L 1997 W 2009 W 2014 W LOUISIANA STATE 1949 1949 W 1950 W 1952 L 1953 T 1954 W | 14-2 49- 42-4 36- 48- (16-40- 1 19 14 7- 6 7 |
| 558 | / 51-0 (0-2-0) 21-38 18-56 (1-0-0) / 41-29 (1-1-0) / 6-2 | LOUISIANA MONROE 1993L 1997W 2006W 2009W 2014W LOUISIANA STATE 1949W 1950W 1950W 1952L 1933T 1954W | 14-2 49- 36- 48- (16-40-1 19 14 7- 6 7 7- |
| 558 | / 51-0 (0-2-0) 21-38 18-56 (1-0-0) / 41-29 (1-1-0) / 6-2 0-21 (17-18-1) | LOUISIANA MONROE 1993 L 1997 W 2006 W 2009 W 2014 W LOUISIANA STATE 1949 1950 W 1952 L 1953 T 1954 W 1955 L 1956 W | 14-2 49 42-4 36 48 (16-40- 1 19 14 7 6 7 7- 14 |
| 558 | / 51-0 (0-2-0) 21-38 18-56 (1-0-0) / 41-29 (1-1-0) / 6-2 0-21 (17-18-1) 24-24 | LOUISIANA MONROE 1993L 1997W 2006W 2009W 2014W LOUISIANA STATE 1949W 1950W 1955L 1955L 1956W | 14-2 49 42 36 48 (16-40-1 19 14 7-: 6 7 7 7 14 0-2 |
| 558 | / 51-0 (0-2-0) 21-38 18-56 (1-0-0) / 41-29 (1-1-0) / 6-2 0-21 (17-18-1) 24-24 / 12-0 | LOUISIANA MONROE 1993 L 1997 W 2006 W 2009 W 2014 W LOUISIANA STATE 1949 1950 W 1952 L 1953 T 1954 W 1955 L 1956 W | 14-2 49 36 38 19 14 7-(6 7 7 7 14 0-2 7-(7-(7) 7-(0-2) |
| 558 | / 51-0 (0-2-0) 21-38 18-56 (1-0-0) / 41-29 (1-1-0) / 6-2 0-21 (17-18-1) 24-24 / 12-0 0-29 | LOUISIANA MONROE 1993L 1997W 2006W 2009W 2014W LOUISIANA STATE 1949W 1950W 1952L 1953T 1954W 1955L 1956W 1957L | 14-2 49 36 19 14 7-5 6 7 7- 14 0-2 7- 7- 3 3 |
| 58 W OUSTON 65 L 66 L L 005 W L 0105 W L 0105 W L 113 L L 101ANA 93 T 04 W V 05 L L 18 W L | / 51-0 (0-2-0) 21-38 18-56 (1-0-0) / 41-29 (1-1-0) / 6-2 0-21 (17-18-1) 24-24 / 12-0 0-29 | LOUISIANA MONROE 1993L 1997W 2006W 2009W 2014W LOUISIANA STATE 1949W 1950W 1952.L 1953.T 1954.W 1955.L 1956.W 1957.L 1956.W 1957.L 1958.L 1958.L 1959.L 1959.L 1959.L 1950.W | 14-2 49 42 36 48 19 14 7 7- 7 7 7 7 7 7 7 7 14 0 0 3 3 14 |
| 58 W OUSTON 65 L 66 L V AHO STATE 05 W UINOIS 09 W 13 L L 143 L U 93 T 04 95 L L 18 W 19 26 L L | / 51-0 (0-2-0) 21-38 18-56 (1-0-0) / 41-29 (1-1-0) / 6-2 0-21 (17-18-1) - 24-24 / 12-0 0-29 / 24-7 0-24 6-14 | LOUISIANA MONROE 1993L 1997W 2006W 2009.W 2014.W V 2014.W V 2019.W 1940.W 1950.W 1952.L 1953.T 1954.W 1955.L 1956.W 1955.L 1956.W 1955.L 1956.U 1958.L 1950.L 1958.L 1950.L | 14-2 49 42 36 48- 19 14 7 6 7 7 14 0-2 0 3 14-2 0 0 0 0 |
| 558 | / 51-0 (0-2-0) 21-38 18-56 (1-0-0) / 41-29 (1-1-0) / 6-2 0-21 (17-18-1) 24-24 / 12-0 0-29 / 24-7 0-24 6-14 0-21 | LOUISIANA MONROE 1993 L 1997 W 2006 W 2009 W 2014 W 1949 W 1949 W 1950 W 1952 L 1953 T 1954 W 1955 L 1956 W 1958 L 1959 L 1960 W 1961 L 1962 L 1962 L 1963 L | 14-2 49 42 36 48 19 14 7- 7- 7- 7- 7- 7- 7- 7- 7- 7- 14 4 0-2 7- 0 0 3 14-2 0-2 7 7- 7- 7- 7- 7- 7- 7- 7- 7- 7- 7- 7- |
| 58 W DUSTON 65 L 66 L L 040 STATE 05 W UINOIS W W 93 T V 93 T W 04 W V 05 W W 124 W V 26 L 27 27 L 67 L | / 51-0 (0-2-0) 21-38 18-56 (1-0-0) / 41-29 (1-1-0) / 41-29 (1-1-0) / 41-29 (12-10) (12-11) (12-11) (12-11) (12-12) | LOUISIANA MONROE 1993L 1997W 2006W 2009.W 2014.W V 2014.W V 2019.W 1940.W 1950.W 1952.L 1953.T 1954.W 1955.L 1956.W 1955.L 1956.W 1955.L 1956.U 1958.L 1950.L 1958.L 1950.L | 14-: 49- 42 36- 48- 19 19 14 7-: 6 7- 7- 7- 7- 14 0- 3 3 14-: 0- 7- 7- 7- 7- 7- 7- 7- 7- 7- 7- 7- 7- 7- |
| 56. | / 51-0 (0-2-0) 21-38 18-56 (1-0-0) / 41-29 (1-1-0) / (1-1-0) / 0-21 (17-18-1) / 12-9 / 24-74 / 12-9 / 24-74 0-21 0-24-77 0-24 6-14 0-21 30-56 | LOUISIANA MONROE 1993 L 1997 W 2006 W 2009 W 2014 W 1949 W 1950 W 1952 L 1955 L 1956 W 1955 L 1956 L 1957 L 1958 L 1959 L 1960 W 1962 L 1962 L 1962 L 1964 L 1965 L 1964 L 1965 L 1966 L | 14-3 49- 42-4 36- 36- 19 19 14 7- 6 7- 7- 7- 7- 7- 7- 7- 7- 7- 7- 7- 7- 7- |
| 58 W DUSTON 65 L 66 L L 040 STATE 00 W 101015 W W 13 L UNOIS 93 T M 94 W V 15 L L 124 L L 27 L L 69 L L 71 L L | / 51-0 (0-2-0) 21-38 18-56 (1-0-0) / 41-29 / 41-29 / 6-2 0-21 (17-18-1) - 24-24 (12-0 0-29 / 24-7 0-24 6-14 0-29 / 0-24 6-14 0-21 0-28 8-26 8-26 | LOUISIANA MONROE 1993 L 1997 W 2006 W 2009 W 2014 W 1949 W 1940 W 1950 W 1952 L 1953 T 1954 W 1955 L 1956 W 1957 L 1958 L 1958 L 1958 L 1960 W 1961 L 1963 L 1964 L 1966 L 1966 L 1966 L | 14-3 49- 42-4 36- 148- (16-40-1 14) 14 7- 7- 7- 7- 7- 7- 7- 7- 7- 7- 7- 7- 7- |
| 558 | / 51-0 (0-2-0) 21-38 18-56 (1-0-0) / 41-29 / 41-29 / 0-21 (17-18-1) 24-24 / 12-0 0-29 / 24-7 0-24 6-14 0-29 / 24-7 0-24 6-14 0-25 3-56 8-26 3-3-77 | LOUISIANA MONROE 1993 L 1997 W 2006 W 2009 W 2014 W 1949 W 1940 W 1950 W 1952 L 1953 T 1954 W 1955 L 1956 W 1957 L 1958 L 1959 L 1960 W 1961 L 1962 L 1964 L 1966 L | 14-3 49- 42-4 36- 36- 19 14 7- 7- 7- 7- 7- 7- 7- 7- 7- 7- 7- 7- 7- |
| 558 | / 51-0 (0-2-0) 21-38 18-56 (1-0-0) / 41-29 (1-1-0) / 6-2 0-21 (17-18-1) / 6-2 0-21 (17-18-1) / 24-24 0-29 / 24-7 0-24 0-24 / 12-0 0-29 / 24-7 0-24 6-14 0-21 10-29 / 24-24 6-14 0-21 10-29 / 24-27 0-24 8-26 34-35 34- | LOUISIANA MONROE 1993 L 1997 W 2006 W 2009 W 2014 W 2015IANA STATE 1949 1949 W 1950 W 1952 L 1953 T 1954 W 1955 L 1956 W 1957 L 1958 L 1960 W 1961 L 1963 L 1965 L 1965 L 1966 L 1966 L 1965 L 1966 L 1968 L 1968 L 1968 L <td>14-3 49-4 48-7 48-7 48-7 48-7 48-7 14 7-5 7-7 7-7 7-7 7-7 7-7 7-7 7-7 7-7 7-7</td> | 14-3 49-4 48-7 48-7 48-7 48-7 48-7 14 7-5 7-7 7-7 7-7 7-7 7-7 7-7 7-7 7-7 7-7 |
| 558 | / 51-0 (0-2-0) 21-38 18-56 (1-0-0) / 41-29 (1-1-0) / (1-1-0) / 0-21 (17-18-1) / 24-24 / 12-0 0-29 / 24-7 0-24 / 12-0 0-29 / 24-7 0-24 / 12-0 0-29 / 24-7 0-24 / 12-0 0-29 / 24-7 0-24 / 12-0 0-25 / 24-28 - 22-28 - 23-28 - 22-28 - 22-28 - 22-28 - 22-28 - 22-28 - 22-28 - 22-28 - 22-29 - 22-28 - 22- | LOUISIANA MONROE 1993 L 1997 W 2006 W 2009 W 2014 W 1949 W 2014 W 1950 W 1952 L 1953 T 1954 W 1955 L 1956 W 1957 L 1958 L 1959 L 1966 L 1961 L 1964 L 1966 L 1966 L 1966 L 1966 L 1968 L 1969 L 1969 L 1969 L | 44 49 42- 36- 48- (16-40-) 14 7- 7- 7- 7- 7- 7- 7- 7- 7- 7- 7- 7- 7- |
| 558 | / 51-0 (0-2-0) 21-38 18-56 (1-0-0) / 41-29 / 41-29 / 6-2 0-21 (17-18-1) / 6-2 0-21 (17-18-1) / 24-24 0-29 / 24-7 0-24 6-14 0-29 / 24-7 0-24 6-14 0-29 / 0-24 6-14 0-29 / 0-24 6-14 0-24 8-26 3-36 8-26 3-37 / 0-24 6-14 0-21 0-29 / 0-24 0-29 / 0-24 6-14 0-21 0-24 6-14 0-21 0-24 6-14 0-21 0-24 8-826 8-826 3-317 / 0-24 8-826 3-317 / 0-24 8-826 3-317 / 0-24 8-826 3-317 / 0-24 8-826 3-317 / 0-24 8-826 3-317 / 0-24 8-826 3-317 / 0-24 8-826 3-317 / 28-22 10-18 3-305 8-305 3-317 / 28-22 10-18 3-305 3-317 / 28-22 10-18 3-305 8-305 3-317 / 28-22 10-18 3-305 8-305 3-317 / 28-22 10-18 3-305 8-305 3-317 / 28-22 10-18 3-305 3-377 / 28-22 10-88 3-305 3-377 / 28-22 10-88 3-305 3-377 / 28-22 10-88 3-305 3-377 / 28-222 10-88 3-305 3-377 / 28-222 10-88 3-305 -28-26 -277 -28-222 10-88 -30-36 -28-26 -277 -28-222 10-88 -30-36 -28-26 -277 -28-27 -28-27 -28-27 -28-27 -28-27 -28-27 -28-27 -28-27 -28-27 -28-27 -28-27 -28-27 -28-27 -28-27 -28-27 -28-27 -28-27 -28-27 -10-18 -30-36 -28-27 -28-77 -28-77 -28-77 -28-77 -28-77 -28-77 -28-77 -28-77 -28-77 - | LOUISIANA MONROE 1993 L 1997 W 2006 W 2009 W 2014 W 2015 W 2014 W 1949 W 1950 W 1952 L 1953 T 1955 L 1955 L 1956 W 1957 L 1958 L 1958 L 1960 W 1961 L 1962 L 1963 L 1965 L 1966 L 1966 L 1966 L 1966 L 1967 L 1968 L 1968 L 1970 L 1971 L | 14-3 49-4 42-4 36-7 48-7 48-7 14 14 7-5 6 7 7-7 7-7 7-7 7-7 21-5 0-3 14-2 0 7-7 7-7 21-5 0-7 7-7 7-7 10-7 7-7 10-7 7-7 10-7 10-7 |
| 558 | / 51-0 (0-2-0) 21-38 18-56 (1-0-0) / 41-29 (1-1-0) / (1-1-0) / 0-21 (17-18-1) / 12-9 / 24-74 / 12-9 / 24-74 / 12-9 / 24-74 0-21 0-22 / 24-74 0-24 - 21-38 8-26 8-26 8-26 8-26 8-26 8-26 8-26 8-24 10-16 8-26 | LOUISIANA MONROE 1993 L 1997 W 2006 W 2009 W 2014 W 1949 W 1949 W 1950 W 1952 L 1953 T 1954 W 1955 L 1956 W 1957 L 1958 L 1959 L 1966 W 1961 L 1962 L 1964 L 1965 L 1966 L 1966 L 1967 L 1968 L 1969 L 1970 L 1971 L 1972 L 1973 L | 14-3 49-3 42-4 36- 48- 19 19 14 7-5 6 7 7 7- 7- 7- 7- 7- 7- 7- 7- 7- 7- 7- 7- |
| 558 | (1-0-0) (1-0-0) (1-0-0) (1-0-0) (1-1-0) (1-1-0) (1-1-0) (1-1-0) (1-1-0) (1-1-0) (1-1-0) (1-1-0) (1-1-0) (1-2 | LOUISIANA MONROE 1993 L 1997 W 2006 W 2009 W 2014 W 2015IANA STATE M 1949 W 1950 W 1952 L 1953 T 1954 W 1955 L 1956 W 1957 L 1958 L 1956 W 1961 L 1963 L 1964 L 1965 L 1965 L 1965 L 1966 L 1965 L 1966 L 1970 L 1971 L 1973 L 1974 W | 14-3 49-3 42-4 36- 48- (16-40-1 9 14 7-5 7- 7- 7- 7- 7- 7- 7- 7- 7- 7- 7- 7- 7- |
| 558 | / 51-0 (0-2-0) 21-38 18-56 (1-0-0) / 41-29 (1-1-0) / 6-2 0-21 (17-18-1) 24-24 0-29 / 24-7 0-24 6-14 0-29 / 24-7 0-24 6-14 0-21 10-18 8-26 8- | LOUISIANA MONROE 1993 L 1997 W 2006 W 2009 W 2014 W 1949 W 2014 W 1950 W 1952 L 1953 T 1954 W 1955 L 1956 W 1957 L 1958 L 1959 L 1966 L 1962 L 1963 L 1964 L 1965 L 1966 L 1966 L 1966 L 1966 L 1970 L 1971 L 1973 L 1974 W | 14-3 49-3 42-4 36- 48-3 19 19 19 19 19 19 19 19 19 19 19 19 19 |
| 158 | (0-2-0) 21-38 18-56 (1-0-0) (1-1-10) (1-1-10) (1-1-10) (1-1-10) (1-1-10) (1-1-10) (1-1-10) (1-1-10) (1-1-10) (1-1-10) (1-1-10) (1-1-10) (1-1-10) (1-1-10) (1-1-10) | LOUISIANA MONROE 1993 L 1997 W 2006 W 2009 W 2014 W 2015 W 2014 W 1949 W 1950 W 1952 L 1953 T 1955 L 1956 W 1957 L 1958 L 1960 W 1961 L 1965 L 1965 L 1965 L 1966 L 1967 L 1968 L 1967 L 1968 L 1970 L 1970 L 1970 L 1972 L 1973 L 1975 L 1976 W 1975 L | 14-3 49 42-4 36- 48- (16-40-1 9 14 7- 7- 14 0- 7- 7- 14- 0- 7- 7- 7- 7- 7- 7- 7- 7- 7- 7- 7- 7- 7- |
| 558 | / 51-0 (0-2-0) 21-38 18-56 (1-0-0) / 41-29 (1-1-0) / 0-21 (17-18-1) / 12-9 / 24-24 / 12-0 / 24-24 / 12-0 / 24-24 / 12-0 / 0-21 0-29 / 24-7 0-24 - 4 - 6-14 0-21 10-12 10-12 0-28 - 22 - 24-3 - 30-58 - 8-26 - 34-35 - 3 | LOUISIANA MONROE 1993 L 1997 W 2006 W 2009 W 2014 W 1949 W 2014 W 1950 W 1952 L 1953 T 1954 W 1955 L 1956 W 1957 L 1958 L 1959 L 1966 L 1962 L 1963 L 1964 L 1965 L 1966 L 1966 L 1966 L 1966 L 1970 L 1971 L 1973 L 1974 W | 44-3 49-3 42-4 36- 48- (16-40-1 14 7- 7- 7- 14 0- 7- 7- 7- 7- 7- 7- 7- 7- 7- 7- 7- 7- 7- |
| 558 | (51-0 (0-2-0) 21-38 18-56 (1-0-0) (1-1-0) (1-1-0) (1-1-0) (1-1-0) (1-1-0) (1-1-0) (1-1-0) (1-1-0) (1-2) (1 | LOUISIANA MONROE 1993 L 1997 W 2006 W 2009 W 2014 W 2015IANA STATE M 1949 W 1950 W 1952 L 1953 T 1954 W 1955 L 1956 W 1957 L 1956 W 1957 L 1956 W 1957 L 1958 L 1960 L 1961 L 1965 L 1966 L 1966 L 1970 L 1971 L 1972 L 1973 L 1976 W 1977 W 1977 W 1978 L | 14-3 49-3 42-4 36-3 48-5 19 14 7-5 10-5 7-7 10-5 0-7 7-7 10-7 7-7 10-7 7-7 10-7 10-7 7-7 10-7 |
| 558 | (51-0) (0-2-0) 21-38 18-56 (1-0-0) (1-1-0) (1-2-0) (24-24 (1-1-0) (24-24) (24-1) (24-1) (24-1) (24-1) (3-2-1) (3-2-1) (3-2-1) (3-2-1) (3-1-2) (3-1-2) (3-1-2) (3-1-2) (3-1-2) (3-1-2) (3-1-2) </td <td>LOUISIANA MONROE 1993 L 1997 W 2006 W 2009 W 2014 W 1949 W 2014 W 1950 W 1952 L 1953 T 1954 W 1955 L 1956 W 1957 L 1958 L 1959 L 1966 L 1961 L 1962 L 1964 L 1965 L 1966 L 1966 L 1966 L 1970 L 1971 L 1972 L 1974 W 1976 W 1978 L 1979 L 1980 L </td> <td>14-3 49-3 42-4 36- 48-1 19 19 14 7-5 7- 7- 7- 7- 7- 7- 7- 7- 7- 7- 7- 7- 7-</td> | LOUISIANA MONROE 1993 L 1997 W 2006 W 2009 W 2014 W 1949 W 2014 W 1950 W 1952 L 1953 T 1954 W 1955 L 1956 W 1957 L 1958 L 1959 L 1966 L 1961 L 1962 L 1964 L 1965 L 1966 L 1966 L 1966 L 1970 L 1971 L 1972 L 1974 W 1976 W 1978 L 1979 L 1980 L | 14-3 49-3 42-4 36- 48-1 19 19 14 7-5 7- 7- 7- 7- 7- 7- 7- 7- 7- 7- 7- 7- 7- |
| 558 | (b-2-0) 21-38 18-56 18-56 (1-0-0) (1-1-1) (1-1-1) (1-1-1) (1-1-1) (1-1-1) (1-1-1) (1-1-1) (1-1-1) (1-1-1) (1-1-1) (1-1-1) (1-1-1) (1-1-1) (1-1-1) (1-1- | LOUISIANA MONROE 1993 L 1997 W 2006 W 2009 W 2014 W 2015IANA STATE M 1949 W 1950 W 1952 L 1953 T 1954 W 1955 L 1956 W 1957 L 1958 L 1960 W 1961 L 1965 L 1966 L 1966 L 1966 L 1966 L 1966 L 1970 L 1970 L 1972 L 1973 L 1975 L 1976 W 1977 W 1978 L 1979 L 1980 L | 14-3 49 42 36 48 (16-40-1) 19 14 7 7 7 7 7 7 7 7 7 7- |
| 558 | (b-2-0) 21-38 18-56 (1-0-0) (1-1-1) (1-1-1) (1-1-1) (1-1-1) (1- | LOUISIANA MONROE 1993 L 1997 W 2006 W 2009 W 2014 W 1949 W 2014 W 1950 W 1952 L 1953 T 1954 W 1955 L 1956 W 1957 L 1956 W 1957 L 1956 W 1957 L 1956 L 1956 L 1966 L 1961 L 1962 L 1963 L 1966 L 1966 L 1971 L 1973 L 1976 W 1977 W 1978 L 1970 L 1977 W 197 | 14-3 49-3 42-4 36-3 48-3 19 19 19 19 19 19 19 19 19 19 19 19 19 |
| 558 W OUSTON 665 L 666 L V JAHO STATE 00 W 005 W W U10015 W W 101 LINOIS W 103 T W 104 W W 105 L H 104 W W 105 L H 126 L H 127 L L 128 L H 129 L H 128 L H 129 L H 129 L H 129 L H 129 W H 129 W H 129 W H 129 W H 1296 W W | (51-0) (0-2-0) 21-38 18-56 (1-0-0) (1-1-0) (1-2-2) 0-24 0-24 0-24 0-24 0-24 0-24-13 10-18 30-36 (1-1-4) 24-43 10-13 11-744 24-45 10-13 11-744 24-45 10-13 12-30-6 12-40-13 | LOUISIANA MONROE 1993 L 1997 W 2006 W 2009 W 2014 W 2015IANA STATE 1949 1949 W 1950 W 1952 L 1953 T 1955 L 1956 W 1957 L 1958 L 1956 W 1957 L 1960 W 1961 L 1962 L 1963 L 1965 L 1966 L 1967 L 1967 L 1970 L 1971 L 1972 L 1973 L 1974 W 1977 W 1978 L 1980 L 1981 L <td>14-3 49 42 48 (16-40-1 9 19 14 7 7- 7- 7- 7- 7- 7- 7- 7- 7- 7- 7- 7-</td> | 14-3 49 42 48 (16-40-1 9 19 14 7 7- 7- 7- 7- 7- 7- 7- 7- 7- 7- 7- 7- |
| 558 | (51-0) (0-2-0) 21-38 18-56 (1-0-0) (1-1-0) (1-1-0) (1-1-0) (1-1-0) (1-1-0) (1-1-0) (1-1-0) (1-1-0) (1-1-0) (1-1-0) (1-1-0) (1-1-0) (1-1-0) (1-1-0) (1-1-0) (12-0) (12-10) (12-10) (12-10) (12-10) (12-10) (12-10) (12-10) (12-10) (12-10) (12-10) (12-10) (12-10) (12-10) (12-10) (13-10) (13-10) (13-10) (14-70) (17-10) (14-70) (17-10) (14-70) | LOUISIANA MONROE 1993 L 1997 W 2006 W 2009 W 2014 W 1949 W 2014 W 1950 W 1952 L 1953 T 1954 W 1955 L 1956 W 1957 L 1956 W 1957 L 1956 W 1957 L 1956 L 1956 L 1966 L 1961 L 1962 L 1963 L 1966 L 1966 L 1971 L 1973 L 1976 W 1977 W 1978 L 1970 L 1977 W 197 | 14-3 49-3 42-3 36-3 42-3 48-3 19-4 19-4 19-4 19-4 14-4 7-5 10-5 10-5 20-5 10-5 |
| J568 W OUSTON J665 L J666 L J666 L J010 State J010 J010 J010 J013 L J013 L J013 L J013 L J014 J014 | (b-2-0) 21-38 18-56 (1-0-0) / | LOUISIANA MONROE 1993 L 1997 W 2006 W 2009 W 2014 W 2015 W 2014 W 1949 W 1950 W 1952 L 1953 T 1954 W 1955 L 1956 W 1957 L 1958 L 1959 L 1961 L 1962 L 1963 L 1964 L 1965 L 1966 L 1967 L 1970 L 1971 L 1975 L 1977 W 1977 W 1977 W 1977 W 1977 W 1977 W | 14-3 49-3 42-4 36- 48- 19 19 14 7-5 7- 7- 14 0- 7- 7- 7- 7- 7- 7- 7- 7- 7- 7- 7- 7- 7- |
| 358 | (b-2-0) 21-38 18-56 (1-0-0) (1-1-0) (1-1-0) (1-1-0) (1-1-0) (1-1-0) (1-1-0) (1-1-10) (1-1-10) (1-1-10) (1-1-10) (1-1-10) (1-1-10) (1-1-10) (1-1-10) (1-1-10) (1-1-10) (1-1-10) (1-1-10) (1-1-10) (1-1-10) (1-1-10) (1-1-10) (1-1-10) (1-1-10) (1-1-20) (1-1-20) (1-1-20) (1-1-20) (1-1-20) (1-1-20) (1-1-20) (1-1-20) (1-1-20) (1-1-20) (1-1-20) (1-1-20) (1-1-20) (1-1-20) (1-1-20) (1-1-20) (1-1-20) (1-1-20) <td>LOUISIANA MONROE 1993 L 1997 W 2006 W 2009 W 2014 W 1949 W 2014 W 1950 W 1952 L 1953 T 1954 W 1955 L 1956 W 1957 L 1956 W 1957 L 1958 L 1959 L 1966 L 1961 L 1962 L 1963 L 1964 L 1965 L 1970 L 1973 L 1974 W 1977 W 1977 W 1978 L 1979 L 1970 L 1977 W</td> <td>14-3 49-3 42-4 36- 48-1 19 19 14- 7- 6 7 7- 7- 7- 7- 7- 7- 7- 7- 7- 7- 7- 7- 7</td> | LOUISIANA MONROE 1993 L 1997 W 2006 W 2009 W 2014 W 1949 W 2014 W 1950 W 1952 L 1953 T 1954 W 1955 L 1956 W 1957 L 1956 W 1957 L 1958 L 1959 L 1966 L 1961 L 1962 L 1963 L 1964 L 1965 L 1970 L 1973 L 1974 W 1977 W 1977 W 1978 L 1979 L 1970 L 1977 W | 14-3 49-3 42-4 36- 48-1 19 19 14- 7- 6 7 7- 7- 7- 7- 7- 7- 7- 7- 7- 7- 7- 7- 7 |
| 558 | (b-2-0) 21-38 18-56 18-56 (1-0-0) (1-1-0) (1-2-2) (1-2-1) (1-2-0) (2-24-7) (2-20) (2-24-7) (2-20) (2-21-1) (3-21-2) (3-23-2) (3-3-3-3) (1-13) (3-24-13) (3-24-13) (3-24-13) (3-24-13) (3-24-13) (3-24-13) | LOUISIANA MONROE 1993 L 1997 W 2006 W 2009 W 2014 W 2015IANA STATE M 1949 W 1950 W 1952 L 1953 T 1954 W 1955 L 1956 W 1957 L 1958 L 1960 W 1961 L 1962 L 1963 L 1965 L 1966 L 1967 L 1968 L 1965 L 1970 L 1972 L 1973 L 1974 W 1975 L 1974 W 1975 L 1974 W 1975 L | 14-3 49-3 42-4 36-3 42-4 48-3 19 14 7-5 7-7 14-4 0-7 7-7 14-7 0-7 21-5 |
| V568 | (b-2-0) 21-38 18-56 (1-0-0) (1-1-1) (1-1-1) (1-1-1) (1-1-1) (1-1-1) (1-1-1) (1-1-1) (1-1-1) (1-1-1) (1-1-1) (1-1-1) (1-1-1) (1-1-1) (1-1-1) (1- | LOUISIANA MONROE 1993 L 1997 W 2006 W 2009 W 2014 W 1949 W 2014 W 1950 W 1952 L 1953 T 1954 W 1955 L 1956 W 1957 L 1956 W 1957 L 1956 W 1957 L 1956 W 1957 L 1960 L 1961 L 1962 L 1963 L 1964 L 1965 L 1970 L 1973 L 1974 W 1975 L 1977 W 1978 L 1980 L | 14-3 49-5 48-5 48-5 19 19 19 19 19 19 19 19 19 19 19 19 19 |
| V568 | (b-2-0) 21-38 18-56 (1-0-0) (1-1-1) (1-1-1) (1-1-1) (1-1-1) (1-1-1) (1-1-1) (1-1-1) (1-1-1) (1-1-1) (1-1-1) (1-1-1) (1-1-1) (1-1-1) (1-1-1) (1-1-1) (1- | LOUISIANA MONROE 1993 L 1997 W 2006 W 2009 W 2014 W 2015IANA STATE 1949 1949 W 1950 W 1952 L 1953 T 1955 L 1956 W 1957 L 1958 L 1956 W 1957 L 1958 L 1960 W 1961 L 1962 L 1963 L 1965 L 1966 L 1970 L 1971 L 1972 L 1974 W 1977 W 1974 W 1975 L 1980 L 1981 L 1982 L <td><math display="block">\begin{array}{c} 14.2 \\ 49 \\ 49 \\ 42.4 \\ 36 \\ 48 \\ \mathbf{16-40-1} \\ 19 \\ 14 \\ 7 \\ 7 \\ 10.4 \\ 7 \\ 7</math></td> | $\begin{array}{c} 14.2 \\ 49 \\ 49 \\ 42.4 \\ 36 \\ 48 \\ \mathbf{16-40-1} \\ 19 \\ 14 \\ 7 \\ 7 \\ 10.4 \\ 7$ |
| 558 | (b-2-0) 21-38 18-56 (1-0-0) / 41-29 (1-1-0) / 41-29 (1-1-0) / (1-1-0) / (1-1-0) / (1-1-0) / (1-1-0) / (1-1-0) / (1-1-0) (1-1-0) / (1-2-0) (1-1-0) / (1-1-0) (1-1-0) (1-1-0) (1-1-0) (1-1-0) (1-1-0) (1-1-0) (1-1-0) (1-1-0) (1-1-0) (1-1-0) (1-1-0) (1-1-0) (1-1-0) (1-1-0) (24-13) 30-36 8-242 (1-1-0) (1-1-0) (1-1-0) (1-1-1-0) (1-2-0) (1-1-1-0) (1-2-0) (1-1-1-0) (1-1-1-0) (1-1-1-0) (1-1-1-0) | LOUISIANA MONROE 1993 L 1997 W 2006 W 2009 W 2014 W 2015 W 2014 W 1949 W 1950 W 1952 L 1953 T 1954 W 1955 L 1956 W 1957 L 1958 L 1956 W 1957 L 1958 L 1960 W 1962 L 1963 L 1965 L 1966 L 1977 W 1975 L 1976 W 1977 W 1976 L 1981 L 1982 L 1984 L 1985 L | 14-3 49-3 42-4 36- 48-1 19 19 14- 7- 6 7 7- 7- 7- 7- 7- 7- 7- 7- 7- 7- 7- 7- 7 |
| 558 | (b-2-0) 21-38 18-56 (1-0-0) / 41-29 (1-1-0) / 41-29 (1-1-0) / (1-1-0) / (1-1-0) / (1-1-0) / (1-1-0) / (1-1-0) / (1-1-0) (1-1-0) / (1-2-0) (1-1-0) / (1-1-0) (1-1-0) (1-1-0) (1-1-0) (1-1-0) (1-1-0) (1-1-0) (1-1-0) (1-1-0) (1-1-0) (1-1-0) (1-1-0) (1-1-0) (1-1-0) (1-1-0) (24-13) 30-36 8-242 (1-1-0) (1-1-0) (1-1-0) (1-1-1-0) (1-2-0) (1-1-1-0) (1-2-0) (1-1-1-0) (1-1-1-0) (1-1-1-0) (1-1-1-0) | LOUISIANA MONROE 1993 L 1997 W 2006 W 2009 W 2014 W 2015IANA STATE M 1949 W 1950 W 1952 L 1953 T 1954 W 1955 L 1956 W 1957 L 1958 L 1956 W 1957 L 1958 L 1956 W 1957 L 1966 L 1966 L 1966 L 1966 L 1970 L 1977 W 1975 L 1977 W 1975 L 1977 W 1977 W 1978 L 1984 L | $\begin{array}{c} \mathbf{14-2} \\ \mathbf{49-1} \\ \mathbf{49-1} \\ \mathbf{42-4} \\ \mathbf{36-1} \\ \mathbf{42-4} \\ \mathbf{36-1} \\ \mathbf{48-1} \\ \mathbf{14-2} \\ \mathbf{7-5} \\ \mathbf{7-1} \\ \mathbf{7-1} \\ \mathbf{7-1} \\ \mathbf{7-1} \\ \mathbf{7-1} \\ \mathbf{7-1} \\ \mathbf{7-2} \\ 7-2$ |
| 558 | (b-2-0) 21-38 18-56 (1-0-0) / 41-29 (1-1-0) / 41-29 (1-1-0) / (1-1-0) / (1-1-0) / (1-1-0) / (1-1-0) / (1-1-0) / (1-1-0) (1-1-0) / (1-2-0) (1-1-0) / (1-1-0) (1-1-0) (1-1-0) (1-1-0) (1-1-0) (1-1-0) (1-1-0) (1-1-0) (1-1-0) (1-1-0) (1-1-0) (1-1-0) (1-1-0) (1-1-0) (1-1-0) (24-13) 30-36 8-242 (1-1-0) (1-1-0) (1-1-0) (1-1-1-0) (1-2-0) (1-1-1-0) (1-2-0) (1-1-1-0) (1-1-1-0) (1-1-1-0) (1-1-1-0) | LOUISIANA MONROE 1993 L 1997 W 2006 W 2009 W 2014 W 2015 W 2014 W 1949 W 1950 W 1952 L 1953 T 1954 W 1955 L 1956 W 1957 L 1958 L 1956 W 1957 L 1958 L 1960 W 1962 L 1963 L 1965 L 1966 L 1977 W 1975 L 1976 W 1977 W 1976 L 1981 L 1982 L 1984 L 1985 L | $\begin{array}{c} \mathbf{14-2} \\ \mathbf{49-1} \\ \mathbf{49-1} \\ \mathbf{42-4} \\ \mathbf{36-1} \\ \mathbf{42-4} \\ \mathbf{36-1} \\ \mathbf{19-1} \\ \mathbf{10-2} \\$ |



| 1998W | 39-36 | MICHIGAN |
|--|---|--|
| 1999W | 31-5 | 1908L |
| 2000L 2001L | 0-34 25-29 | |
| 2002L | 30-33 | MICHIGAN STATE |
| 2006L 2007W | 0-49 43-37(3OT) | 1945L |
| 2011L | 7-35 | 1946W 1947W |
| 2014L | 3-41 | |
| LOUISVILLE | (14-13-0) | MIDDLE TENNESSEE |
| See Page 170-171 | | 2002W |
| LOUISVILLE A.C. | (3-1-0) | MISSISSIPPI (OLE MISS) |
| 1892W | 14-10 | 1944W |
| 1895W 1896L | 16-10 4-30 | 1945L 1946W |
| 1898W | 16-0 | 1947L |
| LOUISVILLE YMCA | (2-2-0) | 1948L 1949W |
| 1900W | 12-6 | 1950W |
| 1900W 1901L | 12-0 0-11 | 1951L 1952Tied |
| 1902L | 0-17 | 1953L |
| | (1.1.6) | 1954L 1955W |
| MANHATTAN 1936L | (1-1-0) 7-13 | 1956L |
| 1937W | 19-0 | 1957L 1958L |
| MANUAL HIGH SCHOOL | (1-0-0) | 1959L |
| 1907W | 30-0 | 1960L 1961L |
| AA A DIETTA | (1-1-0) | 1962L |
| MARIETTA 1903W | 11-5 | 1963L 1964W |
| 1906L | 0-16 | 1965W 1966L |
| MARQUETTE | (2-1-0) | 1967L |
| 1945L 1946W | 13-19 35-0 | 1968L 1969W |
| 1948W | 35-0 25-0 | 1970L |
| | | 1971L 1978W |
| MARSHALL 1905W | (6-0-0) 53-0 | 1979W |
| 1912W | 12-0 | 1986L 1987W |
| 1921W 1922W | 28-0 16-0 | 1990L |
| 1923W | 41-0 | 1991L 1992L |
| 1960W | 55-0 | 1993W |
| MARYLAND | (2-3-2) | 2000L 2001L |
| Т931Т 1954L | 6-6 0-20 | 2005L |
| 1956W | 14-0 | 2006W |
| | | 20100 |
| 1975T 1976 | 10-10 14-24 | 2010L |
| 1976L 1978L | 14-24 3-20 | MISSISSIPPI STATE |
| 1976L | 14-24 | |
| 1976L 1978L 1979W MARYVILLE | 14-24 3-20 14-7 (19-0-1) | MISSISSIPPI STATE See Page 170-171 MISSOURI |
| 1976L 1978L 1979W | 14-24 3-20 14-7 | MISSISSIPPI STATE See Page 170-171 |
| 1976L 1978L 1979W MARYVILLE 1907W 1908W 1910.W | 14-24 3-20 14-7 (19-0-1) 5-2 18-0 12-5 | MISSISSIPPI STATE See Page 170-171 MISSOURI See Page 170-171 MOONEY SCHOOL |
| 1976L 1978L 1979W MARYVILLE 1907W 1908W | 14-24 3-20 14-7 (19-0-1) 5-2 18-0 | MISSISSIPPI STATE See Page 170-171 MISSOURI See Page 170-171 |
| 1976 L 1978 L 1979 W MARYVILLE 1907 1908 W 1910 W 1911 W 1912 W | 14-24 3-20 14-7 (19-0-1) 5-2 18-0 12-5 13-0 34-0 80-0 | MISSISSIPPI STATE See Page 170-171 MISSOURI See Page 170-171 MOONEY SCHOOL 1902 MORRIS HARVEY |
| 1976 L 1978 L 1979 W MARTYVILE W 1907 W 1908 W 1910 W 1914 W 1914 W 1914 W 1920 W | 14-24 3-20 14-7 (19-0-1) 5-2 18-0 12-5 13-0 34-0 80-0 19-0 31-0 | MISSISSIPPI STATE See Page 170-171 MISSOURI See Page 170-171 MOONEY SCHOOL 1902L |
| 1976 L 1978 L 1979 W MARYVILE 1907 1907 W 1908 W 1910 W 1912 W 1914 W 1917 W 1923 W | 14-24 3-20 14-7 (19-0-1) 5-2 18-0 12-5 13-0 34-0 80-0 19-0 19-0 31-0 28-0 | MISSISSIPPI STATE See Page 170-171 MISSOURI See Page 170-171 MOONEY SCHOOL 1902 L MORRIS HARVEY 1907 W 1911 |
| 1976 L 1978 L 1979 W MARYVILLE 1907 1908 W 1910 W 1911 W 1912 W 1914 W 1912 W 1920 W 1923 W 1925 W 1926 W | 14-24 3-20 14-7 (19-0-1) 5-2 18-0 12-5 13-0 80-0 19-0 31-0 28-0 13-6 25-0 | MISSISSIPPI STATE See Page 170-171 MISSOURI See Page 170-171 MOONEY SCHOOL 1902 L MORRIS HARVEY 1901 WW MURRAY STATE |
| 1976. L 1978. L 1979. W 1999. W 1908. W 1909. W 1910. W 1911. W 1912. W 1914. W 1917. W 1920. W 1923. W 1926. W 1925. W 1927. T | 14-24 3-20 14-7 (19-0-1) 5-2 18-0 12-5 13-0 34-0 80-0 19-0 31-0 28-0 13-6 13-6 (5-6) | MISSISSIPPI STATE See Page 170-171 MISSOURI See Page 170-171 MOONEY SCHOOL 1902 L MORRIS HARVEY 1907 W 1911 |
| 1976 L 1978 L 1979 W MARYVILLE 1907 1909 W 1910 W 1911 W 1912 W 1914 W 1915 W 1920 W 1922 W 1925 W 1926 W 1927 T 1930 W | 1 - 24 3-20 14-7 (19-0-1) 5-2 18-0 12-5 13-0 34-0 34-0 31-0 28-0 13-6 25-0 6-6 40-0 57-0 | MISSISSIPPI STATE See Page 170-171 MISSOURI See Page 170-171 MOONEY SCHOOL 1902 L MORRIS HARVEY 1901 W MURRAY STATE 2003 W NASHVILLE U. |
| 1976. L 1978. L 1979. W 990. W 1900. W 1900. W 1901. W 1910. W 1911. W 1912. W 1914. W 1917. W 1920. W 1920. W 1920. W 1925. W 1926. W 1927. T 1929. W 1930. W | 14-24 3-20 14-7 (19-0-1) 5-2 18-0 12-5 13-0 24-0 80-0 19-0 31-0 28-0 13-6 25-0 57-0 57-0 19-0 | MISSISSIPPI STATE See Page 170-171 MISSOURI See Page 170-171 MOONEY SCHOOL 1902 L MORRIS HARVEY 1907 W MURRAY STATE 2003 W NASHVILLE U. 1902 |
| 1976. L 1978. L 1979. W 1979. W 1900. W 1908. W 1910. W 1911. W 1912. W 1914. W 1912. W 1912. W 1923. W 1920. W 1922. W 1920. W 1931. W 1933. W 1934. W | 1-24 3-20 14-7 5-2 18-0 12-5 13-0 34-0 80-0 13-6 28-0 13-6 25-0 6-6 40-0 57-0 19-0 57-0 19-0 46-2 26-0 | MISSISSIPPI STATE See Page 170-171 MISSOURI See Page 170-171 MOONEY SCHOOL 1902 L MORRIS HARVEY 1907 W 1907 W 2003 W 1902 L MURRAY STATE 2003 W 1902 L MURRAY STATE 2003 W NASHVILLE U. 1902 L NEWCASTLE A.C. |
| 1976 L 1978 L 1979 W MARYVILLE 1907 1908 W 1910 W 1911 W 1912 W 1914 W 1915 W 1920 W 1920 W 1920 W 1920 W 1925 W 1926 W 1927 T 1929 W 1920 W 1925 W 1920 W 1920 W 1920 W 1920 W 1930 W 1933 W | 14-24 3-20 14-7 (19-0-1) 5-2 18-0 12-5 13-0 80-0 19-0 31-0 28-0 13-6 25-0 6-6 40-0 57-0 19-0 19-0 | MISSISSIPPI STATE See Page 170-171 MISSOURI See Page 170-171 MOONEY SCHOOL 1902 L MORRIS HARVEY 1907 W MURRAY STATE 2003 W NASHVILLE U. 1902 1902 L |
| 1976. L 1978. L 1979. W MARTYVILE 1907. 1908. W 1991. W 1910. W 1911. W 1912. W 1914. W 1912. W 1920. W 1920. W 1920. W 1926. W 1926. W 1926. W 1929. W 1931. W 1933. W 1933. W 1933. W 1935. W | 14-24 3-20 14-7 (19-0-1) 5-2 18-0 12-5 13-0 28-0 19-0 13-6 28-0 6-6 40-0 57-0 6-6 40-0 57-0 19-0 | MISSISSIPPI STATE See Page 170-171 MISSOURI See Page 170-171 MOONEY SCHOOL 1902 L MORRIS HARVEY 1907 W 1911 W 2003. W 1902 L NASHVILLE U. 1902 L NEWCASTLE A.C. 1898 W NORFOLK STATE |
| 1976 L 1978 L 1979 W MARTVILLE 1907 1908 W 19910 W 1911 W 1912 W 1913 W 1914 W 1915 W 1920 W 1930 W 1931 W 1933 W 1934 W 1935 W 1938 W | 14-24 3-20 14-7 (19-0-1) 5-2 18-0 12-5 13-0 28-0 13-0 28-0 13-6 25-0 6-6 40-0 57-0 19-0 19-0 19-0 19-0 28-0 6-6 40-0 57-2 25-2 13-0 19-0 | MISSISSIPPI STATE See Page 170-171 MISSOURI See Page 170-171 MOONEY SCHOOL 1902 L MORRIS HARVEY 1907 W MURRAY STATE 2003 2003 W NASHVILLE U. 1902 1902 L |
| 1976. L 1978. L 1979. W MARTYVILE 1907. 1908. W 1909. W 1910. W 1911. W 1912. W 1914. W 1917. W 1920. W 1931. W 1933. W 1934. W 1935. W 1938. W 1938. W 1938. W 1953. W | 14-24 3-20 14-7 (19-0-1) 5-2 18-0 12-5 13-0 22-5 13-0 28-0 19-0 31-0 28-0 6-6 40-0 57-0 6-6 40-0 57-0 19-0 46-2 26-0 60-0 54-3 46-7 (4-0-0) 20-7 | MISSISSIPPI STATE See Page 170-171 MISSOURI See Page 170-171 MOONEY SCHOOL 1902 L MORRIS HARVEY 1907 W 1911 W MURRAY STATE 2003 W NASHVILLE U. 1902 L NEWCASTLE A.C. 1898 WORFOLK STATE 2008 W NORTH CAROLINA |
| 1976. L 1978. L 1979. W 1979. W 1990. W 1908. W 1909. W 1910. W 1911. W 1912. W 1914. W 1917. W 1923. W 1923. W 1926. W 1927. T 1920. W 1933. W 1933. W 1934. W 1935. W 1938. W 1938. W 1954. W | 1-24 3-20 14-7 5-2 18-0 12-5 13-0 12-5 13-0 12-5 13-0 12-5 13-0 28-0 13-0 28-0 13-6 25-0 6-6 40-0 54-3 46-7 22-7 0 54-3 46-7 20-7 33-7 | MISSISSIPPI STATE See Page 170-171 MISSOURI See Page 170-171 MOONEY SCHOOL 1902 L MORRIS HARVEY 1907 W 1911 WW MURRAY STATE 2003 WW NASHVILLE U. 1902 L NEWCASTLE A.C. 1898 WW NORFOLK STATE 2008 WW NORTH CAROLINA 1910 |
| 1976. L 1978. L 1979. W MARTYVILE 1907. 1908. W 1909. W 1910. W 1911. W 1912. W 1914. W 1917. W 1920. W 1931. W 1933. W 1934. W 1935. W 1938. W 1938. W 1938. W 1953. W | 14-24 3-20 14-7 (19-0-1) 5-2 18-0 12-5 13-0 22-5 13-0 28-0 19-0 31-0 28-0 6-6 40-0 57-0 6-6 40-0 57-0 19-0 46-2 26-0 60-0 54-3 46-7 (4-0-0) 20-7 | MISSISSIPPI STATE See Page 170-171 MISSOURI See Page 170-171 MOONEY SCHOOL 1902 L MORRIS HARVEY 1907 W 1911 WW MURRAY STATE 2003 WW NASHVILLE U. 1902 L NEWCASTLE A.C. 1898 WORFOLK STATE 2008 WORTH CAROLINA 1910 1944 L 1946 |
| 1976. L 1978. L 1979. W 1979. W 1990. W 1900. W 1901. W 1910. W 1911. W 1912. W 1914. W 1912. W 1912. W 1920. W 1920. W 1920. W 1920. W 1925. W 1926. W 1930. W 1933. W 1934. W 1935. W 1938. W 1953. W 1954. W 1955. W 1957. W | 1-24 3-20 14-7 5-2 18-0 12-5 13-0 12-5 13-0 34-0 80-0 28-0 13-6 25-0 13-6 25-0 6-6 40-0 54-3 46-7 (4-0-0) 20-7 3-3-7 3-7 41-7 53-7 | MISSISSIPPI STATE See Page 170-171 MISSOURI See Page 170-171 MOONEY SCHOOL 1902 L MORRIS HARVEY 1907 W MURRAY STATE 2003 1902 L Networkstle A.C. 1898 1902 L NEWCASTLE A.C. 1898 1910 W NORFOLK STATE 2008 1910 W 1934 L 1966 W 1970 L |
| 1976. L 1978. L 1979. W 1979. W 1999. W 1908. W 1908. W 1910. W 1911. W 1912. W 1914. W 1917. W 1923. W 1923. W 1923. W 1926. W 1927. T 1929. W 1930. W 1933. W 1934. W 1935. W 1936. W 1938. W 1954. W 1955. W 1957. W 1954. W 1948. W | 1-24 3-20 14-7 (19-0-1) 5-2 18-0 12-5 13-0 13-0 13-0 13-0 28-0 13-6 25-0 13-6 25-0 13-6 25-0 19-0 40-2 26-0 60-0 54-3 46-7 (4-0-0) 20-7 3-7 41-7 (5-3-0) 25-5 | MISSISSIPPI STATE See Page 170-171 MISSOURI See Page 170-171 MOONEY SCHOOL 1902 L MORRIS HARVEY 1907 W 1911 W MURRAY STATE 2003 2003 W NASHVILLE U. 1902 1902 L NEWCASTLE A.C. 1898 1898 W NORFOLK STATE 2008 2008 W NORFOLK STATE 2068 1910 L 1934 L 1960 L 1972 L 1973 L |
| 1976. L 1978. L 1979. W 1979. W 1900. W 1900. W 1901. W 1910. W 1911. W 1912. W 1912. W 1914. W 1912. W 1920. W 1920. W 1922. W 1926. W 1927. T 1929. W 1933. W 1934. W 1935. W 1936. W 1937. W 1953. W 1957. W 1944. W 1949. W | 14-24 3-20 14-7 (19-0-1) 5-2 18-0 12-5 13-0 22-5 13-0 80-0 19-0 31-0 28-0 6-6 40-0 57-0 57-0 57-0 46-2 26-0 60-0 54-3 34-7 (4-0-0) 20-7 33-7 41-7 (5-3-0) 25-5 21-6 | MISSISSIPPI STATE See Page 170-171 MISSOURI See Page 170-171 MOONEY SCHOOL 1902 L MORRIS HARVEY 1907 W 1911 W MURRAY STATE 2003 W NASHVILLE U. 1902 1898 W NORFOLK STATE 2008 2008 W 1934 L 1966 W 1972 L 1973 L 1976 W |
| 1976. L 1978. L 1979. W 1979. W 1990. W 1900. W 1901. W 1910. W 1911. W 1912. W 1920. W 1920. W 1920. W 1920. W 1920. W 1920. W 1933. W 1934. W 1935. W 1936. W 1937. W 1948. W 1955. | 14-24 3-20 14-7 (19-0-1) 5-2 18-0 12-5 13-0 12-5 13-0 22-5 13-0 28-0 13-6 25-0 13-6 25-0 13-6 25-0 6-6 40-0 57-0 19-0 46-2 26-0 60-0 54-3 46-7 (4-0-0) 20-7 33-7 41-7 53-7 (5-3-0) 25-5 21-6 32-0 29-0 | MISSISSIPPI STATE See Page 170-171 MISSOURI See Page 170-171 MOONEY SCHOOL 1902 L MORRIS HARVEY 1907 W 1907 W 1907 W 1907 1907 W 1907 1907 W MURRAY STATE 2003 W NASHVILLE U. 1902 L NEWCASTLE A.C. 1898 W NORFOLK STATE 2008 W 1934 1934 1934 1934 1934 1937 1937 1937 1937 1937 1937 1938 1989 |
| 1976. L 1978. L 1979. W MARTYVILLE 1907. 1908. W 1909. W 1910. W 1911. W 1912. W 1914. W 1917. W 1926. W 1925. W 1926. W 1927. T 1929. W 1931. W 1933. W 1934. W 1935. W 1936. W 1938. W 1955. W 1957. W 1957. W 1954. W 1957. W 1944. W 1951. W 1952. W 1959. W | 1-24 3-20 14-7 (19-0-1) 5-2 18-0 12-5 13-0 12-5 13-0 28-0 13-0 28-0 13-6 28-0 13-6 28-0 13-6 28-0 6-6 40-0 54-3 46-7 (4-0-0) 20-7 33-7 41-7 (5-3-7) (5-3-0) 25-5 21-6 32-0 | MISSISSIPPI STATE See Page 170-171 MISSOURI See Page 170-171 MOREY SCHOOL 1902 L MORRIS HARVEY 1907 W 1911 W MURRAY STATE 2003 W NASHVILLE U. 1902 L NEWCASTLE A.C. 1898 WORTH CAROLINA 1910 1934 1910 1936 W 1970 1973 1973 1976 W |
| 1976. L 1978. L 1979. W 1979. W 1907. W 1908. W 1909. W 1910. W 1911. W 1912. W 1914. W 1917. W 1920. W 1933. W 1934. W 1935. W 1955. W 1957. W 1954. W 1955. W 1954. W 1955. W 1954. | 14-24 3-20 14-7 (19-0-1) 5-2 18-0 12-5 13-0 80-0 19-0 31-0 28-0 6-6 40-0 57-0 6-6 40-0 57-0 6-6 40-0 57-0 26-0 60-0 54-3 34-7 (1-0-0) 20-7 33-7 (1-0-0) 20-7 33-7 (1-7 32-6 21-7 21-6 21-6 21-6 21-7 | MISSISSIPPI STATE See Page 170-171 MISSOURI See Page 170-171 MOORY SCHOOL 1902 L MORRIS HARVEY 1907 W 1911 W 1911 W 1912 L MURRAY STATE 2003 W NASHVILLE U. 1902 L NEWCASTLE A.C. 1898 W NORFOLK STATE 2008 W 1934 1935 1937 1937 1937 1973 1975 1976 1977 1989 1989 1990 1890 1890 1890 1890 1890 1890 1890 1890 |
| 1976. L 1978. L 1979. W 1979. W 1990. W 1908. W 1908. W 1910. W 1911. W 1912. W 1914. W 1917. W 1923. W 1920. W 1922. W 1925. W 1930. W 1931. W 1933. W 1934. W 1935. W 1954. W 1955. W 1954. W 1955. W 1954. W 1955. W 1954. | 1-24 3-20 14-7 (19-0-1) 5-2 18-0 12-5 13-0 34-0 80-0 13-6 25-0 13-6 25-0 13-6 25-0 40-0 57-0 13-6 26-0 6-6 40-0 57-0 19-0 46-2 26-0 60-0 54-3 46-7 (4-0-0) 20-7 33-7 41-7 (5-3-0) (5-5-5 21-6 32-0 22-3 7-14 | MISSISSIPPI STATE See Page 170-171 MISSOURI See Page 170-171 MOONEY SCHOOL 1902 L MORRIS HARVEY 1907 W 1911 W 1907 W MURRAY STATE 2008 2008 W NORFOLK STATE 2008 2008 W 1910 W 1934 L 1970 L 1974 L 1975 L 1976 W 1989 W |
| 1976. L 1978. L 1979. W 1979. W 1990. W 1900. W 1901. W 1910. W 1911. W 1912. W 1914. W 1917. W 1920. W 1920. W 1922. W 1920. W 1922. W 1923. W 1924. W 1925. W 1926. W 1933. W 1934. W 1935. W 1936. W 1935. W 1936. W 1935. W 1935. W 1957. W 1944. W 1951. W 1952. W 1952. | 14-24 3-20 14-7 (19-0-1) 5-2 18-0 12-5 13-0 22-5 13-0 28-0 19-0 31-0 28-0 6-6 40-0 57-0 6-6 40-0 57-0 40-0 57-0 26-0 60-0 54-3 46-7 (4-00) 24-0 20-7 33-7 41-7 (5-3-0) 25-5 21-6 32-0 29-0 | MISSISSIPPI STATE See Page 170-171 MISSOURI See Page 170-171 MOREY SCHOOL 1902 L MORRIS HARVEY 1907 W 1911 W MURRAY STATE 2003 W NASHVILLE U. 1902 L NEWCASTLE A.C. 1896 W NORFOLK STATE 2008 W 1910 1934 1934 1935 1936 W NORTH CAROLINA 1977 1973 1976 1977 1990 1990 1971 1990 1970 1970 1970 1970 |
| 1976. L 1978. L 1979. W 1979. W 1990. W 1908. W 1909. W 1910. W 1911. W 1912. W 1914. W 1917. W 1923. W 1923. W 1925. W 1926. W 1927. T 1929. W 1930. W 1931. W 1933. W 1934. W 1935. W 1936. W 1935. W 1955. W 1955. W 1954. W 1955. W 1954. W 1955. W 1954. W 1955. W 1954. | 1-24 3-20 14-7 (19-0-1) 5-2 18-0 12-5 13-0 12-5 13-0 80-0 13-6 22-0 13-6 22-0 13-6 22-0 6-6 40-0 57-0 19-0 46-2 26-0 60-0 54-3 46-7 (4-0-0) 20-7 33-7 41-7 (5-3-0) (5-5-5 21-6 32-0 29-7 29 | MISSISSIPPI STATE See Page 170-171 MISSOURI See Page 170-171 MOONEY SCHOOL 1902 L MORRIS HARVEY 1907 W 1911 W MURRAY STATE 2003 2003 W MASHVILLE U. 1902 1902 L NEWCASTLE A.C. 1898 1898 W MORFOLK STATE 2008 2008 W NORFOLK STATE 2008 1910 W 1934 L 1976 W 1976 W 1976 W 1979 L 1970 L 1970 W NORTH CAROLINA STATE 1909 L 1970 W |
| 1976. L 1978. L 1979. W 1979. W 1999. W 1908. W 1908. W 1909. W 1910. W 1911. W 1912. W 1914. W 1917. W 1923. W 1923. W 1923. W 1923. W 1920. W 1923. W 1924. W 1935. W 1930. W 1933. W 1934. W 1935. W 1936. W 1955. W 1957. W 1958. W 1959. W 1952. W 1961. L 1962. L 1963. | 14-24 3-20 14-7 (19-0-1) 5-2 18-0 12-5 13-0 12-5 13-0 12-5 13-0 13-0 28-0 13-6 28-0 14-7 28-0 13-6 28-0 13-6 28-0 13-6 28-0 13-6 28-0 13-6 28-0 13-6 28-0 13-6 28-0 13-6 28-0 13-6 28-0 13-6 28-0 13-7 13-7 14-7 17-25 21-5 21-6 22-5 21-6 32-0 22-3 7-14 17-25 14-20 28-0 28-0 28-0 28-0 28-0 28-0 28-0 28-0 28-0 28-0 28-0 28-0 28-0 28-0 28-0 28-0 28-7 20-7 21-7 22-5 21-6 22-3 21-4 22-3 22-3 21-4 17-25 14-20 28-6 11-5 11-5 | MISSISSIPPI STATE See Page 170-171 MISSOURI See Page 170-171 MOREY SCHOOL 1902 L MORRIS HARVEY 1907 W 1911 W MURRAY STATE 2003 W NASHVILLE U. 1902 L NEWCASTLE A.C. 1898 W NORFOLK STATE 2008 NORTH CAROLINA 1970 1973 1973 1977 1989 W NORTH CAROLINA STATE 1909 1970 1970 1970 1970 1970 1970 1970 1970 1970 1970 1970 1970 1970 1970 1970 <t< td=""></t<> |
| 1976. L 1978. L 1979. W 1979. W 1907. W 1908. W 1909. W 1910. W 1911. W 1912. W 1914. W 1917. W 1920. W 1922. W 1920. W 1922. W 1920. W 1921. W 1922. W 1923. W 1925. W 1933. W 1934. W 1935. W 1936. W 1937. W 1957. W 1954. W 1955. W 1952. W 1953. W 1954. W 1955. W 1959. | 14-24 3-20 14-7 (19-0-1) 5-2 18-0 12-5 13-0 80-0 19-0 31-0 28-0 6-6 40-0 57-0 57-0 57-0 57-0 40-2 26-0 60-0 54-3 34-6 77 33-7 (1-0-2) 20-7 33-7 41-7 53-7 (1-0-2) 25-5 21-6 32-0 29-0 29-0 29-0 29-0 29-7 33-7 41-7 (1-7) 21-5 21-6 21-6 21-5 21-6 21-6 21-6 21-7 | MISSISSIPPI STATE See Page 170-171 MISSOURI See Page 170-171 MOONEY SCHOOL 1902 L MORRIS HARVEY 1907 W MURRAY STATE 2003 W NASHVILLE U. 1902 L NEWCASTLE A.C. 1898 W NORTH CAROLINA 1970 L 1972 L 1976 W 1989 1990 L 1970 L 1970 L 1970 L 19890 L </td |
| 1976. L 1978. L 1979. W 1979. W 1990. W 1900. W 1901. W 1910. W 1911. W 1912. W 1912. W 1912. W 1920. W 1922. W 1925. W 1926. W 1927. T 1929. W 1930. W 1933. W 1934. W 1935. W 1936. W 1937. W 1938. W 1955. W 1957. W 1958. W 1959. W 1961. W 1962. L 1963. L 1964. W 1962. | 1-24 3-20 14-7 (19-0-1) 5-2 18-0 12-5 13-0 80-0 12-5 13-0 80-0 28-0 13-6 25-0 13-6 25-0 13-6 25-0 13-6 25-0 13-6 26-0 60-0 57-0 19-0 26-0 60-0 57-0 19-0 26-0 60-0 46-2 26-0 60-0 57-0 19-0 26-0 60-0 57-0 19-0 26-0 60-0 57-0 19-0 26-0 60-0 57-0 19-0 26-0 60-0 20-7 33-7 41-7 53-7 (5-3-0) 22-5 21-6 32-0 29-0 | MISSISSIPPI STATE See Page 170-171 MISSOURI See Page 170-171 MOONEY SCHOOL 1902 L MORRIS HARVEY 1907 W 1911 W 1911 W 1902 L MORRIS HARVEY W 1901 W 1911 W 1902 L MURRAY STATE 2008 2008 W NORFOLK STATE 2008 2008 W 1902 L 1934 L 1934 Y 1937 L 1976 W 1976 W 1989 W 1990 L 1970 W NORTH CAROLINA STATE 1950 W NORTH DAKOTA 1950 W 1950 W |
| 1976. L 1978. L 1979. W 1979. W 1999. W 1908. W 1909. W 1909. W 1910. W 1911. W 1912. W 1914. W 1925. W 1923. W 1923. W 1925. W 1926. W 1927. T 1930. W 1933. W 1933. W 1933. W 1934. W 1935. W 1936. W 1955. W 1957. W 1958. W 1959. W 1961. L 1962. L 1963. L 1963. L 1962. | 1-24 3-20 14-7 (19-0-1) 5-2 18-0 12-5 13-0 12-5 13-0 28-0 13-0 28-0 13-6 28-0 28-0 13-6 28-0 28-0 28-0 28-0 28-0 20-7 29-5 21-6 28-5 21-6 28-5 21-6 28-5 21-6 28-0 28-5 21-6 28-5 21-6 18-2 28-5 21-6 18-2 28-5 21-6 18-2 28-5 21-6 18-5 11-2 28-5 14-20 28-5 21-6 18-5 14-20 28-5 21-6 18-5 14-20 28-5 14-20 28-5 14-20 28-5 14-20 28-5 14-20 28-5 14-20 28-5 14-20 28-5 14-20 28-5 14-20 28-5 14-20 28-5 14-20 28-5 14-20 28-5 14-20 28-5 14-20 17-25 14-20 14-20 17-25 14-20 14-2 | MISSISSIPPI STATE See Page 170-171 MISSOURI See Page 170-171 MOONEY SCHOOL 1902 L MORRIS HARVEY 1907 W 1911 W 1911 W 1912 L MORRIS HARVEY 1907 W 1911 W MURRAY STATE 2003 W NASHVILLE U. 1902 1902 NEWCASTLE A.C. 1898 W NORFOLK STATE 2008 W 1934 1934 1935 W 1934 1937 1937 1970 1970 W 1970 1970 1970 W NORTH CAROLINA STATE </td |
| 1976. L 1978. L 1979. W 1979. W 1907. W 1908. W 1909. W 1910. W 1911. W 1912. W 1914. W 1917. W 1920. W 1922. W 1926. W 1927. T 1929. W 1933. W 1934. W 1935. W 1936. W 1935. W 1935. W 1936. W 1937. W 1948. W 1957. W 1944. W 1952. W 1953. W 1954. W 1955. W 1956. W 1957. W 1958. W 1959. <td< td=""><td>14-24 3-20 14-7 (19-0-1) 5-2 18-0 12-5 13-0 28-0 19-0 31-0 28-0 6-6 40-0 57-0 57-0 57-0 57-0 40-2 26-0 60-0 54-3 34-6 77 33-7 (1-0-2) 20-7 33-7 (1-0-2) 20-7 33-7 (1-1-7) 20-7 32-7 (1-1-7) 20-7 32-7 (1-1-7) 20-7 32-7 (1-1-7) 20-7 32-7</td><td>MISSISSIPPI STATE See Page 170-171 MISSOURI See Page 170-171 MOONEY SCHOOL 1902 L MORRIS HARVEY 1907 W 1911 W 1911 W 1902 L MORRIS HARVEY W 1901 W 1911 W 1902 L MURRAY STATE 2008 2008 W NORFOLK STATE 2008 2008 W 1902 L 1934 L 1934 Y 1937 L 1976 W 1976 W 1989 W 1990 L 1970 W NORTH CAROLINA STATE 1950 W NORTH DAKOTA 1950 W 1950 W</td></td<> | 14-24 3-20 14-7 (19-0-1) 5-2 18-0 12-5 13-0 28-0 19-0 31-0 28-0 6-6 40-0 57-0 57-0 57-0 57-0 40-2 26-0 60-0 54-3 34-6 77 33-7 (1-0-2) 20-7 33-7 (1-0-2) 20-7 33-7 (1-1-7) 20-7 32-7 (1-1-7) 20-7 32-7 (1-1-7) 20-7 32-7 (1-1-7) 20-7 32-7 | MISSISSIPPI STATE See Page 170-171 MISSOURI See Page 170-171 MOONEY SCHOOL 1902 L MORRIS HARVEY 1907 W 1911 W 1911 W 1902 L MORRIS HARVEY W 1901 W 1911 W 1902 L MURRAY STATE 2008 2008 W NORFOLK STATE 2008 2008 W 1902 L 1934 L 1934 Y 1937 L 1976 W 1976 W 1989 W 1990 L 1970 W NORTH CAROLINA STATE 1950 W NORTH DAKOTA 1950 W 1950 W |
| 1976. L 1978. L 1979. W 1979. W 1990. W 1906. W 1907. W 1908. W 1910. W 1911. W 1912. W 1914. W 1917. W 1920. W 1922. W 1926. W 1927. T 1929. W 1930. W 1933. W 1934. W 1935. W 1936. W 1937. W 1938. W 1935. W 1957. W 1948. W 1951. W 1952. W 1954. W 1955. W 1956. L 1961. | 1-24 3-20 14-7 (19-0-1) 5-2 18-0 12-5 13-0 12-5 13-0 12-5 13-0 20-7 13-6 25-0 13-6 25-0 13-6 25-0 13-6 26-0 66-6 40-0 54-3 46-7 (4-0-0) 20-7 33-7 41-7 (5-3-0) (5-3-0) (5-3-0) 22-3 3-7 14-20 22-3 3-7 14-20 (8-4-1) (8-4-1) (8-4-1) 12-6 18-5 11-5 14-20 12-5 14-20 1 | MISSISSIPPI STATE See Page 170-171 MISSOURI See Page 170-171 MOONEY SCHOOL 1902 L MORRIS HARVEY 1907 W 1911 W MURRAY STATE 2003 W NASHVILLE U. 1902 1902 L NEWCASTLE A.C. 1898 2008 W NORFOLK STATE 2008 W NORFOLK STATE 2008 1910 1920 1934 1937 1947 1973 1977 1978 1970 1970 1970 1970 1970 1970 1970 1970 1970 1970 1970 1970 |
| 1976. L 1978. L 1979. W 1979. W 1990. W 1908. W 1909. W 1910. W 1911. W 1912. W 1914. W 1917. W 1923. W 1923. W 1923. W 1924. W 1925. W 1926. W 1930. W 1931. W 1933. W 1934. W 1935. W 1936. W 1955. W 1955. W 1957. W 1958. W 1959. W 1952. W 1963. L 1964. W 1965. W 1963. L 1964. W 1965. <td< td=""><td>1-24 3-20 14-7 (19-0-1) 5-2 18-0 12-5 13-0 12-5 13-0 28-0 13-6 28-0 28-0 28-0 28-0 28-0 28-0 28-0 28-0 28-0 29-0 29-0 22-3 7-14 17-25 14-20 22-3 37-7 41-7 22-5 21-6 32-0 22-3 27-14 17-25 14-20 28-6 18-5 21-6 32-0 28-0</td><td>MISSISSIPPI STATE See Page 170-171 MISSOURI See Page 170-171 MOONEY SCHOOL 1902 L MORRIS HARVEY 1907 W 1911 W MURRAY STATE 2003 W MURRAY STATE U 1902 L NEWCASTLE A.C. 1898 1898 W NORFOLK STATE U 2008 W NORFOLK STATE U 1910 W 1934 L 1966 W 1977 L 1976 W 1976 W 1976 W 1989 L 1970 L 1970 W NORTH CAROLINA STATE 1990 L 1970 W NORTH CAROLINA STATE 1990 L 1970 W NORTH CAROLINA S</td></td<> | 1-24 3-20 14-7 (19-0-1) 5-2 18-0 12-5 13-0 12-5 13-0 28-0 13-6 28-0 28-0 28-0 28-0 28-0 28-0 28-0 28-0 28-0 29-0 29-0 22-3 7-14 17-25 14-20 22-3 37-7 41-7 22-5 21-6 32-0 22-3 27-14 17-25 14-20 28-6 18-5 21-6 32-0 28-0 | MISSISSIPPI STATE See Page 170-171 MISSOURI See Page 170-171 MOONEY SCHOOL 1902 L MORRIS HARVEY 1907 W 1911 W MURRAY STATE 2003 W MURRAY STATE U 1902 L NEWCASTLE A.C. 1898 1898 W NORFOLK STATE U 2008 W NORFOLK STATE U 1910 W 1934 L 1966 W 1977 L 1976 W 1976 W 1976 W 1989 L 1970 L 1970 W NORTH CAROLINA STATE 1990 L 1970 W NORTH CAROLINA STATE 1990 L 1970 W NORTH CAROLINA S |



(**0-1-0**) 0-62

(**2-2-0**) 0-2 6-7 39-14

(**2-0-0**) 44-22 20-14

7-21 20-6 7-14 20-7 47-0 27-0

17-21 13-13 6-22 9-28 28-0 7-37 0-15

6-27 0-16

6-21 6-20 0-14 7-31 27-21 16-7 0-17

13-26 14-30 10-9 17-20 20-34 24-17 14-3

13-33 35-6 29-35 14-35 14-24 21-0 17-35 31-42

7-13 31-14 35-42

(21-21-0)

(2-3-0)

(**0-1-0**) 0-23

(**2-0-0**) 29-0

(1-0-0)

(**0-1-0**) 0-11

(1-0-0) 36-0

(1-0-0)

(5-5-0) 11-0 0-6 10-0 10-20 20-31 10-16 21-0 10-7 13-6 13-16

13-16

(1-1-0) 6-15 27-2

(1-0-0) 83-0

(3-0-0) 25-0

(**0-1-0**) 0-7

28-6

31-7

38-3

12-0

37-6

(14-27-1) 27-7

7-6

OGLETHORPE 1938 (2-0-0) 66-0 W 1939. ...W 58-0 OHIO NORTHERN (1-0-0) 21-0 1913. OHIO STATE (**0-3-0**) 6-8 894 1919. 1935. 0-49 6-19 **(4-2-0)** 12-0 OHIO UNIVERSITY W 6-35 28-0 35-14 1971 1987. 2003. W 2004. L 16-28 2014. ..W 20-3 **OKLAHOMA** 1951..... 1980..... **-2-0)** 13-7 7-29 8-29 W L 1982. L (2-0-0) 35-34 OREGON STATE ..W 1968 1976. ..W 38-13 (**1-0-0**) 28-0 PARIS A.C. ..W 1904. (2-3-0) 3-10 22-6 24-20 0-30 (1-2) PENN STATE 1976. 1977. Ŵ W 1978. L 1998. L 14-26 **PITTSBURGH** 2010..... (**0-1-0**) 10-27 L (1-2-0) 0-32 PURDUE 1895 6-40 7-0 1914. 1915. ..W Q.& C. R.R. (LEX) (1-0-0) 1902 W 22-0 (**2-0-0**) 19-13 20-16 RICE 1953. 1955. ..W ..W **ROSE POLY** (2-0-0) W 12-0 43-0 1908 ..W 1909. (2-2-1) 27-14 16-16 18-19 33-26 RUTGERS .W 1986 1987 W 1989 1990. L 8-24 (**0-2-0**) 0-82 0-9 ST. LOUIS 1910. Т (1-0-0) 29-0 **ST. MARY'S** 1909..... W SAMFORD (1-0-0) 2012.... 34-3 W (**0-1-0**) 13-21 SANTA CLARA 1950. SEWANEE (7-3-3) 0-12 908 1915 7-7 0-0 0-7 6-0 6-6 0-6 7-0 7-0 14-0 37-0 18-0 1915. 1916. 1917. 1919. W 1920 1921. 1922. W 1924. ..W 1925 W 1930 W 1932. 1933. ..W 7-0 (**3-0-0**) 62-0 33-0 SPU (SOUTHWESTERN) 1920 W 1934 W 1941 ..W 33-19 SOUTH CAROLINA See Page 170-171 (8-17-1) (1-0-0) 27-9 SOUTH FLORIDA W (1-0-0) 24-10 SOUTHERN ILLINOIS W

FOOTBALL

| SOU. METHODIST (SMU) | (0-1-0) 1 |
|---------------------------------------|---|
| 1949L | 7-20 1 |
| SOUTHERN MISSISSIPPI | (2-0-0) 1 |
| 1949W | 71-7 1 |
| 1986W | 32-0 |
| SYRACUSE | (0-1-0) 1 |
| 1999L | 12.20 1 |
| TENNESSEE See Page 170-171 | (24-77-9) |
| TENNESSEE MARTIN 2014W | 1 (1-0-0) 59-14 1 |
| TENNESSEE TECH | (1-0-0) 1 |
| 1951W | 72-13 1 |
| TEXAS | (0-1-0) 1 |
| 1951L | 6-7 1 |
| TEXAS A&M | (1-1-0) 1 |
| 1952W | 10-7 1 |
| 1953L | 6-7 1 |
| TEXAS CHRISTIAN (TCU) 1952W | (1-0-0) ¥ |
| TEXAS-EL PASO 2002W | 20-7 1 1 (1-0-0) 1 77-17 1 |
| TEXAS STATE | (1-0-0) 1 |
| 2006W | 41-7 1 |
| TRANSYLVANIA | 1 (14-6-1) 1 7.2-1 1 1-2 1 |
| 1881L | 1-2 1 |
| 1881L | 2.2-3.7 1 |
| 1891 | Called 1 |
| 1892T | 0-0 1 |
| 1892 | 10-4 1 28-0 1 38-28 1 |
| 1894W | 44-0 |
| 1895W | 26-0 <u>V</u> |
| 1896W | 36-6 1 |
| 1897W | 8-6 1 |
| 1898W | 18-0 1 |
| 1899W | 23-6 1 |
| 1900W | 12-0 1 |
| 1901L | 0-27 1 |
| 1902L | 5-6 1 |
| 1903L | 0-17 1 |
| 1904W | 21-4 1 |
| 1907W | 5-0 1 |
| 1909W 1911L | 5-0 1 77-0 1 5-12 1 1 (9-6-0) 1 10-3 1 |
| TULANE 1910W 1932L | 3-6 1 |
| 1933L | 0-34 1 |
| 1934L | 7-20 1 |
| 1935L | 13-20 1 |
| 1935L 1951W 1952W | 37-0 1 27-6 |
| 1972L | 7-18 ¥ |
| 1973W | 34-7 1 |
| 1974W 1975W 1980L | 30-7 23-10 ¥ |
| 1980L | 22-24 2 |
| 1983W | 26-14 2 |
| 1984W | 30-26 2 |
| 1985W | 16-11 2 2 |
| UTAH STATE | (2-1-0) |
| 1970L | 6-35 V |
| 1980W | 17-10 1 |
| 1987W | 41-0 1 |
| VANDERBILT See Page 170-171 | (42-41-4) 1 |
| VILLANOVA 1947W | <u>(7-1-1)</u> 1 |
| 1947W | 24-14 |
| 1948T | 13-13 |
| 1950W | 34-7 |
| 1950W 1951W 1952L | 35-13 1 6-25 1 |
| 1953W | 19-0 ¹ |
| 1954W | 28-3 1 |
| 1955W 1972W | 28-0 1 28-0 1 25-7 1 |
| VIRGINIA | (1-0-0) 1 |
| 1930W | 47-0 1 |
| VA. MILITARY (VMI) | (12-4-0) 1 |
| 1892L | 0-34 1 |
| 1912L | 2-3 1 |
| 1921W | 14-7 1 |
| 1924L | 3-10 1 |
| 1925W | 7-0 1 |
| 1926L | 9-10 1 |
| 1927W | 25-0 1 |
| 1928W | 18-6 1 |
| 1929W | 23-12 |
| 1930W | 26 0 |
| 1930 | 26-0 20-12 |

| 1000 10/ | 00.0 | | | | | | | | | | | | | | | | |
|--|--|---|--|---|--|---|---|--|--|---|--|--|--|---|--|--|--|
| 1932W 1933W | 23-0 21-6 | | | | | | | | | | | | | | | | |
| 1936W | 38-0 | | | | | | | | | | | | | | | | |
| 1939W | 21-0 | | | | | | | | | | | | | | | | |
| 1944W | 26-2 | | | | | | | | | | | | | | | | |
| | 202 | | | | | | | | | | | | | | | | |
| VIRGINIA TECH | (11-6-2) | | | | | | | | | | | | | | | | |
| VIRGINIA TECH 1926T | 13-13 | | | | | | | | | | | | | | | | |
| 1931W | 20-6 | | | | | | | | | | | | | | | | |
| 1932 L | 0-7 | | | | | | | | | | | | | | | | |
| 1941W | 37-14 | | | | | | | | | | | | | | | | |
| 1942 T | 21-21 | | | | | | | | | | | | | | | | |
| 1963W | 33-14 | | | | | | | | | | | | | | | | |
| 1966L | 0-7 | | | | | | | | | | | | | | | | |
| 1967L | 14-24 | | | | | | | | | | | | | | | | |
| 1969W | 7-6 | | | | | | | | | | | | | | | | |
| 1971W | 33-27 | | | | | | | | | | | | | | | | |
| 1973W | 31-26 | | | | | | | | | | | | | | | | |
| 1974W 1975W | 38-7 | | | | | | | | | | | | | | | | |
| 1977W | 27-8 32-0 | | | | | | | | | | | | | | | | |
| 1978W | 28-0 | | | | | | | | | | | | | | | | |
| 1981L | 3-29 | | | | | | | | | | | | | | | | |
| 1982 L | 3-29 | | | | | | | | | | | | | | | | |
| 1986 L | 15-17 | | | | | | | | | | | | | | | | |
| 1987W | 14-7 | | | | | | | | | | | | | | | | |
| 1007 | 147 | | | | | | | | | | | | | | | | |
| WASHINGTON & LEE | (9-7-2) | | | | | | | | | | | | | | | | |
| 1899T | 0-0 | | | | | | | | | | | | | | | | |
| 1899W | 6-0 | | | | | | | | | | | | | | | | |
| 1923 T | 6-6 | | | | | | | | | | | | | | | | |
| 1924L | 7-10 | | | | | | | | | | | | | | | | |
| 1925L | 0-25 | | | | | | | | | | | | | | | | |
| 1926L | 13-14 | | | | | | | | | | | | | | | | |
| 1927L | 0-25 | | | | | | | | | | | | | | | | |
| 1928W | 6-0 | | | | | | | | | | | | | | | | |
| 1929W | 20-6 | | | | | | | | | | | | | | | | |
| 1930W | 33-14 | | | | | | | | | | | | | | | | |
| 1931W | 45-0 | | | | | | | | | | | | | | | | |
| 1932W | 53-7 | | | | | | | | | | | | | | | | |
| 1933L | 0-7 0-7 | | | | | | | | | | | | | | | | |
| 1934L 1936W | 0-7 39-7 | | | | | | | | | | | | | | | | |
| 1936W | 39-7 41-6 | | | | | | | | | | | | | | | | |
| 1938L | 0-8 | | | | | | | | | | | | | | | | |
| 1940W | 47-12 | | | | | | | | | | | | | | | | |
| 10-10- | 47-12 | | | | | | | | | | | | | | | | |
| | (11-8-1) | | | | | | | | | | | | | | | | |
| WEST VIRGINA 1905L | 0-45 | | | | | | | | | | | | | | | | |
| 1939Ŵ | | | | | | | | | | | | | | | | | |
| 10/0 | 13-6 7-9 | | | | | | | | | | | | | | | | |
| 1941W | 18-6 | | | | | | | | | | | | | | | | |
| 1941W 1942L 1944W | 0-7 | | | | | | | | | | | | | | | | |
| 1944W | 40-9 | | | | | | | | | | | | | | | | |
| 1945W | 19-6 | | | | | | | | | | | | | | | | |
| 1946W | 13-0 | | | | | | | | | | | | | | | | |
| 1947W | | | | | | | | | | | | | | | | | |
| 1001 | 15-6 | | | | | | | | | | | | | | | | |
| 1964L | 21-26 | | | | | | | | | | | | | | | | |
| 1964L 1965W | 21-26 28-8 | | | | | | | | | | | | | | | | |
| 1964L 1965W | 21-26 28-8 14-14 | | | | | | | | | | | | | | | | |
| 1964L 1965W | 21-26 28-8 14-14 22-7 | | | | | | | | | | | | | | | | |
| 1964. L 1965. W 1966. T 1967. W 1968. W | 21-26 28-8 14-14 22-7 35-16 | | | | | | | | | | | | | | | | |
| 1964L 1965W 1966T 1967W 1968W 1969.L | 21-26 28-8 14-14 22-7 35-16 6-7 | | | | | | | | | | | | | | | | |
| 1964L 1965W 1966T 1967W 1968W 1969.L | 21-26 28-8 14-14 22-7 35-16 6-7 | | | | | | | | | | | | | | | | |
| 1964L 1965W 1966T 1967W 1968.W 1968.U 1969.L 1974.L 1976.W | 21-26 28-8 14-14 22-7 35-16 6-7 .3-16 14-10 | | | | | | | | | | | | | | | | |
| 1964L 1965W 1966T 1967W 1968W 1968L 1976W 1976W 1977W 1977W | 21-26 28-8 14-14 22-7 35-16 6-7 | | | | | | | | | | | | | | | | |
| 1964L 1965W 1966T 1967.W 1968.W 1968.L 1974.L 1976.W 1977.W | 21-26 28-8 14-14 22-7 35-16 6-7 .3-16 14-10 28-13 | | | | | | | | | | | | | | | | |
| 1964 L 1965 W 1966 T 1967 W 1968 W 1968 L 1974 L 1975 L 1983 L | 21-26 28-8 14-14 22-7 35-16 6-7 .3-16 14-10 28-13 6-10 20-16 | | | | | | | | | | | | | | | | |
| 1964L 1965 | 21-26 28-8 14-14 22-7 35-16 6-7 .3-16 14-10 28-13 6-10 20-16 (0-1-0) | | | | | | | | | | | | | | | | |
| 1964 L 1965 W 1966 T 1967 W 1968 W 1968 L 1974 L 1975 L 1983 L | 21-26 28-8 14-14 22-7 35-16 6-7 .3-16 14-10 28-13 6-10 20-16 | | | | | | | | | | | | | | | | |
| 1964L 1965W 1966T 1967W 1968W 1968W 1968L 1974L 1976W 1977W 1977W 1977L 1983L W. VA. WESLEYAN 1924L | 21-26 28-8 14-14 22-7 35-16 6-7 .3-16 14-10 28-13 6-10 20-16 (0-1-0) 7-24 | | | | | | | | | | | | | | | | |
| 1964 L 1965 W 1966 T 1967 W 1968 U 1974 L 1975 W 1976 W 1977 W 1979 L 1979 L 1983 L 1983 L 1924 L Western Kentucky W | 21-26 28-8 14-14 22-7 35-16 14-10 28-13 6-10 20-16 (0-1-0) 7-24 (1-0-0) | | | | | | | | | | | | | | | | |
| 1964 L 1965 W 1966 T 1967 W 1968 W 1969 L 1974 L 1977 W 1977 W 1978 L 1983 L W. VA. WESLEYAN L 1924 L Western Kentucky 2008 | 21-26 28-8 14-14 22-7 35-16 6-7 .3-16 14-10 28-13 6-10 20-16 (0-1-0) 7-24 (1-0-0) 41-3 | | | | | | | | | | | | | | | | |
| 1964 L 1965 W 1966 T 1967 W 1968 U 1974 L 1975 W 1976 W 1977 W 1979 L 1979 L 1983 L 1983 L 1924 L Western Kentucky W | 21-26 28-8 14-14 22-7 35-16 6-7 .3-16 14-10 28-13 6-10 20-16 (0-1-0) 7-24 (1-0-0) 41-3 63-28 14-3 | | | | | | | | | | | | | | | | |
| 1964 L 1965 W 1966 T 1967 W 1968 W 1969 L 1974 L 1977 W 1979 L 1983 L 1974 L 1975 W 1979 L 1983 L Western Kentucky W 2008 W 2011 W | 21-26 28-8 14-14 22-7 35-16 6-7 .3-16 14-10 28-13 6-10 20-16 (0-1-0) 7-24 (1-0-0) 41-3 63-28 14-3 | | | | | | | | | | | | | | | | |
| 1964 L 1965 W 1966 T 1967 W 1968 W 1968 L 1974 L 1977 W 1977 W 1979 L 1983 L W. VA. WESLEYAN 1924 1924 L WESTERN KENTUCKY 2008 2010 W | 21-26 28-8 14-14 22-7 35-16 6-7 .3-16 14-10 28-13 6-10 20-16 (0-1-0) 7-24 (1-0-0) 41-3 63-28 | | | | | | | | | | | | | | | | |
| 1964 L 1965 W 1966 T 1967 W 1968 W 1969 L 1974 L 1977 W 1977 W 1978 L 1983 L W. VA. WESLEYAN L 1924 L 2008 W 2010 W 2011 W 2012 L 2013 L | 21-26 28-8 14-14 22-7 35-16 6-7 3-5-16 14-10 28-13 6-10 20-16 (1-0) 7-24 (1-0) 41-3 63-28 14-3 33-32(0T) 26-35 | | | | | | | | | | | | | | | | |
| 1964 L 1965 W 1966 T 1967 W 1967 W 1968 W 1969 L 1974 L 1976 W 1977 W 1978 L 1983 L W. VA. WESLEYAN L WESTERN KENTUCKY 2008 2008 W 2011 W 2012 L Wall L WUILLINGTON W | 21-26 28-8 14-14 22-7 35-16 6-7 .3-16 14-10 28-13 6-10 20-16 (0-1-0) 7-24 (1-0-0) 7-24 (1-3-0) 14-3 63-28 14-3 31-32 (OT) | | | | | | | | | | | | | | | | |
| 1964 L 1965 W 1966 T 1967 W 1968 W 1969 L 1974 L 1977 W 1972 L 1983 L 1983 L 1924 L WESTERN KENTUCKY W 2008 W 2011 W 2013 L WILMINGTON W | 21-26 28-8 14-14 22-7 35-16 6-7 3-5-16 14-10 28-13 6-10 20-16 (1-0) 7-24 (1-0) 41-3 63-28 14-3 33-32(0T) 26-35 | | | | | | | | | | | | | | | | |
| 1964 L 1965 W 1966 T 1967 W 1967 W 1968 W 1969 L 1974 L 1976 W 1977 W 1978 L 1983 L W. VA. WESLEYAN L WESTERN KENTUCKY 2008 2008 W 2011 W 2012 L Wall L WUILLINGTON W | 21-26 28-8 14-14 22-7 35-16 6-7 3-16 6-7 3-16 14-10 20-16 (0-1-0) 7-24 (1-0-0) (1-0-0) 7-24 (1-0-0) 26-35 (2-0-0) | | | | | | | | | | | | | | | | |
| 1964 L 1965 W 1966 T 1967 W 1968 W 1969 L 1974 L 1977 W 1972 L 1983 L 1983 L 1983 L 1924 L Western Kentucky W 2008 W 2011 W 2013 L Willmington 1913 1914 W | 21-26 28-8 14-14 22-7 35-16 6-7 35-16 14-10 20-16 20-16 20-16 (1-0-0) 7-24 (1-0-0) 7-24 (1-0-0) 7-24 (1-0-0) 26-33 31-32 (OT) 26-33 (1-0-0) 33-0 87-0 | | | | | | | | | | | | | | | | |
| 1964 L 1965 W 1966 T 1967 W 1968 W 1969 L 1974 L 1977 W 1977 W 1978 L 1979 L 1983 L W. VA. WESLEYAN L Western Kentucky 2008 2008 W 2011 W 2012 L 2013 L WILMINGTON 1913 1914 W WINCHESTER A.C. C | 21-26 28-8 14-14 22-7 35-16 6-7 3-5-16 14-10 20-16 (0-1-0) 7-24 (1-00) 41-3 63-28 14-3 31-32 (0T) 26-35 (2-00) 33-0 87-0 87-0 (1-00) (1- | | | | | | | | | | | | | | | | |
| 1964 L 1965 W 1966 T 1967 W 1968 W 1969 L 1974 L 1977 W 1972 L 1983 L 1983 L 1983 L 1924 L Western Kentucky W 2008 W 2011 W 2013 L Willmington 1913 1914 W | 21-26 28-8 14-14 22-7 35-16 6-7 35-16 14-10 20-16 20-16 20-16 (1-0-0) 7-24 (1-0-0) 7-24 (1-0-0) 7-24 (1-0-0) 26-33 31-32 (OT) 26-33 (1-0-0) 33-0 87-0 | | | | | | | | | | | | | | | | |
| 1964 L 1965 W 1966 T 1967 W 1968 W 1969 L 1974 L 1977 W 1979 L 1983 L W.VA. WESLEYAN L 1924 L 2008 W 2011 W 2013 L WILMINGTON L 1913 W 1914 W WINCHESTER A.C. W | 21-26 28-8 14-14 22-7 35-16 6-7 3-5-16 14-10 20-16 (0-1-0) (0-1-0) (1-00) 41-3 63-28 14-3 31-32 (0T) 26-35 (2-0-0) 33-0 87-0 87-0 87-0 6-0 | | | | | | | | | | | | | | | | |
| 1964 L 1965 W 1966 T 1967 W 1967 W 1968 W 1969 L 1974 L 1976 W 1977 W 1979 L 1983 L W. VA. WESLEYAN L 1924 L 2008 W 2010 W 2011 W 2012 L 2013 L WINCHESTER A.C. 1914 1914 W WINCHESTER A.C. 1907 | 21-26 28-8 14-14 22-7 35-16 6-7 3-16 14-10 20-16 (0-1-0) 7-24 (1-00) 26-35 (2-0-0) 33-0 87-0 (1-0-0) 6-0 (1-0-0) 6-0 (1-0-0) 6-0 (1-0-0) (1-0-0) 6-0 (1-0-0) 6-0 (1-0-0) 6-0 (1-0-0) 6-0 (1-0-0) 6-0 (1-0-0) | | | | | | | | | | | | | | | | |
| 1964 L 1965 W 1966 T 1967 W 1968 W 1969 L 1974 L 1977 W 1979 L 1983 L W.VA. WESLEYAN L 1924 L 2008 W 2011 W 2013 L WILMINGTON L 1913 W 1914 W WINCHESTER A.C. W | 21-26 28-8 14-14 22-7 35-16 6-7 3-5-16 14-10 20-16 (0-1-0) 7-24 (1-00) 41-3 63-28 14-3 31-32 (0T) 26-35 (2-0-0) 33-0 87-0 87-0 87-0 6-0 87- | | | | | | | | | | | | | | | | |
| 1964 L 1965 W 1966 T 1967 W 1968 W 1969 L 1974 L 1976 W 1977 W 1978 L 1979 L 1983 L W. VA. WESLEYAN L 1924 L 2008 W 2010 W 2011 W 2012 L 2013 L WILMINGTON W 1913 W 1914 W WINCHESTER A.C. 1907 1984 W | 21-26 28-8 14-14 22-7 35-16 6-7 3-5-16 14-10 20-16 (0-1-0) 7-24 (1-00) (1-0-0) 26-35 (2-0-0) 33-0 87-0 (1-0-0) 6-0 (1-0-0) (1-0-0) 6-0 (1-0-0) (1-0-0) 6-0 (1-0-0) (1- | | | | | | | | | | | | | | | | |
| 1964 L 1965 W 1966 T 1967 W 1968 W 1969 L 1974 L 1977 W 1973 L 1983 L 1983 L 1983 L 1924 L WESTERN KENTUCKY 2008 2010 W 2011 W 2013 L 1913 W 1914 W WILMINGTON 1907 1907 W WISCONSIN 1984 1984 W XAVIER (OHIO) Y | 21-26 28-8 14-14 22-7 35-16 6-7 3-5-16 14-10 28-13 8-10 20-16 (0-1-0) (1-0-0) (1 | | | | | | | | | | | | | | | | |
| 1964 L 1965 W 1966 T 1967 W 1968 W 1969 L 1974 L 1977 W 1977 W 1979 L 1983 L W.VA. WESLEYAN L 1924 L 2008 W 2010 W 2011 W 2013 L WILMINGTON L 1913 W 1914 W WINCHESTER A.C. 1907 1984 W XAVIER (OHIO) 1903 | 21-26 28-8 14-14 22-7 35-16 6-7 3-5-16 14-10 20-16 (0-1-0) 7-24 (1-00) (1-0-0) 26-35 (2-0-0) 33-0 87-0 (1-0-0) 6-0 (1-0-0) (1-0-0) 6-0 (1-0-0) (1-0-0) 6-0 (1-0-0) (1- | | | | | | | | | | | | | | | | |
| 1964 L 1965 W 1966 T 1967 W 1968 W 1969 L 1974 L 1977 W 1979 L 1983 L Western Kentucky W 2008 W 2011 W 2013 L Wilmington 1913 1914 W Wisconsin 1984 1984 W Xayier (OHIO) 1935 1936 W | 21-26 28-8 14-14 22-7 35-16 6-7 3-5-16 14-10 20-16 14-10 20-16 (1-0-0) 41-3 63-28 14-3 63-28 14-3 31-32 (OT) 26-35 (2-0-0) 87-0 87-0 (1-0-0) (1-0-0) (1-0-0) (1-0-0) (1-0-0) (1-0-0) 20-19 (1-0-0) 20-19 (1-0-0) 20-19 (1-0-0) 20-19 (1-0-0) 20-19 (1-0-0) 20-19 (1-0-0) 20-19 (1-0-0) 20-19 (1-0-0) 20-19 (1-0-0) 20-19 (1-0-0) 20-19 (1-0-0) 20-19 (1-0-0) 20-19 (1-0-0) 20-19 (1-0-0) (1 | | | | | | | | | | | | | | | | |
| 1964 L 1965 W 1966 T 1967 W 1968 W 1969 L 1974 L 1976 W 1977 W 1977 L 1978 L 1979 L 1983 L W. VA. WESLEYAN L 1924 L 2008 W 2010 W 2011 W 2012 L 2013 L WINCHESTER A.C. W 1907 W WINCHESTER A.C. W 1984 W 1993 W 1903 W 1935 W 1936 W | 21-26 28-8 14-14 22-7 35-16 6-7 3-5-16 14-10 20-16 (0-1-0) 7-24 (1-00) (1-0-0) 26-35 (2-0-0) 33-0 87-0 (1-0-0) 6-0 (1-0-0) 20-19 20-19 21-7 21-0 6-0 | | | | | | | | | | | | | | | | |
| 1964 L 1965 W 1966. T 1967. W 1968. L 1974. L 1977. W 1977. W 1979. L 1983. L Western Kentucky Western Kentucky 2008. W 2010. W 2011. W 2013. L 1907. W 1913. W 1914. W Wilconsin 1907. 19084. W XAVIER (OHIO) 1935. 1935. W 1936. W | 21-26 28-8 14-14 22-7 35-16 6-7 35-16 14-10 20-18 20-16 (1-0-0) 7-24 (1-0-0) 41-3 63-28 14-3 31-32 (0T) 26-35 (2-00) 33-0 87-0 (1-0-0) (0-0-0) (1-0-0) (1-0-0) (0-0-0) (1-0-0) 20-19 (1-2-0) 20-10 20-10 (1-0-0) (0-0-0) 20-10 20-10 (0-0-0) 20-10 (0-0-0) 20-10 (0-0-0) 20-10 (0-0-0) 20-10 (0-0-0) | | | | | | | | | | | | | | | | |
| 1964 L 1965 W 1966 T 1967 W 1968 W 1969 L 1974 L 1977 W 1977 W 1977 W 1979 L 1983 L W.VA. WESLEYAN L 1924 L 2008 W 2010 W 2011 W 2013 L WILMINGTON W 1913 W 1914 W WINCHESTER A.C. 1903 1903 W 1936 W 1937 W 1938 W 1939 W | 21-26 28-8 14-14 22-7 35-16 6-7 3-5-16 14-10 20-16 14-10 20-16 (0-1-0) 7-24 (1-00) 4-13 63-28 14-3 31-32 (0T) 26-35 (2-0-0) 33-0 87-0 (1-0-0) (1-0-0) (1-0-0) (1-0-0) (1-0-0) 20-19 (1-0-0) (1-0-0) (1-0-0) (1- | | | | | | | | | | | | | | | | |
| 1964 L 1965 W 1966 T 1967 W 1968 W 1969 L 1974 L 1977 W 1974 L 1975 W 1974 L 1975 W 1974 L 1983 L W.VA. WESLEYAN U 1924 L WESTERN KENTUCKY 2000 2010 W 2011 W 2012 L 2013 L WILMINGTON 1913 1914 W WISCONSIN 1936 1935 W 1935 W 1935 W 1937 W 1938 L 1939 W | 21-26 28-8 14-14 22-7 35-16 6-7 3-5-16 14-10 28-13 6-10 20-16 (0-1-0) (1-0-0) (1 | | | | | | | | | | | | | | | | |
| 1964 L 1965 W 1966 T 1967 W 1968 W 1969 L 1974 L 1977 W 1977 W 1979 L 1983 L Western Kentucky 2008 2008 W 2011 W 2013 L Wilmington 1913 1914 W Winchester A.C. 1907 1938 W 1936 W 1938 W 1938 W 1938 W 1938 W 1938 W 1934 W 1934 W 1934 W | 21-26 28-8 14-14 22-7 35-16 6-7 3-516 14-10 20-16 14-13 6-10 20-16 (1-0-0) 41-3 63-28 14-3 31-32 (OT) 26-35 (2-0-0) 37-0 87-0 (1-0-0) (1-0-0) (1-0-0) (1-0-0) (1-0-0) 20-10 | | | | | | | | | | | | | | | | |
| 1964L 1965W 1966T 1967W 1968W 1969L 1974L 1977W 1977W 1978L 1979L 1973L 1974L 1974L 1977W 1978L 1978L VA. WESLEYAN 1924L 2008W 2011W 2012L 2013L WILMINGTON 1913W 1924W WINCHESTER A.C. 1907W WISCONSIN 1983W 1933W 1933W 1934W 1935W 1938L 1939W 1934W 1934W 1934W 1934W 1934W 1934W 1934W 1934W 1934W </th <th>21-26 28-8 14-14 22-7 35-16 6-7 3-5-16 14-10 20-16 (0-1-0) 7-24 (1-0-0) (1-4-13 63-28 14-13 63-28 14-13 63-28 14-13 63-28 14-13 63-28 14-13 63-28 14-13 63-28 14-13 63-28 14-13 14-14 14-13 14-14 14-15 14-14 14-15</th> | 21-26 28-8 14-14 22-7 35-16 6-7 3-5-16 14-10 20-16 (0-1-0) 7-24 (1-0-0) (1-4-13 63-28 14-13 63-28 14-13 63-28 14-13 63-28 14-13 63-28 14-13 63-28 14-13 63-28 14-13 63-28 14-13 14-14 14-13 14-14 14-15 14-14 14-15 | | | | | | | | | | | | | | | | |
| 1964 L 1965 W 1966. T 1967. W 1968. L 1974. L 1977. W 1977. W 1979. L 1983. L 1983. L Western Kentucky W 2008. W 2010. W 2011. W 2013. L 1907. W 1913. W Wilmington 1913. 1907. W Wisconsin 1923. 1938. W 1933. W 1934. W 1933. W 1934. W < | 21-26 28-8 14-14 22-7 35-16 6-7 3-5-16 14-10 20-16 14-13 6-10 20-16 (1-0-0) 41-33 63-28 14-3 63-28 14-3 63-28 14-3 33-32 (0T) 26-35 (1-0-0) 6-0 (1-0-0) 20-19 (1-0-0) 20-19 (1-0-0) 20-19 (1-0-0) 20-10 20-10 21-0 20-10 2 | | | | | | | | | | | | | | | | |
| 1964 L 1965 W 1966 T 1967 W 1968 W 1969 L 1974 L 1977 W 1977 W 1977 L 1978 L 1977 W 1978 L 1979 L 1983 L W. VA. WESLEYAN L 1924 L 2008 W 2010 W 2011 W 2012 L 2013 L WILMINGTON L 1913 W 1914 W WINCHESTER A.C. L 1935 W 1936 W 1938 L 1939 W 1940 W 1941 W 1942 W | 21-26 28-8 14-14 22-7 35-16 6-7 35-16 14-10 20-16 (0-1-0) 7-24 (1-00) 4-13 63-28 14-3 31-32 (0T) 26-35 (2-0-0) 33-0 87-0 (1-0-0) (1-0-0) (1-0-0) (1-0-0) (1-0-0) (1-0-0) 20-19 20-19 20-19 20-19 20-19 20-19 20-19 20-19 20-19 20-19 20-19 20-19 20-19 20-10 20-19 20-10 | | | | | | | | | | | | | | | | |
| 1964 L 1965 W 1966. T 1967. W 1968. L 1974. L 1977. W 1977. W 1977. W 1979. L 1983. L Western Kentucky 2008. 2008. W 2011. W 2011. W 2013. L 1907. W 1913. W 1914. W Wilconsin 1907. 1935. W 1935. W 1936. W 1933. L 1933. W 1934. W 1934. W 1935. W 1934. W 1934. W 1940. W 1941. W 1942. W <tr th="" tt<=""><th>21-26 28-8 14-14 22-7 35-16 6-7 35-16 14-10 20-16 14-10 20-16 14-10 20-16 (1-0-0) (1-0-0</th></tr> <tr><th>1964 L 1965 W 1966 T 1967 W 1968 W 1969 L 1974 L 1977 W 1977 W 1977 W 1979 L 1983 L W.VA. WESLEYAN L 1924 L Western Kentucky Z008 2008 W 2011 W 2012 L 2013 L WILMINGTON W 1913 W 1924 W WICCHESTER A.C. 1907 1938 W 1935 W 1937 W 1938 L 1939 W 1940 W 1944 W 1944 W 1946 W 1944 W </th><th>21-26 28-8 14-14 22-7 35-16 6-7 35-16 14-10 20-16 (0-1-0) 7-24 (1-00) 4-13 63-28 14-3 31-32 (0T) 26-35 (2-0-0) 33-0 87-0 (1-0-0) (1-0-0) (1-0-0) (1-0-0) (1-0-0) (1-0-0) 20-19 20-19 20-19 20-19 20-19 20-19 20-19 20-19 20-19 20-19 20-19 20-19 20-19 20-10 20-19 20-10</th></tr> <tr><th>1964 L 1965 W 1966 T 1967 W 1968 W 1969 L 1974 L 1977 W 1977 W 1979 L 1983 L Western Kentucky 2008 2008 W 2011 W 2012 L 1913 W 1914 W Wilknington 1913 1913 W 1924 W 1938 W 1938 L 1938 L 1938 L 1938 W 1940 W 1944 W 1944 W 1945 W</th><th>21-26 28-8 14-14 22-7 35-16 6-7 35-16 14-10 20-16 14-13 6-10 20-16 (1-0-0) 41-3 63-28 14-3 31-32 (0T) 26-35 (2-0-0) 33-0 87-0 (1-0-0) (1-0-0) (1-0-0) (1-0-0) (1-0-0) 20-19 (1-0-0) 20-19 (1-0-0) 20-19 20-10 (1-0-0) 20-10 20-7 2</th></tr> <tr><th>1964L 1965W 1965W 1966W 1967W 1969L 1974L 1977W 1977W 1977W 1978L 1977W 1974L 1977W 1977W 1924L W.VA. WESLEYAN L 1924L L Westren Kentucky 2008W 2010W 2011W 2011W 2012L 2012L L 2013W 1913W 1914W W WINCHESTER A.C. 1907W 1984W W 1935W 1933W 1936W 1934W 1941W 1944W 1944W 1944W 1944W 1944W 1945W 1946W 1946W 1946W 1946W 1946W 1946W 1946W 1946W 1946W <th>21-26 28-8 14-14 22-7 35-16 6-7 35-16 14-10 20-16 (0-1-0) 7-24 (1-0-0) (1-0-1) 26-35 (2-0-0) 33-0 87-0 (1-0-0) (1-0-0) (1-0-0) (1-0-0) (1-0-0) (1-0-0) 20-19 (1-0-0) 20-19 (1-0-0) 20-19 20-16 20-10</th></th></tr> <tr><th>1964. L 1965. W 1966. T 1967. W 1968. L 1967. W 1968. L 1974. L 1977. W 1977. W 1979. L 1983. L W.VA. WESLEYAN L 1924. L WESTERN KENTUCKY W 2010. W 2011. W 2013. L 1907. W WILMINGTON 1913. 1907. W WISCONSIN 1904. 1933. W 1933. W 1933. W 1934. W 1935. W 1934. W 1935. W 1934. W 1935. W 1936. W 1942. W</th><th>21-26 28-8 14-14 22-7 35-16 6-7 35-16 14-10 20-16 14-10 20-16 14-3 63-28 14-3 63-28 14-3 63-28 14-3 31-32 (OT) 26-35 (1-0-0) (1-0-0) 20-19 (1-0-0) 20-19 (1-0-0) 20-10 21-7</th></tr> <tr><th>1964 L 1965 W 1966 T 1967 W 1968 W 1969 L 1974 L 1977 W 1977 W 1977 W 1979 L 1983 L W.VA. WESLEYAN L 1924 L 2008 W 2010 W 2011 W 2013 L WILMINGTON W 1913 W 1914 W WINCHESTER A.C. 1907 1903 W 1938 W 1937 W 1938 W 1937 W 1938 W 1934 W 1935 W 1946 W 1946 W 1946 W 1946</th><th>21-26 28-8 14-14 22-7 35-16 6-7 35-16 14-10 20-16 14-10 20-16 (0-1-0) 41-3 63-28 14-3 31-32 (0T) 26-35 (2-0-0) 33-0 87-0 (1-0-0) 20-19 20-0 20-19 20-0 20-19 20-0 20-</th></tr> <tr><th>1964 L 1965 W 1966. T 1967. W 1968. L 1967. W 1969. L 1974. L 1977. W 1977. W 1979. L 1983. L Western Kentucky W 2008. W 2010. W 2011. W 2013. L Wilmington 1913. 1913. W 1924. W Wisconsin 1907. 1935. W 1935. W 1933. L 1933. L 1933. L 1933. W 1940. W 1941. W 1942. W 1944. W 1945. W 1944. W <</th><th>21-26 28-8 14-14 22-7 35-16 6-7 35-16 14-10 20-16 14-10 20-16 14-10 20-16 14-13 63-28 14-3 31-32 (0T) 26-35 (1-0-0) (1-0-0) (1-0-0) (1-0-0) (1-0-0) (1-0-0) 20-19 21-0 20-19 (1-0-0) 20-19 21-0</th></tr> <tr><th>1964 L 1965 W 1966 T 1967 W 1968 W 1969 L 1974 L 1977 W 1977 W 1977 W 1979 L 1983 L W.VA. WESLEYAN L 1924 L 2008 W 2010 W 2011 W 2013 L WILMINGTON W 1913 W 1914 W WINCHESTER A.C. 1907 1903 W 1938 W 1937 W 1938 W 1937 W 1938 W 1934 W 1935 W 1946 W 1946 W 1946 W 1946</th><td>21-26 28-8 14-14 22-7 35-16 6-7 35-16 14-10 20-16 14-10 20-16 (0-1-0) 41-3 63-28 14-3 31-32 (0T) 26-35 (2-0-0) 33-0 87-0 (1-0-0) 20-19 20-0 20-19 20-0 20-19 20-0 20-</td></tr> <tr><th>1964 L 1965 W 1966. T 1967. W 1968. L 1967. W 1969. L 1974. L 1977. W 1977. W 1979. L 1983. L Western Kentucky W 2008. W 2010. W 2011. W 2013. L Wilmington 1913. 1913. W 1924. W Wisconsin 1907. 1935. W 1935. W 1933. L 1933. L 1933. L 1933. W 1940. W 1941. W 1942. W 1944. W 1945. W 1944. W <</th><td>21-26 28-8 14-14 22-7 35-16 6-7 35-16 14-10 20-16 14-10 20-16 14-10 20-16 14-13 63-28 14-3 31-32 (0T) 26-35 (1-0-0) (1-0-0) (1-0-0) (1-0-0) (1-0-0) (1-0-0) 20-19 21-0 20-19 (1-0-0) 20-19 21-0</td></tr> | 21-26 28-8 14-14 22-7 35-16 6-7 35-16 14-10 20-16 14-10 20-16 14-10 20-16 (1-0-0) (1-0-0 | 1964 L 1965 W 1966 T 1967 W 1968 W 1969 L 1974 L 1977 W 1977 W 1977 W 1979 L 1983 L W.VA. WESLEYAN L 1924 L Western Kentucky Z008 2008 W 2011 W 2012 L 2013 L WILMINGTON W 1913 W 1924 W WICCHESTER A.C. 1907 1938 W 1935 W 1937 W 1938 L 1939 W 1940 W 1944 W 1944 W 1946 W 1944 W | 21-26 28-8 14-14 22-7 35-16 6-7 35-16 14-10 20-16 (0-1-0) 7-24 (1-00) 4-13 63-28 14-3 31-32 (0T) 26-35 (2-0-0) 33-0 87-0 (1-0-0) (1-0-0) (1-0-0) (1-0-0) (1-0-0) (1-0-0) 20-19 20-19 20-19 20-19 20-19 20-19 20-19 20-19 20-19 20-19 20-19 20-19 20-19 20-10 20-19 20-10 | 1964 L 1965 W 1966 T 1967 W 1968 W 1969 L 1974 L 1977 W 1977 W 1979 L 1983 L Western Kentucky 2008 2008 W 2011 W 2012 L 1913 W 1914 W Wilknington 1913 1913 W 1924 W 1938 W 1938 L 1938 L 1938 L 1938 W 1940 W 1944 W 1944 W 1945 W | 21-26 28-8 14-14 22-7 35-16 6-7 35-16 14-10 20-16 14-13 6-10 20-16 (1-0-0) 41-3 63-28 14-3 31-32 (0T) 26-35 (2-0-0) 33-0 87-0 (1-0-0) (1-0-0) (1-0-0) (1-0-0) (1-0-0) 20-19 (1-0-0) 20-19 (1-0-0) 20-19 20-10 (1-0-0) 20-10 20-7 2 | 1964L 1965W 1965W 1966W 1967W 1969L 1974L 1977W 1977W 1977W 1978L 1977W 1974L 1977W 1977W 1924L W.VA. WESLEYAN L 1924L L Westren Kentucky 2008W 2010W 2011W 2011W 2012L 2012L L 2013W 1913W 1914W W WINCHESTER A.C. 1907W 1984W W 1935W 1933W 1936W 1934W 1941W 1944W 1944W 1944W 1944W 1944W 1945W 1946W 1946W 1946W 1946W 1946W 1946W 1946W 1946W 1946W <th>21-26 28-8 14-14 22-7 35-16 6-7 35-16 14-10 20-16 (0-1-0) 7-24 (1-0-0) (1-0-1) 26-35 (2-0-0) 33-0 87-0 (1-0-0) (1-0-0) (1-0-0) (1-0-0) (1-0-0) (1-0-0) 20-19 (1-0-0) 20-19 (1-0-0) 20-19 20-16 20-10</th> | 21-26 28-8 14-14 22-7 35-16 6-7 35-16 14-10 20-16 (0-1-0) 7-24 (1-0-0) (1-0-1) 26-35 (2-0-0) 33-0 87-0 (1-0-0) (1-0-0) (1-0-0) (1-0-0) (1-0-0) (1-0-0) 20-19 (1-0-0) 20-19 (1-0-0) 20-19 20-16 20-10 | 1964. L 1965. W 1966. T 1967. W 1968. L 1967. W 1968. L 1974. L 1977. W 1977. W 1979. L 1983. L W.VA. WESLEYAN L 1924. L WESTERN KENTUCKY W 2010. W 2011. W 2013. L 1907. W WILMINGTON 1913. 1907. W WISCONSIN 1904. 1933. W 1933. W 1933. W 1934. W 1935. W 1934. W 1935. W 1934. W 1935. W 1936. W 1942. W | 21-26 28-8 14-14 22-7 35-16 6-7 35-16 14-10 20-16 14-10 20-16 14-3 63-28 14-3 63-28 14-3 63-28 14-3 31-32 (OT) 26-35 (1-0-0) (1-0-0) 20-19 (1-0-0) 20-19 (1-0-0) 20-10 21-7 | 1964 L 1965 W 1966 T 1967 W 1968 W 1969 L 1974 L 1977 W 1977 W 1977 W 1979 L 1983 L W.VA. WESLEYAN L 1924 L 2008 W 2010 W 2011 W 2013 L WILMINGTON W 1913 W 1914 W WINCHESTER A.C. 1907 1903 W 1938 W 1937 W 1938 W 1937 W 1938 W 1934 W 1935 W 1946 W 1946 W 1946 W 1946 | 21-26 28-8 14-14 22-7 35-16 6-7 35-16 14-10 20-16 14-10 20-16 (0-1-0) 41-3 63-28 14-3 31-32 (0T) 26-35 (2-0-0) 33-0 87-0 (1-0-0) 20-19 20-0 20-19 20-0 20-19 20-0 20- | 1964 L 1965 W 1966. T 1967. W 1968. L 1967. W 1969. L 1974. L 1977. W 1977. W 1979. L 1983. L Western Kentucky W 2008. W 2010. W 2011. W 2013. L Wilmington 1913. 1913. W 1924. W Wisconsin 1907. 1935. W 1935. W 1933. L 1933. L 1933. L 1933. W 1940. W 1941. W 1942. W 1944. W 1945. W 1944. W < | 21-26 28-8 14-14 22-7 35-16 6-7 35-16 14-10 20-16 14-10 20-16 14-10 20-16 14-13 63-28 14-3 31-32 (0T) 26-35 (1-0-0) (1-0-0) (1-0-0) (1-0-0) (1-0-0) (1-0-0) 20-19 21-0 20-19 (1-0-0) 20-19 21-0 | 1964 L 1965 W 1966 T 1967 W 1968 W 1969 L 1974 L 1977 W 1977 W 1977 W 1979 L 1983 L W.VA. WESLEYAN L 1924 L 2008 W 2010 W 2011 W 2013 L WILMINGTON W 1913 W 1914 W WINCHESTER A.C. 1907 1903 W 1938 W 1937 W 1938 W 1937 W 1938 W 1934 W 1935 W 1946 W 1946 W 1946 W 1946 | 21-26 28-8 14-14 22-7 35-16 6-7 35-16 14-10 20-16 14-10 20-16 (0-1-0) 41-3 63-28 14-3 31-32 (0T) 26-35 (2-0-0) 33-0 87-0 (1-0-0) 20-19 20-0 20-19 20-0 20-19 20-0 20- | 1964 L 1965 W 1966. T 1967. W 1968. L 1967. W 1969. L 1974. L 1977. W 1977. W 1979. L 1983. L Western Kentucky W 2008. W 2010. W 2011. W 2013. L Wilmington 1913. 1913. W 1924. W Wisconsin 1907. 1935. W 1935. W 1933. L 1933. L 1933. L 1933. W 1940. W 1941. W 1942. W 1944. W 1945. W 1944. W < | 21-26 28-8 14-14 22-7 35-16 6-7 35-16 14-10 20-16 14-10 20-16 14-10 20-16 14-13 63-28 14-3 31-32 (0T) 26-35 (1-0-0) (1-0-0) (1-0-0) (1-0-0) (1-0-0) (1-0-0) 20-19 21-0 20-19 (1-0-0) 20-19 21-0 |
| 21-26 28-8 14-14 22-7 35-16 6-7 35-16 14-10 20-16 14-10 20-16 14-10 20-16 (1-0-0) (1-0-0 | | | | | | | | | | | | | | | | | |
| 1964 L 1965 W 1966 T 1967 W 1968 W 1969 L 1974 L 1977 W 1977 W 1977 W 1979 L 1983 L W.VA. WESLEYAN L 1924 L Western Kentucky Z008 2008 W 2011 W 2012 L 2013 L WILMINGTON W 1913 W 1924 W WICCHESTER A.C. 1907 1938 W 1935 W 1937 W 1938 L 1939 W 1940 W 1944 W 1944 W 1946 W 1944 W | 21-26 28-8 14-14 22-7 35-16 6-7 35-16 14-10 20-16 (0-1-0) 7-24 (1-00) 4-13 63-28 14-3 31-32 (0T) 26-35 (2-0-0) 33-0 87-0 (1-0-0) (1-0-0) (1-0-0) (1-0-0) (1-0-0) (1-0-0) 20-19 20-19 20-19 20-19 20-19 20-19 20-19 20-19 20-19 20-19 20-19 20-19 20-19 20-10 20-19 20-10 | | | | | | | | | | | | | | | | |
| 1964 L 1965 W 1966 T 1967 W 1968 W 1969 L 1974 L 1977 W 1977 W 1979 L 1983 L Western Kentucky 2008 2008 W 2011 W 2012 L 1913 W 1914 W Wilknington 1913 1913 W 1924 W 1938 W 1938 L 1938 L 1938 L 1938 W 1940 W 1944 W 1944 W 1945 W | 21-26 28-8 14-14 22-7 35-16 6-7 35-16 14-10 20-16 14-13 6-10 20-16 (1-0-0) 41-3 63-28 14-3 31-32 (0T) 26-35 (2-0-0) 33-0 87-0 (1-0-0) (1-0-0) (1-0-0) (1-0-0) (1-0-0) 20-19 (1-0-0) 20-19 (1-0-0) 20-19 20-10 (1-0-0) 20-10 20-7 2 | | | | | | | | | | | | | | | | |
| 1964L 1965W 1965W 1966W 1967W 1969L 1974L 1977W 1977W 1977W 1978L 1977W 1974L 1977W 1977W 1924L W.VA. WESLEYAN L 1924L L Westren Kentucky 2008W 2010W 2011W 2011W 2012L 2012L L 2013W 1913W 1914W W WINCHESTER A.C. 1907W 1984W W 1935W 1933W 1936W 1934W 1941W 1944W 1944W 1944W 1944W 1944W 1945W 1946W 1946W 1946W 1946W 1946W 1946W 1946W 1946W 1946W <th>21-26 28-8 14-14 22-7 35-16 6-7 35-16 14-10 20-16 (0-1-0) 7-24 (1-0-0) (1-0-1) 26-35 (2-0-0) 33-0 87-0 (1-0-0) (1-0-0) (1-0-0) (1-0-0) (1-0-0) (1-0-0) 20-19 (1-0-0) 20-19 (1-0-0) 20-19 20-16 20-10</th> | 21-26 28-8 14-14 22-7 35-16 6-7 35-16 14-10 20-16 (0-1-0) 7-24 (1-0-0) (1-0-1) 26-35 (2-0-0) 33-0 87-0 (1-0-0) (1-0-0) (1-0-0) (1-0-0) (1-0-0) (1-0-0) 20-19 (1-0-0) 20-19 (1-0-0) 20-19 20-16 20-10 | | | | | | | | | | | | | | | | |
| 1964. L 1965. W 1966. T 1967. W 1968. L 1967. W 1968. L 1974. L 1977. W 1977. W 1979. L 1983. L W.VA. WESLEYAN L 1924. L WESTERN KENTUCKY W 2010. W 2011. W 2013. L 1907. W WILMINGTON 1913. 1907. W WISCONSIN 1904. 1933. W 1933. W 1933. W 1934. W 1935. W 1934. W 1935. W 1934. W 1935. W 1936. W 1942. W | 21-26 28-8 14-14 22-7 35-16 6-7 35-16 14-10 20-16 14-10 20-16 14-3 63-28 14-3 63-28 14-3 63-28 14-3 31-32 (OT) 26-35 (1-0-0) (1-0-0) 20-19 (1-0-0) 20-19 (1-0-0) 20-10 21-7 | | | | | | | | | | | | | | | | |
| 1964 L 1965 W 1966 T 1967 W 1968 W 1969 L 1974 L 1977 W 1977 W 1977 W 1979 L 1983 L W.VA. WESLEYAN L 1924 L 2008 W 2010 W 2011 W 2013 L WILMINGTON W 1913 W 1914 W WINCHESTER A.C. 1907 1903 W 1938 W 1937 W 1938 W 1937 W 1938 W 1934 W 1935 W 1946 W 1946 W 1946 W 1946 | 21-26 28-8 14-14 22-7 35-16 6-7 35-16 14-10 20-16 14-10 20-16 (0-1-0) 41-3 63-28 14-3 31-32 (0T) 26-35 (2-0-0) 33-0 87-0 (1-0-0) 20-19 20-0 20-19 20-0 20-19 20-0 20- | | | | | | | | | | | | | | | | |
| 1964 L 1965 W 1966. T 1967. W 1968. L 1967. W 1969. L 1974. L 1977. W 1977. W 1979. L 1983. L Western Kentucky W 2008. W 2010. W 2011. W 2013. L Wilmington 1913. 1913. W 1924. W Wisconsin 1907. 1935. W 1935. W 1933. L 1933. L 1933. L 1933. W 1940. W 1941. W 1942. W 1944. W 1945. W 1944. W < | 21-26 28-8 14-14 22-7 35-16 6-7 35-16 14-10 20-16 14-10 20-16 14-10 20-16 14-13 63-28 14-3 31-32 (0T) 26-35 (1-0-0) (1-0-0) (1-0-0) (1-0-0) (1-0-0) (1-0-0) 20-19 21-0 20-19 (1-0-0) 20-19 21-0 | | | | | | | | | | | | | | | | |
| 1964 L 1965 W 1966 T 1967 W 1968 W 1969 L 1974 L 1977 W 1977 W 1977 W 1979 L 1983 L W.VA. WESLEYAN L 1924 L 2008 W 2010 W 2011 W 2013 L WILMINGTON W 1913 W 1914 W WINCHESTER A.C. 1907 1903 W 1938 W 1937 W 1938 W 1937 W 1938 W 1934 W 1935 W 1946 W 1946 W 1946 W 1946 | 21-26 28-8 14-14 22-7 35-16 6-7 35-16 14-10 20-16 14-10 20-16 (0-1-0) 41-3 63-28 14-3 31-32 (0T) 26-35 (2-0-0) 33-0 87-0 (1-0-0) 20-19 20-0 20-19 20-0 20-19 20-0 20- | | | | | | | | | | | | | | | | |
| 1964 L 1965 W 1966. T 1967. W 1968. L 1967. W 1969. L 1974. L 1977. W 1977. W 1979. L 1983. L Western Kentucky W 2008. W 2010. W 2011. W 2013. L Wilmington 1913. 1913. W 1924. W Wisconsin 1907. 1935. W 1935. W 1933. L 1933. L 1933. L 1933. W 1940. W 1941. W 1942. W 1944. W 1945. W 1944. W < | 21-26 28-8 14-14 22-7 35-16 6-7 35-16 14-10 20-16 14-10 20-16 14-10 20-16 14-13 63-28 14-3 31-32 (0T) 26-35 (1-0-0) (1-0-0) (1-0-0) (1-0-0) (1-0-0) (1-0-0) 20-19 21-0 20-19 (1-0-0) 20-19 21-0 | | | | | | | | | | | | | | | | |



FOOTBALL

ALL-TIME SERIES SCORES VS. 2015 OPPONENTS

UL LAFAYETTE

Home, Sept. 5

FIRST MEETING

SOUTH CAROLINA

Away, Sept. 12

USC LEADS THE SERIES, 17-8-1

| | UK | USC | | |
|------|--------|--------|-----------|--------------------|
| Year | Record | Record | Site | Score |
| 1937 | 3-3-0 | 3-3-1 | Lexington | Kentucky, 27-7 |
| 1978 | 0-0-0 | 1-0-0 | Columbia | Tied, 14-14 |
| 1981 | 1-3-0 | 2-3-0 | Lexington | S.Carolina, 28-14 |
| 1992 | 2-1-0 | 0-3-0 | Lexington | Kentucky, 13-9 |
| 1993 | 1-2-0 | 2-1-0 | Columbia | Kentucky, 21-17 |
| 1994 | 1-2-0 | 2-1-0 | Lexington | S. Carolina, 23-9 |
| 1995 | 1-2-0 | 1-2-0 | Columbia | Kentucky, 35-30 |
| 1996 | 1-4 | 2-3 | Lexington | S. Carolina,25-14 |
| 1997 | 2-3 | 2-3 | Columbia | S. Carolina,38-24 |
| 1998 | 3-2 | 1-4 | Lexington | Kentucky, 33-28 |
| 1999 | 3-2 | 0-5 | Columbia | Kentucky, 30-10 |
| 2000 | 2-3 | 4-1 | Lexington | S. Carolina, 20-17 |
| 2001 | 1-3 | 4-0 | Columbia | S. Carolina, 42-6 |
| 2002 | 4-1 | 4-2 | Lexington | S. Carolina, 16-12 |
| 2003 | 2-3 | 3-2 | Columbia | S. Carolina, 27-21 |
| 2004 | 1-3 | 4-2 | Lexington | S. Carolina, 12-7 |
| 2005 | 1-3 | 2-3 | Columbia | S. Carolina, 44-16 |
| 2006 | 3-2 | 3-2 | Lexington | S. Carolina, 24-17 |
| 2007 | 5-0 | 4-1 | Columbia | S. Carolina, 38-23 |
| 2008 | 4-1 | 4-2 | Lexington | S. Carolina, 24-17 |
| 2009 | 2-2 | 4-1 | Columbia | S. Carolina, 28-26 |
| 2010 | 3-3 | 4-1 | Lexington | Kentucky, 31-28 |
| 2011 | 2-3 | 4-1 | Columbia | S. Carolina, 54-3 |
| 2012 | 1-3 | 4-0 | Lexington | S. Carolina, 38-17 |
| 2013 | 1-3 | 3-1 | Columbia | S. Carolina, 35-28 |
| 2014 | 3-1 | 3-2 | Lexington | Kentucky, 45-38 |

Series Information


Current Streak: Kentucky has won one in a row at Lexington: S. Carolina leads 9-5 at Columbia: S. Carolina leads 8-3-1

FLORIDA

Home, Sept. 19

FLORIDA LEADS THE SERIES, 48-17

| | | THE SERIES, 40 T/ | | |
|--------------|----------------|-------------------|----------------------------|----------------------------------|
| | UK | UF | | |
| Year | Record | Record | Site | Score |
| 1917 | 2-5-1 | 2-3-0 | Lexington | Kentucky, 52-0 |
| 1926 | 1-2-0 | 1-3-0 | Jacksonville | e Kentucky, 18-13 |
| 1927 | 1-1-1 | 2-1-0 | Jacksonville | e Florida, 27-6 |
| 1931 | 4-2-2 | 2-5-2 | | e Kentucky, 7-2 |
| 1935 | | 1-4-0 | Lexington | Kentucky, 15-6 |
| 1936 | 4-1-0 | 2-1-0 | Lexington | Kentucky, 7-0 |
| 1937 | 4-5-0 | 3-7-0 | Gainesville | |
| 1948 | 3-3-1 | 4-3-0 | Lexington | Kentucky, 34-15 |
| 1949 | 7-1-0 | 4-2-1 | Tampa | Kentucky, 35-0 |
| 1950 | 7-0-0 | 5-1-0 | Lexington | Kentucky, 40-6 |
| 1951 | 3-3-0 | 4-2-0 | Gainesville | Kentucky, 14-6 |
| 1952 | 5-3-2 | 6-3-0 | Gainesville | Florida, 27-0 |
| 1953 | 0-2-0 | 0-1-1 | Lexington | Kentucky, 26-13 |
| 1954 | 2-2-0 | 2-2-0 | Gainesville | Florida, 21-7 |
| 1955 | 2-2-1 | 3-2-0 | Lexington | Kentucky, 10-7 |
| 1956 | 0-2-0 | 1-0-1 | Gainesville | Kentucky, 17-8 |
| 1957 | 0-2-0 | 1-0-0 | Lexington | Florida, 14-7 |
| 1967 | 2-6-0 | 5-2-0 | Gainesville | Florida, 28-12 |
| 1968 | 3-5-0 | 4-3-1 | Lexington | Florida, 16-14 |
| 1969 | 2-6-0 | 6-1-1 | Gainesville | Florida, 31-6 |
| 1970 | 2-7-0 | 6-3-0 | Tampa | Florida, 24-13 |
| 1971 | 3-6-0 | 2-7-0 | Gainesville Gainesville | Florida, 35-24 |
| 1972 | 3-6-0 5-4-0 | 3-4-0 4-4-0 | | Florida, 40-0 |
| 1973 | | 4-4-0 7-2-0 | Gainesville | Florida, 20-18 |
| 1974 1975 | 5-4-0 2-6-1 | 7-2-0 | Lexington Gainesville | Kentucky, 41-24 Florida, 48-7 |
| 1975 | 6-3-0 | 6-2-0 | | |
| 1976 | 8-3-0 8-1-0 | 6-2-0 4-3-1 | Lexington Gainesville | Kentucky, 28-9 Kentucky, 14-7 |
| 1977 | 4-4-1 | 3-5-0 | Lexington | Florida, 18-16 |
| 1979 | 4-4-1 | 0-7-1 | Gainesville | Kentucky, 31-3 |
| 1979 | 4-5-0 3-6-0 | 6-2-0 | Lexington | Florida, 17-15 |
| 1981 | 2-7-0 | 5-4-0 | Gainesville | Florida, 33-12 |
| 1982 | 0-8-1 | 5-3-0 | Lexington | Florida, 39-13 |
| 1983 | 6-2-1 | 6-2-1 | Gainesville | Florida, 24-7 |
| 1984 | 7-2-0 | 7-1-1 | Lexington | Florida, 25-17 |
| 1985 | 5-4-0 | 7-1-1 | Gainesville | Florida, 15-13 |
| 1986 | 4-4-1 | 5-4-0 | Lexington | Kentucky, 10-3 |
| 1987 | 5-4-0 | 5-4-0 5-4-0 | Gainesville | Florida, 27-14 |
| 1988 | 5-4-0 | 5-4-0 | Lexington | Florida, 24-19 |
| 1989 | 6-3-0 | 6-3-0 | Gainesville | Florida, 38-28 |
| 1990 | 4-5-0 | 8-1-0 | Lexington | Florida, 47-15 |
| | | | | |



In 1986, Bill Ransdell completed 20-of-23 passes in leading Kentucky to a 10-3 win over Florida.

Series Information

Current Streak: Florida has won 28 in a row at Lexington: Florida leads 19-10 at Gainesville: Florida leads 27-4 Neutral Sites: Kentucky leads 3-2

MISSOURI

Home, Sept. 26

MISSOURI LEADS THE SERIES, 3-2

| | | | | - |
|------|--------|--------|-----------|-----------------|
| | UK | UM | | |
| Year | Record | Record | Site | Score |
| 1965 | 0-0-0 | 0-0-0 | Columbia | Kentucky, 7-0 |
| 1968 | 0-0-0 | 0-0-0 | Lexington | Kentucky, 12-6 |
| 2012 | 1-7 | 3-4 | Columbia | Missouri, 33-10 |
| 2013 | 2-6 | 8-1 | Lexington | Missouri, 48-17 |
| 2014 | 5-3 | 6-2 | Columbia | Missouri, 20-10 |

Series Information Current Streak: Missouri has won three in a row at Lexington: tied 1-1 at Columbia: MU leads 2-1

EASTERN KENTUCKY

Home, Oct. 3

KENTUCKY LEADS THE SERIES, 3-0 Site

Score Kentucky, 52-7 Kentucky, 51-10

Kentucky, 37-12

ιк EKU

Year Record Record 1998 1-0 1-0 2007 0-0 0-0 Lexington Lexington

2009 4-4 5-3 Lexington

Series Information

Current Streak: Kentucky has won three in a row at Lexington: UK leads 3-0 at Richmond: no meetings

AUBURN

Home, Oct. 15

AUBURN LEADS THE SERIES, 25-6-1

| | UK | AU | | |
|------|--------|--------|------------|-----------------|
| Year | Record | Record | Site | Score |
| 1934 | 3-2-0 | 1-4-0 | Lexington | Kentucky, 9-0 |
| 1935 | 3-1-0 | 2-1-0 | Montgomery | Auburn, 23-0 |
| 1954 | 1-2-0 | 1-1-0 | Lexington | Kentucky, 21-14 |
| 1955 | 2-1-0 | 2-0-0 | Birmingham | Tied, 14-14 |
| 1956 | 1-2-0 | 1-1-0 | Lexington | Auburn, 13-0 |
| 1957 | 0-3-0 | 2-0-0 | Auburn | Auburn, 6-0 |
| 1958 | 2-1-0 | 2-0-0 | Lexington | Auburn, 8-0 |
| 1959 | 1-2-0 | 1-1-0 | Auburn | Auburn, 33-0 |
| 1960 | 0-2-0 | 0-1-0 | Lexington | Auburn, 10-7 |
| 1961 | 0-2-0 | 1-0-0 | Auburn | Kentucky, 14-12 |
| 1962 | 0-1-1 | 1-0-0 | Lexington | Auburn, 16-6 |
| 1963 | 1-1-0 | 2-0-0 | Auburn | Auburn, 14-13 |

Series Information

Current Streak: Auburn has won one in a row at Lexington: Auburn leads 12-4 at Auburn: Auburn leads 12-2 Neutral Sites: Auburn leads 1-0-1

MISSISSIPPI STATE

Away, Oct. 24

SERIES TIED, 21-21

| | UK | MSU | | |
|--------------|----------------|----------------|-------------------------|------------------------------------|
| Year | Record | Record | Site | Score |
| 1914 | 2-0-0 | 2-0-0 | Lexington | Kentucky, 19-13 |
| 1915 | 2-0-0 | 1-0-1 | Starkville | MSU, 12-0 |
| 1916 | 3-1-1 | 3-3-0 | Lexington | Kentucky, 13-3 |
| 1917 | 2-3-1 | 3-1-0 | Starkville | MSU, 14-0 |
| 1944 | 2-4-0 | 4-0-0 | Memphis | MSU, 26-0 |
| 1950 | 8-0-0 | 3-3-0 | Starkville | Kentucky, 48-21 |
| 1951 | 1-3-0 | 2-1-0 | Lexington | Kentucky, 27-0 |
| 1952 | 1-2-1 | 2-1-0 | Starkville | MSU, 27-14 |
| 1953 | 1-2-1 | 3-0-1 | Lexington | Kentucky, 32-13 |
| 1955 | 2-1-1 | 3-1-0 | Lexington | MSU, 20-14 |
| 1958 | 2-4-0 | 3-2-0 | Lexington | Kentucky, 33-12 |
| 1972 | 1-2-0 | 2-2-0 | Lexington | Kentucky, 17-13 |
| 1973 | 1-2-0 | 2-0-1 | Jackson | Kentucky, 42-14 |
| 1976 | 3-1-0 | 3-1-0 | Jackson | Kentucky, F1-0 |
| 1977 | 3-1-0 | 3-1-0 | Lexington | Kentucky, 23-7 |
| 1984 | 4-0-0 3-1-0 | 3-2-0 4-1-0 | Starkville | Kentucky, 17-13 |
| 1985 | | | Lexington | Kentucky, 33-19 |
| 1990 | 1-4-0 2-2-0 | 2-2-0 3-2-0 | Lexington Starkville | Kentucky, 17-15 |
| 1991 | 2-2-0 | 3-2-0 5-2-0 | | MSU, 31-6 |
| 1992 1993 | 4-3-0 | 5-2-0 2-4-1 | Lexington Starkville | MSU, 37-36 |
| 1993 | 4-3-0 | 2-4-1 5-2-0 | | Kentucky, 26-17 |
| 1994 | 3-4-0 | 5-2-0 2-5-0 | Lexington | MSU, 47-7 |
| 1995 | 2-6 | 2-5-0 3-4 | Starkville | MSU, 42-32 |
| 1990 | 1-0 | 3-4 1-0 | Lexington | Kentucky, 24-21 MSU, 35-27 |
| 1997 | 5-3 | 5-2 | Starkville Lexington | |
| 1990 | 5-3 | 7-0 | Starkville | Kentucky, 37-35 MSU, 23-22 |
| 2000 | 2-5 | 7-0 5-2 | Lexington | MSU, 35-17 |
| 2000 | 1-6 | 1-5 | Starkville | MSU, 17-14 |
| 2001 | 5-3 | 3-4 | Starkville | Kentucky, 45-24 |
| 2002 | 3-5 | 2-5 | Lexington | Kentucky, 43-24 Kentucky, 42-17 |
| 2003 | 3-5 1-6 | 2-5 | Starkville | MSU, 22-7 |
| 2004 | 1-5 | 2-5 | Lexington | Kentucky, 13-7 |
| 2005 | 3-4 | 2-5 | Starkville | Kentucky, 34-31 |
| 2000 | 6-2 | 2-0 4-4 | Lexington | MSU, 31-14 |
| 2007 | 5-3 | 4-4 3-5 | Starkville | Kentucky, 14-13 |
| 2000 | 4-3 | 3-5 | Lexington | MSU, 31-24 |
| 2009 | 4-3 | 6-2 | Starkville | MSU, 24-17 |
| 2010 | 3-4 | 3-4 | Lexington | MSU, 28-16 |
| 2011 | 3-4 1-4 | 3-4 4-0 | Lexington | MSU, 27-14 |
| 2012 | 1-4 | 3-3 | Starkville | MSU, 28-22 |
| 2013 | 5-2 | 5-5 6-0 | Lexington | MSU, 45-31 |
| 2014 | 5-2 | 0-0 | LONINGLOIT | 1000, 40-01 |

Series Information

Current Streak: MSU has won six in a row at Lexington: Kentucky leads 12-9 at Starkville: MSU leads 11-7 at Jackson: Kentucky leads 2-0 (includes forfeit) at Memphis: MSU leads 1-0

TENNESSEE

Home. Oct. 31

TENNESSEE LEADS SERIES, 77-24-9

| Year | UK Record | UT Record | Site | Score |
|------|--------------|--------------|-----------|-----------------|
| 1893 | 1-0-0 | 0-0-0 | Knoxville | Kentucky, 56-0 |
| 1899 | 2-0-1 | 1-2-0 | Knoxville | Tennessee, 12-0 |
| 1901 | 1-5-1 | 2-3-1 | Knoxville | Tennessee, 5-0 |
| 1906 | 2-2-0 | 1-2-0 | Lexington | Kentucky, 21-0 |



FOOTBALL

1984 6-2-0 1985 5-3-0 1986 3-4-1 1987 5-3-0

1988 4-4-0 1989 5-3-0

5-3-0

2-5-1 1-7-0

2-6-0

3-4-0 1-7-0

Lexington

Nashville

Lexington

Nashville

Lexington

Kentucky, 27-18


Vanderbilt, 31-24

Kentucky, 34-22

Vanderbilt, 38-29

Kentucky, 14-13 Kentucky, 15-11

| 1907 4-1-0 | 5-1-0 | Knoxville | Tied, 0-0 |
|---------------------------|----------------|------------------------|--------------------------------------|
| 1908 1-0-0 | 2-0-0 | Knoxville | Tennessee, 7-0 |
| 1909 3-0-0 1910 6-0-0 | 0-1-1 2-4-0 | Lexington Knoxville | Kentucky, 17-0 |
| 1911 6-3-0 | 3-3-2 | Lexington | Kentucky, 10-0 Kentucky, 12-0 |
| 1912 5-2-0 | 4-2-0 | Knoxville | Kentucky, 13-6 |
| 1913 6-1-0 | 5-3-0 | Lexington | Tennessee, 13-7 Tennessee, 23-6 |
| 1914 5-2-0 1915 5-1-1 | 8-0-0 4-3-0 | Knoxville Lexington | Kentucky, 6-0 |
| 1916 4-1-1 | 8-0-0 | Knoxville | Tied, 0-0 |
| 1919 2-4-1 | 3-2-3 | Lexington | Kentucky, 13-0 |
| 1920 3-3-1 | 6-2-0 | Knoxville | Tennessee, 14-7 |
| 1921 4-3-0 | 6-2-0 | Lexington | Tied, 0-0 |
| 1922 6-2-0 1923 4-2-2 | 7-2-0 4-4-1 | Knoxville Lexington | Tennessee, 14-7 Tennessee, 18-0 |
| 1923 4-2-2 | 3-4-0 | Knoxville | Kentucky, 27-6 |
| 1925 5-3-0 | 5-1-1 | Lexington | Kentucky, 23-20 |
| 1926 2-5-1 | 7-1-0 | Knoxville | Tennessee, 6-0 |
| 1927 3-5-1 | 7-0-1 | Lexington | Tennessee, 20-0 |
| 1928 4-3-0 1929 6-1-0 | 8-0-0 8-0-0 | Knoxville Lexington | Tied, 0-0 Tied, 6-6 |
| 1930 5-2-0 | 7-1-0 | Knoxville | Tennessee, 8-0 |
| 1931 4-2-1 | 8-0-0 | Lexington | Tied, 6-6 |
| 1932 4-4-0 | 7-0-1 | Knoxville | Tennessee, 26-0 |
| 1933 5-4-0 1934 5-4-0 | 6-2-0 6-2-0 | Lexington Knoxville | Tennessee, 27-0 Tennessee, 19-0 |
| 1935 4-4-0 | 4-4-0 | Lexington | Kentucky, 27-0 |
| 1936 6-3-0 | 5-2-1 | Knoxville | Tennessee, 7-6 |
| 1937 4-4-0 | 4-3-1 | Lexington | Tennessee, 13-0 |
| 1938 2-6-0 | 8-0-0 | Knoxville | Tennessee, 46-0 |
| 1939 6-1-1 1940 5-2-2 | 8-0-0 8-0-0 | Lexington Knoxville | Tennessee, 19-0 Tennessee, 33-0 |
| 1941 5-3-0 | 6-2-0 | Lexington | Tennessee, 20-7 |
| 1942 3-5-1 | 6-1-1 | Knoxville | Tennessee, 26-0 |
| 1944 1-0-0 | 0-0-0 | Knoxville | Tennessee, 26-13 |
| 1944 3-5-0 | 6-0-1 | Lexington | Tennessee, 21-7 |
| 1945 2-7-0 1946 7-2-0 | 6-1-0 7-1-0 | Lexington Knoxville | Tennessee, 14-0 Tennessee, 7-0 |
| 1947 8-2-0 | 3-5-0 | Lexington | Tennessee, 13-6 |
| 1948 4-3-1 | 4-3-1 | Knoxville | Tied, 0-0 |
| 1949 8-1-0 | 5-2-1 | Lexington | Tennessee, 6-0 |
| 1950 10-0-0 1951 7-3-0 | 8-1-0 8-0-0 | Knoxville | Tennessee, 7-0 |
| 1951 7-3-0 | 7-1-0 | Lexington Knoxville | Tennessee, 28-0 Tied, 14-14 |
| 1953 6-2-1 | 5-2-1 | Lexington | Kentucky, 27-21 |
| 1954 6-3-0 | 4-4-0 | Knoxville | Kentucky, 14-13 |
| 1955 5-3-1 | 5-2-1 | Lexington | Kentucky, 23-0 |
| 1956 6-3-0 1957 2-7-0 | 8-0-0 6-2-0 | Knoxville Lexington | Tennessee, 20-7 Kentucky, 20-6 |
| 1958 4-4-1 | 3-5-0 | Knoxville | Kentucky, 6-2 |
| 1959 3-6-0 | 5-2-1 | Lexington | Kentucky, 20-0 |
| 1960 5-4-0 | 5-2-1 | Knoxville | Tied, 10-10 |
| 1961 5-4-0 1962 2-5-2 | 4-4-0 3-5-0 | Lexington Knoxville | Tennessee, 26-16 Kentucky, 12-10 |
| 1963 3-5-1 | 3-5-0 | Lexington | Tennessee, 19-0 |
| 1964 4-5-0 | 4-3-1 | Knoxville | Kentucky, 12-7 |
| 1965 6-3-0 | 4-1-2 | Lexington | Tennessee, 19-3 |
| 1966 3-5-1 | 5-3-0 | Knoxville | Tennessee, 28-19 |
| 1967 2-7-0 1968 3-6-0 | 7-1-0 6-1-1 | Lexington Knoxville | Tennessee, 17-7 Tennessee, 24-7 |
| 1969 2-7-0 | 7-1-0 | Lexington | Tennessee, 31-26 |
| 1970 2-8-0 | 7-1-0 | Knoxville | Tennessee, 45-0 |
| 1971 3-7-0 | 6-2-0 | Lexington | Tennessee, 21-7 |
| 1972 3-7-0 1973 5-5-0 | 7-2-0 6-3-0 | Knoxville Lexington | Tennessee, 17-7 |
| 1974 6-4-0 | 5-3-1 | Knoxville | Tennessee, 16-14 Tennessee, 24-7 |
| 1975 2-7-1 | 5-4-0 | Lexington | Tennessee, 17-13 |
| 1976 7-3-0 | 5-4-0 | Knoxville | Kentucky, 7-0 |
| 1977 9-1-0 1978 4-5-1 | 3-6-0 3-5-1 | Lexington Knoxville | Kentucky, 21-17 Tennessee, 29-14 |
| 1979 5-5-0 | 5-4-0 | Lexington | Tennessee, 20-17 |
| 1980 3-7-0 | 3-6-0 | Knoxville | Tennessee, 45-14 |
| 1981 2-8-0 | 6-3-0 | Lexington | Kentucky, 21-10 |
| 1982 0-9-1 1983 6-3-1 | 5-3-1 6-3-0 | Knoxville Lexington | Tennessee, 28-7 Tennessee, 10-0 |
| 1984 7-3-0 | 6-2-1 | Knoxville | Kentucky, 17-12 |
| 1985 5-5-0 | 6-1-2 | Lexington | Tennessee, 42-0 |
| 1986 5-4-1 | 4-5-0 | Knoxville | Tennessee, 28-9 |
| 1987 5-5-0 1988 5-5-0 | 7-2-1 3-6-0 | Lexington Knoxville | Tennessee, 24-22 |
| 1988 5-5-0 1989 6-4-0 | 3-0-0 8-1-0 | Lexington | Tennessee, 28-24 Tennessee, 31-10 |
| 1990 4-6-0 | 6-2-2 | Knoxville | Tennessee, 42-28 |
| 1991 3-7-0 | 7-2-0 | Lexington | Tennessee, 16-7 |
| 1992 4-6-0 1993 6-4-0 | 6-3-0 6-2-1 | Knoxville Lexington | Tennessee, 34-13 |
| 1993 0-4-0 | 5-4-0 | Knoxville | Tennessee, 48-0 Tennessee, 52-0 |
| 1995 4-6-0 | 8-1-0 | Lexington | Tennessee, 34-31 |
| 1996 4-6 | 7-2 | Knoxville | Tennessee, 56-10 |
| 1997 5-5 1998 7-3 | 8-1 10-0 | Lexington | Tennessee, 59-31 |
| 1998 7-3 1999 6-4 | 7-2 | Knoxville Lexington | Tennessee, 59-21 Tennessee, 56-21 |
| 2000 2-8 | 5-3 | Knoxville | Tennessee, 59-20 |
| 2001 2-7 | 7-1 | Lexington | Tennessee, 38-35 |
| 2002 7-4 | 7-4 | Knoxville | Tennessee, 24-0 |
| 2003 4-7 2004 2-8 | 9-2 8-2 | Lexington Knoxville | Tennessee, 20-7 Tennessee, 37-31 |
| 2005 3-7 | 4-6 | Lexington | Tennessee, 27-8 |
| 2006 7-4 | 8-3 | Knoxville | Tennessee, 17-12 |
| 2007 7-4 | 8-3 | Lexington | UT, 52-50 (4 OT) |
| 2008 6-5 2009 7-4 | 4-7 6-5 | Knoxville Lexington | Tennessee, 28-10 UT, 30-24 (1 OT) |
| 2010 6-5 | 5-6 | Knoxville | Tennessee, 24-14 |
| 2011 4-7 | 5-6 | Lexington | Kentucky, 10-7 |
| 2012 2-9 | 4-7 | Knoxville | Tennessee, 37-17 |
| | | | |



Greg Woods heads for the end zone for the only touchdown in Kentucky's 7-0 win over Tennessee in 1976.

| | es infor | | T(TOAVING | 1011103300, 30-10 |
|--------------|----------|------------|-----------|--------------------------------------|
| 2013 2014 | | 4-7 4-5 | | Tennessee, 27-14 Tennessee, 50-16 |

Current Streak: Tennessee has won three in a row at Lexington: Tennessee leads 36-14-3 at Knoxville: Tennessee leads 41-10-6

GEORGIA

Away, Nov. 7

UG LEADS THE SERIES, 54-12-2

| | UK | ί ι | JG | |
|------|---|--|---|---|
| 'ear | Record | Record | Site | Score |
| 939 | 3-0-0 | 1-2-0 | Louisville | Kentucky, 13-6 |
| 940 | 4-0-1 | 2-2-0 | Athens | Tied, 7-7 |
| 942 | 0-0-0 | 0-0-0 | Louisville | Georgia, 7-6 |
| 944 | 1-2-0 | 1-1-0 | Athens | Georgia, 13-12 |
| 945 | 1-2-0 | 3-0-0 | Lexington | Georgia, 48-6 |
| 946 | 3-0-0 | 2-0-0 | Athens | Georgia, 28-13 |
| 947 | 2-1-0 | 2-1-0 | Lexington | Kentucky, 26-0 |
| 948 | 1-1-0 | 1-1-0 | Athens | Georgia, 35-12 |
| 949 | 3-0-0 | 2-1-0 | Lexington | Kentucky, 25-0 |
| 956 | 2-3-0 | 2-2-1 | Athens | Kentucky, 14-7 |
| 957 | 0-5-0 | 1-4-0 | Lexington | Georgia, 33-14 |
| 958 | 2-3-0 | 1-3-0 | Athens | Georgia, 28-0 |
| 959 | 1-4-0 | 4-1-0 | Lexington | Georgia, 14-7 |
| 960 | 2-3-0 | 3-2-0 | Lexington | Georgia, 17-13 |
| 961 | 2-3-0 | 2-3-0 | Athens | Georgia, 16-15 |
| 962 | 1-3-1 | 2-2-1 | Athens | Tied, 7-7 |
| 963 | 2-3-0 | 3-1-1 | Lexington | Georgia, 17-14 |
| 964 | 3-2-0 | 2-2-1 | Athens | Georgia, 21-7 |
| 965 | 3-2-0 | 4-1-0 | Lexington | Kentucky, 28-10 |
| 966 | 2-3-0 | 4-1-0 | Athens | Georgia, 27-15 |
| 967 | 0-5-0 | 4-1-0 | Lexington | Georgia, 31-7 |
| 968 | 2-3-0 | 4-0-1 | Lexington | Georgia, 35-14 |
| 969 | 2-3-0 | 4-1-0 | Athens | Georgia, 30-0 |
| 970 | 1-5-0 | 2-3-0 | Lexington | Georgia, 19-3 |
| 971 | 1-5-0 | 6-0-0 | Athens | Georgia, 34-0 |
| 972 | 2-4-0 | 4-2-0 | Lexington | Georgia, 13-7 |
| 973 | 2-4-0 | 3-2-1 | Athens | Kentucky, 12-7 |
| 974 | 3-3-0 | 4-2-0 | Lexington | Georgia, 24-20 |
| 975 | 1-4-1 | 4-2-0 | Athens | Georgia, 21-13 |
| 976 | 5-1-0 | 5-1-0 | Lexington | Georgia, 31-7 |
| 977 | | 4-2-0 | Athens | Kentucky, 33-0 |
| 978 | 2-3-1 | 5-1-0 | Lexington | Georgia, 17-16 |
| 979 | 2-4-0 | 3-3-0 | Athens | Georgia, 20-6 |
| 980 | 2-4-0 | 6-0-0 | Lexington | Georgia, 27-0 |
| | | 5-1-0 | Athens | Georgia, 21-0 |
| 982 | | 6-0-0 | Lexington | Georgia, 27-14 |
| 983 | 5-1-0 | 5-0-1 | Athens | Georgia, 47-21 |
| | | | | |
| | 939 940 942 944 945 946 947 948 945 957 958 959 960 957 958 966 966 966 966 966 966 967 977 977 977 | ear Record 333 30-0 333 30-0 340 4-0-1 940 4-0-1 942 0-0.0 944 1-2.0 945 1-2.0 944 1-2.0 945 1-1.0 948 1-1.0 949 3-0.0 956 2-3.0 957 0-5.0 958 2-3.0 950 1-4.0 960 2-3.0 951 2-3.0 955 3-2.0 956 3-2.0 956 3-2.0 956 3-2.0 956 3-2.0 956 3-2.0 957 1-4.1 958 2-3.0 971 1-5.0 973 2-4.0 973 2-4.0 974 3-3.0 975 1-4.1 976 5-1.0 977 | ear Record Record 339 3-0-0 1-2-0 349 4-0-1 2-2-0 940 4-0-1 2-2-0 942 1-2-0 1-1-0 944 1-2-0 3-0-0 944 1-2-0 3-0-0 947 2-1-0 2-1-0 947 2-1-0 2-1-0 948 1-1-0 948 948 1-1-0 956 957 0-5-0 1-4-0 958 2-3-0 2-2-1 957 0-5-0 1-4-0 958 2-3-0 3-2-0 951 1-4-0 4-1-0 962 1-3-1 2-2-1 963 2-3-0 3-1-1 964 3-2-0 4-1-0 965 3-2-0 4-1-0 966 2-3-0 4-1-0 967 0-5-0 4-0-1 968 2-3-0 4-1-0 967 0-5-0 3-2 | ear Record Record Site 339 30-0 1-2-0 Louisville 349 0-0 1-2-0 Louisville 944 0-0 0-0-0 Louisville 942 0-0.0 0-0-0 Louisville 944 1-20 1-10 Athens 945 1-2.0 2-00 Athens 945 1-2.0 2-00 Athens 947 2-1.0 2-1.0 Lexington 948 1-1.0 Athens 949 950 0-2-10 Lexington 956 950 1-30 2-14 Athens 957 0-50 1-4-0 Lexington 950 2-30 3-20 Lexington 961 2-30 2-2-1 Athens 963 2-30 3-1-1 Lexington 962 3-30 3-1-1 Lexington 962 3-30 3-1-1 Lexington 963 2-30 </td |

Series Information

Year 1896

1897 1901

1906 1907 1911

1916

1917 1918 1919

1920 1921

1922 1927 1928

1937 1938 1939

1940 1941

1942

1953 1954

1955 1956 1957

1958

1959

1960

1961

1962 1963

1964 1965

1966 1967

1982

1983

Current Streak: Georgia has won five in a row at Lexington: Georgia leads 26-7-0 at Athens: Georgia leads 27-4-2 at Louisville: Tied 1-1-0

VANDERBILT

Away, Nov. 14

UK LEADS THE SERIES, 42-41-4

| | ик | VU | | |
|----|----------------|----------------|------------------------|---------------------------------------|
| | Record | Record | Site | Score |
| ; | 0-1-0 | 0-0-0 | Nashville | Vanderbilt, 6-0 |
| , | 2-1-0 | 3-0-0 | Nashville | Vanderbilt, 50-0 |
| | 0-0-0 | 0-0-0 | Nashville | Vanderbilt, 22-0 |
| ; | 0-0-0 | 0-0-0 | Nashville | Vanderbilt, 28-0 |
| | 2-0-0 | 0-0-0 | Nashville | Vanderbilt, 40-0 |
| | 5-1-0 | 5-1-0 | Nashville | Vanderbilt, 18-0 |
| 5 | 2-0-0 | 2-0-0 | Lexington | Vanderbilt, 45-0 |
| | 2-0-1 | 1-1-0 | Lexington | Vanderbilt, 5-0 |
| | 1-0-0 | 0-2-0 | Nashville | Vanderbilt, 33-0 |
| | 2-2-0 | 2-1-1 | Lexington | Tied, 0-0 |
| | 2-1-1 2-0-0 | 2-2-0 2-0-0 | Nashville Lexington | Vanderbilt, 20-0 Vanderbilt, 21-14 |
| , | 5-1-0 | 2-0-0 5-0-1 | Nashville | Vanderbilt, 9-0 |
| , | 1-3-1 | 4-1-0 | Nashville | Vanderbilt, 34-6 |
| ; | 3-1-0 | 5-0-0 | Nashville | Vanderbilt, 14-7 |
| , | 0-0-0 | 0-0-0 | Nashville | Vanderbilt, 12-0 |
| ; | 2-0-0 | 2-0-0 | Lexington | Vanderbilt, 12-0 Vanderbilt, 14-7 |
|) | 1-0-0 | 1-0-1 | Nashville | Kentucky, 21-13 |
|) | 3-0-0 | 1-1-0 | Nashville | Tied, 7-7 |
| | 2-0-0 | 2-0-0 | Lexington | Vanderbilt, 39-15 |
| | 2-1-0 | 2-0-0 | Lexington | Vanderbilt, 7-6 |
| | 1-3-0 3-1-0 | 2-1-0 3-0-0 | Nashville | Vanderbilt, 19-6 Kentucky, 10-7 |
| | 3-1-0 | 3-0-0 | Lexington Nashville | Kentucky, 10-7 Kentucky, 14-0 |
| | 1-2-0 | 0-2-1 | Lexington | Vanderbilt, 26-7 |
| | 4-2-1 | 1-5-0 | Nashville | Kentucky, 40-14 |
| ł | 4-3-0 | 0-5-0 | Lexington | Kentucky, 19-7 |
| , | 4-2-1 | 4-2-0 | Nashville | Vanderbilt, 34-0 |
| 6 | 4-3-0 | 5-2-0 | Lexington | Kentucky, 7-6 |
| | 1-6-0 | 3-1-2 | Nashville | Vanderbilt, 12-7 |
| 5 | 3-4-0 | 4-1-2 | Lexington | Tied, 0-0 |
| | 2-5-0 | 2-3-1 | Nashville | Vanderbilt, 11-6 |
| | 3-4-0 3-4-0 | 2-4-0 2-4-0 | Lexington Nashville | Kentucky, 27-0 |
| , | 1-4-2 | 0-7-0 | Lexington | Kentucky, 16-3 Kentucky, 7-0 |
| | 2-5-0 | 0-6-0 | Nashville | Tied, 0-0 |
| ļ. | 3-4-0 | 1-4-1 | Lexinaton | Kentucky, 22-21 |
| , | 5-2-0 | 2-4-1 | Nashville | Kentucky, 34-0 |
| 5 | 2-4-1 | 1-5-0 | Lexington | Kentucky, 14-10 |
| | 1-6-0 | 2-4-0 | Nashville | Kentucky, 12-7 |
| 5 | 3-4-0 | 3-3-1 | Lexington | Vanderbilt, 6-0 |
| | 2-5-0 | 2-5-0 | Nashville | Vanderbilt, 42-6 |
| | 2-6-0 2-6-0 | 2-6-0 3-4-1 | Lexington Nashville | Vanderbilt, 18-17 Kentucky, 14-7 |
| , | 2-6-0 | 3-5-0 | Lexington | Kentucky, 14-13 |
| | 4-4-0 | 4-3-0 | Nashville | Kentucky, 14-13 Kentucky, 27-17 |
| ĺ. | 4-4-0 | 5-2-0 | Lexington | Kentucky, 38-12 |
| ; | 2-5-1 | 4-4-0 | Nashville | Vanderbilt, 13-3 |
| ; | 5-3-0 | 1-6-0 | Lexington | Kentucky, 14-0 Kentucky, 28-6 |
| | 7-1-0 | 1-6-0 | Nashville | |
| 5 | 3-4-1 | 1-7-0 | Lexington | Kentucky, 52-3 |
| | 3-5-0 | 1-7-0 | Nashville | Kentucky, 29-10 |
| | 2-6-0 1-7-0 | 1-7-0 3-5-0 | Lexington Nashville | Kentucky, 31-10 |
| , | 0-7-1 | 3-3-0 4-3-0 | Lexington | Kentucky, 17-10 Vanderbilt, 23-10 |
| | 5-2-1 | 2-6-0 | Nashville | Kentucky, 17-8 |
| | | | | |
| | | | | |

| 1000 | | 170 | Lexington | Kontuoky, 14-10 |
|------|-------|-------|-----------|-------------------|
| 1989 | 5-3-0 | 1-7-0 | Nashville | Kentucky, 15-11 |
| 1990 | 3-5-0 | 1-6-0 | Lexington | Kentucky, 28-21 |
| 1991 | 3-5-0 | 4-5-0 | Nashville | Vanderbilt, 17-7 |
| 1992 | | 2-5-0 | Lexington | Vanderbilt, 20-7 |
| 1993 | 5-3-0 | 2-5-0 | Nashville | Vanderbilt, 12-7 |
| 1994 | 1-7-0 | 4-4-0 | Lexington | Vanderbilt, 24-6 |
| 1995 | 3-5-0 | 0-7-0 | Nashville | Vanderbilt, 14-10 |
| 1996 | 3-6 | 2-7 | Lexington | Kentucky, 25-0 |
| 1997 | 4-5 | 3-6 | Nashville | Kentucky, 21-10 |
| 1998 | 7-3 | 2-7 | Lexington | Kentucky, 55-17 |
| 1999 | 5-4 | 5-4 | Nashville | Kentucky, 19-17 |
| 2000 | 2-7 | 2-7 | Lexington | Vanderbilt, 24-20 |
| 2001 | 1-7 | 2-6 | Nashville | Kentucky, 56-30 |
| 2002 | 6-4 | 2-8 | Lexington | Kentucky, 41-21 |
| 2003 | 4-5 | 1-9 | Nashville | Vanderbilt, 28-17 |
| 2004 | 1-8 | 2-7 | Lexington | Kentucky, 14-13 |
| 2005 | 2-6 | 4-5 | Nashville | Kentucky, 48-43 |
| 2006 | 5-4 | 4-6 | Lexington | Kentucky, 38-26 |
| 2007 | 6-3 | 5-4 | Nashville | Kentucky, 27-20 |
| 2008 | 6-4 | 5-4 | Lexington | Vanderbilt, 31-24 |
| 2009 | 5-4 | 2-8 | Nashville | Kentucky, 24-13 |
| 2010 | 5-5 | 2-7 | Lexington | Kentucky, 38-20 |
| 2011 | 4-5 | 4-5 | Nashville | Vanderbilt, 38-8 |
| 2012 | | 4-4 | Lexington | Vanderbilt, 40-0 |
| 2012 | 2-7 | 5-4 | Nashville | Vanderbilt, 22-6 |
| 2013 | | 1-3 | | |
| 2014 | 2-1 | 1-0 | Lexington | Kentucky, 17-7 |

Series Information

Current Streak: Kentucky has won one in a row at Lexington: Kentucky leads 23-15-2 at Nashville: Vanderbilt leads 26-19-2

CHARLOTTE

Home, Nov. 21

FIRST MEETING

LOUISVILLE

Home, Nov. 28

UK LEADS THE SERIES, 14-13

| Year | UK Record | UofL Record | Site | Score |
|------|--------------|----------------|------------|-------------------|
| 1912 | 3-1-0 | 2-0-0 | Lexington | Kentucky, 41-0 |
| 1913 | 5-1-0 | 5-0-0 | Louisville | Kentucky, 20-0 |
| 1914 | 4-2-0 | 0-3-0 | Lexington | Kentucky, 42-0 |
| 1915 | 3-1-1 | 1-2-1 | Louisville | Kentucky, 15-0 |
| 1922 | 2-0-0 | 0-2-0 | Lexington | Kentucky, 73-0 |
| 1924 | 0-0-0 | 0-0-0 | Lexington | Kentucky, 29-0 |
| 1994 | 0-0-0 | 0-0-0 | Lexington | Kentucky, 20-14 |
| 1995 | 0-0-0 | 0-0-0 | Lexington | Louisville, 13-10 |
| 1996 | | 0-0 | Lexington | Louisville, 38-14 |
| 1997 | | 0-0 | Lexington | Kentucky, 38-24 |
| 1998 | | 0-0 | Louisville | Kentucky, 68-34 |
| 1999 | 0-0 | 0-0 | Lexington | Louisville, 56-28 |
| 2000 | 0-0 | 0-0 | Louisville | Lou, 40-34 (1 OT) |
| 2001 | 0-0 | 1-0 | Lexington | Louisville, 36-10 |
| 2002 | | 0-0 | Louisville | Kentucky, 22-17 |
| 2003 | 0-0 | 0-0 | Lexington | Louisville, 40-24 |
| 2004 | 0-0 | 0-0 | Louisville | Louisville, 28-0 |
| 2005 | 0-0 | 0-0 | Lexington | Louisville, 31-24 |
| 2006 | | 0-0 | Louisville | Louisville, 59-28 |
| 2007 | 2-0 | 2-0 | Lexington | Kentucky, 40-34 |
| 2008 | 0-0 | 0-0 | Louisville | Kentucky, 27-2 |
| 2009 | 1-0 | 1-0 | Lexington | Kentucky, 31-27 |
| 2010 | 0-0 | 0-0 | Louisville | Kentucky, 23-16 |
| 2011 | 2-0 | 1-1 | Lexington | Louisville, 24-17 |
| 2012 | 0-0 | 0-0 | Louisville | Louisville, 32-14 |
| 2013 | 1-1 | 2-0 | Lexington | Louisville, 27-13 |
| 2014 | 5-6 | 8-3 | Louisville | Louisville, 44-40 |
| | | | | |

Series Information

Current Streak: Louisville has won four in a row at Lexington: tied 8-8 at Louisville: Kentucky leads 6-5



FOOTBALL

ALL-TIME LETTERMEN




George Adams UK's 4th all-time leading rusher; selected in first round of 1984 NFI draft.

Abbot, Bob 1967 Abdullah, Muhammad 2002-03-04-05 Abney, Derek 2000-01-02-03 Abraham, Richard 1980-81-82 Abren, Ricky 2004-05-06 Acham. Cheddi 1998-99 Acheson, Kevin 1974 Adair, George 1905-06-07 Adams, Brian 2010-11 Adams, E.J. 2006-07-08 Adams, George 1981-82-83-84 Adams, Greg, Mgr. 1984-85 Adams, Richard 1980 Adams, Vic 1986-87-88 Adams, vic 1900-07-00 Adeyemi, Eric 2008-09 Adkins, Tommy 1951-52-53 Agboke, Adetayo 2001-02 Ahmad, Kamaal 2002, 04 Aitcheson, Michael 2003-04-05-06 Aldridge, Burton 1930-32-33 Alexander, Barry 1983-84-85 Alexander, James 2005-06, 08 Alford, Smith 1893-94-95-96 Ali, Dele 1994-95-96-97 Allen, Bill 1988 Allen, Dougie 1998-99-2000-01 Allen, Ermal 1939-40-41 Allen, Moncell 2007-08-09-10 Allen, Rich 1971-72-73 Allgeier, Todd 1987 Althaus, Carl 1941-42 Alvarez, Jack 1971-72-73 Amerson, Glenn 1982-83 Amshoff, Jay 1988

Anderson, Chad 2002-03-04 Anderson, H.C. 1893 Anderson, Tobin 1996 Anderson, Tom 1967 Andrews, Ken 1929-30-31 Andrighetti, John 1963-64-65 Ansley, Ben 1980 Antonini, Frank 1964-65-66 Archer, Jeff 2005 Arenstein, Leo 1944 Ariza, Dan 1993-94 Arling, Eric 2000 Armstead, Brad 1989-90-91-92 Arnold, Chuck 1966 Arnsparger, Bill 1944 Arulogun, Shamseldeen 1997 Ashcraft, Drew 2000 Asher, A.J. 1897 Asher, G.M. 1895 Asher, Letcher 1932 Askin, Mark 1991-92-93-94 Atkins, Bob 1909 Atkins, Presley 1902,1904-05 Atwell, Travis 2002 Aumiller, Grant 2014 Aumiller, Jordan 2010-11-12-13 Ayers, Clarence 1933-34-35



Babb, Jim 1946-47 Bablitz, August A. 1910-11 Bach, Stanley 1932-33 Badet, Jeff 2013 Baer, Stanley 1905-06 Bailey, Cliff 1997 Bailey, J.Y. (Bill) 1913-14 Bailey, Joe 1938-39-40



All-America offensive lineman Sam Ball went on to play for the NFL's Baltimore Colts and participated in two Super Bowls.

Bailey, John 1952 Bailey, Mychal 2010-11 Bair, Dave 1967-68 Baird, Kerry 1980-81-82-83 Baird, M. 1905 Baird, Charles N. 1892 Baker, Al 1988-89-90 Baker, Dorian 2014 Baldwin, John 1950-51-52 Ball, Sam 1963-64-65 Ball, Shane 1991, 94 Ball, Steven 2009 Bankhead, Terrell 2005-06 Banks, Jeff 1983 Barbee, Dick 1907-08-09 Barclay, Trey 2004 Barga, Ray 1971-72-73 Barnes, Coleman 2000-01-02 Barnett, James 1945 Barnett, Oliver 1986-87-88-89 Barrington, John 1976 Bartlett, Tom 1918 Bartos, Bill 1973-74-75 Bassett, Jed 1999-2000-01-02 Bassitt, Bob 1952 Bastin, A.L. 1918 Bates, Ben 2006 Baugh, Frank 1921 Baugh, Walte 1917-18 Baughman, Bob 1929-30 Bayless, T. Gardner 1924 Beach, Arliss 2002-03-04-05 Beadles, Terry 1965-66-67 Beal, Dick 1944 Beard, Dick 1968-69 Beard, T.W. 1904 Beatty, Jerry 1954 Becherer, Tom 1963-64-65 Beck, Norman 1942 Beehn, Zane 1990-91-92-93 Beeler, Bob 1940-41 Beets, Jess 2007-08 Begley, Taylor 2002-03-04-05 Beirne, Mike 1967 Beirne, Mike 1998-99-2000-01 Bell, Jerry 1988-89-90-91 Bell, Quincy 1995 Belt, Sylvan 1926-27 Bennett, Bob 1954-55-56 Bennett, Leeman 1958-59-60 Benson, Pascal 1957-58-59 Bentley, Charles 1946-47-48-49 Bentley, Jerry 1969-70-71 Benton, Mikie 2010-11-12 Benzinger, Craig 1986,88-89 Bernard, Chris 2002-03 Berringer, David 1994-96-97-98 Berry, Dorion 1996 Berry, Steve 1990-91-93 Beshara, Mike 1999 Betz, Damon 1991-92 Bezuk, Bob 1949 Bickel, Arthur 1927 Bickel, George 1930 Bilberry, Darren 1987-88-89 Bird, Ben 1995-96 Bird, Billy 1961 Bird, Calvin 1958-59-60 Bird, Rodger 1963-64-65 Bishop, Darryl 1971-72-73 Bishop, Fred 1973-74 Bitler, Todd 1983 Bivin, Arvon 1953 Black, Billy 1940 Black, Harold 1936-37-38 Black, Marvin 1905 Blackburn, Charles 1967-68 Bland, Leroy 1918

Blanda, George 1945-46-47-48 Blanton, Jerry 1974-75-76-77 Blaylock, Daron 2012-13-14 Blaylock, Sefo 2006 Blaylock, Zack 2012 Blevins, Ralph 1932 Blizzard, Bobby 1999-2000 Blocker, Dick 1957-58 Blue, Javess 2013-14 Bocard, Ken 1961-62-63 Boeckmann, Steve 1984 Bogue, Ross 2006-07-08-09 Bojalad, Ron 1982-83 Bolden, John 1987-88-89-90 Boller, Bill 1946-47-48-49 Bond, Dave 1979-80-81 Bond, Octavius 2000 Bone, Blake 2014 Bonner, Dusty 1997, 99 Booker, Brad 2003-04 Booker, Karl 2004-05-06 Boone, Aaron 2001-02 Boone, George 1957-58-59 Booth, Scott 1989 Borden, Steven 2013-14 Bosse, Joe 1935-36-37 Boston, Bill 1937,39 Boswell, M.T. 1893 Boulware, Mike 1967-68-69 Bow, John 1976-77-78-79 Bowen, James 1980,82 Bowens, Cecil 1970-7 Bowie, Jeremy 1997-98-99-2001 Bowie, Jim 1958 Bowland, Trey 2007, 09 Bowling, Willie L. 1901 Boyd, Aaron 2008, 2011-12 Boyd, Bert 1921 Boyd, Jim 1958 Boyd, Leman 1993-95-96 Boyd, Lester 1975-76, 78-79 Boyd, Ritchie 1977-78-79 Boyd, Shane 2001-02-03-04 Boyle, Tom 1981 Bozick, Bruce 1984-85 Bradley, Chuck 1989-90-91-92 Bradshaw, Charlie 1946-47-48-49 Brady, Jeff 1988-89-90 Brandel, Joe 1961 Brandstetner, "Brandy" 1911 Bransom, Ben Jr. 1973-74 Branson, Don 1905 Branum, Matt 1989-90-91-92 Brause, Tyler 2011-12-13-14 Brazley, Nik 2010-11 Brewer, Bruce 1904-05-06 Brewer, Ted 1922 Britt, Andy 1992-93-95 Brittain, John 1915-16-17 Britton, Donnie 1966-67 Brock, Lafayette, Mgr. 1896 Brock, Mark 1987 Brockman, G.F. 1907 Bronston, Jake 1929-30 Brooks, Bobby 1948-49 Brooks, Effley 1979-80-81-82 Brooks, Randy 1976-77-78,80 Broughton, Chuck 1988-89 Brown, Antoine 2006 Brown, Bob 1962-63-64 Brown, Dave 1939-40-41 Brown, Harry 1939-40-41 Brown, Herbert W. Jr. 1928 Brown, Jack 1971 Brown, Jim 1993 Brown, Korv 2012-13 Brown, Locky 1955 Brown, Matt 1998-99-2000-01

Brown, Neal 1998, 2000 Brown, Paul 1913 Browning, Alfonzo 1992-93 Browning, Charles 1946-47 Brueck, Joe 1959 Bruno, Al 1948-49-50 Brush, Tommy 1961 Bryan, Daniel B., Mgr. 1925 Bryan, Joel 2000 Bryan, John 1892-93-94 Bryant, Charles (Perky) 1961-62-63 Bryant, Cisco 1983-84-85 Brvant, Joe 1976-77 Bryant, Gene 1934 Bryant, Thomson, Mgr. 1907 Bryant, Warren 1973-74-75-76 Buban, Gerald 1977 Buchanan, Don 1957 Burbage, Cornell 1984-85-86 Burden, Chandler 2008-09-10-11 Burden, Randall 2008-09-10-11 Burford, Mike 1980 Burke, Matt 1999 Burke, Randy 1974-75-76 Burks, Albert 1988-89 Burnam, Buzz 1970-71-72 Burnett, Daniel 2001-02-03 Burnett, Ed 1951 Burns, Vincent 2002-03-04 Burrell, Stacey 1981-82-83-84 Burress, Leonard 2000-01-02-03 Burton, Keenan 2003, 05-06-07 Bushong, Bill 1970-71 Butler, Bob 1959-60-61 Butler, Jack 1954-55-56 Butler, Jonathan 2002 Bwenge, Alexis 2002-03-04-05 Byrd, Robert 1980



Sonny Collins UK's all-time leading rusher with 3,835 yards; played one year in NFL.

Cahill, Mike 1988 Cain, Ronnie 1957-58-59 Caldwell, Carmichael 1983-84-85 Calhoun, Paul 1982-83-84 Callahan, Ray 1953-54-55 Calvert, Tim 1991-92-93 Cambron, Jim 1957-58 Cammack, A.B. (Red), Mgr. 1922 Cammack, Jim 1921-22-23,25 Campassi, Steve 1972-73-74-75 Campbell, Bill 1990-91-92 Campbell, J. 1909-10 Campbell, James 1897 Campbell, Jim 1978-79-80-81 Campbell, Kenton 1944-45 Campbell, Mark 1971 Campbell, Walk 1971 Campbell, Tom 1895-96 Campbell, Walter 1900,02 Cannon, Willie 1991-92-93 Carboni, Steve 1973 Cardwell, Denny 1963 Cardwell, J.W. 1908 Carey, George B. 1892-93-94-95 Carlig, Clyde 1952,55 Carnahan, Jaes W. 1892,94-95 Carnes, Wilce 1938-39 Carney, Conrad 1986 Carpenter, Bruce 1976 Carpenter, W.T., Mgr. 1897 Carr, Ray 1973-74-75-76 Carrithers, William S. 1912 Carroll, Arvel Jr. 1970-71-72 Carroll, Mike 1966, Mgr. 1967

Carson, Don 1961 Carter, Howard 1992-93-94 Carter, Jimmy 1995-96-97-98 Carter, Larry 1975,77-78-79 Cartwright, Bill 1966-67-68 Caruthers, Dan 1993-94 Casner, Jack 1942 Cason, Ron 1974-75-76-77 Cassady, Tom 1932-33 Cassity, Michael E. 1966 Cassity, Michael L. 1973-74 Caudell, Chris 1982-83 Caudill, Jeremy 2000-01-02-03 Cavana, James (Bud) 1929-30-31 Cecil, Anthony 2007, 09 Chambers, Bill 1944-45-46 Chambers, J.S. 1909-10-11-12 Chandler, Lawrence, Mgr. 1980-83 Chandler, Mel 1959-60-61 Chandler, Pat, Mgr. 1984 Chaney, Robb 1977-78-79 Chapala, Tom 1965 Chapman, Dave 1961 Charles, Dick 1957 Chatelain, Keith 2000-01-02 Chatmon, Mark 1991-92-93 Chenault, Chris 1985-86-87-88 Chisholm, O.B. 1906 Chism, Mike 1988-89 Claiborne, Brent 1993 Claiborne, George 1951 Claiborne, Jerry 1946, 48-49 Clark, Darrin 1995-96-97 Clark, Emery 1949-50-51 Clark, Joe 1996 Clark, Neal 1989-90-91 Clark, Terry 1964-65 Clark, Tom 1970-71-72 Clark, W.F. 1907-08 Clarke, C.C. 1897-98-99-1900 Clay, Jim 1908 Clayton, R.S. 1915 Clayton, Terry 2005-06-07 Clements, Earle 1916 Clemons, Josh 2011 Clymer, Lee 1971 Cobb, Ashton 2006-07-08-09 Cobb, Randall 2008-09-10 Cobb. Robert 1980 Cobbins, Bookie 2012 Cobble, Mister 2011-12-13 Cochran, Curt 1983 Cochran, Gary 1959-60-61 Cochran, Mickey 1979-80 Coleman, Christian 2011-12-13-14 Coleman, Kevin 1995-96-97-98 Coleman, Sam 1905-06 Coleman, Tommy 1936 Colker, Max 1928-29-30 Collins, Bill 1911 Collins, Carlos 1991-92, 94-95 Collins, Daryl 2012-13 Collins, Jon 1990-91-93 Collins, Sonny 1972-73-74-75 Collier, Bob 1955-56-57 Colpitts, William 1919-20-21-22 Colvin, Dick 1941-42 Combs, W. 1902 Combs, Carl (Hoot) 1938-39-40 Combs, John 1919 Comstock, Kris 1995-96-97-98 Conde, Bill 1949-50-51 Conger, Fred 1967,69 Conn, C.R., Mgr. 1926 Conn, Darryl 1990-91-92-93 Conner, John 2006-07-08-09 Connery, Chris 1988 Conwell, Delandual 1991 Cook, H. 1906 Cook, Tommy 2001-02-03, 05 Coons, Joe 1903-04

Corbin, Don 1981-82-83 Corbin, Thad 1994-95-96-97 Corn, Franklin 1914-15 Cornelius, John 1955-56-57 Correll, Gabe 2010-11-12 Correll, Ray 1951-52-53 Couch, Joey 1988-89-90-91 Couch, Tim 1996-97-98 Covington, Will Ed 1927-28-29 Coyle, Mike, Mgr. 1961 Cox, Darrell 1961-62-63 Cox, Rodney, 2014 Craig, Bill 1899-1900 Craigman, J. D. 2006-07 Crain, A.B. 1906-07 Cralle, Brian 1988-89 Crane, David 1988-89 Cravens, Bobby 1956-57-58 Cravens, J.T. 1901-02-03 Crawford, Mark 2009-10-11 Creech, Ted 1924,26 Croan, Walter B. 1914 Crosley, Scott 1993 Cross, Marcus 1994-95 Crowe, Gordon 1996-97-98-99 Crowe, Mitt 1997 Crowe, Tom 1969-70-71 Crumrine, Tom 1989 Crutcher, Maury 1913-14-15-16 Culp, William 1919 Cumby, Quentus 1999-2000-01-02 Cunningham, Rashad 2012 Curd, Cary 1975 Curling, Kerry 1965-66-67 Curnutte, Delmas 1952-54, 56 Curnutte, Ivan 1955-57 Curry, Joe 1985-86,88 Curry, Larry 1927 Curtis, Isaac 1993-94-95-96 Cutchin, Phil 1941-42,46 Cutler. Tom 1902 Czack, Tony 1982,84



Dermontti Dawson Two-year starter at UK; selected in second round of 1988 NFL draft; All-Pro seven years. Daley, Carl 1995 Daly, Patrick 2005 Daney, Al 1900 Daniel, Aaron 1997-98-99-2000 Danko, Don 1964.65

Daney, Al 1900 Daniel, Aaron 1997-98-99-2000 Danko, Don 1964-65 Darby, Darrell 1930-31-32 Darnaby, Jim 1932,34 Darnall, F.H. 1904 Darrington, Charlie 1987-88 Darveau, Jeremy 2002 Davenport, Tyler 2013 Davidson, O.L. (Bud) 1931-32-33 Davis, Alvin 2011-12-13 Davis, Bob 1935-36-37 Davis, Chris 1993-94 Davis, Dameron 1936-37-38 Davis, Doug 1963-64-65 Davis, Draak 2003-04-05 Davis, Garry 1997-98-99 Davis, Jamir 2004-05 Davis, Jeremy 1999 Davis, Jerry 1965-66 Davis, Marcus 2008-09-10 Dawson, Bill 1946,48,50 Dawson, Dermontti 1984-85-86-87 Day, Kyle 2002 Day, Travis 2004-05-06-07 Deatherage, Kevin 2002 Deaton, Mike 1977-78 DeBow, Sam 1894-95-96 Dean, Bill 1986 Dees, Claire 1926-27-28 DeHaven, Denver 1924-25-26 De La Perralle, David 1996 Delic, Nermin 2010 Demaree, Chris 1998-99-2000-01



A native Canadian, linebacker Raymond Fontaine completed his degree at UK and continued his playing career in the Canadian Football League. FOOTBALL

Dempsey, C.F. 1915-16-17 Denham, Brian 1988 Denham, Harry 1940 Dennis, Harold 1995-96 Dennis, Jeff 1979-80 Derrick, Frank 1924 Derry, Chris 1983-84-85 DeSpain, James, Mgr. 1972 DeVastey, Dominick 2004 DeVaughn, Nolan 1998-99-2001 Dewalt, Lonnell 2004 Dickerson, Charlie 1976 Dickerson, Jason 2003-04-05-06 Dickerson, Jerry 1959-60-61 Diehl, Bud 1976-77 DiGiuro, Trent 1993 Dipre, Joe 1973-74,76-77 Dishman, Tony 1918-19 Disotelle, Kevin 1990 Dixon. Eric 2011-12-13-14 Dixon, Tony 2004, 06-07-08 Dixon, Wayne 1960-61 Doggendorf, Mike 1970-71-72 Domhoff, Tom 1971 Donaldson, Gene 1950-51 Donan, A.L., Mgr. 1906 Donigan, Shawn 1978-79,81-82 Donley, Pat 1973-74 Dooley, Kevin 1984-85,87 Dorazio, Chris 1983 Dornbrook, Thom 1974-75-76-77 Dortch, Jay 1986-87-88 Dotson, Lee 1985 Dougherty, Bob 1955-56 Douglas, Mike 2011-12-13-14 Douglass, Maurice 1984-85 Downing, Clay 1917 Downing, George 1917 Downing, Gibson 1911-12-13-14 Doyle, Corry 2000 Drake, T. C. 2006-07-08-09 Dreisbach, Andy 1997 Drinnin, Dennis 1967-68 Drobney, Jeremiah 2002-03-04-05 Drury, Bill 1927-28-29 Drury, John 1932 Duckworth, Don 1985 Duff. Noah 1931-32 Duff. Steven 2012 Duffy, Tom 1969 Dufrene, Jacob 2007-08-09-10 Duke, Bill 1967-68-69 Dumbauld, Jon 1982-83-84-85 Duncan, Dick, Mgr. 1918 Duncan, Walter 1895-96 Duncan, Zipp 2006-07-08-09 Dunlap, G.G. 1906-07,09-10 Dunn, Tre' 2013-14 Dunnebacke, Howard 1961-62 Dupree, Alvin (Bud) 2011-12-13-14 Durbin, Raul, Mgr. 1938 Durbin, Ron, Asst. Trainer 1971 Durham, Brad 2007-08-09-10 Dyer, Don 1952 Dyer, O.K. 1901-02-03 Dysard, Bill 1930



Edwards, Brent 1980

Edwards, George 1942

Ehlers, Tom 1972-73-74


Earle, Tom 1908-09-10-11 Eatmon-Nared, Teven 2012-13-14 Eblen, Charles 1942 Eckenrod, Pat 1968-69-70 Edwards, Adolph 1925-26 Eibner, John 1938-39-40 Eisaman, Jerry 1958-59-60 Elam, Matt 2014 Elgin, Jeff 1906-07 Ellington, Russell (Duke) 1935-36-37 Elliot, Cronley 1900 Elliot, Milward 1896-97-98 Ellis, Byrne 1909 Ellis, Ray 1925-26-27 Ellison, Robert, Mgr. 1937 Emanuel, Mike 1973-74-75 Endris, Scott 1985-86-87 Englisis, Nick 1944-45 Evans, Brian 1990 Evans, DeQuin 2009-10 Ewell, George 1900-01 Ewing, Tom 1942



Joe Federspiel Three-year letterman; second-team All-SEC; nine years in NFL.

Fadrowski, Dave 1976-77-78 Falconer, B.O. 1919 Fanuzzi, Mike 1971, 73-74 Farley, Bill 1950-51 Farmer, Tom 1972-73-74 Farrell, Bob 1961 Farris, Jack 1946-47 Farris, John 1934 Faulkner, Darvl 2009 Faulkner, Glenn 2011, 13-14 Faulkner, J.V. 1892-93 Featherson, Dan 1970 Featherson, Lloyd, Mgr. 1933 Federspiel, Joe 1969-70-71 Fee, Tom 1964, 66-67 Felch, Allen 1951-52-53 Fennell, Clem 2005 Ference, Chris 1981-82 Ferguson, Brad 1998 Ferguson, Tom 1967 Ferguson, Walter 1921-22 Ferrell, Doc 1944, 46-47-48 Ferris, Fred 1944 Fest, Fred 1920-21-22 Fidler, Will 2009 Fielder, Don 1979, 81 Fields, E.J. 2010-11-12 Fillion, Tom 1951-52-53 Fischer, Joe 2005, 07 Fish, Al 1969-70 Fish, Bill 1933 Fisher, Jim 1959-60 Flannigan, Ryan 2014 Fleahman, W. (Slugs) 1921 Flowers, Earven 2001-02-03-04 Fohr, Glenn 1987-88 Foley, Jim 1962-63-64 Fontaine, Raymond 2002-03-04-05 Ford, Chris 1994, 96-97 Ford, DeMoreo 2005-06-07-08 Ford, Roy 1948 Ford, Warner 1927-28-29 Forguer, L.G. 1928-29-30 Forrest, Josh 2012-13-14 Forston, Stan 1968-69-70 Foster, John 1910 Foster, Landon 2012-13 Foster, Mike 1974 Foushee, Gil 1976 Fowler, Bruce 2003 Fowler, Dan 1974-75.77-78 Frampton, Don 1948-49 Francis, Rodney 1980-81-82 Frankenberger, J.T. 1954-55-56 Franklin, Jim 1973,75 Franklin, Mark 1926 Frazer, Joe 1895





Linebacker Wilbur Hackett was the first African-American team captain in Southeastern Conference history. He has stayed involved with football as an SEC game official.

Freeman, Jack 1956 Freeman, Joe 1979-80-81 Freibert, Bob 1966,68 Fritz, Eddie 1939-40 Fromm, Rick 1972,74-75 Fry, Bob 1950-51-52 Frye, John 1932-33 Fucci, Dom 1948-49-50 Fuller, Bruce 1919-20-21-22 Fuller, Frank 1950-51-52 Fuller, Ken 1972 Funderburk, Tim 2002



Bob Gain

1950 Outland Trophy winner; selected in first round of 1951 NFL draft

Gaffron, Win 2001-02-03 Gaffron, Winston, Mgr. 1971 Gain, Bob 1947-48-49-50 Gainer, Brandon 2011 Gaiser, Jake 1909-10-11 Gallagher, Jack 1957 Galloway, Howard 1906, Mgr. 1911 Gann, Roger 1967-68-69 Gantt, Edgar 1999-2000 Ganucheau, Eugene 1972-73 Gardner, Anthony 1986 Gardner, Carwell 1985-86-87 Gardner, Donnie 1986-87-88 Gardner, John 1893-94 Gardner, Scott, Trn. 1984 Garland, Larry 1936-37 Garner, Chip 1991 Garred, Ulysses 1892-93 Garrett, Dave 1983 Gary, Bill 1900 Gary, Willie 1997-98-99-2000 Gash, Dave 1960-61-62 Gay, Augustus 1916 Gay, John 1981

Gemmill, Pete 1974-75-76 Genito, Carl 1946.48 Genito, Ralph 1947-48-49 Gentile, Tony 1930 George, Jonathan 2010-11-12-13 Gerrell, Michael 1997 Gholson, Ed 1938 Gibbs, Josh 2010 Gibson, Frank 1931-32 Gibson, Monguantae 2003 Gilb, Elmer 1926-27-28 Gilbert, John 1900 Gilley, Scott 1991 Giltner, Jim 1910 Ginn, David 1994-95-96-97 Glenn, Antwane 2010-11 Godby, Max 2013-14 Godwin, Al 1968,70 Goins, Carl, Mgr. 1958 Goins, Homer 1965-66 Gonzalez, Jorge 2006-07-08-09 Gooch, Tim 1976,78-79-80 Goode, Irvin 1959-60-61 Goodwin, William 1903-04 Gordon, Donnell 1993-94 Gover, Ray 1985-86-87-88 Graban, Steve 1941 Grabfelder, Earl 1915-16 Grady, W.H. 1902-03-04 Graham, J.H. 1898-99 Granitz, Hartford 1945 Grant, Jesse 1962 Grant, Jim 1969-70-71 Grant, Kenneth 1997-98-99-2000 Grant, Will 1977 Graves, Jim 1990-91 Gray, Richard 2002-03-04-05 Gray, Tony 1973-74 Green, Eric 1988 Green, G.B.L. 1919

Green, Norm 1978

Greer, Dallas 2006

Gayton, Chris 1998-99-2000-01



Greer. Phil 1967-68 Greer, Roger 1969 Gregg, Turner 1922,24 Gresham, Jim 1966 Griffin, Bill 1942,46-47 Griggs, John 1950-51-52 Griggs, Tom 1978,80-81 Grigsby, Ahmad 2007-08 Grigsby, Otis 1999-2000-01-02 Grimsley, John 1981-82-83 Grinter, Maurice 2006-07-08-09 Groves, John 1986 Gruenschlaeger, John 2012-13-14 Gruner, Bucky 1951 Gullion, Carroll 1901-02 Gumbert, George 1914-15 Gunn, Thomas 1893 Gusky, Ed 1972 Guy, Winston 2008-09-10-11 Guyn, J. White 1901-02-03-04-05 Guyn, Les 1911



Was UK's all-time leading receiver; three-year first-team All-SEC. Haas.Gene 1944-45-46 Haas, Eric 1985

Tom Hutchinson

Hackett, Wilbur 1968-69-70 Hagan, Joe 1936-37 Hahn, Travis 1989-90 Haire, Scott 1987 Hairston, Russell 1983-84-85 Halcomb, G.W. 1894 Haley, Jimmy 1996-97-98-99 Hall, Antonio 2000-01-02-03 Hall, Bob 1937 Hall, Daylen 2011 Hall, Dean T. 1979 Hall, James 1910 Hall. Steven 1991-92-93-94-95 Hamberg, Fred 1971,73 Hamilton, Allen 1946,48-49-50 Hamilton, Ed 1949-50-51 Hamilton, L.L. 1897 Hammond, Claude 1941 Hanley, Jack 1952-53-54 Hanson, Dave 1952-53-54 Hanson, Dave 1968-69-70 Hanson, Seth 1997-98, 2000-01 Harbold, Bill 1924 Hardin, Jim 1938-39-40 Hardin, Richard 1998, 2000-01 Hardt, Dave 1968-69-70 Hardy, Bob 1953-54-55 Hare, Frank 1982-83-84 Harmon, J.D. 2012, 14 Harp, Chase 1999-2000-01-02 Harper, Dude 1991-92-93-94 Harper, Tom 1952-53 Harrington, Roger 1956 Harris, George 1994-95 Harris, John 1966 Harris, John 1995 Harris, Robert 1992, 94 Harris, Tim 1991 Harris, Wayne, Mgr. 1945 Harrison, Calvin 2006-07-08-09 Harrison, Vincent 1998-99 Harrison, W.C. 1910-11-12 Hart, Brad 2007-08 Hart, Rodger 1966-67 Hartline, Michael 2007-08-09-10 Haskins, Billy Jack 1995-96 Hatcher, Jason 2013-14 Hawk, Bill 1989-90-91 Hawkins, Robert 1977-78 Hawthorne, Junior 1960-61-62 Hay, Langan 1934-35 Hayden, Charles 1915-16 Hayden, Rick 1976-77-78



Haydock, Justin 2002-03-04 Hayes, Chad 1993 Haynes, Chastain 1904 Haynes, Nick 2014 Haynes, Terry 1973-74 Hayslip, Andre 1997 Heald, Nick 1999-2000 Heard, Braylon 2014 Heard, Geoff 1993 Heber, John 1916-17-18-19-20 Hedges, Henry 1912 Hedges, Jimmy 1913-14 Heick, "Shorty" 1915-16 Heinzinger, Ben 1946 Helm, Foster 1895 Helton, J.J. 2007-08-09-10 Henderson, Andre' 2007-08 Henderson, Bobby 1989-90 Henderson, Justin 2011 Henderson, Khalid 2012-13-14 Hendrickson, Geo. 1906-07-08-09-10 Hennickson, Geo. 190007-00-09-10 Hennessey, Larry 1951-52-53-54 Hensley, Dick 1945-46-47 Henry, Terry 1979-80-81-8'2 Herbert, Bob 1940-41-42 Herman, Alex 1999-2000 Herrick, Joey 2013-14 Herzog, Woody 1955-56-57 Hess, Jeff 1975,77 Hewling, Dick 1936 Hickerson, Broadus 1916 Higgs, Mark 1984-85-86-87 Hiles, Van 1993-94-95-96 Hill, Chris 1976-77-78 Hill, James 1987 Hill, Jim 1960-61-62 Hillenmeyer, Walter 1909 Hines, Stuart 2008-09-10-11 Hinkebein, Sherman 1935,37-38 Hite, Cliff 1975-76

Hite, Paul 1912-13-14 Hobbie, Matt 1994 Hobbs, Troy 1991-92-93 Hobdy, William 1892-93 Hockman, Ryan 1990-91-92 Hodge, Lloyd 1958-59-60 Hodge, Lloyd 1938-39-00 Hodge, Walter 1937 Hogg, Houston Jr. 1969-70 Hogg, Sam 1897-98-99 Holland, Don 1967-68-69 Holleran, Randy 1987-88,90 Holliday, David, Mgr. 1944 Hollowell, Carney 1922 Holmberg, Bob 1995-96-97 Holt, Bobby, Mgr. 1953-56 Holt, Glenn 2002-03-04-05 Holts, Deion 2002-03 Holway, Dick 1947-48-49 Homer, Derek 1997-98-99-2000 Honaker, DeAnthony 1994-96 Hood, Damon 1991-92-93-94 Hooper, Hayden 1952,54-55 Hoover, Vin 1975 Hopewell, Andrew 2002-03-04 Hopewell, Daniel 2001-02-03 Hopewell, Dave 1976-77-78 Hopkins, Elmer, Mgr. 1916 Horton, Mikel 2014 Hoskins, Calloway, Mgr. 1930 Houser, Doug 1986-87-88-89 Housley, J.J. 2008 Hovey, Jim 1971-72-73 Howard, Ledger 1957-58-59 Howard, Tommy 1987 Howe, Jim 1944.48-49 Hoyer, Eric 1942 Hricenak, Steve 1979,81 Huddleston, Joe 1934-35-36 Hudson, Chad 1994-95 Huff, Matt 2001-02-03-04



Steve Johnson scored the game-winning touchdown in the 2007 wins over No. 9 Louisville and No. 1 LSU. Currently, he plays for the San Diego Chargers.



Huffman, Antoine 2002-03-04-05 Hughes, Charles 1923-24 Hughes, Delmar 1953-54-55-56 Hughes, Gary 2000-01 Hughes, Lowell 1957-58-59 Hughes, W.N. 1901 Hughes, N.T. 1902-03 Huguenin, Farrington 2012-13-14 Hulette, Bill 1988-89-90 Hulette, Sam 1939-40-41 Humphreys, Claude 1897-98-99-1900 Hundley, Tom 1959-60 Hunt, Bob 1958-59-60 Hunt, Greg 1990 Hunt, Herbie 1951-52-53 Hunter, David 1968-69-70 Hunter, Ivy Joe 1986-87-88 Hurst, John 1942 Hutcheson, F.M. 1900 Hutchinson, Tom 1960-61-62 Hutton, Justin 2002 Huzzie, Qua 2010 Hypolite, Trevor 1994 Hytchye, Jaleel 2013



John Ignarski Three-year letterman; helped UK reach 1950 Orange and 1951 Sugar Bowls.

Ignarski, John 1949-50-51 Ilari, John 1955 Ishmael, Charles 1938-39-40



Clyde Johnson Honored as UK's first ever All-American in football; two years in NFL.

Jackowski, Ralph 1937-38 Jackson, Brandon 1994-95 Jackson, Charles 1980 Jackson, Elmer 1962 Jackson, Gordon 1982-83-84 Jackson, Larry 1990-91 Jackson, Rodney 1989-90 Jackson, Wesley 1991-92-93 Jacobs, Bill 1933 Jacobs, Cam 1982-83-84 Jacobs, Chris 1978-79-80 Jacobs, Ed 1938-39-40 Jacobs, Gus 1998, 2001 Jacobs, Joe 1967,69 Jacobs, Mark 1995-96-97-98 Jaffe. Richard 1976-77-78-79 Jamerson, Wilbur 1947-48-49-50 James, Pat 1948-49-50 Janes, Ernest 1932-33-34 Jansen, Bill 1966 Jardine, Richard 1975,77-78 Jarmon, Jeremy 2006-07-08 Jean, Jack 1933 Jeffries, Justin 2006-07-08-09 Jenkins, A.L. 1905 Jenkins, Bill 1962-63-64 Jenkins, D'Andre' 1992 Jenkins, Marcus 1992-93 Jenkins, Paul 1925-26-27 Jenkins, Randy 1980-81-82-83 Jenkins, Ventrell 2005-06-07-08 Jett, Charles 1900-01 Jirschele, Don 1951 Jobe, Bill 1933-34 Johns, Jimmy 1957-58-59 Johnson, Ben 1980-81-82 Johnson, Bert 1934-35-36 Johnson, Brian 1995-96-97 Johnson, Christian 2005-06-07, 09 Johnson, Clyde 1940-41-42

Johnson, Cory (C.J.) 2014 Johnson, David 1985-86-87-88 Johnson, David 1998, 2000-01-02 Johnson, Dennis 2004 Johnson, Dennis 1998-99-2001 Johnson, Derrick 1998, 2000-01 Johnson, Dick 1892 Johnson, Ellis 1930-31-32 Johnson, Garrett 2014 Johnson, Harry 1961 Johnson, J.E.C. 1904,10-11-12 Johnson, J.P. 1900 Johnson, Jabari 2012, 14 Johnson, Jack 1897 Johnson, Ken 1991-92 Johnson, Kurt 1989-90-91-92 Johnson, Marshall, Mgr. 1962 Johnson, Marius, Mgr. 1899 Johnson, Martez 1998, 2000-01 Johnson, Melvin 1991-92-93-94 Johnson, Micah 2006-07-08-09 Johnson, Oliver 1928-29-30 Johnson, Percy, Mgr. 1931 Johnson, Ronald (Rock) 2002-03-04 Johnson, Steve 2006-07 Johnson, Tristian 2010-11-12-13 Johnson, Vern 1983-84-85 Johnson, W.T. 1908-09 Johnson, William 2009 Johnston, William T., Mgr. 1931 Jolly, J.B. 1893-94 Jones, Alfred 1988-89 Jones, Barry 1992-93-94-95 Jones, Bob 1968-69-70 Jones, Charles Jr. 1939-40-41 Jones, Chris 1979-80 Jones, Chuck 1976,78-79-80 Jones, Cody 2011, 13 Jones, David 2005-06-07-08 Jones, E.J. 2010 Jones, Harry 1950-51-52 Jones, Johnny 1983 Jones, Larry 1950-51-52 Jones, Micah 2004 Jones, Mike 1988 Jones, Paul 1949,51 Jones, Pookie 1991-92-93 Jones, Raymond 1993 Jones, Robert 1997 Jones, Roscoe 1942,46-47 Jones, Tim 1984-85-86-87 Jones, Tom 1899 Jones, Wallace 1945-46-47-48 Joyce, Marty 1967-68 Julette, Samuel 1939 Jurgens, John 1960-61




UK's all-time tackles leader with 521; Academic All-American; seven years in NFL.

Kalb, Matt 1992 Kamphake, Mike 1998, 2000-01-02 Kane, Adam 1994 Karem, Paul 1972 Karish, Ken 1976 Karibo, Lou 1952-53 Katzenbach, George 1966-67-68 Kearns, Kevin 1979-80 Kearns, Tom 1977-78-79 Keene, Mark 1977-78 Kehoe, John 1898-99-1900-01 Kelley, Braxton 2005-06-07-08 Kelly, Anthony 1998-99-2000-01 Kelly, E.E. 1915,18-19 Kelly, Eric 1997-98-99-2000 Kelly, Henry 1933 Kelly, John (Shipwreck) 1929-30-31 Kelly, Kevin 1977-78



FOOTBALL



As a runner, receiver and kick returner, Dicky Lyons Sr. was one of the most versatile players in Southeastern Conference history.

Kelly, Tom 1895-96 Kemp, Jojo 2013-14 Kemper, Priest 1903-04-05 Kendrick, Anthony 2010-11, 13 Kennard, Jim 1946 Kent, George 1944 Kercheval, Ralph 1931-32-33 Kerrick, Felix, Mgr. 1895 Kessler, Kris 2006 Kestner, Rick 1963-64-65 Key, Donte' 1992-93-94-95 Keyes, Howard 1964-65 Kidd, A.S. 1896 Kiefer, Steve 1954-55 Kimmel, Charles, Trn. 1975 Kincer, Bill 1941 King, Doyle 1967-68-69 King, Kenneth 1921,24-25 King, Kenny 1970-71-72 King, La'Rod 2009-10-11-12 King, Lawson 1955 King, Shane 1991 King, T.E. 1896 King, Vic 1967-68 Kinne, Howard 1915-16 Kipping, Bob 1930-31 Kirchbaum, Kelly 1975-76-77-78 Kirk, Harry 1951-52-53-54 Kirk, Tom 1971 Kirkendall, Jim 1927 Kirn, Ted 1951 Kirschner, Frank 1970-71 Kirwan, Ab 1923-24-25 Klein, Jerry 1982-83 Klein, Norman 1944,46-47-48 Klein, Sam 1944 Klinect, Randy 1977 Klope, Eric 2004 Knox, Mike 1989 Knutson, Gary 1970-71-72 Koch, Joe 1952-53-54 Koger, Cedric 2004-05 Komara, Jim 1962-63,65 Koon, Steve 1967-68

Kosid, Bob 1962-63 Kosteinik, Tom 1975 Kotar, Doug 1971-72-73 Kovach, Jim 1974-75-76,78 Kremer, Jeff 1984-85-86-87 Kreuter, Howard 1931-32-33 Kuhn, Charlie 1941-42 Kuhn, Dave 1953-54-55-56 Kunkel, Greg 1986-87 Kunkle, Dennis 1958 Kurachek, Pete 1937 Kypriss, Mike 1973



Marc Logan 7th on UK's career rushing list with 1,769 yards; 10 years in NFL.

Lahr, Greg 1988-89-90-91 Lair, Matt 1946-47 Lancaster, Victor 1976 Lane, Hayden 2003-04-05-06 Lane, Morris 1999-2000-01-02 Lanefski, Jake 2008-09-10-11 Lange, Ken 1986 Langenkamp, Steve 1991 Langford, Cale 1992-93 Lanxter, Kyrus 2007-08-09 Lassiter, W.A. 1895 Laufer, Robert Jr., Mgr. 1928 Lavin, Bobby 1919-20-21 Lawson, Cliff 1949-50-51 Layow, Matt 1997-98-99-2000 Ledford, Rich 1985 Lee, Bobby 1961 Lee. Daniel 1990 Lee, Lawrence 1981-82-83 Leet, Jared 2012-13-14 Leger, Jason 2004-05-06-07 Legrand III, Jerry 1999 Legree, A.J. 2012-13 LeMaster, Frank 1971-72-73 Lentz, Matt 2008-09-10 Leonoff, Juha 1993

Leskovar, Bill 1949-50-51 Lesniewski, Brandon 2002 Lett, Jim 1970 Lewellen, Jacob 2011 Lewis, Dominic 2005-06-07 Lewis, Ernie 1972-73-74 Lewis, Jim 1907 Lewis, Melvin 2014 Lidvall, Ned 1972-73-74 Liening, Jonas 1995-96-97 Lightcap, Jeff 1974 Ligon, Patrick 2012-13 Lindley, Trevard 2006-07-08-09 Lindon, Bob 1957-58 Lindon, Luke 1937,39 Little, Dwight 1965-66-67 Little, Jim 1944 Little, Rafael 2004-05-06-07 Little, Tom 1944 Livings, Bill 1956-57-58 Locke, Derrick 2007-08-09-10 Locke, Derrick 2007-08-09-10 Lofton, Billy 1992-93 Logan, Derick 1996 Logan, Emmett 1906 Logan, John 2004-05 Logan, Marc 1984-85-86 Logan, Phil 1987-88-89-90 Lokesak, Jim 1979 Lombard, Dick, Mgr. 1958 Long, Greg 1979-80-81 Long, Jim 1934-35 Longacre, Courtney 1990 Looney, Pat, Mgr. 1966 Lopez, Luis 1977,79 Lorenzen, Jared 2000-01-02-03 Love, Marvin 1997-98 Lowery, Ashely 2011-12-13-14 Lowry, Neil 1952-53-54 Lowry, R.A., Mgr. 1909 Lucas, Matt 1983-84-85-86 Luck, Dustin 2009 Lukawski, Chet 1950-51 Lumley, Dan 2002 Lumpkin, Ricky 2007-08-09-10 Luther, Bill 1931-32 Lutz, Ken 1955 Lvle, Ernest 1898 Lyle, Joel 1893, Mgr. 1894-95 Lyons, Dave 1980-81-82 Lyons Sr., Dicky 1966-67-68 Lyons Jr., Dicky 2004, 06-07-08 Lyons, Les 1970



Lou Michaels Two-time first-team All-American; Heisman nominee; 1992 College Football Hall of Fame inductee.

Mabry, Dick 1957 Mabry, Mikhail 2005, 07-08-09 Machel, Rich 1964-65-66 Mack, Ron 1985-86-87-88 MacGinnis, Austin 2014 Mackenzie, Jim 1949-50-51 Maddox, John 1982 Maddox, F.M. 1902-03 Maddox, Roy 1898 Maggard, Freddie 1989-90-91 Mahan, Pete 1904-05 Major, Marvin 1995, 97-98 Makin, Raynard 1968-69-70 Malloy, Tom 2001 Malonev, William 1925 Manchester, Rob 1992-93-94-95 Mangas, Robert 1980-81-82 Mansour, Joseph 2010-11-12-13 Manzonelli, Tony 1964-65 Maragas, Rocco 2006 Marchman, Maurice 2003-04 Margavage, Dave 1971-72-73





Marks, Marty 1972-73 Marrillia, Carl 1977-78-79 Martin, Dick 1947-48-49-50 Martin, Doug 1981-82-83-84 Martin, Givens (Doc) 1922-23 Martin, Jack, Mgr. 1957 Martin, John 1959 Martin, Keith 1981-82-83 Martin, L. Wynn 1897-98-99-1900-01 Martin, Mike 1975-76-77 Martin, Paul 1968-69-70 Martin, Tremayne 1996-97 Marzan, Henry 1980 Mason, Chester 1938 Mason, Kelly 2012-13-14 Mason, Max 1951 Mason, Norman 1996 Massey, George 1996-97-98-99 Massey, Tony 1986-87-88-89 Massie, Rick 1981-82-83 Masthay, Tim 2005-06-07-08 Mastracchio, P.J. 1992 Mathers, Albert 1907 Matthews, A.M. 1907 Matthews, Chris 2009-10 Matthews, Jack 1968-69 Matthews, Jody 1989-90-91-92 Mattingly, R.E., Mgr. 1912 Maust, Eric 1987 Maxwell, Sam 2006-07-08-09 Mayfield, Clarkie 1960-61-62 Mayes, Tony 1983-84-85-86 Maynard, T.J. 1991-92 Mayo, Jim 1952 Mazza, Steve 1982-83-84-85 Mazzella, Joel 1988-89-90 McAtee, Robbie 2007-08 McCaskill, Gene 2008-09, 11-12 McCauley, Gates, Mgr. 1935 McClain, Blake 2013-14 McClellan, Eugene 1990 McClellan, George 1967 McClelland, Kevin 1980-81-82-83 McClendon, Charlie 1949-50 McClinton, Marcus 2004, 06-07-08 McClure, Ulysses A. 1901 McClurg, Charles 1934-35 McCollum, Jim 1971-72-73 McCool, Frank 1934-35 McCord, Quentin 1996, 1998-99-2000 McCord, Shane 2007-08-09-10 McCorum, Henry, Mgr. 1934 McCree, Marlon 1997-98-99-2000 McCrimmon, Larry 1978,80

Markem, Dave 1969

McCubbin, Bill 1937-38-39 McCune, Jesse 1944 McCutchan, Matt 2004-05-06 McDaniels, Frank 1979 McDermott, Lloyd 1947-48-49 McDermott, Luke 2010-11 McDevitt, James 2011 McDonald, Louis 1944-45 McDonald, Tim 1981 McDuffen, Malcolm 2011-12-13 McDuffie, Kyle 2000 McElroy, Otho 1929 McFarland, Bill 1923 McGee, Hilton 1902-03 McGinnis, Lawrence 1930 McGonagle, Paul 1997-98 McGowan, Jared 2002 McGrath, Ben 2005-06 McGraw, Mike 1964-65-66 McIlvaine, Ernest 1915-16 McIntosh, Craig 2009-10-11-12 McKay, James 1972 McKee, N.T. 1901 McKinley, Mike 2002 McKinney, Walter 1904-05-06 McLaurin, Raymond 1993-94-95-96 McLean, Grandison, Mgr. 1924 McLean, Price 1923 McMillan, Dan 1984-85 McMillan, Norris 1933-34-35 McPherson, Martin 2007 McVeigh, John 1981-82 McWilson, Marcus 2013-14 Meadors, G.C. 1911 Meadows, Kyle 2014 Meagher, Tim 1973 Meant, Regie 2014 Meaux, Venus 1978, 80-81 Meck, Mike 1970-71 Meece, Mike 1988-89-90 Meek, Omri 1991-92 Meeks, Gene 1942,46 Meers, David 1980-81-82 Megill, Hilton, Mgr. 1903 Meihaus, Johnny 1948 Meilinger, Steve 1951-52-53 Meiners, Mike 1988-89 Meisner, Greg 2009-10 Melillo, Nick 2009-10-11 Menifee, John N. 1903 Meyer, Todd 1988 Meyer, V.A. 1929-30, 32 Meyers, Ramsey 2014 Michaels, Lou 1955-56-57 Mickelsen, Lance 1997-98



Doug Pelfrey's 53-yard field goal as time expired gave the Wildcats a 20-17 Homecoming win over Cincinnati in 1991. Pelfrey eventually married the Homecoming queen.

Mielsch, Trey 2002-03-04-05 Milburn, Frank 1899-1900 Miles, Jim 1964-65 Miller, Aaron 2004 Miller, Darrian 2011-12-13-14 Miller, Jim 1932-12 Miller, J.F. 1957-58 Miller, Leonard 1927 Miller, Sylvester (Big Kat) 2001-02-03 Mills, Bradley 1952-53-54-55 Mills, Lamar 2003-04-05-06 Mills, Tony 1987 Minsus, Jerry 1952 Missick, Tony 1982 Missick, Tony 1988-89 Mitchell, Billy 1954-55-56 Mitchell, Bill 1941 Mitchell, Dick 1952-53-54 Mitchell, Jim 1968-69-70 Mitchell, Kevin 2010-11-12-13 Mitchell, Scott 2004-05 Mobley, Dyshawn 2012-13 Mobley, Phil 1978 Moffett, Tony 1971 Mohney, Gayle 1925-26-27 Moitis, Dave 1975 Molls, Andy 1979-80-81-82 Moloney, Dick 1952-53-54-55 Montgomery, Alex 2013 Montgomery, Bob 1931-32 Montgomery, George 1903-04-05 Montgomery, S.C. 1924 Moore, Don 1957 Moore, Ellery 2001-02-03-04 Moore, Marty 1990-91-92-93 Moore, Roger 1918 Moore, Shomari 2005-06-07-08 Moraja, Joe 1961 Morgan, George, Mgr. 1895 Morris, Larry 1998 Morris, Tom 1969-70-71 Morris, Waymond 1957-58 Moseley, Bill 1942,46-47 Moseley, Doug 1949-50-51 Mosier, Cole 2014 Mosley, Anthony 2009-10-11 Moss, Austin 2006-07-08 Mossakowski, Ryan 2010 Motley, Greg 1978-79-80 Mueller, Dickie 1958-59-60 Muench, Rick 1969-70-71 Mullins, Basil 1963,65-66 Mullins, Noah 1939-40-41 Mumme, Matt 1998 Murgita, Steve 1972-73-74 Murphree, Edger V. 1916-17-18-19-20 Murphy, Billy Joe 2008-09-10-11 Murphy, Brian 2010 Murphy, Gerard 1963-64-65 Murphy, O.B. 1932-33 Murphy, Ryan 1997, 99-2000 Murphy, Sean 2006-07 Murray, Andy 1986-87-88-89 Murray, Darren 1992-93 Murray, Robert 1973,76-77 Mutchler, John 1960-61 Muth, Albert 1919 Myer, Vernon 1929-30,32 Myers, Art 1972-73-74 Myers, Brad 1984-85-86-87 Myers, Gene 1934-35-36

Ň



Rick Norton First-team All-American; selected in first round of 1966 NFL draft; five years in NFL.

Nance, A. J. 2006-07-08-09 Neal, Dan 1971-72 Neal, Guy 1984-85-86



Neloms. Martavius 2009-10-11-12 Nelson, Jeff 1986,88 Nesbit, J.C., Mgr. 1904-05 Netoskie, Don 1953-54-55-56 Netoskie, John 1949-50-51 Neuss, Matt 1993-94 Nevels, Jordan 2007 Nevers, Stanley 1934-35-36 Newton, Morgan 2009-10-11-12 Nicholas, Homer 1936 Nicholson, John, Mgr. 1971 Nickels, Nicky 1993-94 Noble, Alvin 2000 Noble, Will 2002 Nochta, John 1973-74, 76 Nord, Greg 1975, 77-78 Nord, Mike 1988-89 Norton, Rick 1963-64-65 Nowack, Oval 1928 Nuerge, Don 1959-60 Nuttail, John 1894 Nuzum, Rick 1972-73-74

Dallas Owens Four-year letterwinner; returned three interceptions for TDs.

O'Brien, Doug 1961 O'Bryant, Kristofer 2012 Odlivak, Nick 1947-48-49 O'Ferral, Antonio 1992-93-94-95 Ogletree, Eric 2002, 04 Olah, Arperd 1933, 35 O'Leary, Ken 1971-72 O'Neal, Jimmie 1987 Oninku, Nii Adjei 2005-06, 08 Orr, Joe 1935 Orr. William 1999 O'Toole, Tim 1977 Ott. Issac 1926 Owen, Oweney, Mgr. 1969 Owens, Dallas 1974-75-76-77





Vito "Babe" Parilli Two-time first-team All-American; Heisman nominee; 15 vears in NFL.


Pack, Roger 1954-55-56 Page, Chris 1992-93 Page, Greg 1967 Page, Neil 1990-91-92 Pakulak, Glenn 2000-01-02 Palmer, Bob 1938-39-40 Palmer, Dick 1967-68-69 Paolone, Ralph 1952-53 Parda, Alex 1937 Parilli, Vito (Babe) 1949-50-51 Paris, Jamil 2006-07 Park, Jim 1911,13-14 Park, Smith, Mgr. 1919 Parker, Gerad 2001-02-03-04 Parker, Sam 1900 Parker, Steve 1972-73-74 Parks. David 1991-92-93 Parks, Frank, Mgr. 1942 Parks, Henry 1978,80-81 Parr, Allen 1940-41-42 Parrish, Doug 1932-33 Parrish, Josh 1998-99-2000-01 Parrish, Steve 1969-70 Parrott, Jim 1944 Parsons, B. Jay 2004-05 Paschal, TraVaughn 2012-13-14 Paslick, Mark 1982-83 Patton, Adrian 1998 Paul, Henry 1944-45

Paullin, Frank 1905-06 Pavlovich, Bernie 1945 Payne, J. Hamilton 1907 Peak, Bart 1915 Pelavo, Ernie 2005 Pelfrey, Doug 1990-91-92 Pence, Jim 1925-26-27 Pennington, Martin 1985-86-87-88 Perdue, Greg 2001-02 Perkins, W.H., Mgr. 1900 Perry, Mark 1999-2000 Perry, Todd 1989-90-91-92 Pesuit, Wally 1973-74-75 Petersen, Scott 1977-78-79 Petkovsek, Larry 1976-77-78 Petrie, Charles 1914 Petty, Tom 1979-80-81-82 Peurach, Ted 1978 Pfeifer, Mike 1986-87-88-89 Phaneuf, Al 1966-67 Phelps, Don 1946-47,49 Phillippi, Kent 1979 Phillips, Bob 1954-55 Phillips, Carlos 1989 Phillips, Hal 1945 Phillips, Joe 1981-82-83-84 Phillips, Randy 1938 Phillips, Reese 2014 Phillips, Stephan 1972 Phillips, Steven 1989-90 Philpot, O.E. 1954-55 Phipps, Frank 1925-26-27 Phipps, Jack 1929-30-31 Phipps, Jack 1929-30-31 Phipps, Tom 1929-30 Pickard, Brian 2002 Pickett, Phil 1962 Piecoro, Jeff 1984 Pietrowiak, Ken 1984-85 Pinner, Artose 1999-2000-01-02 Pipkin, Jabbar 1992 Pitts, Eric 1983-84-85-86 Pierce, John 1974-75-76 Platt, Joe 1952-53 Plummer, George 1909 Pope, Bob 1948-49-50 Portela, Juan 1979 Porter, Patrick 1990 Porter, Ray 1947-48-49 Porterfield, Don 1968-69-70 Portis, Don 1982-83 Portwood, AI 1926-27-28 Portwood, Henry 1924 Portwood, William 1941 Post, Shelby 1908 Postel, Chuck 1978 Potter, Derek 1966-67 Potter, Lexie 1935-36 Potter, Sam 1934-35 Pottinger, Sam, Mgr. 1892 Poulton, Chris 1979 Powers, Archie 1955-56-57 Powers, Travis 1990-91-92 Poynter, Jimmy 1959-60 Preston, Leonard 1946-47 Prewitt, Ryan 1995 Pribble, Birkett 1919-20-21-22 Pribble, Holton 1932,34 Pride, J.T. 1902-03 Priester, Jerrell 2010 Prince, Joe 1983-84-85-86 Pritchard, Bob 1933-34,36 Proffitt, Jim 1951-52-53 Pryor, Myron 2005-06-07-08 Pulley, Curtis 2005-06 Puntillo, John 1971 Purdie, Aaron 1991-92-93-94 Pursell, Dave 1968-69-70 Pyatt, Brad 1999, 2001 Quinn, Cody 2012-13-14

176







William "Black Doc" Rodes totes the pigskin during UK's 6-0 win over Tennessee in 1915.

R

Derrick Ramsey First-team All-SEC; third-team All-American; 10 years in NFL.

Rader, John 1997-98-99-2000 Raelchie, Chester, Mgr. 1939 Ramey, James 1975-76-77-78 Rampulla, John 1961 Ramsey, Dell 1920-21-22-23 Rancifer, Demarius 2012 Randolph, Kendall 2014 Ranieri, Tom 1972,74-75 Ransdell, Bill 1959-60-61 Ransdell, Billy 1983-84-85-86 Ratliff, Jewell 2010 Ratliffe, Clark 1952 Rawls, Alfred 1988-89 Ray, Babe 1945 Rayburn, Scott 1990 Raynor, Keith 1967 Reader, Jim 1959-60 Redd, Donnie 1991-92-93-94 Redmond, Harry 1893 Reed, Jim 1970-71-72 Reed, Tom, Mgr. 1972 Reedy, Chris 1990-91 Reese, A.S. 1896-97-98-99 Reese, Jerry 1984-85-86-87 Reese, Samuel 1897-98-99-1900 Reese, Tim 1986 Reeves, Corey 1991-92-93-94 Reichwein, James 1982-83-84-85 Reid, Kareem 2003 Reid, Walter 1938-39-40 Renuart, William 1993 Reyes, Kent 1973 Rhodemyre, Jay 1942,46-47 Rhyne, Dan, Mgr. 1959 Riazzi, Matt 1990-91-92-93 Rice, Cartier 2009-10-11-12 Rice. Chuck 1920.22-23 Rice, Dennis 1946 Rice, Guy 1899 Rice, William H. 1922,24-25 Rich, Barry 1991-92-93

Richards, Dick 1929-30-31 Richardson, Clyde 1962-63 Richey, Adam 2005-06 Richey, Tom 1983-84-85 Richmond, Ty 1980-81 Riddle, Ches. 1973,75-76 Riddle, Craig 1917-18 Riddle, Mike 1998 Rider, Jim 1984-85 Ridge, Don 1946-47 Riley, Ronnie 1998-99-2000, 2002 Riverio, Dan 1961 Roark, Ken 1978-79-80 Roark, Matt 2008-09-10-11 Roberts, Craig 1976-77-78 Roberts, Ronnie 1965-66-67 Roberts, H.B. 1893 Roberts, V.D. 1904 Roberts, v.D. 1904 Robertson, Dewayne 2000-01-02 Robertson, Kenny 1955-56-57 Robinson, Demarco 2011-12-13-14 Robinson, Don 1990-91-92-93 Robinson, Jimmy 1997-98, 2000 Robinson, John 1999-2000-01-02 Robinson, Mike 1985, 87 Robinson, Mike 2001 Robinson, Ron 1986-87-88-89 Robinson, Tom, Mgr. 1913 Robinson, Tyler 2010-11-12 Robinson, Vincent 1935-36-37 Rodes, J.W. 1904-05 Rodes, Pete 1907-08 Rodes, Waller 1902,04-05 Rodes, Wm. (Black Doc) 1915-16 Rodes, Wm. (Red Doc) 1909,11-12 Rodgers, Tom 1958-59-60 Roe, Don 1980-81-82 Rogers, Harry 1949-50 Roller, David 1968-69-70 Rollins, Jason 2001-02-03-04 Rork, Ernest 1915 Rose, Conrad 1928-29-30 Ross, John 1925-26 Rotella, Sam 1985-86 Roth, Abe 1912-13-14 Rotunno, Tony 1944 Routt, G.C. 1907-08-09

Rubin, Don 1992 Rucks, Frank 1968-69 Rudd, O.T. 1951 Rudolph, Clyde 1991-92-93-94 Rueff, Gerald, Mgr. 1968 Rumph, Donte 2010-11-12-13 Rupert, Joe 1932-33-34 Rush, Leonard 1966,68 Rushing, Dick 1952-53-54 Rusk, Reggie 1994-95 Russell, James R. 1921-22-23 Ruth, Clint 2009-10 Russell, James R. 1921-22-23 Ruth, Clint 2000, 2002-03-04 Ryan, Andy 1979-80



Art Still First-team All-American in 1977; selected in first round of the 1978 NFL draft; 12 years in NFL.

Sabatino, Don 1983-84 Sadler, Frank, Mgr. 1946-47 Sagaille, Claude 2001-02-03-04 Saifullah, Muhammad 2013 Salsbery, Harold, Mgr. 1970 Samuel, Marc 1997, 99 Samuels, Terry 1990-91-92-93 Sanders, Brandon 2000 Sanders, Curtis 1921-22-23-24 Sanders, Curtis Jr., Mgr. 1945 Sanders, Raymond 2010-11-12-13 Sanford, Kio 1994-95-96-97 Sargent, Tyler 2010 Sauer, Curtis 1923-24 Sauerbry, Bruce 1970-71 Saunders, Francis 1944 Saunders, Hugh 1903 Saylor, Jamie 2003 Saylor, Unis, Mgr. 1948-49 Scaldaferri, Stephen 2000 Schaffnit, Bill 1948-49-50 Schellenberger, Mike 1993-94-95-96 Schenk, Jim 1952-53 Schifler, Charles 1941 Schilling, F.A. 1912 Schlarman, John 1994-95-96-97



Schlegel, Mike 1992-93-94-95 Schlegle, George 1941 Schneider, Matt 1998-99 Schnellenberger, Howard 1952-53-54-55 Schoenbaechler, Steve 1972 Schollett, Frank 1957-58-59 Scholtz, Herman 1898, 1900-01-02 Schornick, John 1965 Schrader, C.C. 1912-13-14-15 Schrecker, Dennis 1961 Schrecker, Ray 1959 Schroeder, Scott 1979-80,82-83 Schu, Wilbur 1944 Schuler, Joe 2004-05-06 Schulte, Ray 1925-26 Schwindel, Michael 2006-07-08 Scott, Bill 1960 Scott, Brian 1992 Scott, Brian 2006 Scott, Chad 2000 Scott, Eric 2004-05-06-07 Scott, George 1893 Scott, Hershel 1912-13-14 Scott, John 1893 Scott, Phil 1938-39-40 Scott, Steve 1969 Scott, Wellington 1899-1900-01 Scott, William Paul 1926 Scruggs, Bernie 1969-70-71 Seale, Frank 1930-31-32 Searcy, Tom 1972 See, Dale 1990-91 Seiber, Lones 2006-07-08-09 Seiple, Larry 1964-65-66 Seitze, Nick 2000-01-02-03 Sellers, Mark 1987-88 Semary, Vince 1962-63 Sengel, George 1942,46-47 Serini, Wash 1944-45-46-47 Server, Jim 1915, 19-20-21 Servino, Chuck 1977 Settle, Ed 1964 Settles, Barry, Mgr. 1972 Settles, Pat, Mgr. 1970 Severs, Roscoe 1897-98 Sexton, Doug 1972 Sexton, Gary 1984-85 Sexton, Tyler 2006-07-08 Shadowen, Todd 1980-81-82 Shadowen, Leon 1978-79 Shahid, Cary 1967-68-69 Shahid, Salim 1990-91-93 Shanklin, Arthur 1917-18-19-20 Shanklin, Eugene 1933 Shanklin, Edgene 1307-08-09-10 Shanklin, Kendrick 1998-99-2000 Shannon, Hugh 1944-45 Shannon, John 1984-85-86-87 Shatto, Dick 1953 Shaw, Fred, Mgr. 1920 Shaw, Glenn 1957-58-59 Shehan, Bill 1988 Shehan, Bob 1992 Shelby, Joe 1908-09 Sheldon, F.M. 1905 Shelton, John 1924 Shelton, Keith 2002-03-04 Shepherd, Joe 1937-38-39 Sherman, Bob 1937 Sherwood, Adrian 1990-91-92-93 Shields, Ronnie 2011-12-13-14 Shively, Doug 1956-57-58 Short, J. Cleves 1894-95 Shuford, Brad 1990 Shumate, Casey 2004 Shurtleff, Bob 1983-84 Shutt, Mike 1978-79 Siddens, Tyler 1995-96-97 Siganos, Mike 1974-75-76-77 Simmons, Eddie 1983 Simmons, Eric 2012-13 Simmons, Patrick 2011

Simms, Ernest 1999-2000-01-02 Simms, Jaysuma 1993-94-95-96 Simon, A.J. 1997-98-99 Simpson, Clay 1915-16 Simpson, Elmore 1935-36-37 Simpson, James 1991-92 Simpson, Miles 2011-12-13-14 Simpson, Sam 2011 Simpson, Tommy 1960-61-62 Singleton, Ed 1973-74-75 Sinor, Don 1958-59-60 Sivinski, Brian 1993-94-95 Sixbery, Kip 1999-2000 Skaggs, Wendell 1935-36-37 Skinner, George 1930-31-32 Skur, Rollie 1976 Slade, D.D. 1897 Slates, Steve 1975-76 Slaton, Paul, Mgr. 1936 Slaydon, Travis 2005-06 Sloan, Paul 1957 Smith, Alfonso 2006-07-08-09 Smith, André 1996 Smith, Andy 1999 Smith, Bo 1988 Smith, Bo 2002-03, 05 Smith, Brad 1990-91 Smith, Calvin 1951 Smith, Chuck 1978-79-80 Smith, Dee 1986-87 Smith, Derek 1999-2000 Smith, D.P. 1892 Smith. Ed 1963 Smith, Frank 1924-25-26 Smith, George 1914 Smith, Giles 1964, Mgr. 1965 Smith, Grayson 1997-98-99-2000 Smith, Jeff 1981-82-83-84 Smith, Jim 1970, Mgr. 1972 Smith, Joe David 1964-65 Smith, Lamont 1994-95-96-97 Smith, Larry 1983-84-85-86 Smith, Leon 1993-94-95 Smith, Matt 2009-10-11-12 Smith, Maxwell 2011-12-13 Smith, Nigel 2001 Smith, Omar 1996, 99-2000 Smith, Reggie 1989-90-91-92 Smith, Sean 1991 Smith, Shawn 1995-96 Smith, Sidney 1898 Smith, S.J. 1898 Smith, Taiedo 2008-09-10-11 Smith, Tim 1988 Smith, Za'Darius 2013-14 Smolder, Ed 1974-75-76 Smotherman, Frank 1947 Smyth, Gerald 1979-80-81-82 Snardon, David 1992-93-94-95 Snedegar, Jeff 1996-97-98-99 Sneed, Ronnie 2008-09-10-11 Spanish, Dan 1964-65-66 Spanton, W.A. 1901-02 Spears, Howell 1911 Spears, Larry 1938-39-40 Speedy, Jeff 1993-94-95 Spencer, B.W. 1902-03 Spencer, Chad 1996 Spencer, Howell 1901-02 Speyer, H.A. 1906 Spicer, Bill 1958 Spicer, Carey 1928-29-30 Spickard, Tom 1938-39 Sponheimer, Paul 1971,73-74 Sprowles, Justin 2002-03-04-05 St. John, C.P. 1903 Stacey, Jim 1899 Stanko, Ed 1964-65 Steckler, Dick, Mgr. 1959 Steele, Ron 1973 Steely, Sherman 1893 Stein, Matt 1983-84



Stephan, Joe 1969-70-71 Stephens, David 1975,77-78 Stephens, Elmore 1971,73-74 Stephenson, E.A. 1923 Steuber, Jacob 2002-03 Stevenson, Anthony 2001-02 Steward, Gary 1960-61-62 Stewart, Anwar 1996-97, 99 Stewart, Rod 1975-76-77-78 Still, Art 1974-75-76-77 Stinson, Robert 1991-92-93-94 Stoll, Richard C. 1893-94 Stone, Earl 1906 Stone, Neville 1906-07 Stouffer, R.T. 1907 Stout, B.E.W., Mgr. 1908 Strange, Leo 1952-53-54-55 Straus, Charles L. 1897-98 Streck, Jeremy 1996-97-98 Strein, Rick 1979, 81 Strickland, Michael 2006 Strother, Jack, Mgr. 1932 Stuart, Joe 1954 Stubbs, Scott 1985,87 Stubbs, Stuart 1985 Sturgeon, Charles 1958-59-60 Sucurovic, Sevin 2002, 04 Sullivan, Roger 1991-92-93-94 Sullivan, Roger 1999 Summers, George 1927 Summer, G. 1906 Sumrall. Jon 2002-03-04 Supe, Kurt 1993-94-95-96 Sutak, John 1944 Swanson, Billy 1989-90 Swart, Jim 1964-65-66 Sweat, DeMarcus 2012 Swindle, Earl 1970-71-72 Swindle, Jordan 2012-13-14 Sword, Harvey 1971-72-73 Sydnor, Ed 1937



Herschel Turner 1963 All-American and All-SEC honoree; two-year NFL veteran.

Talamini, Bob 1957-58-59 Tamme, Jacob 2004-05-06-07 Tanner, Jeff 1993-94-95-96 Tatterson, John 1972-73-74 Tatum, Derrick 1999-2000-01-02 Taylor, Harry 1941-42 Taylor, N.S. 1908 Taylor, Jim, Mgr. 1941 Terrill, Flanery 1928 Tesar, Jay, 1985,87-88 Thiesing, Bill 1909 Thomas, Antonio 2010 Thomas, Ben 1972-73-74 Thomas, Derrick 1989-90-91 Thomas, Hobart 1944 Thomas, Jason 1995 Thomas, Jon 2011 Thomas, Kadeem (Pancho) 2012 Thomas, Mike 1989-90 Thomas, Ron 1978 Thomas, Smith 1903 Thompson, J.J. 1902 Thompson, Dan 1993 Thompson, David 1982-83-84 Thompson, Jim 1913-14-15 Thompson, Joe 1928-29 Thompson, John A. 1892 Thompson, Mark 1961 Thompson, Phil 1967-68-69 Thompson, W.D. 1919-20 Thornton, Anthony 2002-03-04 Thornton, David 1920 Threlkeld, Polk 1909-10 Throckmorton, Russ 2003-04

Thurmond, Brandon 2009 Tichenor, Bill 1933 Tiller, Fred 2012-13-14 Timmons, Ryan 2013-14 Tingle, Steve 1969 Todd, Jason 1992 Todd, Talbott 1963-64-65 Tolbert, Chris 1987-88-89-90 Tolston, Bill 1975,77-78 Tom. Adam 2004 Toth. Jon 2013-14 Toth, Louis 1928-29-30 Towles, Patrick 2012, 14 Townes, Fay, Mgr. 1915 Tracy, Bill 1937 Tracy, Len 1923-24-25 Trego, Steve 1987 Tribble, Cliff 1956-57-58 Triplett, Pete 1942 Trosper, Dave 1975-76-77 Trevathan, Danny 2008-09-10-11 Trimble, Dale 2011 Truman, Lee 1947-48-49 Tucci, Rich 1963-64-65 Tucker, James 1992-93-94-95 Tunstill, Jesse 1942, 45-46 Turituri, Fatu 2005-06 Turner, Herschel 1961-62-63 Turner, J.M. 1905 Turner, James D. 1894-95-96,98 Tuttle, William 1911-12-13 Tydlacka, Ryan 2008-09-10-11 Tyler, Dakotah 2010, 12-13



Ukwu, Collins 2009-10-11-12 Ulinski, Dave 2009 Ulinski, Harry 1946-47-48-49 Urbaniak, Cecil 1929-30-31 Urbaniak, Jim 1955-56-57



Vance, Wendell 1949-50 VanMeter, Ben, Mgr. 1893-94 VanMeter, Dave 1969-70-71 VanMeter, Doug 1965-66-67 VanMeter, Emanuel 1924,26-27 Van Note, Jeff 1966-67-68 VanSickel, Nate 2002-03 Vanzant, Russell, Mgr. 1923 Vaughn, Charles 1959 Velotta, Mike 1984-85-86 Venable, Pete 1979,81 Verdonk, Bill 1994 Vires, Pete 1937-38 Vogt, John 1899-1900-01-02 Vorderbrueggen, John 1984



Waddle, Beverly 1926 Wadlington, Jim 1935,37 Wagner, Harry 1932 Wagner, Sheldon, 1933-34 Wajda, Anthony 1998-99-2000-01 Walker, Bobby 1954-55-56 Walker, Charles 2014



Walker, Charlie Bill 1941-42,46 Walker, Craig 1990-91-92 Walker, H.L. 1907 Walker, Harry 1932-33-34 Walker, W.G. 1917,19 Wallace, D.J. 1983-84 Walter, Kit 1987 Walters, Stephan 1996-97-98 Walters. Tom 1927-28-29 Walz, Roger 1965-66 Wannamaker, Bill 1948-49-50 Ward, A.F. 1896 Ward, Chris 1993-94-95-96 Ward, Littleton 1994-95-96-97 Ward, Paul 1896 Ward, Sterling 1989-90-91-92 Warford, Larry 2009-10-11-12 Warford, Paul 2006-07, 09 Warren, Darrell (D.J.) 2011-12-13-14 Warring, Leo 1968, Mgr. 1969 Wathen, C. 1921 Watkins, George C. 1910-11 Watson, Alan 1979-80-81-82 Watson, Anthony 1996-97 Watson, Cova, Mgr. 1921 Watts, Jason 1995-96-97 Weaver, Rufus 1893 Webb, Clayton 1948-49-50 Webb, Dick 1907,09-10 Webster, Mike 1997-98 Weihe, Jeff 1991 Weinman, Al, Mgr. 1950-51 Welch, John T. 1892 Weld, David 1967 Wells, Dean 1989-90-91-92 Wells, Emerson 1992 Wells, Patrick 2000 Wert, Charles 1925-26-27 Wesley, Lee 1996-97-98-99 Wesl, Zach 2012-13-14 Wester, Filmore 1996 Wetta, Jim 1988 Whalen Jr., James 1997-98-99 Whayne, E.C. 1897-98 Wheary, Tom 1984-85 Wheeler, Bill 1953-54-55 Wheeler, Mark 1983-84-85-86



White, Anthony 1997-98-99 White, Durrell 2003-04-05-06 White, Jamal 1998-99-2000-01 White, Jermaine 1997-98, 2000-01 White, Oliver 1982-83-84 Whitlow, Jalen 2012-13 Whittinghill, H.R., Mgr. 1902 Wiggins, Patrick 1999-2000-01 Whittinghill, R.T. 1900 Wilburn, Bill 1942 Wilburn, Butch 1984-85-86-87 Wilder, Newell 1931 Wiley, Ed 1920 Wilhelm, Jim 1917,20 Willard, Miles 1951,53 Wilkins. Tom 1984-85-86 Wilks, Dean 1987-88-89-90 Willey, Rob 2002 Williams, Billy 1977-78 Williams, Brian 1982-83-84-85 Williams, Charles, Mgr. 1940 Williams, CoShik 2009-10-11-12 Williams, Delon 1911 Williams, Doug 1981 Williams, Duce 1990-91-92-93 Williams, Dustin 2002-03 Williams, Fred 1974-75, 77-78 Williams, Garry 2005-06-07-08 Williams, Howard 1928-29-30 Williams, James, Mgr. 1929 Williams, Jarrell 2005 Williams, John 1898 Williams, Johnny 2005-06-07-08 Williams, Ken 1953 Williams, Michael 2007-08 Williams, Mike 2001-02-03-04 Williams, Moe 1993-94-95 Williams, Roger 2004-05-06-07 Williams, Stanley (Boom) 2014 Williams, Steve 1979-80-81-82 Williams, T.V. 2014 Williams, Trai 2003-04-05-06 Williamson, Avery 2010-11-12-13 Willim, John 1898 Willis, Gary 1990-91 Willis, Ken 1987-88-89 Willis, Nate 2013-14



On fourth down and 41 yards to go against Ole Miss in 1965, Larry Seiple (32) took off on a fake punt and ran 70 yards for a touchdown. UK won 16-7.

Willis. Steve 1980

Willis, Tewayne 2003 Willoughby, Emmett 1938-39-40 Wills, W.C. 1902 Wilson, Cullen 1957-58-59 Wilson, Dick 1898, Mgr. 1901 Wilson, Earl 1977-78,80 Wilson, Felix 1977-78-79 Wilson, Greg 2008-09-10 Wilson, James M. 1906-07 Wilson, Kiyo 1993-94-95-96 Wilson, Marc 1996-97 Wilson, Murray 1906 Wilson, Ridge 2009-10-11 Wilson, S.E. 1896 Wilson, W.B. 1910 Wilson, Warren 2001, 03-04 Wimberly, Greg 1980 Windsor, Bob 1965-66 Winkel, Bob 1974-75-76,78 Withrow, Calvin 1964-65-66 Withhuhn, Jeff 2014 Wixson, Bob Jr. 1969-70-71 Wodtke, Bob 1948 Wolf, Louis 1966-67-68 Wolfe, Rod 1969 Wood, Clark 1940-41-42 Wood, DeMarcus 2002, 04 Wood, Hugh 1900,02-03-04 Wood, Kenny 1967 Woodcock, Jeff 1971-72-73 Woodcell, Harold 1949-50 Woodfork, Michael 1993-94-95-96 Woods, Greg 1973-74-75-76 Woods, John 1893-94-95 Woods, John 1935-94-95 Woods, Trevino 2010-11-12 Woodson, Andre' 2004-05-06-07 Woodson, Harry 1911-12-13 Woodyard, Wesley 2004-05-06-07 Woolum, Jerry 1960-61-62 Worley, Joe 1984-85-86-87 Wright, Eric 1993-94 Wright, Floyd 1914 Wright, Ralph 1929-30-31 Wright, Rich 1957-58-59 Wunder, Alex 1997 Wurtele, Ed C. 1902 Wyndham, Taylor 2009-10-11-12 Wyatt, Randy 1993-94



Walt Yowarsky Three-year letterman; eight-year

Yarano, Don 1983-84-85-86 Yarutis, Leo 1942,46-47 Yates, George 1929-30-31 Yeast, Craig 1995-96-97-98 Yost, Roger 1944-45 Young, Lee 1980 Young, Walter, Mgr. 1960 Yowarsky, Walt 1948-49-50



Zampino, Al 1951,53,56 Zaranka, Ben 1947-48-49-50 Zerfoss, George 1919 Zerfoss, Karl 1913-14-15 Zerfoss, Tom 1913 Zigman, Tony 1987-88-89 Zinn, Tommy 1941 Zoeller, Dave 1938-39-40 Zurcher, Jeff 1996-97-98



FOOTBALL

ALL-TIME RESULTS

17

204

6

0

35

276

18 K.M.I.

47 Miami (Ohio)

51 Georgetown

0 Kentucky U.

11 Marietta

1903-WON 7, LOST 1 39 Cynthiana 21 Xavier

Berea College

1881-WON 1, LOST 2

| 7.2 | Kentucky U. | 1 | Lexington | Nov | 12 |
|------|-------------|-----|-----------|-----|----|
| 1 | Kentucky U. | 2 | Lexington | Nov | 19 |
| 2.2 | Kentucky U. | 3.7 | Lexington | Dec | 3 |
| 10.4 | | 6.7 | | | |

1891-WON 1, LOST 1

| 8 | Georgetown | 2 | Lexington | Apr | 10 | |
|----|----------------|----|-----------|-----|----|--|
| #- | Kentucky U. | - | Lexington | Dec | 12 | |
| 0 | Centre College | 10 | Lexington | Dec | 19 | |
| 8 | | 12 | | | | |

COACH: S.M. Pottinger, J.P. Selby

CAPT: John Bryan # Game called because of injury to KU player

1892-WON 2, LOST 4, TIED 1

| | / IIVII / | | 7, 1169 1 | | |
|----|------------------|----|---------------|-----|----|
| 0 | Kentucky U. | 0 | Lexington | Oct | 29 |
| 6 | Central U. | 8 | Richmond | Nov | 5 |
| 4 | Central U. | 8 | Lexington | Nov | 12 |
| 14 | Louisville A.C. | 10 | Louisville | Nov | 19 |
| 0 | V.M.I. | 34 | Lexington,Va. | Nov | 26 |
| 6 | Central U. | 10 | Lexington | Dec | 3 |
| 10 | Kentucky U. | 4 | Lexington | Dec | 10 |
| 40 | | 74 | | | |

COACH: Prof. A.M. Miller, John A. Thompson

CAPT: Ed Hodby

1893-WON 5, LOST 2, TIED 1

| 80 | Georgetown | 0 | Lexington | Oct | 14 |
|-------|--------------------|--------|------------------|---------|------|
| 56 | Tennessee | 0 | Knoxville | Oct | 21 |
| 4 | Centre College | 6 | Danville | Oct | 28 |
| #28 | Kentucky U. | 0 | Lexington | Nov | 4 |
| 36 | Central U. | 48 | Lexington | Nov | 11 |
| 14 | Cincinnati YMCA | 4 | Cincinnati | Nov | 18 |
| 38 | Kentucky U. | 28 | Lexington | Nov | 25 |
| 24 | Indiana | 24 | Lexington | Nov | 30 |
| 280 | | 110 | | | |
| COA | CH: John A. Thom | pson | | | |
| CAP | T: Ulysses Garred | | | | |
| # Re | garded as an exhib | ition | game. It was ar | rangeo | 1 |
| after | rain caused cancel | latior | n of scheduled g | games | be- |
| twee | n KSC and Cincinn | ati Y | MCA and KU ar | id Cent | ral. |
| | | | | | |
| 189 | 4-WON 5, L | OST | 2 | | |
| 4 | Cincinnati U. | 32 | Cincinnati | Sept | 22 |
| 40 | Georgetown | 6 | Lexington | Oct | 6 |
| | | | | | |

| | | | _ | |
|----|---------------------|----|------------|------|
| 4 | Cincinnati U. | 32 | Cincinnati | Sept |
| 40 | Georgetown | 6 | Lexington | Oct |
| 28 | Miami (Ohio) | 6 | Lexington | Oct |
| 64 | Jeffersonville A.C. | 0 | Lexington | Oct |
| 44 | Kentucky U. | 0 | Lexington | Nov |

121

10 Lexington

Centre College 67 Lexington 38 Central U. 218

COACH: W.P. Finney

0

CAPT: George Carey

(Kentucky Intercollegiate League Champions)

| 1895-WON 4, LOST 5 | 1 | 89 | 5 - | WON | 4, | LOST | 5 |
|--------------------|---|----|-----|-----|----|------|---|
|--------------------|---|----|-----|-----|----|------|---|

| 10 | Frankfort A.C. | 0 | Frankfort | Oct | 5 |
|-----|------------------|----|-------------|-----|----|
| 0 | Purdue | 32 | Lafayette | Oct | 12 |
| 0 | DePauw | 18 | Greencastle | Oct | 14 |
| 6 | Centre College | 0 | Danville | Oct | 19 |
| 0 | Georgetown | 10 | Georgetown | Oct | 26 |
| 26 | Kentucky U. | 0 | Lexington | Nov | 3 |
| 6 | Ohio State | 8 | Lexington | Nov | 15 |
| 16 | Louisville A.C. | 10 | Lexington | Nov | 23 |
| 0 | Centre College | 16 | Lexington | Nov | 28 |
| 64 | | 94 | | | |
| COA | CH: Charles Mase | าท | | | |

CAPT: Smith Alford

| 189 | 6-V | VON | 3. | LOST | (|
|-----|-----|------------|----|------|---|

| 103 | 0-WUN 3, L | .USI | 0 | | |
|-----|-------------------|------|--------------|-----|----|
| 0 | Lexington A.C. | 10 | Lexington | Oct | 3 |
| 0 | Vanderbilt | 6 | Nashville | Oct | 10 |
| 4 | Catlettsburg A.C. | 6 | Catlettsburg | Oct | 17 |
| 36 | Kentucky U. | 6 | Lexington | Oct | 24 |
| 0 | Centre College | 32 | Danville | Oct | 31 |
| 62 | Central U. | 0 | Lexington | Nov | 7 |
| 0 | Centre College | 44 | Lexington | Nov | 14 |
| 16 | Georgetown | 0 | Georgetown | Nov | 21 |
| 4 | Louisville A.C. | 30 | Louisville | Nov | 27 |
| 122 | | 134 | | | |

COACH: Dudley Short CAPT: Walter Duncan

1997-WON 2 LOST 4

| 103 | $\gamma - won z$, | LUSI | 4 | | |
|-----|--------------------|------|------------|-----|----|
| 8 | Kentucky U. | 6 | Lexington | Oct | 2 |
| 0 | Ky Wesleyan | 4 | Winchester | Oct | 11 |
| 20 | Georgetown | 4 | Lexington | Oct | 23 |
| 0 | Vanderbilt | 50 | Nashville | Oct | 30 |
| 0 | Central U. | 18 | Lexington | Nov | 6 |
| 0 | Centre College | 36 | Lexington | Nov | 25 |
| 28 | | 118 | | | |
| COA | CH: Lyman B. Ea | ton | | | |
| | | | | | |

CAPT: Roscoe Severs

1898-WON 7, LOST 0

| 18 | Kentucky U. | 0 | Lexington | Oct | 1 |
|-----|-------------------|-----|------------|-----|----|
| 28 | Georgetown | 0 | Georgetown | Oct | 8 |
| 59 | Co.H.of 8th Mass. | 0 | Lexington | Oct | 15 |
| 16 | Louisville A.C. | 0 | Louisville | Oct | 29 |
| 6 | Centre College | 0 | Lexington | Nov | 5 |
| 17 | 160th Indiana | 0 | Lexington | Nov | 12 |
| 36 | Newcastle A.C. | 0 | Lexington | Nov | 19 |
| 180 | | 0 | | | |
| COA | CH: W.R. Bass | | | | |
| CAP | T: Roscoe Severs | | | | |
| | | | | | |
| 189 | 9-WON 5, LC |)ST | 2, TIED 2 | | |
| 23 | Kentucky U. | 6 | Lexington | Oct | 7 |
| | | | | | |

| 23 | Kenlucky U. | 0 | Lexingion | UCL | 1 |
|-----|------------------|----|-----------|-----|----|
| 18 | Miami (Ohio) | 5 | Lexington | Oct | 18 |
| 11 | Centre College | 11 | Danville | Oct | 21 |
| 0 | Tennessee | 12 | Knoxville | Nov | 4 |
| 0 | Central U. | 5 | Lexington | Nov | 11 |
| 34 | Georgetown | 0 | Lexington | Nov | 18 |
| 0 | Washington & Lee | 0 | Lexington | Nov | 21 |
| 6 | Washington & Lee | 0 | Lexington | Nov | 22 |
| 6 | Alumni | 5 | Lexington | Nov | 30 |
| 98 | | 44 | | | |
| COA | CH: W.R. Bass | | | | |

CAPT: A.S. Reese

1900-WON 4, LOST 6

| 6 | Cincinnati | 20 | Cincinnati | Sept | 29 |
|-----|---------------------|----|------------|------|----|
| 12 | Louisville YMCA | 6 | Lexington | Oct | 6 |
| 0 | Centre College | 5 | Danville | Oct | 13 |
| 0 | All-Kentucky | 5 | Lexington | Oct | 20 |
| #0 | Central U. | 6 | Lexington | Oct | 27 |
| 12 | Louisville YMCA | 0 | Louisville | Nov | 3 |
| 5 | Avondale | 11 | Lexington | Nov | 10 |
| 12 | Georgetown | 0 | Lexington | Nov | 17 |
| 0 | Central U. | 11 | Richmond | Nov | 24 |
| 12 | Kentucky U. | 0 | Lexington | Nov | 29 |
| 59 | | 64 | | | |
| COA | CH: W.H. Kiler | | | | |
| CAP | T: Wellington Scott | t | | | |

Forfeit

13 20 10

17

Nov

Nov 29

1901-WON 2, LOST 6, TIED 1

| 0 | Vanderbilt | 22 | Nashville | Oct | 5 |
|-----|-------------------|-----|-------------|-----|----|
| 0 | Cincinnati | 0 | Lexington | Oct | 12 |
| #17 | Georgetown | 0 | Georgetown | Oct | 19 |
| 0 | Kentucky U. | 27 | Lexington | Oct | 26 |
| 6 | Avondale A.C. | 17 | Cincinnati | Nov | 2 |
| 0 | Louisville YMCA | 11 | Louisville | Nov | 9 |
| *0 | Central U. | 5 | Lexington | Nov | 16 |
| 0 | Tennessee | 5 | Knoxville | Nov | 23 |
| 16 | Cincinnati | 0 | Lexington | Nov | 28 |
| 39 | | 87 | | | |
| COA | CH: W.H. Kiler CA | PT: | L.W. Martin | | |
| " | | | | | |

Between second teams * 1st year after consolidation of Central and Centre

1902-WON 3, LOST 5, TIED 1

| 190 |)2-WON 3, L | OST | 5, TIED 1 | | |
|-----|-----------------|-----|--------------|------|----|
| 22 | Q and C RR | 0 | Lexington | Sept | 27 |
| 11 | Miami (Ohio) | 5 | Lexington | Oct | 4 |
| 28 | Georgetown | 0 | Lexington | Oct | 18 |
| 0 | Nashville U. | 11 | Nashville | Oct | 25 |
| 0 | Mooney School | 23 | Murfreesboro | Oct | 27 |
| 0 | Central U. | 15 | Danville | Nov | 1 |
| 0 | Louisville YMCA | 17 | Louisville | Nov | 8 |
| 6 | Cincinnati | 6 | Lexington | Nov | 15 |
| 5 | Kentucky U. | 6 | Lexington | Nov | 27 |
| 72 | | 83 | | | |

COACH: E.N. McLeod

CAPT: John H.L. Vogt

17 Lexington 22 COACH: C.A. Wright CAPT: David Maddox 1904-WON 9, LOST 1 28 Paris A.C. 0 Lexington Sept 30 12 Indiana 0 Bloomington Oct 8 40 Central U. 12 0 Danville Oct 42 Berea College Lexinaton Oct 15 0 Bethany (W.Va.) 0 Lexington Oct 18 Cincinnati 11 Cincinnati Oct 22 11 K.M.I. 0 Lexington Nov 5 Georgetown 0 Georgetown Nov 12 19 81 Central U. 0 Lexington Nov 21 Kentucky U. 24 4 Lexington Nov 15 COACH: F.E. Schacht CAPT: J. White Guyn 1905-WON 6, LOST 3, TIED 1

0 Lexington

0 Lexington

0 Lexington

5 Lexington

0 Lexinaton

0 Lexington

0 Lexington Sept 25

10

17

Oct 3

Oct

Oct

Oct 24

Nov 2

Nov 7

Nov 26

| 52 | Cynthiana(Indep) | 0 | Lexington | Sept | 27 |
|----------|---|--------------------|---|--------------------------|---------------------------|
| 23 | Catlettsburg A.C. | 0 | Lexington | Sept | 30 |
| 0 | Indiana | 29 | Bloomington | Oct | 7 |
| 12 | K.M.I. | 4 | Lexington | Oct | 14 |
| 46 | Berea College | 0 | Lexington | Oct | 28 |
| 53 | Marshall College | 0 | Huntington | Nov | 2 |
| 0 | W. Virginia | 45 | Morgantown | Nov | 4 |
| #12 | Cumberland | 0 | Lexington | Nov | 11 |
| *0 | St. Louis | 82 | St. Louis | Nov | 18 |
| 11 | Central U. | 11 | Lexington | Nov | 25 |
| 209 | | 171 | | | |
| COA | CH: F.E. Schacht | | | | |
| CAP | T: Bill Kemper | | | | |
| # For | | | | | |
| | | n ata | und home | | |
| UK | coach and 1st tear | 11 510 | yeu nome | | |
| | | | | | |
| | <u>06-WON 4, L</u> | | | | |
| 0 | Vanderbilt | 28 | Nashville | Oct | |
| 48 | | | | | 6 |
| 16 | Eminence A.C. | 0 | Lexington | Oct | 6 13 |
| 0 | Eminence A.C. K.M.I. | 0 11 | Lexington | Oct Oct | - |
| | | - | | | 13 |
| 21 | K.M.I. | 11 | Lexington | Oct | 13 27 |
| 21 19 | K.M.I. Marietta | 11 16 | Lexington Lexington | Oct Nov | 13 27 2 |
| | K.M.I. Marietta Tennessee | 11 16 0 | Lexington Lexington Lexington | Oct Nov Nov | 13 27 2 10 |
| 19 | K.M.I. Marietta Tennessee Georgetown | 11 16 0 0 | Lexington Lexington Lexington Georgetown | Oct Nov Nov Nov | 13 27 2 10 24 |

COACH: J. White Guyn CAPT: Frank Paulin

1907-WON 9, LOST 1, TIED 1

| 17 | Ky. Wesleyan | 0 | Winchester | Sept | 21 |
|-----|-----------------|----|------------|------|----|
| #6 | Winchester A.C. | 0 | Lexington | Sept | 28 |
| 30 | Lou. Manual Tr. | 0 | Lexington | Sept | 28 |
| 0 | Vanderbilt | 40 | Nashville | Oct | 5 |
| 29 | Morris-Harvey | 0 | Lexington | Oct | 12 |
| 40 | Hanover | 0 | Lexington | Oct | 21 |
| 0 | Tennessee | 0 | Knoxville | Nov | 9 |
| 5 | Maryville | 2 | Maryville | Nov | 11 |
| 38 | Georgetown | 0 | Lexington | Nov | 1 |
| 11 | Centre College | 0 | Lexington | Nov | 28 |
| 5 | Kentucky U. | 0 | Lexington | Dec | 5 |
| 181 | | 12 | | | |

COACH: J. White Guyn CAPT: George Adair # Forfeit

| 1908-WON 4, LOST 3 | | | | | | | | | |
|--------------------|------------------|----|-----------|-----|----|--|--|--|--|
| 17 | Berea College | 0 | Lexington | Oct | 10 | | | | |
| 0 | Tennessee | 7 | Knoxville | Oct | 17 | | | | |
| 18 | Maryville | 0 | Maryville | Oct | 19 | | | | |
| 0 | Sewanee | 12 | Lexington | Oct | 31 | | | | |
| 0 | Michigan | 62 | Ann Arbor | Nov | 7 | | | | |
| 12 | Rose Polytechnic | 0 | Lexington | Nov | 14 | | | | |
| 40 | Centre College | 0 | Lexington | Nov | 26 | | | | |
| 87 | - | 81 | | | | | | | |

COACH: J. White Guyn

CAPT: George Hendrickson

| 09-WON 9, L | 051 | | | |
|--------------------|---|---|--|---|
| Ky. Wesleyan | 0 | Lexington | Sept | 25 |
| Berea College | 0 | Lexington | Oct | 2 |
| Illinois | 2 | Urbana | Oct | 9 |
| Tennessee | 0 | Lexington | Oct | 16 |
| N.C. A&M | 15 | Raleigh | Oct | 22 |
| Rose Polytechnic | 0 | Lexington | Oct | 28 |
| Georgetown | 6 | Georgetown | Nov | 3 |
| St. Mary's Col. | 0 | Lexington | Nov | 6 |
| Transylvania | 0 | Lexington | Nov | 13 |
| Centre College | 6 | Lexington | Nov | 25 |
| | 29 | | | |
| CH: E.R. Sweetland | d | | | |
| T: Dick Barbee | | | | |
| | Ky. Wesleyan Berea College Illinois Tennessee N.C. A&M Rose Polytechnic Georgetown St. Mary's Col. Transylvania Centre College CH: E.R. Sweetland | Ky. Wesleyan 0 Berea College 0 Illinois 2 Tennessee 0 N.C. A&M 15 Rose Polytechnic 0 Georgetown 6 St. Mary's Col. 0 Transylvania 0 Centre College 6 29 CH: E.R. Sweetland | Berea College 0 Lexington Illinois 2 Urbana Tennessee 0 Lexington N.C. A&M 15 Raleigh Rose Polytechnic 0 Lexington Georgetown 6 Georgetown St. Mary's Col. 0 Lexington Transylvania 0 Lexington Centre College 6 Lexington 29 CH: E.R. Sweetland | Ky. Wesleyan 0 Lexington Sept Berea College 0 Lexington Oct Illinois 2 Urbana Oct Tennessee 0 Lexington Oct N.C. A&M 15 Raleigh Oct Rose Polytechnic 0 Lexington Oct St. Mary's Col. 0 Lexington Nov St. Mary's Col. 0 Lexington Nov Carseylvania 0 Lexington Nov Certe College 6 Lexington Nov 29 CH: E.R. Sweetland Exected and the set of |

1910-WON 7, LOST 2

| 12 | Ohio U. | 0 | Lexington | Sept | 24 |
|-----|----------------|----|------------|------|----|
| 12 | Maryville Col. | 5 | Lexington | Oct | 1 |
| 11 | North Carolina | 0 | Lexington | Oct | 8 |
| 42 | Ky. Wesleyan | 0 | Winchester | Oct | 15 |
| 37 | Georgetown | 0 | Lexington | Oct | 22 |
| 10 | Tulane | 3 | Lexington | Oct | 29 |
| 10 | Tennessee | 0 | Knoxville | Nov | 5 |
| 0 | St. Louis | 9 | St. Louis | Nov | 12 |
| 6 | Centre College | 12 | Lexington | Nov | 24 |
| 140 | | 20 | | | |

COACH: E.R. Sweetland CAPT: Dick Webb

1911-WON 7, LOST 3

| 1911-WON 7, LOSI 3 | | | | | | | |
|--------------------|------------------|----|------------|------|----|--|--|
| 13 | Maryville | 0 | Lexington | Sept | 30 | | |
| 12 | Morris-Harvey | 0 | Lexington | Oct | 7 | | |
| 12 | Miami (Ohio) | 0 | Oxford | Oct | 14 | | |
| 17 | Lex. High School | 0 | Lexington | Oct | 21 | | |
| 0 | Cincinnati | 6 | Lexington | Oct | 28 | | |
| 18 | Georgetown | 0 | Georgetown | Nov | 4 | | |
| 0 | Vanderbilt | 18 | Nashville | Nov | 11 | | |
| 5 | Transylvania | 12 | Lexington | Nov | 18 | | |
| 8 | Centre College | 5 | Lexington | Nov | 23 | | |
| 12 | Tennessee | 0 | Lexington | Nov | 30 | | |
| 97 | | 41 | | | | | |
| ~~ * | OLL DD Dawalaaa | | | | | | |

COACH: P.P. Douglass CAPT: Tom Earle

| 191 | 2-WON 7, | LOST | 2 | | |
|-----|----------------|------|------------|------|----|
| 34 | Maryville Col. | 0 | Lexington | Sept | 28 |
| 13 | Marshall | 6 | Lexington | Oct | 5 |
| 8 | Miami (Ohio) | 13 | Lexington | Oct | 12 |
| 19 | Cincinnati | 13 | Cincinnati | Oct | 19 |
| 41 | Louisville | 0 | Lexington | Oct | 26 |
| 2 | V.M.I. | 3 | Lexington | Nov | 2 |
| 64 | Hanover | 0 | Lexington | Nov | 9 |
| 13 | Tennessee | 6 | Knoxville | Nov | 16 |
| 56 | YMI of Cincy | 0 | Cincinnati | Nov | 28 |
| 250 | | 41 | | | |

COACH: E.R. Sweetland

CAPT: W.C. Harrison

| | <u>13-WON 6,</u> | LOST | | | |
|-----|------------------|------|------------|------|----|
| 21 | Butler | 7 | Lexington | Sept | 27 |
| 0 | Illinois | 21 | Urbana | Oct | 4 |
| 21 | Ohio Northern | 0 | Lexington | Oct | 18 |
| 27 | Cincinnati | 7 | Lexington | Oct | 25 |
| 28 | Earlham | 10 | Lexington | Nov | 1 |
| 33 | Wilmington | 0 | Lexington | Nov | 8 |
| 20 | Louisville | 0 | Louisville | Nov | 22 |
| 7 | Tennessee | 13 | Lexington | Nov | 27 |
| 157 | | 58 | | | |
| | | | | | |

COACH: Alpha Brumage CAPT: Herschel Scott

COACH: Alpha Brumage

CAPT: Jim Park

328

1914-WON 5, LOST 3 87 Wilmington 0 Lexington Sept 26 80 Maryville 0 Lexington Oct 3 19 Mississippi A&M 13 Lexington Oct 17 81 Earlham 3 Lexington Oct 24 14 Cincinnati Oct 31 Cincinnati 7 6 Purdue 40 Lafayette Nov 7 42 Louisville 0 Lexington Nov 14 6 Tennessee 23 Knoxville Nov 26

03



FOOTBALL

1915-WON 6, LOST 1, TIED 1

| 33 | Butler | 0 | Lexington | Oct | 2 | |
|------------------------|-----------------|----|------------|-----|----|--|
| 54 | Earlham | 13 | Lexington | Oct | 9 | |
| 0 | Mississippi A&M | 12 | Starkville | Oct | 16 | |
| 7 | Sewanee | 7 | Lexington | Oct | 23 | |
| 27 | Cincinnati | 6 | Lexington | Oct | 30 | |
| 15 | Louisville | 0 | Louisville | Nov | 6 | |
| 7 | Purdue | 0 | Lexington | Nov | 13 | |
| 6 | Tennessee | 0 | Lexington | Nov | 25 | |
| 149 | | 38 | | | | |
| COA | CH: J.J. Tigert | | | | | |
| CAPT: Charles Schrader | | | | | | |

1916-WON 4, LOST 1, TIED 2

| 39 | Butler | 3 | Lexington | Sept | 30 |
|--------------------|-------------------|----|------------|------|----|
| 68 | Centre College | 0 | Lexington | Oct | 7 |
| 0 | Vanderbilt | 45 | Lexington | Oct | 14 |
| 0 | Sewanee | 0 | Lexington | Oct | 21 |
| 32 | Cincinnati | 0 | Cincinnati | Oct | 28 |
| 13 | Mississippi A&M | 3 | Lexington | Nov | 13 |
| 0 | Tennessee | 0 | Knoxville | Nov | 30 |
| 152 | | 51 | | | |
| COACH: J.J. Tigert | | | | | |
| CAP | T: Maury Crutcher | | | | |

1917-WON 3, LOST 5, TIED 1

| 33 | Butler | 0 | Lexington | Sept | 29 |
|-----|-----------------|----|-------------|------|----|
| 19 | Maryville | 0 | Lexington | Oct | 6 |
| 0 | Miami (Ohio) | 0 | Lexington | Oct | 13 |
| 0 | Vanderbilt | 5 | Lexington | Oct | 20 |
| 0 | Sewanee | 7 | Chattanooga | Oct | 27 |
| 0 | Centre College | 3 | Danville | Nov | 3 |
| 0 | Mississippi A&M | 14 | Starkville | Nov | 10 |
| 0 | Alabama | 27 | Lexington | Nov | 17 |
| 52 | Florida | 0 | Lexington | Nov | 29 |
| 104 | | 56 | | | |
| COA | CH: S.A. Boles | | | | |

COACH: S.A. Boles CAPT: John Brittain

| 191 | 8-WON | 2. | LOST | 1 |
|-----|-------|----|------|---|

| 24 | Indiana | 7 | Bloomington | Oct | 5 |
|------|-------------------|---------|-------------|-----|----|
| 0 | Vanderbilt | 33 | Nashville | Nov | 2 |
| 21 | Georgetown | 3 | Georgetown | Nov | 9 |
| #- | Centre College | - | Lexington | Nov | 30 |
| 45 | | 43 | | | |
| COA | CH: Andy Gill | | | | |
| CAP | T: John G. Heber | | | | |
| #(Ca | ncelled because o | f flu e | epidemic) | | |

1919-WON 3, LOST 4, TIED 1

| | /////////////////////////////////////// | 2021 | 7, 1169 1 | |
|-----|---|------|------------|-----|
| 12 | Georgetown | 0 | Lexington | Oct |
| 0 | Indiana | 24 | Lexington | Oct |
| 0 | Ohio State | 49 | Columbus | Oct |
| 6 | Sewanee | 0 | Sewanee | Oct |
| 0 | Vanderbilt | 0 | Lexington | Nov |
| 0 | Cincinnati | 7 | Cincinnati | Nov |
| 0 | Centre College | 56 | Danville | Nov |
| 13 | Tennessee | 0 | Lexington | Nov |
| 31 | | 136 | | |
| COA | CH: Andy Gill | | | |
| CAP | T: Tony Dishman | | | |
| | | | | |
| 102 | DO-WON 3 | LOST | 4 TIED 1 | |

| 192 | 20-WON 3, I | LOSI | 4, IED I | | |
|-----|-----------------|------|-----------|-----|----|
| 62 | S.P.U. | 0 | Lexington | Oct | 2 |
| 31 | Maryville | 0 | Lexington | Oct | 9 |
| 0 | Miami (Ohio) | 14 | Oxford | Oct | 16 |
| 6 | Sewanee | 6 | Lexington | Oct | 23 |
| 0 | Vanderbilt | 20 | Nashville | Oct | 30 |
| 7 | Cincinnati | 6 | Lexington | Nov | 6 |
| 0 | Centre College | 49 | Lexington | Nov | 13 |
| 7 | Tennessee | 14 | Knoxville | Nov | 25 |
| 111 | | 109 | | | |
| COA | CH: W.J. Juneau | | | | |
| CAP | T: Eger Murphee | | | | |

1921-WON 4, LOST 3, TIED 1

| 68 | Ky. Wesleyan | 0 | Lexington | Oct | 1 |
|-----|----------------|----|------------|-----|----|
| 28 | Marshall | 0 | Lexington | Oct | 8 |
| 14 | Vanderbilt | 21 | Lexington | Oct | 15 |
| 33 | Georgetown | 0 | Lexington | Oct | 22 |
| 0 | Sewanee | 6 | Louisville | Oct | 29 |
| 0 | Centre College | 55 | Danville | Nov | 5 |
| 14 | V.M.I. | 7 | Louisville | Nov | 12 |
| 0 | Tennessee | 0 | Lexington | Nov | 24 |
| 187 | | 89 | | | |
| | | | | | |



CAPT: Jim Server

| 16 | Marshall | 0 | Lexington | Sept | 30 |
|-----|----------------|----|------------|------|----|
| 15 | Cincinnati | 0 | Lexington | Oct | 7 |
| 73 | Louisville | 0 | Lexington | Oct | 14 |
| 40 | Georgetown | 6 | Georgetown | Oct | 21 |
| 7 | Sewanee | 0 | Lexington | Oct | 28 |
| 3 | Centre College | 27 | Lexington | Nov | 4 |
| 0 | Vanderbilt | 9 | Nashville | Nov | 11 |
| 6 | Alabama | 0 | Lexington | Nov | 18 |
| 7 | Tennessee | 14 | Knoxville | Nov | 30 |
| 167 | | 56 | | | |

1923-WON 4, LOST 3, TIED 2 0 Lexington 0 Cincinnati Sept 29 41 Marshall 14 Cincinnati Oct Oct 6 6 Lexington Wash. & Lee 13 6 20 27 28 Maryville Lexington Oct 0 35 Georgetown 0 Lexington Oct 10 Danville 3 10 17 0 Centre College Nov 8 Alabama 16 Tuscaloosa Nov Georgia Tech 3 3 Atlanta Nov 18 Lexington 29 0 Nov Tennessee 53

135 COACH: J.J. Winn CAPT: Dell Ramsey

| 192 | 24-WON 4, L | osi | 5 | | |
|-----|--------------------|-----|------------|-----|----|
| 29 | Louisville | 0 | Lexington | Oct | 4 |
| 42 | Georgetown | 0 | Lexington | Oct | 11 |
| 7 | Wash. & Lee | 10 | Lexington | Oct | 18 |
| 7 | Sewanee | 0 | Lexington | Oct | 25 |
| 0 | Centre College | 7 | Lexington | Nov | 1 |
| 7 | Alabama | 42 | Tuscaloosa | Nov | 8 |
| 3 | V.M.I. | 10 | Lexington | Nov | 15 |
| 27 | Tennessee | 6 | Knoxville | Nov | 27 |
| 7 | W. Va. Wesleyan | 24 | Charleston | Dec | 6 |
| 129 | | 99 | | | |
| COA | CH: Fred J. Murphy | y | | | |
| CAP | T: Curtis Sanders | | | | |

1925-WON 6. LOST 3

| 92 | 25-WON 6, | LOSI | 3 | | |
|----|----------------|------|------------|------|----|
| 13 | Maryville | 6 | Lexington | Sept | 26 |
| 0 | Chicago | 9 | Chicago | Oct | 3 |
| 19 | Clemson | 6 | Lexington | Oct | 10 |
| 0 | Wash. & Lee | 25 | Lexington | Oct | 17 |
| 14 | Sewanee | 0 | Lexington | Oct | 24 |
| 16 | Centre College | 0 | Danville | Oct | 31 |
| 0 | Alabama | 31 | Birmingham | Nov | 4 |
| 7 | V.M.I. | 0 | Charleston | Nov | 14 |
| 23 | Tennessee | 20 | Lexington | Nov | 26 |
| 92 | | 97 | | | |

COACH: Fred J. Murphy CAPT: Ab Kirwan

4

11 18 25

1 8

15 27

84

1

1926-WON 2, LOST 6, TIED 1

| | | | •/ | | |
|-----|-------------------|----|--------------|-----|----|
| 25 | Maryville | 0 | Lexington | Oct | 2 |
| 6 | Indiana | 14 | Bloomington | Oct | 9 |
| 13 | Wash. & Lee | 14 | Lexington | Oct | 16 |
| 18 | Florida | 13 | Jacksonville | Oct | 23 |
| 13 | Va. Tech | 13 | Lexington | Oct | 30 |
| 0 | Alabama | 14 | Birmingham | Nov | 6 |
| 9 | V.M.I. | 10 | Charleston | Nov | 13 |
| 0 | Centre College | 7 | Lexington | Nov | 20 |
| 0 | Tennessee | 6 | Knoxville | Nov | 25 |
| 84 | | 91 | | | |
| 202 | CH. Fred J. Murpl | hv | | | |

COA urphy CAPT: Frank Smith

19

| 192 | 27-WON 3, | LOST | 6, TIED 1 | | |
|-----|----------------|------|--------------|------|----|
| 6 | Maryville | 6 | Lexington | Sept | 24 |
| 0 | Indiana | 21 | Lexington | Oct | 1 |
| 13 | Ky. Wesleyan | 7 | Lexington | Oct | 8 |
| 6 | Florida | 27 | Jacksonville | Oct | 15 |
| 0 | Wash. & Lee | 25 | Lexington | Oct | 22 |
| 6 | Vanderbilt | 34 | Nashville | Oct | 29 |
| 6 | Alabama | 21 | Birmingham | Nov | 5 |
| 25 | V.M.I. | 0 | Charleston | Nov | 12 |
| 53 | Centre College | 0 | Danville | Nov | 19 |
| 0 | Tennessee | 20 | Lexington | Nov | 24 |
| 115 | | 161 | | | |

115 ~ age

| CUACE | i: nany Gama |
|-------|--------------|
| CAPT: | Charles Wert |

| 61 | Carson-Newman | 0 | Lexington | Oct | 6 | |
|-----|----------------|----|------------|-----|----|--|
| 6 | Wash. & Lee | 0 | Lexington | Oct | 13 | |
| 0 | Northwestern | 7 | Evanston | Oct | 20 | |
| 8 | Centre College | 0 | Lexington | Oct | 27 | |
| 7 | Vanderbilt | 14 | Nashville | Nov | 3 | |
| 0 | Alabama | 14 | Montgomery | Nov | 10 | |
| 18 | V.M.I. | 6 | Lexington | Nov | 17 | |
| 0 | Tennessee | 0 | Knoxville | Nov | 29 | |
| 100 | | 41 | | | | |

100 COACH: Harry Gamage

CAPT: Claire Dees

| 192 | 29-WON 6, L | OSI | 1, TIED 1 | | |
|-----|----------------|-----|------------|-----|----|
| 40 | Maryville* | 0 | Lexington | Oct | 5 |
| 20 | Wash. & Lee | 6 | Lexington | Oct | 12 |
| 58 | Carson-Newman | 0 | Lexington | Oct | 19 |
| 33 | Centre College | 0 | Danville | Oct | 26 |
| 44 | Clemson | 6 | Lexington | Nov | 2 |
| 13 | Alabama | 24 | Montgomery | Nov | 9 |
| 23 | V.M.I. | 12 | Lex. Va. | Nov | 16 |
| 6 | Tennessee | 6 | Lexington | Nov | 28 |
| 237 | | 54 | | | |

COACH: Harry Gamage CAPT: Ed Covington

| 19: | 30-WON 5, | LOST | 3 | | |
|-----|-------------|------|-----------|-----|----|
| 37 | Sewanee* | 0 | Lexington | Oct | 4 |
| 57 | Maryville | 0 | Lexington | Oct | 11 |
| 33 | Wash. & Lee | 14 | Lexington | Oct | 18 |
| 47 | Virginia | 0 | Lexington | Oct | 25 |
| 0 | Alabama | 19 | Lexington | Nov | 1 |
| 7 | Duke | 14 | Durham | Nov | 8 |
| 26 | V.M.I. | 0 | Lexington | Nov | 15 |
| 0 | Tennessee | 8 | Knoxville | Nov | 27 |
| 207 | | 55 | | | |

COACH: Harry Gamage CAPT: L.G. Forquer

1931-WON 5. LOST 2. TIED 2

| 17. | 1931 - WON 5, LOSI 2, HED 2 | | | | | | | | |
|-----|-----------------------------|----|--------------|-----|----|--|--|--|--|
| 19 | Maryville | 0 | Lexington | Oct | 3 | | | | |
| 45 | Wash. & Lee | 0 | Lexington | Oct | 10 | | | | |
| 6 | Maryland | 6 | College Park | Oct | 17 | | | | |
| 20 | Virginia Tech | 6 | Lexington | Oct | 24 | | | | |
| 7 | Alabama | 9 | Tuscaloosa | Oct | 31 | | | | |
| 0 | Duke | 7 | Lexington | Nov | 7 | | | | |
| 20 | V.M.I. | 12 | Lex. Va. | Nov | 14 | | | | |
| 6 | Tennessee | 6 | Lexington | Nov | 26 | | | | |
| 7 | Florida | 2 | Jacks'ville | Dec | 5 | | | | |
| 130 | | 52 | | | | | | | |

COACH: Harry Gamage

CAPT: Ralph Wright

| 193 | 1932-WON 4, LOST 5 | | | | | | | |
|-----|--------------------|----|------------|------|----|--|--|--|
| 23 | V.M.I. | 0 | Lexington | Sept | 24 | | | |
| 18 | Sewanee | 0 | Lexington | Oct | 1 | | | |
| 12 | Georgia Tech | 6 | Atlanta | Oct | 8 | | | |
| 53 | Wash. & Lee | 7 | Lexington | Oct | 15 | | | |
| 0 | Virginia Tech | 7 | Blacksburg | Oct | 22 | | | |
| 7 | Alabama | 12 | Lexington | Oct | 29 | | | |
| 0 | Duke | 13 | Durham | Nov | 5 | | | |
| 3 | Tulane | 6 | Lexington | Nov | 12 | | | |
| 0 | Tennessee | 26 | Knoxville | Nov | 24 | | | |
| 116 | | 77 | | | | | | |

COACH: Harry Gamage CAPT: Bud Davidson

| 193 | 3-WON 5, | LOST | 5 | | |
|-----|--------------|------|-------------|------|----|
| 46 | Maryville | 2 | Lexington | Sept | 23 |
| 7 | Sewanee | 0 | Lexington | Sept | 30 |
| 7 | Georgia Tech | 6 | Lexington | Oct | 7 |
| 3 | Cincinnati | 0 | Cincinnati | Oct | 14 |
| 0 | Wash. & Lee | 7 | Roanoke | Oct | 21 |
| 7 | Duke | 14 | Lexington | Oct | 28 |
| 0 | Alabama | 20 | Birmingham | Nov | 4 |
| 21 | V.M.I. | 6 | Lexington | Nov | 11 |
| 0 | Tulane | 34 | New Orleans | Nov | 18 |
| 0 | Tennessee | 27 | Lexington | Nov | 30 |
| 91 | | 116 | | | |
| | | | | | |

CAPT: Howard Kreuter

| 1 7 4 | 54-WUN 5, | LOSI | 5 | | |
|-------|-------------|------|-------------|------|----|
| 26 | Maryville | 0 | Lexington | Sept | 22 |
| 0 | Wash. & Lee | 7 | Lexington | Sept | 29 |
| 27 | Cincinnati | 0 | Cincinnati | Oct | 6 |
| 7 | Clemson | 0 | Lexington | Oct | 13 |
| 0 | N. Carolina | 6 | Chapel Hill | Oct | 20 |
| 9 | Auburn | 0 | Lexington | Oct | 27 |

| 14 | Alabama | 34 | Lexington | Nov | 3 |
|------------------|----------------|----|-----------|-----|----|
| 33 | Southwestern | 0 | Memphis | Nov | 10 |
| 7 | Tulane | 20 | Lexington | Nov | 17 |
| 0 | Tennessee | 19 | Knoxville | Nov | 29 |
| 123 | | 86 | | | |
| COA | CH: C.A. Wynne | | | | |
| CAPT: Joe Rupert | | | | | |

1935-WON 5, LOST 4

| 60 | Maryville | 0 | Lexington | Sept | 21 |
|-----|----------------|----|-------------|------|----|
| 21 | Xavier (Ohio)* | 7 | Cincinnati | Sept | 27 |
| 6 | Ohio State | 19 | Columbus | Oct | 5 |
| 25 | Georgia Tech | 6 | Lexington | Oct | 12 |
| 0 | Auburn | 23 | Montgomery | Oct | 19 |
| 0 | Alabama | 13 | Birmingham | Nov | 2 |
| 15 | Florida | 6 | Lexington | Nov. | 9 |
| 13 | Tulane | 20 | New Orleans | Nov | 16 |
| 27 | Tennessee | 0 | Lexington | Nov | 28 |
| 152 | | 88 | | | |
| COA | CH: C.A. Wynne | | | | |
| CAP | T: Jim Long | | | | |

1936-WON 6, LOST 4

| 54 | Maryville | 3 | Lexington | Sept | 19 |
|-----|----------------|----|------------|------|----|
| 21 | Xavier (Ohio)* | 0 | Cincinnati | Sept | 25 |
| 38 | V.M.I. | 0 | Lexington | Oct | 3 |
| 0 | Georgia Tech | 34 | Atlanta | Oct | 10 |
| 39 | Wash. & Lee | 7 | Lex. Va. | Oct | 17 |
| 7 | Florida | 0 | Lexington | Oct | 24 |
| 0 | Alabama | 14 | Lexington | Oct | 31 |
| 7 | Manhattan | 13 | N.Y. City | Nov | 7 |
| 7 | Clemson | 6 | Lexington | Nov | 14 |
| 6 | Tennessee | 7 | Knoxville | Nov | 26 |
| 179 | | 84 | | | |
| | | | | | |

COACH: C.A. Wynne CAPT: Stan Nevers

1937-WON 4. LOST 6

| | | | • | | |
|----|----------------|-----|-------------|------|----|
| 0 | Vanderbilt | 12 | Nashville | Sept | 25 |
| 6 | Xavier (Ohio) | 0 | Cincinnati | Oct | 2 |
| 0 | Georgia Tech | 32 | Lexington | Oct | 9 |
| 41 | Wash. & Lee | 6 | Lexington | Oct | 16 |
| 19 | Manhattan | 0 | Lexington | Oct | 23 |
| 0 | Alabama | 41 | Tuscaloosa | Oct | 30 |
| 27 | South Carolina | 7 | Lexington | Nov | 6 |
| 0 | Boston College | 13 | Boston | Nov | 13 |
| 0 | Tennessee | 13 | Lexington | Nov | 25 |
| 0 | Florida | 6 | Gainesville | Dec | 4 |
| 93 | | 130 | | | |

COACH: C.A. Wynne CAPT: Joe Hagan

1938-WON 2, LOST 7

| 46 | Maryville | 7 | Lexington | Sept | 24 |
|-----|---------------|-----|------------|------|----|
| 66 | Oglethorpe | 0 | Lexington | Oct | 1 |
| 7 | Vanderbilt | 14 | Lexington | Oct | 8 |
| 0 | Wash. & Lee | 8 | Lexington | Oct | 15 |
| 7 | Xavier (Ohio) | 26 | Cincinnati | Oct | 22 |
| 6 | Alabama | 26 | Lexington | Oct | 29 |
| 18 | Georgia Tech | 19 | Atlanta | Nov | 5 |
| 0 | Clemson | 14 | Lexington | Nov | 12 |
| 0 | Tennessee | 46 | Knoxville | Nov | 24 |
| 150 | | 160 | | | |

COACH: A.D. Kirwan

CAPT: John S. Hinkebein

| 193 | 39-WON 6, | LOST | 2, TIED 1 | | |
|-----|----------------|------|------------|------|----|
| 21 | V.M.I. | 0 | Lexington | Sept | 30 |
| 21 | Vanderbilt | 13 | Nashville | Oct | 7 |
| 59 | Ogelthorpe | 0 | Lexington | Oct | 14 |
| 13 | Georgia | 6 | Louisville | Oct | 21 |
| 21 | Xavier (Ohio) | 0 | Cincinnati | Oct | 28 |
| 7 | Alabama | 7 | Birmingham | Nov | 4 |
| 6 | Georgia Tech | 13 | Atlanta | Nov | 11 |
| 13 | West Virginia | 6 | Lexington | Nov | 18 |
| 0 | Tennessee | 19 | Lexington | Nov | 30 |
| 161 | | 64 | | | |
| COA | CH. A D Kinwan | | | | |

CAPT: Joe Shepherd

OACH: A.D. Kirwan

COACH: Harry Gamage

1934-WON 5. LOST 5



Sept 21 Sept 27

19 Oct

26 Oct Nov 2

9

16

Oct 5

Oct 12

Nov

Nov

Nov 23



16

23

FOOTBALL



1950 SEC Champions, Sugar Bowl Champions, National Champions (Sagarin Ratings)

1940-WON 5, LOST 3, TIED 2

| 59 | Baldwin-Wallace | 7 | Lexington | | | | |
|--------------------|-------------------|-----|------------|--|--|--|--|
| 13 | Xavier (Ohio) | 0 | Cincinnati | | | | |
| 47 | Wash. & Lee | 12 | Lexington | | | | |
| 7 | Vanderbilt | 7 | Nashville | | | | |
| 24 | Geo. Washington | 0 | Lexington | | | | |
| 7 | Georgia | 7 | Athens | | | | |
| 0 | Alabama | 25 | Lexington | | | | |
| 26 | Georgia Tech | 7 | Louisville | | | | |
| 7 | West Virginia | 9 | Morgantown | | | | |
| 0 | Tennessee | 33 | Knoxville | | | | |
| 190 | | 107 | | | | | |
| COACH: A.D. Kirwan | | | | | | | |
| CAP | CAPT: John Eibner | | | | | | |

| 194 | 41-WON 5, | LOST | 4 | | | | | | |
|-----|--------------------|------|------------|------|----|--|--|--|--|
| 37 | Virginia Tech | 14 | Louisville | Sept | 27 | | | | |
| 7 | Wash. & Lee | 0 | Lex. Va. | Oct | 4 | | | | |
| 15 | Vanderbilt | 39 | Lexington | Oct | 11 | | | | |
| 21 | Xavier (Ohio) | 6 | Cincinnati | Oct | 18 | | | | |
| 18 | West Virginia | 6 | Lexington | Oct | 25 | | | | |
| 0 | Alabama | 30 | Tuscaloosa | Nov | 1 | | | | |
| 13 | Georgia Tech | 20 | Atlanta | Nov | 8 | | | | |
| 33 | Southwestern | 19 | Lexington | Nov | 15 | | | | |
| 7 | Tennessee | 20 | Lexington | Nov | 22 | | | | |
| 151 | | 203 | | | | | | | |
| COA | COACH: A.D. Kirwan | | | | | | | | |

CAPT: None

1942-WON 3, LOST 6, TIED 1

| 6 | Georgia | 7 | Louisville | Sept | 19 | | |
|----------------------|-----------------|-----|------------|------|----|--|--|
| 35 | Xavier (Ohio) | 19 | Cincinnati | Sept | 25 | | |
| 53 | Wash. & Lee | 0 | Lexington | Oct | 3 | | |
| 6 | Vanderbilt | 7 | Lexington | Oct | 10 | | |
| 21 | Virginia Tech | 21 | Roanoke | Oct | 17 | | |
| 0 | Alabama | 14 | Lexington | Oct | 24 | | |
| 27 | Geo. Washington | 6 | Wash. D.C. | Oct | 30 | | |
| 7 | Georgia Tech | 47 | Atlanta | Nov | 7 | | |
| 0 | West Virginia | 7 | Lexington | Nov | 14 | | |
| 0 | Tennessee | 26 | Knoxville | Nov | 21 | | |
| 155 | | 154 | | | | | |
| COACH: A.D. Kirwan | | | | | | | |
| CAPT: Charles Walker | | | | | | | |
| | | | | | | | |

1943-NO TEAM (WAR YEAR)

| 194 | 44-WON 3, | LOSI | 0 | | | | |
|-----|-------------------|------|------------|------|----|--|--|
| 27 | Mississippi* | 7 | Lexington | Sept | 23 | | |
| 13 | Tennessee | 26 | Knoxville | Sept | 30 | | |
| 0 | Michigan State | 2 | Lexington | Oct | 7 | | |
| 12 | Georgia | 13 | Athens | Oct | 13 | | |
| 26 | V.M.I. | 2 | Lexington | Oct | 20 | | |
| 0 | Alabama | 41 | Montgomery | Oct | 27 | | |
| 0 | Miss. State | 26 | Memphis | Nov | 4 | | |
| 40 | West Virginia | 9 | Lexington | Nov | 12 | | |
| 7 | Tennessee | 21 | Lexington | Nov | 25 | | |
| 125 | | 147 | | | | | |
| 004 | COACH: A D Kinuon | | | | | | |

ACH: A.D. Kirwan CAPT: Jim Little

| 194 | 45-WON 2, | LOST | 8 | | |
|--|---|--------------------------------|---|---------------------------|---------------------|
| 7 | Mississippi | 21 | Memphis | Sept | 21 |
| 13 | Cincinnati | 7 | Lexington | Sept | 29 |
| 6 | Michigan State | 7 | E. Lansing | Oct | 6 |
| 6 | Georgia | 48 | Lexington | Oct | 13 |
| 6 | Vanderbilt | 19 | Nashville | Oct | 20 |
| 7 | Cincinnati | 16 | Cincinnati | Oct | 27 |
| 19 | Alabama | 60 | Louisville | Nov | 3 |
| 19 | West Virginia | 6 | Morgantown | Nov | 10 |
| 13 | Marquette | 19 | Lexington | Nov | 17 |
| 0 | Tennessee | 14 | Lexington | Nov | 24 |
| | | 0.43 | | | |
| 96 | | 217 | | | |
| | CH: Bernie Shivel | | | | |
| COA | CH: Bernie Shivel T: Roger Yost | | | | |
| COA | | | | | |
| COA | | ly | 13 | | |
| COA | T: Roger Yost | ly | 3 Lexington | Sept | 21 |
| COA CAP | T: Roger Yost | ly LOS1 | | Sept Sept | 21 28 |
| COA CAP 194 20 | T: Roger Yost 46-WON 7, I Mississippi* | ly LOS1 7 | Lexington | | |
| COA CAP 194 20 26 | T: Roger Yost 46 – WON 7, I Mississippi* Cincinnati | ly LOS1 7 7 | Lexington Cincinnati | Sept | 28 |
| COA CAP 194 20 26 70 | T: Roger Yost 46-WON 7, Mississippi* Cincinnati Xavier (Ohio)* | ly 1051 7 7 0 | Lexington Cincinnati Lexington | Sept Oct | 28 5 |
| COA CAP 20 26 70 13 | T: Roger Yost 46-WON 7, Mississippi* Cincinnati Xavier (Ohio)* Georgia | LOS1 7 7 0 28 | Lexington Cincinnati Lexington Athens | Sept Oct Oct | 28 5 11 |
| COA CAP 20 26 70 13 10 | T: Roger Yost 46 – WON 7, J Mississippi* Cincinnati Xavier (Ohio)* Georgia Vanderbilt | LOS1 7 7 0 28 7 | Lexington Cincinnati Lexington Athens Lexington | Sept Oct Oct Oct | 28 5 11 19 |

| | ooorgia | | 7 10110 | 000 |
|----|----------------|----|------------|-----|
| 10 | Vanderbilt | 7 | Lexington | Oct |
| 7 | Alabama | 21 | Montgomery | Oct |
| 39 | Michigan State | 14 | Lexington | Nov |
| 35 | Marquette | 0 | Milwaukee | Nov |
| 13 | West Virginia | 0 | Lexington | Nov |
| 0 | Tennessee | 7 | Knoxville | Nov |

91

233 COACH: Paul Bryant

CAPT: Phil Cutchin 1947-WON 8 105T 3

| 194 | 47-WON 8, L | .051 | 3 | | |
|-----|-----------------|-------|------------|------|----|
| 7 | Mississippi | 14 | Oxford | Sept | 20 |
| 20 | Cincinnati* | 0 | Lexington | Sept | 27 |
| 20 | Xavier (Ohio)* | 7 | Cincinnati | Oct | 4 |
| 26 | Georgia* | 0 | Lexington | Oct | 11 |
| 14 | Vanderbilt | 0 | Nashville | Oct | 18 |
| 7 | Michigan State | 6 | E. Lansing | Oct | 25 |
| 0 | Alabama | 13 | Lexington | Nov | 1 |
| 15 | West Virginia | 6 | Morgantown | Nov | 8 |
| 36 | Evansville | 0 | Lexington | Nov | 15 |
| 6 | Tennessee | 13 | Lexington | Nov | 22 |
| | GREAT | r lak | ES BOWL | | |
| 24 | Villanova | 14 | Cleveland | Dec | 6 |
| 175 | | 73 | | | |
| COA | CH: Paul Bryant | | | | |
| CAP | T: Bill Moseley | | | | |
| | | | | | |
| 194 | 18-WON 5, L | OS1 | 3, TIED 2 | | |
| 48 | Xavier (Ohio)* | 7 | Lexington | Sept | 25 |
| 7 | Mississippi* | 20 | Lexington | Oct | 2 |
| 12 | Georgia | 35 | Athens | Oct | 9 |

| 12 | Georgia | 35 | Athens | Oct | 9 |
|--------------------|--------------|-----|------------|-----|----|
| 7 | Vanderbilt | 26 | Lexington | Oct | 16 |
| 25 | Marquette | 0 | Milwaukee | Oct | 23 |
| 28 | Cincinnati | 7 | Cincinnati | Oct | 30 |
| 13 | Villanova | 13 | Lexington | Nov | 6 |
| 34 | Florida | 15 | Lexington | Nov | 13 |
| 0 | Tennessee | 0 | Knoxville | Nov | 20 |
| 25 | Miami (Fla)* | 5 | Miami | Nov | 26 |
| 199 | | 128 | | | |
| COACH: Paul Bryant | | | | | |

CAPT: George Blanda

| 1949-WON 9, LOST 3 | | | | | | | |
|--------------------|---------------------|-------|---------------------|------|---------|--|--|
| 71 | Miss. Southern* | 7 | Lexington | Sept | 17 | | |
| 19 | LSU* | 0 | Baton Rouge | Sept | 24 | | |
| 47 | Mississippi | Ő | Oxford | Oct | 1 | | |
| 25 | Georgia* | 0 | Lexington | Oct | 8 | | |
| 44 | The Citadel* | 0 | Lexington | Oct | 15 | | |
| 7 | SMU | 20 | Dallas | Oct | 22 | | |
| 14 | Cincinnati | 7 | Lexington | Oct | 29 | | |
| 21 | Xavier (Ohio) | 7 | Cincinnati | Nov | 23 | | |
| 35 | Florida* | 0 | Tampa | Nov | 12 | | |
| 0 | Tennessee | 6 | Lexington | Nov | 19 | | |
| 21 | Miami (Fla)* | 6 | Miami | Nov | 25 | | |
| 21 | | - | BOWL | INUV | 20 | | |
| 13 | Santa Clara | 21 | Miami | Jan | 2 | | |
| 317 | | 74 | | oun | - | | |
| | CH: Paul Bryant | | | | | | |
| CAP | T: Harry Ulinski, D | ick H | Holway | | | | |
| 104 | 0-WON 11, | 100 | ST 1 | | | | |
| 25 | North Texas St.* | 0 | Lexington | Sept | 16 | | |
| 14 | LSU* | Ő | Lexington | Sept | 23 | | |
| 27 | Mississippi* | 0 | Lexington | Sept | 30 | | |
| 40 | Dayton* | 0 | Lexington | Oct | 7 | | |
| 40 | Cincinnati* | 7 | Lexington | Oct | 14 | | |
| 34 | Villanova | 7 | Philadelphia | Oct | 21 | | |
| 28 | Georgia Tech | 14 | Atlanta | Oct | 28 | | |
| 20 40 | Florida | 6 | | | 20 4 | | |
| 40 48 | | 21 | Lexington | Nov | 4 11 | | |
| 40 83 | Miss. State | 21 | Starkville | Nov | 18 | | |
| 03 0 | North Dakota | 7 | Lexington | Nov | 25 | | |
| 0 | Tennessee | | Knoxville MPIONS | Nov | 20 | | |
| | | | BOWL | | | | |
| 13 | Oklahoma | 7 | New Orleans | Jan | 1 | | |
| 393 | Okialiolila | 69 | New Orleans | Jan | | | |
| | CH: Paul Bryant | 03 | | | | | |
| | TS: Bob Gain, Will | our J | amerson | | | | |
| 0/4 | | Jui U | amoroom | | | | |
| | 51-WON 8, L | | | | | | |
| 72 | Tennessee Tech | 13 | Lexington | Sept | 15 | | |
| 6 | Texas | 7 | Austin | Sept | 22 | | |
| 17 | Mississippi | 21 | Oxford | Sept | 29 | | |
| 7 | Georgia Tech | 13 | Lexington | Oct | 6 | | |
| 27 | Miss. State* | 0 | Lexington | Oct | 13 | | |
| 35 | Villanova* | 13 | Lexington | Oct | 20 | | |
| 14 | Florida | 6 | Gainesville | Oct | 27 | | |
| 32 | Miami (Fla) | 0 | Lexington | Nov | 3 | | |
| 37 | Tulane | 0 | New Orleans | Nov | 10 | | |
| 47 | Geo. Washington | 13 | Lexington | Nov | 17 | | |
| 0 | Tennessee | 28 | Lexington | Nov | 24 | | |
| | COT | TON | IBOWL | | | | |
| 20 | Texas Christian | 7 | Dallas | Jan | 1 | | |
| 314 | | 121 | | | | | |
| COA | COACH: Paul Bryant | | | | | | |

CAPTS: Vito Parilli, Doug Moseley

| 19: | 52-WON 5, | LOST | 4, TIED 2 | | |
|-----|--------------|------|--------------|------|----|
| 6 | Villanova* | 25 | Lexington | Sept | 20 |
| 13 | Mississippi | 13 | Lexington | Sept | 27 |
| 10 | Texas A&M* | 7 | College Sta. | Oct | 4 |
| 7 | LSU | 34 | Lexington | Oct | 11 |
| 14 | Miss. State | 27 | Starkville | Oct | 18 |
| 14 | Cincinnati | 6 | Cincinnati | Oct | 25 |
| 29 | Miami (Fla)* | 0 | Miami | Oct | 31 |

| 27 | Tulane | 6 | Lexington | Nov | 8 |
|-----|-----------|-----|-------------|-----|----|
| 27 | Clemson | 14 | Lexington | Nov | 15 |
| 14 | Tennessee | 14 | Knoxville | Nov | 22 |
| 0 | Florida | 27 | Gainesville | Dec | 6 |
| 161 | | 173 | | | |

COACH: Paul Bryant CAPT: John Griggs

| 195 | 53-WON 7, | LOST | 2, TIED 1 | | |
|-----|---------------|------|-------------|------|----|
| 6 | Texas A&M* | 7 | Lexington | Sept | 19 |
| 6 | Mississippi | 22 | Oxford | Sept | 26 |
| 26 | Florida* | 13 | Lexington | Oct | 3 |
| 6 | LSU* | 6 | Baton Rouge | Oct | 10 |
| 32 | Miss. State* | 13 | Lexington | Oct | 17 |
| 19 | Villanova* | 0 | Lexington | Oct | 24 |
| 19 | Rice* | 13 | Houston | Oct | 31 |
| 40 | Vanderbilt | 14 | Nashville | Nov | 7 |
| 20 | Memphis State | 7 | Lexington | Nov | 14 |
| 27 | Tennessee | 21 | Lexington | Nov | 21 |
| 201 | | 116 | | | |
| | | | | | |

COACH: Paul Bryant CAPTS: Ray Correll, Tommy Adkins

1954-WON 7, LOST 3

| 0 | Maryland | 20 | Lexington | Sept | 18 |
|-----|---------------|-----|-------------|------|----|
| 9 | Mississippi | 28 | Memphis | Sept | 25 |
| 7 | LSU* | 6 | Lexington | Oct | 2 |
| 21 | Auburn* | 14 | Lexington | Oct | 9 |
| 7 | Florida | 21 | Gainesville | Oct | 16 |
| 13 | Georgia Tech | 6 | Atlanta | Oct | 23 |
| 28 | Villanova | 3 | Lexington | Oct | 30 |
| 19 | Vanderbilt | 7 | Lexington | Nov | 6 |
| 33 | Memphis State | 7 | Lexington | Nov | 13 |
| 14 | Tennessee | 13 | Knoxville | Nov | 20 |
| 151 | | 125 | | | |
| | | | | | |

COACH: Blanton Collier

CAPTS: Harry Kirk, Joe Koch

1955-WON 6, LOST 3, TIED 1

| 7 | LSU* | 19 | Baton Rouge | Sept | 17 |
|-----|---------------|-----|-------------|------|----|
| 21 | Mississippi* | 14 | Lexington | Sept | 24 |
| 28 | Villanova* | 0 | Lexington | Oct | 1 |
| 14 | Auburn | 14 | Birmingham | Oct | 8 |
| 14 | Miss. State* | 20 | Lexington | Oct | 15 |
| 10 | Florida* | 7 | Lexington | Oct | 22 |
| 20 | Rice | 16 | Lexington | Oct | 29 |
| 0 | Vanderbilt | 34 | Nashville | Nov | 5 |
| 41 | Memphis State | 7 | Lexington | Nov | 12 |
| 23 | Tennessee | 0 | Lexington | Nov | 19 |
| 185 | | 117 | | | |

COACH: Blanton Collier

CAPTS: Bob Hardy, Howard Schnellenberger

1956-WON & LOST 4

| 174 | , o won o | LOSI | | | |
|-----|---------------|------|--------------|------|----|
| 6 | Georgia Tech | 14 | Lexington | Sept | 22 |
| 7 | Mississippi | 37 | Memphis | Sept | 29 |
| 17 | Florida | 8 | Gainesville | Oct | 6 |
| 0 | Auburn* | 13 | Lexington | Oct | 13 |
| 14 | LSU* | 0 | Lexington | Oct | 20 |
| 14 | Georgia | 7 | Athens | Oct | 27 |
| 14 | Maryland | 0 | College Park | Nov | 3 |
| 7 | Vanderbilt | 6 | Lexington | Nov | 10 |
| 33 | Xavier (Ohio) | 0 | Lexington | Nov | 17 |
| 7 | Tennessee | 20 | Knoxville | Nov | 24 |
| 119 | | 105 | | | |
| | | | | | |

COACH: Blanton Collier

CAPTS: Dave Kuhn, Roger Pack

1957-WON 3, LOST 7

| 0 | Georgia Tech | 13 | Atlanta | Sept | 21 |
|-----|---------------|-----|-------------|------|----|
| 0 | Mississippi* | 15 | Lexington | Sept | 28 |
| 7 | Florida* | 14 | Lexington | Oct | 5 |
| 0 | Auburn | 6 | Auburn | Oct | 12 |
| 0 | LSU* | 21 | Baton Rouge | Oct | 19 |
| 14 | Georgia* | 33 | Lexington | Oct | 26 |
| 53 | Memphis State | 7 | Lexington | Nov | 2 |
| 7 | Vanderbilt | 12 | Nashville | Nov | 9 |
| 27 | Xavier (Ohio) | 0 | Lexington | Nov | 16 |
| 20 | Tennessee | 6 | Lexington | Nov | 23 |
| 128 | | 127 | | | |

COACH: Blanton Collier

CAPTS: Bob Collier, Kenny Robertson



3

10

17

24

31

7

14

21

FOOTBALL

14 Vanderbilt

28 Florida

7 Tennessee

203

28

24

23

33 LSU*

33 32 Georgia

28

14 Florida

21 Tennessee

252

21 North Carolina

COACH: Fran Curci CAPTS: Game Captains 1977-WON 10, LOST 1 10 North Carolina 6 Baylor

Baylor

West Virginia

Penn State

Miss. State*

Virginia Tech*

Vanderbilt

COACH: Fran Curci

CAPTS: Game Captains

1958-WON 5, LOST 4, TIED 1

| 1.7.5 | <i>yo monto</i> , | 2001 | 7,1160 1 | | |
|-------|-------------------|------|-------------|------|----|
| 51 | Hawaii* | 0 | Louisville | Sept | 13 |
| 13 | Georgia Tech* | 0 | Lexington | Sept | 20 |
| 6 | Mississippi | 27 | Memphis | Sept | 27 |
| 0 | Auburn* | 8 | Lexington | Oct | 11 |
| 7 | LSU* | 32 | Baton Rouge | Oct | 18 |
| 0 | Georgia | 28 | Athens | Oct | 25 |
| 33 | Miss. State | 12 | Lexington | Nov | 1 |
| 0 | Vanderbilt | 0 | Lexington | Nov | 8 |
| 20 | Xavier (Ohio) | 6 | Lexington | Nov | 15 |
| 6 | Tennessee | 2 | Knoxville | Nov | 22 |
| 136 | | 115 | | | |

COACH: Blanton Collier

CAPTS: Bob Lindon, Doug Shively

1959-WON 4, LOST 6

| 12 | Georgia Tech* | 14 | Lexington | Sept | 19 |
|-----|---------------|-----|-----------|------|----|
| 0 | Mississippi* | 16 | Lexington | Sept | 26 |
| 32 | Detroit* | 7 | Detroit | Oct | 2 |
| 0 | Auburn | 33 | Auburn | Oct | 10 |
| 0 | LSU* | 9 | Lexington | Oct | 17 |
| 7 | Georgia* | 14 | Lexington | Oct | 24 |
| 22 | Miami (Fla)* | 3 | Miami | Oct | 30 |
| 6 | Vanderbilt | 11 | Nashville | Nov | 7 |
| 41 | Xavier (Ohio) | 0 | Lexington | Nov | 14 |
| 20 | Tennessee | 0 | Lexington | Nov | 21 |
| 140 | | 157 | | | |

COACH: Blanton Collier

CAPTS: Glenn Shaw, Cullen Wilson

1960-WON 5, LOST 4, TIED 1

| 13 | Georgia Tech | 23 | Atlanta | Sept | 17 | | | | |
|--------------------|---|---------------------|---|--------------------|---------------|--|--|--|--|
| 6 | 6 Mississippi* 2 | | Memphis | Sept | 24 | | | | |
| 7 | Auburn* | 10 | Lexington | Oct | 1 | | | | |
| 55 | Marshall* | 0 | Lexington | Oct | 8 | | | | |
| 3 | LSU* | 0 | Lexington | Oct | 15 | | | | |
| 13 | Georgia* | 17 | Lexington | Oct | 22 | | | | |
| 23 | Florida State | 0 | Tallahassee | Oct | 29 | | | | |
| 27 | Vanderbilt | 0 | Lexington | Nov | 5 | | | | |
| 49 | Xavier (Ohio) | 0 | Lexington | Nov | 12 | | | | |
| 10 | Tennessee | 10 | Knoxville | Nov | 19 | | | | |
| 206 81 | | | | | | | | | |
| COA | CH: Blanton Colli | er | | | | | | | |
| CAP | TS: Jerry Eisama | n, Lloy | /d Hodge | | | | | | |
| | | | | | | | | | |
| 190 | 1961-WON 5, LOST 5 | | | | | | | | |
| | 51-WON 5, | LOST | 5 | | | | | | |
| 7 | Miami (Fla)* | 14 | 5 Lexington | Sept | 23 | | | | |
| | | | | Sept Sept | 23 30 | | | | |
| 7 | Miami (Fla)* | 14 | Lexington | | | | | | |
| 7 6 | Miami (Fla)* Mississippi* | 14 20 | Lexington Lexington | Sept | 30 | | | | |
| 7 6 14 | Miami (Fla)* Mississippi* Auburn | 14 20 12 | Lexington Lexington Auburn | Sept Oct | 30 7 | | | | |
| 7 6 14 21 | Miami (Fla)* Mississippi* Auburn Kansas State* | 14 20 12 8 | Lexington Lexington Auburn Lexington | Sept Oct Oct | 30 7 14 | | | | |

| 6 | Mississippi* | 20 | Lexington | Sept | | | | |
|-----|------------------------|----|-------------|------|--|--|--|--|
| 14 | Auburn | 12 | Auburn | Oct | | | | |
| 21 | Kansas State* | 8 | Lexington | Oct | | | | |
| 14 | LSU* | 24 | Baton Rouge | Oct | | | | |
| 15 | Georgia | 16 | Athens | Oct | | | | |
| 20 | Florida State | 0 | Lexington | Nov | | | | |
| 16 | Vanderbilt | 3 | Nashville | Nov | | | | |
| 9 | Xavier (Ohio) | 0 | Lexington | Nov | | | | |
| 16 | Tennessee | 26 | Lexington | Nov | | | | |
| 138 | 138 123 | | | | | | | |
| COA | COACH: Blanton Collier | | | | | | | |
| CAP | CAPT: Irv Goode | | | | | | | |

1962-WON 3, LOST 5, TIED 2

| 0 | Florida State* | 0 | Lexington | Sept | 22 | | |
|---------------------|------------------|------|-----------|------|----|--|--|
| 0 | Mississippi* | 14 | Jackson | Sept | 29 | | |
| 6 | Auburn* | 16 | Lexington | Oct | 6 | | |
| 27 | Detroit* | 8 | Detroit | Oct | 12 | | |
| 0 | LSU* | 7 | Lexington | Oct | 20 | | |
| 7 | Georgia | 7 | Athens | Oct | 27 | | |
| 17 | Miami (Fla). | 25 | Miami | Nov | 2 | | |
| 7 | Vanderbilt | 0 | Lexington | Nov | 10 | | |
| 9 | Xavier | 14 | Lexington | Nov | 17 | | |
| 12 | Tennessee | 10 | Knoxville | Nov | 24 | | |
| 85 | | 101 | | | | | |
| COA | CH: Charlie Brad | shaw | | | | | |
| CAPT: Tommy Simpson | | | | | | | |

CAPT: Tommy Simpson

| 196 | 53-WON 3, | LOST | 6, TIED 1 | | | | |
|-------------------|-------------------------|------|-------------|------|----|--|--|
| 33 | Virginia Tech* | 14 | Lexington | Sept | 21 | | |
| 7 | Mississippi* | 31 | Lexington | Sept | 28 | | |
| 13 | Auburn | 14 | Auburn | Oct | 5 | | |
| 35 | Detroit* | 18 | Lexington | Oct | 12 | | |
| 7 | LSU* | 28 | Baton Rouge | Oct | 19 | | |
| 14 | Georgia | 17 | Lexington | Oct | 26 | | |
| 14 | Miami (Fla) | 20 | Lexington | Nov | 2 | | |
| 0 | Vanderbilt | 0 | Nashville | Nov | 9 | | |
| 19 | Baylor | 7 | Waco | Nov | 16 | | |
| 0 | Tennessee | 19 | Lexington | Nov | 23 | | |
| 142 | | 168 | | | | | |
| COA | COACH: Charlie Bradshaw | | | | | | |
| CAPT: Darrell Cox | | | | | | | |

13 Detroit* 6 Lexinaton Sept 19 27 Mississippi 21 Jackson Sept 26 Auburn* 0 Lexington 20 Oct 6 Florida State 48 Tallahassee Oct 7 LSU* 27 Lexington Oct 7 Georgia 21 Athens Oct Oct

21 West Virginia 26 Morgantown 22 Vanderbilt 21 Lexinaton Nov 15 Baylor 17 Lexington Nov 12 Tennessee Nov Knoxville 150 10/

COACH: Charlie Bradshaw CAPTS: Jim Foley, Bill Jenkins

1964-WON 5, LOST 5

1965-WON 6, LOST 4

| 7 | Missouri | 0 | Columbia | Sept | 18 |
|-----|----------------|-----|-------------|------|----|
| 16 | Mississippi* | 7 | Lexington | Sept | 25 |
| 18 | Auburn | 23 | Auburn | Oct | 2 |
| 26 | Florida State* | 24 | Lexington | Oct | 9 |
| 21 | LSU* | 31 | Baton Rouge | Oct | 16 |
| 28 | Georgia* | 10 | Lexington | Oct | 23 |
| 28 | West Virginia | 8 | Lexington | Oct | 30 |
| 34 | Vanderbilt | 0 | Nashville | Nov | 6 |
| 21 | Houston* | 38 | Houston | Nov | 13 |
| 3 | Tennessee | 19 | Lexington | Nov | 20 |
| 202 | | 160 | | | |

COACH: Charlie Bradshaw CAPTS: Rick Norton, Sam Ball

1966-WON 3, LOST 6, TIED 1 10 North Carolina* Sept 17 0 Lexington

| 0 | Mississippi* | 17 | Jackson | Sept | 24 | | |
|----------------------------------|----------------|-----|------------|------|----|--|--|
| 17 | Auburn* | 7 | Lexington | Oct | 1 | | |
| 0 | Virginia Tech* | 7 | Lexington | Oct | 8 | | |
| 0 | LSU* | 30 | Lexington | Oct | 15 | | |
| 15 | Georgia | 27 | Athens | Oct | 22 | | |
| 14 | West Virginia | 14 | Morgantown | Oct | 29 | | |
| 14 | Vanderbilt | 10 | Lexington | Nov | 5 | | |
| 18 | Houston | 56 | Lexington | Nov | 12 | | |
| 19 | Tennessee | 28 | Knoxville | Nov | 19 | | |
| 107 | | 196 | | | | | |
| COACH: Charlie Bradshaw | | | | | | | |
| CAPTS: Rich Machel, Larry Seiple | | | | | | | |

1967-WON 2, LOST 8

4

11

18

25

| 170 | // WOILZ, | 1031 | 0 | | |
|-----|-------------------|---------|-------------|------|----|
| 10 | Indiana | 12 | Bloomington | Sept | 23 |
| 13 | Mississippi | 26 | Lexington | Sept | 30 |
| 7 | Auburn | 48 | Auburn | Oct | 7 |
| 14 | Virginia Tech* | 24 | Lexington | Oct | 14 |
| 7 | LSU* | 30 | Baton Rouge | Oct | 21 |
| 7 | Georgia* | 31 | Lexington | Oct | 28 |
| 22 | West Virginia | 7 | Lexington | Nov | 4 |
| 12 | Vanderbilt | 7 | Nashville | Nov | 11 |
| 12 | Florida | 28 | Gainesville | Nov | 18 |
| 7 | Tennessee | 17 | Lexington | Nov | 25 |
| 111 | | 230 | | | |
| COA | CH: Charlie Brad | lshaw | | | |
| CAP | TS: Kerry Curling | g, Doug | Van Meter | | |
| | | | | | |

1968-WON 3, LOST 7

| 12 | Missouri | 6 | Lexington | Sept | 21 | |
|-------------------------|---------------|-----|---------------|---------|----|--|
| 14 | Mississippi | 30 | Jackson | Sept | 28 | |
| 7 | Auburn* | 26 | Lexington | Oct | 5 | |
| 35 | Oregon State* | 34 | Lexington | Oct | 12 | |
| 3 | LSU* | 13 | Baton Rouge | Oct | 19 | |
| 14 | Georgia* | 35 | Lexington | Oct | 26 | |
| 35 | West Virginia | 16 | Morgantown | Nov | 2 | |
| 0 | Vanderbilt | 6 | Lexington | Nov | 9 | |
| 14 | Florida | 16 | Lexington | Nov | 16 | |
| 7 | Tennessee | 24 | Knoxville | Nov | 23 | |
| 141 | | 206 | | | | |
| COACH: Charlie Bradshaw | | | CAPTS: Jeff V | 'an Not | e, | |
| Dennis Drinnen | | | | | | |

1

| 190 | 1969-WON 2, LOST 8 | | | | | | | | |
|-----------------|--------------------|-----|-------------|------|----|--|--|--|--|
| 30 | Indiana | 58 | Lexington | Sept | 20 | | | | |
| 10 | Mississippi* | 9 | Lexington | Sept | 27 | | | | |
| 3 | Auburn | 44 | Auburn | Oct | 4 | | | | |
| 7 | Virginia Tech | 6 | Blacksburg | Oct | 11 | | | | |
| 10 | LSU* | 37 | Lexington | Oct | 18 | | | | |
| 0 | Georgia | 30 | Athens | Oct | 25 | | | | |
| 6 | West Virginia | 7 | Lexington | Nov | 1 | | | | |
| 6 | Vanderbilt | 42 | Nashville | Nov | 8 | | | | |
| 6 | Florida | 31 | Gainesville | Nov | 15 | | | | |
| 26 | Tennessee | 31 | Lexington | Nov | 22 | | | | |
| 104 | | 295 | | | | | | | |
| COACH: John Dov | | | | | | | | | |

COACH: John Ray

CAPTS: Wilbur Hackett, Bill Duke

| | 70-WON 2, | LOST | 9 | | |
|--|--|---|---|--|--|
| 10 | North Carolina | 20 | Chapel Hill | Sept | 12 |
| 16 | Kansas State | 3 | Lexington | Sept | 19 |
| 17 | Mississippi | 20 | Jackson | Sept | 26 |
| 15 | Auburn | 33 | Lexington | Oct | 3 |
| 6 | Utah State* | 35 | Lexington | Oct | 10 |
| 7 | LSU* | 14 | Baton Rouge | Oct | 17 |
| 3 | Georgia* | 19 | Lexington | Oct | 24 |
| 27 | N.C. State | 2 | Lexington | Oct | 31 |
| 17 | Vanderbilt | 18 | Lexington | Nov | 7 |
| 13 | Florida | 24 | Tampa | Nov | 14 |
| 0 | Tennessee | 45 | Knoxville | Nov | 21 |
| 31 | | 233 | | | |
| OA | CH: John Ray | | | | |
| | TS: Game Capta | ins | | | |
| | | | | | |
| | <u>1-WON 3,</u> | | | | |
| 13 | Clemson | 10 | Clemson | Sept | 11 |
| 8 | Indiana | 26 | Bloomington | Sept | 18 |
| 20 | Mississippi | 34 | Lexington | Sept | 25 |
| 6 | Auburn | 38 | Auburn | Oct | 2 |
| 6 | Ohio Univ.* | 35 | Lexington | Oct | 9 |
| 13 | LSU* | 17 | Lexington | Oct | 16 |
| 0 | Georgia | 34 | Athens | Oct | 23 |
| 33 | Virginia Tech | 27 | Lexington | Oct | 30 |
| 14 | Vanderbilt | 7 | Nashville | Nov | 6 |
| 24 | Florida | 35 | Gainesville | Nov | 13 |
| 7 | Tennessee | 21 | Lexington | Nov | 20 |
| - | | | | | |
| 44 | | 284 | | | |
| 44 OA | CH: John Ray | | | | |
| 44 OA | CH : John Ray T S : Dan Neal, Jo | | erspiel | | |
| 44 OA AP | TS: Dan Neal, Jo | e Fede | | | |
| 44 OA AP | TS: Dan Neal, Jo 72-WON 3, | e Fede | 8 | Sent | 16 |
| 44 (OA) (AP) (97) (25) | TS: Dan Neal, Jo 72-WON 3, Villanova | ie Fede LOSI 7 | 8 Lexington | Sept | |
| 44 COA CAP 25 0 | TS: Dan Neal, Jo 72-WON 3, Villanova Alabama* | e Fede LOS1 7 35 | 8 Lexington Birmingham | Sept | 23 |
| 44 OA AP 25 0 34 | TS: Dan Neal, Jo 72-WON 3, Villanova Alabama* Indiana | e Fede LOS1 7 35 35 | 8 Lexington Birmingham Lexington | Sept Sept | 23 30 |
| 44 COA CAP 25 0 34 17 | TS: Dan Neal, Jo 72-WON 3, Villanova Alabama* Indiana Miss. State* | te Fede | 8 Lexington Birmingham Lexington Lexington | Sept Sept Oct | 23 30 7 |
| 25 0 34 17 20 | TS: Dan Neal, Jo 72 – WON 3, Villanova Alabama* Indiana Miss. State* North Carolina | Pe Fede LOS1 7 35 35 13 31 | 8 Lexington Birmingham Lexington Lexington Chapel Hill | Sept Sept Oct Oct | 23 30 7 14 |
| 44 COA CAP 25 0 34 17 20 0 | TS: Dan Neal, Jo 72 – WON 3, Villanova Alabama* Indiana Miss. State* North Carolina LSU* | Pe Fede 7 35 35 13 31 10 | 8 Lexington Birmingham Lexington Lexington Chapel Hill Baton Rouge | Sept Sept Oct Oct Oct | 23 30 7 14 21 |
| 44 COA CAP 25 0 34 17 20 0 7 | TS: Dan Neal, Jo 2 – WON 3, Villanova Alabama* Indiana Miss. State* North Carolina LSU* Georgia | E Fede 7 35 35 13 31 10 13 | 8 Lexington Birmingham Lexington Chapel Hill Baton Rouge Lexington | Sept Sept Oct Oct Oct Oct | 23 30 7 14 21 28 |
| 44 COA CAP 25 0 34 17 20 0 7 7 7 | TS: Dan Neal, Jo 72 - WON 3, Villanova Alabama* Indiana Miss. State* North Carolina LSU* Georgia Tulane* | E Fede 7 35 35 13 31 10 13 18 | 8 Lexington Birmingham Lexington Chapel Hill Baton Rouge Lexington New Orleans | Sept Sept Oct Oct Oct Oct Nov | 23 30 7 14 21 28 4 |
| 144 204 25 0 34 17 20 0 7 7 14 | TS: Dan Neal, Jc Yillanova Alabama* Indiana Miss. State* North Carolina LSU* Georgia Tulane* Vanderbilt | LOST 7 35 35 13 31 10 13 18 13 | 8 Lexington Birmingham Lexington Chapel Hill Baton Rouge Lexington New Orleans Lexington | Sept Sept Oct Oct Oct Oct Nov Nov | 23 30 7 14 21 28 4 11 |
| 44 COA CAP 25 0 34 17 20 0 7 14 0 | TS: Dan Neal, Jc Y2 - WON 3, Villanova Alabama* Indiana Miss. State* North Carolina LSU* Georgia Tulane* Vanderbilt Florida | E Fede 7 35 35 13 31 10 13 18 13 40 | Lexington Birmingham Lexington Lexington Chapel Hill Baton Rouge Lexington New Orleans Lexington Gainesville | Sept Sept Oct Oct Oct Oct Nov Nov | 16 23 30 7 14 21 28 4 11 18 25 |
| 44 COA CAP 25 0 34 17 20 0 7 7 14 | TS: Dan Neal, Jc Yillanova Alabama* Indiana Miss. State* North Carolina LSU* Georgia Tulane* Vanderbilt | LOST 7 35 35 13 31 10 13 18 13 | 8 Lexington Birmingham Lexington Chapel Hill Baton Rouge Lexington New Orleans Lexington | Sept Sept Oct Oct Oct Oct Nov Nov | 23 30 7 14 21 28 4 11 |

CAPTS: Dan Neal, Earl Swindle

1973-WON 5, LOST 6

| 31 | Virginia Tech | 26 | Lexington | Sept | 15 |
|-----|-----------------|-----|-------------|------|----|
| 14 | Alabama | 28 | Lexington | Sept | 22 |
| 3 | Indiana | 17 | Bloomington | Sept | 29 |
| 42 | Miss. State* | 14 | Jackson | Oct | 6 |
| 10 | North Carolina* | 16 | Lexington | Oct | 13 |
| 21 | LSU* | 28 | Baton Rouge | Oct | 20 |
| 12 | Georgia | 7 | Athens | Oct | 27 |
| 34 | Tulane | 7 | Lexington | Nov | 3 |
| 27 | Vanderbilt | 17 | Nashville | Nov | 10 |
| 18 | Florida | 20 | Gainesville | Nov | 17 |
| 14 | Tennessee | 16 | Lexington | Nov | 24 |
| 226 | | 196 | | | |

COACH: Fran Curci

CAPTS: Ray Barga, Frank LeMaster

| 197 | 74-WON 6, | LOST | 5 | | |
|-----|---------------|------|-------------|------|----|
| 38 | Virginia Tech | 7 | Blacksburg | Sept | 14 |
| 3 | West Virginia | 16 | Morgantown | Sept | 21 |
| 28 | Indiana | 22 | Lexington | Sept | 28 |
| 10 | Miami (Ohio)* | 14 | Lexington | Oct | 5 |
| 13 | Auburn | 31 | Auburn | Oct | 12 |
| 20 | LSU* | 13 | Lexington | Oct | 19 |
| 20 | Georgia* | 24 | Lexington | Oct | 26 |
| 30 | Tulane* | 7 | New Orleans | Nov | 2 |
| 38 | Vanderbilt | 12 | Lexington | Nov | 9 |
| 41 | Florida | 24 | Lexington | Nov | 16 |
| 7 | Tennessee | 24 | Knoxville | Nov | 23 |
| 248 | | 194 | | | |

194 COACH: Fran Curci

CAPTS: Mike Fanuzzi. Tom Ehlers

| 107 | 75-WON 2, | 1057 | 8 TIED 1 | | |
|-----|---------------|------|-------------|------|----|
| 27 | Virginia Tech | 8 | Lexington | Sept | 13 |
| 10 | Kansas | 14 | Lexington | Sept | 20 |
| 10 | Maryland | 10 | Lexington | Sept | 27 |
| 3 | Penn State | 10 | Univ. Park | Oct | 4 |
| 9 | Auburn* | 15 | Lexington | Oct | 11 |
| 14 | LSU* | 17 | Baton Rouge | Oct | 18 |
| 13 | Georgia | 21 | Athens | Oct | 25 |
| 23 | Tulane | 10 | Lexington | Nov | 1 |
| 3 | Vanderbilt | 13 | Nashville | Nov | 8 |

| 7 | Florida | 48 | Gainesville | Nov | 15 |
|-----|------------------|----------|--------------|------|----|
| 13 | Tennessee | 17 | Lexington | Nov | 22 |
| 132 | | 183 | | | |
| COA | CH: Fran Curci | | | | |
| CAP | TS: Wally Pesuit | t, Tom F | Ranieri | | |
| | | | | | |
| 197 | 6-WON 9 | LOST | 3 | | |
| 38 | Oregon State | 13 | Lexington | Sept | 11 |
| 16 | Kansas | 37 | Lawrence | Sept | 18 |
| 14 | West Virginia | 10 | Lexington | Sept | 25 |
| 22 | Penn State | 6 | Lexington | Oct | 2 |
| F-1 | Miss. State | 0 | Jackson | Oct | 9 |
| 21 | LSU* | 7 | Lexington | Oct | 16 |
| 7 | Georgia* | 31 | Lexington | Oct | 23 |
| 14 | Maryland | 24 | College Park | Oct | 30 |
| | | | | | |

Lexington

9 Lexington

0 Knoxville

0 Atlanta

0

SEC CHAMPIONS PEACH BOWL

137

7 Lexington

20 Univ. Park

7

13

6

7 Gainesville

111

21 Waco

13 Lexington

0 Athens

0 Lexington

17 Lexington

Nashville

Lexington

Baton Rouge

Nov 6

Nov 13

Nov 20

Dec 31

Sept 10

Sept 17

Sept

Oct 1

Oct 8

Oct 15

Oct 22

Oct 29

Nov 5

Nov 12

Nov

Nov 25

24

19

1

| 13 | Clemson | 10 | Clemson | Sept | 11 | |
|-----|---------------|-----|-------------|------|----|--|
| 8 | Indiana | 26 | Bloomington | Sept | 18 | |
| 20 | Mississippi | 34 | Lexington | Sept | 25 | |
| 6 | Auburn | 38 | Auburn | Oct | 2 | |
| 6 | Ohio Univ.* | 35 | Lexington | Oct | 9 | |
| 13 | LSU* | 17 | Lexington | Oct | 16 | |
| 0 | Georgia | 34 | Athens | Oct | 23 | |
| 33 | Virginia Tech | 27 | Lexington | Oct | 30 | |
| 14 | Vanderbilt | 7 | Nashville | Nov | 6 | |
| 24 | Florida | 35 | Gainesville | Nov | 13 | |
| 7 | Tennessee | 21 | Lexington | Nov | 20 | |
| 144 | | 284 | | | | |
| | | | | | | |

| -WON 3, | LOST | 8 | | |
|----------------|------|-------------|------|----|
| 'illanova | 7 | Lexington | Sept | 16 |
| labama* | 35 | Birmingham | Sept | 23 |
| ndiana | 35 | Lexington | Sept | 30 |
| liss. State* | 13 | Lexington | Oct | 7 |
| lorth Carolina | 31 | Chapel Hill | Oct | 14 |
| SU* | 10 | Baton Rouge | Oct | 21 |
| Georgia | 13 | Lexington | Oct | 28 |
| ulane* | 18 | New Orleans | Nov | 4 |
| anderbilt/ | 13 | Lexington | Nov | 11 |
| | | <u> </u> | | |

1978 - WON 4, LOST 6, TIED 1 14 South Carolina* 14 Columbia Sept 16 25 Baylor 21 Lexington Sept 23 3 Maryland 20 Coll. Park 30 Sept 0 Penn State* 30 Lexington Oct 7 24 Mississippi 17 Oxford Oct 14 0 LSU* 21 Lexington Oct 21 16 17 Oct 28 Georgia' Lexington 28 Virginia Tech Blacksburg 0 Nov 4 53 Vanderbilt 11 2 Lexington Nov 18 Lexington 16 Florida Nov 18

29 Knoxville

189

Tenness 193 COACH: Fran Curci

14

CAPTS: Game Captains

1979-WON 5, LOST 6

| | // | | • | | |
|-----|----------------|-----|-------------|------|----|
| 14 | Miami (Ohio) | 15 | Lexington | Sept | 15 |
| 10 | Indiana | 18 | Bloomington | Sept | 22 |
| 14 | Maryland | 7 | Lexington | Sept | 29 |
| 6 | West Virginia | 10 | Morgantown | Oct | 6 |
| 14 | Mississippi* | 3 | Lexington | Oct | 13 |
| 19 | LSU* | 23 | Baton Rouge | Oct | 20 |
| 6 | Georgia | 20 | Athens | Oct | 27 |
| 20 | Bowling Green | 14 | Lexington | Nov | 3 |
| 29 | Vanderbilt | 10 | Nashville | Nov | 10 |
| 31 | Florida | 3 | Gainesville | Nov | 17 |
| 17 | Tennessee | 20 | Lexington | Nov | 24 |
| 180 | | 143 | | | |
| COA | CH: Fran Curci | | | | |

CAPTS: Mike Shutt, Lester Boyd

1980-WON 3, LOST 8 Sept 17 Utah State 10 Lexington 6 7 Oklahoma 29 Norman Sept 13 30 Indiana 36 Lexington Sept 20 21 20 Lexington Sept 27 Bowling Green Alabama Birmingham Oct 4 0 45 10 LSU* 17 Lexington Oct 11 0 Georgia 27 Lexington Oct 18 22 Tulane* 24 New Orleans Nov 1 31 Vanderbilt 10 Lexington Nov 8 15 Florida 15 17 Lexington Nov 14 45 Knoxville Tennessee 22 Nov 167 280 COACH: Fran Curci

CAPTS: Ken Roark, Tim Gooch







1976 SEC Champions, Peach Bowl Champions

1981-WON 3, LOST 8

| 28 | N. Texas State | 6 | Lexington | Sept | 5 |
|-----|-----------------|-----|-------------|------|----|
| 10 | Alabama | 19 | Lexington | Sept | 19 |
| 16 | Kansas | 21 | Lawrence | Sept | 26 |
| 3 | Clemson | 21 | Lexington | Oct | 3 |
| 14 | South Carolina* | 28 | Lexington | Oct | 10 |
| 10 | LSU* | 24 | Baton Rouge | Oct | 17 |
| 0 | Georgia | 21 | Athens | Oct | 24 |
| 3 | Virginia Tech* | 29 | Lexington | Oct | 31 |
| 17 | Vanderbilt | 10 | Nashville | Nov | 7 |
| 12 | Florida | 33 | Gainesville | Nov | 14 |
| 21 | Tennessee | 10 | Lexington | Nov | 21 |
| 134 | | 222 | | | |

COACH: Fran Curci

CAPTS: Jim Campbell, Greg Long

1982-WON 0, LOST 10, TIED 1

| 9 | Kansas State | 23 | Manhattan | Sept | 11 | | | |
|-----|------------------------|-----|------------|------|----|--|--|--|
| 8 | Oklahoma | 29 | Lexington | Sept | 18 | | | |
| 13 | Kansas | 13 | Lexington | Sept | 25 | | | |
| 6 | Clemson | 24 | Clemson | Oct | 2 | | | |
| 3 | Auburn | 18 | Auburn | Oct | 9 | | | |
| 10 | LSU* | 34 | Lexington | Oct | 16 | | | |
| 14 | Georgia* | 27 | Lexington | Oct | 23 | | | |
| 3 | Virginia Tech | 29 | Blacksburg | Oct | 30 | | | |
| 10 | Vanderbilt | 23 | Lexington | Nov | 6 | | | |
| 13 | Florida | 39 | Lexington | Nov | 13 | | | |
| 7 | Tennessee | 28 | Knoxville | Nov | 20 | | | |
| 96 | | 287 | | | | | | |
| COA | COACH: Jerry Claiborne | | | | | | | |

CAPTS: John Maddox, Andy Molls

| 198 | 83-WON 6, L | OSI | 5, TIED 1 | | | | |
|------------------------|------------------|-------|-------------|------|----|--|--|
| 31 | Central Michigan | 14 | Lexington | Sept | 3 | | |
| 31 | Kansas State | 12 | Lexington | Sept | 10 | | |
| 24 | Indiana | 13 | Lexington | Sept | 17 | | |
| 26 | Tulane | 14 | Lexington | Sept | 24 | | |
| 21 | Auburn* | 49 | Lexington | Oct | 8 | | |
| 21 | LSU* | 13 | Baton Rouge | Oct | 15 | | |
| 21 | Georgia | 47 | Athens | Oct | 22 | | |
| 13 | Cincinnati* | 13 | Lexington | Oct | 29 | | |
| 17 | Vanderbilt* | 8 | Nashville | Nov | 5 | | |
| 7 | Florida | 24 | Gainesville | Nov | 12 | | |
| 0 | Tennessee | 10 | Lexington | Nov | 19 | | |
| | HALL C |)F FA | ME BOWL | | | | |
| 16 | West Virginia* | 20 | Birmingham | Dec | 22 | | |
| 228 237 | | | | | | | |
| COACH: Jerry Claiborne | | | | | | | |

CAPTS: Ron Bojald, Scott Schroeder

1984-WON 9, LOST 3

| 42 | Kent State | 0 | Lexington | Sept | 8 |
|-----|----------------|-------|-------------|------|----|
| 48 | Indiana | 14 | Bloomington | Sept | 15 |
| 30 | Tulane | 26 | New Orleans | Sept | 22 |
| 27 | Rutgers* | 14 | Lexington | Oct | 6 |
| 17 | Miss. State | 13 | Starkville | Oct | 13 |
| 10 | LSU | 36 | Lexington | Oct | 20 |
| 7 | Georgia | 37 | Lexington | Oct | 27 |
| 31 | N. Texas State | 7 | Lexington | Nov | 3 |
| 27 | Vanderbilt | 18 | Lexington | Nov | 10 |
| 17 | Florida | 25 | Lexington | Nov | 17 |
| 17 | Tennessee | 12 | Knoxville | Nov | 24 |
| | HALL | OF FA | ME BOWL | | |
| 20 | Wisconsin* | 19 | Birmingham | Dec | 29 |
| 203 | | 221 | | | |

COACH: Jerry Claiborne

CAPTS: Oliver White, Dave Thompson

WON 5 1057 4 19

| 98 | 35-WON 5, L | 051 | 6 | | |
|----|------------------|-----|-------------|------|----|
| 26 | Bowling Green | 30 | Lexington | Sept | 14 |
| 16 | Tulane | 11 | Lexington | Sept | 21 |
| 27 | Cincinnati | 7 | Lexington | Sept | 28 |
| 26 | Clemson* | 7 | Lexington | Oct | 5 |
| 33 | Miss. State* | 19 | Lexington | Oct | 12 |
| 0 | LSU* | 10 | Baton Rouge | Oct | 19 |
| 6 | Georgia | 26 | Athens | Oct | 26 |
| 23 | E. Tennessee St. | 13 | Lexington | Nov | 2 |
| 24 | Vanderbilt | 31 | Nashville | Nov | 9 |
| 13 | Florida | 15 | Gainesville | Nov | 16 |
| 0 | Tennessee | 42 | Lexington | Nov | 23 |
| 94 | | 211 | | | |

194 COACH: Jerry Claiborne

CAPTS: Ken Pietrowiak, Jon Dumbauld

1986-WON 5, LOST 5, TIED 1

| 16 | Rutgers | 16 | Lexington | Sept | 13 | | | |
|---------------------------------------|--------------------|-------|------------|------|----|--|--|--|
| 37 | Kent State | 12 | Lexington | Sept | 20 | | | |
| 37 Cincinnati 20 Cincinnati Sept 27 | | | | | | | | |
| 32 So. Mississippi* 0 Lexington Oct 4 | | | | | | | | |
| 13 | Mississippi | 33 | Jackson | Oct | 11 | | | |
| 16 | LSU* | 25 | Lexington | Oct | 18 | | | |
| 9 | Georgia* | 31 | Lexington | Oct | 25 | | | |
| 15 | Virginia Tech | 17 | Blacksburg | Nov | 1 | | | |
| 34 | Vanderbilt | 22 | Lexington | Nov | 8 | | | |
| 10 | Florida | 3 | Lexington | Nov | 15 | | | |
| 9 | Tennessee | 28 | Knoxville | Nov | 22 | | | |
| 228 187 | | | | | | | | |
| COACH: Jerry Claiborne | | | | | | | | |
| CAP | TS: Bill Ransdell, | Tom V | Vilkins | | | | | |

1987-WON 5, LOST 6

| 41 Utah State 0 Lexington Sept 12 34 Indiana 15 Lexington Sept 19 18 Rutgers* 19 E. Rutherford Sept 26 28 Ohio Univ. 0 Lexington Oct 10 35 Mississippi* 6 Lexington Oct 10 9 LSU 34 Baton Rouge Oct 17 14 Georgia 17 Athens Oct 24 14 Virginia Tech* 7 Lexington Oct 31 129 Vanderbilt 38 Nashville Nov 14 14 Fiorida 27 Gainesville Nov 14 12 Tennessee 24 Lexington Nov 14 13 Statistion 27 Gainesville Nov 14 14 Fornessee 24 Lexington Nov 14 | | // WOILD/ | 1001 | • | | |
|---|----|----------------|------|---------------|------|----|
| 18 Rutgers* 19 E. Rutherford Sept 26 28 Ohio Univ. 0 Lexington Oct 3 35 Mississippi* 6 Lexington Oct 10 9 LSU 34 Baton Rouge Oct 12 14 Georgia 17 Athens Oct 21 14 Virginia Tech* 7 Lexington Oct 31 29 Vanderbilt 38 Nashville Nov 7 14 Florida 27 Gainesville Nov 21 | 41 | Utah State | 0 | Lexington | Sept | 12 |
| 28 Ohio Univ. 0 Lexington Oct 3 35 Mississippi* 6 Lexington Oct 10 9 LSU 34 Baton Rouge Oct 17 14 Georgia 17 Athens Oct 21 14 Virginia Tech* 7 Lexington Oct 31 29 Vanderbilt 38 Nashville Nov 7 14 Florida 27 Gainesville Nov 21 20 Tennessee 24 Lexington Nov 21 | 34 | Indiana | 15 | Lexington | Sept | 19 |
| 35 Mississippi* 6 Lexington Oct 10 9 LSU 34 Baton Rouge Oct 17 14 Georgia 17 Athens Oct 24 14 Virginia Tech* 7 Lexington Oct 31 29 Vanderbilt 38 Nashville Nov 7 14 Fiorida 27 Gainesville Nov 21 | 18 | Rutgers* | 19 | E. Rutherford | Sept | 26 |
| 9 LSU 34 Baton Rouge Oct 17 14 Georgia 17 Athens Oct 24 14 Virginia Tech* 7 Lexington Oct 31 29 Vanderbilt 38 Nashville Nov 7 14 Fiorida 27 Gainesville Nov 21 20 Vanderbilt 24 Lexington Nov 21 | 28 | Ohio Univ. | 0 | Lexington | Oct | 3 |
| 14 Georgia 17 Athens Oct 24 14 Virginia Tech* 7 Lexington Oct 31 14 Virginia Tech* 7 Lexington Oct 31 14 Vanderbilt 38 Nashville Nov 7 14 Florida 27 Gainesville Nov 21 12 Tennessee 24 Lexington Nov 21 | 35 | Mississippi* | 6 | Lexington | Oct | 10 |
| 14 Virginia Tech* 7 Lexington Oct 31 29 Vanderbilt 38 Nashville Nov 7 14 Florida 27 Gainesville Nov 14 22 Tennessee 24 Lexington Nov 21 | 9 | LSU | 34 | Baton Rouge | Oct | 17 |
| 29Vanderbilt38NashvilleNov714Florida27GainesvilleNov1422Tennessee24LexingtonNov21 | 14 | Georgia | 17 | Athens | Oct | 24 |
| 14Florida27GainesvilleNov1422Tennessee24LexingtonNov21 | 14 | Virginia Tech* | 7 | Lexington | Oct | 31 |
| 22 Tennessee 24 Lexington Nov 21 | 29 | Vanderbilt | 38 | Nashville | Nov | 7 |
| | 14 | Florida | 27 | Gainesville | Nov | 14 |
| 58 187 | 22 | Tennessee | 24 | Lexington | Nov | 21 |
| | 58 | | 187 | | | |

COACH: Jerry Claiborne

 $\overline{2}$

CAPTS: Jeff Kremer, Dermontti Dawson

1988-WON 5, LOST 6 18 Central Michigan 7 Lexington

| 18 | Central Michigan | 7 | Lexington | Sept | 3 |
|----|------------------|----|-------------|------|----|
| 10 | Auburn | 20 | Auburn | Sept | 10 |
| 15 | Indiana | 36 | Bloomington | Sept | 17 |
| 38 | Kent State | 14 | Lexington | Sept | 24 |
| 27 | Alabama | 31 | Lexington | Oct | 1 |
| 12 | LSU* | 15 | Baton Rouge | Oct | 15 |
| 16 | Georgia | 10 | Lexington | Oct | 22 |
| 24 | So. Illinois* | 10 | Lexington | Oct | 29 |
| 14 | Vanderbilt* | 13 | Lexington | Nov | 5 |
| 19 | Florida | 24 | Lexington | Nov | 12 |
| 24 | Tennessee | 28 | Knoxville | Nov | 19 |

208

217 COACH: Jerry Claiborne

CAPTS: Bo Smith, Chris Chenault

1989-WON 6, LOST 5

| | // 110110/ | 1031 | 9 | | |
|-----|-------------------|------|-------------|------|----|
| 17 | Indiana | 14 | Lexington | Sept | 9 |
| 13 | North Carolina | 6 | Lexington | Sept | 16 |
| 3 | Alabama | 15 | Tuscaloosa | Sept | 23 |
| 12 | Auburn | 24 | Lexington | Oct | 7 |
| 33 | Rutgers* | 26 | Lexington | Oct | 14 |
| 27 | LSU* | 21 | Lexington | Oct | 21 |
| 23 | Georgia | 34 | Athens | Oct | 28 |
| 31 | Cincinnati | 0 | Lexington | Nov | 4 |
| 15 | Vanderbilt | 11 | Nashville | Nov | 11 |
| 28 | Florida | 38 | Gainesville | Nov | 18 |
| 10 | Tennessee | 31 | Lexington | Nov | 25 |
| 212 | | 220 | | | |
| COA | CH: Jerry Claibor | rne | | | |
| | | | | | |

CAPTS: Andy Murray, Oliver Barnett

| 1990-WON 4, LOST 7 | | | | | | | |
|--------------------|------------------|-----|---------------|------|----|--|--|
| 20 | Central Michigan | 17 | Lexington | Sept | 1 | | |
| 8 | Rutgers* | 24 | E. Rutherford | Sept | 8 | | |
| 24 | Indiana | 45 | Lexington | Sept | 15 | | |
| 13 | North Carolina | 16 | Chapel Hill | Sept | 22 | | |
| 29 | Ole Miss | 35 | Oxford | Oct | 6 | | |
| 17 | Miss. State* | 15 | Lexington | Oct | 13 | | |
| 20 | LSU* | 30 | Baton Rouge | Oct | 20 | | |
| 26 | Georgia* | 24 | Lexington | Oct | 27 | | |
| 28 | Vanderbilt | 21 | Lexington | Nov | 10 | | |
| 15 | Florida | 47 | Lexington | Nov | 17 | | |
| 28 | Tennessee | 42 | Knoxville | Nov | 24 | | |
| 228 | | 316 | | | | | |


228 COACH: Bill Curry

CAPTS: Freddie Maggard, Randy Holleran

207 COACH: Bill Curry

195 CAPTS: Pookie Jones, Marty Moore, James Tucker

PEACH BOWL



1984 Hall of Fame Bowl Champions

1991-WON 3, LOST 8

3

| 23 | Miami (Ohio)* | 20 | Lexington | Sept | 7 |
|-----|---------------|-----|-------------|------|----|
| 10 | Indiana | 13 | Bloomington | Sept | 21 |
| 24 | Kent State* | 6 | Lexington | Sept | 28 |
| 14 | Mississippi* | 35 | Lexington | Oct | 5 |
| 6 | Miss. State | 31 | Starkville | Oct | 12 |
| 26 | LSU | 29 | Lexington | Oct | 19 |
| 27 | Georgia | 49 | Athens | Oct | 26 |
| 20 | Cincinnati | 17 | Lexington | Nov | 2 |
| 7 | Vanderbilt | 17 | Nashville | Nov | 9 |
| 26 | Florida | 35 | Gainesville | Nov | 16 |
| 7 | Tennessee | 16 | Lexington | Nov | 23 |
| 190 | | 268 | | | |

COACH: Bill Curry

CAPTS: Greg Lahr, Joey Couch

1992-WON 4, LOST 7

| 21 | Central Michigan* | 14 | Lexington | Sept | 5 |
|-----|-------------------|-----|-------------|------|----|
| 19 | Florida | 35 | Gainesville | Sept | 12 |
| 37 | Indiana* | 25 | Lexington | Sept | 19 |
| 13 | So. Carolina | 9 | Lexington | Sept | 26 |
| 14 | Mississippi* | 24 | Oxford | Oct | 3 |
| 27 | LSU* | 25 | Baton Rouge | Oct | 17 |
| 7 | Georgia* | 40 | Lexington | Oct | 24 |
| 36 | Miss. State* | 37 | Lexington | Oct | 31 |
| 7 | Vanderbilt | 20 | Lexington | Nov | 7 |
| 13 | Cincinnati | 17 | Cincinnati | Nov | 14 |
| 13 | Tennessee | 34 | Knoxville | Nov | 21 |
| 207 | | 280 | | | |
| | | | | | |

0 Lexington

24 Lexington

17 Columbia

17 Lexington

33 Athens

17 Starkville

12 Nashville

3 Lexington

48 Lexington

14 Atlanta

24 Bloomington

Sept 4

Oct 16

Oct 23

Nov 6

Nov 13

Oct 30

Nov 20

Dec. 31

Sept 11

Sept 18

23 Sept

2 Oct

COACH: Bill Curry

35 Kent* 20 Florida*

8 Indiana

35 LSU*

28 Georgia

26 Miss. State

7 Vanderbilt

6 East Carolina

0 Tennessee

13 Clemson*

21 South Carolina*


1993-WON 6, LOST 6

CAPTS: Pookie Jones, Dean Wells, Travis Powers

21 Mississippi* (HC) 0 Lexington







| 1994-WON 1, LOST 10 | | | | | | | | |
|---------------------|-----------------|-----|-------------|------|----|--|--|--|
| 20 | Louisville* | 14 | Lexington | Sept | 3 | | | |
| 7 | Florida | 73 | Gainesville | Sept | 10 | | | |
| 29 | Indiana* | 59 | Lexington | Sept | 17 | | | |
| 9 | South Carolina* | 23 | Lexington | Sept | 24 | | | |
| 14 | Auburn* | 41 | Auburn | Sept | 29 | | | |
| 13 | LSU* | 17 | Baton Rouge | Oct | 15 | | | |
| 30 | Georgia* | 34 | Lexington | Oct | 22 | | | |
| 7 | Miss. State* | 47 | Lexington | Oct | 29 | | | |
| 6 | Vanderbilt | 24 | Lexington | Nov | 5 | | | |
| 14 | NE Louisiana | 21 | Lexington | Nov | 12 | | | |
| 0 | Tennessee | 52 | Knoxville | Nov | 19 | | | |
| 149 | | 405 | | | | | | |

COACH: Bill Curry

CAPTS: Mark Askin, Melvin Johnson, Robert Stinson, Randy Wyatt

| 10 | Louisville* | 13 | Lexington | Sept | 2 | | | |
|-------------------|----------------|-----|-------------|------|----|--|--|--|
| 7 | Florida* | 42 | Lexington | Sept | 9 | | | |
| 17 | Indiana | 10 | Bloomington | Sept | 16 | | | |
| 35 | South Carolina | 30 | Columbia | Sept | 23 | | | |
| 21 | Auburn* | 42 | Lexington | Sept | 30 | | | |
| 24 | LSU* | 16 | Lexington | Oct | 14 | | | |
| 3 | Georgia | 12 | Athens | Oct | 21 | | | |
| 32 | Miss. State | 42 | Starkville | Oct | 28 | | | |
| 10 | Vanderbilt | 14 | Nashville | Nov | 4 | | | |
| 33 | Cincinnati | 14 | Lexington | Nov | 11 | | | |
| 31 | Tennessee | 34 | Lexington | Nov | 18 | | | |
| 223 | | 269 | | | | | | |
| COACH: Bill Curry | | | | | | | | |
| | | | | | | | | |

CAPTS: Barry Jones, Mike Schlegel, David Snardon, James Tucker

1996-WON 4, LOST 7

| 14 | Louisville* | 38 | Lexington | Aug | 31 |
|----|-----------------|----|-------------|------|----|
| 3 | Cincinnati | 24 | Cincinnati | Sept | 7 |
| 3 | Indiana* | 0 | Lexington | Sept | 21 |
| 0 | Florida | 65 | Gainesville | Sept | 28 |
| 7 | Alabama | 35 | Tuscaloosa | Oct | 5 |
| 14 | South Carolina* | 25 | Lexington | Oct | 12 |
| 14 | LSU* | 41 | Baton Rouge | Oct | 19 |
| | | | | | |

| 24 | Georgia* | 17 | Lexington | Oct | 26 | | |
|--------------------------------------|-------------|-----|-----------|-----|----|--|--|
| 24 | Miss. State | 21 | Lexington | Nov | 9 | | |
| 25 | Vanderbilt | 0 | Lexington | Nov | 16 | | |
| 10 | Tennessee | 56 | Knoxville | Nov | 23 | | |
| 138 | | 322 | | | | | |
| COACH: Bill Curry | | | | | | | |
| CAPTS: Billy Jack Haskins, Van Hiles | | | | | | | |

1997-WON 5, LOST 6

| 172 | // 11011 5, | 1031 | 0 | | _ | | | | |
|------|----------------|------|-------------|------|----|--|--|--|--|
| 38 | Louisville | 24 | Lexington | Aug | 30 | | | | |
| 27 | Miss. State | 35 | Starkville | Sept | 6 | | | | |
| 49 | Indiana | 7 | Bloomington | Sept | 20 | | | | |
| 28 | Florida | 55 | Lexington | Sept | 27 | | | | |
| 40 | Alabama* (OT) | 34 | Lexington | Oct | 4 | | | | |
| 24 | South Carolina | 38 | Columbia | Oct | 11 | | | | |
| 49 | NE Louisiana* | 14 | Lexington | Oct | 18 | | | | |
| 13 | Georgia | 23 | Athens | Oct | 25 | | | | |
| 28 | LSU* | 63 | Lexington | Nov | 1 | | | | |
| 21 | Vanderbilt | 10 | Nashville | Nov | 15 | | | | |
| 31 | Tennessee | 59 | Lexington | Nov | 22 | | | | |
| 348 | | 362 | | | | | | | |
| ~~ * | | | | | | | | | |

COACH: Hal Mumme CAPTS: Tremayne Martin, John Schlarman, Littleton

Ward

1998-WON 7, LOST 5

| 1996 - WON 7, LOSI 5 | | | | | | | | |
|----------------------|-------------------|--------|-------------|------|----|--|--|--|
| 68 | Louisville | 34 | Louisville | Sept | 5 | | | |
| 52 | Eastern Kentucky | y 7 | Lexington | Sept | 12 | | | |
| 31 | Indiana | 27 | Lexington | Sept | 19 | | | |
| 35 | Florida | 51 | Gainesville | Sept | 26 | | | |
| 20 | Arkansas* | 27 | Little Rock | Oct | 3 | | | |
| 33 | South Carolina* | 28 | Lexington | Oct | 10 | | | |
| 39 | LSU* | 36 | Baton Rouge | Oct | 17 | | | |
| 26 | Georgia | 28 | Lexington | Oct | 24 | | | |
| 37 | Miss. State* | 35 | Lexington | Nov | 7 | | | |
| 55 | Vanderbilt | 17 | Lexington | Nov | 14 | | | |
| 21 | Tennessee | 59 | Knoxville | Nov | 21 | | | |
| | OUT | BAC | K BOWL | | | | | |
| 14 | Penn State | 26 | Tampa | Jan | 1 | | | |
| 431 | | 375 | | | | | | |
| COA | CH: Hal Mumme | | | | | | | |
| CAP | TS: Tim Couch, Je | eff Sn | edegar | | | | | |
| | | | | | | | | |

| 1999-WON 6, LOST 6 | | | | | | | | |
|--------------------|----------------|-----|----------------------|------|----|--|--|--|
| 28 | Louisville | 56 | Lexington | Sept | 4 | | | |
| 45 | Connecticut | 14 | Lexington | Sept | 11 | | | |
| 44 | Indiana | 35 | Bloomington | Sept | 18 | | | |
| 10 | Florida* | 38 | Lexington | Sept | 25 | | | |
| 31 | Arkansas | 20 | Lexington | Oct | 2 | | | |
| 30 | South Carolina | 10 | Columbia | Oct | 9 | | | |
| 31 | LSU | 5 | Lexington | Oct | 16 | | | |
| 34 | Georgia | 49 | Athens | Oct | 23 | | | |
| 22 | Miss. State* | 23 | Starkville | Nov | 4 | | | |
| 19 | Vanderbilt* | 17 | Nashville | Nov | 13 | | | |
| 21 | Tennessee | 56 | Lexington | Nov | 20 | | | |
| | HOMEPOINT. | COM | MUSIC CITY BO | OWL | | | | |
| 13 | Syracuse | 20 | Nashville | Dec | 29 | | | |
| 328 | | 343 | | | | | | |

328

COACH: Hal Mumme

CAPTS: Dusty Bonner, George Massey, Marlon Mc-Cree, Jeff Snedegar, Anwar Stewart, Anthony White


2000-WON 2, LOST 9

| U. | \mathcal{O} wor $\mathcal{I}_{\mathcal{I}}$ | LOSI | 7 | | |
|----|---|------|-------------|------|----|
| 34 | Louisville* (OT) | 40 | Louisville | Sept | 2 |
| 27 | South Florida | 9 | Lexington | Sept | 9 |
| 41 | Indiana* | 34 | Lexington | Sept | 16 |
| 31 | Florida | 59 | Gainesville | Sept | 23 |
| 17 | Mississippi* | 35 | Oxford | Sept | 30 |
| 17 | South Carolina* | 20 | Lexington | Oct | 7 |
| 0 | LSU | 34 | Baton Rouge | Oct | 14 |
| 30 | Georgia | 34 | Lexington | Oct | 21 |
| 17 | Miss. State | 35 | Lexington | Nov | 4 |
| 20 | Vanderbilt | 24 | Lexington | Nov | 11 |
| 20 | Tennessee | 59 | Knoxville | Nov | 18 |
| 54 | | 383 | | | |

COACH: Hal Mumme

2

CAPTS: Willie Gary, Derek Homer, Eric Kelly, Quentin McCord, Marlon McCree, Jimmy Robinson, Grayson Smith, Omar Smith



Outback Bowl Team - 1998 Season







2006 Gaylord Hotels Music City Bowl Champions

1

2001-WON 2, LOST 9

| 10 | Louisville | 36 | Lexington | Sept | 1 |
|-----|------------------|------|-------------|------|----|
| 28 | Ball State | 20 | Lexington | Sept | 8 |
| 10 | Florida | 44 | Lexington | Sept | 22 |
| 31 | Mississippi | 42 | Lexington | Sept | 29 |
| 6 | South Carolina | 42 | Columbia | Oct | 6 |
| 25 | LSU* | 29 | Lexington | Oct | 13 |
| 29 | Georgia | 43 | Athens | Oct | 20 |
| 14 | Miss. State | 17 | Starkville | Nov | 3 |
| 56 | Vanderbilt | 30 | Nashville | Nov | 10 |
| 35 | Tennessee | 38 | Lexington | Nov | 17 |
| 15 | Indiana | 26 | Bloomington | Dec | 1 |
| 259 | | 367 | | | |
| COA | CH: Guy Morriss | | | | |
| CAP | TS: Dougie Allen | Ronn | ie Riley | | |
| | | | | | |

| 200 | 2002-WON 7, LOST 5 | | | | | | | | |
|-----|--------------------|-----|--------------|------|----|--|--|--|--|
| 22 | Louisville* | 17 | Louisville | Sept | 1 | | | | |
| 77 | Texas-El Paso | 17 | Lexington | Sept | 7 | | | | |
| 27 | Indiana* | 17 | Lexington | Sept | 14 | | | | |
| 44 | Middle Tennessee | 22 | Lexington | Sept | 21 | | | | |
| 34 | Florida | 41 | Gainesville | Sept | 28 | | | | |
| 12 | South Carolina* | 16 | Lexington | Oct | 12 | | | | |
| 29 | Arkansas | 17 | Fayetteville | Oct | 19 | | | | |
| 24 | Georgia | 52 | Lexington | Oct | 26 | | | | |
| 45 | Miss. State | 24 | Starkville | Nov | 2 | | | | |
| 30 | LSU | 33 | Lexington | Nov | 9 | | | | |
| 41 | Vanderbilt | 21 | Lexington | Nov | 16 | | | | |
| 0 | Tennessee | 24 | Knoxville | Nov | 30 | | | | |
| 385 | 3 | 301 | | | | | | | |

| COACH: | Guy | Morriss |
|--------|-----|---------|

CAPTS: Jared Lorenzen, Glenn Pakulak, Ronnie Riley

| 200 | 2003-WON 4, LOST 8 | | | | | | | | |
|--------------------|--------------------|-----|-------------|------|----|--|--|--|--|
| 24 | Louisville* | 40 | Lexington | Aug | 31 | | | | |
| 37 | Murray State* | 6 | Lexington | Sept | 6 | | | | |
| 17 | Alabama* | 27 | Tuscaloosa | Sept | 13 | | | | |
| 34 | Indiana | 17 | Bloomington | Sept | 20 | | | | |
| 21 | Florida | 24 | Lexington | Sept | 27 | | | | |
| 21 | South Carolina* | 27 | Columbia | Oct | 9 | | | | |
| 35 | Ohio* | 14 | Lexington | Oct | 18 | | | | |
| 42 | Miss. State | 17 | Lexington | Oct | 25 | | | | |
| 63 | Arkansas* (7 OT) | 71 | Lexington | Nov | 1 | | | | |
| 17 | Vanderbilt | 27 | Nashville | Nov | 15 | | | | |
| 10 | Georgia | 30 | Athens | Nov | 22 | | | | |
| 7 | Tennessee | 20 | Lexington | Nov | 29 | | | | |
| 328 | | 321 | | | | | | | |
| COACH: Rich Brooks | | | | | | | | | |
| | | | | | | | | | |

CAPTS: Jared Lorenzen, Vincent "Sweet Pea" Burns

| 200 | 04-WON 2, | LOST | 9 | | |
|-----|-----------------|------|-------------|------|----|
| 0 | Louisville | 28 | Louisville | Sept | 5 |
| 51 | Indiana* | 32 | Lexington | Sept | 18 |
| 3 | Florida | 20 | Gainesville | Sept | 25 |
| 16 | Ohio* | 28 | Lexington | Oct | 2 |
| 17 | Alabama | 45 | Lexington | Oct | 9 |
| 7 | South Carolina* | 12 | Lexington | Oct | 16 |
| 10 | Auburn | 42 | Auburn | Oct | 23 |
| 7 | Miss. State | 22 | Starkville | Oct | 30 |
| 17 | Georgia | 62 | Lexington | Nov | 6 |
| 14 | Vanderbilt | 13 | Lexington | Nov | 13 |
| 31 | Tennessee | 37 | Knoxville | Nov | 27 |
| 173 | | 341 | | | |

COACH: Rich Brooks CAPTS: Shane Boyd, Vincent "Sweet Pea" Burns

| 2005-WON 3, LOST 8 | | | | | | | | |
|--------------------|----------------|-----|-------------|------|----|--|--|--|
| 24 | Louisville | 31 | Lexington | Sept | 4 | | | |
| 41 | Idaho State* | 29 | Lexington | Sept | 10 | | | |
| 14 | Indiana | 38 | Bloomington | Sept | 17 | | | |
| 28 | Florida | 49 | Lexington | Sept | 24 | | | |
| 16 | South Carolina | 44 | Columbia | Oct | 8 | | | |
| 7 | Mississippi | 13 | Oxford | Oct | 22 | | | |
| 13 | Miss. State* | 7 | Lexington | Oct | 29 | | | |
| 27 | Auburn | 49 | Lexington | Nov | 5 | | | |
| 48 | Vanderbilt | 43 | Nashville | Nov | 12 | | | |
| 13 | Georgia | 45 | Athens | Nov | 19 | | | |
| 8 | Tennessee | 27 | Lexington | Nov | 26 | | | |
| 239 | | 375 | | | | | | |

239 COACH: Rich Brooks

CAPTS: Muhammad Abdullah, Tommy Cook

2006-WON 8, LOST 5

| 2006-WON 8, LOST 5 | | | | | | | | |
|--------------------|-------------------|------|---------------|------|----|--|--|--|
| 28 | Louisville* | 59 | Louisville | Sept | 3 | | | |
| 41 | Texas State* | 7 | Lexington | Sept | 9 | | | |
| 31 | Ole Miss* | 14 | Lexington | Sept | 16 | | | |
| 7 | Florida* | 26 | Gainesville | Sept | 23 | | | |
| 45 | Central Michigan* | 36 | Lexington | Sept | 30 | | | |
| 17 | South Carolina* | 24 | Lexington | Oct | 7 | | | |
| 0 | LSU* | 49 | Baton Rouge | Oct | 14 | | | |
| 34 | Miss. State | 31 | Starkville | Oct | 28 | | | |
| 24 | Georgia | 20 | Lexington | Nov | 4 | | | |
| 38 | Vanderbilt | 26 | Lexington | Nov | 11 | | | |
| 42 | Louisiana-Monroe | e 40 | Lexington | Nov | 18 | | | |
| 12 | Tennessee | 17 | Knoxville | Nov | 25 | | | |
| | GAYLORD HOTE | LS N | IUSIC CITY BO | WL | | | | |
| 28 | Clemson | 20 | Nashville | Dec | 29 | | | |
| 347 | | 369 | | | | | | |

COACH: Rich Brooks

CAPTS: Keenan Burton, Lamar Mills

| 51 | Eastern Kentucky | *10 | Lexington | Sept | 1 | | | | |
|-----|--------------------|------|---------------|------|----|--|--|--|--|
| 56 | Kent State* | 20 | Lexington | Sept | 8 | | | | |
| 40 | Louisville* | 34 | Lexington | Sept | 15 | | | | |
| 42 | Arkansas* | 29 | Fayetteville | Sept | 22 | | | | |
| 45 | Florida Atlantic | 17 | Lexington | Sept | 29 | | | | |
| 23 | South Carolina* | 38 | Columbia | Oct | 4 | | | | |
| 43 | LSU (3 OT) | 37 | Lexington | Oct | 13 | | | | |
| 37 | Florida | 45 | Lexington | Oct | 20 | | | | |
| 14 | Mississippi State | 31 | Lexington | Oct | 27 | | | | |
| 27 | Vanderbilt | 20 | Nashville | Nov | 10 | | | | |
| 13 | Georgia | 24 | Athens | Nov | 17 | | | | |
| 50 | Tennessee (4 OT) | 52 (| Lexington | Nov | 24 | | | | |
| | GAYLORD HOTE | ELS | MUSIC CITY BC | DWL | | | | | |
| 35 | Florida State | 28 | Nashville | Dec | 31 | | | | |
| 475 | | 385 | | | | | | | |
| COA | COACH: Rich Brooks | | | | | | | | |

CAPTS: Andre' Woodson, Wesley Woodyard

2007-WON 8, LOST 5

| • | | | |
|---|------|------|--|
| | | | |
| | | | |
| | | | |

| 200 | 2008-WON 7, LOST 6 | | | | | | | |
|-----|--------------------|------|-------------|------|----|--|--|--|
| 27 | Louisville | 2 | Louisvile | Aug | 31 | | | |
| 38 | Norfolk State* | 3 | Lexington | Sept | 6 | | | |
| 20 | Middle Tennesse | e*14 | Lexington | Sept | 13 | | | |
| 41 | W. Kentucky* | 3 | Lexington | Sept | 27 | | | |
| 14 | Alabama | 17 | Tuscaloosa | Oct | 4 | | | |
| 17 | South Carolina | 24 | Lexington | Oct | 11 | | | |
| 21 | Arkansas* | 20 | Lexington | Oct | 18 | | | |
| 5 | Florida | 63 | Gainesville | Oct | 25 | | | |
| 14 | Miss. State | 13 | Starkville | Nov | 1 | | | |
| | | | | | | | | |

2007 Gaylord Hotels Music City Bowl Champions







2009 Liberty Bowl Champions - 2008 Season

| 38 24 | Georgia Vanderbilt* | | Lexington Lexington | Nov Nov | 8 15 | | |
|----------|-----------------------------------|-------|------------------------|------------|---------|--|--|
| 10 | Tennessee* | 28 | Knoxville | Nov | 29 | | |
| | AUTOZO | NE LI | BERTY BOWL | | | | |
| 25 | East Carolina | 19 | Memphis | Jan | 2 | | |
| 294 | | 279 | | | | | |
| COA | CH: Rich Brooks | | | | | | |
| CAP | CAPTS: Braxton Kelley, Tony Dixon | | | | | | |

2009-WON 7, LOST 6

| | // | | | | |
|-----|--------------------|-----|---------------|------|----|
| 42 | Miami (Ohio) | 0 | Cincinnati | Sept | 5 |
| 31 | Louisville | 27 | Lexington | Sept | 19 |
| 7 | Florida* | 41 | Lexington | Sept | 26 |
| 20 | Alabama | 38 | Lexington | Oct | 3 |
| 26 | South Carolina | 28 | Columbia | Oct | 10 |
| 21 | Auburn* | 14 | Auburn | Oct | 17 |
| 36 | Louisiana-Monroe | *13 | Lexington | Oct | 24 |
| 24 | Mississippi State* | 31 | Lexington | Oct | 31 |
| 37 | Eastern Kentucky | 12 | Lexington | Nov | 7 |
| 24 | Vanderbilt | 13 | Nashville | Nov | 14 |
| 34 | Georgia* | 27 | Athens | Nov | 21 |
| 24 | Tennessee* (1 OT |)30 | Lexington | Nov | 28 |
| | GAYLORD HOTE | ELS | MUSIC CITY BO | DWL | |
| 13 | Clemson | 21 | Nashville | Dec | 27 |
| 339 | 1 | 295 | | | |
| COA | CH: Rich Brooks | | | | |

CAPTS: Zipp Duncan, Corey Peters

| 201 | 0-WON 6, L | OSI | 7 | | |
|-----|--------------------|-------|-------------|-------|-----|
| 23 | Louisville | 16 | Louisville | Sept | 4 |
| 63 | Western Kentucky | /*28 | Lexington | Sept | 11 |
| 47 | Akron* | 10 | Lexington | Sept | 18 |
| 14 | Florida* | 48 | Gainesville | Sept | 25 |
| 35 | Ole Miss | 42 | Oxford | Oct | 2 |
| 34 | Auburn* | 37 | Lexington | Oct | 9 |
| 31 | South Carolina* | 28 | Lexington | Oct | 16 |
| 31 | Georgia* | 44 | Lexington | Oct | 23 |
| 17 | Mississippi State* | 24 | Starkville | Oct | 30 |
| 49 | Charleston Souhe | ern21 | Lexington | Nov | 6 |
| 38 | Vanderbilt | 20 | Lexington | Nov | 13 |
| 14 | Tennessee | 24 | Knoxville | Nov | 27 |
| | BBVA C | OMP | ASS BOWL | | |
| 10 | Pittsburgh | 27 | Birmingham | Jan | 8 |
| 339 | | 295 | | | |
| COA | CH: Joker Phillips | | | | |
| CAP | TS: DeQuin Evans | , Rar | ndall Cobb | | |
| | | | | | |
| 201 | 1-WON 5, L | OSI | 7 | | |
| 14 | Western Kentucky | /* 3 | Nashville | Sept | 1 |
| 27 | Central Michigan | 13 | Lexington | Sept | 10 |
| 17 | Louisville* | 24 | Lexington | Sept | 17 |
| 4.0 | F1 11 * | 40 | | - · · | ~ . |

54 Columbia

13 Lexington

38 Nashville

10 Florida* 7 LSU

30 Ole Miss

8 Vanderbilt

3

38

South Carolina

Jacksonville State 14 Lexington

16 Mississippi State* 28 Lexington

| 20 | Lexington | Nov | 13 | 17 S | South Card |
|------------|-------------|------|----|-------|-------------|
| 24 | Knoxville | Nov | 27 | 14 N | /lississipp |
| OMP | ASS BOWL | | | 7 A | krkansas* |
| 27 | Birmingham | Jan | 8 | 24 G | Georgia* |
| 295 | | | | 10 N | /lissouri |
| | | | | 0 V | /anderbilt |
| s, Rar | ndall Cobb | | | 34 S | Samford |
| | | | | 17 T | ennessee |
| .OST | 7 | | | 215 | |
| y* 3 | Nashville | Sept | 1 | | I: Joker P |
| 13 | Lexington | Sept | 10 | CAPTS | : Matt Sn |
| 24 | Lexington | Sept | 17 | | |
| 48 | Lexington | Sept | 24 | 2013 | -WON |
| 35 | Baton Rouge | Oct | 1 | 26 V | VKU* |
| C 4 | <u> </u> | 0 1 | • | | r : //oi |

8

Oct

Oct 29

Nov 5

Nov 12

Oct 22

| 10 | Georgia | 19 | Athens | Nov | 19 |
|-----|---------------------|------|--------------|------|----|
| 10 | Tennessee | 7 | Lexington | Nov | 26 |
| 190 | | 296 | - | | |
| COA | CH: Joker Phillips | | | | |
| CAP | TS: Stuart Hines, I | Dann | y Trevathan | | |
| | | | | | |
| 201 | 2-WON 2, L | OSI | 10 | | |
| 14 | Louisville | 32 | Louisville | Sept | 2 |
| 47 | Kent State* | 14 | Lexington | Sept | 8 |
| 31 | WKU* (1 OT) | 32 | Lexington | Sept | 15 |
| 0 | Florida | 38 | Gainesville | Sept | 22 |
| 17 | South Carolina* | 38 | Lexington | Sept | 29 |
| 14 | Mississippi State | 27 | Lexington | Oct | 6 |
| 7 | Arkansas* | 49 | Fayetteville | Oct | 13 |
| 24 | Georgia* | 29 | Lexington | Oct | 20 |
| 10 | Missouri | 33 | Col.umbia | Oct | 27 |
| 0 | Vanderbilt | 40 | Lexington | Nov | 3 |
| 34 | Samford | 3 | Lexington | Nov | 10 |
| 17 | Tennessee | 37 | Knoxville | Nov | 24 |
| 215 | | 372 | | | |
| COA | CH. Jokar Phillips | | | | |

Phillips mith, Collins Ukwu

N 2, LOST 10 2

| 26 | WKU* | 35 | Nashville | Aug | 31 |
|----|-----------------|----|-----------|------|----|
| 41 | Miami ((Ohio) | 7 | Lexington | Sept | 7 |
| 13 | Louisville | 27 | Lexington | Sept | 14 |
| 7 | Florida* | 24 | Lexington | Sept | 28 |
| 28 | South Carolina* | 35 | Columbia | Oct | 5 |
| 7 | Alahama* | 48 | Lexinaton | Oct | 12 |

| 22 | Mississippi State* | 28 | Starkville | Oct | 24 |
|-----|--------------------|-----|------------|-----|----|
| 48 | Alabama State * | 14 | Lexington | Nov | 2 |
| 17 | Missouri | 48 | Lexington | Nov | 9 |
| 6 | Vanderbilt | 22 | Nashville | Nov | 16 |
| 17 | Georgia* | 59 | Athens | Nov | 23 |
| 13 | Tennessee* | 27 | Lexington | Nov | 30 |
| 246 | | 374 | | | |

COACH: Mark Stoops

CAPTS: Avery Williamson and game captains

2014-WON 5, LOST 7


| 59 | UT Martin | 14 | Lexington | Aug | 30 |
|-----|--|--|--|---|---|
| 20 | Ohio | 3 | Lexington | Sept | 6 |
| 30 | Florida* (3 OT) | 36 | Gainesville | Sept | 13 |
| 17 | Vanderbilt | 7 | Lexington | Sept | 27 |
| 45 | South Carolina* | 38 | Lexington | Oct | 4 |
| 48 | ULM | 14 | Lexington | Oct | 11 |
| 3 | LSU* | 41 | Baton Rouge | Oct | 18 |
| 31 | Mississippi State | 45 | Lexington | Oct | 25 |
| 10 | Missouri | 20 | Columbia | Nov | 1 |
| 31 | Georgia | 63 | Lexington | Nov | 8 |
| 16 | Tennessee | 50 | Knoxville | Nov | 15 |
| 40 | Louisville | 44 | Louisville | Nov | 29 |
| 350 | | 375 | | | |
| | 20 30 17 45 48 31 10 31 16 40 | 20 Ohio 30 Florida* (3 OT) 17 Vanderbilt 45 South Carolina* 48 ULM 3 LSU* 31 Mississippi State 10 Missouri 31 Georgia 16 Tennessee 40 Louisville | 20 Ohio 3 30 Florida* (3 OT) 36 17 Vanderbilt 7 45 South Carolina* 38 48 ULM 14 3 LSU* 41 31 Missouri 20 31 Georgia 63 6 Tennessee 50 40 Louisville 44 | 20 Ohio 3 Lexington 30 Florida* (3 OT) 36 Gainesville 17 Vanderbilt 7 Lexington 45 South Carolina* 38 Lexington 48 ULM 14 Lexington 3 LSU* 41 Baton Rouge 31 Mississippi State 45 Lexington 10 Missouri 20 Columbia 31 Georgia 63 Lexington 40 Louisville 44 Louisville | 20 Ohio 3 Lexington Sept 30 Florida* (3 OT) 36 Gainesville Sept 17 Vanderbilt 7 Lexington Sept 15 South Carolina* 38 Lexington Oct 48 ULM 14 Lexington Oct 31 Sussippi State 45 Lexington Oct 31 Mississippi State 45 Lexington Oct 31 Georgia 63 Lexington Oct 31 Georgia 63 Lexington Nov 34 Louisville 44 Louisville Nov |

COACH: Mark Stoops

CAPTS: Javess Blue, Alvin "Bud" Dupree, Za'Darius Smith, Jordan Swindle

* indicates night game

5 12



ш

Ш

Ш

щ

FOOTBALL

29

E E E

H

Ē

F

E

E

F

ŀ

H

-

H

-

The University of Kentucky is in the midst of \$1.7 billion of campus construction, including several new dormitories such as Central Hall (pictured here).

THE UNIVERSITY OF KENTUCKY

FOOTBALL

AORUAN

DID YOU KNOW ...

- UK students enjoy a great range of academic choices, with approximately 200 majors available in 17 academic colleges supported by a comprehensive library system.
- UK is one of only eight public institutions in the United States with colleges of agriculture, engineering, medicine and pharmacy on a single campus.
- UK has a diverse student body with enrolled students representing every Kentucky county, all 50 states and more than 100 countries around the world.
- In the last five years, UK earned nearly 100 national rankings for excellence in teaching, research and service. Overall, UK has 28 programs ranked among the top 10 in their discipline.
- UK was the nation's first university to raise a billion dollars in its first-ever capital campaign, making it the 31st American university – both public and private – that successfully completed campaigns of more than \$1 billion.
- UK Libraries is among the world's leading research libraries, and boasts among the largest book endowment of all public universities in the United States.
- The UK Chandler Medical Center, established in 1957, is one of the nation's finest academic medical centers. Through its state-of-the-art patient care facility and emergency rooms, advanced medical and biological research, and a network of affiliate health care agencies, UK HealthCare has strategically developed an incredible capacity serve the Commonwealth and region.
- UK has a vibrant fine arts program and is a cultural hub for arts engagement in the Commonwealth. Through performances, exhibitions, teaching and education programs, UK's efforts and creativity in the arts reach thousands across the Commonwealth, region and world.
- UK Athletics continues to be a leader beyond the field of play. UK Athletics provided \$3 million to the university this past year in support of non-athletic, academic scholarships, as well as \$65 million toward a new Academic Science Building.
- UK alumni see success too. A shining example of that success is Matt Cutts (A&S and Engineering 1995), a native of Morehead, Ky., who is one of Google's first 100 employees ever and was on the ground floor of what is today the world's largest search engine.



FOOTBALL

OPEN UP A WORLD OF PROMISE

For 150 years, the University of Kentucky has served the people of the Commonwealth and our region. Through the education we provide, the creative research we conduct, and the care and service we render, we are the university for Kentucky -- the institution our Commonwealth has charged with asking and addressing the most penetrating questions confronting our state and her people, the vexations that challenge us in education, economic development, health care, and cultural and societal advance.

What does that commitment mean to you?

It means that from day one on our campus you can study with faculty who are leaders in their fields. You can walk 10 minutes in any direction and work with a world-class clinician, chemist, historian, poet, engineer, business specialist, and others. We hold fast to our first priority – the development of our students, the young men and women who come here with bright, uncompromising potential and who we expect to leave here ready to lead lives of leadership, meaning and purpose.

We have a deep sense of service, along with an uncommon position as both the state's flagship and land-grant institution. Strong linkages exist among graduate education, academic research and our clinical medical enterprise. Those partnerships have helped build a nationally respected medical center that increasingly provides access to advanced subspecialty care for those most in need across the state and region.

Together, our campus is at the forefront of creativity and discovery. UK is currently one of only 22 public institutions with a trifecta of federal designations of excellence – for aging, in cancer and with respect to translational science. We have been home or educational proving ground for Nobel Laureates and the National Book Award winner;

state poet laureates and winners of the Pulitzer Prize. Our faculty members across disciplines are working in communities to improve cancer-screening rates; are using the latest computational science technology to unlock the treasures of the Dead Sea Scrolls in Paris; or are providing their skills to improve drinking water in Central and South America.

To support our work, the University is investing more than \$1.7 billion in its academic, research, health care, athletic and community infrastructure, the vast majority of which is the result of private fund-raising efforts, public-private partnerships, and the support of university athletics. The physical transformation – combined with our traditional mission of service, discovery and teaching – has given us a sense of momentum and a renewed sense of purpose.

Our campus is the Commonwealth. Though we are in and of Lexington, we have a footprint through our extension network in all 120 Kentucky counties. Our health care enterprise partners with 170 clinical outreach practices reaching some 4,300 beds. The economic impact of our research exceeds \$580 million, creates jobs, generates tax revenue and addresses the seemingly intractable challenges we face.

As an institution, collectively, we represent a powerful pairing of global reach, but enduring commitment to one state. We have a vision to be one of the handful of truly outstanding residential public research campuses in the United States, a special place that elevates a Commonwealth and impacts a larger world beyond its borders.

WE INVITE YOU TO COME SEE BLUE WITH US!



The physical transformation of the UK campus features academic, research, health care, athletic and community infrastructure.



FOOTBALL

DR. ELI CAPILOUTO, PRESIDENT



Dr. Eli Capilouto became the 12th President of the University of Kentucky on July 1, 2011.

As President, Dr. Capilouto has intently engaged with university and community stakeholders to renew our founding mission and vision as a public, Flagship, Land-

Grant and Research University. This covenant with the Commonwealth calls upon the University of Kentucky to be a guidepost for the state through a multi-faceted mission of teaching, research, service and health care.

To embolden the institution's enduring legacy, Dr. Capilouto has led a process to enrich UK's academic experience by increasing institutional investments in merit-based financial aid and expanding the University Honors Program. Because of his priorities, the University has enrolled 289 National Merit, National Achievement and National Hispanic Scholars in the last three years – tripling the number of incoming Scholars.

Since Dr. Capilouto's arrival, UK has initiated more than 89 projects and \$1.7 billion in ongoing and approved capital construction to rapidly enhance and expand the college experience on the University campus.

Under his leadership, the University engaged in an innovative public/private partnership to revitalize the core of campus and create modern living/learning communities. Thus far, 12 new residence halls have been completed or are underway – a total investment of \$348 million by our private partner, EdR. In addition to the investment in the residential core, the University is self-financing and partnering on major capital projects essential to its academic and financial future: a \$65 million renovated and expanded Gatton College of Business and Economics supported by donors and private philanthropy; a new \$110 Academic Science Building financed, in-part, through a \$65 million partnership with UK Athletics; and

a \$120 million revitalized Commonwealth Stadium funded with Athletics revenue; a new football training complex financed by philanthropy; a \$175 million renovation and expansion of the Student Center; \$150 million to continue the fit-out of Chandler Hospital; a new home for the School of Art and Visual Studies; a new \$265 million multi-disciplinary health sciences research facility in partnership with the state; and the renewal of the College of Law in partnership with donors and the state.

Research at the University of Kentucky is a dynamic enterprise encompassing a full spectrum of academic inquiry, including the humanities, social sciences, traditional scholarship and emerging technologies. UK's research faculty, staff and students are establishing UK as one of the nation's most prolific public research universities in the nation. In 2013, UK's Markey Cancer Center was designated as a National Cancer Center by the National Cancer Institute; placing UK among an elite group of 22 research universities with the triple crown of federal research awards: NCI-designation, the Clinical and Translational Sciences Award and a federally supported Alzheimer's Disease Center.

Essential to the service mission of the University of Kentucky is the advanced patient care and outreach provided by UK HealthCare. As the flagship academic-medical center in the region, UK serves patients through a network of health care professionals around the Commonwealth while providing acute, sub-specialty medical care at UK Chandler Hospital. In 2013, UK HealthCare was distinguished as a Top Performer by the Joint Commission, the largest medical accreditation body in the nation, and won a Rising Star Award from the University Health System Consortium.



Dr. Eli Capilouto is enhancing UK's multifaceted mission of teaching, research, service and health care.

Under his leadership, the \$3.0 billion flagship university for the Commonwealth has gained significant momentum in fulfilling its broad and visionary mission. In doing so, President Capilouto has invested considerable

time in building partnerships with external stakeholders, as well as new and enduring commitments from donors and friends of the institution.

A native of Montgomery, Alabama, Dr. Capilouto previously served as Provost of the University of Alabama-Birmingham (UAB) and Dean of the UAB School of Public Health. Dr. Capilouto holds several undergraduate and graduate degrees from schools within the University of Alabama system, and a Doctorate in Health Policy and Management from Harvard University. He and his wife, Dr. Mary Lynne Capilouto (D.M.D.) a former Dean of the UAB School of Dentistry, have one daughter.

(from left) Athletics Director Mitch Barnhart, Coach Mark Stoops and President Eli Capilouto are shown here at Coach Stoops' introductory news conference.





FOOTBALL

MITCH BARNHART, DIRECTOR OF ATHLETICS



Mitch Barnhart, University of Kentucky Director of Athletics, is being recognized as one of the best in the nation in his profession.

Barnhart was named NCAA Division I Athletics Director of the Year, one of four Division I ADs selected for the honor, in June at the annu-

al convention of the National Association of Collegiate Directors of Athletics.

A month earlier, Barnhart was one of four finalists for the Athletics Director of the Year as chosen by the *SportsBusiness Journal.* And, in February, Barnhart received the Sports Business Award from the Bluegrass Sports Commission

It is no coincidence that Barnhart's multiple accolades came in the same year as the completion of his 15 by 15 by 15 Plan, an ambitious blueprint set in 2008 in which Kentucky would rank in the nation's top 15 athletic programs and win 15 conference or national championships by 2015. At the same time, Barnhart set a goal of a 3.0 composite grade-point average for UK student-athletes and an even greater commitment to community service by Wildcat athletes and staff. All of the goals presented bold, unprecedented challenges for UK Athletics.

The academic goal was first achieved in the spring semester of 2010 and has an active streak of six consecutive 3.0 semesters, hitting a peak in spring 2014 with a school-record 3.218 composite GPA. Community service has risen to more than 4,000 hours annually and includes outreach to the Lexington area, the Commonwealth of Kentucky and as far away as Ethiopia.

The Directors' Cup objective was reached a year early when UK checked in at a school-record No. 11 in the 2013-14 national all-sports standings. The Wildcats followed with a No. 22 ranking in 2014-15, marking the third consecutive year that UK landed in the top 25 and the three highest rankings in school history.

The final goal was reached in March when UK

men's basketball claimed the Southeastern Conference Tournament title, the 15th championship won by Wildcat athletes since 2008.

Reaching the peaks of the 15 by 15 by 15 Plan didn't happen overnight and it didn't happen by accident, either. It was the result of a steady, methodical process which Barnhart began upon his arrival at Kentucky in 2002.

Barnhart started by providing funds for full coaching staffs and scholarship allotments for all 22 UK sports.

Next, Barnhart constructed

new facilities, including the Joe Craft Center; new stadiums for track and field, softball and soccer; the UK Golf House; and the Wildcat Coal Lodge dormitory. Currently, Commonwealth Stadium is completing major renovations and a

new football practice/ office complex is underway. A new baseball stadium and indoor tennis facility are on the drawing board. All totaled, Barnhart has completed or is in the process of approximately \$297 million of facility construction.

Additional achievements have occurred on and off the field under Barnhart's guidance. UK athletes have set records for graduation rates and maintained a perfect mark in the 11-year history of the NCAA Academic Progress Rate. In the arenas of competition, records have been achieved for winning conference championships and two Wildcat teams -- rifle in 2011 and men's basketball in 2012 -- have earned national championships.

Even with the department's growth and the increasingly competitive nature of college sports, UK Athletics has remained financially self-sufficient under Barnhart's management, operating with a balanced budget and with

> the help of no state or University funds. Seeing pressing facility needs on campus as well, Barnhart has made a \$65 million commitment for athletics to fund nearly two-thirds of the new Academic Science Building. He also directs an annual \$1.7-million contribution



During the past year, Mitch Barnhart was named Athletics Director of the Year by the National Association of Collegiate Directors of Athletics and also won the Jim Host Sports Business Award from the Bluegrass Sports Commission. Shown here is Barnhart being presented the Sports Business Award from its namesake, Jim Host.

> to the University's scholarship program. Millions more dollars from the athletics budget stay on campus each year through athletic scholarship payments, administrative support payments, merchandise royalties and other avenues.

The influence of the UK AD extends beyond the borders of campus and the fields of competition. Barnhart has served on numerous national committees and currently is a member of the NCAA Division I Management Council, is chairman of the NCAA Competition Oversight Committee and is on the SEC Network Content Committee.

Barnhart's legacy at UK includes helping develop administrators who have gone on to become athletics directors at nationally prominent universities, including Greg Byrne of Arizona, Mark Coyle at Syracuse, Rob Mullens at Oregon and Scott Stricklin at Mississippi State.

Barnhart arrived at UK from Oregon State, where he served four successful years (1998-2002) as athletics director. Before OSU, he worked in athletics administration posts at Tennessee (1986-98), Southern Methodist University (1983-86), Oregon (1983) and San Diego State (1982-83).

Barnhart is a native of Kansas City, Kan. He earned his bachelor's degree from Ottawa University (Kansas) in 1981 and a master's in sports administration from Ohio University.

In addition to the extraordinary achievements of his work world, reaching new heights is also a theme of his personal life. An avid mountain climber, Barnhart has scaled Mount Kilimanjaro, the highest mountain in Africa, along with two of the most challenging peaks in the United States, Mount Rainier in Washington and the Grand Teton in Wyoming. Active in community service, Barnhart is on the national advisory board of K-Love Radio.

Barnhart's family includes his wife, Connie; three children, Blaire, Scott, and Kirby Willoughby; Kirby's husband, McKenzie, and a grandson, Cooper.



Mitch Barnhart has led UK Athletics to three consecutive top-25 finishes in the Directors' Cup national all-sports standings. Shown here is Barnhart with Kendra Harrison and Dezerea Bryant of UK women's track, which finished No. 2 in the nation at the 2015 NCAA Outdoor Championships.





UNIVERSITY OF KENTUCKY ATHLETICS STAFF



Will Alton Video Coordinator Women's Basketball



Tony Barbee Assistant Coach Men's Basketball



Kim Bohannon Staff Assistant Soccer, MTN, WTN



Rodnev Burton Building Operator



David Casper Assistant Coach Men's Soccer



Amy Craiglow Academic Counselor Men's Golf, VB, SB



Adeniyi Amadou Assistant Coach Women's Baskethall



Director of Administration Men's Basketball



Golda Johansson Borst Head Coach Women's Golf



John Butler Assistant AD Compliance



Johan Cedergren Head Coach Men's Soccer



Tommy Davis Sports Turf Associate Manager



Tim Asher Video Coordinator Men's **Basketball**



Allen Belcher Assistant Director of Equipment Operations



David Boyd Director of Information Systems



Kevin Calhoun Assistant Coach Women's Tennis



Candice Chaffin Senior Associate AD Development



Marcus Dean Sports Turf Manager



Alyx Aver Assistant Marketing Director



Sandy Bell Executive Associate AD Student Services/SWA



Chatham Boyer Academic Counselor Football



John Calipari Head Coach Men's Basketball



John Chaney Information Systems Assistant



Steve Deaton Development Officer



Mark Back Facilities Specialist



Associate Athletics Director/Sales Management



Bob Bradlev Associate AD Student Services



Stephanie Campbell Director of



Misty Conrad Staff Assistant



Director of Academic Services/Football





Tim Bernal



Assistant AD/Premium Seating/



Business Operations



Athletic Training



Barb Deniston





D'Ann Blankenship

Staff Assistant

CATS

Hospitality/Events

Linda Carmack

Staff Assistant

Men's Basketball

Donna Cox Scholarship Coordinator

Emily Dent

Assistant Director of Ticket

Operations



Assistant Director Event Management



Brad Bohannon Assistant Coach Baseball



Tyler Burgess Athletics Relations Coordinator



lan Carry Assistant Coach Women's Soccer



Brian Craig Head Coach Men's Golf



Ryan DeVriendt Assistant Strength Coach Olympic Sports









Hakon DeVries Assistant Coach Track and Field



Christy Ellis Human Resources Manager



Kathy Fletcher Accounting Assistant



Melissa Gleason Senior Associate AD Finance



Andrew Hall Student-Athlete Account Coordinator



Shellee Hein Executive Assistant to the Athletics Director



Chuck Dickerson Assistant Coach Gymnastics



Marcus Elswick Sports Turf Technician

Edrick Floreal

Head Coach

Track & Field

Jason Goodson

Associate Head Coach

Women's Soccer

Josh Harbolt

Accounting Assistant

Gary Henderson

Head Coach

Baseball



Lori Donaldson





Gary Foxworth Video Coordinator Olympic Sports



Rena Goodwin Assistant Coach Rifle



Robert Harris Assistant Strength Coach Men's Basketball



Greg Herbert Marketing/Promotion Specialist





Carlos Drada Head Coach Women's Tennis



Sara Emery Staff Assistant Facilities



Amani Franklin Staff Assistant Women's Basketball



Sean Graham Assistant Coach Track & Field



Kyle Hatton Assistant Director of Information Systems



Sean Hilen Assistant Business Manger

193

FOOTBALL



Sarah Dunleavy Assistant Coach Swimming



Matt Emery Assistant Coach Men's Tennis



Kristy Garrett Staff Assistant GYM, T&F, Rifle, Golf



Margo Greeman Director of Operations Swimming & Diving



Ted Hautau Diving Coach



Ryne Hillenberg Compliance Director



Rick Eckstein Assistant Coach Baseball



Mark Evans Equipment Manager Men's Basketball



Tim Garrison Head Coach Gymnastics



Rita Griffith Tutor Program Coordinator



Tiffany Hayden Academic Counselor WBB, Rifle, WTN



Jack Hoehl Director of Operations Baseball





Associate AD

Development

Greg Fensin Building Operator







Mike Haley Director of Advising Services/Soccer, GYM



Nick Hayden Ticket Operations Coordinator



Assistant Coach

Softball





Cathy Hurst Director of Ticket Operations



Joel Justus Special Assistant to the Head Coach/MBB



Emily Lyden Staff Assistant Swimming & Diving



Walt McCombs Senior Athletic Trainer Men's Soccer



Harry Mullins Head Coach Rifle



Russ Pear Senior Associate AD Capital Projects



Kim Irwin Associate Director of Ticket Operations



Cedric Kauffmann Head Coach Men's Tennis



Karen Marlowe Staff Assistant Administration

Donnie Mefford

Assistant AD

Facilities

Anders Nelson

Assistant Coach

Volleyball

DeWayne Peevy

Deputy Director of

Athletics



Allen Johnson

Assistant Coach

Track & Field

Chip Kline

Associate Head Coach

Luke Mashburn

Assistant Director

Event Management

Bryan Minrovic Assistant Ticket Operations Coordinator



Jenna Newsome Compliance Coordinator



Derek Perkins Associate Head Coach Swimming & Diving





Lydia Johnson Athletic Trainer Track & Field



Rachel Lawson Head Coach Softball



Clifton Matekovich Video Board Coordinator



Matthew Mitchell Head Coach Women's Basketball



Andrew Ninow Assistant Coach Track & Field



Mike Pirrman Academic Counselor Track & Field/WGolf

FOOTBALL



Molly Johnson-Belcher Assistant Coach Softball



Jamie Legate Director of Event Management



Brian May Assistant Coach Women's Golf



Jamie Moberly Event Coordinator Memorial Coliseum



Mason Norman Assistant Coach Swimming



Katy Poole Athletic Trainer VB, WGolf, GYM



Courtney Jones Senior Athletic Trainer Women's Basketball



Dustin Lewis Life Skills Coordinator



Tim Mays Director SEC Network Operations



Sandy Morgan Staff Assistant CATS



Ray "Rock" Oliver Dir. of Student Engagement and Development



Staff Assistant

Women's Basketball



Lars Jorgensen Head Coach Swimming & Diving



Jon Lipsitz Head Coach Women's Soccer



Heather McAtee Assistant AD Academics & Eligibility



Jessie Mudd Assistant Coach Men's Golf



Kenny Payne Assistant Coach Men's Basketball



Lunetha Pryor Administrative Assistant to the Men's Basketball Head Coach





Jeanne Rankin Assistant Strength Coach Olympic Sports



Jon Ross Academic Counselor Football



Craig Skinner Head Coach Volleyball



Sean Stryker Athletic Trainer Baseball



Dawn Walters Head Coach Dance

Not Pictured

Mary Anderson-Rydz Spurgeon Lewis Chequita Jackson Josh Barnes Jerry Edmonds Kayla Bowlin Gary Jones



Danielle Rardin Accounting Assistant



Kevin Saal Senior Associate AD Operations

Kim Spencer

Insurance Coordinator

Brent Tackett

Learning Services

Coordinator

Lindsev Walton

Assistant Coach

Volleyball



Jason Schlafer

Executive Associate

Passion Richardson

Academic Counselor

Women's T&F/MTN

John Spurlock Head Strength Coach Olympic Sports



Dave Thomas Sports Turf . Mechanic



Camryn Whitaker Assistant Coach Women's Basketball





Jamie Risen K Fund Associate



Nathan Schwake Assistant AD Marketing and Licensing



Taylor Stapleton Staff Assistant Ticket Office



Jomo Thompson Head Coach



Sandy Wieck Accounting Assistant

195





Mandy Robbe Director of Operations Volleyball



Joe Sharpe Associate AD Ticket Operations



Toby Stevenson Assistant Coach Track & Field



Bobbie Tilghman Payroll Specialist



Chase Wileman Assistant Coach Men's Soccer



Assistant Coach Men's Basketball



Stephanie Simmons Associate AD Administration



Rodney Stiles Assistant AD Event Management



Amy Tilley Assistant AD Women's Basketball

Operations



Tamika Williams Assistant Coach Women's Basketball



Bo Rodriguez Equipment Manager



Chris Simmons Senior Athletic Trainer Men's Basketball



Michael Stone Sr. Academic Counselor Men's Basketball/Baseball



Kim Troxall Creative Director Women's Basketball



Chris Woolard Associate AD Men's Basketball Operations











FOOTBALL

COVERING KENTUCKY FOOTBALL

CREDENTIAL POLICIES

MEDIA CREDENTIALS

Credentials for working media, videographers and photographers for UK's home football games should be requested at this website: www.sportssystems.com/Kentucky.

Requests for season passes should be submitted no later than July 31. Requests for single games should be made as far in advance as possible.

Season-credential privileges may be granted to daily newspapers, magazines, radio stations and television stations that cover the UK football program on a regular basis – i.e., weekly news conferences and all home games. Credentials are granted at the discretion of UK Athletics and additional requests and affiliations are considered on an individual basis.

Credentials will not be mailed. On game day, credentials may be picked up at media will call of Commonwealth Stadium, beginning two and one-half hours prior to kickoff.

Approved parking passes will be mailed in advance.

PHOTO/VIDEO FIELD ACCESS

Photographers, videographers and television reporters accompanying their camera operators must wear special identification in order to get field access. The special identification was in the process of being determined at press time and will be announced prior to the season.

INTERNET CREDENTIALS

The official site of each participating institution and representatives of contractual rights-fee paying media will be granted access. Other Internet representatives not earning credentials through the criteria listed above will will be considered on a game-by-game basis, based on factors such as the length of existence of the site, amount of original copy generated, number of visitors to the site, the number of full-time employees on the site, the journalistic experience of the reporter(s) and space availability. All credential privileges are granted at the discretion of UK Athletics.

SEC INTERNET REAL-TIME POLICY

By acceptance and use of an SEC media credential, the holder agrees to the following conditions

continued on page 197

The 2015 edition of the University of Kentucky Football Media Guide

is a comprehensive source of information for media covering the Wildcats. Additional information or photos can be obtained by calling UK Media Relations at (859) 257-3838. E-mail addresses and other contact info are on the next page. Our website is **UKAthletics.com**.

DAILY/WEEKLY SERVICES

MONDAY NEWS CONFERENCE

Coach Mark Stoops will conduct a weekly press conference on most Mondays during the season. The news conferences will be conducted in the Wildcat Den at Commonwealth Stadium. Parking is available outside Gate One of Commonwealth Stadium. Media members may access the Wildcat Den by entering at Gate One and proceeding down the concourse to the Den.

The weekly news conferences will begin on Monday, Aug. 31 and continue on Mondays thereafter. News conferences conclude on Nov. 23. No news conference is scheduled for Oct. 5, the Monday prior to UK's open date.

The news conference schedule is generally as follows:

- lunch is from 11:15 a.m. to 11:50
- UK Olympic sports coach from
- 11:50 a.m. to noon
- Coach Mark Stoops from noon to 12:20

News conferences are live streamed on the Internet. A link is available each week on UKathletics.com.

Quotes from the news conference will be posted on UKathletics.com by mid-to-late afternoon on Monday.

SOUTHEASTERN CONFERENCE SERVICES

The Southeastern Conference Media Relations Office, headed by Herb Vincent, offers a variety of services to the media throughout the year.

SEC head football coaches are available each Wednesday via teleconference. Each coach is given 10 minutes to address media questions about his upcoming game. The starting date and telephone number will be available to the media by contacting the SEC Media Relations Office at (205) 458-3010.

This is the schedule for the Wednesday teleconferences, all times Eastern:

 11:00 a.m.
 Les Miles, LSU

 11:10 a.m.
 Steve Spurrier, South Carolina

 11:20 a.m.
 Jim McElwain, Florida

 11:30 a.m.
 Derek Mason, Vanderbilt

 11:40 a.m.
 Nick Saban, Alabama

 11:50 a.m.
 Butch Jones, Tennessee

 12:00 p.m.
 Bret Bielema, Arkansas

 12:10 p.m.
 Gary Pinkel, Missouri

 12:20 p.m.
 Hugh Freeze, Ole Miss

 12:30 p.m.
 Kevin Sumlin, Texas A&M

| 12:40 p.m | Mark Stoops, Kentucky |
|-----------|-------------------------------|
| 12:50 p.m | Dan Mullen, Mississippi State |
| 1:00 p.m | Mark Richt, Georgia |
| 1:10 p.m | Gus Malzahn, Auburn |

The SEC Internet address is accessible for media and public usage at www.secsports.com. The Web site is updated continuously with information on all 14 conference schools and their sports.

The official media-only site for SEC football is Collegepressbox.com (see below).

COLLEGEPRESSBOX.COM

Collegepressbox.com is the official media website for Division I football.

Access and download weekly game notes, quotes, statistics, media guides, headshots, logos and more for each conference and its member schools. Login information will be distributed to accredited media or you can apply for a password by sending an e-mail to password@collegepressbox.com.

SEC AFFILIATE NETWORK / XOS DIGITAL

The SEC now offers access to free licensed game highlights and other newsworthy event video, including select live streams, through the SEC Affiliate Network. This annual program is exclusively available to the accredited media. It covers all teams and all sports for both men's and women's teams. Video is delivered through a customizable digital video player immediately after televised games/ events conclude. Participating news affiliates can also select individual clips to insert directly into online stories. Television stations also have access to an FTP account to run content on-air. The SEC Affiliate Network is managed through XOS Digital. To join, please request a participation form from the program's director, Anna Marie Neri, at aneri@ xosdigital.com or at 407-670-5049.

UK MEDIA RELATIONS

(859) 257-3838 -- office (859) 323-4310 -- fax

Mailing Address Joe Craft Center 338 Lexington Ave. Lexington, KY 40506

Web Address UKathletics.com





MEDIA RELATIONS / MULTIMEDIA / STRATEGIC COMMUNICATION STAFF



Pete Camagna Assistant Director / Web Development pete.camagna@ uky.edu



Asstistant Media Media Relations Relations Director Assistant (Football Contact) charlie.healv@ukv.edu weslev.crane@ uky.edu



Craia Hornberger Director of Athletic Multimedia chorn3@uky.edu



Britney Howard Cailyn Huston Staff Photographer Assistant Director britney.howard@ ukv.edu

of Multimedia cailyn.huston@ ukv.edu





Brent Ingram Assistant Media **Relations** Director (Football Contact) brent.ingram@ ukv.edu

Susan Lax Brandon Kolditz Associate Media Creative Director **Relations** Director brandon.kolditz@ (Football Contact) slax0@uky.edu





Associate Media **Relations** Director eric.lindsey @uky.edu

Jake Most Assistant Media Media Relation **Relations** Director Assistant deb.moore@ jake.most@uky.edu



ukv.edu

Tony Neely Media Relations Director (Football Contact) tneely@uky.edu



Chris Shoals Media Relations Assistant chris.shoals@

uky.edu



ukv.edu

WILDCAT PLAYER INTERVIEWS

All player interviews must be coordinated through the UK Media Relations Office.

Depending on class schedules or other commitments, most players are available to the media after practice, Tuesday or Wednesday. Post-practice interviews will be conducted at the Nutter Training Facility or by telephone. On game days, interviews will be granted only after the conclusion of the contest.

Telephone interviews are available to the media on a "call-back" basis only. Individual player telephone numbers WILL NOT be given to members of the media. Players are instructed NOT to conduct interviews when contacted directly by telephone. The UK Media Relations Office will arrange for telephone interviews at a time most convenient for the student-athlete. Other special requests are handled on a case-by-case basis.

The university dormitories, dining halls, team

locker and weight rooms, and team training rooms are considered private team areas. These areas are OFF-LIMITS to the media unless accompanied by UK Media Relations Office personnel.

INTERNET

The official University of Kentucky athletics Internet site is UKathletics.com. Statistics and game notes are available on the website.

For home games, live in-game statistics are available on the website. After the game, notes and quotes also will be posted on the web.

FOOTBALL PRACTICE

Other than announced exceptions, Kentucky football practices are closed to the media. Interviews are available after most practices. Media members should contact the UK Media Relations Office, (859) 257-3838, for practice and interview times.

CREDENTIAL POLICIES

continued from page 192

for any and all athletic events hosted by the SEC and its member institutions:

1. The SEC and its member institutions grant a media organization a limited license to use certain gathered information on the media organization's own Internet or online site beginning at the start of an athletic event and up to the conclusion of such event, all subject to the following limitations and conditions:

(a) No more than 10 still photographs may be used for news coverage of the game and other editorial purposes during the event. Such still photographs must be used on a time-delayed basis that is at least five (5) minutes after the happening of the event depicted by the still photograph.

(b) Video tape may only be shown as part of a single, non-archived, online "simulcast" of a television station's regularly-scheduled news program.

(c) While a game is in progress, the use of textual statistical information is time-delayed and limited in amount (e.g., updates pertaining to score, injuries and national, conference or institutional record-breaking performances, a condensed half-time story) so that an organization's Internet or online game coverage does not undercut the authorized and rights-paying fee organization's rights to play-by-play accounts of the game and/or exclusivity as to such rights.

2. Any proposed media use on an Internet or online sight of the game information that is more detailed and/or more than described above will require separate written authorization by the SEC and/or its member institutions. However, such written authorization will not permit the use of game information in entertainment contexts and will not authorize game coverage that, due to immediacy or detail, constitutes or approaches a play-by-play account of a game.

3. Should any of these conditions be breached, the SEC and/or its member institutions will issue a written warning for the first violation. If this violation occurs during the last game of the institutions' regularly-scheduled season, the media organization may not be credentialed for the SEC Football Championship Game. A second violation of this policy will result in revocation of credentials to cover future football games hosted by the SEC and/or its member institutions.







For practices that are openedia may not shoot video or still photos during 11-on-11 sessions of practice. Video is not to be used on an Internet or online site (except that video tape may be shown as part of a single, non-archived, online "simulcast" of a television station's regularly scheduled news program).

GAME SERVICES

MEDIA PARKING

Media parking at Commonwealth Stadium is available on a limited basis. Requests for parking should be made when submitting media and/or photo credentials. The primary media parking area is Parking Structure #1, at the corner of Cooper Drive and University Drive.

MEDIA WILL CALL

Approved media or photo credentials can be obtained at the Media Will Call table. Instructions for media entrance for 2015 will be announced prior to the season. Media Will Call opens two and one-half hours prior to kickoff and closes 15 minutes following kickoff.

PRESS BOX

The Commonwealth Stadium press box is for working media members only. It is located on the south side (Alumni Drive) of Commonwealth Stadium on level five of the press box/suite complex. Instructions for access to the elevator and press box will be distributed closer to the season.

The radio booths, television booths, coaches booths, and other VIP booths are located on the press box level of the stadium. The photo deck is on top of the press box.

WIRELESS INTERNET

The Commonwealth Stadium press box offers free wireless Internet service to media members. Instructions will be provided in the press box on game day.

For further questions, contact Susan Lax, UK Associate Media Relations Director, on the second row of the main media area.

VISITING RADIO

The official visiting radio broadcast network personnel should be designated in writing by the visiting team's sports information director or athletics director. Two phone lines (including one ISDN) will be made available in the broadcast booth, plus one phone line and two dry pair in the locker room area.

Networks wishing to install additional telephone lines, either in the press box booth or locker room, can do so by contacting UK Phone Services Department at (859) 257-0712.

FIELD-LEVEL PHOTO ROOM

The field-level photo area will be in a new location this season, on the south concourse of the stadium under the press box complex.

Access from the field to the photo room will be from behind the Kentucky bench.

There will be a pregame meal and soft drinks served in the room. Flip cards will be available. Statistics and play-by-play sheets will be brought to the room during the game.

Wireless Internet and a limited number of hardwired Internet connections (first-come, first-served) are available. Access instructions are posted in the room.

2016 SCHEDULE

As the media guide went to press, the 2016 schedule is being determined by the Southeastern Conference.

The league schedule format will be similar to previous seasons – Kentucky will play every team in the Eastern Division; play one permanent opponent from the Western Division (Mississippi State); and one rotating opponent each year from the Western Division.

Kentucky's non-conference schedule for 2016 includes Southern Mississippi and Austin Peay at home, a game at Louisville and an additional home game to be determined.

POST-GAME INTERVIEWS

UK Coach Mark Stoops will conduct his postgame news conference in the new media room located under the west grandstand. Directions from the press box to the interview room will be announced prior to the season.

The Kentucky locker room is closed to the media. UK players requested for interviews are brought to the postgame media room following the conclusion of Stoops' news conference. Interview cards are distributed in the press box during the second half of the game in order for the media to request Wildcats players.

The visitors' locker room is located at the southwest corner of Commonwealth Stadium. A press conference room is located next to the visitors' locker room. The visiting coach and players generally conduct their post-game comments from that area.



FOOTBALL

SEC NETWORK/UK ON THE AIR

WIVY-FM

Kentucky Athletics' television coverage was enhanced greatly by the most successful new channel launch in history when the SEC Network debuted in 62 million homes nationwide in 2014.

The SEC Network now includes 70 million subscribers and produced 1,500 events, surrounded by 1,400 hours of original programming, in its first year.

Notable event totals for the SEC Network, and additional events carried on SEC Network+ and WatchESPN, during the first year included:

- Televising 48 SEC football games
- Carrying 196 football press conferences
- Quintupled the amount of soccer and volleyball events available on national television
- 21 SEC gymnastics meets were available • live for the first time in conference history
- · Increased softball games threefold
- Quadrupled baseball coverage
- Every men's and women's basketball intra-• conference game also was available

The network is operated by ESPN as part of a 20-year partnership, and features coverage of SEC sports, along with news/analysis programs and other content focusing on the SEC.

In 2015, the SEC Network will air more than 45 football games and every SEC team will be on the network during the first three weeks of the season.

The new venture complements the existing television agreements with CBS and ESPN, which began in 2009 and features every SEC home football and basketball game on CBS or an ESPN affiliate.

On the radio side, UK is in its second year working with JMI Sports. JMI has been awarded UK's multimedia marketing rights with a 15-year agreement. The JMI Sports Network also handles corporate sponsorships, stadium and arena signage and the official athletics Web site, UKAthletics.com

At press time, JMI was in the midst of finalizing the radio affiliate list for 2015-16, with nearly 70 stations expected to be on board.


For the 2015 football season, the UK radio broadcast team consists of play-by-play announcer Tom Leach (26 years with the network, 18th season on play-by-play), former Wildcat Jeff Piecoro (13th season) as the analyst, sideline reporter/post-game host Dick Gabriel (26th season), pregame analyst Oscar Combs (18th season) and pregame host Neil Price (fourth season).

Working behind the scenes with the broadcasts are producer Neil Price and game-day engineer Daryl Doss.

UK JMI SPORTS NETWORK RADIO AFFILIATE LIST

2014 affiliate list is below; 2015 affiliate list was in progress as this book went to press

| STATION | FREQ. | CITY/MARKET | STATION | FREQ. | CITY/MARKET |
|------------|------------|--------------------|-------------------|-----------------|----------------|
| WCMI-AM | 1340 | Ashland | WKYN-FM | 107.7 | Morehead |
| WRVC-FM | 92.7 | Huntington, W. Va. | WMSK-AM/FM | 1550/95.3 | Morganfield |
| WCBL-AM/FM | 1290/99.1 | Benton | WOMI-AM | 1490 | Owensboro |
| WGGC-FM | 95.1 | Bowling Green | WBKR-FM | 92.5 | Owensboro |
| WKDZ-AM/FM | 1110/106.5 | Cadiz | WKYX-FM | 94.3 | Paducah |
| WCKQ-FM | 104.1 | Campbellsville | WSIP-AM/FM | 1490/98.9 | Paintsville |
| WCKY-AM | 1530 | Cincinnati, Ohio | WPKE-FM | 103.1 | Pikeville |
| WAIN-AM/FM | 1270/93.5 | Columbia | WDHR-FM | 93.1 | Pikeville |
| WCTT-AM/FM | 680/107.3 | Corbin | WDOC-AM | 1310 | Prestonsburg |
| WNKR-FM | 106.7 | Dry Ridge | WQHY-FM | 95.5 | Prestonsburg |
| WAKY-FM | 103.5 | Elizabethtown | WPKY-AM | 1580 | Princeton |
| WUGO-FM | 102.3 | Grayson | WAVJ-FM | 104.9 | Princeton |
| WLGC-AM/FM | 1520/105.7 | Greenup | WWKY-FM | 97.7 | Providence |
| WXBC-FM | 104.3 | Hardinsburg | WSFC-AM | 1240 | Somerset |
| WTUK-FM | 105.1 | Harlan | WSEK-FM | 97.1 | Somerset |
| WFSR-AM | 970 | Harlan | WXKQ-FM | 103.9 | Whitesburg |
| WSGS-FM | 101.1 | Hazard | WEZJ-AM/FM | 1440/104.3 | Williamsburg |
| WSON-AM | 860 | Henderson | WEKX-FM | 102.7 | Williamsburg |
| WHOP-AM/FM | 1230/98.7 | Hopkinsville | | | |
| WJRS-FM | 104.9 | Jamestown | TELEVISIO | N AFFILIA | TES |
| WIFX-FM | 94.3 | Jenkins | STATION | | MARKET |
| WRNZ-FM | 105.1 | Lancaster/Danville | Bowling Green | | WBKO-TV |
| WKHG-FM | 104.9 | Leitchfield | Evansville, IN | | WTVW-TV |
| WLAP-AM | 630 | Lexington | Hazard | | WYMT-TV |
| WBUL-FM | 98.1 | Lexington | Huntington, WV | | WSAZ-TV |
| WFTG-AM | 1400 | London | Lexington | | WKYT-TV |
| WWEL-FM | 103.9 | London | Louisville | WI | ORB-TV/WMYO-TV |
| WHAS-AM | 840 | Louisville | Paducah, KY/Cape | e Girardeau, MO | WDKA-TV |
| WKTG-FM | 93.9 | Madisonville | | | |
| WLLE-FM | 102.1 | Mayfield | CABLE SYS | STEMS | |
| WFTM-AM/FM | 1240/95.9 | Maysville | Fox Sports Net So | uth | |
| WKYM-FM | 101.7 | Monticello | | | |





96.3







OSCAR COMBS DICK GABRIEL

TOM LEACH

Morehead

JEFF PIECORO

NEIL PRICE



FOOTBALL

COVERING THE CATS

PRINT MEDIA

ASSOCIATED PRESS

(Gary Graves) (859) 254-2070 Email: GBGraves@ap.org

ASHLAND DAILY INDEPENDENT

(Aaron Snyder) (606) 326-2600 Email: asnyder@dailyindependent.com

BOWLING GREEN DAILY NEWS

(Rob Herbst, Brad Stephens) (270) 783-3239 Email: rherbst@bgdailynews.com bstephens@bgdailynews.com

CAMEN MEDIA

(Ron Hamblin, Rick Blair) (937) 622-3367 Email: news@eastkymedia.com

CORBIN TIMES-TRIBUNE

(Les Dixon, Chris Parsons) (606) 528-2464 Email: Idixon@thetimestribune.com

DANVILLE ADVOCATE-MESSENGER

(Larry Vaught) (859) 236-2551 ext. 353 Email: larry@amnews.com

ELIZABETHTOWN NEWS-

ENTERPRISE (Chuck Jones) (270) 769-1200 Email: cjones@thenewsenterprise.com

EVANSVILLE COURIER & PRESS

(Randy Beard) (812) 424-7711 Email: beardr@courierpress.com

THE STATE JOURNAL

(Brian Rickerd) (502) 227-4556 Email: sports@state-journal.com

GLASGOW DAILY TIMES

(Scott Wilson) (270) 678-5171 ext. 233 Email: swilson@glasgowdailytimes.com

HARLAN DAILY ENTERPRISE

(John Middleton, John Henson) (606) 573-4510 ext. 111 Email: jmiddleton@heartlandpublications.com

HENDERSON GLEANER

(Kevin Patton) (270) 827-2000 Email: kpatton@thegleaner.com

KENTUCKY NEW ERA

(Chris Jung) (270) 886-4444 Email: cjung@kentuckynewera.com

LEXINGTON HERALD-LEADER

(Mat Graf, John Clay, Mark Story, football beat writer Jennifer Smith) (859) 231-3237 Email: mgraf@herald-leader.com; jsmith3@herald-leader.com

LOUISVILLE COURIER-JOURNAL

(Kyle Tucker, Tim Sullivan) (502) 582-4361 Email: sports@courier-journal.com

MADISONVILLE MESSENGER

(Evan Dennison, John Millikan) (270) 824-3300 Email: edennison@the-messenger.com jmillikan@the-messenger.com

MAYFIELD MESSENGER

(Jon Pittman) (270) 247-5223 Email:messengersports@newwavecomm.net

MAYSVILLE LEDGER-

INDEPENDENT (Tony Bak) (606) 564-9091 ext. 251 Email: tony.bak@lee.net

MIDDLESBORO DAILY NEWS

(Anthony Cloud) (606) 248-1010 ext. 212 Email: acloud@civitasmedia.com

MURRAY LEDGER & TIMES

(Edward Marlowe) (270) 753-1916 Email: sports@murrayledger.com

OWENSBORO

MESSENGER-INQUIRER (Mark Mathis, Jim Pickens) (270) 926-0123 Email: mmathis@messenger-inquirer.com jpickens@messenger-inquirer.com

PADUCAH SUN

(Mike Stunson) (270) 575-8655 Email: sportsl@paducahsun.com

RICHMOND REGISTER

(Nathan Hutchinson) (859) 623-1669 ext. 6692 Email: sports@richmondregister.com nhutchinson@richmondregister.com

SOMERSET COMMONWEALTH-

JOURNAL (Steve Cornelius) (606) 678-8191 Email: sports@somerset-kentucky.com

WINCHESTER SUN

(TBA) (859) 744-3123 Email: tba@winchestersun.com

SPECIALTY OUTLETS

THE CATS' PAUSE (247SPORTS.COM AFFILIATE) (Darrell Bird, Jon Hale) (859) 278-3474 Email: dbird@catspause.com; jhale@catspause.com

247SPORTS.COM

(Chris Fisher) Email: c.fish00@gmail.com

ALLWILDCATS.COM (SCOUT.COM AFFILIATE)

(Jeff Drummond) (859) 629-8158 Email: JDrumUK@gmail.com

CATS ILLUSTRATED

(RIVALS.COM AFFILIATE) (Brett Dawson, T.J. Walker) (859) 523-0706 Email: bdaws96@gmail.com

SPORTS IN KENTUCKY

(Bob Watkins) (270) 369-6126 Email: sportsinky@aol.com

KENTUCKY ALUMNI

COMMUNICATIONS (Kelli Elam) (859) 257-7169 Email: kelli.elam@.uky.edu

KENTUCKYSPORTS.CO

(Matt McCarthy) (502) 889-1587 Email: mattm@kentuckysports.co

KENTUCKYSPORTSREPORT.COM

(Larry Vaught, Lonny Demaree) (859) 236-2551 ext. 253 Email: larry@amnews.com lonny.demaree@insightbb.com

KYFORWARD.COM

(Keith Taylor) (859) 200-9801

ASEAOFBLUE.COM (SB NATION AFFILIATE)

(Glenn Logan, Jason Marcum) (502) 493-9588 Email: aseaofblue@gmail.com

KY NEWSGROUP

(Philip Smith) (859) 432-5222 Email: philip@kynewsgroup.com

WILDCATBLUENATION.COM (FANSIDED AFFILIATE)

(Paul Jordan) (407) 701-7486 Email: pjordan32746@gmail.com

NATIONOFBLUE.COM

(Scott Anderson) (606) 375-6740 Email: scott@nationofblue.com

KYSPORTSCONNECTION.COM

(Tyler Mounce) (606) 875-4053 Email: kysportsconnection@gmail.com



FOOTBALL

RADIO

WVLK, 590 AM

(Scott Johnson) (859) 253-5942 Email: news@WVLKam.com scottjohnson@cumulus.com

WLAP, 630 AM

(Tim Ansted) (859) 422-1000 Email: timansted@clearchannel.com

WLXG, 1300 AM (Chris Cross, Mike Cameron, Matthew Laurence) (859) 338-1649 Email: huddle@wlxg.com

KENTUCKY SPORTS RADIO KENTUCKYSPORTSRADIO.COM

(Matt Jones, Drew Franklin, Tyler Thompson) Email: matt.jones@kentuckysportsradio. com

KENTUCKY NEWS NETWORK

(Nathan Butler) (502) 479-2248 Email: operations@kentuckynewsnetwork.com

WHAS, 840 AM

(Will Clark, Kurt Darling) (502) 479-2060 Email: willclark@whas.com; kurtdarling@iheartmedia.com

WHBE, 680 AM

(Jason Anderson) (502) 396-6608 Email: jason@espnlouisville.com

WNDA, 1570 AM

(Bob Domine) (502) 584-2400 Email: bob@newstalk1570.com

WLW, 700 AM

(Bill Dennison) (513) 686-8300 Email: seg@700wlw.com

JEFF PIECORO

Radio Broadcast Analyst (859) 341-9711 Email: jeffpiecoro@yahoo.com

TOM LEACH PRODUCTIONS

(Tom Leach) Radio Play-by-Play (859) 368-8276 Email: tom@tomleachky.com leachreport@gmail.com



LARRY GLOVER LIVE

(Larry Glover) (859) 338-8863 Email: larrygloverlive@gmail.com

BIG BLUE INSIDER

(Dick Gabriel) (859) 422-1063 Email: dickgabriel141@gmail.com

TELEVISION

WKYT-TV (CBS)

(Rob Bromley, Brian Milam, Dave Baker, Lee K. Howard, Steve Moss) (859) 299-0411 Email: sportstip@wkyt.com brian.milam@wkyt.com rob.bromley@wkyt.com lkhoward@wkyt.com steve.moss@wkyt.com dave.baker@wkyt.com

WLEX-TV (NBC)

(Alan Cutler, Keith Farmer, Kyle Scott) (859) 381-1801 Email: acutler@lex18.com kfarmer@lex18.com kscott@lex18.com

WTVQ-TV (ABC)

(Alex Risen, Kennedy Hardman) (859) 299-3636 Email: arisen@wtvq.com khardman@wtvq.com

WAVE-TV (NBC)

(Kent Taylor, Kendrick Haskins, Mike Hartnett, Brian Winner) (502) 585-2201 (502) 561-4126 (502) 561-4150 Email: sports@wave3.com ktaylor@wave3.com

WHAS-TV (ABC)

(Kent Spencer, Jeff Woods) (502) 582-7252 Email: kspencer@whas11.com jwoods@whas11.com

WLKY-TV (CBS)

(Fred Cowgill, Derek Forrest, Natalie Grise) (502) 891-4920 (502) 891-4917 Email: fcowgill@wlky.com dforrest@wlky.com; ngrise@hearst.com

WDRB-TV (FOX)

(Tom Lane, John Lewis, Rick Bozich, Eric Crawford, Mike Lacett) (502) 561-7704 Email: tlane@wdrb.com; jlewis@wdrb.com; rbozich@wdrb.com; mlacett@wdrb.com

CN2-TV

(T.J. Beisner) (502) 357-4773 Email: tj.beisner@twcable.com

RED AND BLUE REVIEW

(Garry Gupton) (502) 594-1100 Email: ggupton@redandbluereview.net

WYMT-TV (CBS)

(Josh McKinney, Jamie McCracken, Lauren Cash) (606) 436-5757 Email: josh.mckinney@wymtnews.com jamie.mccracken@wymtnews.com lauren.cash@wymtnews.com

WIMC / WPRG-TV

(Wayne Fugate, Adam Gearheart) (606) 478-4200 Email: wfugate@gearheart.com adam@gearheart.com

WBKO-TV (ABC)

(Andrew Dawson, Brian Chojnacki, Chad Bishop) (270) 781-1313 Email: sports@wbko.com andrew.dawson@wbko.com brian.chojnacki@wbko.com chad.bishop@wbko.com

WPSD-TV (NBC)

(Jeff Bidwell, Adam Wells, Justin Beasley) (270) 415-1993 Email: Jbidwell@wpsdlocal6.com

WOWK-TV (CBS)

(Tom Rader) (304) 720-6550 Email: trader@wowktv.com

WSAZ-TV (NBC)

(Keith Morehouse, Brad Myers) (304) 697-4780 Email: keith.morehouse@wsaz.com brad.myers@wsaz.com

WCPO-TV (ABC)

(John Popovich) (513) 852-4078 Email: jpopovich@wcpo.com

WKRC-TV (CBS)

(Brad Johansen, Mike Berk, Kevin Barnett, Zach Wells) (513) 763-5500 Email: bjohansen@local12.com mberk@local12.com kbarnett@wkrc.com zwells@local12.com

WLWT-TV (NBC)

(George Vogel, Matt Edwards, Elise Jesse) (513) 412-5089 Email: georgevogel@wlwt.com medwards@hearst.com ejesse@hearst.com

WXIX-TV (FOX)

(Joe Dannenan, Jeremy Rauch, Betsy Ross) (513) 562-3727 Email: 19sports@fox19.com





2015 OPPONENT INFORMATION

UL LAFAYETTE

| | .) |
|------------------------------|-------------------------------|
| Starters Returning (Offense, | Defense) 11 (6 off, 5 def) |
| Head Coach | Mark Hudspeth |
| Record at School, Years | 36-16 (4 years) |
| Career Record, Years | 102-37 (11 years) |
| Stadium, Capacity | Cajun Field (36,900) |
| Football SID | Matt Sullivan |
| Office Phone | (337) 482-6331 |
| Home or Cell Phone | |
| E-mail Address | . matt.sullivan@louisiana.edu |
| Asst. Football SID | Jeff Schneider |
| Home or Cell Phone | |
| | schneider@louisiana.edu |
| | |
| | ràgincajuns.com |

EASTERN KENTUCKY

| 2014 Record (Overall, Conf. Starters Returning (Offense, Head Coach Record at School, Years Career Record, Years | Defense) 16 (8 off, 8 def) Dean Hood 49-33 (8 years) |
|--|--|
| Stadium, Capacity | . Roy Kidd Stadium (20,000) Kevin Britton (859) 622-2006 |
| Home or Cell Phone E-mail Address Asst. Football SID | kevin.britton@eku.edu |
| Home or Cell Phone E-mail Address SID Fax Athletics Website | steve.fohl@eku.edu |

GEORGIA

| 2014 Record (Overall, Conf.) Starters Returning (Offense, D Head Coach Record at School, Years Career Record, Years Stadium, Capacity Football SID Office Phone Home or Cell Phone E-mail Address Asst. Football SID Home or Cell Phone | lefense) |
|--|----------------|
| Home or Cell Phone E-mail Address | (706) 714-2934 |
| SID Fax | |

SOUTH CAROLINA

| 014 Record (Overall, Conf.) | Starters Return Head Coach |
|---|-------------------------------|
| Record at School, Years | |
| Career Record, Years | |
| Stadium, Capacity Williams-Brice Stadium (80,250) | Stadium, Capa |
| ootball SID Steve Fink | Football SID . |
| Office Phone | Office Phone |
| Cell Phone | Cell Phone |
| -mail Address finksc@mailbox.sc.edu | E-mail Addres |
| Asst. Football SID Andrew Kitick | Asst. Football |
| lome or Cell Phone | Home or Cell I |
| -mail Addresskitick@mailbox.sc.edu | E-mail Addres |
| SID Fax | SID Fax |
| Athletics Website | Athletics Web |

FLORIDA

| 2014 Record (Overall, Conf.) | |
|------------------------------------|-------------------------------|
| Starters Returning (Offense, Defer | Ise) 14 (7 off, 7 def) |
| Head Coach | Jim McElwain |
| Record at School, Years | First Year |
| Career Record, Years | |
| Stadium, Capacity Ben Hill (| |
| Football SID | |
| Office Phone | . (352) 375-4683 x6115 |
| Home or Cell Phone | (352) 317-8132 |
| E-mail Address | |
| Asst. Football SID | Dan Apple |
| Home or Cell Phone | (352) 339-8155 |
| E-mail Address | DanielA@gators.ufl.edu |
| SID Fax | (352) 375-4806 |
| Athletics Website | gatorzone.com.com |

MISSOURI

| 2014 Decend (Oscerell, Courf.) | 11 2 (7 1 050) |
|--------------------------------|-----------------------------------|
| 2014 Record (Overall, Conf.) | |
| Starters Returning (Offense, I | Defense) 12 (6 off, 6 def) |
| Head Coach | Gary Pinkel |
| Record at School, Years | 113-66 (14 years) |
| Career Record, Years | 186-103-3 (24 years) |
| Stadium, Capacity Faurot Fie | d/Memorial Stadium (71,004) |
| Football SID | Chad Moller |
| Office Phone | (573) 882-0712 |
| Home or Cell Phone | |
| E-mail Address | mollerc@missouri.edu |
| Asst. Football SID | Shawn Davis |
| Home or Cell Phone | (573) 882-0711 |
| E-mail Address | davisshaw@missouri.edu |
| SID Fax | |
| Athletics Website | mutigers.com |

AUBURN

| 2014 Record (Overall, Conf.) Starters Returning (Offense, Defer Head Coach Record at School, Years Career Record, Years | 1se) 14 (7 off, 7 def) Gus Malzahn 20-7 (2 years) |
|---|--|
| Stadium, CapacityJorda | n-Hare Stadium (87,451) |
| Office Phone | (334) 750-1385 |
| E-mail Address Asst. Football SID Home or Cell Phone | Shelly Poe |
| E-mail Address | . slp0019@auburn.edu (334) 844-9807 |
| Athletics Website. | auburntigers.com |

MISSISSIPPI STATE

| Starters Returning (Offens Head Coach Record at School, Years | onf.) |
|---|------------------------------------|
| Stadium, Capacity | Davis Wade Stadium (61,337) |
| Home or Cell Phone | |
| Asst. Football SID | .BMartin@athletics.msstate.edu |
| E-mail Address | .KNiblett@athletics.msstate.edu |
| | hailstate.com |

VANDERBILT

| Starters Returning (Offens Head Coach Record at School, Years . | nf.) |
|---|---------------------------------|
| | Vanderbilt Stadium (40,350) |
| | L.L.L.Larry Leathers |
| Office Phone | |
| Home or Cell Phone | |
| E-mail Address | . larry.leathers@vanderbilt.edu |
| Asst. Football SID | Kyle Parkinson |
| Home or Cell Phone | (615) 322-4121 |
| E-mail Address | kyle.parkinson@vanderbilt.edu |
| | N/A |
| Athletics Website | vucommodores.com |

CHARLOTTE

| 2014 Record (Overall, Conf.) 5-6 (FCS Independent) Starters Returning (Offense, Defense) 16 (9 off, 7 def) Head Coach |
|---|
| |
| Stadium, Capacity Jerry Richardson Stadium (15,000) |
| Football SID Tom Whitestone |
| Office Phone |
| Home or Cell Phone |
| E-mail Address tewhites@uncc.edu |
| Asst. Football SID Travis Woods |
| Home or Cell Phone |
| E-mail Addresstravis.woods@uncc.edu |
| SID Fax |
| Athletics Website charlotte49ers.com |

TENNESSEE

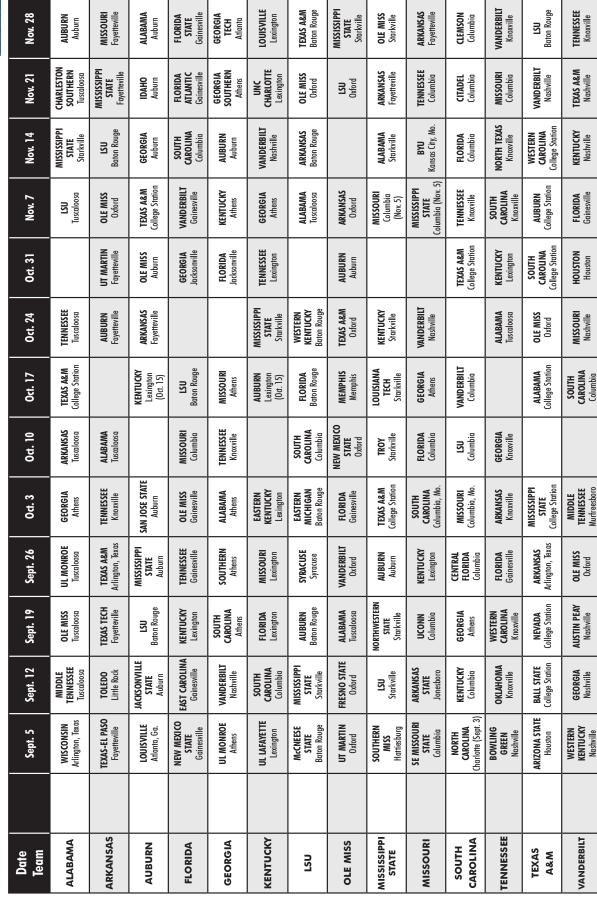
| Starters Returning (Offen | onf.) |
|---------------------------|---------------------------|
| Head Coach | Butch Jones |
| Record at School, Years | 12-13 (2 years) |
| Career Record, Years | 62-40 (8 years) |
| Stadium, Capacity | Neyland Stadium (102,455) |
| Football SID | Jason Yellin |
| Office Phone | |
| Home or Cell Phone | (865) 314-0273 |
| E-mail Address | JYellin@utk.edu |
| Asst. Football SID | MJ Burns |
| Home or Cell Phone | |
| E-mail Address | mburns20@utk.edu |
| SID Fax | |
| Athletics Website | utsports.com |

LOUISVILLE

| 2014 Record (Overall, Conf.) Starters Returning (Offense, Defense | |
|--|---------------------|
| Head Coach | Bobby Petrino |
| Record at School, Years | 50-13 (5 years) |
| Career Record, Years | 92-34 (10 years) |
| Stadium, Capacity Papa John's C | |
| Football SID | Rocco Gasparro |
| Office Phone | |
| Home or Cell Phone | (502) 262-2258 |
| E-mail Address | . rocco@gocards.com |
| SID Fax | |
| Athletics Website | gocards.com |



KENTUCKY



K

INAUGURAL SEASON

15



2015 SEC CHAMPIONSHIP GAME • DECEMBER 5 • ATLANTA, GA.





RECRUITING MESSAGE TO WILDCAT FANS

FROM COACH MARK STOOPS

"Obviously, it is of the utmost importance that our coaches, athletic staff, and fans stay compliant to the NCAA rules involving recruiting. The NCAA rules do not allow fans to call, write, send electronic messages or make in-person contact with prospective student-athletes, their families, or coaches on behalf of the University of Kentucky.

"It is permissible for you to recommend a prospective student-athlete to us. If you would like to recommend a player, please write or call the UK football office (Nutter Training Center, 136 Sports Center Drive, Lexington, Ky., 40506-0277, phone 859-257-3611). Give us the player's name and the high school he attends. The coaching staff will take it from there. Please do not contact the player, his family or his coaches on our behalf. Thank you for your cooperation."

THE NCAA RULES AND YOU

Compliance with NCAA rules is of the highest priority for our athletics program and institution. As a member of the NCAA, the University of Kentucky is responsible for the actions of its boosters and fans. Even the best-intentioned action on your part may be a violation of NCAA rules. Please contact the UK Compliance Office if you have any questions regarding what is permissible. We encourage our boosters and fans to "Ask Before You Act."

Inquiries should be directed as follows:

Sandra Bell, Executive Associate AD or Rachel Newman Baker, Senior Associate AD University of Kentucky Athletics Joe Craft Center 338 Lexington Avenue Lexington, KY 40506-0604 Phone: (859) 257-8604 | E-mail: sbell@uky.edu

If, for any reason, you are uncomfortable reporting a violation or a concern directly to the athletics department, you may use the "**ComplyCat**" hotline. The ComplyCat hotline can be reached by dialing **1-877-898-6072**.

REPRESENTATIVES OF ATHLETIC INTERESTS – "BOOSTERS"

A representative of Kentucky's athletic interests, or "booster," is anyone who:

- Has ever participated in or is currently a member of the various athletic department support groups;
- · Has purchased season tickets;
- · Has made a donation to the athletics program;
- Has assisted or been requested (by the athletics department staff) to assist in the recruitment of prospects; examples -- writing, texting or e-mailing a prospect; participating in a chat room with a prospect; posting on a prospect's personal website, such as Twitter or Facebook; talking to a prospect on the phone or in person;
- Has helped arrange summer and/or vacation employment for student-athletes or provided benefits to student-athletes; or
- Has been involved, in any way, in the promotion of UK's athletic program.

RECRUITING

Only UK coaches and athletic department staff may be involved in the recruiting process. Boosters are prohibited from contacting a prospective student-athlete or members of his/her family by telephone, letter, text, e-mail, personal website posts, tweets or in person. This prohibition remains in effect until the prospect attends class as a full-time student in a fall or spring term at UK.

PROSPECTIVE STUDENT-ATHLETE

In the sport of football, a prospective student-athlete is a person who has started classes for the ninth grade.

EXTRA BENEFITS

Prospective, current student-athletes and former student-athletes may not receive extra benefits. An extra benefit is any special arrangement to provide a student-athlete or his/her family a benefit not authorized by NCAA legislation. Extra benefits would include, but are not limited to:

- Cash or loans in any amount;
- Co-signing or arranging a loan;
- Gifts or free services (such as airline ticket, restaurant meal, etc.);
- Use of an automobile;
- Rent-free or reduced-cost housing;
- Money for, or a guarantee of, bail or bond;
- Employment of a student-athlete at a rate higher than the wages paid for similar work; and
- Payment to a student-athlete for work not performed.

Your commitment to helping the University of Kentucky comply with the letter and spirit of the rules of the NCAA and SEC is greatly appreciated.







KENTUCKY FOOTBALL SENIORS







GLENN FAULKNER



RYAN FLANNIGAN



JOSH FORREST



LANDON FOSTER



KHALID HENDERSON







FARRINGTO



CORY JOHNSON



JABARI JOHNSON



MELVIN LEWIS



KELLY MASON



QUINN

A.J.

STAMPS



JORDAN SWINDLE



FRED

SHT. FOR THE BLUE AND WHITE



ZACH WEST

Six current Wildcats already have completed their bachelor's degrees – (from left) Kelly Mason, Jabari Johnson, Farrington Huguenin, Josh Forrest, Melvin Lewis and Zach West.

KENTUCKY FOOTBALL 2015 SCHEDULE

| 09.05 | vs. UL LAFAYETTE |
|-------|----------------------|
| 09.12 | at South Carolina |
| 09.19 | vs. FLORIDA |
| 09.26 | vs. MISSOURI |
| 10.03 | vs. EKU |
| 10.15 | vs. AUBURN |
| 10.24 | at Mississippi State |
| 10.31 | vs. TENNESSEE |
| 11.07 | at Georgia |
| 11.14 | at Vanderbilt |
| 11.21 | vs. CHARLOTTE |
| 11.28 | vs. LOUISVILLE |

A.J. STAMPS

铄

KENTUCKY

MELVIN LEWIS

ZACH WEST

'k

KENTUCKY

UKathletics.com