

KENTUCKY WOMEN'S BASKETBALL



HERE WE GO

From its inception at the turn of the 20th century... Through the toddling years of its modern varsity status in the early seventies... During the national contender years of the early eighties... And continuing with the excitement of head coach Matthew Mitchell... Kentucky women's basketball has long been known for its spirited and winning tradition. A combination of factors keeps that tradition strong. Begin with a university that is synonymous with basketball success. Add to that the benefit of playing in the best basketball conference in the nation. Throw in the greatest fans in the world. Mix in a beautiful campus, outstanding facilities and a fiery young squad and... you have a mecca for players and

basketball aficionados alike... you have...

KENTUCKY WOMEN'S BASKETBALL



Quick Facts4	Sophomore - TR Crystal Riley68	History and Tradition
This is UK Hoops5	Sophomore - TR Keyla Snowden	Timeline
This is Kentucky Basketball	Wildcat Cheerleaders and Dance Team70	The Early Years151
Kentucky Pageantry8-9	Coaching Staff	All-Time Kentucky Coaches/Assistants152-153
Postseason Experience	Head Coach Matthew Mitchell72-75	All-Time Teams
Memorial Coliseum12-13	Assistant Coach Kyra Elzy	UK in National Rankings
Joe Craft Center14-15	Assistant Coach Matt Insell77	Records vs. Ranked Opponents
Living at UK16	Assistant Coach Shalon Pillow	Regular Season Tournaments163-166
Training/Strength & Conditioning17-19	Assistant Athletics Director Pam Stackhouse 79	Cats in SEC Tournament
CATS/Library	Athletics Support Staff	Cats in NCAA Tournament
Cats in the Community	Review	Cats in Postseason WNIT
The SEC and the WNBA24	2008-09 Review	Memorial Coliseum/Records
Media Exposure	2008-09 Game-by-Game Results86	Big Games in Memorial Coliseum174
Nike	2008-09 Final Stats	Honors
Marketing	2008-09 Game-by-Game Team Stats	Valerie Still Retired Jersey
Traveling with the Cats30-31	2008-09 Superlatives/Team Highs and Lows90	UK All-Americans
Big Blue Madness/CATSPY Awards32-33	2008-09 SEC Standings	SEC Honor Roll
Wildcat Family34	2008-09 SEC Final Individual Stats	1,000-Point Club
Kentucky Life	2008-09 SEC Final Team Stats	All-Time Letterwinners
Commonwealth of Kentucky	2008-09 Game-by-Game Reviews	Year-by-Year Starters
A Look at Lexington	Departed Seniors	Cats by the Numbers
University of Kentucky	Records	2009-10 Opponents
Home of Champions	Year-by-Year Team Stats	Boston/Butler/Morehead State
UK's Athletics Facilities	Scoring - Total Points109	UTC/UC Santa Barbara/McNeese State
Former Wildcats Making Their Mark41	Year-by-Year Scoring110	Miami (Ohio)/Cincinnati/Florida A&M190
President Lee T. Todd, Jr./AD Mitch Barnhart42-43	Field Goals111	Louisville/UT-Martin/Middle Tennessee
The Vision	Three-Point Field Goals112	Mississippi Valley State/Georgia/Vanderbilt192
Outlook	Free Throws	South Carolina/Alabama/Arkansas
2009-10 Outlook	Rebounds114	Auburn/LSU/Mississippi State
Rosters	Assists	Ole Miss/Florida/Tennessee
Where are the Cats From?	Blocks	Opponent Media Relations/Travel Headquarters .196
Meet the Wildcats	Steals	Media Information
Junior Victoria Dunlap54-55	Streaks	UK Athletics Directory
Senior Amani Franklin	Miscellaneous Records	Media Policies & Procedures199-200
Junior Carly Morrow58-59	Overtime/100-Points	Following the Cats
Junior Amber Smith	All-Time Results	SEC Media Relations
Senior Lydia Watkins	Records vs. Major Conferences	SEC Tournament/NCAA Tournament Brackets205
Freshman Anna Cole	Scores vs. All Opponents	Victory Club
Sophomore - TR Rebecca Gray	UK Records in SEC Tournament	UKathletics.com
Freshman Brittany Henderson	UK Records in NCAA Tournament	2009-10 Radio/TV Chart
Freshman A'dia Mathies 67	LIK Records in Postseason WNIT 136	

To purchase additional copies of the 2009-10 Kentucky Women's Basketball Yearbook, send a check or money order for \$15, which includes shipping and handling, to:

UK Media Relations

Joe Craft Center • 338 Lexington Ave. • Lexington, KY 40506-0604 859-257-3838 or go online at www.UKathletics.com

Kentucky has one of the top publications departments in the country, winning several national awards each year from the College Sports Information Directors of America (CoSIDA). The UK Hoops media guide has been judged in the top 10 four consecutive years, including Best in the Nation and Best Cover in 2009.







2009-10 CREDITS

The 2009-10 Kentucky Women's Basketball Yearbook was published by the University of Kentucky Athletics Department, Mitch Barnhart, Director.

UK Athletics Department

Joe Craft Center • 338 Lexington Ave. • Lexington, Ky 40506-0604 859-257-8000

Written & Compiled

Susan Lax, Sara Reichbaum, Sean Cartell, Eric Lindsey

Editors

Susan Lax, Sara Reichbaum, Brad Duncan

Editorial Assistants

Evan Crane, Melanie Curtsinger, Matthew Mitchell, Robert Sampson, Nathan Schwake, Travis Turner, Rena Vicini

Cover Design and Layout
Kim Troxall

Director of Photography
David Coyle

Photography Credits

Team Coyle (David Coyle, Joseph Rey Au, Pete Camagna, David Robertson, George Green, Bill Patterson and Ken Weaver), *Lexington Herald-Leader*, WNBA Photo Services, DePaul University, Fernando Medina, 2009-10 UK Opponents, USA Basketball, Chuck Perry, Victoria Graff, AP/Wide World, Kentucky Tourism, UK Public Relations, Susan Lax, Matt Steinke, NCAA, SEC, UK Hoops team and coaches

Printing

Welch Printing

Special Thanks

UK Public Relations, Kelley Bozeman, Beth Hanna, Jamie Holloway, Kathy Laws, Molly Mazzolini

2009-10 KENTUCKY QUICK FACTS

General Information Location Lexington, Ky. Enrollment 27,000 Founded 1865 Colors Blue and White Nickname Wildcats Conference Southeastern Arena Memorial Coliseum (8,500) All-Time Record in Memorial (Years): .310-138 (.691 pct.) (34 years) Memorial Coliseum Press Row .859-323-5900 Joe Craft Center Ticket Office .859-928-CATS Web site .www.UKathletics.com
Administration President
Media Relations InformationBasketball Contact.Susan Lax (Freed-Hardeman, '95)Associate Media Relations DirectorE-mail.slax0@uky.eduOffice Phone859-257-8420Cell Phone859-608-5019Office Fax859-323-4310Office Address.Joe Craft Center, 338 Lexington Avenue Lexington, KY 40506-0604Assistant Basketball Contact.Sara Reichbaum (Kentucky, '07) Media Relations AssistantE-mail.sara.reichbaum@uky.edu
Head Coach
Record .16-16 Home .11-6 Away .4-9 Neutral .1-1 SEC Record (Finish) .5-9 (T-9th) SEC Tournament Record .0-1 (Lost in first round) WNIT .1-1 (Lost in second round)

2009-10 PREVIEW
All-Time Record .575-447 .563 pct. (35 years) All-Time Conference Record .114-203 (.359 pct.) All-Time Conference Tournament Record .20-30 (.400 pct.) All-Time Record in Rupp Arena .20-11 (.645 pct.) (1977-2007) Combined Record at home venues .(Memorial & Rupp) 330-149 (.689 pct.) Conference Tournament Titles .One (1982) NCAA Tournament Appearances .Six (Last in 2006) NCAA Tournament Record .4-6
UK Videotape Footage UK Sports Video
Big Blue Sports Network (Television) Play-by-play Announcer
Big Blue Sports Network (Radio) Broadcast Info

ZUUÐ-TU PREVIEW											
Star	ters Returning (3)										
No.	Player	Ht.	CI.	Pos.	Ppg	Rpg					
34	Victoria Dunlap	6-1	Jr.	F	13.0	9.0					
24	Amber Smith	5-6	Jr.	PG	7.8	3.6 (apg)					
25	Amani Franklin	5-11	Sr.	G	11.6	4.9					
Star	ters Lost (2)	Ht.	CI.	Pos.	Ppg	Rpg					
1	Eleia Roddy	6-3	Sr.	С	12.2	8.1					
00	Carly Ormerod	5-8	Sr.	PG	5.6	3.6					
Other Letterwinners Returning (2)											
No.	Player	Ht.	CI.	Pos.	Ppg	Rpg					
5	Carly Morrow	5-11	Jr.	G	7.5	2.3					
12	Lydia Watkins	6-1	Sr.	G/F	5.4	4.7					
Other Letterwinners Lost (3)											
No.	Player	Ht.	CI.	Pos.	Ppg	Rpg					
21	Jenn'e Jackson	6-1	Sr.	F	1.5	1.8					
15	Brittany Edelen	5-9	Jr.	G	3.3	2.3					
32	Catina Bett	6-5	So.	С	2.4	3.0					
Newcomers (6)											
No.	Player	Ht.	CI.	Pos.	Hometown						
1	A'dia Mathies	5-9	Fr.	G	Louisville, Ky.						
3	Crystal Riley	5-5	SoTR	PG	Memphis, Tenn.						
4	Keyla Snowden	5-7	SoTR	G	Lexington, Ky.						
23	Rebecca Gray	5-10	SoTR	G	Georgetown, Ky.						
30	Anna Cole	6-7	Fr.	С	Mondovi, Wis.						
40	Brittany Henderson	6-2	Fr.	F	St. Altadena, Calif.						
ΔΙ	I-Conference	o Ca	ndidə	toe							

Victoria Dunlap Amber Smith Amani Franklin

2009-10 UK Hoops Team



KENTUCKY WOMEN'S BASKETBALL

THIS IS KENTUCKY BASKETBALL

"There is no louder place than Memorial Coliseum when our fans get on their feet and cheer for us. It gives me goose bumps thinking about it. UK fans are the best in the nation, no doubt about it."

— Junior point guard Amber Smith



Kentucky fans are known for the electric atmosphere they create at all athletics events. Not only do the players feed off of their energy, but opposing teams often fear the intimidating roar of the UK crowd.





Kentucky women's basketball has been recognized as having a spirited and winning tradition. It was in the early 1900s that women began playing in Lexington ... and so the tradition continues.

12 Postseason Tournament Appearances, including a schoolrecord FIVE in a row:

1978, 1982, 1983, 1986, 1990, 1991, 1999, 2005, 2006, 2007, 2008, 2009

Kentucky has ranked in the nation's top 25 and the SEC's top four in attendance **SIX** consecutive seasons.

Top Home Crowds in School History

13,689 – Jan. 26, 2006 (Rupp Arena)

10,622 - Feb. 5, 1983 (Memorial)

10,192 - Jan. 12, 1980 (Rupp Arena)

10,192 - Dec. 28, 2005 (Rupp Arena)



Kentucky was one of only FIVE schools in 2008-09 to rank in the top 25 for national attendance in three sports: football, men's basketball and women's basketball.

Kentucky

- Tennessee
- Michigan State
- Texas
- Wisconsin



Stacey Reed

Won a Gold Medal with the USA Basketball Jones Cup team in 1994

Holds the school record for most steals in a career (309)

Second on the career charts for most three-pointers made (175) and attempted (548)

7th all-time leading scorer



Valerie Still

3-Time Kodak All-American

UK's all-time leading scorer and rebounder (men and women)

Only player in school history to score over 2,000 points in a career

First female to have jersey retired at UK

First female inducted into UK's Athletics Hall of Fame

WNBA Player (Mystics)

KENTUCKY PAGEANTRY

Blue and White

The University of Kentucky adopted blue and white as its official colors in 1892.

Originally, however, UK students had decided on blue and light yellow prior to the Kentucky-Centre College football game on December 19, 1891.

The shade of blue, which is close to a royal blue, was chosen when a student asked the question, "What color blue?"

At the time, Richard C. Stoll (who lettered in football at UK in 1889-94) pulled off his necktie and held it up. The students then adopted that particular shade of blue.

A year later, UK students officially dropped the light yellow color for white.

Wildcats Nickname

The official nickname for the University of Kentucky's athletics teams is "Wildcats." The nickname became synonymous with UK shortly after a 6-2 football victory over Illinois on October 9, 1909, on the road.

Commandant Carbusier, then head of the military department at old State University (UK), told a group of students in a chapel service following the game that the Kentucky football team had "fought like wildcats."

Later the name Wildcats became more and more popular among UK followers as well as with members of the media. As a result, the nickname was adopted by the University.

Live Mascot

In 2000, the University of Kentucky, in cooperation with the Kentucky Department of Fish and Wildlife, adopted a three-year-old male bobcat to serve as the Wildcats' "official" mascot.

The wildcat named Blue has a permanent residence on display at a game farm just west of the state capitol in Frankfort, Ky.

The current cat was born in captivity and donated by the Woods and Wetlands of Cadiz, Ky. His life expectancy is 15-25 years.

Senior Day

Senior Day at Kentucky has become one of the most celebrated ceremonies in college basketball. Honoring the senior class, UK's event is one of the most elaborate and moving programs of its kind. The pregame ceremony begins with player introductions. Once they all have burst through banners bearing their likenesses, their families join them at center court. Then the state song, "My Old Kentucky Home," is sung as the home crowd bids farewell.







UK Dance Team


The UK Dance Team performs at halftime for all UK Hoops' home games. In February 2005, the squad took home its first national championship in Las Vegas at the United Spirit Association (USA) College Nationals. The Dance Team took home first place in jazz and third place in hip-hop. In 2006, they won second place in jazz and took a third-place finish in jazz at the 2007 and 2008 national competitions.

UK Pep Band

With more than 80 members, the University of Kentucky pep band is one of the largest in the nation. Performing at both home football and basketball games, the pep band has been named by Southern Living magazine as one of the "top 10 bands in the South."

The Alumni Band, composed of former UK band members, also is an important part of the UK Hoops experience. The Alumni Band plays at several UK Hoops games each year.





EXPERIENCE

THE EXCITEMENT OF POSTSEASON

Last season, the Cats received their sixth overall WNIT bid. Because of UK's outstanding fan attendance during the season, the Wildcats were able to host the first round game in Memorial Coliseum.



Kentucky has advanced to postseason play in a school-record FIVE consecutive seasons (one NCAA Tournament and four WNIT)







"We want to go to postseason and be playing on the last day a team can play every year. That's our goal – to play and win the National Championship."

— UK Coach Matthew Mitchell

UK advanced to the second round of the NCAA Tournament in 2006 at the Bridgeport Regional in Chicago, III.



MEMORIAL COLISEUM

"I love Memorial Coliseum. It is a really unique environment. The atmosphere is electric. Fans are loud and they're boisterous. It's just a great place to play, and we have the best fans in the world to play in front of because they are so invested in the program."

— UK Coach Matthew Mitchell



HOME OF THE WILDCATS

Kentucky plays in Memorial Coliseum, which was built as a memorial to all Kentuckians who lost their lives serving their country.

- The Coliseum covers an entire city block and has as much space as a seven-story office building.
- Memorial became the exclusive home of the women's basketball team in 1976.
- Currently seats 8,500.

味

- A newly renovated state-of-the-art floor was installed in 2007, which is friendlier to each athlete's tendencies and cuts down on injuries.
- A new video board and scoreboard were installed in 2007, and a sound system was added in 2008.
- Wildcat fans are passionate about their basketball and that is why Kentucky women's basketball has ranked in the nation's top 25 and in the SEC's top four in attendance SIX straight years.







STAFF

THE JOE CRAFT CENTER • The Joe Craft Center is state-of-the-art practice courts; locker, meeting.

"I'm from Kentucky, so I understand that the University of Kentucky athletics program means a great deal to the people of the state. Athletics play a big part in the development of young people, and I believe strongly in the work currently being done by the coaches, staff and student-athletes at UK."



- The Joe Craft Center is a \$30 million, 100,000 square foot state-of-the-art practice facility that houses two practice courts; locker, meeting, training and weight rooms; and coaches' offices for men's and women's basketball, in addition to administrative and ticket offices.
- Meeting rooms feature "smart" technology, including the latest advances in video.
- UK Hoops players have access to the Joe Craft center 24 hours a day, seven days a week.
- The Joe Craft Center is located across the street from the new North Dorm where the women's basketball players live.
- Naming rights were awarded to Joe Craft, an eastern Kentucky native who currently resides in Tusla, Okla., for his \$6 million donation to the facility.

Two gyms are 10,000 square feet each (roughly 40% bigger than new practice facilities at several other universities)



Meeting rooms feature 'smart' technology (Telestrator), including the latest advances in video.



A \$30 MILLION STATE-OF-THE-ART BASKETBALL PRACTICE FACILITY



"The Joe Craft Center is second-to-none. There is no other facility in the country like it. There is no other facility that can rival it. It is state-of-the-art in every imaginable area. From the gym floor to the space of the gym to the size of the gym, to the locker rooms, the training facilities, the weight room, the coaches' offices --everything is first class. It is an honor to walk in here to work every day."

— UK Coach Matthew Mitchell






State-of-the-art flooring systems promote safety by reducing wear and tear on joints and muscles.

LIVING AT UK

Located next door to the New North dorm is the newly renovated Blazer Café where UK student-athletes often eat.

- Demonstration pods to see your food being freshly prepared
- Deli Sandwiches made to order; cold, toasted, or panini style
- · Salads: traditional self-serve or specialty salads made-to-order
- Pizza: watch your pizza being prepared or grab a quick slice
- Grill: charbroiled ¼-lb. burgers and chicken sandwiches, seafood, chicken strips, and more
- A rotation of Italian, Greek, German, and Asian entrées; Vegetarian dishes made-to-order
- A variety of breads and desserts along with soft-serve ice cream and Colombo® frozen yogurt
- Fresh fruit bar with made-to-order smoothies



"In the greatest conference in the country for women's basketball, it is imperative that the University of Kentucky makes the investment necessary to give our coaches and athletes the opportunity to achieve their dreams."

— UK Athletics Director Mitch Barnhart



- UK players live in fashionable, comfortable and safe living quarters
- Brand new dorm (New North) was built in 2005 where UK Hoops players currently reside
- Spacious suite-style rooms
- · Washers and dryers on every floor
- · Study areas on every floor
- Kitchen and lounge on every floor
- · Four students share a connecting bathroom
- Walking distance to Memorial Coliseum and Joe Craft Center



TOP-NOTCH MEDICAL CARE



Courtney Jones
Senior Athletic Trainer



Sarah Gerichs
Student Athletic Trainer



Rob Hosey, M.D.
Associate Head Team



UK's athletic training room is one of the best in the country. The Wildcats have immediate access to both the athletic training room as well as the best doctors in the nation. A nutritionist also is on hand to provide education on nutrition and proper diet.

The Joe Craft Center athletic training room is complete with:

- · Rehabilitation equipment and area
- Doctor's offices located inside the training room
- State-of-the-art hydrotherapy room which includes a \$400,000 Hydroworx underwater treadmill for aquatic rehabilitation and hot/cold jacuzzis



Jill KindySports Nutritionist



"I practically lived in the training room after my knee injury last year. I can't say enough about the quality care and attention I received from our trainers. I wouldn't be back playing without their help and encouragement."

— Sophomore quard Keyla Snowden

BUILDING WILDCAT CHAMPIONS




- Over \$300,000 in custom upgrades during the summer of 2009
- Three **multi-purpose**, **custom-designed racks** for Olympic lifting, squats, presses and pullups
- Two Vertimax stations
- Full weight range of Iron Grip and Uesaka Bumper plates custom made with UK logos
- · Three Woodway treadmills along with a variety of non-impact cardio equipment
 - In-Ground Platforms
 - · Keiser Strength and Hammer Strength equipment
 - Infinity Performance Flooring
 - Comprehensive program including full nutrition analysis and complete conditioning regimen
 - Primary focus of the weight room: development of core strength by using ground-based, multi-joint lifting through use of the Olympic lifts
 - 2,500 total square footage
 - SIX full-time strength and conditioning coaches and THREE interns

"Dur goal is simple, yet lofty, when it comes to strength and conditioning. We want to be the best-conditioned team in the country. We're very fortunate to have a great strength and conditioning coach, Stephanie Tracey-Simmons. If you are in great condition, you're able to play at a higher intensity level for a longer period of time. You're able to play stronger, faster and quicker and you're able to wear down opponents. Fitness is one of the huge factors in winning or losing in a sport like basketball."

— UK Coach Matthew Mitchell



During the offseason, the Wildcats also work out with speed, agility and quickness experts, Performance Training out of Knoxville, Tenn.



INDIVIDUAL INSTRUCTION

"Individual workouts have helped my game tremendously. Working in small groups also has helped our chemistry and helped us build even better relationships with our

coaches. We are able to focus on specific areas of our game and learn what we need to do to in order to help the entire team."

— Junior point quard Amber Smith







"Coach Mitchell is big on individual development. We really focus on each players' individual needs. Individual workouts are very beneficial as they help put the pieces of the puzzle together before we

— Assistant Coach Shalon Pillow

start practicing as a team."



STAFF

PUTTING ACADEMIC5 FIR5T



- UK spends approximately \$1,500,000 each year for the operation of Center for Academic & Tutorial Servies (CATS).
- In the last six seasons, all 17 of the UK Hoops players completing their eligibility also left with their degrees.
- In 2008-09, Kentucky was second in the SEC Winter Sports Academic Honor Roll with 45 student-athletes, including three UK Hoops players (Carly Morrow, Eleia Roddy and Carly Ormerod).
- · As freshmen, Amber Smith and Carly Morrow were named to the SEC Freshmen Academic Honor Roll.

Former Wildcat Chelsea Chowning was chosen as UK Hoops' first Academic All-American in 2008. She also was the program's first SEC Scholar-Athlete of the Year.



In 2008-09, three members of UK's women's basketball team graduated, including two (Eleia Roddy and Carly Ormerod) who received their degrees an entire year early.

CAT5

OHIO CASUALTY CENTER FOR ACADEMIC & TUTORIAL SERVICES



Associate
Athletics Director



Mike Haley
Director of
Advising Services



Rita Griffith
Tutor Program
Coordinator



Dustin LewisLife Skills
Coordinator



D'Ann BlankenshipAdministrative Support
Associate



Tiffany Hayden
Academic Counselor



Barbara Deniston
Director of
Academic Services



Amy Craiglow
Academic Counselor



Jon Ross Academic Counselor



Michael StoneAcademic Counselor



Mike Pirrman
Academic Counselor







- Each student-athlete has weekly academic meetings with a coach.
- Student-athletes have computer access and academic advisors on the road.





 CATS provides 900 hours of tutoring per week for student-athletes as well as spacious study areas and tutoring rooms.

CAROL MARTIN GATTON
COMPUTER CENTER

- A community outreach office is located in CATS
- A career development and life resource center is available to help job hunters.
- CATS is connected to Memorial Coliseum and the Joe Craft Center, therefore it's only a block away from the players' residence hall.

UK Hoops academic counselor Jon Ross provides assistance to freshman Anna Cole on registering for fall classes.

CATS has personnel available to assist with the following:

- Placement and Planning
- Advising
- Shadowing/Mentoring
- Internships
- Resume Building
- Writing Assistance
- · Seminars (Financial, Planning, Interviewing, etc.)



200 MAJORS & 17 ACADEMIC COLLEGES



basement.

- 18-to-1 Student-Faculty Ratio
- Average ACT Score for Incoming Freshmen: 23.9
- UK has earned more than 80 national rankings for academic excellence
- UK is ranked in the nation's top 20 in "Best Value for Public Colleges and Universities"



Agriculture

Arts and Sciences

Business and

Economics

Communications & Information Studies

Dentistry

Design

Education

Engineering

Fine Arts

Health Sciences

Law

Libraries


Medicine

Nursing

Pharmacy

Public Health

Social Work



• The \$58 million William T. Young Library has the largest

• The library covers 365,350 square feet, more than six

football fields. The building is five stories high, plus a

• If laid end-to-end, the bookshelf space would stretch

198,828 linear feet - that's more than 37 miles of shelf space. The shelves will house 1.2 million books.

book endowment among public universities.

CATS WHO CARE

Many Kentucky players choose to take part in the UK Athletics community service program called "Cats Who Care." The Wildcats participate in a variety of community service projects, including mentoring, hospital visits, speaking engagements and food drives.





The UK Hoops team used one of its off days last season to visit patients at one of the nation's premier cancer research and patient care facilities, the Markey Cancer Center (pictured above).





KHOPS

ENTUCKY

MOTION

WILDCAT

STAFF

REVIEW

RES

TSIE

OPPONENTS

MEDIA INFO

THE SEC & THE WINBA







- In the 28-year history of the NCAA Women's Basketball Tournament, no league has posted more appearances (164), wins (318) or titles (8) than the SEC.
- SEC teams have earned appearances in 25 of 28 NCAA Final Fours, an accomplishment unmatched by any other league.





- The Southeastern Conference had more players on 2009 opening-day WNBA rosters than any other league. All told, 44 former SEC stars made WNBA rosters.
- In the 2009 WNBA draft, a total of five SEC women's basketball players were taken.
- Since the inaugural WNBA draft in 1997, the SEC has had 104 former players drafted for the professional league.



Four former Wildcats have gone on to play in the WNBA, including Jennifer Humphrey, Tiffany Wait McCain, Shantia Owens, and Valerie Still.

MEDIA EXPOSURE

Enhancing Kentucky's national presence is the SEC's new unprecedented 15-year deal with ESPN. Beginning in 2009, at least 60 SEC women's basketball games will be available on national or regional television.

- SEC teams will have a minimum of EIGHT games (16 appearances) on ESPN or ESPN2 and one of the networks also will televise the conference tournament championship game.
- ESPNU also will feature a minimum of EIGHT games (16 appearances) by SEC teams, in addition to the women's conference tournament semifinals.
- ESPN Regional Television (known as the SEC Network) will syndicate ONE game-of-the-week during the regular season.
- In addition to the ESPN games, FS South and CSS will air a minimum of 16 games each.
- The NCAA Tournament 1st/2nd rounds will be on FS South or CSS (decision has not been made yet); the Semifinals will be on ESPNU and the championship on ESPN or ESPN2.
- In addition to the SEC/ESPN TV pacts, the Big Blue Sports Network will feature full-game, tape-delayed action of at least FIVE UK women's basketball home games that are not televised by ESPN. The network serves eight over-the-air stations and Fox Sports Net South on cable.











Radio - Every game is broadcast live on the Big Blue Sports Radio Network

Internet – Fans can follow all the action complete with stats and photos on **UKathletics.com**

Print – A variety of print publications, including newspapers and magazines, cover the Wildcats throughout the season

Follow us on Twitter - UKHoopCats Follow UK on Facebook - Kentucky Wildcats





facebook.






MITCHELL ERA TAKES OFF

ONLY THE BEST WEAR NIKE

Thanks to Nike's extensive research and product development, the Kentucky Wildcats stay on the cutting edge of quality and style with all of their gear. All 22 sports use Nike shoes and equipment, and over the course of the contract, the Wildcats will receive MILLIONS of DOLLARS worth of clothing and equipment.





ENGINEERED TO THE EXACT SPECIFICATIONS OF CHAMPIONSHIP ATHLETES.



ENTUCKY

OUTLOOK

S SII

STAFF

RFVIFW

RECORI

HISTOR

HONOR

OPPONENTS

MEDIA INFO









CKY

FIRST-CLASS MARKETING

Kentucky has a first-class marketing department that spends thousands of dollars each year on a marketing campaign for women's basketball. Some of the ways UK is marketed each year are: TV, radio and newspaper advertisements, billboards throughout the state, banners around campus, direct-mail pieces, community support, sponsorships and many fan events.





















Coach Matthew Mitchell threw out the ceremonial first pitch at both a UK baseball game and a Cincinnati Reds game last year.





In the second event of the "Drive for 5K" season ticket campaign, a live edition of the popular coach's show segment "The Coach's Kitchen" (left) was brought to Fayette Mall.







DRIVE FOR 5K SEASON TICKET CAMPAIGN

In an effort to set a new school record of 5,000 season tickets for the 2009-10 season, the UK Hoops team held five events during the summer and fall to help break the current season ticket record of 4,808 set in 2005-06. The entire season ticket campaign was called the "Drive for 5K." Over 200 runners participated in the first event, a "5K for 5K' run/walk on campus."

TRAVELING WITH THE CATS

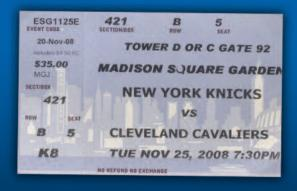
FLY THE BIG BLUE SKIES

The Wildcats have traveled all over the world and are always finding new and exciting places to go.

- FIRST-CLASS PRIVATE JETS
- COMFORTABLE HOTEL ACCOMMODATIONS
- ACADEMIC ADVISORS AND LAPTOPS AVAILABLE ON THE ROAD








"It will always be our goal to play a national schedule and give our players opportunities to go to different parts of the country. The manner in which we travel is first class. Being able to charter jets and fly back the night of a game minimizes our class absences from potentially three days to a single day."

— UK Coach Matthew Mitchell



OPPONENTS

Typical Game Day Schedule

Breakfast 9:00 a.m.

10:00 a.m. Film on opponent

11:00 a.m. Taping/treatment

11:30 a.m. Depart for shoot-around

Noon Shoot-around

1:30 p.m. Return to hotel

3:00 p.m. Pre-game meal in hotel

5:00 p.m. Depart for game

7:00 p.m. Game time!

9:30 p.m. Dinner

12:30 a.m. Return to the basketball

capital of the world,

LEXINGTON!



In 2007, the Wildcats visited Washington, D.C., and took a private tour of the Supreme Court.





Paris, France - 2001



PLAYBI

MK1126E ORCH EMK1126E 111.25 DRCHESTRA RIGHT INCL A \$1.25 FACILITY FEE ORCH THE LION KING ORCH NO EXCHANGES/NO REFUNDS P031MIN MINSKOFF THEATRE 200 W. 45TH STREET THE LION KING 13SEP08 WED NOV 26, 2008 8:00PM

The UK Hoops team traveled to New York City in November of 2008 and attended the popular Broadway musical "The Lion King."

BIG BLUE MADNES5

When former Kentucky men's basketball coach Joe B. Hall decided in 1982 that he needed to boost enthusiasm for the upcoming season, he remembered a special practice Maryland's Lefty Dreisell had conducted nearly a decade before. He would invite the fans to a midnight practice on the first day college teams could begin preseason practice. So in October, Kentucky held an event that was billed as "Midnight Special." For many years, until the term was trademarked, the event was called "Midnight Madness." Now, Kentucky fans flock each October to "Big Blue Madness."

More than 8,500 fans attended that first practice in the then-12,000-seat Memorial Coliseum. Entry into the gym was somewhat easier then — those still arriving near the stroke of midnight had no problem getting a seat. But the seed of growth had been planted for what is still an annual, free event.



Since its inception in 1982, it had been held in Memorial Coliseum. But with the Coliseum's capacity limited to 5,000 because of the construction of the new practice facility, UK held its first "Big Blue Madness" in Rupp Arena in 2005. Free tickets were distributed on Oct. 1, and about 20,000 tickets were claimed during the first 35 minutes. It took a little more than 48 hours to distribute the rest of the tickets. The event has stayed in Rupp Arena since 2005 and fans camps out days in advance to be the first in line to receive free tickets.

"It's the one time where 25,000 people come to a practice and it doesn't happen anywhere else in the country. It just shows you the unique tradition of Kentucky basketball. It is a spectacle. It is an unbelievable night and it's the most unique of its kind in the country."

— UK Coach Matthew Mitchell





2009 CATSPY AWARD5



The women's basketball team, as well as all of Kentucky's 22 varsity sports programs, are honored each year at the CATSPY Awards.

Based on the highly popular "ESPY Awards" hosted by ESPN, the CATSPY Awards ceremony is a dinner and awards show honoring UK student-athletes, coaches and administrators. The event is held each year in April.

With co-winners in some categories, a total of five teams and 28 individuals were recognized last season at the seventhannual CATSPY Awards in Memorial Coliseum. Jay Crawford of ESPN and Christi Thomas of WKYT served as co-hosts of the event for the second consecutive season.





2009 Winners

Rookie of the Year

Becky Pavan, Volleyball Randall Cobb, Football Ethan Settlemires. Rifle

Performance of the Year

Jodie Meeks, Men's Basketball Ashley Trimble, Women's Track and Field

K-Association Athletes of the Year

Sarah Rumely, Volleyball Bruno Agostinelli, Men's Tennis Tom Csenge, Rifle

Teams of the Year

Volleyhall Men's Track and Field

Supporting Role

David "Bingy" Lara, Men's Soccer

Scratch Award

Jennifer Stone. Women's Tennis

< Blue Heart Award

Eleia Roddy, Women's Basketball

Scholar Athletes of the Year

Leah Harms, Women's Swimming Brad Hart, Football

Academic Teams of the Year

Women's Soccer Men's Golf

< Mr. & Miss Wildcat

Carly Ormerod, Women's Basketball

Ashley Trimble, Women's Track and Field Bruno Agostinelli, Men's Tennis Tim Masthay, Football

Coaches of the Year

Craig Skinner, Volleyball Don Weber, Men's Track and Field Harry Mullins, Rifle

McDonald's Community Service Award

Ashley Trimble, Women's Track and Field Tim Masthay, Football

Character Award

Andrea Halasek, Women's Track and Field

Lifetime Achievement Awards

Donnie Mefford (Dir. of Turf Management). Tommy Davis & Chuck Stivers (Turf Management)

Bill Keightley "Assist" Award

Adam Coleman, Strength and Conditioning GA

Mike Lyden Courage Award Natalie Rubinstein, Gymnastics

One Shining Moment

HONORS

MEDIA INFO

WILDCAT FAMILY

"We are a very close-knit team. We laugh a lot and most of the time it's at each other. We talk about everything and are very comfortable together. We can finish each other's sentences and I'm blessed to be a part of this team." — Junior forward Victoria Dunlap





LeBron James, the 2009 NBA MVP, visited UK's basketball practice facility in July.



The UK Hoops team met New York Knicks' Assistant to the President for Basketball Operations Allan Houston at the highly touted Knicks vs. Cavs game at Madison Square Garden last November.







KENTUCKY WOMEN'S BASKETBALL


KENTUCKY

THE BLUEGRASS STATE

"If the United States can be called a body... then Kentucky can be called its heart."

— Jesse Stuart, Noted Kentucky Author

- Kentucky is one of only four states in the nation designated as a commonwealth
- State capital is Frankfort
- •State flower is the goldenrod
- State tree is the Kentucky Coffee Tree
- •State song is "My Old Kentucky Home"
- Kentucky has more miles of running water than any other state except Alaska
- Kentucky has the world's longest cave system – Mammoth Cave – with over 300 miles of mapped passageways
- Central Kentucky is internationally known as the Horse Capital of the World







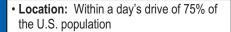
Kentucky is preparing to host the 2010 Alltech FEI World Equestrian Games.

LEXINGTON

- The Bluegrass is a beautiful area with rolling hills, horse farms, and Keeneland and Red Mile race tracks.
- The Bluegrass Airport has major airlines including Delta, United, Continental, Northwest, US Air and American. It is a convenient 10-minute drive to campus from the airport.







 Population: Lexington-Fayette County – 260.512

• Time Zone: Eastern

• Average Temperature: (F)

Spring – 74° High, 34° Low Summer – 86° High, 61° Low

Fall – 79° High, 36° Low Winter – 54° High, 23° Low

Annual Precipitation: 44.6 inches

According to Men's Health Magazine,
 Lexington is the No. 15 sports-obsessed
 city in the United States. The magazine did
 a ranking of the 100 most sports-obsessed
 U.S. cities, ranking Lexington ahead of such
 cities as Durham, N.C. (Duke University),
 Austin, Texas (University of Texas) and
 Madison, Wis. (University of Wisconsin).

- Cheer on numerous sporting events, including UK's 22 sports teams, the Lexington Legends Class A baseball team and the Lexington Horsemen Arena Football team.
- Lexington has four shopping malls and seven unique shopping areas located in the heart of downtown and within close proximity to campus.



Photos courtesy of www.kentuckytourism.com


STAFF

OPPONENTS

UNIVERSITY OF KENTUCKY

- The University of Kentucky is very diverse. UK students represent 115 countries, all 50 states and every county in the Commonwealth.
- UK has 200 majors and degree programs in 17 academic and professional colleges available.
 This gives students the ability to change or specialize in any area of study.
- UK is ranked first among the nation's top 20 universities for small class size (90% of classes include 40 students or less).
- UK is one of only SEVEN universities in the U.S. that have programs in agriculture, engineering, law, medicine and pharmacy on a single campus.

- UK has been rated as one of the 100 best colleges for African-American students.
- UK Athletics spends approximately \$1.5 million each year for academic support of studentathletes.
- UK is in the midst of a \$2.5 billion building program that will further enhance the university's standing as one of the best medical facilities in the country.



Location: Lexington, Ky. Founded: 1865
Enrollment: 27,000

President: Dr. Lee T. Todd Jr.

UK is ranked as the fourth-best campus for safety among 135 schools surveyed by Reader's Digest.

 The W.T. Young Library is located in the middle of campus and has the largest book endowment among public universities, ranked second only to Harvard among all universities.




HOME OF CHAMPIONS



In the past five years Kentucky has won 10 conference championships, including eight SEC championships and two individual NCAA Championship titles.












HONORS

ATHLETICS FACILITIES



























WILDCATS MAKING THEIR MARKS



J.B. HOLMES -2008 FBR OPEN CHAMPION AND MEMBER OF 2008 WINNING RYDER CUP TEAM JOE BLANTON - 2009 WORLD SERIES CHAMPION WITH THE PHILADELPHIA PHILLIES



JARED LORENZEN -2008 SUPER BOWL CHAMPION WITH THE NEW YORK GIANTS



TAYSHAUN PRINCE -2004 NBA CHAMPION WITH THE DETROIT PISTONS AND 2008 OLYMPIC GOLD MEDALIST WITH USA BASKETBALL

> RAJON RONDO -2008 NBA CHAMPION WITH THE BOSTON CELTICS



//1

(HOOPS

W

STAFF

REV

RFCOR

HISTORY

HONOR

OPPONEN

MEDIA IN

DR. LEE. T. TODD, JR.

Lee T. Todd, Jr., became the 11th president of the University of Kentucky on July 1, 2001, after serving as senior vice president of IBM's Lotus Development Corp. President Todd is the sixth UK alumnus to hold the presidency.

President Todd has concentrated his efforts and energies on helping his alma mater achieve a greater level of national prominence. He launched the University of Kentucky's Top 20 Business Plan in December 2005. The plan is a quantitative analysis highlighting what it will take for UK to achieve its state-mandated goal of building a Top 20 public research university. Widely hailed as the first business plan by a public university in the nation, UK's plan garnered widespread national attention. It has been featured by national media outlets and recognized by peer institutions, as several higher education leaders have visited UK's campus to learn more about the Business Plan approach.

He continues to champion UK's outreach efforts. President Todd launched a university-funded research program called the Commonwealth Collaboratives. The initiative features 36 of UK's top research teams, who are focused on solving the intrinsic problems that have held the state back from reaching its full potential. It is part of UK's effort to ensure that its research hits the ground in Kentucky and changes lives throughout the Commonwealth.

President Todd has spearheaded an effort to revitalize health care in Kentucky. In June 2006, UK unveiled the Commonwealth's Medical Campus of the Future, a multiphased project aimed at providing Kentuckians with cuttingedge, 21st century health care. As part of the revamped academic medical campus, UK will construct a new, one million square foot University of Kentucky Albert B. Chandler Hospital and a new College of Pharmacy.

UK Board of Trustees

(as of July 6, 2009)

Mira S. Ball, Chair Stephen P. Branscum, Vice Chair Edward Britt Brockman Penelope A. Brown Jo Hern Curris Dermontti F. Dawson Carol Martin (Bill) Gatton Ann Brand Haney Pamela T. May, Secretary **Everett McCorvey** Billy Joe Miles Sandy Bugie Patterson Erwin Roberts Charles R. Sachatello C. Frank Shoop Rvan Smith James W. Stuckert Ernest J. Yanarella

Barbara Young

UK Athletic Board

(as of July 6, 2009)

Charles Arnold
Frank Butler
Charles S. Cassis
Dermontti F. Dawson
Luther Deaton
Joseph L. Fink III
Carol Martin (Bill) Gatton
Victor Hazard
Scott Kelley
Kathi Kern
C. Frank Shoop
Kumble Subbaswamy
Lee T. Todd, Jr.
Bruce Walcott
Lionel Williamson

Emeritus Member

S. T. Roach

PRESIDENT



President Todd is Chair of the Board of Directors and Executive Committee for the Association of Public and Landgrant Universities (APLU). He also is President of the Southeastern Conference (SEC) Executive Committee. President Todd serves on the Equitable Resources Board of Directors and is chair of the Kentucky Council on Postsecondary Education's STEM (Science, Technology, Engineering and Mathematics) Task Force. He is chair of the National Consortium for Continuous Improvement in Higher Education's (NCCI) Leveraging Excellence Award selection panel. President Todd also is a member of the Business Higher Education Forum and the Council on Competitiveness.

He is married to the former Patricia Brantley, a UK graduate who earned her master's degree from Simmons College in Boston. They have two adult children, UK graduates Troy and Kathryn.

"Dr. Todd is a very classy President who cares about UK athletics and the University as a whole. He is putting so much work into making UK the best in everything and we are fortunate to have him."

— Senior guard Amani Franklin

MITCH BARNHART

Mitch Barnhart is in his eighth year at the University of Kentucky, with unparalleled accomplishments in his past and unprecedented goals for the future.

When he arrived in 2002, Barnhart's first move was to totally support all 22 varsity sports with the maximum number of scholarships and coaches, along with the facilities, equipment and support staff needed to make those teams successful.

The commitment to fully fund every sport produced never-before-seen successes in UK athletics, with first-ever Southeastern Conference championships in baseball, men's golf and women's tennis.

Perhaps the biggest on-field turnaround has been in football, where Barnhart's hire of Rich Brooks has led the Wildcats to bowl wins in three consecutive years, the first time that has been accomplished in UK's 117 seasons in the sport.

In order to make the dreams a reality, Barnhart spearheaded record-breaking growth in philanthropic giving, ticket sales and a comprehensive multi-media rights agreement.

Barnhart's connection to UK student-athletes is evident by his individual interaction and dedication to provide the support services necessary to meet their needs. UK Athletics spends more than \$1.5 million annually on its nationally renowned Center for Academic and Tutorial Services. He also began the CATSPYs, an annual awards program that honors the best of UK Athletics.

Additional initiatives begun under Barnhart's leadership include the UK Athletics Hall of Fame and the Joe Craft Center, a \$30 million facility that includes new practice and administrative space for a variety of sports.

Barnhart's influence reaches far beyond the fields of competition. Despite athletics' urgent financial needs,

DIRECTOR OF ATHLETICS



The Barnhart Family: (L-R): Blaire, Mitch, Connie, Kirby, McKenzie Willoughby (son-in-law) and Scott.

Barnhart initiated a \$1.2 million annual contribution to the University's scholarship program, a contribution that is being increased to \$1.7 million this year.

Social responsibility in the Commonwealth of Kentucky is a priority for Barnhart, who has been extremely active in community service and encourages the UK athletics staff to do the same

Not content with past successes, Barnhart's ambitious course for the future was revealed with his recent announcement of the "15x15x15" plan. The goals are to win at least 15 conference or national championships and rank among the NCAA's top 15 athletic programs by 2015 – all of which would represent unprecedented achievements for UK Athletics – while continuing to expand UK Athletics' service to the local community and Commonwealth of Kentucky. Another goal of the initiative is a cumulative 3.0 grade-point average for UK's 500 student-athletes.

Barnhart arrived at Kentucky from Oregon State, where he served four successful years (1998-2002) as athletics director. Before his term at OSU, he worked in athletics administration posts at Tennessee (1986-98), Southern Methodist University (1983-86), Oregon (1983) and San Diego State (1982-1983).

Bamhart, 50, is a native of Kansas City, Kan. He received his bachelor degree from Ottawa University (Kansas) in 1981 and a masters in sports administration from Ohio University in 1982.

He and his wife, the former Connie Brown, have three children, Kirby, Blaire and Scott.



"Mr. Barnhart is one of the most genuine people I've ever met. He has a genuine interest for each athlete, on and off the court, no matter what sport. He truly cares about how we conduct ourselves and he wants to make sure we represent UK in a positive way."

— Junior guard Carly Morrow

K HOOPS

OUTLOOK

VILLOGATS

STAFI

REVIE

RECORNS

HSTOR.

HONORS

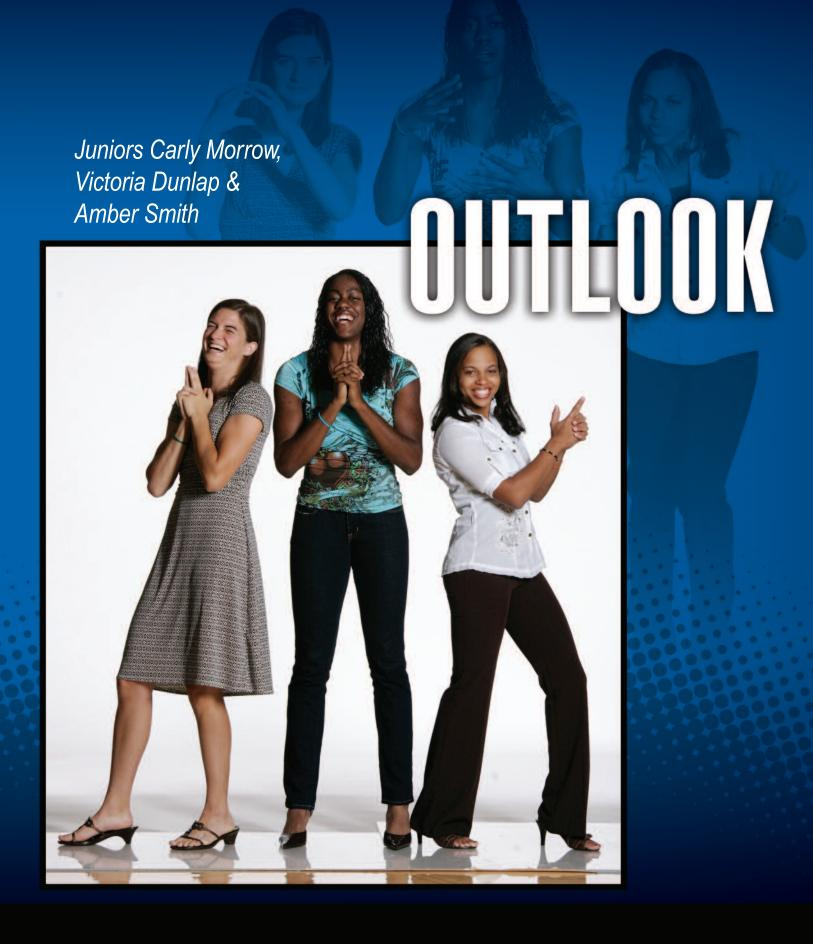
ONENTS

THE VISION









KENTUCKY WOMEN'S BASKETBALL

After the final buzzer sounded to end last season, Matthew Mitchell was ready to start the 009-10 campaign.

The 2008-09 season was done, so Mitchell wasted little time in regrouping and getting ready for the upcoming year. And it has been difficult for him to contain his excitement.

As last season progressed, Mitchell saw flashes of dominance from forward Victoria Dunlap; he watched Amani Franklin transform from a role player to a go-to star; he witnessed Amber Smith turn into a wily guard; and he saw his three-point threat, Carly Morrow, become a complete player.

And as Mitchell looked down his bench, he saw highly touted transfers Rebecca Gray, Keyla Snowden and Crystal Riley, who would soon be eligible to play. Mitchell also knew he

Seniors Lydia Watkins and Amani Franklin

had a talented freshman class coming in, headlined by Kentucky Miss Basketball A'dia Mathies.

With outstanding facilities in place, a well-rounded coaching staff, and the most complete and talented roster since he arrived at UK, Mitchell was ready to embark on a breakthrough season. But he knew one thing was missing.

While acknowledging his players' dedication in past years, Mitchell knew this group could give more. He wanted them to understand that it is a privilege to play for the University of Kentucky, so he urged them to strengthen their commitment in the offseason and take the summer more seriously than previous squads have. Mitchell even instituted a dribbling program that required the players to take – and dribble – a basketball wherever they went.

Mitchell's plan was a success. The players returned to the fall semester more focused and in better shape than ever. Mitchell said.

"The players that have been in the program for years now have a better and clearer understanding of what we want them to do," Mitchell said. "You have a group of seniors and a group of juniors that really look to make something special and their opportunities are starting to dwindle."

Now is the time for players like Smith, Dunlap, Franklin, Morrow and Lydia Watkins, and their stellar preseason workouts have trickled down to the rest of the team. Coaches raved all preseason about their newfound work ethic.

"I think what we have is a collection of players who are as close to having the same attitude as they've had since I've been here. It's a positive attitude and a positive outlook," Mitchell said. "The main thing is everybody involved has been really committed to our winning goals. We talk about discipline all the time. They've done a good job with the opportunity that was presented to them over the summer to get better and take advantage of that, so that's what has me so optimistic."

Here we go indeed.

Backcourt

If there's one reason more than any other for the increased optimism this season, it's the massive upgrades on the perimeter.

Despite losing fan favorite Carly Ormerod to graduation, UK's biggest strength this season should be the perimeter play of its guards. The Cats are deeper, more talented and more experienced at the guard position than they've been under Mitchell.

It starts with the trio of Amber Smith, Carly Morrow and Amani Franklin, UK's three leaders on the perimeter. Each brings a different game to the floor, but all three have the capability of putting up big numbers any given night.

Smith, who returns as the Cats' starting point guard, is the floor general behind the offensive attack. At 5-foot-6, Smith provides lightning-quick speed and an uncanny ability to create shots for herself and her teammates. In her sophomore season, she dished out a team-leading 3.6 assists per game, but more importantly, she learned how to take control of the game and run the team.

One of Smith's primary passing mates on the outside is the sharpshooting Morrow. Although she's struggled with consistency, she possesses an deadly accurate three-point shot at times. In 32 games with the Cats last season, she knocked down 48 treys, good for 10th in the Southeastern Conference. Although a chunk of her 7.5 points per game average came from the outside, Morrow developed an all-around game in her sophomore season.

But the chief weapon in UK's perimeter arsenal is the dynamic Franklin. At 5-foot-11, Franklin boasts versatility and big-play ability. She has the capability of playing all three guard positions (including forward) and returns as UK's second-leading scorer after netting 11.3 points per game last season.

Franklin has eclipsed the 20-point mark four times in her career, including a career-high 28-point outpouring at South Carolina last season.

"Amani made tremendous strides last year from being a role player to a go-to player," Mitchell said. "I was happy with the way she handled the transition and I think that we are looking forward to her to be great this year. As a senior who has been a double-digit scorer in the SEC, we need her to take the floor with confidence that she can be that scorer night-in and night-out. The newcomers may be there every night and might not, but we know Amani will be. We believe in her and need her to produce."

CAT SCRATCHES

Returning Production

UK returns five letterwinners, including three starters from last season's squad that advanced to a school-record fifth consecutive postseason tournament.

The statistics below reflect the returning production:

Points	64.8 %	Rebound	48.8 %
Assists	68.0 %	Blocks	50.4 %
Stools	70.7.9/		

Seventeen Home Games Highlight 2009-10 Schedule

The Cats have 17 regular-season home games in Memorial Coliseum this year, including eight against SEC opponents. Highlights of the home slate include a matchup against intrastate rival Louisville on Dec. 20 for the "Pack the House" game; a Jan. 24 contest vs. Aubum on National Women in Sports and Alumni Day; the WBCA Pink Zone game on Feb. 18 vs. Florida and Senior Day Feb. 21 vs. South Carolina.

Cats Play New 16-game SEC Slate

The SEC adopted a new 16-game schedule for the first time in its 28-year women's basketball history.

Although the women's teams will now play the same number of league games as the men, the women are not playing the traditional divisional schedule and will not have divisional standings.

The system increased the existing 14-game schedule by adding an additional rotating team from the East and West divisions. Kentucky's permanent partner is South Carolina and for the next two seasons, UK will face Auburn and Arkansas as their Western homeand-home opponent. The Wildcats' Eastern Division partners are Georgia and Vanderbilt.

Six Newcomers Will See Action

Six newcomers, consisting of three freshmen and three sophomore transfers, will don the Blue and White for the first time this season.

After sitting out last year due to NCAA transfer rules, former Miss Kentucky Basketball Rebecca Gray (5-10 guard from Georgetown, Ky.) left North Carolina after one season to return to her home state. Also coming back home to play in front of her hometown is Akron transfer Keyla Snowden (5-7 guard from Lexington, Ky.). Crystal Riley (5-5, point guard from Memphis, Tenn.), a transfer from LSU at mid-semester, will be available for action after the fall semester in mid-December.

Three freshmen look to make their collegiate debut. High school All-American and reigning Kentucky Miss Basketball A'dia Mathies (5-9 guard from Louisville, Ky.), Anna Cole (6-7 center from Mondovi, Wis.) and Brittany Henderson (6-2 forward from St. Altadena, Calif.) look to make their mark this season on the UK Hoops program.

Shalon Pillow Joins Coaching Staff

Former Tennessee standout Shalon Pillow was added to the coaching staff in July of 2009. She replaces Wendy Palmer who accepted a similar position at her alma mater, Virginia. Pillow will coach the post players.

Pillow, a native of Addyston, Ohio, comes to Kentucky after spending one season as an assistant coach at Hofstra University in Long Island, N.Y., and three seasons at the University of South Florida in Tampa, Fla.

If the newcomers are "there", UK could have the best collection of guards in the SEC. The Cats welcome four new guards – three transfers and a freshman – all of whom Mitchell expects to contribute immediately.

Freshman A'dia Mathies is an athletic guard who can score at will and sophomore Crystal Riley adds a dangerous threat at the point position, but the biggest difference-makers could be local products Rebecca Gray and Keyla Snowden.

Gray, a former Miss Kentucky Basketball star and Scott County product, logged 15.3 minutes and 5.2 points per game for the nationally ranked North Carolina Tar Heels in 2007-08, and Snowden, a Lexington Catholic High School graduate, torched the record books at Akron her freshman season, breaking the school record for most three-pointers in a single season with 91.

During individual workouts in the preseason, assistant coach Kyra Elzy said the sharpshooting duo knocked down more than 20 three-pointers in a row.

"The fans better sit back and enjoy the ride because these two individuals can rain threes," Elzy said. "They shoot threes like people shoot free throws."

Their addition will be a much-needed boost to a team that struggled to knock down the perimeter shot in 2008-09. UK ranked near the bottom in the league in three-pointers made a season ago, but Mitchell is hoping the shooting presence of Gray and Snowden will open things up for everyone.

"The last couple of years we haven't had those two or three players that you knew were going to knock down three-pointers on a consistent basis," Mitchell said. "I think Rebecca and Keyla will help us in that respect by being those two very, very consistent three-point shooters."

Frontcourt

The Cats lack depth and height, but Mitchell believes the frontcourt will still be strong if it can continue to play outstanding defense and rebound the ball.

"There's not as much depth there, but there is a lot of quality talent there," Mitchell said. "Everybody has to do a good job of taking care of themselves, getting plenty of rest, eating right and making sure they stay healthy. If we stay healthy, we have more than enough talent to make a really big impact."

The Cats might be limited depth-wise in the paint, but it's hard to be overly concerned when you have a player like All-SEC performer Victoria Dunlap roaming the low block.

Dunlap has shown flashes of outright dominance at times. As a sophomore, Dunlap led the team in scoring, field goal percentage, rebounding, steals and blocks, and the 6-foot-1 forward currently ranks seventh on UK's double-double list with 13.

If Dunlap can become more consistent, she has the ability to become one of the league's best players, according to Mitchell.

"This summer was key for her because it was really the first summer she was able to develop her individual game," Mitchell said. "Last summer she was slowed down by arthroscopic knee surgery and the summer before she was a freshman and really didn't know what to do or what was going to be asked of her. This past summer, she was more focused than I have ever seen her and it's shown. She's come back shooting the ball much better and is much more aggressive offensively."

But she'll need help down low. Eleia Roddy, another double-double threat by her own merit, will be tough to replace.





knock down shots last season, teams could pack it in and clog the interior game for UK.

This season, Mitchell wants the Cats to play a more up-tempo offense and shoot a higher percentage from the field. Mitchell now believes he has the personnel to do that.

"We definitely want to look different on offense this year," Mitchell said. "We want to be more up-tempo and we want to use to the threepoint stripe more to our advantage, moreso than we did last year. In years past, we've been a lot slower paced, trying to go half court and trying to really execute and grind things out because that's what the personnel has dictated.

"Being deeper at the point guard spot now with our quality depth, speed, quickness and the overall upgrade we have being able to shoot the ball, I think we'll look differently on offense. I think it's going to look better."

Responsible for filling in for the departed Roddy will be a pair of freshmen. Forward Brittany Henderson is an athletic forward who can run the floor extremely well, and center Anna Cole will give the Cats a boost of height that they haven't had since, well, ever. Standing at 6-foot-7,

Cole is the tallest player in UK Hoops history. "Brittany Henderson and Anna Cole are both freshmen and they need to learn and get better, but their attitudes lead me to believe that they'll come in and contribute right away,"

The return of Lydia Watkins will certainly be important, both from a depth standpoint as well as an experience factor. After sitting out most of last season due to personal reasons, Watkins, a guard/forward, is expected to get most of her minutes in the frontcourt.

During her sophomore season, Watkins averaged 4.4 points and 3.8 rebounds in just under 13 minutes of action.

"Lydia just brings a big bundle of energy that we missed last year," Mitchell said. "She brings athleticism and a spark. She makes plays that get her teammates and the fans fired up. She is just an energy player and she is off-the-charts intelligent as a player. She knows what is going on and we need her to stay healthy and have a good year. She will be a huge part of this team if she can do that."

But no matter how great those players play, UK will still have to switch up things offensively this season to compensate for the lack of numbers in the paint. At times, they'll use a fourguard lineup, and at others, they'll put Franklin in the post.

Schedule

Seventeen home games, a trip to Santa Barbara Calif., and a new 16-game Southeastern Conference slate, are features of the 2009-10 schedule.

The Wildcats, who have advanced to postseason play in a school-record five consecutive seasons, will face a challenging schedule as five squads (Auburn, Florida, Louisville, Tennessee and Vanderbilt) were ranked in the final Associated Press Top 25 poll and 15 teams appeared in postseason play last year (Boston, Butler, UTC, UCSB, Louisville, Mississippi State, MTSU, Vanderbilt, Arkansas, Auburn, LSU, Ole Miss, Georgia, Florida and Tennessee).

"It's particularly exciting this season as the new SEC schedule increases from 14 games to 16," Mitchell said. "The fact that there are 16 league games for the first time in SEC history makes our schedule unique and more challenging. Every year we work really hard to construct a schedule that will prepare us for success in the SEC. We feel like we have accomplished that this year as our non-conference schedule also includes very exciting and formidable opponents."

After an exhibition game vs. Bellarmine on Nov. 9, the Wildcats open the 2009-10 schedule with back-to-back home games, playing host to first-time opponent Boston University on Friday, Nov. 13, and Butler on Sunday, Nov. 15. The Boston Terriers are looking to continue their success from last season after finishing 25-8 overall and compiling an unblemished 16-0 record in America East play. The Butler Bulldogs are coming off an impressive season which saw them notch their second-straight 20-win campaign, tie the school record for most conference wins in a season and advance to postseason play (WNIT) for the first time since 1998.

Mitc	Mitchell, though, believes it will work to UK's advantage. Because of the Cats' inability to									Overall, the non-conference slate boasts 13 games against teams from 11 different conference					
						3	TARTER	is retu	RNING - 3	3					
No.	Name	POS	CL	нт	PPG	RPG	APG	BPG	SPG	NOTES					
34	Victoria Dunlap	F	Jr.	6-1	13.0	9.0	1.0	1.1	1.8	Started in all 65 career games; 2nd-Team AP & Coaches All-SEC in 2008-09					
24	Amber Smith	G	Jr.	5-6	7.8	2.1	3.6	.13	.87	53 career games - 44 starts; Led team and ranked 10th in SEC assists per game					
25	Amani Franklin	G	Sr.	5-11	11.6	4.9	1.3	.29	1.2	91 career games - 41 starts; 648 career points; 2nd-leading returning scorer					
STARTERS LOST - 2															
No.	Name	POS	CL	нт	PPG	RPG	APG	BPG	SPG	NOTES					
1	Eleia Roddy	С	Sr.	6-3	12.2	8.1	.63	.47	.87	37 starts; 2nd-Team Coaches All-SEC; Led SEC in double-doubles with 12					
00	Carly Ormerod	PG	Sr.	5-8	5.6	3.6	2.7	.04	.88	89 starts; 4-year starter at point guard; ranks in top 10 of 4 UK career lists					
OTHER LETTERWINNERS RETURNING - 2															
No.	Name	POS	CL	HT	PPG	RPG	APG	BPG	SPG	NOTES					
5	Carly Morrow	G	Jr.	5-11	7.5	2.3	0.9	.09	0.7	55 career games - 14 starts; Hit a team-high 48 threes in 08-09					
12	Lydia Watkins	G/F	Sr.	6-1	5.4	4.7	0.3	.03	1.2	70 career games - 2 starts; Missed 22 games in 08-09					
							NEV	NCOMER	iS - 6						
No.	Name	POS	CL	HT	Homet	town/Scho	ool								
1	Adia Mathies	G	Fr.	5-9	Louisvi'	ille, Ky./Iroc	quois HS	,		2009 Kentucky Miss Basketball; High School All-American					
3	Crystal Riley	G	SoTR	5-5	Arlingto	on, Tenn./H	Hillcrest F	1S/LSU		Rated 11th-best PG coming out of high school; Played in 5 games at LSU					
1	Keyla Snowden	G	SoTR.	5-7	Lexingt	ton, Ky./Lex	xington C	Catholic H	S/Akron	Ranked 6th nationally in 3-pointers made per game as a freshman (2.9)					
23	Rebecca Gray	G	SoTR	5-10				. HS/Nort	n Carolina	a 2007 Kentucky Miss Basketball; Played in 30 games at UNC; 5.2 ppg					
30	Anna Cole	С	Fr.	6-7	Mondovi, Wis./Mondovi HS			3	Averaged 15.4 points, 8.6 rebounds, 1.9 blocks per game; Tallest UK play						
10	Brittany Henderson	F	Fr.	6-2	St. Alta	adena, Calif	f./John M	luir HS		Averaged 13.6 points, 8.9 rebounds per game as a senior					

What are you most looking forward to this season?

"We have high character kids and a high character team with a real closeness. That excites me to watch them come together and see what identity they forge for themselves. I don't know exactly how everything will end up, but I am excited to see what happens because they are such good people and they work so hard. My guess is that they are going to be a special group."

What can fans expect about the style of play this season?

"Most of the time when a team has a weakness in size but a strength in quickness and athleticism that generally leads them to be more up tempo and do some things that confuses the defense. We will try to be a little bit unpredictable defensively and try to get the floor spread and let our playmakers have a chance to make plays on offense. The SEC is a tough athletic league and I know we will have to be a tough rebounding team. The fact that we don't have a lot of height doesn't worry me that much because we have good athleticism and that usually leads to good rebounding. I would expect us to be a little bit more up tempo then we have been in the past, both offensively and defensively."

Here we go - what does that mean to you?

"To mean, it's just the excitement of the phrase. It is almost like can't wait to get going, can't wait to see how this team will begin. I have so much confidence in our players and I can't wait to begin the year."

What facet of the game is most important to this team's success?

"There is always going to be a huge emphasis put on defense and rebounding at Kentucky. The people that I have learned the game from and grew up playing for, just always emphasized that as being important and we will do the same. They will be staples of our program and we work will hard on them. I think it is really important to become a more explosive scoring team for us to be where we want to be. We haven't scored points at the rate that we need to in order to become a championship team in this league. I do think we need to take some steps forward offensively."

What does this team have to do to return to the NCAA Tournament?

"One thing we need to do is stay healthy. If we have a year of good fortune from an injury standpoint, then I think our prospect for success goes up. That puts responsibility on the players to make sure they are doing whatever they can to make sure they are in good health - eating right, staying in good rest and those things. After that, I think that the combination of having experienced players and exciting new players will give us a chance to

win more games in the SEC and that is really where our season will be measured. If we perform in our league, then we will be in the NCAA Tournament."

With just two seniors, what do you do to make up for lack of experience?

"You have to work hard to be prepared every day as a coach and make sure that you have a teacher's mentality every day when you show up to practice. The great thing that will help me with this team is that I believe in them as people and that they want to win. They have demonstrated that over the summer. Up to this point, we have not had to coach a whole lot about attitudes and that makes it easier to go in and do your part."

Amani Franklin became more of a go-to player last season. What do you expect from her this season?

"She made tremendous strides last year from being a role player to a go-to player. I was happy with the way she handled the transition. As a senior who has been a double-digit scorer in the SEC, we need her to take the floor with confidence that she can be that scorer night-in and night-out. We believe in her and need her to produce."

On the return of Lydia Watkins after missing most of last season...

"Lydia just brings a big bundle of energy that we missed last year. She brings athleticism and a spark. She makes plays that get her teammates and the fans fired up. She also is an off-the-charts intelligent player. She knows what is going on and we need her to stay healthy and have a good year. She will be a huge part of this team if she can do that."

Do you think that this year's team will be improved offensively and why?

"I think they will. The big thing is that I feel we will be a better perimeter shooting team. We have been near the bottom in three-point field goal percentage and field goal percentage in the SEC statistics but have still been extremely competitive. I know we have the capability to be a better shooting team and that will be the difference in another 10 to 12 points this year. If we can average that or more a game along with our strong defensive performances then we will be better."

What impact do you see the three freshmen having this season and in the future?

"They are first of all, really good people and students that come from great families and have a steadiness about them as a class. I have high optimism for them here at UK and the futures they will have. They have embraced the work and the transition from high school to college with little complaining. I think that bodes well for our future. All of them have the ability to help our team in different ways."

ences, including high-profile matchups against Louisville (Pack the House), Middle Tennessee and UC Santa Barbara. Eight of the 13 non-conference opponents posted winning records last season, including six with 20 or more wins. Six teams – Boston University, Butler, Louisville, Middle Tennessee, UT-Chattanooga and UC Santa Barbara – advanced to the postseason.

Other non-conference highlights include road trips to Santa Barbara, Calif., (Nov. 25), Morehead State (Nov. 17) and Middle Tennessee (Dec. 28). The Cats met the Gauchos of UCSB last season in Lexington, defeating the Big West regular season and tournament champions, 69-58. The Wildcats have not traveled to either Morehead or Middle Tennessee since 1989.

The SEC adopted a new 16-game schedule for the first time in its 27-year women's basketball history. Although the women's teams will now play the same number of league games as the men, the women are not playing the traditional divisional schedule and will not have divisional standings.

The system increased the existing 14-game schedule by adding an additional rotating team from the East and West divisions. Kentucky's permanent partner is South Carolina and for the next two seasons, UK will face Auburn and Arkansas as their Western homeand-home opponent. The Wildcats' Eastern Division partners are Georgia and Vanderbilt.

"I like the 16-game schedule," Mitchell said. "It gives us two more opportunities to compete in the best conference in the country. I respect every opponent in the SEC and I'm excited to play this year's schedule."


Kentucky opens conference play at Georgia on Jan. 7 but returns to Memorial Coliseum for four of its next five games.

Highlights of the SEC slate include a Jan. 24 matchup with Auburn when the Wildcats help celebrate the 24th annual National Girls and Women in Sports Day. UK joins the Women's Basketball Coaches Association (WBCA) on Feb. 18 for the The WBCA Pink Zone™ game vs. Florida.

The Wildcats' two seniors — Franklin and Watkins — will be honored in a pre-game ceremony prior to Kentucky's last home game against South Carolina on Sunday, Feb. 21.

UK will conclude the regular season with back-to-back road games against Tennessee (Feb. 25) and Auburn (Feb. 28).

The 2010 SEC Tournament returns to Duluth, Ga., March 4-7 at The Arena at Gwinnett Center.



Š

.DCATS

F

REVIEW

ECORDS

HISTORY

HONORS

OPPONENTS

MEDIA INFO



2009-10 ROSTERS

				NUM	ERICAL
No.	Name	Pos.	Ht.	CI.	Hometown/HS/College
1	A'dia Mathies	G	Fr.	5-9	Louisville, Ky./Iroquois HS
3	Crystal Riley	PG	SoTR	5-5	Memphis, Tenn./Hillcrest HS/LSU
4	Keyla Snowden	G	SoTR	5-7	Lexington, Ky./Lexington Catholic HS/Akron
5	Carly Morrow	G	Jr.	5-11	Chattanooga, Tenn./Chattanooga Girls Prep School
12	Lydia Watkins	G/F	Sr.	6-1	Hopkinsville, Ky./Christian Co. HS
23	Rebecca Gray	G	SoTR	5-10	Georgetown, Ky./Scott Co. HS/North Carolina
24	Amber Smith	PG	Jr.	5-6	Winter Haven, Fla./Winter Haven HS
25	Amani Franklin	G	Sr.	5-11	Stone Mountain, Ga./Redan HS
30	Anna Cole	С	Fr.	6-7	Mondovi, Wis./Mondovi HS
34	Victoria Dunlap	F	Jr.	6-1	Nashville, Tenn./Brentwood Academy
40	Brittany Henderson	F	Fr.	6-2	St. Altadena, Calif./John Muir HS

BY CLASS

Seniors (2)

Amani Franklin Lydia Watkins

Juniors (3)

Victoria Dunlap Carly Morrow Amber Smith

Sophomores (3)

Rebecca Gray Crystal Riley Keyla Snowden

Freshman (3)

Anna Cole Brittany Henderson A'dia Mathies

			A	LPHAE	BETICAL
Name	No.	Pos.	Ht.	CI.	Hometown/HS/College
Anna Cole	30	С	Fr.	6-7	Mondovi, Wis./Mondovi HS
Victoria Dunlap	34	F	Jr.	6-1	Nashville, Tenn./Brentwood Academy
Amani Franklin	25	G	Sr.	5-11	Stone Mountain, Ga./Redan HS
Rebecca Gray	23	G	SoTR	5-10	Georgetown, Ky./Scott Co. HS/North Carolina
Brittany Henderson	40	F	Fr.	6-2	St. Altadena, Calif./John Muir HS
A'dia Mathies	1	G	Fr.	5-9	Louisville, Ky./Iroquois HS
Carly Morrow	5	G	Jr.	5-11	Chattanooga, Tenn./Chattanooga Girls Prep School
Crystal Riley	3	PG	SoTR	5-5	Memphis, Tenn./ Hillcrest HS/LSU
Amber Smith	24	PG	Jr.	5-6	Winter Haven, Fla./Winter Haven HS
Keyla Snowden	4	G	SoTR	5-7	Lexington, Ky./Lexington Catholic HS/Akron
Lydia Watkins	12	G/F	Sr.	6-1	Hopkinsville, Ky./Christian Co. HS

PRONUNCIATION

A'dia (ODD-e-uh) Mathies (MATH-is)

Keyla (KEE-la) Snowden (SNO-den)

Amani (uh-MON-ee) Franklin



WHERE ARE THE CATS FROM?

In 35 years of varsity women's basketball, Kentucky has been represented by Wildcats from 28 states, the District of Columbia and six countries.



Alabama (4)

Florence Karen Killen

Birmingham

Stephanie Stumbo, Jackie

Sanders

Gadsden Catina Bett



Arkansas (1)

Hot Springs Tiffany Wait



California (1)

St. Altadena Brittany Henderson



D.C. (1) Washington, D.C. Danyelle Payne



Florida (4)

Clearwater Michele Pennie Ft. Walton Beach Afton Perry Winter Haven

Moe Gamble, Amber Smith



Georgia (6)

Atlanta

E'Lisa Ladson

Chickamauga

Vanessa Foster-Sutton

Decatur

Tedra Eberhart, Amani Franklin

Hephzibah

Niecee Patterson

Jonesboro

Jaye Barnes

Illinois (5)

Altamont

Carmi

Caroline Huelskoetter

Jennifer Goin

Stephanie Christman

Rita Adams

Elmhurst

Indiana (6)

Austin

Crown Point

Nancy Cowan North Vernon

Jenny Pfeiffer

Arlene Baluyut

Shannon Freeman

Julie Swarens-Beickman

Peru

Portland

Ramsey

Jodie Whitaker

Laurie Hudgens

Chicago

East St. Louis



lowa (2)

Panora

Cathy Proctor

Waukon

Kentucky (68)

Alvaton

Laura Upton

Ashland

Terry Boyd, Nikki Young

Barbourville

Melissa Napier

Bedford

Audre Andrew

Berea

Chelsea Chowning

Bowling Green

Selia Helm

Carlisle

Kim Denkins

Corbin

Lisa Collins

Covington

Lori Edgington, Katie Vieth

Cynthiana

Mary Custard

East McDowell

Geri Grigsby

Eminence

Chrissy Roberts

Florence

Julie Duerring

Georgetown

Stacy McIntyre, Rebecca Gray

Ghent

Pam Browning

Hazard

Stephanie Baker

Carolyn Alexander

Henderson

Nikki Hay

Hopkinsville

Lydia Watkins

Jackson

Angel Stevens

Jamestown

Stephanie Higginbotham

Jenkins

Mitzi Combs

Lexington

Debbie Mack, Tayna Fogle, Lea Wise, Donna Martin, Leslie Nichols, Belitta Croley, Lisa Ellis, Tracye Davis, Marcia

Webb, Erica Jackson, Nastassia Alcius, Keyla Snowden

> Liberty Debbie Miller

London

Bonnie Sizemore, Sharon Garland, Stacey Reed

Louisville Carly Ormerod, Janet Timper-

man, Maria Donhoff, Denise Fetter, Patty Jo Hedges, Diane Stephens, Terri Naiser, Lynne Elbert, Christina Jansen,

Latasha Peterson, Domonique

Mitchell, A'dia Mathies

Loyall

Lynnette Lewis

Madisonville

Jamie Hobgood

McKee

Sarah Elliott

Manchester

Vonda Jackson **McRoberts**

Debra Oden

Mt. Washington

Sarah Rowe

Becky McKinley

Monticello

Pam Shrum Owensboro

Elisabeth Lukschu, Melanie

Warren, Kris Miller

Radcliff

Jenn'e Jackson

Richmond

Robyn Embry

Russellville

Lora Spencer

Springfield Brittany Edelen



Louisiana (1)

Metairie

Shawn Manning



Maryland (3)

Baltimore

Pattresa Leonard Clarksville Keiko Tate

Landover Cathy Barber



Michigan (4)

Detroit

Chanté Bowman,

Samantha Mahoney Lansing

Michelle Smith

Rochester Hills Sara Potts



Mississippi (2)

Gulfport Dasieka Hawthorne

Yazoo City Shambrica Jones

2009-2010 KENTUCKY WOMEN'S BASKETBALL



Nevada (1)

Carson City Jennifer Gray



New Jersey (4)

Camden

Grace Odrick Cherry Hill

Valerie Still

Jersey City

Lyssa Simpson

Newark

Shantia Owens



New York (4)

Auburn Sandy Harding New York

Aisha Bonets

Queens

Tanesha Seaton Rochester

Oreonna Taylor



New Mexico (1)

Albuquerque Natalie Martinez



Ohio (12)

Cincinnati Rae Keith, Racquel Ellis Clayton

Mary Jane White, Ruth Ann Mountain, Theresa Stewart

Columbus

Jenerrie Everette, Eleia Roddy

Dayton

LaTonya McDole, Alvine Mendeng

Toledo

Karen Mosley, Shaunda Roberts

Medina

Shelly Miller



Oklahoma (2)

Oklahoma City Christe Jordan Tulsa Stephanie Stoglin



Oregon (2)

Beaverton Keeoma Wardford Lake Oswego Ali Lomax



Pennsylvania (1)

Havertown Linda Edelman



South Carolina (1)

Greenville Kenya Young



Tennessee (14)

Brownsville

Patrice Boyd

Chattanooga

Jennifer Johnson, Tiundra Love, Carly Morrow

Collinwood

Mia Daniel

Hendersonville

Kristi Cushenberry

Kingsport

Josh Mills

Knoxville Sade Bulev

Memphis

Davitria Harrell, Jennifer Humphrey, Crystal Riley

Nashville

Victoria Dunlap Oak Ridge

Tammy Dowdell, Angela Phillips



Texas (1)

Colleyville Kristen Grassi



Virginia (2)

Chesapeake Kathy Lokie Chilhowie Rebekah Reasor



Washington (1)

Sammamish Kristin Connolly



West Virginia (4) Beckley

Natasha Ross

So. Charleston Beth Kogoy

Huntington

Laura Meadows

Westover

Monique Tarantini



Wisconsin (1)

Mondovi Anna Cole

THE 2009-10 TEAM IS COMPOSED OF PLAYERS FROM SIX DIFFERENT STATES, INCLUDING KENTUCKY, TENNESSEE, FLORIDA, GEORGIA, CALIFORNIA AND WISCONSIN.

INTERNATIONAL CATS



Bahamas

Nassau

Kayla Campbell



Belgium

Mons

Malinka Salhi



Canada

Brantford, Ontario

Karri Koach

Montreal, Quebec

Melissa Langelier



Finland

Helsinki Anne Sarkalahti



Germany

Zweibruecken

Jeannine Mjoseth



United Kingdom

Stafford

Sally Loughton



KENTUCKY WOMEN'S BASKETBALL

VICTORIA DUNLAP

6-1 ● JR. ● FORWARD ● NASHVILLE, TENN./BRENTWOOD ACADEMY

Date and Place of Birth: Sept. 19, 1989/Nashville, Tenn.

Parent(s): King and Robin Dunlap Sibling(s): King V (24), George (22)

Major: Family studies

High School and Coach: Brentwood Academy/Rhonda

Brown

Shooting Hand: Right

General

The two-time All-SEC performer has started every game (65) of her Wildcat career ... UK's returning go-to player ... Led the team in scoring, field goal percentage, rebounding, steals and blocks as a sophomore ... Second in the SEC in rebounding last year, pulling down 9.1 rebounds a game ... Has led UK in rebounding the last two seasons ... Ranks seventh on UK's career double-doubles list with 13, grabbing 10 of those last season (second in the SEC) ... An excellent leaper who comes from a family of athletes as father played football at Tennessee State and spent three seasons in the NFL ... Brother King is currently an offensive lineman for the Philadelphia Eagles ... Majoring in family studies.

- All-SEC second team by Coaches and AP (2008-09)
- SEC Player of the Week (Jan. 5, 2009)
- Preseason All-SEC second team (2008-09)
- SEC All-Freshman Team (2007-08)
- · Three-time SEC Freshman of the Week

2008-09 (Sophomore)

Named to the All-SEC second team (Coaches and AP) ... Led the team and ranked 10th in the SEC in scoring (12.8 ppg) ... Second in the SEC in rebounding (9.1 rpg) ... Shot a teamhigh .482 from the field (162-of-336) ... Scored a career-high 24 points vs. Chattanooga in the first round of the WNIT ... Grabbed a career-high 15 rebounds three times during the season, the last vs. LSU in Baton Rouge (2/2/09) ... Scored a

CAT SCRATCHES

I chose to play basketball at UK because..."of the basketball tradition, SEC school and education."

If you had a Derby horse, what would you name it? "Essential."

If you could play one-on-one against a men's basketball player at UK, who would you choose and why? "Josh Harrellson because he's cool and I'm pretty sure I could beat him."

The most famous person you've ever met is: "LeBron James."

Who on the team do you think will have a breakout season and surprise people? "Brittany Henderson."

If you could Twitter something right now to UK fans about the UK Hoops team, what would you say? "Let's Get It Started!"

What is your dream job? "Architect."



career-best 24 points vs. Chattanooga in the first round of the WNIT ... One of just three players to rank in the top 15 in SEC scoring and top four in rebounding (teammate Eleia Roddy and Auburn's DeWanna Bonner were the others) ... UK's defensive specialist as she also led the team in blocks (38) and steals (57) ... Had at least one steal in all but five games ... Scored in double figures in 23 games, including four with 20plus points (Cincinnati, Miami (Ohio), LSU and UTC) ... Pulled down double-figure rebounds 13 times ... Totaled 290 rebounds, which ranks seventh on UK 's single-season rebounds list ... Charted 10 double-doubles (second in the SEC) ... Ranks seventh on UK's career double-doubles list (13) and became just the fifth player in school history to chart four or more consecutive double-doubles, joining Valerie Still, Eleia Roddy, Jocelyn Mills and Leslie Nichols ... Improved free-throw shooting from .396 (40-of-101) last season to .550 (85-of-153) ... Named SEC Player of the Week after scoring 20 points and a career-high 15 rebounds vs. Miami (Ohio) ... Became just the sixth player in school history to join the 20/15 club and the first player to accomplish the feat since Jennifer Humphrey did so in an SEC Tournament first-round win against Arkansas in 2007.

2007-08 (Freshman)

Played and started all 33 games as a freshman ... Averaged 7.3 points and 6.9 rebounds per game ... Led UK in rebounding, ranking 12th in the SEC ... Only freshman in the top 12 of that category ... Also led the team in steals (43) ... Third on the squad in scoring ... Unanimous choice for the All-SEC Freshman Team ... One of only three freshmen in the SEC to start every game (UGA's Puleo and Tennessee's Bjorklund were the others) ... Scored in double-figure points in eight games ... Posted double-figure rebounds seven times, including five of the last eight games ... Netted a career-high 20 points vs. William & Mary ... Named SEC Freshman of the Week after averaging 9.0 points and 4.0 rebounds per game during the Rainbow Wahine Classic ... Also received the honor after solid performances in UK's league wins over Florida (1/10/08) and Mississippi State (1/13/08) ... Gathered her third SEC Freshman of the Week honor after a 12-point, ninerebound performance against Ole Miss ... Top rebounder in 11 games ... Recorded a career-high 14 rebounds and four blocks vs. MTSU in the second round of the WNIT ... Charted three double-doubles (points and rebounds), including two consecutive in the WNIT ... Named to the All-SEC Freshman Outdoor Track and Field Team after placing third in the high jump ... Was the third-ranked freshman nationally and top rookie in the Mideast region with a season-best jump of 5-10 ... After one outdoor track season, now ranks in UK's all-time top-10 in both the high jump (3rd) and the javelin (7th).



	CAREER STATS															
Year	GP-GS	MIN	FG-FGA	PCT	3FG-FGA	PCT	FT-FTA	PCT	OFF-DEF	TOT/AVG	PF-FO	Α	TO	BLK	ST	PTS/AVG
07/08	33-33	919/27.8	100-228	.439	0-7	.000	40-101	.396	72-156	228/6.9	89-0	26	78	25	43	240/7.3
08/09	32-32	1054/32.9	162-336	.482	2-8	.250	85-153	.556	116-174	290/9.1	76-0	32	104	38	57	411/12.8
Totals	65-65	1973/30.4	262-564	.465	2-15	.133	125-254	.492	188-330	518/8.0	165-0	58	182	63	100	651/10.0

GAME-BY-GAME STATS

(Freshman - 2007-08)										
Орр.	MIN	FG-FGA	3FG-FGA		REB	Α	BLK			
USC-Upstate *	9	1-2	0-0	2-5	1-2-3	0	1	0	4	
at George Washington		2-6	0-0	2-6	2-4-6	2	0	5	6	
Florida Atlantic *	30	1-8	0-0	7-12	6-7-13	2	1	2	9	
vs. Minnesota *	22	4-5	0-0	1-2	2-3-5	2	0	1	9	
vs. Texas *	23	5-8	0-0	0-0	1-2-3	0	0	4	10	
vs. Lipscomb *	20	3-4	0-0	2-6	1-3-4	1	0	1	8	
Western Kentucky *	38	2-5	0-0	4-8	4-5-9	0	0	1	8	
William and Mary *	32	8-11	0-0	4-4	3-7-10	1	0	3	20	
at Michigan *	30	4-8	0-0	0-2	1-6-7	1	1	1	8	
Louisville *	33	3-7	0-0	0-3	1-3-4	0	1	3	6	
Old Dominion *	27	0-6	0-0	0-0	2-4-6	2	0	3	0	
at South Alabama *	21	1-4	0-0	0-0	0-5-5	0	1	1	2	
Xavier *	25	3-6	0-0	1-3	4-2-6	1	0	1	7	
Wofford *	25	4-10	0-2	2-4	2-2-4	1	0	0	10	
Florida *	29	1-5	0-0	3-4	2-6-8	0	3	2	5	
at Mississippi State *	35	7-8	0-0	3-4	0-9-9	1	4	2	17	
Tennessee *	28	2-7	0-1	1-2	1-4-5	0	0	1	5	
Auburn *	34	2-4	0-0	2-4	0-5-5	1	2	0	6	
at South Carolina *	17	2-7	0-0	0-0	2-2-4	0	0	0	4	
LSU*	24	5-9	0-0	0-2	5-1-6	1	0	0	10	
at Georgia *	33	4-10	0-0	0-1	0-5-5	1	1	1	8	
at Tennessee *	25	2-7	0-0	1-2	1-8-9	1	0	1	5	
Ole Miss *	34	6-8	0-0	0-2	4-5-9	3	2	1	12	
at Vanderbilt *	33	2-8	0-1	0-1	2-6-8	1	1	0	4	
Alabama *	22	2-3	0-0	0-0	0-2-2	1	0	0	4	
at LSU *	31	1-8	0-0	1-3	4-8-12	1	0	2	3	
at Arkansas *	24	3-6	0-0	0-0	0-5-5	0	0	1	6	
South Carolina *	32	2-7	0-0	1-4	7-3-10	0	1	0	5	
Georgia *	33	3-7	0-0	0-2	1-3-4	1	0	2	6	
LSU*	18	0-5	0-0	1-4	2-4-6	0	0	0	1	
MTSU *	35	3-7	0-2	0-0	3-11-14	0	4	3	6	
James Madison *	30	6-10	0-0	0-2	7-5-12	1	1	1	12	
Marquette *	37	6-13	0-1	2-9	1-9-10	0	1	0	14	
Totals	919	100-228	0-7	40-101	228	26	25	43	240	
(Sophomore - 2008-09)										

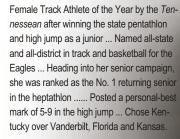
		(Sophe	omore - 200	18-09)					
Opp.	MIN	FG-FGA	3FG-FGA		REB	Α	BLK	STL	PTS
Michigan *	33	7-11	0-0	5-8	4-6-10	0	0	2	19
Cincinnati *	35	9-17	2-3	2-5	4-2-6	0	2	2	22
George Washington*	36	5-11	0-0	3-4	7-7-14	0	2	2	13
Yale *	16	3-9	0-0	1-2	4-2-6	0	2	0	7
Long Island *	26	2-5	0-1	2-5	0-1-1	0	1	5	6
Xavier *	27	3-12	0-2	2-2	4-4-8	0	2	0	2
Western Kentucky *	33	3-9	0-0	1-5	2-4-6	0	1	1	6
Furman *	22	6-11	0-0	2-2	6-2-8	1	1	2	14
ETSU *	29	2-8	0-0	1-4	6-2-8	2	1	0	5
Louisville *	24	4-6	0-0	4-6	4-4-8	1	0	1	12
Alabama A&M *	28	5-8	0-0	5-5	2-4-6	2	1	1	15
UCSB *	34	7-10	0-0	2-5	1-7-8	2	1	4	16
IUPUI *	30	4-11	0-0	2-4	5-3-8	4	0	1	10
N.C. A&T *	34	3-7	0-1	5-5	2-10-12	2	3	5	11
Miami (Ohio) *	35	10-14	0-0	0-5	4-11-15	0	0	1	20
Tennessee *	33	3-8	0-0	0-0	3-4-7	1	1	1	6
Arkansas *	29	6-9	0-0	3-6	2-5-7	1	3	2	15
Alabama *	39	4-11	0-0	8-10	4-8-12	1	2	1	16
Mississippi State *	40	6-14	0-0	0-3	4-9-13	1	1	0	12
LSU*	32	4-7	0-0	2-4	2-9-11	0	4	1	10
Florida *	37	6-12	0-0	4-7	6-6-12	1	0	1	16
Ole Miss *	37	3-10	0-0	3-4	3-8-11	2	2	2	9
South Carolina *	27	2-9	0-0	6-8	4-2-6	1	1	1	10
Vanderbilt *	40	7-16	0-0	3-8	4-5-9	0	0	0	17
Auburn *	29	6-9	0-0	1-1	3-1-4	0	1	2	13
Tennessee*	39	1-8	0-0	2-6	6-9-15	1	1	3	4
LSU*	40	7-17	0-1	7-9	7-8-15	0	0	1	21
Georgia *	40	7-12	0-0	2-7	5-6-11	1	0	2	16
South Carolina *	38	9-13	0-0	0-0	2-3-5	0	2	3	18
Georgia - SEC Tourn *	37	4-10	0-0	2-4	3-2-5	2	0	4	10
Chattanooga - WNIT *	40	11-15	0-0	2-3	4-5-9	4	1	3	24
Wisconsin - WNIT *	30	3-7	0-0	2-2	3-9-1	8	3	3	18
Totals	1054	162-336	2-8	85-153	290	32	38	57	411
* Started game									

CAREER HIGHS

Points:	24 vs. Chattanooga 3-19-09
FGM:	11 vs. Chattanooga 3-19-09
FGA:	17 vs. Cincinnati 11-17-08
FTM:	8 vs. Alabama 1-16-09
FTA:	12 vs. FAU 11-18-07
3FGM:	2 vs. Cincinnati 11-17-08
3FGA:	3 vs. Cincinnati 11-17-08
O-Rebounds:	7, four times, last vs. LSU 2-22-09
D-Rebounds:	11, twice, last vs. Miami (Ohio) 1-3-09
Total Rebounds:	15, three times, last vs. LSU 2-22-09
Assists:	4, twice, last vs. Chattanooga 3-19-09
Blocks:	4, three times, last vs. LSU 1-25-09
Steals:	5, three times, last vs. N.C. A&T 1-1-09
Minutes:	40, five times, last vs. Chattanooga 3-19-09

High School

Two-time Tennessee Miss Basketball finalist ... Averaged 12.0 points and 8.2 rebounds per game as a senior ... Brentwood Academy's all-time leading scorer and rebounder with 1,442 points and 984 rebounds ... Helped lead her squad to 19 consecutive wins to end her junior year, culminating in the school's first-ever state title ... Named the Most Valuable Player of the 2006 state tournament ... Led the Eagles to a 26-7 finish as a junior, averaging 14.0 points and 8.0 rebounds per game ... Also a four-year letter winner in track ... Captured the women's heptathlon and long jump title at the USA Youth Outdoor Championships as a senior ... Named the



... Participated in Cats Cultivating Character, where student-athletes teach character lessons once a month to third grade students



AMANI FRANKLIN

5-11 • SR. • GUARD • STONE MOUNTAIN, GA./REDAN HS

General

Has played in 91 career games with 41 starts ... Totaled 648 career points ... UK's second-leading returning scorer ... A heady floor leader who can play all three guard positions ... Scored in double-figures 28 times in her career with four 20-plus point games ... Four career games with doublefigure rebounds and four career double-doubles, including two last season ... Majoring in agricultural economics with a minor in business.

2008-09 (Junior)

Started in 25 of 32 games ... UK's third-leading scorer with 11.3 points per game ... Team's leading scorer in eight games ... Second on the team in three-pointers made (46) and steals (36) ... Hit at least one three-pointer in 22 of 32 games ... Led team in free-throw shooting percentage (88.5 percent) ... Recorded 19 games with double-figure points, including seven of the last nine ... Has four career games with 20-plus points, including three this season ... Posted fourth career and second double-double of the season vs. Chattanooga in the WNIT with 18 points and 11 rebounds ... Ended the season hitting 16 consecutive free throws ... Posted a career-high 28 points (21 points in the second half), hitting 9-of-14 from the floor, including 4-of-4 from the perimeter and 6-of-6 from the free-throw line, at South Carolina ... Earned her third career and first double-double of the season with 12 points and a career-high 13 rebounds against IUPUI ... Also tied her career-high in offensive and defensive

CAT SCRATCHES

I chose to play basketball at UK because... "It's the greatest place to be in the country."

Person who has most influenced you in life, why? "My mom because she is a strong-willed person and she raised my brother and me on her own."

What is your dream job? "To play basketball professionally."

If you could play one-on-one against a men's basketball player at UK, who would you choose and why? "Eric Bledsoe, he is a really great player for his size and probably will be my favorite player."

The most famous person you've ever met is: "LeBron James."

Who on the team do you think will have a breakout season and surprise people? "A'dia Mathies." Most famous person in your cell phone?

Favorite food? "Mac and cheese."

"Matthew Mitchell."



rebounds with four and nine, respectively ... Hit a career-high five three-pointers against UC Santa Barbara, four of which were scored in less than 12 minutes of play ... Her five threepointers in the first half tied the school record for three-pointers in a half set by Sara Potts on March 20, 2005 vs. Chattanooga ... Hit 21 consecutive free throws before missing an attempt vs. Louisville ... That streak ranks seventh on UK's consecutive free-throws made list.

2007-08 (Sophomore)

Had knee surgery in the summer before her sophomore season to repair cartilage in her left knee ... Recovered nicely, playing in 32 of 33 games with 16 starts ... UK's fifth-leading scorer with 6.5 ppg ... Earned her first career start vs. Minnesota in the Rainbow Wahine Classic ... Leading scorer in two games (Louisville and South Carolina) ... Leading rebounder in two games (Xavier and Vanderbilt) ... Recorded first career double-double vs. William & Mary (12/4/07) with 16 points and 10 rebounds ... Scored 18 points against Louisville (12/20/07), tying a career high with

from a poor shooting night vs. No. 2 Tennessee (0-of-9) to score 13 points, including 6-of-6 from the charity stripe, against No. 20/18 Auburn ... Followed that performance with a career-high 21 points on 7-of-15 shooting vs. South Carolina (1/24/08) ... Led the team in free-throw percentage, shooting 81.2 percent (56-of-69) ... Has hit 24 of 28 free throws, dating back to the Auburn game on Jan. 20, 2008 ... Charted second season and career doubledouble with 13 points and a career-

three three-pointers ... Rebounded

high 11 rebounds vs. Vanderbilt (2/14/08) ... Tallied eight points, four rebounds and three assists vs. Georgia in the SEC Tournament, including nailing a key three-pointer in the second half to give UK a lead it would not relinquish ... Came off the bench for seven points vs. MTSU in the second round of the WNIT ... Recorded

seven points, five rebounds, two assists and a career-high two blocks in just 14 minutes vs. James Madison in the third round.

Date and place of birth: Feb. 5, 1988/Brooklyn, N.Y.

Parent(s) Names: Sylvia Franklin Sibling(s): Bashar (19) Major: Agricultural economics

Minor: Business

High School and Coach: Redan HS/Rhonda Malone

Shooting Hand: Right

2006-07 (Freshman)

Played in 27 games, coming on strong as the season progressed ... Was an important spark off the bench for Ken-



	CAREER STATS															
Year	GP-GS	MIN	FG-FGA	PCT	3FG-FGA	PCT	FT-FTA	PCT	OFF-DEF	TOT/AVG	PF-FO	Α	TO	BLK	ST	PTS/AVG
06/07	27-0	242/9.0	28-85	.329	11-42	.262	13-17	.765	17-28	45/1.7	32-0	8	22	3	4	80/3.0
0708	32-16	685/21.4	66-204	.324	19-67	.284	56-69	.812	31-88	119/3.7	64-2	28	68	6	11	207/6.5
08/09	32-25	905/28.3	123-344	.358	46-125	.368	69-78	.885	49-109	158/4.9	75-1	41	71	9	36	361/11.3
Totals	91-41	1832/20.1	217-633	.343	76-234	.325	138-164	.841	97-225	322/3.5	171-3	77	161	18	51	648/7.1

GAME-BY-GAME STATS

(Freshman - 2006-07)											
Орр.	MIN	FG-FGA	3FG-FGA		REB	Α		STL			
Washington State	14	2-6	1-4	0-0	2	0	0	0	5		
Indiana	6	0-0	0-0	0-0	0	0	0	0	0		
at Old Dominion	3	0-0	0-0	0-0	0	0	0	0	0		
vs. Delaware	1	0-0	0-0	0-0	0	0	0	0	0		
vs. SIU	3	1-3	1-3	0-0	1	0	0	0	3		
Detroit	11	2-4	1-3	0-1	3	2	0	0	5		
Alabama State	9	0-5	0-0	0-0	1	0	0	0	0		
Arkansas-Pine Bluff	10	1-5	0-1	1-2	3	0	0	1	3		
Miss. Valley State	23	2-8	1-4	1-2	6	0	1	1	6		
Southern	14	0-1	0-0	0-0	3	0	1	0	0		
vs. Kent State	4	0-2	0-1	1-2	1	0	0	0	1		
vs. Memphis	5	2-3	0-0	0-0	2	0	0	1	4		
at Alabama	0	0-0	0-0	0-0	0	0	0	0	0		
Ole Miss	2	0-0	0-0	0-0	0	0	0	0	0		
at #8 LSU	8	2-5	1-3	0-0	2	1	0	0	5		
Mississippi State	0	0-0	0-0	0-0	0	0	0	0	0		
#15 Vanderbilt	19	3-6	0-1	0-0	4	0	0	0	6		
Florida	14	3-6	2-5	2-2	1	1	1	0	10		
at Ole Miss	6	1-2	1-2	0-0	0	0	0	1	3		
at #3 Tennessee	16	1-4	0-2	2-2	2	0	0	0	4		
#11/12 Georgia	4	0-1	0-1	0-0	1	0	0	0	0		
Arkansas	11	0-1	0-1	2-2	3	0	0	0	2		
at Florida	22	7-13	3-7	0-0	5	3	0	0	17		
va. Arkansas	10	1-4	0-2	0-0	0	1	0	0	2		
vs. #10/12 Georgia	14	0-3	0-1	0-0	1	0	0	0	0		
at Ball State	2	0-0	0-0	0-0	2	0	0	0	0		
at Wisconsin	11	0-3	0-1	4-4	2	0	0	0	4		
Totals	242	28-85	11-42	13-17	45	8	3	4	80		

		(Soph	omore - 200	7-08)					
Орр.	MIN	FG-FGA	3FG-FGA	FT-FTA	REB	Α	BLK	STL	PTS
USC-Upstate	15	2-3	2-3	0-0	0-1-1	1	- 1	0	6
at George Washington	16	0-1	0-0	2-2	0-3-3	1	0	0	2
Florida Atlantic	14	1-3	0-1	1-3	1-4-5	0	0	0	3
vs. Minnesota *	13	1-2	0-1	0-0	1-1-2	2	0	0	2
vs. Texas *	20	2-9	0-4	1-2	0-2-2	2	0	1	5
vs. Lipscomb *	17	2-8	0-1	2-2	2-1-3	1	0	2	6
Western Kentucky *	31	4-7	0-1	4-4	2-2-4	0	0	0	12
William and Mary *	30	7-10	1-3	1-2	2-8-10	4	1	0	16
at Michigan *	24	2-9	1-2	0-0	0-2-2	1	0	0	5
Louisville *	28	6-14	3-5	3-3	1-1-2	0	0	1	18
Old Dominion *	20	2-10	0-6	4-4	2-2-4	0	0	0	8
at South Alabama *	17	1-2	0-0	5-6	0-2-2	1	0	0	7
Xavier *	31	1-11	0-4	2-2	4-5-9	1	0	0	4
Wofford	31	5-10	2-5	3-5	0-5-5	0	0	1	15
Florida	19	0-5	0-2	0-0	1-2-3	0	0	1	0
at Mississippi State *	25	2-7	0-3	1-2	0-4-4	4	1	0	5
Tennessee *	27	0-9	0-3	3-4	1-3-4	0	0	0	3
Auburn *	28	3-9	1-3	6-6	2-3-5	0	0	0	13
at South Carolina *	36	7-15	2-6	5-5	2-3-5	0	0	3	21
LSU*	31	0-5	0-0	1-2	0-3-3	2	0	0	1
at Georgia *	24	0-7	0-1	0-0	0-5-5	0	0	1	0
at Tennessee	9	0-1	0-0	2-2	0-2-2	0	0	0	2
Ole Miss	27	2-9	0-2	2-2	3-3-6	0	1	1	6
at Vanderbilt	26	5-8	1-3	2-2	2-9-11	1	0	0	13
Alabama	14	2-4	0-0	0-0	2-1-3	0	0	0	4
at LSU	9	0-1	0-0	0-0	0-0-0	0	0	0	0
at Arkansas	DNP								
South Carolina	10	2-5	1-2	0-0	1-0-1	0	0	0	5
Georgia	30	3-5	2-2	0-1	1-3-4	3	0	0	8
LSU	18	1-4	1-1	0-0	0-1-1	0	0	0	3
MTSU	20	2-5	1-2	2-2	0-3-3	2	0	0	7
James Madison	14	1-5	1-1	4-6	1-4-5	2	2	0	7
Marquette	11	0-1	0-0	0-0	0-0-0	0	0	0	0
Totals	685	66-204	19-67	56-69	119	28	6	11	207

(Junior - 2008-09)											
Орр.	MIN	FG-FGA	3FG-FGA	FT-FTA	REB	Α	BLK	STL	PTS		
Michigan *	22	1-12	1-3	0-0	3-1-4	1	0	1	3		
Cincinnati	5	0-2	0-1	0-0	1-0-1	0	0	0	0		
George Washington	22	4-11	2-6	6-6	0-3-3	1	0	0	16		
Yale	26	7-11	1-2	0-0	1-1-2	1	0	0	15		
Long Island	27	3-13	0-4	2-2	2-6-8	1	0	0	8		
Xavier *	34	4-9	1-4	4-4	1-5-6	0	0	1	13		
Western Kentucky *	37	3-15	1-3	9-9	2-5-7	3	1	0	16		
Furman *	35	6-16	3-6	0-0	2-6-8	2	1	3	15		
ETSU *	31	2-11	0-3	1-2	1-4-5	1	1	2	5		
Louisville *	35	1-8	1-4	0-0	1-2-3	1	0	0	3		
Alabama A&M *	22	6-11	2-4	0-1	2-3-5	2	0	0	14		
UCSB *	36	7-9	5-6	1-1	0-2-2	0	0	4	20		
IUPUI *	33	3-11	2-6	4-4	4-9-13	3	0	2	12		
N.C. A&T *	26	2-7	1-5	3-4	3-3-6	0	0	0	8		
Miami (Ohio) *	27	5-11	0-4	1-2	0-2-2	2	2	1	11		
Tennessee *	23	2-5	1-2	4-4	0-3-3	2	0	0	9		
Arkansas *	32	6-14	3-5	1-3	2-3-5	2	0	2	16		
Alabama *	14	0-4	0-1	2-2	0-1-1	1	0	0	2		
Mississippi State	18	1-7	0-3	2-2	2-1-3	1	0	0	4		
LSU*	37	6-15	1-6	2-2	0-7-7	5	0	1	15		
Florida	5	0-1	0-0	0-0	0-0-0	0	0	0	0		
Ole Miss *	33	8-15	4-6	0-1	1-2-3	3	2	3	20		
South Carolina *	37	3-12	1-4	2-2	3-5-8	0	0	1	9		
Vanderbilt *	24	4-9	2-3	4-4	2-1-3	1	0	2	14		
Auburn *	38	5-14	3-6	2-2	0-4-4	1	0	2	15		
Tennessee *	33	8-18	0-4	2-2	1-0-1	0	0	3	18		
LSU*	36	4-10	1-2	5-7	1-5-6	1	0	2	14		
Georgia	28	2-9	0-1	0-0	2-4-6	0	0	0	4		
South Carolina *	32	9-14	4-4	6-6	2-5-7	3	- 1	0	28		
Georgia - SEC Toum.	* 38	5-14	4-8	0-0	6-3-9	2	0	3	14		
Chattanooga - WNIT *	39	5-16	2-6	6-6	3-8-11	0	- 1	3	18		
Wisconsin - WNIT*	20	1-10	0-3	0-0	1-5-6	1	0	0	2		
Totals	905	123-344	46-125	69-78	158	41	9	36	361		
* Started game											

against No. 15 Vanderbilt (2/1/07), twice giving the Wildcats a late-game lead, including a lay-up with 13 seconds remaining to give the Cats a 62-61 advantage ... Saw a career-high 23 minutes of action against Mississippi Valley State (12/19/06), bringing down a personal-best six rebounds.

High School

Averaged 12.7 points per game as a senior at Redan High School in Stone Mountain, Ga. ... High school team compiled an impressive 112-26 overall record in her four seasons, including a state runner-up finish (2005), a final four appearance (2006) and two elite eight appearances (2003 and 2004) ... Named first-team All-State Class 5A after helping lead RHS to remarkable 32-5 overall record as the point guard ... Listed seventh in DeKalb County in three-point shooting as a senior, hitting 37.0 percent from beyond the arc (43-of-117) ... Member of the 2004-05 Lady Raider squad that was named Metro Atlanta Girls High School Naismith Team of the Year ... Ranked third in the county in free-throw percentage that year, shooting 76 percent (54-of-71) ... Judged a "Best of the Best" selection at the adidas Top-10 All-American camp in 2005 by *USA Today* ... Helped lead RHS to a 23-9 record and advance to the Class 5A state finals as a junior ... Member of the Lady Raider squad as a sophomore that went 23-4 and finished with a No. 38 national ranking ... Chose Kentucky over Georgia Tech, Mississippi State and Louisiana Tech.

The Cats' Cause





Points:	28 vs. South Carolina 3-1-09
FGM:	9 vs. South Carolina 3-1-09
FGA:	18 vs. Tennessee 2-19-09
FTM:	9 vs. Western Kentucky 12-4-08
FTA:	9 vs. Western Kentucky 12-4-08
3FGM:	5 vs. UCSB 12-21-08
3FGA:	8 at SEC Tournament 3-5-09
O-Rebounds:	6 at SEC Tournament 3-5-09
D-Rebounds:	9, twice, last vs. IUPUI 12-30-08
Total Rebounds:	13 vs. IUPUI 12-30-08
Assists:	5 vs. LSU 1-25-09
Blocks:	2, three times, last vs. Ole Miss 2-2-09
Steals:	4 vs. UCSB 12-21-08
Minutes:	39 at Chattanooga 3-19-09

CARLY MORROW

5-11 ● JR. ● GUARD ● CHATTANOOGA, TENN./ CHATTANOOGA GIRLS PREPARATORY

General

Has played in 55 career games with 14 starts ... Certified "gym rat" ... An excellent outside shooter ... Possesses quickness, jumping ability and stamina ... Grandfather, Hugh Morrow, was a three-sport athlete at Alabama in football, baseball and basketball from 1945-49 ... Double major in economics and accounting.

- SEC Winter Academic Honor Roll (2008-09)
- SEC Freshman Academic Honor Roll (2007-08)
- UK's Athletics Director Honor Roll (2007-08)
- Dean's List (2007 and 2008)

2008-09 (Sophomore)

Started in 14 of 32 games ... First sub off the bench in 10 games ... Team's fifth-leading scorer (7.5) ... Led the team and ranked 10th in the SEC (all games) and tied for 10th in SEC games in three-pointers made (48) ... Recorded double-figure points nine times ... Hit at least one three-pointer in 24 games ... Had multiple three-pointers in 13 games ... Tied for 10th with Jodie Whitaker (1987-88) on UK's single-season list with 48 three-pointers made ... Tied for fifth with Sara Potts (2002-03) on UK's single-season three-pointers list with 163 three-point attempts ... Scored a career-high 19 points. including a career-high-tying four treys against Alabama ... Grabbed a career-high seven rebounds to go along with nine points vs. Alabama A&M ... Earned a spot on the Dean's List

CAT SCRATCHES

The coolest thing about UK is: "The Joe Craft Center." What has impressed you the most about Coach Mitchell and his coaching staff? "How much they care for us on and off the court."

Favorite food? "Oreos and milk."

Craziest thing you did this summer? "Drove a Sea-Doo 70 mph."

The most famous person you've ever met is: "LeBron James."

Who on the team do you think will have a breakout season and surprise people? "Vic's offensive game."

Most famous person in your cell phone? "Matthew Mitchell."

Favorite saying or quote: "Rockin' awesome!"

What is your worst fear? "A shark attack."



during the 2008 fall semester and also was named to the 2008-09 SEC Winter Academic Honor Roll with a 3.89 term GPA as an economics major.

2007-08 (Freshman)

Played in 23 of UK's 33 games ... Averaged 3.6 points and 1.0 rebounds in 13.0 minutes per game ... Scored in double-figures three times ... Had an outstanding rookie debut, leading the team with a squad-best 11 points and tying for the team lead with six rebounds against USC-Upstate (11/10/07) ... Came off the bench to net a season- and career-high 12 points and three assists vs. Minnesota in the Rainbow Wahine Classic Netted 10 points against Old Dominion (12/28/07) ... Scored seven points vs. Alabama in iust 13 minutes of action (2/17/08) ... Hit all five of her freethrow attempts ... Named to the Dean's List and UK's Athletics Director Honor Roll last semester with a 4.00 GPA. tied for highest on the team (Chelsea Chowning also had a 4.00 GPA).

High School

Averaged 14.0 points, 3.4 assists and 3.2 steals per game as a senior for Chattanooga Girls Preparatory School ... Named to the all-tournament team of the state tournament in 2007 after scoring a team-high 23 points in the guarterfinal round ... Earned the Headmaster's Award for Elite Accomplishment in Athletics at her high school graduation ... Named to the 2007 Tennessee Sports Writers Association All-State girl's basketball team ... Helped lead her squad to a 19-10 finish her senior season ... Ranked No. 34 by Scout/HoopGurlz.com as a junior ... Helped lead her team to the semifinals of the Division II state tournament with a 22-8 overall record in 2006 ... Started at both the point and shooting guard positions and was a firstteam all-state selection her junior year ... Also a four-year letter winner in soccer and track ... Received all-state honors in soccer and was named "Best of Preps" in both basketball and soccer ... Participated in the pentathlon at the state level in track, helping her team claim the state title three consecutive seasons ... Committed early to Kentucky and didn't seriously consider any other schools.

The Cats' Cause

Played bingo at Kentucky Children's Hospital ... Participated in Cats Cultivating Character, where student-athletes teach character lessons once a month to third grade students at a local elementary school ... Volunteered at YMCA's Fall Festival.



Date and Place of Birth: Jan. 29, 1989/Chattanooga, Tenn.

Parent(s): Hugh and Caroline Morrow

Sibling(s): Meredith (18), Hannah (14) Major: Economics and Accounting Contemplated Profession: Coach High School and Coach: Chattanooga Girls Preparatory/Susan Crownover

Shooting Hand: Right

	CAREER STATS															
Year	GP-GS	MIN	FG-FGA	PCT	3FG-FGA	PCT	FT-FTA	PCT	OFF-DEF	TOT/AVG	PF-FO	Α	TO	BLK	ST	PTS/AVG
07/08	23-0	300/13.0	30-95	.316	17-64	.266	5-5	1.000	1-22	23/1.0	4-0	11	15	2	3	82/3.6
08/09	32-14	873/27.3	77-252	.306	48-163	.294	37-47	.787	22-54	76/2.4	45-0	27	50	3	22	239/7.5
Totals	55-14	1173/21.3	107-347	.308	65-227	.286	42-52	.808	23-76	99/1.8	49-0	38	65	5	25	321/5.8

GAME-BY-GAME STATS

(Freshman - 2007-08)													
Орр.	MIN	FG-FGA	3FG-FGA	FT-FTA	REB	Α	BLK	STL	PTS				
USC-Upstate	23	4-7	3-5	0-0	0-6-6	1	0	0	11				
at George Washington	23	3-4	3-4	0-0	1-1-2	0	0	0	9				
Florida Atlantic	25	1-8	1-5	0-0	0-1-1	0	0	0	3				
vs. Minnesota	23	5-9	2-5	0-0	0-1-1	3	1	0	12				
vs. Texas	18	2-7	2-6	0-0	0-2-2	0	0	0	6				
vs. Lipscomb	23	2-5	2-4	0-0	0-2-2	1	0	0	6				
Western Kentucky	15	1-5	0-4	0-0	0-1-1	0	0	0	2				
William and Mary	19	0-3	0-2	0-0	0-1-1	2	0	0	0				
at Michigan	14	2-7	2-6	0-0	0-0-0	1	0	1	6				
Louisville	5	0-3	0-3	0-0	0-0-0	0	0	0	0				
Old Dominion	24	3-10	2-7	2-2	0-2-2	0	0	0	10				
at South Alabama	16	1-5	0-2	0-0	0-2-2	0	0	0	2				
Xavier	8	0-1	0-1	0-0	0-0-0	0	1	0	0				
Wofford	6	0-0	0-0	0-0	0-0-0	1	0	0	0				
Auburn	11	0-1	0-1	0-0	0-1-1	0	0	0	0				
at South Carolina	8	0-1	0-0	0-0	0-0-0	0	0	0	0				
LSU	2	0-0	0-0	0-0	0-0-0	0	0	0	0				
at Georgia	4	1-2	0-1	0-0	0-0-0	0	0	1	2				
at Tennessee	13	1-5	0-2	2-2	0-1-1	1	0	1	4				
Ole Miss	1	0-0	0-0	0-0	0-0-0	0	0	0	0				
Alabama	13	3-8	0-4	1-1	0-0-0	0	0	0	7				
Georgia	5	1-3	0-2	0-0	0-1-1	1	0	0	2				
LSU	1	0-1	0-0	0-0	0-0-0	0	0	0	0				
Totals	300	30-95	17-64	5-5	1-22-23	11	2	3	82				
			omore - 200										
Орр.	MIN	FG-FGA	3FG-FGA		REB	Α			PTS				
Michigan	22	1-9	1-7	0-0	0-1-1	0	0	0	3				
Cincinnati	27	3-11	3-10	0-0	1-0-1	0	0	0	9				
George Washington	15	0-4	0-2	1-2	0-1-1	0	1	1	1				
Yale	8	2-3	1-1	0-0	1-0-1	0	0	0	5				
Long Island	12	0-2	0-1	0-2	0-3-3	1	0	0	0				
Yavier	a	0-3	0-2	0-0	0-0-0	Λ	Λ	Λ	0				

	(Sophomore - 2008-09)												
Орр.	MIN	FG-FGA	3FG-FGA	FT-FTA	REB	Α	BLK	STL	PTS				
Michigan	22	1-9	1-7	0-0	0-1-1	0	0	0	3				
Cincinnati	27	3-11	3-10	0-0	1-0-1	0	0	0	9				
George Washington	15	0-4	0-2	1-2	0-1-1	0	1	1	1				
Yale	8	2-3	1-1	0-0	1-0-1	0	0	0	5				
Long Island	12	0-2	0-1	0-2	0-3-3	1	0	0	0				
Xavier	9	0-3	0-2	0-0	0-0-0	0	0	0	0				
Western Kentucky	20	0-2	0-1	2-2	0-1-1	0	0	0	2				
Furman *	33	4-13	3-8	0-0	0-4-4	1	0	0	11				
ETSU *	37	3-10	1-5	0-0	2-1-3	1	0	2	7				
Louisville *	38	4-9	1-5	5-6	0-1-1	1	0	0	14				
Alabama A&M *	34	4-11	1-5	0-0	1-6-7	0	0	0	9				
UCSB *	35	2-11	1-7	3-3	0-1-1	3	0	0	8				
IUPUI *	36	4-10	3-5	0-0	1-3-4	2	0	3	11				
N.C. A&T *	33	4-9	3-8	0-0	0-0-0	3	1	1	11				
Miami (Ohio) *	33	4-11	3-9	0-0	1-0-1	0	0	0	11				
Tennessee *	36	6-9	4-5	0-0	0-3-3	2	0	2	16				
Arkansas *	33	3-12	3-10	4-4	0-2-2	1	0	3	13				
Alabama *	35	6-11	4-7	3-4	1-5-6	0	0	1	19				
Mississippi State *	36	2-14	1-7	0-0	2-2-4	1	0	0	5				
LSU *	29	1-8	0-6	2-2	0-3-3	0	0	0	4				
Florida	35	3-10	2-7	0-0	1-1-2	0	0	3	8				
Ole Miss *	26	1-7	1-5	1-2	0-3-3	1	0	0	4				
South Carolina	22	1-4	0-3	0-0	2-2-4	1	0	0	2				
Vanderbilt	33	3-7	2-4	0-0	1-1-2	1	0	0	8				
Auburn	14	2-6	1-5	0-0	1-0-1	0	0	0	5				
Tennessee	33	4-7	3-5	2-2	0-0-0	0	0	0	13				
LSU	33	2-8	1-4	2-3	1-2-3	3	0	4	7				
Georgia	25	1-6	0-3	3-4	2-2-4	0	1	0	5				
South Carolina	30	3-9	2-5	0-0	2-2-4	1	0	0	8				
Georgia - SEC Tourn.	24	2-6	2-4	4-5	1-1-2	2	0	1	10				
Chattanooga - WNIT	11	1-3	0-2	0-0	0-0-0	0	0	0	2				
Totals	873	77-252	48-163	37-47	22-54-76	27	3	22	239				
* Started game													

CAREER HIGHS

Points:	19 vs. Alabama 1-16-09
FGM:	6, twice, last vs. Alabama 1-16-09
FGA:	13 vs. Furman 12-6-08
FTM:	5 vs. Louisville 12-14-08
FTA:	6 vs. Louisville 12-14-08
3FGM:	4, twice, last vs. Alabama 1-16-09
3FGA:	10, twice, last vs. Arkansas 1-11-09
O-Rebounds:	2, twice, last vs. Georgia 2-26-09
D-Rebounds:	6, twice, last vs. Alabama A&M 12-19-08
Total Rebounds:	7 vs. Alabama A&M 12-19-08
Assists:	3, four times, last vs. LSU 2-22-09
Blocks:	1, five times, last vs. Georgia 2-26-09
Steals:	4 vs. LSU 2-22-09
Minutes:	39 vs. Alabama 1-16-09



AMBER SMITH

5-6 ● JR. ● POINT GUARD ● WINTER HAVEN, FLA./WINTER HAVEN HS

LaGuardia Turkey Classic after scoring 17 points vs. Yale

General

Has played in 53 career games with 44 starts ... Returning starter at the point guard position ... Extremely quick and heady point guard who can see the floor extremely well ... Very effective at shooting from long-range and creating her own shot ... Majoring in Integrated Strategic Communications (ISC).

- Courtyard LaGuardia Turkey Classic All-Tournament Team (2008)
- SEC All-Freshman Team (2007-08)
- SEC Freshman Academic Honor Roll (2007-08)
- SEC Freshman of the Week (2007)

2008-09 (Sophomore)

Started in 30 of 32 games ... Led team and ranked 10th in the SEC in assists (3.6) ... Third on the team in steals with 30 ... Team's fourth-leading scorer with 7.8 points per game ... Scored in double figures 11 times ... Charted a season- and career-high 17 points to go along with a game-high six assists vs. Chattanooga in the first round of the WNIT ... Played a career-high 42 minutes in the overtime game ... Contributed 11 points and UK's only threepointers (two) against Georgia (2/26/09) ... Dished out a career-high eight assists and added 12 points at No. 7 Tennessee (1/8/09) ... Scored all 13 points vs. N.C. A&T (1/1/09) in the second half, hitting a career-high eight freethrows on a season-high eight attempts ... Pulled down a season-high-tying five rebounds vs. Western Kentucky (12/4/08) ... Named to All-Tournament Team at Courtyard

CAT SCRATCHES

I chose to play basketball at UK because... "Of the coaching staff, teammates and fans."

What has given you the most joy in the last year? "Being with my teammates."

If you had a Derby horse, what would you name it?

Craziest thing you did this summer? "I went parasailing."

If you could Twitter something right now to UK fans about the UK Hoops team, what would you say? "If you don't come to the games you're going to miss something special."



Best dancer on the team is... "Myself and Carly because she gives it all she

The coolest thing about UK is... "The fans."

2007-08 (Freshman)

(11/28/08) in the first round.

Started in 14 of 21 games ... Missed 12 games due to injury ... Tore ACL and meniscus vs. No. 2 Tennessee (Feb. 3) ... Also sat out the Louisville game (12/20/07) due to a shoulder sprain ... Averaged 6.7 points, 3.4 rebounds and 2.8 assists per game ... Led the team in steals (17) in SEC games only despite missing six games ... Ranked second on the team in scoring and rebounding in SEC games, averaging 9.4 points and 5.5 rebounds per game ... Second on the team in assists (58) ... Dished out seven assists in her first collegiate game at point guard vs. USC-Upstate (11/10/07) ... Earned her first career start against William & Mary (12/4/07), replacing an injured Carly Ormerod ... Named SEC Freshman of the Week after averaging 7.5 points and 3.0 assists in two games vs. Old Dominion and South Alabama ... Instrumental in the Wildcats' 47-44 upset of No. 17/14 Georgia in Athens as she scored a team-high 12 points, including nailing two free throws with :06 remaining in the game to seal the victory ... Scored in double figures six times, including three of the last five games before her injury ... Scored a career-high 13 points twice against Florida (1/10/08) and South Carolina (1-24-08) ... Set a career mark in rebounds against Auburn with nine and minutes played with 37 (1/20/08) ... Also added 11 points, four assists and two steals in the win over the 20thranked Tigers ... Named to All-SEC Freshman Team and SEC Freshman Academic Honor Roll.

High School

Four-year starter and team captain for Winter Haven High School ... Averaged 7.0 points and 8.2 assists as a senior and 11.0 points and an impressive 9.0 assists per game as a junior ... In her four-year career, WHS held an impressive 119-8 overall record ... Helped the Blue Devils claim the 2007 FHSAA Class 5A State Championship with a 28-3 finish ... Only player in school history to play in four state tournaments in her career ... State finalist for the 2006-07 Wendy's High School Heisman Award ... Named to the first team of the Sun Sports/FSN Florida Girl's All-State Basketball Team ... Awarded the Polk News Chief Player of the Year honors and was a first-team All-Area selection ... Rated the top point guard in Florida by Breakdown Magazine as a junior ... Listed a No. 38 by the All-Star Girls Report ... Named the Lakeland Ledger's 2005-06 Girl's Basketball Player of the Year after helping her team finish in the state finals of the Class 5A State Tournament as a junior ... Led Winter Haven to a 32-2 overall record and a ranking as high as No. 15 in the USA Today poll ... Blue Devils also captured the Class 4A state title in her sophomore season with a 29-1 record ... First-team all-state in Class 5A her junior season

Date and Place of Birth: Sept. 9, 1989/Winter Haven, Fla.

Parent(s): Robin Smith

Sibling(s): Prima (30), Courtenay (24) Major: Integrated Strategic Communications Contemplated Profession: Division I Head Coach

	CAREER STATS															
Year	GP-GS	MIN	FG-FGA	PCT	3FG-FGA	PCT	FT-FTA	PCT	OFF-DEF	TOT/AVG	PF-FO	Α	TO	BLK	ST	PTS/AVG
07/08	21-14	577/27.5	46-139	.331	10-37	.270	39-63	.619	8-63	71/3.4	47-0	58	68	5	33	141/6.7
08/09	32-30	1006/31.4	80-251	.319	16-61	.262	72-92	.783	17-53	70/2.2	89-2	114	127	4	30	248/7.8
Totals	53-44	1583/29.9	126-390	.323	26-98	.265	111-155	.716	25-116	141/2.7	136-2	172	195	9	63	389/7.3

2009-2010 KENTUCKY WOMEN'S BASKETBALL

GAME-BY-GAME STATS

		(F.)	000	7.00)					
Орр.	MIN	FG-FGA	man - 200 3FG-FGA		REB	Α	BI K	STL	DTC
USC-Upstate	25	3-11	2-6	0-0	1-3-4	7	0 0	0	8
at George Washing		1-3	0-1	5-6	0-2-2	1	0	0	7
Florida Atlantic	23	2-5	0-2	1-1	0-2-2	0	0	0	5
vs. Minnesota	17	1-3	0-1	0-0	0-0-0	0	0	1	2
vs. Texas	23	3-9	1-2	0-0	1-0-1	5	1	2	7
vs. Lipscomb	29	1-3	0-1	4-4	1-3-4	6	0	3	6
Western Kentucky	6	0-1	0-0	0-0	0-0-0	1	0	1	0
William and Mary *	27	2-9	0-2	2-4	0-0-0	3	0	2	6
at Michigan *	35	2-7	1-4	0-0	0-4-4	1	0	1	5
Louisville	DNP (Injury	y)							
Old Dominion *	33	4-10	2-2	1-3	0-4-4	3	0	2	11
at South Alabama *	30	2-6	0-1	0-2	0-2-2	3	2	1	4
Xavier *	37	2-7	0-1	1-5	1-2-3	3	0	3	5
Wofford	22	0-5	0-0	0-0	0-1-1	5	0	0	0
Florida	30	4-12	1-4	4-4	1-4-5	3	0	0	13
at Mississippi State	31	4-8	1-3	1-4	0-6-6	4	2	3	10
Tennessee	36	4-5	0-1	1-2	0-6-6	0	0	1	9
Auburn	37	2-4	1-1	6-6	1-8-9	4	0	2	11
at South Carolina	34	3-9	1-2	6-10	1-2-3	3	0	4	13
LSU	36	1-7	0-1	3-5	0-4-4	1	0	3	5
at Georgia	35	4-11	0-2	4-6	1-6-7	3	0	2	12
at Tennessee	18	1-4	0-0	0-1	0-4-4	2	0	2	2
Ole Miss	DNP (Injur	y)							
at Vanderbilt	DNP (Injur								
Alabama	DNP (Injur								
at LSU	DNP (Injur	y)							
at Arkansas	DNP (Injur	y)							
South Carolina	DNP (Injur	y)							
Georgia LSU	DNP (Injur	y)							
MTSU	DNP (Injur	y)				_			
James Madison	DNP (Injur	y)				_			
Marquette	DNP (Injur	y)				_			
Totals	577	46-139	10-37	39-63	8-63-71	58	5	33	141
Totalo									
			10-57	33-03	0-03-7 1	00		33	141
					0-03-71	00	٠	33	141
Орр.	MIN		omore - 200	08-09)	REB	A	BLK		
	MIN 20	(Sophe	omore - 200	08-09)					
Michigan * Cincinnati	20 29	(Sopho FG-FGA 1-4 2-5	3FG-FGA 0-1 0-2	08-09) FT-FTA 2-2 1-2	REB 0-1-1 0-2-2	A 3	BLK 0	STL	PTS 4 5
Michigan * Cincinnati George Washingtor	20 29 1 * 26	(Sopho FG-FGA 1-4 2-5 3-9	omore - 200 3FG-FGA 0-1 0-2 1-3	08-09) FT-FTA 2-2 1-2 5-6	REB 0-1-1 0-2-2 0-5-5	A 3 4 3	BLK 0 1	STL 1 2	PTS 4 5 12
Michigan * Cincinnati George Washingtor Yale *	20 29 1 * 26 37	(Sopho FG-FGA 1-4 2-5 3-9 6-13	3FG-FGA 0-1 0-2 1-3 0-1	08-09) FT-FTA 2-2 1-2 5-6 5-7	REB 0-1-1 0-2-2 0-5-5 0-3-3	A 3 4 3 5	BLK 0 1 0	STL 1 2 1	PTS 4 5 12 17
Michigan * Cincinnati George Washingtor Yale * Long Island *	20 29 1* 26 37 28	(Sopho FG-FGA 1-4 2-5 3-9 6-13 2-6	0-1 0-2 1-3 0-1 0-1	08-09) FT-FTA 2-2 1-2 5-6 5-7 0-0	REB 0-1-1 0-2-2 0-5-5 0-3-3 1-1-2	A 3 4 3 5 4	BLK 0 1 0 0	STL 1 2 1 1	PTS 4 5 12 17 2
Michigan * Cincinnati George Washingtor Yale * Long Island * Xavier *	20 29 1* 26 37 28 32	(Sopho FG-FGA 1-4 2-5 3-9 6-13 2-6 1-10	3FG-FGA 0-1 0-2 1-3 0-1 0-1 1-3	08-09) FT-FTA 2-2 1-2 5-6 5-7 0-0 0-0	REB 0-1-1 0-2-2 0-5-5 0-3-3 1-1-2 1-1-2	A 3 4 3 5 4 1	BLK 0 1 0 0 0	STL 1 2 1 1 1	PTS 4 5 12 17 2 3
Michigan * Cincinnati George Washingtor Yale * Long Island * Xavier * Western Kentucky *	20 29 1 * 26 37 28 32 * 28	(Sopho FG-FGA 1-4 2-5 3-9 6-13 2-6 1-10 1-7	3FG-FGA 0-1 0-2 1-3 0-1 0-1 1-3 1-5	08-09) FT-FTA 2-2 1-2 5-6 5-7 0-0 0-0 0-2	REB 0-1-1 0-2-2 0-5-5 0-3-3 1-1-2 1-1-2 0-5-5	A 3 4 3 5 4 1 3	BLK 0 1 0 0 0	STL 1 2 1 1 1 0	PTS 4 5 12 17 2 3 3 3
Michigan * Cincinnati George Washingtor Yale * Long Island * Xavier * Western Kentucky * Furman *	20 29 1 * 26 37 28 32 * 28 29	(Sopho FG-FGA 1-4 2-5 3-9 6-13 2-6 1-10 1-7 3-7	omore - 200 3FG-FGA 0-1 0-2 1-3 0-1 0-1 1-3 1-5 1-1	08-09) FT-FTA 2-2 1-2 5-6 5-7 0-0 0-0 0-2 1-1	REB 0-1-1 0-2-2 0-5-5 0-3-3 1-1-2 1-1-2 0-5-5 1-1-2	A 3 4 3 5 4 1 3 5	BLK 0 1 0 0 0 0	STL 1 2 1 1 1 0	PTS 4 5 12 17 2 3 3 3 8
Michigan * Cincinnati George Washingtor Yale * Long Island * Xavier * Western Kentucky * Furman * ETSU *	20 29 1* 26 37 28 32 28 29 36	(Sopho FG-FGA 1-4 2-5 3-9 6-13 2-6 1-10 1-7 3-7 5-13	omore - 200 3FG-FGA 0-1 0-2 1-3 0-1 0-1 1-3 1-5 1-1 0-2	08-09) FT-FTA 2-2 1-2 5-6 5-7 0-0 0-0 0-2 1-1 0-0	REB 0-1-1 0-2-2 0-5-5 0-3-3 1-1-2 1-1-2 0-5-5 1-1-2 1-0-1	A 3 4 3 5 4 1 3 5 1	BLK 0 1 0 0 0 0 0	STL 1 2 1 1 1 0 1 1	PTS 4 5 12 17 2 3 3 8 10
Michigan * Cincinnati George Washingtor Yale * Long Island * Xavier * Western Kentucky * Furman * ETSU * Louisville *	20 29 1* 26 37 28 32 * 28 29 36 38	(Sophk FG-FGA 1-4 2-5 3-9 6-13 2-6 1-10 1-7 3-7 5-13 1-9	omore - 200 3FG-FGA 0-1 0-2 1-3 0-1 0-1 1-3 1-5 1-1 0-2 0-2	08-09) FT-FTA 2-2 1-2 5-6 5-7 0-0 0-2 1-1 0-0 0-1	REB 0-1-1 0-2-2 0-5-5 0-3-3 1-1-2 1-1-2 0-5-5 1-1-2 1-0-1 1-1-2	A 3 4 3 5 4 1 1 3 5 1 4	BLK 0 1 0 0 0 0 0 0	STL 1 2 1 1 1 0 1 1 2	PTS 4 5 12 17 2 3 3 8 10 2
Michigan * Cincinnati George Washingtor Yale * Long Island * Xavier * Western Kentucky * Furman * ETSU * Louisville * Alabama A&M *	20 29 37 28 32 28 29 36 38 37	(Sopho FG-FGA 1-4 2-5 3-9 6-13 2-6 1-10 1-7 3-7 5-13 1-9 2-9	0-1 0-2 1-3 0-1 1-3 1-5 1-1 0-2 0-2 0-3 0-3	08-09) FT-FTA 2-2 1-2 5-6 5-7 0-0 0-2 1-1 0-0 0-1 3-5	REB 0-1-1 0-2-2 0-5-5 0-3-3 1-1-2 1-1-2 0-5-5 1-1-2 1-0-1 1-1-2	A 3 4 3 5 4 1 3 5 1 4 3	BLK 0 1 0 0 0 0 0 0	STL 1 2 1 1 1 1 1 1 2 1 1 2 1 2	PTS 4 5 12 17 2 3 3 8 10 2 7
Michigan * Cincinnati George Washingtor Yale * Long Island * Xavier * Western Kentucky * Furman * ETSU * Louisville * Alabama A&M * UCSB *	20 29 37 28 32 28 29 36 38 37 32	(Sopho FG-FGA 1-4 2-5 3-9 6-13 2-6 1-10 1-7 3-7 5-13 1-9 2-9 3-10	0more - 200 3FG-FGA 0-1 0-2 1-3 0-1 0-1 1-3 1-5 1-1 0-2 0-2 0-3 1-1	08-09) FT-FTA 2-2 1-2 5-6 5-7 0-0 0-2 1-1 0-0 0-1 3-5 2-2	REB 0-1-1 0-2-2 0-5-5 0-3-3 1-1-2 1-1-2 0-5-5 1-1-2 1-0-1 1-1-2 1-0-1	A 3 4 3 5 4 1 3 5 1 4 4 3 4	BLK 0 1 0 0 0 0 0 0 0 0	STL 1 2 1 1 1 1 2 1 1 2 2 2 2	PTS 4 5 12 17 2 3 3 8 10 2 7 9
Michigan * Cincinnati George Washingtor Yale * Long Island * Xavier * Western Kentucky * Furman * ETSU * Louisville * Alabama A&M * UCSB * IUPUI *	20 29 37 28 32 28 29 36 38 37 32 29 36 38 37	(Sopho FG-FGA 1-4 2-5 3-9 6-13 2-6 1-10 1-7 3-7 5-13 1-9 2-9 3-10 2-6	0more - 200 3FG-FGA 0-1 0-2 1-3 0-1 0-1 1-3 1-5 1-1 0-2 0-2 0-3 1-1 1-2	08-09) FT-FTA 2-2 1-2 5-6 5-7 0-0 0-2 1-1 0-0 0-1 3-5 2-2 4-4	REB 0-1-1 0-2-2 0-5-5 0-3-3 1-1-2 1-1-2 0-5-5 1-1-2 1-0-1 1-0-1 1-0-1 0-1-1	A 3 4 3 5 4 1 3 5 1 4 3 4 3 3	BLK 0 1 0 0 0 0 0 0 0 0 0 0 0 0 0	STL 1 2 1 1 1 1 2 1 1 2 2 2 2 2	PTS 4 5 12 17 2 3 3 8 10 2 7 9 9 9
Michigan * Cincinnati George Washingtor Yale * Long Island * Xavier * Western Kentucky * Furman * ETSU * Louisville * Alabama A&M * UCSB * IUCSB * IUCSB * IUCSB * IUCSB * N.C. A&T *	20 29 37 28 32 28 29 36 38 37 32 32 32 32 32 32 32 32 32 32 32 32 32	(Sopho FG-FGA 1-4 2-5 3-9 6-13 2-6 1-10 1-7 3-7 5-13 1-9 2-9 3-10 2-6 2-6	omore - 200 3FG-FGA 0-1 0-2 1-3 0-1 0-1 1-3 1-5 1-1 0-2 0-2 0-3 1-1 1-2	08-09) FT-FTA 2-2 1-2 5-6 5-7 0-0 0-2 1-1 0-0 0-1 3-5 2-2 4-4 8-8	REB 0-1-1 0-2-2 0-5-5 0-3-3 1-1-2 1-1-2 0-5-5 1-1-2 1-0-1 1-0-1 1-0-1 1-3-4	A 3 4 3 5 4 1 3 5 1 4 3 4 3 4 4 3 4	BLK 0 1 0 0 0 0 0 0 0 0 0 0 0 0 0 0 0 0 0	STL 1 2 1 1 1 1 1 2 1 1 2 2 2 2 2	PTS 4 5 12 17 2 3 3 8 10 2 7 9 9 13
Michigan * Cincinnatii George Washingtor Yale * Long Island * Xavier * Western Kentucky * Furman * ETSU * Louisville * Alabama A&M * UCSB * IUPU! * N.C. A&T * Miami (Ohio) *	20 29 37 28 32 28 29 36 38 37 32 22 29 36 38 37 32 29	(Sopho FG-FGA 1-4 2-5 3-9 6-13 2-6 1-10 1-7 3-7 5-13 1-9 2-9 3-10 2-6 2-6 2-6 2-3	0more - 200 3FG-FGA 0-1 0-2 1-3 0-1 0-1 1-3 1-5 1-1 0-2 0-3 1-1 1-2 1-1 0-0	08-09) FT-FTA 2-2 1-2 5-6 5-7 0-0 0-2 1-1 0-0 0-1 3-5 2-2 4-4 8-8 0-0	REB 0-1-1 0-2-2 0-5-5 0-3-3 1-1-2 1-1-2 1-0-1 1-1-2 1-0-1 1-0-1 1-0-1 1-3-4 1-2-3	A 3 4 3 5 1 1 4 3 4 7	BLK 0 1 0 0 0 0 0 0 0 0 0 0 0 0 0	STL 1 2 1 1 1 1 2 1 2 1 2 2 2 2 2 0	PTS 4 5 12 17 2 3 3 8 10 2 7 9 9 13 4
Michigan * Cincinnatii Cincinnatii George Washingtor Yale * Long Island * Xavier * Western Kentucky * Furman * ETSU * Louisville * Alabama A&M * UCSB * IUPUI * N.C. A&T * Miami (Ohio) * Tennessee *	20 29 1° 26 37 28 32 28 29 36 38 37 32 23 23 26	(Sopho FG-FGA 1-4 2-5 3-9 6-13 2-6 1-10 1-7 3-7 5-13 1-9 2-9 3-10 2-6 2-6 2-3 5-12	0more - 200 3FG-FGA 0-1 0-2 1-3 0-1 0-1 1-3 1-5 1-1 0-2 0-3 1-1 1-2 1-1 0-0 0-1	08-09) FT-FTA 2-2 1-2 5-6 5-7 0-0 0-0 0-2 1-1 0-0 0-1 3-5 2-2 4-4 8-8 0-0 2-3	REB 0-1-1 0-2-2 0-5-5 0-3-3 1-1-2 0-5-5 1-1-2 1-0-1 1-1-2 1-0-1 1-0-1 1-3-4 1-2-3 0-0-0	A 3 4 3 5 1 4 3 4 3 4 7 8	BLK 0 0 1 1 0 0 0 0 0 0 0 0 0 0 0 0 0 1 1	STL 1 2 1 1 1 1 1 2 1 1 2 2 2 2 2 0 1	PTS 4 5 12 17 2 3 3 8 10 2 7 9 9 13 4 12
Michigan ** Gincinnati George Washingtor Yale ** Long Island ** Xavier ** Western Kentucky ** Furman ** ETSU ** Louisville ** Alabama A&M ** UCSB ** IUPUI ** N.C. A&T ** Mami (Ohio) ** Tennessee ** Arkansas **	20 29 37 26 37 28 32 28 29 36 38 37 32 23 26 23 26 23	(Sophk) FG-FGA 1-4 2-5 3-9 6-13 2-6 1-10 1-7 3-7 5-13 1-9 2-9 3-10 2-6 2-6 2-3 5-12 1-5	more - 200 3FG-FGA 0-1 0-2 1-3 0-1 1-3 1-5 1-1 0-2 0-2 0-3 1-1 1-2 1-1 0-0 1-1	08-09) FT-FTA 2-2 1-2 5-6 5-7 0-0 0-0 0-2 1-1 0-0 0-1 3-5 2-2 4-4 8-8 0-0 2-3 6-6	REB 0-1-1 0-2-2 0-5-5 0-3-3 1-1-2 1-1-2 0-5-5 1-1-2 1-0-1 1-0-1 1-0-1 1-3-4 1-2-3 0-0-0 0-1-1	A 3 4 3 5 4 1 3 5 1 4 3 3 4 7 8 8 3	BLK 0 1 0 0 0 0 0 0 0 0 0 0 0 0 0	STL 1 2 1 1 1 1 0 1 1 2 2 2 2 0 1 0	PTS 4 5 12 17 2 3 3 8 10 2 7 9 9 9 13 4 12 9
Michignan * Cincinnati George Washingtor Yale * Long Island * Xavier * Western Kentucky * Furman * ETSU * Louisville * Alabama A&M * UCSB * UUPUI * N.C. A&T * Miami (Ohio) * Tennessee * Arkansas * Alabama *	20 29 37 28 32 28 32 36 38 37 32 29 29 29 29 29 29	(Soph) FG-FGA 1-4 2-5 3-9 6-13 2-6 1-10 1-7 3-7 5-13 1-9 2-9 3-10 2-6 2-6 2-3 5-12 1-5 2-6	more - 200 3FG-FGA 0-1 0-2 1-3 0-1 0-1 1-3 1-5 1-1 0-2 0-2 0-3 1-1 1-2 0-1 1-1 1-2 0-1 1-1 1-1 1-1 1-1 1-1 1-1 1-1	08-09) FT-FTA 2-2 1-2 5-6 5-7 0-0 0-0 0-2 1-1 0-0 0-1 3-5 2-2 4-4 8-8 0-0 2-3 6-6 7-8	REB 0-1-1 0-2-2 0-5-5 0-3-3 1-1-2 1-1-2 0-5-5 1-1-2 1-0-1 1-0-1 1-0-1 1-3-4 1-2-3 0-0-0 0-1-1 0-2-2	A 3 4 3 5 4 1 1 3 5 1 4 3 4 7 7 8 8 3 6	BLK 0 1 1 0 0 0 0 0 0 0 0 0 0 0 0 1 1 1 0	STL 1 2 1 1 1 0 1 1 2 2 2 2 2 2 0 1 0	PTS 4 5 12 17 2 3 3 8 10 2 7 9 9 13 4 12 9 11
Michigan ** Cincinnati George Washingtor Yale ** Long Island ** Xavier ** Western Kentucky ** Furman ** Louisville ** Alabama A&M ** UCSB ** LUPUI* N.C. A&T ** Miami (Ohio) ** Tennessee ** Arkansae ** Alabama	20 29 37 28 32 28 29 36 36 38 37 32 22 23 39 29	(Sophk FG-FGA 1-4 2-5 3-9 6-13 2-6 1-10 1-7 5-13 1-9 2-9 3-10 2-6 2-6 2-3 3-1-1-5 1-5	more - 200 3FG-FGA 0-1 0-2 1-3 0-1 1-3 1-5 1-1 0-2 0-2 0-3 1-1 1-2 1-1 0-0 0-1 1-2 1-1 1-2 1-1 1-2 1-1 1-2 1-1 1-1	08-09) FT-FTA 2-2 1-2 5-6 5-7 0-0 0-0 0-2 1-1 0-0 0-1 3-5 2-2 4-4 8-8 0-0 2-3 6-6 7-8 0-0	REB 0-1-1 0-2-2 0-5-5 0-3-3 1-1-2 1-1-2 0-5-5 1-1-2 1-0-1 1-0-1 1-0-1 1-3-4 1-2-3 0-0-0 0-1-1 0-2-2 1-3-4	A 3 4 3 5 4 1 3 5 1 4 3 4 4 7 8 8 3 6 4 4	BLK 0 1 1 0 0 0 0 0 0 0 0 0 0 0 1 1 1 0	STL 1 2 1 1 1 1 2 2 2 2 2 2 0 1 0 1 0 1 0 1 0 1 0 0 0 0 0 0 0 0 0 0 0 0 0	PTS 4 5 12 17 2 3 3 8 10 2 7 9 9 13 4 12 9 11 2
Michigan ** Gincinnati George Washingtor Yale ** Long Island ** Xavier ** Western Kentucky * Furman ** ETSU ** Louisville ** Alabama A&M ** UCSB ** IUPUI ** N.C. A&T ** Miami (Ohio) ** Tennessee * Arkansas * Alabama * Mississippi State * LSU * LS	20 29 1° 28 37 28 32 29 36 38 37 32 23 26 23 39 29 39 29	(Sophk FG-FGA 1-4 2-5 3-9 6-13 2-6 1-17 3-7 5-13 1-9 2-9 3-10 2-6 2-6 2-6 2-3 5-12 1-5 2-6 1-5 2-7	more - 200 3FG-FGA 0-1 0-2 1-3 0-1 0-1 1-3 1-5 1-1 0-2 0-3 1-1 1-2 0-2 1-3 1-1 0-0 0-1 1-2 0-1 0-1 0-1 0-1	08-09) FT-FTA 2-2 1-2 5-6 5-7 0-0 0-2 1-1 0-0 0-1 3-5 2-2 4-4 8-8 0-0 2-3 6-6 7-8 0-0 1-0	REB 0-1-1 0-2-2 0-5-5 0-3-3 1-1-2 1-1-2 0-5-5 1-1-2 1-0-1 1-0-1 1-0-1 0-1-1 1-3-4 1-2-3 0-0-0 0-1-1 0-2-2 1-3-4 0-1-1	A 3 4 3 5 4 1 3 5 1 4 3 4 4 7 7 8 8 3 6 4 0 0	BLK 0 1 1 0 0 0 0 0 0 0 0 0 0 1 1 0 0 0 0	STL 1 2 1 1 1 1 2 1 1 2 2 2 2 2 0 0 1 0 0 1 1 0 0 1	PTS 4 5 12 17 2 3 3 8 10 2 7 9 9 13 4 12 9 11 2 5
Michigan * Cincinnatii Cincinnatii George Washingtor Yale * Long Island * Xavier * Western Kentucky * Furman * ETSU * Louisville * Alabama A&M * UCSB * IUPUI * N.C. A&T * Mississippi State * LSU * Mississippi State * LSU *	20 29 29 37 28 37 28 29 36 38 37 32 23 29 29 29 29 39 29 39	(Sophk FG-FGA 1-4 2-5 3-9 6-13 2-6 1-10 1-7 3-7 5-13 1-9 3-10 2-6 2-3 5-12 1-5 2-6 1-5 2-6 1-5 1-9 1-9	000 0 1 1 1 1 1 1 1 1 1 1 1 1 1 1 1 1 1	08-09) FT-FTA 2-2 1-2 5-6 5-7 0-0 0-0 0-2 1-1 0-0 0-1 3-5 2-2 4-4 8-8 0-0 2-3 6-6 7-8 0-0 1-0 2-2	REB 0-1-1 0-2-2 0-5-5 0-3-3 1-1-2 0-5-5 1-1-2 1-0-1 1-1-2 1-0-1 1-3-4 1-3-3 0-0-0 0-1-1 0-2-2 1-3-4 0-3-3	A 3 4 3 5 4 1 3 5 1 4 3 4 4 3 4 4 7 7 8 8 3 6 6 4 0 6 6	BLK 0 1 1 0 0 0 0 0 0 0 0 0 0 1 1 0 0 0 0	STL 1 2 1 1 1 1 2 2 2 2 2 2 0 1 1 0 0 1 1 1 1	PTS 4 5 12 17 2 3 3 3 8 10 2 7 9 9 13 4 12 9 11 2 5 4
Michigan ** Gincinnati George Washingtor Yale ** Long Island ** Xavier ** Western Kentucky * Furman ** ETSU ** Louisville ** Alabama A&M ** UCSB ** IUPUI ** N.C. A&T ** Miami (Ohio) ** Tennessee ** Arkansas ** Alabama ** Mississippi State ** LSU ** Florida ** Ole Miss Ole Miss	20 29 1* 26 37 28 32 29 36 38 29 36 32 23 23 23 29 39 29 39 29 31 38 27	(Sopht) FG-FGA 1-4 2-5 3-9 6-13 2-6 1-10 1-7 3-7 5-13 1-9 2-9 3-10 2-6 2-6 2-3 5-12 1-5 2-7 1-9 3-5	more - 200 3FG-FGA 0-1 0-2 1-3 0-1 0-1 1-3 1-5 1-1 0-2 0-2 0-3 1-1 1-2 0-1 1-2 0-1 1-2 0-1 1-2 0-1 1-2 0-1 1-2 0-1 1-2 0-1 1-2 0-1 1-2 0-1	08-09) FT-FTA 2-2 1-2 5-6 5-7 0-0 0-2 1-1 0-0 0-1 3-5 2-2 4-4 8-8 0-0 2-3 6-6 7-8 0-0 1-0 2-2 0-0	REB 0-1-1 1-1-2 1-1-2 1-1-3 4 1-2-3 1-3-4 1-1-2 1-3-4 1-3-4 1-3-4 1-3-3 1-3-4	A 3 4 4 3 5 1 4 4 3 4 4 7 7 8 8 3 6 6 4 0 6 3	BLK 0 1 0 0 0 0 0 0 0 0 0 0 0 0 0 0 0 0 0	STL 1 2 1 1 1 1 0 1 1 1 2 2 2 2 2 0 1 1 0 0 1 1 1 0 0 1 1 1 0 0 1 1 1 0 0 1 1 1 0 0 1 1 1 0 0 1 1 1 0 0 1 1 1 0 0 1 1 1 0 0 1 1 1 0 0 1 1 1 0 0 1 1 1 0 0 1 1 1 0 0 1 1 1 0 0 1 1 1 0 0 1 1 1 0 0 1 1 1 1 0 0 1 1 1 1 0 0 1	PTS 4 5 12 17 2 2 3 3 8 8 10 2 2 7 9 9 13 4 12 2 5 4 4 7
Michigan ** Cincinnati Cincinnati George Washingtor Yale ** Long Island ** Xavier ** Western Kentucky ** Furman ** ETSU ** Louisville ** Alabama A&M ** UCSB ** LUPUI ** N.C. A&T ** Miami (Ohio) ** Tennessee ** Arkansas ** Alabama ** Mississippi State ** LSU ** LSU ** Florida ** Ole Miss South Carolina **	20 20 20 37 28 37 28 29 36 38 37 32 23 26 23 39 29 39 29 39 29	(Sopht) FG-FGA 1-4 2-5 3-9 6-13 2-6 1-10 1-7 3-7 5-13 1-9 2-9 3-10 2-6 2-3 5-12 1-5 2-6 1-5 2-7 1-9 3-5 4-6	more - 200 3FG-FGA 0-1 0-2 1-3 0-1 1-3 1-5 1-1 0-2 0-2 0-3 1-1 1-2 1-1 0-0 0-1 1-2 0-1 0-1 0-1 0-1 0-1 0-1 0-1 0-1 0-1 0-1	08-09) FT-FTA 2-2 1-2 5-6 5-7 0-0 0-0 0-2 1-1 0-0 0-1 3-5 2-2 4-4 8-8 8-8 6-6 7-8 0-0 0-0 1-0 2-2 0-0 4-4	REB 0-1-1 0-2-2 0-5-5 0-5-5 1-1-2 1-1-2 1-0-1 1-1-2 1-0-1 1-1-3-4 1-1-3-4 1-1-3-4 1-	A 3 4 4 3 5 1 4 4 3 4 4 7 7 8 8 3 6 4 0 6 6 3 2	BLK 0 1 0 0 0 0 0 0 0 0 0 0 0 0 0 0 0 0 0	STL 1 2 1 1 1 1 2 1 1 2 2 2 2 2 0 1 1 0 0 1 1 1 0 0 0 0	PTS 4 5 12 17 2 3 3 8 8 10 2 7 7 9 9 9 13 1 4 12 9 11 2 5 4 7 7 13
Michigan " Gincinnati George Washingtor Yale " Long Island " Xavier " Western Kentucky " ETSU " Louisville " Alabama A&M " UCSB " LIPUI " N.C. A&T " Miami (Ohio) " Tennessee " Arkansas " Alabama " Mississippi State " LSU " Florida " Ole Miss South Conlina" " Ole Miss South Conlina " Vanderbilt "	20 20 20 37 28 32 28 29 36 38 37 32 23 26 23 29 39 29 39 29 31 38 27 27 27	(Sophk FG-FGA 1-4 2-5 3-9 6-13 2-6 1-10 1-7 3-7 5-13 1-9 2-9 3-10 2-6 2-6 2-6 2-3 5-12 1-5 2-7 1-9 2-9 3-5 4-6 1-5 2-6 3-10 1-10 1-7 3-7 5-13 5-13 5-13 5-14 1-9 1-9 1-9 1-9 1-9 1-9 1-9 1-9 1-9 1-9	more - 200 3FG-FGA 0-1 0-2 1-3 0-1 1-3 1-5 1-1 0-2 0-2 0-3 1-1 1-2 0-1 1-2 0-1 0-1 0-2 0-1 0-1 0-1 0-1 0-1 0-1 0-1 0-1 0-1 0-1	08-09) F1-FTA 2-2 1-2 5-6 5-7 0-0 0-2 1-1 0-0 0-1 3-5 2-2 4-4 8-8 0-0 2-3 0-6 6-6 7-8 0-0 0-2 0-0 0-0 0-0 0-0 0-0 0-0 0-0 0-0	REB 0-1-1 0-2-2 0-5-5 0-3-3 1-1-2 1-0-1 1-3-4 1-2-3 1-3-4 1-2-3 1-3-4 1-3-3 0-0-0 1-2-3 1-3-4 1-3-1 1-3-4 1-3-3 1-3-4 1-3-3 1-3-1 1-3-1 1-3-3 1-3-1 1-3-1 1-3-3 1-3-1 1-	A 3 4 3 5 1 1 4 3 4 7 8 8 3 6 4 0 6 6 3 2 0	BLK 0 1 0 0 0 0 0 0 0 0 0 0 0 0 0	STL 1 2 1 1 1 0 0 1 1 1 0 0 0 0 0 0	PTS 4 5 12 17 2 3 3 8 8 10 2 7 7 9 9 13 4 4 12 9 9 111 2 5 5 4 4 7 13 8
Michigan ** Ginignan ** Ginignan ** Ginignan ** George Washingtor Yale ** Long Island ** Xavier ** Western Kentucky * Furman ** ETSU ** Louisville ** Alabama AAM ** UCSB ** IUPUI ** N.C. A&T ** Mississippi State ** LSU ** Alabama ** Alabama ** Alabama ** Alabama ** Mississippi State ** LSU ** Louisville ** LO	20 20 29 37 28 32 28 29 36 38 37 32 23 26 23 29 39 29 39 29 31 38 27 27 27 37	(Sopht) FG-FGA 1-4 2-5 3-9 6-13 2-6 1-10 1-7 3-7 5-13 1-9 2-9 3-10 2-6 2-3 5-12 1-5 2-6 1-5 2-7 1-9 3-10 3-7 6-13 6-9	omore - 200 3FG-FGA 0-1 0-2 1-3 0-1 0-1 1-3 1-5 1-1 0-2 0-2 0-3 1-1 1-2 1-1 0-0 0-1 1-2 1-1 0-1 0-1 0-1 0-1 0-1 0-2 0-2 0-1 0-1 0-2 0-2 0-2 0-3 0-3 0-1 0-1 0-1 0-2 0-3 0-1 0-1 0-2 0-2 0-3 0-3 0-1 0-1 0-1 0-2 0-2 0-3 0-3 0-1 0-1 0-2 0-2 0-3 0-3 0-3 0-3 0-3 0-3 0-3 0-3 0-3 0-3	08-09) FT-FTA 2-2 1-2 5-6 6-0 0-0 0-2 1-1 3-5 2-2 4-4 8-8 0-0 0-0 0-0 1-0 0-0 0-0 0-0 0-0 0-0 0-0	REB 0-1-1 0-2-2 0-5-5 1-1-2 1-1-2 1-0-1 1-1-2 1-0-1 1-3-4 1-2-3 0-0-0 0-1-2-3 1-0-1 1-3-4 1-3-3 1-0-1 1-3-4 1-3-3 1-0-1 1-3-4 1-3-3 1-0-1 1-3-4	A 3 4 3 5 1 1 4 3 4 7 8 8 3 6 4 0 6 6 3 2 0 6	BLK 0 1 0 0 0 0 0 0 0 0 0 0 0 0 0	STL 1 2 1 1 1 0 0 1 1 1 0 0 0 0 0 0 0	PTS 4 5 12 17 7 2 3 3 8 10 2 7 7 9 9 9 11 3 4 12 2 5 5 4 7 13 8 8 15
Michigan " Cincinnati George Washingtor Yale ' Long Island ' Xavier ' Western Kentucky ' Furman ' ETSU ' Louisville ' Alabama A&M ' UCSB ' LUPUI' N.C. A&T ' Miami (Ohio) ' Tennessee ' Arkansas ' Alabama ' Alabama ' Alabama ' Chio ' South Carolina ' Vanderbilt ' Aubum ' Tennessee ' Arkansas ' Tennessee ' Arkansas ' Arkansas ' Alabama '	20 29 1° 26 37 28 29 36 38 37 32 23 26 23 29 39 29 39 29 31 38 27 37 38 37 37 38 37 37 38 37 37 38 37 37 38 38 38 37 37 38 38 38 38 38 38 38 38 38 38 38 38 38	(Sophe FG-FGA 1-4 2-5 3-9 6-13 2-6 1-10 1-7 5-13 1-9 2-9 3-10 2-6 2-6 2-6 2-3 5-12 1-5 2-6 1-5 2-6 1-5 2-6 1-5 2-6 1-5 1-5 2-6 1-5 1-5 1-5 1-5 1-5 1-5 1-5 1-5 1-5 1-5	0.1 0-1 0-2 0-3 1-1 0-1 0-1 0-1 0-1 0-1 0-1 0-1 0-1 0-1	08-09) FT-FTA 2-2 1-2 5-6 5-7 0-0 0-2 1-1 3-5 2-2 1-1 3-5 0-0 1-1 3-5 2-2 1-1 1-1 0-0 1-1 3-5 2-2 1-1 2-2 1-2 2-2 1-2 2-2 2-2 2-2 2-2	REB 0-1-1 0-2-2 0-5-5 0-	A 3 4 3 5 1 1 3 5 1 4 3 3 4 4 7 7 8 8 3 6 6 4 4 0 0 6 3 2 0 6 6 3 3	BLK 0 0 0 0 0 0 0 0 0 0 0 0 0	STL 1 2 1 1 1 1 2 2 2 2 2 0 0 1 1 0 0 0 0 0	PTS 4 5 12 17 2 17 2 3 3 8 10 2 7 9 9 13 4 12 9 11 2 5 4 7 13 8 15 10
Michigan ** Gincinnati George Washingtor Yale ** Long Island ** Xavier ** Western Kentucky * Furman * ETSU ** Louisville ** Alabama AAM ** UCSB ** IUPUI ** N.C. A&T ** Miami (Ohio) * Tennessee * Arkansas * Alabama * Mississippi State * LSU ** LSU ** Vanderbilt * Aubum ** Tennessee * Aubum ** Tennessee * LSU ** LESU *	20 20 20 21 28 32 28 36 38 37 32 23 26 23 39 29 39 29 31 38 27 27 27 37 38 31 36	(Soph) F6-F6A 14 2-5 3-9 6-13 3-9 6-13 3-7 5-13 1-9 3-10 2-6 2-6 2-3 3-9 3-10 3-10 6-9 4-9 4-9 1-5 1-5 1-5 1-5 1-5 1-5 1-5 1-5 1-5 1-5	0.10 0.1 0.1 0.2 0.2 0.1 1.1 0.2 0.2 0.1 1.2 0.1 0.1 0.2 0.1 1.2 0.1 0.1 0.1 0.1 0.1 0.1 0.1 0.1 0.1 0.1	08-09) FT-FTA 2-2 1-2 1-2 1-2 1-2 1-2 1-2 1-2 1-2 1-2	REB 0-1-1 0-2-2 1-0-1 1-3-4 1-2-3 0-0-1 1-3-4 1-2-3 1-0-1 1-3-4 1-2-3 1-0-1 1-3-4 1-2-3 1-0-1 1-3-4 1-2-3 1-0-1 1-3-4 1-2-3 1-0-1 1-3-4 1-2-3 1-0-1 1-3-4 1-2-3 1-0-1 1-3-4 1-2-3 1-	A 3 4 3 5 1 1 4 3 3 4 4 7 7 8 8 3 6 6 4 4 0 0 6 3 2 2 0 6 3 3 3	BLK 0 0 0 0 0 0 0 0 0 0 0 0 0	STL 1 2 1 1 1 1 1 2 2 2 2 2 2 2 0 0 1 1 0 0 0 0	PTS 4 5 12 17 2 3 3 8 10 2 2 7 9 9 9 13 4 11 2 9 111 2 5 5 4 7 7 13 8 8 15 10 7
Michigan * Cincinnati Cincinnati Ceorge Washingtor Yale * Long Island * Xavier * Western Kentucky * Furman * ETSU * Louisville * Alabama A&M * UCSB * IUPUI * N.C. A&T * Miami (Ohio) * Tennessee * Arkansas * Alabama * Alabama * Kississippi State * LSU * Florida * Oie Miss South Carolina * Vanderbilt * Auburn * Tennessee * LSU * Tennessee * LSU * Louisville * LSU * Louisville * Lisu * L	20 20 20 21 26 37 28 29 36 38 37 32 23 26 23 29 39 29 39 29 31 38 27 37 39 29 39 39 29 39 39 39 39 39 39 39 39 39 39 39 39 39	(Soph) FG-FGA 1-4 2-5 3-9 6-13 7-2-6 1-10 1-7 3-7 5-13 1-9 2-9 2-9 2-9 2-9 2-9 2-1 1-9 2-9 2-1 1-9 2-1 2-5 1-9 2-5 1-9 2-9 2-9 1-1-9 1-9 1-9 1-9 1-9 1-9 1-9 1-9 1-9	omore - 2003 3FG-FGA 0-1 0-2 0-2 0-3 0-1 1-3 0-1 1-3 1-5 1-5 1-1 0-2 0-2 0-3 1-1 1-1 1-2 0-1 0-1 1-2 0-1 0-1 1-2 0-2 0-2 1-2 1-1 1-2 0-2 0-2 1-2 1-2 1-2 1-2 1-2 1-2 1-2 1-2 1-2 1	08-09) FT-FTA 2-2 1-2 1-2 1-2 1-2 1-2 1-2 1-2 1-2 1-2	REB 0.1-1 0.2-2 0.5-5 0.3-3 1-1-2 0.5-5 1-1-2 1-0-1 1-1-2 1-0-1 1-1-3-4 1-0-1 0.1-1 1-3-4 0.0-0 0.1-1 1-3-4 0.1-1 1-3-4 0.1-1 0.3-3 0.0-0 1-2-3 1.0-1 1-3-4 0.1-1 0.1-1	A 3 4 3 5 4 1 3 5 5 1 4 4 3 3 4 4 7 7 8 8 3 6 6 4 0 0 6 6 3 3 2 2 0 0 6 3 3 2 2	BLK 0 0 0 0 0 0 0 0 0 0 0 0 0	STL 1 2 1 1 1 1 2 2 2 2 2 2 2 2 2 2 2 1 0 1 1 0 0 1 1 0 0 0 1 0 0 0 0 0 0 0 0 0 0 0 0 0	PTS 4 5 12 17 2 17 2 3 3 8 10 2 7 9 9 13 4 12 9 11 2 5 4 7 13 8 15 10
Michigan ** Gincinnati George Washingtor Yale ** Long Island ** Xavier ** Western Kentucky * Furman ** ETSU ** Louisville ** Alabama AAM ** UCSB ** LUPUI ** N.C. A&T ** Miami (Ohio) ** Tennessee ** Arkansas ** Alabama ** Missispi State ** LSU ** LSU ** Vanderbilt ** Auburn ** Tennessee ** Auburn ** Tennessee ** South Carolina ** Vanderbilt ** Auburn ** Tennessee ** South Carolina ** Georgia ** South Carolina ** South Carolina ** Georgia ** South Carolina ** South Car	20 20 20 21 28 32 28 36 38 37 32 23 39 29 39 29 31 31 32 23 39 29 39 39 29 31 31 36 38 38 37 37 38 38 38 38 38 38 38 38 38 38 38 38 38	(Soph) FG-FGA 1-4 2-5 3-9 1-7 3-7 1-7 3-7 1-9 2-9 3-10 2-6 2-3 3-10 2-6 2-3 3-10 2-6 2-3 3-10 3-5 1-5 2-6 4-6 3-3 3-10 6-9 4-9 4-9 4-9 3-10 3-10 3-10 3-10 3-10 3-10 3-10 3-10	more - 200 are -	08-09) FT-FTA 2-2 1-2 1-2 1-2 1-2 1-2 1-2 1-2 1-2 1-2	REB 0-1-1 0-2-2 0-5-5 0-3-3 1-1-2 1-1-2 1-0-1 1-	A 3 4 3 5 4 1 3 5 5 1 4 4 3 3 4 4 7 7 8 8 3 6 6 4 0 0 6 6 3 3 2 2 3 3	BLK 0 0 0 0 0 0 0 0 0 0 0 0 0	STL 1 2 1 1 1 1 1 2 2 1 1 2 2 2 2 2 0 0 1 1 0 0 0 0	PTS 4 5 12 17 2 3 3 3 8 10 2 7 9 9 9 9 113 4 112 2 5 4 4 7 7 11 1 1 1 1 1 1 1 1 1 1 1 1 1 1
Michigan ** Gincinnati George Washingtor Yale ** Long Island ** Xavier ** Western Kentucky * Furman ** ETSU ** Louisville ** Alabama AAM ** UCSB ** LUPUI ** N.C. A&T ** Miami (Ohio) ** Tennessee ** Arkansas ** Alabama ** Missispi State ** LSU ** LSU ** Vanderbilt ** Auburn ** Tennessee ** Auburn ** Tennessee ** South Carolina ** Vanderbilt ** Auburn ** Tennessee ** South Carolina ** Georgia ** South Carolina ** South Carolina ** Georgia ** South Carolina ** South Car	20 20 20 21 28 32 28 36 38 37 32 23 39 29 39 29 31 31 32 23 39 29 39 39 29 31 31 36 38 38 37 37 38 38 38 38 38 38 38 38 38 38 38 38 38	(Soph) FG-FGA 1-4 2-5 3-9 6-13 2-6 1-10 3-7 5-13 3-7 5-13 3-10 3-3 5-12 3-6 4-6 3-10 0-3 3-10 0-3 1-8	more - 20/3/G-FGA 0-1 0-2 1-3 0-2 1-3 0-1 0-1 1-3 1-5 1-1 1-2 0-2 0-3 3-1-1 1-2 1-1 0-1 1-2 2-2 0-0 1-1 1-2 2-2 0-0 1-1 1-1 0-2 0-2 0-3 1-1 0-1 0-1 0-1 0-1 0-1 0-1 0-1 0-1 0-1	08-09) FT-FTA 2-2 1-2 1-2 1-2 1-2 1-2 1-2 1-2 1-2 1-1 0-0 0-1 1-1 0-0 0-1 1-1 0-0 0-1 1-1 0-0 0-1 1-1 0-0 0-1 1-1 1	REB 0-1-1 0-2-2 0-5-5 0-3-3 1-1-2 0-5-5 1-1-2 1-0-1 1-1-1 1-0-1 1-1-1 1-3-4 0-1-1 1-3-4 0-2-2 1-3-4 0-1-2 1-3-4 1-0-1 1-3-4 1-0-1 1-3-4 1-0-1 1-3-4 1-0-1 1-3-4 1-0-1 1-3-4 1-0-1 1-3-4 1-0-1 1-3-4 1-0-1 1-3-4 1-0-1 1-3-4 1-0-1 1-3-4 1-0-1 1-3-4 1-0-1 1-3-4 1-0-1 1-3-4 1-	A 3 4 3 5 1 1 4 3 5 1 1 4 3 3 4 4 7 7 8 8 3 6 6 4 0 6 6 3 2 2 0 6 6 3 3 3 2 2 3 3 3 3	BLK 0 0 0 0 0 0 0 0 0 0 0 0 0	STL 1 2 1 1 1 1 1 2 2 1 1 2 2 2 2 2 0 0 1 1 0 0 0 0	PTS 4 5 12 17 2 3 3 8 8 10 2 7 7 9 9 13 4 12 9 11 2 2 5 5 4 7 7 13 8 8 15 10 7 7 11 1 2 2
Michigan " Gincinnati George Washingtor Yale " Long Island " Xavier " Western Kentucky " Furman " ETSU " Louisville " Alabama A&M " UCSB " LIUPUI " N.C. A&T " Miami (Ohio) " Tennessee " Arkansas " Alabama " Mississippi State " LSU " Vanderbilt " Aubum " Tennessee " South Carolina " Georgia " South Carolina" Georgia " South Carolina" Georgia " South Carolina"	20 29 37 28 32 28 32 29 36 37 32 23 23 26 23 39 29 31 32 23 39 29 36 37 32 23 36 37 32 36 37 37 38 37 38 39 30 30 30 30 30 30 30 30 30 30	(Soph) F6-FGA 1-4 2-5 3-9 6-13 2-6 1-10 1-7 3-7 1-7 3-7 1-9 2-9 3-10 2-6 2-3 3-10 2-6 2-3 3-10 3-5-12 1-5 2-6 4-6 3-3 3-10 6-9 1-5 1-5 1-5 1-5 1-5 1-5 1-5 1-5 1-5 1-5	more - 20 more -	08-09) FT-FTA 2-2 1-2 1	REB 0-1-1 0-2-2 0-5-5 0-3-3 1-1-2 1-1-2 1-0-1 1-1-2 1-0-1 1-1-2 1-0-1 1-1-3 1-0-1 1-3-4 1-2-3 1-0-1 1-3-4 1-	A 3 4 3 5 1 1 4 3 3 4 4 7 7 8 3 6 6 4 4 0 0 6 6 3 2 2 0 6 6 3 3 3 6 6	BLK 0 1 0 0 0 0 0 0 0 0 0 0 0 0 0 0 0 0 0	STL 1 2 1 1 1 1 2 2 2 2 2 2 0 0 1 1 0 0 0 0	PTS 4 5 12 17 12 13 3 3 8 10 2 7 7 9 9 9 113 4 12 9 11 1 2 5 5 4 7 7 13 8 15 10 7 11 1 1 2 2 17
Michigan ** Gincinnati George Washingtor Yale ** Long Island ** Xavier ** Western Kentucky * Furman ** ETSU ** Louisville ** Alabama AAM ** UCSB ** LUPUI ** N.C. A&T ** Miami (Ohio) ** Tennessee ** Arkansas ** Alabama ** Missispi State ** LSU ** LSU ** Vanderbilt ** Auburn ** Tennessee ** Auburn ** Tennessee ** South Carolina ** Vanderbilt ** Auburn ** Tennessee ** South Carolina ** Georgia ** South Carolina ** South Carolina ** Georgia ** South Carolina ** South Car	20 29 37 28 32 28 32 29 36 37 32 23 23 26 23 39 29 31 32 23 39 29 36 37 32 23 36 37 32 36 37 37 38 37 38 39 30 30 30 30 30 30 30 30 30 30	(Soph) FG-FGA 1-4 2-5 3-9 6-13 2-6 1-10 3-7 5-13 3-7 5-13 3-10 3-3 5-12 3-6 4-6 3-10 0-3 3-10 0-3 1-8	more - 20/3/G-FGA 0-1 0-2 1-3 0-2 1-3 0-1 0-1 1-3 1-5 1-1 1-2 0-2 0-3 3-1-1 1-2 1-1 0-1 1-2 2-2 0-0 1-1 1-2 2-2 0-0 1-1 1-1 0-2 0-2 0-3 1-1 0-1 0-1 0-1 0-1 0-1 0-1 0-1 0-1 0-1	08-09) FT-FTA 2-2 1-2 1-2 1-2 1-2 1-2 1-2 1-2 1-2 1-2	REB 0-1-1 0-2-2 0-5-5 0-3-3 1-1-2 0-5-5 1-1-2 1-0-1 1-1-1 1-0-1 1-1-1 1-3-4 0-1-1 1-3-4 0-2-2 1-3-4 0-1-2 1-3-4 1-0-1 1-3-4 1-0-1 1-3-4 1-0-1 1-3-4 1-0-1 1-3-4 1-0-1 1-3-4 1-0-1 1-3-4 1-0-1 1-3-4 1-0-1 1-3-4 1-0-1 1-3-4 1-0-1 1-3-4 1-0-1 1-3-4 1-0-1 1-3-4 1-0-1 1-3-4 1-	A 3 4 3 5 1 1 4 3 3 4 4 7 7 8 3 6 6 4 4 0 6 6 3 2 2 0 6 6 3 3 3 6 6 2 2 0 6 6 3 6 6 2	BLK 0 0 0 0 0 0 0 0 0 0 0 0 0	STL 1 2 1 1 1 1 1 2 2 1 1 2 2 2 2 2 0 0 1 1 0 0 0 0	PTS 4 5 12 17 2 3 3 8 8 10 2 7 7 9 9 13 4 12 9 11 2 2 5 5 4 7 7 13 8 8 15 10 7 7 11 1 2 2

CAREER HIGHS

Started game

Points:	17, twice, last vs. Chattanooga 3-19-09
FGM:	6, three times, last vs. Chattanooga 3-19-09
FGA:	15 vs. Chattanooga 3-19-09
FTM:	8 vs. N.C. A&T 1-1-09
FTA:	10 vs. South Carolina 1-24-08
3FGM:	2, four times, last vs. Georgia 2-26-09
3FGA:	7 vs. Georgia 2-26-09
O-Rebounds:	1, 20 times, last vs. Georgia 2-26-09
D-Rebounds:	8 vs. Auburn 1-20-08
Total Rebounds:	9 vs. Auburn 1-20-08
Assists:	8 vs. Tennessee 1-8-09
Blocks:	2, four times, last vs. Arkansas 1-11-09
Steals:	4 vs. South Carolina 1-24-08
Minutes:	42 vs. Chattanooga 3-19-09
I .	

and a third-team all-state selection in Class 4A by the Florida Sports Writers Association her sophomore season ... Voted football homecoming queen and Most Athletic as a senior ... Member of the National Honor Society ... Chose Kentucky over Miami, Vanderbilt and Clemson.



LYDIA WATKINS

6-1 • SR. • GUARD/FORWARD • HOPKINSVILLE, KY./CHRISTIAN CO. HS

General

Has played in 70 career games with two career starts ... Returns for her senior season after missing most of last year due to personal reasons ... An athletic guard/forward who had an impressive sophomore season, setting career highs in almost every statistical category ... Has tremendous athleticism and jumping ability ... Diagnosed with spondylolisthesis, a stress fracture of her vertebrae, as a junior at Christian County High School ... Forced to miss her senior season of basketball after enduring two back surgeries in less than six months ... Now plays with eight screws in three vertebrae in her back ... Plays courageously as she has taken 10 charges in her career ... Majoring in

2008-09 (Junior)

Played in 10 games with two starts ... Missed 22 total games, 20 due to personal reasons and two due to injury (stress reaction in shin) ... Earned first collegiate start against Cincinnati (11/17/08) ... Recorded a near double-double against Yale (11/28/08) with a season-high 16 points (7-of-8 shooting) and nine rebounds ... Came off the bench to lead the Cats with 15 points on 6-of-6 shooting against Louisville (12/14/08) ... Also netted a career-high-tying two three-pointers and tied her career-high in steals with two ... Prior to missing remainder of the season, she led the team in field goal percentage, hitting 51.2 percent from the floor (21-of-41) ... Pulled down at least four rebounds in seven of 10 games played.

CAT SCRATCHES

What has impressed you the most about Coach Mitchell and his coaching staff? "Their desire to

Your favorite memory of a UK fan? "This man that dances in the stands during games."

Who on the team do you think will have a breakout season and surprise people? "Crystal Riley."

With the game on the line, who on the team do you want taking the last shot and why? "Amani Franklin, I believe she has a good jumper."

You're stranded on the road and your car is broken down. Which teammate do you call to come get you? "Keyla Snowden."

If you could Twitter something right now to UK fans about the UK Hoops team, what would you say? "Be ready for UK Women's basketball season. It's going down."



What is your worst fear? Spiders."

2007-08 (Sophomore)

Saw action in 27 of 33 games ... Averaged 4.4 points and 3.8 rebounds in 12.7 minutes per game ... Scored in double-figures four times and had two games with double-digit rebounds ... Third on the team in rebounding (3.8), free-throw percentage (.719) and field goal percentage (.409) ... Led the team in three-point field goal percentage, hitting 7-of-17 (.412) ... Sat out five contests due to a knee injury sustained in Rainbow Wahine Classic vs. Minnesota ... Returned to action vs. instate rival Louisville (12/20/07), charting eight points and four rebounds off the bench ... Had a career day at South Alabama (12/30/07), scoring a career-high 17 points and tying the school record for free-throw percentage in a game (min. 10 attempts) by hitting 13-of-13 from the charity stripe ... Hit 19 consecutive free throws (through three games) which ties for eighth on the most consecutive free throws made list ... Came off the bench against Florida (1/10/08) in the SEC opener to notch five points and three rebounds in just 11 minutes ... Grabbed a season- and teamhigh 10 rebounds against No. 9 LSU in Lexington in just 16 minutes ... Tallied three points and four rebounds in just eight minutes vs. Georgia in the SEC Tournament ... Notched her first career double-double with a career-high 16 points and 16 rebounds vs. MTSU in the second round of the WNIT.

2006-07 (Freshman)

Saw action in 33 of the team's 34 games ... Averaged 2.9 rpg in just 9.8 minutes per game ... Despite playing with eight screws in her back, she was anything but tentative on the defensive end as she finished second on the team with eight charges drawn ... Also added 3.0 ppg ... Tied her career high with eight points against South Carolina (1/28/07) ... Converted on a key three-point play to help UK defeat Auburn on the road (1/21/07) ... Scored seven points - all in the first half - at Alabama (1/11/07) ... Was a career-best 6-of-6 from the freethrow line against Memphis (12/30/06) in the Wells Fargo New Year's Classic ... Had a team-leading 10 rebounds against Mississippi Valley State (12/19/06) ... Led the Wildcats on the boards for the first time in her career in an important road win against perennial-power Old Dominion (11/18/06).

High School

Missed senior season due to a back injury ... Played two seasons at Christian County High School after transferring from Port St. Joe, Fla., before her sophomore season ... Averaged 14.0 points and 10.0 points per game as a junior under Coach Don Dillard ... Named the Florida Freshman of the Year after averaging 18.1 points per game in her rookie campaign ... Also competed in track and field, running the anchor in the 2006 KHSAA State Championship 4x100 and 4x200 meter relays ... Chose Kentucky over Western Kentucky and several other schools.



Date and Place of Birth: Dec. 5, 1987/Panama City, Fla.

Sibling(s): Crystal (25), John (24), Josh (23), Shannon (20)

High School and Coach: Christian County HS/Don Dillard

Parent(s): Harley and Mary Watkins

Contemplated Profession: Probation officer

Son: Jaylen Major: Sociology

Shooting Hand: Right

	CAREER STATS															
Year	GP-GS	MIN	FG-FGA	PCT	3FG-FGA	PCT	FT-FTA	PCT	OFF-DEF	TOT/AVG	PF-FO	Α	TO	BLK	ST	PTS/AVG
06/07	33-0	325/9.8	34-76	.447	3-9	.333	28-44	.636	30-66	96/2.9	38-0	13	27	3	16	99/3.0
07/08	27-0	342/12.7	36-88	.409	7-17	.412	41-57	.719	32-71	103/3.8	49-0	15	33	2	16	120/4.4
08/09	10-2	165/16.5	21-41	.512	3-11	.273	9-13	.692	12-35	47/4.7	17-0	3	19	3	12	54/5.4
Totals	70-2	832/11.9	91-205	.444	13-37	.351	78-114	.684	74-172	246/3.5	104-0	31	79	8	44	273/3.9

GAME-BY-GAME STATS

		(Fresi	hman - 200	6-07)					
Opp.	MIN	FG-FGA	3FG-FGA	FT-FTA	REB	Α	Blk	Stl	Pts
Washington State	12	3-5	0-1	2-4	1	3	0	2	8
Indiana	14	1-6	0-0	1-2	4	0	0	1	3
at Old Dominion	27	2-4	0-1	2-3	11	0	0	2	6
vs. Delaware	16	0-3	0-1	0-0	1	1	0	0	0
vs. SIU	9	2-5	0-1	0-0	2	1	0	1	4
Detroit	11	2-6	0-1	0-0	6	0	0	1	4
at #19 Louisville	4	0-1	0-0	0-0	0	0	0	0	0
Arkansas-Pine Bluff	8	1-1	0-0	2-2	2	1	0	0	4
Miss. Valley State	12	0-1	0-0	4-6	10	1	0	1	4
Southern	9	1-2	0-0	1-2	5	0	0	0	3
vs. Kent State	12	2-3	0-0	1-2	6	0	0	0	5
vs. Memphis	9	0-1	0-0	6-6	4	1	0	1	6
Texas-Pan American	6	0-2	0-0	0-0	6	1	0	0	0
South Carolina	2	0-1	0-0	0-0	0	0	0	1	0
at #7/8 Ohio State	8	0-2	0-0	1-2	3	0	0	0	1
at Alabama	12	3-4	0-0	1-1	3	0	0	1	7
Ole Miss	9	2-2	1-1	0-0	3	1	0	0	5
at #8 LSU	19	3-4	0-0	0-1	3	0	1	1	6
at Auburn	9	2-3	0-0	1-1	1	0	0	2	5
Mississippi State	16	2-3	0-0	1-2	3	1	1	0	5
at South Carolina	15	3-7	2-2	0-1	5	0	1	1	8
#15 Vanderbilt	5	0-0	0-0	3-4	1	0	0	0	3
Florida	7	0-2	0-0	0-0	0	0	0	0	0
at Ole Miss	6	0-0	0-0	0-0	0	1	0	0	0
at #3 Tennessee	14	2-3	0-0	0-1	3	0	0	0	4
#11/12 Georgia	2	0-0	0-0	0-0	0	0	0	0	0
Arkansas	5	0-0	0-0	0-0	1	1	0	0	0
at Florida	12	1-2	0-1	0-0	6	0	0	0	2
va. Arkansas	1	0-0	0-0	0-0	0	0	0	0	0
vs. #10/12 Georgia	2	0-0	0-0	0-0	1	0	0	0	0
at Oakland	11	0-0	0-0	0-2	1	0	0	0	0
at Ball State	5	1-1	0-0	0-0	1	0	0	0	2
at Wisconsin	16	1-2	0-0	2-2	3	0	0	1	4
Totals	325	34-76	3-9	28-44	96	13	3	16	99

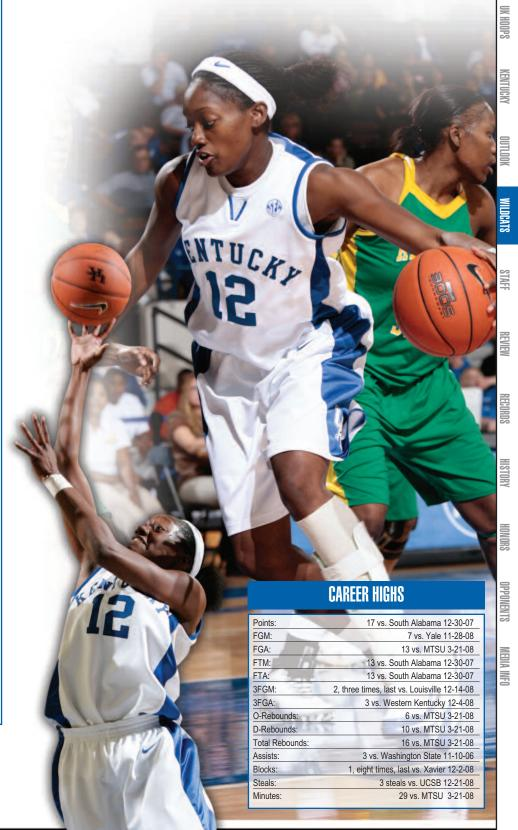
(Sophomore - 2007-08)												
Орр.	MIN	FG-FGA	3FG-FGA		REB	Α	Blk	Stl	Pts			
USC-Upstate	8	1-2	0-1	1-2	0-2-2	0	0	1	3			
at George Washington	DNP											
Florida Atlantic	8	0-4	0-1	0-0	3-0-3	0	0	2	0			
vs. Minnesota	5	2-2	0-0	0-0	0-1-1	0	0	0	4			
vs. Texas	-	- (E	NP - INJUR	RY) -	-	-	-	-	-			
vs. Lipscomb	-	- (0	NP - INJUF	RY) -	-	-	-	-	-			
Western Kentucky	-	- ([NP - INJUF	RY) -	-	-	-	-	-			
William and Mary	-		NP - INJUF		-	-	-	-	-			
at Michigan	-		NP - INJUF		-	-	-	-	-			
Louisville	21	2-4	0-0	4-4	3-1-4	0	0	0	8			
Old Dominion	13	1-3	0-1	0-0	1-2-3	1	0	2	2			
at South Alabama	12	2-4	0-0	13-13	4-3-7	0	0	0	17			
Xavier	15	0-2	0-1	2-2	0-4-4	0	0	1	2			
Wofford	21	3-9	1-2	3-6	2-4-6	1	0	0	10			
Florida	11	2-3	1-1	0-0	1-2-3	0	0	1	5			
at Mississippi State	16	2-3	0-0	3-4	1-4-5	0	0	0	7			
Tennessee	12	1-2	0-0	0-0	1-0-1	2	1	1	2			
Auburn	7	0-1	0-0	0-1	1-4-5	0	0	0	0			
at South Carolina	12	2-4	2-2	1-3	0-0-0	0	0	1	7			
LSU	16	0-3	0-1	1-2	2-8-10	0	0	0	1			
at Georgia	7	1-2	1-2	0-0	0-2-2	0	0	1	3			
at Tennessee	11	0-0	0-0	0-0	0-2-2	2	0	2	0			
Ole Miss	6	0-2	0-0	0-0	0-2-2	0	0	1	0			
at Vanderbilt	15	1-4	0-1	2-2	2-2-4	1	0	0	4			
Alabama	15	3-3	0-0	0-0	1-2-3	2	0	1	6			
at LSU	7	0-0	0-0	0-0	0-4-4	1	0	1	0			
at Arkansas	22	4-5	0-0	2-2	2-3-5	2	0	0	10			
South Carolina	12	0-4	0-1	2-2	0-3-3	0	0	1	2			
Georgia	8	1-1	0-0	1-2	1-3-4	0	1	0	3			
LSU	21	2-5	1-2	0-2	1-2-3	2	0	0	5			
MTSU	29	5-13	0-0	6-10	6-10-16	1	0	0	16			
James Madison	8	0-1	0-0	0-0	0-0-0	0	0	0	0			
Marquette	4	1-2	1-1	0-0	0-1-1	0	0	0	3			
Totals	342	36-88	7-17	41-57	103	15	2	16	120			

(Junior - 2008-09)												
Орр.	MIN	FG-FGA	3FG-FGA	FT-FTA	REB	Α	Blk	Stl	Pts			
Michigan	18	3-6	0-0	1-2	2-4-6	0	0	1	7			
Cincinnati *	18	0-5	0-1	0-0	1-3-4	1	0	0	0			
George Washington	6	0-1	0-1	0-0	0-0-0	0	0	1	0			
Yale	23	7-8	0-1	2-4	3-6-9	2	1	1	16			
Long Island	16	2-4	0-0	0-0	4-3-7	0	1	1	4			
Xavier	20	1-3	1-2	4-4	0-7-7	0	1	2	7			
Western Kentucky *	20	1-5	0-3	1-1	0-4-4	0	0	0	3			
Furman	-	- (D	NP - INJUR	Y) -	-	-	-	-	-			
ETSU	-	- (D	NP - INJUR	Y) -	-	-	-	-	-			
Louisville	20	6-6	2-2	1-2	2-4-6	0	0	2	15			
Alabama A&M	5	0-0	0-0	0-0	0-2-2	0	0	1	0			
UCSB	19	1-3	0-1	0-0	0-2-2	0	0	3	2			
Misse	d the re	mainder of	the season	due to pe	rsonal re	asor	IS					
Totals	165	21-41	3-11	9-13	12-35-47	7 3	3	12	54			

Started game

The Cats' Cause

UK Athletics Canned Food Drive ... Played Bingo at Kentucky Children's Hospital ... Guest speaker at Athens-Chilesburg Elementary ... Volunteered at YMCA's Fall Festival ... Guest speaker at Consolidated Baptist Church ... Volunteered at Carnegie Center.



ANNA COLE

6-7 • FR. • CENTER • MONDOVI, WIS./MONDOVI HS

General

Looks to be a dominant force in the middle ... Great hands and finishes well around the basket ... First player from the state of Wisconsin ... Tallest player in UK Hoops history ... Committed to Kentucky early and did not seriously consider any other schools ... Plans to major in journalism.

High School

Averaged 15.4 points, 8.6 rebounds and 1.9 blocks per game as a senior ... Named to the Division 3 Wisconsin Basketball Coaches Association All-State Team as a junior and senior ... Elected team captain by her peers during her senior season ... Team's leading scorer and rebounder as a sophomore, junior and senior ... Three-time All-Conference selection ... Three-time All-Northwestern choice ... Averaged 12.0 points, 8.0 rebounds and 4.0 blocks as a junior ... Fouryear starter for Coach Shauna Brian ... Helped lead the Buffalos to the regional finals as a junior after finishing with a remarkable 21-2 overall record and an undefeated 18-0 mark in the Dunn St. Croix conference ... Played AAU basketball for Team Wisconsin, one of the best in the country ... Her AAU team, Team Wisconsin, won the 2005 Junior Olympics and the 2004 National Championship title ... Also excelled as a middle blocker on her high school's volleyball team ... Led the team in blocks and kills as a senior ... Was named second-team All-Conference as a junior and honorable-mention All-Conference during her sophomore season ... Excellent student who consistently garnered high academic marks ...

CAT SCRATCHES

What is your nickname? "Big Red."

What is one thing Coach Mitchell says all the time? "Honesty, hard work, and discipline."

What has given you the most joy in the last year? "Thinking about starting a new chapter in life -

Favorite sound? "The final buzzer after a big win." If you had a Derby horse, what would you name it? "Shake and Bake."

Favorite all-time movie? "Dude, Where's My Car?" Favorite actor/actress? "Ashton Kutcher."









Date and Place of Birth: May 19, 1991/Middleton, Wis.

Parent(s): Brett and Cathy Cole

Major: Journalism

Shooting Hand: Right

Sibling(s): Jane (17) and Connor (3)

Contemplated Profession: Corporate lawyer High School and Coach: Mondovi HS/Shauna Brian 5-10 • SO.-TR • GUARD • GEORGETOWN, KY./SCOTT CO. HS/UNC

General

Sat out the 2008-09 season due to NCAA transfer rules ... Transferred after one season at North Carolina ... Will have three years of eligibility remaining ... Sharp-shooter with impressive accuracy from the three-point line ... Majoring in

2007-08 (Freshman at UNC)

Played in 30 of 36 games as a freshman at North Carolina ... Averaged 15.3 minutes and 5.2 points per game ... Shot 44.1 percent from the field, including a team-high 39.1 percent from three-point range ... Also hit a team-best 81.6 percent from the free-throw line ... Helped lead the Tar Heels to their fourth-straight Atlantic Coast Conference title.

High School

Named the 2007 Miss Kentucky Basketball after averaging 25.6 points, 6.3 rebounds, 4.8 assists and 4.2 steals as senior at Scott County High School ... Also hit 88.9 percent of her free throws. ... Named the 2007 Gatorade Kentucky Player of the Year ... Named to the Kentucky All-Star team ... Kentucky Coaches' Association Player of the Year ... AP State Player of the Year ... Kentucky Farm Bureau Female Athlete of the Year ... Led Scott County to the 2004 Beach Ball Classic title, winning MVP honors in the process ...

CAT SCRATCHES

What is your nickname? "Bee."

You'd be surprised to know that? "I love random facts." What has impressed you the most about Coach Mitchell and his coaching staff? "They are motivated to be the best."

Person that has most influenced you in life, why? "Parents, they are amazing and do it all."

If you could win a gold medal in the Olympics in any sport besides basketball, what would it be?

Who on the team do you think will have a breakout season and surprise people? "Crystal Riley."

Favorite saying or quote: "You miss 100% of the shots you don't take."

Best dancer on the team is: "Big Red."

Favorite sound? "Crickets."



Date and Place of Birth: July 30, 1989/Martin, Ky. Parent(s): Amy and Todd Gray

Siblings: Rachael (24), Steven (18)

Major: Kinesiology

Contemplated Profession: Collegiate coach High School and Coach: Scott Co. HS/Steve Helton

Shooting Hand: Right



CAKEER STALS																
Year	GP-GS	MIN	FG-FGA	PCT	3FG-FGA	PCT	FT-FTA	PCT	OFF-DEF	TOT/AVG	PF-FO	Α	TO	BLK	ST	PTS/AVG
07/08*	30-0	458	49-111	.441	27-69	.391	31-38	.816	12-33	45/1.5	17-0	44	38	4	29	156/5.2
Totals	30-0	458	49-111	.441	27-69	.391	31-38	.816	12-33	45/1.5	17-0	44	38	4	29	156/5.2
* at North Carolina																

10 10 KENTU EN'S BASKETBALL

Parent(s): Vynell and Elaine Henderson

Sibling(s): Tierra Henderson (22) Major: Human nutrition

Contemplated Profession: Head chef in a famous NY

High School and coach: John Muir HS/Gary Johnson

Shooting Hand: Right

General

A very athletic forward who can run the floor extremely well ... Known for her rebounding skills and being able to score in transition ... Will vie for playing time at the four spot ... First player from the state of California ... Also comes from a family of athletes as her father, Vynell, played football at Tennessee State University and older sister, Tierra, played basketball at UCLA from 2005-09 ... Chose Kentucky over Providence, Arizona, UCSB and Houston ... Plans to major in human nutrition.

High School

Rated the 67th power forward in the Class of 2009 by Hoopgurlz.com ... Four-year starter under Coach Gary Johnson ... Averaged a team-high 13.6 points and the team's second-highest rebounding mark with 8.9 rebounds per game as a senior ... Shot a team-high 44.0 percent from the floor ... Named first-team All-California Interscholastic Federation (CIF) selection and first-team member of the Pacific League during her junior season after averaging 15.0 points, 9.0 rebounds and 2.0 blocks per game ... Helped lead the Mustangs to a 28-3 overall and unblemished 14-0 record in the Pacific League during her junior year ... Excellent athlete as she also was a member of her high school's volleyball, softball and track and field teams.

Mitchell Says...

"Brittany is the kind of player who can be very valuable for us because of the energy she brings to the court. She finds a way to get things done whether it's getting a tough rebound, running the floor, playing a fast tempo, or finishing around the basket. She has a real knack for doing the little things that every team needs. She's worked really hard since she's been on campus and we have high hopes for her."



CAT SCRATCHES

What is your nickname? "B-Hen."

The coolest thing about UK is? "My great teammates." What has impressed you the most about Coach

Mitchell and his coaching staff? "They are passionate about basketball and the players."

If you had a Derby horse, what would you name it? "Emily Rose."

Song currently playing on your cell phone ring? "India Arie - 'Get it Together.' "

What is your most memorable moment as basketball player so far? "Signing my letter of intent at UK."

The most famous person you've ever met is? "Lenox

What artist gets the most play on your iPod right now? "Lauren Hill."



2009-2

VOMEN'S BASKETBALL

A'DIA MATHIES

5-9 • FR. • GUARD • LOUISVILLE, KY./IROQUOIS HS

General

Extremely athletic guard ... Offensive juggernaut ... Possesses quickness with the ability to put the ball on the floor and get past defenders ... UK's first high school All-American since 2004 (Sarah Elliott) ... Comes from a family of athletes as sister Asia is a freshman on the women's basketball team at Volunteer State in Gallatin, Tenn., while brother Johnny played at Creighton in Omaha, Neb., from 2003-06 ... Chose Kentucky over Florida and Louisville ... Plans to major in marketing.

High School

Rated the 13th-best shooting guard in the nation and the 65th player overall in the Class of 2009 by Hoopgurlz.com ... Full Court Press High School All-American ... 2009 Kentucky Miss Basketball ... 2009 Kentucky Farm Bureau Female High School Athlete of the Year ... Elected Most Valuable Player of the Houchens Industries Girls' Sweet Sixteen championship ... Gatorade Kentucky Girls' Basketball Player of the Year ... Named Louisville Courier-Journal's Sixth Region Player of the Year ... Averaged 17.1 points, 11.4 rebounds, 3.9 steals, 3.8 assists and 1.9 blocks per game as a senior ... Led Iroquois High School to an impressive 33-1 overall record and the Lady Raiders' first state tournament title in 2008-09 ... Coached by Al Northington ... Varsity player since the sixth grade ... Tallied 3,113 career points and 2,583 rebounds while starting at guard seven consecutive seasons ... Iroquois' all-time leading scorer ... Averaged 17.3 points

CAT SCRATCHES

What is your nickname? "Silent."

What has impressed you the most about Coach Mitchell and his coaching staff? "Their sense of humor and willingness to succeed."

If you had a Derby horse, what would you name it? "Silent Assassin."

Favorite food? "Chicken and broccoli fettucini alfredo." What is your most memorable moment as a basketball player so far? "Winning the state tournament."

If you could play one-on-one against a men's basketball player at UK, who would you choose and why? "John Wall, because that's my buddy and I think I can take him."



and 11.0 rebounds a game as a junior ... Named to the All-State Tournament Team after averaging 19.2 points, 8.8 boards, 3.5 steals in the 2007 Houchens/KHSAA Girl's Sweet 16 during her sophomore season.

Mitchell Says...

"A'dia is one of the most talented players I've ever recruited. I've watched her since she was in the eighth grade and I've seen her game develop over the years to an unbelievable level. She is very polished in all phases of the game. She can score in every situation, she can make three-pointers, she has a great mid-range game, she can get to the basket, she can draw fouls and get to the free-throw line, and she is an unbelievable passer. She also is athletic enough to get big rebounds, she handles the ball well in transition, and she makes great defensive plays. There is a reason why she was a high school All-American and we expect her to do really well this year."



High School and Coach: Iroquois HS/Al Northington Shooting Hand: Right

Date and Place of Birth: March 18, 1991/Louisville, Ky.

Sibling(s): Johnny Mathies Jr. (25), Asia Mathies (19)

Parent(s): Angela and Johnny Mathies

Major: Marketing

BASKETBALL

CRYSTAL RILEY

5-5 • SO.-TR • POINT GUARD • MEMPHIS, TENN./HILLCREST HS/LSU

General

Sat out the 2008-09 season due to NCAA transfer rules ... Transferred after one semester at LSU ... Will have three years of eligibility remaining and will be eligible for game action after the fall semester of 2009 ... Play-making, athletic point guard ... Explosive in transition and has the ability to get to the rim and finish ... Majoring in physical therapy.

2008-09 (Freshman at LSU)

Played in five games ... Elected to transfer between semesters following the New Year ... Averaged 1.8 points and 1.4 rebounds in those five games ... Saw limited action against #16/14 Notre Dame on Nov. 16 ... Scored her first career points in win over Tulane on Nov. 24 ... Scored four points with one rebound in 12 minutes of playing time against Texas Southern on Dec. 1 ... Saw 17 minutes of action at Centenary on Dec. 20 and pulled down a game-high six rebounds with three points and four assists ... Enrolled at UK in January of 2009.

High School

Rated the 11th-best point guard in the nation and the 59th

CAT SCRATCHES

What has impressed you the most about Coach Mitchell and his coaching staff? "They are passionate about what they do."

Craziest thing you did this summer? "Seeing LeBron James at UK."

Funniest player on the team and why? "Keyla, because she doesn't even try, its just her personality that makes me laugh."


If you could play one-on-one against a men's basketball player at UK, who would you choose and why? "Eric Bledsoe, because he is a good point guard and I love to compete."

What artist gets the most play on your iPod right now? "Keri Hilson and Beyonce."

The coolest thing about UK is? "The



player overall in the Class of 2008 by Hoopgurlz.com ... A three-year all-district, all-city and all-metro selection at Hillcrest High School in Memphis, Tenn. ... 2008 Class 2A Miss Tennessee Basketball finalist ... Received a standing ovation in her final home district game as a senior ... Coached by Reginald Jones ... Averaged 21 points per game as a senior and averaged 15 points and five assists as a junior ... Helped lead Hillcrest to Class 4A state championship as a sophomore ... Earned all-district, all-regional and all-state honors ...Played on the Tennessee Silver Flight, an AAU team ... Member of the National Honor Society.



Date and Place of Birth: April 18, 1990/Memphis, Tenn.

Sibling(s): Cordero Riley (22), Etoria Riley (20), Corissa

High School and Coach: Hillcrest HS/Reginald Jones

Parent(s): Crystal Watson

Shooting Hand: Right

Watson (16) Major: Physical therapy

CAREER STATS																
Year	GP-GS	MIN	FG-FGA	PCT	3FG-FGA	PCT	FT-FTA	PCT	OFF-DEF	TOT/AVG	PF-FO	Α	TO	BLK	ST	PTS/AVG
08/09*	5-0	44	4-7	.571	1-1	1.000	0-1	.000	3-4	7/1.4	2-0	4	2	0	2	9/1.8
Totals	5-0	44	4-7	.571	1-1	1.000	0-1	.000	3-4	7/1.4	2-0	4	2	0	2	9/1.8
* at LSI	J															

5-7 ◆ SO.-TR ◆ GUARD ◆ LEXINGTON, KY./ LEXINGTON CATHOLIC HS/AKRON

General

Sat out the 2008-09 season due to NCAA transfer rules ... Transferred after one season at Akron ... Will have three years of eligibility remaining ... Recovering nicely from a torn ACL to her left knee during practice on Dec., 10, 2008 ... Extremely accurate shooter who ranked sixth in the nation as a freshman at Akron in three-pointers made per game (2.9) ... Majoring in broadcast journalism.

2007-08 (Freshman at Akron)

Started in 29 of 31 games in her rookie season ... Broke the school record for most three-pointers recorded in a single season with 91 ... That mark also was the second-most three-pointers in a single season in Mid-American Conference history ... Ranked sixth in the nation with an average of 2.9 triples per game, hitting at least one three in all but one game last year ... Named to the MAC All-Freshman team ... Ranked seventh in the league and second on the team in scoring (14.2 ppg) ... Also ranked second in the league in free throw shooting (.880) and 17th in minutes played (31.3).

High School

Helped lead the Knights to an impressive 130-14 overall record during her four-year career with three state championship game appearances and two state titles as a sophomore and junior ... Totaled 1,908 career points while setting a pair of state records for free-throw shooting percentage ... Set

CAT SCRATCHES

Were you named after anyone? "My mom's college roommate."

If you could trade places with Coach Mitchell for one day, what would you do? "Host the Coach's Kitchen!"

If you had a Derby horse, what would you name it?

"Key To My Heart."

If you could play one-on-one against a men's basketball player at UK, who would you choose and why? "John Wall, because we played a shooting game and he beat me by pure luck. I want a rematch."

gaine and the beat the

Favorite saying or quote: "Never quit, because what doesn't kill you only makes you stronger."

Most famous person in your cell phone? "Jodie Meeks."

Date and Place of Birth: April 12, 1989/Frankfurt, Germany

Parent(s): Rory and Sharadon Snowden

Sibling(s): Rory Jr. (28), Jarrell (23), Kairon (14), Keshawn (11)

Major: Broadcast journalism

Contemplated Profession: Talk show host


High School and Coach: Lexington Catholic HS/Jeff Hans

Shooting Hand: Right



CAREER STATS																
Year	GP-GS	MIN	FG-FGA	PCT	3FG-FGA	PCT	FT-FTA	PCT	OFF-DEF	TOT/AVG	PF-FO	Α	TO	BLK	ST	PTS/AVG
07/08*	31-29	971	141-382	.369	91-237	.384	66-75	.880	11-64	75/2.4	81-0	43	87	7	34	439/14.2
Totals	31-29	971	141-382	.369	91-237	.384	66-75	.880	11-64	75/2.4	81-0	43	87	7	34	439/14.2
* at Ak	ron							9								

STAFF



2009-10 UK Hoops Cheerleading Squad

Back Row (L-R): Nick Roten, Lowell Douglas, Kenny Turner, Emanuel Williams, Collin Coble, Alex Hull, Zack Persondek, Matt Springs, Tony Holubik, Jeff Johnson, Zack Alviar, Mason Levy, Michael Culver, Trey Forsyth. Front Row (L-R): Christine Habeeb, Jennifer McNeil, Aubrey Canestrale, Kyle Pierron, Chelsey Johnson, Amanda Banahan, Michelle Smith, Alex Deluca, Stephanie Johnson, Mija Schrey, Vashti Thongdara. Not pictured: Head Coach Jomo Thompson.



2009-10 UK Hoops Dance Team

Bottom Row (L-R): Brittany Smith, Carolyn Drury, Heather Wooldridge, Jessica Barney, Alexa Singleton, Brooke Meeks, Roya Ramezankhani. Top Row (L-R): Hannah Tiberghein, Lauren Fannin, Libby Cummins, Kayla Zarecky, Alex Redmon, Alayna Gathy, Amy Mayer, Stephanie West. Not pictured: Head Coach Dawn Duncan Walters.

MEDIA INFO

STAFF

Kyra Elzy, Matthew Mitchell, Shalon Pillow & Matt Insell



KENTUCKY WOMEN'S BASKETBALL

MATTHEW MITCHELL

HEAD COACH ● 3RD SEASON AT KENTUCKY

Under Mitchell after TWO Years at UK

- Back-to-back postseason tournaments
- SIX All-Conference performers
- Defeated FOUR nationally ranked teams
- FIVE SEC Academic Honor Roll members
- TWO All-SEC Freshmen honorees
- ONE Academic All-American
- Top FOUR finish in the SEC Standings
- Top FOUR finish in the SEC Tournament

Kentucky head coach Matthew Mitchell's teams are known for using three "winning tools" for success: honesty, hard work and discipline. So it's no surprise that in just two seasons, he has used these tools to build a program that is quickly ascending back into the national spotlight and expects success each and every year.

In Mitchell's two seasons, the Wildcats have advanced to back-to-back postseason tournaments, defeated four nationally ranked teams, including upsets over perennial powers Georgia and Tennessee, had six players receive All-SEC accolades, had five SEC Academic Honor Roll members, one SEC Scholar Athlete of the Year, and all six players in their final season of eligibility received their degrees.

Mitchell became Kentucky's head coach on April 23, 2007, when he was hired by Athletics Director Mitch Barnhart. A whirlwind salesman, Mitchell presented a vision of UK Hoops as a powerhouse program...and a warm and loving family. His pitch has resonated with recruits and their families as he has signed one of the top recruiting classes in the country for next season. UK's roster will boast three highly touted freshmen to go along with three Division I-A transfers and five returning players.

In his first season with the Wildcats, Mitchell led UK to a school-record fourth consecutive postseason tournament. The Wildcats posted a 17-16 overall record and finished fourth in the Southeastern Conference with an 8-6 mark, just one win shy of the school record. The eight league wins were the most conference wins by a first-year head coach in UK Hoops history. Mitchell also became the first head coach in UK Hoops history to lead their team to the semifinals of the SEC Tournament in his/her debut season. The Wildcats earned a first-round bye and upset No. 23/21 Georgia in the quarterfinals (57-50) before falling to the NCAA Final Four® participant LSU in the semis. UK went on to defeat Middle Tennessee and James Madison in the postseason WNIT before falling to eventual champion Marquette in the quarterfinals, 69-64.

In Year Two, despite another tough schedule and injuries to key players throughout the season, the Wildcats again advanced to postseason play with a second-round finish in the WNIT. It marked their school-record fifth consecutive postseason tournament appearance. Mitchell became the first head coach since Terry Hall in the 1980-81 and 1981-82 seasons to advance to postseason play in the first two seasons as head coach.

The Cats finished 16-16 overall, 5-9 in the SEC and defeated No. 13/19 Tennessee 66-56, their first win over the Lady Vols in Memorial Coliseum in 23 years. Mitchell also captured his 30th win at UK on Feb. 5, 2009, vs. South Carolina. He did it in only 56 games, becoming the second-fastest coach to reach 30 wins behind Terry Hall who earned it in only 38 games during her first two seasons in 1980 and 1981.

Mitchell came to Kentucky in the spring of 2007 when Mickie DeMoss resigned as head coach after four seasons. So when Athletics Director Mitch Barnhart went about the daunting task of finding a coach whose skills, personality and charisma could build on the success and excitement that DeMoss had brought to the program, he immediately thought of Mitchell, who had played a key role in UK Hoops landing four brilliant prep performers in the fall of 2004 - a class ranked No. 6 by the All-Star Girls

In his first season as an assistant coach under DeMoss at UK, Mitchell helped lure former Wildcats Chanté Bowman, Samantha Mahoney and Eleia Roddy away from Big Ten powers Michigan State and Ohio State while convincing 6-6 center Sarah Elliott, a Kentucky high school legend, to stay at home.

Mitchell then became a key factor in the development and improvement of UK's young post players. Elliott ranked in the top 10 in two Southeastern Conference statistical categories and was named to the 2004-05 SEC All-Freshman team. Forward Jennifer Humphrey – then a sophomore – also flourished under Mitchell's direction, leading the team in rebounding and ranking 15th in that category in the SEC in 2004-2005. She finished her college career as UK's second all-time leading rebounder.

When Barnhart hired DeMoss in 2003, he was looking for an architect to build UK Hoops into one of the coun-



try's elite women's programs. Along with Mitchell and former assistants Niya Butts and Pam Stackhouse, DeMoss went about the business of executing that blueprint almost immediately, leading the Wildcats into postseason play in each of her final three seasons in Lexington. DeMoss' four seasons at the helm provided one glorious moment after another, most notably the upset that rocked college basketball when the Wildcats defeated top-ranked Tennessee in January of 2006. Later that spring, DeMoss led Kentucky to its first NCAA tournament since 1999. When DeMoss resigned and buzz around the Bluegrass quickly shifted to her replacement, Barnhart needed to look no further than 60 miles East on Interstate 64, where Mitchell already had established himself as an up-and-coming head coach at in-state OVC school Morehead State.

When Barnhart interviewed Mitchell, he was the head coach at Morehead State and fresh off two exciting campaigns in which he had revived a declining Lady Eagles women's basketball program with a 30-29 record (.508) – the third-highest coach's winning percentage in school history. The Lady Eagles were coming off a 5-22 record a year prior to Mitchell's arrival and earned a 16-13 overall mark and 11-9 league record in his first season. The Lady Eagles also reached the semifinals of the Ohio Valley Conference Tournament.

In his second season, Mitchell guided Morehead to a third-place finish in the league with a school-record 13 conference wins. During the season, the Lady Eagles strung together a nine-game winning streak, the program's longest in 20 seasons.

Mitchell's two-year MSU conference record of 24-16 (.600) marks the second-highest OVC winning percentage in school history. He was only the third coach in the program's history to post an overall winning record during his tenure.

Barnhart also was impressed with Mitchell's coaching pedigree. He had served as an assistant coach and recruiter at Florida under Carol Ross beginning in 2000. He helped the Gators compile a 51-36 record, and during his first two seasons the Gators recorded a 19-9 league record en route to two NCAA Tournament (2001 and 2002) appearances. With Mitchell's help, the Gators had a program-tying 24 wins and tied the school record with 11 SEC wins in 2001. He stayed at Florida to serve under then-new UF Coach Carolyn Peck during the 2002-03 season. As the primary recruiter at UF, Mitchell brought in the nation's ninth-ranked recruiting class in 2002 and the No. 2-ranked class by All-Star Girls Report in 2003.

The Louisville, Miss., native began his collegiate coaching career as a graduate assistant at Tennessee under Hall of Fame Coach Pat Summitt during the Lady Vols' run to the Final Four in 2000. UT advanced to the national championship game before losing to top-ranked Connecticut. The Lady Vols finished No. 2 in the national polls with a 33-4 overall record and a 13-1 mark in the SEC.

Prior to his stint at Tennessee, Mitchell spent one year in Yazoo City, Miss., as a coach and teacher at Manchester Academy. He taught American history and served as both the boys' and girls' head basketball coach.

A 1995 graduate of Mississippi State, Mitchell's first headcoaching experience came in 1996 at Central Holmes Academy High School in Lexington, Miss. Mitchell performed multiple duties at the school, including head coach of both basketball teams as well as the track and golf teams. He also served as the defensive coordinator for the football team.

Mitchell, 38, is married to Jenna Ramsey Mitchell of Amelia Island, Fla., and has a daughter, Lacy Mitchell, of

Coach	ing Care	er		
Year	School	Pos.	Record	Accomplishments
2008-09	Kentucky	Head Coach	16-16	WNIT Second Round
2007-08	Kentucky	Head Coach	17-16	WNIT Quarterfinals/SEC Tournament Semifinals
2006-07	Morehead St.	Head Coach	14-16	Third-place OVC finish
2005-06	Morehead St.	Head Coach	16-13	OVC Tournament Semifinals
2004-05	Kentucky	Asst. Coach	18-16	WNIT final four
2003-04	Kentucky	Asst. Coach	11-17	-
2002-03	Florida	Asst. Coach	9-19	-
2001-02	Florida	Asst. Coach	18-11	NCAA Tournament
2000-01	Florida	Asst. Coach	24-6	NCAA Tournament
1999-00	Tennessee	Grad. Asst.	33-4	NCAA Runner-up

Total Record at Morehead: 30-29 (2 years) 50.8 pct. Total Record at Kentucky: 33-32 (2 years) 50.7 pct. Total Record as Head Coach: 63-61 (4 years) 50.8 pct.

Personal

Full Name: Matthew Lamont Mitchell

Birthday: Dec. 16, 1970

Parents: John D. and Carol Mitchell

Siblings: Three brothers - David, Mark, Stephen;

(two nieces, and five nephews)

Spouse: Wife, Jenna Ramsey Mitchell

Children: Daughter, Lacy Mitchell Hometown: Louisville, Miss.

High School: Winston Academy, '89 College: Mississippi State, '95

Degree: Bachelor's degree in marketing

Madison, Miss. The couple are very active in community service as Jenna serves on the board of the Children's Advocacy Center and Matthew volunteers his time for several area

charities and organizations. Matthew also is an honorary Rotarian in the Lexington chapter.



GETTING TO KNOW MATTHEW MITCHELL

When did you know you wanted to be a coach?
"I was in the 10th grade. I loved athletics and played everything. But in 10th grade I realized that I was not going to play in the NBA and was not going to make a living playing basketball. I knew then that coaching would be the way to go."

In one sentence, what is your coaching philosophy?

"To instill honesty, hard work and discipline in our team on and off the court."

Who are your coaching influences or mentors?

"My dad, John Mitchell, has been my greatest coaching influence. He taught me the winning tools of honesty, hard work and discipline. He always challenged us to be honest. His work-ethic is phenomenal and he's always had a lot of discipline in his life. Mickie DeMoss and Carol Ross have had the biggest impact on my development as a college coach. Farrell Rigby, my high school coach, also was a big influence on me because he was the first person to give me an opportunity to coach."

What type of player fits the mold of your program or philosophy? "A player who is honest, hard-working and has discipline."

Is it true that you were the lead singer in a band called "Coach Mitchell and the B Team?" "Yes. It's true. It all came about when I was joking with a friend of mine about what a good singer I was and I asked him when was he going to let me sing with his band. Their

singer couldn't make it for a rehearsal one weekend and he called me. The rest is history. We were local celebrities in Louisville, Miss., from 1995-99."

How would you describe your parents?

"My mom and dad are people of great integrity and great character. They've been married 45 years and have lived their lives in a manner which has given our family respect in our community. They worked with the Cub Scouts for eight years and impacted countless boys' lives in that process. My mother taught school and they've been very active in our church. They're just really solid, hard-working people that have always cared about their community."

You've been married now for four years and Jenna is a fantastic cook. What is your favorite dish that she makes? "It's hard to narrow it down because she is a wonderful cook. She makes a great meatloaf and you know you're a good cook if you can make meatloaf. It is insane how good it is."

What is one thing most people don't know about you? "I'm an Eagle Scout. My whole family was involved with the Scouts and all of my brothers are Eagles as well."

Most people probably don't know that you do some great impersonations of people.

Who is your favorite to impersonate? "Van Chancellor is one of my all-time favorites. I've always done a pretty good Bobby Bowden impersonation and the people in Florida like that one."

What is your favorite professional sports team?

"The Cincinnati Reds. I fell in love with the Big Red Machine back when I was about five or six years old. I

wore Johnny Bench's number back when I was a catcher. I just always loved the Reds. I can't believe that I ended up living in a place that is so close to them."



Overall

2-0

1-0 2-0 1-1

Morehead State • 2005-06

Record: 16-13 (10-10 OVC)

Nov. 19	Pikeville College	101-53	Won	(H)
Nov. 21	College of Charleston	66-50	Won	(H)
Nov. 28	Kentucky Christian	103-46	Won	(H)
Nov. 30	Marshall	53-66	Lost	(H)
Dec. 3	Binghamton	66-61	Won	(H)
*Dec. 8	Austin Peay	81-75	Won	(A)
*Dec. 10	Murray State &	74-85	Lost	(A)
Dec. 19	Mississippi State 1	65-78	Lost	(A)
Dec. 20	Centenary 1	67-51	Won	(N)
*Jan. 2	Tennessee State	64-50	Won	(A)
*Jan. 7	Tennessee Tech	66-79	Lost	(A)
*Jan. 9	Eastern Illinois	56-55	Won	(H)
*Jan. 12	Eastern Kentucky	62-58	Won	(H)
*Jan. 14	Tennessee-Martin	58-48	Won	(A)
*Jan. 19	Samford	49-51	Lost	(H)
*Jan. 21	Jacksonville State	62-71	Lost	(H)
*Jan. 26	Southeast Missouri	50-62	Lost	(A)
*Jan. 28	Eastern Illinois	68-69 (OT)	Lost	(A)
*Jan. 30	Tennessee Tech	59-60	Lost	(H)
*Feb. 6	Eastern Kentucky	60-67	Lost	(A)
*Feb. 9	Southeast Missouri	43-58	Lost	(H)
*Feb. 11	Murray State	71-69	Won	(H)
*Feb. 13	Tennessee-Martin	62-52	Won	(H)
*Feb. 16	Samford	57-60	Lost	(A)
*Feb. 18	Jacksonville State	82-75	Won	(A)
*Feb. 23	Tennessee State	70-58	Won	(H)
*Feb. 25	Austin Peay	63-52	Won	(H)
Feb. 28	Austin Peay 2	81-78 (OT)	Won	(A)
March 3	Tennessee-Tech 2	66-80	Lost	(N)

- * OVC game
- 1 Mississippi State Classic
- 2 OVC Tournament game
- & Game later forfeited to Morehead State

Morehead State • 2006-07

Record: 14-16 (13-7 OVC)

Nov. 11	Evansville	67-85	Lost	(A)
Nov. 17	Grambling State 1	75-52	Won	(N)
Nov. 18	Eastern Michigan	66-90	Lost	(A)
Nov. 21	Marshall	62-65	Lost	(A)
Nov. 25	IUPUI	61-68	Lost	(H)
Nov. 27	Florida	54-86	Lost	(A)
Nov. 29	Western Kentucky	52-71	Lost	(H)
Dec. 2	Xavier	55-72	Lost	(A)
*Dec. 7	Austin Peay	66-61	Won	(H)
*Dec. 9	Murray State	54-76	Lost	(H)
*Dec. 18	Tennessee-Martin	57-73	Lost	(A)
*Dec. 20	Eastern Illinois	88-76	Won	(A)
*Jan. 2	Tennessee State	68-55	Won	(H)
*Jan. 6	Tennessee Tech	57-54	Won	(H)
*Jan. 11	Eastern Ky.	91-88 (2OT)	Won	(A)
*Jan. 13	Tennessee-Martin	67-47	Won	(H)
*Jan. 18	Samford	60-57	Won	(A)
*Jan. 20	Jacksonville State	77-74	Won	(A)
*Jan. 24	Southeast Missouri	68-58	Won	(H)
*Jan. 27	Eastern Illinois	71-59	Won	(H)
*Jan. 29	Tennessee Tech	51-59	Lost	(A)
*Feb. 1	Eastern Kentucky	82-72	Won	(H)
Feb. 3	Virginia Tech	64-77	Lost	(A)
*Feb. 8	Southeast Missouri	70-84	Lost	(A)
*Feb. 10	Murray State	57-71	Lost	(A)
*Feb. 15	Samford	48-58	Lost	(H)
*Feb. 17	Jacksonville State	83-57	Won	(H)
*Feb. 22	Tennessee State	77-65	Won	(A)
*Feb. 24	Austin Peay	66-74	Lost	(A)
Feb. 27	Tennessee-Martin	57-61	Lost	(H)
* OVC gai	me 1 - E	MU Eagle Cla	assic	

Kentucky • 2007-08

Record: 17-16 (8-6 SEC)

Nov. 10	South Carolina Upstat	e 74-59	Won	(H)
Nov. 14	#14/13 George Wash	. 65-75	Lost	(A)
Nov. 18	Florida Atlantic	61-53	Won	(H)
Nov. 23	vs. Minnesota 1	80-92	Lost	(N)
Nov. 24	vs. No. 21/22 Texas 1	62-70	Lost	(N)
Nov. 25	vs. Lipscomb 1	76-55	Won	(N)
Nov. 30	WKU!	74-78 (OT)	Lost	(H)
Dec. 4	William & Mary	75-44	Won	(H)
Dec. 8	Michigan	59-63	Lost	(A)
Dec. 20	Louisville!	65-80	Lost	(H)
Dec. 28	#23 Old Dominion	62-71	Lost	(H)
Dec. 30	South Alabama	66-56	Won	(A)
Jan. 1	Xavier	46-51	Lost	(H)
Jan. 7	Wofford	67-57	Won	(H)
Jan. 10	* Florida	60-58	Won	(H)
Jan. 13	* Mississippi State	64-60	Won	(A)
Jan. 17	* #2 Tennessee	40-65	Lost	(H)
Jan. 20	* #20/18 Auburn	62-55	Won	(H)
Jan. 24	* South Carolina	66-62	Won	(A)
Jan. 27	* #9 LSU !	46-72	Lost	(H)
Jan. 31	* #17/14 Georgia	47-44	Won	(A)
Feb. 3	* #2 Tennessee	51-79	Lost	(A)
Feb. 7	* Ole Miss!	59-54	Won	(H)
Feb. 14	* #25 Vanderbilt	66-49	Lost	(A)
Feb. 17	* Alabama	64-44	Won	(H)
Feb. 21	* #6 LSU	48-52	Lost	(A)
Feb. 24	* Arkansas	59-56	Won	(A)
March 2	* South Carolina!	57-65	Lost	(H)
March 7	No. 23/21 Georgia 2	57-50	Won	(N)
March 8	No. 7/6 LSU 2	49-66	Lost	(N)
March 21	Middle Tennessee 3	68-66 (OT)	Won	(H)
March 26	James Madison 3	84-75	Won	(H)
March 30	Marquette 3	64-69	Lost	(H)

- * SEC game
- 1 Rainbow Wahine Classic Honolulu, Hawaii (Stan Sheriff Center)
- 2 SEC Tournament Nashville, Tenn. (Gaylord Entertainment Center)
- 3 WNIT Lexington, Ky. (Memorial Coliseum)

Kentucky • 2008-09

! - Rupp Arena

Record: 16-16 (5-9 SEC)

Nov. 15	Michigan	60-70	Lost	(H)
Nov. 17	Cincinnati	58-55	Won	(H)
Nov. 23	George Washington	67-48	Won	(H)
Nov. 28	Yale 1	87-82	Won	(N)
Nov. 29	Long Island 1	46-43	Won	(A)
Dec. 2	#23/25 Xavier	44-67	Lost	(A)
Dec. 4	Western Kentucky	57-66	Lost	(A)
Dec. 6	Furman	74-35	Won	(H)
Dec. 12	East Tennessee State	50-59	Lost	(H)
Dec. 14	#12/13 Louisville	59-75	Lost	(A)
Dec. 19	Alabama A&M	65-45	Won	(H)
Dec. 21	UC-Santa Barbara	69-58	Won	(H)
Dec. 30	IUPUI	82-60	Won	(H)
Jan. 1	North Carolina A&T	72-63	Won	(H)
Jan. 3	Miami (OH)	80-55	Won	(A)
Jan. 8	* Tennessee	64-69	Lost	(A)
Jan. 11	* Arkansas	72-63	Won	(H)
Jan. 15	* Alabama	67-57	Won	(A)
Jan. 18	* Mississippi State	45-52	Lost	(H)
Jan. 25	* LSU	56-59	Lost	(H)
Jan. 29	* #12/16 Florida	74-59	Won	(A)
Feb. 1	* Ole Miss	60-69	Lost	(A)
Feb. 5	* South Carolina	61-47	Won	(H)

Feb. 8	* #20/22 Vanderbilt	62-72	Lost	(H)
Feb. 12	* #5/4 Auburn	69-81	Lost	(A)
Feb. 19	* Tennessee	66-56	Won	(H)
Feb. 22	* LSU	56-57	Lost	(A)
Feb. 26	* Georgia	57-61	Lost	(H)
March 1	* South Carolina	70-53	Won	(A)
March 5	Georgia 2	64-82	Lost	(N)
March 19	Chattanooga 3	81-76	Won	(H)
March 22	Wisconsin 3	45-49	Lost	(A)

- 1 Courtyard LaGuardia Turkey Classic Brooklyn, N.Y. (Wellness, Recreation and Athletic Center)
- 2 SEC Tournament North Little Rock, Ark. (Alltel Arena)
- 3 WNIT Tournament (Campus Sites)

Alabama A&M1-0

MITCHELL VS. ALL OPPONENTS

Auburn		1-1
Austin Peay		4-1
Binghamton		1-0
Centenary		1-0
Cincinnati		1-0
College of Charleston		1-0
East Tennessee State		0-1
Eastern Illinois		3-1
Eastern Kentucky		3-1
Eastern Michigan		0-1
Evansville		0-1
Florida	11	1-2
Florida Atlantic		1-2
		1-0 1-0
Furman		
Georgia		2-2
George Washington		1-1
Grambling State		1-0
IUPUI		1-1
Jacksonville State		3-1
James Madison		1-0
Kentucky Christian		1-0
Lipscomb	1-0	1-0
Long Island		1-0
LSŬ		0-5
Louisville		0-2
Marshall		0-2
Marquette		0-1
Miami Ohio		1-0
Michigan		0-2
Middle Tennessee		1-0
Minnesota		0-1
Mississippi State		1-2
Murray State	1-1	1-3
North Carolina A&T	1.0	1-0
North Carolina A&T	1 1	1-0
Old Dominion		0-1
		1-0
Pikeville College		1-0 1-3
Samford		1-3 1-0
South Alabama		
South Carolina		3-1
South Carolina-Upstate		1-0
Southeast Missouri		1-3
Tennessee		1-3
Tennessee-Chattanooga		1-0
Tennessee-Martin		3-2
Tennessee State		4-0
Tennessee Tech		1-4
Texas	0-1	0-1
UC Santa Barbara	1-0	1-0
Vanderbilt	0-2	0-2
Virginia Tech		0-1
Western Kentucky		0-3
William & Mary		1-0
Wisconsin		0-1
Wofford		1-0
Xavier		0-3
Yale		1-0
Total		63-61
1.000		00 01
		75

KYRA ELZY

Coaching Career

2008-Current: Assistant Coach, Kentucky 2004-08: Assistant Coach, Kansas

2002-04: Assistant Coach, Western Kentucky 2001-02: Administrative Assistant, Virginia Tech

Playing Career at Tennessee

Four-year letter winner who played in 126 games ... Member of two national championship teams (1997 and 1998) and a national runner-up squad (2000) ... Holly Warlick Defensive Player of the Year (1997) ... Unsung Hero Award (1998) ... Just the fifth freshman in UT history to start her first game when she started at guard in the 1996-97 season opener against Austin Peay ... First Lady Vol to earn a master's degree while still playing ... Named to the 2000 and 2001 SEC All-Academic teams ... Three-time Lady Vol Academic Achiever, a distinction given to student-athletes who maintain a 3.0 grade point average for the year ... Earned Tennessee's Dean's List honors each semester while in graduate school ... Member of the 1997 USA Junior World Championship team that went 6-1 and won a gold medal in Brazil.

Personal

Full Name: Kyra ShaNae Elzy Birthday: August 17, 1978 Hometown: LaGrange, Ky.

High School: Oldham County High School

College: Tennessee, '01

Degrees: Bachelor's degree in Psychology - Master's degree in cultural studies in education with an emphasis in sports psychology

On Kentucky:

"It's so awesome to be a part of the excitement and tradition that the Kentucky name represents across the country. I'm a Kentucky girl and I love the green grass, the southern hospitality and the horses. It's a beautiful place. I also love working with Coach Mitchell and this staff. He displays a contagious energy, passion and heart on and off the court. He never lacks enthusiasm."

GETTING TO KNOW COACH ELZY

- · Started playing basketball in fifth grade
- · Daughter of Sheryl Elzy Spencer
- · Coaching mentors: Pat Summitt, Holly Warlick, Mickie DeMoss
- · Favorite professional sports team: Los Angeles
- Hobbies: Shopping, reading, listening to music and going to the movies
- One thing most people don't know about me: I like to write poetry
- Other high school sports played: Track & field. I won the state 400-meter title as a junior and we won the state in cross country as a team.
- · One person I'd like to meet: Oprah
- Favorite thing about coaching: It's very rewarding to be able to influence and have an impact on young women in a crucial stage of their life and of course,

ASSISTANT COACH AND RECRUITING COORDINATOR ELZY ENTERS HER SECOND SEASON ON THE SIDELINES AT KENTUCKY

Kyra Elzy is in her second season as an assistant coach and recruiting coordinator at Kentucky. She also is responsible for coaching the guards with Matt Insell.

"Kyra Elzy is a consummate professional." UK Coach Matthew Mitchell said. "She is an incredibly hard worker who cares greatly about Kentucky women's basketball. She shows that by how she organizes recruiting, connects with players and the way she goes out and represents our program. I don't have enough positive superlatives to describe her. In my mind, she is the best in the business. I am thrilled everyday to be able to work with her. She pushes me to be a better coach and I'm so grateful for her contributions."

In her first season back in her home state, Elzy helped the Wildcats advance to their school-record fifth consecutive post-season tournament with a second-round finish in the Women's National Invitation Tournament. She also hit the recruiting trail with a vengence, helping UK sign one of the nation's top recruiting classes.

Prior to Kentucky, Elzy spent four years as an assistant coach at Kansas. As the recruiting coordinator, she helped the Jayhawks land its first top 20 signing class in 2007 under head coach Bonnie Henrickson. She also helped KU earn two post-season bids in her four seasons. In 2006-07, KU finished 17-16 overall and advanced to the third round of the WNIT while guard Danielle McCray was named Big 12 honorable mention.

Elzy also coached at Western Kentucky for two seasons under head coach Mary Taylor Cowles. She coordinated the recruiting efforts for the Lady Toppers and also worked with the quards and handled individual workouts. The Lady Toppers posted 20+ wins both of her seasons at WKU and in 2002-03 WKU won the Sun Belt Conference championship and advanced to the NCAA Tournament. Elzy helped coach Sun Belt Player of the Year Shala Reese and Newcomer of the Year Tiffany Porter-Talbert. In 2003-04, WKU was the Sun Belt runner-up and advanced to the guarterfinals of the WNIT.

Before coaching, Elzy spent one year as an administrative sible for team travel, scheduling community service events,

nessee. The four-year letter winner, who actually spent five seasons in a Lady Vol uniform after missing the 1998-99 season with an injury, was a member of two national championship teams (1997 and 1998) and a national runner-up squad (2000). During her time in Knoxville, she played in 126 games and earned the Holly Warlick Defensive Player of the Year award in 1997 and the Unsung Hero Award in 1998.

Elzy became just the fifth freshman in Tennessee history to start her first game as a Lady Vol when she started at guard in the 1996-97 season opener against Austin Peav. She also earned another distinction during her playing career, becoming the first Tennessee player to earn her master's degree while still playing.

Also excelling in the classroom, Elzy was named to the 2000 and 2001 SEC All-Academic teams. She was a threetime Lady Vol Academic Achiever, a distinction given to student-athletes who maintain a 3.0 grade point average for the vear and earned Tennessee's Dean's List honors each semester while in graduate school.

The 30-year-old is a 1996 graduate of Oldham County High School where she guided the Lady Colonels to four district championships, two regional titles and a state semifinals appearance during her prep career. Her outstanding prep career earned her induction into the Kentucky Lions Club Hall of Fame in 2009.

Elzy holds a bachelor's degree in psychology and a master's in cultural studies in education with an emphasis in sports psychology from Tennessee.



MATT INSELL

Matt Insell is in his second season as an assistant coach at Kentucky. Along with recruiting duties, Insell also will be responsible for the guards with Coach Kyra Elzy.

"Matt is a very well-rounded coach and we are very fortunate to have him at Kentucky," UK Coach Matthew Mitchell said. "Matt is invested in this program and you can tell that by the time and the care in which he does his job. He is a dynamic recruiter and he has done an excellent job of getting us involved with some outstanding players. He has been around basketball his whole life and his insight on how to handle players and the feedback and input he gives me is invaluable. He continues to get better and his future in this game is extremely bright."

With Insell's help, the Wildcats advanced to a schoolrecord fifth consecutive postseason tournament and

Coaching Career

2008-Current: Assistant Coach, Kentucky 2007-08: Director of Basketball Operations, La. Tech 2001-07: Head coach, AAU Tennessee Flight

Personal

Full Name: Matthew Ollen Insell Birthday: Sept. 22, 1982 Hometown: Shelbyville, Tenn. High School: Shelbyville Central HS College: Middle Tennessee, '07

Degrees: Bachelor's degree in political science

On Kentucky:

"When you think of Kentucky, you think basketball. What fans invest in this program with their passion, year-in and year-out, is priceless. One thing that sets Coach Mitchell apart from the rest is his passion to succeed at the top level and the direction he wants to take this program. I love Kentucky and wouldn't want to live anywhere else. Everyone has been great, everyone is friendly and it's a great atmosphere."

GETTING TO KNOW COACH INSELL

- · Played high school basketball at Shelbyville Central
- · Son of Rick and Deb Insell
- · Father is the head women's basketball coach at Middle Tennessee State
- · Has two brothers, Tom (31) and Kyle (29)
- Ran an AAU basketball team with brother Tom for 10
- · Hobbies: Golf, watching TV and horse racing
- · Coaching influences: Buzz Peterson, Rick Insell and
- · Favorite professional sports teams: Los Angeles Lakers. Tennessee Titans and Atlanta Braves
- · Favorite professional athlete: Michael Jordan
- · Favorite thing about coaching: My favorite part is helping young women grow as individuals and basketball players on and off the floor.

ASSISTANT COACH INSELL ENTERS HIS SECOND SEASON AT KENTUCKY

defeated nationally ranked Tennessee in Memorial Coliseum for the first time in 23 years last season. He also helped sign one of the nation's top recruiting classes, including Kentucky Miss Basketball and UK's first high school All-American in five years, A'dia Mathies.

Prior to Kentucky, Insell was the Director of Basketball Operations at Louisiana Tech under Coach Chris Long. Before that, he was considered one of the top AAU coaches in the country, coaching the Tennessee Flight, a Nike Elite Travel Program, for three years.

41 of his former AAU players to play Division I basketball, including current Wildcats Victoria Dunlap and Crystal Riley. He also coached the Shelbyville Sports Shop 15 -Under team to the AAU National Championship title

attending the University of Tennessee from 2001-2005. He worked closely with both the men's and women's basketball programs, serving as a student assistant/video coordinator under former men's head coach Buzz Peterson and as an instructor at Pat Summitt's summer basketball camps. The Shelbyville, Tenn., native transferred to Middle Tennessee State during the 2005-06 season where his father, Rick Insell, is the head women's basketball coach. He went on to earn his bachelor's degree in political science from MTSU in 2007.



SHALON PILLOW

Shalon Pillow enters her first season as an assistant coach at Kentucky after one year at Hofstra and three seasons at South Florida. Along with recruiting duties, Pillow will be responsible for the post players.

"Shalon is a tremendous addition to our coaching staff," UK Coach Matthew Mitchell said. "In just a few short months,

Coaching Career

2009-Current: Assistant Coach, Kentucky 2008-09: Assistant Coach, Hofstra 2006-08: Assistant Coach, South Florida 2005-06: Director of Basketball Operations, South

Playing Career at Tennessee

Four-year letterwinner ... Played in 108 career games ... Helped the Lady Vols advance to four NCAA Tournaments, including two Final Fours and one NCAA runner-up (2000) ... Two-time SEC Champion ... Helped Lady Vols record a remarkable 124-5 record and a 53-3 slate in the SEC during her career.

Personal

Full Name: Shalon Pillow Birthday: Sept. 7, 1980 Hometown: Addyston, Ohio High School: Taylor High School College: Tennessee, '02

Degree: Bachelor's degree in general psychology

On Kentucky:

"The atmosphere at Kentucky is the best. The fans are so close to the court and they are part of our UK family. It's a very special place. Just being here a few months, I've been so impressed with Coach Mitchell and his energy. He is very passionate about the team and his players. He definitely puts the student-athlete first. He also is one of the most patient coaches I've ever seen. He truly cares about our players and I'm looking forward to working with this amazing team and staff."

GETTING TO KNOW COACH PILLOW

- Started playing basketball in third grade with the boys team
- Daughter of Dan and Ann Pillow
- · Has one sister, Monique, and a brother, LaMar
- All-state in volleyball and participated in the state track meet for high jump and shot put
- · High school football homecoming queen as a senior
- Voted Most Likely to Succeed and Most Athletic as a high school senior
- Favorite professional athlete: My cousin Brian Grant, former NBA star for the Miami Heat and Portland Trailblazers
- · Favorite music artist: Bob Marley
- Favorite thing about coaching: Relationships built with players
- If I weren't coaching basketball I would: Own a community center
- Favorite thing about Kentucky basketball: The fans

FORMER TENNESSEE STANDOUT ENTERS HER FIRST SEASON AT KENTUCKY

she has come in and connected with this staff and these players and has been a great fit for our chemistry. She has proven to be a great fit because of her work ethic and values. She's a tireless worker who gets to the office early and stays late. She is a great recruiter and she has already built tremendous relationships with our players. We are very happy to have her as a part of our Wildcat family."

The Addyston, Ohio, native comes to Kentucky after spending one season as an assistant coach at Hofstra University in Long Island, N.Y., and three seasons at the University of South Florida in Tampa, Fla.

At Hofstra, Pillow coached the post players and helped the Pride compile a 16-14 record, which ranked as one of the top turnarounds in women's college basketball last season. Hofstra's 11-game improvement from the 2007-08 season ranked fourth-best nationally.

Two of her post players received all-conference honors as Joelle Connelly was named the 2009 Colonial Athletic Association Rookie of the Year and Jess Fuller, who ranked seventh nationally in blocks, was named to the CAA All-Defensive Team.

At USF, Pillow was the director of basketball operations for one season before being promoted to assistant coach during the 2006-07 and 2007-08 seasons. She was responsible for scouting opponents and individual player development, and also assisted in the evaluation of potential student-athletes. She was also in charge of the team's academic program and helped organize coaches' clinics.

Prior to her coaching stints at Hofstra and USF, Pillow was Camp Director and Event Operator for the Ohio Girls Basketball Report (OGBR), where she was responsible for directing the largest 8-10th grade summer camp in the Midwest. She also directed the Top 64 Showcase, and handled pre- and post-camp evaluations. In addition to her position with the OGBR, Pillow served as a guest services representative at the Argosy Hotel in Lawrenceburg, Ind., from 2003-05, where she assisted in the facility's marketing and

Pillow, a 6-3 center, was a four-year letterwinner (1998-2002) at Tennessee under legendary coach Pat Summitt. She played in 108 career games and helped the Lady Vols advance to four National Collegiate Athletic Association (NCAA) Tournaments, including two Final Four appearances. In her collegiate career, the Lady Vols recorded a remarkable 124-5 record and a 53-3 slate in the SEC.

She graduated from UT in 2002 with a bachelor's degree in general psychology and a minor in communications.

Following graduation, Pillow played for the Tennessee Fury of the National Women's Basketball League during its inaugural season and appeared in 20 games. She also served as an assistant coach with the varsity team at Taylor High School in North Bend, Ohio, from 2003-04 and worked the Lady Vol's summer camps from 1998-2001.

The 29-year-old was a highly decorated player coming out of Taylor High School, earning Nike and *Parade Magazine* All-America honors after averaging 22.4 points, 11.2 rebounds, 4.1 blocks and 3.0 steals per game as a senior. She also was tabbed by the *USA Today* as one of the top 20 scholastic players in America and was a finalist for the Naismith High School Player of the Year Award.



PAM STACKHOUSE

STACKHOUSE ENTERS HER SEVENTH SEASON AT KENTUCKY, HER THIRD AS ASSISTANT ATHLETICS DIRECTOR FOR WOMEN'S BASKETBALL

Pam Stackhouse is in her seventh season at Kentucky, her third as Assistant Athletics Director for Women's Basketball.

"Stack is unquestionably the best person for me in that role that I could have ever imagined hiring," UK Coach Mitchell said. "Not a day passes without me being grateful and thinking how fortunate I am to be working with her. She is phenomenal at what she does, and I can lean on her expe-

rience and wisdom in so many areas of the program. She is truly invaluable to me."

Her primary responsibilities include team travel, schedul-

Her primary responsibilities include team travel, scheduling, supervising all non-coaching personnel, management of the budget, facility coordinator, overseeing the student managers, supervising the team's NIKE account and special event management.

"I love working for Matthew Mitchell," Stackhouse said. "I believe in the vision he has for this program and I'm excited to come to work everyday. I love the staff he has put together and we are working extremely hard to put Kentucky women's basketball where it should be – and that's on top."

In four seasons as an assistant coach, Stackhouse helped Kentucky advance to three consecutive postseason tournaments, including its first NCAA bid in seven years in 2005-06. The Wildcats also charted back-to-back 20-win seasons for the first time since 1989-90 and 1990-91 when they finished 22-9 in 2005-06 and 20-14 in 2006-07.

Stackhouse helped coach UK's talented backcourt, including All-SEC selections Samantha Mahoney and Carly Ormerod. Mahoney was named second-team All-SEC two straight seasons after being an All-SEC Freshman Team selection in 2004-05. Ormerod also received All-SEC nods both seasons under Stackhouse's tutelage.

In 12 years as an assistant coach, Stackhouse compiled a remarkable 312-113 record (73.4).

Stackhouse came to Kentucky in 2003 after seven sea-

sons at Purdue, helping the Boilermakers win a national championship in 1999, a runner-up finish in 2001, four Big Ten regular-season championships and four Big Ten Tournament titles.

Stackhouse went to Purdue in 1996 under then-head

coach Nell Fortner and quickly experienced success. The Boilermakers won the Big Ten title that season and finished 17-11 overall.

A year later, Carolyn Peck took over Purdue and with

A year later, Carolyn Peck took over Purdue and with Stackhouse's help the Boilermakers collected the most coveted hardware in the game, the 1999 NCAA Championship trophy.

Stackhouse was a staff member during Purdue's 2001 NCAA runner-up finish, its four Big Ten regular-season championships (1997, 1999, 2001 and 2002), and its four Big Ten Tournament championships titles (1998, 1999, 2000 and 2003). In 2002-03, the Boilermakers were only one game away from advancing to the Final Four, falling to eventual national champion Connecticut in the regional finals.

Stackhouse began her collegiate coaching experience in 1995 at her alma mater Louisiana Tech under legendary coach Leon Barmore. She helped lead the tradition-rich Lady Techsters to a 31-2 record and an appearance in the NCAA Elite Eight. She also worked four years in the department's academic advising center.

Coaching Career

2007-Current: Assistant AD/Women's Basketball 2003-2007: Assistant Coach, Kentucky 1996-2003: Assistant Coach, Purdue 1995-1996: Assistant Coach, La. Tech

Personal

Full Name: Pamela Sue Stackhouse

Birthday: Aug. 28, 1961 Hometown: Jennings, La. High School: Jennings HS College: Louisiana Tech, '91

Degree: Bachelor's degree in health and physical education; master's degree in counseling

Coached Four All-Americans

Vickie Johnson (2x) – Louisiana Tech Debra Williams – Louisiana Tech Stephanie White – Purdue Katie Douglas (2x) – Purdue

15 Players in the WNBA

Camille Cooper – Los Angeles, New York
Katie Douglas – Orlando, Connecticut, Indiana
Ukari Figgs – Los Angeles, Portland, Houston
Vickie Johnson – New York
Kelly Komara – Indiana
Monica Maxwell – Indiana
Mary Jo Noon – Los Angeles
Jannon Roland – Orlando

Racquel Spurlock – Houston Erika Valek – Phoenix

Stephanie White – Indiana Debra Williams – Portland

Debia Williams – Fortiamu

Amanda Wilson – Phoenix

Shereka Wright – Phoenix

Corissa Yasen - Sacramento

On Kentucky:

"I'm excited about the direction this program is heading. Coach Mitchell brings a wealth of basketball knowledge, enthusiasm and a sense of urgency about getting the job done. With a coach of Matthew's caliber at the helm, the future of UK Women's Basketball is now."

The 48-year-old is a native of Jennings, La., and is a 1991 graduate of Louisiana Tech. She received a bachelor of science degree in health and physical education before earning her master's degree in counseling in 1993.

Stackhouse enjoys playing golf, reading, running, water sports and spending time with her friends and her Yorkshire Terrier, Zach.



BASKETBALL SUPPORT STAFF



Stephanie Campbell Administrative Support Associate

Stephanie Campbell enters her first year with the UK Athletics Association as

the administrative support associate for women's basketball.

Campbell is responsible for the day-to-day schedules of the coaches, and their charitable activities and public appearances. She also coordinates all preseason and postseason events and banquets for coaches, players, alumnae, boosters and fans. Campbell is the liason to the Victory Club, the official boosters for UK Hoops. She also is responsible for managing the camp databases and registration paperwork as well as acting as camp dorm counselor, staying overnight with the campers.

Campbell came to UK in February 2009 after serving as the Assistant Ticket Manager at the University of Florida for five years.

Prior to Florida, Campbell worked as Director of Special Projects for the University Club of Kentucky, selling club memberships and golf outings.

Originally from Somerset, Ky., Campbell graduated with a bachelor's degree in sports administration from the University of Louisville in 2000.

When not in the office, Campbell enjoys reading, watching and attending athletic events, spending time with friends and working with children.



Courtney Jones

Senior Athletic Trainer

Courtney Jones enters her first season at Kentucky as the women's basketball athletic trainer. Her secondary

responsibilities are women's golf, rifle and volleyball. She also oversees all women's health issues and protocols for all sports.

Jones comes to UK from Northwestern University where she served as the primary athletic trainer for the women's basketball and cross country teams for five years. She also worked with the softball team from 2004-07.

The Crown Point, Ind., native currently has six years of athletic training experience under her belt since earning her master's degree in kinesiology from Kentucky in 2003. Jones began her career as a graduate assistant athletic trainer for UK, caring for the men's and women's swimming and diving teams in 2001. She also served as a G.A. during the summer football camps.

Before taking the position at Northwestern, Jones went to Barton College for a year in August 2003 where her primary responsibilities were tending to the volleyball and softball teams. She also was an assistant professor, teaching athletic training taping practicum, first aid, CPR and athletic injuries and kinesiology.

Jones attended undergrad at Purdue University and completed a bachelor's degree in athletic training in 2001.

Jones is a certified member of the National Athletic Trainers Association (NATA) and a certified strength and condition specialist.

She and her husband, Todd, reside in Lexington with their one-year-old son, Connor.



Susan Lax
Associate Media Relations Director

Susan Lax is in her 13th season with the University of Kentucky, her ninth as Associate Media Relations

Director. In addition to coordinating all publicity efforts for the women's basketball team, she assists with public relations duties for the Wildcat football team.

Lax was promoted to associate director after serving as the department's assistant director for four years. The Murray, Ky., native joined the UK staff in 1997 after spending two years as the assistant media relations director at Murray State while attending graduate school. Several of Lax's publications have won awards from the College Sports Information Directors of America (CoSIDA), including Best in the Nation and Best Cover honors for the 2008-09 women's basketball media guide.

Lax graduated from Freed-Hardeman University in Henderson, Tenn., where she was a three-year letter winner for the Lady Lions tennis team. She graduated in 1995 with a bachelor's degree in communications with an emphasis in public relations.

She is a member of CoSIDA, FWA (Football Writers Association) and USBWA (United States Basketball Writers Association).



Jamie Moberly Event Coordinator

Jamie Moberly begins his 18th year with the UK Athletics Association. He serves as the facilities and operations

coordinator for women's basketball and

is responsible for all game-day setup for Memorial Coliseum. He also is the facility manager for the volleyball and softball programs and manages other special events in the Coliseum, as well as UK's many other athletics facilities.

Moberly, a native of Lexington, received his bachelor's degree from Kentucky in 1991 and earned a master's degree in sport management from UK in 1994.

Moberly and his wife, Esther, have a seven-year-old son, Ethan.




Jon Ross Academic Counselor

Jon Ross is in his fifth year as the academic counselor for the UK Hoops team. Ross, who also serves as a football counselor, is a 2002 graduate of

the University of Kentucky. He received his master's degree from UK in 2005.

With Ross's help, three members of UK's women's basketball team graduated last season, including two who received their degrees an entire year early. Several Wildcats also

THE STATS CREW



Back Row (L-R): Donnie Hart (public address announcer), Mike Zuckerman (in-game stats), Mike "Bear" Rogers (hustle board), Ken Bourne (official scorer), Lee Ann Clark (in-game stats director), C.J. O'Banion (in-game stats). Front Row (L-R): Christopher Montgomery (back-up stats), Jim Ingle (back-up shot chart), Sharon McCauley (scoreboard), Susan Montgomery (back-up stats), Don DeLuca (shot cart).

received academic accolades as Carly Morrow, Carly Ormerod and Eleia Roddy each were named Academic All-SEC.

Ross, a native of Maysville, Ky., advises student-athletes to ensure academic eligibility. He monitors the performance of the student-athletes and communicates academic information with the head coaches.

Prior to his work as academic counselor, Ross spent a year as the Academic Graduate Assistant working with the men's basketball, baseball, women's golf and rifle programs.

Ross is a member of the N4A-the National Association of Academic Advisors.

He and his wife, Sarah, reside in Lexington and are the parents of triplet boys, Jackson, Brady and Carter.



Kevin SaalAssistant Event Manager

Kevin Saal is in his third year with the Kentucky staff, joining the Wildcats in February of 2007. During his stint at Kentucky, he has successfully managed SEC

Championship events in women's tennis, men's and women's cross country and track, and field. Additionally, Saal has held operational responsibilities for NCAA Championships in volley-ball and gymnastics and NIT championships in men's and women's basketball. Day-to-day, Saal coordinates all event management and game operations efforts for men's soccer, women's basketball, and baseball, and assists in football, volleyball, women's soccer, gymnastics, and track and field.

Saal came to UK after a successful two-year stint at the University of Missouri-Kansas City as Director of Operations, overseeing event management, facilities and the Athletic Ticket Office.

From 2001-2005, Saal served in event management at Kansas State University in Manhattan, Kan. In this role, he coordinated the day-to-day operations of athletics facilities and events management for all athletics and non-athletics events.

While at Kansas State, Saal held operational responsibilities for the 2001, 2002 and 2003 NCAA Volleyball First and Second Rounds, 2003 NCAA Men's Central Regional Golf Championship and the 2002 and 2003 NCAA Women's Basketball Championship First and Second Rounds. He also administered numerous Big 12 Championships to include serving as meet director/tournament manager for the 2002 Women's Golf, 2004 Cross Country and 2005 Outdoor Track & Field Championships. In addition, Saal assisted in planning and on-site management of all travel logistics for the Kansas State football program.

Saal graduated from the University of Kansas with a master of science in education and sports administration in 2000. After a successful one-year stint with the University of Arkansas swimming and diving program, he received his undergraduate degree from Texas Christian University in 1999 where he was a three-year letter winner and NCAA participant on the Horned Frog swimming and diving squad.

Saal and his wife, Jennifer, have two children, Jacob (9) and Alex (7).



Stephanie Tracey-Simmons,

Head Strength and Conditioning Coach, Olympic Sports

Stephanie Tracey-Simmons is in her eighth year at Kentucky as the Head Strength and Conditioning Coach for the Olympic sports. She is in her fourth year working with the women's basketball program.

She also works directly with men's and women's swimming, volleyball and softball. The other sports that are covered by her staff are men's and women's soccer, diving, men's and women's tennis, track and field, and cheerleading.

Prior to Kentucky, Tracey-Simmons spent four years at UCLA where she coached three national championship teams as well as 10 Olympians. With the Bruins, she also was a guest speaker and presenter on behalf of the United States women's water polo team on the subject of strength training water polo athletes. Before leaving UCLA, she served as the associate head strength coach responsible for training women's volleyball, women's soccer, men's and women's water polo, women's swimming, women's basketball, and softball.

A native of Huntsville, Ohio, Tracey-Simmons began her career in strength and conditioning as a graduate assistant at Ohio University where she earned a bachelor of science degree in journalism as well as a master's degree in physical education. She was also a four-year letter winner on the OU volleyball team where she played the opposite hitter position from 1993-1996.

She is a Certified Strength and Conditioning Specialist (CSCS) and is Strength & Conditioning Coach Certified (SCCC). She and husband, Matt Simmons, reside in Lexington with their daughter, Piper Rose.



Nathan Schwake
Assistant Director of Marketing

Nathan Schwake is in his third year as the Assistant Director of Marketing and fifth overall in the Marketing and

Promotions department at UK. Schwake is responsible for the marketing and promotion efforts for women's basketball and baseball, as well as assisting with the planning and execution of game-day marketing at all home football and men's basketball games. During his time at UK, he has worked with a variety of other programs including men's and women's soccer, gymnastics, and softball.

Since arriving in Lexington, Schwake has helped transform his assigned sports into national leaders in attendance. Last year, the UK women's basketball program finished the season ranked No. 21 nationally in attendance, and fourth in the Southeastern Conference. In addition to creating ticket campaigns, Schwake oversees many aspects of the game-day experience for fans, special events both in-season and during the off-season, and assists with the team's community outreach.

During his time with the men's soccer team, UK set

attendance records both for a single game (3,327) and season average (1,002 in 2005). Additionally, the 2007 Kentucky baseball team saw a record for season tickets sold while setting single game, series and season attendance marks.

Schwake graduated from Iowa State University in December 2003 with a degree in marketing.



Christian Stefanopoulos

Video Coordinator Women's Basketball

Christian Stefanopoulos begins her

third year with the women's basketball program as the coaching video coordinator. Her job duties include assisting the coaching staff in opponent scouting reports and coordinating all aspects of film exchange and video editing for opponents and team edits.

Prior to UK, Stefanopoulos served as a graduate assistant coach during the 2006-07 season under Coach Matthew Mitchell at Morehead State University. Through the years, she also has worked as a coach at numerous basket-

MEDICAL STAFF



Rob Hosey, M.D. Associate Head

REVIEW

HISTORY

HONORS

OPPONENTS

暠

Associate Head Team Physician



James
Jagger, M.D.
Head Team Physician



Darren
Johnson, M.D.
Professor/Chief of

Orthopaedic Surgery



Jim Madaleno Director of Sports Medicine



Scott Mair, M.D.Asst. Professor of
Orthopedic Surgery



ball camps throughout the country.

As a collegiate player, Stefanopoulos played two seasons at Austin Peay University in Clarksville, Tenn., where she helped the Lady Governors advance to back-to-back (2002-03 and 2003-04) Ohio Valley Conference Tournament Championships, therefore catapulting them into the NCAA Tournament both seasons.

Stefanopoulos transferred to Thomas More College in Crestview Hills, Ky., for her final two years of eligibility where she made an immediate impact on the squad. She earned team captain honors as a senior while leading the Saints to the 2005-06 Presidents' Athletic Conference (PAC) Co-Champions title with a 20-8 overall record. For her efforts, she was named second team All-PAC.

The Florence, Ky., native received her bachelor's degree in exercise science from Thomas More in May of 2006 and is currently working on a master's degree in sports administration at Morehead State.



Amy Tilley Administrative Support Associate

Amy Tilley enters her second year with the UK Athletics Association as the administrative support associate for

women's basketball.

Tilley's duties include assisting with daily recruiting responsibilities and team travel. She maintains the recruiting database and assists with daily administrative operations in the basketball office. Tilley also assists with camp and clinic administration as well as guest team practices and schedules.

Prior to joining the UK Athletics Association staff, Tilley was an accountant for Liberty Alliance Federal Credit Union.

The Somerset, Ky., native is currently pursuing a master's degree in sports leadership and secondary education. Tilley graduated from Kentucky in 2007 with a major in finance and a minor in economics.

Tilley and her husband, Adam, reside in Lexington, Ky., and enjoy spending time with family, going to the lake and playing with their two dogs, Riley and Felix.



Sarah GerichsStudent Athletic Trainer




Kim Irwin
Ticket Office Accountant/
WBB Contact



198

Erin Menard Graduate Assistant Marketing





2008-09 REVIEW



KENTUCKY WOMEN'S BASKETBALL

WILDCATS ADVANCE TO

SCHOOL-RECORD 5TH CONSECUTIVE POSTSEASON TOURNAMENT

Overall Record: 16-16 • SEC Record: 5-9 (T-9th)
School-Record Fifth Consecutive Postseason Appearance
WNIT Second Round

Home: 11-6 • Away: 4-9 • Neutral: 1-1 • Overtime: 1-0

UK Ends Season in WNIT Second Round

Kentucky defeated Chattanooga in a thrilling overtime game 81-76 in the first round of the Women's Invitation Tournament in Lexington.

Point guard Amber Smith – who tied a career high with 17 points – sank eight free throws in the overtime period and forward Victoria Dunlap scored a career-high 24 points to lead UK to the victory.

In the second round, the Wildcats traveled to Madison, Wis.., to face Wisconsin. It was a hard-fought battle that went down to the final minute but the Badgers pulled out a victory on their homecourt, 49-45. Seniors Carly Ormerod and Eleia Roddy led the Wildcats with 11 points apiece while Dunlap grabbed a game-high 12 rebounds to go along with eight points and three blocks.

Mitchell Makes His Mark

Coach Matthew Mitchell captured his 30th win at Kentucky vs. South Carolina on Feb. 5. He did it in only 56 games, becoming the second-fastest coach to reach 30 wins behind Terry Hall who earned it in only 38 games during her first two seasons in 1980 and 1981.



Cats Take Historic Win Over Lady Vols

Kentucky's 66-56 win over No. 13/19 Tennessee on Feb. 19, 2009 marked the Wildcats' first win over the Lady Vols in Memorial Coliseum in 23 years (Jan. 24, 1986). It also was UK's first win over a ranked opponent of the season and marked Matthew Mitchell's fourth career victory over a ranked foe.

The 10-point win was the third-highest margin of victory over the Lady Vols in the all-time series.

Dunlap, Roddy Named All-SEC

Sophomore Victoria Dunlap and senior Eleia Roddy were named to the All-Southeastern Conference second team by the league coaches. Dunlap also was named to the second team by *The Associated Press* while Roddy was an honorable mention.


Dunlap, also an All-SEC freshman team selection, started at forward in all 32 games for the Wildcats. The 6-1 sophomore ranked second in the SEC in rebounding with 9.1 rebounds per game and climbed to No. 7 on UK's single season rebounding list with 290. She was UK's leader in scorer (12.8 points per game), blocks (38) and steals (57). With 13 career double-doubles, including 10 during the 2008-09 season, she charted the second-most double-doubles in the SEC behind Roddy. Dunlap also was named pre-season All-SEC by the league coaches.

Despite four career knee surgeries all on her right knee, Roddy became one of the most dominant post players in the conference. In her final season, she ranked second on the team in scoring (12.1 ppg) and rebounding (8.2 rpg). In the SEC, she ranked 13th overall in scoring, fourth in rebounding (8.3) and fifth in FT percentage (.793). The 6-3 center led the SEC and ranked 13th nationally with 12 double-doubles on the year. With seven straight from Dec. 12-Jan.3, she joined Valerie Still as the only players in school history to chart six or more double-doubles in a row. It marked the sixth consecutive season UK has had at least one player selected to the All-SEC teams.



STAFF

										В	Y	I	H	E	ľ	łl	b	В	Ll	IJ		W	JN	П	BE	:K	8																
1,4	23						 																						/	١٧	era	ge	a	tte	nc	laı	nc	e i	n :	20	80	3-0	9
21		 	 		 			 																					.Uł	('s	na	ati	ona	al a	att	er	nda	an	се	ra	nŀ	kin	ıg
11		 			 																								.Te	ele	vis	ec	l g	am	nes	s (lub	rin	g :	20	80	3-0	9
11		 			 																			.С	0(ub	le	e-d	ouk	ole	s f	or	Εle	eia	R	0	dd	y i	n :	20	80	3-0	9
10].	Do	u	ble	e-c	do	ouk	oles	fc	r۱	/ic	tor	ia	D	un	ıla	p i	n :	20	80	3-0	9
3.			 														.C)p	ро	on	en	ıts	р	la	ye	ed '	th	nat	we	re	ra	ınk	ced	in	th	ne	to	р	25	A	Ρ	рс	Ilc
5.		 			 											.0	ò	ns	se	CL	ιti\	/e	уe	ea	ars	U	ΙK	(h	as	ра	rtic	cip	ate	d	in	р	วร	tse	eas	so	ու	ola	ıy



UK Celebrated National Girls and Women in Sports Day and Alumni Day Against Vanderbilt

Kentucky helped celebrate the 23rd annual National Girls and Women in Sports Day on Sunday, Feb. 8 against Vanderbilt in Memorial Coliseum. Four former standout student-athletes from across the country - Ukari Figgs (Purdue women's basketball), Jenny Dalton Hill (Arizona softball), Passion Richardson (Kentucky track & field), and Ashley Robinson (Tennessee women's basketball) - joined student-athletes from each of UK's female varsity sports teams for a pregame autograph session. A special limited edition poster was given away to the first 1,000 fans.

Cats Win 27th Tournament Title

With the Courtyard LaGuardia Turkey Classic title, UK is now 84-36 all-time in regular-season tournaments. It was UK's 27th tournament title in school history and the first since

All three seniors (Eleia Roddy, Carly Ormerod and Jenn'e Jackson

winning the Wells Fargo New Year's Classic in San Antonio, Texas in 2006.

.....UK's attendance ranking in the SEC

Senior Carly Ormerod was named the Most Valuable Player, marking UK's first MVP award winner since Sarah Elliott was named MVP of the 2005 Pepperdine Thanksgiving Classic. Sophomore point guard Amber Smith was named to the All-Tournament team.

Roddy Ends Career with 16 Double-doubles

Senior Eleia Roddy was a force to reckon with in the paint during the 2008-09 season as she led the Southeastern Conference and ranked 13th nationally with 11 double-doubles. She charted 16 career double-doubles (points/rebounds), which ranks fifth on UK's all-time list.

Ormerod Ranks on Four Career Lists

Despite battling a nagging foot injury in her final two seasons as a Wildcat, point guard Carly Ormerod etched her named in the UK record books, ranking in the top 10 of four career statistical categories. She ranks ninth in three-point field goals made (101), seventh in three-point field goals attempted (315), 10th in three-point field goal percentage (.321) and ninth in assists per game (2.96).

Free-throw Percentage Highest in Four Years

The Wildcats shot 70.7 percent (459-of-649) from the free-throw line, the second-highest percentage in the SEC in 2008-09. It marked the Cats' highest FT percentage since the 2004-05 squad shot 71.6 percent (452-of-631).

graduated from Kentucky. Ormerod and Roddy received their degrees a year ahead of schedule, therefore, UK was the only school in the SEC to boast two or more graduates on its roster last season.

2008-09 HONOR ROLL

All-SEC Team

Victoria Dunlap - Second Team (AP & Coaches); Eleia Roddy - Second Team (Coaches); Honorable Mention (AP)

SEC Player of the Week

Victoria Dunlap (Jan. 5)

UK AD's Honor Roll

Carly Morrow (4.0 GPA)

5EC Academic Honor Roll

Eleia Roddy Carly Morrow Carly Ormerod

SEC Good Works Team

Carly Ormerod

Victory Club's Stephanie Stumbo Award

Carly Ormerod

V Foundation Comeback Award

Eleia Roddy (Finalist)

Courtyard LaGuardia Turkey Classic

Carly Ormerod (MVP)
Amber Smith (All-Tournament Team)



In 2008-09, the Cats ranked 21st nationally and fourth in the SEC in average attendance, averaging 4,423 fans per game. It marked the sixth straight season UK was ranked in the nation's top 25 in average attendance.

2008-09 GAME-BY-GAME RESULTS

Record:	Overall	Home	Away	Neutral
All Games	16-16	11-6	4-9	1-1
Conference	5-9	3-4	2-5	0-0
Non-Conference	11-7	8-2	2-4	1-1

Attendance Summary	Games	Totals	Avg/Game
Home	17	75194	4423
Away	13	50425	3879
Neutral	2	3098	1549
TOTAL	32	128717	4022

Date	Time	Opponent	Result	Score	Attendance	High Points	High Rebounds
11/15/08	2:00 p.m.	MICHIGAN	L	60-70	3836	(19) Dunlap, Victoria	(10) Dunlap, Victoria
11/17/08	7:04 p.m.	CINCINNATI	W	58-55	3715	(22) Dunlap, Victoria	(9) Roddy, Eleia
11/23/08	2:00 p.m.	GEORGE WASHINGTON	W	67-48	3813	(16) Franklin, Amani	(14) Dunlap, Victoria
11/28/08	4:15 p.m.	1 vs. Yale	W	87-82	146	(17) Smith, Amber	(9) Watkins, Lydia
							(17) Ormerod, Carly
11/29/08	4:11 p.m.	1 at Long Island	W	46-43	375	(12) Roddy, Eleia	(9) Roddy, Eleia
12/2/08	7:00 p.m.	at #23/25 Xavier	L	44-67	1018	(13) Franklin, Amani	(8) Dunlap, Victoria
							(8) Roddy, Eleia
12/04/08	7:00 p.m.	at WKU	L	57-66	3171	(16) Franklin, Amani	(11) Roddy, Eleia
12/06/08	2:00 p.m.	FURMAN	W	74-35	4139	(15) Franklin, Amani	(8) Franklin, Amani
							(8) Dunlap, Victoria
12/12/08	7:00 p.m.	ETSU	L	50-59	4531	(13) Roddy, Eleia	(11) Roddy, Eleia
12/14/08	2:05 p.m.	at #12/13 Louisville	L	59-75	16337	(15) Watkins, Lydia	(15) Roddy, Eleia
12/19/08	7:00 p.m.	ALABAMA A&M	W	65-45	4063	(17) Roddy, Eleia	(12) Roddy, Eleia
12/21/08	2:00 p.m.	UC SANTA BARBARA	W	69-58	4032	(20) Franklin, Amani	(10) Roddy, Eleia
12/30/08	7:04 p.m.	IUPUI	W	82-60	4251	(15) Roddy, Eleia	(13) Franklin, Amani
01/01/09	7:00 p.m.	NORTH CAROLINA A&T	W	72-63	3800	(13) Smith, Amber	(12) Dunlap, Victoria
							(13) Roddy, Eleia
01/03/09	2:00 p.m.	at Miami	W	80-55	725	(20) Dunlap, Victoria	(15) Dunlap, Victoria
01/08/09	7:00 p.m.	* at #13/19 Tennessee	L	64-69	12640	(16) Morrow, Carly	(7) Dunlap, Victoria
01/11/09	2:00 p.m.	* ARKANSAS	W	72-63	5570	(16) Franklin, Amani	(12) Roddy, Eleia
01/15/09	6:00 p.m.	* at Alabama	W	67-57	1717	(19) Morrow, Carly	(12) Dunlap, Victoria
	-						(19) Roddy, Eleia
01/18/09	4:08 p.m.	* MISSISSIPPI STATE	L	45-52	4672	(18) Roddy, Eleia	(13) Dunlap, Victoria
01/25/09	1:00 p.m.	* LSU	L	56-59	5027	(22) Roddy, Eleia	(11) Dunlap, Victoria
01/29/09	7:00 p.m.	* at #12/16 Florida	L	59-74	2053	(19) Ormerod, Carly	(12) Dunlap, Victoria
02/01/09	2:00 p.m.	* at Ole Miss	L	60-69	1328	(20) Franklin, Amani	(11) Dunlap, Victoria
02/05/09	7:00 p.m.	* SOUTH CAROLINA	W	61-47	4677	(13) Smith, Amber	(11) Roddy, Eleia
02/08/09	1:08 p.m.	* #20/22 VANDERBILT	L	62-72	6051	(17) Dunlap, Victoria	(9) Dunlap, Victoria
02/12/09	6:00 p.m.	* at #5/4 Auburn	L	69-81	3216	(21) Roddy, Eleia	(10) Roddy, Eleia
02/19/09	7:04 p.m.	* #13/19 TENNESSEE	W	66-56	6868	(18)Franklin, Amani	(15) Dunlap, Victoria
						, ,	(18) Roddy, Eleia
02/22/09	2:00 p.m.	* at LSU	L	56-57	3489	(21) Dunlap, Victoria	(15) Dunlap, Victoria
02/26/09	7:04 p.m.	* GEORGIA	L	57-61	5112	(16) Dunlap, Victoria	(11) Dunlap, Victoria
03/01/09	3:00 p.m.	* at South Carolina	W	70-53	3187	(28) Franklin, Amani	(7) Franklin, Amani
03/05/09	2:30 p.m.	2 vs. Georgia	L	64-82	2952	(20) Roddy, Eleia	(9) Franklin, Amani
03/19/09	7:00 p.m.	3 CHATTANOOGA	WOT	81-76	1037	(24) Dunlap, Victoria	(11) Franklin, Amani
03/22/09	2:00 p.m.	4 at Wisconsin	Ĺ	45-49	1169	(11) Roddy, Eleia	(12) Dunlap, Victoria
	r					. , , , , , , , , , , , , , , , , , , ,	(11) Ormerod, Carly
							, , ,

^{* =} Conference game

^{1 =} Courtyard LaGuardia Turkey Classic (Brooklyn, N.Y.) - Wellness Center

^{2 =} SEC Tournament (North Little Rock, Ark.) - Alltel Arena

^{3 =} WNIT First Round (Lexington, Ky.) - Memorial Coliseum

^{4 =} WNIT Second Round (Madison, Wis.) - Kohl Center



2008-09 FINAL STATISTICS

							R	ecord	: 16-16	Hon	ne: 11-6	Aw	ay: 4-9	Neu	tral: 1	I - 1										
No.	Player	GP	GS	Min	Avg	FG	FGA	Pct	3FG	FGA	Pct	FT	FTA	Pct	Off	Def	Tot	Avg	PF	FO	Α	TO	Blk	Stl	Pts	Avg
34	Dunlap, Victoria	32	32	1054	32.9	162	336	.482	2	8	.250	85	153	.556	116	174	290	9.1	76	0	32	104	38	57	411	12.8
01	Roddy, Eleia	31	31	856	27.6	129	296	.436	0	1	.000	118	150	.787	104	149	253	8.2	96	4	19	73	14	26	376	12.1
25	Franklin, Amani	32	25	905	28.3	123	344	.358	46	125	.368	69	78	.885	49	109	158	4.9	75	1	41	71	9	36	361	11.3
24	Smith, Amber	32	30	1006	31.4	80	251	.319	16	61	.262	72	92	.783	17	53	70	2.2	89	2	114	127	4	30	248	7.8
05	Morrow, Carly	32	14	873	27.3	77	252	.306	48	163	.294	37	47	.787	22	54	76	2.4	45	0	27	50	3	22	239	7.5
00	Ormerod, Carly	25	18	759	30.4	42	149	.282	13	64	.203	49	72	.681	20	68	88	3.5	42	0	67	48	1	21	146	5.8
12	Watkins, Lydia	10	2	165	16.5	21	41	.512	3	11	.273	9	13	.692	12	35	47	4.7	17	0	3	19	3	12	54	5.4
15	Edelen, Brittany	30	6	373	12.4	36	117	.308	11	33	.333	13	28	.464	39	30	69	2.3	36	0	8	28	9	15	96	3.2
32	Bett, Catina	19	0	182	9.6	20	43	.465	0	0	.000	5	12	.417	19	38	57	3.0	28	0	4	21	15	1	45	2.4
21	Jackson, Jenn'e	28	2	218	7.8	19	38	.500	0	0	.000	2	4	.500	23	26	49	1.8	18	0	4	14	17	2	40	1.4
02	Sanders, Jackie	6	0	34	5.7	3	15	.200	2	11	.182	0	0	.000	3	2	5	0.8	3	0	0	3	0	0	8	1.3
	Team														66	85	151	4.7	0			8				
	Totals	32				712	1882	.378	141	477	.296	459	649	.707	490	823	1313	41.0	525	7	319	566	113	222	2024	63.2
	Opponents	32				718	1838	.391	144	457	.315	378	541	.699	390	769	1159	36.2	571	-	330	541	134	245	1958	61.2
Scor	e By Periods:	1st	2nd	ОТ	TOTAL								Dea	dball R	eboun	ds:		OFF	DEF		TOTAL					
Kentı	ucky	907	1102	15	2024								Ken	tucky				85	17		102					_
Oppo	nents	931	1017	10	1958								Opp	onents				53	16		69					

Conference Games Only

															3											
								Recor	d: 5-9	Hom	ne: 3-4	Awa	y : 2-5	Neutr	ral: 0-0)										
No.	Player	GP	GS	Min	Avg	FG	FGA	Pct	3FG	FGA	Pct	FT	FTA	Pct	Off	Def	Tot	Avg	PF	FO	Α	TO	Blk	Stl	Pts	Avg
34	Dunlap, Victoria	14	14	500	35.7	71	155	.458	0	1	.000	41	73	.562	55	83	138	9.9	38	0	10	52	18	20	183	13.1
01	Roddy, Eleia	13	13	367	28.2	62	126	.492	0	1	.000	40	51	.784	35	60	95	7.3	44	2	10	34	4	13	164	12.6
25	Franklin, Amani	14	11	390	27.9	58	147	.395	20	47	.426	32	37	.865	16	41	57	4.1	39	1	20	29	3	16	168	12.0
05	Morrow, Carly	14	6	420	30.0	38	118	.322	24	76	.316	17	21	.810	13	28	41	2.9	20	0	13	28	1	13	117	8.4
24	Smith, Amber	14	13	453	32.4	36	101	.356	8	25	.320	34	43	.791	8	20	28	2.0	37	0	49	51	2	6	114	8.1
00	Ormerod, Carly	14	9	412	29.4	16	65	.246	4	23	.174	31	43	.721	10	45	55	3.9	21	0	41	20	1	12	67	4.8
15	Edelen, Brittany	13	2	137	10.5	11	44	.250	5	14	.357	4	9	.444	7	6	13	1.0	18	0	2	12	2	2	31	2.4
21	Jackson, Jenn'e	13	2	91	7.0	8	19	.421	0	0	.000	0	2	.000	8	13	21	1.6	9	0	1	6	5	1	16	1.2
32	Bett, Catina	4	0	30	7.5	2	4	.500	0	0	.000	0	2	.000	1	5	6	1.5	8	0	0	4	1	1	4	1.0
	Team														29	37	66	4.7	0			3				
	Totals	14				302	779	.388	61	187	.326	199	281	.708	182	338	520	37.1	234	3	146	239	37	84	864	61.7
	Opponents	14				321	800	.401	58	200	.290	170	240	.708	178	330	508	36.3	255	-	156	230	64	115	870	62.1
Sco	re By Periods:	1st	2nd	ОТ	TOTAL								Dea	adball R	Reboun	ds:		OFF	DEF		TOTAL	_				
Ken	tucky	365	499	0	48								Ker	ntucky				40	8		48					
Opp	onents	411	459	0	870								Opp	ponents				25	7		32					

Non-Conference Games Only

								Pacar	 1. 11 ₋ 7	Hom	ne: 8-2	Λωσ	y: 2-4	Nout	ral: 1-	1										
								IXECUIT	a. 11-7	11011	IC. 0-Z	Awa	y. ∠	Neut	iai. 1-	1										
No.	Player	GP	GS	Min	Avg	FG	FGA	Pct	3FG	FGA	Pct	FT	FTA	Pct	Off	Def	Tot	Avg	PF	FO	Α	TO	Blk	Stl	Pts	Avg
34	Dunlap, Victoria	18	18	554	30.8	91	181	.503	2	7	.286	44	80	.550	61	91	152	8.4	38	0	22	52	20	37	228	12.7
01	Roddy, Eleia	18	18	489	27.2	67	170	.394	0	0	.000	78	99	.788	69	89	158	8.8	52	2	9	39	10	13	212	11.8
25	Franklin, Amani	18	14	515	28.6	65	197	.330	26	78	.333	37	41	.902	33	68	101	5.6	36	0	21	42	6	20	193	10.7
24	Smith, Amber	18	17	553	30.7	44	150	.293	8	36	.222	38	49	.776	9	33	42	2.3	52	2	65	76	2	24	134	7.4
00	Ormerod, Carly	11	9	347	31.5	26	84	.310	9	41	.220	18	29	.621	10	23	33	3.0	21	0	26	28	0	9	79	7.2
05	Morrow, Carly	18	8	453	25.2	39	134	.291	24	87	.276	20	26	.769	9	26	35	1.9	25	0	14	22	2	9	122	6.8
12	Watkins, Lydia	10	2	165	16.5	21	41	.512	3	11	.273	9	13	.692	12	35	47	4.7	17	0	3	19	3	12	54	5.4
15	Edelen, Brittany	17	4	236	13.9	25	73	.342	6	19	.316	9	19	.474	32	24	56	3.3	18	0	6	16	7	13	65	3.8
32	Bett, Catina	15	0	152	10.1	18	39	.462	0	0	.000	5	10	.500	18	33	51	3.4	20	0	4	17	14	0	41	2.7
21	Jackson, Jenn'e	15	0	127	8.5	11	19	.579	0	0	.000	2	2	1.000	15	13	28	1.9	9	0	3	8	12	1	24	1.6
02	Sanders, Jackie	6	0	34	5.7	3	15	.200	2	11	.182	0	0	.000	3	2	5	8.0	3	0	0	3	0	0	8	1.3
	Team														37	48	85	4.7	0			5				
	Totals	18				410	1103	.372	80	290	.276	260	368	.707	308	485	793	44.1	291	4	173	327	76	138	1160	64.4
	Opponents	18				397	1038	.382	86	257	.335	208	301	.691	212	439	651	36.2	316	-	174	311	70	130	1088	60.4
Scor	e By Periods:	1st	2nd	ОТ	TOTAL								Dea	dball Re	bound	ds:		OFF	DEF		TOTAL					
Kent	ucky	542	603	15	1160								Ken	tucky				45	9		54					
Oppo	onents	520	558	10	1088								Орр	onents				28	9		37					

SEC Tournament Games Only

Record: 0-1 Home: 0-0 Away: 0-0 Neutral: 0-1

No.	Player	GP	GS	Min	Avg	FG	FGA	Pct	3FG	FGA	Pct	FT	FTA	Pct	Off	Def	Tot	Avg	PF	FO	Α	TO	Blk	Stl	Pts	Avg
01	Roddy, Eleia	1	1	38	38.0	6	16	.375	0	0	.000	8	8	1.000	4	1	5	5.0	1	0	0	3	0	0	20	20.0
25	Franklin, Amani	1	1	38	38.0	5	14	.357	4	8	.500	0	0	.000	6	3	9	9.0	3	0	2	4	0	3	14	14.0
34	Dunlap, Victoria	1	1	37	37.0	4	10	.400	0	0	.000	2	4	.500	3	2	5	5.0	2	0	2	2	0	4	10	10.0
05	Morrow, Carly	1	0	24	24.0	2	6	.333	2	4	.500	4	5	.800	1	1	2	2.0	3	0	2	2	0	1	10	10.0
00	Ormerod, Carly	1	1	31	31.0	3	7	.429	1	3	.333	1	2	.500	2	2	4	4.0	2	0	5	2	0	1	8	8.0
24	Smith, Amber	1	1	29	29.0	1	8	.125	0	3	.000	0	0	.000	0	1	1	1.0	4	0	3	6	1	1	2	2.0
15	Edelen, Brittany	1	0	3	3.0	0	1	.000	0	0	.000	0	0	.000	0	0	0	0.0	0	0	0	0	0	0	0	0.0
	Team														4	2	6	6.0	0			0				
	Totals	1				21	62	.339	7	18	.389	15	19	.789	20	12	32	32.0	15	0	14	19	1	10	64	64.0
	Opponents	1				31	49	.633	7	9	.778	13	16	.813	9	20	29	29.0	16	-	16	21	9	12	82	82.0
Sco	re By Periods:	1st	2nd	TOTAL									Dea	adball R	eboun	ds:		OFF	DEF		TOTAL					
Kent	ucky	30	34	64									Ker	ntucky				4	0		4					
Opp	onents	29	53	82									Op	ponents				0	1		1					

WNIT Games Only

Record: 1-1 Home: 1-0 Away: 0-1 Neutral: 0-0

								_			_			_			_								_	
No.	Player	GP	GS	Min	Avg	FG	FGA	Pct	3FG	FGA	Pct	FT	FTA	Pct	Off	Def	Tot	Avg	PF	FO	Α	TO	Blk	Stl	Pts	Avg
34	Dunlap, Victoria	2	2	70	35.0	14	22	.636	0	0	.000	4	5	.800	7	14	21	10.5	3	0	5	5	4	4	32	16.0
24	Smith, Amber	2	2	80	40.0	7	25	.280	1	5	.200	7	9	.778	0	6	6	3.0	6	0	8	8	0	4	22	11.0
25	Franklin, Amani	2	2	59	29.5	6	26	.231	2	9	.222	6	6	1.000	4	13	17	8.5	7	0	1	4	1	3	20	10.0
01	Roddy, Eleia	2	2	57	28.5	8	15	.533	0	0	.000	3	7	.429	5	10	15	7.5	8	0	0	2	0	1	19	9.5
00	Ormerod, Carly	2	2	77	38.5	5	13	.385	2	6	.333	4	6	.667	1	4	5	2.5	7	0	5	9	0	0	16	8.0
05	Morrow, Carly	2	0	37	18.5	2	10	.200	1	7	.143	5	6	.833	1	3	4	2.0	1	0	0	1	0	1	10	5.0
21	Jackson, Jenn'e	2	0	24	12.0	1	2	.500	0	0	.000	2	2	1.000	2	3	5	2.5	2	0	0	3	3	0	4	2.0
15	Edelen, Brittany	2	0	21	10.5	1	5	.200	1	2	.500	0	0	.000	1	4	5	2.5	2	0	0	1	0	2	3	1.5
	Team														3	4	7	3.5	0			0				
	Totals	2				44	118	.373	7	29	.241	31	41	.756	24	61	85	42.5	36	0	19	33	8	15	126	63.0
Opp	onents	2				45	123	.366	10	29	.345	25	36	.694	24	55	79	39.5	34	-	26	29	6	16	125	62.5

Score By Periods:	1st	2nd	OT	TOTAL	Deadball Rebounds:	OFF	DEF	TOTAL
Kentucky	49	62	15	126	Kentucky	4	1	5
Opponents	50	65	10	125	Opponents	3	1	4



formerly known as the WBCA's "Think Pink"

Join UK Hoops in the fight against breast cancer on Thursday, Feb. 18 vs. Florida at 7 p.m. ET in Memorial Coliseum.

Visit UKathletics.com for more details

Hoops

2008-09 GAME-BY-GAME TEAM STATISTICS

Date	Opponent	Site	Attend	FG	FGA	Pct	3FG	FGA	Pct	FT	FTA	Pct	Off	Def	Tot	Avg	PF	Α	ТО	Blk	Stl	Pts
11/15/08	Kentucky Michigan	Н	3,836	24 23	75 46	.320 .500	2 5	16 13	.125 .385	10 19	14 23	.714 .826	25 7	19 27	44 34	44.0 34.0	21 15	7 6	21 21	3 10	8 1	60 70
11/17/08	Kentucky	Н	3,715	21	64	.328	7	26	.269	9	16	.563	17	23	40	42.0	13	10	9	3	5	58
11,11,00	Cincinnati		0,1.10	21	50	.420	7	19	.368	6	8	.750	7	30	37	35.5	15	9	16	5	2	55
11/23/08	Kentucky	Н	3,813	19	56	.339	4	16	.250	25	30	.833	18	32	50	44.7	19	6	16	4	7	67
11/28/08	George Washington Kentucky	N	146	14 35	49 63	.286	5	14 8	.357	15 14	27 24	.556 .583	10 17	20 29	30 46	33.7 45.0	20	12	18 25	4 8	4 8	48 87
11/20/00	Yale	IN	140	31	71	.437	7	17	.412	13	18	.722	16	17	33	33.5	21	19	18	1	8	82
11/29/08	Kentucky	Α	375	17	61	.279	2	19	.105	10	18	.556	15	26	41	44.2	16	8	12	2	10	46
	Long Island			16	51	.314	1	13	.077	10	18	.556	13	33	46	36.0	19	9	20	0	4	43
12/02/08	Kentucky #23/25 Xavier	Α	1,018	13 24	62 57	.210 .421	5 7	21 17	.238 .412	13 12	16 16	.813 .750	15 8	28 35	43 43	44.0 37.2	11 18	4 15	17 15	6 5	5 5	44 67
12/04/08	Kentucky	Α	3,171	20	64	.313	3	16	.188	14	22	.636	18	34	52	45.1	19	6	19	3	3	57
12/06/08	WKU	Н	4,139	24 28	65 75	.369	7	15 19	.200	15 11	24 11	.625 1.000	14 21	33 25	47 46	38.6 45.2	23 9	7 12	10 7	3 10	8	66 74
12/00/00	Kentucky Furman	П	4,139	13	50	.260	5	12	.417	4	4	1.000	11	23	34	38.0	9	6	23	2	4	35
12/12/09	Kentucky	Н	4,531	22	68	.324	1	10	.100	5	13	.385	23	28	51	45.9	13	6	21	7	8	50
	ETSU			24	67	.358	6	11	.545	5	10	.500	17	28	45	38.8	16	8	16	3	6	59
12/14/08	Kentucky	Α	16,337	21	47	.447	4	13	.308	13	19	.684	15	24	39	45.2	17	8	26	0	4	59 75
12/19/08	#12/13 Louisville Kentucky	Н	4,063	29 22	70 55	.414	3	21 13	.190 .231	13 18	16 25	.813 .720	18 14	16 34	34 48	38.3 45.5	17 18	11 9	9 22	6	14 6	75 65
12/10/00	Alabama A&M		4,000	15	60	.250	5	12	.417	10	15	.667	13	22	35	38.0	21	4	20	1	5	45
12/21/08	Kentucky	Н	4,032	24	54	.444	7	15	.467	14	21	.667	11	25	36	44.7	14	10	22	2	14	69
	UC Santa Barbara			23	52	.442	3	10	.300	9	15	.600	8	23	31	37.4	16	5	23	3	12	58
12/30/08	Kentucky	Н	4,251	29	69	.420	7	15	.467	17	26	.654	24	27	51	45.2	15	15	15	2	13	82
01/01/09	IUPUI Kentucky	Н	3,800	24 18	61 50	.393	5 7	18 20	.278	7 29	12 32	.583	12 13	20 30	32 43	37.0 45.0	21 17	9	18 26	11	9	60 72
01/01/03	North Carolina A&T	- 11	3,000	22	63	.349	3	11	.273	16	22	.727	14	20	34	36.8	21	10	18	0	10	63
01/03/09	Kentucky	Α	725	32	60	.533	4	16	.250	12	21	.571	18	28	46	45.1	15	16	17	3	5	80
	Miami			18	54	.333	3	16	.188	16	21	.762	11	17	28	36.2	14	10	16	3	10	55
01/08/09	Kentucky	Α	12,640	25	55 64	.455	8 6	14	.571	6	9	.667	10	20	30	44.1	20	13	20	3 4	5 9	64
01/11/09	#13/19 Tennessee Kentucky	Н	5,570	22 19	61 59	.361	8	14 19	.429 .421	19 26	25 36	.760 .722	22 15	21 23	43 38	36.6 43.8	11 16	14 11	14 15	5	11	69 72
01/11/00	Arkansas		0,010	22	64	.344	5	21	.238	14	15	.933	16	26	42	36.9	23	6	21	3	9	63
01/15/09	Kentucky	Α	1,717	19	51	.373	4	13	.308	25	30	.833	11	32	43	43.7	14	10	16	2	4	67
	Alabama			24	72	.333	2	21	.095	7	10	.700	19	23	42	37.2	21	5	14	2	4	57
01/18/09	Kentucky	Н	4,572	18 20	57 56	.316 .357	2 6	13 13	.154 .462	7 6	13 12	.538 .500	14 14	24 29	38 43	43.4 37.5	14 15	10 8	13	2 7	2 6	45 52
01/25/09	Mississippi State Kentucky	Н	5,027	21	53	.396	1	15	.067	13	20	.650	9	32	43	43.3	17	7	14	4	3	56
01/20/00	LSU		0,02.	21	57	.368	5	14	.357	12	20	.600	8	28	36	37.5	14	8	7	5	6	59
01/29/09	Kentucky	Α	2,053	18	57	.316	4	16	.250	19	26	.731	15	21	36	43.0	15	12	23	1	10	59
00/04/00	#12/16 Florida	٨	4 200	28	60	.467	6	22	.273	12	17	.706	14	28	42	37.7	24	16	21	8	14	74
02/01/09	Kentucky Ole Miss	Α	1,328	24 24	56 60	.429 .400	8 6	18 13	.444 .462	4 15	8 22	.500 .682	11 16	24 24	35 40	42.6 37.8	16 15	13 16	21 17	6 3	9 13	60 69
02/05/09	Kentucky	Н	4,677	20	54	.370	2	8	.250	19	25	.760	16	33	49	42.9	18	7	21	5	5	61
	South Carolina			13	55	.236	6	17	.353	15	19	.789	11	18	29	37.4	20	6	17	1	9	47
02/08/09	Kentucky	Н	6,051	24	56	.429	4	9	.444	10	18	.556	11	14	25	42.1	22	6	15	1	6	62
02/12/09	#20/22 Vanderbilt Kentucky	Α	3,216	25 26	39 64	.406	6	8 16	.500 .375	18 11	22 14	.818 .786	13	22 18	26 31	36.9 41.7	22 15	10	23 13	3	5 6	72 69
0E/1E/00	#5/4 Auburn	/\	5,210	37	63	.587	1	5	.200	6	8	.750	9	28	37	36.9	15	21	12	7	9	81
02/19/09	Kentucky	Н	6,868	24	54	.444	3	10	.300	15	20	.750	14	24	38	41.5	16	12	18	2	7	66
	#13/19 Tennessee			21	60	.350	1	14	.071	13	17	.765	16	19	35	36.8	20	10	19	6	8	56
02/22/09	Kentucky LSU	Α	3,489	18 22	48 45	.375 .489	3 2	8 4	.375 .500	17 11	24 21	.708 .524	13 6	26 21	39 27	41.4 36.5	20 21	10 13	21 18	0 7	8 12	56 57
02/26/09	Kentucky	Н	5,112	20	64	.409	2	17	.118	15	24	.625	19	25	44	41.5	16	5	16	2	3	57
32,20,00	Georgia		J, 112	21	51	.412	5	12	.417	14	21	.667	7	28	35	36.4	18	11	16	4	6	61
03/01/09	Kentucky	Α	3,187	26	51	.510	6	11	.545	12	14	.857	11	22	33	41.2	15	17	14	3	5	70
00/05/00	South Carolina		0.050	21	57	.368	3	22	.136	8	11	.727	16	15	31	36.2	16	12	17	4	5	53
03/05/09	Kentucky Georgia	N	2,952	21 31	62 49	.339 .633	7 7	18 9	.389 .778	15 13	19 16	.789 .813	20 9	12 20	32 29	40.9 36.0	15 16	14 16	19 21	1 9	10 12	64 82
03/19/09	Kentucky	Н	1,037	30	67	.448	5	17	.294	16	23	.696	13	26	39	40.9	19	13	14	5	10	81
	Chattanooga		.,50.	26	63	.413	8	20	.400	16	20	.800	13	27	40	36.1	18	11	19	1	6	76
03/22/09	Kentucky	Α	1,169	14	51	.275	2	12	.167	15	18	.833	11	35	46	41.0	17	6	19	3	5	45
	Wisconsin			19	60	.317	2	9	.222	9	16	.563	11	28	39	36.2	16	15	10	5	10	49

STAFF

Kentucky Team Highs

2008-09 KENTUCKY SUPERLATIVES

)
Field Goals Made	′
Field Goal Attempts	
)
Field Goal Percentage)
3-PT FG Made)
8 Arkansas (01/11/09)
)
3-PT FG Attempts	
3-PT FG Percentage	
FT Made	
FT Attempts	
FT PCT	
F1 FC1)
Rebounds	
Assists	
Steals	
Blocked Shots	
Turnovers)
)
Fouls	.)
·	<i>'</i>
Opponent Team Highs	
Points	<u> </u>
	′
FG Made	
FG Attempts	
FG PCT	
3-PT FG Made	
3-PT FG Attempts	′
3-PT FG PCT	
FT Made)
19 Michigan (11/15/08	
)
FT Attempts	
FT Attempts)
FT PCT)
FT PCT	(a) (b) (c)
FT PCT	
FT PCT 1.000 (4-4) Furman (12/06/08 Rebounds .47 at WKU (12/04/08 Assists .21 at #5/4 Auburn (02/12/09 Steals .14 at #12/16 Florida (01/29/09	
FT PCT	
FT PCT 1.000 (4-4) Furman (12/06/08 Rebounds .47 at WKU (12/04/08 Assists .21 at #5/4 Auburn (02/12/09 Steals .14 at #12/16 Florida (01/29/09 .14 at #12/13 Louisville (12/14/08 Blocked Shots .11 IUPUI (12/30/08	
FT PCT 1.000 (4-4) Furman (12/06/08 Rebounds .47 at WKU (12/04/08 Assists .21 at #5/4 Auburn (02/12/09 Steals .14 at #12/16 Florida (01/29/09 .14 at #12/13 Louisville (12/14/08 Blocked Shots .11 IUPUI (12/30/08 Turnovers .23 #20/22 Vanderbilt (02/08/09	
FT PCT 1.000 (4-4) Furman (12/06/08 Rebounds .47 at WKU (12/04/08 Assists .21 at #5/4 Auburn (02/12/09 Steals .14 at #12/16 Florida (01/29/09 .14 at #12/13 Louisville (12/14/08 Blocked Shots .11 IUPUI (12/30/08 Turnovers .23 #20/22 Vanderbilt (02/08/09 .23 UC Santa Barbara (12/21/08	
FT PCT	
FT PCT 1.000 (4-4) Furman (12/06/08 Rebounds .47 at WKU (12/04/08 Assists .21 at #5/4 Auburn (02/12/09 Steals .14 at #12/16 Florida (01/29/09 .14 at #12/13 Louisville (12/14/08 Blocked Shots .11 IUPUI (12/30/08 Turnovers .23 #20/22 Vanderbilt (02/08/09 .23 UC Santa Barbara (12/21/08	
FT PCT 1.000 (4-4) Furman (12/06/08 Rebounds 47 at WKU (12/04/08 Assists 21 at #5/4 Auburn (02/12/09 Steals 14 at #12/16 Florida (01/29/09 14 at #12/13 Louisville (12/14/08 Blocked Shots 11 IUPUI (12/30/08 Turnovers 23 #20/22 Vanderbilt (02/08/09 23 UC Santa Barbara (12/21/08 23 Furman (12/06/08 Fouls 24 at #12/16 Florida (01/29/09	
FT PCT	
FT PCT 1.000 (4-4) Furman (12/06/08 Rebounds 47 at WKU (12/04/08 Assists 21 at #5/4 Auburn (02/12/09 Steals 14 at #12/16 Florida (01/29/09 14 at #12/13 Louisville (12/14/08 Blocked Shots 11 IUPUI (12/30/08 Turnovers 23 #20/22 Vanderbilt (02/08/09 23 UC Santa Barbara (12/21/08 23 Furman (12/06/08 Fouls 24 at #12/16 Florida (01/29/09	
FT PCT	
Rebounds	
Rebounds	
FT PCT	
FT PCT	
Rebounds	
FT PCT	
Rebounds	

SEC FINAL 2008-09 STANDINGS

	SEC	Pct.	Home	Away	All	Pct.	Home	Away	Neutral	Last 5	Streak
Auburn*	12-2	.857	7-0	5-2	30-4	.882	12-0	13-3	5-1	3-2	L1
Vanderbilt [^]	10-4	.714	7-0	3-4	26-9	.789	15-1	6-7	5-1	4-1	L1
LSU	10-4	.714	5-2	5-2	19-11	.633	11-7	7-3	1-1	3-2	L1
Florida	9-5	.643	6-1	3-4	24-8	.750	14-1	7-6	3-1	2-3	L1
Tennessee	9-5	.643	7-0	2-5	22-11	.667	13-2	7-7	2-2	3-2	L2
Mississippi State	8-6	.571	4-3	4-3	23-10	.697	12-4	8-5	3-1	3-2	L1
Georgia	7-7	.500	5-2	2-5	18-14	.563	10-3	4-9	4-2	3-2	L2
Arkansas	6-8	.429	3-4	3-4	18-14	.563	12-5	4-7	2-1	2-3	L1
Ole Miss	5-9	.357	4-3	1-6	18-15	.545	12-5	3-8	3-2	2-3	L1
Kentucky	5-9	.357	3-4	2-5	16-16	.500	11-6	4-9	1-1	2-3	L1
South Carolina	2-12	.168	1-6	1-6	10-18	.357	6-9	2-8	2-1	1-4	L4
Alabama	1-13	.071	1-6	0-7	13-17	.433	10-7	2-8	1-2	1-4	L3

*SEC Champions; ^SEC Tournament Champion

SEC COACHES' AWARD

First Team All-SEC

Whitney Boddie, Auburn, DeWanna Bonner, Auburn*, Sha Brooks, Florida*, Marshae Dotson, Florida*, Allison Hightower, LSU*, Bianca Thomas, Ole Miss*, Alexis Rack, Mississippi State*, Christina Wirth, Vanderbilt*

Second Team All-SEC (Coaches)

Ceira Ricketts, Arkansas, Ashley Houts, Georgia, Angel Robinson, Georgia, **Victoria Dunlap, Kentucky, Eleia Roddy, Kentucky,** Angie Bjorklund, Tennessee, Shekinna Stricklen, Tennessee, Merideth Marsh, Vanderbilt, Jennifer Risper, Vanderbilt

SEC All-Freshman (Coaches)

Ericka Russell, Alabama, Lyndsay Harris, Arkansas, Ceira Ricketts, Arkansas, Trumae Lucas, Florida, LaSondra Barrett, LSU*, Lakeisha Sutton, South Carolina*, Shekinna Stricklen, Tennessee*, Glory Johnson, Tennessee

All-Defensive Team

DeWanna Bonner, Auburn, Allison Hightower, LSU, Chanel Mokango, Mississippi State, Armelie Lumanu, Mississippi State, Jennifer Risper, Vanderbilt

SEC Coach of the Year (Coaches)

Nell Fortner, Auburn

SEC Player of the Year (Coaches)

DeWanna Bonner, Auburn

SEC Freshman of the Year (Coaches)

Ceira Ricketts, Arkansas, LaSondra Barrett, LSU

SEC Defensive Player of the Year (Coaches)

Jennifer Risper, Vanderbilt

SEC 6th Woman of the Year (Coaches)

Charity Ford, Arkansas

SEC Scholar-Athlete of the Year (Coaches)

Christina Wirth, Vanderbilt

* = Unanimous Selection

2009 Tournament Results

March 5 - 8

Alltel Arena • North Little Rock, Ark.

Thursday, March 5 • First Round #9 Ole Miss 65, #8 Arkansas 60 #7 Georgia 82, #10 Kentucky 64 #5 Tennessee 68, #12 Alabama 49 #6 Mississippi State 49, #11 South Carolina 39

Friday, March 6 • Second Round #1 Auburn 71, Ole Miss 65 #2 Vanderbilt 69, Georgia 61 #5 Tennessee 71, #4 Florida 67 #3 LSU 63, Mississippi State 58

Saturday, March 7 • Semifinals #1 Auburn 78, #5 Tennessee 58 #2 Vanderbil 61, #3 LSU 47

Sunday, March 8 • Championship #2 Vanderbilt 61, #1 Auburn 54

TOURNAMENT

SEC All-Tournament Team

DeWanna Bonner, Auburn Whitney Boddie, Auburn Angie Bjorklund, Tennessee Jennifer Risper, Vanderbilt Christina Wirth, Vanderbilt (MVP)

Associated Press Awards

AP First Team All-SEC
Whitney Boddie, Auburn
DeWanna Bonner, Auburn*
Sha Brooks, Florida
Allison Hightower, LSU
Christinia Wirth. Vanderbilt

Second Team All-SEC (AP)

Marshae Dotson, Florida Ashley Houts, Georgia

Victoria Dunlap, Kentucky

Bianca Thomas, Ole Miss Alexis Rack, Mississippi State

All-SEC Honorable Mention (AP)

Ceira Ricketts, Arkansas Sherell Hobbs, Auburn Angel Robinson, Georgia Eleia Roddy, Kentucky Shawn Goff, Ole Miss Angie Bjorklund, Tennessee Shekinna Stricklen, Tennessee Jennifer Risper, Vanderbilt

SEC Coach of the Year (AP)

Nell Fortner, Auburn

SEC Player of the Year (AP)

DeWanna Bonner, Auburn

SEC Newcomer of the Year (AP)

Ceira Ricketts, Arkansas

* = Unanimous Selection

2009 SEC GOOD WORKS TEAM

Tierney Jenkins, Alabama Charity Ford, Arkansas DeWanna Bonner, Auburn Sha Brooks, Florida Angel Robinson, Georgia Carly Ormerod,

Kentucky

Kristen Morris, LSU Shawn Goff, Ole Miss Robin Porter, Mississippi State Demetress Adams, South Carolina Alex Fuller, Tennessee Christina Wirth, Vanderbilt STAFF

HISTORY

Ę



SEC FINAL INDIVIDUAL STATISTICS-ALL GAMES

Scoring							
Player-Team	CL	G	FG	3FG	FT	Pts	Avg
 DeWanna Bonner-AU 	SR	34	239	20	218	716	21.1
Christina Wirth-VU	SR	35	212	80	78	582	16.6
3. Sha Brooks-UF	SR	32	171	48	135	525	16.4
Bianca Thomas-UM Allison Hightower-LS	JR JR	33 30	174 184	73 8	99 71	520 447	15.8 14.9
Allison Frightower-L3 Alexis Rack-MS	JR	33	155	86	95	491	14.9
7. Marshae Dotson-UF	SR	32	181	0	85	447	14.0
Shawn Goff-UM	SR	30	159	1	95	414	13.8
Shekinna Stricklen-UT	FR	32	153	32	86	424	13.3
10. Victoria Dunlap-UK	SO	32	162	2	85	411	12.8
 Ceira Ricketts-AR Angie Bjorklund-UT 	FR SO	32 28	156 122	12 62	78 38	402 344	12.6 12.3
13. Eleia Roddy-UK	SR	31	129	0	118	376	12.1
14. Ashley Houts-UG	JR	32	129	39	88	385	12.0
15. Sherell Hobbs-AU	SR	34	145	23	94	407	12.0
16. Angel Robinson-UG	JR	32	147	4	71	369	11.5
 Hannah Tuomi-VU LaSondra Barrett-LS 	SO FR	28 30	143 128	0	34 86	320 342	11.4 11.4
19. Amani Franklin-UK	JR	32	123	46	69	361	11.3
20. Whitney Boddie-AU	SR	33	154	0	61	369	11.2
21. Alli Smalley-AU	SO	34	141	68	28	378	11.1
22. Tierney Jenkins-UA	SO	30	124	2	83	333	11.1
23. Lakeisha Sutton-SC	FR	28	108	15	77	308	11.0
24. Armelie Lumanu-MS	JR	33	138	15	62	353	10.7
Rebounding			055	P	TAT	A 10	
Player-Team 1. Angel Robinson-UG	CL JR	G 32	OFF 95	DEF 203	TOT 298	Avg/G 9.3	
2. Victoria Dunlap-UK	SO	32	116	174	290	9.1	
DeWanna Bonner-AU	SR	34	103	186	289	8.5	
4. Eleia Roddy-UK	SR	31	104	149	253	8.2	
Whitney Jones-AR	SR	32	103	144	247	7.7	
6. Tierney Jenkins-UA	SO	30	94	128	222	7.4	
7. Glory Johnson-UT	FR SR	33 32	105 97	131 123	236 220	7.2 6.9	
Marshae Dotson-UF Shawn Goff-UM	SR	30	72	123	198	6.6	
10. Ceira Ricketts-AR	FR	32	65	137	202	6.3	
Field Goal PCT (M	in 2 f	1 m=	do no	r aama			
Player-Team	CL	G	FG	FGA	Pct		
Player-Team 1. Marshae Dotson-UF	CL SR	G 32	FG 181	FGA 300	Pct .603		
Player-Team 1. Marshae Dotson-UF 2. Hannah Tuomi-VU	CL SR SO	G 32 28	FG 181 143	FGA 300 253	Pct .603 .565		
Player-Team 1. Marshae Dotson-UF 2. Hannah Tuomi-VU 3. Victoria Dunlap-UK	CL SR SO SO	G 32 28 32	FG 181 143 162	FGA 300 253 336	Pct .603 .565 . 482		
Player-Team 1. Marshae Dotson-UF 2. Hannah Tuomi-VU 3. Victoria Dunlap-UK 4. DeWanna Bonner-AU	CL SR SO SO SR	G 32 28 32 34	FG 181 143 162 239	FGA 300 253 336 496	Pct .603 .565 . 482 .482		
Player-Team 1. Marshae Dotson-UF 2. Hannah Tuomi-VU 3. Victoria Dunlap-UK	CL SR SO SO	G 32 28 32	FG 181 143 162	FGA 300 253 336	Pct .603 .565 . 482		
Player-Team 1. Marshae Dotson-UF 2. Hannah Tuomi-VU 3. Victoria Dunlap-UK 4. DeWanna Bonner-AU 5. Allison Hightower-LS 6. Bianca Thomas-UM	CL SR SO SO SR JR	G 32 28 32 34 30	FG 181 143 162 239 184	FGA 300 253 336 496 403	Pct .603 .565 . 482 .482 .457		
Player-Team 1. Marshae Dotson-UF 2. Hannah Tuomi-VU 3. Victoria Dunlap-UK 4. DeWanna Bonner-AU 5. Allison Hightower-LS 6. Bianca Thomas-UM	CL SR SO SO SR JR JR	G 32 28 32 34 30 33	FG 181 143 162 239 184 73	FGA 300 253 336 496 403 207	Pct .603 .565 . 482 .482 .457		
Player-Team 1. Marshae Dotson-UF 2. Hannah Tuomi-VU 3. Victoria Dunlap-UK 4. DeWanna Bonner-AU 5. Allison Hightower-LS 6. Bianca Thomas-UM	CL SR SO SO SR JR	G 32 28 32 34 30	FG 181 143 162 239 184	FGA 300 253 336 496 403	Pct .603 .565 . 482 .482 .457		
Player-Team 1. Marshae Dotson-UF 2. Hannah Tuomi-VU 3. Victoria Dunlap-UK 4. DeWanna Bonner-AU 5. Allison Hightower-LS 6. Bianca Thomas-UM Assists Player-Team 1. Whitney Boddie-AU 2. Shantell Black-UM	CL SR SO SO SR JR JR CL SR JR	G 32 28 32 34 30 33 G 33 33	FG 181 143 162 239 184 73 Assists 262 182	FGA 300 253 336 496 403 207 Avg/G 7.94 5.52	Pct .603 .565 . 482 .482 .457		
Player-Team 1. Marshae Dotson-UF 2. Hannah Tuomi-VU 3. Victoria Dunlap-UK 4. DeWanna Bonner-AU 5. Allison Hightower-LS 6. Bianca Thomas-UM Assists Player-Team 1. Whitney Boddie-AU 2. Shantell Black-UM 3. Ashley Houts-UG	CL SR SO SR JR CL SR JR JR	G 32 28 32 34 30 33 33 33 32	FG 181 143 162 239 184 73 Assists 262 182 151	FGA 300 253 336 496 403 207 Avg/G 7.94 5.52 4.72	Pct .603 .565 . 482 .482 .457		
Player-Team 1. Marshae Dotson-UF 2. Hannah Tuomi-VU 3. Victoria Dunlap-UK 4. DeWanna Bonner-AU 5. Allison Hightower-LS 6. Bianca Thomas-UM Assists Player-Team 1. Whitney Boddie-AU 2. Shantell Black-UM 3. Ashley Houts-UG 4. Sha Brooks-UF	CL SR SO SO SR JR JR CL SR JR SR	G 32 28 32 34 30 33 33 32 32 32	FG 181 143 162 239 184 73 Assists 262 182 151 149	FGA 300 253 336 496 403 207 Avg/G 7.94 5.52 4.72 4.66	Pct .603 .565 . 482 .482 .457		
Player-Team 1. Marshae Dotson-UF 2. Hannah Tuomi-VU 3. Victoria Dunlap-UK 4. DeWanna Bonner-AU 5. Allison Hightower-LS 6. Bianca Thomas-UM Assists Player-Team 1. Whitney Boddie-AU 2. Shantell Black-UM 3. Ashley Houts-UG 4. Sha Brooks-UF 5. Alexis Rack-MS	CL SR SO SR JR JR CL SR JR SR JR	G 32 28 32 34 30 33 33 32 32 32 33	FG 181 143 162 239 184 73 Assists 262 182 151 149 142	FGA 300 253 336 496 403 207 Avg/G 7.94 5.52 4.72 4.66 4.30	Pct .603 .565 . 482 .482 .457		
Player-Team 1. Marshae Dotson-UF 2. Hannah Tuomi-VU 3. Victoria Dunlap-UK 4. DeWanna Bonner-AU 5. Allison Hightower-LS 6. Bianca Thomas-UM Assists Player-Team 1. Whitney Boddie-AU 2. Shantell Black-UM 3. Ashley Houts-UG 4. Sha Brooks-UF	CL SR SO SO SR JR JR CL SR JR SR	G 32 28 32 34 30 33 33 32 32 32	FG 181 143 162 239 184 73 Assists 262 182 151 149	FGA 300 253 336 496 403 207 Avg/G 7.94 5.52 4.72 4.66	Pct .603 .565 . 482 .482 .457		
Player-Team 1. Marshae Dotson-UF 2. Hannah Tuomi-VU 3. Victoria Dunlap-UK 4. DeWanna Bonner-AU 5. Allison Hightower-LS 6. Bianca Thomas-UM Assists Player-Team 1. Whitney Boddie-AU 2. Shantell Black-UM 3. Ashley Houts-UG 4. Sha Brooks-UF 5. Alexis Rack-MS 6. Dedrea Magee-UA 7. Ceira Ricketts-AR 8. Jence Rhoads-VU	CL SR S S S R R R CL R R R R R R R R S CL R R R R R R R S CL R R R R R R S CL R R R R R R R R R R R R R R R R R R	G 32 28 32 34 30 33 33 32 32 33 30 32 35	FG 181 143 162 239 184 73 Assists 262 182 151 149 142 124 125 132	FGA 300 253 336 496 403 207 Avg/G 7.94 5.52 4.72 4.66 4.30 4.13 3.91 3.77	Pct .603 .565 . 482 .482 .457		
Player-Team 1. Marshae Dotson-UF 2. Hannah Tuomi-VU 3. Victoria Dunlap-UK 4. DeWanna Bonner-AU 5. Allison Hightower-LS 6. Bianca Thomas-UM Assists Player-Team 1. Whitney Boddie-AU 2. Shantell Black-UM 3. Ashley Houts-UG 4. Sha Brooks-UF 5. Alexis Rack-MS 6. Dedrea Magee-UA 7. Ceira Ricketts-AR 8. Jence Rhoads-VU 9. Armelie Lumanu-MS	CL SR SO SR JR JR SR JR	G 32 28 34 30 33 33 32 32 33 30 32 35 33	FG 181 143 162 239 184 73 Assists 262 181 149 142 124 125 132 118	FGA 300 253 336 496 403 207 Avg/G 7.94 5.52 4.72 4.66 4.30 4.13 3.77 3.58	Pct .603 .565 . 482 .482 .457		
Player-Team 1. Marshae Dotson-UF 2. Hannah Tuomi-VU 3. Victoria Dunlap-UK 4. DeWanna Bonner-AU 5. Allison Hightower-LS 6. Bianca Thomas-UM Assists Player-Team 1. Whitney Boddie-AU 2. Shantell Black-UM 3. Ashley Houts-UG 4. Sha Brooks-UF 5. Alexis Rack-MS 6. Dedrea Magee-UA 7. Ceira Ricketts-AR 8. Jence Rhoads-VU	CL SR S S S R R R CL R R R R R R R R S CL R R R R R R R S CL R R R R R R S CL R R R R R R R R R R R R R R R R R R	G 32 28 32 34 30 33 33 32 32 33 30 32 35	FG 181 143 162 239 184 73 Assists 262 182 151 149 142 124 125 132	FGA 300 253 336 496 403 207 Avg/G 7.94 5.52 4.72 4.66 4.30 4.13 3.91 3.77	Pct .603 .565 . 482 .482 .457		
Player-Team 1. Marshae Dotson-UF 2. Hannah Tuomi-VU 3. Victoria Dunlap-UK 4. DeWanna Bonner-AU 5. Allison Hightower-LS 6. Bianca Thomas-UM ASSISTS Player-Team 1. Whitney Boddie-AU 2. Shantell Black-UM 3. Ashley Houts-UG 4. Sha Brooks-UF 5. Alexis Rack-MS 6. Dedrea Magee-UA 7. Ceira Ricketts-AR 8. Jence Rhoads-VU 9. Armelie Lumanu-MS 10. Amber Smith-UK Free Throw PCT (I	CL SROSO SR JR CL SRRJR SR JR FSO JR SO JR	G 32 28 34 30 33 33 32 32 35 33 32 2 2 2 5 32 2 5 5 33 32 2 5 5 33 32 5 5 33 32 5 5 6 6 7 6 7 6 7 6 7 6 7 6 7 6 7 6 7 6	FG 181 143 162 239 184 73 Assists 262 182 151 149 142 124 125 132 118 114 ade p	FGA 300 253 336 496 403 207 Avg/G 7.94 5.52 4.72 4.66 4.30 3.91 3.77 3.58 3.56	Pct .603 .565 .482 .482 .457 .353		
Player-Team 1. Marshae Dotson-UF 2. Hannah Tuomi-VU 3. Victoria Dunlap-UK 4. DeWanna Bonner-AU 5. Allison Hightower-LS 6. Bianca Thomas-UM Assists Player-Team 1. Whitney Boddie-AU 2. Shantell Black-UM 3. Ashley Houts-UG 4. Sha Brooks-UF 5. Alexis Rack-MS 6. Dedrea Magee-UA 7. Ceira Ricketts-AR 8. Jence Rhoads-VU 9. Armelie Lumanu-MS 10. Amber Smith-UK Free Throw PCT (I	CL SROSO SR JR CL SR JR SR JR FSO JR SO VIII.	G 32 28 32 34 30 33 33 32 32 35 33 32 SLD m	FG 181 143 162 239 184 73 Assists 262 182 151 149 142 125 132 118 114 ARCH PTM	FGA 300 253 336 496 403 207 Avg/G 7.94 5.52 4.72 4.66 4.30 4.13 3.91 3.77 3.58 3.56	Pct .603 .565 .482 .482 .457 .353		
Player-Team 1. Marshae Dotson-UF 2. Hannah Tuomi-VU 3. Victoria Dunlap-UK 4. DeWanna Bonner-AU 5. Allison Hightower-LS 6. Bianca Thomas-UM ASSISTS Player-Team 1. Whitney Boddie-AU 2. Shantell Black-UM 3. Ashley Houts-UG 4. Sha Brooks-UF 5. Alexis Rack-MS 6. Dedrea Magee-UA 7. Ceira Ricketts-AR 8. Jence Rhoads-VU 9. Armelie Lumanu-MS 10. Amber Smith-UK Free Throw PCT (IP) Player-Team 1. DeWanna Bonner-AU	CL SRO SO SR JR R CL SR JR SR JR FRO JR SO JR SO JR CL SR JR FRO JR SO J	G 32 28 32 34 30 33 33 32 32 35 33 32 9.2 0 m	Assists 262 182 151 149 142 125 132 118 114	FGA 300 253 336 496 403 207 Avg/G 7.94 5.52 4.72 4.66 4.30 4.13 3.91 3.77 3.58 3.56 EF GAT	Pct .603 .565 .482 .482 .457 .353		
Player-Team 1. Marshae Dotson-UF 2. Hannah Tuomi-VU 3. Victoria Dunlap-UK 4. DeWanna Bonner-AU 5. Allison Hightower-LS 6. Bianca Thomas-UM Assists Player-Team 1. Whitney Boddie-AU 2. Shantell Black-UM 3. Ashley Houts-UG 4. Sha Brooks-UF 5. Alexis Rack-MS 6. Dedrea Magee-UA 7. Ceira Ricketts-AR 8. Jence Rhoads-VU 9. Armelie Lumanu-MS 10. Amber Smith-UK Free Throw PCT (I) Player-Team 1. DeWanna Bonner-AU 2. Alexis Rack-MS	CL SRO SO SR JRR CL SRR JRR FSO R SO JR CL SRR JRR FSO R SO JR CL SR JR SO JR CL SR JR	G 32 28 32 34 30 33 33 32 32 35 33 32 35 33 32 35 33 32 35 33 32 35 33 32 35 33 32 35 33 32	Assists 262 182 151 149 142 125 132 114 114 218 218 295	FGA 300 253 336 496 403 207 Avg/G 7.94 5.52 4.72 4.66 4.30 3.91 3.77 3.58 3.56 EF GAIL 14	Pct .603 .565 .482 .482 .457 .353 Pct .845 .833		
Player-Team 1. Marshae Dotson-UF 2. Hannah Tuomi-VU 3. Victoria Dunlap-UK 4. DeWanna Bonner-AU 5. Allison Hightower-LS 6. Bianca Thomas-UM ASSISTS Player-Team 1. Whitney Boddie-AU 2. Shantell Black-UM 3. Ashley Houts-UG 4. Sha Brooks-UF 5. Alexis Rack-MS 6. Dedrea Magee-UA 7. Ceira Ricketts-AR 8. Jence Rhoads-VU 9. Armelie Lumanu-MS 10. Amber Smith-UK Free Throw PCT (IP) Player-Team 1. DeWanna Bonner-AU	CL SRO SO SR JR R CL SR JR SR JR FRO JR SO JR SO JR CL SR JR FRO JR SO J	G 32 28 32 34 30 33 33 32 32 35 33 32 9.2 0 m	Assists 262 182 151 149 142 125 132 118 114	FGA 300 253 336 496 403 207 Avg/G 7.94 5.52 4.72 4.66 4.30 4.13 3.91 3.77 3.58 3.56 EF GAT	Pct .603 .565 .482 .482 .457 .353		
Player-Team 1. Marshae Dotson-UF 2. Hannah Tuomi-VU 3. Victoria Dunlap-UK 4. DeWanna Bonner-AU 5. Allison Hightower-LS 6. Bianca Thomas-UM Assists Player-Team 1. Whitney Boddie-AU 2. Shantell Black-UM 3. Ashley Houts-UG 4. Sha Brooks-UF 5. Alexis Rack-MS 6. Dedrea Magee-UA 7. Ceira Ricketts-AR 8. Jence Rhoads-VU 9. Armelie Lumanu-MS 10. Amber Smith-UK Free Throw PCT [IP) Player-Team 1. DeWanna Bonner-AU 2. Alexis Rack-MS 3. Bianca Thomas-UM 4. Sha Brooks-UF 5. Eleia Roddy-UK	CLRSOSSRIR CLRRRRRRRSORS CLRRRRRRRSORS SRIP CLRRRRRRRSORS SRIP CLRRRRRRR SR	G 32 28 32 34 30 33 32 32 35 33 32 9.	Assists 262 182 151 149 142 125 138 114 PTM 218 95 99 135 118	FGA 300 253 336 496 403 207 Avg/G 7.94 5.52 4.72 4.66 4.30 4.13 3.91 3.77 3.58 3.56 EF GAT 114 120 171 150	Pct .603 .565 .482 .482 .457 .353 Pct .845 .833 .825 .789 .787		
Player-Team 1. Marshae Dotson-UF 2. Hannah Tuomi-VU 3. Victoria Dunlap-UK 4. DeWanna Bonner-AU 5. Allison Hightower-LS 6. Bianca Thomas-UM Assists Player-Team 1. Whitney Boddie-AU 2. Shantell Black-UM 3. Ashley Houts-UG 4. Sha Brooks-UF 5. Alexis Rack-MS 6. Dedrea Magee-UA 7. Ceira Ricketts-AR 8. Jence Rhoads-VU 9. Armelie Lumanu-MS 10. Amber Smith-UK Free Throw PCT (I) Player-Team 1. DeWanna Bonner-AU 2. Alexis Rack-MS 3. Bianca Thomas-UM 4. Sha Brooks-UF 5. Eleia Roddy-UK 6. Ashley Houts-UG	CL SROSO SR JRR CLR JRRR JRR SOR CLR JRRR SR JR SR JR SR JR SR JR	G 32 28 32 34 30 33 32 32 35 33 32 32 35 33 32 32 31 32 31 32	Assists 262 182 151 149 142 125 132 114 214 215 134 218 95 99 135 118 88	FGA 300 253 336 496 403 207 Avg/G 7.94 5.52 4.72 4.66 4.30 3.91 3.77 3.58 3.56 EF Gall 120 171 150 113	Pct .603 .565 .482 .482 .457 .353 Pct .845 .833 .825 .789 .787 .779		
Player-Team 1. Marshae Dotson-UF 2. Hannah Tuomi-VU 3. Victoria Dunlap-UK 4. DeWanna Bonner-AU 5. Allison Hightower-LS 6. Bianca Thomas-UM ASSISTS Player-Team 1. Whitney Boddie-AU 2. Shantell Black-UM 3. Ashley Houts-UG 4. Sha Brooks-UF 5. Alexis Rack-MS 6. Dedrea Magee-UA 7. Ceira Ricketts-AR 8. Jence Rhoads-VU 9. Armelie Lumanu-MS 10. Amber Smith-UK Free Throw PCT [IIII] Player-Team 1. DeWanna Bonner-AU 2. Alexis Rack-MS 3. Bianca Thomas-UM 4. Sha Brooks-UF 5. Eleia Roddy-UK 6. Ashley Houts-UG 7. Shekinna Stricklen-UT	CL S S S S S R R CL S R R R R R S R S S S CL S R R R R S R R R R S R R R R R R R R	G 32 28 32 34 30 33 33 32 32 35 33 32 32 35 33 32 32 35 33 32 32 35 33 32 32 32 31 32 32 32 32	Assists 262 182 151 149 142 124 125 132 118 114 214 215 132 118 215 114 218 215 114 218 88 86	FGA 300 253 336 496 403 207 Avg/G 7.94 5.52 4.72 4.66 4.30 3.91 3.77 3.58 3.56 FTA 258 114 120 171 150 113 113 113	Pct .603 .565 .482 .482 .457 .353 Pet .845 .833 .825 .789 .787 .779 .761		
Player-Team 1. Marshae Dotson-UF 2. Hannah Tuomi-VU 3. Victoria Dunlap-UK 4. DeWanna Bonner-AU 5. Allison Hightower-LS 6. Bianca Thomas-UM ASSISTS Player-Team 1. Whitney Boddie-AU 2. Shantell Black-UM 3. Ashley Houts-UG 4. Sha Brooks-UF 5. Alexis Rack-MS 6. Dedrea Magee-UA 7. Ceira Ricketts-AR 8. Jence Rhoads-VU 9. Armelie Lumanu-MS 10. Amber Smith-UK Free Throw PCT (I Player-Team 1. DeWanna Bonner-AU 2. Alexis Rack-MS 3. Bianca Thomas-UM 4. Sha Brooks-UF 5. Eleia Roddy-UK 6. Ashley Houts-UG 7. Shekinna Stricklen-UT 8. Jennifer Risper-VU	CLSSON SERRES CLSRIFFS SERVERS	G 32 28 32 34 30 33 32 32 35 33 32 2 31 32 32 35 35	Assists 262 181 149 142 124 125 132 118 114 218 95 99 135 118 88 86 92	FGA 300 253 336 496 403 207 Avg/G 7.94 5.52 4.72 4.66 4.30 3.77 3.58 3.56 FTA 258 114 120 171 150 113 123	Pct .603 .565 .482 .482 .457 .353 .565 .882 .825 .789 .787 .779 .761 .748		
Player-Team 1. Marshae Dotson-UF 2. Hannah Tuomi-VU 3. Victoria Dunlap-UK 4. DeWanna Bonner-AU 5. Allison Hightower-LS 6. Bianca Thomas-UM ASSISTS Player-Team 1. Whitney Boddie-AU 2. Shantell Black-UM 3. Ashley Houts-UG 4. Sha Brooks-UF 5. Alexis Rack-MS 6. Dedrea Magee-UA 7. Ceira Ricketts-AR 8. Jence Rhoads-VU 9. Armelie Lumanu-MS 10. Amber Smith-UK Free Throw PCT (I) Player-Team 1. DeWanna Bonner-AU 2. Alexis Rack-MS 3. Bianca Thomas-UM 4. Sha Brooks-UF 5. Eleia Roddy-UK 6. Ashley Houts-UG 7. Shekinna Stricklen-UT 8. Jennifer Risper-VU 9. LaSondra Barrett-LS	CL S S S S S R R CL S R R R R R S R S S S CL S R R R R S R R R R S R R R R R R R R	G 32 28 32 34 30 33 33 32 32 35 33 32 32 35 33 32 32 35 33 32 32 35 33 32 32 32 31 32 32 32 32	Assists 262 182 151 149 142 124 125 132 118 114 214 215 132 118 215 114 218 215 114 218 88 86	FGA 300 253 336 496 403 207 Avg/G 7.94 5.52 4.72 4.66 4.30 3.91 3.77 3.58 3.56 FTA 258 114 120 171 150 113 113 113	Pct .603 .565 .482 .482 .457 .353 Pet .845 .833 .825 .789 .787 .779 .761		
Player-Team 1. Marshae Dotson-UF 2. Hannah Tuomi-VU 3. Victoria Dunlap-UK 4. DeWanna Bonner-AU 5. Allison Hightower-LS 6. Bianca Thomas-UM ASSISTS Player-Team 1. Whitney Boddie-AU 2. Shantell Black-UM 3. Ashley Houts-UG 4. Sha Brooks-UF 5. Alexis Rack-MS 6. Dedrea Magee-UA 7. Ceira Ricketts-AR 8. Jence Rhoads-VU 9. Armelie Lumanu-MS 10. Amber Smith-UK Free Throw PCT (I) Player-Team 1. DeWanna Bonner-AU 2. Alexis Rack-MS 3. Bianca Thomas-UM 4. Sha Brooks-UF 5. Eleia Roddy-UK 6. Ashley Houts-UG 7. Shekinna Stricklen-UT 8. Jennifer Risper-VU 9. LaSondra Barrett-LS	CL S S S S R R R CL S R R R R R R R R R R R R R R R R R R	G 32 28 32 34 30 33 33 32 32 35 33 32 32 35 33 32 32 35 33 32 32 35 33 32 32 35 30	Assists 262 184 73 Assists 262 182 151 149 142 124 125 132 118 114 FTM 218 95 99 135 118 88 86 92 86	FGA 300 253 336 496 403 207 Avg/G 7.94 5.52 4.72 4.66 4.30 3.91 3.77 3.58 3.56 FTA 258 114 120 171 150 113 113 123 119	Pct .603 .565 .482 .482 .457 .353 .565 .882 .825 .789 .787 .779 .761 .748		
Player-Team 1. Marshae Dotson-UF 2. Hannah Tuomi-VU 3. Victoria Dunlap-UK 4. DeWanna Bonner-AU 5. Allison Hightower-LS 6. Bianca Thomas-UM Assists Player-Team 1. Whitney Boddie-AU 2. Shantell Black-UM 3. Ashley Houts-UG 4. Sha Brooks-UF 5. Alexis Rack-MS 6. Dedrea Magee-UA 7. Ceira Ricketts-AR 8. Jence Rhoads-VU 9. Armelie Lumanu-MS 10. Amber Smith-UK Free Throw PCT [III] Player-Team 1. DeWanna Bonner-AU 2. Alexis Rack-MS 3. Bianca Thomas-UM 4. Sha Brooks-UF 5. Eleia Roddy-UK 6. Ashley Houts-UG 7. Shekinna Stricklen-UT 8. Jennifer Risper-VU 9. LaSondra Barrett-LS Steals Player-Team	CL SRO SO SR JRR CL SRR JRR SO SO SR JRR CL SRR JRR SO SO SR JRR SR JRR SR JRR SR JRR SR SR JRR SR SR CL CL	G 32 28 32 34 30 33 33 32 32 35 30 32 32 35 30 G	FG 181 143 162 239 184 73 Assists 262 182 151 149 142 125 132 118 114 ETM FTM 218 95 99 135 118 88 86 92 86 Steals	FGA 300 253 336 496 403 207 Avg/G 7.94 5.52 4.72 4.66 4.30 4.13 3.91 3.75 ETA 258 114 120 171 150 113 113 1123 119 Avg/G	Pct .603 .565 .482 .482 .457 .353 .565 .882 .825 .789 .787 .779 .761 .748		
Player-Team 1. Marshae Dotson-UF 2. Hannah Tuomi-VU 3. Victoria Dunlap-UK 4. DeWanna Bonner-AU 5. Allison Hightower-LS 6. Bianca Thomas-UM Assists Player-Team 1. Whitney Boddie-AU 2. Shantell Black-UM 3. Ashley Houts-UG 4. Sha Brooks-UF 5. Alexis Rack-MS 6. Dedrea Magee-UA 7. Ceira Ricketts-AR 8. Jence Rhoads-VU 9. Armelie Lumanu-MS 10. Amber Smith-UK Free Throw PCT (I) Player-Team 1. DeWanna Bonner-AU 2. Alexis Rack-MS 3. Bianca Thomas-UM 4. Sha Brooks-UF 5. Eleia Roddy-UK 6. Ashley Houts-UG 7. Shekinna Stricklen-UT 8. Jennifer Risper-VU 9. LaSondra Barrett-LS Steals Player-Team 1. Ceira Ricketts-AR 2. Jennifer Risper-VU	CL S S S S R R R CL S R R R R R R R R R R R R R R R R R R	G 32 28 32 34 30 33 32 32 35 33 32 32 31 32 32 35 30 G G 32 35 30 G G 32 35	Assists 262 182 151 149 142 125 132 114 114 218 95 99 135 118 88 86 92 86 Steals 82 81	FGA 300 253 336 496 403 207 Avg/G 7.94 5.52 4.72 4.66 4.30 3.91 3.77 3.58 3.56 FTA 258 114 120 171 150 113 113 123 119	Pct .603 .565 .482 .482 .457 .353 .565 .882 .825 .789 .787 .779 .761 .748		
Player-Team 1. Marshae Dotson-UF 2. Hannah Tuomi-VU 3. Victoria Dunlap-UK 4. DeWanna Bonner-AU 5. Allison Hightower-LS 6. Bianca Thomas-UM Assists Player-Team 1. Whitney Boddie-AU 2. Shantell Black-UM 3. Ashley Houts-UG 4. Sha Brooks-UF 5. Alexis Rack-MS 6. Dedrea Magee-UA 7. Ceira Ricketts-AR 8. Jence Rhoads-VU 9. Armelie Lumanu-MS 10. Amber Smith-UK Free Throw PCT (I) Player-Team 1. DeWanna Bonner-AU 2. Alexis Rack-MS 3. Bianca Thomas-UM 4. Sha Brooks-UF 5. Eleia Roddy-UK 6. Ashley Houts-UG 7. Shekinna Stricklen-UT 8. Jennifer Risper-VU 9. LaSondra Barrett-LS Steals Player-Team 1. Ceira Ricketts-AR 2. Jennifer Risper-VU 3. Shantell Black-UM	CLSROSOSRRR CLSRRRRRSORSOLS CLSRRSRR CLSRRSR CLSRRRRRRR CLSRRRRRRRRRR	G 32 28 32 34 30 33 33 32 32 35 33 32 32 35 33 30 32 35 35 30 32 35 35 30 32 35 35 30	FG 181 143 162 239 184 73 Assists 262 182 151 149 142 125 132 118 114 FTM 218 88 86 92 86 Steals 82 81 73	FGA 300 253 336 496 403 207 Avg/G 7.94 5.52 4.72 4.66 4.30 3.77 3.58 3.56 FTA 258 114 1120 171 150 113 113 123 119 Avg/G 2.56 2.31 2.21	Pct .603 .565 .482 .482 .457 .353 .565 .882 .825 .789 .787 .779 .761 .748		
Player-Team 1. Marshae Dotson-UF 2. Hannah Tuomi-VU 3. Victoria Dunlap-UK 4. DeWanna Bonner-AU 5. Allison Hightower-LS 6. Bianca Thomas-UM Assists Player-Team 1. Whitney Boddie-AU 2. Shantell Black-UM 3. Ashley Houts-UG 4. Sha Brooks-UF 5. Alexis Rack-MS 6. Dedrea Magee-UA 7. Ceira Ricketts-AR 8. Jence Rhoads-VU 9. Armelie Lumanu-MS 10. Amber Smith-UK Free Throw PCT (I) Player-Team 1. DeWanna Bonner-AU 2. Alexis Rack-MS 3. Bianca Thomas-UM 4. Sha Brooks-UF 5. Eleia Roddy-UK 6. Ashley Houts-UG 7. Shekinna Stricklen-UT 8. Jennifer Risper-VU 9. LaSondra Barrett-LS Steals Player-Team 1. Ceira Ricketts-AR 2. Jennifer Risper-VU	CLSSON STREET CLSSUS STREET CL	G 32 28 32 34 30 33 32 32 35 33 32 32 31 32 32 35 30 G G 32 35 30 G G 32 35	Assists 262 182 151 149 142 125 132 114 114 218 95 99 135 118 88 86 92 86 Steals 82 81	FGA 300 253 336 496 403 207 Avg/G 7.94 5.52 4.72 4.66 4.30 3.91 3.77 3.58 3.56 EF Gall 120 171 150 113 113 123 119 Avg/G 2.56 2.31	Pct .603 .565 .482 .482 .457 .353 .565 .882 .825 .789 .787 .779 .761 .748		

I. A. A. S. N. C. A. S. A. A. C. A. C. A. S. A. A. C. A. S. A. A. C. A. S. A. C. A. C. A. C. A. S. A. C.	Player-Team Angie Bjorklund-UT Alii Smalley-AU Steffi Sorensen-UF Merideth Marsh-VU Christina Wirth-VU PEP-POINT FG Player-Team Alexis Rack-MS Steffi Sorensen-UF Merideth Marsh-VU Christina Wirth-VU Chr	CL SO SIR SR	G 28 34 32 35 35 35 35 35 35 35 32 32 32 32 32 32 32 32 32 32 32 32 32	3FG 62 78 81 80 3FG 86 78 81 80 62 73 68 57 56 49 48 48 46	Avg/G 2.81 2.21 2.21 2.21 2.21 2.21 2.21 2.21	Pct .408 .398 .392 .391 .379		
P P P P P P P P P P P P P P P P P P P	Alli Smalley-AU Steffi Sorensen-UF Merideth Marsh-VU Christina Wirth-VU Christina Wirth-VU Pee-Point F6 Player-Team Player Team Player Sorensen-UF Merideth Marsh-VU Christina Wirth-VU Angie Bjorklund-UT Bianca Thomas-UM Alli Smalley-AU Ericka Russell-UA Lyndsay Harris-AR Angela Puleo-UG Carly Morrow-UK Sha Brooks-UF Amani Franklin-UK EKEC Shots Player-Team Chanel Mokango-MS Angel Robinson-UG Shawn Goff-UM Kelley Cain-UT DeWanna Bonner-AU Whitney Jones-AR Aneika Henry-UF	SO JR JR JR SO CL JR SR SO SR JR CL JR SR SR SR JR	34 32 35 35 35 35 36 32 35 36 32 31 32 32 32 32 32 32 32 32 33 32 32 32 32	68 78 81 80 3FG 86 78 81 80 62 73 68 57 56 49 48 48 46	171 199 207 211 Avg/G 2.61 2.44 2.31 2.29 2.21 2.00 1.90 1.75 1.58 1.50 1.44 Avg/G	.398 .392 .391		
33. S3. S3. S4. M. M. S5. C0 S5. A S5. A S6. C0 S6. A S6. C0 S6. A S6. C0 S6. A S6. C0	Steffi Sorensen-UF Merideth Marsh-VU Christina Wirth-VU Christina Wirth-VU PREPPOINT FG Player-Team Merideth Marsh-VU Christina Wirth-VU Christina	JR JR SR SR JR SO SR JR SC SO SR JR SR JR SR SR JR SR SR JR	32 35 35 35 36 32 35 35 35 32 33 34 30 32 32 32 32 32 32 32 32 32 32 32 32 33 33	78 81 80 3FG 86 78 81 80 62 73 68 57 56 49 48 48 46	Avg/G Avg/G 2.41 2.29 2.21 2.00 1.90 1.75 1.50 1.50 1.44 Avg/G	.392 .391		
H. M.	Merideth Marsh-VU Christina Wirth-VU PEP-POINT FG Player-Team Alexis Rack-MS Steffi Sorensen-UF Merideth Marsh-VU Christina Wirth-VU Angie Bjorklund-UT Sianca Thomas-UM Alli Smalley-AU Ericka Russell-UA Lyndsay Harris-AR Angela Puleo-UG Carly Morrow-UK Sha Brooks-UF Amani Franklin-UK EKEC Shots Player-Team Chanel Mokango-MS Angel Robinson-UG Shawn Goff-UM Kelley Cain-UT DeWanna Bonner-AU Whitney Jones-AR Aneika Henry-UF	Made CL JR JR SR SO JR SSO SR JR CL JR JR SSO SR JR	35 35 35 33 32 35 35 28 33 34 30 32 31 32 32 32 32 32 33	3FG 86 78 81 80 62 73 68 57 56 49 48 48 46	207 211 Avg/G 2.61 2.44 2.31 2.29 2.21 2.00 1.75 1.50 1.50 1.44 Avg/G	.391		
PROBLEM S S S S S S S S S S S S S S S S S S S	Christina Wirth-VU PEP-POINT FG Player-Team Alexis Rack-MS Steffi Sorensen-UF Merideth Marsh-VU Christina Wirth-VU Angie Bjorklund-UT Bianca Thomas-UM Alli Smalley-AU Erricka Russell-UA Lyndsay Harris-AR Angela Puleo-UG Carly Morrow-UK Sha Brooks-UF Amani Franklin-UK CKEC Shots Player-Team Chanel Mokango-MS Angel Robinson-UG Shawn Goff-UM Kelley Cain-UT DeWanna Bonner-AU Whitney Jones-AR Aneika Henry-UF	SR Made CL JR JR JR SR SO JR SO FR FR SO SR JR CL JR JR SR FR	35 G 33 32 35 28 33 34 30 32 32 32 32 32 33 33 34 30	3FG 86 78 81 80 62 73 68 57 56 49 48 48 46	Avg/G 2.61 2.44 2.31 2.29 2.21 2.21 2.00 1.75 1.58 1.50 1.44 Avg/G			
P. A. S. S. A. A. S. A. A. S. A. S. A. A. S. A. S. A. S. A. S. S. A. S.	Player-Team Alexis Rack-MS Steffi Sorensen-UF Merideth Marsh-VU Christina Wirth-VU Angie Bjorklund-UT Sianca Thomas-UM Alli Smalley-AU Ericka Russell-UA Lyndsay Harris-AR Angela Puleo-UG Carly Morrow-UK Sha Brooks-UF Amani Franklin-UK EKECI Shots Player-Team Chanel Mokango-MS Angel Robinson-UG Shawn Goff-UM Kelley Cain-UT DeWanna Bonner-AU Whitney Jones-AR Aneika Henry-UF	CL JR JR SR SR SR FR SO SR JR CL JR JR SR FR	33 32 35 35 28 33 34 30 32 31 32 32 32 32 32 32 32 32 32	86 78 81 80 62 73 68 57 56 49 48 48 46	2.61 2.44 2.31 2.29 2.21 2.21 2.00 1.90 1.75 1.58 1.50 1.50 1.44			
P. A. S. S. A. A. S. A. A. S. A. S. A. A. S. A. S. A. S. A. S. S. A. S.	Player-Team Alexis Rack-MS Steffi Sorensen-UF Merideth Marsh-VU Christina Wirth-VU Angie Bjorklund-UT Sianca Thomas-UM Alli Smalley-AU Ericka Russell-UA Lyndsay Harris-AR Angela Puleo-UG Carly Morrow-UK Sha Brooks-UF Amani Franklin-UK EKECI Shots Player-Team Chanel Mokango-MS Angel Robinson-UG Shawn Goff-UM Kelley Cain-UT DeWanna Bonner-AU Whitney Jones-AR Aneika Henry-UF	CL JR JR SR SR SR FR SO SR JR CL JR JR SR FR	33 32 35 35 28 33 34 30 32 31 32 32 32 32 32 32 32 32 32	86 78 81 80 62 73 68 57 56 49 48 48 46	2.61 2.44 2.31 2.29 2.21 2.21 2.00 1.90 1.75 1.58 1.50 1.50 1.44			
2. S.	Steffi Sorensen-UF Merideth Marsh-VU Christina Wirth-VU Angie Bjorklund-UT Bianca Thomas-UM Alli Smalley-AU Eride Russell-UA Lyndsay Harris-AR Angela Puleo-UG Carly Morrow-UK Sha Brooks-UF Amani Franklin-UK EKEC Shots Player-Team Chanel Mokango-MS Angel Robinson-UG Shawn Goff-UM Kelley Cain-UT DeWanna Bonner-AU Whitney Jones-AR Aneika Henry-UF	JR JR SR SR SR SO SR JR CL JR JR SR JR SR JR SR SR JR SR SR JR SR SR SR SR SR SR SR SR SR S	32 35 35 28 33 34 30 32 31 32 32 32 32 32 33	78 81 80 62 73 68 57 56 49 48 48 46	2.44 2.31 2.29 2.21 2.21 2.00 1.90 1.75 1.58 1.50 1.44			
3. N. C. S. A. S. A. C. A. S. A. C. A. S. A. C. A. S. A. C. A. S. A. S. A. S. S. A. S.	Merideth Marsh-VU Christina Wirth-VU Christina Wirth-VU Christina Wirth-VU Christina Wirth-VU Christina Wirth-VU Christina Wirth-VU Christina Russell-UA Christina Russell-UA Christina Russell-UA Christina Russell-UA Christina Russell-UA Christina Russell-UA Christina Christin	JR SSO JR SFR SO SR JR CL JR JR SFR	35 35 28 33 34 30 32 31 32 32 32 32 32 33	81 80 62 73 68 57 56 49 48 48 46	2.31 2.29 2.21 2.21 2.00 1.90 1.75 1.58 1.50 1.44			
J. C C S S A S S A S S S S C A S S S S C A S S S S	Christina Wirth-VU Angie Bjorklund-UT Sianca Thomas-UM Alli Smalley-AU Ericka Russell-UA Lyndsay Harris-AR Angela Puleo-UG Carly Morrow-UK Sha Brooks-UF Amani Franklin-UK EKEC Shots Player-Team Chanel Mokango-MS Angel Robinson-UG Shawn Goff-UM Kelley Cain-UT DeWanna Bonner-AU Whitney Jones-AR Aneika Henry-UF	SR SO JR SO FR FR SO SR JR CL JR SR FR	35 28 33 34 30 32 31 32 32 32 32 33 33 32 30	80 62 73 68 57 56 49 48 48 46	2.29 2.21 2.21 2.00 1.90 1.75 1.58 1.50 1.44			
55. A 1. C S S S S S S S S S S S S S	Angie Bjorklund-UT Bianca Thomas-UM Alli Smalley-AU Ericka Russell-UA Lyndsay Harris-AR Angela Puleo-UG Brarly Morrow-UK Bha Brooks-UF Amani Franklin-UK LKEE Shots Player-Team Chanel Mokango-MS Angel Robinson-UG Bhawn Goff-UM Kelley Cain-UT DeWanna Bonner-AU Whitney Jones-AR Aneika Henry-UF	SO JR SO FR FR SO SO SR JR CL JR JR FR	28 33 34 30 32 31 32 32 32 32 33 32 33	62 73 68 57 56 49 48 48 46	2.21 2.21 2.00 1.90 1.75 1.58 1.50 1.44			
7. A 3. E 3. L 5. L 6. S 7. A 7. A 8. A 8. K 8. K	Alli Smalley-AU cricka Russell-UA cyndsay Harris-AR Angela Puleo-UG Carly Morrow-UK Sha Brooks-UF Amani Franklin-UK CKECI Shots Chanel Mokango-MS Angel Robinson-UG Shawn Goff-UM Kelley Cain-UT Whitney Jones-AR Aneika Henry-UF	SO FR FR SO SO SR JR CL JR JR SR FR	34 30 32 31 32 32 32 32 G 33 33 32 30	68 57 56 49 48 48 46 Blocks 97	2.00 1.90 1.75 1.58 1.50 1.44 Avg/G			
S. A. S. S. A. S. S. A. S.	Ericka Russell-UA Lyndsay Harris-AR Angela Puleo-UG Larly Morrow-UK Sha Brooks-UF Amani Franklin-UK LEKECI Shots Player-Team Phanel Mokango-MS Angel Robinson-UG Shawn Goff-UM Kelley Cain-UT DeWanna Bonner-AU Whitney Jones-AR Aneika Henry-UF	FR FR SO SO SR JR CL JR SR FR	30 32 31 32 32 32 32 33 33 32 30	57 56 49 48 48 46 Blocks 97	1.90 1.75 1.58 1.50 1.50 1.44			
). L). A). C S S 3. A P P P P P P P P P P P P P P P P P P P	Lyndsay Harris-AR Angela Puleo-UG Carly Morrow-UK Sha Brooks-UF Amani Franklin-UK CKEE Shots Player-Team Chanel Mokango-MS Angel Robinson-UG Shawn Goff-UM Kelley Cain-UT DeWanna Bonner-AU Whitney Jones-AR Aneika Henry-UF	FR SO SO SR JR CL JR JR SR FR	32 31 32 32 32 32 33 33 32 30	56 49 48 48 46 Blocks 97	1.75 1.58 1.50 1.50 1.44 Avg/G			
). A S S S S S S S S S S S S S S S S S S S	Angela Puleo-UG Carly Morrow-UK Sha Brooks-UF Amani Franklin-UK CKEE Shots Player-Team Chanel Mokango-MS Angel Robinson-UG Shawn Goff-UM Kelley Cain-UT DeWanna Bonner-AU Whitney Jones-AR Aneika Henry-UF	SO SO SR JR JR SR FR	31 32 32 32 32 33 33 32 30	49 48 48 46 Blocks 97	1.58 1.50 1.50 1.44 Avg/G			
P. C. A. S.	Carly Morrow-UK Sha Brooks-UF Amani Franklin-UK EKECI Shots Player-Team Chanel Mokango-MS Angel Robinson-UG Shawn Goff-UM Kelley Cain-UT Whitney Jones-AR Aneika Henry-UF	SO SR JR CL JR JR SR FR	32 32 32 32 G 33 32 30	48 48 46 Blocks 97	1.50 1.50 1.44 Avg/G			
S3. A P P. C P. A P. A P. A P. A P. A P. A P. A P. A	Sha Brooks-UF Amani Franklin-UK EKEC Shots Player-Team Phanel Mokango-MS Angel Robinson-UG Shawn Goff-UM Kelley Cain-UT DeWanna Bonner-AU Whitiney Jones-AR Aneika Henry-UF	SR JR CL JR JR SR FR	32 32 32 G 33 32 30	48 46 Blocks 97	1.50 1.44 Avg/G			
P. C. A. S. S. S. S. S. V. A. S. K. V.	Amani Franklin-UK EKECI Shots Player-Team Chanel Mokango-MS Angel Robinson-UG Shawn Goff-UM Kelley Cain-UT DeWanna Bonner-AU Whitney Jones-AR Aneika Henry-UF	JR CL JR JR SR FR	G 33 32 30	Hocks 97	1.44 Avg/G			
P. C. A. S. S. K. S. V. A. S. K. V. A. S. K. V.	Player-Team Chanel Mokango-MS Angel Robinson-UG Shawn Goff-UM Kelley Cain-UT DeWanna Bonner-AU Whitney Jones-AR Aneika Henry-UF	JR JR SR FR	33 32 30	97				
P. C. A. S. S. K. S. V. A. S. K. V. A. S. K. V.	Player-Team Chanel Mokango-MS Angel Robinson-UG Shawn Goff-UM Kelley Cain-UT DeWanna Bonner-AU Whitney Jones-AR Aneika Henry-UF	JR JR SR FR	33 32 30	97				
2. A 3. S 4. K 5. C 6. V 8. K	Angel Robinson-UG Shawn Goff-UM Kelley Cain-UT DeWanna Bonner-AU Whitney Jones-AR Aneika Henry-UF	JR SR FR	32 30		2.94			
3. S 4. K 5. C 6. V 8. K 9. V	Shawn Goff-UM Kelley Cain-UT DeWanna Bonner-AU Whitney Jones-AR Aneika Henry-UF	SR FR	30	70				
i. K i. C ii. V ii. A ii. K ii. V	Kelley Cain-UT DeWanna Bonner-AU Whitney Jones-AR Aneika Henry-UF	FR			2.19			
5. C 6. V 8. K 9. V	DeWanna Bonner-AU Whitney Jones-AR Aneika Henry-UF		27	60 49	2.00			
6. V B. K	Vhitney Jones-AR Aneika Henry-UF	SIN	27 34	49 55	1.81 1.62			
A B. K D. V	Aneika Henry-UF	SR	32	55 47	1.62			
8. K). V		SO	32	47	1.47			
). V	verve Camer-AO	JR	34	41	1.21			
	/ictoria Dunlap-UK	SO	32	38	1.19			
	Porsha Phillips-UG	SO	32	38	1.19			
	ist/Turnover Player-Team	• Ratio	(Min G	. 3.0 a	SSISTS Avg	/game) Turn	Avg	Ra
	Whitney Boddie-AU	SR	33	262	7.9	99	3.0	2.0
	lence Rhoads-VU	SO	35	132	3.8	53	1.5	2.4
	Allison Hightower-LS	JR	30	90	3.0	51	1.7	1.
	Shantell Black-UM	JR	33	182	5.5	105	3.2	1.
i. C	Ceira Ricketts-AR	FR	32	125	3.9	84	2.6	1.
	Ashley Houts-UG	JR	32	151	4.7	111	3.5	1.
	Dedrea Magee-UA	JR	30	124	4.1	94	3.1	1.
	Sha Brooks-UF	SR	32	149	4.7	114	3.6	1.
	Alexis Rack-MS	JR	33	142	4.3	110	3.3	1.
	Armelie Lumanu-MS Amber Smith-UK	JR SO	33 32	118 114	3.6 3.6	107 127	3.2 4.0	1. 0.
			-	•••	0.0			٠.
	ensive Rebo Player-Team	unds CL	G	No.	Avg/G			
. V	/ictoria Dunlap-UK	SO	32	116	3.63			
	Eleia Roddy-UK	SR	31	104	3.35			
	Whitney Jones-AR	SR	32	103	3.22			
	Glory Johnson-UT	FR	33	105	3.18			
	Tierney Jenkins-UA	SO SP	30	94	3.13			
	Marshae Dotson-UF DeWanna Bonner-AU	SR SR	32 34	97 103	3.03 3.03			
	Angel Robinson-UG	JR	34 32	95	3.03 2.97			
	Hannah Tuomi-VU	SO	28	95 74	2.64			
	Robin Porter-MS	SR	33	82	2.48			
efo	ensive Rebo	unds						
Р	Player-Team Angel Robinson-UG	CI	G	No.	Avg/G			
	DeWanna Bonner-AU	JR SR	32 34	203 186	6.34 5.47			
	/ictoria Dunlap-UK	5K SO	3 2	174	5.47 5.44			
	Eleia Roddy-UK	SR	31	149	4.81			
	Whitney Jones-AR	SR	32	144	4.50			
	Ceira Ricketts-AR	FR	32	137	4.28			
	Tierney Jenkins-UA	SO	30	128	4.27			
	Christina Wirth-VU	SR	35	148	4.23			
	Shawn Goff-UM	SR	30	126	4.20			

SEC FINAL TEAM STATISTICS-ALL GAMES

Sco	oring Offe	nse			
	Team	G	W-L	Pts	Avg/G
1.	Auburn	34	30-4	2602	76.5
2.	Florida	32	24-8	2366	73.9
3.	Vanderbilt	35	26-9	2516	71.9
4.	Tennessee	33	22-11	2306	69.9
5.	Mississippi St.	33	23-10	2245	68.0
6.	Ole Miss	33	18-15	2212	67.0
7.	Arkansas	32	18-14	2133	66.7
8.	Georgia	32	18-14	2047	64.0
9.	Alabama	30	13-17	1904	63.5
10. 11.	Kentucky LSU	32	16-16	2024	63.2
11.	South Carolina	30 28	19-11 10-18	1794 1622	59.8 57.9
Sco	oring Defe	nse			
	Team	G	Pts	Avg/G	
1.	LSU	30	1605	53.5	
2.	Mississippi St.	33	1829	55.4	
3.	Georgia	32	1854	57.9	
4.	Vanderbilt	35	2061	58.9	
5. 6.	Auburn Kentucky	34 32	2079 1958	61.1 61.2	
7.	Ole Miss	33	2041	61.8	
8.	South Carolina	28	1753	62.6	
9.	Tennessee	33	2103	63.7	
10.	Arkansas	32	2055	64.2	
11.	Florida	32	2081	65.0	
12.	Alabama	30	1994	66.5	
Scc	oring Marg	jin			
	Team	G	OFF	DEF	Mar
1.	Auburn	34	76.5	61.1	+15.4
2.	Vanderbilt	35	71.9	58.9	+13.0
3.	Mississippi St.	33 32	68.0	55.4	+12.6
4. 5.	Florida LSU	32	73.9 59.8	65.0 53.5	+8.9 +6.3
6.	Tennessee	33	69.9	63.7	+6.2
7.	Georgia	32	64.0	57.9	+6.0
8.	Ole Miss	33	67.0	61.8	+5.2
9.	Arkansas	32	66.7	64.2	+2.4
10.	Kentucky	32	63.2	61.2	+2.1
11.	Alabama	30	63.5	66.5	-3.0
12.	South Carolina	28	57.9	62.6	-4.7
Fre	e Throw P				
	Team	G	FTM	FTA	Pct
1.	Vanderbilt	35	450	614	.733
2.	Kentucky Ole Miss	32 33	459 462	649 658	.707 .702
4.	Florida	32	429	615	.698
5.	Mississippi St.	33	373	536	.696
6.	Auburn	34	533	766	.696
7.	South Carolina	28	325	480	.677
8.	Georgia	32	331	491	.674
9.	Arkansas	32	373	559	.667
10.	Alabama	30	327	494	.662
11.	LSU	30	344	520	.662
12.	Tennessee	33	469	710	.661
Fie	ld Goal Pe				D-4
1.	Team Auburn	G 34	FG 979	FGA 2090	Pct .468
2.	Vanderbilt	35	926	2042	.453
3.	Florida	32	858	1907	.450
4.	Georgia	32	797	1847	.432
5.	LSU	30	695	1655	.420
6.	Tennessee	33	837	2027	.413
7.	Mississippi St.	33	836	2039	.410
8.	Arkansas	32	780	1953	.399
9.	Ole Miss	33	794	2017	.394
	South Carolina	28	593	1534	.387
10.	oodan oanonna				.001
10. 11. 12.	Kentucky Alabama	32 30	712 714	1882 1899	.378

V	LTE	A	M	I 5	T
Fie	ld Goal P	CT De	fens	ie	
	Team	G	FG	FGA	Pct
1. 2.	LSU Mississippi St.	30 33	581 642	1615 1767	.360 .363
3.	Georgia	32	680	1864	.365
4.		33	759	1956	.388
5.	Kentucky	32	718	1838	.391
6.		32	726	1854	.392
7. 8.	Auburn Tennessee	34 33	800 764	2042 1946	.392 .393
9.	Alabama	30	715	1818	.393
	Florida	32	763	1907	.400
11.	Vanderbilt	35	765	1886	.406
12.	South Carolina	28	666	1614	.413
	ee-Point		Goa	ıl	
Per	centages Team	5	FG	FGA	Pct.
1.	Auburn	34	111	296	.375
2.	Florida	32	221	605	.365
3.	Vanderbilt	35	214	602	.355
4.	Tennessee	33	163	501	.325
5. 6.	Mississippi St. Georgia	33 32	200 122	631 395	.317 .309
7.	Arkansas	32	200	658	.304
8.		33	162	534	.303
9.	South Carolina	28	111	372	.298
10.		32	141	477	.296
11. 12.	LSU Alabama	30 30	60 149	209 566	.287 .263
12.	Alabama	50	140	300	.200
	ee-Point Defense		Goa	ıI	
	Team	- G	FG	FGA	Pct
1.	Ole Miss	33	170	595	.286
2.	Georgia	32	151	518	.292
3. 4.	LSU Mississippi St.	30 33	124 130	417 436	.297 .298
5.	Auburn	34	175	577	.303
6.		32	167	538	.310
7.	South Carolina	28	105	338	.311
8.		30	159	509	.312
9. 10.	Kentucky Vanderbilt	32 35	144 165	457 511	.315 .323
11.	Arkansas	32	157	482	.326
12.	Tennessee	33	173	518	.334
Thr	ee-Point	Field	Goa	ıls Ma	ade
	Team	G	3FG	Avg/G	
1.	Florida	32	221	6.91	
2.	Arkansas Vanderbilt	32 35	200 214	6.25 6.11	
3. 4.	Mississippi St.	33	200	6.06	
5.		30	149	4.97	
6.	Tennessee	33	163	4.94	
	Ole Miss	33	162	4.91	
	Kentucky South Carolina	32	141 111	4.41	
9. 10.	Georgia	28 32	122	3.96 3.81	
11.	•	34	111	3.26	
12.	LSU	30	60	2.00	
Rel	oounding	Offe	nse		
	Team	G	Reb	Avg/G	
1.	Tennessee	33	1435	43.5	
2.	Kentucky	32	1313	41.0	
3.		30	1228	40.9	
4. 5.		33 33	1347 1330	40.8 40.3	
6.		34	1362	40.3	
7.		32	1242	38.8	
8.	Florida	32	1240	38.8	
9.		32	1237	38.7	
	LSU South Carolina	30 28	1100	36.7 36.3	
11. 12.	South Carolina Vanderbilt	28 35	1016 1207	36.3 34.5	

	1911		5	-/1	\
D-1		-			
Kei	bounding I Team	J ere G	Reb	Avg/G	
1.	Vanderbilt	35	1197	34.2	
2.	Auburn	34	1184	34.8	
3.	Tennessee	33	1160	35.2	
4.	South Carolina	28	992	35.4	
5. 6.	LSU Georgia	30 32	1070 1144	35.7 35.8	
7.	Mississippi St.	33	1185	35.9	
8.	Kentucky	32	1159	36.2	
9.	Florida	32	1165	36.4	
10.	Arkansas	32	1214	37.9	
11. 12.	Ole Miss Alabama	33 30	1253 1261	38.0 42.0	
12.	Aldudilla	30	1201	42.0	
Rel	bounding N	/larg	jin		
	Team Reb	Avg	OPP	Avg	Mar
1.	Tennessee 1435	43.5	1160	35.2	+8.3
2.	Auburn 1362	40.1	1184	34.8	+5.2
	Kentucky 1313 Miss. St. 1330	41.0 40.3	1159 1185	36.2 35.9	+4.8 +4.4
5.	Georgia 1242	38.8	1144	35.8	+3.1
6.	Ole Miss 1347	40.8	1253	38.0	+2.8
7.	Florida 1240	38.8	1165	36.4	+2.3
	LSU 1100	36.7	1070	35.7	+1.0
9.	USC 1016	36.3	992	35.4	+0.9
10. 11.	Arkansas 1237 Vanderbilt 1207	38.7 34.5	1214 1197	37.9 34.2	+0.7 +0.3
12.		40.9	1261	42.0	-1.1
	710001110 1220	10.0		12.0	
Blo	cked Shot				
	Team	G	Blks	Avg/G	
1. 2.	Mississippi St. Auburn	33 34	203 168	6.15 4.94	
3.	Tennessee	33	155	4.70	
4.	Georgia	32	146	4.56	
5.	LSU	30	136	4.53	
6.	Arkansas	32	130	4.06	
7.	Florida	32	116	3.63	
8. 9.	Kentucky Alabama	32 30	113 105	3.53 3.50	
10.	Ole Miss	33	99	3.00	
11.	South Carolina	28	72	2.57	
12.	Vanderbilt	35	67	1.91	
_					
Ass	sists Taam	G	Anto	AvalC	
1.	Team Vanderbilt	35	Asts 542	Avg/G 15.49	
2.	Auburn	34	524	15.41	
3.	Florida	32	478	14.94	
4.	Mississippi St.	33	472	14.30	
5.	Georgia	32	440	13.75	
6. 7.	Ole Miss Tennessee	33 33	452 445	13.70 13.48	
8.	Alabama	30	400	13.33	
9.	LSU	30	398	13.27	
10.	Arkansas	32	399	12.47	
	Kentucky	32	319	9.97	
12.	South Carolina	28	267	9.54	
Sto	als				
	Team	G	Stls	Avg/G	
1.	Vanderbilt	35	355	10.14	
	Mississippi St.	33	318	9.64	
	Arkansas	32	305	9.53	
	Florida	32	299	9.34	
	Auburn Ole Miss	34 33	315 302	9.26 9.15	
	LSU	30	251	8.37	
8.		32	258	8.06	
9.		33	249	7.55	
	South Carolina	28	202	7.21	
	Kentucky Alabama	32 30	222 207	6.94 6.90	
12.	navallid	30	201	0.30	

G	A	И	E	5			
Torre	nover l	M	e in				
Iur	nover ! Team		TEAN		OPP	Ανα	Margin
1.	Vanderbilt	35	505	14.4	704	20.1	+5.69
2.	Auburn	34	477	14.0	620	18.2	
3.	Mississippi :		516	15.6	650	19.7	+4.06
4.		30	419	14.0	498	16.6	+2.63
5. 6.	Arkansas Ole Miss	32 33	524	16.4	563 602	17.6 18.2	+1.22
7.	Florida	32	564 568	17.1 17.8	604	18.9	+1.15 +1.12
	Alabama	30	529	17.6	534	17.8	+0.17
9.	Georgia	32	546	17.1	537	16.8	-0.28
10.	Tennessee	33	566	17.2	546	16.5	-0.61
11.	Kentucky	32	566	17.7	541	16.9	-0.78
12.	USC	28	537	19.2	451	16.1	-3.07
Ass	sist/Tur Team	no v	Asst		io Turn	Avg	Ratio
1.	Auburn	34	524	15.4	477	14.0	1.10
2.	Vanderbilt	35	542	15.5	505	14.4	1.07
3.	LSU	30	398	13.3	419	14.0	0.95
4.	Mississippi		472	14.3	516	15.6	0.91
5.	Florida	32	478	14.9	568	17.8	0.84
6.	Georgia	32 33	440	13.8	546	17.1	0.81
7. 8.	Ole Miss Tennessee	33	452 445	13.7 13.5	564 566	17.1 17.2	0.80 0.79
	Arkansas	32	399	12.5	524	16.4	0.79
10.		30	400	13.3	529	17.6	0.76
11.	Kentucky	32	319	10.0	566	17.7	0.56
12.	USC	28	267	9.5	537	19.2	0.50
Off	ensive	Re					
	Team		G	No.		g/G	
1.	Tennessee Ole Miss		33 33	597		.09	
2.	Alabama		30	534 463		.18 .43	
	Mississippi	St.	33	507		.43 .36	
5.	Kentucky	ot.	32	490		.31	
	Auburn		34	504		.82	
7.	Arkansas		32	473	14	.78	
8.	Florida		32	468	14	.63	
9.	Georgia		32	432		.50	
10.		ina	28	371		.25	
11. 12.	Vanderbilt LSU		35 30	445 316		.71 .53	
		n _				.00	
	Team	KE	G	No.	Av	g/G	
1.	LSU		30	784		.13	
2.	Kentucky		32 30	823		.72	
3. 4.	Alabama Tennessee		33	765 838		.50 .39	
4. 5.	Georgia		32	810		.31	
6.	Auburn		34	858		.24	
7.	Mississippi :	St.	33	823		.94	
8.	Ole Miss		33	813		.64	
9.	Florida		32	772			
	Arkansas		32	764		.88	
	South Carol	ina	28	645			
12.	Vanderbilt		35	762	21	.77	

STAFF



2008-09 GAME REVIEWS

GAME 1 • MICHIGAN 70, KENTUCKY 60

Nov. 15, 2008 • Lexington, Ky. • Memorial Coliseum • att: 3,836

Michigan	Wolverines	70•	1-4
----------	------------	-----	-----

		LOTAL	3-PT		, Rt	DOUNG	15							
28	Player	FG-FGA	FG-FGA	FT-FTA	Off	Def	Tot	PF	TP	Α	TO	Bk	Sti	Min
13	Skrba, Stephany f	4-7	0-0	1-1	2	6	8	3	9	0	3	2	0	21
21	Benson, Carly f	1-3	0-1	1-3	0	2	2	1	3	- 1	0	- 1	0	29
51	Queen, Melinda f	3-9	0-2	9-11	1	2	3	2	15	- 1	3	0	0	35
03	Hicks, Veronica g	2-4	0-1	0-0	1	4	5	3	4	0	2	- 1	0	32
34	Minnfield, Jessica g	2-7	0-3	6-6	0	2	2	3	10	3	6	0	0	30
20	Boylan, Courtney	6-7	4-4	2-2	0	3	3	0	18	- 1	2	0	0	25
23	McPherson, Kalyn	0-0	0-0	0-0	0	0	0	0	0	0	2	0	0	7
25	Phillips, Krista	5-9	1-2	0-0	1	5	6	3	11	0	3	6	1	21
_	Team				2	3	5							
	Totals	23-46	5-13	19-23	7	27	34	15	70	6	21	10	1	200
	EC 8: 1et Holfs 11.00 47.0%	2nd halfs 45	2.22 62	200 00	umai	22.46		50.000						Dandhall

Kentucky Wildcats 60 • 0-1

			Total	3-Ptr		Re	bound	ls .							
ак	Player		FG-FGA	FG-FGA	FT-FTA	Off	Def	Tot	PF	TP	A	TO	Bk	Stl	Min
34	Dunlap, Victoria	f	7-11	0-0	5-8	4	6	10	1	19	0	1	0	2	33
01	Roddy, Eleia	С	1-4	0-0	2-2	4	2	6	4	4	0	1	1	0	15
00	Ormerod, Carly	g	2-12	0-3	0-0	1	- 1	2	3	4	3	2	0	2	36
24	Smith, Amber	g	1-4	0-1	2-2	0	- 1	- 1	4	4	3	5	0	1	20
25	Franklin, Amani	g	1-12	1-3	0-0	3	- 1	4	2	3	- 1	3	0	- 1	22
05	Morrow, Carly		1-9	1-7	0-0	0	- 1	- 1	3	3	0	3	0	0	22
12	Watkins, Lydia		3-6	0-0	1-2	2	4	6	0	7	0	0	0	1	18
15	Edelen, Brittany		3-10	0-2	0-0	- 5	0	5	1	6	0	1	0	- 1	8
21	Jackson, Jenn'e		1-1	0-0	0-0	1	0	- 1	0	2	0	0	- 1	0	5
32	Bett, Catina		4-6	0-0	0-0	2	2	4	3	8	0	4	1	0	21
	Team					3	- 1	4				1			
	Totals		24-75	2-16	10-14	25	19	44	21	60	7	21	3	8	200
	FG % 1st Half: 9-37 24.3%						24-75		32.0%						Deadball
	3FG % 1st Half: 2-8 25.0%	2	nd half: (1-8 0	.0% Ga	me:	2-16		12.5%					-	at muode?

Alla Marios, 3000			
Score by periods	1st	2nd	Total
Michigan Wolverines	36	34	70

GAME 2 ● KENTUCKY 58, CINCINNATI 55

Nov. 17, 2008 • Lexington, Ky. • Memorial Coliseum • att: 3,715

Cincinnati 55 • 1-1

æ	Player	FG-FGA	FG-FGA	FT-FTA	Off	Def	Tot	PF	TP	Α	TO	Bk	Stl	Min
02	BENSON, Tenishia	1-3	1-3	0-0	0	1	- 1	2	3	0	0	0	0	17
14	SANDERS, Shanasa	3-11	0-2	3-4	0	3	3	0	9	2	2	- 1	- 1	36
20	ROUDEBUSH, Kahla	11-15	5-9	2-2	0	3	3	1	29	3	0	2	0	38
22	BELLMAN, Shelly	0-9	0-2	0-0	2	4	6	3	0	2	3	0	0	36
25	MORGAN, Angel	2-5	1-3	0-0	1	6	7	2	5	0	1	0	0	17
30	SCHUSTER, Val	0-2	0-0	0-0	0	3	3	2	0	0	3	0	0	16
45	STEPHENS, Jill	4-5	0-0	1-2	3	5	8	4	9	2	2	2	- 1	31
52	JONES, Michelle	0-0	0-0	0-0	0	1	- 1	1	0	0	3	0	0	9
	Team				1	4	5				2			
	Totals	21-50	7-19	6-8	7	30	37	15	55	9	16	5	2	200
					Затис	21-50		42.0%						Deadball
					Затес	7-19		36.8%						Rabounds 0.1
	ET N. 1at Half: 2.2 100.0%	2nd half-	16 66	700 /	Same	4.0		75 000						

Ker	itucky Wildcats 58 • 1-1														
			Total	3-Ptr		Re	ebound	ds							
en.	Player		FG-FGA	FG-FGA	FT-FTA	Off	Def	Tot	PF	TP	Α	TO	Bk	SII	Min
12	Watkins, Lydia	f	0-5	0-1	0-0	1	3	4	1	0	1	1	0	0	18
15	Edelen, Brittany	f	0-3	0-0	0-0	1	0	- 1	1	0	0	0	0	0	10
34	Dunlap, Victoria	f	9-17	2-3	2-5	4	2	6	1	22	0	2	2	2	35
01	Roddy, Eleia	C	4-8	0-0	6-9	5	4	9	3	14	- 1	1	0	0	35
00	Ormerod, Carly	g	2-9	2-9	0-0	0	5	5	2	6	4	1	0	- 1	36
05	Morrow, Carly		3-11	3-10	0-0	1	0	- 1	1	9	0	0	0	0	27
24	Smith, Amber		2-5	0-2	1-2	0	2	2	3	5	4	4	- 1	2	29
25	Franklin, Amani		0-2	0-1	0-0	1	0	- 1	0	0	0	0	0	- 0	5
32	Bett, Catina		1-4	0-0	0-0	1	0	- 1	1	2	0	0	0	0	5
	Team					3	- 7	10							
	Totals		21-64	7-26	9-16	17	23	40	13	58	10	9	3	5	200
	FG % 1st Half: 8-26				.2% G	ame:	21-64		32.8%						Deadbell
	3FG % 1st Half: 3-10					атте:	7-26		26.9%						Rebounds 2.1
	ET N. 1et Holf 6.8	76.0%	2nd half: 1	2.0 27	EW. C	numer.	0.18		SR 390.						

Officials: Mark Zentz, Bonita Spence, Daryl Humphrey Technical fouls: Cincinnati-None, Kentucky Wildcats-None, Attendance: 3715

Score by periods	1st	2nd	Total
Cincinnati	33	22	55
Kentucky Wildcats	25	33	58

Last FG - CIN 2nd-01:18, UK 2nd-05:35. Largest lead - CIN by 12 1st-13:46, UK by 4 2nd-06:14.

GAME 3 ● KENTUCKY 67, GEORGE WASHINGTON 48

Nov. 23, 2008 • Lexington, Ky. • Memorial Coliseum • att: 3,836

George Washington 48 • 2-2

22	Player		FG-FGA	FG-FGA	FT-FTA	Off	Def	Tot	PF	TP	Α	TO	Blk	Stl	Min
13	PARRISH, Antelia	f	4-13	3-7	2-4	2	3	- 5	- 1	13	0	3	0	0	36
34	ABIONA, Ivy	f	1-6	0-0	1-2	3	2	5	4	3	1	0	1	0	15
01	ADAIR, Jessica	c	1-5	0-0	7-9	1	3	4	3	9	1	3	1	1	28
05	MYERS, Tiana	9	1-6	0-1	1-3	1	0	1	2	3	0	1	0	- 1	23
22	MUNRO, Stefani	9	1-1	1-1	0-2	0	2	2	0	3	1	1	0	- 1	16
10	MILLER, Kayla		0.0	0.0	0.0	0	0	0	1	0	0	0	0	0	6
21	ADAIR, Jazmine		3-5	0.0	2-3	0	2	2	3	8	0	3	1	0	20
23	RIVERA, Erica		1-3	0-1	0-2	0	2	2	3	2	- 1	4	0	0	18
31	BOOKER, Tara		1-4	1-2	2-2	1	3	4	1	5	0	- 1	1	- 1	17
33	BATES, Jamila		0-1	0-0	0-0	0	1	- 1	2	0	0	0	0	0	5
35	STEELE, Lisa		0-1	0-0	0-0	0	0	0	0	0	0	1	0	0	5
50	ALLUMS, Kay-Kay		1-4	0-2	0-0	0	2	2	0	2	0	1	0	0	11
	Team					2	0	2							
	Totals		14-49	5-14	15-27	10	20	30	20	48	4	18	4	4	200
	FG % 1st Half 8:29 3FG % 1st Half 2:5 FT % 1st Half 4:8	40.0%	and half:	3-9 33	3% G	ame: ame: ame:	14-49 5-14 15-27		28.6% 35.7% 55.6%						Deadhal Rebound: 6
V	tuelo, Wildeste C7 - 2 4														

	•		Total	3-Ptr		Re	bound	s							
22	Player		FG-FGA	FG-FGA	FT-FTA	Of	Def	Tot	PF	TP	A	TO	Blk	StI	Min
15	Edelen, Brittany	f	1-6	0-1	0-0	- 5	2	- 7	2	2	- 1	- 1	0	0	20
34	Dunlap, Victoria	f	5-11	0-0	3-4	7	7	14	4	13	0	4	2	2	36
01	Roddy, Eleia	c	2-5	0-0	8-8	2	5	7	4	12	0	- 1	0	2	23
00	Ormerod, Carty	g	2-6	1-3	2-4	1	3	- 4	- 1	7	- 1	2	0	0	35
24	Smith, Amber	g	3-9	1-3	5-6	0	5	5	2	12	3	4	0	- 1	26
05	Morrow, Carly		0-4	0-2	1-2	0	- 1	- 1	- 1	- 1	0	0	- 1	- 1	15
12	Watkins, Lydia		0-1	0-1	0-0	0	0	0	0	0	0	0	0	- 1	6
21	Jackson, Jenn'e		0-0	0-0	0-0	0	0	0	0	0	0	0	0	0	4
25	Franklin, Amani		4-11	2-6	6-6	0	3	3	2	16	- 1	3	0	0	22
32	Bett, Catina		2-3	0-0	0-0	1	2	3	3	4	0	- 1	1	0	13
	Team					2	4	6							
	Totals		19-56	4-16	25-30	18	32	50	19	67	6	16	4	7	200
	FG % 1st Half: 9-26 34	1.6% 2	nd half: 10	1-30 33	3% G	ame:	19-56		33.9%						Deadsall

Last FG - GW 2nd 04:49, UK 2nd 00:04. Largest lead - GW by 2 2nd 19:44, UK by 19 2nd 00:04.

GAME 4 ◆ KENTUCKY 87, YALE 82

Nov. 28, 2008 • Brooklyn, N.Y.

Courtyard LaGuardia Turkey Classic • Wellness Center • att: 146

Kentucky 87 • 3-1

**				3-PU			cons								
22	Player	_	FG-FGA	FG-FGA	FT-FTA	Of	Def	Tot	PF	TP	Α	10	Bk	Sti	Min
15	Edelen, Brittany	f	2-4	0-0	0-2	4	2	6	3	4	1	2	1	2	13
34	Duniap, Victoria	f	3-9	0-0	1-2	2	6	8	4	7	0	4	2	0	21
gt -	Roddy, Eleia	c	2-2	0-0	2-3	- 31	3	4	5	6	1	2	0	- 1	16
01	Ormerod, Carty	9	6-12	1-3	4-6	0	1	1	1	17	1	2	0	3	35
24	Smith, Amber	9	6-13	0-1	5-7	0	3	3	1	17	5	5	0	- 1	37
12	Sanders, Jackie	3	0-0	0-0	0-0	0	0	0	0	0	0	.1	0	0	3
05	Morrow, Carly		2-3	1-1	0-0	- 1	0	1	1	5	0	1	0	0	8
12	Watkins, Lydia		7-8	0-1	2-4	3	6	9	3	16	2	2	1	- 1	23
21	Jackson, Jenn'e	-	0-0	0-0	0-0	1	1	9 2 2	0	0			0	0	4
25	Franklin, Amani		7-11	1-2	0-0	1	1	2	1	15	1	1	0	0	26
32	Bett, Catina	-	0-1	0-0	0-0	2	5	7	4	0	1	3	4	0	14
	Team			2023.5	V-2008	2	1	3		- 83				- 31	
	Totals	╗	35-63	3-8	14-24	-17	29	46	23	67	12	25	8	8	200
	FG % 1st Half. 17-33 51.5%					me.	35-63		55.6%						Deadrail
	3FG % 1st Halt 1-3 33.3% FT % 1st Halt 4-9 44.4%					inte:	3-5		7.5% 8.3%					. 6	A deposite
		-	numen. H	y-13 00	7% G	те.	14-64	8	30.3%						Ö.
Yalo	82 • 2-3														
**	Player	1	Total FG-FGA	3-Ptr FG-FGA	FT-FTA	Off	bound Def	Tot	PF	TP	A	10	Bk	Sti	Min
_															- 20
00	Wright, Haywood	1	4-12	0.0	2-3	4	4	8	2	10	2	1	0	1	30
00 45	Wright, Haywood Gobrecht, Mady	t	4-12 6-7	0.0	2-3 0-2	4	4 2	8	2	10 12	2	1 0	0	1 2	18
00 41 04	Wright, Haywood Gobrecht, Mady Colborne, Melissa	9	4-12 6-7 8-16	0-0 0-0 0-0	23 0-2 8-9	2 2	4 2 1	8 4 3	2 4 4	10 12 24	4	1 0 5	0 1 0	1 2 1	18 29
00 41 04 10	Wright, Haywood Gobrecht, Medy Colborne, Melissa Greenfield, Yoyo	1 9 9	4-12 6-7 8-16 3-9	0-0 0-0 0-0 2-4	23 0-2 8-9 0-0	4 2 2 0	4 2 1 1	8 4 3 1	2 4 4 4	10 12 24 8	4 1 1	1 0 5 5	0 1 0 0	1 2 1 0	18 29 28
00 41 04 10	Wright, Haywood Gobrecht, Medy Colborne, Melissa Greenfield, Yoyo Van Home, Jamie	9	4-12 6-7 8-16 3-9 7-15	0-0 0-0 0-0 2-4 5-11	23 0-2 8-9 0-0 0-0	4 2 2 0	4 2 1 1 0	8 4 3 1 0	2 4 4 4 0	10 12 24 8 19	2 4 1 1 4	1 0 5 5	0 1 0 0 0	1 2 1	18 29 28 29
00 41 04 10 31	Wright, Haywood Gobrecht, Medy Colborne, Melissa Greenfield, Yoye Van Home, Jamie Certer, Ashley	1 9 9	4-12 6-7 8-16 3-9 7-15 0-3	0-0 0-0 0-0 2-4 5-11 0-1	23 0-2 8-9 0-0 0-0 2-2	4 2 2 0 0 2	4 2 1 1 0 2	8 4 3 1 0 4	2 4 4 4 0 3	10 12 24 8 19	2 4 1 1 4 1	1 0 5 5 1 4	0 1 0 0 0	1 2 1 0 1 1	18 29 28 29 20
00 41 04 10 31 11	Wright, Haywood Gobrecht, Mady Colborne, Melissa Greenfold, Yoyo Van Home, Jamie Carler, Ashley Segerson, Brianna	1 9 9	4-12 6-7 8-16 3-9 7-15 0-3 0-1	0.0 0.0 0.0 2.4 5-11 0-1 0-0	23 0-2 8-9 0-0 0-0 2-2 0-0	4 2 2 0 0 2 0	4 2 1 1 0 2 2	8 4 3 1 0 4	2 4 4 4 0 3	10 12 24 8 19 2	2 4 1 1 4 1 4	1 0 5 5 1 4 1	0 1 0 0 0 0 0 0	1 2 1 0 1 1 1	18 29 28 29 20 17
00 41 04 10 31 11 24 32	Wright, Haywood Gobrecht, Mody Cotloone, Melissa Greenfield, Yoyo Van Home, Jamie Carler, Ashley Segerson, Brianna Easiey, Ashley	1 9 9	4-12 6-7 8-16 3-9 7-15 0-3 0-1 1-5	0-0 0-0 0-0 2-4 5-11 0-1 0-0 0-1	23 02 89 0-0 0-0 2-2 0-0 1-2	4 2 2 0 0 2 0 2	4 2 1 1 0 2 2 1	8 4 3 1 0 4	2 4 4 4 0 3 1	10 12 24 8 19 2 0 3	2 4 1 1 4 1 4 2	1 0 5 5 1 4 1 0	0 1 0 0 0 0 0 0	1 2 1 0 1 1 1 1	18 29 26 29 20 17 18
00 41 04 10 31 11 24 32	Wright, Haywood Gobrecht, Mady Colborne, Melissa Sreenfield, Yoyo Van Home, Jamie Carter, Ashley Segerson, Brianna Easley, Ashley Cashen, Michelle	1 9 9	4-12 6-7 8-16 3-9 7-15 0-3 0-1	0.0 0.0 0.0 2.4 5-11 0-1 0-0	23 0-2 8-9 0-0 0-0 2-2 0-0	4 2 2 0 0 2 0	4 2 1 1 0 2 2 1 2	8 4 3 1 0 4 2 3	2 4 4 4 0 3	10 12 24 8 19 2	2 4 1 1 4 1 4	1 0 5 5 1 4 1	0 1 0 0 0 0 0 0	1 2 1 0 1 1 1	18 29 28 29 20 17
00 41 04	Wright, Haywood Gobrecht, Mody Cotloone, Melissa Greenfield, Yoyo Van Home, Jamie Carler, Ashley Segerson, Brianna Easiey, Ashley	1 9 9	4-12 6-7 8-16 3-9 7-15 0-3 0-1 1-5	0-0 0-0 0-0 2-4 5-11 0-1 0-0 0-1	23 02 89 0-0 0-0 2-2 0-0 1-2	4 2 2 0 0 2 0 2	4 2 1 1 0 2 2 1	8 4 3 1 0 4	2 4 4 4 0 3 1	10 12 24 8 19 2 0 3 4	2 4 1 1 4 1 4 2	1 0 5 5 1 4 1 0	0 1 0 0 0 0 0 0	1 2 1 0 1 1 1 1	18 29 26 29 20 17 18
00 41 04 10 31 11 24 32	Wright, Haywood Gobrooth, Mady Cothome, Milissa Greenfold, Yoyo Van Home, Jamie Carler, Ashley Segerson, Brama Easiey, Ashley Cashen, Michele Team Totals	1 9 9 9	4-12 6-7 8-16 3-9 7-15 0-3 0-1 1-5 2-3	0-0 0-0 0-0 2-4 5-11 0-1 0-0 0-1 0-0 7-17	2-3 0-2 8-9 0-0 0-0 2-2 0-0 1-2 0-0	4 2 2 0 0 2 0 2 0 4	4 2 1 1 0 2 2 1 2 2 1 7	8 4 3 1 0 4 2 3 2 6	2 4 4 4 0 3 1 2 1	10 12 24 8 19 2 0 3	2 4 1 1 4 1 4 2 0	1 0 5 5 1 4 1 0 1	0 1 0 0 0 0 0 0	1 2 1 0 1 1 1 1 0 8	18 29 26 29 20 17 18 11
00 41 04 10 31 11 24 32	Wright, Haywood Gobrooth, Mody Colbome, Melissa Greenfield, Yeye Van Home, Jamie Carter, Ashley Segerson, Brianna Easiey, Ashley Casten, Michelle Team	9 9 9	4-12 6-7 8-18 3-9 7-15 0-3 0-1 1-5 2-3 31-71	0-0 0-0 0-0 2-4 5-11 0-1 0-0 0-1 0-0 7-17	2:3 0:2 8:9 0:0 0:0 2:2 0:0 1:2 0:0	4 2 2 0 0 2 0 2 0 4	4 2 1 1 0 2 2 1 2 2 2	8 4 3 1 0 4 2 3 2 6	2 4 4 4 0 3 1 2 1	10 12 24 8 19 2 0 3 4	2 4 1 1 4 1 4 2 0	1 0 5 5 1 4 1 0 1	0 1 0 0 0 0 0 0	1 2 1 0 1 1 1 1 0 8	18 29 26 29 20 17 18 11
00 41 04 10 31 11 24 32	Wight, Heywood Sobrecht, Medy Colcome, Milissa Greenfeld, Yoyo Van Home, Jamie Carler, Ashley Segerson, Branna Easiey, Ashley Cashen, Michella Team	f g g g g g	4-12 6-7 8-16 3-9 7-15 0-3 0-1 1-5 2-3 31-71 and matt: 11 and matt: 4	0.0 0.0 0.0 2.4 5-11 0-1 0-0 0-1 0-0 7-17	2.3 0.2 8.9 0.0 0.0 2.2 0.0 1.2 0.0 13-18	4 2 2 0 0 2 0 2 0 4 16	4 2 1 1 0 2 2 1 2 2 1 7	8 4 3 1 0 4 2 3 2 6	2 4 4 4 0 3 1 2 1	10 12 24 8 19 2 0 3 4	2 4 1 1 4 1 4 2 0	1 0 5 5 1 4 1 0 1	0 1 0 0 0 0 0 0	1 2 1 0 1 1 1 1 0 8	18 29 28 29 20 17 18 11
00 41 04 10 31 11 24 30 44	Wight, Heywood Cotome, Melisa Cotome, Melisa Greenfed, Yoyo Van Home, Jamie Carler, Ashley Sagerson, Branna Easiey, Ashley Cashen, Michele Team Tootals FG % tartast 15-37 43.2%, 36% % tartast 3-5 40.0%, FT% % tartast 3-5 27.8%	9 9 9 2 2 2 2 2 2	4-12 6-7 8-16 3-9 7-15 0-3 0-1 1-5 2-3 31-71 and that: 11 and that: 4 and hat: 4	0.0 0.0 0.0 2.4 5-11 0-1 0-0 0-1 0-0 7-17	2.3 0.2 8.9 0.0 0.0 2.2 0.0 1.2 0.0 13-18	4 2 2 0 0 2 0 2 0 4 16	4 2 1 1 0 2 2 1 2 2 17 31-71 7-17	8 4 3 1 0 4 2 3 2 6	2 4 4 4 0 3 1 2 1	10 12 24 8 19 2 0 3 4	2 4 1 1 4 1 4 2 0	1 0 5 5 1 4 1 0 1	0 1 0 0 0 0 0 0	1 2 1 0 1 1 1 1 0 8	18 29 26 29 20 17 18 11 200 Deadual
00 41 04 10 37 11 24 33 44 Official Technic	Wight, Heywood Gotheent, Mely Coberne, Melissa Greenfed, Yoyo Van Horne, Jamie Carter, Ashley Sagerson, Erams Easily, Ashley Caeban, Michella Team Todals 15-27 42/8, 35/9 1 shirks 15-27 32/8, 35/9 1 shirks 15-37 35/9 18	9 9 9 2 2 2 2 2 2	4-12 6-7 8-16 3-9 7-15 0-3 0-1 1-5 2-3 31-71 and that: 11 and that: 4 and hat: 4	0.0 0.0 0.0 2.4 5-11 0-1 0-0 0-1 0-0 7-17	2.3 0.2 8.9 0.0 0.0 2.2 0.0 1.2 0.0 13-18	4 2 2 0 0 2 0 2 0 4 16	4 2 1 1 0 2 2 1 2 2 17 31-71 7-17	8 4 3 1 0 4 2 3 2 6	2 4 4 4 0 3 1 2 1	10 12 24 8 19 2 0 3 4	2 4 1 1 4 1 4 2 0	1 0 5 5 1 4 1 0 1	0 1 0 0 0 0 0 0	1 2 1 0 1 1 1 1 0 8	18 29 26 29 20 17 18 11 200 Deadual
00 41 04 10 31 11 24 32 44	Wright, Heywood Cobrectit, Medy Cotome, Milissa Greenfold, Yoyo Van Home, Jamie Carler, Ashley Segerson, Branna Easiey, Ashley Cashen, Michelle Team Todals FG % tetHait 15-37 43-2%, 3FG % tetHait 15-37 40-2%, 3FG % tetHait 15-37 40-2%, 3FG % tetHait 15-38 400-8%, 3FG % tetHait 15-3	g g g g	4-12 6-7 8-16 3-9 7-15 0-3 0-1 1-5 2-3 31-71 indirati: 11 indirati: 11 indirati: 11 indirati: 11	0.0 0.0 0.0 2.4 5-11 0-1 0-0 0-1 0-0 7-17	2.3 0.2 8.9 0.0 0.0 2.2 0.0 1.2 0.0 13-18	4 2 2 0 0 2 0 2 0 4 16	4 2 1 1 0 2 2 1 1 2 2 17 31-71 7-17 13-18	8 4 3 1 0 4 2 3 2 6 3 3	2 4 4 4 0 3 1 2 1 21 83.7% 81.2% 72.2%	10 12 24 8 19 2 0 3 4	2 4 1 1 4 1 4 2 0	1 0 5 5 1 4 1 0 1	0 1 0 0 0 0 0 0	1 2 1 0 1 1 1 1 1 0 8	18 29 26 29 20 17 18 11 200 Deadual
00 41 04 10 31 11 24 32 44	Wright, Heywood Gotheent, Nedy Colborne, Melissa Greenfeld, Yeye Van Horne, Jurnie Carter, Ashley Sagerson, Brams Easiey, Ashley Cashen, Michelle Team Todals FG % striket 15-37 43.2% SFG % striket 3-3 500.8% FT % striket 3-3 500.8% FT % striket 3-4 500.8% FT % striket 3-5 500.8% FT % striket 3	f g g g g g g g g g g g g g g g g g g g	4-12 6-7 8-16 3-9 7-15 0-3 0-1 1-5 2-3 31-71 and haff: 4 high haff: 4	0.0 0.0 0.0 2.4 5-11 0-1 0-0 0-1 0-0 7-17 5-34 44 1-12 33 5-7 71	2.3 0.2 8.9 0.0 0.0 2.2 0.0 1.2 0.0 13-18	4 2 2 0 0 2 0 2 0 4 16	4 2 1 1 0 2 2 1 2 2 17 31-71 7-17	8 4 3 1 0 4 2 3 2 6 3 3	2 4 4 4 0 3 1 2 1 1 21 13.7% 11.2% 12.2%	10 12 24 8 19 2 0 3 4	2 4 1 1 4 1 4 2 0	1 0 5 5 5 1 4 1 0 1 1 18	0 1 0 0 0 0 0 0 0 0 1	1 2 1 0 1 1 1 1 1 1 0 8 8 8 8 8 8 8 8 8 8 8	18 29 26 29 20 17 18 11 200 Deadual

GAME 5 ● KENTUCKY 46, LONG ISLAND 43

Nov. 29, 2008 • Brooklyn, N.Y.

Courtyard LaGuardia Turkey Classic • Wellness Center • att: 146

	tucky 46 • 4-1														
	-		Total	3-Ptr			bound	٠,							
11	Player		FG-FGA	FG-FGA	FT-FTA	Off	Def	Tot	PF	TP	Α	TO	Blk	Sti	Mi
34	Dunlap, Victoria	f	2-5	0-1	2-5	0	1	1	4	6	0	2	1	5	2
01	Roddy, Eleia	c	4-11	0.0	4-5	2	7	9	2	12	0	3	0	- 1	2
00	Ormerod, Carty	g	2-11	1-6	2-4	4	1	5	2	7	- 1	3	0	2	- 3
15	Edelen, Brittany	g	0-3	0-3	0-0	1	2	3	0	0	- 1	0	0	0	1
24	Smith, Amber	g	2-6	0-1	0-0	1	1	2	3	4	4	3	0	- 1	2
02	Sanders, Jackie		1-4	1-3	0-0	0	0	0	1	3	0	0	0	0	
35	Morrow, Carly		0-2	0-1	0-2	0	3	3	1	0	- 1	0	0	0	1
12	Watkins, Lydia		2-4	0-0	0-0	4	3	7	2	4	0	- 1	- 1	- 1	- 1
21	Jackson, Jenn'e		0-0	0-0	0-0	1	0	- 1	0	0	0	0	0	0	
25	Franklin, Amani		3-13	0-4	2-2	2	6	8	1	8	- 1	0	0	0	2
32	Bett, Catina		1-2	0-0	0-0	lο	1	- 1	0	2	0	0	0	0	
	Team					lο	1	- 1							
	Totals		17-61	2-19	10-18	15	26	41	16	46	8	12	2	10	20
	FG % 1st Half 10-31	32.3%	2nd half: 7	30 23	3% G	me	17-81		7.9%						Deadt
	3FG % 1st Half: 1-9					me	2.19		0.5%					F	Rebour
	FT % 1st Half: 0-2	0.0%	2nd half: 1	0-16 62	.1% G	ame:	10-18		6.6%						4
Lon	g Island 43 • 3-3		Total	3-Ptr		р.	bound								
22	Player		FG-FGA	FG-FGA	ET-ETA	lor	Def	Tot	PF	TP	Α	то	Bik	Sti	M
20	PALMER, Ashley	f	6-16	0-3	3-8	4	8	12	4	15	2	3	0	0	3
21	JOHNSON, Chelsi	f		0-0	0-0	٥	5	5	2	8	0	2	0	0	3
22	JAMES, Connie	9	3-9	0-0	7-8	5	7	12	3	13	3	6	0	1	3
34	GARCIA, Li'Esha	9	1-3	0-0	0-0	0	- 1	1	1	2	0	0	0	ó	2
31	BROWN, Jade	9	1-8	1-7	0-0	1 1	8	9	2	3	3	4	0	2	3
31	SPRCW, Marika	9	1-7	0-3	0-2	1	0	1	3	2	1	1	0	1	2
115 51	STEVENSON, Justine		0-0	0-0	0-0	6	1	-1	4	0	ó	1	0	ó	-
31	Team		0-0	0-0	0-0	2	3	5	*	٩		3		٥	
								- 0							
	Totale		40.54	4.40	40.40	40	20	40	46	40	- 0		-	-	-00
	Totals		16-51	1-13	10-18	13	33	46	19	43	9	20	0	4	
	Totals FG % tetHalt 7-21 3FG % tetHalt 0-5		2nd half: S	-30 30	.0% G	13	33 16-51 1-13		19 81.4% 7.7%	43	9		0		20 Deads

GAME 7 ● WESTERN KENTUCKY 66, KENTUCKY 57 Dec. 4, 2008 • Bowling Green, Ky. • E.A. Diddle Arena • att: 3,171

			Total	3-Ptr		Re	bound	8							
**	Player		FG-FGA	FG-FGA	FT-FTA	Of	Def	Tot	PF	TP	A	TO	Bk	Sti	M
12	Watkins, Lydia	f	1-5	0-3	1-1	0	4	4	4	3	0	3	0	0	2
34	Dunlap, Victoria	f	3-9	0-0	1-5	2	4	6	3	7	0	2	1	1	3
d1	Roddy, Eleia	c	7-13	0-0	1-2	5	6	11	2	15	0	2	0	1	2
24	Smith, Amber	g	1-7	1-5	0-2	0	5	5	5	3	3	3	0	- 1	2
25	Franklin, Amani	4	3-15	1-3	9-9	2	5	7	1	16	3	5	1	0	3
02	Sanders, Jackie		2-3	1-1	0-0	1	0	1	1	5	0	1	0	0	- 800
05	Morrow, Carly		0-2	0-1	2-2	0	1	1	1	2	0	0	0	0	2
15	Edelen, Brittany		3-9	0-3	0-1	4	4	8	1	6	0	2	0	0	2
21	Jackson, Jenn'e		0-0	0-0	0-0	0	1	1	0	0	0	0	0	0	
32	Bett, Catina		0-1	0-0	0.0	3	2	5	1	0	0	0	1	0	
	Team		75,000	200 E	2000	1	2	3		- 2		1			
	Totals		20-64	3-16	14-22	18	34	52	19	57	6	19	3	3	20
	FG % 1et Half: 8-32 25.0%	-	nd helt 1	-32 37	5% Gr	arie.	20-54	20	1.3%						Seeds
	3FG % 1et Helft 2-10 20.0%					9016	3-16		18.8%						lebour
	FT % 1st Half: 6-9 56.7%	- 3	ind half. 8	-13 51	5% Ge	eme	14-22		3.6%						+
WK	€U 66 • 5-2														
	70 - 00-00		Total	3-Ptr	Laurence 1		bound			100				000	
*	Player	-	FG-FGA	FG-FGA	FT-FTA	Of	Def	Tot	PF	TP	A	TO	Bik	Sti	Mi
23	Duck, Dominique	ı	6-11	0-1	3-4	1	3	4	5	15	2	2	1	2	2
32	Brown, Arnika	f	4.9	0.0	4-8	8	8	16	2	12	0	0	1	2	3
35	Magley, Jessica	f	2-4	0.0	2-2	1	1	2	3	6	0	0	1	0	2
01	McNear, Army	g	4-13	0-0	0-1	3	6	9	4	8	3	5	0	0	3
95	Rich, Kenzie	g	5-20	2-11	3-4	0	9	9	0	15	2	1	0	1	31
04	Thomas, Teranie		0-1	0-0	0-0	0	1	1	4	0	0	1	0	3	1
13	Brown, Hope		3-6	1-2	3-5	1	3	4	3	10	0	0	0	0	-1
31	Owens, LaTera		0-0	0-0	0-0	0	0	0	0	0	0	0	0	0	- 3
	Obafemi, Vanessa		0-1	0-1	0-0	0	0	0		0	0	0	0	0	
			0-0	0-0	0-0	0	2	2	1	0	0	1	0	0	
	Johnson, Jasmine		5.555.5											-	200
-	Team	_		0.45	45.01	0			- 00	100	-				
			24-65	3-15	15-24	14	33	47	23	66	7	10	3	8	2.0
	Team Totals FG % 1st Halt 12-32 37.5%		and half: 13	1-33 36	4% G:	14 mg	33 24-65	47	69%	66	7	10	3		Deadh
31	Team Totals FG % 1st Halt 12-32 37.5% 3FG % 1st Halt 2-8 25.0%	- 3	and traff: 12 and traff:	1-32 36 1-7 14	4% Ga 3% Ga	14 ann	33 24-65 3-15	47	#28 #00%	66	7	10	3		Desetts Nebour
95	Team Totals FG % 1st Haif: 12.32 37.5% 3FG % 1st Haif: 2.8 25.0% FT % 1st Haif: 8-10 80.0%	-	and half: 13 and half:	1-32 36 1-7 14	4% Ga 3% Ga	14 ann	33 24-65	47	69%	66	7	10	3		Deads
GS Office Tech	Team Totals FG % 1st Halt 12-32 37.5% 3FG % 1st Halt 2-8 25.0%	-	and traff: 12 and traff:	1-32 36 1-7 14	4% Ga 3% Ga	14 ann	33 24-65 3-15	47	#28 #00%	66	7	10	3		Deads
Offic Tech Atter	Team Totals Totals FG % 1st Hath 12.02 37.6 % 3FG % 1st Hath 2.8 25.0 % FF % 1st Hath 6-10 50.0	eet	and half: 12 and half: and half: 9	1-32 36 1-7 14	4% Ga 3% Ga	14 ann	33 24-65 3-16 15-24	47	89% 25%	Q#		2nd	Fa		Death lebour 2
Office Tech Atter	Team Totals F0 % 1sHatt 12:32 37.5% 3F0 % 1sHatt 2:4 25.0% F1 % 1sHatt 6:10 50.0% sist Dock Sick, Brisn Heil, Weedow Overstrings teats: Kertudy-TEAM VXIL-Nona disnos: 3171	eet	and half: 12 and half: and half: 9	2-33 36 1-7 14 14 64	4% Ga 3% Ga	14 ene	33 24-65 3-15	47	96.9% 20% 25%	7.1					Deads

GAME 6 ● (#23/21) XAVIER 67, KENTUCKY 44 Dec. 2, 2008 • Cincinnati, Ohio • Cintas Center • att: 1,018

	tucky 44 • 4-2		Total	3 Ptr			bound								
44	Player		FG-FG/		LETETA	Of	Def	Tat	PF	TP	A	то	Bik	Sil	Min
a:	Roddy, Eleia	-		0-0	2-2	4	4	8	2	2	0	4	2	0	27
34	Duniap, Victoria	- 4		0-2	3-6	3	5	8	1	9	1	3	1	2	27
82	Omerod, Carty	9		1-4	0-0	1	2	3	1	7	1	1	0	0	28
24	Smith, Amber	9	1-10	1-3	0-0	1	1	2	2	3	1	4	0	0	32
25	Franklin, Amani	0		1-4	4-4	1	5	6	1	13	o	0	0	1	34
02	Sanders, Jackie	3	0.3	0-3	0.0	0	0	0	1	0	ő	0	0	ó	8
ds ds	Morrow, Carly		0.3	0.2	0.0	0	0	0	1	0	Ď	0	0	0	9
12	Walkins, Lydia		1.3	1-2	44	0	7	7	1	7	o	4	1	2	20
15	Edelen, Britlany		1-2	1-1	0.0	0	D	o	ó	3	0	0	0	ő	6
32	Bell, Calina		0.2	0-0	0.0	0	2	2	1	ő	1	0	2	0	9
JL	Team		0.2	0.0	0.0	5	2	7				4	-	9	- 5
-	Totals		13-62	5-21	13-16	15	28	43	11	44	4	17	6	5	200
	FG % 1st Half: 8-30 201	100	2nd half:			ane.	13-62		1.0%	-					Deadas
	3FG % 1st Halt 3-12 25)		2nd half:			ane.	5-21		3.8%						Deados Johanna
	FT % 1st Halt 8-8 753		2nd half:				13-16		1.3%						2
#23/	25 Xavier 67 • 6-2														
			Total	3-Ptr		Re	bound	8							
**	Player		FG-FGA		FT-FTA	Off	Def	Tot	PF	TP	A	TO	BIK	Sti	Mi
01	MOSS, TYEASHA		2-7	1-2	4-4	0	1	1	2	9	2	3	- 1	0	18
Ø1	JENNINGS, Special		3-7	1-2	3-4	0	4	4	1	10	3	0	0	0	31
64	JERNIGAN, Dee Dee		1-5	0-3	2-2	0	6	6	3	4	2	1	0	- 1	25
12	HESTER, Maurean		1-1	0-0	0-0	0	0	0	0	2	0	0	0	ò	5
20	REED, Tudy		3-7	1-3	0-0	0	2	2	4	7	4	1	0	0	28
23	ASKEW, Megan		0-4	0-0	0-0	2	4	6	1	0	0	2	1	0	11
24	TAYLOR, Jerri		7-11	4-7	0-0	0	2	2	1	18	2	2	0	- 1	32
25	JOHNSON, Stephany		0-0	0-0	0-0	0	0	0	1	0	0	0	0	0	1
34	MARTIN, Der-ryka		0-1	0-0	0-0	0	1	1	0	0	0	0	0	o	- 1
42	PHILLIPS, April		3-7	0-0	1-2	0	7	7	2	7	2	1	0	2	17
57	MOORE, Brittney		0-0	0-0	1-2	1	1	2	0	- 1	ō	0	0	0	
53	PHILLIPS, Ta'Shia		4-7	0-0	1-2	4	6	10	3	9	ō	5	3	- 1	26
	Team					1	1	2			_	-			-
	Totals		24-57	7-17	12-16	8	35	43	18	67	15	15	5	5	200
	FG % 1st Halt 14-25 567					anec	24-57		219						Deades
	3FG % 1st Halt 4-9 44-		2nd half:			ame	7-17		1.2%						behouse
	FT% 1st Halt 4-6 66	7%	2nd halt:	8-10	80.0% G	ame:	12-16	7	5.0%						2
Techn	ala Bryan Enterline, Cemeron Incuye nical fouls: Kentucky-None, #23/25 Xr Sance: 1018														
	e by perioda	1et	2nd	Total					h	01		3nd	Fa		4000
	acky	21	23	67			Points		Part 10	12		Chance	Bre		tionet.
	5 Xever	38										1			

GAME 8 • KENTUCKY 74, FURMAN 35

Dec. 6, 2008 • Lexington, Ky. • Memorial Coliseum • att: 4,139

	man 35 • 3-4														
			Total	3-Ptr		Re	bound	8							
22	Player		FG-FGA	FG-FGA	FT-FTA	Off	Def	Tot	PF	TP	A	TO	Bik	Stf	M
44	Katia Johnson	c	2-5	0-0	0-0	1	1	2	2	4	0	3	0	- 1	- 1
11	Lee Stephens	g	4-9	2-5	0-0	0	6	6	2	10	3	3	0	0	40
12	Melissa Liebschwager	9	1-10	1-3	0-0	0	3	3	1	3	2	- 1	1	- 1	3
20	Sarah Baker	9	3-8	1-1	0-0	1	5	6	2	7	0	3	1	0	3
21	Kali Holtfreter	9	1-5	1-3	4-4	1	3	4	1	7	1	5	0	-1	2
0 1	Kelly O'Connor		0-0	0-0	0-0	0	0	0	0	0	0	0	0	0	0
10	Candance Dowell		0-1	0-0	0-0	0	0	0	0	0	0	1	0	-1	
23	Kendra Berry		1-7	0-0	0-0	0	0	0	0	2	0	1	0	0	1
24	Susan Troutman		0-0	0-0	0-0	0	0	0	0	0	0	1	0	0	
25	Meredith Lanham		0-0	0-0	0-0	0	0	0	0	0	0	0	0	0	0
32	Lashana Booker		0-2	0-0	0-0	1	2	1	0	0	0	1	0	0	1
55	Mollie Peterson Team		1-3	0-0	0-0	6	3	3	1	2	0	2	U	0	1
_	Totals		13-50	5-12	4-4	11	23	34	9	35	6	23	2	4	20
Ker	3FG % 1st Halt 4-9 44.4 FT % 1st Halt 2-2 100.0 ntucky Wildcats 74 • 5-3		2nd half:	2-2 100		ine.	5-12 4-4	10	1.7% 0.0%						Rebour 0,2
	Player		Total FG-FGA	3-Ptr FG-FGA	FT-FTA	Ne Off	bound Def	Tot	PF	TP	А	то	Blk	Sti	M
34	Duniap, Victoria	f	6-11	0.0	2-2	6	2	8	1	14	1	1	1	2	2
01	Roddy, Eleia	ċ	5-11	0-0	2.2	3	3	6	ż	12	1	ó	i	1	2
G5	Morrow, Carly	g	4-13	3-8	0-0	ő	4	4	1	11	1	ŏ	ò	ó	3
24	Smith, Amber	g	3-7	1-1	1-1	1	1	2	1	8	5	2	ō	1	2
25	Franklin, Amani	g	6-16	3-6	0-0	2	6	8	2	15	2	2	1	3	3
02	Sanders, Jackie		0-5	0-4	0-0	2	2	4	0	0	0	ō	ó	ō	
15	Edelen, Brittany		2-5	0-0	2-2	2	2	4	0	6	1	0	1	- 1	2
21	Jackson, Jenn'e		2-4	0-0	0-0	1	2	3	1	4	1	- 1	5	0	2
32	Bett, Catina		0-3	0-0	4-4	3	2	5	1	4	0	1	1	0	- 1
	Team					1	_1	2							
	Totals		28-75	7-19	11-11	21	25	46	9	74	12	7	10	8	20
	FG % 1st Half: 15-33 45.5	% :	2nd half: 1	3-42 31	0% G	me	28-75	3	7.2%						Deadh
	3FG % 1st Halt 4-10 40.0	%.	2nd half:	3-9 33	3% Ga	me	7-19	3	88.8						Nebour
	FT % 1st Half: 5-5 100.0	%	2nd half:	6-6 100	0% Gr	eme:	11-11	10	0.0%						1,1
Offici	ials: Bob Trammell, Bruce Morris, Char nical fouls: Furman-None, Kentucky W Idanos: 4139		ione.												
Tech										0.0		2nd	E-1	-1	
Tech Atter	re by periods	1st 18		35			Points.		Paint	TX		Chance	Bre		Bench
mid	nical fouls: F	Furman-None, Kentucky W	Furman-None, Kentucky Wildcats-N)	Furman-None, Kentucky Wildcals-None. 9	Furman-None, Kentucky Wildcata-None, 3	Furman-Mone, Kentucky Wildcata-None. 9	Furman-None, Kentucky Wildcals-None. 3	Furman-None, Kentucky Wildcala-None. 3	ruman-None, Kentucky Wildosta-None.	Furman-Nona, Kentusky Wildcala-None.	ruman-None, Kentucky Wildcata-None.	ruman-None, Kentucky Wildosta-None.	Furman-None, Kerousky Wildbals-None.	Furman-None, Kentucky Wildcata-None.	ruman-None, Kentucky Wildcata-None.

Last FG - ETSU 2nd-01:52, UK 2nd-01:03. Largest lead - ETSU by 16 2nd-16:22, UK by 3 1st-16:22.



2008-09 GAME REVIEWS

GAME 9 ● EAST TENNESSEE STATE 59, KENTUCKY 50

Dec. 12, 2008 • Lexington, Ky. • Memorial Coliseum • att: 4,531

	SU 59 • 2-5															
				Total	3-Ptr			bound								
12	Player			FG-FGA	FG-FGA	FT-FTA	Off	Def	Tot	PF	TP	A	TO	Blk	StI	Mi
10	Philips, Kami		٠	1-2	0-0	1-2	- 1	2	3	0	3	2	- 1	0	0	- 1
2	Wiles, TaRonda		٠	9-25	1-2	0-2	2	2	4	- 1	19	- 1	3	0	- 1	40
5	Washington, Gwen		٠	4-6	1-1	1-2	2	6	8	- 1	10	- 1	2	- 1	- 1	38
4	Evans, Siarre		٠	3-15	1-4	3-4	6	10	16	3	10	3	4	0	2	38
15	Belcher, Latisha		٠	3-10	0-0	0-0	- 1	3	4	5	6	0	2	0	2	2
0	Davis, Tara			4-6	3-4	0-0	0	3	3	2	11	- 1	2	0	0	2
1	White, Shannon			0-1	0-0	0-0	0	0	0	1	0	0	0	0	0	
3	Dixon, Natasha			0-0	0-0	0-0	0	0	0	1	0	0	0	0	0	
2	Thompson, Devin			0-2	0-0	0-0	2	0	2	2	0	0	1	2	0	- 1
	Team						2	2	4				- 1			
	Totals			24-67	6-11	5-10	16	28	44	16	59	8	16	3	6	20
	FG % 1st Half: 15-35	42.9%						24-67		35.8%						Deads
	3FG % 1st Half: 5-9	55.6%					me:	6-11		54.5%					-	Rebou
	FT % 1st Half: 0-0	0.0%	2	nd half: 5	i-10 50.	.0% Ga	me:	5-10	4	50.0%						
en	ntucky Wildcats 50 • 5-4															
				Total	3-Ptr			bound								
•	Player		_	FG-FGA	FG-FGA	FT-FTA	Off	Def	Tot	PF	TP	A	TO	Bik	StI	M
1	Roddy, Eleia		*	5-15	0-0	3-5	7	4	11	2	13	0	4	1	- 1	2
5	Morrow, Carly		١.	3-10	1-5	0-0	2	- 1	3	4	7	-1	2	0	2	3
4	Smith, Amber		١.	5-13	0-2	0-0	1	0	-1	0	10	-1	3	0	2	3
5	Franklin, Amani		١.	2-11	0-3	1-2	- 1	4	5	4	5	- 1	3	1	2	3
	Dunlap, Victoria		١.	2-8	0-0	1-4	6	2	8	1	5	2	6	1	0	
5	Edelen, Brittany		`	0-2	0-0	1-4 0-2	6	2	8	1	5	2	1	1	0	
5	Edelen, Brittany Jackson, Jenn'e		`	0-2 2-6	0-0 0-0	1-4 0-2 0-0	6 1 5	0 2	8 1 7	0	5 0 4	0	1	0	0 1 0	2
5	Edelen, Brittany Jackson, Jenn'e Bett, Catina		`	0-2	0-0	1-4 0-2	6 1 5	2 0 2 6	8 1 7 7	1	5	2	1	1	0	2
5	Edelen, Brittany Jackson, Jenn'e Bett, Catina Team		`	0-2 2-6 3-3	0-0 0-0 0-0	1-4 0-2 0-0 0-0	6 1 5 1	2 0 2 6 7	8 1 7 7 8	1 0 1 1	5 0 4 6	0 1 0	1 0 2	1 0 1 3	0 1 0 0	2
5	Edelen, Brittany Jackson, Jenn'e Bett, Catina		`	0-2 2-6	0-0 0-0	1-4 0-2 0-0	6 1 5	2 0 2 6	8 1 7 7	0	5 0 4	0	1	0	0 1 0	2
5	Edelen, Britteny Jackson, Jenn'e Bett, Catina Team Totals	38.7%	2	0-2 2-6 3-3 22-68 and half: 1	0-0 0-0 0-0 1-10	1-4 0-2 0-0 0-0 5-13	6 1 5 1 1 25	2 0 2 6 7 26 22-68	8 1 7 7 8 51	1 0 1 1 1 1 1 3 1 3 2 4 %	5 0 4 6	0 1 0	1 0 2	1 0 1 3	0 1 0 0	2 1 20 Deadb
14	Edelen, Brittany Jackson, Jenn'e Bett, Catina Team Totals		2	0-2 2-6 3-3 22-68 and half: 1	0-0 0-0 0-0 1-10	1-4 0-2 0-0 0-0 5-13	6 1 5 1 1 25	2 0 2 6 7	8 1 7 7 8 51	1 0 1 1 1 1 3	5 0 4 6	0 1 0	1 0 2	1 0 1 3	0 1 0 0	20 Dead
5 1 2	Edelen, Brittsny Jackson, Jenn'e Bett, Catina Team Totals FG % 1st Hatt 12-31 3FG % 1st Hatt 0-2 FT % 1st Hatt 3-7	38.7% 0.0% 42.9%	2 2 2	0-2 2-6 3-3 22-68 nd half: 1	0-0 0-0 0-0 1-10	1-4 0-2 0-0 0-0 5-13 0% Ga	6 1 5 1 1	2 0 2 6 7 26 22-68	8 1 7 7 8 51	1 0 1 1 1 1 1 3 1 3 2 4 %	5 0 4 6	0 1 0	1 0 2	1 0 1 3	0 1 0 0	2 1 20 Dead:
15 11 12	Edelen, Brittany Jackson, Jenn'e Bett, Catina Team Totals FG % 1st Hatt 12-31 3FG % 1st Hatt 0-2 FT % 1st Hatt 0-7 rists: Sue Blauch, Amy Bonner, 1	38.7% 0.0% 42.9% Ed 5 dissky	2 2 2 2	0-2 2-6 3-3 22-68 and half: 1 and half: and half:	0-0 0-0 0-0 1-10	1-4 0-2 0-0 0-0 5-13 0% Ga	6 1 5 1 1 25	2 0 2 6 7 26 22-68 1-10	8 1 7 7 8 51	1 0 1 1 1 13 32.4% 10.0%	5 0 4 6	0 1 0	1 0 2	1 0 1 3	0 1 0 0	2 1 20 Dead:
5 1 2	Edelen, Brittsny Jackson, Jenn'e Bett, Catina Team Totals FG % 1st Hatt 12-31 3FG % 1st Hatt 0-2 FT % 1st Hatt 3-7	38.7% 0.0% 42.9% Ed 5 dissky	2 2 2 2	0-2 2-6 3-3 22-68 and half: 1 and half: and half:	0-0 0-0 0-0 1-10	1-4 0-2 0-0 0-0 5-13 0% Ga	6 1 5 1 1 25	2 0 2 6 7 26 22-68 1-10	8 1 7 7 8 51	1 0 1 1 1 13 32.4% 10.0%	5 0 4 6	0 1 0	1 0 2	1 0 1 3	0 1 0 0	2 1 20 Dead:
is in in in in in in in in in in in in in	Edelen, Britlany Jackson, Jenn'e Bett, Catina Team Torals FG % IstHatt 12:31 376 % IstHatt 3-7 als: Sue Blauch, Amy Bonner, faste Statis ESU-Vane Kerny, denos; 43:31	38.7% 0.0% 42.9% Ed Sidlasky cky Wildcats-N	2 2 2 4on	0-2 2-6 3-3 22-68 and half: 1 and half: 1 and half: 9	0-0 0-0 0-0 1-10 0-37 27 1-8 12 2-6 33	1-4 0-2 0-0 0-0 5-13 0% Ga	6 1 5 1 1 25	2 0 2 6 7 26 22-68 1-10	8 1 7 7 8 51	1 0 1 1 13 32.4% 10.0% 38.5%	5 0 4 6	2 0 1 0	21	7	0 1 0 0	2 1 20 Deads
ffici echi then	Edelen, Britlany Jackson, Jenn's Bett, Calins Team Totals FG % Int Hath 12:31 JFG % Int Hath 3.7 JSS Sue Blauch, Amy Borner, Intol buts ETSU-None, Kerny re by periods	38.7% 0.0% 42.9% Ed 5 dissky	2 2 2 2	0-2 2-6 3-3 22-68 and half: 1 and half: 1 and half: 9	0-0 0-0 0-0 1-10	1-4 0-2 0-0 0-0 5-13 0% Ga	6 1 5 1 1 25	2 0 2 6 7 26 22-68 1-10	8 1 7 7 8 51	1 0 1 1 1 13 32.4% 10.0%	5 0 4 6	2 0 1 0 6	1 0 2	1 0 1 3	0 1 0 0 8	20

GAME 10 ● LOUISVILLE 75, KENTUCKY 59

Dec. 14, 2008 • Louisville, Ky. • att: 16,337

A	8ik Sti 0 0 0 0 1 0 0 0 0 1 0 0 0 0 2 0 0 0 0 0 0 4	0 1 0 1 0 2 0 0 0
0: Roddy, Eela	0 0 0 1 0 0 0 1 0 0 0 2 0 0 0 0 0 0	0 1 0 1 0 2 0 0 0
March Marc	0 1 0 0 0 1 0 0 0 2 0 0 0 0 0 0	1 0 1 0 2 0 0 0 0
88 Mcrow, Carly g 4-9 1-5 5-6 0 1 0 14 1 2 9 Smith, Amber g 1-9 0-2 0-1 1 1 2 3 2 4 29 Frederin, Americ g 1-8 1-4 0-0 1 2 3 2 3 1 4 Wotkins, Lydia 6-6 2-2 1-2 2 4 6 2 15 0 5 5 25 Edetin, Strillany 0-0 0-0 0-0 0	0 0 0 1 0 0 0 2 0 0 0 0 0 0	0 1 0 2 0 0
Smith, Arnbar g 1-9 0-2 0-1 1 1 2 3 2 4 9	0 1 0 0 0 2 0 0 0 0 0 0	1 0 2 0 0
25 Frankfin, Ameria 9 1-8 1-4 0.0 1 2 3 2 3 1 4	0 0 0 2 0 0 0 0 0 0	0 2 0 0
22 Markins, Lydia 6.6 2.2 1.2 2 4 6 2 15 0 5	0 2 0 0 0 0 0 0	2 0 0 0
15 Edelen, Britlany	0 0 0 0 0 0	0 0 0
21 Jackson Jonnée	0 0 0 0	0
22 Belt, Callins	0 0	Ö
Toam	0 4	1
Totals Totals Totals 121-47 4-13 13-19 15 24 39 17 59 8 26 FG % tsHalid: 9-24 375% Zardhadf: 12-23 52.25% Game: 21-47 44.7% FG % tsHalid: 1-6 167% Zardhadf: 3-7 42.25% Game: 4-13 30.88%		4 2
FG % tel Half: 9-24 37.5% 2nd half: 12-23 52.2% Game: 21-47 44.7% SFG % tel Half: 1-6 16.7% 2nd half: 3-7 42.9% Game: 4-13 30.8%		4 2
3FG % 1st Halt 1-6 16.7% 2nd half: 3-7 42.9% Game: 4-13 30.8%		
		Dea
		Rebo 1
#12/13 Louisville 75 • 9-1		
Total 3-Ptr Rebounds		
	3k Sti	
14 RUCKER, Gwen 0-0 0-0 0-0 0 0 0 0 0	0 0	
H BURKE, Becky 0-2 0-2 0-0 0 1 1 0 0 0 1	0 0	
13 BINGHAM, Candyoa 5-9 0-1 4-4 8 4 12 1 14 0 2	2 4	
4 HOWARD, Janaer 0-0 0-0 0-0 0 0 0 0 0 0	0 0	
s STEPHEN, Tiera 0-0 0-0 0-0 0 0 1 0 0 0	0 0	
22 RADDE, Brandie 1-9 1-8 0-0 1 0 1 3 3 0 0	0 0	
23 JACKSON, Mary 2-2 0-0 1-2 1 0 1 2 5 0 1	0 1	
33 REID, Monique 5-11 1-2 1-1 4 1 5 2 12 0 0	0 0	
as MCCOUGHTRY, Angel 12-24 2-7 5-7 3 6 9 3 31 2 1	1 6	
	1 2	
	0 1	1
50 BYRD, Deseree 4-8 0-1 2-2 0 2 2 0 10 9 3		
80 BYRD, Deseree 4-8 0-1 2-2 0 2 2 0 10 9 3 Team 0 1 1	4 44	4 .
50 BYRD, Deseree 4-8 0-1 2-2 0 2 2 0 10 9 3	4 14	4 2
50 BYRD, Deseree 4-8 0-1 2-2 0 2 2 0 10 9 3 Team 0 1 1	,	4 2 Dea Rebo
	0	

GAME 11 ● KENTUCKY 65, ALABAMA A&M 45

Dec. 19, 2008 • Lexington, Ky. • Memorial Coliseum • att: 4,063

				Total	3-Ptr		R	ebound	8							
22	Player			FG-FGA	FG-FGA	FT-FTA	Off	Def	Tot	PF	TP	Α	TO	Blk	StI	Min
21	Samuel, Ashleonte'		f	3-8	0-0	2-2	1	- 1	2	1	8	- 1	- 1	0	2	23
25	Manning, Brittany		f	2-7	0-0	2-4	3		6	0	6	0	- 1	0	0	25
55	Moss, Chaymieyon		c	1-12	0-1	3-4	0	0	0	4	5	0	2	- 1	- 1	19
05	Thompson, Erica		g	0-3	0-0	0-0	0		4	4	0	0	3	0	0	25
31	Collier, Jenna		g	2-9	2-3	0-0	3		6	0	6	0	3	0	- 1	25
03	Williams, Katrich			4-12	3-7	3-5	0		2	2	14	3	4	0	0	35
14	Watkins, Jasfayia			0-0	0-0	0-0	0		0	0	0	0	0	0	0	3
22	Marshall, Chelsea			1-4	0-1	0-0	3		5	4	2	0	- 1	0	0	13
23	Tobar, Whiquitta			1-3	0-0	0-0	0		2	1	2	0	3	0	0	7
33	Williams, Gabrielle			0-0	0-0	0-0	0		0	2	0	0	0	0	0	6
44	Johnson, Dominisha			1-2	0-0	0-0	0	- 1	- 1	3	2	0	- 1	0	- 1	19
	Team						3	4	7				- 1			
	Totals			15-60	5-12	10-15	13	22	35	21	45	4	20	1	5	200
	FG % 1st Half: 9:28	32.1%		2nd half: 6	32 18	.8% G	ane	15-60		25.0%						Doadhall
	3FG % 1st Half: 4-6	B0.0%					ame:	5-12		41.7%						Rebounds
	FT % 1st Half: 5-6	83.3%		2nd half:	5-9 55	.8% G	апе	10-15	-	86.7%						2,1
Ker	ntucky Wildcats 65 • 6-5															
	-			Total	3-Ptr		R	ebound	s							
22	Player			FG-FGA	FG-FGA	FT-FTA	Of	Def	Tot	PF	TP	Α	TO	Blk	StI	Min
34	Dunlap, Victoria		f	5-8	0-0	5-5	2		6	- 1	15	2	3	1	- 1	28
0 1	Roddy, Eleia		С	4-10	0-0	9-10	3		12	3	17	- 1	6	3	- 1	31
05	Morrow, Carly		g	4-11	1-5	0-0	1	6	- 7	0	9	0	2	0	0	34
24	Smith, Amber		9	2-9	0-3	3-5	1	0	- 1	3	- 7	3	4	0	2	37
25	Franklin, Amani		9	6-11	2-4	0-1	2		5	4	14	2	- 1	0	0	22
02	Sanders, Jackie			0-0	0-0	0-0	0		0	0	0	0	- 1	0	0	- 1
12	Watkins, Lydia			0-0	0-0	0-0	0		2	2	0	0	- 1	0	- 1	5
15	Edelen, Brittany			0-4	0-1	1-2	2		4	3	- 1	0	2	2	- 1	22
21	Jackson, Jenn'e			1-2	0-0	0-0	1	3	4	2	2	0	- 1	0	0	12
32	Bett, Catina			0-0	0-0	0-2	0	1	- 1	0	0	1	0	0	0	8
	Team						2	4	6				1			
	Totals			22-55	3-13	18-25	14	34	48	18	65	9	22	6	6	200
	FG % 1st Half: 13-35	37.1%		2nd half: S			ame:	22-55		40.0%						Deadtell
	3FG % 1st Halt 3-12	25.0%					ame:	3-13		23.1%					F	Rebounds
	FT % 1st Halt 11-15	73.3%		2nd half: 7	-10 70	.0% G	ane	18-25		72.0%						3.1
Tech	iala: Tina Napier, Felicia Grinte nical Youls: Alabama A&M-Non Idanos: 4063			icats-None.												
	re by periods		1st	2nd T	otal					ln	Off		2nd	Fa		
Sco		_		1.0				Points.		Paint	TXX		Channe	Boo	-	Berch
	ema ASM		27 40		45 65			AAM		16	12		8	2		20

GAME 12 ● KENTUCKY 69, UC SANTA BARBARA 58

Dec. 21, 2008 • Lexington, Ky. • Memorial Coliseum • att: 4,032

			Total	3-Ptr		Re	bound								
22	Player		FG-FGA	FG-FGA	FT-FTA	or	Def	Tot	PF	TP	Α	то	Bik	Sti	Mi
32	Johnson, Margaret	f	0-0	0-0	0-0	0	2	2	0	0	0	2	0	1	1
33	Green, Janna	ė	3-8	0-0	2-2	3	2	5	1	8	ő	4	2	2	2
02	Warren, Whitney	9	7-11	0-0	2-4	1	5	6	1	16	0	5	0	- 1	3
05	Johnson, Emilie	9	1-4	1-3	0-0	0	1	1	4	3	- 1	2	ō	- 1	1
15	Pedersen, Lauren	9	3-11	0-4	1-4	0	3	3	2	7	2	2	0	2	2
10	Suderman, Kat	-	1-3	0-0	0-0	0	3	3	1	2	0	- 1	1	- 1	1
11	Gibbons, Sha'Rae		4-7	2-3	0-0	0	2	2	2	10	- 1	3	0	2	2
12	Gnekow, Arlana		1-1	0-0	0-0	1	- 1	2	0	2	0	0	0	- 1	
14	Franey, Jordan		2-3	0-0	4-4	0	2	2	1	8	0	2	0	0	- 1
21	Williams, Meagan		0-1	0-0	0-0	1	0	1	0	0	0	0	0	0	
22	Spencer, Christine		1-2	0-0	0-0	0	1	1	3	2	0	1	0	- 1	1
23	Brown, Ashlee		0-1	0-0	0-1	1	1	2	1	0	1	1	0	0	
	Team					1	0	1							
	Totals		23-52	3-10	9-15	8	23	31	16	58	- 5	23	3	12	20
Ker						ene:	3-10 9-15		50.0% 50.0%						Rebour 1
	•		Total	3-Ptr		Re	bound	8							
22	Player		FG-FGA	FG-FGA	FT-FTA	Off	Def	Tot	PF	TP	A	TO	Blk	StI	M
34	Dunlap, Victoria	f	7-10	0-0	2-5	1	- 7	8	3	16	2	- 5	1	4	3
01	Roddy, Eleia	c	4-10	0-0	6-8	4	6	10	3	14	0	5	0	0	2
05	Morrow, Carly	g	2-11	1-7	3-3	0	1	- 1	1	8	3	3	0	0	3
24	Smith, Amber	g	3-10	1-1	2-2	1	0	- 1	4	9	4	2	0	2	3
25	Franklin, Amani	g	7-9	5-6	1-1	0	2	2	0	20	0	3	0	4	3
	Watkins, Lydia		1-3	0-1	0-0	0	2	2	2	2	0	2	0	3	1
				0-0	0-0	0	0	0	0	0	0	0	1	- 1	
21	Jackson, Jenn'e		0-0					- 7	1	0	- 1	2	0	0	1
21	Bett, Catina		0-1	0-0	0-2	3	4			- 1					
21	Bett, Catina Team		0-1	0-0		2	3	5		- 1					
21	Bett, Catina				14-21				14	69	10	22	2	14	20
21	Bett, Catina Team Totals FG % 1st Half: 14-30 4		0-1 24-54 and half: 10	7-15	14-21 7% Ga	11 me	25 24-54	36	4.4%	69	10	22	2		Deads
21	Bett, Catina Team Totals FG % 1st Halt 14-30 49 3FG % 1st Halt 7-11 6	1.6%	0-1 24-54 2nd half: 10 2nd half: (7-15 1-24 41 1-4 0	14-21 7% Ga 0% Ga	2 11 1πα	25 24-54 7-15	36	14.4% 16.7%	69	10	22	2		Deads Rebour
21	Batt, Catina Team Totals FG % 1stHaft 14-30 4 3FG % 1stHaft 7-11 6 FT % 1stHaft 5-6 8	13%	0-1 24-54 2nd half: 10 2nd half: 0 2nd half: 9	7-15 1-24 41 1-4 0	14-21 7% Ga 0% Ga	2 11 1πα	25 24-54	36	4.4%	69	10	22	2		Dead! Rebour
21 32 Offici	Bett, Catina Team Totals FG % 1st Halt 14-30 49 3FG % 1st Halt 7-11 6	1.6% 1.3% Cameron I	0-1 24-54 2nd half: 10 2nd half: 9 10uye	7-15 1-24 41 1-4 0 -15 80	14-21 7% Ga 0% Ga	2 11 1πα	25 24-54 7-15	36	14.4% 16.7%	69	10	22	2		Dead! Rebour
21 32 Offici Fech	Belt, Catina Team Totals FG % 1stHalt 14-30 4 3FG % 1stHalt 7-11 6 FT % 1stHalt 5-6 8 ids: Beverly Richards, Wesley Dean micel belts UC Santa Bertere-Nooid	1.6% 1.3% Cameron I Kentucky	0-1 24-54 24-54 2nd half: 10 2nd half: 9 rouye Wildests-None 2nd T	7-15 1-24 41 1-4 0 1-15 80	14-21 7% Ga 0% Ga	2 11 1πα	3 25 24-54 7-15 14-21	36	14.4% 16.7% 36.7%	CH CH	,	2nd	Fa	el	20 Deadh Rebour 3,1
Tech Alter Sco UC:	Bett, Catina Team Totals FG % InstHait 14-30 4 3FG % InstHait 7-11 6 FF % InstHait 5-6 8 isis: Beverty Roberts, Wesley Dean inical buts UC Sarria Berbere-Nord dance: 4/32	1.6% 1.3% Cameron II Kentucky	O-1 24-54 24-54 2nd half: 10 2nd half: 9 rouye Wildeste-None 2nd T 35	7-15 1-24 41 1-4 0 1-15 80	14-21 7% Ga 0% Ga	2 11 1πα	25 24-54 7-15	36	14.4% 16.7% 36.7%	,	f (el ek	Deads Rebour

GAME 13 • KENTUCKY 82, IUPUI 60

Dec. 30, 2008 • Lexington, Ky. • Memorial Coliseum • att: 4,251

			Total	3-Ptr		R	ebound	lq.							
##	Player		FG-FGA		L ET-ETA	Loff	Def	Tot	PF	TP	A	TO	Blk	St	Min
22	STACKHOUSE, Farren	f	0-1	0-1	0-0	0	0	D	0	0	1	1	0	0	4
33	CANN, Jemisha	- 1	7-12	0-0	2-4	3	9	12	4	16	5	5	2	2	39
50	WHITTED, Julia	c	7-9	0-0	0-1	1	4	5	3	14	1	2	6	1	32
23	TATE, BryKeesha	g	1-4	1-1	0-2	1 1	0	1	2	3	Ó	4	ō	ó	25
30	JAMES, Nicole	a	2-8	1-2	0.0	1 1	1	2	2	5	0	2	0	2	2
05	BUTLER, Kiara		0-4	0-2	0-0	l ó	1	1	ō	0	ō	0	ō	ō	1
10	EICHELBERGER, Janna		3-7	1-5	0-0	0	1	1	3	7	1	0	2	1	1
21	TURNER, Quanisha		1-4	0-2	0-0	0	0	ol	2	2	1	2	0	- 1	15
25	RANSOM, Brittany		2-10	1-4	1-1	3	1	4	3	6	0	2	1	1	16
34	BLAYDES, Laura		1-2	1-1	4-4	1	0	- 1	2	7	0	0	0	- 1	
	Team					2	3	5							
	Totals		24-61	5-18	7-12	12	20	32	21	60	9	18	11	9	20
	FG % 1st Haft 11-27 40.7 3FG % 1st Haft 1-5 20.0 FT % 1st Haft 2-4 50.0	%	2nd half: 2nd half: 2nd half:	4-13	30.8% G	iame: iame: iame:	24-61 5-19 7-12		9.3% 17.8% 18.3%						Deado Rebour 2,2
Ker	ntucky Wildcats 82 • 8-5														
			Total	3-Ptr			ebound	~ ,							
##	Player		FG-FGA			Off	Def	Tot	PF	TP	A	TO	Blk	St	Mi
34	Dunlap, Victoria	f	4-11	0-0	2-4	5	3	8	2	10	4	2	0	1	36
D1	Roddy, Eleia	C	5-13	0-0	5-8	5	5	10	2	15	2	1	0	3	2
06	Morrow, Carly	g	4-10	3-5	0-0	1	3	4	3	11	2	1	0	3	3
24	Smith, Amber	g	2-6	1-2	4-4	0	1	- 1	4	9	3	4	0	2	2
25	Franklin, Amani	g	3-11	2-6	4-4	4	9	13	1	12	3	4	0	2	3
15	Edelen, Brittany		6-9	1-2	1-4	3	0	3	2	14	0	1	2	2	2
21	Jackson, Jenn'e		3-3	0-0	0-0	2	1	3	0	6	1	0	0	0	1
32	Bett, Catina		2-6	0-0	1-2	2	2	4	1	5	0	2	0	0	1
	Team					2	3	5							-
	Totals		29-69	7-15	17-26	24	27	51	15	82	15	15	2	13	20
	FG % 1st Half: 16-32 50.8					kame:	29-69		2.0%						Doeds
	3FG % 1st Haif: 5-7 71.4		2nd half:			kame:	7-15 17-26		15.7% 15.4%						Rebour 3.1
Tech	FT % 1st Half. 5-9 55.6 lais: Jeff Caudie, Gina Cross, Charlie H nical fouls: IUPUI-None, Kentucky Wik dance: 4251	lust		12-17	70.8% G	iame:	17-26		15.4%						2,1
Scor	re by periods	1st	2nd	Total					h	0		2nd	Fa		
IUPL	JI	25	35	60			Points		Paint 28	T)		Chance 5	Bio		Bench 22
Kent	lucky Wildcals	42	40	82			UK.		34	2		17	- 1		25
	FG - IUPUI 2nd-00:48, UK 2nd-02:44. st lead - IUPUI by 4 1st-18:50, UK by 27 2									care tied					

GAME 14 ● KENTUCKY 72, N.C. A&T 63

Jan. 1, 2009 • Lexington, Ky. • Memorial Coliseum • att: 3,800

	Player		Total FG-FGA	3-Ptr FG-FGA	FT-FTA	l of	bound: Def	Tat	PF	TP	Α	то	Bik	Sti	Min
32	SAMS.Jaleesa	f	4-7	G-0	2-5	0	Der 2	2	5	10	2	2	D D	4	28
32 45	SMALLEY,Lamona	f	2-5	0-0	0-0	1 1	5	6	3	4	2	2	0	1	34
					1-2	1	2	3	0	3	3	1	0	ò	24
10	THOMAS, Tierra BLAND. Amber	9	1-8 4-12	0-0 2-4	2-2	4	1	5	2	12	1	4	0	3	29
23	BULLOCK,Reisha	9	1-4	0.0	0.0	1	0	1	1	2	0	3	0	0	14
24	ALFORD.Tyronnica	9	0-0	0.0	0.0	0	0	0	2	0	1	0	0	ő	14
03	COOK,Ta'Wuana		2-11	0.4	3.4	1	2	3	1	7	1	3	0	2	25
05	NEELY.Brillane		0-0	0-0	0.0	6	0	0	2	ó	ó	0	0	0	20
11	WADDELL Shantar		0-0	0-0	0-0	0	0	0	1	0	0	0	0	ő	1
12	TAYLOR-JAMES.Brittan		8-14	1-3	8-9	2	1	3	2	25	0	2	0	ő	29
22	DEBLANC Nakia		0-14	0-0	0-0	6	3	3	2	0	0	0	0	ő	12
25			0-2	0-0	0-0	4	4	8	2	٧	U	1	U	٧	12
-	Team Totals		22-63	3-11	16-22	14	20	34	21	63	10	18	0	10	200
										00	.0	10			
	FG % 1st Halt 11-30 38.7						22-63		4.9%						Deadaa
	3FG % 1st Halt 1-4 25.0 FT % 1st Halt 2-2 100.0					me:	3-11 16-22		7.3% 2.7%						Nebourd 3.1
			ena man.	120 10		iiie.	10-22		2.7.70						
Ker	ntucky Wildcats 72 • 9-5					_									
	PI		Total	3-Ptr	l I		bound			1					
22	Player		FG-FGA	FG-FGA	FT-FTA	01	Def	Tot	PF	TP	_A	то	Blk	StI	Min
34	Dunlap, Victoria	f	3-7	0-1	5-5	2	10	12	2	11	2	6	3	5	34
31	Roddy, Eleia	С	2-11	0-0	9-10	3	7	10	2	13	0	2	1	0	29
05	Morrow, Carly	g	4-9	3-8	0-0	0	0	0	1	11	3	3	1	-1	33
24	Smith, Amber	g	2-6	1-1	8-8	1	3	4	5	13	4	7	0	2	26
25	Franklin, Amani	9	2-7	1-5	3-4	3	3	6	2	8	0	2	0	0	26
00	Ormerod, Carty		1-3	0-2	2-3	0	2	2	2	4	2	2	0	0	16
15	Edelen, Brittany		3-5	2-3	2-2	1	1	2	1	10	0	2	1	-1	17
21	Jackson, Jenn'e		0-0	0-0	0-0	0	0	0	2	0	0	0	1	0	10
32	Bett, Catina		1-2	0-0	0-0	0	2	2	0	2	0	1	1	0	9
_	Team		40.50	7.00	00.00	3	2	5	47	70		1	-	-	000
	Totals		18-50	7-20	29-32	13	30	43	17	72	11	26	8	9	200
	FG % 1st Half: 10-27 37.0						18-50		6.0%						Deadis
	3FG % 1st Halt 2-9 22.2					ine:	7-20		5.0%						bebourd 1
	FT % 1st Half: 7-8 87.5	9)	2nd half: 2	2-24 91	.7% Ga	ine:	29-32	9	0.6%						
	ala: Tina Napier, Felicia Grinter, Roy C														
	nical fouls: North Carolina A&T-None. I dance: 3800	MetriDCK)	WIRDCHS-NO	ile.											
Atten			2nd T	otal					lm	Off		211	Fa		
Sco	re by periods	1st					Points.		Paint	TXC		Chance	Bas	ek .	Berch
Scor North	re by perioda h Carolina A&T lucky Wildcata	1et 25 29	38	63			Points NGATV UK	v	Paint 24 16	TXO 24 14		Chance 9 13	Bre 4 8		32 16

GAME 15 ● KENTUCKY 80, MIAMI OHIO 55

Jan. 3, 2008 • Oxford, Ohio • Millett Hall • att: 725

				Total	3-Ptr		R	ebound	is							
22	Player			FG-FGA	FG-FGA	FT-FTA	Off	Def	Tot	PF	TP	A	TO	Bik	Stl	Min
34	Duniap, Victoria		f	10-14	0-0	0-5	4		15	1	20	0	- 1	0	1	36
01	Roddy, Eleia		С	3-7	0-0	5-6	6	4	10	2	-11	3	1	1	- 1	25
05	Morrow, Carly		9	4-11	3-9	0-0	1	0	1	2	11	0	2	0	0	3
24	Smith, Amber		9	2-3	0-0	0-0	1		3	2	4	- 7	3	0	0	23
25	Franklin, Amani		9	5-11	0-4	1-2	0		2	3	11	2	3	2	1	2
00	Ormerod, Carly			0-3	0-2	3-4	0		2	0	3	3	4	0	0	1
15	Edelen, Brittany			3-5	1-1	3-4	1	4	5	2	10	1	2	0	2	2
21	Jackson, Jenn'e			1-1	0-0	0-0	1	0	1	1	2	0	0	0	0	
32	Bett, Catina			4-5	0-0	0-0	1	0	1	2	8	0	1	0	0	1
	Team						3		6						_	
	Totals			32-60	4-16	12-21	18	28	46	15	60	16	17	3	5	200
	FG % 1st Halt 18-34	52.9%		2nd half: 1	4-26 5	3.8%	Same	32-60		53.3%						Deads
	3FG % 1st Halt 2-8	25.0%					Same	4-16		25.0%						Rebour
	FT % 1st Halt 7-12	58.3%	- 2	2nd half:	5-9 5	5.6%	Запес	12-21		57.1%						2
Mia	mi 55 + 8-5															
				Total	3-Ptr		R	ebound	18							
22	Player			FG-FGA	FG-FGA	FT-FTA	Of	Def	Tot	PF	TP	A	TO	Blk	StI	Mil
32	LEININGER, Jadyn		f	0-4	0-0	0-0	0	- 1	1	1	0	0	1	0	0	11
41	BROWN, Ashleigh		f	1-2	0-0	1-2	2	3	5	3	3	2	3	0	0	33
02	BOYER, Maggie		g	1-7	0-3	0-0	1 1	0	1	2	2	0	3	0	0	16
10	SCHONE, Jenna		g	6-17	1-5	4-5	0	2	2	0	17	3	0	0	3	36
23	REED, Courtney		ū	5-9	1-2	3-4	1 0	- 1	- 1	1	14	- 1	3	0	3	15
64	HENCKE, Rachael			0-0	0-0	3-4	1 0	- 1	- 1	1	3	0	- 1	0	0	
11	HAWKINS, Ashley			0-5	0-1	2-2	2	- 1	3	2	2	4	3	0	- 1	- 1
12	PITTS, Lillian			1-2	0-0	0-0	0	2	2	1	2	0	0	- 1	- 1	1
13	THOMAS, Ariel			1-2	0-1	0-0	1	- 1	2	0	2	0	0	0	- 1	
24	DUNLAP, Briana			2-5	1-4	0-0	0	0	0	0	5	0	0	0	0	
40	FORD, Stephanie			1-1	0-0	1-2	1	0	- 1	2	3	0	- 1	2	- 1	1
44	WISNER, Erin			0-0	0-0	2-2	3	3	6	1	2	0	1	0	0	18
	Team						1	2	3							
	Totals			18-54	3-16	16-21	11	17	28	14	55	10	16	3	10	200
	FG % 1st Half: 11-24	45.8%		and helf: 7	-30 2	3.3%	Jame:	18-54		33%						Deads
	3FG % 1st Halt 2-5	40.0%					Затес	3-16		#8.8 1						Reboun
	FT % 1st Halt 11-15	73.3%	- 2	and helf:	5-6 B	3.3%	Запес	16-21	7	6.2%						2
Tech	ala: Roy Gulbeyan, Bob DeMir nical Icula: Kentucky-None, Mi Idanoe: 725		y Klei	in												
	re by periods		iet		otal			Points		In Paint	O Th		2nd	Fa		
Kent	boky .		45		80			Points		Paint 46	17		Chance 17	Bre		Bench 23
	ni		35	20	55			MAN		16	- 1		13	- 2		19

GAME 16 ● (#7/11) TENNESSEE 69, KENTUCKY 65

Jan. 8, 2009 • Knoxville, Tenn. • Thompson-Boling Arena • att: 12,640

			Total	3-Ptr		Re	bound	8							
80	Player		FG-FGA	FG-FGA	FT-FTA	01	Def	Tot	PF	TP	A	TO	Blk	SII	Min
34	Dunlap, Victoria	f	3-8	0-0	0-0	3	4	7	2	6	1	5	1	1	33
gs.	Roddy, Eleia	c	2-6	0-1	0-0	0	2	2	4	4	0	1	0	0	21
05	Morrow, Carly	9	6-9	4-5	0-0	0	3	3	0	16	2	3	0	2	36
24	Smith, Amber	q	5-12	0-1	2-3	0	0	0	2	12	8	3	1	- 1	39
25	Franklin, Amani	9	2-5	1-2	4-4	0	3	3	4	9	2	5	0	0	23
0I	Ormerod, Carty		0-0	0-0	0-0	0	0	0	0	0	0	0	0	0	1
15	Edelen, Brittany		5-11	3-5	0-0	3	1	4	4	13	0	1	0	0	25
21	Jackson, Jenn'e		0-0	0-0	0-0	0	0	0	1	0	0	1	0	0	4
32	Bett, Catina		2-4	0-0	0-2	1	3	4	3	4	0	1	1	1	18
	Team		NAME OF	35000	000.5	3	4	7		- 17				- 11	
	Totals		25-55	8-14	6-9	10	20	30	20	64	13	20	3	5	200
#7/		75.0%	2nd half.	1-7 57 3-5 50	1% G	ine. ine.	8-14 6-9		5.5% 7.1% 6.7%						Deadsall Rebounde 2
			Total	3-Ptr		Re	bound	8							
**	Player		FG-FGA	FG-FGA	FT-FTA	Off	Def	Tot	PF	TP	A	TO	Bk	Sti	Min
g1	BASS, Briana		0-1	0-1	0-0	0	1	1	1	0	0	.0	0	0	12
dt.	BJORKLUND Angle		2-14	1-4	2.4	2	1	3	2	7	3	0	.1	2	34
						0	0	0	0						6
	GRAY, Amber		0-1	0-1	0.0					0	0	2	0	0	
10			0-1 4-6	0-1 3-3	2-4	4	2	8	1	13	2	1	0	1	25
10 15	GRAY, Amber MANNING, Alicia SMALLBONE, Sydney		4-6 0-2	3-3 0-1	2-4 0-0	4	2	6	1	13 0	0	1	0	1	25 4
10 15 20	GRAY, Amber MANNING, Alicia		4-6 0-2 4-7	3-3 0-1 0-0	2-4 0-0 6-7	4 0 3	0 3	6 0 6	1 0 1	13 0 14	0 0	1 0 0	0 0	0 2	25 4 29
10 15 21 23	GRAY, Amber MANNING, Alicia SMALLBONE, Sydney JOHNSON, Glory BREWER, Alyssia		4-6 0-2 4-7 1-7	3-3 0-1 0-0 0-0	2-4 0-0 6-7 0-0	4 0 3 3	2 0 3 2	6 0 6 5	1 0 1 2	13 0 14 2	0 0 2	1 0 0 1	0 0 0 1	1 0 2 1	25 4 29 12
10 15 21 23 31	GRAY, Amber MANNING, Alicia SMALLBONE, Sydney JOHNSON, Glory BREWER, Alyssia STRICKLEN, Shekinna		4-6 0-2 4-7 1-7 4-11	3-3 0-1 0-0 0-0 2-4	2-4 0-0 6-7 0-0 8-8	4 0 3 3	2 0 3 2 5	6 0 6 5 6	1 0 1 2 0	13 0 14 2 18	2 0 0 2 6	1 0 0 1 4	0 0 1 1	1 0 2 1 1	25 4 29 12 36
10 15 20 25 31 40	GRAY, Amber MANNING, Alicia SMALLBONE, Sydney JOHNSON, Glory BREWER, Alyssia STRICKLEN, Shekinna FULLER, Alex		4-6 0-2 4-7 1-7 4-11 5-7	3-3 0-1 0-0 0-0 2-4 0-0	2-4 0-0 6-7 0-0 8-8 0-0	4 0 3 1 3	2 0 3 2 5 3	606566	1 0 1 2 0 2	13 0 14 2 18 10	2 0 0 2 6 1	1 0 0 1 4 2	0 0 1 1 0	1 0 2 1 1 0	25 4 29 12 36 25
10 15 23 23 31 42 44	GRAY, Amber MANNING, Aica SMALLBONE, Sydney JOHNSON, Giory BREWER, Alyssia STRICKLEN, Shekinna FULLER, Alex CAIN, Kelley		4-6 0-2 4-7 1-7 4-11	3-3 0-1 0-0 0-0 2-4	2-4 0-0 6-7 0-0 8-8	4 0 3 1 3 3	2 0 3 2 5 3	8 0 6 5 6 6 4	1 0 1 2 0	13 0 14 2 18	2 0 0 2 6	1 0 0 1 4 2 2	0 0 1 1	1 0 2 1 1	25 4 29 12 36
10 15 23 23 31 42 44	GRAY, Amber MANNING, Afea SMALLBONE, Sydney JOHNSON, Glory BREWER, Alyssia STRICKLEN, Shekinna FULLER, Alex CAIN, Kelley Team		4-8 0-2 4-7 1-7 4-11 5-7 2-5	3-3 0-1 0-0 0-0 2-4 0-0 0-0	2.4 0-0 6-7 0-0 8-8 0-0 1-2	4 0 3 1 3 3 3	2 0 3 2 5 3 1 3	8 0 6 5 6 6 4 6	1 0 1 2 0 2 2	13 0 14 2 18 10 5	2 0 2 6 1	1 0 0 1 4 2 2	0 0 1 1 0 1	1 0 2 1 1 0 2	25 4 29 12 36 25 17
10 15 20 23 40 44 52	GRAY, Amber MANNING, Aica SMALLBONE, Sydney JOHNSON, Giory BREWER, Alyssia STRICKLEN, Shekinna FULLER, Alex CAIN, Kelley		4-6 0-2 4-7 1-7 4-11 5-7	3-3 0-1 0-0 0-0 2-4 0-0	2-4 0-0 6-7 0-0 8-8 0-0	4 0 3 1 3 3	2 0 3 2 5 3	8 0 6 5 6 6 4	1 0 1 2 0 2	13 0 14 2 18 10	2 0 0 2 6 1	1 0 0 1 4 2 2	0 0 1 1 0	1 0 2 1 1 0	25 4 29 12 36 25
10 15 23 23 31 42 44	GRAY, Amber MANNING, Aidra SMALLBONE, Sydney JOHNSON, Giory BREWER, Alyssia STRICKLEN, Shekinna FULLER, Alex CAIN, Kelley Team Totals FG 9 151 Half 13-30 JEG 9 151 Half 3-7	42.9%	4-6 0-2 4-7 1-7 4-11 5-7 2-5 22-61 2nd half: 5 2nd half: 5	3-3 0-1 0-0 0-0 2-4 0-0 0-0 6-14	2.4 0-0 6-7 0-0 8-8 0-0 1-2 19-25 0% Gs 9% Gs	4 0 3 3 1 3 3 3 3 22	2 0 3 2 5 3 1 3	6 6 5 6 4 6 43	1 0 1 2 0 2 2	13 0 14 2 18 10 5	2 0 2 6 1	1 0 0 1 4 2 2	0 0 1 1 0 1	1 0 2 1 1 0 2	25 4 29 12 36 25 17 200 Deathal
10 15 23 23 33 40 44 52 Office Teef	GRAY, Amber MANNING, Aidra SMALLBONE, Sydney JOHNSON, Giory BREWER, Alyssia STRICKLEN, Shekinna FULLER, Alex CAIN, Kelley Team Totals FG 9 151 Half 13-30 JEG 9 151 Half 3-7	42.9% 85.7% Riggs, Bill Til	4-6 0-2 4-7 1-7 4-11 5-7 2-5 22-61 22-61 22-61 22-61 22-61	3-3 0-1 0-0 0-0 2-4 0-0 0-0 6-14	2.4 0-0 6-7 0-0 8-8 0-0 1-2 19-25	4 0 3 3 1 3 3 3 3 22	2 0 3 2 5 3 1 3 21 22-81 6-14	6 6 5 6 4 6 43	1 0 1 2 0 2 2 2 11 61%	13 0 14 2 18 10 5	2 0 2 6 1	1 0 0 1 4 2 2	0 0 1 1 0 1	1 0 2 1 1 0 2	25 4 29 12 36 25 17 200 Deathall
10 15 23 23 40 44 52 Office Tech	GRAY, Amber MANNING, Alicia MA	42 9%. 85.7%. Riggs, Bill Til Ternessee-h	4-6 0-2 4-7 1-7 1-7 4-11 5-7 2-5 22-61 22-61 2rd haff: 5 2rd haff: 1 blocks	3-3 0-1 0-0 0-0 2-4 0-0 0-0 0-0 6-14 131 29 3-7 42 3-18 72	2.4 0-0 6-7 0-0 8-8 0-0 1-2 19-25	4 0 3 3 1 3 3 3 3 22	2 0 3 2 5 3 1 3 21 22-81 6-14 19-25	6 6 5 6 4 6 43	1 0 1 2 0 2 2 2 11 6.1% 2.9% 6.0%	13 0 14 2 18 10 5	2 0 0 2 6 1 0	1 0 0 1 4 2 2 2 14 14	0 0 0 1 1 0 1	1 0 2 1 1 1 0 2	25 4 29 12 36 25 17 200 Deathall
10 15 23 23 40 40 44 52 Office Tech	GRAY, Amber MANNING, Alice MANNING, Alice SMALL BONE, Sydney JOHNSON, Goory BREWER, Alyssis STRICKLEN, Shekima FULLER, Alex CAIN, Kelley Team Totals 1904 tit Hall 3-7 pg 4 tit Hall 3-7 pg 5 tit Hall 3-7 pg 5 tit Hall 5-7 pg 5 tit Hall 5-7 pg 6 ti	429% 85.7% Riggs, Bill Til Ternessee-h	4-6 0-2 4-7 1-7 4-11 5-7 2-5 22-61 23-61 2-61 2-61 2-61 2-7 2-6 2-7 3-7	3-3 0-1 0-0 0-0 2-4 0-0 0-0 6-14 1-31 29 3-7 42 3-18 72	2.4 0-0 6-7 0-0 8-8 0-0 1-2 19-25	4 0 3 3 1 3 3 3 3 22	2 0 3 2 5 3 1 3 21 22-81 6-14	6 6 5 6 4 6 43	1 0 1 2 0 2 2 2 11 6.1% 2.9% 6.0%	13 0 14 2 18 10 5	2 0 0 2 6 1 0	1 0 0 1 4 2 2 2 2 14	0 0 0 1 1 0 1	1 0 2 1 1 1 0 2	25 4 29 12 36 25 17 200 Deathall

HISTORY



2008-09 GAME REVIEWS

GAME 17 ● KENTUCKY 72, ARKANSAS 63

Jan. 11, 2009 • Lexington, Ky. • Memorial Coliseum • att: 5,570

Arkansas	63	٠	11-6,	0-
----------	----	---	-------	----

22	Player	FG-FGA	FG-FGA	FT-FTA	01	Def	Tot	PF	TP	Α	TO	Blk	StI	Min
02	ARNOLD, Shanita	1-6	1-3	0-0	2	4	6	3	3	- 1	2	0	- 1	28
12	DANIELS, Ashley	0-0	0-0	0-0	1	1	2	2	0	0	- 1	0	- 1	11
13	INMAN, Julie	0-0	0-0	0-0	0	1	- 1	- 1	0	- 1	- 1	0	0	10
22	RICKETTS, Ceira	5-14	1-5	2-2	1	1	2	3	13	- 1	4	0	2	29
23	McCRAY, Ashley	0-3	0-0	0-0	2	2	4	0	0	0	0	0	0	3
24	RICHARDSON, Brittney	0-2	0-1	0-0	0	- 1	- 1	0	0	0	- 1	0	0	14
31	JONES, Whitney	2-9	0-0	6-6	3	5	8	4	10	0	3	- 1	2	37
32	FORD, Charity	5-10	2-3	2-2	1	2	3	3	14	0	2	0	0	17
33	HARRIS, Lyndsay	5-12	1-7	4-5	1	4	5	3	15	2	4	2	2	31
34	BRERETON, Ayana	4-8	0-2	0-0	2	3	5	4	8	0	2	0	- 1	16
54	WILLIAMS, Ashlea	0-0	0-0	0-0	0	0	0	0	0	- 1	0	0	0	4
	Team				3	2	5				- 1			
	Totals	22-64	5-21	14-15	16	26	42	23	63	6	21	3	9	200
					eme	22-64		34.4%						Deadtall
					eme:	5-21		23.8%					F	Nebounds
	FT % 1st Half: 6-7 85.7%	2nd half: 8	8-8 100	.0% G	eme:	14-15	- 1	03.3%						2,2

Kentucky Wildcats 72 • 11-6. 1-1

			Total	3-Ptr		Re	ebound	s							
22	Player		FG-FGA	FG-FGA	FT-FTA	Off	Def	Tot	PF	TP	A	TO	Blk	StI	Min
34	Dunlap, Victoria	f	6-9	0-0	3-6	2	5	- 7	4	15	1	2	3	2	29
01	Roddy, Eleia	c	1-8	0-0	5-6	5	7	12	4	7	- 1	5	0	3	32
05	Morrow, Carly	g	3-12	3-10	4-4	0	2	2	3	13	- 1	2	0	3	33
24	Smith, Amber	g	1-5	1-2	6-6	0	- 1	- 1	2	9	3	5	- 1	0	29
25	Franklin, Amani	g	6-14	3-5	1-3	2	3	5	- 1	16	2	0	0	2	32
00	Ormerod, Carty		1-4	0-1	7-11	1	2	3	0	9	3	0	0	- 1	23
15	Edelen, Brittany		1-6	1-1	0-0	2	1	3	0	3	0	- 1	0	0	14
21	Jackson, Jenn'e		0-1	0-0	0-0	1	- 1	2	- 1	0	0	0	- 1	0	3
32	Bett, Catina		0-0	0-0	0-0	0	0	0	- 1	0	0	0	0	0	5
	Team					2	_ 1	3							
	Totals		19-59	8-19	26-36	15	23	38	16	72	11	15	5	11	200
	FG % 1st Half: 11-28					ane	19-59		32.2%						Deadball
	3FG % 1st Half: 3-7					ame	8-19		42.1%					-	babounds.
	FT % 1st Half: 9-14	64.3%	and half: 1	7-22 T	.3% G	ame	26-36		72.2%						7,2

Officials: Use Martingly, Bev Roberts, Tire Nagier
Technical Isula: Afteress-RICKETTS, Cern. Kentucky Wildcats-None.
Afterdance: 5570

Score by periods	1st	2nd	Total
Arkanaas	31	32	63
Kentucky Wildcats	34	38	72

Lest FG - AR 2nd-00:01, UK 2nd-00:00. Largest lead - AR by 5 feb-11 29, UK by 15 2nd-07-52.

GAME 18 ● KENTUCKY 67, ALABAMA 57

Jan. 15, 2009 • Tuscaloosa, Ala. • Coleman Coliseum • att: 1,717

Kentucky 67 • 12-6 (2-1 SEC)

22	Player		FG-FGA	FG-FGA	FT-FTA	Off	Def	Tot	PF	TP	A	TO	Bik	StI	Min
01	Roddy, Eleia	•	7-13	0-0	5-6	2	8	10	3	19	- 1	3	0	0	37
05	Morrow, Carly	•	6-11	4-7	3-4	1	5	- 6	1	19	0	0	0	- 1	35
24	Smith, Amber	•	2-6	0-1	7-8	0	2	2	2	11	6	3	0	- 1	39
25	Franklin, Amani	•	0-4	0-1	2-2	0	1	- 1	1	2	- 1	2	0	0	14
34	Dunlap, Victoria		4-11	0-0	8-10	4	8	12	2	16	- 1	3	2	- 1	39
00	Ormerod, Carty		0-4	0-3	0-0	0	- 1	- 1	1	0	- 1	- 1	0	- 1	22
15	Edelen, Brittany		0-2	0-1	0-0	1	- 1	2	2	0	0	- 1	0	0	10
21	Jackson, Jenn'e		0-0	0-0	0-0	0	0	0	0	0	0	0	0	0	- 1
32	Bett, Catina		0-0	0-0	0-0	0	2	2	2	0	0	3	0	0	3
	Team					3	4	- 7							
	Totals		19-51	4-13	25-30	11	32	43	14	67	10	16	2	4	200
	FG % 1st Half: 9-25 36.01	6 :	2nd half: 10	0.26 38	.5% G	me	19-51		37.2%						Doadball

			Total	3-Ptr		Re	ebound	İs							
22	Player		FG-FGA	FG-FGA	FT-FTA	Of	Def	Tot	PF	TP	A	TO	Blk	SII	Min
02	Magee, Dedrea		4-9	0-0	0-0	1	3	- 4	- 4	8	- 1	3	- 1	- 1	23
20	Raffington, Varisia		7-16	1-5	0-0	2	3	5	4	15	0	3	0	0	33
21	Jenkins, Tierney		5-14	0-0	3-4	5	6	-11	4	13	0	2	0	2	27
22	Strauthers, Courtney		1-2	0-0	0-0	0	2	2	2	2	0	0	0	0	16
23	Russell, Ericka		1-12	0-7	2-3	3	1	4	5	4	- 1	1	0	0	33
03	Butler, Alyson		2-11	1-8	0-0	0	1	- 1	2	5	1	1	0	0	28
25	Robinson, Kayla		1-1	0-0	0-0	4	0	4	0	2	0	2	1	0	18
31	Hancock, Katie		0-0	0-0	0-0	0	2	2	0	0	0	1	0	0	3
33	Carn, Daleisha		3-7	0-1	2-3	2	- 1	3	0	8	2	1	0	- 1	19
	Team					2	4	6							
	Totals		24-72	2-21	7-10	19	23	42	21	57	5	14	2	4	200
	F3 % 1st Halt 12-34	35.3%				ame	24-72		33.3%						Deadtal
	3F3 % 1st Halt 1-10	10.0%				ame:	2-21		9.5%						Rebound 0
	FT % 1st Halt 2-2	100.0%	2nd half:	5-8 52	.5% G	ane.	7-10		70.0%						

Officials: Jeff Caudle, Maj Forsberg, Barry Roberts Technical fouls; Kentucky-None, Alabama-None, Abandarose: 1317

Score by periods	1st	2nd	Total
Kentucky	30	37	67
Alabama	27	30	57

GAME 19 ● MISSISSIPPI STATE 52, KENTUCKY 45

Jan. 18, 2009 • Lexington, Ky. • Memorial Coliseum • att: 4,672

Mississippi State 52 • 14-4, 2-2 Total 3-Ptr

**	Player		FG-FGA	FG-FGA	FT-FTA	Off	Def	Tot	PF.	TP	A	TO	Blk	St	Min
10	Mokango, Chanel	f	6-15	0-1	3-4	4	5	9	3	15	1	4	3	0	36
24	Porter, Robin	f	2-8	0-0	1-2	0	7	7	2	. 5	0	0	0	1	29
33	Govero, Mary Kathryn	f	4-6	3-4	0-0	2	4	6	3	11	1	1	0	2	28
02	Rack, Alexis	q	1-9	1-1	2-2	0	1	1	2	5	2	3	0	0	30
05	Lumanu, Armelie	g	5-8	1-3	0-2	0	2	2	4	11	3	3	0	0	34
00	Kalonda, Rima		0-0	0-0	0-0	0	0	0	0	0	0	0	0	0	1
03	Tate, Donnisha		1-3	0-0	0-2	5	7	12	0	2	0	0	3	1	14
11	Johnson, Diamber		1-4	1-3	0-0	.0	0	0	0	3	1	1	0	2	22
23	Grimes, Tysheka		0-3	0-1	0-0	0	2	2	1	0	0	2	1	0	6
	Team					3	1	4							
	Totals		20-56	6-13	6-12	14	29	43	15	52	8	14	7	6	200
3FC	% 1st Half: 1-5 20.0%	Zn	d half: 5	-28 39.3 5-8 62.5 5-6 56.7	% Gar	ne:	20-58 6-13 6-12		.7% .2% .0%						Deadbal ebound 3

Kentucky 45 • 12-7, 2-2

ON	Player		FG-FGA	FG-FGA	FT-FTA	Off	Def	Tot	PF	TP	A	TO	Blk	Sti	Min
01	Roddy, Eleia	f	7-12	0-0	4-6	1	5	6	3	18	2	2	1	1	37
15	Edelen, Brittany	f	0-3	0-1	1-2	0	0	0	3	1	1	0	0	1	18
34	Dunlap, Victoria	f	6-14	0-0	0-3	4	9	13	1	12	1	4	1	0	40
05	Morrow, Carly	9	2-14	1-7	0-0	2	2	4	1	5	1	3	0	0	36
24	Smith, Amber	9	1-5	0-1	0-0	1	3	4	4	2	4	3	0	0	29
00	Ormerod, Carly	- 2	1-1	1-1	0-0	0	2	2	2	3	0	1	0	0	19
21	Jackson, Jenn'e		0-1	0-0	0-0	1	1	2	0	0	0	0	0	0	3
25	Franklin, Amani		1-7	0-3	2-2	2	1	3	0	4	1	0	0	0	18
	Team					3	1	4							
	Totals		18-57	2-13	7-13	14	24	38	14	45	10	13	2	2	200

Officials: Bonita Spence, Daryl Humphrey, Bruce Morris Technical fouls: Mississippi State-None. Kentucky-None. Attendance: 4672

Score by periods	1st	2nd	Total
Mississippi State	21	31	52
Kentucky	23	22	45

GAME 20 ● LSU 59, KENTUCKY 56

Jan. 25, 2009 • Lexington, Ky. • Memorial Coliseum • att: 5,027

LSU 59 • 10-7, 3-2

		1000	3-ru		FV6	COURT	9							
22	Player	FG-FGA	FG-FGA	FT-FTA	Off	Def	Tot	PF	TP	Α	TO	Blk	Sti	Min
22	JONES, Courtney f	0-2	0-1	0.0	0	0	0	0	0	2	1	0	0	13
55	BARRETT, LaSondra f	4-16	0.0	6-8	1	2	3	2	14	1	2	0	1	36
24	DUNNING, Ayana c	2-3	0-0	0-0	2	6	8	1	4	0	1	0	1	20
11	KELLY, Andrea g	5-12	5-12	0-2	1	3	4	0	15	1	0	0	1	39
23	HIGHTOWER, Allison g	6-11	0-0	6-8	0	3	3	4	18	3	1	0	2	35
63	EASON, Latear	0-1	0-0	0-0	0	2	2	1	0	- 1	0	0	0	7
20	HUGHES, Destini	0-3	0-1	0-1	0	2	2	4	0	0	2	- 1	0	27
44	MORRIS, Kristen	4-9	0-0	0-1	1	9	10	2	8	0	0	4	- 1	23
	Team				3	- 1	4							
	Totals	21-57	5-14	12-20	8	28	36	14	59	8	7	5	6	200
						21-57		36.8%						Deadhall
						5-14		35.7%						Rebounds 4
	FT % 1st Half: 8-8 75.0%	2nd half: 6	-12 50	.0% G	me	12-20		80.0%						4

Kentucky Wildcats 56 • 12-8, 2-3

		Total	3-Ptr		Re	bound	ls							
22	Player	FG-FGA	FG-FGA	FT-FTA	Of	Def	Tot	PF	TP	A	TO	Bik	StI	Min
34	Dunlap, Victoria f	4-7	0-0	2-4	2	9	11	4	10	0	0	4	- 1	32
01	Roddy, Eleia c	8-14	0-0	6-8	3	6	9	2	22	0	4	0	0	36
05	Morrow, Carly g	1-8	0-6	2-2	0	3	3	3	4	0	2	0	0	29
24	Smith, Amber g	2-7	0-2	1-2	0	- 1	- 1	3	5	0	5	0	- 1	31
25	Franklin, Amani g	6-15	1-6	2-2	0	7	- 7	3	15	5	2	0	- 1	37
00	Ormerod, Carty	0-0	0-0	0-0	0	2	2	0	0	2	0	0	0	27
15	Edelen, Brittany	0-1	0-1	0-0	0	0	0	2	0	0	0	0	0	4
21	Jackson, Jenn'e	0-1	0-0	0-2	0	1	- 1	0	0	0	0	0	0	4
	Team				4	3	7							
	Totals	21-53	1-15	13-20	9	32	41	17	56	7	13	4	3	200

Score by periods	1et	2nd	Total
LSU	27	32	59
Kentucky Wildcats	23	33	56

Last FG - LSU 2nd 00:38, UK 2nd 00:16. Largest lead - LSU by 7 1st 05:02, UK by 3 2nd 13:46.

GAME 21 • (#12/16) FLORIDA 74, KENTUCKY 59

Jan. 29, 2009 • Gainesville, Fla. • Stephen C. O'Connell Center • att: 2,053

	ntucky 59 • 12-9 (2-4)		West	0.75											
	Player		Total FG-FGA	3-Ptr FG-FGA	FI-FTA	Off	bound Def	Tot	PF	TP	A	TO	Bk	Stil	Min
01	Roddy, Elea	f	5-7	0-0	1-1	3	4	7	5	11	1	2	0	2	26
15	Edelen, Brittany	f	0-5	0-0	1-2	0	2	2	1	1	1	5	1	1	21
34	Duniao, Victoria	1	6-12	0-0	4-7	8	6	12	2	16	1	2	ó	1	37
34	Omerod, Carly	g	3-13	2-6	11-14	3	1	4	3	19	3	2	0	2	38
24	Smith, Amber	9	1-9	0-2	2-2	0	3	3	2	4	6	5	0	1	38
03	Morrow, Carly	9	3-10	2-7	0-0	1	1	2	1	8	0	6	0	3	35
25	Franklin, Amani		0-1	0-0	0-0	0	0	0	1	å	Ď	1	0	0	5
**	Team			0.0		2	4	6		- 1	100	23		~	
	Totals		18-57	4-16	19-26	15	21	36	15	59	12	23	1	10	200
#12	FG % 1st Half 8-32 25. 3FG % 1st Half 2-9 22. FT % 1st Half 8-9 86. V16 Florida 74 + 19-2 (5-1)	2%	2nd half:	2-7 28	8% G	me. me.	18-57 4-16 19-26	. 2	1.6% 5.0% 3.1%						Deads: Robouro 3
	110 (101100 (4) 10-2 (0-1)		Total	3-Ptr		Re	bound	8							
22	Player		FG-FGA	FG-FGA	FT-FTA	or	Def	Tot	PF	TP	A	TO	Bk	SII	Mid
02	Thompson,Lonnika		2-6	0-2	0-0	0	3	3	1	4	0	2	0	1	13
01	Brooks,Sha		6-15	1-3	4-7	0	1	1	2	17	9	5	1	6	35
10	Sprensen, Steffi		3-9	3-9	0-0	2	5	7	1	9	1	3	0	0	35
13	Stewart Azania		0-0	0-0	0-0	- 31	1	2	2	0	0	1.	2	0	3
14	Madu, Ndidi		0-0	0-0	0-0	0	0	0	0	0	0	0	0	0	0+
20	Yenser,Susan		2-3	0-1	0-0	1	1	2	4	4	2	0	0	1	8
21	Lucas,Trumae		6-12	2-5	0-0	0	3		5	14	2	3	0	3	29
24	Smith, Sharlelle		2-6	0-2	6-6	2	2	4	2	10	0	2	1	1	22
34	Jones, Tailor		0-0	0-0	0-0	0	0	0	0	0	0	0	0	0	0+
42	Henry, Aneika		1-2	0-0	1-2	2	4	6	3	3	0	2	4	- 1	22
44	Dotson,Marshae		6-7	0-0	1-2	4	4	8	4	13	2	3	0	1	33
_	Team			0.00	40.00	2	4	6			- 40	-	-		-
	Totals		28-60	6-22	12-17	14	28	42	24	74	16	21	8	14	200
	FG % 1st Halt 14-31 45. 3FG % 1st Halt 3-14 21. FT % 1st Halt 5-6 83.	4%	2nd half:	1-8 37	4% G:	ine: ine:	28-50 6-22 12-17	- 4	6.7% 7.3% 0.6%						Desetted Rebound
Tech Atter UK #	els: Dee Kantner, June Courteau, Do nical buls: Kentucky-None, #12/16 F dance: 2053 01 E Roddy fouled out at 1:39(2) 21 T Lucas fouled out at 03(2)		00												
UF.#		1st	2nd T	otal					h	O!		2nd	Ð		
	re by periods	785					Prints.		Paint	7.0		Channe	Be		Beech
Sco	ne by periods bucky	24	35	59			UK		28	10		-			derce.

GAME 22 ● OLE MISS 69, KENTUCKY 60

Feb. 1, 2009 • Oxford, Miss. • C.M. "Tad" Smith Coliseum • att: 1,328

	ntucky 60 • 12-10, 2-5		Total	3-Ptr		Re	bound	8							
*	Player		FG-FGA		FT-FTA	Of	Def	Tot	PF	TP	A	10	Bk	Sti	Min
34	Duniap, Victoria	ſ	3-10	0-0	3-4	3	8	11	2	9	2	3	2	2	37
d1	Roddy, Eleia	c		0-0	0-0	3	5	8	4	8	0	3	0	3	18
02	Omerod, Carty	9		1-3	0-0	1	3	4	2	7	4	4	1	1	37
93	Morrow, Carly	g		1-5	1-2	0	3	3	2	4	1	3	0	0	26
21	Franklin, Amani	g		4-6	0-1	1	2	3	3	20	3	4	2	3	33
15	Edelen, Brittany		2-5	1-2	0-1	0	0	0	1	5	0	1	1	0	15
21	Jackson, Jenn'e		0-0	0-0	0.0	0	0	0	0	0	0	0	0	0	- 3
34	Smith, Amber		3-5	1-2	0-0	0	0	0	0	7	3	3	0	0	27
32	Bett, Catina		0-0	0-0	0-0	0	0	0	2	0	0	0	0	0	4
	Team		9000	7600	50000	3	3	6	100		- 93	170	5-7		0
	Totals		24-56	8-18	4-8	11	24	35	16	60	13	21	6	9	200
	FG % 1st Half: 10-24 41.3 3FG % 1st Half: 5-10 50.0 FT % 1st Half: 2-5 40.0	1%	2nd half: 2nd half: 2nd half:	3-6 37	5% G	ane. ane.	24-58 8-18 4-5	4	29% 44% 0.0%						Deadh: Roboun
Ole	Miss 69 • 14-8, 3-4														
			Total	3-Ptr	X (4	Re	bound	8		172				1	
22	Player	- 100	FG-FGA		FT-FTA	01	Def	Tot	PF	TP	A	TO	Blk	Sti	Min
35	GOFF, Shawn	f		0-0	3-4	1	2	3	1	15	0	3	2	2	34
21	HOLLOWAY, Kayla	c		0-0	0-2	2	0	2	0	2	0	0	0	0	
11	BLACK, Shantell	g		0-1	0-0	3	1	4	4	6	8	3	0	3	29
32	EASLEY, Alliesha	g		0-2	3-4	3	2	5	3	9	1	2	0	3	34
45	THOMAS, Bianca	9		3-4	7-9	1	7	8	1	24	2	3	0	2	34
03	PHILLIPS, LaKendra		0-2	0-0	0-0	0	0	0	0	0	0	0	0	0	-
14	ROBERTSON, Elizabeth		4-7	3-5	2-3	0	4	4	1	13	2	3	1	1	30
21	MELSON, Kayla		0-5	0-1	0-0	0	1	1	4	0	3	1	0	2	10
22	BYRD, Nikki		0-1	0-0	0-0	1	3	4	1	0	0	2	0	0	9
44	LEWIS, Katorra		0-0	0-0	0-0	0	0	0	0	0	0	0	0	0	2
	Team			100	constant.	5	4	9			10	-			
	Totals		24-60	6-13	15-22	16	24	40	15	69	16	17	3	13	200
	FG % 1st Half: 10-34 29.4						24-60		400						Deadis
	3FG % 1st Halt 1-7 142 FT % 1st Halt 5-11 545		2nd half: 2nd half:			ane:	6-13 15-22		62% 82%					. 6	Reboun 3
				2-11 B	an G	asta.	10-12		022						19.7
	als: Beverly Roberts, Carla Fountain, nical fouls: Kentucky-None. Die Miss- danoe: 1328		CW(1801												
		-	2nd	Total					h	at		2nd	F		
Atten	re by periods	1st													
Aher Sco	re by periods nucky	27 27	33	60			Ports		Paint 24	18		Chance	BN	er.	Berch 12

GAME 23 • KENTUCKY 61, SOUTH CAROLINA 47

Feb. 5, 2009 • Lexington, Ky. • Memorial Coliseum • att: 4,677

			Total	3-Ptr		Re	bound	8							
22	Player		FG-FGA	FG-FGA	ET-ETA	or	Def	Tot	PF	TP	Α	то	Bik	Stil	Mi
10	Pace, C.J.	f	2-6	2-3	2-3	2	4	6	4	8	0	- 1	0	0	3
12	Stephens, Charenee	f	0-2	0-0	0-0	2	3	5	3	0	0	0	0	0	1
24	May, Jewel	f	0-8	0-0	2-2	3	5	8	3	2	0	0	0	0	2
04	Kennedy, Samone	g	2-8	1-3	0-0	1	0	1	0	5	2	3	0	3	- 1
11	Sutton, Lakeisha	g	4-5	1-1	6-7	0	1	1	5	15	1	3	0	0	2
03	Falohun, Lauren		0-9	0-1	5-6	1	1	2	2	5	2	4	0	2	3
21	Tate, Miranda		1-4	1-3	0-0	0	1	1	0	3	0	2	0	0	1
22	Newton, Courtney		4-11	1-6	0-1	1	1	2	2	9	1	2	1	3	3
32	Williams, Tonia		0-2	0.0	0.0	0	2	2	1	0	0	1	0	- 1	1
	Team					1	0	1				1			
	Totals		13-55	6-17	15-19	11	18	29	20	47	6	17	1	9	20
	FG % 1st Half: 4-26 1	43%	2nd half: 9	i-27 33	3% G	me:	13-55		3.6%						Dead:
						ine.	6-17		5.3%						Rebou
	FT% 1stHalt 6-8 7	5.0%	2nd half: 9	-11 B1	8% G	me:	15-19	7	8.9%						1,2
Ker	ntucky Wildcats 61 • 13-10,	3-5													
			Total	3-Ptr		Re	ebound	8							
22	Player		FG-FGA	FG-FGA	FT-FTA	Off	Def	Tot	PF	TP	Α	TO	Blk	Sti	M
01	Roddy, Eleia	f	5-11	0-0	1-3	1	10	11	1	11	- 1	2	1	2	3
	Dunlap, Victoria	f	2-9	0-0	6-8	4	2	6	4	10	- 1	3	1	- 1	2
34															
34 00	Ormerod, Carty	9	1-3	0-0	6-6	0	6	6	0	8	2	2	0	- 1	
	Ormerod, Carty Smith, Amber	9	4-6	1-1	4-4	1	2	3	3	13	2	5	0	Ó	2
00	Omerod, Carly Smith, Amber Franklin, Amani			1-1	4-4 2-2	1 3	2	3	3	13	0	5 3	0	0	3
00 24	Omerod, Certy Smith, Amber Franklin, Amani Morrow, Carty	g	4-6 3-12 1-4	1-1 1-4 0-3	4-4 2-2 0-0	1 3 2	5 2	3 8 4	3 3 3	13 9 2	2 0 1	5 3 1	0	1 0	3
00 24 25	Omerod, Carly Smith, Amber Franklin, Amani Morrow, Carly Edelen, Brittany	g	4-6 3-12 1-4 3-6	1-1 1-4 0-3 0-0	4-4 2-2 0-0 0-2	1 3 2 1	2 5 2	3 8 4 2	3 3 3	13 9 2 6	2 0 1 0	5 3 1 3	0 0 0	0 1 0 0	2 3 2
00 24 25 05	Omerod, Certy Smith, Amber Franklin, Amani Morrow, Carty	g	4-6 3-12 1-4	1-1 1-4 0-3	4-4 2-2 0-0	1 3 2 1 4	2 5 2 1 3	3 8 4 2 7	3 3 3	13 9 2	2 0 1	5 3 1	0	1 0	2 3 2
00 24 25 05	Omerod, Carly Smith, Amber Franklin, Amani Morrow, Carly Edelen, Brittany Jackson, Jenn'e Team	g	4-6 3-12 1-4 3-6 1-3	1-1 1-4 0-3 0-0 0-0	4-4 2-2 0-0 0-2 0-0	1 3 2 1 4 0	2 5 2 1 3 2	3 8 4 2 7 2	3 3 3 1	13 9 2 6 2	2 0 1 0 0	5 3 1 3 2	0 0 0 0 3	0 1 0 0	2 3 2 1
00 24 25 05	Omerod, Carly Smith, Amber Franklin, Amani Morrow, Carly Edelen, Brittany Jackson, Jenn'e	g	4-6 3-12 1-4 3-6	1-1 1-4 0-3 0-0	4-4 2-2 0-0 0-2	1 3 2 1 4	2 5 2 1 3	3 8 4 2 7	3 3 3	13 9 2 6	2 0 1 0	5 3 1 3	0 0 0	0 1 0 0	2 3 2 1
00 24 25 05	Ormerod, Carly Smith, Amber Franklin, Ameni Morrow, Carly Edelen, Brittany Jackson, Jenn'e Team Totals	9	4-6 3-12 1-4 3-6 1-3	1-1 1-4 0-3 0-0 0-0	4-4 2-2 0-0 0-2 0-0	1 3 2 1 4 0	2 5 2 1 3 2	3 4 2 7 2	3 3 3 1	13 9 2 6 2	2 0 1 0 0	5 3 1 3 2	0 0 0 0 3	0 1 0 0 0	2 3 2 1 1
00 24 25 05	Omerod, Certy Smith, Amber Frankin, Ameni Morrow, Certy Edelen, Brittany Jackson, Jenn'e Team Totals FG % 1st Halt 13-34 3 750 % 1st Halt 0-3	9 9 82% 00%	4-6 3-12 1-4 3-6 1-3 20-54 2nd half: 7 2nd half: 1	1-1 1-4 0-3 0-0 0-0 0-0 2-8	4.4 2-2 0-0 0-2 0-0 19-25 0% Ga	1 3 2 1 4 0 16 mm mm	2 5 2 1 3 2	3 8 4 2 7 2 49	3 3 3 1	13 9 2 6 2	2 0 1 0 0	5 3 1 3 2	0 0 0 0 3	0 1 0 0 0	3 2 3 2 1 1 20 Death Rebour

GAME 24 ● (#20/22) VANDERBILT 72, KENTUCKY 62

Feb. 8, 2009 • Lexington, Ky. • Memorial Coliseum • att: 6,051

			Total	3-Ptr		Re	bounds								
22	Player		FG-FGA	FG-FGA	ET-ETA	Off	Def	Tot	PF	TP	Α	TO	Blk	StI	Min
15	Tuomi, Hannah	f	6-9	0-0	1-2	- 1	5	6	4	13	-1	2	- 1	- 1	32
34	Wirth Christina	f	7-10	1-3	5-5	1	6	7	2	20	-1	3	0	0	40
02	Risper,Jennifer	g	3-5	0-0	1-1	1	2	3	5	7	2	3	0	0	33
22	Rhoads, Jence	g	1-1	0-0	4-5	1	2	3	3	6	2	2	0	0	30
23	Marsh, Merideth	g	4-6	3-5	4-4	0	1	1	2	15	1	5	0	2	38
03	Chisholm, Chanel		0-1	0-0	0-0	0	1	1	1	0	0	0	0	- 1	4
05	Lueders,Lauren		0-0	0-0	0-0	0	0	0	1	0	1	1	0	0	2
20	Mooney,Jessica		4-7	0-0	2-3	0	3	3	3	10	2	5	2	- 1	18
43	Malo,Amy		0.0	0.0	1-2	0	0	0	1	-1	0	1	0	- 0	3
	Team					0	2	2				- 1			
	Totals		25-39	4-8	18-22	4	22	26	22	72	10	23	3	5	200
	FG % 1st Helf: 13-22 59	1%	2nd half: 1	2-17 70	6% G	me	25-39	64	1%						Deadtall
						me:	4-8	50.	0%						Rebounds
	FT % 1st Half: 3-6 50	.0%	2nd half: 1	5-16 B3	8% G	me:	18-22	81.	8%						0,2
Ke	ntucky Wildcats 62 • 13-11, 3	3-6													
			Total	3-Ptr		Re	bounds								
22	Player		FG-FGA	FG-FGA	FT-FTA	Off	Def	Tot	PF	TP	Α	TO	Blk	Sti	Min
01	Roddy, Eleia	f	2-3	0-0	1-3	0	0	0	4	5	0	2	0	1	12
34	Dunlap, Victoria	f	7-16	0-0	3-8	4	5	9	3	17	0	5	ō	0	40
00	Ormerod, Carty	g	2-7	0-0	0-1	1	5	6	3	4	4	3	0	2	38
24	Smith, Amber	g	3-10	0-2	2-2	1	0	1	4	8	0	- 1	0	0	37
25	Franklin, Amani	g	4-9	2-3	4-4	2	1	3	4	14	-1	2	0	2	24
05	Morrow, Carly	-	3-7	2-4	0-0	1	1	2	2	8	-1	- 1	0	0	33
15	Edelen, Brittany		0-0	0-0	0-0	0	0	0	0	0	0	0	0	0	1
21	Jackson, Jenn'e		3-4	0-0	0-0	0	2	2	2	6	0	- 1	1	- 1	15
	Team					2	0	2							
	Totals		24-56	4-9	10-18	11	14	25	22	62	6	15	1	6	200
	FG % 1st Half 10-26 38	5%	and half: 1	4-30 46	7% Ga	me	24-56	42	9%						Deadball
						me	4.9		4%						Rebounds
	FT% 1st Halt 4-7 57	.1%	2nd half: 6	541 54	5% Ga	ine:	10-18	56.	6%						5
omo	iala: Dee Kantner, Carla Fountain, Er	ica Bradley	,												
	nnical fouls: #20/22 Vanderbilt-None.	Kentucky V	Widests-None	э.											
Atter	rdanos: 6051														
	ire by periods	1st	2nd 1	Total					In	Off		2nd	Fa	ed	
Sco							Points.		Paint	TXC		Stance	Bre		Berch
	/22 Vanderbill	31	41	72			MAN		26	16		8	8		11

HISTORY



2008-09 GAME REVIEWS

GAME 25 • (#5/4) AUBURN 81, KENTUCKY 69

Feb. 12, 2009 • Auburn, Ala. • Beard-Eaves Memorial Coliseum • att: 3,216

	ntucky 69 • 13-12, 3-7 SEC		Total	3.Ptr		D.	bound	١							
AA .	Player		FG-FGA	FG-FGA	FT-FTA	Of	Def	Tot	PF	TP	A	TO	Blk	Sti	Min
às.	Roddy, Eleia	- 1	7-18	0.0	7-8	8	2	10	2	21	2	3	0	1	36
и	Dunian, Victoria	i	6.9	0.0	1-1	3	1	4	3	13	0	2	1	2	29
02	Omerod, Carly	9	0.6	0.3	0-1	Ď		2	3	0	4	3	0	1	39
24	Smith, Amber	g	6-9	2-2	1-2	3	2	4	3	15	6	1	0	0	38
25	Franklin, Amani	0	5-14	3-6	2.2	0	4	4	4	15	1	2	0	2	38
05	Morrow, Carly	100	2-6	1-5	0.0	- 9	0	1	D	5	0	1	0	0	14
15	Edelen, Brittany		0-0	0-0	0-0	0	0	D	0	o	0	0	0	0	2
21	Jackson, Jenn'e		0-2	0-0	0-0	D	2	2	0	ō	D	1	0	0	- 2
	Team		986	12.0	1000	0	4	4	- 50	- 1	-				
	Totals		26-64	6-16	11-14	13	18	31	15	69	13	13	1	6	200
	FG % 16(Helf: 11.03 30.03	c	2nd half: 1	5.31 48	4% G	ine	26-64		new.						Deadar
	3FG % 1st Halt 4-11 36.4%					ine:	6-16		7.5%						leboure
	FT% tstHalt 1-2 50.01	6	2nd half: 1	0-12 83	.1% G	ine.	11-14	- 3	8.6%						0
#5/	4 Auburn 81 • 24-1, 9-1 SEC														
-			Total	3-Ptr		Re	bound	8							
22	Player		FG-FGA	FG-FGA	FT-FTA	Of	Def	Tot	PF	TP	A	TO	Bk	SII	Min
01	Jackson, Trevesha		5-6	0-0	0-0	0	6	6	4	10	1	0	1	3	24
02	Jennings, Morgan		0-1	0-0	0-0	0	0	0	- 1	0	1	1	0	0	g
04	Simmons, Parrisha		0-1	0-0	0-0	1	0	1	1	0	0	0	0	0	3
05	Smelley, Alli		5-8	1-3	0-0	1	6	7	1	11	3	1	1	- 1	32
12	Hobbs, Sherell		7-11	0-1	1-2	0	3	3	2	15	1	1	0	2	33
22	Hobbs, Reneisha		3-4	0-0	0-0	3	0	3	1	6	1	0	0	- 1	8
23	Hilliard, Chantel		0-0	0-0	0-0	0	0	0	1	0	0	0	0	- 1	12
	Bonner, DeWanna		7-16	0-1	3-3	4	5	9	0	17	3	4	2	0	36
24			1-3	0-0	0-0	0	1	1	3	2	1	0	3	0	
24 33	Carrier, KeKe				4.4	0	3	3	1	20	10	5	n	- 1	37
	Carrier, KeKe Boddle, Whitney		9-13	0-0	2-3										
33			9-13	0-0	2-3	0	4	4	95	0,01			-	- 44	
33	Boddle, Whitney		9-13 37-63	1-5	6-8				15	81	21	12	7	9	200
33	Boddle, Whitney Team	8	37-63	1-5	6-8	9	4	37	15	81	21	12	7	-	
33	Bodole, Whitney Team Totals		37-63 2nd half: 1	1-5 6-29 56	6-8 2% G	9	28	37		81	21	12	7		200 Deatha

GAME 26 ● KENTUCKY 66, TENNESSEE 56

Feb. 19, 2009 • Lexington, Ky. • Memorial Coliseum • att: 6,868

			Total	3-Ptr		. Re	ebound	١.							
22	Player		FG-FGA	FG-FGA	FT-FTA	Of	Def	Tot	PF	TP	A	TO	Blk	StI	Mir
02	FULLER, Alex	f	5-10	0-1	3-3	4	4	8	4	13	2	3	3	3	36
25	JOHNSON, Glory	f	2-3	0-0	1-2	1	3	4	2	5	0	4	- 1	0	- 17
01	BASS, Briana	g	0-7	0-3	0-0	1	2	3	2	0	0	5	0	- 1	28
05	BJORKLUND, Angle	9	1-9	0-4	4-4	1	2	3	4	6	3	0	0	0	24
40	STRICKLEN, Shekinna	9	3-9	0-1	2-2	2	5	- 7	4	8	- 1	6	0	2	34
10	GRAY, Amber		0-0	0-0	0-0	0	0	0	1	0	- 1	- 1	0	0	-
15	MANNING, Alicia		0-2	0-0	0-0	0	0	0	0	0	1	0	0	0	5
20	SMALLBONE, Sydney		1-6	1-5	1-2	1	0	-1	1	4	2	0	0	0	18
33	BREWER, Alyssia		2-3	0-0	0-0	1	1	2	1	4	0	0	0	0	- 11
52	CAIN, Kelley		7-11	0-0	2-4	2	2	4	1	16	0	0	2	2	23
	Team					3	0	3							
	Totals		21-60	1-14	13-17	16	19	35	20	56	10	19	6	8	200
	FG % 1st Half: 11-28 39.3%	- 1	and half: 1	0-32 31	3% G	me	21-60		55.0%						Deads
	3FG % 1st Halt 1-5 20.0%					me:	1-14		7.1%					9	Rebour
	FT % 1st Half: 6-8 75.0%	- 2	and half:	7-9 77	8% G	eme:	13-17		6.5%						- 1
		_													
Ker	ntucky Wildcats 66 • 14-12, 4-7 SE6	C													
Ker	ntucky Wildcats 66 • 14-12, 4-7 SE	C	Total	3-Ptr		Re	ebound	3							
Ker	Player	C	Total FG-FGA	3-Ptr FG-FGA	FT-FTA	Re Off	ebound Def	Tot	PF	TP	А	то	Blk	Stt	Mir
	,	f			FT-FTA			Tot 7	PF 4	TP 18	0	то 3	Blk 1	Sti	26
22	Player		FG-FGA	FG-FGA		Off	Def 3 9	Tot 7 15			0		1		Mir 26 39
22	Player Roddy, Eleia	f	FG-FGA 7-9	FG-FGA 0-0	4-4	Off 4	Def 3 9 5	Tot 7 15 6	4 3 1	18 4 3	0 1 6	3 4 1	1	0	26 36
01 34 00	Player Roddy, Eleia Duniap, Victoria	f f	FG-FGA 7-9 1-8	FG-FGA 0-0 0-0	4-4 2-6	0# 4 6	Def 3 9 5 2	Tot 7 15 6 2	4 3 1 4	18 4 3 10	0 1 6 3	3 4 1 7	1 1 0 0	0 3 1 0	26 36 36 31
01 34 00 24	Player Roddy, Eleia Duniap, Victoria Omerod, Carly	f f g	FG-FGA 7-9 1-8 0-3	0-0 0-0 0-1	4-4 2-6 3-4	0ff 4 6 1	Def 3 9 5 2	Tot 7 15 6 2	4 3 1 4 2	18 4 3 10 18	0 1 6 3 0	3 4 1 7 2	1 1 0 0	0 3 1 0 3	26 36 36 31 33
99 01 34	Player Roddy, Eleia Duniag, Victoria Omerod, Carly Smith, Amber	f f g	FG-FGA 7-9 1-8 0-3 4-9	0-0 0-0 0-1 0-0	4-4 2-6 3-4 2-2	0ff 4 6 1 0	Def 3 9 5 2	Tot 7 15 6 2	4 3 1 4	18 4 3 10	0 1 6 3	3 4 1 7	1 1 0 0	0 3 1 0	25 36 36 37
01 34 00 24 25	Player Roddy, Eloia Duniap, Victoria Ormerod, Carly Smith, Amber Franklin, Amani	f f g	7-9 1-8 0-3 4-9 8-18	0-0 0-0 0-1 0-0 0-4	4-4 2-6 3-4 2-2 2-2	0ff 4 6 1 0 1	Def 3 9 5 2	Tot 7 15 6 2 1 0	4 3 1 4 2	18 4 3 10 18	0 1 6 3 0	3 4 1 7 2	1 1 0 0	0 3 1 0 3	25 36 36 37 37
01 34 00 24 25 05	Player Roddy, Eloia Duniap, Victoria Omerod, Certy Smith, Amber Frankln, Ameni Morrow, Carly Jackson, Jenn'e Team	f f g	FG-FGA 7-9 1-8 0-3 4-9 8-18 4-7 0-0	9-0 0-0 0-1 0-0 0-4 3-5 0-0	4-4 2-6 3-4 2-2 2-2 2-2 0-0	0# 4 6 1 0 1 0	3 9 5 2 0 0 5 5	Tot 7 15 6 2 1 0 7	4 3 1 4 2 1	18 4 3 10 18 13	0 1 6 3 0 2	3 4 1 7 2	1 1 0 0 0	0 3 1 0 3 0	20 30 30 31 33 33
01 34 00 24 25 05	Player Roddy, Eloia Duniap, Victoria Omerod, Cerly Smith, Amber Franklin, Amani Morrow, Carly Jackson, Jenn'e	f f g	7-9 1-8 0-3 4-9 8-18 4-7	FG-FGA 0-0 0-0 0-1 0-0 0-4 3-5	4-4 2-6 3-4 2-2 2-2 2-2	4 6 1 0 1 0 0	Def 3 9 5 2 0 0	Tot 7 15 6 2 1 0	4 3 1 4 2	18 4 3 10 18 13	0 1 6 3 0 2	3 4 1 7 2 0	1 1 0 0 0	0 3 1 0 3 0	20 30 30 31 33 33
01 34 00 24 25 05	Player Roddy, Eloia Duniap, Victoria Omerod, Certy Smith, Amber Frankln, Ameni Morrow, Carly Jackson, Jenn'e Team	f f g g	FG-FGA 7-9 1-8 0-3 4-9 8-18 4-7 0-0	FG-FGA 0-0 0-0 0-1 0-0 0-4 3-5 0-0	4-4 2-6 3-4 2-2 2-2 2-2 0-0 15-20	0# 4 6 1 0 1 0 0 2	3 9 5 2 0 0 5 5	Tot 7 15 6 2 1 0 0 7	4 3 1 4 2 1	18 4 3 10 18 13	0 1 6 3 0 2	3 4 1 7 2 0 0	1 1 0 0 0 0	0 3 1 0 3 0 0	25 36 36 37 33
01 34 00 24 25 05	Player Roddy, Evia Dunay, Vizonia Dunay, Vizonia Dunay, Vizonia Omerod, Carly Smith, Amber Frankin, Amani Microw, Carly Jackson, Jenn'e Team Frankin, Smithati 10,29 41,4% 15,9% 15,1145 15,20 15,20 15,	f f g g	FG-FGA 7-9 1-8 0-3 4-9 8-18 4-7 0-0 24-54 and hatf: 1 and hatf: 1	FG-FGA 0-0 0-0 0-1 0-0 0-4 3-5 0-0 3-10 2-25 48 2-5 40	4-4 2-6 3-4 2-2 2-2 2-2 0-0 15-20	0# 4 6 1 0 1 0 0 2	Def 3 9 5 2 0 0 0 5 24 24-54 3-10	Tot 7 15 6 2 1 0 0 7 38	4 3 1 4 2 1 1 1 16	18 4 3 10 18 13	0 1 6 3 0 2	3 4 1 7 2 0 0	1 1 0 0 0 0	0 3 1 0 3 0 0	26 36 37 33 33 33 200 Deadlas
01 34 00 24 25 05	Player Roddy, Evia Dunay, Vizonia Dunay, Vizonia Dunay, Vizonia Omerod, Carly Smith, Amber Frankin, Amani Microw, Carly Jackson, Jenn'e Team Frankin, Smithati 10,29 41,4% 15,9% 15,1145 15,20 15,20 15,	f f g g	FG-FGA 7-9 1-8 0-3 4-9 8-18 4-7 0-0 24-54 and hatf: 1 and hatf: 1	FG-FGA 0-0 0-0 0-1 0-0 0-4 3-5 0-0 3-10 2-25 48 2-5 40	4-4 2-6 3-4 2-2 2-2 2-2 0-0 15-20	0# 4 6 1 0 1 0 0 2 14	Def 3 9 5 2 0 0 0 5 24 24-54 3-10	Tot 7 15 6 2 1 0 0 7 38	4 3 1 4 2 1 1 1 16	18 4 3 10 18 13	0 1 6 3 0 2	3 4 1 7 2 0 0	1 1 0 0 0 0	0 3 1 0 3 0 0	De Rei
99 01 34 00 24 25 05 21	Player Roddy, Eola Duniap, Victoria Duniap, Victoria Duniap, Victoria Duniap, Victoria Duniap, Victoria Pranklin, Amber Franklin, Ameri Morrow, Carly Jackson, Jenn's Team Totals FGN 1stHath 15-29 41-4%, 3FGN 1stHat	f f g g	FG-FGA 7-9 1-8 0-3 4-9 8-18 4-7 0-0 24-54 and half: 1 and half: 1 inter	FG-FGA 0-0 0-0 0-1 0-0 0-4 3-5 0-0 3-10 2-25 44 1-13 84	4-4 2-6 3-4 2-2 2-2 2-2 0-0 15-20 0% Gs 0% Gs	0# 4 6 1 0 1 0 0 2 14	Def 3 9 5 2 0 0 0 5 24 24 24-54	Tot 7 15 6 2 1 0 0 7 38	4 3 1 4 2 1 1 16	18 4 3 10 18 13	0 1 6 3 0 2	3 4 1 7 2 0 0	1 1 0 0 0 0	0 3 1 0 3 0 0	2 Dea
99 01 34 00 24 25 05 21 Offici Tech Alter	Player Roddy, Eela Duniay, Victoria Duniay, Victoria Duniay, Victoria Duniay, Victoria Omnorod, Carly Smith, Amber Franklin, Ameri Morrow, Carly Jackson, Jennie Team Totala Team Team Totala Team Team Totala Team Team Team Team Team Team Team Tea	f f g g g	FG-FGA 7-9 1-8 0-3 4-9 8-18 4-7 0-0 24-54 and haft: 1 indir haft: 1 inter Allicosts-Nor	FG-FGA 0-0 0-0 0-1 0-0 0-4 3-5 0-0 3-10 2-25 44 1-13 84	4-4 2-6 3-4 2-2 2-2 2-2 0-0 15-20	0# 4 6 1 0 1 0 0 2 14 ime:	Def 3 9 5 2 0 0 0 5 24 24-54 3-10	Tot 7 15 6 2 1 0 0 7 38	4 3 1 4 2 1 1 1 16 16 14.4% 50.0%	18 4 3 10 18 13 0	0 1 6 3 0 2 0	3 4 1 7 2 0 0 1 18	1 1 0 0 0 0 0 0	0 3 1 0 3 0 0 7	20 Dead Baboo
99 01 34 00 24 25 05 21 Offici Tech After	Player Rody, Eola Dunay, Vitoria Dunay, Vitoria Dunay, Vitoria Dunay, Vitoria Omerod, Carly Smith, Amber Franklin, Ameri Mcrow, Carly Jackson, Jenne Team Team Team Team Team Team Team Tea	f f g g g	FG-FGA 7-9 1-8 0-3 4-9 8-18 4-7 0-0 24-54 ind half: 1 inter Wildcats-Nor	FG-FGA 0-0 0-0 0-1 0-0 0-4 3-5 0-0 3-10 2-25 42 2-5 44 1-13 84	4.4 2-6 3.4 2-2 2-2 2-2 0-0 15-20	0# 4 6 1 0 1 0 0 2 14 ime:	Def 3 9 5 2 0 0 0 5 24 24-54 3-10 15-20	Tot 7 15 6 2 1 0 0 7 38	4 3 1 4 2 1 1 1 16 16 14.4% 50.0%	18 4 3 10 18 13 0	0 1 6 3 0 2 0	3 4 1 7 2 0 0 0 1 18	1 1 0 0 0 0 0 0	0 3 1 0 3 0 0 7	2 3 3 3 3 3 3 3 3 3 3 3 3 3 20 Dead:
99 01 34 00 24 25 05 21 Offici Tech Alten Scor	Player Roddy, Eela Duniay, Victoria Duniay, Victoria Duniay, Victoria Duniay, Victoria Omnorod, Carly Smith, Amber Franklin, Ameri Morrow, Carly Jackson, Jennie Team Totala Team Team Totala Team Team Totala Team Team Team Team Team Team Team Tea	f f g g g g g g sky t	FG-FGA 7-9 1-8 0-3 4-9 8-18 4-7 0-0 24-54 end half: 1 ind half: ind half: index Wildcats-Nor	FG-FGA 0-0 0-0 0-1 0-0 0-4 3-5 0-0 3-10 2-25 44 1-13 84	4.4 2-6 3.4 2-2 2-2 2-2 0-0 15-20	0# 4 6 1 0 1 0 0 2 14 ime:	Def 3 9 5 2 0 0 0 5 24 24-54 3-10	Tot 7 15 6 2 1 0 0 7 38	4 3 1 4 2 1 1 1 16 16 14.4% 50.0%	18 4 3 10 18 13 0	0 1 6 3 0 2 0	3 4 1 7 2 0 0 1 18	1 1 0 0 0 0 0 0	0 3 1 0 3 0 0 7	2 3 3 3 3 3 20 Dead:

GAME 27 ● LSU 57, KENTUCKY 56

Feb. 22, 2009 • Baton Rouge, La. • Pete Maravich Assembly Center • att: 3,489

				Total	3-Ptr		Re	bound	8							
**	Player			FG-FGA	FG-FGA	FT-FTA	Off	Def	Tot	PF	TP	A	TO	Blk	Sti	Min
21	Jackson, Jenn'e		f	3-5	0-0	0.0	1	3	4	3	6	0	0	0	0	27
34	Dunlap, Victoria		Ŧ	7-17	0-1	7-9	7	8	15	4	21	0	9	0	- 1	40
31	Ormerod, Carly		п	1-3	0-0	0-1	0	4	4	3	2	3	0	0	0	27
14	Smith, Amber		g.	1-5	1-1	3-4	1	2	3	2	6	3	4	0	1	36
25	Franklin, Amani		ū	4-10	1-2	5-7	1	5	6	5	14	1	4	0	2	36
25	Morrow, Carly			2-8	1-4	2-3	1	2	3	2	7	3	3	0	4	33
15	Edelen, Brittany			0-0	0-0	0-0	0	0	0	1	0	0	0	0	0	-
	Team						2	2	4				1		-1	
	Totals			18-48	3-8	17-24	13	26	39	20	56	10	21	0	8	200
	FG % 1st Half: 6-25	32.0%		2nd half: 1	0-23 43	5% G	ine.	18-48	8 18	7.6%						Deadh
	3FG % 1st Halt 1-3	33.3%					ine	3-5		7.5%						labour
	FT % 1st Halt 3-6	50.0%		2nd half: 1	1-18 77	8% G	ITE.	17-24	- 17	88.0						3
LSU	57 • 15-9 (8-4 SEC)															
				Total	3-Ptr	91 - E	Re	bound	8							
tt	Player			FG-FGA	FG-FGA	FT-FTA	Of	Def	Tot	PF	TP	A	TO	Bik	SII	Min
44	MORRIS, Kristen		f	3-8	0-0	3-4	3	- 1	- 4	4	9	1	3	2	2	24
95	BARRETT, LaSondra		f	5-9	0-0	1-1	1	5	6	3	11	0	2	1	1	28
1:	GRAHAM, Katherine		9	2-4	0-0	1-2	0		3	3	5	4	2	1	2	29
13	EASON, Latear		9	0-1	0-0	0-0	0	3 2	2	4	0	4	2	0	2	31
23	HIGHTOWER, Alison		9	7-15	1-2	5-9	0	3	3	3	20	3	1	2	3	31
11	KELLY, Andrea		-	1-2	1-2	0-0	0	0	0	1	3	0	3	0	0	19
20	HUGHES, Destini			1-1	0-0	0-2	0	1	1	0	2	0	1	0	0	
53	JONES, Courtney			1-2	0.0	0.0	0	3	3	2	2	1	1	0	0	12
34	DUNNING, Ayana			2-3	0-0	1-3	2	1	3	1	5	0	1	1	2	14
25	BLACK, Swayze			0-0	0.0	0.0	0	0	n	0	n n	0	1	n	0	2
	Team						0	2	2				1		. "	
	Totals			22-45	2-4	11-21	6	21	27	21	57	13	18	7	12	200
	FG % 1st Half: 11-23	47.8%		2nd half: 1	1-22 :50	0% G	ana	22-45	14	8.9%						Develor
	3F3 % 1st Half: 1-2	50.0%					ane:	2-4		0.0%					1.6	debouts
	FT % 1st Halt 3-7	42.9%		and half:	-14 57	1% G	ame:	11-21		2.4%						

GAME 28 ● GEORGIA 61, KENTUCKY 57

Feb. 26, 2009 • Lexington, Ky. • Memorial Coliseum • att: 5,112

				Total	3-P	tr .		Re	ebound	is .							
m	Player			FG-FGA	FG-F	GA	FT-FTA	Off	Def	Tot	PF	TP	Α	TO	Blk	StI	
64	Taylor,Danielle		f	1-4	0-6)	0-0	0	2	2	1	2	0	0	0	1	
33	Robinson,Angel		f	3-8	0-0)	3-7	3	8	11	4	9	- 1	3	3	1	
01	Houts, Ashley		g	7-13	3-4	۱ ا	9-10	0	0	0	3	26	4	5	0	3	
11	Mitchell, Meredith		9	1-2	0-0)	0-0	0	2	2	1	2	0	0	0	0	
20	Puleo,Angela		g	3-8	2-7	7	0-0	0	2	2	3	8	3	3	1	0	
15	Rhoden, Jaleesa			1-4	0-1	1	1-2	1	3	4	4	3	- 1	2	0	0	
21	Philips,Porsha			5-12	0-0)	1-2	2	9	11	2	11	2	2	0	-1	
	Team							1	2	3				1			
	Totals			21-51	5-1	2	14-21	7	28	35	18	61	11	16	4	6	
	FG % 1st Half: 13-28	46.4%		2nd half:	8-23	34.8	3% G	ane:	21-51		1.2%						Des
	3FG % 1st Half: 3-7	42.9%		2nd half:	2-5	40.1		апе	5-12		11.7%						Reb
	FT % 1st Half: 1-2	50.0%		2nd half:	13-19	68,	1% G	апе	14-21		86.7%						
Ke	ntucky Wildcats 57 • 14	-14, 4-9															
				Total	3-P	tr		Re	ebound	s							
22	Player			FG-FGA	FG-F	GA.	FT-FTA	Of	Def	Tot	PF	TP	A	TO	Blk	StI	
01	Roddy, Eleia		f	2-10	0-0)	4-4	4	5	9	5	8	0	2	- 1	0	П
21	Jackson, Jenn'e		f	1-1	0-0)	0-0	1	0	- 1	0	2	- 1	0	0	0	
34	Dunlap, Victoria		f	7-12	0-0)	2-7	5	6	11	1	16	- 1	5	0	2	
00	Ormerod, Carty		g	4-15	0-6	5	3-3	3	7	10	2	- 11	- 1	- 1	0	-1	
24	Smith, Amber		g	3-10	2-7	7	3-6	1	0	- 1	3	11	2	5	0	0	
05	Morrow, Carly			1-6	0-3		3-4	2		4	1	5	0	2	1	0	
15	Edelen, Brittany			0-1	0-1		0-0	0	0	0	0	0	0	0	0	0	
25	Franklin, Amani			2-9	0-1	۱ ۱	0-0	2	4	6	4	4	0	- 1	0	0	
	Team							1	1	2							L
	Totals			20-64	2-1	7	15-24	19	25	44	16	57	5	16	2	3	:
	FG % 1st Halt 7-29	24.1%			13-35	37.		iame:	20-64		1.3%						Des
	3FG % 1st Halt 0-7	0.0%		2nd half:	2-10	20.0		iame:	2-17		11.8%						Reb
	FT % 1st Halt 6-10	60.0%		2nd half:	9-14	64.	3% G	iame:	15-24	6	2.5%						
Tech	ials: Bryan Enterline, Tine Nap nical fouls: Georgia-None, Ker ndance: 5112																
Sco	re by periods		1st	2nd	Total	1					ln	0		2nd	Far		
	mia		30	31	61	ı			Points		Paint 26	TA 15		Chance 8	Bres 6	R	Be
	tucky Wildcals		20	37	57												

GAME 29 • KENTUCKY 70, SOUTH CAROLINA 53

March 1, 2009 • Columbia, S.C. • Colonial Life Arena • att: 3,187

				Total	3-Ptr	vice-reserve	Re	bound	8		coors					
	Player			FG-FGA	FG-FGA	FT-FTA	Of	Def	Tot	PF	TP	A	TO	Bk	Sti	Min
11	Roddy, Eleia		1	5-7	0-0	2-2	1	3	4	3	12	2	2	0	0	23
14	Dunlap, Victoria		f	9-13	0-0	0-0	2	3	5	3	18	0	5	2	3	38
77	Ormerod, Carty		g	0-0	0-0	1-2	0	5	. 5	1	1	8	2	0	- 1	38
14	Smith, Amber		g	0-3	0-1	1-2	2	1	3	3	. 1	3	1	0	1	18
21	Franklin, Amani		g	9-14	4.4	6-6	2	5	7	4	28	3	1	1	0	32
15	Morrow, Carly			3-9	2-5	0-0	2	2	4	0	8	1	1	0	0	30
15	Edelan, Brittany			0-4	0-1	2-2	0	0	0	1	2	0	0	0	0	14
21	Jackson, Jenn'e			0-1	0-0	0-0	0	0	0	0	0	0	1	0	0	7
	Team						2	3	5				1			
	Totals			26-51	6-11	12-14	11	22	33	15	70	17	14	3	5	200
	FG % 1st Halt 12-26 3FG % 1st Halt 2-3 FT % 1st Halt 1-2	46.2% 56.7% 50.0%		2nd half:	4-6 50	10% G	ine.	26-51 6-11 12-14	- 8	51.0% 54.5% 56.7%						Deadhai Iobeund
Sou	ıth Carolina 53 • 10-17, 2	2-12														
				Total	3-Ptr		. 33	bound			2.5				110	
22	Player			FG-FGA	FG-FGA	FT-FTA	01	Def	Tot	PF	TP	A	TO	Blk	Sti	Min
10	Page, C.J.		f	5-19	2-12	2-2	5	2	7	1	14	2	1	4	2	35
14	May, Jewel		f	4-6	0-0	0-0	3	1	4	3	8	0	2	0	0	18
14	Kennedy, Samone		g	3-7	0-2	1-2	0	2	2 2	2	7	3	3	0	2	34
11	Sutton, Lakeisha		g	4-10	1-2	0-1	2	0		4	9	3	6	0	1	35
22	Newton, Courtney		9	0-4	0-4	0-0	0	4	4	2	0	4	0	0	0	28
13	Falohun, Lauren			2-5	0-1	4-4	1	0	1	2	8	0	3	0	0	27
12	Stephens, Charenee			3-5	0-0	1-2	0	6	6	1	7	0	1	0	0	19
21	Tate, Miranda			0-1	0-1	0-0	0	0	0	1	0	0	0	0	0	4
	Team			LINGTON AND CO.	277.63	200000000000000000000000000000000000000	5	0	5	7102111	2000		1			000.0
	Totals			21-57	3-22	8-11	16	15	31	16	53	12	17	4	5	200
	FG % 1st Halt 11-30 3FG % 1st Halt 2-14 FT % 1st Halt 5-7	36.7% 14.3% 71.4%		2nd half:	1-8 12	5% G	ame:	21-57 3-22 8-11		68% 13.6% 12.7%						Desertion Retroyed
ech	als: Mary Day, Cameron Incury nical Iculis: Kentucky-Franklin. danos: 3187			rolina-None.												
	re by periods		1st		otal			Ports		lir Paint	7.6		2nd Onanne	Fa		Beech
Carr	ucky		27		70			UK.		40	17		15	line C		10
	h Carolina		29	24	53			500		24	15		9	- 1		15

GAME 30 ● (# 7 SEED) GEORGIA 82, (#10 SEED) KENTUCKY 64

March 5, 2009 • North Little Rock, Ark. • SEC Tournament • Alltel Arena • att: 2,952

layer uniap, Victoria oddy, Elea browend, Carly mith, Amber formow, Carly delen, Brittany ease odds FG S ist Hatt. 8-32 FG S ist Hatt. 8-33 FG S ist Hatt. 18-13 ia 82 * 18-12, 7-7	25 0% 50.0% 76.9%	- 3		3-Ptr FG-FGA 0-0 0-0 1-3 0-3 4-8 2-4 0-0 7-18	2-4 8-8 1-2 0-0 0-0 4-5 0-0	8x Off 3 4 2 0 6 1 0 4 20	Def 2 1 2 1 3 1 0 2 12 12	Tot 5 5 4 1 9 2 0 6	PF 2 1 2 4 3 3 0 15	TP 10 20 8 2 14 10 0	A 2 0 5 3 2 2	TO 2 3 2 6 4 2 0	Bik 0 0 0 1 0 0	\$II 0 1 1 3 1 0	Min 37 38 31 29 38 24 3
runiap, Victoria toddy, Eleia brmerod, Carly mith, Amber rankin, Amani derrow, Carly delen, Brittany eam otals FG % 1st Half 8-32 FG % 1st Half 4-8 FT % 1st Half 10-13	50.0%	9 9	4-10 6-16 3-7 1-8 5-14 2-6 0-1 21-62 2nd half: 1	0-0 0-0 1-3 0-3 4-8 2-4 0-0	2-4 8-8 1-2 0-0 0-0 4-5 0-0	3 4 2 0 6 1 0	2 1 2 1 3 1 0 2	5 4 1 9 2 0 6	2 1 2 4 3 3	10 20 8 2 14 10 0	2 0 5 3 2 0	2 3 2 6 4 2	0 0 0 1 0	4 0 1 1 3	37 38 31 29 38 24 3
toddy, Eleia Immerod, Carty Immith, Amber Irankin, Amani Idorrow, Carty Idelen, Brittany Idelen, Brittany Ideam Id	50.0%	9 9	6-16 3-7 1-8 5-14 2-6 0-1 21-62 2nd half: 1	0-0 1-3 0-3 4-8 2-4 0-0 7-18	8-8 1-2 0-0 0-0 4-5 0-0	4 2 0 6 1 0 4	1 2 1 3 1 0 2	5 4 1 9 2 0 6	1 2 4 3 3 0	20 8 2 14 10 0	0 5 3 2 2 0	3 2 6 4 2	0 0 1 0 0	0 1 1 3 1	38 25 38 24 24
omerod, Carty mith, Amber rankin, Amber rankin, Amani forrow, Carty delen, Brittany eam rotals FG % 1st Halt 8-32 FG % 1st Halt 4-8 FT % 1st Halt 10-13	50.0%	9 9	3-7 1-8 5-14 2-6 0-1 21-62 and half:	1-3 0-3 4-8 2-4 0-0 7-18	1-2 0-0 0-0 4-5 0-0	2 0 6 1 0 4	2 1 3 1 0 2	4 1 9 2 0 6	2 4 3 3 0	8 2 14 10 0	5 3 2 2 0	2 6 4 2	0 1 0 0	1 1 3 1	3 2 3 2 2
mith, Amber ranklin, Amani torrow, Carly delen, Brittany earn otals FG % 1st Halt 8-32 FG % 1st Halt 10-13	50.0%	9	1-8 5-14 2-6 0-1 21-62 2nd half: 1	0-3 4-8 2-4 0-0 7-18	0-0 0-0 4-5 0-0 15-19	0 6 1 0 4	1 3 1 0 2	1 9 2 0 6	4 3 3 0	2 14 10 0	3 2 2 0	6 4 2	1 0 0	1 3	34 2
ranklin, Amani forrow, Carly idelen, Brittany eam otals FG % 1st Helt 8-32 FG % 1st Helt 4-8 FT % 1st Helt 10-13	50.0%	9	5-14 2-6 0-1 21-62 2nd half:	4-8 2-4 0-0 7-18	0-0 4-5 0-0 15-19	6 1 0 4	3 1 0 2	9 2 0 6	3 3 0	14 10 0	2 2 0	4	0	3	2
forrow, Carly idelen, Brittany eam otals FG % 1st Helt 8-32 FG % 1st Helt 4-8 FT % 1st Helt 10-13	50.0%		2-6 0-1 21-62 2nd half:	2-4 0-0 7-18	4-5 0-0 15-19	1 0 4	1 0 2	2 0 6	3	10	0	2	0	1	2
delen, Brittany eam otals FG % fet Halt 8-32 FG % fet Halt 4-8 FT % fet Halt 10-13	50.0%	- 3	0-1 21-62 and half: 1	0-0 7-18	0-0 15-19	0	0 2	0 6	Ö	0	0			- 1	1
eam otals FG % 1st Helt 8-32 FG % 1st Helt 4-8 FT % 1st Helt 10-13	50.0%	- 3	21-62 2nd half: 1	7-18	15-19	4	2	6		ď		0	0	0	
otals FG % 1st Helt 8-32 FG % 1st Helt 4-8 FT % 1st Helt 10-13	50.0%	- 3	and helf:						45		_				_
FG % 1st Half: 8-32 FG % 1st Half: 4-8 FT % 1st Half: 10-13	50.0%	- 3	and helf:			20	12	32							
FG % 18t Halt 4-8 FT % 18t Halt 10-13	50.0%	- 3		3-30 43				04.	10	64	14	19	1	10	200
FT % 1st Half: 10-13			2nd half:			ame:	21-62		33.9%						Deads
	76.9%	- 3				ame:	7-18		8.9%						Reboun
ia 82 • 18-12, 7-7			and half:	5-6 B3	3% G	ame:	15-19		8.9%						4
			Total	3-Ptr			ebound	s .							
layer			FG-FGA	FG-FGA	FT-FTA	Off	Def	Tot	PF	TP	Α	TO	Blk	StI	Min
aylor,Danielle		f	1-1	0-0	0-0	0	2	2	1	2	0	- 5	0	0	15
tobinson,Angel		f	6-7	0-0	0-0	2							3		36
louts, Ashley		g	6-14											- 1	40
hoden, Jaleesa		g	0-0											0	- 11
uleo,Angela		g													24
litchel Meredith															- 11
															27
			8-12	1-1	0-0				3	17	6	3	- 1	3	34
eam															
otals			31-49	7-9	13-16	9	20	29	16	82	16	21	9	12	200
FG % 1st Half: 12-23	52.2%					ame:	31-49								Deadh
														- 1	Reboun
FT % 1st Halt 1-2	50.0%	- 3	2nd half: 1	2-14 B5	.7% G	ame:	13-16	- 1	1.3%						0,1
DINUNC FFF	chinson Angel cons Ashley hoden, Jaleesa ideo, Angela ideo, Angela idehall, Meredith millips, Porsha ershall, Christy sam costs G % 1st Halt 12-23 G % 1st Halt 14-6 ET % 1st Halt 12-2	obnson-Angel outs Ashiey outs Ashiey noden, Jaleese aleo, Angela inthell Maredith fillips, Porsha arshall. Christy sam otals 64 stal Hatt 12-23 52-26 64 stal Hatt 4-8 68,7-8 of 45 stal 4-4 68,7-8 of 57 stal Hatt 1-2 50,06	birson Angel () () () () () () () () () (börsson Angel f 6-7 suss Ashivy g 6-14 noden, Jalesea g 0-0 lase Argelia g 2-2 storal Meredith 3-3 3-3 storal Meredith 8-12 8-12 sam 31-49 31-49 G % Inthatt 12-25 20-28 2nd start G % Inthatt 6-678 2nd start 1-2-25	Obreson Angel f 6-7 O-0 Suss Ashivey g 6-14 3-5 hodan Jaleese g 0-0 0-0 lear-Argeist g 2-2 2-2 homball Maredith 3-3 1-1 1-1 name 8-12 1-1 1-1 asam 31-49 7-9 7-9 G % IsHati 12-23 52-8 2nd hati 19-28 73 G % IsHati 4-6 68-7-8 2nd hati 19-28 3-10 H Y IsHati 12-23 500% 2nd hati 19-28 73	obreson Ample f 6-7 0-0 0-0 Subs Ashiey g 6-14 3-5 7-9 hoden Jalesea g 0-0 0-0 0-0 lear-Argeste g 2-2 2-2 2-3 hombel Meredith 3-3 1-1 0-0 4-4 reshall Christy 8-12 1-1 0-0 aam 8-12 1-1 0-0 aam 31-49 7-9 13-16 G % 1sHati 12-23 52/8 24 and hati 19-26 73-15 G G % 1sHati 4-6 87-78 24 and hati 19-26 73-75 G T % 1sHati 2-23 5008 23-40 and 12-14 80-75 G	obrison Angle f 6-7 0-0 0-0 2 such Ashley g 6-14 3-5 7-9 1 noden Jelessa g 0-0 0-0 0-0 0-0 sles-Argelas g 2-2 2-2 2-3 1 noted Meredith 3-3 1-1 0-0 4-4 2 srshall Christy 8-12 1-1 0-0 4-4 2 aem 3-14-9 7-9 13-16 9 0 3 Vallet 31-49 7-9 13-16 9 6-8 3-14-16 6-7 3-14-16 6-7 3-14-16 6-7 3-14-16 10-7 3-14-16 6-7 3-14-16 10-7 3-14-16 10-7 3-14-16 10-7 3-14-16 10-7 3-14-16 10-7 3-14-16 10-7 3-14-16 10-7 3-14-16 10-7 3-14-16 10-7 3-14-16 10-7 3-14-16 10-7 3-14-16 10-7 3-14-16 10-7	obreson Ample f 6-7 0-0 0-0 2 8 boden Jelsesa g 6-14 3-5 7-9 1 0-0 0-0 0-0 0-1 1 1 0-0 1 1 0-0 1 1 0-0 1 1 0 1 1 0 1 1 0 1 1 0 1 0 0 0 1 0 0 1 1 0 1 0 2 1 3 8 1 0 0 2 1 3 4 0 3 0 2 2 3 3 1 0	Observat Angel f 9-7 9-0 0-0 2 8 1 0 Lock Ashive g 6-14 3-5 7-9 1 0 1 1 0 0 0 0 0 1 1 1 1 1 1 1 1 1 1 1 1 1 1 1 0 0 0 1 1 1 0 1 1 0 1 1 0 1 1 0 1 1 0 1 1 0 1 1 0 1 1 0 1 1 0 1 1 0 1 1 0 1 1 0 1 1 0 1 1 0 1 1 0 1 1 0 0 4 4 2 3 6 1 0 0 3 3 3 1 0	Observat Angel f 6-7 0-0 0-0 2 8 10 3 south Ashivey g 6-14 3-5 7-9 1 0 1 2 rodan Jeleses g 0-0 0-0 0-0 0 1 1 1 0 slear Argel 3-3 1-1 0-0 1 0 1 1 0 1 2 3 5 1 0 0 1 2 3 5 1 0 0 1 0 1 1 2 3 5 4 0 2 8 1 3 3 1 0 0 4 2 3 5 4 0 2 1 3	Observat Angel f 6-77 0-0 0-0 2 8 10 3 12 Loss Ashivey g 6-14 3-5 7-9 1 0 1 2 22 Locar Angelia g 2-2 2-2 2-3 1 2 3 1 8 Internal Assembly 8-12 1-1 0-0 1 0 1 2 2 Island 8-12 1-1 0-0 2 1 3 3 1 Assembly 8-12 1-1 0-0 1 3 3 1 Assembly 3-14-9 7-9 13-16 9 20 1 6 82 GS Islikati 12-23 32-8 2nd bati 18-3 100-8 Game 31-49 633-8 GS Islikati 12-23 30-8 2nd bati 18-3 100-8 Game 7-8 7-7 7-78 8-14 Hall 1	obreson Angel f 6-7 0-0 0-0 2 8 10 3 12 0 suck Ashiny g 6-14 3-5 7-9 1 0 1 1 2 2 2 2 2 2 2 2 2 2 2 2 2 2 2 2 3 1 0 0 1 0 1 2 7 0 libs- Fornha 5-10 0-0 4-4 2 3 5 4 14 1 2 7 0 sem 8-12 1-1 0-0 4-4 2 3 5 4 14 1 1 0 0 3 3 17 6 6 sem 3 14-9 7-9 13-16 9 20 29 16 82 16 G% tributé 16 87 2 74 78 78 78 <td>obreson Angel f 6-7 0-0 0-0 2 8 10 3 12 0 2 2 8 10 3 12 0 2 2 5 2 5 2 5 2 5 2 5 2 5 2 5 2 5 2 5 2 5 2 0 0 0 0 0 1 1 0</td> <td>obreson Angel f 6-7 0-0 0-0 2 8 10 3 12 0 2 3 xxxxx Ashivey g 6-14 3.5 7-9 1 1 2 2 5 2 0 0 0 0 1 1 0</td> <td>obreson Ampel f 6-7 0-0 0-0 2 8 10 3 12 0 2 3 3 Loss Ashiny g 6-14 35-79 1 0 1 0 1 0</td>	obreson Angel f 6-7 0-0 0-0 2 8 10 3 12 0 2 2 8 10 3 12 0 2 2 5 2 5 2 5 2 5 2 5 2 5 2 5 2 5 2 5 2 5 2 0 0 0 0 0 1 1 0	obreson Angel f 6-7 0-0 0-0 2 8 10 3 12 0 2 3 xxxxx Ashivey g 6-14 3.5 7-9 1 1 2 2 5 2 0 0 0 0 1 1 0	obreson Ampel f 6-7 0-0 0-0 2 8 10 3 12 0 2 3 3 Loss Ashiny g 6-14 35-79 1 0 1 0 1 0

GAME 31 ● KENTUCKY 81, CHATTANOOGA 76 OT

March 19, 2009 • Lexington, Ky. • WNIT First Round • Memorial Coliseum • att: 1,037

	ttanooga 76 • 22-10		Total	3.Ptr		D.	bound	le.							
33	Player		FG-FGA	FG-FGA	ET-ETA	l or	Def	Tat	PF	TP	Α	то	Bik	Stil	Min
44	OGAN, Erin	f	6-11	4-7	0-0	2	7	9	4	16	1	1	0	0	38
90	HOLLINGUEST, Shanara	f	8-20	0-0	12-14	7	6	13	3	28	- 1	2	0	0	41
14	HATCHETT, Tagan	9	0-4	0-3	0-0	Ιi	2	3	5	0	2	4	1	1	39
15	WADE-FRAY, Jenaya	9	5-12	4-8	2-3	ò	1	1	4	16	2	3	ò	ò	35
24	MASON, LaCondra	9	3-9	0-1	2-2	Ď	9	9	ò	8	4	5	ñ	3	40
13	MURBAY, Anelia		0-1	0-0	0-0	2	1	3	1	0	0	0	0	0	5
15	TOWNSEND, Tenisha		0-0	0-0	0-0	ō	0	0	1	0	1	0	0	0	6
25	NEIL. Andrea		3-4	0-1	0-1	Ď	1	1	0	6	0	2	0	1	15
12	RCLLINS, Megan		1-2	0.0	0.0	Ď	0	o	0	2	0	ō	0	- 1	6
	Team					1	0	1				2			
	Totals		26-63	8-20	16-20	13	27	40	18	76	11	19	- 1	6	225
	FG % 1st Half: 12-30 40.01				2% OT:	2-7		28.69		Game:	26-6		41,35		Deadtai
	3FG % 1st Half: 3-8 37.53				0% OT:	1-4		25.0%		Game:	8-2		40.05		Rebound 2
	FT % 1st Half: 4-6 66.73	6	2nd half:	7-6 87	5% OT:	5-6		83.39	ь	Game:	16-2	50	80.05	5	-
Ken	tucky Wildcats 81 • 16-15														
			Total	3-Ptr			bound								
**	Player		FG-FGA	FG-FGA	FT-FTA	Off	Def	Tot	PF	TP	A	TO	Blk	StI	Min
34	Dunlap, Victoria	f	11-15	0-0	2-3	4	5	9	0	24	4	2	1	3	40
31	Roddy, Eleia	0	4-8	0-0	0-3	1	4	5	4	8	0	0	0	- 1	23
22	Ormerod, Carty	g	1-5	1-4	2-4	1	2	3	4	5	3	4	0	0	37
24	Smith, Amber	g	6-15	1-4	4-5	0	1	- 1	3	17	6	5	0	- 1	42
25	Franklin, Amani	g	5-16	2-6	6-6	3	8	11	4	18	0	0	1	3	39
05	Morrow, Carly		1-3	0-2	0-0	0	0	0	0	2	0	0	0	0	11
15	Edelen, Brittany		1-3	1-1	0-0	1	- 1	2	2	3	0	- 1	0	2	17
21	Jackson, Jenn'e		1-2	0-0	2-2	2	2	4	2	4	0	2	3	0	16
	Team					1	3	4							
	Totals		30-67	5-17	16-23	13	26	39	19	81	13	14	5	10	225
	FG % 1st Half: 14-29 48.33	6 :	2nd half: 1	3-31 41	9% OT:	3-7		42.9%	6	Game:	30-6	17	44.85	%	Deadball
	FG % 1st Haft 14-29 48.33 3FG % 1st Haft 5-12 41.73 FT % 1st Haft 0-0 0.03	6	2nd half:	0.5 0	9% OT: 0% OT: 3% OT:	3-7 0-0 9-1		42.9% 0.0% 81.8%	6	Game: Game:	30-6 5-1 16-3	7	29.45 89.65	· 1	Deadtal Rebound 4

Last FG - UTC 0T-00:21, UK 0T-01:53, Largest lead - UTC by 6 1st-02:52, UK by 12 2nd-11:19.

GAME 32 ● WISCONSIN 45, KENTUCKY 49

March 22 2009 • Madison, Wis. • WNIT Second Round • Kohl Center • att: 1,169

			Total	3-Ptr		Re	bound	8							
Ħ	Player		FG-FGA	FG-FGA	FT-FTA	Off	Def	Tot	PF	TP	A	TO	Bik	Stl	Min
34	Dunlap, Victoria	f	3-7	0-0	2-2	3	9	12	3	8	1	3	3	1	30
01	Roddy, Eleia	c	4-7	0-0	3-4	4	6	10	4	11	0	2	0	0	34
22	Ormerod, Carty	g	4-8	1-2	2-2	0	2	2	3	11	2	5	0	0	40
34	Smith, Amber	9	1-10	0-1	3-4	0	5	5	3	5	2	3	0	3	38
25	Franklin, Ameni	g	1-10	0-3	0-0	-1	5	6	3	2	1	4	0	0	20
15	Morrow, Carly		1-7	1-5	5-6	1	3	4	1	8	0	1	0	- 1	26
15	Edelen, Brittany		0-2	0-1	0-0	0	3	3	0	0	0	0	0	0	4
21	Jackson, Jenn'e		0-0	0-0	0-0	0	-1	1	0	0	0	1	0	0	8
	Team		120000000	15,455	1000000000	2	1	3	- 115		310	0.0		_	2002
	Totals		14-51	2-12	15-18	11	35	46	17	45	6	19	3	5	200
wi	3FG % 1st Halt 0-6	1.4% 0.0% 0.0%	2nd half:	2.6 33	3% G		14-51 2-12 15-18	1	7.6% 6.7% 3.3%						Deadhail Rabounds 0,1
••••	100110111 40 - 10-14		Total	3-Ptr		Re	bound								
m	Player		FG-FGA	FG-FGA	FT-FTA	OF	Def	Tot	PF	TP	A	TO	Blk	SII	Min
14	STEINBAUER, Tara	f	6-10	0-0	6-8	3	- 5	8	3	18	2	2	- 1	1	32
11	ZASTROW, Lin	f	0-3	0-0	0-0	0	1	1	1	0	0	1	2	1	12
11	D'ALIE. Rae Lin	9	0-6	0-1	1-2	0	6	6	1	1	3	3	0	1	35
12	GANT,Teah	g	3-7	0-1	1-2	2	5	7	1	7	2	3	0	3	33
92	KAREL, Alyssa	g	3-18	1-5	1-2	0	2	2	2	8	4	0	1	3	33
22	DAVIS, Jade	-	1-4	1-2	0-0	1	0	1	2	3	1	0	0	1	15
11	RUSSELL, Jamie		0-0	0-0	0-0	D	0	0	0	0	0	0	0	0	1
15	TROTTER, Alana		1-2	0-0	0-0	0	0	0	1	2	0	0	0	0	3
23	THOMAS, Ashley		0-0	0-0	0-0	0	0	0	0	0	0	0	0	0	3
42	COVINGTON, Anya		1-3	0-0	0-0	1	1	2	3	2	1	0	0	0	11
92	GIBSON, Caltin		4-7	0-0	0-2	0	5	5	2	8	2	1	1	0	22
1	Team		V 150	10/21/2	1	4	3	7	- 11		****		***		-
	Totals		19-60	2-9	9-16	11	28	39	16	49	15	10	5	10	200
	3FG % 1st Halt 1-4 2	7.6% 5.0% 3.3%	2nd half:	1-5 20	.0% G	ane: ane:	19-60 2-9 9-16	. 2	1.7% 2.2% 6.3%						Desedosii Rebounde 1,1
ech	ala: Becky Blank, Marvin Sykea, Ke nical Icula: Kentucky-None, Wiscon danos: 1189														
Sco	re by periods	1st	2nd	Total					in.	01		2ni	Fa		
	usky	29	45			Posts.		Paint	TX	1 1	Chance			Berch	
Ken		19	30	49			1.86		20	1.7		8			4

Score fied - 6 times. Lead changed - 6 times



DEPARTED SENIORS

#21 JENN'E JACKSON • F • 6-1 • RADCLIFF, KY. (NORTH HARDIN HS)



Jenn'e Jackson finished her career with 155 points and 58 blocks, playing in 88 games with four starts ... Averaged 1.8 points and 2.0 career rebounds ... Put in impressive minutes against Chattanooga in the first round of the WNIT (3/19/09) ... Charted four points, four rebounds and three blocks in just 16 minutes against the Mocs ... Started just her fourth career and second game of the

season during Senior Night against Georgia (2/26/09) ... Earned her third career and first start of the season against LSU in Baton Rouge (2/22/09) ... Finished with a season high-tying six points in

minutes vs. the Lady Tigers ... Also scored six points, all in the first half, vs. Vanderbilt (2/8/09) ... Came off the bench against South Carolina (2/5/09) to tie her seasonhigh in rebounds with seven, including grabbing a season high-tying three defensive rebounds ... Also had seven rebounds vs. ETSU (12/12/08) ... Swatted a careerhigh five blocks vs. Furman (12/6/08) ... Graduated in May, '09 with a degree in psychology.

CAREER HIGHS

Points:	12 vs. Memphis 12-30-06
FGM:	5 vs. North Carolina A&T 12-6-05
FGA:	6, four times, last vs. ETSU 12-12-09
FTM:	5 vs. Alabama State 12-8-06
FTA:	8, three times, last vs. Memphis 12-30-06
3FGM:	0
3FGA:	0
O-Rebounds:	5, twice, last vs. ETSU 12-12-09
D-Rebounds:	5, three times, last vs. UAPB 12-17-06
Total Rebound	ds: 8 vs. Detroit 11-29-06
Assists:	3 vs. Mississippi State 1-25-07
Blocks:	5 vs. Furman 12-6-09
Steals:	2, twice, last vs. Mississippi State 1-25-07
Minutes:	36 vs. Ole Miss 1-14-07

MISC. CAREER HIGHS

Times in Double Figures (Points):	2
Times in Double Figures (Rebs.):	-
Double-Doubles:	-
Led UK in scoring:	-
Led UK in rebounding:	-



CAREER STATS

		20 1 2000	1 1	- 10	A CONTRACTOR	CHO C 10.0										
Year	GP-GS	MIN	FG-FGA	PCT	3FG-FGA	PCT	FT-FTA	PCT	OFF-DEF	TOT/AVG	PF-FO	Α	TO	BLK	ST	PTS/AVG
2005-06	24-0	175/7.3	17-35	.486	0-0	.000	4-7	.571	12-30	42/1.8	13-0	8	9	11	2	38/1.6
2006-07	32-1	389/12.2	29-67	.433	0-0	.000	17-43	.395	36-47	83/2.6	43-0	6	25	30	8	75/2.3
2007-08	4-1	19/4.8	1-5	.200	0-0	.000	0-0	.000	3-2	5/1.3	4-0	0	2	0	0	2/0.5
2008-09	28-2	218/7.8	19-38	.500	0-0	.000	2-4	.500	23-26	49/1.8	18-0	4	14	17	2	40/1.4
Career	88-4	801/9.1	66-145	.455	0-0	.000	23-54	.426	74-105	179/2.0	78-0	18	50	58	12	155/1.8

DEPARTED SENIORS

#00 CARLY ORMEROD ● G ● 5-8 ● LOUISVILLE, KY. (SACRED HEART ACADEMY)



Works Team member

(2007).

Carly Ormerod finished her career as the starting point guard in 89 of 106 games ... Ranks ninth on UK's career assists per game (2.962) list ... Registered 862 points and 314 assists ... Totaled 101 career three-pointers, moving her to No. 8 on UK's career list ... Ranks seventh on UK's career charts in three-point field goals attempted (315) ... Team's sixth-leading scorer as as senior (5.8 ppg) ... Hampered with a foot injury her last two seasons ... Sat out 16 games last season and missed seven straight games in December with sesamoiditis in her left foot ... Returned to action against N.C. A&T (1/1/09) and then started against Florida (1/29/09), her first starting assignment since Dec. 2 vs. Xavier ... Finished with 11 points in her final game as a Wildcat vs. Wisconsin in the second round of the WNIT ... Played a season-high 40 minutes in the game ... Dished out a season-high eight assists

against South Carolina (3/1/09) ... Charted her second career and first points/rebounds double-double with 11 points and 10 rebounds, including a career high-tying seven defensive rebounds against Georgia (2/26/09) ... Led the Wildcats in scoring with a game- and season-high 19 points against Florida (1/29/09) ... Also hit a career-high 11-of-14 from the free-throw line ... Prior to her reaggravated injury in December, averaged 8.8 points and 3.3 rebounds in a team-high 34.5 minutes per game ... Named MVP of Courtyard LaGuardia Turkey Classic after scoring 17 points vs. Yale and charting seven points, five rebounds and two steals against Long Island ... Four-time SEC Academic Honor Roll selection ... Graduated in May 2008 with a degree in biology - an entire year early ... Has plans to enroll in a physician's assistant school ... SEC Good

CAREER HIGHS

Points:	23 vs. Arkansas 2-18-07
FGM:	9 vs. Arkansas 2-17-07
FGA:	18 vs. Auburn 1-19-05
FTM:	11 vs. Florida 1-29-09
FTA:	14 vs. Florida 1-29-09
3FGM:	5 vs. IUPUI 11-18-05
3FGA:	9, twice, last vs. Cincinnati 11-17-08
O-Rebounds:	4 vs. Long Island 11-29-08
D-Rebounds:	7, three times, last vs. Georgia 2-26-09
Total Rebounds:	10 vs. Georgia 2-26-09
Assists:	11 vs. Ball State 3-19-07
Blocks:	1, five times, last vs. Ole Miss 2-2-09
Steals:	5 vs. Louisville 12-3-06
Minutes:	43 vs. Georgia 2-15-07

MISC. CAREER HIGHS

ı	Times in Double Figures (Points):	34
۱	Times in Double Figures (Rebs.):	1
	Double-Doubles:	2
۱	Led UK in scoring:	15
	Led UK in rebounding:	0

MERDO

#00

CAREER STATS

Year	GP-GS	MIN	FG-FGA	PCT	3FG-FGA	PCT	FT-FTA	PCT	OFF-DEF	TOT/AVG	PF-FO	Α	TO	BLK	ST	PTS/AVG
2005-06	31-31	964/31.1	97-245	.396	49-118	.415	55-80	.688	13-81	94/3.0	52-1	101	82	3	27	298/9.6
2006-07	34-33	1033/30.4	115-283	.406	34-114	.298	69-101	.683	17-109	126/3.7	64-2	122	82	1	41	333/9.8
2007-08	16-7	304/19.0	27-73	.370	5-19	.263	26-42	.619	5-31	36/2.3	28-0	24	33	0	4	85/5.3
2008-09	25-18	759/30.4	42-149	.282	13-64	.203	49-72	.681	20-68	88/3.5	42-0	67	48	1	21	146/5.8
Career	106-89	3060/28.9	281-750	.375	101-315	.321	199-295	.675	55-289	344/3.2	186-3	314	245	5	93	862/8.1

Hoops

DEPARTED SENIORS

#1 ELEIA RODDY • C • 6-3 • COLUMBUS, OHIO (OHIO/INDEPENDENCE HS)



Eleia Roddy played in 97 career games with 37 starts ... Accumulated 747 points with 563 rebounds ... Ranks fifth on UK's career double-double list with 16, charting 12 of them in her senior season ... Endured four knee surgeries all on her right knee during her Wildcat career ... Missed 19 games as a freshman with a meniscus tear ... Tore ACL prior to junior season and was forced to reshirt ... Tore meniscus again during summer after junior year ... Missed the first 12 games of her red-shirt junior season after surgery to remove a "floating body" in her knee ... Prior to injury, was second on the team in rebounding and fifth in scoring as a sophomore ... One of 12 finalists for the Jimmy V Comeback Award ... Ranked 15th in SEC scoring (12.1), fourth in rebounding (8.2) and sixth in free-throw percentage (.787) ... UK's second-leading scorer and rebounder ... Grabbed 253

rebounds which ranks ninth on UK's single-season chart ... One of just three players to rank in the top 15 in SEC scoring and top four in rebounding (teammate Victoria Dunlap and Auburn's DeWanna Bonner were the others) ... Double-figure points in 22 of 31 games, including three games with 20-plus points ... Double-figure rebounding in 13 games ... UK's leading scorer 10 times, leading rebounder 11 times ... Led the SEC and ranked 13th nationally in double-doubles with 12 during the season ... With seven straight double-doubles from Dec. 12-Jan.3, she joined former UK All-American Valerie Still as the only two players to chart six or more consecutive double-doubles in a career ... One of just four players in school history to have charted four or more consecutive double-doubles in a season ... Hit 24 consecutive free



CAREER HIGHS

Points:	22 vs. LSU 1-25-09
FGM:	8 vs. LSU 1-25-09
FGA:	18 vs. Auburn 2-12-09
FTM:	9, twice, last vs. N.C. A&T 1-1-09
FTA:	10, twice, last vs. N.C. A&T 1-1-09
3FGM:	0
3FGA:	1 vs. Arkansas 1-11-09
O-Rebounds:	8 vs. Auburn 2-12-09
D-Rebounds:	10, twice, last vs. South Carolina 2-5-09
Total Rebounds	: 15 vs. Louisville 12-14-08
Assists:	3, twice, last vs. Miami (Ohio) 1-3-09
Blocks:	3, three times, last vs. Arkansas 1-11-09
Steals:	3, three times, last vs. Ole Miss 2-1-09
Minutes:	38 at SEC Tournament 3-5-09

MISC. CAREER HIGHS

Times in Double Figures (Points):	34
Times in Double Figures (Rebs.):	19
Double-Doubles:	16
Led UK in scoring:	10
Led UK in rebounding:	11



CAREER STATS

Year	GP-GS	MIN	FG-FGA	PCT	3FG-FGA	PCT	FT-FTA	PCT	OFF-DEF	TOT/AVG	PF-FO	Α	TO	BLK	ST	PTS/AVG
2004-05	15-0	178/11.9	19-38	.500	0-0	.000	22-30	.733	23-27	50/3.3	20-0	0	17	2	3	60/4.0
2005-06	31-4	629/20.3	94-210	.448	0-0	.000	55-78	.705	75-132	207/6.7	86-2	22	53	11	12	243/7.8
2007-08	20-2	234/11.7	23-61	.377	0-0	.000	22-37	.595	26-27	53/2.7	36-0	4	20	8	4	68/3.4
2008-09	31-31	856/27.6	129-296	.436	0-1	.000	118-150	.787	104-149	253/8.2	96-4	19	73	14	26	376/12.1
Career	97-37	1897/19.6	265-605	.438	0-1	.000	217-295	.736	228-335	563/5.8	238-6	45	163	35	45	747/7.7



Seniors Lydia Watkins & Amani Franklin

KENTUCKY WOMEN'S BASKETBALL

YEAR-BY-YEAR TEAM STATISTICS

Season	G	FG-FGA	FG%	3FG-3FGA	3FG%	FT-FTA	FT%	Reb-Avg	PF-D	Α	то	BS	St	Pts	Avg
1977-78 UK Opp.	35 35	1096-2550 1012-2537	43.0 40.0	 		541-859 509-780	63.0 65.2	1426-40.7 1186-33.9	747 793	480 362	794 686			2733 2533	78.0 72.4
1978-79 UK Opp.	29 20	798-1870 791-1806	42.7 43.8	- -	 	400-598 396-616	66.9 64.3	1223-42.2 1094-37.7	600-18 540-16	390 425	721 594	72 96	279 278	1996 1978	68.4 68.2
1979-80 UK Opp.	29 29	983-2049 738-1815	48.0 40.7	- -	 	455-681 459-684	66.8 67.1	1413-48.7 935-32.2	656-25 603-30	509 320	583 576	107 83	280 225	2421 1908	83.5 65.8
1980-81 UK Opp.	31 31	1004-2013 816-1986	49.8 41.0	Ξ.	 	486-701 417-625	69.3 66.7	1340-43.2 1136-36.6	665-23 674-23	590 399	595 628	116 65	344 255	2494 2049	80.4 66.0
1981-82 UK Opp.	32 32	1045-2140 963-2198	48.8 43.8	 		454-667 317-500	68.0 63.4	1377-43.0 1225-38.2	544-10 636-21	665 584	574 572	97 115	268 233	2544 2243	79.5 70.0
1982-83 UK Opp.	28 28	929-1813 800-1844	51.2 43.4	<u>-</u>	 	477-669 373-532	71.3 70.1	1169-41.7 1007-36.0	509-12 620-34	536 390	522 555	87 58	235 212	2335 1973	83.4 70.5
1983-84 UK Opp.	28 28	897-1747 814-1800	51.3 45.2	-		328-416 378-562	78.8 67.2	984-35.1 995-35.5	547-20 490-14	511 390	578 502	68 45	243 234	2122 2006	75.8 71.6



The 1981-82 team posted a 24-8 overall record and captured the SEC Tournament title for the first and only time in school history.

KENTUCKY

00TL00K

STAFF

REVIEW

HISTORY

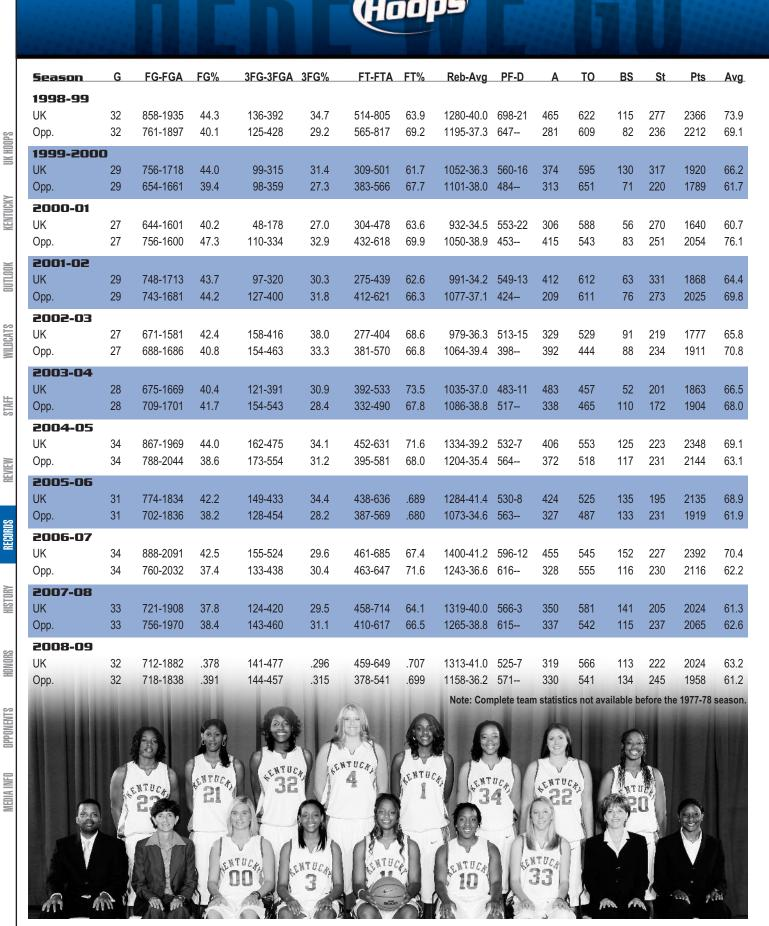
HONORS

OPPONENTS

MEDIA INFO



Season	G	FG-FGA	FG%	3FG-3FGA	3FG%	FT-FTA	FT%	Reb-Avg	PF-D	A	то	BS	St	Pts	Avg	
1984-85 UK Opp.	28 28	802-1728 747-1722	46.4 43.0	 		358-274 366-507	75.5 72.2	1083-38.7 993-35.5	511-12 477-12	409 314	558 536	95 60	269 223	1962 1860	70.0 66.4	UK HOOPS
1985-86 UK Opp.	29 29	987-1926 864-1840	51.2 46.9	- -	 	349-481 312-479	72.7 65.1	1103-38.0 1027-35.4	497-14 473-16	575 430	596 640	101 71	341 258	2323 2040	80.1 70.3	KENTUCKY
1986-87 UK Opp.	28 28	841-1732 764-1784	48.6 42.8	 		351-471 349-528	74.5 66.1	1101-39.3 994-35.5	465-6 483-17	461 407	558 494	88 78	272 264	2033 1877	72.6 67.0	Y OUTLOOK
1987-88 UK Opp.	29 29	863-1954 880-1988	44.2 44.3	54-150 50-147	36.0 34.0	368-511 433-646	72.0 67.0	1196-41.2 1252-43.2	566-19 533-15	478 494	528 495	82 109	253 304	2148 2243	74.1 77.3	OK WILDGATS
1988-89 UK Opp.	28 28	802-1822 814-1825	44.0 44.6	78-210 39-131	37.1 29.8	384-555 426-634	69.2 67.2	1094-39.1 1212-43.3	556-12 532-15	391 375	572 576	62 75	275 280	2066 2093	73.8 74.8	
1989-90 UK Opp.	31 31	971-2084 767-1906	46.6 40.2	38-128 90-224	29.7 40.2	560-853 419-645	65.7 65.0	1340-43.2 1277-41.2	621-14 728-34	567 433	603 790	78 92	372 279	2540 2043	81.9 65.9	STAFF
1990-91 UK Opp.	29 29	861-2024 769-1868	42.5 41.2	134-401 69-219	33.4 31.5	476-697 425-655	68.3 64.9	1314-45.3 1231-42.4	568-6 593-13	427 428	575 649	97 67	382 316	2332 2032	80.4 70.1	REVIEW
1991-92 UK Opp.	30 30	753-1816 818-1919	41.5 42.6	157-466 101-313	33.7 32.3	543-782 432-641	69.4 67.4	1177-39.2 1278-42.6	588 618	319 396	594 603	71 85	314 305	2206 2169	73.5 72.3	RECORDS
1992-93 UK Opp.	28 28	719-1802 600-1574	39.9 38.1	134-502 77-277	30.7 27.8	342-519 398-601	65.9 66.2	1173-41.9 1127-40.3	555-2 502	353 278	518 640	71 73	324 282	1934 1675	69.1 59.8	HISTORY
1993-94 UK Opp.	28 28	786-1918 703-1695	41.0 41.5	156-464 144-417	33.6 34.5	453-656 457-668	69.1 68.4	1195-42.7 1179-42.1	610-0 571	434 378	526 666	76 98	345 254	2181 2007	77.9 71.7	HONORS
1994-95 UK Opp.	28 28	682-1753 628-1555	38.9 40.4	164-548 108-387	29.9 27.9	310-464 394-568	66.8 69.4	1100-39.3 1106-39.5		346 315	457 552	61 56	271 220	1838 1758	65.6 62.8	OPPONENTS
1995-96 UK Opp.	27 27	605-1496 708-1631	40.4 43.4	127-416 140-378	30.5 37.0	335-479 301-421	69.9 71.5	984-36.4 987-36.6		370 414	546 460	28 70	213 254	1672 1857	61.9 68.8	MEDIA INFO
1996-97 UK Opp.	27 27	602-1491 679-1599	40.4 42.5	107-318 102-326	33.6 31.3	346-490 377-536	70.6 70.3	974-36.1 1013-37.5		363 354	586 503	35 69	216 288	1657 1937	61.4 68.0	
1997-98 UK Opp.	28 28	661-1550 675-1636	42.6 41.3	91-291 95-341	31.3 27.9	361-545 462-693	66.2 66.7	1020-36.4 1065-38.0		345 370	732 626	90 68	251 288	1774 1907	63.4 68.1	



The 2005-06 team finished fourth in the SEC, UK's highest finish in 23 years, advanced to the second round of the NCAA Tournament for the first time in seven years and charted the most wins (22) in 16 years.

SCORING

Team Records

Most Points Scored

Half: 64 vs. Miami (2/8/86, 2nd half) and Nebraska (3/13/99, 2nd half)

Game: 121 vs. Kentucky State (11/24/89)

By an Opponent: 110 vs. Tennessee (1/21/01)

Game (both teams): 210 - UK 108 vs. Miami (Ohio)
102 OT (12/21/02)

Home Floor: 121 vs. Kentucky State (11/24/89)
Opponent's Floor: 107 @ Detroit (12/28/83)
Season: 2,733 (1977-78) (35 games)
In a Losing Game: 94 @ Ohio State (1/7/92)
Largest Halftime Lead: 35 vs. Nicholls State [60-25] (12/21/04)

Largest Deficit Overcome to Win a Game:

17 - Trailing 38-21 (2:29 - 1st Half) vs. Oregon State (73-70) (11/25/04)

Highest Scoring Average

Season: 83.5 (1979-80) [2,421 in 29 games]

Fewest Points Scored

Game: 38, twice, last vs. Tennessee (1/21/01) **Season:** 1,657 (1996-97) [27 games]

Half by an Opponent: 9 vs. Charleston So. (12/10/04)
Both Teams: 88 (UK 43 @ Arkansas 45) (1/23/93)
Allowed in a Season: 2,054 (2000-01) [27 games]
Allowed in a Game: 25 vs. Lexington Merchants (12/3/74)
Margin of Victory: 77- UK 121 vs. Kentucky State 44
(11/24/89)

Worst Defeat: 72 - UK 38 vs. Tennessee 110 (1/21/01)

Individual Records

Points Scored

Game: 42, Valerie Still vs. Charleston (12/19/82) Season: 794, Valerie Still (1981-1982)

Career: 2,763, Valerie Still (1979-83)

Highest Scoring Average

Season (min. 20 games): 25.5, Pam Browning (1976-77) **Career (min. 40 games):** 23.2, Valerie Still (1979-83)

Career Leaders

Scoring Average

Player	Career	G	Pts	Avg
Valerie Still	1979-83	119	2,763	23.2
2. Leslie Nichols	1982-86	111	1,797	18.2
3. Pam Browning	1974-78	n/a	1,598	14.9
4. Bebe Croley	1984-88	94	1,399	14.2
SeSe Helm	2000-04	108	1,487	13.8
6. Sara Potts	2001-05	117	1,563	13.4
7. Stacey Reed	1991-95	114	1,482	13.0

Single-Season Leaders

Points

I CIIICS				
Player	Season	G	Avg	Pts
Valerie Still	1981-82	32	24.8	794
2. Valerie Still	1982-83	28	25.0	700
Pam Browning	1976-77	26	25.5	663
4. Valerie Still	1979-80	29	22.1	641
5. Valerie Still	1980-81	30	20.9	628
Sara Potts	2001-05	33	15.6	530
7. Stacey Reed	1993-94	28	18.2	509
8. Leslie Nichols	1984-85	27	18.4	497
9. Leslie Nichols	1983-84	27	18.4	496
10. Bebe Croley	1986-87	28	17.7	495

Bu a Freshman:

Valerie Still	1979-80	29	22.1	641
By a Sophomo	ore:			
Valerie Still	1980-81	30	20.9	628
By a Junior:				
Valerie Still	1980-82	28	26.6	746
By a Senior:				
Valerie Still	1982-83	28	25.0	700

Scoring Average

	Player	Season	G	Pts	Avg
1.	Pam Browning	1976-77	26	663	25.5
2.	Valerie Still	1982-83	28	700	25.0
3.	Valerie Still	1981-82	32	794	24.8
4.	Valerie Still	1979-80	29	641	22.1
5.	Valerie Still	1980-81	31	628	20.9
6.	Leslie Nichols	1984-85	27	497	18.4
	Leslie Nichols	1983-84	27	496	18.4
8.	Stacey Reed	1993-94	28	509	18.2
9.	Bebe Croley	1986-87	28	495	17.7
10.	SeSe Helm	2001-02	29	492	17.0
11.	Sara Potts	2003-04	28	469	16.8

Game Leaders

Points


	Player, Opponent (Date)	Pts
1.	Valerie Still vs. Charleston (12/19/82)	42
2.	Valerie Still vs. Florida (2/20/82)	41
3.	Bebe Croley vs. Morehead State (12/20/87)	40
4.	Valerie Still vs. Indiana (12/6/80)	39
5.	Valerie Still vs. Indiana (12/15/79)	38
	Valerie Still vs. Ohio State (12/2/82)	38
	Valerie Still @ Rutgers (2/16/83)	38
8.	Valerie Still vs. Indiana State (1/17/81)	37
9.	Pam Browning vs. Central Mo. and EKU (76-77)	35
	Pam Browning vs. Eastern Kentucky (76-77)	35
	Valerie Still @ Georgia (2/6/82)	35
	Valerie Still @ Murray State (12/10/80)	35

By a Freshman:

og a rresimum
Valerie Still vs. Indiana (12/15/79)38
By a Sophomore:
Valerie Still vs. Indiana (12/6/80)39
By a Junior:
Valerie Still vs. Florida (2/20/82)
By a Senior:
Valerie Still vs. Charleston (12/19/82)

Most Points in First Varsity Game (Since 1979-80)

	Player, Opponent (Date)	Pts
1.	Maria Donhoff vs. n/a (1977-78)	20
	Laura Meadows @ Indiana (11/18/97)	20
3.	Valerie Still at Cincinnati (12/1/79)	18
4.	Carly Ormerod vs. IUPUI (11/18/05)	17
5.	Mary Custard vs. American (11/25/88)	14
6.	Pattresa Leonard vs. Kentucky State (11/24/89)	13
7.	Debbie Hoskins vs. Louisville (11/27/87)	12
	Josh Mills vs. Kentucky State (11/24/89)	12
9.	Tracye Davis vs. Louisville (11/27/87)	11
	Carly Morrow vs. USC-Upstate (11/10/07)	11



The last Wildcat to score 40 points or more in a single game was Bebe Croley. She tallied a career-high 40 points vs. Morehead State on Dec. 20, 1987.



Samantha Mahoney scored 1,601 points in her four-year career (2005-08), climbing all the way to No. 3 on UK's all-time scoring list.



YEAR-BY-YEAR SCORING — TOTAL POINTS LEADERS

		•	_	_		
Year	Player	CI	Pos.	G		Avg.
1974-75	Pam Browning	FR	С	26	297	
1975-76	Pam Browning	SO	С	20	268	
1976-77	Pam Browning	JR	С	26	663	
1977-78	Maria Donhoff	FR	G	33	413	12.5
1978-79	Liz Lukschu	SO	С	29	400	14.8
1979-80	Valerie Still	FR	С	29	641	22.1
1980-81	Valerie Still	SO	С	31	628	20.9
1981-82	Valerie Still	JR	С	32	794	24.8
1982-83	Valerie Still	SR	С	28	700	25.0
1983-84	Leslie Nichols	SO	F	27	496	18.4
1984-85	Leslie Nichols	JR	F	27	497	18.4
1985-86	Leslie Nichols	SR	F	29	486	16.7
1986-87	Bebe Croley	JR	F	28	495	17.7
1987-88	Bebe Croley	SR	F	23	402	17.5
1988-89	Kristi Cushenberry	FR	G/F	28	361	12.9
1989-90	Vanessa Foster-Sutton	SR	С	31	388	12.5
1990-91	Stacy McIntyre	JR	F	29	434	15.0
1991-92	Stacy McIntyre	SR	F	30	483	16.1
1992-93	Jocelyn Mills	SR	С	28	432	15.4
1993-94	Stacey Reed	JR	G	28	509	18.2
1994-95	Stacey Reed	SR	G	28	387	13.8
1995-96	Shaunda Roberts	SO	F	27	481	17.8
1996-97	Shaunda Roberts	JR	F	24	182	13.0
1997-98	Jaye Barnes	JR	F	28	411	14.7
1998-99	Tiffany Wait	JR	G	32	437	13.7
1999-2000	LaTonya McDole	SO	F	29	335	11.6
2000-01	LaTonya McDole	JR	F	27	345	12.8
2001-02	Selia "SeSe" Helm	SO	С	29	492	17.0
2002-03	Rita Adams	SR	G	25	340	13.6
2003-04	Sara Potts	JR	G/F	28	469	16.8
2004-05	Sara Potts	SR	G/F	33	530	15.6
2005-06	Sam Mahoney	SO	G	31	370	11.9
2006-07	Sarah Elliott	JR	С	34	460	13.5
2007-08	Sam Mahoney	SR	G	33	448	13.6
2008-09	Victoria Dunlap	SO	F	32	411	12.8

ADDITIONAL RECORDS

All-Time Record: 575-447 (.563) [35 years]
All-Time SEC Record: 114-203 (.360) [27 years]
Most SEC Wins In a Season: 9 (2005-06)
All-Time SEC Tournament Record: 20-30 (.400)
All-Time NCAA Tournament Record: 4-6 (.400)
Memorial Coliseum Record: 315-148 (68.0%) [34 years]
Rupp Arena Record: 20-12 (62.5) [33 years]
Home Attendance Record: 10,622 vs. Old Dominion (2/5/83) [Memorial Coliseum]; 13,689 vs. Tennessee (1/26/06) [Rupp Arena]
Most Wins In a Season: 25 (1980-81) [6 losses]
Consecutive Wins In a Season: 11 (1982-83)

Consecutive Regular-Season SEC Wins: 4 (1991-92 & 2005-06)
Consecutive Home Court Wins: 31 (1980-82)

Consecutive Road Wins: 6 (1976-77); 1991 (Feb. 6-Dec.7) Consecutive SEC Road Wins: 4 (2005-06) Most Losses In a Season: 21 (2000-01)

Most Consecutive Losses In a Season: 13 (2001-02)
Consecutive Home Court Defeats: 8 (2001-02)
Most Games Played In a Season: 35 (1997-78) [23-12]
Most Games Played In a Career: 132, Sarah Elliott and Samantha

Mahoney (2005-08)

ALL-TIME LEADING SCORERS — VARSITY CAREER (1,000-POINT CLUB)
--

	Player (Position)	Years	Seasons	Points	Games	Average
1.	Valerie Still (C)	4	1979-83	2,763	119	23.2
2.	Leslie Nichols (F)	4	1982-86	1,797	111	18.2
3.	Samantha Mahoney (G)	4	2005-08	1,601	132	12.1
4.	Pam Browning (C)	4	1974-78	1,598	107	14.9
5.	Sara Potts (G/F)	4	2001-05	1,563	117	13.4
6.	Sarah Elliott (C)	4	2005-08	1,502	132	11.4
7.	Elisabeth Lukschu (C)	4	1977-81	1,488	119	12.5
8.	Selia "SeSe" Helm (C)	4	2000-04	1,487	108	13.8
9.	Stacey Reed (G)	4	1991-95	1,482	114	13.0
10.	Tiffany Wait (G)	5	1995-2000	1,445	122	11.8
11.	Jodie Whitaker (G)	4	1985-89	1,433	111	12.9
12.	Kristi Cushenberry (G)	4	1988-92	1,358	118	11.5
13.	Belitta Croley (F)	4	1984-88	1,339	94	14.2
14.	Stacy McIntyre (F)	4	1988-92	1,215	116	10.5
15.	Maria Donhoff (G)	4	1977-81	1,187	121	9.8
16.	LaTonya McDole (F)	4	1998-2002	1,180	117	10.1
17.	Lea Wise (G)	4	1979-83	1,179	120	9.8
18.	Patty Jo Hedges (G)	4	1979-83	1,176	120	9.8
19.	Jocelyn Mills (C)	4	1989-93	1,170	103	11.4
20.	Karen Mosley (F)	4	1982-86	1,135	109	10.4
21.	Janet Timperman (G)	4	1975-79	1,080	N/A	N/A
22.	Tedra Eberhart (G)	4	1990-94	1,071	113	9.5
23.	Kim Denkins (C)	4	1994-98	1,057	107	9.9
24.	Debbie Miller (G)	4	1983-87	1,031	109	8.5
25.	Laura Meadows (F)	3	1997-2000	1,024	89	11.5
26.	Sandy Harding (G)	4	1983-87	1,023	111	9.2

QUICKEST 1,000 POINTS (BY GAMES PLAYED)

			Games to			Total	Total
	Name	Years	1,000	Date	Opponent	Points	Games
1.	Valerie Still	1979-83	44	1/27/81	Eastern Kentucky	2,763	119
2.	Leslie Nichols	1982-86	66	12/29/84	Old Dominion	1,797	111
3.	Selia Helm	2000-04	73	2/9/03	Vanderbilt	1,487	108



Valerie Still scored over 1,000 points in just 44 games as a Wildcat, becoming the all-time leading scorer mid-way through her junior season. She was often mobbed after games for autographs.

FIELD GOALS

Team Records

Field Goals Made

Game: 53 vs. Kentucky State (11/24/89) **Season:** 1,096 (1977-78)

Field Goals Attempted

Game: 101 vs. Marshall (2/1/78) Season: 2,550 (1977-78)

Field Goal PercentageFirst Half: .755 vs. Marshall (11/22/85) [25-of-34] Second Half: .833 vs. Alabama (2/7/87) [20-of-24] Game: .741 vs. Alabama (2/7/87) [35-of-49] Season: .513 (1983-84) [897-of-1,747]

By an Opponent in a Season: .473 (2000-01) [756-of-1,600]

Individual Records

Field Goals Made

Game: 18, Valerie Still @ Florida (2/20/82) Season: 329, Valerie Still (1981-82) Career: 1,118, Valerie Still (1979-83)

Field Goals Attempted
Game: 29, Pam Browning @ Central Missouri (12/18/76)
Season: 565, Valerie Still (1981-82)

Career: 1,931, Valerie Still (1979-83)

Field Goal Percentage
Game (min. 10 made): 1.000, Lisa Collins vs. LSU (3/3/84) [10-of-10]

Season (min. 100 att.): .617, Liz Lukschu (1979-80) [169-of-275]

Career (min. 400 att.): .586, Liz Lukschu (1977-81)

[586-of-999]

Career Leaders

rielu ubais Maue					
Player	Seasons	G	FGA	FGM	
Valerie Still	1979-83	123	1,931	1,118	
Leslie Nichols	1982-86	111	1,448	757	
Sarah Elliott	2005-08	132	1,221	657	
SeSe Helm	2000-04	108	1,195	590	
Elisabeth Lukschu	1977-81	119	999	586	
Jodie Whitaker	1985-89	111	1,317	571	
7. Belitta Croley	1984-88	94	1,148	569	
Sam Mahoney	2005-08	132	1,436	560	
9. Sara Potts	2001-05	117	1,389	552	
10. Stacey Reed	1991-95	114	1,318	512	

Field Goals Attempted

Player	Seasons	G	FGM	FGA
Valerie Still	1979-83	123	1,118	1,931
Leslie Nichols	1982-86	111	757	1,448
Sam Mahoney	2005-08	132	560	1,436
Sara Potts	2001-05	117	552	1,389
Stacey Reed	1991-95	114	512	1,318
Jodie Whitaker	1985-89	111	571	1,317
Sarah Elliott	2005-08	132	657	1,221
SeSe Helm	2000-04	108	590	1,195
Belitta Croley	1984-88	94	569	1,148
10. Tiffany Wait	1995-2000	122	467	1,142

Field Goal Percentage (min. 400 attempts)

Player	Seasons	FGM	FGA	Pct
Liz Lukschu	1977-81	586	999	.587
Valerie Still	1979-83	1,118	1,931	.578
Debbie Miller	1983-87	396	699	.560
Sarah Elliott	2005-08	657	1,221	.538
Leslie Nichols	1982-86	757	1,448	.523
6. J. Humphrey	2003-07	365	714	.511
7. Karen Mosley	1982-86	470	909	.510
Lisa Collins	1980-84	415	815	.509
9. SeSe Helm	2000-04	590	1,195	.494

Single-Season Leaders

Field Goals Made							
Player	Season	G	FGA	FGM			
Valerie Still	1981-82	32	565	329			
Valerie Still	1982-83	28	456	273			
Valerie Still	1980-81	30	447	260			
Valerie Still	1979-80	29	463	256			

bellilla Croley	1907-00	23	409	209
Sarah Elliott	2006-07	34	372	208
By a Freshman:				
256 Valerie Still (1	979-80
By a Sophomore	e:			
260 Valerie Still (447 atts.)		1	980-81
By a Junior:				
329 Valerie Still (565 atts.)		1	981-82
By a Senior:				
273 Valerie Still (456 atts.)		1	982-83

Field Goals Attempted

Player	Season	G	FGM	FGA
Valerie Still	1981-82	32	329	565
Valerie Still	1979-80	29	256	463
Valerie Still	1982-83	28	273	456
 Valerie Still 	1980-81	30	260	447
Sara Potts	2004-05	34	186	446
Sara Potts	2003-04	28	166	429
Leslie Nichols	1984-85	27	211	423

By a Freshman:

			1979-80
By	a 5	ophomore:	
	447	Valerie Still (made 260)	
By	a Ju	unior:	
			1981-82
By	a 5	enior:	
	456	Valerie Still (made 273)	1982-83

Field Goal Percentage (min. 150 attempts)

Player	Season	FGIVI	FGA	PCt
Liz Lukschu	1979-80	169	275	61.7
Debbie Miller	1985-86	138	229	60.3
Liz Lukschu	1980-81	161	268	60.0
Valerie Still	1982-83	273	456	59.9
V. Foster-Sutton	1989-90	143	243	58.8
6. Debbie Miller	1986-87	161	275	58.5
7. Valerie Still	1981-82	329	565	58.2
Valerie Still	1980-81	260	447	58.1
Jaye Barnes	1998-99	115	202	56.9
10. Liz Lukschu	1978-79	156	275	56.7

BЦ	a rri	esnman:
R.,		Sarah Elliott (149-of-267)
		Valerie Still (260-of-447)
	61.7	Liz Lukschu (169-of-275)
	60.0	Liz Lukschu (161-of-268)

alo-Gamo I oado

single-ualile Lead	uei s				
Field Goals Made					
Player, Opponent (Date)	FGM				
1. Valerie Still @ Florida (2/20/82)	18				

Field Goals Attempted FGA Player, Opponent (Date) Pam Browning @ Central Missouri (12/18/76) Stacey Reed @ Florida (1/4/94) Stacey Reed @ Ohio State (12/4/94) 28

Fie	Id Goal Percentage (min. 10 attempts)	
	Player, Opponent (Date)	Pct
1.	Lisa Collins vs. LSU (3/3/84) [10-of-10]	100.0

YEAR-BY-YEAR FIELD GOAL PERCENTAGE LEADERS (MIN. 100 MADE)

Year	Name	Class	Pos.	FG	FGA	Pct.
1977-78	Liz Lukschu	Fr.	С	100	182	.550
1978-79	Liz Lukschu	So.	С	156	275	.567
1979-80	Liz Lukschu	Jr.	С	169	274	.617
1980-81	Liz Lukschu	Sr.	С	161	268	.600
1981-82	Valerie Still	Jr.	F/C	329	565	.582
1982-83	Valerie Still	Sr.	F/C	273	456	.599
1983-84	Leslie Nichols	So.	F	208	379	.549
1984-85	Leslie Nichols	Jr.	F	211	423	.499
1985-86	Debbie Miller	So.	С	138	229	.603
1986-87	Debbie Miller	Jr.	С	161	275	.583
1987-88	Belitta Croley	Jr.	F	166	322	.516
1988-89	Pam Shrum	Sr.	F/C	105	208	.505
1989-90	V. Foster-Sutton	Sr.	С	143	243	.588
1990-91	Jocelyn Mills	So.	С	136	279	.487
1991-92	Stacy McIntyre	Sr.	F	162	337	.481
1992-93	Joceyln Mills	Sr.	С	174	344	.506
1993-94	Tedra Eberhart	Sr.	G/F	168	637	.458
1994-95	Stacey Reed	Sr.	G	149	377	.395
1995-96	Kim Denkins	So.	С	159	310	.513
1996-97	Tiffany Wait	So.	G	118	271	.435
1997-98	Jaye Barnes	Jr.	F	160	287	.557
1998-99	Jaye Barnes	Sr.	F	115	202	.569
1999-2000	Laura Meadows	Jr.	F	140	271	.517
2000-01	LaTonya McDole	Jr.	F	140	292	.479
2001-02	SeSe Helm	So.	С	198	388	.510
2002-03	SeSe Helm	Jr.	С	122	251	.486
2003-04	SeSe Helm	Sr.	С	155	310	.500
2004-05	Sarah Elliott	Fr.	С	149	267	.558
2005-06	Sarah Elliott	So.	С	149	273	.546
2006-07	Sarah Elliott	Jr.	С	208	372	.559
2007-08	Sarah Elliott	Sr.	С	151	309	.538
2008-09	Victoria Dunlap	So.	F	162	336	.482

Z

28



THREE-POINT FIELD GOALS

Team Records

3-point Field Goals Made

Game: 13 vs. Detroit (12/1/94) [13-of-28] & South Carolina (1/7/95) [13-of-25] Half: 11 vs. Detroit (12/1/93) [11 of 19] **Season:** 164, 1994-95 [164-of-548 in 28 games]

Both Teams in a Game: 20, UK [8-of-18] - Long Island [12-of-33],

12/15/02

3-point Field Goals Attempted

Game: 32 vs. UCLA (12/28/94) [8-of-32] Season: 548, (1994-95) [164-of-548 in 28 games]

3-point Field Goal Percentage

Game (min. 8 made): 78.6 vs. Miami (Ohio) [11-of-14], 12/21/02 **Season:** .380 (2002-03) [158-of-416 in 27 games]

Individual Records

3-point Field Goals Made

Half: 5, Amani Franklin vs. UC Santa Barbara (12/21/08) [5-of-6]; Sara Potts vs. Chattanooga (3/20/05) [7-of-14] Game: 7, Sara Potts vs. High Point (1/6/04) [7-of-12]; Chattanooga (3/20/05) [7-of-14]

Season: 81, Sara Potts (2004-05) [81-of-223] Career: 271, Sara Potts (2001-05) [271-of-719]

3-point Field Goals Attempted

Game: 17, Shaunda Roberts vs. South Carolina (1/24/96) [5-of-17]

Season: 223, Sara Potts (2004-05) [81-223] Career: 719, Sara Potts (2001-05) [271-of-719]

3-point Field Goal Percentage

Game (min. 10 att.): 60.0, Sara Potts vs. Alabama (2/23/03) [6-of-10]; Tedra Eberhart vs. Detroit-Mercy (12/1/93) [6-of-10] Season (min. 100 att.): .454, Sara Potts (2002-03) [74-of-163]

Career (min. 200 att.): .397, Kristi Cushenberry (1988-92) [110-of-277]

Career Leaders

3-point Field Goals Made

Player	Years	Pct	3FGA	3FG
Sara Potts	2001-05	.377	719	271
2. Stacey Reed	1991-95	.320	548	175
Jenny Pfeiffer	2003-07	.347	467	162
4. Tiffany Wait	1995-2000	.361	319	115
5. Sam Mahoney	2005-08	.318	355	113
6. Kristi Cushenberry	1988-92	.397	277	110
7. Shaundra Roberts	1994-96	.362	284	103
8. Carly Ormerod	2006-09	.375	315	101
Natalie Martinez	1996-2000	.342	292	100
10. Christina Jansen	1992-96	.252	388	98

3-point Field Goals Attempted

Player	Years	Pct	3FG	3FGA
Sara Potts	2001-05	.377	271	719
Stacey Reed	1991-95	.320	176	548
Jenny Pfeiffer	2003-07	.347	162	467
Christina Jansen	1992-96	.252	98	388
5. Sam Mahoney	2005-08	.318	113	355
6. Tiffany Wait	1995-2000	.361	115	319
7. Carly Ormerod	2006-09	.375	101	315
Natalie Martinez	1996-2000	.342	100	292
9. Shaunda Roberts	1994-96	.362	103	284
Kristi Cushenberry	1988-92	.397	110	277

3-pt Field Goal Percentage (min. 200 att.) Player Years 3FG 3FGA

Kristi Cushenberry	1988-92	110	277	39.7
2. Sara Potts	2001-05	271	719	37.7
Jodie Whitaker	1985-89	80	217	36.8
Shaunda Roberts	1994-96	103	284	36.2
5. Tiffany Wait	1995-2000	115	319	36.1
6. Chrissy Roberts	1993-95	68	189	36.0
7. Mia Daniel	1989-93	90	253	35.5

Jenny Pfeiffer	2003-07	162	467	34.7
Natalie Martinez	1996-2000	100	292	34.2

Single-Season Leaders

3-point Field Goals Made					
Player Year					
2004-05	.363	223	81		
2002-03	.454	163	74		
2003-04	.354	186	66		
1992-93	.386	168	65		
1995-96	.367	174	64		
2003-07	.324	176	57		
2005-06	.377	146	55		
2001-02	.340	147	50		
2005-06	.415	118	49		
2008-09	.294	163	48		
1987-88	.380	126	48		
	Year 2004-05 2002-03 2003-04 1992-93 1995-96 2003-07 2005-06 2001-02 2005-06 2008-09	Year Pct 2004-05 .363 2002-03 .454 2003-04 .354 1992-93 .366 1995-96 .367 2003-07 .324 2005-06 .377 2001-02 .405 2005-06 .415 2008-09 .294	Year Pct 3FGA 2004-05 .363 223 2002-03 .454 163 2003-04 .354 186 1992-93 .386 168 1995-96 .367 174 2003-07 .324 176 2005-06 .377 146 2001-02 .340 147 2005-06 .415 118 2008-09 .294 163		

By a Freshman:

50	Sara Potts (147 atts.)
By a	Sophomore:
74	Sara Potts (163 atts.)
By a	Junior:
66	Sara Potts (186 atts.)
By a	Senior:
81	Sara Potts (223 atts.)

3-point Field Goals Attempted

Player	Year	Pct	3FG	3FGA
Sara Potts	2004-05	36.3	81	223
Jenny Pfeiffer	2006-07	32.4	57	176
3. Shaunda Roberts	1995-96	36.8	64	174
4. Stacey Reed	1992-93	38.7	65	168
5. Carly Morrow	2008-09	29.4	48	163
Sara Potts	2002-03	45.4	74	163
Christina Jansen	1994-95	25.8	39	151

3-pt Field Goal Pct. (min. 100 att.)

Player	Year	3FG	3FGA	Pct
 Sara Potts 	2002-03	74	163	45.4
2. Tiffany Wait	1998-99	46	110	41.8
Stacey Reed	1992-93	65	168	38.7
4. Jodie Whitaker	1987-88	48	126	38.1
Tedra Eberhart	1993-94	38	101	37.6

6.	Amani Franklin	2008-09	46	125	36.8
	Shaunda Roberts	1995-96	64	174	36.8
8.	Sara Potts	2004-05	81	23	36.3
9.	Chrissy Roberts	1994-95	47	130	36.1
10.	Sara Potts	2003-04	66	186	35.5
11.	Sam Mahoney	2005-08	40	113	35.4
Bu	a Freshman:				

By a 5 0	phomore:
45.4	Sara Potts (74-163)
By a Jui	nior:
41.8	Tiffany Wait (46-100)1998-99
Bu a Sei	nior:

Single-Game Highs

3-point Field Goals Made				
Player	Opp (Date)	3FGA	3FG	
Sara Potts	High Point (1/6/04)	12	7	
	Chattanooga (3/20/05)	14	7	
2. Sara Potts	@ Alabama (2/23/03)	10	6	
Jenny Pfeiffer	Long Island (12/15/02)	8	6	
Tedra Eberhart	Detroit-Mercy (12/1/93)	10	6	
Jenny Pfeiffer	Alabama (2/26/06)	12	6	
	Florida (1/12/06)	9	6	

3-point Field Goals Attempted

	Player	Opp (Date)	3FG	3FGA
1.	Shaunda Roberts	So. Carolina (1/2496)	5	17
2.	Sara Potts	Chattanooga (3/20/05)	7	14
3.	Shaunda Roberts	Marshall (2/8/96)	3	13
	Shaunda Roberts	Auburn (3/1/96)	4	13
	Stacey Reed	Western Ky. (12/10/93)	5	13
	Jenny Pfeiffer	Oakland (3/15/07)	5	13
	Sara Potts	High Point (1/6/04)	7	12
	Sara Potts	Tennessee (1/29/04)	5	12
	Rita Adams	at Auburn (2/6/03)	4	12
	Mia Daniel	Auburn (1/16/93)	4	12
	Jenny Pfeiffer	Alabama (2/26/06)	6	12
	Jenny Pfeiffer	Old Dominion (11/18/06)	5	12

Consecutive Games Scoring a 3-Point Field Goal Season: 16, Sara Potts (2004-05)

Career: 20, Sara Potts (Jan. 6, 2004-Nov. 26, 2004)

YEAR-BY-YEAR THREE-POINT LEADERS (MIN. 20 MADE)

Year	Name	Class	Pos.	3FG	3FGA	Pct.
1987-88	Jodie Whitaker	Jr.	G	48	126	38.1
1988-89	Ruth Mountain	Jr.	G/F	22	59	37.3
1989-90	Kristi Cushenberry	So.	G	22	51	43.1
1990-91	Mia Daniel	So.	F	20	50	40.0
1991-92	Mia Daniel	Jr.	F	28	75	37.3
1992-93	Stacey Reed	So.	G	65	168	38.7
1993-94	Tedra Eberhart	Sr.	G/F	38	101	37.6
1994-95	Chrissy Roberts	So.	G	47	130	36.2
1995-96	Shaunda Roberts	So.	F	64	174	36.8
1996-97	Patrice Boyd	Fr.	F	20	50	40.0
1997-98	Laura Meadows	Fr.	G/F	43	129	33.3
1998-99	Tiffany Wait	Jr.	G	46	110	41.8
1999-2000	Natalie Martinez	Sr.	G	28	67	41.8
2000-01	Dasieka Hawthorne	Fr.	G	20	71	28.2
2001-02	Sara Potts	Fr.	G	50	147	34.0
2002-03	Sara Potts	So.	G	74	163	45.4
2003-04	Jenny Pfeiffer	So.	G	29	78	37.2
2004-05	Sara Potts	Sr.	G/F	81	223	36.3
2005-06	Carly Ormerod	Fr.	G	49	118	41.5
2006-07	Jenny Pfeiffer	Sr.	G	57	176	32.4
2007-08	Sam Mahoney	Sr.	G	40	113	35.4
2008-09	Carly Morrow	So.	G	48	163	29.4

FREE THROWS

Team Records

Free Throws Made

Game: 33 vs. Louisville (2/19/92) Season: 560 (1989-90)

Free Throws Attempted

Game: 50 vs. Louisville (2/19/92) Season: 859 (1977-78)

Free Throw Percentage

Game (min. 10 att.): 1.000 vs. Morehead (1977); Chattanooga (3/20/04) [11-of-11] Season: .778 (1983-84) [328-of-416]

Fewest Free Throws Attempted

Game: 1 @ Vanderbilt (1/19/03); vs. Drake (3/12/86)

Individual Records

Free Throws Made

Game: 14, Valerie Still vs. Charleston (12/19/82); Stacy McIntyre

vs. Houston (11/30/91) **Season:** 196, Pam Browning (1976-77) Career: 527, Valerie Still (1979-83)

Free Throws Attempted

Game: 18, Erica Jackson vs. Ohio State (11/19/98)

Season: 263, Pam Browning (1976-77) Career: 748, Valerie Still (1979-83)

Free Throw Percentage
Game (min. 10 att.): 1.000, (4 times), most by Stacy McIntyre vs. Houston (11/30/91) [14-of-14]; last by Lydia Watkins at South Alabama (12/30/07) [13-of-13]

Season (min. 75 att.): .887, Jenny Pfeiffer (2005-06)

[94-of-106]

Career (min. 200 att.): .861, Jenny Pfeiffer (2003-07) [247-of-287]

Career Leaders

Free Throws Made

- 1	Player	Seasons	G	PCT.	FTA	FTM
1. '	Valerie Still	1979-83	119	.704	748	527
2.	Tiffany Wait	1996-2000	122	.792	500	396
3.	Sam Mahoney	2005-08	132	.675	545	368
4.	Kristi Cushenberry	1989-92	118	.780	407	318
5.	Elisabeth Lukschu	1978-81	119	.687	460	316
6.	Stacy McIntyre	1989-92	116	.710	416	296
7.	Selia Helm	2001-04	108	.789	369	291
8.	Leslie Nichols	1983-86	111	.769	368	283
9.	Stacey Reed	1992-95	114	.760	370	282
10.	Kim Denkins	1995-98	107	.730	368	269

Free Throws Attempted

	Player	Seasons	G	PCT.	FTM	FTA
1.	Valerie Still	1979-83	119	.861	527	748
2.	Sam Mahoney	2005-08	132	.675	368	545
3.	Tiffany Wait	1996-2000	122	.792	396	500
4.	Liz Lukschu	1978-81	119	.687	316	460
5.	Stacy McIntyre	1989-92	116	.710	296	416
	Kristi Cushenberr		118	.780	318	407
7.	LaTonya McDole	1999-2002	117	.571	232	406
8.	Jocelyn Mills	1990-93	103	.660	267	402
9.	Maria Donhoff	1978-81	121	.660	249	377
10.	Stacey Reed	1992-95	114	.760	282	370

Free Throw Percentage (min. 200 att.)

Player	Seasons	G	FTM	FTA	PCT.
Jenny Pfeiffer	2003-07	119	247	287	.861
2. Jodie Whitaker	1986-89	111	211	259	.810
Tiffany Wait	1996-2000	122	396	500	.792
4. Debbie Miller	1984-87	109	300	239	.790
5. Selia Helm	2001-04	108	291	369	.789
6. Sara Potts	2002-05	117	188	240	.783
7. Kristi Cushenberry	1989-92	118	318	407	.780
8. Sandy Harding	1984-87	111	173	224	.770
Leslie Nichols	1983-86	111	283	368	.769
10. Stacey Reed	1992-95	114	282	370	.760

Single-Season Leaders

Free Throws Ma	nde			
Player	Season	G	FTA	FTM
Pam Browning	1976-77	26	263	196
Valerie Still	1982-83	28	212	154
Valerie Still	1981-82	32	199	136
Valerie Still	1979-80	29	183	129
5. Eleia Roddy	2008-09	31	150	118
6. Pam Browning	1977-78	35	160	112
7. Valerie Still	1980-81	30	154	108
8. Sam Mahoney	2005-08	33	161	106

Free Throws Attempted

Player	Season	G	FIN	FIA
 Pam Browning 	1976-77	26	196	263
Valerie Still	1982-83	28	154	212
Valerie Still	1981-82	32	136	199
Pam Browning	1977-78	35	112	160
Valerie Still	1980-81	30	108	154

Free Throw Percentage (min. 50 att.) Player Season FTM FTA

Player	Season	F I IVI	FIA	PCt
Jenny Pfeiffer	2005-06	94	106	.887
2. Amani Franklin	2008-09	69	78	.885
Sara Potts	2004-05	49	58	.865
Jenny Pfeiffer	2006-07	69	80	.863
5. SeSe Helm	2001-02	62	72	.861
5. Jenny Pfeiffer	2003-04	51	60	.850
Kristi Cushenberry	1988-89	85	100	.850
7. Chanté Bowman	2004-05	49	58	.845
8. Jody Runge	1983-84	42	50	.840
9. Tiffany Wait	1997-98	98	199	.824
10. Shaunda Roberts	1996-97	48	59	.814

Consecutive Free Throws Made

	Player (Seasons)	FT
1.	Jenny Pfeiffer (over nine games) 2005-06	27
2.	Debbie Miller (over seven games)1986-87	26
	Jenny Pfeiffer (over five games) 2005-06	26
4.	Diane Stephens (over 14 games) 1982-83	23

5.	Sara Potts (over 15 games) 2004-05	22
	Jenny Pfeiffer (over 11 games) 2006-07	22
7.	Amani Franklin (over nine games) 2008-09	21
	Stacy McIntyre (over four games) 1991-92	21
9.	Lisa Collins (over five games) 1980-81	19
	Debbie Miller (over five games) 1986-87	19
	Lydia Watkins (over three games) 2007-08	19
12.	Kristi Cushenberry (over seven games) 1991-92	17
	Kristi Cushenberry (over two games) 1991-92	17

Sin	gie-Game Leaders	
Free	Throws Made	
	Player, Opponent (Date)	FTM
1.	Stacy McIntyre vs. Houston (11/30/92)	14
,	Valerie Still vs. Charleston (12/19/82)	14
	Pam Browning vs. Eastern Kentucky (1976-77)	13
	Tiffany Wait at Miami (12/20/97)	13
	Erica Jackson at Ohio State (11/19/98)	13
	Tiffany Wait vs. Georgia (2/7/99)	13
	Lydia Watkins at South Alabama (12/30/07)	13
8.	Debbie Miller vs. Tennessee (1/24/86)	12
	Jodie Whitaker vs. Ohio (12/28/87)	12
	Tracye Davis vs. Ole Miss (2/16/91)	12

Free Throws Attempted

Player, Opponent (Date)	FTA
Erica Jackson at Ohio State (11/19/98)	18
Liz Lukschu vs. Morehead (1/22/80)	17
Karen Mosely vs. Auburn (2/2/86)	17
4. Pam Browning vs. Mt. St. Joseph (2/21/77)	16
Valerie Still vs. Charleston (12/19/82)	16
Debbie Miller vs. Tennessee (1/24/86)	16

Free Throw Percentage (min. 10 attempts)

Player, Opponent (Date)	PUL
 Stacey McIntyre vs. Houston (11/30/92) [14-of-14] 	100.0
Jenny Pfeiffer vs. Xavier (12/10/03) [11-of-11]	100.0
Patty Jo Hedges vs. Cincinnati (11/27/82) [10-of-10]	100.0
Bebe Croley vs. Vanderbilt (3/4/88) [10-of-10]	100.0
Kristi Cushenberry vs. Ole Miss (2/23/92) [10-of-10]	100.0
Tiffany Wait vs. LSU (2/26/99) [10-of-10]	100.0
Lydia Watkins vs. South Alabama (12/30/07) [13-of-13]	100.0

YEAR-BY-YEAR FREE THROW LEADERS (MIN. 50 ATT)

Year	Name	Class	Pos.	FT	FTA	Pct.
1977-78	Linda Edelman	So.	G	38	50	.760
1978-79	Liz Lukschu	So.	С	88	122	.721
1979-80	Patty Jo Hedges	Fr.	G	40	53	.755
1980-81	Lea Wise	So.	G	39	51	.764
1981-82	Lea Wise	Jr.	G	46	63	.730
1982-83	Lea Wise	Sr.	G	62	77	.805
1983-84	Jody Runge	Sr.	С	42	50	.840
1984-85	Sandy Harding	So.	G	60	74	.811
1985-86	Leslie Nichols	Sr.	F	70	87	.804
1986-87	Sandy Harding	Sr.	G	49	67	.802
1987-88	Jodie Whitaker	Jr.	G	80	92	.870
1988-89	Kristi Cushenberry	Fr.	G/F	85	100	.850
1989-90	Kristi Cushenberry	So.	G/F	66	91	.725
1990-91	Karen Killen	Fr.	G	40	51	.784
1991-92	Stacy McIntyre	Sr.	F	124	160	.775
1992-93	Stacey Reed	So.	G	45	56	.804
1993-94	Tedra Eberhart	Sr.	G/F	86	113	.761
1994-95	Stacey Reed	Sr.	G	52	69	.754
1995-96	Shaunda Roberts	So.	F	101	125	.808.
1996-97	Shaunda Roberts	Jr.	F	48	59	.814
1997-98	Tiffany Wait	So.	G/F	98	119	.824
1998-99	Tiffany Wait	Jr.	G/F	121	149	.812
1999-2000	Tiffany Wait	Sr.	G/F	79	90	.778
2000-01	SeSe Helm	So.	С	62	72	.861
2001-02	SeSe Helm	Jr.	С	92	115	.800
2002-03	Rita Adams	Sr.	G	55	73	.753
2003-04	Jenny Pfeiffer	So.	G	51	60	.850
2004-05	Sara Potts	Sr.	G/F	77	89	.865
2005-06	Jenny Pfeiffer	Jr.	G	94	106	.887
2006-07	Jenny Pfeiffer	Sr.	G	69	80	.863
2007-08	Amani Franklin	So.	G	56	69	.812
2008-09	Amani Franklin	Jr.	G	69	78	.885

REVIEW

REBOUNDING

Team Records

Most Rebounds

Game: 66 vs. Rutgers (1/12/80); vs. National College (2/9/82)

Season: 1,426 (1977-78) [35 games] **By The Opponent:** 1,265 (2007-08) [33 games]

Highest Rebounding Average

Season: 48.7 (1979-80) [1,413 in 29 games] **By An Opponent:** 39.4 (2002-03) [1,064 in 27 games]

Highest Rebounding Margin

Season: +16.5 (1979-80)

Individual Records

Most Rebounds

Game: 27, Valerie Still vs. National College (2/9/82)

Season: 457, Valerie Still (1981-82) **Career:** 1,525, Valerie Still (1979-83)

Highest Rebounding Average

Season: 16.8, Pam Browning (1974-75) [419 in 25 games] **Career:** 12.8, Valerie Still (1979-83) [1,525 in 119 games]

Career Leaders

Rebounds Player Seasons 1. Valerie Still 1979-83

Valerie Still	1979-83	119	12.8	1,525
2. Jennifer Humphrey	2003-07	129	7.5	964
3. Leslie Nichols	1982-86	111	7.9	877
4. Sarah Elliott	2005-08	132	6.1	800
5. Debra Oden	1976-80	109	7.2	785

6. Kim Denkins	1994-98	107	7.1	762
7. Liz Lukschu	1977-81	119	6.1	722
8. LaTonya McDole	1998-2002	116	6.1	711
9. Jocelyn Mills	1989-93	103	6.8	703
10. Maria Donhoff	1977-81	121	5.7	692

Rebounding Average

Player	Seasons	G	Reb	Avg
Valerie Still	1979-83	119	1,525	12.8
2. Leslie Nichols	1982-86	111	877	7.9
3. Jennifer Humphrey	2003-07	129	964	7.5
4. Debra Oden	1976-80	109	785	7.2
5. Kim Denkins	1994-98	107	762	7.1
6. Jocelyn Mills	1989-93	103	703	6.8
7. Bebe Croley	1984-88	94	599	6.4
8. SeSe Helm	2000-04	108	672	6.2
9. Liz Lukschu	1977-81	119	722	6.1
LaTonya McDole	1998-2002	117	711	6.1
Laura Meadows	1997-2000	45	89	6.1
Sarah Elliott	2005-08	132	800	6.1

Single-Season Leaders

Rebounds

Player	Season	G	Avg	Reb
Valerie Still	1981-82	32	14.3	457
2. Valerie Still	1979-80	29	13.9	403
3. Debra Oden	1977-78	35	10.6	371
4. Jennifer Humphrey	2006-07	34	10.3	351
5. Valerie Still	1982-83	28	12.0	336
6. Valerie Still	1980-81	30	10.9	329
7. Victoria Dunlap	2008-09	32	8.0	290

8. Jennifer Humphrey 2005-06 31 8.5 264 9. Eleia Roddy 2008-09 31 8.2 253 10. Jocelyn Mills 1990-91 28 8.9 250

By a Freshman:

403	Valerie Still
By a 50	ophomore:
371	Debra Oden
By a Ju	inior:
457	Valerie Still
By a 50	enior:
351	Jennifer Humphrey2007

Rebounding Average

Player	Season	G	Reb	Avg
Pam Browning	1974-75	25	419	16.8
2. Valerie Still	1981-82	32	457	14.3
3. Valerie Still	1979-80	29	403	13.9
4. Valerie Still	1982-83	28	336	12.0
5. Valerie Still	1980-81	30	329	10.9
6. Debra Oden	1977-78	35	371	10.6
7. Jennifer Humphrey	2006-07	34	351	10.3
8. Victoria Dunlap	2008-09	32	290	9.1
Leslie Nichols	1984-85	27	247	9.1
10. Kim Denkins	1995-96	27	242	9.0

Ru a Freshman:

uy a i i c	-silliali.	
13.9	Valerie Still (403 in 29 games)	1980
By a 5 0	phomore:	
10.9	Valerie Still (329 in 30 games)	
By a Ju	nior:	
14.3	Valerie Still (457 in 32 games)	1982
By a Se	nior:	

Single-Game Highs

Rebounds		
Player	Opponent (Date)	Reb
Valerie Still	National College (2/9/82)	27
2. Valerie Still	Rutgers (1/12/80)	26
3. Pam Browning	UT-Martin (1/22/77)	23
4. Valerie Still	UT-Chattanooga (11/30/81)	21
5. Valerie Still	Charleston (12/19/82)	20
Debra Oden	Morehead (3/4/78)	20
Jennifer Humphrey	Auburn (1/21/07)	20

Bu a Freshman:

26	Valerie Still vs. RutgersJan. 12, 1980
By a 5	ophomore:
20	Debra Oden vs. Morehead March 4, 1978
By a J	unior:
27	Valerie Still vs. National College Feb. 9, 1982
By a 5	enior:
20	Jennifer Humphrey vs. AuburnJan. 21, 2007



Victoria Dunlap led the team in rebounding in both her freshman and sophomore seasons. She is just 174 rebounds away from UK's career top 10 rebounding list.

YEAR-BY-YEAR REBOUNDING LEADERS

Ava

Reb

Year	Name	Class	Pos.	Games	Rebounds	Avg.
1977-78	Debra Oden	So.	F	35	371	10.6
1978-79	Debra Oden	Jr.	F	29	225	7.8
1979-80	Valerie Still	Fr.	F/C	29	403	13.9
1980-81	Valerie Still	So.	F/C	30	329	10.9
1981-82	Valerie Still	Jr.	F/C	32	457	14.3
1982-83	Valerie Still	Sr.	F/C	28	336	12.0
1983-84	Leslie Nichols	So.	F	27	218	8.0
1984-85	Leslie Nichols	Jr.	F	27	247	9.1
1985-86	Leslie Nichols	Sr.	F	29	215	7.4
1986-87	Debbie Miller	Sr.	С	28	223	8.0
1987-88	Belitta Croley	Sr.	F	23	190	8.3
1988-89	V. Foster-Sutton	Jr.	С	28	172	6.1
1989-90	V. Foster-Sutton	Sr.	С	31	236	7.6
1990-91	Jocelyn Mills	So.	С	28	250	8.9
1991-92	Pattresa Leonard	Jr.	F/C	21	127	6.0
1992-93	Jocelyn Mills	Sr.	С	28	210	7.5
1993-94	Stacey Reed	Jr.	G	28	191	6.8
1994-95	Stacey Reed	Sr.	G	28	190	6.8
1995-96	Kim Denkins	So.	С	27	242	9.0
1996-97	Kim Denkins	Jr.	С	25	193	7.7
1997-98	Kim Denkins	Sr.	С	28	185	6.6
1998-99	Shantia Owens	Jr.	С	32	206	6.4
1999-2000	Shantia Owens	Sr.	C C F	29	219	7.6
2000-01	LaTonya McDole	Jr.	F	27	193	7.1
2001-02	SeSe Helm	So.	С	29	194	6.7
2002-03	SeSe Helm	Jr.	С	27	176	6.5
2003-04	SeSe Helm	Sr.	C	28	190	6.8
2004-05	Jennifer Humphrey	Jr.	F/C	34	199	6.0
2005-06	Jennifer Humphrey	Sr.	F/C	31	264	8.5
2006-07	Jennifer Humphrey	Sr.	F/C	34	351	10.3
2007-08	Victoria Dunlap	Fr.	F	33	228	6.9
2008-09	Victoria Dunlap	So.	F	32	290	9.1

ASSISTS



Amber Smith dished out a team-high 114 assists last season as a sophomore.

Team Records

Most Assists

Game: 33 vs. Michigan (1/23/82) and @ Detroit-Mercy (12/28/83)

Season: 665 (1981-82) [32 games]

Most Assists Per Game

Season: 20.8, (1981-82) [665 in 32 games]

Individual Records

Most Assists

Game: 16, Patty Jo Hedges vs. Cincinnati (1/15/82) Season: 209, Patty Jo Hedges (1981-82) [32 games] Career: 731, Patty Jo Hedges (1979-83) [120 games]

Most Assists Per Game

Season: 7.1, Patty Jo Hedges (1979-83) [200 in 28 games] Career: 6.4, Sandy Harding (1983-87) [706 in 111 games]

Career Leaders

Assists				
Player	Seasons	G	Avg	Asst
Patty Jo Hedges	1980-83	120	6.091	731
2. Sandy Harding	1983-87	111	6.360	706
Jodie Whitaker	1985-89	111	4.180	464
Lea Wise	1979-83	120	3.866	464
5. Stacey Reed	1991-95	114	3.877	442
6. Rita Adams	1999-2003	110	3.636	400
7. Tracye Davis	1987-91	113	3.247	367
8. Tiffany Wait	1995-2000	122	2.778	339
9. Lisa Collins	1980-84	115	2.826	325
Leslie Nichols	1982-86	111	2.909	323

Assists Per Game

Player	Seasons	G	Asst	Avg
Sandy Harding	1983-87	111	706	6.360
2. Patty Jo Hedges	1979-83	120	731	6.091
Jodie Whitaker	1985-89	111	464	4.180
4. Stacey Reed	1991-95	114	442	3.877
5. Lea Wise	1979-83	120	464	3.866
6. Angela Phillips	2003-05	62	230	3.710
7. Rita Adams	1999-2003	110	400	3.636
8. Tracye Davis	1987-91	113	367	3.247
9. Leslie Nichols	1982-86	111	323	2.909

Single-Season Leaders

Assists				
Player	Season	G	Avg	Assists
Patty Jo Hedges	1981-82	32	6.53	209
2. Patty Jo Hedges	1982-83	28	7.14	200
Sandy Harding	1986-87	28	6.60	185

4. Sandy Harding	1985-86	28	6.53	183
5. Patty Jo Hedges	1980-81	31	5.83	181
6. Jodie Whitaker	1987-88	29	6.10	177
	1984-85	<u>29</u> 27	6.29	170
7. Sandy Harding	1983-84	28		
8. Sandy Harding			6.00	168
9. Rita Adams	2001-02	29	5.58	162
10. Malinka Salhi	1989-90	31	4.70	146
11. Patty Jo Hedges	1979-80	29	4.86	141
12. Stacey Reed	1993-94	28	4.92	138
13. Lea Wise	1981-82	32	4.18	134
14. Erica Jackson	1998-99	31	4.16	129
15. Christina Jansen	1995-96	27	4.70	127
16. Lea Wise	1982-83	28	4.46	125
17. Debbie Mack	1977-78	35	3.51	123
18. Carly Ormerod	2006-07	34	3.58	122
19. Angela Phillips	2003-04	28	4.25	119
Jodie Whitaker	1985-86	29	4.10	119
21. Leslie Nichols	1985-86	29	4.00	116
22. Amber Smith	2008-09	32	3.60	114
23. Tracye Davis	1990-91	26	4.34	113
Stacey Reed	1994-95	28	4.03	113
25. Rita Adams	2002-03	27	4.14	112
26. Angela Phillips	2004-05	34	3.36	111
27. Tracye Davis	1989-90	31	3.48	108
28. Lisa Collins	1983-84	28	3.82	107
29. Lea Wise	1980-81	31	3.35	104
30. Tiffany Wait	1996-97	27	3.81	103
31. Geri Grigsby	1978-79	29	3.51	102
Tracye Davis	1987-88	29	3.51	102
33. Lea Wise	1979-80	29	3.48	101
Stacey Reed	1992-93	28	3.60	101
Carly Ormerod	2005-06	31	3.30	101
July Official	2000 00	01	5.00	101

By a Freshman:
168 Sandy Harding
By a Sophomore:
181 Patty Jo Hedges
By a Junior:
209 Patty Jo Hedges
By a Senior:
200 Patty Jo Hedges
Assists Por Gamo

Player	Season	G	Assists	Avg
Patty Jo Hedges	1982-83	28	200	7.14
Patty Jo Hedges	1981-82	32	209	6.53
3. Sandy Harding	1986-87	28	185	6.60
4. Sandy Harding	1985-86	28	183	6.53
5. Patty Jo Hedges	1980-81	31	181	5.83
Jodie Whitaker	1987-88	29	177	6.10
7. Sandy Harding	1984-85	27	170	6.29
8. Sandy Harding	1983-84	28	168	6.00
9. Rita Adams	2001-02	29	162	5.58

Single-Game Highs

Assists		
Player	Opponent (Date)	Assists
Patty Jo Hedges	Cincinnati (1/15/82)	16
2. Patty Jo Hedges	LSU (2/27/82)	15
Sandy Harding	Dayton (1/14/86)	15
Patty Jo Hedges	Memphis State (1/3/83)	14
Jodie Whitaker	East Carolina (11/28/87)	14
6. Tracye Davis	Tennessee State (1/30/88)	13
Stacey Reed	Detroit (12/1/93)	12
Jodie Whitaker	Miami (2/8/86)	12
Leslie Nichols	Detroit (2/26/86)	12

YEAR-BY-YEAR ASSISTS LEADERS

Year	Player	Class	Pos.	G	Asst.	Avg.
1977-78	Debbie Mack	Jr.	G	35	123	3.5
1978-79	Geri Grigsby	So.	G	29	102	3.5
1979-80	Patty Jo Hedges	Fr.	G	29	141	4.9
1980-81	Patty Jo Hedges	So.	G	31	181	5.8
1981-82	Patty Jo Hedges	Jr.	G	32	209	6.5
1982-83	Patty Jo Hedges	Sr.	G	28	200	7.1
1983-84	Sandy Harding	Fr.	G	28	168	6.0
1984-85	Sandy Harding	So.	G	27	170	6.3
1985-86	Sandy Harding	Jr.	G	28	183	6.5
1986-87	Sandy Harding	Sr.	G	28	185	6.6
1987-88	Jodie Whitaker	Jr.	G	29	177	6.1
1988-89	Jodie Whitaker	Sr.	G	28	78	2.8
1989-90	Malinka Salhi	Sr.	G	31	146	4.7
1990-91	Tracye Davis	Sr.	G	26	113	4.3
1991-92	Stacey Reed	Fr.	G	30	90	3.0
1992-93	Stacey Reed	So.	G	28	101	3.6
1993-94	Stacey Reed	Jr.	G	28	138	4.9
1994-95	Stacey Reed	Sr.	G	28	113	4.0
1995-96	Christina Jansen	Sr.	G	27	127	4.7
1996-97	Tiffany Wait	So.	G/F	27	103	3.8
1997-98	Natalie Martinez	So.	G	28	95	3.4
1998-99	Erica Jackson	Jr.	G	31	129	4.2
1999-2000	Erica Jackson	Sr.	G	29	91	3.1
2000-01	Rita Adams	So.	G	27	88	3.3
2001-02	Rita Adams	Jr.	G	29	162	5.6
2002-03	Rita Adams	Sr.	G	27	68	2.7
2003-04	Angela Phillips	Fr.	G	28	119	4.3
2004-05	Angela Phillips	So.	G	34	111	3.3
2005-06	Carly Ormerod	Fr.	G	31	101	3.3
2006-07	Carly Ormerod	So.	G	34	122	3.6
2007-08	Samantha Mahoney	Sr.	G	33	74	2.2
2008-09	Amber Smith	So.	G	32	114	3.6

career list.

Year

1978-79

1979-80

1980-81

1981-82

1982-83

1983-84

1984-85

1985-86

1986-87

1987-88

1988-89

1989-90

1990-91

1991-92

1992-93

1993-94

1994-95

1995-96

1996-97

1997-98

1998-99

1999-00

2000-01

2001-02

2002-03

2003-04

2004-05

2005-06

2006-07

2007-08

2008-09

Victoria Dunlap swatted a team-high 38 blocks last season and needs just five more to break into UK's top 10

Player

Liz Lukschu

Valerie Still

Valerie Still

Valerie Still

Leslie Nichols

Jody Runge

Leslie Nichols

Leslie Nichols

Debbie Miller

Bebe Croley

Lisa Ellis

Lisa Ellis

Melanie Warren

Pattresa Leonard

Jennifer Gray

Jennifer Gray

Jennifer Gray

Christe Jordon

Karri Koach

Kim Denkins

Kim Denkins

Laura Meadows

Shantia Owens

Shantia Owens

Rita Adams

Rita Adams

Rita Adams

Keiko Tate

Sarah Elliott

Sarah Elliott

Sarah Elliott

Sarah Elliott

Victoria Dunlap

YEAR-BY-YEAR B

Class

So.

Fr.

So.

Jr.

Fr.

Jr.

Jr.

Sr.

Sr.

Sr.

Sr.

Jr.

Sr.

So.

So.

Jr.

Sr.

Sr.

Sr.

So.

Jr.

Fr.

Jr.

Sr.

Jr.

Sr.

Jr Fr.

So.

Jr.

Sr.

So



BLOCKS

Team Records

Most Blocks

Game: 19 vs. North Carolina A&T (12/6/06) Season: 152 (2006-07) [34 games]

Most Blocks Per Game

Season: 4.4 (2006-07) [152 in 34 games]

Individual Records

Most Blocks

Game: 6, Laura Meadows vs. Nebraska (11/29/97); Lisa Ellis @ Middle Tennessee (1/8/89); Jody Runge vs. Memphis State (1/31/82); Sarah Elliott vs. NCA&T (12/6/05)

Season: 56, Sarah Elliott (2007-08) [33 games] Career: 195, Sarah Elliott (2005-08) [132 games]

Most Blocks Per Game

Career Leaders

curcer reducts					
Blocks					
Player	Seasons	G	Avg	Blks	
Sarah Elliott	2005-08	132	1.47	195	
2. Valerie Still	1979-83	119	1.31	156	
3. Jennifer Humphrey	2003-07	129	0.83	107	
4. Leslie Nichols	1982-86	111	0.92	102	
Laura Meadows	1997-2000	89	1.17	95	
6. Rita Adams	1999-2003	110	0.74	81	
Shantia Owens	1998-2000	61	1.33	81	
8. Jody Runge	1980-84	98	0.75	74	
9. Karri Koach	1991-95	114	0.61	69	
10. Lisa Ellis	1988-90	59	1.15	68	
11 Kim Denkins	1994-98	107	0.62	66	

Season: 1.7, Valerie Still (1980-81) [53 in 31 games] Career: 1.47, Sarah Elliott (2005-08) [195 in 132 games]

J. Naili Nua	UII	1331-33	114	0.01	03
Lisa Ellis		1988-90	59	1.15	68
11. Kim Denk	kins	1994-98	107	0.62	66
LOOVO LEA	DEDO				
LOCKS LEA	UEKS -				
Pos	G		Blks	Avg	
F/C	29		22	0.7	7
F/C	29		46	1.6	3
F/C	31		53	1.7	7
F/C	32		39	1.2	2
F	28		38	1.3	3
С	28		32	1.1	
F	23		28	1.2	2
F	30		29	1.0)
G	28		22	3.0	3
F F G C F C C C F C C C	28		22	3.0	3
F	29		16	0.5	5
С	28		29	1.0)
С	31		39	1.2	2
F/C	29		44	1.5	5
С	30		18	0.6	3
С	28		15	0.5	5
С	28		19	0.6	
F	28		19	0.6	3
С	28		30	1.1	
С	27		15	0.5	5
С	25		13	0.5	5
G/F	28		35	1.2	2
С	32		38	1.2	2
С	29		43	1.5	5
C C G G	27		19	0.7	7
G	29		17	0.6	6

Debbie Miller	1983-87	109	0.60	66
13. Pattresa Leanard	1989-92	80	0.81	65
14. Jennifer Gray	1990-94	115	0.53	61

Blocks Per Game (min. 50 blocks)

Player	Seasons	G	Blks	Avg
 Sarah Elliott 	2005-08	132	195	1.47
2. Shantia Owens	1998-2000	61	81	1.33
Valerie Still	1979-83	119	156	1.31
Laura Meadows	1997-2000	89	95	1.17
5. Lisa Ellis	1988-90	59	68	1.15
Leslie Nichols	1982-86	111	102	.92
7. Jennifer Humphrey	2003-07	129	107	.83
8. Pattresa Leonard	1989-92	80	65	.81
Rita Adams	1999-2003	110	81	.74

Single-Season Leaders

	igic-scust	ni Leuu			
Bla	ocks				
	Player	Season	G	Avg	Blks
1.	Sarah Elliott	2007-08	33	1.696	56
2.	Valerie Still	1980-81	31	1.709	53
3.	Sarah Elliott	2006-07	34	1.471	50
4.	Sarah Elliott	2004-05	34	1.484	49
5.	Valerie Still	1979-80	29	1.586	46
6.	Pattresa Leaonard	1990-91	29	1.517	44
7.	Shantia Owens	1999-2000	29	1.482	43
8.	Sarah Elliott	2005-06	31	1.300	40
9.	Valerie Still	1981-82	32	1.218	39
	Lisa Ellis	1989-90	31	1.258	39

By a Freshman:

	49	Sarah Elliott
By	a 5	ophomore:
	53	Valerie Still
By	a Ju	unior:
	50	Sarah Elliott
By	a 5	enior:
	56	Sarah Elliott

Blocks Per Game (min. 30 blocks)

Player		Season	G	Blks	Avg
1. Valerie Still		1980-81	31	53	1.709
2. Sarah Elliott		2007-08	33	56	1.696
3. Valerie Still		1979-80	29	46	1.586
4. Pattresa Lea	aonard	1990-91	29	44	1.517
5. Sarah Elliott		2004-05	34	49	1.484
6. Shantia Owe	ens	1999-2000	29	43	1.482
7. Sarah Elliott		2006-07	34	50	1.471
8. Leslie Nicho	ls	1982-83	28	38	1.357
9. Sarah Elliott		2005-06	31	40	1.300
10 Lisa Ellis		1989-90	31	39	1 258

Single-Game Highs

Bla	ocks		
	Player	Opponent (Date)	Blks
1.	Laura Meadows	Nebraska (11/29/99)	6
	Lisa Ellis	Middle Tennessee (1/8/89)	6
	Jody Runge	Memphis State (1/31/82)	6
	Sarah Elliott	NCA&T (12/6/05)	6
4.	Sarah Elliott	West Virginia (3/28/05)	5
	Shantia Owens	Ole Miss (1/10/99)	5
	Shantia Owens	Winthrop (1/3/00)	5
	Lisa Ellis	Kentucky State (1/16/89)	5
	Leslie Nichols	Old Dominion (1/10/86)	5
	Sarah Elliott	Louisville (12/20/07)	5
	Sarah Elliott	James Madison (3/26/08)	5
	Sarah Elliott	Marquette (3/30/08)	5
	Jenn'e Jackson	Furman (12/6/08)	5

Note: Records kept since 1978-79 season

20

49

40

50

56

38

26 34 31

34

33

FCCCC

1.2

8.0

1.4

1.3

1.4

1.6

1.2

STEALS

Team Records

Most Steals

Game: 28 vs. West Virginia (12/12/93) **Season:** 382 (1990-91) [29 games]

Individual Records

Most Steals

Game: 11, Leslie Nichols vs. Louisville (2/14/86)
Season: 104, Rita Adams (2001-02) [29 games]; Leslie Nichols (1985-86) [29 games)

Career: 309, Stacey Reed (1991-95) [114 games]

Most Steals Per Game

Season: 3.58, Rita Adams (2001-02) [104 in 29 games]; Leslie Nichols (1985-86) [104 in 29 games]

Career: 2.71, Stacey Reed (1991-95) [309 in 114 games]

Career Leaders

Steals

Player	Seasons	G	Avg	Stls
 Stacey Reed 	1991-95	114	2.710	309
2. Leslie Nichols	1982-86	111	2.504	278



Victoria Dunlap is UK's defensive specialist as she has led the Wildcats in rebounding, blocks, and steals the last two

3. Patty Jo Hedges	1979-83	120	2.266	272
4. Rita Adams	1999-2003	110	2.427	267
5. LaTonya McDole	1998-2002	117	2.076	243
6. Christina Jansen	1992-96	107	2.140	229
7. Sandy Harding	1983-87	111	2.018	224
8. Valerie Still	1979-83	119	1.689	201
Stacy McIntyre	1988-92	116	1.629	189
Tedra Eberhart	1990-94	113	1.663	188

Steals Per Game (min. 75 steals)

Player	Seasons	G	Stls	Avg
Stacey Reed	1991-95	114	309	2.710
2. Leslie Nichols	1982-86	111	278	2.504
3. Rita Adams	1999-2003	110	267	2.427
4. Patty Jo Hedges	1979-83	120	272	2.266
5. Christina Jansen	1992-96	107	229	2.140
6. LaTonya McDole	1998-2002	117	243	2.076
7. Sandy Harding	1983-87	111	224	2.018

Single-Season Leaders

Steals				
Player	Season	G	Avg	Stls
Leslie Nichols	1985-86	29	3.6	104
Rita Adams	2001-02	29	3.6	104
3. Stacey Reed	1993-94	28	3.5	97
4. Malinka Salhi	1989-90	31	2.9	90
5. Patty Jo Hedges	1980-81	31	2.5	78
6. Stacey Reed	1994-95	28	2.7	75
7. Leslie Nichols	1984-85	27	2.7	74
8. Patty Jo Hedges	1982-83	28	2.6	73
Bebe Croley	1986-87	28	2.6	73
10. Stacey Reed	1991-92	30	2.3	69

D		<u></u>
DU d	rres	hman:

Ву		Tophomore:
	78	Patty Jo Hedges (31 games)
Bu	a J	lunior:
		Rita Adams (29 games)

Steals Per Game (min. 30 steals)

Player	Season	G	Stls	Avg
1. Leslie Nichols	1985-86	29	104	3.586
Rita Adams	2001-02	29	104	3.586
3. Stacey Reed	1993-94	28	97	3.464
4. Malinka Salhi	1989-90	31	90	2.903
5. Leslie Nichols	1984-85	27	74	2.740
Stacey Reed	1994-95	28	75	2.678

Single-Game Highs

_	ingle-Game H teals	iyiis	
		ponent (Date)	Steals
1.	Leslie Nichols Lou	uisville (2/14/86)	11
2.	Rita Adams VC	U (12/16/01)	9
3.	11 players	•	8
	Last, Rita Adams vs. Sa	m Houston State (11/23/01)	
		•	_

14. Seven players
Last, Nastassia Alcius vs. Bowling Green State (1/2/05)

Note: Records kept since 1978-79 season

YEAR-BY-YEAR STEALS LEADERS

Year	Player	Class	Pos	G	Steals	Avg.
1978-79	Janet Timperman	Sr.	G/F	29	52	1.8
1979-80	Patty Jo Hedges	Fr.	G	29	60	2.1
1980-81	Patty Jo Hedges	So.	G	31	78	2.5
1981-82	Patty Jo Hedges	Jr.	G	32	61	1.9
1982-83	Patty Jo Hedges	Sr.	G	28	73	2.6
1983-84	Leslie Nichols	So.	F	27	64	2.4
1984-85	Leslie Nichols	Jr.	F	27	74	2.7
1985-86	Leslie Nichols	Sr.	F	29	104	3.6
1986-87	Bebe Croley	Jr.	G	28	73	2.6
1987-88	Jodie Whitaker	Jr.	G	29	44	1.5
1988-89	Malinka Salhi	Jr.	G	28	48	1.7
1989-90	Malinka Salhi	Sr.	G	31	90	2.9
1990-91	Stacy McIntyre	Jr.	F	29	68	2.3
1991-92	Stacey Reed	Fr.	G	30	69	2.3
1992-93	Stacey Reed	So.	G	28	68	2.4
1993-94	Stacey Reed	Jr.	G	28	97	3.5
1994-95	Stacey Reed	Sr.	G	28	75	2.7
1995-96	Christina Jansen	Sr.	G	27	63	2.3
1996-97	Nikki Hay	Jr.	G	27	50	1.9
1997-98	Tiffany Wait	Jr.	G/F	28	48	1.7
1998-99	Erica Jackson	Jr.	G	31	64	2.1
1999-2000	Erica Jackson	Sr.	G	29	68	2.3
2000-01	LaTonya McDole	Jr.	F	27	77	2.9
2001-02	Rita Adams	Jr.	G	29	104	3.6
2002-03	Rita Adams	Sr.	G	27	68	2.5
2003-04	Sara Potts	Jr.	G	28	38	1.4
	Shambrica Jones	Sr.	F	28	38	1.4
2004-05	Sara Potts	Sr.	G/F	34	40	1.2
2005-06	Nastassia Alcius	Jr.	G	31	43	1.4
2006-07	Carly Ormerod	Jr.	G	34	41	1.2
2007-08	Victoria Dunlap	Fr.	F	33	43	1.3
2008-09	Victoria Dunlap	So.	F	32	57	1.8

Wi	in Streak				
Ov	Overall				
No.	Began	Ended			
11	Jan. 6, 1983 vs. Middle Tennessee (H) 73-68	Feb. 9, 1983 vs, Tennessee (H) 85-95			
10	Jan. 5, 1980 vs. South Carolina State (A) 87-72	Feb. 2, 1980 vs. Tennessee (H) 83-91			
9	Nov. 30, 1989 vs. Miami (OH) (A) 61-56	Jan. 7, 1990 vs. Vanderbilt (A) 70-79			
9	Dec. 1, 1980 vs. Charleston (H) 94-57	Jan. 11, 1981 vs. Rutgers (A) 67-69			
8	Dec. 8, 2006 vs. Alabama State (H) 75-46	Jan. 6, 2007 vs. Ohio State (A) 51-53			
8	Nov. 18, 2005 vs. IUPUI (H) 81-52	Dec. 18, 2005 vs. #3 LSU (H) 36-66			
8	Dec. 5, 1990 vs. Miami (OH) (H) 72-68	Jan. 6, 1991 vs. LSU (A) 74-78			
8	Nov. 11, 1982 vs. East Carolina (H) 78-67	Jan. 3, 1983 vs. Memphis State (A) 71-75			
8	Feb. 10, 1980 vs. Auburn (N) 88-59	March 6, 1980 vs. N.C. State (A) 63-71			
7	Dec. 3, 1987 vs. Ohio State (H) 68-51	Jan. 4, 1998 vs. Florida (A) 58-100			
7	Dec. 20, 1992 vs. Chicago State (N) 95-33	Jan. 16, 1993 vs. Auburn (H) 49-52			
7	March 22, 1990 vs. Maine (N) 76-66	Dec. 2, 1990 vs. Indiana (A) 64-80			
7	Feb. 20, 1982 vs. Florida (A) 89-87	March 20, 1982 vs. La. Tech (A) 60-82			
7	Dec. 21, 1981 vs. UCLA (H) 83-72	Jan. 20, 1982 vs. Old Dominion (A) 68-91			
7	Jan. 13, 1981 vs. Western Kentucky (A) 77-70	Jan. 31, 1981 vs. Auburn (N) 66-70			


الك	ngle Season	
No.	Began	Ended
11	Jan. 6, 1983 vs. Middle Tennessee (H) 73-68 .	Feb. 9, 1983 vs, Tennessee (H) 85-95
10	Jan. 5, 1980 vs. South Carolina State (A) 87-72	Feb. 2, 1980 vs. Tennessee (H) 83-91
9	Nov. 30, 1989 vs. Miami (OH) (A) 61-56	Jan. 7, 1990 vs. Vanderbilt (A) 70-79
9	Dec. 1, 1980 vs. Charleston (H) 94-57	Jan. 11, 1981 vs. Rutgers (A) 67-69
8	Dec. 8, 2006 vs. Alabama State (H) 75-46	Jan. 6, 2007 vs. Ohio State (A) 51-53
8	Nov. 18, 2005 vs. IUPUI (H) 81-52	Dec. 18, 2005 vs. #3 LSU (H) 36-66
8	Dec. 5, 1990 vs. Miami (OH) (H) 72-68	Jan. 6, 1991 vs. LSU (A) 74-78
8	Nov. 11, 1982 vs. East Carolina (H) 78-67	Jan. 3, 1983 vs. Memphis State (A) 71-75
8	Feb. 10, 1980 vs. Auburn (N) 88-59	March 6, 1980 vs. N.C. State (A) 63-71
7	Dec. 3, 1987 vs. Ohio State (H) 68-51	Jan. 4, 1998 vs. Florida (A) 58-100
7	Dec. 20, 1992 vs. Chicago State (N) 95-33	Jan. 16, 1993 vs. Auburn (H) 49-52
7	Feb. 20, 1982 vs. Florida (A) 89-87	
7	Dec. 21, 1981 vs. UCLA (H) 83-72	Jan. 20, 1982 vs. Old Dominion (A) 68-91
7	Jan 13 1981 vs. Western Kentucky (A) 77-70	Jan 31 1981 vs Auburn (N) 66-70

Ho	me Court	
No.	Began	Ended
30	Feb. 12, 1980 vs. Northern Kentucky 62-61	Jan. 31, 1982 vs. Memphis State 69-70
19	Feb. 23, 1982 vs. Louisville 84-80	Feb. 9, 1983 vs. Tennessee 85-95
14	Jan. 31, 1990 vs. Eastern Kentucky 80-59 .	Jan. 27, 1991 vs. Alabama 65-72
13	Jan. 30, 1984 vs. New Orleans 85-68	Jan. 13, 1985 vs. Old Dominion 63-64
11	Feb. 7, 1987 vs. Alabama 89-80	Jan. 7, 1988 vs. Mississippi State 61-68
11	Feb. 10, 1979 vs. Detroit 80-61	Feb. 2, 1980 vs. Tennessee 83-91
10	Nov. 19, 2004 vs. Butler 82-44	Jan. 27, 2005 vs. Vanderbilt 67-73
8	Nov. 18, 2005 vs. IUPUI 81-52	Dec. 18, 2005 vs. #3 LSU 36-66
7	Nov. 29, 2006 vs. Detroit 79-44	Jan. 4, 2007 vs. South Carolina 59-55
7	Dec. 1, 1992 vs. Marshall 79-44	Jan. 16, 1993 vs. Auburn 49-52
7	Nov. 24, 1989 vs. Kentucky State 121-44 .	Jan. 11, 1990 vs. LSU 79-80
7	Jan. 31, 1986 vs. Charleston 111-64	
7	Feb. 1, 1978 vs. Marshall 93-43	
6		Jan. 28, 1978 vs. Tennessee 90-92
5	Feb. 1, 1994 vs. Eastern Kentucky 99-75	Feb. 20, 1994 vs. Tennessee 89-95
5	Jan. 4, 1992 vs. Mississippi State 75-52	Feb. 8, 1992 vs. Tennessee 52-77
5	Dec. 6, 1988 vs. Dayton 72-59	Jan. 24, 1989 vs. Western Kentucky 75-79
5	Feb. 12, 1982 vs. Vanderbilt 80-71	Dec. 20, 1983 vs. Alabama 49-78

5	Feb. 12, 1982 vs. Vander	bilt 80-71	Dec. 20, 1983 vs. Alabama 49-78			
Big	Biggest Wins					
Margi	n Opponent (Site)	Score	Date			
77	Kentucky State (H)	121-44	Nov. 24, 1989			
74	Morris Brown (H)	106-32	Dec. 23, 2002			
63	National College (H) .	109-46	Feb. 22, 1984			

62	Chicago State (N)	.95-33	Dec. 20, 1992
60	Tennessee State (H)	.105-45	Dec. 22, 2005
59	Southern Utah (H)	.98-39	Jan. 17, 1990
56	Charleston Southern (H)	.89-33	Dec. 10, 2004
56	Western Kentucky (H)	.99-43	Jan. 14, 1980
55	Nicholls State (H)	.106-51	Dec. 21, 2004
55	Winthrop (H)	.94-39	Jan. 3, 2000
55	Miami (Fla.) (H)	.108-53	Feb. 8, 1986
51	Bellarmine (N/A)	.83-32	Jan. 10, 1975
50	Indiana (H)	.102-52	Dec. 15, 1979
47	Cincinnati (H)	.94-47	Nov. 28, 1978
47	Charleston (H)	.111-64	Jan. 31, 1986
46	Stetson (H)	.84-38	Nov. 22, 2005
46	Lexington Merchants (N/A)	.71-25	Dec. 3, 1974

Bigg	gest Losse	5	
Margin	Opponent (Site)	Score	Date
79	Australian National	. 40-119	Feb. 1, 1974
72	Tennessee (H)	. 38-110	Jan. 21, 2001
54	Tennessee (A)	. 53-107	Nov. 13, 1976
49	Delta State (A)	. 40-89	Dec. 19, 1976
46	Georgia (A)	. 67-113	Feb. 23, 1986
44	Tennessee (A)	. 39-83	Jan. 27, 2001
44	Tennessee (A)	. 57-101	Jan. 21, 1989
44	Tennessee (N)	. 66-100	March 5, 1988
42	Florida (A)	. 58-100	Jan. 4, 1998
42	Auburn (A)	. 46-88	Feb. 10, 1996
41	Georgia (A)	. 46-87	Feb. 11, 1998
	· ·		



MISCELLANEOUS RECORDS

Top Individual Scoring Performances

42 Points

Valerie Still vs. Charleston
41 Points Valerie Still vs. Florida
40 Points Bebe Croley vs. Morehead State12/20/87
39 Points Valerie Still vs. Indiana
Valerie Still vs. Indiana
37 Points Valerie Still vs. Indiana State
Pam Browning vs. C. Missouri .12/18/76 Pam Browning vs. EKU .3/5/77 Valerie Still at Georgia .2/6/82 Valerie Still at Murray State .12/10/80
Pam Browning vs. Morehead 1976-77 Valerie Still vs. LSU 2/27/82 Leslie Nichols at Seton Hall 12/5/81 Leslie Nichols vs. New Orleans 1/30/84
Valerie Still vs. Mississippi State
Pam Browning vs. Tennessee Tech
Points Pam Browning vs. Western Ky. 1976-77 Valerie Still vs. Indiana 12/8/81 Leslie Nichols vs. Marshall 11/22/85 Jodie Whitaker vs. Radford 11/26/88 Jocelyn Mills vs. Florida 2/28/93 Shaunda Roberts vs. Louisville 2/19/96 Kim Denkins vs. N.C. State 12/30/95 Sara Potts vs. Xavier 3/24/05



Lydia Watkins scored 16 points and pulled down a careerbest 16 rebounds vs. Middle Tennessee in the postseason WNIT in 2008. Watkins' 16 rebounds broke the UK record in WNIT games.

30 Points

Valerie Still vs. Rutgers	.1/11/81
Valerie Still vs. Eastern Ky	
Liz Lukschu vs. South Carolina	.3/14/81
Valerie Still vs. UT-Chattanooga 1	1/30/81
Valerie Still vs. UCLA1	2/21/81
Valerie Still vs. Miami	.12/5/82
Lea Wise vs. Illinois	.3/14/82
Leslie Nichols at Ohio State	12/2/83
Leslie Nichols vs. Georgia	.1/29/85
Bebe Croley vs. Florida	.2/14/87
Erica Jackson vs. South Carolina	.2/21/99
Sara Potts at Ole Miss	.2/1/04
Sam Mahoney vs. James Madison	.3/26/08

Top Individual Rebounding Performances

27	Rebounds
	Valerie Still vs. National College 2/9/82
26	Rebounds
	Valerie Still vs. Rutgers
23	Rebounds
	Pam Browning vs. UT-Martin
21	Rebounds
	Valerie Still vs. UT-Chattanooga 11/30/81

20 Rebounds

Valerie Still vs. Charleston	. 12/19/82
Debra Oden vs. Morehead	3/4/78
Jennifer Humphrey vs. Auburn	1/21/07

19 Rebounds

Liz Lukschu vs. MUW	
Maria Donhoff vs. Louisville 78-79	
Valerie Still vs. Indiana State 1/17/81	
Valerie Still vs. Eastern Kentucky 1/27/81	
Valerie Still vs. Seton Hall	
Valerie Still vs. Rutgers	
Vanessa Foster-Sutton vs. EKU 1/31/90	
Jennifer Humphrey vs. Florida 1/12/06	
Jennifer Humphrey vs. Arkansas 3/1/07	

18 Rebounds

Valerie Still vs. Michigan	1/23/82
Valerie Still vs. Vanderbilt	1/26/82
Valerie Still vs. Tennessee Tech	1/10/83
Josh Mills vs. Morehead State	. 2/6/91
Jennifer Humphrey vs. South Carolina	. 2/9/06
Sarah Elliott vs. Ole Miss	1/14/07

17 Rebounds

Valerie Still at Maryland 3/21/81 Valerie Still vs. Vanderbilt 12/10/81 Valerie Still vs. Indiana State 1/7/82 Valerie Still vs. Cincinnati 1/15/82 Valerie Still vs. Memphis State 1/31/82 Valerie Still vs. Arkansas 1/6/83 Lisa Ellis vs. Ohio State 11/28/89 Shantia Owens vs. Ole Miss 2/24/99	
Shantia Owens vs. Ole Miss	

16 Rebounds

Valerie Still vs. Indiana12/8/81
Valerie Still vs. Georgia
Valerie Still vs. Southern Illinois 1/16/82
Valerie Still vs. Georgia State 2/4/82
Leslie Nichols vs. Louisville 2/25/84
Vanessa Foster-Sutton vs. MTSU 2/27/90
Laura Meadows vs. Alabama
Jennifer Humphrey vs. Louisville 12/28/05
Jennifer Humphrey vs. UTPA 1/2/07
Jennifer Humphrey vs. Mississippi State 1/25/07
Jennifer Humphrey vs. Ole Miss 2/8/07
Jennifer Humphrey vs. Arkansas 2/18/07
Lydia Watkins vs. Middle Tennessee 3/21/08

Double-Doubles (Points/Rebounds) From 1980-present

The 20-20 Club

valerie Still			
The 20-1	5 Club		
Malada Oct	27/40	La Para o Otata	4147104

Valerie Still	37/19 Indiana State 1/17/81
	30/19 EKU 1/27/81
	32/17 Maryland 3/21/81
	34/19 Seton Hall 12/5/81
	31/16 Indiana 12/8/81
	23/15 Florida 12/31/81

HISTORY

Double-Doubles
(Points/Assists)

Lea Wise	14/10 Michigan	. 1/23/82
	11/12 Tennessee	. 2/28/82
P.J. Hedges	10/13 Illinois	. 3/14/82

Sandy Harding	19/11 .Charleston 12/19/82 16/14 .Memphis State 1/3/83 15/10 .South Florida 1/14/83 12/10 .Old Dominion 12/29/84 14/10 .Tennessee 1/23/85 18/15 .Dayton .1/14/86 10/12 .LSU .3/1/86 24/10 .Drake .3/12/86 16/10 .Old Dominion .1/23/87
Jodie Whitaker	16/12 Miami
Leslie Nichols	21/11Valdosta State11/27/83 16/12Detroit
Malinka Salhi	15/11 Ohio State 11/28/89
•	17/12Detroit


UK Career Double-Doubles (from 1980-present)


1.	Valerie Still	67
2.	Leslie Nichols	34
3.	Josh Mills	25
4.	Kim Denkins	19
5.	Eleia Roddy	16
6.	SeSe Helm	14
7.	Victoria Dunlap	13
8.	Karen Mosley	12
	Bebe Croley	12
	Vanessa Foster-Sutton	12
	Sarah Elliott	12


UK Players With Four or More Consecutive Double-Doubles

1.	Valerie Still - (1982-83)	11
2.	Valerie Still - (1980-81)	10
3.	Valerie Still - (1982)	8
4.	Eleia Roddy - (2008-09)	7
	Valerie Still - (1981-82)	
6.	Jocelyn Mills - (1991)	4
	Leslie Nichols - (1985)	
	Valerie Still - (1983)	
	Victoria Dunlap - (2009	-present

TRIPLE DOUBLE







Leslie Nichols is the only Kentucky player in school history to record a triple double. She posted 18 points, 13 rebounds and 11 steals vs. in-state rival Louisville on Valentine's Day, 1986.

MISCELLANEOUS RECORDS

UK IN OVERTIME

- The Cats are 21-23 all-time in overtime
- Matthew Mitchell holds a 4-2 career record in extra minutes, 2-1 at UK.
- The Cats are 7-13 in OT vs. teams currently in the SEC.

Single Overtime Games: 16-18					
Date	Site	Opponent	Score	Result	
12/19/77	Α	Louisville	94-88	W	
1/19/78	Н	Alabama	62-66	L	
11/18/78	Ν	Miss. Univ.	76-81	L	
2/21/79	Α	WKU	62-58	W	
2/2/80	Н	Tennessee	83-91	L	
1/11/81	Α	Rutgers	67-69	L	
1/24/81	Н	South Carolina	70-65	W	
3/10/81	Н	N.C. State	75-74	W	
1/30/83	Н	Georgia	66-59	W	
1/23/85	Α	Tennessee	76-72	W	
1/2/86	Α	Tenn. Tech	65-69	L	
1/11/89	Α	EKU	83-77	W	
1/11/90	Н	LSU	79-80	L	
1/24/92	Н	Arkansas	75-74	W	
12/10/93	Α	WKU	77-82	L	
12/31/93	Ν	North Carolina	75-80	L	
2/18/94	Н	Tennessee	89-95	L	
1/11/95	Α	Louisville	76-77	L	
12/8/97	Α	WKU	66-64	W	
1/14/98	Η	LSU (Cincinnati)	74-71	W	
11/19/98	Α	Ohio State	92-84	W	
1/31/99	Α	Arkansas	69-74	L	
1/13/00	Α	Vanderbilt	55-60	L	
12/21/02	Н	Miami (Ohio)	108-102	W	
2/6/03	Α	Auburn	56-63	L	
12/3/03	Н	Louisville (Rupp)	84-80	W	
12/13/03	Α	Temple	82-86	L	
1/9/05	Α	Alabama	63-69	L	
1/2/06	Н	Bowling Green	66-62	W	
1/14/07	Н	Ole Miss	65-67	L	
2/15/07	Н	Georgia	72-82	L	
11/30/07	Н	Western Ky.	74-78	L	
3/21/08	Н	Middle Tenn.	68-66	W	
3/19/09	Н	Chattanooga	81-76	W	
Double	? Ov	ertime Gam	es: 5-4		
12/18/75	Α	Gulf Coast	79-77 (2OT)	W	
1/28/78	Н	Tennessee	90-92 (2OT)	Ĺ	
3/16/78	N	Kansas	92-87 (2OT)	W	
12/20/02	۸	Dotroit Morov	107 102 (2OT)	۱۸/	

12/28/83 A

Α

11/28/89 A Ohio State

2/2/86

2/23/03

3/28/05

1/25/07

2/1/04

Detroit Mercy

West Virginia

Mississippi St.

Auburn

Alabama

Ole Miss

Triple Overtime Games: 0-1

107-102 (2OT)

91-90 (2OT)

73-71 (2OT)

88-90 (2OT)

75-80 (2OT)

75-83 (2OT)

86-89 (3OT)

W

W

W

L

L

UK'S ALL-TIME 100-POINT GAMES

- The Cats are a perfect 32-0 when scoring 100+ points.
- The last time the Cats hit the century mark was Dec. 22, 2005, vs. Tennessee State.
- UK has scored 100+ points three times against schools from the SEC, defeating Alabama 104-77 on Jan. 18, 1983, Vanderbilt 106-85 on Jan. 23, 1983, and Mississippi State 106-82 on Jan. 30, 1981.

Date	Site	Opponent	Score
1/17/76	Н	Morehead	104-63
11/17/77	Α	Memphis State	101-94
12/13/77	Н	Murray State	102-64
12/15/79	Н	Indiana	102-52
12/17/79	Н	Eastern Kentucky	100-77
1/30/81	N	Mississippi State	106-82
3/2/81	Н	Marshall	100-60
12/19/82	Н	Charleston	106-81
1/10/83	Н	Tennessee Tech	102-67
1/18/83	Α	Alabama	104-77
1/23/83	Α	Vanderbilt	106-85
12/28/83	Α	Detroit Mercy	107-102 (2OT)
2/22/84	Н	National College	109-46
11/22/85	Α	Marshall	102-73
11/29/85	Н	Cleveland State	101-63
1/31/86	Н	Charleston	111-64
2/8/86	Н	Miami (Fla.)	108-53
12/20/87	Н	Morehead State	101-83
11/24/89	Н	Kentucky State	121-44
11/25/89	Н	Missouri	102-84
12/17/89	Α	Central Florida	102-58
2/20/90	Н	Morehead State	106-71
11/23/90	Н	Kent State	114-83
11/24/90	Н	Duquesne	101-56
11/28/90	Н	Ohio State	107-73
12/7/90	Н	Bradley	103-75
12/30/00	Н	Florida Atlantic	112-71
11/23/01	N	Sam Houston State	100-55
12/21/02	Н	Miami (Ohio)	108-102 (OT)
12/23/02	Н	Morris Brown	106-32
12/21/04	Н	Nicholls State	106-51
12/22/05	Н	Tennessee St.	105-45



ALL-TIME RESULTS



2008-09

2006-03							
Coach: Matthew Mitchell							
Record: 16-16 (5-9 SEC)							
Nov. 15	Michigan	60-70	Lost	(H)			
Nov. 17	Cincinnati	58-55	Won	(H)			
Nov. 23	George Washington	67-48	Won	(H)			
Nov. 28	Yale*	87-82	Won	(N)			
Nov. 29	Long Island *	46-43	Won	(A)			
Dec. 2	#23/25 Xavier	44-67	Lost	(A)			
Dec. 4	Western Kentucky	57-66	Lost	(A)			
Dec. 6	Furman	74-35	Won	(H)			
Dec. 12	East Tennessee State	50-59	Lost	(H)			
Dec. 14	#12/13 Louisville	59-75	Lost	(A)			
Dec. 19	Alabama A&M	65-45	Won	(H)			
Dec. 21	UC-Santa Barbara	69-58	Won	(H)			
Dec. 30	IUPUI	82-60	Won	(H)			
Jan. 1	North Carolina A&T	72-63	Won	(H)			
Jan. 3	Miami (OH)	80-55	Won	(A)			
Jan. 8	Tennessee	64-69	Lost	(A)			
Jan. 11	Arkansas	72-63	Won	(H)			
Jan. 15	Alabama	67-57	Won	(A)			
Jan. 18	Mississippi State	45-52	Lost	(H)			
Jan. 25	LSU	56-59	Lost	(H)			
Jan. 29	#12/16 Florida	74-59	Won	(A)			
Feb. 1	Ole Miss	60-69	Lost	(A)			
Feb. 5	South Carolina	61-47	Won	(H)			
Feb. 8	#20/22 Vanderbilt	62-72	Lost	(H)			
Feb. 12	#5/4 Auburn	69-81	Lost	(A)			
Feb. 19	Tennessee	66-56	Won	(H)			
Feb. 22	LSU	56-57	Lost	(A)			
Feb. 26	Georgia	57-61	Lost	(H)			
March 1	South Carolina	70-53	Won	(A)			
March 5	Georgia **	64-82	Lost	(N)			
March 19	Chattanooga ***	81-76	Won	(H)			
March 22	\\/iaaanain ***	4E 40	1 004	/ A \			

* Courtyard LaGuardia Turkey Classic (Brooklyn, N.Y.) -Wellness, Recreation and Athletic Center

45-49

** SEC Tournament (North Little Rock, Ark.) - Alltel Arena *** WNIT Tournament (Campus Sites)

2NN7-N8

March 22 Wisconsin ***

LUU	-00				
Coach: Matthew Mitchell					
Record:	17-16 (8-6 SEC)				
Nov. 10	USC-Upstate	74-59	Won	(H)	
Nov. 14	#14/12 George Wash.	65-75	Loss	(A)	
Nov. 18	Florida Atlantic	61-53	Won	(H)	
Nov. 23	Minnesota *	80-92	Lost	(N)	
Nov. 24	#21/22 Texas *	60-72	Lost	(N)	
Nov. 25	Lipscomb *	76-55	Won	(N)	

Nov. 30 Dec. 4 Dec. 8 Dec. 20 Dec. 28 Dec. 30 Jan. 1 Jan. 7 Jan. 10 Jan. 13 Jan. 17	Western Kentucky! William & Mary Michigan Louisville! #23 Old Dominion South Alabama Xavier Wofford Florida Mississippi State #2 Tennessee	74-78 (OT) 75-44 59-63 65-80 62-71 66-56 46-51 67-57 60-58 64-60 40-65	Lost Won Lost Lost Won Lost Won Lost Won Won Lost	(H) (H) (A) (H) (H) (H) (H) (H) (A)
Jan. 24	South Carolina	66-62	Won	(A)
Jan. 27	#9 LSU	46-72	Lost	(A)
Jan. 31	#17/14 Georgia	47-44	Won	(A)
Feb. 3	#2 Tennessee	51-79	Lost	(A)
Feb. 7	Ole Miss!	59-54	Won	(H)
Feb. 14	#25 Vanderbilt	49-66	Lost	(A)
Feb. 17	Alabama	64-44	Won	(H)
Feb. 21	#6 LSU	48-52	Lost	(A)
Feb. 24	Arkansas	59-56	Won	(A)
March 2	South Carolina!	57-65	Lost	(H)
March 7	#23/21 Georgia **	57-50	Won	(N)
March 8	#7/6 LSU **	49-66	Lost	(N)
March 21	Middle Tennessee ***	68-66 (OT)	Won	(H)
March 26	James Madison ***	84-76	Won	(H)
March 30	Marquette ***	64-69	Lost	(H)
* Rainbow	Wahine Classic (Hono	olulu, Hawaii)	_	

- Stan Sheriff Center
- ** SEC Tournament (Nashville, Tenn.) Sommet Center *** WNIT Tournament (Lexington, Ky.) - Memorial Coliseum ! - Played in Rupp Arena



2006-07

(A)

Coach: Mickie DeMoss						
Record: 2	20-14 (6-8 SEC)					
Nov. 10	Washington State *	80-51	Won	(H)		
Nov. 12	Indiana *	51-54	Lost	(H)		
Nov. 18	Old Dominion	69-55	Won	(A)		
Nov. 24	Delaware **	70-86	Lost	(N)		
Nov. 25	Southern Illinois **	78-59	Won	(N)		
Nov. 29	Detroit	79-44	Won	(H)		
Dec. 3	#19 Louisville	75-83	Lost	(A)		
Dec. 8	Alabama State	75-46	Won	(H)		
Dec. 17	Arkansas-Pine Bluff!	83-46	Won	(H)		
Dec. 19	Mississippi Valley State	84-37	Won	(H)		
Dec. 21	Southern	70-44	Won	(H)		
Dec. 29	Kent State ***	82-47	Won	(N)		

- Memphis *** 86-51 Dec. 30 Won (N) Jan. 2 Texas-Pan American 77-45 Won (H) South Carolina 59-55 (H) Jan. 4 Won Jan. 6 #7/8 Ohio State 51-53 Lost (A) Jan. 11 Alabama 63-62 Won (A) Jan. 14 Ole Miss 65-67 (OT) Lost (H) Jan. 18 #8 LSU 58-76 (A) Lost 68-65 Won Jan. 21 Auburn (A) Jan. 25 Mississippi State! 75-83 (2OT) Lost (H) Jan. 28 South Carolina 56-66 (A) Lost Feb. 1 #15 Vanderbilt 62-63 Lost (H) Feb. 4 Florida 84-74 Won (H) Ole Miss 69-61 (A) Feb. 8 Won Feb. 11 #3 Tennessee 62-84 Lost (A) Feb. 15 #11/12 Georgia! 72-82 (OT) (H) Lost (H) Feb. 18 Arkansas! 87-60 Won Feb. 25 Florida 79-83 (A) Lost Arkansas **** March 1 72-57 Won (N) #10/12 Georgia **** March 2 40-72 Lost (N) March 15 Oakland ***** 65-56 Won (A) March 19 Ball State ***** 85-82 Won (A) March 22 Wisconsin ***** (A) 61-67 Lost * Women's Sports Foundation Tournament (Lexington, Ky.) -Memorial Coliseum
 - ** odwalla Classic (San Francisco, Calif.) War Memorial Gymnasium
 - *** Wells Fargo New Year's Classic (San Antonio, Texas) -**USTA Convocation Center**
 - **** SEC Tournament (Duluth, Ga.) Gwinnett Center ***** WNIT(Campus Sites)
 - ! Played in Rupp Arena

2005	i-06			
Coach: M	ickie DeMoss			
Record: 2	2-9 (9-5 SEC)			
Nov. 18	IUPUI	81-52	Won	(H)
Nov. 22	Stetson	84-38	Won	(H)
Nov. 25	Indiana State *	68-58	Won	(N)
Nov. 26	Hofstra *	67-54	Won	(N)
Dec. 1	Florida International	71-56	Won	(H)
Dec. 6	North Carolina A&T	71-40	Won	(H)
Dec. 8	Georgetown	63-47	Won	(H)
Dec. 10	Detroit	74-65	Won	(A)
Dec. 18	#3 LSU	36-66	Lost	(H)
Dec. 22	Tennessee State	105-45	Won	(H)
Dec. 28	Louisville!	55-64	Lost	(H)
Dec. 31	Wake Forest	77-82	Lost	(A)
Jan. 2	Bowling Green St.	66-62 (OT)	Won	(H)
Jan. 8	South Carolina	72-60	Won	(H)
Jan. 12	#RV/24 Florida	80-65	Won	(A)
Jan. 15	Georgia Tech **	66-62	Won	(A)
Jan. 19	Auburn!	57-71	Lost	(H)
Jan. 22	Ole Miss	81-75	Won	(A)
Jan. 26	#1/3 Tennessee!	66-63	Won	(H)
Feb. 2	#14 Georgia	57-91	Lost	(A)
Feb. 5	Florida	61-68	Lost	(H)
Feb. 9	South Carolina	75-71	Won	(A)
Feb. 12	Arkansas	79-50	Won	(A)
Feb. 16	Ole Miss	65-61	Won	(H)
Feb. 19	Mississippi State	51-46	Won	(A)
Feb. 23	#23/24 Vanderbilt	55-72	Lost	(A)
Feb. 26	Alabama!	80-60	Won	(H)
March 2	#23/RV Florida ***	88-70	Won	(N)
March 3	#3 LSU ***	52-79	Lost	(N)
March 18	Chattanooga ****	69-59	Won	(N)
March 20	#16/17 Michigan Stat	e ****63-67	Lost	(N)

* Pepperdine	Tournament	(Malibu,	Calif.) - Firestone
Fieldhouse			

- ** Russell Athletic Shootout (Duluth, Ga.) Gwinnett Center *** SEC Tournament (North Little Rock, Ark.) - Alltel Arena
- **** NCAA First and Second Rounds (Rosemont, III.) -Allstate Arena
- ! Played in Rupp Arena

2004-05 Coach: Mickie DeMoss

COACH. WICKIE DEWIOSS				
Record: 1	18-16 (4-10 SEC)			
Nov. 19	Butler	82-44	Won	(H)
Nov. 21	Florida A&M	84-55	Won	(H)
Nov. 25	Oregon St. &	73-70	Won	(N)
Nov. 26	South Dakota St. &	55-57	Lost	(N)
Nov. 27	#17/18 Rutgers &	60-75	Lost	(N)
Dec. 1	Northwestern	70-63	Won	(A)
Dec. 5	Louisville	49-66	Lost	(A)
Dec. 10	Charleston So.	89-33	Won	(H)
Dec. 12	Marshall	73-55	Won	(A)
Dec. 18	UAB	90-60	Won	(H)
Dec. 21	Nicholls State!	106-51	Won	(H)
Dec. 28	Xavier	67-75	Lost	(A)
Dec. 30	Wake Forest!	66-61	Won	(H)
Jan. 2	St. Francis (Penn.)	85-73	Won	(H)
Jan. 4	Longwood	79-41	Won	(H)
Jan. 9	Alabama	63-69 (OT)	Lost	(A)
Jan. 13	#18 Georgia!	71-63	Won	(H)
Jan. 16	Ole Miss	70-63	Won	(H)
Jan. 20	Mississippi St.	59-72	Lost	(A)
Jan. 23	#7/9 Tennessee	49-67	Lost	(A)
Jan. 27	#23/21 Vanderbilt	67-73	Lost	(H)
Jan. 30	South Carolina	66-50	Won	(H)
Feb. 6	#18/19 Georgia	64-68	Lost	(A)
Feb. 10	Florida	59-70	Lost	(H)
Feb. 13	Auburn	50-65	Lost	(A)
Feb. 17	#1 LSU	58-81	Lost	(A)
Feb. 20	Mississippi State	55-71	Lost	(A)
Feb. 24	South Carolina	47-60	Lost	(A)
Feb. 27	Arkansas	73-67	Won	(H)
March 3	Auburn *	57-62	Lost	(N)
March 18	Eastern Michigan **	79-68	Won	(H)
March 20	Chattanooga **	91-54	Won	(H)
March 24	Xavier **	67-62	Won	(H)
March 28	West Virginia **	75-80 (2OT)	Lost	(H)

- & Paradise Jam (St. Thomas, Virgin Islands)
- * SEC Tournament (Greenville, S.C.) BiLo Center
- ** WNIT (Lexington, Ky.) Memorial Coliseum
- ! Played in Rupp Arena

200 3	?-04						
Coach: N	Coach: Mickie DeMoss						
Record:	Record: 11-17 (3-11 SEC)						
Nov. 21	IPFW	79-59	Won	(H)			
Nov. 23	Northwestern	67-60	Won	(H)			
Nov. 25	#13 North Carolina!	59-75	Lost	(H)			
Nov. 28	Duquesne *	90-83	Won	(N)			
Nov. 29	San Francisco *	59-67	Lost	(A)			
Dec. 3	Louisville!	84-80 (OT)	Won	(H)			
Dec. 10	Xavier	60-75	Lost	(H)			
Dec. 13	Temple	82-86 (OT)	Lost	(A)			
Dec. 20	Miami (Ohio)	64-58	Won	(A)			
Dec. 22	Western Kentucky	76-63	Won	(A)			
Dec. 30	Austin Peay	82-56	Won	(H)			
Jan. 2	Cincinnati	52-60	Lost	(A)			
Jan. 6	High Point	83-45	Won	(H)			
Jan. 8	#22 Vanderbilt	57-65	Lost	(A)			
Jan. 11	#12/9 Georgia	53-74	Lost	(H)			
Jan. 18	#14 LSU	69-70	Lost	(H)			

lan. 22	Mississippi State	67-80	Lost	(A)
lan. 25	South Carolina	75-61	Won	(A)
lan. 29	#1 Tennessee	72-81	Lost	(H)
eb. 1	Ole Miss	88-90 (2OT)	Lost	(A)
eb. 5	#19/22 Auburn	54-71	Lost	(H)
eb. 8	#24/RV Florida	56-76	Lost	(A)
eb. 15	Mississippi State	41-54	Lost	(H)
eb. 19	Arkansas	58-69	Lost	(A)
eb. 22	Alabama	62-59	Won	(H)
eb. 26	South Carolina	71-54	Won	(H)
eb. 29	#19/15 Georgia	62-73	Lost	(A)
Narch 4	#19/RV Vanderbilt **	41-60	Lost	(N)
Odwalla (Classic (San Francisco,	Calif) - War Me	emorial	Gym
+ OFO T	(A)	ν.		

** SEC Tournament (Nashville, Tenn.) -Gaylord Entertainment Center

! - Played in Rupp Arena



2002-03

Coach: Bernadette Mattox Record: 11-16 (4-10 SEC) Captain: Rita Adams

Nov. 25	Southern Illinois	79-53	Won	(H)
Nov. 29	Pacific *	77-61	Won	(N)
Nov. 30	Washington *	56-88	Lost	(A)
Dec. 4	Evansville	66-70	Lost	(A)
Dec. 7	Western Kentucky	83-88	Lost	(H)
Dec. 14	Hawaii **	59-70	Lost	(A)
Dec. 15	Long Island **	72-64	Won	(N)
Dec. 21	Miami (Ohio)	108-102 (OT)	Won	(H)
Dec. 23	Morris Brown	106-32	Won	(H)
Dec. 31	Cincinnati	69-67	Won	(H)
Jan. 2	Marshall!	75-42	Won	(H)
Jan. 5	Louisville	62-86	Lost	(A)
Jan. 12	Alabama	59-55	Won	(H)
Jan. 16	LSU	39-82	Lost	(A)
Jan. 19	Vanderbilt	50-84	Lost	(A)
Jan. 23	Ole Miss	83-66	Won	(H)
Jan. 26	Georgia	59-71	Lost	(A)
Feb. 2	South Carolina	46-49	Lost	(H)
Feb. 6	Auburn	56-63 (OT)	Lost	(A)
Feb. 9	Vanderbilt	63-85	Lost	(H)
Feb. 13	Arkansas	60-70	Lost	(H)
Feb. 16	Mississippi State	46-96	Lost	(A)
Feb. 20	Florida	49-47	Won	(H)
Feb. 23	Alabama	73-71 (2OT)	Won	(A)
Feb. 27	South Carolina	51-97	Lost	(A)
March 2	Tennessee	69-84	Lost	(H)
March 6	Auburn ***	62-68	Lost	(N)

- * Seattle Times Husky Classic (Seattle, Wash.) -Bank of America
- ** Hawaii Invitational (Honolulu, Hawaii) Stan Sheriff Center *** SEC Tournament (North Little Rock, Ark.) - Alltel Arena ! - Played in Rupp Arena

2001-02

Coach: Bernadette Mattox Record: 9-20 (1-13 SEC)

Captains:	LaTonya McDole and	Niecee Pat	terson	
Nov. 17	Temple	64-55	Won	(H)
Nov. 23	Sam Houston State *	100-55	Won	(N)
Nov. 24	Memphis *	55-63	Lost	(A)
Nov. 28	North Carolina	64-102	Lost	(A)
Dec. 1	Miami (Fla.)	60-57	Won	(H)
Dec. 5	Miami (Ohio)	64-73	Lost	(A)
Dec. 8	Western Kentucky	79-84	Lost	(A)
Dec. 16	Virginia Commonwealth	66-61	Won	(A)
Dec. 19	Louisville	72-53	Won	(H)
Dec. 22	Evansville	72-78	Lost	(H)
Dec. 28	Southern Miss **	59-44	Won	(N)
Dec. 29	Lafayette **	83-60	Won	(N)
Jan. 3	Mississippi State	54-59	Lost	(H)
Jan. 6	Alabama	63-62	Won	(A)
Jan. 10	Vanderbilt	54-71	Lost	(A)
Jan. 13	Auburn	66-70	Lost	(H)
Jan. 17	Arkansas	64-76	Lost	(A)
Jan. 20	South Carolina	49-78	Lost	(A)
Jan. 24	LSU	59-75	Lost	(H)
Jan. 27	Alabama	58-61	Lost	(H)
Feb. 3	Georgia	50-76	Lost	(H)
Feb. 7	Ole Miss	66-76	Lost	(A)
Feb. 10	South Carolina	73-74	Lost	(H)
Feb. 14	Florida	59-81	Lost	(A)
Feb. 19	Cincinnati	57-73	Lost	(A)
Feb. 21	Vanderbilt	57-73	Lost	(H)
Feb. 24	Tennessee	64-89	Lost	(A)
Feb. 28	Mississippi State ***	75-72	Won	(N)
March 1	LSU ***	62-74	Lost	(N)
* Lody Tigo	Classic (Mamphie Tonn)	Elma Doona	Eigldhauge	

* Lady Tiger Classic (Memphis, Tenn.) - Elma Roane Fieldhouse ** Blue Sky Restaurant Group Classic (Hanover, N.H.) -

Edward Leede Arena
**** SECTournament (Nashville, Tenn.) - Gaylord Entertainment Center

European Tour May 2001 • 5-0

W, 87-56	Nice University Club (Nice, France)	May 9
W, 85-69	Lyon A.L.G.M (Lyon, France)	May 10
W, 59-44	Sion Helios BBC (Montreaux, Switzerland)	May 12
W, 87-50	Fribourg BBC (Fribourg, Switzerland)	May 13
0W, 78-59	Sceaux (Paris, France)	May 15

2000-01

ZUUI	U-U1						
Coach: Be	Coach: Bernadette Mattox						
Record: 6	Record: 6-21 (2-12 SEC)						
Captain:	LaTonya McDole						
Nov. 21	Miami (Ohio)	77-71	Won	(H)			
Nov. 25	Missouri *	51-86	Lost	(N)			
Nov. 26	Houston *	77-78	Lost	(N)			
Nov. 29	IUPUI	76-75	Won	(H)			
Dec. 1	Purdue	67-87	Lost	(H)			
Dec. 6	Xavier	62-80	Lost	(A)			
Dec. 9	Louisville	57-63	Lost	(A)			
Dec. 17	Fla. International **	60-58	Won	(A)			
Dec. 19	Miami (Fla.)	59-74	Lost	(A)			
Dec. 22	Cincinnati ***	38-57	Lost	(N)			
Dec. 30	Florida Atlantic	112-71	Won	(H)			
Jan. 4	Auburn	40-73	Lost	(A)			
Jan. 7	Florida	48-85	Lost	(H)			

76-80

Jan. 11	Vanderbilt	61-91	Lost	(H)
Jan. 14	Arkansas	50-69	Lost	(A)
Jan. 18	LSU	64-87	Lost	(A)
Jan. 21	Tennessee	38-110	Lost	(A) (H)
Jan. 25				٠,,
	Alabama	71-64	Won	(H)
Jan. 27	Tennessee	39-83	Lost	(A)
Jan. 31	Va. Commonwealth	57-67	Lost	(H)
Feb. 4	Arkansas	78-84	Lost	(H)
Feb. 11	South Carolina	62-70	Lost	(A)
Feb. 15	Georgia	58-91	Lost	(A)
eb. 18	South Carolina	61-59	Won	(H)
Feb. 22	Ole Miss	54-75	Lost	(H)
Feb. 25	Mississippi State	66-74	Lost	(A)
March 1	LSU ****	57-72	Lost	(N)
* Pepperdir	ne Classic (Malibu, Calif.) -	Firestone Fieldho	use	(/
	Health Systems Women's			
	mi, Fla.) - Golden Panther			
	le, Ky. (double-header with l		2)	
	ournament (Memphis, Ter			
SEC I	ournament (wempins, rei	iii.) - Tile Fyrailiid	1	
1999	1-200 0			
	rnadette Mattox			
	5-14 (5-9 SEC)			
	Tiffany Wait and Erica J	ackson		
Nov. 19	Austin Peay		Won	/A)
		88-52		(A)
lov. 22	Miami (Ohio)	77-39	Won	(A)
lov. 24	Connecticut *	62-68	Lost	(A)
lov. 26	Clemson *	65-70	Lost	(N)
ec. 1	Western Kentucky	75-48	Won	(H)
ec. 6	New Mexico	62-52	Won	(A)
ec. 11	Liberty	69-57	Won	(A)
ec. 18	Purdue **	40-48	Lost	(N)
ec. 22	Cincinnati	68-62	Won	(A)
Dec. 28	Tennessee-Martin	93-55	Won	(H)
Dec. 31	Xavier	67-68	Lost	(H)
an. 3	Winthrop	94-39	Won	(H)
an. 6	Auburn	71-69	Won	(H)
an. 10	Florida	72-58	Won	(A)
lan. 13	Vanderbilt	55-60 (OT)	Lost	(A)
Jan. 16	Arkansas	68-60	Won	(H)
Jan. 10	LSU	59-66	Lost	
				(H)
Jan. 23	Tennessee	65-71	Lost	(H)
lan. 27	Alabama	67-68	Lost	(A)
lan. 30	Tennessee	48-77	Lost	(A)
Feb. 6	Arkansas	70-83	Lost	(A)
Feb. 13	South Carolina	73-71	Won	(H)
Feb. 17	Georgia	69-73	Lost	(H)
eb. 20	South Carolina	51-64	Lost	(A)
eb. 22	Louisville	75-65	Won	(H)
eb. 24	Ole Miss	59-57	Won	(A)
eb. 27	Mississippi State	46-63	Lost	(H)
March 2	Alabama ***	67-63	Won	(N)
March 3	Georgia ***	45-63	Lost	(N)
	vs. Cancer Challenge (Ha			
Cent	,	itiora, comin.	artiora on	110
	aker Blockbuster (Indianap	olic Ind \ Conso	oo Eioldh	OLICO
DUIIGIIII0	urnoment (Chettengege, T	one \ IIIC Aron	co riciuii	ouse
SEC 10	urnament (Chattanooga, T	enn.) - OTC Aren	d	
1998	r_aa			
	ernadette Mattox			
	11-11 (7-7 SEC)			
	Tiffany Wait and Jaye Ba		\A/	// 1\
Nov. 15	Austin Peay	88-71	Won	(H)

D00. 12	Liberty	10 00	Loot	(1
Dec. 19	Eastern Illinois **	90-71	Won	(N
Dec. 20	Wichita State **	58-51	Won	(A
Dec. 28	Cincinnati	70-59	Won	(H
Jan. 3	Florida	63-77	Lost	(H
Jan. 7	Vanderbilt	70-69	Won	(H
Jan. 10	Ole Miss	57-60	Lost	(A
Jan. 14	LSU	59-67	Lost	(A
Jan. 17	Tennessee	60-98	Lost	(A
Jan. 20	Louisville	69-56	Won	(A
Jan. 24	Alabama	76-72	Won	(H
Jan. 28	Florida	80-70	Won	(A
Jan. 31	Arkansas	69-74 (OT)	Lost	(A
Feb. 4	Auburn	67-68	Lost	(H
Feb. 7	Georgia	80-76	Won	(H
Feb. 11	South Carolina	78-76	Won	(A
Feb. 14	Mississippi State	78-83	Lost	(A
Feb. 16	Eastern Kentucky	87-47	Won	(A
Feb. 21	South Carolina	93-65	Won	(H
Feb. 25	Ole Miss ***	75-59	Won	(N
Feb. 26	LSU ***	81-71	Won	(N
Feb. 27	Georgia ***	62-68	Lost	(N
March 13	Nebraska ****	98-92	Won	(N
March 15	UCLA ****	63-87	Lost	(N
* Rainbow W	/ahine Classic (Honolulu,	Hawaii)		
** Wichita St	ate Shocker Shootout (W	ichita, Kan.)		
*** SEC Tou	rnament (Chattanooga, To	enn.)		
**** NCAA T	ournament (Los Angeles,	Calif.)		

1997-98

Dec. 12

Liberty

Coach: Bernadette Mattox Record: 13-15 (5-9 SEC)
Captains: Jave Barnes, Tiffany Wait and Natalie Martinez

Captains: Jaye Barnes, Tiffany Wait and Natalie Martinez					
Nov. 18	Indiana	71-84	Lost	(A)	
Nov. 21	Southwest Missouri	54-74	Lost	(A)	
Nov. 25	Michigan State	57-71	Lost	(A)	
Nov. 28	Illinois Chicago *	60-46	Won	(N)	
Nov. 29	Nebraska *	59-68	Lost	(A)	
Dec. 3	Ohio State	68-51	Won	(H)	
Dec. 6	Dayton	73-69	Won	(H)	
Dec. 8	Western Kentucky	66-64 (OT)	Won	(A)	
Dec. 14	Auburn	68-67	Won	(H)	
Dec. 20	Miami (Ohio)	71-64	Won	(A)	
Dec. 28	UMass **	57-51	Won	(N)	
Dec. 29	Northeastern **	76-39	Won	(N)	
Jan. 4	Florida	58-100	Lost	(A)	
Jan. 7	Vanderbilt	54-64	Lost	(A)	
Jan. 10	Ole Miss	49-76	Lost	(H)	
Jan. 14	LSU (Cincinnati)	74-71 (OT)	Won	(H)	
Jan. 18	Tennessee	65-93	Lost	(H)	
Jan. 21	Louisville \$	62-80	Lost	(H)	
Jan. 24	Alabama	56-62	Lost	(A)	
Jan. 28	Florida	63-70	Lost	(H)	
Jan. 31	Arkansas	79-63	Lost	(H)	
Feb. 4	Auburn	53-48	Won	(A)	
Feb. 8	South Carolina	87-73	Won	(H)	
Feb. 11	Georgia	46-87	Lost	(A)	
Feb. 15	Mississippi State	71-62	Won	(H)	
Feb. 17	Eastern Kentucky	76-60	Won	(H)	
Feb. 21	South Carolina	65-67	Lost	(A)	
Feb. 26	Mississippi State ***	48-67	Lost	(N)	

^{*} Nebraska CableVision Classic (Lincoln, Neb.)

1996-97

(H)

Lost

Coach: Ber	nadette Mattox			
Record: 8-1	19 (2-10 SEC)			
Nov. 22	Michigan *	54-68	Lost	(N)
Nov. 23	Western Michigan *	61-44	Won	(A)
Nov. 27	Michigan State	50-76	Lost	(H)
Nov. 30	Dayton	53-55	Lost	(A)
Dec. 4	Ohio State	66-84	Lost	(A)
Dec. 7	Toledo	54-80	Lost	(A)
Dec. 13	Miami (Ohio)	71-63	Won	(H)
Dec. 15	Indiana	62-74	Lost	(H)
Dec. 22	Southwest Missouri	64-58	Won	(H)
Dec. 29	Alaska-Anchorage **	76-41	Won	(N)
Dec. 30	Villanova **	63-54	Won	(A)
Jan. 2	Ole Miss	52-83	Lost	(A)
Jan. 5	LSU	63-73	Lost	(A)
Jan. 8	Vanderbilt	54-65	Lost	(H)
Jan. 12	Tennessee	61-84	Lost	(A)
Jan. 14	Western Kentucky	79-73	Won	(H)
Jan. 22	Alabama #	62-78	Lost	(N)
Jan. 25	Arkansas	55-88	Lost	(A)
Jan. 29	South Carolina	59-68	Lost	(A)
Feb. 2	Auburn	59-60	Lost	(H)
Feb. 5	Eastern Kentucky	62-67	Lost	(A)
Feb. 8	Georgia	62-80	Lost	(H)
Feb. 13	Florida	53-77	Lost	(H)
Feb. 16	Mississippi State	74-57	Won	(A)
Feb. 18	Louisville	52-64	Lost	(A)
Feb. 22	South Carolina	76-52	Won	(H)
Feb. 28	Arkansas ***	60-71	Lost	(N)

^{*} Western Michigan Tournament (Kalamazzo, Mich)

1995-96

Coach: B	ernadette Mattox			
Record: 8	-19 (2-9 SEC)			
Captains:	Christina Jansen and Ju	lie Swarens-Be	eickman	
Nov. 24	UNC-Asheville *	98-76	Won	(H)
Nov. 25	Toledo *	88-76	Won	(H)
Nov. 29	Ohio State	67-77	Lost	(H)
Dec. 1	Loyola (Md.) **	67-54	Won	(N)
Dec. 2	Northwestern **	42-78	Lost	(A)
Dec. 5	Western Kentucky	61-81	Lost	(A)
Dec. 8	Indiana #	64-71	Lost	(N)
Dec. 16	Florida ##	46-69	Lost	(N)
Dec. 21	Syracuse ###	83-63	Won	(N)
Dec. 23	Miami (Ohio)	62-71	Lost	(A)
Dec. 29	Duke ***	54-73	Lost	(N)
Dec. 30	N.C. State ***	62-66	Lost	(N)
Jan. 3	Ole Miss	60-68	Lost	(H)
Jan. 7	LSU	52-62	Lost	(H)
Jan. 11	Vanderbilt	53-58	Lost	(A)
Jan. 14	Tennessee	45-60	Lost	(H)
Jan. 20	Alabama	51-66	Lost	(A)
Jan. 24	South Carolina	53-66	Lost	(H)
Jan. 28	Arkansas	69-65	Won	(H)
Feb. 7	Marshall	66-72	Lost	(A)
Feb. 10	Auburn	46-88	Lost	(A)
Feb. 13	Georgia	55-75	Lost	(A)
Feb. 17	Mississippi State	78-60	Won	(H)
Feb. 19	Louisville	74-66	Won	(H)
Feb. 24	South Carolina	65-76	Lost	(A)
Feb. 27	Eastern Kentucky	68-62	Won	(H)
March 1	Auburn ****	43-58	Lost	(N)
* LIV Invite	tional Tournament /Levinat	ton Ku)		

^{*} UK Invitational Tournament (Lexington, Ky.)

Nov. 19

Nov. 22

Nov. 27

Nov. 28

Nov. 29

Dec. 6

Dec. 9

Ohio State

Louisville *

Hawaii *

UCLA*

Auburn

Miami (Ohio)

Tennessee-Martin

92-84 (OT)

90-60

73-62

66-57

54-64

68-62

76-56

Won

Won

Won

Won

Lost

Won

Won

(A)

(N)

(A)

(N)

(H)

^{**} Citizen's Bank Dartmouth Classic (Hanover, N.H.)

^{***} SEC Tournament (Columbus, Ga.)

^{\$ -} Played in Louisville - Freedom Hall (Double-header w/UK men's team)


^{**} Villanova Wildcat Classic (Villanova, Penn.)

^{***} SEC Tournament (Chattanooga, Tenn.)

[#] Played in Cincinnati, Ohio - Riverfront Coliseum

^{**} Northwestern Inv. Tournament (Evanston, III.)

^{***} Big Four Classic (Greensboro, N.C.) **** SEC Tournament (Chattanooga, Tenn.)



1994-95

Coach: Sharon Fanning Record: 14-14 (4-7 SEC)

100014111111111111111111111111111111111							
	Captains: Stacey Reed, Karri Koach and Stephanie Baker						
Nov. 25	UMass *	73-55	Won	(H)			
Nov. 26	St. John's *	67-54	Won	(H)			
Dec. 1	Detroit	71-48	Won	(H)			
Dec. 4	Ohio State	59-75	Lost	(A)			
Dec. 7	Indiana	60-65	Lost	(A)			
Dec. 11	Western Kentucky	48-64	Lost	(H)			
Dec. 17	Ole Miss	58-66	Lost	(A)			
Dec. 19	Memphis	71-81	Lost	(A)			
Dec. 28	UCLA	65-74	Lost	(A)			
Dec. 31	Cal StNorthridge	74-52	Won	(A)			
Jan. 4	Florida!	63-55	Won	(H)			
Jan. 7	South Carolina	85-67	Won	(H)			
Jan. 11	Louisville	76-77 (OT)	Lost	(A)			
Jan. 15	Mississippi State	65-53	Won	(A)			
Jan. 17	Cincinnati	52-49	Won	(A)			
Jan. 22	Georgia	57-68	Lost	(H)			
Jan. 26	Vanderbilt	53-82	Lost	(H)			
Jan. 29	Auburn	62-73	Lost	(H)			
Feb. 1	UNC-Asheville	70-55	Won	(A)			
Feb. 4	Arkansas	56-62	Lost	(A)			
Feb. 8	Marshall	91-58	Won	(H)			
Feb. 11	Alabama	62-68	Lost	(H)			
Feb. 15	Morehead State	78-49	Won	(H)			
Feb. 19	Tennessee	41-67	Lost	(A)			
Feb. 22	Eastern Kentucky	80-67	Won	(H)			
Feb. 25	LSU	63-49	Won	(A)			
March 3	Auburn **	75-51	Won	(N)			
March 4	Tennessee **	62-74	Lost	(N)			
* 1 adv 1/at 1	Invitational (Lavinaton I/v.)						

^{*} Lady Kat Invitational (Lexington, Ky.)

1993-94

Coach: Sharon Fanning Record: 17-11 (5-6 SEC)

Captains: Tedra Eberhart, Jennifer Gray, Kayla Campbell and Christe Jordan

Nov. 26	Marist *	96-65	Won	(H)
Nov. 27	Georgetown *	87-82	Won	(H)
Dec. 1	Detroit	82-76	Won	(A)
Dec. 4	Memphis State	91-63	Won	(H)
Dec. 7	Indiana	74-86	Lost	(H)
Dec. 10	Western Kentucky	77-82 (OT)	Lost	(A)
Dec. 18	Ole Miss	47-51	Lost	(H)
Dec. 21	Ohio State	81-94	Lost	(H)
Dec. 29	Central Florida **	87-45	Won	(A)
Dec. 30	Florida State **	58-55	Won	(N)
Dec. 31	North Carolina **	75-80 (OT)	Lost	(N)
Jan. 4	Florida	64-81	Lost	(A)
Jan. 8	South Carolina	82-63	Won	(A)
Jan. 12	Vanderbilt	56-83	Lost	(A)
Jan. 16	Mississippi State	81-79	Won	(H)
Jan. 19	Louisville	95-62	Won	(H)
Jan. 23	Georgia	71-70	Won	(A)
Jan. 29	Auburn	61-75	Lost	(A)
Feb. 1	Eastern Kentucky	99-75	Won	(H)
Feb. 5	Arkansas	81-60	Won	(H)
Feb. 8	Cincinnati	86-56	Won	(H)
Feb.13	Alabama	82-96	Lost	(A)
Feb. 16	Marshall	66-43	Won	(A)
Feb. 18	Tennessee	89-95 (OT)	Lost	(H)
Feb. 23	Murray State	74-67	Won	(A)
Feb. 26	LSU	89-71	Won	(H)
March 4	South Carolina ***	83-80	Won	(N)
March 5	Vanderbilt ***	67-72	Lost	(N)
* Ladv Kat	Invitational (Lexington Ky.)			

Lady Kat Invitational (Lexington, Ky.)

1992-93

Coach: Sharon Fanning Record: 18-10 (5-6 SEC)

Captains: C	athy Proctor, Mia Daniel and	i Jocelyn I	/IIIIS	
Dec. 1	Marshall	79-44	Won	(H)
Dec. 4	Murray State *	89-55	Won	(H)
Dec. 5	Connecticut *	75-54	Won	(H)
Dec. 9	South Carolina	76-55	Won	(H)
Dec. 11	UNC-Charlotte **	54-57	Lost	(N)
Dec. 12	West Virginia **	73-63	Won	(N)
Dec. 19	Oklahoma State ***	57-61	Lost	(N)
Dec. 20	Chicago State ***	95-33	Won	(N)
Dec. 28	Bradley	78-49	Won	(A)
Dec. 31	Kansas	71-61	Won	(H)
Jan. 4	Mississippi State	73-53	Won	(A)
Jan. 6	Louisville	58-53	Won	(A)
Jan. 10	Georgia	69-60	Won	(H)
Jan. 13	Morehead State	66-38	Won	(H)
Jan. 16	Auburn	49-52	Lost	(H)
Jan. 19	Western Kentucky	62-60	Won	(H)
Jan. 23	Arkansas	43-45	Lost	(A)
Jan. 26	Butler	83-76	Won	(A)
Jan. 31	Alabama	77-73	Won	(H)
Feb. 6	Tennessee	61-85	Lost	(A)
Feb. 10	Cincinnati	69-72	Lost	(A)
Feb. 13	LSU	72-65	Won	(A)
Feb. 18	Eastern Kentucky	74-56	Won	(H)
Feb. 20	Ole Miss	65-77	Lost	(A)
Feb. 23	Vanderbilt	52-65	Lost	(H)
Feb. 28	Florida	69-72	Lost	(H)
March 5	Mississippi State ****	84-73	Won	(N)
March 6	Vanderbilt ****	61-68	Lost	(N)
* Lady Kat In	vitational (Lexington, Ky.)			

** Iowa Amana Hawkeye Classic (Iowa City, Iowa)

Finland & Estonia Tour May 1992 • 5-0

W, 76-56 Tapiolan Urheiluhall (Finland	
W, 73-49 Finnish Junior National Tear	n
W, 71-66 Estonia	
W, 82-80 Meelis Estonian	
W, 77-53 Espoo (Finland)	

1991-92

Coach: Sharon Fanning Record: 16-14 (5-6 SEC)

Captains: Kristi Cushenberry, Rebekah Reasor and

Stacy McIntyre						
Nov. 23	lowa	68-74	Lost	(H)		
Nov. 26	Miami (Ohio)	90-60	Won	(H)		
Nov. 29	Wichita State *	79-58	Won	(H)		
Nov. 30	Houston *	70-76	Lost	(H)		
Dec. 3	South Carolina	75-63	Won	(A)		
Dec. 6	St. John's **	83-77	Won	(N)		
Dec. 7	Kansas **	51-62	Lost	(A)		
Dec. 11	Western Kentucky	67-66	Won	(A)		
Dec. 14	George Washington	62-71	Lost	(A)		
Dec. 28	Holy Cross ***	87-69	Won	(N)		
Dec. 29	St. John's ***	64-73	Lost	(N)		
Dec. 31	Connecticut	53-81	Lost	(A)		
Jan. 4	Mississippi State	75-52	Won	(H)		
Jan. 7	Ohio State	94-101	Lost	(A)		
Jan. 11	Georgia	65-83	Lost	(A)		
Jan. 14	Cincinnati	82-72	Won	(H)		
Jan. 19	Auburn	51-47	Won	(A)		
Jan. 24	Arkansas	75-74 (OT)	Won	(H)		
Jan. 28	Butler	97-75	Won	(H)		
Feb. 1	Alabama	72-78	Lost	(A)		
Feb. 5	Morehead State	79-58	Won	(H)		
Feb. 8	Tennessee	52-77	Lost	(H)		
Feb. 12	Vanderbilt	67-93	Lost	(A)		
Feb. 16	LSU	71-55	Won	(H)		
Feb. 19	Louisville	81-71	Won	(H)		
Feb. 23	Ole Miss	69-82	Lost	(H)		
Feb. 29	Florida	73-77	Lost	(A)		
March 6	Arkansas ****	79-63	Won	(N)		
March 7	Alabama ****	95-87	Won	(N)		
March 8	Tennessee ****	80-94	Lost	(N)		

* Lady Kat Invitational Tournament (Lexington, Ky.)

1990-91

Coach: Sharon Fanning Record: 20-9 (4-5 SEC)

Captains: Tracye Davis, Kristi Cushenberry and

Stacy McI	Stacy McIntyre						
Nov. 23	Kent State *	114-83	Won	(H)			
Nov. 24	Duquesne *	101-56	Won	(H)			
Nov. 26	Northern Kentucky	97-79	Won	(H)			
Nov. 28	Ohio State	107-73	Won	(H)			
Dec. 2	Indiana	64-80	Lost	(A)			
Dec. 5	Miami (Ohio)	72-68	Won	(H)			
Dec. 7	Bradley	103-75	Won	(H)			
Dec. 15	Dayton!	95-68	Won	(H)			
Dec. 17	Eastern Illinois	82-48	Won	(H)			
Dec. 19	Marquette	86-60	Won	(A)			
Dec. 29	Northeast Louisiana **	73-66	Won	(N)			
Dec. 30	Indiana **	78-71	Won	(N)			

M

OUTLOOK

^{**} SEC Tournament (Chattanooga, Tenn.)

^{! -} Played in Rupp Arena

^{**} Central Florida Holiday Classic (Orlando, Fla.)

^{***} SEC Tournament (Chattanooga, Tenn.)

^{***} Wichita State Pizza Hut Classic (Wichita, Kan.) **** SEC Tournament (Chattanooga, Tenn.)

^{**} Kansas Dial Classic (Lawrence, Kan.)

^{***} St. John's Cahill Invitational (Jamaica, N.Y.) **** SEC Tournament (Albany, Ga.)

Jan. 2	Pepperdine	73-64	Won	(A)
Jan. 6	LSÜ	74-78	Lost	(A)
Jan. 12	Tennessee	70-80	Lost	(A)
Jan. 17	Louisville	63-70	Lost	(A)
Jan. 20	Vanderbilt	80-63	Won	(H)
Jan. 27	Alabama	65-72	Lost	(H)
Jan. 30	Auburn	69-72	Lost	(H)
Feb. 1	Alabama-Birmingham	84-55	Won	(H)
Feb. 3	Georgia	71-87	Lost	(H)
Feb. 6	Morehead State	83-67	Won	(A)
Feb. 9	Mississippi State	75-64	Won	(A)
Feb. 13	Cincinnati	82-50	Won	(A)
Feb. 16	Ole Miss	87-81	Won	(A)
Feb. 21	Eastern Kentucky	79-71	Won	(A)
Feb. 23	Florida	67-65	Won	(H)
March 2	LSU ***	79-96	Lost	(N)
March 13	James Madison ****	62-70	Lost	(N)
* Lady Kat Ir	vitational Tournament (I	_exington, Ky.)		
** Nevada-R	eno New Year's Classic	(Reno, Nevada)		
*** SEC Tou	rnament (Albany, Ga.)			
**** NCAA T	ournament First Round	(East Region - Ha	rrisonburg	j, Va.)
! - Played in	Rupp Arena			
1090.	00			

1989-90	
---------	--

1989	1-90			
Coach: Sh	naron Fanning			
Record: 2	3-8 (3-6 SEC)			
Captain: \	/anessa Foster-Sutton			
Co-Captai	ns: Malinka Salhi, Lisa	Ellis and Kris Mill	er	
Nov. 24	Kentucky State *	121-44	Won	
Nov. 25	Missouri *	102-84	Won	
Nov. 28	Ohio State	86-89 (3OT)	Lost	
Nov. 30	Miami (Ohio)	61-56	Won	
Dog 2	Marguetta	06 60	Mon	

oo ouptuii	io. maiiina vaiii, Lisa Li	iio uiiu itiio miii		
Nov. 24	Kentucky State *	121-44	Won	(H)
Nov. 25	Missouri *	102-84	Won	(H)
Nov. 28	Ohio State	86-89 (3OT)	Lost	(A)
Nov. 30	Miami (Ohio)	61-56	Won	(A)
Dec. 2	Marquette	96-68	Won	(H)
Dec. 4	Indiana!	76-48	Won	(H)
Dec. 8	Michigan State **	89-72	Won	(A)
Dec. 9	Miami (Fla.) **	80-71	Won	(N)
Dec. 17	Central Florida	102-58	Won	(A)
Dec. 20	Stetson	93-58	Won	(A)
Dec. 30	Dayton	88-58	Won	(A)
Jan. 3	Cincinnati	79-45	Won	(H)
Jan. 7	Vanderbilt	70-79	Lost	(A)
Jan. 11	LSU	79-80 (OT)	Lost	(H)
Jan. 15	Mississippi State	86-61	Won	(H)
Jan. 17	Southern Utah	98-39	Won	(H)
Jan. 22	Tennessee	60-76	Lost	(H)
Jan. 27	Ole Miss!	64-71	Lost	(H)
Jan. 31	Eastern Kentucky	80-59	Won	(H)
Feb. 3	Georgia	75-78	Lost	(A)
Feb. 5	Alabama-Birmingham	81-71	Won	(A)
Feb. 10	Florida	84-70	Won	(A)
Feb. 15	Louisville	83-68	Won	(H)
Feb. 17	Alabama	74-58	Won	(A)
Feb. 20	Morehead State	106-71	Won	(H)
Feb. 24	Auburn	60-68	Lost	(A)
Feb. 27	Middle Tennessee	72-56	Won	(H)
March 2	Florida***	54-70	Lost	(N)
March 22	Maine****	76-66	Won	(N)
March 23	Miami (Fla.) ****	80-68	Won	(N)
March 24	Toledo ****	85-76	Won	(N)
41 1 1/ (1	9 0 17 17	' (1/)		

* Lady Kat Invitational Tournament (Lexington, Ky.) ** Michigan State Holiday Classic (East Lansing, Mich.)

*** SEC Tournament (Albany, Ga.)

**** NWIT (Amarillo, Texas)
! - Played in Rupp Arena

1988.89

1988	i-89			
Coach: Sh	naron Fanning			
	2-16 (3-6 SEC)			
Captains:	Jodie Whitaker and Pam	Shrum		
Nov. 25	American University *	84-46	Won	(H)
Nov. 26	Radford *	89-83	Won	(H)
Nov. 29	Ohio State	80-82	Lost	(H)
Dec. 3	Ohio	77-80	Lost	(A)
Dec. 6	Dayton	72-59	Won	(H)
Dec. 10	Indiana	71-83	Lost	(A)
Dec. 18	Illinois	71-84	Lost	(A)
Dec. 20	Cincinnati	58-61	Lost	(A)
Dec. 30	Austin Peay	95-57	Won	(H)
Jan. 3	Morehead State	70-74	Lost	(A)
Jan. 6	Vanderbilt	74-68	Won	(H)
Jan. 8	Middle Tennessee	68-66	Won	(A)
Jan. 11	Eastern Kentucky	83-77 (OT)	Won	(A)
Jan. 13	Marshall	72-61	Won	(H)
Jan. 16	Kentucky State	92-53	Won	(H)
Jan. 18	Louisville	77-73	Won	(A)
Jan. 21	Tennessee	57-101	Lost	(A)
Jan. 24	Western Kentucky	75-79	Lost	(H)
Jan. 28	Ole Miss	52-70	Lost	(A)
Jan. 31	Mississippi State	54-64	Lost	(A)
Feb. 4	Georgia	70-92	Lost	(H)
Feb. 7	Tennessee Tech	68-88	Lost	(A)
Feb. 11	Florida	97-90	Won	(H)
Feb. 14	LSU	72-86	Lost	(A)
Feb. 17	Alabama	89-75	Won	(H)
Feb. 19	Virginia Tech	66-75	Lost	(A)
Feb. 25	Auburn	70-89	Lost	(H)
March 3	Florida **	64-67	Lost	(N)
* Lady Kat	Invitational Tournament (Le	exington, Ky.)		

** SEC Tournament (Albany, Ga.)

1987-88

Coach: Sharon Fanning

Record: 14-15 (0-9 SEC)					
Nov. 27	Louisville *	98-77	Won	(H)	
Nov. 28	East Carolina *	93-75	Won	(H)	
Dec. 1	Eastern Kentucky	96-79	Won	(H)	
Dec. 7	Tennessee Tech	78-69	Won	(H)	
Dec. 9	Indiana	75-68	Won	(H)	
Dec. 11	Western Kentucky	56-80	Lost	(A)	
Dec. 20	Morehead State	101-83	Won	(H)	
Dec. 28	Ohio	98-85	Won	(H)	
Dec. 30	Cincinnati	67-60	Won	(H)	
Jan. 4	Louisiana Tech	63-95	Lost	(A)	
Jan. 7	Mississippi State	61-68	Lost	(H)	
Jan. 10	Marshall	57-58	Lost	(A)	
Jan. 13	Alabama	54-74	Lost	(A)	
Jan. 16	Illinois State	78-84	Lost	(A)	
Jan. 18	Belmont College	79-75	Won	(H)	
Jan. 23	Florida	64-68	Lost	(A)	
Jan. 28	Vanderbilt	68-83	Lost	(A)	
Jan. 30	Tennessee State	88-70	Won	(A)	
Feb. 2	Ole Miss	67-75	Lost	(H)	
Feb. 5	Alabama-Birmingham	76-69	Won	(H)	
Feb. 7	Georgia	70-86	Lost	(A)	
Feb. 10	Dayton	58-68	Lost	(A)	
Feb. 14	Auburn	57-93	Lost	(A)	
Feb. 18	Tennessee	75-99	Lost	(H)	
Feb. 23	LSU	74-88	Lost	(H)	
Feb. 25	Middle Tennessee	76-68	Won	(H)	
Feb. 29	Virginia Tech	80-79	Won	(H)	

Tennessee** * Lady Kat Invitational (Lexington, Ky.) ** SEC Tournament (Albany, Ga.)

Vanderbilt**

March 4

March 5



1986-87 Coach: Terry Hall Record: 17-11 (3-6 SEC)

Captains: Sandy Harding, Debbie Miller and Melanie Warren

Nov. 28	Bowling Green State *	74-62	Won	(H)
Nov. 29	Illinois State *	78-70	Won	(H)
Dec. 3	Indiana	63-61	Won	(A)
Dec. 6	Miami (Fla.)	71-55	Won	(A)
Dec. 9	Eastern Kentucky	88-56	Won	(A)
Dec. 12	Ohio State	71-76	Lost	(H)
Dec. 14	Illinois	76-78	Lost	(H)
Dec. 20	Middle Tennessee State	79-68	Won	(A)
Dec. 29	Howard **	65-62	Won	(N)
Dec. 30	Duke **	63-68	Lost	(N)
Jan. 3	Louisiana Tech	63-64	Lost	(H)
Jan. 7	Morehead State	73-57	Won	(A)
Jan. 11	Tennessee	64-76	Lost	(A)
Jan. 15	Tennessee State	91-65	Won	(H)
Jan. 17	LSU	73-83	Lost	(A)
Jan. 21	Vanderbilt	74-71	Won	(H)
Jan. 23	Old Dominion	85-70	Won	(H)
Jan. 28	Ole Miss	64-72	Lost	(A)
Jan. 30	Mississippi State	61-81	Lost	(A)
Feb. 3	Auburn	53-72	Lost	(H)
Feb. 7	Alabama	89-80	Won	(H)
Feb. 14	Florida	83-76	Won	(H)
Feb. 18	Cincinnati	86-56	Won	(A)
Feb. 21	Louisville	70-48	Won	(A)
Feb. 24	Dayton	73-57	Won	(H)
Feb. 27	Georgia	64-73	Lost	(H)
March 4	Florida ***	75-53	Won	(N)
March 5	Georgia ***	64-67	Lost	(N)
4 L - J - IZ - L	Inchiational (Lautantea IV.)			

* Lady Kat Invitational (Lexington, Ky.)

*** SEC Tournament (Albany, Ga.)

1985-86

Coach: Terry Hall Record: 18-11 (4-5 SEC)

Captains: Leslie Nichols, Karen Mosley and Shelly Miller						
Nov. 22	Marshall	102-73	Won	(A)		
Nov. 29	Cleveland State *	101-63	Won	(H)		
Nov. 30	Middle Tennessee *	85-77	Won	(H)		
Dec. 2	Morehead State	73-58	Won	(H)		
Dec. 4	Southern Illinois	66-62	Won	(H)		
Dec. 7	Illinois	74-78	Lost	(A)		
Dec. 13	Indiana	60-68	Lost	(H)		
Dec. 22	Western Michigan	84-60	Won	(H)		
Dec. 30	Ohio State	70-66	Won	(A)		

75-67

66-100

Won

Lost

(N)

(N)

^{**} St. John's Christmas Tournament (Jamaica, N.Y.)

Jan. 2	Tennessee Tech	65-69 (OT)	Lost	(A)	
Jan. 5	Eastern Kentucky	97-55	Won	(H)	
Jan. 8	Ole Miss!	69-72	Lost	(H)	
Jan. 10	Old Dominion	69-74	Lost	(A)	
Jan. 14	Dayton	84-64	Won	(A)	
Jan. 18	Florida	66-68	Lost	(A)	
Jan. 21	Cincinnati	80-67	Won	(H)	
Jan. 24	Tennessee	96-82	Won	(H)	
Jan. 28	LSU	63-76	Lost	(H)	
Jan. 31	Charleston	111-64	Won	(H)	
Feb. 2	Auburn	91-90 (2OT)	Won	(A)	
Feb. 5	Vanderbilt	79-70	Won	(A)	
Feb. 8	Miami (Fla.)	108-53	Won	(H)	
Feb. 12	Alabama	75-76	Lost	(A)	
Feb. 14	Louisville	87-77	Won	(H)	
Feb. 16	Mississippi State	66-54	Won	(H)	
Feb. 23	Georgia	67-113	Lost	(A)	
Feb. 26	Detroit	99-71	Won	(H)	
March 1	LSU **	66-77	Lost	(N)	
March 12	Drake ***	70-73	Lost	(A)	
*Lady Kat Dial Classic (Lexington, Ky.)					

Japan Summer 1983 • 5-1

Japan National (Tokyo)
Japan National (Kyoto)
Japan National (Nagoya)
Japan National (Kobe)
Japan National (Shizouka)
Japan National (Yokohama

1984-85

Coach: Terry Hall Record: 16-12 (3-5 SEC)

Record. 10-12 (3-3 SEC)						
	Captains: Leslie Nichols and Diane Stephens					
Nov. 20	Cincinnati	67-56	Won	(H)		
Nov. 24	Morehead State *	77-66	Won	(H)		
Nov. 25	West Virginia *	70-63	Won	(H)		
Nov. 27	Ohio State!	74-61	Won	(H)		
Nov. 29	Miami (Ohio)	76-60	Won	(A)		
Dec. 1	South Carolina	75-63	Won	(H)		
Dec. 7	Indiana	64-65	Lost	(A)		
Dec. 11	National College	83-46	Won	(A)		
Dec. 21	Illinois	77-60	Won	(H)		
Dec. 28	N.C. State **	78-69	Won	(A)		
Dec. 29	#1 Old Dominion **	59-66	Lost	(N)		
Jan. 5	Vanderbilt	58-57	Won	(A)		
Jan. 9	Dayton	69-61	Won	(H)		
Jan. 13	#1 Old Dominion	63-64	Lost	(H)		
Jan. 15	Detroit-Mercy	76-59	Won	(H)		
Jan. 19	Louisville	63-67	Lost	(A)		
Jan. 23	Tennessee	76-72 (OT)	Won	(A)		
Jan. 26	Florida	64-69	Lost	(A)		
Jan. 29	Georgia	61-57	Won	(H)		
Feb. 1	New Orleans	81-86	Lost	(A)		
Feb. 3	Ole Miss	56-82	Lost	(A)		
Feb. 6	Tennessee Tech	87-75	Won	(H)		
Feb. 8	Marshall	95-80	Won	(H)		
Feb. 13	Tennessee	66-77	Lost	(H)		
Feb. 15	Florida	54-57	Lost	(H)		
Feb. 17	Georgia	65-87	Lost	(A)		
Feb. 20	Vanderbilt	73-78	Lost	(H)		
Feb. 23	Mississippi State ***	55-58	Lost	(H)		
* Lady Kat Dial Classic (Lexington, Ky.)						

1983-84

Coach: Terry Hall Record: 15-13 (2-6 SEC)

Captains: Lisa Collins and Lynnette Lewis

Captailis. Lisa Collilis and Lynnette Lewis				
Nov. 22	Cincinnati	77-84	Lost	(A)
Nov. 26	Eastern Kentucky *	77-67	Won	(H)
Nov. 27	Valdosta State *	89-69	Won	(H)
Dec. 2	Ohio State	73-68	Won	(A)
Dec. 6	Indiana	58-54	Won	(H)
Dec. 10	South Carolina	77-69	Won	(A)
Dec. 20	Alabama	49-78	Lost	(H)
Dec. 22	Florida	64-68	Lost	(H)
Dec. 28	Detroit-Mercy	107-102 (2OT)	Won	(A)
Jan. 4	Nebraska	86-90	Lost	(H)
Jan. 7	Georgia	68-69	Lost	(H)
Jan. 9	Middle Tennessee	68-74	Lost	(H)
Jan. 17	Rutgers	74-45	Won	(H)
Jan. 20	Dayton	77-59	Won	(H)
Jan. 22	Vanderbilt	74-77	Lost	(A)
Jan. 25	Tennessee	63-75	Lost	(H)
Jan. 28	Old Dominion	72-81	Lost	(A)
Jan. 30	New Orleans	85-68	Won	(H)
Feb. 1	Ole Miss	69-59	Won	(H)
Feb. 3	Florida	76-61	Won	(A)
Feb. 5	Georgia	61-87	Lost	(A)
Feb. 12	Tennessee	65-67	Lost	(A)
Feb. 15	DePaul	77-63	Won	(H)
Feb. 18	Auburn	63-83	Lost	(A)
Feb. 20	Vanderbilt	89-70	Won	(H)
Feb. 22	National College	109-46	Won	(H)
Feb. 25	Louisville	94-83	Won	(H)
March 3	LSU **	81-91	Lost	(N)

LSU * * Lady Kat Dial Classic (Lexington, Ky.)

Japan July 1981 • 2-5

L, 59-72	Japan (Kyoto)
L, 60-78	Japan (Osaka)
W, 75-73	Japan (Hamamatsu)
L, 59-67	Japan (Nagoya)
L, 65-67	Japan (Shizuoka)
W, 65-64	Japan (Funabashi)
I 56-59	Japan (Tokyo)

1982-83

Coach:	Terry	Hall	
Record:	23-5	(6-2	SEC)

	- (/			
Captains: Valerie Still, Patty Jo Hedges and Lea Wise				
Nov. 27	Cincinnati	84-76	Won	(H
Dec. 2	Ohio State	73-60	Won	(H
Dec. 5	Miami (Ohio)	90-61	Won	(H
Dec. 8	Indiana	85-72	Won	(A
Dec. 11	East Tennessee	97-52	Won	(H
Dec. 19	Charleston	106-81	Won	(H
Dec. 21	Florida	71-66	Won	(H
Jan. 3	Memphis State	71-75	Lost	(A
Jan. 6	Middle Tennessee	73-68	Won	(H
Jan. 10	Tennessee Tech	102-67	Won	(H
Jan. 14	South Florida *	93-65	Won	(H
Jan. 15	Arkansas *	77-43	Won	(H
Jan. 18	Alabama	104-77	Won	(A
Jan. 20	Louisville	79-66	Won	(A
Jan. 23	Vanderbilt	106-85	Won	(A
Jan. 26	DePaul	72-48	Won	(A
Jan. 30	Georgia	66-59 (OT)	Won	(H
Feb. 2	South Carolina	89-77	Won	(H
Feb. 5	Old Dominion	80-66	Won	(H

Feb. 9	Tennessee	85-95	Lost	(H)
Feb. 12	Vanderbilt	80-71	Won	(H)
Feb. 16	Rutgers	89-80	Won	(A)
Feb. 18	Auburn	77-55	Won	(H)
Feb. 20	Georgia	81-99	Lost	(A)
Feb. 22	Florida	78-68	Won	(A)
Feb. 27	Tennessee	81-69	Won	(A)
March 3	Auburn **	70-85	Lost	(N)
March 18	Indiana ***	76-87	Lost	(N)
* Lady Kat I	nvitational (Lexington, Ky.)			. ,
** OFO T	(I/ II- T)			

^{**} SEC Tournament (Knoxville, Tenn.)

Japan

July 19	DE * 3-1
W, 76-63	Unitika (Tokyo)
W, 66-54	Chanson (Nagoya)
W, 71-47	Japan National B Team (Kobe)
W, 74-53	Japan National A Team (Hammamatsu)
L, 62-70	Kyodo Oil (Funabashi)
W, 77-59	Japan National A Team (Odawara)

1981-82

SEC CHAMPIONS Coach: Terry Hall

Record: 24-8

Captains: Patty Jo Hedges and Tayna Fogle

Nov. 30 Dec. 4 Dec. 5 Dec. 8 Dec. 10 Dec. 21 Dec. 21 Dec. 21 Jan. 3 Jan. 5 Jan. 7 Jan. 9 Jan. 15 Jan. 15	UT-Chattanooga N.C. State * Seton Hall * Indiana! Vanderbilt Ohio State UCLA Florida Georgia East Carolina Indiana State Tennessee Tech Cincinnati ** Southern Illinois ** Old Deminion	82-51 67-77 90-62 83-68 84-61 69-75 83-72 97-61 62-59 78-67 87-43 72-55 79-66 74-56	Won Lost Won Won Lost Won Won Won Won Won Won Won Lost	(H) (N) (A) (H) (H) (H) (H) (H) (H) (H) (H) (H) (H
		84-61	Won	(H)
		69-75	Lost	(A)
				(H)
			Won	
Jan. 20	Old Dominion	68-91	Lost	(A)
Jan. 23	Michigan	98-71	Won	(H)
Jan. 26	Vanderbilt	86-76	Won	(A)
Jan. 28	Tennessee	76-81	Lost	(A)
Jan. 31	Memphis State	69-70	Lost	(H)
Feb. 4	Georgia State	86-65	Won	(A)
Feb. 6	Georgia	77-76	Won	(A)
Feb. 9	National College	94-65	Won	(H)
Feb. 13	South Carolina	81-91	Lost	(A)
Feb. 18	Tennessee	61-65	Lost	(H)
Feb. 20	Florida	89-87	Won	(A)
Feb. 23	Louisville	84-80	Won	(H)
Feb. 26	Alabama ***	82-76	Won	(H)
Feb. 27	LSU ***	85-71	Won	(H)
Feb. 28	Tennessee ***	80-74	Won	(H)
March 14	Illinois ****	88-80	Won	(H)
March 18	South Carolina *****	73-69	Won	(N)
March 20	Louisiana Tech *****	60-82	Lost	(A)

* Detroit Classic Tournament (Detroit, Mich.) - Calihan Hall

** Lady Kat Invitational (Lexington, Ky.)

^{**}SEC Tournament (Athens, Ga.)
***NCAA Tournament (Midwest Region - Des Moines, Iowa)

^{! -} Played in Rupp Arena

^{**} C.Q. Data Systems Tournament at N.C. State (Raleigh, N.C.) *** SEC Tournament (Campus Sites - Lexington, Ky.)

^{! -} Played in Rupp Arena

^{**} SEC Tournament (Athens, Ga.)

^{***} NCAA Tournament First Round (Mideast Region - Lexington, Ky.)

^{***} SEC Tournament (Lexington, Ky.)

^{*****} NCAA First Round (Lexington, Ky.)
****** NCAA Midwest Regionals (Ruston, La.)

^{! -} Played in Rupp Arena

1980-81

Coach: Terry Hall Record: 25-6

untains: Liz Lukschu, Maria Donhoff and Valerie Still

Captains: Liz Lukschu, Maria Donhoff and Valerie Still				
Dec. 1	Charleston	94-57	Won	(H)
Dec. 4	Cincinnati	76-66	Won	(H)
Dec. 6	Indiana	93-62	Won	(A)
Dec. 10	Murray State	72-63	Won	(A)
Dec. 13	Carson-Newman!	93-54	Won	(H)
Jan. 1	Morehead State	84-64	Won	(H)
Jan. 3	Murray State	81-54	Won	(H)
Jan. 6	Northern Kentucky	82-69	Won	(H)
Jan. 8	Louisville	88-66	Won	(A)
Jan. 11	Rutgers	67-69 (OT)	Lost	(A)
Jan. 13	Western Kentucky	77-70	Won	(A)
Jan. 16	James Madison *	72-54	Won	(H)
Jan. 17	Indiana State *	93-80	Won	(H)
Jan. 22	UT-Chattanooga	88-64	Won	(H)
Jan. 24	South Carolina	70-65 (OT)	Won	(H)
Jan. 27	Eastern Kentucky	79-62	Won	(A)
Jan. 30	Mississippi State **	106-82	Won	(N)
Jan. 31	Auburn **	66-70	Lost	(N)
Feb. 1	Georgia **	62-73	Lost	(N)
Feb. 3	Eastern Kentucky	74-60	Won	(H)
Feb. 6	Tennessee	65-81	Lost	(A)
Feb. 10	Northern Kentucky	88-75	Won	(A)
Feb. 14	Louisville	83-59	Won	(H)
Feb. 16	Western Kentucky	95-72	Won	(H)
Feb. 21	Morehead State	66-51	Won	(A)
March 2	Marshall	100-60	Won	(H)
March 10	N.C. State ***	75-74 (OT)	Won	(H)
March 13	Tennessee ***	49-58	Lost	(N)
March 14	South Carolina ***	87-69	Won	(N)
March 18	Syracuse ****	87-63	Won	(H)
March 21	Maryland ****	82-83	Lost	(A)

- * Lady Kat Invitational (Lexington, Ky.)
- *** SEC Tournament (Baton Rouge, La.)
 *** AIAW Region II Tournament **** AIAW Championships
- ! Played in Rupp Arena

.,				
1979	-80			
Coach: De	ebbie Yow			
Record: 2	4-5			
Captains:	Team			
Dec. 1	Cincinnati	81-45	Won	(A)
Dec. 8	Carson-Newman!	96-58	Won	(H)
Dec. 11	Louisville	76-57	Won	(A)
Dec. 15	Indiana!	102-52	Won	(H)
Dec. 17	Eastern Kentucky	100-77	Won	(H)
Jan. 3	South Carolina	61-84	Lost	(A)
Jan. 5	South Carolina State	87-72	Won	(A)
Jan. 9	Northern Kentucky	79-63	Won	(A)
Jan. 12	Rutgers!	97-78	Won	(H)
Jan. 14	Western Kentucky	99-43	Won	(H)
Jan. 18	Georgia *	82-61	Won	(H)
Jan. 19	Mississippi State *	86-68	Won	(H)
Jan. 22	Morehead State	86-67	Won	(H)
Jan. 27	Ohio State	90-59	Won	(H)
Jan. 29	Eastern Kentucky	92-60	Won	(A)
Jan. 31	Murray State	95-59	Won	(H)
Feb. 2	Tennessee	83-91 (OT)	Lost	(H)
Feb. 8	Alabama **	77-69	Won	(A)
Feb. 9	Ole Miss **	62-79	Lost	(A)
Feb. 10	Auburn **	88-59	Won	(N)
Feb. 12	Northern Kentucky	62-61	Won	(H)
Feb. 16	Louisville	83-64	Won	(H)
Feb. 20	Morehead State	90-79	Won	(A)

82-64

76-67

85-54

Won

Won

Won

(A)

(H)


Western Kentucky

Murray State

Louisville ***

March 1	Morehead State ***	80-61	Won	(H)
March 6	N.C. State ****	63-71	Lost	(A)
March 12	Oregon ****	81-86	Lost	(A)
* Lady Kat I	nvitational Tournament (1s	st) (Lexington, I	<y.)< td=""><td></td></y.)<>	
** CEC Cha	mnianahin ///nasailla Tan	m) .		

- SEC Championship (Knoxville, Tenn.) *** KWIC State Championship (1st) (Lexington, Ky.)
- **** AIAW National Championship
- ! Played in Rupp Arena



1978-79

Coach: Debbie Yow Record: 13-16

Captains: Linda Edelman, Debbie Mack and Debra Oden

Nov. 17	Middle Tennessee *	87-90	Lost	(A)
Nov. 18	Miss. U. for Women	76-81 (OT)	Lost	(N
Nov. 28	Cincinnati	94-47	Won	(H
Dec. 2	Ohio State	70-59	Won	(A)
Dec. 6	Murray State	86-68	Won	(A)
Dec. 11	Morehead State	76-83	Lost	(H
Dec. 15	Florida ***	80-69	Won	(H
Dec. 16	Dayton ***	65-72	Lost	(H
Dec. 19	Northern	53-71	Lost	(H
Jan. 5	Eastern Kentucky	73-52	Won	(H)
Jan. 8	Louisville	49-51	Lost	(A)
Jan. 10	South Carolina	41-66	Lost	(H)
Jan. 13	Alabama	70-83	Lost	(A)
Jan. 15	Mississippi State	52-67	Lost	(A)
Jan. 20	Tennessee	66-64	Won	(H)
Jan. 22	Eastern Kentucky	76-54	Won	(A)
Jan. 24	Western Kentucky	66-67	Lost	(H)
Jan. 28	Old Dominion	65-81	Lost	(H
Jan. 30	Northern Kentucky	72-71	Won	(A)
Feb. 3	Murray State	82-72	Won	(H)
Feb. 6	Louisville	67-68	Lost	(H)
Feb. 10	Detroit!	80-61	Won	(H)
Feb. 13	Indiana	59-53	Won	(A)
Feb. 17	Tennessee	51-89	Lost	(A)
Feb. 21	Western Kentucky	62-58 (OT)	Won	(A)
Feb. 24	Morehead State	69-86	Lost	(A)
March 1	Murray State ****	82-59	Won	(A)
March 2	Northern Kentucky ****	69-71	Lost	(A)
March 3	Louisville ****	65-61	Lost	(N)
* Middle Te	ennessee State Tournament			

*** Lady Kat Invitational Tournament (Lexington, Ky.) **** Kentucky Women's Intercollegiate Conference State Tournament (Bowling Green, Ky.)

! - Played in Rupp Arena

1977-78

Coach: Debbie Yow Record: 23-12

Cantain: Pam Browning

Captain: P	am Browning			
Nov. 17	Memphis State *	101-94	Won	(N)
Nov. 18	Miss. U. for Women *	78-75	Won	(N)
Nov. 19	Middle Tennessee	82-80	Won	(A)
Nov. 29	Northern Kentucky	83-65	Won	(A)
Nov. 30	Ohio State	58-70	Lost	(H)
Dec. 3	Eastern Kentucky	79-73	Won	(A)
Dec. 5	Tennessee Tech	69-89	Lost	(A)
Dec. 13	Murray State	102-64	Won	(H)
Dec. 17	Morehead State	72-73	Lost	(A)
Dec. 19	Louisville	94-88 (OT)	Won	(A)
Dec. 21	Dayton	98-64	Won	(H)
Jan. 6	#7 UCLA **	72-97	Lost	(N)
Jan. 7	North Carolina **	65-73	Lost	(N)
Jan. 11	Louisville	85-72	Won	(H)
Jan. 15	#17 Immaculata	74-64	Won	(H)
Jan. 19	Alabama ***	62-66 (OT)	Lost	(H)
Jan. 20	Indiana ***	73-34	Won	(H)
Jan. 25	Eastern Kentucky	85-73	Won	(H)
Jan. 28	#3 Tennessee	90-92 (2OT)	Lost	(H)
Jan. 30	Western Kentucky	82-84	Lost	(A)
Feb. 1	Marshall	93-43	Won	(H)
Feb. 8	Western Kentucky	73-52	Won	(H)
Feb. 11	Northern Kentucky	79-72	Won	(H)
Feb. 16	Murray State	79-58	Won	(A)
Feb. 21	Tennessee Tech	81-72	Won	(H)
Feb. 23	Morehead State	75-68	Won	(H)
Feb. 25	Tennessee	66-69	Lost	(A)
March 3	Morehead State ****	84-76	Won	(H)
March 5	Western Kentucky ****	61-49	Won	(H)
March 9	East Carolina *****	81-65	Won	(N)
March 10	Tennessee *****	60-76	Lost	(N)
March 11	Old Dominion *****	66-82	Lost	(N)
March 16	Kansas \$	92-87 (2OT)	Won	(N)
March 17	Texas \$	60-75	Lost	(N)
March 18	Cal St. Lg Bch \$	79-69	Won	(N)
* MTSU To	urnament			


MTSU Tournament

** at N.C. State

*** LKIT

**** State

***** AIAW Region II (Chapel Hill, S.C.) \$NWIT (Amarillo, Texas)



Feb. 23

Feb. 25

-		 77
	-	

Coach:	Debbie	Yov
Record	19_7	

Captains: Ceal Barry and Pam Browning

Nov. 13	Tennessee	53-107	Lost	(A)
Nov. 22	Belmont	76-65	Won	(A)
Nov. 29	Northern Kentucky!	60-58	Won	(A)
Dec. 1	Morris Harvey	78-70	Won	(A)
Dec. 4	#2 Tennessee Tech	72-70	Won	(H)
Dec. 6	#18 Indiana	58-57	Won	(A)
Dec. 8	Marshall	65-58	Won	(A)
Dec. 17	Belhaven *	56-74	Lost	(A)
Dec. 17	Indiana *	57-46	Won	(A)
Dec. 18	Pittsburgh *	74-67	Won	(A)
Dec. 18	Central Missouri *	74-67	Won	(A)
Jan. 7	Tennessee	57-82	Lost	(H)
Jan. 15	Dayton	69-66	Won	(A)
Jan. 21	UT-Chattanooga **	75-58	Won	(A)
Jan. 22	UT-Martin **	63-56	Won	(A)
Jan. 22	Tennessee Tech **	69-92	Lost	(A)
Jan. 25	Morehead State	76-68	Won	(A)
Jan. 29	Louisville	45-60	Lost	(A)
Feb. 11	Western Kentucky	76-66	Won	(H)
Feb. 14	Northern Kentucky	83-89	Lost	(H)
Feb. 21	Mt. St. Joe	85-64	Won	(H)
Feb. 22	Morehead State	84-73	Won	(H)
Feb. 24	Louisville	92-73	Won	(H)
March 3	Louisville ***	85-61	Won	(H)
March 4	Western Kentucky ***	63-71	Lost	(H)
March 5	Eastern Kentucky ***	91-79	Won	(H)

1975-76

Coach: Sue Feamster Record: 13-12

Captains:	Team			
Dec. 6	Tennessee Tech	71-79	Lost	(A)
Dec. 10	Marshall	57-56	Won	(H)
Dec. 13	W. Va. AAU	50-40	Won	(H)
Dec. 15	Louisville	75-37	Won	(A)
Dec. 16	Northern Kentucky	55-56	Lost	(A)
Dec. 18	Florida Gulf Coast *	79-77 (2OT)	Won	(A)
Dec. 19	Delta State *	40-89	Lost	(A)
Dec. 19	Anderson College *	71-81	Lost	(A)
Dec. 20	Ohio State	60-56	Won	(A)
Jan. 12	Edinboro	72-78	Lost	(H)
Jan. 16	Western Kentucky	39-74	Lost	(A)
Jan. 17	Morehead State	104-63	Won	(H)
Jan. 23	Tennessee **	67-70	Lost	(N)
Jan. 24	Austin Peay **	76-61	Won	(N)
Jan. 30	Dayton	63-49	Won	(H)
Jan. 31	Mt. St. Joe	53-50	Won	(A)
Feb. 2	Morehead	75-60	Won	(A)
Feb. 6	Bellarmine ***	72-52	Won	(A)
Feb. 7	Eastern Kentucky ***	54-70	Lost	(A)
Feb. 14	Eastern Kentucky	51-76	Lost	(H)
Feb. 16	Ohio State	50-70	Lost	(A)
Feb. 21	Belmont	60-75	Lost	(H)
Feb. 26	Louisville AAU	64-35	Won	(H)
March 3	Louisville ****	75-59	Won	(H)
March 4	Western Kentucky ****	69-71	Lost	(H)
*Christmas	Tournament			

^{**}Tennessee Tech Tournament

1974-75

	19/4-	75				
(Coach: Sue	Feamster				
-	Record: 16-	9				
-	Dec. 3	Lexington Merchants	7	1-25	V	V
-	Dec. 6	AAU Pavers	78	8-41	V	V
-	Dec. 9	AAU Presby. Church	40	0-42	L	
-	Dec. 13	AAU Pavers	6	1-39	V	V
,	Jan. 10	Bellarmine	83	3-32	V	V
,	Jan. 11	Louisville	57	7-40	V	V
,	Jan. 14	Northern	68	3-56	V	V
,	Jan. 18	Dayton	52	2-46	W	(A)
,	Jan. 22	Tennessee Tech	Fo	orfeit	V	V
,	Jan. 24	Indiana	57	7-88	L	
,	Jan. 29	Eastern Kentucky	54	4-63	L	
,	Jan. 31	Mt. Saint Joseph	72	2-39	V	V
-	Feb. 1	Australian National	40	-119	L	
	Feb. 2	Ohio State	66	6-77	L	
	Feb. 5	Marshall	62	2-45	V	V
-	Feb. 10	Morehead State	58	8-41	V	V
-	Feb. 11	Eastern Kentucky	54	4-74	L	
-	Feb. 14	Middle Tennessee	53	3-52	V	V
-	Feb. 15	Miss. St. Co. for Women	42	2-80	L	
-	Feb. 24	UT-Chattanooga	67	7-59	V	V
-	Feb. 28	Morehead State *	7	1-40	V	V
-	Feb. 29	Murray State *	47	7-45	V	V
	Feb. 29	Eastern Kentucky	49	9-62	L	
-	March 5	Union #	80	0-66	V	V
	March 5	Tennessee Tech#	68	3-84	L	
1	KWIC State					

*KWIC State # Regional II



MEDIA INFO

^{*}Miss. College for Women Invitational (Columbus, Miss.)

**Tennessee Tech Tournament

****Kentucky Women's Intercollegiate Conference Tournament
! Played at Rupp Arena

^{****}Louisville Classic
*****Kentucky Women's Intercollegiate Conf. Tourn.



RECORDS V5. MAJOR CONFERENCES

Ohio University Toledo

Total

Albany	n/a
Binghamton	n/a
Boston University	n/a
Hartford	n/a
Maine	1-0
New Hampshire	n/a
Stony Brook	n/a
Vermont	n/a
UMBC	n/a
Total	1-0

Atlantic Coast	
Boston College	n/a
Clemson	0-1
Duke	0-2
Florida State	1-0
Georgia Tech	0-0
Maryland	0-1
Miami (Florida)	5-1
North Carolina	0-4
North Carolina State	2-3
Virginia	n/a
Virginia Tech	1-1
Wake Forest	1-1
Total	10-14

Campbell n/a East Tennessee State 1-1 FGCU 1-0 Jacksonville n/a Kennesaw State n/a Lipscomb 1-0 Mercer n/a North Florida n/a Stetson 2-0		
Belmont 2-1 Campbell n/a East Tennessee State 1-1 FGCU 1-0 Jacksonville n/a Kennesaw State n/a Lipscomb 1-0 Mercer n/a North Florida n/a Stetson 2-0 USC Upstate 1-0		
Campbell n/a East Tennessee State 1-1 FGCU 1-0 Jacksonville n/a Kennesaw State n/a Lipscomb 1-0 Mercer n/a North Florida n/a Stetson 2-0 USC Upstate 1-0	Atlantic Sun	
East Tennessee State 1-1 FGCU 1-0 Jacksonville n/a Kennesaw State n/a Lipscomb 1-0 Mercer n/a North Florida n/a Stetson 2-0 USC Upstate 1-0	Belmont	2-1
FGCU 1-0 Jacksonville n/a Kennesaw State n/a Lipscomb 1-0 Mercer n/a North Florida n/a Stetson 2-0 USC Upstate 1-0	Campbell	n/a
Jacksonville n/a Kennesaw State n/a Lipscomb 1-0 Mercer n/a North Florida n/a Stetson 2-0 USC Upstate 1-0	East Tennessee State	1-1
Kennesaw State n/a Lipscomb 1-0 Mercer n/a North Florida n/a Stetson 2-0 USC Upstate 1-0	FGCU	1-0
Lipscomb 1-0 Mercer n/a North Florida n/a Stetson 2-0 USC Upstate 1-0	Jacksonville	n/a
Mercer n/a North Florida n/a Stetson 2-0 USC Upstate 1-0	Kennesaw State	n/a
North Florida n/a Stetson 2-0 USC Upstate 1-0	Lipscomb	1-0
Stetson 2-0 USC Upstate 1-0	Mercer	n/a
USC Upstate 1-0	North Florida	n/a
	Stetson	2-0
Total 8-2	USC Upstate	1-0
	Total	8-2

Total	0-2
Atlantic 10	
Charlotte	n/a
Dayton	12-3
Duquesne	2-0
Fordham	n/a
George Washington	1-2
La Salle	n/a
Massachusetts	2-0
Rhode Island	n/a
Richmond	n/a
St. Bonaventure	n/a
St. Joseph's (Pa.)	n/a
St. Louis	n/a
Temple	1-1
Xavier (Ohio)	1-6
Total	19-12
Big East	

TOTTIPIO	
Xavier (Ohio)	1-6
Total	19-12
Big East	
Cincinnati	18-6
Connecticut	1-2
DePaul	2-0
Georgetown	2-0
Louisville	28-17
Marquette	2-1
Notre Dame	n/a
Pittsburgh	1-0
Providence	n/a
Rutgers	3-2
St. John's (N.Y.)	2-1
Seton Hall	1-0
South Florida	1-0
Syracuse	2-0

Villanova	1-0
West Virginia	2-1
Total	66-30
Di- El	
Big Sky	
Eastern Washington	n/a
Idaho State	n/a
Montana	n/a
Montana State	n/a
Northern Arizona	n/a
Northen Colorado	n/a
Portland State	n/a
Sacramento State	n/a
Weber State	n/a
Big South	

D: 5	
Big South	
Charleston Southern	1-0
Coastal Carolina	n/a
Gardner-Webb	n/a
High Point	1-0
Liberty	1-1
N.C. Asheville	2-0
Presbyterian	n/a
Radford	1-0
Winthrop	1-0
Total	7-1
Big Ten	

Big Ten	
Illinois	2-3
Indiana	13-12
lowa	0-1
Michigan	1-3
Michigan State	1-3
Minnesota	0-1
Northwestern	2-1
Ohio State	9-13
Penn State	n/a
Purdue	0-2
Wisconsin	0-2
Total	28-41

Big 12	
Baylor	n/a
Colorado	n/a
Iowa State	n/a
Kansas	2-1
Kansas State	n/a
Missouri	1-1
Nebraska	1-2
Oklahoma	n/a
Oklahoma State	0-1
Texas	0-2
Texas A&M	n/a
Texas Tech	n/a
Total	4-7

IOlai	4-
Big West	
Cal Poly SLO	n/a
Cal St. Fullerton	n/a
Cal St. Northridge	1-0
ong Beach State	1-(
Pacific	1-(
JC-Davis	n/a
JC-Irvine	n/a
JC-Riverside	n/a
JC-Santa Barbara	1-(
Total	4-0
Colonial	
	Big West Cal Poly SLO Cal St. Fullerton Cal St. Northridge Long Beach State Pacific JC-Davis JC-Irvine JC-Riverside JC-Santa Barbara Total

0-1

n/a

n/a 1-0

Delaware

George Mason

Georgia State

Drexel

Towson	3-8 n/a 1-1 1-0
Old Dominion Towson Virginia Commonwealth	n/a
Old Dominion	3-8
Northeastern	1-0
N.CWilmington	n/a
James Madison	2-1
Hofstra	1-0

Conference USA	l
Alabama-Birmingham	4-0
Central Florida	2-0
East Carolina	3-0
Houston	0-2
Marshall	13-2
Memphis	3-4
Rice	n/a
Southern Methodist	n/a
Southern Miss	1-0
Tulane	n/a
Tulsa	n/a
UTEP	n/a
Total	26-8

Horizon League	
Butler	3-0
Cleveland State	1-0
Detroit	8-0
Illinois-Chicago	1-0
Loyola (III.)	n/a
Valparaiso	n/a
Wisconsin-Green Bay	n/a
Wisconsin-Milwaukee	n/a
Wright State	n/a
Youngstown State	n/a
Total	13-0

Ivy League	
Brown	n/a
Columbia	n/a
Cornell	n/a
Dartmouth	n/a
Harvard	n/a
Pennsylvania	n/a
Princeton	n/a
Yale	1-0
Total	1-0

Metro Atlantic	
Athletic	
Canisius	n/a
Fairfield	n/a
lona	n/a
Loyola (Md.)	1-0
Manhattan	n/a
Marist	1-0
Niagra	n/a
Rider	n/a
St. Peter's	n/a
Siena	n/a
Total	2-0

Mid-American	
Akron	n/a
Ball State	1-0
Bowling Green State	2-0
Buffalo	n/a
Central Michigan	n/a
Eastern Michigan	1-0
Kent State	2-0
Miami (Ohio)	13-2
Northern Illinois	n/a

101040	
Western Michigan	2-0
Total	25-4
Mid-Eastern	
Athletic	
Bethune-Cookman	n/a
Coppin State	n/a
Delaware State	n/a
Florida A&M	1-0
Hampton	n/a
Howard	1-0
MdEastern Shore	n/a
Morgan State	n/a
Norfolk State	n/a
North Carolina A&T	2-0
South Carolina State	1-0

2-1 2-1

1-0

Missouri Valley	
Bradley	2-0
Creighton	n/a
Drake	0-1
Evansville	0-2
Illinois State	1-1
Indiana State	3-0
Missouri State	n/a
Northern Iowa	n/a
Southern Illinois	4-0
Wichita State	2-0
Total	12-4

Mountain West	
Air Force	n/a
BYU	n/a
Colorado State	n/a
New Mexico	1-0
San Diego State	n/a
Texas Christian	n/a
UNLV	n/a
Utah	n/a
Wyoming	n/a
Total	1-0

Northeast	
Central Conn. State	n/a
Fairleigh Dickinson	n/a
Long Island	2-0
Monmouth (N.J.)	n/a
Mount St. Mary's (Md.)	n/a
Robert Morris	n/a
Sacred Heart	n/a
St. Francis (N.Y.)	n/a
Saint Francis (Pa.)	1-0
Quinnipac	n/a
Wagner	n/a
Total	3-0

Ohio Valley	
Austin Peay	5-0
Eastern Illinois	2-0
Eastern Kentucky	22-6
Jacksonville State	n/a
Morehead State	22-4
Murray State	12-0
Southeast Missouri State	n/a
UT-Martin	3-0
Tennessee State	3-0
Tennessee Tech	7-6
Total 7	76-16

Pacific 10	
Arizona	n/a
Arizona State	n/a
California	n/a
Oregon	0-1
Oregon State	1-0
Southern Cal.	n/a
Stanford	n/a
UCLA	1-4
Washington	0-1
Washington State	1-0
Total	3.6

Patriot League	
American University	1-0
Army	n/a
Bucknell	n/a
Colgate	n/a
Holy Cross	1-0
_afayette	1-0
_ehigh	n/a
Navy	n/a
Total	3-0

Southeastern	
Alabama	19-15
Arkansas	12-12
Auburn	11-24
Florida	19-22
Georgia	11-31
LSU	7-28
Ole Miss	10-20
Mississippi State	16-17
South Carolina	26-16
Tennessee	7-44
Vanderbilt	12-26
Total	150-255

Southern	
Appalachian State	n/a
College of Charleston	3-0
Davidson	n/a
Elon	n/a
Furman	1-0
Ga. Southern	n/a
Samford	n/a
UNC-Greensboro	n/a
UT-Chattanooga	7-0
Western Carolina	n/a
Wofford	1-0
Total	12-0

Southland	
Central Arkansas	n/a
Lamar	n/a
McNeese State	n/a
Nicholls State	1-0
Northwestern St. (La.)	n/a
Sam Houston State	1-0
Southeastern Louisiana	n/a
Stephen F. Austin	n/a
Texas A&M-Corpus Christi	n/a
Texas-Arlington	n/a
Texas-San Antonio	n/a
Texas State	n/a
Total	2-0

Southwest Athle	tic
Alabama A&M	1-0
Alabama State	1-0
Alcorn State	n/a
Arkansas-Pine Bluff	1-0
Grambling State	n/a
Jackson State	n/a
Miss. Valley State	1-0
Prairie View A&M	n/a
Southern	1-0
Texas Southern	n/a
Total	5-0

Summit League	
Centenary	n/a
IPFW	1-0
IUPUI	3-0
UMKC	n/a
North Dakota State	n/a
Oakland	1-0
Oral Roberts	n/a
South Dakota State	0-1
Southern Utah	1-0
Western Illinois	n/a
Total	6-1

sun Bert	
Ark. Little Rock	n/a
Arkansas State	n/a
Denver	n/a
Florida Atlantic	2-0
Florida International	2-0
LaLafayette	n/a
LaMonroe	n/a
Middle Tennessee State	9-2
New Orleans	1-1
North Texas	n/a
South Alabama	1-0
Troy	n/a
Western Kentucky	15-14
Total	30-17

West Coast	
Gonzaga	n/a
Loyola Marymont	n/a
Pepperdine	1-0
Portland	n/a
St. Mary's (Calif.)	n/a
San Diego	n/a
San Francisco	0-1
Santa Clara	n/a
Total	1-1

Western Athleti	C
Boise State	n/a
Fresno State	n/a
Hawaii	1-1
Idaho	n/a
Louisiana Tech	0-3
Nevada	n/a
New Mexico State	n/a
San Jose State	n/a
Utah State	n/a
Total	1-4

SCORES VS. ALL OPPONENTS

Alabama 1/19/78 1/13/79 2/8/80 2/26/82 1/18/83 12/20/84 2/12/86 2/7/87 1/13/88 2/17/90 1/27/91 2/1/92 3/8/92 1/31/93 2/13/94 2/11/95 1/20/96 1/24/98 1/24/99 1/27/2000 3/2/2000 1/25/01 1/6/02 1/12/02 1/12/02 1/12/03 2/23/03	62-66 63-70 77-69 82-76 104-77 49-78 75-76 89-80 54-74 89-75 74-58 65-72 72-78 95-87 77-73 82-96 62-68 51-66 62-78 56-62 76-72 67-63 71-64 63-62 58-61 59-55 73-71	19-15 LOT(H) L(A) W(N) W(H) W(A) L(H) L(A) W(H) L(A) W(H) L(A) W(H) L(A) W(N) W(N) W(N) W(N) L(A) L(N) L(A) L(N) L(A) L(N) L(A) W(N) W(H) L(A) W(N) W(H) W(N) W(N) W(N) W(N) W(N) W(N) W(N) W(N
2/22/04 1/9/05 2/26/06! 1/11/07 2/17/08 1/15/09	62-59 63-69 80-60 63-62 64-44 67-57	W(H) LOT(A) W(H) W(A) W(H) W(A)
Alabama-A 12/19/08	A&M 65-45	1-0 W(H)
Alabama-E 2/5/88 2/5/90 2/1/91 12/18/05	76-69 81-71 84-55 90-60	am 4-0 W(H) W(A) W(H) W(H)
Alabama S 12/8/06	State 75-46	1-0 W(H)
Alaska-An 12/29/96		1-0 W(N)
American 11/25/88	Universi 84-46	ty 1-0 W(H)
Anderson 12/19/75	College 71-81	0-1 L(A)
Arkansas 1/15/83 1/124/92 3/6/92 1/23/93 2/5/94 2/4/95 1/28/96 1/25/97 2/28/97 1/31/98 1/31/99 1/16/2000 2/6/2000 1/14/01 2/4/01 1/17/02 2/13/03 2/19/04 2/27/05 2/18/07 ! 3/1/07	77-43 75-74 79-63 43-45 81-60 56-62 69-62 69-65 55-88 60-71 63-79 69-74 68-60 70-83 60-69 78-84 64-76 60-70 58-69 73-67 79-50 87-60 72-57	12-12 W(H) W(H) W(N) L(A) W(H) L(A) L(A) L(N) L(H) L(A) L(H) L(H) L(A) L(H) L(H) L(H) L(H) L(H) L(H) L(H) L(H

5	CO	DRE
2/24/08 1/11/09	59-56 72-63	W(A) W(H)
Arkansas-F 12/17/06!	Pine Blut 83-46	ff 1-0 W(H)
Auburn 2/10/80 1/31/81 2/18/83 3/3/83 2/18/84 2/2/86 2/3/87 2/14/88 2/22/89 2/24/90 1/30/91 1/19/92 1/16/93 1/29/95 3/3/95 2/10/96 12/14/97 2/2/97 2/4/98 1/26/98 2/4/99 1/6/2000 1/4/01 1/13/02 2/6/03 3/6/03 2/05/04 2/17/05 3/3/05 1/19/06! 1/21/07 1/20/08 2/12/09	88-59 66-70 77-55 70-85 63-83 91-90 53-72 57-93 60-68 69-72 51-47 49-52 61-75 62-73 75-51 46-88 68-67 59-60 53-48 68-62 67-68 71-69 40-73 66-73 66-76 56-63 62-68 54-71 50-62 57-62 57-71 68-65 62-55 69-81	11-24 W(N) U(N) U(N) U(N) U(N) U(N) U(N) U(N) U
Austin Pea 1/24/76 12/30/88 11/15/98 11/19/99 12/30/03	76-61 95-57 88-71 88-52 82-56	5-0 W(N) W(H) W(H) W(A) W(H)
Ball State 3/19/07	85-82	1-0 W(A)
Belhaven 12/17/76	56-74	0-1 L(A)
*1971-72 *12/29/73 1/7/74 1/10/75	37-24 59-39 50-30 38-37 83-32	3-0 W W W W
2/6/76 Belmont 11/22/76 2/21/76 1/18/88	72-52 76-65 60-75 79-75	W(A) 2-1 W(A) L(H) W(H)
Bowling Gr 11/28/86 1/2/06	reen Sta 74-62 66-62	te 2-0 W(H) WOT(H)
Bradley 12/7/90 12/28/92	103-75 78-49	2-0 W(H) W(A)
Butler 1/28/92 1/26/93	97-75 83-76	3-0 W(H) W(A)

5 \	V5.	Al	
11/19/04	82-44	W(H)	2/24/87 2/10/88
Californi 12/21/08	a-Santa Barb 69-58	ara 1-0 W(H)	12/6/88 12/30/89 12/15/90
Cal-Stat 3/18/78	79-69	<u>th 1-0</u> W(A)	11/30/96 12/6/97
Cal-State 12/31/94	Porthridge 74-52	1-0 W(A)	Delawar 11/24/06
12/8/79!	Newman 96-58	2-0 W(H)	Delta St 12/19/75
12/13/80	93-54	W(H)	DePaul
Central I		2-0	1/26/83
12/17/89 12/29/93	102-58 87-45	W(A) W(A)	2/15/84
Central I	Vissouri	1-0	Detroit I 2/10/79!
12/18/76	74-67	W(A)	12/28/83
Charlest 12/10/04	on Southern	1-0 W (H)	1/15/85 2/26/86 12/1/93
		` ′	12/1/94
Chicago 12/20/92	State 95-33	1-0 W(N)	12/10/05 11/29/06
Cincinna	ati	18-6	Drake
1972-73	53-29	W(H)	3/12/86
11/28/78 12/1/79	94-47 81-45	W(H) W(A)	Duke
12/4/80	76-66	W(H)	12/30/86
1/15/82	79-66	W(H)	12/29/95
11/27/82 11/22/83	84-76 77-84	W(H) L(A)	Duques
11/20/84	67-56	W(H)	11/24/90
1/21/86	80-67	W(H)	11/28/03
2/18/87 12/30/87	86-56 67-60	W(A) W(H)	East Ca
12/20/88	58-61	L(A)	3/9/78
1/3/90	79-45	W(H)	1/5/82
2/13/91 1/14/92	82-50 82-72	W(A) W(H)	11/28/87
2/10/93	69-72	L(A)	East Ter
2/8/94	86-56	W(H)	12/11/82
1/17/95 12/28/98	52-49 70-59	W(A) W(H)	12/12/08
12/22/99	68-62	W(A)	Eastern
12/22/200		L(N)	12/17/90
2/19/02 12/31/02	57-73 69-67	L(A) W(H)	12/19/98
1/02/04	52-60	L(A)	Eastern
11/17/08	58-55	W(H)	3/18/05
Clemsor	n 65-70	0-1	Eastern
11/26/99		L(N)	*1972-73 *1973-74
Clevelar 11/29/85	101-63	1-0 W(H)	*2/21/74 1/29/75
Callaga	of Charlesto	n 3-0	2/11/75 2/29/75
12/1/80	94-57	W(H)	2/7/76
12/19/82	106-81	W(H)	2/14/76
1/31/86	111-64	W(H)	3/5/77 12/3/77
Connect 12/31/91	icut 53-81	1-2	1/25/78
12/31/91	75-54	L(A) W(H)	1/5/79 1/22/79
11/24/99	62-68	L(A)	12/17/79 1/29/80
Dayton		12-3	1/27/81
1/18/75	52-46 63.40	W W	2/3/81
1/30/76 1/15/77	63-49 69-66	W(H) W(A)	11/26/83 1/5/86
12/21/77	98-64	W(H)	12/9/86
12/16/78	65-72	L(H)	12/1/87
1/20/84 1/9/85	77-59 69-61	W(H) W(H)	1/11/89 1/31/90
1/14/86	84-64	W(A)	2/21/91

L O	PP	
2/24/87	73-57	W(H)
2/10/88 12/6/88	58-68 72-59	L(A) W(H)
12/30/89	88-58	W(A)
12/15/90 ! 11/30/96	95-68 53-55	W(H) L(A)
12/6/97	73-69	W(H)
Delaware 11/24/06	70-86	0-1 L(N)
Delta State	40-89	0-1 L(A)
DePaul	40-09	2-0
1/26/83	72-48	W(A)
2/15/84	77-63	W(H)
Detroit Mer		8-0
2/10/79 ! 12/28/83	80-61 107-102 W2	W(H) 2OT(A)
1/15/85	76-59	W(H)
2/26/86	99-71	W(H)
12/1/93	82-76	W(A)
12/1/94 12/10/05	71-48 74-65	W(H) W(A)
11/29/06	79-44	W(H)
Drake 3/12/86	70-73	0-1 L(A)
Dules		4.4
Duke 12/30/86	63-68	1-1 L(N)
12/29/95	54-73	L(N)
Duquesne		2-0
11/24/90 11/28/03	101-56 90-83	W(H) W(N)
East Caroli		3-0
3/9/78 1/5/82	81-65 78-67	W(A) W(H)
11/28/87	93-75	W(H)
East Tenne		1-1
12/11/82 12/12/08	97-52 50-59	W(H) L(H)
Eastern Illin		2-0
12/17/90	82-48	W(H)
12/19/98	90-71	W(N)
3/18/05	79-68	1-0 W(H)
Eastern Ke		22-6
*1972-73 *1973-74	39-58 50-56	L L
*2/21/74	50-56 No Score	L
1/29/75	54-63	Ĺ
2/11/75	54-74	L
2/29/75 2/7/76	49-62 54-70	L L
2/14/76	51-76	L(H)
3/5/77	91-79	W(H)
12/3/77 1/25/78	79-73 85-73	W(A) W(H)
1/5/79	73-52	W(H)
1/22/79	76-54	W(A)
12/17/79	100-77	W(H)
1/29/80 1/27/81	92-60 79-62	W(A) W(A)
2/3/81	74-60	W(H)
11/26/83	77-67	W(H)
1/5/86 12/9/86	97-55 88-56	W(H) W(A)
12/9/80	96-79	W(H)
1/11/89	83-77	W(A)
1/31/90 2/21/91	80-59 79-71	W(H) W(A)
L1 L 11 U I	10-11	**(A)

W(H)	2/8/93	74-56	W(H)
L(A)	2/1/94	99-75	W(H)
W(H)	2/22/95	80-67	W(H)
W(A)	2/27/96	68-62	W(H)
W(H)	2/5/97	62-67	L(A)
L(A)	2/17/98	76-60	W(A)
W(H)	2/16/99	87-47	W(A)
VV(11)	2/10/55	01 41	**(/*)
0-1	Edinboro		0-1
L(N)	1/12/76	72-78	L(H)
L(14)	1/12/10	1210	L(11)
0-1	Evansville		0-2
L(A)	12/22/01	72-78	L(H)
()	12/04/02	66-70	L(A)
2-0			()
W(A)	Florida		19-22
W(H)	12/15/78	80-69	W(H)
` '	12/31/81	97-61	W(H)
8-0	2/25/82	89-87	W(A)
W(H)	12/21/82	71-66	W(H)
2OT(A)	12/22/83	66-68	L(H)
W(H)	2/22/83	78-68	W(A)
W(H)	2/3/84	76-61	W(A)
W(A)	1/26/85	64-69	L(A)
W(H)	2/15/85	54-57	L(H)
W(A)	1/18/86	66-68	L(A)
W(H)	2/14/87	83-76	W(H)
0-1	3/4/87 1/23/88	75-53 64-68	W(N)
L(A)	2/11/89	97-90	L(A) W(H)
L(A)	3/3/89	64-67	L(N)
1-1	2/10/90	84-70	W(A)
L(N)	3/2/90	54-70	L(N)
L(N)	2/23/91	67-65	W(H)
-()	2/29/92	73-77	L(A)
2-0	2/28/93	69-72	L(H)
W(H)	1/4/94	64-81	L(A)
W(N)	12/16/95	46-69	L(N)
	1/4/95 !	63-55	W(H)
3-0	2/13/97	53-77	L(H)
W(A)	1/4/98	58-100	L(A)
W(H)	1/28/98	63-70	L(H)
W(H)	1/3/99 1/28/99	63-77	L(H)
11	1/20/99	80-70 72-58	W(A)
1-1 W(H)	1/7/01	48-85	W(A) L(H)
L(H)	2/14/02	59-81	L(A)
L(11)	2/20/03	49-47	W(H)
2-0	2/08/04	56-76	L(A)
W(H)	2/10/05	59-70	L(H)
W(N)	1/12/06	80-65	W(A)
()	2/5/06	61-68	L(H)
1-0	3/3/06	88-70	W(N)
W(H)	2/4/07	84-74	W(H)
	2/25/07	79-83	L(A)
22-6	1/10/08	60-58	W(H)
L	1/29/09	59-74	L(A)
L			
L	Florida A8		1-0
L	11/21/05	84-55	W(H)
Ļ	F1 1 - A41	4!-	
L L(A)	Florida Atl 12/30/2000		2-0 W(H)
L(H)	11/18/07	61-53	W(H)
W(H)	11/10/07	01-00	VV(11)
W(A)	Florida Gu	If Coast	1-0
W(H)	12/18/75		20T(A)
W(H)			- ()
W(A)	Florida Int	ernational	2-0
W(H)	12/17/2000	60-58	W(A)
W(A)	12/1/05	71-56	W(H)
W(A)			
W(H)	Florida Sta		1-0
W(H)	12/30/93	58-55	W(N)
W(H)	E		4.0
W(A)	Furman 12/6/08	74-35	1-0
W(H) W(A)	12/0/00	14-33	W(H)
W(H)	Georgetov	vn College	
W(A)	*2/22/1904		W
` '			l

(H) (H) (H) (H) (A) (A)	*3/10/1906 *3/5/22 *2/9/23 *1922-23 *1/11/24 *3/5/24	14-15 10-2 22-11 No Score 18-9 26-5	L W W W W(A) W(H)
D-1 (H)	Georgetow 11/27/93 12/8/05	87-82 63-47	2-0 W(H) W(A)
D-2 (H) (A)	George Wa 12/14/91 11/14/07 11/23/08	shington 62-71 65-75 67-48	L(A) L(H) W(H)
, 1	Georgia 1/18/80 2/1/81 1/3/82 2/16/82 1/30/83 2/20/83 1/7/84 2/5/84 1/29/85 2/17/85 2/17/85 2/17/85 2/17/85 2/17/87 3/4/87 2/7/88 2/4/89 2/3/90 2/3/91 1/11/92 1/10/93 1/23/94 1/22/95 2/13/96 2/18/97 2/11/98 2/7/99 2/27/99 2/27/99 2/17/2000 3/3/2000 2/15/01 2/3/02 1/26/03 1/11/04 2/29/04 1/13/05! 2/6/05 2/15/07! 3/2/07 1/31/08	82-61 62-73 62-59 81-99 68-69 81-99 68-69 61-87 61-57 65-87 67-113 64-67 70-92 75-78 71-87 65-83 69-60 55-75 62-80 89-73 87-66 80-73 87-66 80-73 87-66 80-73 87-66 80-73 87-66 80-73 87-66 80-73 87-66 80-73 87-66 80-73 87-66 80-73 87-66 80-73 87-66 80-73 87-66 80-73 87-66 80-73 87-66 80-73 87-66 80-73 87-66 80-73 87-66 80-73 87-66 80-73 87-66 80-73 87-76	11-31 W(H) L(N) W(H) W(A) WOT(H) L(A) L(H) L(B) L(H) L(B
1-0 (H)	2/26/09 3/5/09 Georgia Sta	57-61 64-82 ate	L(H) L(N) 1-0
2-0 (H) (H) 1-0 (A)	2/4/82 Hawaii 11/28/98 12/14/02	86-65 66-57 59-70	W(A) 1-1 W(A) L(A)
(A) 2-0 (A)	High Point 1/6/04	83-45	1-0 W(H)
(H) 1-0	Hofstra 11/26/05	67-54	1-0 W(N)
(N) 1-0 (H)	Holy Cross 12/28/91 Houston	87-69	1-0 W(N) 0-2
(H)	11/30/91 11/26/2000	70-76 77-78	L(H) L(N)

								H		9
Howard 12/29/86	65-62	1-0 W(N)	Liberty 12/12/98 12/11/99	76-80 69-57	1-1 L(H) W(A)	2/6/79 3/3/79 2/16/80	67-68 61-65 83-64	L(H) L(N) W(H)	11/24/01 12/30/06	55-63 86-51

Howard 12/29/86	65-62	1-0 W(N)
Illinois		2-3
3/14/82	88-80	W(H)
12/21/84 12/7/85	77-60 74-78	W(A) L(A)
12/14/86	76-78	L(H)
12/18/88	71-84	L(A)
Illinois-Chi 11/28/97	60-46	1-0 W(N)
Illinois Sta	te	1-1
11/29/86 1/10/88	78-70 78-84	W(H) L(A)
Immaculat 12/15/77	a 74-64	1-0 W(H)
Indiana		13-12
1/24/74	57-88	L
12/6/76	58-57	W(A)
12/17/76 1/20/78	57-46 73-34	W(A) W(H)
12/15/79 !	102-52	W(H)
2/13/79	59-53	W(A)
12/6/80 12/8/81 !	93-62 83-68	W(A)
12/8/82	85-72	W(H) W(A)
3/18/83	76-87	L(N)
12/6/83	58-54	W(H)
12/7/84 12/13/85	64-65 60-68	L(A) L(H)
12/13/86	63-61	W(A)
12/9/87	75-68	W(H)
12/10/88 12/4/89 !	71-83 76-48	L(A) W(H)
12/4/03 :	64-80	L(A)
12/30/90	78-71	W(H)
12/7/93 12/7/94	74-86 60-65	L(H) L(A)
12/7/94	64-71	L(A)
12/15/96	62-74	L(H)
11/18/97 11/12/06	71-84 51-54	L(A) L(H)
Indiana Sta	ate	3-0
12/17/80	93-80	W(H)
1/7/82	87-43	W(H)
11/25/05	68-58	W(N)
lowa 11/23/91	68-74	0-1 L(H)
IPFW 11/21/03	79-59	1-0 W(H)
	13-03	
1UPUI 11/29/2000	76-75	3-0 W(H)
11/18/05	81-52	W(H)
12/30/08	82-60	W(H)
James Mad		2-1
1/16/81 3/13/91	72-54 62-70	W(H) L(N)
3/26/08	84-76	W(H)
Kansas		2-1
3/16/78	92-87	W2OT(A)
1/7/92 12/31/92	51-62 71-61	L(A) W(H)
Kentucky S	State	2-0
1/16/89 11/24/89	92-53 121-41	W(H) W(H)
Kent State		2-0
11/23/90	114-83	W(H)
12/29/06	82-47	W(N)
Lafayette	00.00	1-0
12/29/01	83-60	W(N)

UK HOOPS

OUTLOOK KENTUCKY

WILDCATS

STAFF

REVIEW

HONORS

MEDIA INFO OPPONENTS

Liberty 12/12/98 12/11/99 Lipscomb 11/25/07 Long Island 12/15/02 11/29/08 Longwood 1/4/05	76-80 69-57 76-55 d 72-64 46-43	1-1 L(H) W(A) 1-0 W(N) 2-0 W(N) W(N) W(N)
LSU 2/27/82 3/3/84 1/28/86 3/1/86 1/17/87 2/23/88 2/14/89 1/11/90 1/6/91 3/2/91 2/16/92 2/13/93 2/26/94 2/25/95 1/7/96 1/5/97 1/14/98 1/14/99 1/20/2000 1/18/01 3/1/101 1/24/02 3/1/02 1/16/03 1/18/05 1/21/08 1/24/08 1/25/09 1/22/108 3/8/08 1/25/09 2/22/09	85-71 81-91 63-76 66-77 73-83 74-88 72-86 77-4-78 79-96 71-55 72-65 72-65 63-79 89-71 63-49 52-62 63-73 89-71 59-66 64-87 57-72 59-75 62-74 39-82 69-70 58-81 36-66 52-79 48-52 49-65 95-65-9 56-57	7-28 W(H) L(N) L(H) L(A) L(H) L(A) LOT(H) W(H) W(A) L(H) L(A) W(H) W(A) L(H) L(A) W(N) L(H) L(A) L(N) L(H) L(A) L(N) L(H) L(A) L(H) L(B) L(B) L(B) L(B) L(B) L(B) L(B) L(B
Louisiana 1 3/20/82 1/3/87 1/4/89	60-82 63-64 63-95	0-3 L(A) L(H) L(A)
Louisville *2/17/12 *1/17/13 *3/5/13 *1/30/14 *1/22/15 *2/27/15 *2/27/15 *2/27/16 *2/22/16 *3/10/17 *2/28/22 *1922-23 *1922-23 *1922-23 *1/26/24 *2/2/24 *12/15/75 *1/11/75 *3/3/76 *12/19/77 *1/29/77 *2/24/77 *3/3/77 *1/11/78 *12/11/79 *1/8/79	19-13 20-19 23-14 12-23 20-19 27-16 8-11 10-12 24-12 9-10 5-8 18-6 No Score 15-9 75-37 94-88 45-60 73-92 45-61 85-72 76-57 49-51	28-17 W(H) W W L(H) W(A) W(H) L(A) L(H) L(A) W(H) W(A) W(H) W(A) W(H) W(A) W(H) W(A) W(H) W(A) W(H) W(H) W(H) W(H) W(H) W(H) W(H) W(H

2/6/79 3/3/79 2/16/80 2/29/80 1/8/81 2/14/81 2/14/81 2/25/82 1/20/83 2/25/84 1/19/85 2/14/86 11/27/87 2/21/87 1/18/99 1/17/91 2/19/92 1/6/93 1/19/94 1/11/95 2/19/96 2/18/97 1/21/98 1/20/99 2/22/2000 12/19/01 1/5/03 12/3/06 12/28/05!	67-68 61-65 83-64 88-54 88-66 83-59 79-66 94-83 63-67 77-7 70-48 77-73 83-68 63-70 81-71 58-53 95-62 76-77 74-66 52-64 73-62 62-80 69-56 75-63 72-53 62-86 84-80 84-80 85-64 75-83 65-64 75-83 65-64 75-83 65-64 75-83 65-75	L(H) L(N) W(H) W(A) W(H) W(A) W(H) W(A) W(H) L(A) L(A) L(A) L(A) L(A) L(A) L(A) L(A
Loyola (Mo	d.) 67-54	1-0 W(N)
Maine	70.00	1-0
3/22/90 Marist	76-66	W(N)
12/26/93	96-65	W(H)
Marquette 12/2/89 12/19/90	96-68 86-60	W(H) W(A)
3/30/08	64-69	L(H)
Marshall *1971-72 *1972-73 *2/23/74 2/5/75 12/10/75 12/10/75 12/18/76 2/1/78 3/2/81 2/8/85 11/22/85 11/10/88 1/13/89 12/1/92 2/16/94 2/8/95 2/7/96 1/02/03! 12/12/04	50-77 51-46 50-53 60-45 57-56 65-58 93-43 100-60 95-80 102-73 57-58 72-61 79-44 66-43 91-58 66-72 75-42 73-55	13-2 W L W(A) W(H) W(H) W(H) W(H) W(H) W(H) W(H) W(H) W(H) W(H) W(H) W(H) W(H)
Maryland 3/21/81	82-83	0-1 L(A)
Massachu: 11/25/94 12/28/97	73-55 57-51	2-0 W(H) W(N)
Memphis 11/17/77 1/31/82 1/3/83 12/4/93 12/19/94	101-94 69-70 71-75 91-63 71-81	3-4 W(H) L(H) L(A) W(H) L(A)

11/24/01 12/30/06	55-63 86-51	L(A) W(H)	2/15/04 1/20/05
			2/20/05
Miami (Fla.		5-1	2/19/06
2/8/85	108-53	W(H)	1/25/07 !
12/6/86	71-55	W(A)	1/13/08
12/9/89	80-71	W(N)	1/18/09
3/23/90	80-68	W(N)	
12/19/2000	59-74	L(A)	Mississi
12/1/01	60-57	W(H)	College
	,	40.0	2/15/75
Miami (Ohi 12/5/82	o) 90-61	13-2 W(H)	Mississi
11/29/84	76-60	W(A)	Universit
11/30/89	61-56	W(A)	11/18/77
12/5/90	72-68	VV(A)	11/18/78
		W(H)	11/10//0
11/26/91 12/23/95	90-60	W(H)	Mississi
	62-71	L(A)	Mississi
12/13/96	71-63	W(H)	12/19/06
12/20/97	71-64	W(A)	
12/9/98	76-56	W(H)	Missour
11/22/99	77-39	W(A)	11/25/89
11/21/2000	77-71	W(H)	11/25/200
12/5/01	64-73	L(A)	
12/21/01	108-102	WOT(H)	Morehea
12/20/03	64-58	W(A)	*2/11/70
1/3/09	80-55	W(A)	*3/4/70
		` '	*2/12/71
Michigan		1-3	*2/20/71
1/23/81	98-71	W(H)	*1971/72
11/22/96	54-68	L(N)	10/1//2
12/8/07	59-63	L(A)	*1972/73
11/15/08	60-70	L(A)	1912/13
11/10/00	00 10	-(11)	*1/28/74
Michigan S	tate	1-3	*2/22/74
12/8/89	89-72	W(A)	*3/2/74
11/27/96	50-76	L(H)	2/10/75
11/25/97	57-71	L(A)	2/28/75
3/20/06	63-67	L(N)	1/17/76
0/20/00	00 01	-(.*)	2/2/76
Middle Ten	nessee S	State 9-2	2/22/77
2/14/75	53-52	W	12/17/77
11/19/77	82-80	W(A)	1/25/77
11/17/78	87-90	L(A)	12/11/78
1/6/83	73-68	W(H)	2/23/78
		١ , ,	
1/9/84	68-74	L(H)	3/3/78
11/30/85	85-77	W(H)	2/24/79
12/20/86	79-68	W(A)	1/22/80
2/25/88	76-68	W(H)	2/20/80
1/8/89	68-66	W(A)	3/1/80
2/27/90	72-56	W(H)	1/1/81
3/21/08	68-66	WOT(H)	2/21/81
			11/24/84
Minnesota	00.00	0-1	12/2/85
11/23/07	80-92	L(N)	12/20/87
			1/7/87
Mississipp	i State	16-17	1/3/89
1/15/79	52-67	L(A)	2/20/90
1/19/80	86-68	W(H)	2/6/91
1/30/81	106-82	W(N)	2/5/92
2/23/85	55-58	L(H)	1/13/93
2/16/86	66-54	W(H)	2/15/95
1/30/87	61-81	L(A)	
1/7/88	61-68	L(H)	Morris E
1/31/89	54-64	L(A)	12/23/02
1/15/90	86-61	W(H)	
2/9/91	75-64	W(A)	Morris F
1/4/92	75-52	W(H)	12/1/76
1/4/93	73-53	W(A)	
3/5/93	84-73	W(N)	Mount S
1/16/94	81-79	W(H)	1/31/75
1/15/95	65-53	W(A)	1/31/76
2/17/96	78-60	W(A)	2/21/77
2/17/90	74-57	W(A)	4441111
			Murroy
2/15/98	71-62	W(H)	Murray S
2/26/98	48-67	L(N)	*3/10/72
2/14/99	78-83	L(A)	*2/12/72
2/27/2000	46-63	L(H)	*2/17/73
2/25/01	66-74	L(A)	*3/2/73
1/3/02	54-59	L(H)	*3/2/74
2/28/02	75-72	W(N)	2/29/75
2/16/03	46-96	L(A)	12/13/77
1/22/04	67-80	L(A)	2/16/78

2/15/04	41-54	1.00	40/0/70
1/20/05	59-72	L(H) L(A)	12/6/78 2/3/79
2/20/05	55-72	L(H)	3/1/79
2/19/06	51-46	W(A)	12/10/80
1/25/07 !		.2OT(H)	1/31/80
1/13/08	64-60	W(A)	2/25/80
1/18/09	45-52	L(H)	1/3/81
		` '	12/4/92
Mississipp	i State		2/23/94
College of	Women	0-1	
2/15/75	42-80	L	National C
			2/9/82
Mississipp			2/22/83
University 1			12/11/84
11/18/77	78-75	W(A)	
11/18/78	76-81	LOT(N)	Nebraska
Missississ	: Valley C4	-4- 4.0	1/4/84 11/29/97
Mississipp 12/19/06	84-37	W(H)	3/13/99
12/19/00	04-37	VV(11)	3/13/33
Missouri		1-1	New Mexic
11/25/89	102-84	W(H)	12/6/99
11/25/2000		L(N)	.2/0/00
		-(,	New Orlean
Morehead	State	22-4	1/30/84
*2/11/70	56-30	W	2/1/85
*3/4/70	50-48	W	
*2/12/71	62-29	W	Nicholls St
*2/20/71	56-40	W	12/21/04 !
*1971/72	56-33	W	
	50-47	W	UNC-Ashe
*1972/73	54-39	W	1/24/95
*4 (00 (7.4	52-42	W	2/1/95
*1/28/74	32-37	L	LINIO Ob
*2/22/74 *3/2/74	55-33 55-33	W	UNC-Chap 1/7/78
2/10/75	58-41	W	12/31/93
2/28/75	71-40	W	11/28/01
1/17/76	104-63	W(H)	11/25/03 !
2/2/76	75-60	W(A)	11/20/00:
2/22/77	84-73	W(H)	UNC-Charl
12/17/77	72-73	L(A)	12/11/92
1/25/77	76-68	W(A)	
12/11/78	76-83	L(H)	North Card
2/23/78	75-68	W(H)	3/6/80
3/3/78	84-76	W(H)	12/4/81
2/24/79	69-86	L(A)	3/10/81
1/22/80	86-67	W(H)	12/28/84
2/20/80	90-79	W(A)	12/30/95
3/1/80	80-61	W(H)	
1/1/81 2/21/81	84-64	W(H)	North Card
11/24/84	66-51 77-66	W(A) W(H)	12/6/05 1/1/09
12/2/85	73-58	W(H)	1/1/09
12/20/87	101-83	W(H)	Northeaste
1/7/87	73-57	W(A)	12/29/97
1/3/89	70-74	L(A)	.2,20,0.
2/20/90	106-71		Northeast
	100-71	W(H)	
2/6/91	83-67	W(A)	12/29/90
2/6/91 2/5/92		W(A) W(H)	12/29/90
2/5/92 1/13/93	83-67 79-58 66-38	W(A) W(H) W(H)	Northern K
2/5/92	83-67 79-58	W(A) W(H)	Northern K 1/14/75
2/5/92 1/13/93 2/15/95	83-67 79-58 66-38 78-49	W(A) W(H) W(H) W(H)	Northern K 1/14/75 12/16/75
2/5/92 1/13/93 2/15/95 Morris Bro	83-67 79-58 66-38 78-49	W(A) W(H) W(H) W(H)	Northern K 1/14/75 12/16/75 11/29/76
2/5/92 1/13/93 2/15/95	83-67 79-58 66-38 78-49	W(A) W(H) W(H) W(H)	Northern K 1/14/75 12/16/75 11/29/76 11/29/77
2/5/92 1/13/93 2/15/95 Morris Bro 12/23/02	83-67 79-58 66-38 78-49 wn 106-32	W(A) W(H) W(H) W(H)	Northern K 1/14/75 12/16/75 11/29/76 11/29/77 2/14/77!
2/5/92 1/13/93 2/15/95 Morris Bro 12/23/02 Morris Har	83-67 79-58 66-38 78-49 wn 106-32 vey Colleg	W(A) W(H) W(H) W(H) W(H)	Northern K 1/14/75 12/16/75 11/29/76 11/29/77 2/14/77! 12/19/78
2/5/92 1/13/93 2/15/95 Morris Bro 12/23/02	83-67 79-58 66-38 78-49 wn 106-32	W(A) W(H) W(H) W(H)	Northern K 1/14/75 12/16/75 11/29/76 11/29/77 2/14/77! 12/19/78 2/11/78
2/5/92 1/13/93 2/15/95 Morris Bro 12/23/02 Morris Har 12/1/76	83-67 79-58 66-38 78-49 wm 106-32 vey Colleg 78-70	W(A) W(H) W(H) W(H) 	Northern K 1/14/75 12/16/75 11/29/76 11/29/77 2/14/77! 12/19/78 2/11/78 1/30/79
2/5/92 1/13/93 2/15/95 Morris Bro 12/23/02 Morris Har 12/1/76 Mount Sain	83-67 79-58 66-38 78-49 wm 106-32 vey Colleg 78-70	W(A) W(H) W(H) W(H) W(H)	Northern K 1/14/75 12/16/75 11/29/76 11/29/77 2/14/77! 12/19/78 2/11/78
2/5/92 1/13/93 2/15/95 Morris Bro 12/23/02 Morris Har 12/1/76	83-67 79-58 66-38 78-49 wn 106-32 vey Colleg 78-70 nt Joseph	W(A) W(H) W(H) W(H) W(H) 	Northern K 1/14/75 12/16/75 12/16/75 11/29/76 11/29/77 2/14/77! 12/19/78 2/11/78 1/30/79 2/3/79
2/5/92 1/13/93 2/15/95 Morris Bro 12/23/02 Morris Har 12/1/76 Mount Sair 1/31/75	83-67 79-58 66-38 78-49 wm 106-32 vey Colleg 78-70 mt Joseph 72-39	W(A) W(H) W(H) W(H) W(H) 1-0 W(H) W(A) 3-0	Northern K 1/14/75 12/16/75 12/16/75 11/29/76 11/29/77 2/14/77! 12/19/78 2/11/78 1/30/79 2/3/79 1/9/80
2/5/92 1/13/93 2/15/95 Morris Bro 12/23/02 Morris Har 12/1/76 Mount Sain 1/31/75 1/31/76	83-67 79-58 66-38 78-49 wm 106-32 vey Colleg 78-70 mt Joseph 72-39 53-50	W(A) W(H) W(H) W(H) W(H) W(H) I <u>e</u> 1-0 W(A) W(A) W(A)	Northern K 1/14/75 12/16/75 11/29/76 11/29/77 2/14/77 ! 12/19/78 2/11/78 1/30/79 2/3/79 1/9/80 2/12/80 1/6/81 2/10/81
2/5/92 1/13/93 2/15/95 Morris Bro 12/23/02 Morris Har 12/1/76 Mount Sain 1/31/75 1/31/76 2/21/77 Murray Sta	83-67 79-58 66-38 66-38 78-49 wm 106-32 vey Colleg 78-70 nt Joseph 72-39 53-50 85-64	W(A) W(H) W(H) W(H) W(H) 1-0 W(A) W(A) W(A) W(H) 12-0	Northern K 1/14/75 12/16/75 11/29/76 11/29/76 11/29/77 2/14/77! 12/19/78 2/11/78 1/30/79 2/3/79 1/9/80 2/12/80 1/6/81
2/5/92 1/13/93 2/15/95 Morris Bro 12/23/02 Morris Har 12/1/76 Mount Sain 1/31/75 1/31/76 2/21/77 Murray Sta *3/10/72	83-67 79-58 66-38 66-38 78-49 wn 106-32 vey Colleg 78-70 nt Joseph 72-39 53-50 85-64 ate 43-44	W(A) W(H) W(H) W(H) W(H) 	Northern K 1/14/75 12/16/75 11/29/76 11/29/76 11/29/77 2/14/77! 12/19/78 2/3/79 1/9/80 2/12/80 1/6/81 2/10/81 11/26/90
2/5/92 1/13/93 2/15/95 Morris Bro 12/23/02 Morris Har 12/1/76 Mount Sair 1/31/75 1/31/75 2/21/77 Murray Sta *3/10/72 *2/12/72	83-67 79-58 66-38 78-49 wn 106-32 vey Colleg 78-70 nt Joseph 72-39 53-50 85-64 tte 43-44 43-38	W(A) W(H) W(H) W(H) 1-0 W(H) ie 1-0 W(A) W(A) W(H) 12-0 L(N) W(N)	Northern K 1/14/75 12/16/75 11/29/76 11/29/76 11/29/77 2/14/77! 12/19/78 2/11/78 1/30/79 2/3/79 1/9/80 2/12/80 1/6/81 2/10/81 11/26/90
2/5/92 1/13/93 2/15/95 Morris Bro 12/23/02 Morris Har 12/1/76 Mount Sair 1/31/75 1/31/75 2/21/77 Murray Sta *3/10/72 *2/12/72 *2/12/73	83-67 79-58 66-38 66-38 78-49 wn 106-32 vey Colleg 78-70 nt Joseph 72-39 53-50 85-64 wte 43-44 43-38 52-45	W(A) W(H) W(H) W(H) 1-0 W(H) ye 1-0 W(A) W(A) W(A) W(H) 12-0 L(N) W(N) W(A)	Northern K 1/14/75 12/16/75 11/29/76 11/29/76 11/29/77 2/14/77! 12/19/78 2/11/78 1/30/79 2/3/79 1/9/80 2/12/80 1/6/81 2/10/81 11/26/90 Northwester 12/2/95
2/5/92 1/13/93 2/15/95 Morris Bro 12/23/02 Morris Har 12/1/76 Mount Sain 1/31/75 1/31/75 2/21/77 Murray Sta *3/10/72 *2/12/72 *2/12/72 *2/12/73 *3/2/73	83-67 79-58 66-38 66-38 78-49 wm 106-32 vey Colleg 78-70 nt Joseph 72-39 53-50 85-64 tte 43-44 43-38 52-45 47-59	W(A) W(H) W(H) W(H) W(H) 1-0 W(A) W(A) W(A) W(H) 12-0 L(N) W(A) L(H)	Northern K 1/14/75 12/16/75 11/29/76 11/29/77 2/14/77 ! 12/19/78 2/11/78 1/30/79 2/3/79 1/9/80 2/12/80 1/6/81 2/10/81 11/26/90 Northweste 12/2/95 11/23/03
2/5/92 1/13/93 2/15/95 Morris Bro 12/23/02 Morris Har 12/1/76 Mount Sair 1/31/75 1/31/76 2/21/77 Murray Sta *3/10/72 *2/1/73 *3/2/73 *3/2/74	83-67 79-58 66-38 78-49 wn 106-32 vey Colleg 78-70 nt Joseph 72-39 53-50 85-64 43-44 43-38 52-45 47-59 53-49	W(A) W(H) W(H) W(H) W(H) 1-0 W(H) W(A) W(A) W(A) W(H) 12-0 L(N) W(N) W(N) W(N) W(N)	Northern K 1/14/75 12/16/75 11/29/76 11/29/76 11/29/77 2/14/77! 12/19/78 2/11/78 1/30/79 2/3/79 1/9/80 2/12/80 1/6/81 2/10/81 11/26/90 Northwester 12/2/95
2/5/92 1/13/93 2/15/95 Morris Bro 12/23/02 Morris Har 12/1/76 Mount Sair 1/31/76 2/21/77 Murray Sta *3/10/72 *2/12/72 *2/17/73 *3/2/73 *3/2/73 *3/2/74 2/29/75	83-67 79-58 66-38 66-38 78-49 wn 106-32 vey Colleg 78-70 nt Joseph 72-39 53-50 85-64 43-38 52-45 47-59 47-45	W(A) W(H) W(H) W(H) W(H) 1-0 W(A) W(A) W(A) W(H) 12-0 L(N) W(N) W(A) L(N) W(N) W(A) L(N) W(N) W(A)	Northern K 1/14/75 12/16/75 11/29/76 11/29/76 11/29/77 2/14/77! 12/19/78 2/3/79 1/9/80 2/12/80 1/6/81 2/10/81 11/26/90 Northweste 12/2/95 11/23/03 12/1/04
2/5/92 1/13/93 2/15/95 Morris Bro 12/23/02 Morris Har 12/1/76 Mount Sair 1/31/75 1/31/75 2/21/77 Murray Sta *3/10/72 *2/17/73 *3/2/73 *3/2/73 *3/2/74 2/29/75 12/13/77	83-67 79-58 66-38 66-38 78-49 wn 106-32 vey Colleg 78-70 nt Joseph 72-39 53-50 85-64 wte 43-34 43-38 52-45 47-59 53-49 47-45 102-64	W(A) W(H) W(H) W(H) W(H) 1-0 W(A) W(A) W(A) W(H) 12-0 L(N) W(N) W(A) L(H) W(N) W(A) W(H)	Northern K 1/14/75 12/16/75 11/29/76 11/29/76 11/29/77 2/14/77! 12/19/78 2/11/78 1/30/79 2/3/79 1/9/80 2/12/80 1/6/81 2/10/81 11/26/90 Northweste 12/2/95 11/23/03 12/1/04 Oakland
2/5/92 1/13/93 2/15/95 Morris Bro 12/23/02 Morris Har 12/1/76 Mount Sair 1/31/76 2/21/77 Murray Sta *3/10/72 *2/12/72 *2/17/73 *3/2/73 *3/2/73 *3/2/74 2/29/75	83-67 79-58 66-38 66-38 78-49 wn 106-32 vey Colleg 78-70 nt Joseph 72-39 53-50 85-64 43-38 52-45 47-59 47-45	W(A) W(H) W(H) W(H) W(H) 1-0 W(A) W(A) W(A) W(H) 12-0 L(N) W(N) W(A) L(N) W(N) W(A) L(N) W(N) W(A)	Northern K 1/14/75 12/16/75 11/29/76 11/29/76 11/29/77 2/14/77! 12/19/78 2/3/79 1/9/80 2/12/80 1/6/81 2/10/81 11/26/90 Northweste 12/2/95 11/23/03 12/1/04

	40/0/70	00.00	\A// A \
	12/6/78 2/3/79	86-68 82-72	W(A) W(H)
	3/1/79	82-59	W(N)
	12/10/80	72-63	W(A)
)	1/31/80	95-59	W(H)
)	2/25/80	76-67	W(A)
	1/3/81	81-54	W(H)
	12/4/92 2/23/94	89-55 74-67	W(H) W(A)
	2/20/04	14-01	VV (A)
	National C		3-0
	2/9/82	94-65	W(H)
	2/22/83 12/11/84	109-46	W(H)
	12/11/84	83-46	W(A)
,	Nebraska		1-2
	1/4/84	86-90	L(H)
1	11/29/97	59-68	L(A)
	3/13/99	98-92	W(N)
	New Mexi	co	1-0
,	12/6/99	62-52	W(A)
)			
	New Orlea		1-1
į	1/30/84 2/1/85	85-68 81-86	W(H) L(A)
	2/1/00	01-00	L(A)
,	Nicholls S		1-0
	12/21/04 !	106-51	W(H)
,	LING Ask	avilla.	2.0
,	UNC-Ashe 1/24/95	98-76	2-0 W(H)
,	2/1/95	70-55	W(A)
			()
,	UNC-Chap		0-4
	1/7/78	65-73 75-80	L(A) LOT(N)
,	12/31/93 11/28/01	64-102	L(A)
)	11/25/03 !		L(H)
)			
)	UNC-Chai		0-1
)	UNC-Chai 12/11/92	rlotte 54-57	0-1 L(N)
)	12/11/92		L(N)
	12/11/92 North Car 3/6/80	54-57 Folina Stat 63-71	L(N) e 2-3 L(A)
	12/11/92 North Car 3/6/80 12/4/81	54-57 Folina Stat 63-71 67-77	E 2-3 L(A) L(A)
	North Car 3/6/80 12/4/81 3/10/81	54-57 rolina Stat 63-71 67-77 75-74	E 2-3 L(A) L(A) WOT(H)
	12/11/92 North Car 3/6/80 12/4/81 3/10/81 12/28/84	54-57 colina Stat 63-71 67-77 75-74 78-69	E 2-3 L(A) L(A) WOT(H) W(A)
	North Car 3/6/80 12/4/81 3/10/81	54-57 rolina Stat 63-71 67-77 75-74	E 2-3 L(A) L(A) WOT(H)
	North Car 3/6/80 12/4/81 3/10/81 12/28/84 12/30/95 North Car	54-57 colina Stat 63-71 67-77 75-74 78-69 62-66 colina A&T	E 2-3 L(A) L(A) WOT(H) W(A) L(N) 2-0
	North Car 3/6/80 12/4/81 3/10/81 12/28/84 12/30/95 North Car 12/6/05	54-57 colina Stat 63-71 67-77 75-74 78-69 62-66 colina A&T 71-40	E 2-3 L(A) L(A) WOT(H) W(A) L(N) - 2-0 W(H)
	North Car 3/6/80 12/4/81 3/10/81 12/28/84 12/30/95 North Car	54-57 colina Stat 63-71 67-77 75-74 78-69 62-66 colina A&T	E 2-3 L(A) L(A) WOT(H) W(A) L(N) 2-0
	North Car 3/6/80 12/4/81 3/10/81 12/28/84 12/30/95 North Car 12/6/05	54-57 colina Stat 63-71 67-77 75-74 78-69 62-66 colina A&T 71-40 72-63	E 2-3 L(A) L(A) WOT(H) W(A) L(N) - 2-0 W(H)
	North Car 3/6/80 12/4/81 3/10/81 12/28/84 12/30/95 North Car 12/6/05 1/1/09	54-57 colina Stat 63-71 67-77 75-74 78-69 62-66 colina A&T 71-40 72-63	E 2-3 L(A) L(A) WOT(H) W(A) L(N) • 2-0 W(H) W(H)
	North Car 3/6/80 12/4/81 3/10/81 12/28/84 12/30/95 North Car 12/6/05 1/1/09 Northeast 12/29/97	54-57 rolina Stat 63-71 67-77 75-74 78-69 62-66 rolina A&T 71-40 72-63 tern 76-39	E (N) E 2-3 L(A) L(A) WOT(H) W(A) L(N) - 2-0 W(H) W(H) T-0 W(N)
	North Car 3/6/80 12/4/81 3/10/81 12/28/84 12/30/95 North Car 12/6/05 1/1/09 Northeast 12/29/97 Northeast	54-57 colina Stat 63-71 67-77 75-74 78-69 62-66 colina A&T 71-40 72-63 ciern 76-39	E (N) E 2-3 L(A) L(A) WOT(H) W(A) L(N) 2-0 W(H) W(H) W(N) 1-0
	North Car 3/6/80 12/4/81 3/10/81 12/28/84 12/30/95 North Car 12/6/05 1/1/09 Northeast 12/29/97	54-57 rolina Stat 63-71 67-77 75-74 78-69 62-66 rolina A&T 71-40 72-63 tern 76-39	E (N) E 2-3 L(A) L(A) WOT(H) W(A) L(N) - 2-0 W(H) W(H) T-0 W(N)
	North Car 3/6/80 12/4/81 3/10/81 12/28/84 12/30/95 North Car 12/6/05 1/1/09 Northeast 12/29/97 Northeast 12/29/90 Northern	54-57 colina Stat 63-71 67-77 75-74 78-69 62-66 colina A&T 71-40 72-63 cern 76-39 clern 73-66 Kentucky	E (N) e 2-3 L(A) L(A) WOT(H) W(A) L(N) 2-0 W(H) W(H) 1-0 W(N) a 1-0 10-4
	North Car 3/6/80 12/4/81 3/10/81 12/28/84 12/30/95 North Car 12/6/05 1/1/09 Northeast 12/29/97 Northeast 12/29/90 Northern 1/14/75	54-57 colina Stat 63-71 67-77 75-74 78-69 62-66 colina A&T 71-40 72-63 ciern 76-39 : Louisian 73-66 Kentucky 68-56	E (N) e 2-3 L(A) L(A) WOT(H) W(A) L(N) - 2-0 W(H) W(N) 1-0 W(N) a 1-0 W(A) 10-4 W(H)
	North Car 3/6/80 12/4/81 3/10/81 12/28/84 12/30/95 North Car 12/6/05 1/1/09 Northeast 12/29/97 Northeast 12/29/90 Northern 1/14/75 12/16/75	54-57 olina Stat 63-71 67-77 75-74 78-69 62-66 olina A&T 71-40 72-63 etern 76-39 ELOUISIAN 73-66 Kentucky 68-56 55-56	E (N) E 2-3 L(A) L(A) WOT(H) W(A) L(N) - 2-0 W(H) W(N) 1-0 W(N) a 1-0 W(A) 10-4 W(H) L(A)
	North Car 3/6/80 12/4/81 3/10/81 12/28/84 12/30/95 North Car 12/6/05 1/1/09 Northeast 12/29/97 Northeast 12/29/90 Northern 1/14/75 12/16/75 11/29/76	54-57 colina Stat 63-71 67-77 75-74 78-69 62-66 colina A&T 71-40 72-63 ciern 76-39 : Louisian 73-66 Kentucky 68-56	E (N) e 2-3 L(A) L(A) WOT(H) W(A) L(N) 2-0 W(H) W(N) 1-0 W(N) a 1-0 W(A) L(A) U(A) U(A) U(A) U(A) U(A) U(A) U(A) U
	North Car 3/6/80 12/4/81 3/10/81 12/28/84 12/30/95 North Car 12/6/05 1/1/09 Northeast 12/29/97 Northeast 12/29/90 Northern 1/14/75 12/16/75	54-57 olina Stat 63-71 67-77 75-74 78-69 62-66 olina A&T 71-40 72-63 tern 76-39 d. Louisian 73-66 Kentucky 68-56 55-56 60-58	E (N) E 2-3 L(A) L(A) WOT(H) W(A) L(N) - 2-0 W(H) W(N) 1-0 W(N) a 1-0 W(A) 10-4 W(H) L(A)
	North Car 3/6/80 12/4/81 3/10/81 12/28/84 12/30/95 North Car 12/6/05 1/1/09 Northeast 12/29/97 Northeast 12/29/90 Northern 1/14/75 12/16/75 11/29/76 11/29/77 2/14/77! 12/19/78	54-57 olina Stat 63-71 67-77 75-74 78-69 62-66 olina A&T 71-40 72-63 eern 76-39 Euouisian 73-66 Kentucky 68-56 55-56 60-58 83-65 60-58 83-65 83-89 53-71	E (N) e 2-3 L(A) L(A) WOT(H) W(A) L(N) 2-0 W(H) W(N) 1-0 W(N) a 1-0 W(A) 10-4 W(A) W(A) W(A) U(A) U(A) U(A) U(A) U(A) U(A) U(A) U
	North Car 3/6/80 12/4/81 3/10/81 12/28/84 12/28/84 12/30/95 North Car 12/6/05 1/1/09 Northeast 12/29/90 Northern 1/14/75 12/16/75 11/29/76 11/29/76 11/29/77 2/14/77! 12/19/78 2/11/78	54-57 olina Stat 63-71 67-77 75-74 78-69 62-66 olina A&T 71-40 72-63 tern 76-39 t Louisian 73-66 Kentucky 68-56 60-58 83-65 83-65 83-65 83-65 83-71 79-72	E (N) E 2-3 L(A) L(A) WOT(H) W(A) L(N) 2-0 W(H) W(N) 1-0 W(N) 4 10-4 W(A) U(A) W(A) U(A) U(A) U(A) U(A) U(A) U(A) U(A) U
	North Car 3/6/80 12/4/81 3/10/81 12/28/84 12/30/95 North Car 12/6/05 1/1/09 Northeast 12/29/97 Northeast 12/29/90 Northern 1/14/75 12/16/75 11/29/76 11/29/77 2/14/77! 12/19/78 1/30/79	54-57 olina Stat 63-71 67-77 75-74 78-69 62-66 olina A&T 71-40 72-63 tern 76-39 t Louisian 73-66 Kentucky 68-56 55-56 60-58 83-65 83-89 53-71 79-72 72-71	E L(N) e 2-3 L(A) L(A) WOT(H) W(A) L(N) W(H) W(H) W(H) 1-0 W(N) a 1-0 W(A) 10-4 W(A) L(A) W(A) L(A) W(A) L(A) W(A)
	North Car 3/6/80 12/4/81 3/10/81 12/28/84 12/30/95 North Car 12/6/05 1/1/09 Northeast 12/29/97 Northeast 12/29/90 Northern 1/14/75 12/16/75 11/29/76 11/29/77 2/14/77! 12/19/78 2/11/78 1/30/79 2/3/79	54-57 olina Stat 63-71 67-77 75-74 78-69 62-66 olina A&T 71-40 72-63 etern 76-39 : Louisian 73-66 Kentucky 68-56 55-56 60-58 83-89 53-71 79-72 72-71 69-71	E (N) e 2-3 L(A) L(A) WOT(H) W(A) L(N) - 2-0 W(H) W(N) a 1-0 W(N) a 1-0-4 W(A) L(A) W(A) L(B) L(CH) L(CH) W(CH) W(CH) L(CH) W(CH) W(CH) L(CH) W(CH) W(CH
	North Car 3/6/80 12/4/81 3/10/81 12/28/84 12/30/95 North Car 12/6/05 1/1/09 Northeast 12/29/97 Northeast 12/29/90 Northern 1/14/75 12/16/75 11/29/76 11/29/77 2/14/77! 12/19/78 1/30/79	54-57 olina Stat 63-71 67-77 75-74 78-69 62-66 clina A&T 71-40 72-63 etern 76-39 : Louisian 73-66 Kentucky 68-56 55-56 60-58 83-65 53-71 79-72 72-71 79-63	E (N) e 2-3 L(A) L(A) WOT(H) W(A) L(N) - 2-0 W(H) W(N) a 1-0 W(A) 10-4 W(A) W(A) U(A) W(A)
	North Car 3/6/80 12/4/81 3/10/81 12/28/84 12/30/95 North Car 12/6/05 1/1/09 Northeast 12/29/90 Northeast 12/29/90 Northern 1/14/75 12/16/75 11/29/76 11/29/77 2/14/77! 12/19/78 2/11/78 1/30/79 1/9/80	54-57 olina Stat 63-71 67-77 75-74 78-69 62-66 olina A&T 71-40 72-63 etern 76-39 : Louisian 73-66 Kentucky 68-56 55-56 60-58 83-89 53-71 79-72 72-71 69-71	E (N) e 2-3 L(A) L(A) WOT(H) W(A) L(N) - 2-0 W(H) W(N) a 1-0 W(N) a 1-0-4 W(A) L(A) W(A) L(B) L(CH) L(CH) W(CH) W(CH
	North Car 3/6/80 12/4/81 3/10/81 12/28/84 12/30/95 North Car 12/6/05 1/1/09 Northeast 12/29/97 Northeast 12/29/90 Northern 1/14/75 12/16/75 11/29/76 11/29/77 2/14/77! 12/19/78 2/11/78 2/11/78 1/30/79 2/3/79 1/9/80 2/12/80 1/6/81 2/10/81	54-57 olina Stat 63-71 67-77 75-74 78-69 62-66 olina A&T 71-40 72-63 etern 76-39 £ Louisian. 73-66 Kentucky 68-56 55-56 60-58 83-89 53-71 79-72 72-71 79-63 62-61 82-69 88-75	E (N) e 2-3 L(A) L(A) WOT(H) W(A) L(N) - 2-0 W(H) W(N) a 1-0 W(A) 10-4 W(A) W(A) L(H) L(H) W(H) W(H) W(A) W(A) W(A) W(A) W(A) W(A) W(A) W(A
	North Car 3/6/80 12/4/81 3/10/81 12/28/84 12/30/95 North Car 12/6/05 1/1/09 Northeast 12/29/97 Northeast 12/29/90 Northern 1/14/75 12/16/75 11/29/76 11/29/77 2/14/77! 12/19/76 11/29/77 2/14/77! 12/19/78 1/30/79 2/3/79 1/9/80 2/12/80 1/6/81	54-57 colina Stat 63-71 67-77 75-74 78-69 62-66 colina A&T 71-40 72-63 ctern 76-39 ctern 73-66 Kentucky 68-56 50-58 83-89 53-71 79-72 72-71 69-71 79-63 82-69	E L(N) e 2-3 L(A) L(A) WOT(H) W(A) L(N) W(H) W(H) 1-0 W(N) a 1-0 W(A) W(H) L(A) W(A) L(A) W(A) L(B) W(A) L(C) W(A)
	12/11/92 North Car 3/6/80 12/4/81 3/10/81 12/28/84 12/30/95 North Car 12/6/05 1/1/09 Northeast 12/29/97 Northeast 12/29/90 Northern 1/14/75 12/16/75 11/29/76 11/29/76 11/29/78 2/11/78 1/30/79 2/3/79 1/9/80 2/12/80 1/6/81 2/10/81 11/26/90	54-57 olina Stat 63-71 67-77 75-74 78-69 62-66 olina A&T 71-40 72-63 tern 76-39 t Louisian 73-66 Kentucky 68-56 60-58 83-89 53-71 79-72 72-71 69-71 79-63 62-61 82-69 88-75 97-79	E (N) e 2-3 L(A) L(A) WOT(H) W(A) L(N) 2-0 W(H) W(N) a 1-0 W(A) 10-4 W(A) W(A) L(H) W(A) L(H) W(A) W(A) L(H) W(A)
	12/11/92 North Car 3/6/80 12/4/81 3/10/81 12/28/84 12/30/95 North Car 12/6/05 1/1/09 Northeast 12/29/97 Northeast 12/29/90 Northern 1/14/75 12/16/75 11/29/76 11/29/77 2/14/77! 12/19/78 2/11/78 1/30/79 2/3/79 1/9/80 2/12/80 1/6/81 1/1/26/90 Northwes	54-57 Solina Stat	E (N) e 2-3 L(A) L(A) WOT(H) W(A) L(N) - 2-0 W(H) W(N) a 1-0 W(N) a 1-0 W(A) L(A) W(H) L(A) W(A) L(H) L(H) W(A) L(H) W(A) W(A) W(A) W(A) W(A) W(A) W(A) W(A
	12/11/92 North Car 3/6/80 12/4/81 3/10/81 12/28/84 12/30/95 North Car 12/6/05 1/1/09 Northeast 12/29/97 Northeast 12/29/90 Northern 1/14/75 12/16/75 11/29/76 11/29/76 11/29/78 2/11/78 1/30/79 2/3/79 1/9/80 2/12/80 1/6/81 2/10/81 11/26/90	54-57 olina Stat 63-71 67-77 75-74 78-69 62-66 olina A&T 71-40 72-63 tern 76-39 t Louisian 73-66 Kentucky 68-56 60-58 83-89 53-71 79-72 72-71 69-71 79-63 62-61 82-69 88-75 97-79	E (N) e 2-3 L(A) L(A) WOT(H) W(A) L(N) 2-0 W(H) W(N) a 1-0 W(A) 10-4 W(A) W(A) L(H) W(A) L(H) W(A) W(A) L(H) W(A)
	North Car 3/6/80 12/4/81 3/10/81 12/28/84 12/30/95 North Car 12/6/05 1/1/09 Northeast 12/29/97 Northeast 12/29/90 Northern 1/14/75 12/16/75 11/29/76 11/29/77 2/14/77! 12/19/78 2/11/78 2/11/78 2/11/78 2/11/80 1/6/81 2/10/81 11/26/90 Northwes 12/2/95	54-57 Solina Stat	E (N) e 2-3 L(A) L(A) WOT(H) W(A) L(N) - 2-0 W(H) W(N) a 1-0 W(A) 10-4 W(A) W(A) L(H) L(H) W(A) W(A) W(A) W(A) W(A) W(A) W(A) W(A

1-0 W(A)

65-56

Ohio State		9-13
2/2/75 12/20/75 12/20/75 21/6/76 11/30/77 12/2/78 1/27/80 12/12/81 12/2/82 12/2/83 11/27/84 ! 12/30/85 12/12/86 11/29/88 11/28/89 11/28/90 11/7/92 12/21/93 12/4/94 11/29/95 12/4/96 12/3/97 11/19/98 1/6/07	66-77 60-56 50-70 58-70 70-59 90-59 69-75 73-60 73-68 74-61 70-66 80-82 86-89 107-73 94-101 81-94 59-75 67-77 66-84 68-51 92-84 51-53	L(A) W(A) L(H) W(H) W(H) L(H) W(H) W(A) W(H) L(H) L(H) L3OT(A) W(H) LOT(A) L(H) L(A) L(H) L(A) L(H) L(A) L(A) W(H) W(H)
Ohio 12/2/82	73-60	2-1 W(H)
12/28/87	98-85	W(H)
12/3/88	77-80	L(A)
Oklahoma 12/19/92	State 57-61	0-1 L(N)
Old Domin	ion	3-8
3/11/78 1/28/79 1/20/82 2/5/83 12/29/84 1/28/84 1/13/85 1/10/86 1/23/87 11/18/06 12/28/07	66-82 65-81 68-91 80-66 59-66 72-81 63-64 69-74 85-70 69-55 62-71	L(A) L(H) L(A) W(H) L(N) L(A) L(H) L(A) W(H) W(A) L(H)
Ole Miss		10-20
2/9/80 2/1/84 2/3/85 1/8/86! 1/28/87 2/2/88 1/28/89 1/27/90! 2/16/91 2/23/92 12/18/93 2/20/93 12/17/95 1/3/96 1/2/97 1/10/98 1/10/99 2/25/99 2/24/2000 2/22/01 2/7/02 1/2/3/03 2/01/04 1/16/05 1/2/96 2/16/06 2/16/06 1/14/07 2/8/07 2/1/08! 2/1/09	62-79 69-59 56-82 69-72 67-75 52-70 64-71 87-81 69-82 47-51 65-75 58-66 60-68 52-83 76-49 57-59 59-57 54-75 66-76 83-66 88-90 70-63 81-75 65-61 65-67 69-61 59-54 60-69	L(A) W(H) L(A) L(H) L(A) L(H) L(A) L(H) L(H) L(A) L(H) L(H) L(H) L(H) L(H) L(H) L(H) L(H
Oregon 3/12/80	81-86	0-1 L(A)
Oregon St 11/25/04		1-0 W(N)

Pacific		1-0	South Car		
11/29/02	77-61	W(N)	1/5/80	87-72	W(A)
B::: 1		4.0			
Pittsburgh 12/18/76	74-67	1-0	South Car 11/10/07	olina-Ups 74-59	
12/18/76	14-61	W(A)	11/10/07	74-59	W(H)
Donnordin	•	1-0	South Dak	ata State	0-1
Pepperdin 1/2/91	73-64	W(A)	11/26/04	55-57	L(N)
1/2/31	7 0-04	VV (A)	11/20/04	00-01	L(14)
Purdue		0-2	South Flor	rida	1-0
12/18/99	40-48	L(N)	1/14/83	93-65	W(H)
12/1/2000	67-87	L(H)			(,
		(/	Southern		1-0
Radford		1-0	12/21/06	70-44	W(H)
11/26/88	89-83	W(H)			
			Southern I		4-0
Rutgers		3-2	1/16/82	74-56	W(H)
1/12/80 !	97-78	W(H)	12/4/85	66-62	W(H)
1/11/81	67-69	LOT(A)	11/25/02	79-53	W(H)
2/16/83 1/17/84	89-80 74-45	W(A)	11/25/06	78-59	W(N)
11/27/04	60-74	W(H) L(N)	Southern	Micciccin	pi 1-0
11/21/04	00-74	L(IN)	12/28/01	59-44	W(N)
Saint Fran	cis (Pa)	1-0	12/20/01	00 77	44(14)
1/2/05	85-73	W(H)	Southern	Utah	1-0
, 55	-3.0	('')	1/17/90	98-39	W(H)
Sam Hous	ton State	1-0			()
11/23/01	100-55	W(N)	SW Misso	uri St.	1-1
			12/22/96	64-58	W(H)
San Franc		0-1	11/21/97	54-74	L(A)
11/29/03	67-59	L(A)			
			Spalding		1-0
Seton Hall		1-0	*1971	37-30	W
12/5/81	90-62	W(A)	Ctataan		2.0
South Alal	homo	1-0	Stetson 12/20/89	93-58	2-0 W(A)
12/30/07	66-56	W(A)	11/22/05	84-38	W(H)
12/30/07	00-00	VV(A)	11/22/03	04-30	VV(11)
South Car	olina	26-16	St. John's		2-1
1/10/79	41-66	L(H)	12/6/91	83-77	W(N)
1/3/80	61-84	L(A)	12/29/91	64-73	L(H)
1/24/81	70-65	WOT(H)	11/26/94	67-54	W(H)
3/14/81	87-69	W(N)			
2/1/82	81-91	L(A)	Syracuse		2-0
3/18/82	73-69	W(N)	3/18/81	87-63	W(H)
12/10/83	77-69	W(A)	12/21/95	83-63	W(N)
2/2/83	89-77	W(H)	T1-		4.4
12/1/84 12/3/91	75-63 75-63	W(H) W(A)	Temple 11/17/01	64-55	1-1 W(H)
12/3/91	76-55	W(H)	12/13/03	82-86	LOT(A)
1/8/94	82-63	W(A)	12/13/03	02-00	LOT(A)
3/4/94	83-80	W(N)	Tennesse	<u>.</u>	7-44
1/7/95	85-67	W(H)	1/23/76	67-70	L(A)
1/24/96	53-66	L(H)	11/13/76	53-107	L(A)
2/24/96	65-76	L(A)	1/7/77	57-82	L(H)
1/29/97	59-68	L(A)	1/28/78	90-92	L2OT(H)
2/22/97	76-52	W(H)	2/25/78	66-99	L(A)
2/8/98	87-73	W(H)	3/10/78	60-76	L(N)
2/21/98	65-67	L(A)	1/20/79	66-64	W(H)
2/11/99	78-76	W(A)	2/17/79	51-89	L(A)
2/21/99 2/13/2000	93-65 73-71	W(H)	2/2/80	83-91 65-81	LOT(H)
2/13/2000	51-64	W(H) L(A)	2/6/81 3/13/81	49-58	L(A)
2/20/2000	62-70	L(A) L(A)	1/28/82	76-81	L(N) L(A)
2/11/01	61-59	W(H)	2/18/82	61-65	L(H)
1/20/02	49-78	L(A)	2/28/82	80-74	W(H)
2/10/02	73-74	L(H)	2/9/83	85-95	L(H)
2/2/03	46-49	L(H)	2/27/83	81-69	W(A)
2/27/03	51-97	L(A)	1/25/84	63-75	L(H)
1/25/04	75-61	W(A)	2/12/84	65-67	L(A)
2/26/04	71-54	W(H)	2/13/85	66-77	L(H)
1/30/05	66-50	W(H)	1/23/85	76-72	WOT(A)
2/24/05		L(A)	1/24/86	96-82	W(H)
	47-60	1 4 / / 1 1			L(A)
1/8/06	72-60	W(H)	1/11/87	64-76	
2/9/06	72-60 75-71	W(A)	2/18/88	75-99	L(H)
2/9/06 1/4/07	72-60 75-71 59-55	W(A) W(H)	2/18/88 3/5/88	75-99 66-100	L(H) L(N)
2/9/06 1/4/07 1/28/07	72-60 75-71 59-55 56-66	W(A) W(H) L(A)	2/18/88 3/5/88 2/21/89	75-99 66-100 57-101	L(H) L(N) L(A)
2/9/06 1/4/07	72-60 75-71 59-55 56-66 66-62	W(A) W(H) L(A) W(A)	2/18/88 3/5/88 2/21/89 1/22/90	75-99 66-100 57-101 60-76	L(H) L(N) L(A) L(H)
2/9/06 1/4/07 1/28/07 1/24/08	72-60 75-71 59-55 56-66	W(A) W(H) L(A)	2/18/88 3/5/88 2/21/89	75-99 66-100 57-101	L(H) L(N) L(A)
2/9/06 1/4/07 1/28/07 1/24/08 3/2/08!	72-60 75-71 59-55 56-66 66-62 57-65	W(A) W(H) L(A) W(A) L(H)	2/18/88 3/5/88 2/21/89 1/22/90 1/12/91	75-99 66-100 57-101 60-76 70-80	L(H) L(N) L(A) L(H) L(A)
2/9/06 1/4/07 1/28/07 1/24/08 3/2/08! 2/5/09	72-60 75-71 59-55 56-66 66-62 57-65 61-47	W(A) W(H) L(A) W(A) L(H) W(H)	2/18/88 3/5/88 2/21/89 1/22/90 1/12/91 2/8/92	75-99 66-100 57-101 60-76 70-80 52-77	L(H) L(N) L(A) L(H) L(A) L(H) L(N) L(A)
2/9/06 1/4/07 1/28/07 1/24/08 3/2/08! 2/5/09	72-60 75-71 59-55 56-66 66-62 57-65 61-47	W(A) W(H) L(A) W(A) L(H) W(H)	2/18/88 3/5/88 2/21/89 1/22/90 1/12/91 2/8/92 3/8/92	75-99 66-100 57-101 60-76 70-80 52-77 80-94	L(H) L(N) L(A) L(H) L(A) L(H) L(N)

3/4/95 62-74 L(N) 1/10 1/14/96 45-60 L(H) 1/26 1/12/97 61-84 L(A) 1/23 1/18/98 65-93 L(H) 2/12 1/17/99 60-98 L(A) 1/22 1/17/99 60-98 L(A) 1/22 1/13/02000 65-71 L(H) 2/20 1/23/02000 48-77 L(A) 1/5½ 1/21/01 38-110 L(H) 2/20 1/27/01 38-83 L(A) 2/5½ 1/24/02 64-89 L(A) 1/21 1/27/01 39-83 L(A) 2/5½ 1/24/03 69-84 L(H) 1/28 1/29/04 72-81 L(H) 3/4½ 1/23/05 49-67 L(A) 1/5½ 1/23/05 49-67 L(A) 1/5½ 1/23/05 49-67 L(A) 1/5½ 1/23/08 51-79 L(A) 2/23 1/8/09 64-69 L(A) 3/6½ 2/11/07 62-84 L(A) 1/20 1/17/08 40-65 L(H) 2/12 1/3/08 51-79 L(A) 2/23 1/8/09 64-69 L(A) 3/6½ 2/11/07 65-58 W(H) 1/12 1/21/177 75-58 W(A) 1/8½ 1/22/81 88-64 W(H) 1/8½ 1/22/81 88-64 W(H) 1/7½ 1/20/05 91-54 W(H) 1/13	100.00
UT-Chattanooga 7-0 1/26 2/24/75 67-59 W 1/11 1/21/77 75-58 W(A) 1/8/8 1/30/81 82-51 W(H) 1/7/8 1/22/81 88-64 W(H) 1/7/8 3/20/05 91-54 W(H) 1/13	74 L(N) 1/10/8* 750 L(H) 1/12/88* 750 L(H) 1/12/88* 751 L(A) 1/12/88* 751 L(A) 1/12/88* 751 L(A) 1/15/85* 751 L(A) 1/16/89* 752 L(A) 1/16/89* 753 W(H) 1/17/90* 754 L(A) 1/16/89* 755 L(A) 1/20/9* 755 L(H) 2/23/93* 759 L(A) 3/6/93*
3/19/09 81-76 WOT(H) 1/10	a 7-0 1/26/9: 99 W 1/11/9(88 W(A) 1/8/97 61 W(H) 1/7/98 64 W(H) 1/7/99 44 W(H) 1/13/2(99 W(N) 1/11/0
UT-Martin 3-0 1/19 1/22/77 63-56 W(A) 2/9/0 11/22/98 90-60 W(A) 1/08 12/28/99 93-55 W(H) 3/4/0 Tennessee State 3-0 2/23 1/15/87 91-65 W(H) 2/1/0	3-0 1/19/03 36 W(A) 2/9/03 30 W(A) 1/08/0 3/4/04 1/27/03 e 3-0 2/23/04 3/5 W(H) 2/1/07
12/22/05 105-45 W(H) 2/8/0 Tennessee Tech 7-6 12/6/75 71-79 L(A) 12/3 1/22/75 Forfeit W	45 W(H) 2/8/09 h 7-6 Villan 79 L(A) 12/30/9 eit W
12/5/77 69-89 L(A) 12/1 1/22/77 69-92 L(A) 2/21/78 81-72 W(H) Virg 1/9/82 72-55 W(A) 2/29 1/10/83 102-67 W(H) 2/19	70 W(H) 7/37/0 19 L(A) 12/16/0 12 L(A) Virgin 15 W(A) 2/29/88 667 W(H) 2/19/88
12/7/87 78-69 W(H) 12/3 2/7/89 68-88 L(A) 12/3	9 LOT(A) Wake 9 W(H) 12/30/0 8 L(A) 12/31/0
3/17/78 60-75 L(N) 11/24/07 60-72 L(N) Was	75 L(N) 11/30/0 72 L(N) Wash 11/10/0
Toledo 2-1 Wes 3/24/90 85-76 W(N) *277 11/25/95 88-76 W(H) *197 12/7/96 54-80 L(A) 1974 Union College 1-0 3/4/7	2-1 **1922-** 6
UCLA 1-4 3/57 1/6/78 72-97 L(A) 1/24 1/2/21/81 83-72 W(H) 2/21 1/2/28/94 65-74 L(A) 1/14 1/1/29/98 54-64 L(N) 2/23	3/4/77 1/30/78 2/8/78 37 L(A) 1/24/79 72 W(H) 2/21/79 74 L(A) 1/14/80 64 L(N) 2/23/80

Vanderbilt		12-26
7/10/81 1/126/82 1/123/83 2/12/83 1/122/84 2/20/84 1/5/85 2/20/85 2/15/86 1/21/87 1/28/88 3/4/88 1/6/89 1/7/90 1/20/91 2/12/92 2/23/93 3/6/93 1/12/94 3/5/94 1/26/95 1/11/96 1/8/97 1/7/98 1/7/99 1/13/2000 1/11/01 1/10/02 2/21/02 1/19/03 1/08/04 3/4/04 1/27/05 2/23/06 2/1/107 2/14/08 2/8/09	84-61 86-76 106-85 80-71 74-77 89-70 58-57 73-78 79-70 74-71 68-83 70-79 80-63 67-93 52-65 61-68 56-83 67-72 53-82 53-58 54-65 54-64 70-69 55-60 61-91 55-60 61-91 57-73 50-84 63-85 41-60 67-73 55-65 41-60 67-73 55-65 41-60 67-73 55-63 49-66 62-72	W(H) W(A) W(A) W(H) L(A) W(H) L(A) W(H) W(A) W(H) L(A) W(H) L(A) W(H) L(A) L(A) L(A) L(B) L(A) L(B) L(B) L(B) L(B) L(B) L(B) L(B) L(B
Villanova 12/30/96	63-54	1-0 W(A)
Virginia Co 1/31/01 12/16/01	57-67 66-61	ealth 1-1 L(H) W(A)
Virginia Te 2/29/88 2/19/89	80-79 66-75	1-1 W(H) L(A)
Wake Fore 12/30/04! 12/31/05		1-1 W(H) L(A)
Washingto 11/30/02	on 56-88	0-1 L(A)
Washingto	on State 80-51	1-0 W(H)
Western K *1922-23 *2/7/24 *1973-74 1974-75 1/16/76 3/4/76 2/11/77 1/30/78 2/8/78 3/5/78 1/24/79 2/21/79 1/14/80 2/23/80 1/13/81 2/16/81 12/11/87 1/24/89 12/11/91 1/119/93	19-27 18-8 72-44 77-56 39-74 69-71 76-66 63-71 82-84 73-52 61-49 99-43 82-64 77-70 95-72 56-80 75-79 67-66 62-60	15-14 L(A) W(H) W(N) W(H) L(A) L(H) W(H) L(A) W(H) W(H) W(H) W(H) W(H) W(H) W(H) W(H

6)))))	12/10/93 12/11/94 12/5/95 1/14/97 12/8/97 12/1/99 12/8/01	77-82 48-64 61-81 79-73 66-64 75-48 79-84	LOT(A) L(H) L(A) W(H) WOT(A) W(H)
	12/7/02 12/22/03 11/30/07! 12/4/08	83-88 76-63 74-78 57-66	L(A) L(H) W(A) LOT(H) L(A)
)	Western Mi 12/22/85 11/23/96	84-60 61-44	2-0 W(H) W(A)
))	West Virgin 12/13/75	nia AAU 50-40	1-0 W(H)
)))	West Virgin 11/25/84 12/12/92 3/28/05	70-63 73-63 75-80	W(H) W(N) L2OT(H)
)	Wichita Sta 11/29/91 12/20/98	79-58 58-51	2-0 W(H) W(A)
)	William & N 12/4/07	/lary 75-44	1-0 W(H)
)	Winthrop 1/3/2000	94-39	1-0 W(H)
)))	Wisconsin 3/22/07 3/22/09	61-67 45-49	0-2 L(A) L(A)
)	Wofford 1/7/08	67-57	1-0 W(H)
1 () () () () () () () () () () () () ()	Xavier 12/31/99 12/6/2000 12/10/03 12/28/04 3/24/05 1/1/08 12/2/08	67-68 62-80 60-75 67-75 67-62 46-51 44-67	1-6 L(H) L(A) L(H) L(A) W(H) L(H) L(A)
) 1)	Yale 11/28/08	87-82	1-0 W(N)
) 1)	Note: Varsit 1974-75 seas		ls begin in
<u>)</u>	* Denotes ga 1974-75; ! played in Ru	Denote	s games
1			

WILDCATS

HISTORY

Valdosta State 11/27/83 89-

W(H)



UK IN THE SEC TOURNAMENT

Kentucky in the **SEC Tournament** (1980-2009)

SEC Tournament Record: 20-30 (.400) First Round Games: 10-11 (.476) Quarterfinal Games: 7-12 (.368) Semifinal Games: 1-6 (.142) Championship Games: 1-0 (1.000) SEC Championship Titles: 1 - 1982

UK vs. SEC Tournament Field

(UK 80, UT 74)

vs. Alabama:	4-0
vs. Arkansas:	2-1
vs. Auburn:	1-5
vs. Florida:	3-2
vs. Georgia:	1-6*
vs. LSU:	2-7
vs. Ole Miss:	1-1
vs. Mississippi State:	3-2
vs. South Carolina:	1-0
vs. Tennessee:	1-3
vs. Vanderbilt:	1-3

Note: Kentucky has compiled a 20-30 (.400) record in SEC Tournament action. The SEC lists Kentucky's record as 20-29 all-time. However, that record does not include a consolation game played in 1981 against Georgia.

*Includes 1981 consolation game vs. Georgia

Team Records

Most Points In a Game UK: 106 vs. Mississippi State 1/30/1981 Opp: 100 (Tennessee) 3/5/1988

Fewest Points In a Game

UK: 40 vs. Georgia 3/2/2007 Opp: 50 (Georgia) 3/7/2008

Most Rebounds UK: 57 vs. Arkansas 3/6/1992 Opp: 61 (Florida) 3/2/1990

Fewest Rebounds

UK: 25 vs. LSU 3/4/2006 and vs. Alabama 2/26/1982 Opp: 26 (Mississippi State) 2/28/2002

Highest Field Goal Percentage UK: 66.7% vs. Mississippi State 1/30/1981 Opp: 58.0% (LSU) 3/1/2001

Lowest Field Goal Percentage

UK: 20.0% vs. Georgia 3/2/2007 Opp: 27.4% (Ole Miss) 2/24/1999

Highest Free Throw Percentage UK: 90.5% vs. Vanderbilt 3/5/1994

Opp: 93.3% (Auburn) 3/3/2005

Lowest Free Throw Percentage UK: 30.4% vs. Florida 3/2/1990

Opp: 40.0% (Mississippi State) 2/23/1985

lighest 3-Point Field Goal Percentage

UK: 62.5% vs. Vanderbilt 3/4/1988 Opp: 77.8% (UGA) 3/5/2009

Lowest 3-Point Field Goal Percentage

UK: 0.0% vs. LSU 3/1/2001 Opp: 0.0% (Tennessee) 3/4/1995

Field Goals Made

UK: 37 vs. Alabama 2/26/1982 Opp: 37 (Tennessee) 3/5/1988

SEC TOURNAMENT RECORDS

Field Goals Attempted

UK: 85 vs. Alabama 3/7/1992 Opp: 82 (Tennessee) 3/5/1988

3-Point Field Goals Made UK: 10 vs. Auburn 3/3/1995

Opp: 12 (South Carolina) 3/4/1994

3-Point Field Goals Attempted

UK: 23 vs. Alabama 3/7/1992 Opp: 33 (South Carolina) 3/4/1994

Free Throws Made
UK: 30 vs. LSU 2/26/1999 Opp: 24 (Georgia) 3/2/2007, (South Carolina) 3/4/1994, (Florida) 3/2/1990 and (Tennessee) 3/5/1988

Free Throws Attempted UK: 40 vs. LSU 2/26/1999

Opp: 34 (Georgia) 2/27/1999

UK: 29 vs. LSU 2/27/1982 Opp: 29 (Tennessee) 3/28/1982

Steals
UK: 14 vs. LSU 2/26/1999 and Auburn 1/31/1981 Opp: 13 (Alabama) 3/7/1992

Blocked Shots

UK: 8 vs. LSU 2/26/1999 Opp: 9 (Vanderbilt) 3/4/2004; (UGA) 3/5/2009

Turnovers- High
UK: 25 vs. Mississippi State 2/23/1985 Opp: 26 (Alabama) 3/2/2000

Turnovers- Low

UK: 8 vs. Vanderbilt 3/4/1988 Opp: 7 (Tennessee) 3/5/1988

Tennessee (QF)

Margin of Victory 24 vs. Auburn 3/4/1995 and MSU 1/30/1981

62-74

Margin of Defeat

34 (Tennessee) 3/5/1988

Individual Records By Kentucky

Valerie Still vs. LSU 2/27/1982

Rebounds

Jennifer Humphrey vs. Arkansas 3/1/2007

Field Goals Made

Valerie Still vs. Tennessee 2/28/1982 Valerie Still vs. Mississippi State 13 1/30/1981

Field Goals Attempted

Jodie Whitaker vs. Tennessee 3/5/1988

Free Throws Made

Stacey Reed vs. South Carolina 3/4/1994

Free Throws Attempted
14 Stacey Reed vs. South Carolina 3/4/1994

3-Point Goals Made

Sara Potts vs. Auburn 3/6/2003

3-Point Goals Attempted

Shaunda Roberts vs. Auburn 3/1/1996

Patty Jo Hedges vs. LSU 2/27/1982

Leslie Nichols vs. LSU 3/1/1986

Valerie Still vs. Auburn 1/31/1981

Blocked Shots

Valerie Still vs. Tennessee 1/31/1981

Turnovers

Sandy Harding vs. Georgia 3/8/1987 Laurie Hudgens vs. Mississippi State 2/23/1985

Individual Records By Opponents

Points

Seimone Augustus (LSU) 3/4/2006

Rebounds

Lori Monroe (Auburn) 3/3/1983

Field Goals Made

Sonya Meadows (Mississippi State) 1/30/1981 Seimone Augustus (LSU) 3/4/2006

Field Goals Attempted

Daisy Casher (MSU) 2/23/1985

Free Throws Made

Shannon Johnson (South Carolina) 3/4/1994

Free Throws Attempted
17 Shannon Johnson (South Carolina) 3/4/1994

3-Point Goals Made

Betsy Harris (Alabama) 3/7/1992

3-Point Goals Attempted 12 Christi Timmons (USC) 3/4/1994

Assists

12 Lea Henry (UT) 2/28/1982

Steals

Tan White (Miss. State) 2/28/2002 Blades (Vanderbilt) 3/5/1994 Niesa Johnson (Alabama) 3/7/1992

Laura Quillian (MSU) 1/30/1981

Blocked Shots

Carla Thomas (Vanderbilt) 3/4/2004

Turnovers
10 Bonita Branch (LSU) 3/1/1986

KENTUCKY'S SEC TOURNAMENT HISTORY

10 Tea	ım Format	UK Seed			
1980	Knoxville		Alabama (QF)	77-69	W
			Ole Miss (SF)	62-79	L
1981	Baton Rou	ge	Miss. State (QF)	106-82	W
			Auburn (SF)	66-70	L
			Georgia (Con.)	62-72	L
1982	Lexington		Florida (1st)	89-87	W
			Alabama (QF)	82-76	W
			LSU (SF)	85-71	W
			Tennessee (F)	80-74	W
1983	Knoxville	E2	Auburn (QF)	70-85	L
1984	Athens	E3	LSU (QF)	81-91	L
1985	Lexington	E4	Miss. State (1st)	55-58	L
1986	Athens	6	LSU (QF)	66-67	L
1987	Albany	7	Florida (1st)	75-53	W
			Georgia (QF)	64-67	L
1988	Albany	10	Vanderbilt (1st)	75-67	W
			Tennessee (QF)	66-100	L
1989	Albany	8	Florida (1st)	64-67	L
1990	Albany	8	Florida (1st)	54-70	L
1991	Albany	5	LSU (QF)	79-96	L

nt 12 Team Format LIK Seed

Cullel	it iz reamironna	LUNG	eeu		
1992	Albany	6	Arkansas (1st)	79-63	W
			Alabama (QF)	95-87	W
			Tennessee (SF)	84-90	L
1993	Chattanooga	6	Miss. State (1st)	84-73	W
			Vanderbilt (QF)	61-68	L
1994	Chattanooga	7	South Carolina (1st)	83-80	W
			Vanderbilt (QF)	67-72	L
1995	Chattanooga	9	Auburn (1st)	75-51	L

			1011100000 (&1)	02 11	_
1996	Chattanooga	12	Auburn (1st)	43-58	W
1997	Chattanooga	10	Arkansas (1st)	60-71	L
1998	Columbus	8	Miss. State (1st)	48-67	L
1999	Chattanooga	7	Ole Miss (1st)	75-59	W
	-		LSU (QF)	81-71	W
			Georgia (SF)	62-68	L
2000	Chattanooga	9	Alabama (1st)	67-63	W
	-		Georgia (QF)	45-63	L
2001	Memphis	12	LSU (1st)	57-72	L
2002	Nashville	12	Miss. State (1st)	75-72	W
			LSU (QF)	62-74	L
2003	N. Little Rock	9	Auburn (1st)	62-68	L
2004	Nashville	11	Vanderbilt (1st)	41-60	L
2005	Greenville	10	Auburn (1st)	57-62	L
2006	N. Little Rock	4	Florida (QF)	88-70	W
			LSU(SF)	52-79	L
2007	Duluth, Ga.	7	Arkansas (1st)	72-57	W
			Georgia (QF)	40-72	L
2008	Nashville	4	Georgia (QF)	57-50	W
			LSU (SF)	49-66	L
2009	N. Little Rock	10	Georgia (1st)	64-82	L
			- ' '		

UK IN THE NCAA TOURNAMENT

Team Records

Most Points In a Game

UK: 98 vs. Nebraska 3/13/1999 Opp: 92 (Nebraska) 3/13/1999

Fewest Points In a Game

UK: 60 vs. Louisiana Tech 3/20/1982 Opp: 59 (Chattanooga) 3/18/2006

Most Rebounds

UK: 47 vs. Illinois 3/14/1982 Opp: 50 (South Carolina) 3/18/1982

Fewest Rebounds

UK: 25 vs. Louisiana Tech 3/20/1982 Opp: 30 (Drake) 3/12/1985

Highest Field Goal Percentage

UK: 59.1% (39-of-66) vs. Illinois 3/14/1982 Opp: 64.6% (31-of-48) (Indiana) 3/18/1983

Lowest Field Goal Percentage

UK: 32.8% vs. UCLA 3/15/1999 Opp: 38.1% (24-of-63) (Chattanooga) 3/18/2006

Highest Free Throw Percentage

UK: 100% (4-of-4) vs. Michigan State 3/20/2006 Opp: 91.4% (32-of-35) (UCLA) 3/15/1999

Lowest Free Throw Percentage

UK: 0.0% (0-1) (Drake) 3/12/1986 Opp: 28.6% (6-21) (Louisiana Tech) 3/20/1982

Highest 3-Point Field Goal Percentage

UK: 41.7% (5-of-12) vs. Nebraska 3/13/1999 Opp: 45.5% (5-of-11) (Nebraska) 3/13/1999

Lowest 3-Point Field Goal Percentage

UK: 11.1% (1-of-9) vs. Chattanooga 3/18/2006 Opp: 22.2% (6-of-27) (Chattanooga) 3/18/2006

Field Goals Made

UK: 39 vs. Illinois 3/14/1982 Opp: 38 (Louisiana Tech) 3/20/1982

Field Goals Attempted

UK: 75 vs. Indiana 3/18/1983 Opp: 80 (Illinois) 3/14/1982

3-Point Field Goals Made

UK: 7 vs. Michigan State 3/20/2006 Opp: 6 (Chattanooga) 3/18/2006

3-Point Field Goals Attempted

UK: 23 vs. UCLA 3/15/1999 Opp: 27 (Chattanooga) 3/18/2006

Free Throws Made

UK: 31 vs. Nebraska 3/13/1999 Opp: 32 (UCLA) 3/15/1999

Free Throws Attempted

UK: 40 vs. Nebraska 3/13/1999 Opp: 35 (Nebraska) 3/13/1999 and UCLA 3/15/1999

Assists

UK: 27 vs. Drake 3/12/1986 Opp: 24 (Louisiana Tech) 3/20/1982

Steals

UK: 12 vs. South Carolina 3/18/1982 and Nebraska 3/13/1999 Opp: 17 (Illinois) 3/14/1982

Blocked Shots

UK: 7 vs. Michigan State 3/20/2006 Opp: 5 (Indiana) 3/18/1983

Turnovers- High

UK: 24 vs. Illinois 3/14/1982 and Nebraska 3/13/1999 Opp: 26 (South Carolina) 3/18/1982

Turnovers- Low

UK: 12 vs. South Carolina 3/18/1982 Opp: 13 (Drake) 3/12/1986 and (Michigan State) 3/20/2006

Largest Margin of Victory

10 vs. Chattanooga 3/18/2006

Largest Margin of Defeat

24 (UCLA) 3/15/1999

Individual Records By Kentucky

Points

Lea Wise vs. Illinois 3/14/1982

Rebounds

- 13 Valerie Still vs. Illinois 3/14/1982
- Valerie Still vs. South Carolina 3/18/1982
- 13 Valerie Still vs. Indiana 3/18/1983

Field Goals Made (10 or more made)

15 Lea Wise vs. Illinois 3/14/1982

Field Goals Attempted

23 Valerie Still vs. South Carolina 3/18/1982

Free Throws Made

9 Jennifer Humphrey vs. Chattanooga 3/18/2006

Free Throws Attempted

14 Valerie Still vs. Indiana 3/18/1983

3-Point Goals Made

- 3 Erica Jackson vs. Nebraska 3/13/1999
- 3 Carly Ormerod vs. Michigan State 3/20/2006

3-Point Goals Attempted

9 Jenny Pfeiffer vs. Michigan State 3/20/2006

Assists

13 Patty Jo Hedges vs. Illinois 3/14/1982

Steals

- Patty Jo Hedges vs. South Carolina 3/18/1982
- Leslie Nichols vs. Drake 3/12/1986
- 4 Erica Jackson vs. UCLA 3/15/1999

Blocked Shots

B Eleia Roddy vs. Michigan State 3/20/2006

Turnovers

D Lea Wise vs. Louisiana Tech 3/20/1982

OUTLOOK

STAFF

HONORS

=

Individual Records By Opponents

Points

35 Wanda Ford (Drake) 3/12/1986

Rebounds

9 Sheila Foster (South Carolina) 3/18/1982

Field Goals Made

15 Wanda Ford (Drake) 3/12/1986

Field Goals Attempted

- 22 Wanda Ford (Drake) 3/12/1986
- Nicole Kubik (Nebraska) 3/13/1999

Free Throws Made

15 Maylana Martin (UCLA) 3/15/1999

Free Throws Attempted

15 Maylana Martin (UCLA) 3/15/1999

3-Point Goals Made

- 3 Nicole Kubik (Nebraska) 3/13/1999
- 3 Melaine Pearson (UCLA) 3/15/1999
- 3 Brooke Hand (Chattanooga) 3/18/2006

3-Point Goals Attempted

- 8 Nicole Kubik (Nebraska) 3/13/1999
- Brooke Hand (Chattanooga) 3/18/2006

Assists

- 7 Angela Turner (Louisiana Tech) 3/20/1982
- 7 Linda Cunningham (Indiana) 3/18/1983
 - 7 Erica Gomez (UCLA) 3/15/1999

Steals

8 Kendra Gantt (Illinois) 3/14/1982

Blocked Shots

- 3 Brantley Southers (South Carolina) 3/18/1982
- 3 Deb McClurg (Indiana) 3/14/1983
- Wanda Ford (Drake) 3/12/1986

Turnovers (4 or more turnovers)

7 Sharon Rivers (South Carolina) 3/18/1982

Hoops

UK IN THE WNIT

Team Records

Most Points in a Game

UK: 92 vs. Kansas 3/16/1978 Opp: 87 (Kansas) 3/16/1978

Fewest Points in a Game

UK: 45 vs. Wisconsin 3/22/2009 Opp: 49 (Wisconsin) 3/22/2009

Most Points in a Half

UK: 45 vs. Ball State 3/19/07 Opp: 42 (Long Beach St.) 3/18/1978

Fewest Points in a Half

UK: 16 vs. Wisconsin 3/22/2009 Opp: 19 (Wisconsin)3/22/2009

Most Rebounds in a Game

UK: 53, twice, last vs. Middle Tennessee 3/21/08 Opp: 54 (Wisconsin) 3/22/2007

Fewest Rebounds in a Game

UK: 30 vs. Texas 3/17/1978 Opp: 26 (Chattanooga) 3/20/2005

Highest Field Goal Pct.

UK: 59.3 vs. Chattanooga 3/20/2005 Opp: 47.0 (Ball State) 3/19/2007

Lowest Field Goal Pct.

UK: 27.5 vs. Wisconsin 3/22/2009 Opp: 30.6 (Wisconsin) 3/22/2007

Highest Free-Throw Pct.

UK: 100.0 vs. Chattanooga 3/20/2005 Opp: 90.0 (Xavier) 3/24/2005

Lowest Free-Throw Pct.

UK: 64.9 vs. West Virginia 3/28/2005 Opp: 56.3 (Texas) 3/17/1978 & (Wisconsin) 3/22/2009

Highest 3-Point Pct.

UK: 100.0 vs. Maine 3/22/1990 Opp: 47.8 (West Virginia) 3/28/2005

Lowest 3-Point Pct.

UK: 0.00 vs. Miami 3/23/1990 Opp: 22.2 [2-of-9] (Wisconsin) 3/22/2009

Most Field Goals Made

UK: 35 vs. Chattanooga 3/20/2005 Opp: 33 (Texas) 3/17/1978

Most Free-Throws Made

UK: 26 vs. Toledo 3/24/1990 Opp: 26 (Wisconsin) 3/22/2007

Most 3-Pointers Made

UK: 10 vs. Chattanooga 3/20/2005 Opp: 11 (West Virginia) 3/28/2005

Most Assists

UK: 23 vs. Chattanooga 3/20/2005 Opp: 22 (Ball State) 3/19/2007

Most Steals

UK: 10, three times - vs. Toledo 3/24/1990, Wisconsin 3/22/2007, Chattanooga 3/19/2009 Opp: 12 (Middle Tennessee) 3/21/2008

Most Blocks

UK: 10 vs. James Madison 3/26/2008 Opp: 6 (Maine) 3/22/1990 and (Marquette) 3/30/08

Most Turnovers

UK: 28 vs. Middle Tennessee 3/21/2008 Opp: 21 (Wisconsin) 3/22/2007

Fewest Turnovers

UK: 7 vs. Ball State 3/19/2007 Opp: 10 (Wisconsin) 3/22/2009

UK Individual Records in the WNIT

Most Points

32 Sara Potts vs. Chattanooga 3/20/2005

Most Field Goals Made

12 Sara Potts vs. Xavier 3/24/2005

Most Field Goals Attempted

23 Samantha Mahoney vs. James Madison 3/26/2008

Most Three-Pointers Made

7 Sara Potts vs. Chattanooga 3/20/2005

Most Three-Pointers Attempted

14 Sara Potts vs. Chattanooga 3/20/05

Best Three-Point Shooting Percentage (min. 6 attempts)

.625 Sam Mahoney (5-of-8) vs. James Madison 3/26/08

Most Free Throws

8 Kristi Cushenberry vs. Toledo 3/24/1990

Best Free Throw Shooting Percentage (min. 10 attempts)

.900 Sam Mahoney (9-of-10) vs. Ball State 3/19/07

Most Rebounds

16 Lydia Watkins vs. Middle Tennessee 3/21/2008

Most Offensive Rebounds

7 Victoria Dunlap vs. James Madison 3/26/08

Most Defensive Rebounds

11 Victoria Dunlap vs. MTSU 3/21/08

Most Assists

11 Carly Ormerod vs. Ball State 3/19/07

Most Steals

4 (three times) last Chelsea Chowning vs. Marquette 3/30/08



Last season, UK defeated Chattanooga in overtime, 81-76, in the first round of the WNIT. It marked Kentucky's fifth consecutive appearance in a post season tournament.

HISTORY & TRADITION



KENTUCKY WOMEN'S BASKETBALL



WOMEN'S BASKETBALL TIMELINE



Kentucky women's basketball has been recognized as having a spirited and winning tradition. It was in the early 1900s that women began playing the new game on "Miss Nettie's Lawn" in Lexington ... and so the tradition continues.

1902 — The very first University of Kentucky basketball team was organized. Women's basketball begins on the UK campus with its first game on Feb. 21, 1903.

1924 — The 1924 team, coached by Bart Peak, swept its 10-game schedule and claimed not only the championship of Kentucky, but the championship of the South.


1924 — The University Senate passed a bill to abolish women's basketball in part because according to state politicians basketball had proven to be a strenuous sport for boys and therefore was too strenuous for girls.

(Left:) The 1906 UK women's basketball team, then known as Kentucky State College. The team, coached by Thomson Bryant, played only one game vs. Georgetown and fell, 15-14.

(Below:) The 1924 team claimed the Championship of the South after defeating Peabody and Chattanooga.







at UK once again began playing intercollegiate games.

1974 — Women's basketball finally reached varsity status. Sue Feamster was named the first coach. She guided that first squad to a 16-9 record. The team is given the nickname "Lady Kats."

reins to Debbie Yow, who compiled a 79-40 record in four seasons from 1976-1980. In 1979, Yow recruited Valerie Still, Lea Wise and Patty Jo Hedges, one of the best recruiting classes in UK women's basketball history.

Sue Feamster coached UK from 1971-74 before it gained varsity status.





1977 — Lady Kat starting center Pam Browning became an All-American and compiled 1,598 points in her collegiate career. She ranks as the third-leading scorer at UK to this day.

1979 — The Lady Kats upset second-ranked Tennessee, 66-64, before 4,500 fans in Memorial Coliseum. The attendance got a big boost when the much-anticipated game between the school's men's teams later that evening was canceled because of snow.



Terry Hall arrived at UK in 1980 and was named the Kentucky Women's Intercollegiate Conference Coach of the Year in her first season at UK.




Memorial Coliseum hosted the largest crowd ever to attend a women's college basketball game in 1983.

1980 — Terry Hall became the third head coach of the Lady Kats.

1982 — Lea Wise hit 15-of-16 outside shots against Illinois in an NCAA playoff game, helping the Cats win 88-80. Wise, a Lexington product, also led the team in autograph and photo requests because of her flashy and productive court play and her resemblance to actress Farrah Fawcett.

1982 — The Cats captured the SEC Tournament title for the first time in school history with an 80-74 victory over Tennessee. Following the game, the huge home crowd stormed the court in a celebration that lasted nearly 30 minutes.

1983 — With the talented trio of Hedges, Still and Wise, Kentucky was ranked fourth twice during the '82-83 season and broke the national record for attendance at a women's collegiate game when 10,622 fans saw the Cats defeat Old Dominion, 80-66, in Memorial Coliseum on Feb. 5, 1983.





In her third year, Sharon Fanning led UK to an impressive 23-8 record, into the top-25 poll and won three tournament titles ('90).

1983 — Valerie Still became the all-time leading scorer (among men and women) in Kentucky basketball history with 2,763 points in 119 games, a record that still stands.

1986 — Kentucky served as the host to the NCAA women's Final Four in Rupp Arena.

1987 — Sharon Fanning is named the fourth head coach of the Lady Kats.

1987 — The three-point goal is introduced to the women's game, proving to be an integral part of

Kentucky basketball history for years to come.

1990 — Under thirdyear coach Sharon Fanning, UK compiled a 23-8 record, edged into the top 25, and won three tournament titles, including an 85-76 come-from-behind victory over Toledo in the NWIT Championship. **1991** — One year after winning the NWIT, UK made its first NCAA appearance since 1985-86.

1991 — UK scores one of the biggest upsets in the program's history with a 67-66 victory over intrastate rival and eventual NCAA runner-up Western Kentucky in Bowling Green.

Fanning arrived at courtside of the NWIT finals in Amarillo, Texas in a blue Texas-style leather jacket, white leather pants and Kentucky blue boots, surprising the crowd and her own team. KENTUCKY

STAFF








Togetherness proved to be a successful formula in 1991 as UK posted a 20-9 record and made its first appearance in the NCAA Tournament since 1985-86.



1992—Kentucky lands Becky McKinley, the first "Miss Kentucky Basketball" signee for Sharon Fanning, and UK also signed Kentucky native Christina Jansen, who was named Kentucky's Gatorade and USA Today Player of the Year.

1993—UK re-enters the AP Poll at No. 24 after claiming the Lady Kat Invitational title.



UK's Stacey Reed helped USA Basketball's Jones Cup team to a gold medal in Taiwan in 1994.



1995 — Stacey Reed and Chrissy Roberts are members of Gold Medal squads during the summer; Reed with USA Basketball's Jones Cup team and Roberts with the U.S. Olympic Festival South squad.

1995 — Bernadette Locke-Mattox is chosen as the fifth head coach of the Cats.

1995 — Stacey Reed graduates after four successful seasons at UK, leading the Cats in scoring both her junior and senior seasons, and assists and steals during all four years at Kentucky. Reed also broke UK's all-time career steals record with 309, which still stands.

1998 — Mattox is chosen to be an assistant coach for the USA Basketball World Championship team.

1999 — The Cats turned heads by charting more than 20 wins for the first time in nine years and defeating three ranked opponents. After reaching the semifinals of the SEC Tournament, the Cats beat Nebraska in the first round of the NCAA Tournament before falling to UCLA in the second round.

1999 — Erica Jackson hit a jumper to upset South Carolina 78-76 in Columbia, the first time in five years UK had won a game there. The shot earned Compaq's "Play of the Week" and "Play of the Year" awards.

The Cats shucked the Nebraska Cornhuskers, 98-92, in the first round of the 1999 NCAA Tournament West Region in Los Angeles, Calif. UK scored a record-breaking 64 second-half points.





OPPONENTS





Valerie Still is the leader among all Wildcats for career scoring (2,763) and rebounding (1,525). Her jersey was the first to be retired for a female at UK.



1999 — UK celebrates 25 years of varsity women's basketball.

2000 — Shantia Owens becomes the first player from UK to be taken in the WNBA draft, selected 53rd by the Phoenix Mercury.

2000 — Tiffany Wait broke a school record for most games played with 122, also surpassing Jodie Whitaker on the Cats' all-time scoring list with 1,445

2001 — The Wildcats took a summer tour of France and Switzerland and returned home with an unblemished 5-0 record.

2003 — Valerie Still's jersey is retired at halftime of the UK-Alabama game at Memorial Coliseum, marking the first time in school history that a woman's jersey was retired.

2003 — After 18 seasons as an assistant coach at Tennessee, Mickie DeMoss is named the sixth head coach of the UK women's basketball team.

Tiffany Wait is UK's eighth all-time leading scorer with 1,445 points. She holds the school record for most games played in a career with 122.





2003 — Within months of her hire, Mickie DeMoss and her staff hit the recruiting trail and signed one of the most highly touted recruiting classes in school history. Many dubbed the 6th-ranked class as the "Fab Five".

2003 — Coach Mickie DeMoss earned her first win as the head coach at Kentucky as the Wildcats downed IPFW, 79-59, on Nov. 21, 2003.

2004 — Kentucky celebrates 30 years of varsity women's basketball.

2004 — Junior Sara Potts broke the school record for most three-pointers made in a career (190) and single game (7).

2004 — Senior and Kentucky native Selia "SeSe" Helm ended her UK career etched in the record book in three different categories: scoring (5th), rebounding (8th) and field goals (3rd).


2004 — Enthusiasm generated by the hiring of the wildly popular Mickie DeMoss, combined with a brilliant and well-funded marketing plan, resulted in a staggering fan craze. Kentucky fans bought tickets at an unprecendented rate. UK ranked No. 1 nationally in increased attendance (3,488 more than the



2002-03 average), ranked No. 2 (behind perennial power Tennessee) in Southeastern Conference attendance, and was 16th nationally (5,182) in attendance average.

2004 — The Cats moved into second place in the all-time single-season attendance total when 8,429

fans witnessed UK vs. No. 1 Tennessee on January 29, 2004. UK drew 41,000 fans in 19 home games during the 1981-82 season when the Cats won the SEC title and attendance was at an all-time high. The 2003-04 Cats brought in a school-record 72,553 fans in just 14 home games.



STAFF







Sara Potts concluded her illustrious career as the only player in UK women's basketball history to hit 200 or more three-pointers in a career.

2004 — Sara Potts' 27 points help UK rally from a 17-point deficit to defeat Oregon State, 73-70, in the opening game of the Paradise Jam in St. Thomas, Virgin Islands.

2005 — Freshman center Sarah Elliott scored a team-high 15 points to lead UK to a 71-63 win over 18th-ranked Georgia in Rupp Arena. It was UK Hoops' first win over a ranked opponent in five seasons and the first under second-year coach Mickie DeMoss. Elliott was named SEC Freshman of the Week after that performance, the first freshman to receive the honor in Wildcat history.

2005 — UK Coach Mickie DeMoss makes her first return to Thompson-Boling Arena in Knoxville, Tenn., where she first made a name for herself as a coach. DeMoss is presented with a glass vase by UT Coach Pat Summitt before a standing ovation.

2005 — UK made its first postseason appearance since the 1998-99 season with a berth in the Sportsview.tv Women's National Invitation Tournament. The Wildcats were rewarded for their spectacular attendance with a host site throughout the tournament. The Cats made their longest postseason run in school history, advancing to the semifinals of the WNIT before falling to West Virginia in double overtime.

2005 — Sara Potts sank a jumper with 35 seconds remaining and fellow senior Danyelle Payne picked off Xavier sharpshooter Tara Boothe in the waning seconds as the Wildcats edged the Musketeers, 67-62, to advance to the tournament's semifinal round. Potts scored 29 of her 31 points in the final period to rally the Cats from a 14-point second-half deficit.

2005 — For the second consecutive season, the Wildcats broke the school's attendance record. A total of 90,663 fans passed through the turnstiles during the 2004-05 season, smashing the school's previous single-season attendance total of 72,553 set during the 2003-04 campaign.

2005 — Sara Potts finished her career as one of the most accomplished players in school history. She ranks fourth on the all-time scoring list (1,563 points) and the UK career scoring average list (13.4 ppg). The lefty was UK's leading scorer in both her junior (16.8 ppg) and senior (15.6) campaigns.

2005 — Valerie Still was inducted into the charter class in the newly created UK Athletics Hall of Fame. She was the only female of the 88 inductees.



2005 — Kentucky began the season 8-0 its best start since the 1980-81 campaign. During that stretch the Wildcats defeated Indiana State and Hofstra to win the 2005 Pepperdine Thanksgiving Classic. It was UK's first regular season tournament title since winning the Dartmouth Blue Sky Classic in 2000.

2006 — DeMoss piloted a team that went from winning a combined 20 games in the two years prior to her arrival in 2003, to a record-breaking regular season that included the most wins (22) since 1989-90, the most conference wins in school history (nine), the highest conference finish (fourth) in 23 years, an appearance in the SEC Tournament semifinals for the first time in seven years, and UK's first bid in the NCAA Tournament in seven years with its highest seed (fifth) since 1983.

2006 — DeMoss was named the SEC Coach of the Year by the SEC coaches and The Associated Press. It was the first Coach of the Year honor in UK Hoops history.

2006 — Kentucky became just the fourth unranked team in the history of NCAA women's basketball to knock off a No. 1 team when the Cats defeated topranked Tennessee, 66-63, on Jan. 26, 2006—Junior Jenny Pfeiffer led the Cats in scoring with 16 points,

including 7-of-7 free-throws. Pfeiffer nailed the game-winning free-throws with 14.8 seconds remaining and junior Nastassia Alcius added two charity shots in the waning seconds of the game to ice the victory. It was Kentucky's first win over the Lady Vols in 20 years.

2006 — After defeating Ole Miss on the road and taking a 66-63 win over top-ranked Tennessee a game later, the Cats appeared in the top 25 national polls for the first time in 13 years. The Wildcats were ranked 21st in The Associated Press and 23rd in the USA Today/ESPN Coaches Poll for one week. UK's No. 21 ranking marked the highest ranking in the AP poll since receiving a No. 19 position on Feb. 10, 1985

2006 — Sophomore Samantha Mahoney and freshman Carly Ormerod were named to the All-Southeastern Conference team. Mahoney was named to the second team, while Ormerod was named to the all-freshman team.

2006 — Kentucky's record-breaking season came to an end with a heartbreaking loss to No. 16/17 and fourth-seeded Michigan State, 67-63, in the NCAA second round. The Cats defeated UT-Chattanooga in the first round, 69-59.



Sophomore Samantha Mahoney was Kentucky's leading scorer in 2005-06, averaging 11.9 ppg. She ranked 16th in SEC scoring and is well on her way to becoming a member of UK's 1,000-point club with 732 career points.

2006 — Kentucky once again set season ticket records as 4,803 season tickets were sold for the 2005-06 campaign. The Wildcats ranked 20th in the nation and third in the SEC in average attendance with 5,161 fans per game.



STAFF





Jennifer Humphrey set a school record for rebounds by a senior in a single season with 351 rebounds in 2006-07. She also broke the UK mark for most games played in a career with 129.

2007 — Kentucky advanced to postseason play for the third consecutive seasons (one NCAA Tournament and two WNIT) for the first time in school history and captured back-to-back 20-win seasons for the first time since the 1989-90 and 1990-91 teams accomplished the feat.

2007 — Kentucky senior Jennifer Humphrey and juniors Sarah Elliott and Samantha Mahoney each were named to the All-Southeastern Conference teams. Elliott and Mahoney were named to the second team by the league coaches and Elliott also received second-team honors from The Associated Press. Humphrey and Mahoney were named honorable mention by the AP.

2007 — During halftime of the UK vs. Ole Miss game on Jan. 17, a special ceremony took place as 571 fallen soldiers from Kentucky were honored. Since its completion in 1950, Memorial Coliseum has borne the names of thousands of Kentucky's war dead. But the lists of names – framed and hung on the walls of the ramps along two sides of the coliseum – had not been updated since the end of the Vietnam War. Their names were added to those of their predecessors during the ceremony. A seasonhigh 7,565 fans and family members of the fallen soldiers witnessed the special event in Memorial Coliseum.

2007 — The Wildcats participated in their third straight postseason tournament with a third-round finish in the postseason WNIT. UK defeated Oakland and Ball State on the road before falling Wisconsin on the Badgers' home floor, 67-61.

2007 — Jennifer Humphrey pulled down 964 career rebounds, becoming just the second Wildcat in UK history to chart over 900 rebounds in a career. Former All-American Valerie Still (1,525 rebounds) is the other Wildcat to accomplish the feat.

2007 — UK ranked in the nation's top 20 in average attendance for the third consecutive season. The Cats were 14th nationally and second in the SEC, averaging a school-record 5,863 fans per game.

2007 — After four seasons at the helm, Mickie DeMoss resigned April 11 as head coach. She compiled an overall record of 71-56 at Kentucky, including a 20-14 mark during the 2006-07 season.

2007 — Former UK Hoops assistant coach Matthew Mitchell was named the seventh head coach of the Kentucky women's basketball team on April 23.





Chelsea Chowning became the first women's basketball player in school history to earn Academic All-America honors when she was named to the 2008 ESPN The Magazine Academic All-America third team as selected by the College Sports Information Directors of America (CoSIDA).

2008 — With Kentucky's impressive come-frombehind victory over No. 17/14 Georgia in Athens, Ga., on Jan. 31 the Wildcats charted their first win over the Lady Dawgs since 2005,

their first win in Athens since 1994 and their first win over a ranked SEC opponent on the road since 1986. It also marked UK's first win over any ranked opponent on the road since 1997.

2008 — Kentucky charted eight wins during regularseason Southeastern Conference play, marking the second-most league wins in school history. In his first season as head coach of the Wildcats, Matthew Mitchell's eight SEC wins were the most conference wins by a first-year head coach in UK Hoops history.

2008 — A school-record five Wildcats earned postseason SEC honors. Samantha Mahoney and Sarah Elliott were named to the second team, Victoria Dunlap and Amber Smith were selected to the All-Freshman Team and Chelsea Chowning was named the SEC Scholar Athlete of the Year. Elliott and Mahoney also were named honorable mention All-SEC by The Associated Press.

2008 — The Wildcats participated in a school-record fourth consecutive postseason tournament with a quartrfinals finish in the postseason WNIT. UK received a first-round bye and defeated Middle Ten-

nessee and James Madison in Memorial Coliseum before narrowly falling to eventual champion Marquette in the quarterfinals in Lexington.

2008 — Seniors Sarah Elliott and Samantha Mahoney played in 132 career game, breaking the school record of 129 games set by Jennifer Humphrey from 2003-07.


2008 — Senior center Sarah Elliott became UK's alltime leading blocker. She holds the school record for blocks in a game (6), season (56), and career (195).

STAFF

2008 — UK ranked in the nation's top 25 and the SEC's top four in average attendance for the fifth consecutive season. The Cats were 23rd nationally and fourth in the SEC, averaging 4,765 fans per game.

2008 — Kentucky saw a season-high attendance of 8,335 vs. No. 9 LSU in Rupp Arena on Jan. 27. It marked the fifth-largest crowd to see a women's game in Rupp Arena and was the seventh-largest crowd overall at UK.

2008 — Matthew Mitchell hired new assistant coaches Kyra Elzy and Matt Insell to replace Niya Butts (now the head coach at Arizona) and Vonn Read.







Senior Carly Ormerod was named the Most Valuable Player of the Courtyard LaGuardia Turkey Classic in 2008.

2008 — UK won the Courtyard LaGuardia Turkey Classic title in Long Island, N.Y., for its 27th tournament title in school history. The Cats defeated Yale and Long Island for the title.

2008 — Senior Carly Ormerod ended her illustrioius career ranked on several career lists including, 3-pointers made (8th - 101), 3-pointers attempted (7th - 315), 3-pt field goal percentage (10th - .321) and assists per game (9th - 2.92).

2009 — Sophomore Victoria Dunlap totaled a teamhigh 290 rebounds which ranks seventh on UK's single-season rebounding list.

2009 — Kentucky's 10-point win (66-56) over No. 13/19 Tennessee on Feb. 19 was the third-highest margin of victory over the Lady Vols in the all-time series.

2009 — Senior center Eleia Roddy recorded 12 double-doubles during her senior season. With seven consecutive double-doubles, she become just the fourth player in school history and first since Jocelyn Mills in 1991 to record double-doubles in four or more straight games. She and former UK All-American Valerie Still are the only players in school history to have recorded five or more consecutive double-doubles.

2009 — Victoria Dunlap was named SEC Player of the Week after scoring 20 points and a pulling down a career-high 15 rebounds vs. Miami (Ohio) on Jan. 3. She became just the sixth player in school history to join the 20/15 club and the first player to accomplish the feat since Jennifer Humphrey did so in an SEC Tournament first-round win against Arkansas in 2007.


2009 — Senior center Eleia Roddy and sophomore forward Victoria Dunlap were named to the All-SEC second team by the league coaches.

2009 — UK ranked in the nation's top 25 and the SEC's top four in average attendance for the sixth consecutive season. The Cats were 21st nationally and fourth in the SEC, averaging 4,423 fans per game.

2009 — UK played every home game in Memorial Coliseum during the 2008-09 season. The Cats' 11 home wins were the most since the 2004-05 squad won 12 games in Memorial.

2009 — The Wildcats made their school-record fifth consecutive postseason appearance with a second-round finish in the Women's Inviation Tournament.

2009 — Matthew Mitchell hired new assistant coach Shalon Pillow to replace Wendy Palmer.



W, 24-12

L. 16-6



THE EARLY ERA

Did you know that basketball began on the University of Kentucky campus as a women's sport? Its first game was on Feb. 21, 1903 vs. Kentucky University (now Transylvania). That game was followed one year later by the formation of a men's team.

Women's basketball at UK, then known as Kentucky State College, was first led by Coach Jane Todd Watson. Eight coaches followed, including former University of Florida president and U.S. Commissioner of Education Dr. John J. Tigert (1911-15, 1917), before Sarah Blanding took over the coaching reigns in the 1919-20 season. She coached three years before becoming a player-captain in 1923 under a young post-graduate student named A.B. "Happy" Chandler. Blanding eventually would become president of Vassar College while Chandler would become a two-time governor of Kentucky, U.S. Senator and Baseball Commissioner.

The 1924 team, coached by Bart Peak, swept its 10-game schedule and claimed not only the championship of Kentucky, but the championship of the South. As the 1924-25 season got under way, the University Senate passed a bill to abolish women's basketball because basketball had proven to be a strenuous sport for boys and therefore was too strenuous for girls and due to inadequate facilities and general mores of the time.

Women's basketball finally reached varsity status after a 50-year absence and Assistant Athletics Director Sue Feamster was named the first coach in the new era. She guided the first varsity squad in the 1974-75 season to a 16-9 record.

PLAYERS THROUGH THE EARLY YEARS

Pearl Bastin (1912)	Jessie Jones (1912)
Miss Bedinger (1912)	Dot Keifer (1924)
Sarah Blanding (1923)	Dot Kerth (1924)
Margaret Block (1921)	Margaret Ligon (1923)
Miss Butler (1915)	Helen Madara (1904)
Catherine Carmondy (1907)	Mildred Morris (1921-22)
Elizabeth Carroll (1923)	Ruth McChesney (1912-14)
Grace Conn (1904)	Hattie Noland (1912)
Nell Crane (1917-18)	Shelby Northcutt (1922)
Celia Cregor (1916-18)	Alice Pence (1903-05)
Ann Crenshaw (1906-07)	Christina Pence (1907-09)
Lillian Cromwell (1918-21)	Mary Belle Pence (1913)
Lucy Dean (1919)	Eliza Piggott (1917)
Bernice Ellwanger (1917)	Mildred Porter (1920-21)
Harriet Felsenthal (1922)	Dorothy Porter (1922)
Miss Flannery (1916)	Mary Rodes (1909)
Rubye Fleming (1908)	Lucille Schafer (1913)
Minnie Frost (1908-09)	Mary Scott (1904-06)
Lucille Gastineau (1913)	Bessie Shaw (1904)
Bessie Hayden (1909-10)	Myrtle Smith (1917)
Lillian Hayden (1917-19)	Florine Starr (1921)
Margaret Harbison (1920)	Nancy Stephenson (1922)
Antoinette Harrison (1923)	Olive Taul (1914-15)
Elsie Heller (1913-16)	Esther Vaughn (1907-09)
Jamie Heller (1921)	Alice Volkman (1906)
Liz Helm (1924)	Jane Wanless (1908)
Katie Henry (1919-21)	Helen Wells (1922)
Lucy Hopper (1906-07)	Nell Whitfield (1904)
Florence Hughes (1912-14)	Alice Cary Williams (1909)
Irene Hughes (1912)	Elizabeth Wilson (1922)
Nancy Innes (1914-17)	Lucy Wilson (1922-24)
Helen Jaeger (1904)	NailineWood (1913-15)
Margaret Jameson (1921-22)	Bernice Young (1920-21)

1903	l (1-0)	
Coach:	Jane Todd Watson	
Captain	: Alice Pense	
2/21	KU (now Transylvania)	W, 16-10
	F (2-0) C. P. St. John	

1905 (Unknown)

Georgetown

Jessamine Federal

Captain: Alice Pence

2/22

1906 (0-1)
Coach: Thomson Bryant
Captain: Mary Scott
0140

L. 14-15 Georgetown

1907 (No Games) Coach: Thomson Bryant Captain: Ann Crenshaw

1908 (3-0-1) Cantain: Nell Wallis

	KU	Tie
2/2	KU	W, 22-4
3/13	Louisville Olivians	W, 19-10
3/14	Campbell-Hagerman	W, 28-6

1908-09 (4-1) Coach: Walter C. Fox Cantain: Nall Wallic

oaptaiii.	I VOII V VAIII O	
12/12	Danville	W, 27-20
1/18	Transylvania	L, 21-19
1/20	Transylvania	W, 21-14
2/20	Sue Bennett	W. 44-4

1909-10 (7-1) Captain: Bessie Hayden

_ `	Transylvania	L, 21-13
	Hagerman	W, 50-10
	Maysville	W, 30-3
=	Paris HS	W, 22-2
=-	Wesleyan	W, 27-10
_	Wesleyan	W, 17-8
=	Somerset HS	W, 15-6
_	Somerset HS	W, 21-5

1910-11 (No Record of Games)

1911-12 (4-1)

Cantain: Irene Hughes

1/27	Paris HS (H)	L, 14-10
2/3	Somerset HS (H)	W, 19-4
2/15	Lexington HS (H)	W, 25-5
2/17	Louisville (H)	W, 19-13
2/22	Lexington HS (H)	W, 23-7

1912-13 (5-0; **S**tate Champions)

Oodon. o.o.	Outline to the region		
Captain: Ma	ary Belle Pence		
1/11	Lexington HS	W, 15-11	
1/17	Louisville	W, 20-19	
2/4	Lexington HS	W, 16-15	
2/15	Winchester AC	W, 27-3	
3/5	Louisville	W, 23-14	

1913-14 (4-2) Coach: J.J. Tigert

Captain: Ruth McChesney

1/9	Catlettsburg (H)	W, 15-6
1/16	Cedarville (H)	W, 15-7
1/23	Catlettsburg	L, 22-19
1/30	Louisville (H)	L, 12-23
2/3	Louisville (A)	W, 20-19
3/5	Catholic Gym (H)	W, 10-7

1914-15 (5-1)

Coach: J.J. Tigert

Captain:	: Florence Hughes	
1/22	Louisville (H)	W, 27-16
2/6	Cincinnati YWCA (H)	W, 40-6
2/11	Wesleyan (A)	W, 26-16
2/20	Vanderbilt (H)	W, 19-5
2/27	Louisville (A)	L, 11-8
3/6	Wesleyan (H)	W, 16-9

1915-16 (2-2)

Coach: William Tuttle Captain: Elsie Heller

4.000	144 1 (4)	1 00 10
1/20	Wesleyan (A)	L, 23-12
2/5	Louisville (H)	L, 12-10
2/22	Louisville (A)	W, 32-24
2/29	Wesleyan (H)	W, 13-10

1916-17 (5-0)

W, 14-10

W, 28-1

Coach: J.J. Tigert Captain: Nancy Innes W, 35-8 Wesleyan (H) Ky. College (A) 2/7 2/26 W, 28-10 W, 46-12 Wesleyan (A) Ky. College (H)

1917-18 (1-4)

Louisville (H)

3/10

Coach: Jim Park			
1/19	Wesleyan	L, 20-4	
2/16	Wesleyan	L, 9-7	
3/1	Wesleyan (H)	L, 19-9	
3/4	Hamilton (N)	W, 22-4	
-	Cincinnati (A)	L	

1918-19 (2-0)

Coach:	Andy Gill	
Captain	: Lillian Haydon	
1/25	Wesleyan (A)	W, 12-10
3/8	Wesleyan (H)	W, 15-9

1919-20 (0-3-1)

Coach: Sarah Blanding				
Captain: Lucille Dean				
2/6	Cumberland	L, 19-16		
2/7	Union	T, 13-13		
2/14	Cincinnati	L, 26-14		
2/21	Wesleyan	L, 18-14		

1920-21 (1-7)

Coach:	Sarah Blanding	
Captain	: Katie Henry	
1/22	Cincinnati (H)	L, 11-10
2/15	Wesleyan (H)	L, 18-7
2/18	Peabody (A)	L
2/19	Chattanooga (A)	L
2/28	Wesleyan (A)	L, 28-9
3/3	Chattanooga	W. 20-16

1921-22 (2-4)

3/ 19

Coach: Sarah Blanding Captain: Dorothy Potter

Cincinnati

	Georgetown	W
1/19	Wesleyan (A)	W, 24-14
2/26	Peabody (H)	L, 31-7
2/28	Louisville (H)	L, 10-9
3/5	Georgetown	W, 10-2
	Wesleyan	L

1922-23 (7-3)

Coach: A.B. "Happy" Chandler

Captain:	Sarah Blanding	
1/ 13	Wesleyan (H)	W, 29-9
	Louisville (A)	L, 8-5
=	Wesleyan (H)	W, 11-9
_	Louisville (H)	W, 18-6
2/9	Georgetown	W, 22-11
	Bowling Green (A)	L, 24-19
_	Peabody (A)	L, 34-14
	Chattanooga (A)	W, 21-18
_	Georgetown	W
_	Louisville	W. 18-6

1923-24 (10-0; Champions of the South)

Coach: Bart Peak

aptain:	Lucy Wilson	

Captain: Lucy Wilson		
1/11	Georgetown (A)	W, 18-9
1/19	Wesleyan (A)	W, 16-15
1/26	Louisville (H)	W
2/2	Louisville (A)	W, 15-9
2/7	Western Kentucky	W, 18-8
2/16	Peabody (H)	W, 21-11
2/22	Chattanooga (H)	W, 28-6
2/25	Wesleyan	W, 19-9
3/5	Georgetown (H)	W, 26-5



ALL-TIME KENTUCKY COACHES



SUE FEAMSTER • 1971-76

RECORD AT UK: 64-39 (62.1%)

Sue Feamster became UK's first head women's basketball coach of the modern era when the program regained its varsity status in 1974. Women's basketball had been a varsity sport at UK from 1903 until 1925, when the University senate passed a bill abolishing the sport for being "too strenuous" for females. Feamster began coaching the UK

women in 1971-72, when the squad earned a 10-3 record, and remained head coach as the squad rolled up a 26-15 record over the next two seasons. After women's basketball became a varsity sport, Feamster helped the program to a fast start, passing along to incoming coach Debbie Yow a squad that included All-American Pam Browning, who still holds several spots in the UK record book, and standout Ceal Barry.



DEBBIE YOW • 1976-80

RECORD AT UK: 79-40 (66.4%)

In the last year of her four seasons at Kentucky, Debbie Yow's Wildcats stormed to a 24-5 record and earned the school's first trip to the national playoffs — then the Association of Intercollegiate Women's Athletics (AIAW) Tournament. It was clear then that both Yow and the UK women's program were primed for success. And just as the Cats

continued to earn postseason berths, Yow's career remained on the fast track as well. Yow enjoyed a successful coaching stint at Florida and subsequent athletics administration positions at Florida and UNC-Greensboro. She then became Athletics Director at St. Louis, and since 1994, has been AD at Maryland. She served as president of the National Association of Collegiate Athletics Directors.



TERRY HALL • 1980–87

RECORD AT UK: 138-66 (67.6%)

Terry Hall holds the laudable distinction of being the winningest coach in UK women's basketball history as well as owning the best winning percentage of any coach to guide the program. Hall coached the Cats to seven straight winning seasons, starting with a 25-6 record and a trip to the second round of the AIAW national tournament

before falling by one point to Maryland to end the 1980-81 season. The NCAA welcomed women's basketball into its ranks the following year, and that historical season ended with the Cats falling to eventual national champion Louisiana Tech in the Midwest Regional finals on the Lady Techsters' home floor. After the Cats failed to make the NCAA tournament in 1986-87, Hall left coaching for the business sector. But three years later, she accepted the head coaching job at Wright State University, where she coached for seven years before succumbing to cancer in 1997.



SHARON FANNING ● 1987-95

RECORD AT UK: 134-97 (58%)

Sharon Fanning guided the Cats through eight seasons and despite a dubious beginning that saw her squad record back-to-back losing seasons, she never suffered another losing season. In just her third year, Fanning coached the Wildcats to an impressive 23-8 record while also edging them into the top 25. UK won three tournaments titles

in 1989-90, including an 85-76 come-from-behind victory over Toledo in the NWIT Championship. The following season, the Wildcats advanced to the NCAA Tournament, UK's first appearance in the Big Dance in five years. Prior to her stint at UK, Fanning was a graduate assistant at Tennessee and a head coach at UT-Chattanooga. Since leaving UK, she has been head coach at Mississippi State University.



BERNADETTE MATTOX • 1995-2003

RECORD AT UK: 91-135 (40.2%)

Bernadette Mattox spent eight seasons at the helm of the Wildcats basketball program. She began her coaching career at her alma mater, Georgia, but became a household name in Kentucky and across the nation when she was hired by former Wildcats coach Rick Pitino as the first female Division I assistant "bench" coach for a men's

team in 1990. She was promoted to assistant athletics director at Kentucky for one year before taking over the UK women's program in 1995. Her most notable season came in 1998-99, when she led the Cats to their first 20-plus win season and first appearance in the NCAA Tournament in nearly a decade. The Cats won their first NCAA Tournament game in 17 years, finished with a 21-11 overall record and captured seven wins in the SEC, the most conference wins in school history.

Since leaving UK in 2003, Mattox has served as an assistant coach for the WNBA's Connecticut Sun.



MICKIE DEMOSS • 2003-07

RECORD AT UK: 71-56 (55.9%)

Mickie DeMoss will best be remembered as the architect who took over a struggling program in 2003 and in just a short amount of time rebuilt UK women's basketball back into a national contender. During her tenure the Wildcats participated in postseason play three consecutive seasons (one NCAA Tournament and two WNIT) and captured back-

to-back 20-win seasons (2005-06 and 2006-07) for the first time since the 1989-90 and 1990-91 teams accomplished the feat. DeMoss was named the 2006 SEC Coach of the Year, a UK Hoops first, after guiding the Wildcats to the NCAA Tournament for the first time in seven seasons. The Cats posted a 22-9 overall record in 2005-06, including a school-record nine conference wins and Kentucky made national headlines when it defeated No. 1 Tennessee in Rupp Arena. It was UK's first win over a top-ranked team in school history. DeMoss also drastically increased fan attendance, as UK ranked in the top three of the SEC and top 20 in the national average attendance poll all four of her seasons. UK went from averaging 1,694 fans prior to her arrival in 2003 to breaking the school record with 5,863 fans per game in her final season.

Prior to UK, DeMoss spent 18 seasons at Tennessee, helping the Lady Vols garner six national championship titles and 13 Final Four appearances. She also was the head coach four seasons at Florida (1979-83). In eight seasons as a head coach, DeMoss has a career record of 116-124, including a 26-65 mark in the SEC. Since leaving UK, DeMoss has served as an assistant coach at Texas.

SINGLE-GAME ATTENDANCE

Year	Overall	SEC	Finish	Post-Season	Head Coach
1974-75	16-9	-	-	None	Sue Feamster
1975-76	13-12	-	-	None	Sue Feamster
1976-77	19-7	-	-	None	Debbie Yow
1977-78	23-12	-	-	AIAW, NWIT 3rd Rd	Debbie Yow
1978-79	13-16	-	-	None	Debbie Yow
1979-80	24-5	-	-	AIAW	Debbie Yow
1980-81	25-6	-	-	AIAW	Terry Hall
1981-82	24-8	-	-	NCAA Regionals	Terry Hall
1982-83	23-5	6-2	East 2nd	NCAA 1st Round	Terry Hall
1983-84	15-13	2-6	East 3rd	None	Terry Hall
1984-85	16-12	3-5	East 4th	None	Terry Hall
1985-86	18-11	4-5	6th	NCAA 1st Rd	Terry Hall
1986-87	17-11	3-6	7th	None	Terry Hall
1987-88	14-15	0-9	10th	None	Sharon Fanning
1988-89	12-16	3-6	8th	None	Sharon Fanning
1989-90	23-8	3-6	8th	NWIT Champions	Sharon Fanning
1990-91	20-9	4-5	5th	NCAA 1st Rd	Sharon Fanning
1991-92	16-14	5-6	6th	None	Sharon Fanning
1992-93	18-10	5-6	6th	None	Sharon Fanning
1993-94	17-11	5-6	7th	None	Sharon Fanning
1994-95	14-14	4-7	9th	None	Sharon Fanning
1995-96	8-19	2-9	12th	None	Bernadette Mattox
1996-97	8-19	2-10	10th	None	Bernadette Mattox
1997-98	13-15	5-9	8th	None	Bernadette Mattox
1998-99	21-11	7-7	7th	NCAA 2nd Rd	Bernadette Mattox
1999-00	15-14	5-9	9th	None	Bernadette Mattox
2000-01	6-21	2-12	12th	None	Bernadette Mattox
2001-02	9-20	1-13	12th	None	Bernadette Mattox
2002-03	11-16	4-10	9th	None	Bernadette Mattox
2003-04	11-17	3-11	11th	None	Mickie DeMoss
2004-05	18-16	4-10	10th	WNIT Final Four	Mickie DeMoss
2005-06	22-9	9-5	4th	NCAA 2nd Rd	Mickie DeMoss
2006-07	20-14	6-8	7th	WNIT 3rd Rd	Mickie DeMoss
2007-08	17-16	8-6	4th	WNIT Quarterfinals	Matthew Mitchell
2008-09	16-16	5-9	10th	WNIT 2nd Rd	Matthew Mitchell

ALL-TIME KENTUCKY ASSISTANTS

Assistant Coaches Directory

Name	Years
Andy Barnes	1987-89
Diane Beauchamp *	1977-78 (J.V.)
	1978-80
Dorothy Jean Berry	1981-83
Robin Board	1983-85 (G.A.)
Karen Booker	1989-91
Assoc. Head Coach	1994-95
Lisa Bressman	1989-91
Dawn Bryant	1994-95
Meghan Burke	1998-01
Niya Butts	2003-08
Ken Byrd	1995-97
Trey Clark	2001-03
Kerry Cremeans	1994-96 (G.A.)
Jane Dalton	1988-90 (G.A.)
Brandi Dunigan	1991-92 (S.A.)
Kyra Elzy	2008-Present
Myra Fishback	1991-92
Rick Griffith	1997-02
Scott Groninger	2002-03
llene Hauser	1990-94
Cindy Noble-Hauserman	1985-89
Matt Insell	2008-Present
Mike Kindred	1983-85
Jennifer Knoll	1992-94 (G.A.)
Mollie McClure	1996-98
Jerry McLaughlin	1989-94
Matthew Mitchell	2003-05
Donna Murphy	1985-87
Leslie Nichols	1996-2003
Lynn Norenberg	1981-83 (G.A.)
Wendy Palmer	2007-09
Carolyn Peck	1995-96
Shalon Pillow	2009-Present
Vonn Read	2005-08
Pam Stackhouse	2003-07

G.A.-Graduate Assistant S.A.-Student Assistant

Year-by-Year **Assistant Coaches**

* First full-time women's assistant coach Note-Full-time assistants unless otherwise noted

Yow Era	
1977-78	Diane Beauchamp
1978-79	Diane Beauchamp
1979-80	Diane Beauchamp
Hall Era	
1980-81	Dorothy Jean (Dottie) Berry
1981-82	Dorothy Jean (Dottie) Berry,
	Lynn Norenberg
1982-83	Dorothy Jean (Dottie) Berry,
	Lynn Norenberg
1983-84	Mike Kindred, Robin Board
1984-85	Mike Kindred, Robin Board

1985-86	Cindy Noble-Hauserman,
	Donna Murphy
1986-87	Cindy Noble-Hauserman,
	Donna Murphy

Fanning Era	
1987-88	Andy Barnes,
	Cindy Noble-Hauserman
1988-89	Andy Barnes, Cindy Noble-
	Hauserman, Jane Dalton
1989-90	Jerry McLaughlin, Karen Booker,
	Jane Dalton, Lisa Bressman
1990-91	Jerry McLaughlin, Karen Booker,
	llene Hauser, Lisa Bressman
1991-92	Jerry McLaughlin, Myra Fishback,
	llene Hauser, Brandi Dunigan
1992-93	Jerry McLaughlin, Ilene Hauser,
	Jennifer Knoll
1993-94	Jerry McLaughlin, Ilene Hauser,
	Jennifer Knoll
1994-95	Karen Booker, Dawn Bryant,
	Kerry Cremeans

	Kerry Cremeans
Mattox Era	
1995-96	Ken Byrd, Carolyn Peck,
	Kerry Cremeans
1996-97	Ken Byrd, Leslie Nichols,
	Mollie McClure
1997-98	Rick Griffith, Leslie Nichols,
	Mollie McClure
1998-99	Rick Griffith, Leslie Nichols,
	Meghan Burke
1999-2000	Rick Griffith, Leslie Nichols,
	Meghan Burke
2000-01	Leslie Nichols, Rick Griffith,
	Meghan Burke
2001-02	Leslie Nichols, Rick Griffith,
	Trey Clark
2002-03	Leslie Nichols, Scott Groninger,
	Trey Clark

DeMoss Era	
2003-04	Matthew Mitchell, Niya Butts,
	Pam Stackhouse
2004-05	Matthew Mitchell, Niya Butts,
	Pam Stackhouse
2005-06	Niya Butts, Vonn Read,
	Pam Stackhouse
2006-07	Niya Butts, Vonn Read,
	Pam Stackhouse

2007-08	Niya Butts, Wendy Palmer,	
	Vonn Read	
2008-09	Kyra Elzy, Matt Insell,	
	Wendy Palmer	
2009-10	Kyra, Elzy, Matt Insell,	
	Shalon Pillow	

ASSISTANTS IN THE SPOTLIGHT



Niya Butts served as an assistant coach at Kentucky for five years and is now the head coach of the Arizona women's basketball program.



Former Wildcat Jenerrie Everette (2001-04) is in her first season as an assistant coach at Navy after spending three seasons at Wright State.




Carolyn Peck served as an assistant under Bernadette Mattox and is now a college and professional basketball analyst for ESPN.

ALL-TIME TEAMS



1074.75

Back Row: Janie Begley, Sally Bussell, Pam Browning, Karen Kidd, Liz March, Carol Mindell, Brenda Wheeler, Linda Finamore, Manager. Front Row: Coach Sue Feamster, Wendy Martin, Ceal Barry, Ann French Thomas, Laura Schwager, Susie Sweitzer, Pam Sullivan, Cynthia Douglas, Manager.



1975-76

Back Row (L-R): Coach Sue Feamster, Lisa Kidd, Brenda Wheeler, Cathy Galloway, Janet Timperman, Liz March, Terri Galloway, Ceal Barry, Teri Boyd, Debbie Mack, Manager Angie Williams. Front Row (L-R): Noreen White, Pam Browning, Karen Lewis, Melinda Warren, Kassie Kessinoer. Sally Bussell.



1976-77

Back Row (L-R): Coach Debbie Yow, Debbie Oden, Karen Lewis, Laura Upton, Ann Deters, Janet Timperman, Pam Browning, Linda Edelman, Sharon Shipley (scorekeeper), Angie Williams (Statistician). Front Row: Mitzi Combs, Cathy Galloway, Teri Boyd, Ceal Barry, Debbie Mack.



1977-78

Back Row: Coach Debbie Yow, Maria Donhoff, Pam Browning, Laura Upton, Liz Lukschu, Jeannine Mjoseth, Janet Timperman, Assistant Coach Diane Beauchamp. Front Row: Manager Margaret LaFontaine, Debra Oden, Linda Edelman, Geri Grigsby, Debbie Mack, Terry Boyd, Mitzi Combs. Trainer Mimi Porter.



1978-79

Back Row: Coach Debbie Yow, Trainer Mimi Porter, Tanya Fogle, Liz Lukschu, Maria Donhoff, Debra Oden, Manager Margaret LaFontaine, Assistant Coach Diane Beauchamp. Front Row: Caroline Huelskoetter, Arlene Baluyut, Linda Edelman, Debbie Mack, Janet Timperman, Geri Grigsby, Denise Fetter, Bonnie Sizemore.



1979-80

Back Row: Trainer Mimi Porter, Coach Debbie Yow, Debra Oden, Sharon Garland, Maria Donhoff, Liz Lukschu, Valerie Still, Linda Edelman, Tanya Fogle, Manager Margaret LaFontaine, Assistant Coach Diane Beauchamp. Front Row: Van Harden, Cathy Barber, Geri Grigsby, Patty Jo Hedges, Lea Wise, Lori Edgington.



1980-81

Back Row: Trainer Mimi Porter, Coach Terry Hall, Kathy Lokie, Maria Donhoff, Jody Runge, Liz Lukschu, Valerie Still, Tanya Fogle, Assistant Coach Dottie Berry, Graduate Assistant Margaret LaFontaine. Front Row: Beth Kogoy, Lynette Lewis, Lori Edgington, Patty Jo Hedges, Lea Wise, Lisa Collins.



1981-82 • SEC CHAMPIONS

Back Row: Coach Terry Hall, Graduate Assistant Lynn Norenberg, Kathy Lokie, Valerie Still, Jody Runge, Grace Odrick, Terri Naiser, Tanya Fogle, Assistant Coach Dottie Berry, Trainer Mimi Porter. Front Row: Manager Michele Oberst, Lisa Collins, Donna Martin, Patty Jo Hedges, Lori Edgington, Lea Wise, Diane Stephens, Manager Gary Loyd.

1982-83

Back Row: Assistant Coach Dottie Berry, Trainer Sue Stanley, Terri Naiser, Valerie Still, Jody Runge, Sally Loughton, Karen Mosley, Leslie Nichols, Lisa Collins, Graduate Assistant Lynn Norenberg, Coach Terry Hall. Front Row: Diane Stephens, Donna Martin, Patty Jo Hedges, Lea Wise, Audre Andrew, Lynnette Lewis.



1984-85

Back Row: Graduate Assistant Robin Board, Assistant Coach Mike Kindred, Laurie Hudgens, Shelly Miller, Michelle Smith, Melanie Warren, Karen Mosely, Debbie Miller, Coach Terry Hall. Front Row: Nancy Cowan, Monique Tarantini, Michele Pennie, Leslie Nichols, Diane Stephens, Belitta Croley, Sandy Harding.



1986-87

Back Row: Assistant Coach Cindy Hauserman, Assistant Coach Donna Murphy, Lynne Elbert, Pam Shrum, Laurie Hudgens, Shannon Freeman, Melanie Warren, Davitria Harrell, Debbie Miller, Bebe Croley, Coach Terry Hall, Trainer Sue Stanley. Front Row: Kris Miller, Monique Tarantini, Michele Pennie, Lora Spencer, Mary Jane White, Jodie Whitaker, Sandy Harding.



1988-89

Back Row: Publicist Rena Vicini, Manager Jenn Holman, Assistant Coach Andy Barnes, Assistant Coach Cindy Noble, Mary Custard, Pam Shrum, Angel Stevens, Lora Spencer, Vanessa Foster-Sutton, Jamie Hobgood, Stacy McIntyre, Coach Sharon Fanning, Trainer Sue Stanley, Graduate Assistant Jane Dalton, Manager Sharon McCauley. Front Row: Kris Miller, Malinka Salhi, Theresa Stewart, Jodie Whitaker, Ruth Mountain Krist (Cushenberty: Tracve Davis.



1983-84

Back Row: Coach Terry Hall, Graduate Assistant Robin Board, Leslie Nichols, Debbie Miller, Karen Mosley, Melanie Warren, Jody Runge, Melissa Napier, Assistant Coach Mike Kindred, Volunteer Assistant Patty Jo Hedges, Trainer Sue Stanley. Front Row: Sandy Harding, Julie Duerring, Lisa Collins, Lynnette Lewis, Diane Stephens and Donna Martin.



1985-86

Back Row: Coach Terry Hall, Trainer Sue Stanley, Laurie Hudgens, Shelly Miller, Karen Mosley, Melanie Warren, Debbie Miller, Leslie Nichols, Assistant Coach Cindy Noble, Assistant Coach Donna Murphy. Front Row: Michele Pennie, Monique Tarantini, Pam Shrum, Jodie Whitaker, Bebe Croley, Lynne Elbert, Sandy Harding.



1987-88

Back Row: Trainer Sue Stanley, Assistant Coach Cindy Noble Hauserman, Beth Ousley, Pam Shrum, Angel Stevens, Davitria Harrell, Shannon Freeman, Lora Spencer, Debbie Hoskins, Julie Whitaker, Assistant Coach Andy Barnes, Coach Sharon Fanning. Front Row: Kris Miller, Mary Jane White, Monique Tarantini, Michele Pennie, Bebe Croley, Jodie Whitaker, Tracye Davis.



1989-90 • WNIT Champions

Back Row: Assistant Coach Karen Booker, Graduate Assistant Lisa Bressman, Graduate Assistant Jane Dalton, Assistant Coach Jerry McLaughlin, Mia Daniel, Vanessa Foster-Sutton, Cathy Proctor, Lisa Ellis, Patressa Leonard, Josh Mills, Trainer Sue Stanley, Manager Susan Crabtree, Manager Tracy Livingston, Coach Sharon Fanning. Front Row: Kris Miller, Stacy Molntyre, Tracye Davis, Kristi Cushenberry, Tammy Dowdell, Jennier, Johnson, Malinka Salhi:

STAFF

REVIEW

HONORS

OPPONENTS

MEDIA INFO

WILDCATS





1990-91

Back Row: Graduate Assistant llene Hauser, Graduate Assistant Lisa Bressman, Jennifer Gray, Christe Jordan, Cathy Proctor, Tedra Eberhart, Coach Sharon Fanning, Jocehn Mills, Rebekah Reasor, Tiundra Love, Pattressa Leonard, Assistant Coach Karen Booker, Assistant Coach Jerry McLaughlin. Front Row: Trainer Lucresia Hunter, Manager Mia Daniel, Stacy McIntyre, Jamie Hobgood, Tracye Davis, Kristi Cushenberry, Kayla Campbell, Karen Killen, Manager Jennifer Johnson, Manager Stacye Buzzanca.



1992-93

Back Row: Manager Sherri Hammons, Graduate Assistant Jennifer Kroll, Coach Jerry McLaughlin, Christina Jansen, Christe Jordan, Karri Koach, Coach Sharon Fanning, Jennifer Gray, Becky McKinley, Julie Swarens, Coach Ilene Hauser, Manager Nancy Eckland, Graduate Trainer Heidi Britten. Front Row: Manager Steven Duanhoo, Student Trainer Ericka Kennedy, Stacey Reed, Kayla Campbell, Cathy Proctor, Jocelyn Mills, Mia Daniel, Tedra Eberhart, Manager Brandi Dunigan, Manager Kevin Quatman.



1994-95

Back Row: Assistant Coach Karen Booker, Shaundra Roberts, Keeoma Wardford, Kim Denkins, Anne Sarkalahti, Vonda Jackson, Latasha Peterson, Stephanie Higginbotham, Assistant Coach Dawn Bryant. Front Row: Coach Sharon Fannisk, Kristie Combs, Christina Jansen, Stephanie Baker, Karri Koach, Stacey Reed, Julie Swarens-Beickman, Chrissy Roberts, Graduate Assistant Kerny Cremeans.



1996-97

Back Row: Assistant Coach Ken Byrd, Coach Bernadette Mattox, Tiffany Wait, Kim Denkins, Katie Vieth, Vonda Jackson, Shawn Manning, Assistant Coach Leslie Nichols, Assistant Coach Mollie McClure. Front Row: Natalie Martinez, Nikki Hay, Shaunda Roberts, Robyn Embry, Patrice Boyd.



1991-92

Back Row: Publicist Gail Dent, Assistant Coach Jerry McLaughlin, Assistant Coach Myra Fishback, Jocelyn Mills, Cathy Proctor, Christe Jordan, Karri Koach, Coach Sharon Fanning, Jennifer Gray, Pattresa Leonard, Tiundra Love, Mia Daniel, Student Asst. Brandi Dunigan, Trainer Kim Bartley, Graduate Asst. Ilene Hauser. Front Row: Mgr. Kevin Quatman, Manager Diana Pardee, Stacey Reed, Kayla Campbell, Rebekah Reasor, Stacy Molhtyre, Kristi Oushenberry, Tedra Eberhart, Karen Killen, Mgr. Stacye Buzzanca, Trainer Charlie Penny.



1993-94

Back Row: Publicist Gail Dent, Grad. Asst. Trainer Jennifer Wheeler, Student Trainer Jennifer Stewart, Academic Asst. Ester Cruz, Chrissy Roberts, Lyssa Simpson, Anne Sarkalahti, Karri Koach, Keeoma Warford, Stephanie Higginbotham, Stephanie Bark, Mgr Steward Duanhoo, Mgr Annoy Exkland, Mgr Jeanna Wagner, Staff Asst. Lee Reedy, Front Row: Coach Sharor Fanning, Asst. Coach Jehrey McLaughlin, Stacey Med Lee Berthard, Kayla Campbell, Jennifer Gray, Christe Jordan, Christiana Jansen, Julie Swarens, Asst. Coach Ilene Hauser, Grad. Asst. Coach Jennifer Kroll.



1995-96

Back Row: Assistant Coach Ken Byrd, Assistant Coach Carolyn Peck, Shawn Manning, Marcia Webb, Kim Denkins, Vonda Jackson, Carmen Greenfield, Assistant Coach Kerry Cremeans, Coach Bernadette Locke-Mattox. Front Row: Domonique Mitchell, Tiffany Wait, Christina Jansen, Julie Swarens-Beickman, Shauda Roberts, Torn Tillman.



1997-98

Back Row: Coach Bernadette Mattox, Assistant Coach Rick Griffith, Stephanie Christman, Vonda Jackson, Katie Vieth, Kim Denkins, Laura Meadows, Assistant Coach Millie McClure, Assistant Coach Leslie Nichols. Front Row: Natalie Martinez, Natasha Ross, Tiffany Wait, Nikki Hay, Patrice Boyd, Jaye Barnes, Kenya Young.

1998-99

Back Row: Coach Bernadette Mattox, Assistant Coach Leslie Nichols, Katie Vieth, Shantia Owens, Laura Meadows, Tanesha Seaton, Stephanie Christman, Assistant Coach Meghan Burke, Assistant Coach Rick Griffith. Front Row: Natalie Martinez, Rae Keith, Carolyn Alexander, Tiffany Wait, Jaye Bames, Kenya Young, Erica Jackson, LaTonya McDole.



2000-01

Back Row: Trainer Amy Plas Marlin, Assistant Coach Meghan Burke, Assistant Coach Rick Griffith, Assistant Coach Leslie Nichols, Strength and Conditioning Graduate Assistant Jason Nehring. Middle Row: Shareon "Niecee" Patterson, Shambrica Jones, Aisha Bonets, Selia Helm, LaTonya McDole, Alvine Mendeng. Front Row: Danyelle Payne, Dasieka Hawthorne, Nikki Young, Coach Bernadette Mattox, Rita Adams, Kristh Connolly, Stepanie Stoglin.



2002-03

Back Row: Trainer Pam Waller, Assistant Coach Trey Clark, Assistant Coach Scott Groninger, Assistant Coach Leslie Nichols, Strength and Conditioning Graduate Asst. Jason Nehring. Middle Row: Kristen Grassi, Jennerie Everette, Keiko Tate, Jennifer Humphrey, Selia Helm, Stephanie Stumbo (not pictured), Shambrica Jones, Danyelle Payne. Front Row: Jenny Pfeiffer, Rita Adams, Coach Bernadette Mattox, Sara Phits Racquiel Fliis



2004-05

Back Row: Chante' Bowman, Keiko Tate, Eleia Roddy, Jennifer Humphrey, Sarah Elliott, Afton Perry, Stephanie Stumbo, Sade Buley. Front Row: Assistant Coach Matthew Mitchell, Coach Mickie DeMoss, Angela Phillips, Nastassia Alcius, Danyelle Payne, Sara Potts, Samantha Mahoney, Assistant Coach Pam Stackhouse, Assistant Coach Niya Butts.



1999-00

Back Row: Assistant Coach Rick Griffith, Assistant Coach Leslie Nichols, Tanesha Seaton, Shantia Owens, Katie Vieth, Laura Meadows, Stephanie Christman, LaTonya McDole, Assistant Coach Meghan Burke, Coach Bernadette Mattox. Front Row: Nikki Young, Natalie Martinez, Carolyn Alexander, Tiffany Wait, Melissa Langelier, Erica Jackson, Rita Adams.



2001-02

Back Row: Trainer Amy Marlin, Assistant Coach Trey Clark, Assistant Coach Rick Griffith, Assistant Coach Leslie Nichols, Strength and Conditioning Graduate Asst. Jason Nehring, Middle Row: Danyelle Payne, Shambrica Jones, Kelko Miller-Tate, Selia Helm, La Tonya McDole, Alvine Mendeng, Jenerrie Everette, Stephanie Stoglin. Front Row: Dasieka Hawthorne, Sara Potts, Coach Bernadette Mattox, Kristin Connoly, Rita Adams.



2003-04

Back Row: Afton Perry, Jennifer Goin, Keiko Tate, Jennifer Humphrey, Selia Helm, Jenerrie Everette, Shambrica Jones, Stephanie Stumbo, E'Lisa Ladson. Front Row: Assistant Coach Matthew Mitchell, Coach Mickie DeMoss, Angela Phillips, Nastassia Alcius, Danyelle Payne, Jenny Pfeiffer, Sara Potts, Racquel Ellis, Assistant Coach Niya Butts, Assistant Coach Pam Stackhouse.



2005-06

Back Row (L-R): LaQwesha "Moe" Gamble, Jenn'e Jackson, Jennifer "Lanky" Humphrey, Sarah Elliott, Eleia Roddy, Afton Perry, Stephanie Stumbo, Chante' Bowman. Front Row (L-R): Assistant Coach Vonn Read, Head Coach Mickie DeMoss, Carly Ormerod, Oreonna Taylor, Samantha Mahoney, Nastassia Alcius, Jenny Pfeiffer, Assistant Coach Pam Stackhouse, Assistant Coach Niya Butts.

HONORS



2006-07

Back Row (L-R): Katie Kaiser (Mgr.), Beth Davis (Asst. to WBB Operations), Chelsea Chowning (Mgr.), Frederick Perry (Mgr.), Emily Jones (Head Mgr.), Jillian Fortney (Student Trainer), Robert Sampson (Mgr.), Aaron Webber (Mgr.). Middle Row (L-R): Stephanie Tracey-Simmons (Strength Coach), Justin Scott (Video Coordinator), Brittany Edelen, Jenn'e Jackson, Jennifer Humphrey, Sarah Elliott, Eleia Roddy, Lydia Watkins, Amani Franklin, Tricia Matyask (Head Trainer), Dr. Rob Hosey (Team Physician). Front Row (L-R): Assistant Coach Vonn Read, Head Coach Mickie DeMoss, Carly Ormerod, Chante' Bowman, Nastassia Alcius, Samantha Mahoney, Jenny Pfeiffer, Moe Gamble, Assistant Coach Pam Stackhouse, Assistant Coach Niya Butts.



2007-08

Back Row (L-R): Christian Stefanopoulos (Video Coordinator), Leslie Lusk (Student Trainer), Melinda Redinger (Mgr.), Stephanie Tracey-Simmons (Strength Coach), Tricia Matysak (Head Trainer), Kalie Kaiser (Mgr.), Beth Davis (Administrative Assistant). Middle Row (L-R): Assistant Coach Wendy Palmer, Assistant Coach Vonn Read, Lydia Watkins, Jenn'e Jackson, Eleia Roddy, Sarah Elliott, Catina Bett, Anan-IR; ranklin, Viccia Dunlap, (Assoc. Head Coach Niya Butts), Pam Stackhouse (Asst. AD/Momen's Basketball), Matthew Mitchell (Head Coach). Front Row (L-R): Brittany Edelen, Amber Smith, Carly Ormerod, Chanté Bowman, Samantha Mahoney, Carly Morrow, Ali Lomax, Chelsea Chowning.



2008-09

Back Row (L-R): Lindsay Halligan (Mgr.), Dr. Robert Hosey (Team Doctor), Dean DilMarco (Mgr.), Melinda Redinger (Mgr.), Stephanie Tracey-Simmons (Strength Coach), Tricia Matysak (Head Trainer), David Stefanopoulos (Mgr.), Donovan Rogers (Mgr.), Angelique Moss (Student Trainer). Middle Row (L-R): Pam Stackhouse (Asst. ADWomen's Basketball), Sarah Rowe, Amani Franklin, Jenn'e Jackson, Jackie Sanders, Catina Bett, Eleia Roddy, Lydia Watkins, Victoria Dunlap, Rebecca Gray, Keyla Snowden, Christian Stefanopoulos (Video Coordinator). Front Row (L-R): Assistant Coach Kyra Elzy, Matthew Mitchell (Head Coach), Brittany Edelen, Carly Ormerod, Amber Smith, Carly Morrow, Assistant Coach Matt Insell, Assistant Coach Wendy Palmer.

"National Women in Sports Day" and "Alumni Day" is set for Sunday, Jan. 24 vs. Auburn.

KENTUCKY IN THE NATIONAL RANKINGS

Kentucky Week-By-Week In The Associated Press Polls

Year	PS	#	1	2	3	4	5	6	7	8	9	10	11	12	13	14	15	16	17	18	19	
76-77		1-2		19	17	18	19	19	19	19												
77-78		1-4	19	19				20														
78-79		1-3																				
79-80		1-2					18	18		18	17		17	15	15	15	13	11	13	14		
80-81		2-2	17	17	14	15	14	14	14	11	9	7	10	10	9	10	10	10	11	11		
81-82		4-6	13	12	13	16	16	16	14	10	8	8	11	11	14	17	13	14	14	13		
82-83		5-3	8	7	7	5	5	5	4	7	7	7	7	4	7	8	6	11	11			
83-84		2-8					20															
84-85		2-3			14	14	13	13	13	13	12	15	17	19	19							
85-86		3-3																				
86-87		1-7																				
87-88		0-6																				
88-89		0-5																				
89-90		0-5							25													
90-91		0-5																				
91-92		2-7																				
92-93		3-4							24	25		25										
93-94		0-8																				
94-95		1-7																				
95-96		1-9																				
96-97		1-7																				
97-98		2-4																				
98-99		3-6																				
99-00		1-8																				
00-01		0-10																				
01-02		0-8																				
02-03		0-8																				
03-04		0-7																				
04-05		1-5																				
05-06		2-5														21						
06-07	15	0-7	15	21	20	24																
07-08	rv	3-9	rv																			
08-09		1-6																				

Note: AP polls were ranked 1-20 until 1989-90, when they were changed to the Top 25. Release dates and the number of weekly rankings per season varied from year-to-year. *Dates do not include preseason rankings; *PS - Preseason rankings*; (started in 1962); # - Record vs. Ranked Opponents

UK FINISHES IN NATIONAL RANKINGS - AP POLL

Kentucky in the Final AP F	Doll	1982	1983
Kentucky in the I mai Ar I		Louisiana Tech	Louisiana Tech
1980	1982	2. Cheyney	Southern California
1981	1983	3. Maryland	3. Texas
		4. Tennessee	4. Old Dominion
1980	1981	5. Texas	5. Cheyney
Old Dominion	Louisiana Tech	Southern California	6. Maryland
2. Tennessee	2. Tennessee	7. Old Dominion	Long Beach State
Louisiana Tech	3. Old Dominion	8. Rutgers	8. Georgia
South Carolina	Southern California	Long Beach State	9. Tennessee
Stephen F. Austin	5. Cheyney	10. Penn State	10. Penn State
6. Maryland	6. Long Beach State	11. Villanova	11. Kentucky
7. Texas	7. UCLA	12. N.C. State	12. Arizona State
8. Rutgers	8. Maryland	13. Kentucky	13. Miss. U for Women
Long Beach State	9. Rutgers	14. Kansas State	14. Auburn
North Carolina State	10. Kansas	15. South Carolina	15. Missouri
11. Kansas	11. Kentucky	16. Drake	16. N.C. State
12. Cheyney	12. Oregon	17. Memphis	17. Kansas State
Kansas State	13. N.C. State	18. Arizona State	18. North Carolina
14. Kentucky	14. Stephen F. Austin	19. Oregon	19. Oregon State
15. Northwestern	15. Illinois State	20. Missouri	20. LSU
16. Mercer	16. Texas	Zo. Wildodin	20. 200
17. Oregon	17. Jackson State		
Central Missouri	18. Minnesota		
San Francisco	19. Oregon State		
20. Brigham Young	20. Clemson		



RECORDS VS. RANKED OPPONENTS

Charting UK's Upsets Against Higher-Ranked Teams

	Date	Opponent	UK Rank	Opp. Rank	Site	Score	Point Diff.
	12/4/76	Tenn.Tech	NR	4	Н	72-70	2
	1/15/78	Immaculata	NR	17	Н	74-64	10
	1/20/79	Tennessee	NR	4	Н	66-64	2
	1/15/80	Rutgers	NR	7	Н	97-78	19 3 6 4
	1/3/82	Georgia	14	11	Н	62-59	3
	2/28/82	Tennessee	13	11	Н	80-74	6
	3/18/82	So. Carolina	14	12	N	73-69	4
	2/5/83	ODU	7	6	Н	80-66	14
	12/2/83	Ohio State	NR	16	Α	73-68	5 4 1 3 1
	1/29/85	Georgia	17	5	Н	61-57	4
	2/2/86	Auburn	NR	11	Α	91-90 (2 OT)	1
	1/21/87	Vanderbilt	NR	11	Н	74-71	3
	12/11/91	Western Ky.	NR	8	Α	67-66	1
	3/7/92	Alabama	NR	17	N	95-87	8
	12/5/92	Connecticut	NR	21	Н	75-54	21
	12/31/92	Kansas	NR	25	Н	71-61	10
	1/19/93	Western Ky.	NR	17	Н	62-60	2 8 4 6 2
	1/4/95	Florida	NR	16	Н	63-55	8
	1/28/96	Arkansas	NR	22	Н	69-65	4
	1/14/97	Western Ky.	NR	18	Н	79-73	6
	12/8/97	Western Ky.	NR	14	Α	66-64 (OT)	2
	12/14/97	Auburn	NR	16	Н	68-67	1
	2/7/99	Georgia	NR	8	Н	80-76	4
	2/26/99	LSU	NR	17	N	81-71	10
	1/24/99	Alabama	NR	18	Н	76-72	4
	1/6/00	Auburn	NR	5	Н	71-69	2
	1/13/05	Georgia	NR	18	Н	71-63	8
	1/26/06	Tennessee	NR	1	Н	66-63	3
3	3/3/06	Florida	NR	23	N	88-70	18
	1/20/08	Auburn	NR	18	Н	62-55	7
	1/31/08	Georgia	NR	14	Α	47-44	4 2 8 3 18 7 3 7
3	3/7/08	Georgia	NR	21	N	57-50	
2	2/19/09	Tennessee	NR	13	Н	66-56	10

Kentucky vs. All Opponents when Opponents are Ranked

#1 [1-1	51						
Date	Opponent	UK Rank	Opp. Rank	Site	W/L	Score	Point Diff.
2/25/78	Tennessee	NR	1	Α	L	66-69	3
3/10/78	Tennessee	NR	1	Н	L	60-76	16
1/28/79	ODU	NR	1	Н	L	65-81	16
3/20/82	La. Tech	14	1	Α	L	60-82	22
12/29/84	ODU	13	1	N	L	59-66	7
1/13/85	ODU	12	1	Н	L	63-64	1
2/25/89	Auburn	NR	1	N	L	70-89	19
2/6/93	Tennessee	NR	1	Α	L	61-85	24
2/20/94	Tennessee	NR	1	Н	L	89-95 (C)T) 6
2/13/96	Georgia	NR	1	Α	L	55-75	20
1/18/98	Tennessee	NR	1	Н	L	65-93	28
1/17/99	Tennessee	NR	1	Α	L	60-98	38
11/24/99	Connecticut	NR	1	Α	L	62-68	6
1/29/04	Tennessee	NR	1	Н	L	72-81	9
2/17/05	LSU	NR	1	Α	L	58-81	23
1/26/06	Tennessee	NR	1	Н	W	66-63	3
#2 (0-	15)						
Date	Opponent	UK Rank	Opp. Rank	Site	W/L	Score	Point Diff.
2/23/86	Georgia	NR	2	Α	L	67-113	46
1/11/87	Tennessee	NR	2	Н	L	64-76	12
2/3/87	Auburn	NR	2	Н	L	53-72	19
1/4/88	La. Tech	NR	2	Α	L	63-95	32
1/21/89	Tennessee	NR	2	Α	L	57-101	44
3/8/92	Tennessee	NR	2	N	L	80-94	14
2/19/95	Tennessee	NR	2	Α	L	41-67	26
3/4/95	Tennessee	NR	2	N	L	62-74	12
1/11/96	Vanderbilt	NR	2	Α	L	53-58	5
1/23/00	Tennessee	NR	2 2 2 2 2 2 2 2 2 2 2 2 2 2 2 2 2 2 2	Н	L	65-71	6
3/3/00	Georgia	NR	2	N	L	45-63	18
1/21/01	Tennessee	NR	2	Н	L	38-110	72
1/16/03	LSU	NR	2	Α	L	39-82	43
1/17/08	Tennessee	NR	2	Н	L	40-65	25
2/3/08	Tennessee	NR	2	Α	L	51-79	28

"							
# 3 (D- Date	Opponent	UK Rank	Opp. Rank	Site	W/L	Score Point	Diff.
1/28/78	Tennessee	NR	3	Н	L	90-92 (OT)	2
1/11/81	Rutgers	14	3	A	Ļ	67-69 (OT)	2
1/7/84 2/14/88	Georgia Auburn	NR NR	3	H A	L	68-69 57-93	1 36
2/18/88	Tennessee	NR	3	Ĥ	Ĺ	75-99	24
3/5/88	Tennessee	NR	3	N	L	66-100	44
1/22/90	Tennessee	NR	3	Н	L	60-76	16
3/7/93 2/17/00	Vanderbilt Georgia	NR NR	3	N H	L	61-68 69-73	7
1/27/01	Tennessee	NR	3	Ä	Ĺ	39-83	44
3/2/03	Tennessee	NR	3	Н	L	69-84	15
12/18/05 3/4/06	LSU LSU	NR NR	3	H N	L	36-66 52-79	30 27
2/11/07	Tennessee	NR	3	A	Ĺ	62-84	22
# 4 (2 - Date	-9) Opponent	IIK Rank	Opp. Rank	Site	W/L	Score Point	Diff
12/4/76	Tenn. Tech	NR	4	Н	W	72-70	2
1/20/79	Tennessee	NR	4	H	W	66-64	2
2/5/84 2/3/90	Georgia Georgia	NR NR	4	A A	L L	61-87 75-78	26 3
1/12/91	Tennessee	NR	4	A	Ĺ	70-80	10
2/3/91	Georgia	NR	4	Н	L	71-87	16
2/8/92 1/14/96	Tennessee	NR NR	4	H H	L L	52-77 45-60	25 15
1/22/97	Tennessee Alabama	NR	4	N	Ĺ	62-78	16
1/30/00	Tennessee	NR	4	A	L	48-77	29
2/24/02	Tennessee	NR	4	Α	L	64-89	25
#5 (2·	-5)						
Date	Opponent		Opp. Rank	Site	W/L	Score Point	
1/29/85 1/3/87	Georgia La. Tech	17 NR	5	H H	W L	61-57 63-64	4
3/5/87	Georgia	NR	5	N	Ĺ	64-67	3
2/4/89	Georgia	NR	5 5 5 5	Н	Ļ	72-90	18
2/23/93 1/6/00	Vanderbilt Auburn	NR NR	5	H H	L W	52-65 71-69	13 2
2/15/01	Georgia	NR	5	A	L	58-91	33
# 6 (1- Date	14) Opponent	UK Rank	Opp. Rank	Site	W/L	Score Point	Diff.
1/22/77	Tenn. Tech	19	6	Α	L	69-92	23
2/17/79	Tennessee	NR	6	A	L	51-89	38
2/2/80 2/5/83	Tennessee ODU	17 7	6	H H	L W	83-91 (OT) 80-66	8 14
2/9/83	Tennessee	4	6	H	Ë	85-95	10
2/12/84	Tennessee	NR	6	A	Ļ	65-67	2
2/17/85 2/27/87	Georgia Georgia	NR NR	6	A A	L	65-87 64-73	22 9
12/31/93	UNC	NR	6	Ñ	Ĺ	75-80 (OT)	5
1/12/94	Vanderbilt	NR	6	Α	Ĺ	56-83	27
2/8/97	Georgia	NR	6	H	L	62-80	18
1/7/98 12/1/00	Vanderbilt Purdue	NR NR	6	A H	L	54-64 67-87	10 20
2/21/02	Vanderbilt	NR	6	H	Ĺ	57-73	16
2/21/08	LSU	NR	6	Α	L	48-52	4
#7 [1-	5)						
Date	Opponent		Opp. Rank	Site	W/L	Score Point	
1/15/80 1/20/82	Rutgers ODU	NR 8	7 7	H A	W L	97-78 68-91	19 23
1/30/91	Auburn	NR	7	Н	L	65-72	7
1/23/05	Tennessee	NR	7				
1/6/07 3/8/08	Ohio State		7	A	L	49-67	18
0,0,00		NR NR	7	Α	L	49-67 51-53	18 2
	LSU	NR NR	7 7			49-67	18
# 8 (3-	LSU • 3)	NR	7	A N	L	49-67 51-53 49-66	18 2 17
# 8 (3- Date 2/27/83	LSU	NR	7	A N	L	49-67 51-53	18 2 17
Date 2/27/83 12/11/91	Opponent Tennessee Western Ky.	NR UK Rank 6 NR	7 7 Opp. Rank 8 8	A N Site A A	L L	49-67 51-53 49-66 Score Point 81-69 67-66	18 2 17 Diff. 12 1
Date 2/27/83 12/11/91 1/8/97	Opponent Tennessee Western Ky. Vanderbilt	NR UK Rank 6 NR NR	7 7 Opp. Rank 8 8 8	Site A A H	W/L W W U	49-67 51-53 49-66 Score Point 81-69 67-66 54-65	18 2 17 Difff. 12 1 11
Date 2/27/83 12/11/91 1/8/97 2/7/99	Opponent Tennessee Western Ky. Vanderbilt Georgia	NR UK Rank 6 NR NR NR	7 7 Opp. Rank 8 8 8	A N Site A A H H	W/L W W L W	49-67 51-53 49-66 Score Point 81-69 67-66 54-65 80-76	18 2 17 Diff. 12 1 11 4
Date 2/27/83 12/11/91 1/8/97	Opponent Tennessee Western Ky. Vanderbilt	NR UK Rank 6 NR NR	7 7 Opp. Rank 8 8 8	Site A A H	W/L W W U	49-67 51-53 49-66 Score Point 81-69 67-66 54-65	18 2 17 Difff. 12 1 11
Date 2/27/83 12/11/91 1/8/97 2/7/99 1/10/02 1/18/07	Opponent Tennessee Western Ky. Vanderbilt Georgia Vanderbilt LSU	NR UK Rank 6 NR NR NR NR NR	7 7 Opp. Rank 8 8 8 8	A N Site A A H H A	W/L W W L W	49-67 51-53 49-66 Score Point 81-69 67-66 54-65 80-76 54-71	18 2 17 Diff. 12 1 11 4 17
Date 2/27/83 12/11/91 1/8/97 2/7/99 1/10/02	Opponent Tennessee Western Ky. Vanderbilt Georgia Vanderbilt LSU	NR UK Rank 6 NR NR NR NR NR NR	7 7 Opp. Rank 8 8 8 8	Site A A H H A A	W/L W W L W	49-67 51-53 49-66 Score Point 81-69 67-66 54-65 80-76 54-71	18 2 17 Diff. 12 1 11 4 17
Date 2/27/83 12/11/91 1/8/97 2/7/99 1/10/02 1/18/07 # 9 (D-Date 12/4/81	LSU Opponent Tennessee Western Ky. Vanderbilt Georgia Vanderbilt LSU Opponent N.C. State	NR UK Rank 6 NR NR NR NR NR UK Rank 12	7 7 8 8 8 8 8 8 8 8 8	Site A A H H A A Site A	W/L W W L W L L	49-67 51-53 49-66 Score Point 81-69 67-66 54-65 80-76 54-71 58-76 Score Point 67-77	18 2 17 Diff. 12 1 11 4 17 18 Diff. 10
Date 2/27/83 12/11/91 1/8/97 2/7/99 1/10/02 1/18/07 #9 (D- Date 12/4/81 3/3/84	Opponent Tennessee Western Ky. Vanderbilt Georgia Vanderbilt LSU Opponent N.C. State LSU	UK Rank 6 NR NR NR NR NR NR NR	7 7 Opp. Rank 8 8 8 8 8 8 8 8 8	Site A A H H A A Site A N	W/L W W L W L L	49-67 51-53 49-66 Score Point 81-69 67-66 54-65 80-76 54-71 58-76 Score Point 67-77 81-91	18 2 17 Diff. 12 1 1 1, 4 17 18 Diff. 10 10
Date 2/27/83 12/11/91 1/8/97 2/7/99 1/10/02 1/18/07 # 9 (D-Date 12/4/81	LSU Opponent Tennessee Western Ky. Vanderbilt Georgia Vanderbilt LSU Opponent N.C. State	NR UK Rank 6 NR NR NR NR NR UK Rank 12	7 7 8 8 8 8 8 8 8 8 8	Site A A H H A A Site A	W/L W W L W L L	49-67 51-53 49-66 Score Point 81-69 67-66 54-65 80-76 54-71 58-76 Score Point 67-77	18 2 17 Diff. 12 1 11 4 17 18 Diff. 10
Date 2/27/83 12/11/91 1/8/97 2/7/99 1/10/02 1/18/07 ### (D-Date 12/4/81 3/3/84 1/11/8/7 11/23/91 1/16/93	Opponent Tennessee Western Ky. Vanderbilt Georgia Vanderbilt LSU Opponent N.C. State LSU LSU LSU LSU Lowa Auburn	NR UK Rank 6 NR NR NR NR NR NR NR NR NR 12 NR NR NR NR NR NR	7 7 7 Opp. Rank. 8 8 8 8 8 8 8 8 8 8 9 9 9 9 9 9	Site A A A H H A A Site A N A H H H A A	W/L W W U U L L L L	49-67 51-53 49-66 Score Point 67-66 54-65 80-76 54-71 58-76 Score Point 67-77 73-83 74-68 74-68	18 2 17 Diff. 12 1 11 4 17 18 Diff. 10 10 10 6 3
Date 2/27/83 12/11/91 1/8/97 2/7/99 1/10/02 1/18/07 # 9 (0- Date 12/4/81 3/3/84 1/17/87 11/23/91 1/16/93 1/26/95	LSU Opponent Tennessee Western Ky. Vanderbilt Georgia Vanderbilt LSU Opponent N.C. State LSU Iowa Auburn Vanderbilt	NR UK Rank 6 NR NR NR NR NR NR NR NR NR 12 NR NR NR NR NR NR NR NR	7 7 7 8 8 8 8 8 8 8 8 8 8 8 8 8 8 8 8 8	A N Site A A A Site A N A H H H H	W/L W U L L L L L L L L L L L L L L L L L	49-67 51-53 49-66 Score Point 81-69 67-66 54-65 80-76 54-71 58-76 Score Point 67-77 81-91 73-83 74-68 49-52 53-82	18 2 17 Diff. 12 1 11 4 17 18 Diff. 10 10 10 6 3 29
Date 2/27/83 12/11/91 1/8/97 1/10/02 1/18/07 # 9 (D-Date 12/4/81 3/3/84 1/17/87 11/23/91 1/16/93 1/26/95 1/12/97	LSU Opponent Tennessee Western Ky. Vanderbilt Georgia Vanderbilt LSU Opponent N.C. State LSU	NR UK Rank 6 NR NR NR NR NR NR NR NR NR 12 NR NR NR NR NR NR NR NR	7 7 7 8 8 8 8 8 8 8 8 8 8 8 8 9 9 9 9 9	A N Site A A H H A A N A H H H A	W/L W W L U W L L L L L L L L L L L	49-67 51-53 49-66 Score Point 81-69 67-66 54-65 54-71 58-76 Score Point 67-77 81-91 73-83 74-83 49-52 53-82 61-84	18 2 17 Diff. 12 1 1 1 1 1 1 1 1 1 1 1 1 1 1 1 1 1 1
Date 2/27/83 12/11/91 1/8/97 2/7/99 1/10/02 1/18/07 # 9 (0- Date 12/4/81 3/3/84 1/17/87 11/23/91 1/16/93 1/26/95	LSU Opponent Tennessee Western Ky. Vanderbilt Georgia Vanderbilt LSU Opponent N.C. State LSU Iowa Auburn Vanderbilt	NR UK Rank 6 NR NR NR NR NR NR NR NR NR 12 NR NR NR NR NR NR NR NR	7 7 7 8 8 8 8 8 8 8 8 8 8 8 8 8 8 8 8 8	A N Site A A A Site A N A H H H H	W/L W U L L L L L L L L L L L L L L L L L	49-67 51-53 49-66 Score Point 81-69 67-66 54-65 80-76 54-71 58-76 Score Point 67-77 81-91 73-83 74-68 49-52 53-82	18 2 17 Diff. 12 1 11 4 17 18 Diff. 10 10 10 6 3 29
Date 2/27/83 12/11/91 1/8/97 2/7/99 1/10/02 1/18/07 #9 (D-Date 12/4/81 3/3/84 1/17/87 11/23/91 1/26/95 1/12/97 2/10/02 1/27/08	LSU Opponent Tennessee Western Ky, Vanderbilt Georgia Vanderbilt LSU Opponent N.C. State LSU	NR UK Rank 6 NR	7 7 7 7 7 7 7 7 8 8 8 8 8 8 8 8 8 8 8 8	A N Site A A H H A A N A H H H A H H	W/L W U U U U U U U U U U U U U U U U U U	49-67 51-53 49-66 Score Point 81-69 67-66 54-65 80-76 54-71 58-76 Score Point 67-77 81-91 73-83 74-68 49-52 53-82 61-84 73-74	18 2 17 Diff. 12 1 1 11 4 4 17 18 Diff. 10 10 6 3 29 29 23 1
Date 2/27/83 12/11/91 1/8/97 2/7/99 1/10/02 1/2/4/81 3/3/84 1/17/87 1/16/93 1/26/95 2/10/02 1/27/08 #10 (1	LSU 37 Opponent Tennessee Western Ky. Vanderbilt Georgia Vanderbilt LSU 97 Opponent N.C. State LSU lowa Aubum Vanderbilt Tennessee So. Carolina LSU	NR LIK Rank 6 NR	7 7 7 7 7 7 7 7 7 7 7 8 8 8 8 8 8 8 8 8	A N Site A A H H A A A Site H H A A H H H A H H H	W/L W U U U U U U U U U U U U U U U U U U	49-67 51-53 49-66 Score Point 81-69 67-66 54-65 80-76 54-71 58-76 Score Point 67-77 81-91 73-83 74-68 49-52 53-82 61-84 46-72	18 2 17 17 19 11 11 14 17 18 10 10 6 3 29 23 1 26
Date 2/27/83 12/11/91 1/8/97 2/7/99 1/10/02 1/18/07 #9 (0-Date 12/4/81 3/3/84 4/17/87 11/23/91 1/16/93 1/26/95 1/12/97 2/10/02 1/27/08 #10 (1/26/95 1/27/08 #10 (1/26/95 1/27/08 1/27/08 1/27/08 #10 (1/26/95 1/27/08	LSU Opponent Tennessee Western Ky. Vanderbilt Georgia Vanderbilt LSU LSU LSU LSU LSU LSU LSU LSU LSU LS	NR LUK Rank 6 NR	7 7 7 7 7 7 7 7 7 7 7 7 7 7 7 7 7 7 7	Site A A H H H A A A H H H H H H H H H H H	W/L W/L L L L L L L L L L L L L L L L L	49-67 51-53 49-66 Score Point 81-69 67-66 54-65 80-76 54-71 58-76 Score Point 67-77 81-91 73-83 74-68 49-52 53-82 61-84 46-72 Score Point 69-70	18 2 17 17 12 11 14 17 18 18 29 23 1 26 Diff. 1
Date 2/27/83 12/11/91 1/8/97 2/7/99 2/7/99 1/10/02 1/18/07 #9 (D-Date 12/4/81 1/16/93 1/26/95 1/12/97 2/10/02 1/27/08 #1D (1/13/18/2 1/3/18/2 1/30/83	LSU 37 Opponent Tennessee Western Ky, Vanderbilt Georgia Vanderbilt LSU Opponent N.C. State LSU	NR UK Rank 6 RNR NR NR NR NR NR NR 12 NR	7 7 7 7 7 7 7 7 7 7 7 7 7 7 7 7 7 7 7	A N Site A A H H A A A Site H H H A H H H H H H H H H H H H H H H	W/L W W U U U U U U U U U U U U U U U U U	49-67 51-53 49-66 Score Point 81-69 67-66 54-65 54-65 58-76 Score Point 67-77 481-91 73-83 74-68 49-52 53-82 61-84 73-74 46-72 Score Point 69-70 Score Point 69-70	18 2 17 17 18 19 10 10 10 10 10 10 10 10 10 10 10 10 10
Date 2/27/83 12/11/91 1/8/97 2/7/99 20/11/8/07 1/18/07 1/18/07 1/18/07 1/18/07 1/18/07 1/12/3/91 1/16/93 1/26/95 1/12/97 2/10/02 1/27/08 #10 (1) Date 1/31/82 1/30/83 1/366	LSU 37 Opponent Tennessee Western Ky, Vanderbilt Georgia Vanderbilt LSU 97 Opponent N.C. State LSU	NR UK Rank 6 NR NR NR NR NR NR NR NR 12 NR	7 7 7 7 7 7 7 7 7 7 7 7 8 8 8 8 8 8 8 8	Site A A A H H A A A N A H H H A H H H H H H	W/L W/L W/L L L L L L L L L L L L L	49-67 51-53 49-66 Score Point 67-76 54-65 80-76 54-71 58-76 Score Point 67-77 81-91 73-83 74-68 49-52 53-82 61-84 73-74 46-72 Score Point 69-70 66-59 66-77	18 2 17 Diff. 12 1 1 1 1 1 1 1 1 1 1 1 1 1 1 1 1 1 1
Date 2/27/83 12/11/91 1/8/97 2/7/99 2/7/99 1/10/02 1/18/07 #9 (D-Date 12/4/81 1/16/93 1/26/95 1/12/97 2/10/02 1/27/08 #1D (1/13/18/2 1/3/18/2 1/30/83	LSU 37 Opponent Tennessee Western Ky, Vanderbilt Georgia Vanderbilt LSU Opponent N.C. State LSU	NR UK Rank 6 RNR NR NR NR NR NR NR 12 NR	7 7 7 7 7 7 7 7 7 7 7 7 7 7 8 8 8 8 8 8	A N Site A A A H H A A A Site A N A H H H H H H H H H H H H H N A H H	W/L W W L L L L L L L L L L L L L L L L	49-67 51-53 49-66 Score Point 81-69 67-66 54-65 54-65 58-76 Score Point 67-77 481-91 73-83 74-68 49-52 53-82 61-84 73-74 46-72 Score Point 69-70 Score Point 69-70	18 2 17 Diff. 12 1 1 1 1 1 1 1 1 1 1 1 1 1 1 1 1 1 1
Date 2/27/83 12/11/91 1/8/97 2/7/99 1/10/02 1/18/07 ## (D-Date 12/4/81 1/12/97 1/16/93 1/26/95 1/12/97 2/10/02 1/27/08 ## (D-Date 13/18/2 1/3/08 3/1/8/95 1/3/18/95 1/3/18/95 1/3/18/95 1/3/18/95 1/3/18/95 1/3/18/95 1/3/18/95 1/2/95 1/3/18/95 1/3/18/95 1/3/18/95 1/2/95 1/3/18/95 1/2/	LSU 37 Opponent Tennessee Western Ky, Vanderbilt Georgia Vanderbilt LSU Opponent N.C. State LSU	NR UK Rank 6 NR NR NR NR NR NR NR NR 12 NR	7 7 7 7 7 7 7 7 7 7 7 7 7 7 7 7 7 7 7	A N Site A A H H A A A Site H H H A A H H H H H H H H N A	W/L W/L L L L L L L L L L L L L L L L L	49-67 51-53 49-66 Score Point 81-69 67-66 54-65 80-76 54-71 58-76 Score Point 67-77 81-91 73-83 74-68 49-52 53-82 61-84 46-72 Score Point 66-59 66-70 66-59 66-79	18 2 17 Diff. 12 1 1 1 1 1 1 1 1 1 1 1 1 1 1 1 1 1 1
Date 2/27/83 12/11/91 1/8/97 2/7/99 1/10/02 1/18/07 1/10/02 1/18/07 1/10/02 1/18/07 1/10/02 1/18/07 1/1/23/91 1/16/95 1/12/97 2/10/02 1/27/08 #10 [1 1/31/82 1/30/83 3/1/86 2/12/92 2/13/97 3/2/07	LSU 37 Opponent Tennessee Western Ky, Vanderbilt Georgia Vanderbilt LSU Opponent N.C. State LSU	NR UK Rank 6 NR NR NR NR NR NR NR 12 NR	7 7 7 7 7 7 7 7 7 7 7 7 7 7 8 8 8 8 8 8	A N Site A A A H H A A A Site A N A H H H H H H H H H H H H H N A H H	W/L W W L L L L L L L L L L L L L L L L	49-67 51-53 49-66 Score Point 67-76 54-71 58-76 Score Point 67-77 3-83 74-68 49-52 53-82 61-84 73-74 46-72 Score Point 69-70 66-59 66-77 67-93 53-77	18 2 17 Diff. 12 1 1 1 1 1 1 1 1 1 1 1 1 1 1 1 1 1 1
Date 12/4/81 1/3/8/8 1/2/1/8/97 2/7/99 1/10/02 1/18/07 2/7/99 1/10/02 1/18/07 1/12/3/91 1/16/93 1/26/95 1/12/97 2/10/02 1/27/08 #10 (1 Date 1/2/10/02 1/27/08 1/12/92 2/13/97 3/1/86 3/1	LSU 37 Opponent Tennessee Western Ky, Vanderbilt Georgia Vanderbilt LSU Opponent N.C. State LSU	NR UK Rank 6 NR NR NR NR NR 12 NR	7 7 7 7 7 7 7 7 7 7 7 7 7 7 7 7 7 7 7	A N Site A A A H H H A A A N A H H H H H N A H N A H N A H N N Site	W/L W/L W/L U U U U U U U U U U U U U	49-67 51-53 49-66 Score Point 81-69 67-66 54-65 80-76 54-71 58-76 Score Point 67-77 81-91 73-83 74-68 49-52 53-82 61-84 67-72 Score Point 66-59 66-77 66-59 66-77 40-72	18 2 17 17 18 19 10 10 10 10 10 10 10 10 10 10 10 10 10
Date 2/27/83 12/11/91 1/8/97 2/7/93 1/10/02 1/18/07 Date 12/4/81 3/3/84 1/17/87 11/23/91 1/16/93 1/26/95 1/12/97 2/10/02 1/27/08 #10 (1) Date 1/31/82 1/30/83 3/1/86 2/12/92 2/13/97 3/2/07 #11 (5	LSU 37 Opponent Tennessee Western Ky, Vanderbilt Georgia Vanderbilt LSU 49 Opponent N.C. State LSU	NR UK Rank 6 NR NR NR NR NR NR NR 12 NR	7 7 7 7 7 7 7 7 7 7 7 7 7 7 7 7 7 7 7	A N Site A A A H H A A A A H H H A H H H N A H N A H N	W/L W W L L L L L L L L L L L L L L L L	49-67 51-53 49-66 Score Point 67-66 54-65 80-76 54-71 58-76 Score Point 67-77 173-83 74-68 49-52 53-82 61-84 73-74 46-72 Score Point 69-70 66-59 66-77 67-93 53-77 40-72	18 2 17 Diff. 12 1 11 4 17 18 Diff. 10 6 3 29 23 1 26 Diff. 1 7 7 11 26 24 32

0/0/04	т	40	44			05.04	40
2/6/81 1/3/82	Tennessee Georgia	10 14	11 11	A H	L W	65-81 62-59	16 3
2/28/82	Tennessee	13	11	H	W	80-74	6
1/25/84	Tennessee	NR	11	H	Ľ.	63-75	12
1/24/86	Tennessee	NR	11	H	W	96-82	14
2/2/86	Auburn	NR	11	Α	W	91-90 (2 OT)	1
1/21/87	Vanderbilt	NR	11	H	W	74-71	3
12/11/87 2/24/90	Western Ky.	NR NB	11 11	A A	L L	56-80	24 8
1/22/95	Auburn Georgia	NR NR	11	H	Ĺ	60-68 57-68	11
2/15/07	Georgia	NR	11	H	Ĺ	72-82 (OT)	10
						` '	
#12 (1-				011			
Date 3/18/82	Opponent So. Carolina	14	Opp. Rank 12	N	W/L W	Score Poir 73-69	t Diff. 4
2/20/83	Georgia	8	12	A	Ľ	81-99	18
1/28/86	LSU	ŇR	12	Ĥ	Ĺ	63-76	13
3/2/91	LSU	NR	12	N	L	79-96	17
12/14/91	George Wash.		12	Α	L	62-71	9
1/4/98	Florida	NR	12	A	Ļ	58-100	42
11/29/98 12/18/99	UCLA Purdue	NR NR	12 12	N N	L L	54-64 40-48	10 8
1/18/01	LSU	NR	12	A	Ĺ	64-87	23
1/11/04	Georgia	NR	12	Ĥ	Ĺ	53-74	21
	Ü						
#13 (3		III/ Danila	O DI	. 014-	VALUE	0 D.I.	4 D:00
Date 1/24/81	Opponent South Carolina	OK Kank	Opp. Rank	Site H	W/L W	70-65 (OT)	t Diff. 5
2/18/82	Tennessee	14	13	H	Ľ	61-65	4
2/16/83	Rutgers	7	13	A	W	89-80	9
12/12/86	Ohio State	NR	13	H	L	71-76	5
2/7/88	Georgia	NR	13	A	Ļ	70-86	16
3/5/94 1/25/97	Vanderbilt Arkaneae	NR ND	13 13	N A	L	67-72 55-88	5 33
2/13/03	Arkansas Arkansas	NR NR	13	Ĥ	Ĺ	60-70	10
11/25/03	UNC	NR	13	H	Ĺ	59-75	16
2/19/09	Tennessee	NR	13	H	W	66-56	10
#14 (4				011			
Date 3/10/81	N.C. State	UK Rank 10	Opp. Rank	Site H	W/L W	Score Poir 75-74 (OT)	t Diff. 1
2/18/83	Auburn	7	14	H	W	77-55	22
3/3/83	Auburn	6	14	N	Ľ.	70-85	15
12/30/85	Ohio State	NR	14	Α	W	70-66	4
12/21/93	Ohio State	NR	14	Н	Ļ	81-94	13
12/30/95 11/29/97	N.C. State Nebraska	NR NR	14 14	N A	L L	62-66 59-68	4
12/8/97	Western Ky.	NR	14	A	W	66-64 (OT)	2
1/28/98	Florida	NR	14	Ĥ	Ľ	63-70	2
2/27/99	Georgia	NR	14	H	Ĺ	62-68	6
1/20/00	LSU	NR	14	Н	L	59-66	7
1/7/01	Florida	NR	14	H	Ļ	48-85	37
2/14/02	Florida	NR	14	Α	L	59-81	22
2/14/02 1/18/04	Florida LSU	NR NR	14 14	A H	L L	59-81 69-70	22 1
2/14/02	Florida LSU Georgia	NR NR 21	14	Α	L	59-81	22
2/14/02 1/18/04 2/2/06 11/14/07	Florida LSU Georgia George Wash.	NR NR 21	14 14 14	A H A	L L L	59-81 69-70 57-91	22 1 34
2/14/02 1/18/04 2/2/06 11/14/07 # <i>15 (2</i>	Florida LSU Georgia George Wash.	NR NR 21 NR	14 14 14 14	A H A A	L L L	59-81 69-70 57-91 65-76	22 1 34 11
2/14/02 1/18/04 2/2/06 11/14/07 #15 (2 Date	Florida LSU Georgia George Wash.	NR NR 21 NR	14 14 14 14 Opp. Rank	A H A A	L L L W/L	59-81 69-70 57-91 65-76 Score Poir	22 1 34 11
2/14/02 1/18/04 2/2/06 11/14/07 # 15 (2 Date 2/6/82	Florida LSU Georgia George Wash. 2-3) Opponent Georgia	NR NR 21 NR UK Rank 11	14 14 14 14 Opp. Rank	A H A A	L L L W/L	59-81 69-70 57-91 65-76 Score Poir 77-76	22 1 34 11 at Diff.
2/14/02 1/18/04 2/2/06 11/14/07 #15 (2 Date	Florida LSU Georgia George Wash.	NR NR 21 NR	14 14 14 14 Opp. Rank	A H A A	L L L W/L	59-81 69-70 57-91 65-76 Score Poir	22 1 34 11
2/14/02 1/18/04 2/2/06 11/14/07 #15 (2 Date 2/6/82 2/28/84 11/27/84 8/14/99	Florida LSU Georgia George Wash. 2-3) Opponent Georgia Auburn Ohio State UCLA	NR NR 21 NR UK Rank 11 NR NR NR	14 14 14 14 15 15 15 15 15	A H A A Site A A H N	W/L W L W	59-81 69-70 57-91 65-76 Score Poir 77-76 63-83 74-61 63-87	22 1 34 11 at Diff. 1 20 13 24
2/14/02 1/18/04 2/2/06 11/14/07 #15 (2 Date 2/6/82 2/28/84	Florida LSU Georgia George Wash. Deponent Georgia Auburn Ohio State	NR NR 21 NR UK Rank 11 NR NR	14 14 14 14 Opp. Rank 15 15 15	A H A A Site A A H	W/L W	59-81 69-70 57-91 65-76 Score Poir 77-76 63-83 74-61	22 1 34 11 at Diff. 1 20 13
2/14/02 1/18/04 2/2/06 11/14/07 #15 (2 Date 2/6/82 2/28/84 11/27/84 3/14/99 2/1/07	Florida LSU Georgia George Wash. 2-31 Opponent Georgia Auburn Ohio State UCLA Vanderbilt	NR NR 21 NR UK Rank 11 NR NR NR	14 14 14 14 15 15 15 15 15	A H A A Site A A H N	W/L W L W	59-81 69-70 57-91 65-76 Score Poir 77-76 63-83 74-61 63-87	22 1 34 11 at Diff. 1 20 13 24
2/14/02 1/18/04 2/2/06 11/14/07 #15 (2 Date 2/6/82 2/28/84 11/27/84 3/14/99 2/1/07	Florida LSU Georgia George Wash. 2-3) Opponent Georgia Auburn Ohio State UCLA Vanderbilt	NR NR 21 NR UK Rank 11 NR NR NR NR NR	14 14 14 14 15 15 15 15 15 15	A H A A Site A A H N H	W/L W U U U	59-81 69-70 57-91 65-76 Score Poir 77-76 63-83 74-61 63-87 62-63	22 1 34 11 at Diff. 1 20 13 24 1
2/14/02 1/18/04 2/2/06 11/14/07 #15 (2 Date 2/6/82 2/2/28/84 11/27/84 3/14/99 2/1/07 #16 (2 Date 12/7/76	Florida LSU Georgia George Wash. 2-31 Opponent Georgia Auburn Ohio State UCLA Vanderbilt	NR NR 21 NR UK Rank 11 NR NR NR NR NR	14 14 14 14 Opp. Rank 15 15 15 15 15	A H A A A A A A H N H H C Site H	W/L W L W	59-81 69-70 57-91 65-76 Score Poir 77-76 63-83 74-61 63-87 62-63	22 1 34 11 at Diff. 1 20 13 24 1
2/14/02 1/18/04 2/2/06 11/14/07 #15 (2) Date 2/2/8/4 11/27/84 11/27/84 11/27/84 11/27/84 11/27/84 11/27/84 11/27/84 11/27/84 11/27/84 11/27/84	Florida LSU Georgia George Wash. 2-3) Opponent Georgia Auburn Ohio State UCLA Vanderbilt 2-10) Opponent Tennessee Miss. U.W	NR NR 21 NR UK Rank 11 NR NR NR NR NR NR	14 14 14 14 15 15 15 15 15 15 15 15 15 15 15 16	A H A A A A A H N H H N H N H N H N H N	W/L W L W L L L L L L L L L L L L L L L	59-81 69-70 57-91 65-76 Score Poir 77-76 63-83 74-61 63-87 62-63 Score Poir 57-82 76-81 (OT)	22 1 34 11 at Diff. 1 20 13 24 1 1 at Diff. 5
2/14/02 1/18/04 2/2/06 11/14/07 #15 (2 Date 2/2/8/84 11/127/84 3/14/99 2/1/107 #16 (2 Date 11/2/7/84	Florida LSU Georgia George Wash. -3) Opponent Georgia Auburn Ohio State UCLA Vanderbilt -10) Opponent Tennessee Miss. U./W Ohio State	NR NR 21 NR UK Rank 11 NR NR NR NR NR NR	14 14 14 14 15 15 15 15 15 15 15 15 15 15 16 16	A H A A A H N H H H N A A A A H N H H A A A A	W/L W L W L U W/L W U W/L U W W W W W W W W W W W W W W W W W W	59-81 69-70 57-91 65-76 Score Poir 77-76 63-83 74-61 63-87 62-63 Score Poir 57-82 76-81 (OT) 73-68	22 1 34 11 20 13 24 1 25 5
2/14/02 1/18/04 2/2/06 11/14/07 #15 (2 Date 2/6/82 2/28/84 11/27/84 3/14/99 2/1/07 #16 (2 Date 12/7/76 11/18/78 12/2/83	Florida LSU Georgia George Wash. 2-3) Opponent Georgia Auburn Ohio State UCLA Vanderbilt 2-10) Opponent Tennessee Miss. U./W Ohio State Alabama	NR NR 21 1 NR 11 NR NR NR NR NR NR NR NR NR	14 14 14 15 15 15 15 15 15 15 15 16 16 16 16	A H A A A H N H H N H N A H	W/L W U W U W U U W U U U U U U U U U U U	59-81 69-70 57-91 65-76 Score Poir 77-76 63-83 74-61 63-87 62-63 Score Poir 57-82 76-81 (OT) 73-68 49-78	22 1 34 11 1 20 13 24 1 1 25 5 5 5 29
2/14/02 1/18/04 2/2/06 11/14/07 #15 (2 Date 2/2/8/84 11/127/84 3/14/99 2/1/107 #16 (2 Date 11/2/7/84	Florida LSU Georgia George Wash. -3) Opponent Georgia Auburn Ohio State UCLA Vanderbilt -10) Opponent Tennessee Miss. U./W Ohio State Alabama LSU	NR NR 21 NR 11 NR NR NR NR NR NR NR NR NR NR	14 14 14 14 15 15 15 15 15 15 15 16 16 16 16 16 16	A H A A A H N H H H N A A A A H N H H A A A A	W/L W L W L U W/L W U W/L U W W W W W W W W W W W W W W W W W W	59-81 69-70 69-70 69-70 69-70 65-76 Poir 77-76 63-83 74-61 63-87 62-63 Poir 77-881 (ОТ) 73-88 79-80 (ОТ)	22 1 34 11 11 20 13 24 1 1 4t Diff. 25 5 5 5 5 29 1
2/14/02 1/18/04 2/2/06 11/14/07 #15 (2 Date 2/2/8/84 11/27/84 3/14/99 2/1/07 #16 (2 Date 12/7/76 11/18/78 12/2/0/83 1/11/90	Florida LSU Georgia George Wash. -3J Opponent Georgia Auburn Onio State UCLA Vanderbilt -10J Opponent Tennessee Miss. U.W Ohio State Alburn LSU Distate Alburn Diponent LSU Diponent	NR NR 21 1 NR 11 NR NR NR NR NR NR NR NR NR	14 14 14 15 15 15 15 15 15 15 15 16 16 16 16	A H A A A A A A A A A A A A A A A A A A	W/L W L L L L L L L L L L L L L L L L L	59-81 69-70 57-91 65-76 Score Poir 77-76 63-83 74-61 63-87 62-63 Score Poir 57-82 76-81 (OT) 73-88 79-80 (OT) 63-55 54-73	22 1 34 11 1 1 20 13 24 1 1 25 5 5 5 5 29 1 1 8 19
2/14/02 1/18/04 2/2/06 11/14/07 #15 (2) 2/6/82 2/28/84 11/27/84 3/14/99 2/1/07 #16 (2) Date 12/7/76 11/18/78 12/2/83 1/11/90 1/4/95 12/2/9/83	Florida LSU Georgia George Wash. -3] Opponent Georgia Auburn Ohio State UCLA Vanderbilt Tennessee Miss. U./W Ohio State LSU Florida Duke Alabama LSU Florida Duke Auburn	NR NR 21 NR 11 NR NR NR NR NR NR NR NR NR NR NR NR NR	14 14 14 15 15 15 15 15 15 16 16 16 16 16 16 16 16 16 16 16 16 16	A H A A A A A H N H H N N N	W/L W L U W/L U W L U W L U U U U U U U U U U U U U	59-81 69-70 57-91 65-76 Score Poir 77-76 63-83 74-61 63-87 62-63 Score Poir 57-82 76-81 (OT) 73-88 49-78 49-78 49-78 49-78 49-78 49-78 49-78 49-78	22 1 34 11 1 1 20 13 24 1 1 25 5 5 5 5 29 1 1 8 8 19 15
2/14/02 1/18/04 1/18/04 1/18/04 1/14/07 #15 (2) Date 2/6/82 2/2/8/84 1/127/84 1/14/99 2/1/07 #16 (2) Date 1/2/7/84 1/2/83 1/2/2/83	Florida LSU Georgia George Wash. -37 Opponent Georgia Auburn Onio State UCLA Vanderbilt -100 Opponent Tennessee Miss. U.W Ohio State Alabama LSU Duke Auburn Auburn Auburn	NR NR 21 NR 11 NR	14 14 14 14 15 15 15 15 15 15 16 16 16 16 16 16 16 16 16 16 16 16	A H A A A A A A A A A A A A A A A A A A	W/L W L W L W L W L W L W L W U W U W U W	59-81 69-70 57-91 65-76 8-70 77-76 63-83 77-8-81 (OT) 73-86 9-70 57-84 (OT) 73-86 9-75-85 9-75-85 (OT) 63-85 54-73 43-86 (OT) 63-87 63-87 63-87 (OT) 63-87	22 1 34 11 20 13 24 1 1 25 5 5 5 5 29 1 8 8 9 15 15 15 15 15 15 15 15 15 15 15 15 15
2/14/02 1/18/04 2/2/06 11/14/07 #15 [2] Date 2/6/82 2/28/84 11/27/84 3/14/99 2/1/07 #16 [2] 2/7/76 11/18/78 12/2/83 12/20/83 11/20/83 12/29/95 3/1/96 12/14/97 3/1/01	Florida LSU Georgia George Wash. -3] Opponent Georgia Auburn Ohio State UCLA Vanderbillt -101) Opponent Tennessee Miss. U./W Ohio State Alabama LSU Florida Duke Auburn Auburn Auburn Auburn LSU	NR NR 21 NR UK Rank 11 NR	14 14 14 14 15 15 15 15 15 15 16 16 16 16 16 16 16 16 16 16 16 16 16	A H A A A A A H H H N N H N N H N	W/L W L U W L U U U U U U U U U U U U U U	59-81 69-70 57-91 65-76 77-76 63-83 74-61 63-87 62-63 87	22 1 34 11 1 1 20 13 24 1 1 25 5 5 5 5 5 5 5 5 1 1 8 1 9 1 1 1 8 1 1 1 1 1 8 1 1 1 1 1
2/14/02 1/18/04 1/18/04 1/14/07 #15 [2] Date 2/6/82 2/28/84 1/1/27/84 3/14/99 2/1/07 #16 [2] 2/1/07 #16 [2] 1/1/18/78 1/1/18/78 1/1/18/78 1/1/19/5 1/2/20/83 1/1/196 1/2/20/83 1/1/196 1/2/20/83 1/1/196 1/2/20/83 1/1/196 1/2/20/83	Florida LSU Georgia George Wash. -3J Opponent Georgia Auburn Ohio State UCLA Vanderbilt -10J Tennessee Miss. U./W Ohio State LSU Florida LSU Florida Duke Auburn Auburn Auburn Auburn Auburn LSU So. Carolina	NR NR 21 NR UK Rank 11 NR	14 14 14 15 15 15 15 15 15 16 16 16 16 16 16 16 16 16 16 16 16 16	A H A A A A H N H H H N N H N N H N H	W/L W U W L L W U W L U W L U W L U W L U W L U W L U W L U W L U W L U W L U W L U W L U W L U W L U W L U W L U W L U W L U U U U	59-81 69-70 57-91 65-76 Score Poir 77-76 63-83 74-61 63-87 62-63 Score Poir 57-82 76-81 (OT) 73-88 49-78 49-78 49-78 49-78 49-78 56-55 54-73 57-72 46-64	22 1 34 11 1 20 13 24 1 1 25 5 5 5 29 1 8 19 15 1 15 1 15 15 15 15 15 15 15 15 15 15
2/14/02 1/18/04 2/2/06 11/14/07 #15 [2] Date 2/6/82 2/28/84 11/27/84 3/14/99 2/1/07 #16 [2] 2/7/76 11/18/78 12/2/83 12/20/83 11/20/83 12/29/95 3/1/96 12/14/97 3/1/01	Florida LSU Georgia George Wash. -3] Opponent Georgia Auburn Ohio State UCLA Vanderbillt -101) Opponent Tennessee Miss. U./W Ohio State Alabama LSU Florida Duke Auburn Auburn Auburn Auburn LSU	NR NR 21 NR UK Rank 11 NR	14 14 14 14 15 15 15 15 15 15 16 16 16 16 16 16 16 16 16 16 16 16 16	A H A A Site A A H N H H H N N H N H A A	W/L W L U W L U U U U U U U U U U U U U U	59-81 69-70 57-91 65-76 77-76 63-83 74-61 63-87 62-63 87	22 1 34 11 1 20 13 24 1 1 25 5 5 5 29 1 1 8 19 15 1 1 15 3 3 4 4 1 1 5 5 5 5 6 7 8 1 9 1 1 1 1 1 1 1 1 1 1 1 1 1 1 1 1 1
2/14/02 1/18/04 1/18/04 1/1/4/07 #15 [2] Date 1/6/82 1/2/8/84 1/12/84 1/12/84 1/14/99 1/1/18/78 1/2/2/83 1/14/95 1/2/2/83 1/14/95 1/2/2/83 1/14/95 1/2/2/83 1/14/95 1/2/2/83 1/14/95 1/2/2/83 1/16/03	Florida LSU Georgia George Wash. -3] Opponent Georgia Auburn Opio State UCLA Vanderbilt -10) Opponent Tennessee Miss. U.W Ohio State Alabama LSU Florida Duke Auburn Auburn Auburn Auburn Auburn So. Carolina Miss. State	NR NR 21 NR UK Rank 11 NR	14 14 14 14 15 15 15 15 15 15 15 15 16 16 16 16 16 16 16 16 16 16 16 16 16	A A A A A A A A A A A A A A A A A A A	W/L W L L W L L L L L L L L L L L L L L	59-81 69-70 57-91 65-76 77-76 63-83 74-61 63-87 62-63 Score Poir 57-82 49-78 79-80 (OT) 63-65 55-473 49-78 4	22 1 34 11 1 20 13 24 1 1 1 25 5 5 5 29 1 1 1 1 1 5 1 5 1 5 1 1 1 1 1 1 1 1 1
2/14/02 / 1/18/04 / 1/18/04 / 1/18/04 / 1/18/04 / 1/18/06 / 1/18/07 / 1/18/0	Florida LSU Georgia George Wash. -3] Opponent Georgia Auburn Opio State UCLA Vanderbillt -101) Opponent Tennessee Miss U.W Ohio State Alabama LSU Florida Duke Auburn Au	NR NR 21 NR UK Rank 11 NR	14 14 14 15 15 15 15 15 15 16 16 16 16 16 16 16 16 16 16 16 16 16	A H A A Site A A H N H H H N N H N H A A	W/L W/L W L W L W L W L U W L U U U U U U U U U U U U	59-81 68-70 57-91 65-76 Poir 777-76 63-83 74-61 63-87 62-63 Score Poir 57-82 76-81 (OT) 73-88 49-78 63-55 54-73 9-80 (OT) 63-55 57-72 46-49 45-98 68-67 77-75 46-49 45-98 68-67 77-75 77-75 78-80 68-67 68-67 68-67 68-67 68-67 68-67 68-67 68-67 68-67 68-67 68-68 68-67 68-68 68-67 68-68 68-67 68-68 68 68-68 68 68-68 68 68-68 68 68-68 68 68 68-68 68 68 68 68 68 68 68 68 68 68 68 68 6	22 1 34 11 1 20 13 24 1 1 25 5 5 5 29 1 1 8 19 15 1 1 15 3 3 4 4 1 1 5 5 5 5 6 7 8 1 9 1 1 1 1 1 1 1 1 1 1 1 1 1 1 1 1 1
2/14/02 2/20/06 11/14/07 11/18/04 12/20/06 11/14/07 11/18/04 11/21/06 11/14/07 11/18/06/06/06/06/06/06/06/06/06/06/06/06/06/	Florida LSU Georgia George Wash. -3J Opponent Georgia Auburn Ohio State UCLA Vanderbilt -10J Opponent Tennessee Miss. U./W Ohio State LSU Florida Duke Auburn Auburn Auburn Auburn Auburn Auburn Auburn Auburn Auburn So. Carolina Miss. Statie So. Carolina Miss. Statie	NR NR 21 NR UK Rank 11 NR	14 14 14 15 15 15 15 15 15 16 16 16 16 16 16 16 16 16 16 16 16 16	A H A A A H N H N H N H N H N H A A N	W/L W/L W/L W/L L W/L L W L L U U L U U L U U L U U	59-81 69-70 57-91 65-76 Score Poir 77-76 63-83 74-61 63-87 76-26 Score Poir 57-82 76-81 (OT) 73-88 49-78 49-78 49-78 49-78 57-72 54-73 58-73-88 68-67 57-72 46-49 46-49 46-96 63-67	22 1 34 11 11 120 13 24 1 1 25 5 5 5 29 1 1 8 19 15 1 1 1 1 5 1 1 1 1 1 1 1 1 1 1 1 1
2/14/02 / 1/18/04 / 1/18/04 / 1/18/04 / 1/18/04 / 1/18/06 / 1/18/07 / 1/18/0	Florida LSU Georgia George Wash. -3] Opponent Georgia Auburn Opio State UCLA Vanderbillt -101) Opponent Tennessee Miss U.W Ohio State Alabama LSU Florida Duke Auburn Au	NR NR 21 NR UK Rank 11 NR	14 14 14 15 15 15 15 15 15 16 16 16 16 16 16 16 16 16 16 16 16 16	A H A A A H N H N H N H N H N H A A N	W/L W/L W L W L W L W L U W L U U U U U U U U U U U U	59-81 69-70 57-91 65-76 Score Poir 77-76 63-83 74-61 63-87 76-26 76-81 77-82 76-81 77-82 76-81 79-80 79-8	22 1 34 11 1 20 13 24 1 1 25 5 5 5 29 1 1 8 19 15 1 1 15 3 3 4 4 1 1 5 5 5 5 6 7 8 1 9 1 1 1 1 1 1 1 1 1 1 1 1 1 1 1 1 1
2/14/02	Florida LSU Georgia George Wash. -3] Opponent Georgia Auburn Onio State UCLA Vanderbilt -100 Opponent Tennessee Miss. U.W Ohio State LSU Florida Duke Auburn LSU So. Carolina Miss. State So. Carolina Miss. State -50 Opponent Immaculata Ohio State	NR NR 21 NR	14 14 14 15 15 15 15 15 15 15 16 16 16 16 16 16 16 16 16 16 16 16 17 17	A H A A Site A A H N H H N N H N H A A N Site H H	L L L W/L W L L W L L W L L U W L L U W L L U W L L U W L U U U U	59-81 69-70 57-91 65-76 77-76 63-63-83 74-61 63-87 62-63 77-8-81 (ОТ) 73-88 79-80 (ОТ) 63-55 54-73 43-88 68-67 57-72 44-99 63-67 63-67 74-64 74-63-67 74-63 63-67 74-63 63-67 74-64 80-82 80-82 80-82	22 1 34 111 20 13 24 1 1 25 5 5 5 29 11 8 8 9 15 1 1 1 1 5 4 4 4 4 4 1 1 1 1 1 1 1 1
2/14/02 / 1/18/04 / 1/18/0	Florida LSU Georgia George Wash. -3] Opponent Georgia Auburn Onio State UCLA Vanderbillt -101) Opponent Tennessee Miss. U./W Ohio State Alabama LSU Florida Duke Auburn Auburn Auburn Miss. So. Carolina Michigan State So. Carolina Michigan State Immaculata Ohio State LSU LSU So. Carolina Copponent Immaculata Ohio State LSU	NR NR 21 11 11 NR	14 14 14 15 15 15 15 15 15 16 16 16 16 16 16 16 16 16 16 16 16 16	AHAA Site HNAHHHNNHAAN Site	L L L W/L W L U W L L W L L W L L W L L W L L W L U W L U U U U	59-81 69-70 57-91 65-76 77-76 63-83 74-61 63-87 78-88 62-63 87-73-88 68-67 77-86 63-63 68-67 78-68 (OT) 63-55 7-72 46-49 63-63 77-63-63 68-67 78-67 78	22 1 34 11 1 20 13 24 1 1 25 5 5 5 29 1 1 1 1 5 2 5 5 5 5 2 9 1 1 1 1 1 1 1 1 1 1 1 1 1 1 1 1 1 1
21/4/02 2 2 2 2 3 3 4 3 4 3 4 3 4 3 4 3 4 3 4	Florida LSU Georgia George Wash. -37 Opponent Georgia Auburn Georgia Auburn Georgia Auburn Jone State UCLA Opponent Tennessee Miss. U.W Ohio State Alabama LSU Florida Duke Auburn LSU So. Carolina Miss. State So. Carolina	NR NR 21 NR UK Rank 11 NR	14 14 14 15 15 15 15 15 15 16 16 16 16 16 16 16 16 16 17 17 17 17	A HAA Site AAHNH NAHNHAAN SITE	L L L W L W L L L U U L L U U L L U U L U U L U U L U	59-81 69-70 57-91 68-76 89-70 57-91 68-76 81-80 99-70 69-80 99-70 99-80	22 1 34 111 20 13 24 1 1 25 5 5 5 5 29 1 1 1 1 5 1 3 3 3 4 4 4 1 1 1 5 1 1 5 1 1 5 1 5 1 5 1 5 1
21/4/02 2 2 2 2 2 2 3 3 3 3 3 3 3 3 3 3 3 3 3	Florida LSU Georgia George Wash. -3] Opponent Georgia Auburn Opponent Georgia Auburn Opponent Tennessee Miss. U.W Ohio State LSU Florida Duke Auburn LSU So. Carolina Miss, State So. Carolina Miss, State So. Carolina Michigan State LSU Opponent LSU Auburn LSU Auburn Auburn Auburn LSU Auburn Auburn Auburn Auburn LSU Auburn A	NR N	14 14 14 15 15 15 15 15 15 15 16 16 16 16 16 16 16 16 16 16 16 16 17 17 17 17 17	A HAAA Site HNAHHNNHAAN Site HHANNH		59-81 69-70 57-91 65-76 77-76 65-76 77-76 63-83 74-65 63-83 74-65 63-83 74-65 63-83 74-65 63-85 75-82 49-78 60-75 78-81 (OT) 73-88 49-78 60-75 78-81 (OT) 63-55 78-72 48-49 63-65 78-72 48-49-78 78-78	22 1 1 34 11 1 20 13 24 1 1 25 5 5 5 5 5 29 1 1 1 5 3 3 46 4 4 4 4 1 1 1 2 1 2 1 3 2 4 4 4 4 4 4 4 4 4 4 4 4 4 4 4 4 4 4 4
2/14/02 ** 2/14/02 ** 2/206 ** 1/11/4/07 ** 2/206 ** 2/206 ** 2/208/04 ** 2/208/04 ** 2/208/04 ** 2/208/04 ** 2/20/04 ** 2/20/04 ** 2/20/03 **	Florida LSU Georgia George Wash. -37 Opponent Georgia Auburn Georgia Auburn Georgia Auburn Jone State UCLA Opponent Tennessee Miss. U.W Ohio State Alabama LSU Florida Duke Auburn LSU So. Carolina Miss. State So. Carolina	NR NR 21 NR UK Rank 11 NR	14 14 14 15 15 15 15 15 15 16 16 16 16 16 16 16 16 16 17 17 17 17	A HAA Site AAHNH NAHNHAAN SITE	L L L W L W L L L U U L L U U L L U U L U U L U U L U	59-81 69-70 57-91 65-76 77-76 63-83 74-61 63-87 62-63 87-78-88 49-78 63-65 77-75-88 49-78 63-65 77-75-86 68-67 63-65 68-67 74-64 80-82 74-68 80-82 74-78 80-82 74-	22 14 31 11 11 20 13 24 1 1 1 25 5 5 5 5 5 5 5 5 5 5 1 1 1 1 1
2/14/02 ** 2/14/02 ** 2/14/02 ** 2/14/03 ** 2/14/04 ** 2/14/06 ** 2/14/07 **	Florida LSU Georgia George Wash. -3] Opponent Georgia Auburn Ohio State UCLA Vanderbilt -10) Opponent Tennessee Miss. U./W Ohio State LSU Florida Duke Alabama LSU So. Carolina Miss. State So. Carolina Miss. State So. Carolina Miss. State So. Carolina Miss. State Wiss. State So. Carolina Miss. State Wiss. State So. Carolina Michigan State LSU Alabama Western Ky.	NR NR 21 NR	14 14 14 15 15 15 15 15 15 16 16 16 16 16 16 16 16 16 17 17 17 17 17 17 17 17 17 17	AHAA Site HNAHHHNNHNHAAN SIte		59-81 69-70 57-91 65-76 74-61 63-83 62-63 87-63 63-87 62-63 87-63 63-63 62-63 87-63 63-63	22 1 4 1 1 1 1 1 1 1 1 1 1 1 1 1 1 1 1 1
21/4/02 2/206 1/1/4/07 #15 (2) 206 1/1/4/07 #15 (2) 207 8/15 (2) 208 1/1/4/07 #15 (2) 208 1/1/4/07 1/1/208 1/1/4/09 1/1/4/07 1/1/	Florida LSU Georgia George Wash. -3] Opponent Georgia Auburn Onlio State UCLA Vanderbilt -100 Opponent Tennessee Miss. U.W Ohio State Alabama LSU Florida Duke Auburn LSU So. Carolina Miss. State So. Carolina Miss. State So. Carolina Miss. State Western Ky. USU Vanderbilt Rutgers	NR N	14 14 14 15 15 15 15 15 15 15 16 16 16 16 16 16 16 16 16 16 16 17 17 17 17 17 17 17 17 17 17 17 17 17	A HAA Site AAHNH HNAHNHAAN SITE HHANHHNAN	L L L W/L U U U U U U U U U U U U U U U U U U U	59-81 69-70 57-91 65-76 8-70 77-76-81 (OT) 73-88 74-81 (OT) 73-88 79-80 (OT) 63-55 57-72 43-88 68-67 57-72 44-649 63-67 57-72 44-649 63-67 57-72 44-649 63-67 57-72 74-68 63-67 57-72 74-68 63-67 57-72 74-78 74	22 1 3 4 3 4 1 1 1 1 1 1 1 1 1 1 1 1 1 1 1
21/4/02 2 2 2 2 3 3 4 3 4 3 4 3 4 3 4 3 4 3 4	Florida LSU Georgia George Wash. -3] Opponent Georgia Auburn Onio State UCLA Vanderbilt Vanderbilt LSU Opponent Tennessee Miss. U./W Ohio State Alabama LSU Duke Auburn Auburn Auburn LSU So. Carolina Michigan State So. Carolina Michigan State LSU Alabama LSU Alabama LSU Alabama LSU Alabama Michigan State LSU Alabama LSU Alabama Western Ky LSU Vanderbilt	NR NR 21 NR	14 14 14 15 15 15 15 15 15 16 16 16 16 16 16 16 16 16 17 17 17 17 17 17 17 17 17 17	AHAA Site HNAHHHNNHNHAAN SIte		59-81 69-70 57-91 65-76 74-61 63-83 62-63 87-63 63-87 62-63 87-63 63-63 62-63 87-63 63-63	22 1 4 1 1 1 1 1 1 1 1 1 1 1 1 1 1 1 1 1
2/14/02 / 1/18/04 / 1/18/0	Florida LSU Georgia George Wash. -3] Opponent Georgia Auburn Ohio State UCLA Vanderbilt -10] Opponent Tennessee Miss. U./W Ohio State LSU Florida Duke Alabama LSU So. Carolina Miss. State So. Carolina Michigan State LSU Alabama Western Ky. Western Ky. LSU Vanderbilt Rutgers Georgia	NR N	14 14 14 15 15 15 15 15 15 15 16 16 16 16 16 16 16 16 16 16 16 17 17 17 17 17 17 17 17 17 17 17 17 17	A HAA Site AAHNH HNAHNHAAN SITE HHANHHNAN	L L L W/L U U U U U U U U U U U U U U U U U U U	59-81 69-70 57-91 65-76 8-70 77-76-81 (OT) 73-88 74-81 (OT) 73-88 79-80 (OT) 63-55 57-72 43-88 68-67 57-72 44-649 63-67 57-72 44-649 63-67 57-72 44-649 63-67 57-72 74-68 63-67 57-72 74-68 63-67 57-72 74-78 74	22 1 3 4 3 4 1 1 1 1 1 1 1 1 1 1 1 1 1 1 1
21/4/02 21/4/07 41/8/04 11/8/0	Florida LSU Georgia George Wash. -3] Opponent Georgia Auburn Onio State UCLA Vanderbilt -10) Opponent Tennessee Miss. U.W Onio State LSU Alabama LSU Florida Duke Auburn Auburn Auburn LSU So. Carolina Miss. State So. Carolina Miss. State So. Carolina Miss. State LSU Auburn Auburn LSU Vanderbilt Ruburn Valuer Vanderbilt Rutoper Valuer Vanderbilt Rutoper Georgia	NR N	14 14 14 15 15 15 15 15 15 15 16 16 16 16 16 16 16 16 16 17 17 17 17 17 17 17 17	AHAA Site HNAHHHNNHNHAAN Site	L L L W/L U U U U U U U U U U U U U U U U U U U	59-81 69-70 57-91 65-76 77-76 63-63-63 77-68 1 (OT) 73-88 79-80 (OT) 63-65 57-82 46-98 63-63 76-63 76-63 76-	22 14 344 11
21/4/02 21/4/07 #15 (2) 21/20/6 1/1/4/07 #15 (2) 21/20/6 1/1/4/07 #15 (2) 21/20/6 1/1/4/07 #16 (2) 21/20/6 1/1/4/07 #16 (2) 21/20/6 1/1/4/07 #17 (5) 21/20/6 1/	Florida LSU Georgia George Wash. -3] Opponent Georgia Auburn Onio State UCLA Vanderbilt -10) Opponent Tennessee Miss. U.W Onio State LSU Alabama LSU So. Carolina Miss. State So. Carolina Miss. State So. Carolina Miss. State Vanderbilt USLA VANDERBILT U	NR N	14 14 14 15 15 15 15 15 15 15 16 16 16 16 16 16 16 16 16 17 17 17 17 17 17 17 17 17 17 17 17 17	AHAA Site HNAHHHNNHHAAN Site HHANHHNANA Site	L L W/L W L W L L W L L W L L W L L W L L W L L W L L W L L W L L W L L W L L W L L L W W L L W W L L W W W W W W W W W W W W W	59-81 68-970 57-91 66-76 89-70 77-76-81 (OT) 73-88 74-81 73-80 (OT) 63-55 57-82 74-78 79-80 (OT) 63-55 74-78 74-	22 1 3 4 1 1 1 1 1 2 1 2 1 1 1 1 1 2 1 1 1 1 1
21/4/02 21/4/07 41/8/04 21/2/06 11/14/07 41/8/04 21/2/06 11/14/07 41/8/07 21/2/06 11/14/07 41/8/07 21/2/08/07 21/2/07	Florida LSU Georgia George Wash. -3] Opponent Georgia Auburn Onio State UCLA Vanderbillt -101) Opponent Tennessee Miss U.W Ohio State Alabama LSU So. Carolina Michigan State So. Carolina Michigan State Miss So. Wester So. Carolina Michigan State So. Carolina Michigan State So. Carolina Michigan State So. Carolina Michigan State So. Garolina Michigan State Miss. State So. Garolina Michigan State Miss. State So. Garolina Michigan State Miss. State So. Garolina Miss. State So. Garolina Michigan State Miss. State So. Garolina Miss. State So. Garolina Miss. State So. Garolina Michigan State Miss. State Miss. State So. Garolina Michigan State Miss. State Miss. State Miss. State Miss. State So. Garolina Michigan State Miss. Mi	NR N	14 14 14 15 15 15 15 15 15 15 16 16 16 16 16 16 16 16 16 17 17 17 17 17 17 17 17 17 17 17 17 17	AHAA Site SHNAHHHNNHNANA Site HANNHNANA Site	L L L W//L L L W W//L L L W U L L L W U L L L W U L L L W U L L L W W L L L W W U L W W U L W W U L W W U L L L W W U L L L W W U L L L W W U L L L W W U L L L W W U L L L W W U L L L W W U L L L W W U L L L W W U L L L W W U L L L L	59-81 69-70 57-91 65-76 77-76 65-76 77-76 63-83 74-86 849-78 (OT) 63-85 47-34 43-88 849-78 (OT) 63-85 77-72 46-96 51-97 63-67 78-88 78-68	22 1 3 4 1 1 1 2 1 1 1 1 1 2 1 1 1 1 1 1 1 1 1
21/4/02 21/4/07 1/18/04 1/18/0	Florida LSU Georgia George Wash. -31 Georgia George Wash. -32 Georgia Auburn Georgia Auburn Georgia Auburn Georgia Auburn Georgia Auburn Georgia Geo	NR N	14 14 14 15 15 15 15 15 15 16 16 16 16 16 16 16 16 16 17 17 17 17 17 17 17 17 17 17 17 17 17	AHAA Site HNAHHHNNHNHAAN Site	L L L W/L L L L L L L L L L L L L L L L	59-81 69-70 57-91 66-76 89-70 57-91 66-76 89-70 67-84 (OT) 73-68 (OT) 63-87 79-80 (OT) 63-87 79-80 (OT) 63-87 79-80 (OT) 63-67 89-80 (OT) 63-67 76-81 (OT) 73-68 (OT) 63-67 76-81 (OT) 73-68 (OT) 63-55 79-72 74-78 79-78 (OT) 63-67 79-78	222 1 3 4 1 1 1 1 2 1 2 1 1 2 1 2 1 1 2 1 2 1 1 2 1 2 1 1 2 1
21/41/02 21/41/03 41/16/16/16/16/16/16/16/16/16/16/16/16/16	Florida LSU Georgia George Wash. -37 Opponent Georgia Auburn Onlio State UCLA Vanderbilt -107 Opponent Tennessee Miss. U.W Ohio State LSU So. Carolina Miss. State So. Carolina Miss. State So. Carolina Michigan State LSU Opponent Immaculata Ohio State LSU Vanderbilt Vanderbilt LSU Vanderbilt Immaculata Ohio State LSU Vanderbilt Russes So. Carolina Michigan State So. Carolina Michigan State LSU Vanderbilt Russes Vanderbilt Russes Georgia -57 Opponent Illinois Alabama Western Ky. LSU Vanderbilt Rutgers Georgia -57 Opponent Illinois Alabama Western Ky. Alabama	NR N	14 14 14 15 15 15 15 15 15 16 16 16 16 16 16 16 16 16 17 17 17 17 17 17 17 17 17 17 17 17 17	AHAA SAAHNH SHNAHHNNHNHAAN SHHANHHNANA SHAHHH		\$9.81 \$9.70 \$5.91 \$5.70 \$5.70 \$5.70 \$5.70 \$5.70 \$5.70 \$5.70 \$5.70 \$5.70 \$6.81 \$7.70 \$6.81 \$7.70 \$6.81 \$7.70 \$7.80 \$7.70 \$7.80 \$7.70	22 1 34 11 1 20 13 32 1 1 20 1 20 1 20 1 20 1 20 1 20 1 20 1 30 1 20 1 30 1
21/4/02 21/4/07 41/8/04 21/2/06 11/14/07 41/8/04 21/2/06 11/14/07 41/8/07 21/2/06 11/14/07 41/8/07 21/2/08/07 21/2/07	Florida LSU Georgia George Wash. -31 Georgia George Wash. -32 Georgia Auburn Georgia Auburn Georgia Auburn Georgia Auburn Georgia Auburn Georgia Geo	NR N	14 14 14 15 15 15 15 15 15 16 16 16 16 16 16 16 16 16 17 17 17 17 17 17 17 17 17 17 17 17 17	AHAA Site HNAHHHNNHNHAAN Site	L L L W/L L L L L L L L L L L L L L L L	59-81 69-70 57-91 66-76 89-70 57-91 66-76 89-70 67-84 (OT) 73-68 (OT) 63-87 79-80 (OT) 63-87 79-80 (OT) 63-87 79-80 (OT) 63-67 89-80 (OT) 63-67 76-81 (OT) 73-68 (OT) 63-67 76-81 (OT) 73-68 (OT) 63-55 79-72 74-78 79-78 (OT) 63-67 79-78	222 1 3 4 1 1 1 1 2 1 2 1 1 2 1 2 1 1 2 1 2 1 1 2 1 2 1 1 2 1

2/9/03	Vanderbilt	NR	18	H	L	63-85	22
1/13/05	Georgia	NR	18	H	W	71-63	8
2/6/05	Georgia	NR	18	Α	L	64-68	4
#19 (0		III/ David	O DI-	014	14//	0	D. I. A DICC
Date	Opponent Co. Corolino		Opp. Rank		W/L	Score	Point Diff.
2/13/82	So. Carolina	14	19	A	L	81-91	10
12/31/91	Connecticut	NR	19	A	L	81-53	28
2/11/95	Alabama	NR	19	H	L	62-68	6
2/4/99	Auburn	NR	19	H	L	67-68	1
12/6/00	Xavier	NR	19	A	Ļ	62-80	18
1/13/02	Auburn	NR	19	Н	L	66-70	4
2/3/02	Georgia	NR	19	Н	L	50-76	26
2/5/04	Aubum	NR	19	Н	L	54-71	17
2/29/04	Georgia	NR	19	Α	L	62-73	11
12/3/06	Louisville	24	19	Α	L	75-83	8
#20 (1		III/ David	O DI-	014	14//	0	Dalas Diff
Date	Opponent		Opp. Rank		W/L	Score	Point Diff.
1/17/84	Rutgers	NR	20	H	W	74-45	29
1/22/84	Vanderbilt	NR	20	A	Ļ	74-77	.3
2/14/89	LSU	NR	20	A	Ļ	72-86	14
1/7/90	Vanderbilt	NR	20	A	L	70-79	9
12/10/93	Western Ky.	NR	20	Α	L	77-82 (0	OT) 5
2/13/94	Alabama	NR	20	Α	L	82-96	14
1/3/99	Florida	NR	20	Н	L	63-77	14
2/27/00	Miss. State	NR	20	Н	L	46-63	17
1/4/01	Aubum	NR	20	Α	L	40-73	33
1/20/08	Auburn	NR	20	Н	W	62-55	7
#21 (1							
Date	Opponent		Opp. Rank		W/L	Score	Point Diff.
12/5/92	Connecticut	NR	21	Н	W	75-54	21
11/24/07	Texas	NR	21	Α	L	60-72	12
#22 (1						_	
Date	Opponent		Opp. Rank		W/L	Score	Point Diff.
2/4/95	Arkansas	NR	22	Α		56-62	6
					L		
1/28/96	Arkansas	NR	22	Н	W	69-65	4
1/28/96 2/10/96				H			
2/10/96	Arkansas Auburn	NR	22	Н	W	69-65	4
2/10/96 # 23 (£	Arkansas Auburn 2-5)	NR NR	22 22	H A	W L	69-65 46-88	4 42
2/10/96 # 23 (2 Date	Arkansas Auburn 2-5) Opponent	NR NR	22 22 Opp. Rank	H A Site	W L W/L	69-65 46-88 Score	4 42 Point Diff.
2/10/96 # 23 (a Date 1/29/94	Arkansas Auburn 2-5) Opponent Auburn	NR NR UK Rank NR	22 22 Opp. Rank 23	H A Site	W L W/L	69-65 46-88 Score 61-75	Point Diff.
2/10/96 #23 (a) Date 1/29/94 2/28/97	Arkansas Auburn 2-5) Opponent Auburn Arkansas	NR NR UK Rank NR NR	22 22 Opp. Rank 23 23	H A Site A N	W/L L L	69-65 46-88 Score 61-75 60-71	4 42 Point Diff. 14 11
2/10/96 #23 (2) Date 1/29/94 2/28/97 1/27/05	Arkansas Auburn 2-5) Opponent Auburn Arkansas Vanderbilt	NR NR UK Rank NR NR NR	22 22 Opp. Rank 23 23 23	Site A N H	W/L L L L	69-65 46-88 Score 61-75 60-71 67-73	4 42 Point Diff. 14 11 6
2/10/96 #23 (2) Date 1/29/94 2/28/97 1/27/05 2/23/06	Arkansas Auburn 2-5) Opponent Auburn Arkansas Vanderbilt Vanderbilt	NR NR UK Rank NR NR NR NR NR	22 22 Opp. Rank 23 23 23 23 23 23	Site A N H A	W/L L L L L	69-65 46-88 Score 61-75 60-71 67-73 55-72	4 42 Point Diff. 14 11 6 17
2/10/96 #23 (2) Date 1/29/94 2/28/97 1/27/05 2/23/06 3/3/06	Arkansas Auburn 2-5) Opponent Auburn Arkansas Vanderbilt Vanderbilt Florida	NR NR NR NR NR NR NR NR NR	22 22 22 23 23 23 23 23 23 23 23	Site A N H A N	W/L L L L L	69-65 46-88 Score 61-75 60-71 67-73 55-72 88-70	4 42 Point Diff. 14 11 6 17 18
2/10/96 #23 (2) Date 1/29/94 2/28/97 1/27/05 2/23/06 3/3/06 12/28/07	Arkansas Auburn 2-5) Opponent Auburn Arkansas Vanderbilt Vanderbilt Florida ODU	NR NR NR NR NR NR NR NR NR NR	22 22 22 23 23 23 23 23 23 23 23 23 23	Site A N H A N H	W/L L L L W	\$core 61-75 60-71 67-73 55-72 88-70 71-62	Point Diff. 14 11 6 17 18 9
2/10/96 #23 (2) Date 1/29/94 2/28/97 1/27/05 2/23/06 3/3/06	Arkansas Auburn 2-5) Opponent Auburn Arkansas Vanderbilt Vanderbilt Florida	NR NR NR NR NR NR NR NR NR	22 22 22 23 23 23 23 23 23 23 23	Site A N H A N	W/L L L L L	69-65 46-88 Score 61-75 60-71 67-73 55-72 88-70	4 42 Point Diff. 14 11 6 17 18
2/10/96 #23 (2) Date 1/29/94 2/28/97 1/27/05 2/23/06 3/3/06 12/28/07 3/7/08	Arkansas Auburn 2-5j Opponent Auburn Arkansas Vanderbilt Vanderbilt Florida ODU Georgia	NR NR NR NR NR NR NR NR NR NR	22 22 22 23 23 23 23 23 23 23 23 23 23	Site A N H A N H	W/L L L L W	\$core 61-75 60-71 67-73 55-72 88-70 71-62	Point Diff. 14 11 6 17 18 9
2/10/96 #23 (2) Date 1/29/94 2/28/97 1/27/05 2/23/06 3/3/06 12/28/07 3/7/08	Arkansas Auburn 2-5) Opponent Auburn Arkansas Vanderbilt Vanderbilt Florida ODU Georgia	NR NR NR NR NR NR NR NR NR NR NR	22 22 22 23 23 23 23 23 23 23 23 23 23 2	Site A N H A N H N	W L L L L W W L W	69-65 46-88 Score 61-75 60-71 67-73 55-72 88-70 71-62 57-50	Point Diff. 14 11 6 17 18 9 7
2/10/96 #23 (a) Date 1/29/94 2/28/97 1/27/05 2/23/06 3/3/06 12/28/07 3/7/08 #24 (a) Date	Arkansas Auburn 2-5) Opponent Auburn Arkansas Vanderbilt Vanderbilt Vanderbilt ODU Georgia 0-5) Opponent	NR NR UK Rank NR NR NR NR NR NR NR	22 22 22 23 23 23 23 23 23 23 23 23 23 2	Site A N H A N H N	W L L L L W W L W	69-65 46-88 Score 61-75 60-71 67-73 55-72 88-70 71-62 57-50 Score	Point Diff. 14 11 6 17 18 9 7
2/10/96 #23 [2 Date 1/29/94 2/28/97 1/27/05 2/23/06 3/3/06 12/28/07 3/7/08 #24 [0 Date 2/1/92	Arkansas Auburn 2-5) Opponent Auburn Arkansas Vanderbilt Florida ODU Georgia 0-5) Opponent Alabama	NR NR NR NR NR NR NR NR NR NR NR	22 22 22 20 23 23 23 23 23 23 23 23 23 23 23 23 23	Site A N H A N H N Site A	W L L L L W L W L W L W L L L L W L L W L W L W L W L L W L L W L L W L L W L	69-65 46-88 Score 61-75 60-71 67-73 55-72 88-70 71-62 57-50 Score 72-78	Point Diff. 14 11 6 17 18 9 7
2/10/96 #23 [a Date 1/29/94 2/28/97 1/27/05 2/23/06 12/28/07 3/7/08 #24 [a Date 2/1/92 12/5/95	Arkansas Auburn 2-5j Opponent Auburn Arkansas Vanderbilt Vanderbilt Florida ODU Georgia 0-5j Opponent Alabama Western Ky.	NR NR UK Rank NR NR NR NR NR NR NR	22 22 22 23 23 23 23 23 23 23 23 23 24 24	Site A N H A N H N Site A	W/L L L L W L W L W L	69-65 46-88 Score 61-75 60-71 67-73 55-72 88-70 71-62 57-50 Score 72-78 61-81	4 42 Point Diff. 14 11 6 17 18 9 7
2/10/96 #23 [a Date 1/29/94 2/28/97 1/27/05 2/23/06 3/3/06 12/28/07 3/7/08 #24 [d Date 2/1/192 12/5/95 11/28/01	Arkansas Auburn 2-5j Opponent Auburn Arkansas Vanderbilt Vanderbilt Florida ODU Georgia 0-5j Opponent Alabama Western Ky. UNC	NR NR NR NR NR NR NR NR NR NR NR NR NR	22 22 22 23 23 23 23 23 23 23 23 23 23 2	Site A N H A N H N Site A A	W L L L L L L L L L L L L L L L L L L L	69-65 46-88 Score 61-75 60-71 67-73 55-72 88-70 71-62 57-50 Score 72-78 61-81 64-102	Point Diff. 14 11 6 17 18 9 7 Point Diff. 6 20 38
2/10/96 #23 [2] Date 1/29/94 2/28/97 1/27/05 3/3/06 12/28/07 3/7/08 #24 [0] Date 2/1/92 12//595 11/28/01	Arkansas Auburn 2-51 Opponent Auburn Arkansas Vanderbilt Vanderbilt Florida ODU Georgia 0-51 Opponent Alabama Western Ky. UNC Georgia	NR NR UK Rank NR NR NR NR NR NR NR NR	22 22 22 Opp. Rank. 23 23 23 23 23 23 23 23 24 24 24 24	Site A N H A N H N Site A A A A A A	W L L L L L L L L L L L L L L L L L L L	\$\frac{69-65}{46-88}\$ \$\frac{61-75}{60-71}\$ 67-73 88-70 71-62 57-50 \$\frac{57-50}{60-71}\$ \$\frac{67-73}{60-71}\$ 61-81 64-102 59-71	Point Diff. 11 16 17 18 9 7 Point Diff. 6 20 38 13
2/10/96 #23 [a Date 1/29/94 2/28/97 1/27/05 2/23/06 3/3/06 12/28/07 3/7/08 #24 [d Date 2/1/192 12/5/95 11/28/01	Arkansas Auburn 2-5j Opponent Auburn Arkansas Vanderbilt Vanderbilt Florida ODU Georgia 0-5j Opponent Alabama Western Ky. UNC	NR NR NR NR NR NR NR NR NR NR NR NR NR	22 22 22 23 23 23 23 23 23 23 23 23 23 2	Site A N H A N H N Site A A	W L L L L L L L L L L L L L L L L L L L	69-65 46-88 Score 61-75 60-71 67-73 55-72 88-70 71-62 57-50 Score 72-78 61-81 64-102	Point Diff. 14 11 6 17 18 9 7 Point Diff. 6 20 38
2/10/96 #23 [2 Date 1/29/94 2/28/97 1/27/06 3/3/06 12/28/07 3/7/08 #24 [0 Date 2/11/92 12/5/95 11/28/01 1/26/03 2/8/04	Arkansas Aubum 2-51 Opponent Aubum Arkansas Vanderbilt Florida ODU Georgia 0-51 Opponent Alabama Western Ky. UNC Georgia Florida	NR NR UK Rank NR NR NR NR NR NR NR NR	22 22 22 Opp. Rank. 23 23 23 23 23 23 23 23 24 24 24 24	Site A N H A N H N Site A A A A A A	W L L L L L L L L L L L L L L L L L L L	\$\frac{69-65}{46-88}\$ \$\frac{61-75}{60-71}\$ 67-73 88-70 71-62 57-50 \$\frac{57-50}{60-71}\$ \$\frac{67-73}{60-71}\$ 61-81 64-102 59-71	Point Diff. 11 16 17 18 9 7 Point Diff. 6 20 38 13
2/10/96 #23 [2] Date 1/29/94 2/28/97 1/27/05 2/23/06 3/3/06 3/3/06 12/28/07 3/7/08 #24 [1] Date 2/1/92 12/5/96 11/28/01 11/26/03 2/8/04	Arkansas Auburn 2-51 Opponent Auburn Arkansas Vanderbilt Vanderbilt Vanderbilt ODU Georgia Opponent Alabama UNC Georgia Florida	NR NR NR NR NR NR NR NR NR NR NR NR NR	22 22 22 23 23 23 23 23 23 23 23 23 23 2	Site A N H A N H N Site A A A A A A A A	W L L L L L L L L L L L L L L L L L L L	Score 61-75 60-71 67-73 55-72 88-70 71-62 57-50 Score 72-78 61-81 64-102 59-71 56-76	Point Diff. 14 11 16 617 18 9 7 Point Diff. Point Diff. 20 38 13 20
2/10/96 #23 [2 Date 1/29/97 1/27/05 2/28/97 1/27/05 2/23/06 12/28/07 3/7/08 #24 [0 Date 2/1/192 12/5/95 11/28/01 1/26/03 2/8/04	Arkansas Aubum 2-51 Opponent Aubum Arkansas Florida ODU Georgia Opponent Alabama Westen Ky. UNIC Georgia Florida ODU Georgia T-51 Opponent Alabama Westen Ky. UNIC Georgia Florida	UK Rank NR NR NR NR NR NR NR NR NR NR NR NR	22 22 22 22 22 23 23 23 23 23 23 23 23 2	Site A N H A N H N Site A A A A A A A Site	W L L L L L L L L L L L L L L L L L L L	69-65 46-88 Score 61-75 60-71 67-73 55-72 88-70 71-62 57-50 Score 72-78 61-81 64-102 59-71 56-76	4 42 Point Diff. 14 111 6 17 18 9 7 Point Diff. 6 200 38 13 20
2/10/96 #23 [2 Date 1/29/94 2/28/97 1/27/05 2/23/06 3/3/06 12/28/07 3/7/08 #24 [1 Date 2/1/92 12/5/95 11/28/01 1/26/03 2/8/04 #25 [1 Date 12/31/92	Arkansas Auburn 2-51 Opponent Auburn Arkansas Arkansas ODU Georgia ODU Georgia Opponent Aubama Western Ky. UNC Georgia Florida Opponent Aubama	NR NR UK Rank NR	22 22 22 22 22 22 23 23 23 23 23 23 24 24 24 24 24 24 25 25	Site A A A A A A A Site H	W/L L L L W L W L W L W L W L U W L U U U U	69-65 46-88 Score 61-75 60-71 67-73 55-72 71-62 57-50 Score 72-78 61-81 64-102 59-71 56-76	Point Diff. 14 11 18 9 7 Point Diff. 6 20 38 13 20 Point Diff. 10
2/10/96 #23 [2 Date 1/29/97 1/27/05 2/23/06 3/3/06 12/28/07 3/7/08 #24 [1 Date 2/1/92 12/5/95 11/28/04 #25 [1 Date 12/31/92 2/19/02	Arkansas Aubum 2-51 Opponent Aubum Arkansas Vanderbilt Vanderbilt Florida ODU Georgia Opponent Alabama Western Ky. UNC Georgia Florida ODU Ceorgia Florida ODU Ceorgia Florida Copponent Alabama Kestern Ky. UNC Ceorgia Florida II-21 Opponent Kansas	UK Rank. NR	22 22 22 22 22 22 23 23 23 23 23 23 23 2	Site A A A A A A A A A A A A A A A A A A A	W L L L L W L W L W L L L L L W L L L L	69-65 46-88 Score 61-75 60-71 67-73 55-72 88-70 71-62 57-50 Score 72-78 61-81 64-102 59-71 56-76 Score 71-61 57-73	4 42 Point Diff. 14 111 6 17 18 9 7 Point Diff. 6 20 38 13 20 Point Diff. 10 16
2/10/96 #23 [2 Date 1/29/94 2/28/97 1/27/05 2/23/06 3/3/06 12/28/07 3/7/08 #24 [1 Date 2/1/92 12/5/95 11/28/01 1/26/03 2/8/04 #25 [1 Date 12/31/92	Arkansas Auburn 2-51 Opponent Auburn Arkansas Arkansas ODU Georgia ODU Georgia Opponent Aubama Western Ky. UNC Georgia Florida Opponent Aubama	NR NR UK Rank NR	22 22 22 22 22 22 23 23 23 23 23 23 24 24 24 24 24 24 25 25	Site A A A A A A A Site H	W/L L L L W L W L W L W L W L U W L U U U U	69-65 46-88 Score 61-75 60-71 67-73 55-72 71-62 57-50 Score 72-78 61-81 64-102 59-71 56-76	Point Diff. 14 11 18 9 7 Point Diff. 6 20 38 13 20 Point Diff. 10
2/10/96 #23 [4 Date 1/29/94 1/29/97 1/27/05 2/23/06 3/3/06 12/28/07 3/7/08 #24 [1 Date 2/1/92 12/5/95 11/28/01 1/26/03 2/8/04 #25 [1 Date 12/31/92 2/19/02 2/14/08	Arkansas Aubum 2-51 Opponent Aubum Arkansas Vanderbilt Florida ODU Georgia Opponent Alabama Western Ky. UNC Georgia Florida 1-21 Opponent Kansas Cincinnati Vanderbilt	UK Rank NR	22 22 22 22 22 22 22 22 23 23 23 23 23 2	Site A N H A N H N Site A A A A A A A A A A	W/L L L L W W L W W L U W L U U U U U U U	69-65 46-88 Score 61-75 60-71 67-73 88-70 71-62 57-50 Score 72-78 61-81 64-102 59-71 56-76 Score 71-63 49-66	Point Diff. 14 11 16 17 7 Point Diff. 6 20 38 31 20 Point Diff. 10 16 17
2/10/96 #23 [2 Date 1/29/94 1/29/94 2/28/97 1/27/05 2/23/06 3/3/06 12/28/07 3/7/08 #24 [1 Date 2/1/92 12/5/95 11/28/01 1/26/03 2/8/04 #25 [1 Date 1/28/19/02 2/19/02 2/14/08	Arkansas Auburn 2-51 Opponent Auburn Arkansas Vanderbilt Vanderbilt Florida ODU Georgia Opponent Alabama UNC Georgia Florida 1-21 Opponent Kansas Cincinnati Vanderbilt	UK Rank NR	22 22 22 22 22 22 22 22 23 23 23 23 23 2	Site A N H A N H N Site A A A A A A A A A A	W/L L L L W W L W W L U W L U U U U U U U	69-65 46-88 Score 61-75 60-71 67-73 88-70 71-62 57-50 Score 72-78 61-81 64-102 59-71 56-76 Score 71-63 49-66	Point Diff. 14 11 16 17 7 Point Diff. 6 20 38 31 20 Point Diff. 10 16 17
2/10/96 #23 [i Date 1/29/94 2/28/97 1/27/05 3/3/06 12/28/07 3/7/08 #24 [i Date 12/5/95 11/28/01 1/26/03 12/8/04 #25 [i Date 12/31/92 2/14/08	Arkansas Aubum 2-51 Opponent Aubum Arkansas Vanderbilt Vanderbilt Vanderbilt Plorida ODU Georgia Opponent Alabama Western Ky. UNC Georgia Florida Opponent Kansas Cincinnati Vanderbilt	UK Rank NR	22 22 22 22 22 22 23 23 23 23 23 23 23 2	Site A N H A A A A A A A A A A A A A A A A A	W/L L L L W L W L W L W L U W L L L L L L	69-65 46-88 Score 61-75 60-71 55-72 88-70 71-62 57-50 Score 72-78 61-81 64-102 59-71 56-76 Score 71-61 75-73 49-66	Point Diff. 14 11 6 17 18 9 7 Point Diff. 6 20 38 13 20 Point Diff. 10 16 17
2/10/96 #23 [4 Date 1/29/94 2/28/97 1/27/05 3/3/06 3/3/06 12/28/07 3/7/08 #24 [0 Date 1/26/03 2/8/04 #25 [1 1/28/01	Arkansas Aubum 2-51 Opponent Aubum Arkansas Vanderbilt Vanderbilt Florida ODU Georgia Opponent Alabama Western Ky. UNC Georgia Florida Chiponent Kansas Cincinnalit Vanderbilt Vanderbilt Opponent Chansas Cincinnalit Vanderbilt Opponent	UK Rank NR	22 22 22 22 22 22 22 22 23 23 23 23 23 2	Site A N H A A A A A A A A Site Site Site	W/L L L L L W L W L L L L L W L L L L L	69-65 46-88 Score 61-75 60-71 71-62 57-50 Score 61-81 64-102 59-71 56-76 Score 71-61 49-66	Point Diff. 14 111 6 17 7 Point Diff. 6 20 38 31 20 Point Diff. 10 16 17 anked Point Diff.
2/10/96 #23 [i Date 1/29/94 2/28/97 1/27/05 3/3/06 12/28/07 3/7/08 #24 [i Date 12/5/95 11/28/01 1/26/03 12/8/04 #25 [i Date 12/31/92 2/14/08	Arkansas Aubum 2-51 Opponent Aubum Arkansas Vanderbilt Vanderbilt Vanderbilt Plorida ODU Georgia Opponent Alabama Western Ky. UNC Georgia Florida Opponent Kansas Cincinnati Vanderbilt	UK Rank NR	22 22 22 22 22 22 23 23 23 23 23 23 23 2	Site A N H A A A A A A A A A A A A A A A A A	W/L L L L W L W L W L W L U W L L L L L L	69-65 46-88 Score 61-75 60-71 55-72 88-70 71-62 57-50 Score 72-78 61-81 64-102 59-71 56-76 Score 71-61 75-73 49-66	Point Diff. 14 11 6 17 18 9 7 Point Diff. 6 20 38 13 20 Point Diff. 10 16 17

#4 (0							
Date	Opponent		Opp. Rank		W/L	Score	Point Diff.
2/9/83	Tennessee	4	6	Н	L	85-95	10
#6 (1-							
Date	Opponent		Opp. Rank		W/L	Score	Point Diff.
2/27/83	Tennessee	6	8	Α	W	81-69	12
3/3/83	Auburn	6	14	N	L	70-85	15
#7 (4							
Date	Opponent		Opp. Rank		W/L	Score	Point Diff.
1/30/83	Georgia	7	10	Н	W	66-59	7
2/5/83	ODU	7	6	Н	W	80-66	14
2/16/83	Rutgers	7	13	Α	W	89-80	9
2/18/83	Auburn	7	14	Н	W	77-55	22
#8 (0							
Date	Opponent		Opp. Rank	Site		Score	Point Diff.
1/20/82	ODU	8	7	Α	L	68-91	23
2/20/83	Georgia	8	12	Α	L	81-99	18
#9 (1-						_	
Date	Opponent		Opp. Rank				Point Diff.
1/24/81	So. Carolina	9	13	Н	W	70-65 (C	OT) 5
#10 (1							
Date	Opponent		Opp. Rank		W/L	Score	
2/6/81	Tennessee	10	11	Α	L	65-81	16
3/10/81	N.C. State	10	14	Н	W	75-74 (C	DT) 1
#11 (1-							
Date	Opponent		Opp. Rank		W/L	Score	Point Diff.
1/31/82	Memphis St.	11	10	H	L	69-70	1
2/6/82	Georgia	11	15	Α	W	77-76	1
#12 (0				011			D : . D.
Date	Opponent	UK Rank	Opp. Rank	Site	W/L	Score	Point Diff.

#13 (1							
Date	Opponent		Opp. Rank		W/L	Score	Point Diff.
2/28/82 12/29/84	Tennessee ODU	13 13	11	H N	W	80-74 59-66	6 7
12/29/04	ODO	13	1	IN	L	39-00	1
#14 (E							
Date	Opponent		Opp. Rank		W/L	Score	Point Diff.
1/3/82	Georgia	14	11	H	W	62-59	.3
2/13/82	So. Carolina	14	19	A	L	81-91	10
2/18/82	Tennessee	14	13	H	L	61-65	4
3/18/82	So. Carolina	14	12	Ņ	W	73-69	4
3/20/82	La. Tech	14	1	Α	L	60-82	22
#17 (1	-1)						
Date	Opponent		Opp. Rank				Point Diff.
2/2/80	Tennessee	17	6	Н	L	83-91 (0	
1/29/85	Georgia	17	5	Н	W	61-57	4
#18 (0	1-2)						
Date	Opponent	UK Rank	Opp. Rank	Site	W/L	Score	Point Diff.
12/7/76	Tennessee	18	16	Н	L	57-82	25
1/3/80	So. Carolina	18	11	Α	L	61-84	23
#19 (0	1-21						
Date	Opponent	UK Rank	Opp. Rank	Site	W/L	Score	Point Diff.
1/22/77	Tenn. Tech	19	6	Α	L	69-92	23
12/5/77	Tenn. Tech	19	11	Α	L	69-89	20
#20 (C	D-11						
Date	Opponent	UK Rank	Opp. Rank	Site	W/L	Score	Point Diff.
12/20/83	Alabama	20	16	Н	L	49-78	29
#21 (0	1-21						
Date	Opponent	UK Rank	Opp. Rank	Site	W/L	Score	Point Diff.
2/2/06	Georgia	21	14	Α	L	57-91	34
2/5/06	Florida	21	NR	Н	L	61-68	7
#24 N	N-1)						
	Opponent	UK Rank	Opp. Rank	Site	W/L	Score	Point Diff.
12/3/06	Louisville	24	19	Α	L	75-83	8
	VII-Time		II Oppi	one	nts		
	Are Ra						0.0
Alabama							
Arkansa	S						1-4
Auburn							5-14
Cincinna							0-1
							4.0
Connect	ticut						1-2
Duke							0-1

#19 (C	D-21						
Date	Opponent		Opp. Rank				Point Diff.
1/22/77	Tenn. Tech	19	6	A	Ļ	69-92	23
12/5/77	Tenn. Tech	19	11	Α	L	69-89	20
#20 f	n_1)						
Date	Opponent	UK Rank	Opp. Rank	Site	W/L	Score	Point Diff.
12/20/83	Alabama	20	16	Н	L	49-78	29
#21 (C		IIV Donk	Opp. Rank	Cito	W/L	Score	Point Diff.
Date 2/2/06	Georgia	21	14 Kalik	A	L	57-91	34
2/5/06	Florida	21	NR	Ĥ	Ĺ	61-68	7
#24 (011			D 1 4 D/ff
12/3/06	Opponent Louisville	24 24	Opp. Rank	A	W/L	75-83	Point Diff.
12/3/00	Louisville	27	10	Λ.	_	10-00	0
II IIK A	VII-Time	ve 4	II Onni	nne	nte		
	Are Ra		ու սիհո	عاالا	IILS		
							0.6
	a as						
Auburn							
Cincinna							
George	Washington						0-2
Georgia	١						8-26
Illinois							0-1
Immacu	ılata						1_0
lowa .							
Kansas							1-0
LSU							1-20
Louisiar	na Tech						0-3
					/ENIT	IIPV	VS. T
					(LIVI		VO. 1

Louisville 0-1 Memphis State 0-1 Michigan State 0-1 Mississippi State 0-1 Miss. U for Women 0-1 Nebraska 0-1 North Carolina 0-3 N.C. State 1-2 Ohio State 3-4 Old Dominion 1-5 Purdue 0-2	3
South Carolina 2-5 Tennessee 6-38 Tennessee Tech 1-2 Texas 0-1 UCLA 0-2 Vanderbilt 1-19 Western Kentucky 4-5 Xavier 0-1	3
Total 44-185	i

Overtime Games vs. Ranked Opponents

Date	Opponent	UK Rank	Rank	Site	W/L	Score
11/18/78	Miss. U. for Women	NR	16	N	L	81-76
1/28/78	Tennessee	NR	3	Н	L	92-90 (2OT)
2/2/80	Tennessee	17	6	Н	L	91-83
1/11/81	Rutgers	14	3	Α	L	69-67
1/24/81	So. Carolina	9	13	Н	W	70-65
3/10/81	N.C. State	10	14	Н	W	5-74
2/2/86	Auburn	NR	11	Α	W	91-90 (2 OT)
1/11/90	LSU	NR	16	Н	L	80-79
12/10/93	Western Kentucky	NR	20	Α	L	82-77
12/31/93	North Carolina	NR	6	N	L	80-75
2/20/94	Tennessee	NR	1	Н	L	95-89
12/8/97	Western Kentucky	NR	14	Α	W	66-64
2/15/07	Georgia	NR	11	Н	L	72-82

TOP-RANKED TEAMS

Feb. 25, 1978	NR Kentucky vs. #1 Tennessee	L, 69-66 (Knoxville, Tenn.)
March 10, 1978	NR Kentucky vs. #1 Tennessee	L, 76-60 (Lexington)
Jan. 28, 1979	NR Kentucky vs. #1 Old Dominion	L, 81-65 (Lexington)
March 20, 1982	#14 Kentucky @ #1 Louisiana Tech	L, 82-60 † (Ruston, La.)
Dec. 29, 1984	#13 Kentucky vs. #1 Old Dominion	L, 66-59 ^ (Raleigh, N.C.)
Jan. 13, 1985	#12 Kentucky vs. #1 Old Dominion	L, 64-63 (Lexington)
Feb. 25, 1989	NR Kentucky vs. #1 Auburn	L, 89-70 (Lexington)
Feb. 6, 1993	#25 Kentucky at #1 Tennessee	L, 85-61 (Knoxville, Tenn.)
Feb. 20, 1994	NR Kentucky vs. #1 Tennessee	L, 95-89 OT (Lexington)
Feb. 13, 1996	NR Kentucky at #1 Georgia	L, 75-55 (Athens, Ga.)
Jan. 18, 1998	NR Kentucky vs. #1 Tennessee	L, 93-65 (Lexington)
Jan. 17, 1999	NR Kentucky @. #1 Tennessee	L, 98-60 (Knoxville, Tenn.)
Nov. 24, 1999	NR Kentucky @ #1 UConn	L, 68-62 (Storrs, Conn.)
Jan. 29, 2004	NR Kentucky vs. #1 Tennessee	L, 72-81 (Lexington)
Feb. 17, 2005	NR Kentucky @ #1 LSU	L, 58-81 (Baton Rouge, La.)
Jan. 26, 2006	NR Kentucky vs. #1 Tennessee	W, 66-63 (Lexington)

 $\verb| \uparrow-NCAA Mideast Regionals, Ruston; $$^-C.Q. Data Systems Tournament, N.C. State | $$\downarrow$-NCAA Mideast Regionals, Ruston; $$^-C.Q. Data Systems Tournament, N.C. State | $$\downarrow$-NCAA Mideast Regionals, Ruston; $$^-C.Q. Data Systems Tournament, N.C. State | $$\downarrow$-NCAA Mideast Regionals, Ruston; $$^-C.Q. Data Systems Tournament, N.C. State | $$\downarrow$-NCAA Mideast Regionals, Ruston; $$^-C.Q. Data Systems Tournament, N.C. State | $$\downarrow$-NCAA Mideast Regionals, Ruston; $$^-C.Q. Data Systems Tournament, N.C. State | $$\downarrow$-NCAA Mideast Regionals, Ruston; $$\downarrow$-NCAA Mideast Reg$ Ranking at the time game played.

	200				2		
UK 1	Year-By	-Year	vs. Ri	ank	ed C)ppone	nts
<i>1976-7</i> Date	7 (1-2) Opponent	UK Rank	Opp. Rank	Site	W/L	Score	Point
12/4/76	Tenn. Tech	NR	4	Н	W	72-70	
12/7/76 1/22/77	Tennessee Tenn. Tech	18 19	16 6	H A	L L	57-82 69-92	
1977-7 Date	B (1-4) Opponent	UK Rank	Opp. Rank	Site	W/L	Score	Point
12/5/77	Tenn. Tech	19	11	Α	L	69-89	T VIIII
1/15/78	Immaculata	NR	17	Н	W	74-64	
1/28/78 2/25/78	Tennessee Tennessee	NR NR	3 1	H A	L	90-92 (OT) 66-69	
3/10/78	Tennessee	NR	1	Н	Ĺ	60-76	
1978-7 Date	'9 (1-3) Opponent	UK Rank	Opp. Rank	Site	W/L	Score	Point
11/18/78	Miss. U./W	NR	16	N	L	76-81 (OT)	
1/20/79 1/28/79	Tennessee ODU	NR NR	4	H	W L	66-64 65-81	
2/17/79	Tennessee	NR	6	A	Ĺ	51-89	
1979-8 Date	0 (1-2) Opponent	UK Rank	Opp. Rank	Site	W/L	Score	Point
1/3/80	So. Carolina	18	11	Α	L	61-84	
1/15/80	Rutgers	NR	7	Н	W	97-78	
2/2/80	Tennessee	17	6	Н	L	83-91 (OT)	
Date	31 (2-2) Opponent	UK Rank	Opp. Rank	Site	W/L	Score	Point
1/11/81 1/24/81	Rutgers South Carolina9	14 13	3 H	A W	T0-65 (0	67-69 (OT) OT) 5	
2/6/81	Tennessee	10	11	A	L	65-81	
3/10/81	N.C. State	10	14	Н	W	75-74 (OT)	
Date	2 (4-6) Opponent	UK Rank	Opp. Rank	Site	W/L	Score	Point
12/4/81	N.C. State	12	9	A	L W	67-77 62-59	
1/3/82 1/20/82	Georgia ODU	14 8	11 7	H A	W L	62-59 68-91	
1/31/82	Memphis St.	11	10	Н	Ĺ	69-70	
2/6/82	Georgia	11	15	Α	W	77-76	
2/13/82	So. Carolina	14	19	A	L	81-91	
2/18/82 2/28/82	Tennessee Tennessee	14 13	13 11	H	L W	61-65 80-74	
3/18/82	So. Carolina	14	12	N	W	73-69	
3/20/82	La. Tech	14	1	Α	L	60-82	
1982-8 Date	33 (5-3) Opponent	UK Rank	Opp. Rank	Site	W/L	Score	Point
1/30/83	Georgia	7	10	Н	W	66-59	
2/5/83 2/9/83	ODU Tennessee	7	6	H	W	80-66 85-95	
2/16/83	Rutgers	7	13	A	W	89-80	
2/18/83	Auburn	7	14	Н	W	77-55	
2/20/83	Georgia	8	12	A	L W	81-99	
2/27/83 3/3/83	Tennessee Auburn	6 6	8 14	A N	L	81-69 70-85	
	14 (2-8)			0.1	W/L		
Date 12/2/83	Opponent Ohio State	UK Rank NR	Opp. Rank 16	Site A	W	73-68	Point
12/20/83	Alabama	20	16	Н	Ĺ	49-78	
1/7/84	Georgia	NR	3	Н	L	68-69	
1/17/84 1/22/84	Rutgers Vanderbilt	NR NR	20 20	H A	W	74-45 74-77	
1/25/84	Tennessee	NR	11	Н	Ĺ	63-75	
2/5/84	Georgia	NR	4	Α	Ĺ	61-87	
2/12/84	Tennessee	NR	6	Α	L	65-67	
2/28/84 3/3/84	Auburn LSU	NR NR	15 9	A N	L L	63-83 81-91	
		INIT	y	IN	_	01-91	
Date	0pponent	UK Rank	Opp. Rank	Site	W/L	Score	Point
11/27/84 12/29/84	Ohio State ODU	NR 13	15 1	H N	W L	74-61 59-66	
1/13/85	ODU	12	1	Н	L	63-64	
1/29/85 2/17/85	Georgia Georgia	17 NR	5 6	H A	W L	61-57 65-87	
1985-8	16 (3-3)						
Date	Opponent	UK Rank			W/L	Score	Point
12/30/85 1/24/86	Ohio State Tennessee	NR NR	14 11	A H	W	70-66 96-82	
1/28/86	LSU	NR	12	Н	L	63-76	
2/2/86	Auburn	NR	11	Α	W	91-90 (2 OT)
2/23/86 3/1/86	Georgia LSU	NR NR	2 10	A N	L L	67-113 66-77	
	150 37 (1-7)	MIX	10	14	L	UU-11	
Date 12/12/86	Opponent Ohio State	UK Rank NR	Opp. Rank	Site H	W/L L	Score 71-76	Point
12/14/86	Illinois	NR NR	18	Н	Ĺ	76-78	
1/3/87	La. Tech	NR	5	Н	Ĺ	63-64	
1/11/87	Tennessee	NR	2	Н	L	64-76	
1/17/87	LSU Vanderhilt	NR NR	9 11	A H	L W	73-83 74-71	
1/21/87 2/3/87	Vanderbilt Auburn	NR NR	11 2	H	L	74-71 53-72	
2/27/87	Georgia	NR	6	Α	L	64-73	
3/5/87	Georgia	NR	5	N	L	64-67	
Date	CPPonent	UK Rank	Opp. Rank	Site	W/L	Score	Point
12/11/87	Western Ky.	NR	11	Α	L	56-80	
1/4/88 2/7/88	La. Tech	NR NR	2 13	A A	L L	63-95 70-86	
2/14/88	Georgia Auburn	NR NR	3	A	Ĺ	57-93	
2/18/88	Tennessee	NR	3	Н	Ĺ	75-99	
3/5/88	Tennessee	NR	3	N	L	66-100	

1 <i>988-8</i> Date	9 (0-5) Opponent	UK Rank	Opp. Rank	Site	W/L	Score	Point Dif
11/29/88	Ohio State	NR	17	Н	L	80-82	POIIIL DII
1/21/89	Tennessee	NR	2	Α	L	57-101	4
2/4/89	Georgia	NR	5	Н	L	72-90	1
2/14/89	LSU	NR	20	A	Ļ	72-86	1
2/25/89	Auburn	NR	1	N	L	70-89	1
1 989-9 Date	Opponent	UK Rank	Opp. Rank	Site	W/L	Score	Point Dif
1/7/90	Vanderbilt	NR	20 20	A	L	70-79	POIIIL DII
1/11/90	LSU	NR	16	Н	L	79-80 (OT)	
1/22/90	Tennessee	NR	3	Н	L	60-76	1
2/3/90 2/24/90	Georgia Auburn	NR NR	4 11	A A	L L	75-78 60-68	
1990-9							
Date	Opponent	UK Rank	Opp. Rank	Site	W/L	Score	Point Dif
1/6/91	LSU	NR	17	A	L	74-78 70-80	
1/12/91 1/30/91	Tennessee Auburn	NR NR	4 7	A H	L L	70-80 65-72	1
2/3/91	Georgia	NR	4	H	Ĺ	71-87	1
3/2/91	LSU	NR	12	N	Ĺ	79-96	1
1991-9	2 (2-7)						
Date 11/23/91	Opponent	UK Rank NR	Opp. Rank 9	Site H	W/L L	74-68	Point Dif
12/11/91	Western Ky.	NR	8	A	w	67-66	
12/14/91	George Wash.NR		A	Ĺ	62-71	9	
12/31/91	Connecticut	NR	19	A	L	81-53	2
2/1/92	Alabama	NR	24	Α	L	72-78	
2/8/92	Tennessee	NR	4	H	L	52-77	2
2/12/92 3/7/92	Vanderbilt Alabama	NR NR	10 17	A N	L W	67-93 95-87	2
3/8/92	Alabama Tennessee	NR NR	2	N N	W L	95-87 80-94	1
1992-9	3 (3-4)						
Date	Opponent	UK Rank	Opp. Rank	Site	W/L	Score	Point Dif
12/5/92 12/31/92	Connecticut Kansas	NR NR	21 25	H	W	75-54 71-61	2
1/16/93	Kansas Auburn	NR NR	25 9	Н	L	71-61 49-52	1
1/19/93	Western Ky.	NR NR	17	Н	W	62-60	
2/6/93	Tennessee	NR	1	Α	Ĺ	61-85	2
2/23/93 3/7/93	Vanderbilt Vanderbilt	NR NR	5 3	H N	L L	52-65 61-68	1
		· · ·	0		-	01-00	
1 993-9 Date	4 (0-8) Opponent	UK Rank	Opp. Rank	Site	W/L	Score	Point Dif
12/10/93	Western Ky.	NR	20	Α	L	77-82 (OT)	
12/21/93	Ohio State	NR	14	Н	L	81-94	1
12/31/93	UNC	NR	6	N	L	75-80 (OT)	,
1/12/94 1/29/94	Vanderbilt Auburn	NR NR	6 23	A A	L L	56-83 61-75	1
2/13/94	Alabama	NR	20	A	Ĺ	82-96	1
2/20/94	Tennessee	NR	1	Н	L	89-95 (OT)	
	Tennessee Vanderbilt	NR NR	1 13	H N	L	89-95 (OT) 67-72	
3/5/94 1994- 9	Vanderbilt 15 (1-7)	NR	13	N	L	67-72	
3/5/94 1994-9 Date	Vanderbilt 15 (1-7) Opponent	NR UK Rank	13 Opp. Rank	N Site	L W/L	67-72 Score	Point Dif
3/5/94 1994-9 Date 12/11/94	Vanderbilt P5 (1-7) Opponent Western Ky.	NR	13	N Site	W/L	67-72 Score 48-64	Point Dif
3/5/94 1994-9 Date 12/11/94 1/4/95	Vanderbilt 15 (1-7) Opponent Western Ky. Florida	NR UK Rank NR	13 Opp. Rank 17	N Site	L W/L	67-72 Score	Point Dif
2/20/94 3/5/94 1994-9 Date 12/11/94 1/4/95 1/22/95 1/26/95	Vanderbilt P5 (1-7) Opponent Western Ky.	NR UK Rank NR NR	13 Opp. Rank 17 16 11 9	Site H H H	W/L L W	67-72 Score 48-64 63-55	Point Diff 1
3/5/94 1994-9 Date 12/11/94 1/4/95 1/22/95 1/26/95 2/4/95	Vanderbilt 25 (1-7) Opponent Western Ky. Florida Georgia Vanderbilt Arkansas	NR UK Rank NR NR NR NR NR NR	Opp. Rank 17 16 11 9	Site H H H H	W/L L W L L	Score 48-64 63-55 57-68 53-82 56-62	Point Dif 1 1 2
3/5/94 1994-9 Date 12/11/94 1/4/95 1/22/95 1/26/95 2/4/95 2/11/95	Vanderbilt 25 (1-7) Opponent Western Ky. Florida Georgia Vanderbilt Arkansas Alabama	NR UK Rank NR NR NR NR NR NR	Opp. Rank 17 16 11 9 22	Site H H H H H	W/L L W L L L	Score 48-64 63-55 57-68 53-82 56-62 62-68	Point Dif 1 1 2
3/5/94 1994-9 Date 12/11/94 1/4/95 1/22/95 1/26/95 2/4/95 2/11/95 2/19/95	Vanderbilt 15 (1-7) Opponent Western Ky. Florida Georgia Vanderbilt Arkansas Alabama Tennessee	NR UK Rank NR NR NR NR NR NR NR NR NR	Opp. Rank 17 16 11 9 22 19 2	Site H H H H A	W/L L W L L L	67-72 Score 48-64 63-55 57-68 53-82 56-62 62-68 41-67	Point Dif 1 1 2
3/5/94 1994-9 Date 12/11/94 1/4/95 1/22/95 1/26/95 2/4/95 2/11/95 2/19/95 3/4/95	Vanderbilt 15 (1-7) Opponent Western Ky. Florida Georgia Vanderbilt Arkansas Alabama Tennessee Tennessee	NR UK Rank NR NR NR NR NR NR	Opp. Rank 17 16 11 9 22	Site H H H H H	W/L L W L L L	Score 48-64 63-55 57-68 53-82 56-62 62-68	Point Did
3/5/94 1994-9 Date 12/11/94 1/4/95 1/22/95 1/26/95 2/4/95 2/11/95 2/11/95 3/4/95	Vanderbilt 15 (1-7) Opponent Western Ky. Florida Vanderbilt Arkansas Alabama Tennessee Tennessee	NR UK Rank NR NR NR NR NR NR NR NR NR	Opp. Rank 17 16 11 9 22 19 2	Site H H H H A N	W/L U U L L L L L	67-72 Score 48-64 63-55 57-68 53-82 56-62 62-68 41-67 62-74	Point Diff
3/5/94 1994-9 Date 12/11/94 1/4/95 1/22/95 1/26/95 2/4/95 2/19/95 2/19/95 3/4/95 Date	Vanderbilt 15 (1-7) Opponent Western Ky. Florida Georgia Vanderbilt Arkansas Alabama Tennessee Tennessee 16 (1-9) Opponent	NR UK Rank NR NR NR NR NR NR NR NR NR N	Opp. Rank 17 16 11 9 22 19 2 2	Site H H H H A	W/L L W L L L	67-72 Score 48-64 63-55 57-68 53-82 56-62 62-68 41-67	Point Diff
3/5/94 1994-9 Date 12/11/94 11/4/95 11/22/95 11/26/95 2/4/95 2/11/95 2/11/95 2/11/95 2/11/95 2/11/95 1995-9 Date 12/5/95 12/29/95	Vanderbilt 15 (1-7) Opponent Western Ky. Florida Georgia Vanderbilt Arkansas Alabama Tennessee Tennessee Tennessee 16 (1-9) Opponent Western Ky. Duke	UK Rank NR	Opp. Rank 17 16 11 9 22 2 Opp. Rank 24 16	Site H H H A N Site A	W/L L L L L L L L L L L L L L L L L L L	67-72 Score 48-64 63-55 57-68 53-82 56-62 62-68 41-67 62-74 Score 61-81 54-73	Point Diff
3/5/94 1994-9 Date 12/11/94 1/4/95 1/22/95 1/26/95 2/14/95 2/11/95 3/4/95 1995-9 Date 12/5/95 12/29/95 12/29/95	Vanderbilt 15 (1-7) Opponent Western Ky. Florida Georgia Arkansas Alabama Tennessee Tennessee 16 (1-9) Opponent Western Ky. Duke	NR UK Rank NR NR NR NR NR NR NR NR NR N	Opp. Rank 17 16 11 9 22 19 2 2 Opp. Rank 24 16 14	Site H H H A N Site A N	W/L U U U U U U U U U U U U U	Score 48-64 63-55 57-88 53-82 56-62 68 41-67 62-74 Score 61-81 54-73 62-66	Point Diff
3/5/94 1994-9 Date 12/11/94 11/4/95 1/22/95 1/26/95 2/4/95 2/11/95 3/4/95 1995-9 Date 12/5/95 12/29/95 12/29/95 12/30/95	Vanderbilt 15 (1-7) Opponent Western Ky. Florida Georgia Vanderbilt Arkansas Alabama Tennessee Tennessee 6 (1-9) Opponent Western Ky. Usunderbilt Vanderbilt Vanderbilt	NR UK Rank NR NR NR NR NR NR NR NR NR N	Opp. Rank 17 16 11 9 22 19 2 2 Opp. Rank 24 16 14 2	Site H H H A A N Site A N	W/L L L L L L L L L L	67-72 Score 48-64 63-55 57-68 53-82 66-26 62-68 41-67 62-74 Score 61-81 54-73 62-68 53-88	Point Diff
3/5/94 1994-9 Date 12/11/94 1/4/95 1/22/95 1/22/95 2/4/95 2/11/95 2/11/95 2/11/95 2/11/95 1/11/96 1/11/96	Vanderbilt 15 (1-7) Opponent Western Ky. Florida Georgia Vanderbilt Arkansas Alabama Tennessee Tennessee 16 (1-9) Opponent Western Ky. Duke N.C. State Vanderbilt Tennessee	NR UK Rank NR NR NR NR NR NR NR NR NR N	0pp Rank 17 16 11 19 22 29 22 20 0pp Rank 24 16 14 2	Site H H H A N Site A N N A H A	W/L W L L L L L L L L L L L L L L L L L	500re 48-64 63-55 57-68 53-82 56-62 62-68 41-67 62-74 Score 61-81 54-73 62-66 53-58 53-58	Point Diff
3/5/94 1994-9 Date 12/11/94 1/4/95 1/22/95 1/22/95 2/11/95 2/11/95 2/11/95 2/19/95 3/4/95 Date 12/5/95 12/29/95 12/29/95 12/30/95 1/11/96 1/11/96 1/14/96	Vanderbilt 15 (1-7) Opponent Western Ky. Florida Georgia Vanderbilt Arkansas Alabama Tennessee Tennessee 16 (1-9) Opponent Western Ky. Duke N.C. State Vanderbilt Tennessee Alabama	NR UK Rank NR	Opp. Rank 17 16 11 9 22 19 2 2 Opp. Rank 24 16 14 2 4 18	Site H H H A N Site A N N A H A	W/L L W L L L L L L L L L L L	57-72 Score 48-64 63-55 57-88 53-82 62-68 41-67 62-74 Score 61-81 54-73 62-66 53-88 45-60 51-66	Point Diff
3/5/94 1994-9 Date 12/11/94 1/4/95 1/22/95 1/26/95 2/4/95 2/11/95 2/11/95 2/11/95 1/2/29/95 12/29/95 12/29/95 11/1/96 1/14/96 1/14/96 1/128/96	Vanderbilt 15 (1-7) Opponent Western Ky. Florida Georgia Vanderbilt Arkansas Alabama Tennessee Tennessee 16 (1-9) Opponent Western Ky. Duke Vanderbilt Tennessee Alabama Arkansas Alabama Arkansas Alabama Arkansas Alabama	NR UK Rank NR	0pp Rank 17 16 11 19 22 29 22 20 0pp Rank 24 16 14 2	Site H H H A N Site A N N A H A	W/L W L L L L L L L L L L L L L L L L L	500re 48-64 63-55 57-68 53-82 56-62 62-68 41-67 62-74 Score 61-81 54-73 62-66 53-58 53-58	Point Diff 2 2 1 Point Diff 2 1 1 1 1 1 1 1 1 1 1 1 1 1
2/5/94 1994-9 Date 12/11/94 1/4/95 1/22/95 1/26/95 2/4/95 2/4/95 2/11/95 3/4/95 1/25/95 3/4/95 1/25/95 1/2/29/95 1/2/29/95 1/2/29/95 1/1/1/96 1/1/4/96 1/1/4/96 1/1/4/96 1/1/4/96 1/1/4/96 1/1/4/96 1/1/4/96 1/1/4/96	Vanderbilt 15 (1-7) Opponent Western Ky. Florida Georgia Vanderbilt Arkansas Alabama Tennessee Tennessee G (1-9) Opponent Western Ky. Duke N.C. State Vanderbilt Tennessee Alabama Arkansas Auburn Georgia	NR UK Rank NR	Opp. Rank 17 16 11 9 22 19 2 2 Opp. Rank 16 14 2 4 18 22 21 1	N Site H H A A N Site A N N A H A A A A A A	W/L L L L L L L L L L L L L L L L L L L	67-72 Score 48-64 63-55 57-68 53-82 56-62 2-68 41-67 62-74 Score 61-81 53-88 45-60 51-66 69-65 46-88 46-80	Point Diff 2 2 1 Point Diff 2 1 1 4 2 2 1
2/5/94 1994-9 Date 12/11/94 1/4/95 1/22/95 1/26/95 2/4/95 2/4/95 2/11/95 3/4/95 1/25/95 3/4/95 1/25/95 1/2/29/95 1/2/29/95 1/2/29/95 1/1/1/96 1/1/4/96 1/1/4/96 1/1/4/96 1/1/4/96 1/1/4/96 1/1/4/96 1/1/4/96 1/1/4/96	Vanderbilt 15 (1-7) Opponent Western Ky. Florida Georgia Vanderbilt Arkansas Alabama Tennessee Tennessee Opponent Western Ky. Duke N.C. State Vanderbilt Tennessea Alabama Arkansas Auburn Georgia	NR UK Rank NR	0pp. Rank 17 16 11 9 22 2 0pp. Rank 24 16 14 2 4 18 22 22	N Site H H A A N Site A N N A H A H A H A H A H A H A H A H A	W/L L L L L L L L L L L L L L L L L L L	67-72 Score 48-64 63-55 57-68 53-82 56-62 62-68 41-67 62-74 Score 61-81 54-73 62-66 53-88 44-60 51-66 63-65 63-68	Point Diff 2 2 1 Point Diff 2 1 1 4 2 2 1
315/94 11994-9 Date 12/11/94 11/4/95 11/26/95 2/19/95 2/19/95 2/19/95 11/19/6 11/26/95 11/19/6 11/26/95 11/19/6 11/26/95 11/19/6 11/26/95 11/19/6 11/26/95 11/19/6	Vanderbilt 15 (1-7) Opponent Western Ky. Florida Georgia Vanderbilt Arkansas Alabama Tennessee Tennessee Tennessee Hopponent Western Ky. Duke Vanderbilt Tennessee Alabama Arkansas Alabama Arkansas Aubum Georgia Aubum Georgia Aubum	NR UK Rank NR NR NR NR NR NR NR NR NR N	Opp. Rank 17 16 11 9 22 19 2 2 Opp. Rank 16 14 2 4 18 22 1 16	Site H H A N Site A N N A H A A N N N A H A N N N A H A N N N A H A N N N A H A N N N A H A N N N A H A N N N A H A N N N A H A N N N A H A N N N A H A N N N A H A N N N A H A N N N A H A N N N A H A N N N N	W/L L L L L L L L L L L L L L L L L L L	67-72 Score 48-64 63-55 57-68 53-82 56-62 62-88 41-87 61-81 54-73 62-74 Score 61-81 54-73 68-68 63-65 53-88 45-60 63-68 63-68 63-65 63-88 63-65 63-65 63-88	Point Diff
315/94 1994-9 Date 12/11/94 1/4/95 1/2/12/95 1/1/2/95 1/1/2/95 1/1/1/95 1/1/1/95 1/1/1/95 1/1/1/96	Vanderbilt 15 (1-7) Opponent Western Ky. Florida Georgia Vanderbilt Arkansas Alabama Tennessee Tennessee G (1-9) Opponent Western Ky. Duke N.C. State N.C. State N.C. State Alabama Arkansas Alabama Arkansas Aubum Georgia Aubum (17 (1-7) Opponent	NR UK Rank NR NR NR NR NR NR NR NR NR N	Opp. Rank 17 16 11 9 22 19 2 2 Opp. Rank 16 14 2 4 18 22 1 16 Opp. Rank	N Site H H H A N Site A N N A H A A N Site Site	W/L L L L L L L L L L L L L L L L L L L	67-72 Score 48-64 63-55 67-68 57-68 55-82 56-62 62-68 41-67 62-74 Score 61-81 54-73 62-74 45-90 51-66 69-65 69-65 45-89 45-50 51-86 69-65 54-85 55-75	Point Diff
1994-9 Date 1211194 1495 1122195 1122195 1126195 1211996 1211996 1211996 1211996 1211996 1211996 1211996 1211996 1211996 1211996 1211996	Vanderbilt 15 (1-7) Opponent Western Ky. Florida Georgia Vanderbilt Arkansas Alabama Tennessee Tennessee G (1-9) Opponent Western Ky. Duke N.C. State Vanderbilt Tennessee Alabama Arkansas Aubum Georgia Aubum 7 (1-7) Opponent Vanderbilt Tennessee Vanderbilt Tennessee Vanderbilt Vanderbilt Tennessee Vanderbilt	NR UK Rank NR	0pp. Rank 17 16 17 16 22 19 2 2 24 16 22 24 1 16 00 0pp. Rank 8 9	N Site H H H A N Site A N N A H A A N Site Site	W/L L L L L L L L L L L L L L L L L L L	67-72 Score 48-64 63-55 57-68 53-82 56-62 62-68 41-67 62-74 52-74 52-74 54-73 62-66 69-65 44-68 55-75 43-58 Score 54-65 61-84	Point Diff
3/5/94 1994-94 Date 1/1995 1/2/995 1/2/995 1/1/96 1/2/995 1/1/96 1/2/995	Vanderbilt 15 (1-7) Opponent Western Ky. Florida Georgia Vanderbilt Arkansas Alabama Tennessee Tennessee G (1-9) Opponent Western Ky. Duke N.C. State Vanderbilt Tennessee Alabama Arkansas Aubum Georgia Aubum 7 (1-7) Opponent Vanderbilt Tennessee Vanderbilt Tennessee Vanderbilt Vanderbilt Tennessee Vanderbilt	NR UK Rank NR	Opp. Rank 17 16 11 9 22 19 2 2 Opp. Rank 24 16 14 2 4 18 22 21 1 16 Opp. Rank 8 9 18	N Site H H H A N Site A N N A H A A N Site Site	W/L L L L L L L L L L L L L L L L L L L	67-72 Score 48-64 63-55 57-68 55-82 56-62 62-68 41-67 62-74 Score 61-81 54-75 62-74 Score 61-81 54-75 54-80 51-66 69-65 46-88 55-75 43-58 Score 54-65 61-84 79-73	Point Diff
3/5/94 1994-94 Date 1/1995 1/2/995 1/2/995 1/1/96 1/2/995 1/1/96 1/2/995	Vanderbilt 15 (1-7) Opponent Western Ky. Florida Georgia Vanderbilt Arkansas Alabama Tennessee Tennessee G (1-9) Opponent Western Ky. Duke N.C. State Vanderbilt Tennessee Alabama Arkansas Aubum Georgia Aubum 7 (1-7) Opponent Vanderbilt Tennessee Vanderbilt Tennessee Vanderbilt Vanderbilt Tennessee Vanderbilt	NR UK Rank NR	Opp. Rank 17 16 11 9 22 19 2 2 Opp. Rank 16 14 2 4 18 22 1 16 Opp. Rank 8 9 18 4	N Site H H H A N Site A N N A H A A N Site Site	W/L L L L L L L L L L L L L L L L L L L	67-72 Score 48-64 63-55 57-68 53-82 56-62 62-88 41-67 61-81 54-73 66-53-88 45-60 51-66 68-65 55-75 43-58 Score 54-65 61-84 79-73	Point Diff 1 2 2 1 1 Point Diff 4 2 1 1 1 2 1 1 1 2 1 1 1 2 1 1
3/5/94 1994-9 Date 1/22/95 Date 1/22/95 1/22/95 1/22/95 1/22/95 1/22/95 1/22/95 1/22/95 1/22/95 1/22/95 1/22/95 1/22/95 1/22/95 1/2/95 1/2/96	Vanderbilt 15 (1-7) Opponent Western Ky. Florida Georgia Vanderbilt Arkansas Alabama Tennessee Tennessee G (1-9) Opponent Western Ky. Duke N.C. State Vanderbilt Tennessee Alabama Arkansas Aubum Georgia Aubum 7 (1-7) Opponent Vanderbilt Tennessee Vanderbilt Tennessee Vanderbilt Vanderbilt Tennessee Vanderbilt	NR UK Rank NR	Opp. Rank 17 16 11 9 22 19 2 2 16 14 2 4 18 22 1 16 16 Opp. Rank 8 9 18 4 13	N Site H H H A N Site A N N A H A A N Site Site	W/L L L L L L L L L L L L L L L L L L L	67-72 Score 48-64 63-55 57-68 53-82 56-62 68-61-81 54-73 62-66 69-85 53-88 45-60 51-66 69-85 53-75 43-58 Score 54-85 61-84 6-89 55-75 79-73 62-78	Point Diff 1 2 2 1 Point Diff 4 2 1 1 2 1 1 2 1 1 2 1 1 2 1 1
315/94 1994-9 Jate 11994-9 Jate 11/20/95 Jate 11/20/97 Jate 1	Vanderbilt 15 (1-7) Opponent Western Ky. Florida Georgia Vanderbilt Arkansas Alabama Tennessee Tennessee G (1-9) Opponent Western Ky. Duke N.C. Statle Vanderbilt Tennessea Arkansas Aubum Arkansas Aubum 17 (1-7) Opponent Vanderbilt Tennessee Western Ky. Alabama Arkansas Aubum 17 (1-7) Arkansas Georgia Aubum 18 (1-9) Auderbilt Tennessee Western Ky. Alabama Arkansas Georgia Florida	NR UK Rank NR	Opp. Rank 17 16 11 9 22 19 22 2 Opp. Rank 16 14 2 4 18 22 22 1 16 Opp. Rank 8 9 18 4 13 6	N Site H H H A N Site A N N A H A A N Site Site	W/L L L L L L L L L L L L L L L L L L L	67-72 Score 48-64 63-55 57-68 55-82 56-62 62-68 41-67 61-81 54-73 62-74 Score 61-81 54-73 62-88 45-60 69-65 53-88 45-60 69-65 61-84 79-73 85-75 43-58 55-88 62-78	Point Diff
315/94 1994-9 Jate 11994-9 Jate 11/20/95 Jate 11/20/97 Jate 1	Vanderbilt 15 (1-7) Opponent Western Ky. Florida Georgia Vanderbilt Arkansas Alabama Tennessee Tennessee G (1-9) Opponent Western Ky. Duke N.C. State N.C. State N.C. State Alabama Arkansas Aubum Georgia Aubum Vanderbilt Tennessee Western Ky. Alabama Arkansas Aukansas Aukansas Aukansas Aukansas Aukansas Aukansas Aukansas Aukansas Georgia Florida	NR UK Rank NR	Opp. Rank 17 16 11 9 22 19 2 2 16 14 2 4 18 22 1 16 16 Opp. Rank 8 9 18 4 13	N Site H H H A N Site A N N A H A A N Site Site	W/L L L L L L L L L L L L L L L L L L L	67-72 Score 48-64 63-55 57-68 53-82 56-62 68-61-81 54-73 62-66 69-85 53-88 45-60 51-66 69-85 53-75 43-58 Score 54-85 61-84 6-89 55-75 79-73 62-78	_ Point Dif 1 1 2
1994-9 1994-9 101994-9 101994-9 101994-9 101994-9 101995-9 101995-9 101995-9 101995-9 101995-9 101995-9 101995-9 101995-9 101995-9 101995-9 101995-9 101995-9 101995-9 101995-9 101996-	Vanderbilt 15 (1-7) Opponent Western Ky. Florida Georgia Vanderbilt Arkansas Alabama Tennessee Tennessee 16 (1-9) Opponent Western Ky. Duke N.C. State Vanderbilt Tennessee Alabama Arkansas Alabuma Arkansas Aubum Georgia Aubum Vanderbilt Tennessee Western Ky. Alabama Arkansas Aubum Georgia Aubum Florida Aubum Georgia Aubum Florida Arkansas Aubama Arkansas	NR LIK Rank NR	Opp. Rank 17 16 11 9 22 19 2 2 Opp. Rank 16 14 2 4 18 22 4 18 22 1 16 Opp. Rank 8 9 18 4 13 6 10	Site H H H A N N Site A N N Site Site Site N N N N N N N N N N N N N N N N N N N	W/L L L L L L L L L L L L L L L L L L L	67-72 Score 48-64 63-55 57-68 53-82 56-62 62-68 41-67 62-74 62-74 52-74 53-58 63-63 63-65 69-65 44-68 55-75 43-58 Score 54-66 69-65 69-65 44-68 69-65 44-68 69-65 44-68 69-65 69-6	Point Diff
1994-9 1994-9 10	Vanderbilt 15 (1-7) Opponent Western Ky. Florida Georgia Vanderbilt Arkansas Alabama Tennessee Tennessee 16 (1-9) Opponent Western Ky. Duke Vanderbilt Tennessee Alabama Arkansas Alabama Arkansas Alabum Georgia Aubum Georgia Aubum Georgia Aubum Georgia Arkansas Alabama Arkansas	NR LUK Rank NR	Opp. Rank 17 16 11 9 22 19 2 2 Opp. Rank 16 14 2 4 18 22 1 16 Opp. Rank 8 9 18 4 13 6 10 23	N Site H H H A A N Site A N N A H A A N Site H N N Site H N Site Site Site Site Site Site Site Site	W/L W/L L L L L L L L L L	67-72 Score 48-64 63-55 57-68 53-82 56-62 62-88 41-67 62-74 Score 61-81 54-73 66-65 69-65 44-69 69-65 44-69 69-65 44-69 69-65 44-69 69-65 44-69 69-65 44-69 69-65 69-	Point Diff
1994-9 1994-9 10194-9	Vanderbilt 15 (1-7) Opponent Western Ky. Florida Georgia Vanderbilt Arkansas Alabama Tennessee Tennessee Tennessee Tennessee Tennessee Alabama Arkansas Alabama Arkansas Aubum Georgia Aubum Georgia Aubum Tonessee Tennessee Alabama Arkansas Aubum Georgia Aubum Georgia Aubum Tonessee Alabama Arkansas Aubum Tonessee Resem Ky. Alabama Arkansas Georgia Florida Arkansas Georgia Florida Arkansas Georgia Florida Meranessee Western Ky. Alabama Arkansas Georgia Florida Western Ky. Alabama Meranessee Western Ky. Western Ky. Western Ky.	NR LIK Rank NR	Opp. Rank 17 16 11 9 22 19 2 2 16 14 22 4 18 22 2 1 16 Opp. Rank 8 9 18 4 13 6 10 23	N Site H H H A N Site A N Site H A H A N Site A Site A	W/L L L L L L L L L L L L L L L L L L L	67-72 Score 48-64 63-55 57-68 57-68 55-82 56-62 62-68 41-67 62-74 Score 61-81 54-73 62-74 Score 54-88 55-80 51-66 69-65 61-84 73-58 Score 54-65 61-84 73-62 76-76 60-71	Point Diff
1994-9 1994-9 1014-9 10	Vanderbilt 15 (1-7) Opponent Western Ky. Florida Georgia Vanderbilt Arkansas Alabama Tennessee Tennessee 16 (1-9) Opponent Western Ky. Duke Vanderbilt Tennessee Alabama Arkansas Alabama Tennessee Vestern Ky. Duke Vanderbilt Tennessee Alabama Arkansas Auburn Georgia Auburn Vanderbilt Tennessee Western Ky. Alabama Arkansas Auburn Georgia Auburn Vanderbilt Tennessee Western Ky. Alabama Arkansas Georgia Arkansas Georgia Popponent Western Ky. Alabama Arkansas Georgia Arkansas Georgia Horida Arkansas Georgia Arkansas Georgia Horida Arkansas Georgia Florida Arkansas Western Ky. Alabama Arkansas Georgia Florida Arkansas Western Ky. Alabama Arkansas	NR LUK Rank NR	Opp. Rank 17 16 11 9 22 19 2 2 Opp. Rank 14 2 4 18 22 1 16 Opp. Rank 8 9 18 4 13 6 10 23	N Site H H H A A N Site H A N N A H A A N N Site H A H N A H A H H N A H H N A H H N A H H N A H H N A H H H N A H H H N A H H H N A H H H N A H H H N B Site A H H H N B Site A H H H N B Site A H B Site A B S	W/L U U U U U U U U U U U U U U U U U U U	67-72 Score 48-64 63-55 57-68 57-68 53-82 56-62 62-68 41-67 61-81 54-73 66-74 Score 61-81 54-73 60-71 Score 66-64 67-79 55-88 62-78 65-89 62-78 65-80 62-77 60-71	Point Diff 1 2 2 1 1 Point Diff 1 2 1 1 Point Diff 1 2 1 1 Point Diff 1 2 2 1 1 Point Diff 1 2 2 1 1 Point Diff 1 2 2 1 1 Point Diff
1994-9 1994-9 1014-9 10	Vanderbilt 15 (1-7) Opponent Western Ky. Florida Georgia Vanderbilt Arkansas Alabama Tennessee Tennessee G (1-9) Opponent Western Ky. Duke N.C. State N.C. State N.C. State Alabama Arkansas Alabama Arkansas Aubum Georgia Aubum Tennessee Western Ky. Alabama Arkansas Aubum Georgia Aubum Georgia Aubum Georgia Aubum Georgia Arkansas B (2-4) Opponent Western Ky. Alabama Arkansas	NR LIK Rank NR	Opp. Rank 17 16 11 9 22 19 2 2 Copp. Rank 14 12 4 18 22 4 18 22 1 16 Opp. Rank 8 9 18 4 13 6 10 23 Opp. Rank	N Site H H H A H A N Site H A H A N N Site H A H H A H A H H A H H A H H A H H A H H A H H A H H A H H A H	W/L U U U U U U U U U U U U U U U U U U U	67-72 Score 48-64 63-55 57-68 53-82 56-62 62-68 41-67 61-81 53-88 63-82 56-62 64-68 69-65 44-68 55-75 43-58 Score 54-68 69-65 44-68 56-75 60-71 Score 66-64 60-71 Score 66-64 60-71	Point Diff 1 2 2 1 1 Point Diff 1 2 1 1 1 Point Diff 1 2 1 Point Diff 4 2 1 4 2 1 4 2 1 4 2 1 4 4 2 1 4 4 4 4 4 4 4 4 4 4 4 4
1994-9-1 1994-9-1 1994-9-1 1994-9-1 1994-9-1 1994-9-1 1994-9-1 1995-9-1	Vanderbilt 15 (1-7) Opponent Western Ky. Florida Georgia Vanderbilt Arkansas Alabama Tennessee 16 (1-9) Opponent Western Ky. Duke N.C. State Vanderbilt Tennessee Alabama Arkansas Alabama Arkansas Alabama Arkansas Alabama Arkansas Auburn Georgia Auburn Georgia Auburn Florida Arkansas Auburn Georgia Auburn Georgia Auburn Georgia Auburn Vanderbilt Tennessee Western Ky. Alabama Arkansas B (2-4) Opponent Western Ky. Auburn Vanderbilt Tennessee Vestern Ky. Alabama Arkansas	NR LUK Rank NR	Opp. Rank 17 16 11 9 22 19 22 24 16 14 22 4 18 22 24 1 10 Opp. Rank 8 9 18 4 13 6 10 23 Opp. Rank 14 16 16 12 6 1	N Site H H H H A N Site H A N N A H A N Site H A H H N A H H N A H H N A H H N A H H N A H H N A H H N A H H N A H H N A H H H N A H H N A H H H N B H H H N B H H H N B H H H N B H H H N B H H H H	W/L L L L L L L L L L L L L L L L L L L	67-72 Score 48-64 63-55 57-68 53-82 56-62 62-68 41-67 62-74 62-74 52-74 53-58 53-58 53-58 53-58 53-58 53-58 54-56 69-65 43-58 Score 64-64 79-73 60-71 Score 66-64 (OT) 58-100 54-64 68-69 58-100 54-64 68-69	Point Diff
1994-9 1994-9 10	Vanderbilt 15 (1-7) Opponent Western Ky. Florida Georgia Vanderbilt Arkansas Alabama Tennessee 16 (1-9) Opponent Western Ky. Duke N.C. State Vanderbilt Tennessee Alabama Arkansas Alabama Arkansas Alabama Arkansas Alabama Arkansas Auburn Georgia Auburn Georgia Auburn Florida Arkansas Auburn Georgia Auburn Georgia Auburn Georgia Auburn Vanderbilt Tennessee Western Ky. Alabama Arkansas B (2-4) Opponent Western Ky. Auburn Vanderbilt Tennessee Vestern Ky. Alabama Arkansas	NR LUK Rank NR	Opp. Rank 17 16 11 9 22 19 2 2 Opp. Rank 14 2 4 18 8 9 18 4 13 6 10 23 Opp. Rank	N Sitte H H H A H A N N A H A A N N Sitte H H H H A H H N A H H H N A H H H A A H A A A A	W/L U U U U U U U U U U U U U U U U U U U	67-72 Score 48-64 63-55 57-68 55-82 56-62 62-68 41-67 61-81 54-73 62-74 Score 61-81 54-73 62-74 Score 61-84 73-73 62-77 63-77 60-71 55-100 Score 66-64 (OT) 58-100	Point Diff
1994-9-1 1994-9-1 1994-9-1 1994-9-1 1994-9-1 1994-9-1 1994-9-1 1995-9-1 199	Vanderbilt 15 (1-7) Opponent Western Ky. Florida Georgia Vanderbilt Arkansas Alabama Tennessee Tennessee 16 (1-9) Opponent Western Ky. Duke Vanderbilt Tennessee Alabama Arkansas Alabama Tennessee Uestern Ky. Duke Vanderbilt Tennessee Alabama Arkansas Auburn Georgia Auburn Topponent Vanderbilt Tennessee Western Ky. Alabama Arkansas Arkansas B (2-4) Opponent Western Ky. Alabama Arkansas Western Ky. Alabama Arkansas B (2-4) Opponent Vanderbilt Tennessee Florida Vanderbilt Tennessee Florida Arkansas	NR LUK Rank NR	Opp. Rank 17 16 11 9 22 19 22 2 Opp. Rank 16 14 2 4 18 8 9 18 4 13 6 10 23 Opp. Rank 14 16 16 10 12 16 11 14 18 18 18 18 18 18 18 18 18 18 18 18 18	N Site H H H H H A H A N N N A H A H A H A H N Site H A H H H H H H H H H H H H H H H H H	W/L L L L L L L L L L L L L L L L L L L	67-72 Score 48-64 63-55 57-68 57-68 57-68 57-68 53-82 56-62 62-68 41-67 62-74 Score 61-81 54-73 62-74 Score 61-81 54-73 62-74 Score 61-81 54-73 62-76 63-76 63-76 63-76 63-76 63-77 63-77 63-77 64-77 64-77 65-77 65-77 65-77 66-77 68-67 68-67 68-67 68-67 68-67 68-67 68-67 68-67 68-67 68-67 68-67 68-67 68-67 68-67 68-67	Point Diff
1994-9 1994-9 10	Vanderbilt 15 (1-7) Opponent Western Ky. Florida Georgia Vanderbilt Arkansas Alabama Tennessee 16 (1-9) Opponent Western Ky. Duke Vanderbilt Tennessee Alabama Arkansas Alabama Western Ky. Alabama Arkansas Album Georgia Album Western Ky. Alabama Arkansas Arkansas Arkansas Arkansas Alabama Arkansas Florida Arkansas Arkansas Arkansas Arkansas Arkansas Florida Opponent Western Ky. Aubum Florida Vanderbilt Tennessee Florida Opponent Opponent Opponent Opponent Opponent Opponent Opponent	NR LUK Rank NR	Opp. Rank 17 16 11 9 22 19 22 24 16 14 22 4 18 22 24 16 00pp. Rank 8 9 18 4 13 6 10 23 0pp. Rank	N Site A N N A H A A N Site A H A H A H A H A H A H A H A H A H H C Site A H A A H H C Site A H A A H H A A A H H A A A B B B B B B	W/L L L L L L L L L L L L L L L L L L L	67-72 Score 48-64 63-55 57-68 57-68 53-82 56-62 62-88 41-67 62-74 Score 61-81 54-73 66-65 53-88 45-60 68-65 68-65 68-65 68-65 68-66 68-66 68-67 68-77 58-100 54-68 68-93 63-70	Point Diff
1994-9 1994-9 10194-9	Vanderbilt 15 (1-7) Opponent Western Ky. Florida Georgia Vanderbilt Arkansas Alabama Tennessee	NR UK Rank NR NR NR NR NR NR NR NR NR N	Opp. Rank 17 16 11 9 22 19 2 2 Opp. Rank 16 14 22 4 18 22 1 16 Opp. Rank 8 9 18 4 13 6 10 23 Opp. Rank 14 16 16 12 6 1 14	N Site A N N A H A A N Site A H A H A H A H A H A H A H A H A H H C Site A H A A H H C Site A H A A H H A A A H H A A A B B B B B B	W/L L L L L L L L L L L L L L L L L L L	67-72 Score 48-64 63-55 57-68 57-68 57-68 57-68 53-82 56-62 62-68 41-67 62-74 Score 61-81 54-73 62-74 Score 61-81 54-73 62-74 Score 61-81 54-73 62-76 63-76 63-76 63-76 63-76 63-77 63-77 63-77 64-77 64-77 65-77 65-77 65-77 66-77 68-67 68-67 68-67 68-67 68-67 68-67 68-67 68-67 68-67 68-67 68-67 68-67 68-67 68-67 68-67	Point Diff
1994-9 1994-9 10	Vanderbilt 15 (1-7) Opponent Western Ky. Florida Georgia Vanderbilt Arkansas Alabama Tennessee 16 (1-9) Opponent Western Ky. Duke Vanderbilt Tennessee Alabama Arkansas Alabama Arkansas Alabama Arkansas Alabama Arkansas Alabama Bronessee Alabama Arkansas Alabama Arkansas Auburn Georgia Auburn Vanderbilt Tennessee Western Ky. Alabama Arkansas Alabama Arkansas Florida Vanderbilt Tennessee Florida UCLA Auburn Florida Vanderbilt Tennessee Florida	NR LUK Rank NR	Opp. Rank 17 16 11 9 22 19 2 2 Opp. Rank 24 16 14 2 4 18 9 10 22 22 1 16 Opp. Rank 13 3 6 10 23 Opp. Rank 14 16 11 14 16 10 12 6 1 14	N Site H H H H H A N Site A N N A H A A N N Site H H H H N A H H N A H H H N N H H A N N N N	W/L W/L L W/L L L L L L W/L L L L L L L L L L L L L	67-72 Score 48-64 63-55 57-68 57-68 57-68 53-82 56-62 62-68 41-67 62-74 Score 61-81 54-73 62-74 Score 61-81 54-73 62-76 63-77 60-77 60-77 60-77 60-77 60-77	Point Diff
1994-9 1994-9 Jake Ja	Vanderbilt 15 (1-7) Opponent Western Ky. Florida Georgia Vanderbilt Arkansas Alabama Tennessee 16 (1-9) Opponent Western Ky. Duke Vanderbilt Tennessee Alabama Arkansas Blopponent Western Ky. Alabama Arkansas Alabama Arkansas Alabama Arkansas Blopponent Western Ky. Alabama Arkansas Blopponent UCLA Tennessee Florida Tennessee	NR LUK Rank NR	Opp. Rank 17 16 11 9 22 19 2 2 Opp. Rank 14 2 4 18 22 1 16 Opp. Rank 8 9 18 4 13 6 10 23 Opp. Rank 14 13 6 10 12 14 15 16 17 18 18 18 18 18 18 18 18 19 18 18 18 18 18 18 18 18 18 18 18 18 18	N Site H H H H H A N Site A N N A H A A N N Site H H H H N A H H N A H H H N N H H A N N N N	W/L W/L L W/L L L L L L W/L L L L L L L L L L L L L	67-72 Score 48-64 63-55 57-68 57-68 53-82 56-62 62-68 41-67 61-81 54-73 66-61 63-73 68-68 68-65 68-68 68-65 68-68 68-77 58-100	Point Diff
1994-9-1 1994-9-1 1994-9-1 1994-9-1 1994-9-1 1994-9-1 1994-9-1 1994-9-1 1995-9-1 199	Vanderbilt 15 (1-7) Opponent Western Ky. Florida Georgia Vanderbilt Arkansas Alabama Tennessee 16 (1-9) Opponent Western Ky. Duke Vanderbilt Tennessee Alabama Arkansas Blopponent Western Ky. Alabama Arkansas Alabama Arkansas Alabama Arkansas Blopponent Western Ky. Alabama Arkansas Blopponent UCLA Tennessee Florida Tennessee	NR LUK Rank NR	Opp. Rank 17 16 11 9 22 19 22 4 16 14 22 4 18 22 1 16 Opp. Rank 8 9 18 4 13 6 10 23 Opp. Rank 14 16 12 6 1 14 14 16 12 6 1 14 17 18 18 18 18 18 18 18 18 18 18 18 18 18	N Site H H H H H A N Site A N N A H A A N N Site H H H H N A H H N A H H H N N H H A N N N N	W/L W/L L W/L L L L L L W/L L L L L L L L L L L L L	67-72 Score 48-64 63-55 67-68 53-82 56-62 62-68 41-67 61-61 54-73 62-66 68-65 45-66 69-65 44-68 55-75 43-58 Score 66-64 671 60-71 Score 66-64 67-78 60-71 Score 66-64 67-79 68-87 60-71	Point Diff
1994-9 1994-9 Jake Ja	Vanderbilt 15 (1-7) Opponent Western Ky. Florida Georgia Vanderbilt Arkansas Alabama Tennessee 16 (1-9) Opponent Western Ky. Duke Vanderbilt Tennessee Alabama Arkansas B (2-4) Opponent Western Ky. Alabama Arkansas B (2-4) Opponent UCLA Florida Tennessee Florida Tennessee Florida Tennessee Florida Tennessee Florida Tennessee Florida Tennessee Florida Arkansas Georgia Opponent UCLA Florida Tennessee Florida Tennessee Florida Tennessee Florida Georgia Georgia Opponent UCLA Georgia	NR LUK Rank NR	Opp. Rank 17 16 11 9 22 19 22 24 16 14 2 4 18 8 9 18 4 13 6 10 23 Opp. Rank 14 16 16 11 12 6 11 14 18 19 8	N Site H H H H H A N Site A N N A H A A N N Site H H H H N A H H N A H H H N N H H A N N N N	W/L W/L L W/L L L L L L W/L L L L L L L L L L L L L	67-72 Score 48-64 63-55 57-68 57-68 57-68 55-82 56-62 62-68 41-67 62-74 Score 61-81 54-73 62-74 Score 61-81 54-73 62-74 Score 61-81 54-73 62-74 Score 61-84 79-73 62-78 63-77 60-77	Point Diff 1 2 2 1 1 Point Diff 4 2 2 1 1 Point Diff 2 2 1 1 2 2 1 2 2 1 2 2 1 3 3 3 3 3 4 4 2 2 2 1 1 2 2 2 2 1 3 3 3 3 3 3 3 3 3 3
1994-9 1994-9 Jake Ja	Vanderbilt 15 (1-7) Opponent Western Ky. Florida Georgia Vanderbilt Arkansas Alabama Tennessee 16 (1-9) Opponent Western Ky. Duke Vanderbilt Tennessee Alabama Arkansas B (2-4) Opponent Western Ky. Alabama Arkansas B (2-4) Opponent UCLA Florida Tennessee Florida Tennessee Florida Tennessee Florida Tennessee Florida Tennessee Florida Tennessee Florida Arkansas Georgia Opponent UCLA Florida Tennessee Florida Tennessee Florida Tennessee Florida Georgia Georgia Opponent UCLA Georgia	NR LUK Rank NR	Opp. Rank 17 16 11 9 22 19 22 4 16 14 22 4 18 22 1 16 Opp. Rank 8 9 18 4 13 6 10 23 Opp. Rank 14 16 12 6 1 14 14 16 12 6 1 14 17 18 18 18 18 18 18 18 18 18 18 18 18 18	N Site H H H H A H A N N Site H A A N N A H A A H H N A H H N A H H N A H H N A H H N A H H N A H H N A H H H N A H H N A H H H N A H H H N A H H H N A H H H N A H H H H	W/L W/L L W/L L L L L L W/L L L L L L L L L L L L L	67-72 Score 48-64 63-55 67-68 53-82 56-62 62-68 41-67 61-61 54-73 62-66 68-65 45-66 69-65 44-68 55-75 43-58 Score 66-64 671 60-71 Score 66-64 67-78 60-71 Score 66-64 67-79 68-87 60-71	Point Diff 4 1 2 2 1 1 1 2 1 1 1 1 2 1 1 1 1 1 1

Date						_	
	Opponent	UK Rank	Opp. Rank	Site	W/L	Score	Point Diff.
11/24/99	Connecticut	NR	1	Α	L	62-68	6
12/18/99	Purdue	NR	12	N	L	40-48	8
1/6/00	Auburn	NR	5	Н	W	71-69	2
1/20/00	LSU	NR	14	Н	L	59-66	7
1/23/00	Tennessee	NR	2	Н	L	65-71	6
1/30/00	Tennessee	NR	4	Α	Ĺ	48-77	29
2/17/00	Georgia	NR	3	Ĥ	Ĺ	69-73	4
2/27/00		NR	20	H	Ĺ	46-63	17
	Miss. State						
3/3/00	Georgia	NR	2	N	L	45-63	18
2000	01 (0-10)						
		n		0.1	14/0		D : . D://
Date	Opponent	UK Rank	Opp. Rank	Site	W/L	Score	Point Diff.
12/1/00	Purdue	NR	6	Н	L	67-87	20
12/6/00	Xavier	NR	19	Α	L	62-80	18
1/4/01	Auburn	NR	20	Α	L	40-73	33
1/7/01	Florida	NR	14	Н	L	48-85	37
1/11/01	Vanderbilt	NR	18	Н	L	61-91	30
1/18/01	LSU	NR	12	Α	L	64-87	23
1/21/01	Tennessee	NR	2	H	Ĺ	38-110	72
1/27/01	Tennessee	NR	3	A	Ĺ	39-83	44
2/15/01	Georgia LSU	NR NR	5 16	A N	L	58-91	33 15
3/1/01	LSU	INPC	10	IN	L	57-72	10
2001.0	n2 ro-81						
Date	Opponent	UK Rank	Opp. Rank	Site	W/L	Score	Point Diff.
11/28/01	UNC	NR	24	A	L	64-102	38
1/10/02	Vanderbilt	NR	8	A	Ĺ	54-71	17
1/13/02	Auburn	NR	19	Н	Ļ	66-70	4
2/10/02	So. Carolina	NR	9	Н	L	73-74	1
2/14/02	Florida	NR	14	Α	L	59-81	22
2/19/02	Cincinnati	NR	25	Α	L	57-73	16
2/21/02	Vanderbilt	NR	6	Н	L	57-73	16
2/24/02	Tennessee	NR	4	Α	Ĺ	64-89	25
2002-0	03 (0-8)						
Date	Opponent	UK Rank	Opp. Rank	Site	W/L	Score	Point Diff.
1/16/03	LŠŪ	NR	2	Α	L	39-82	43
1/19/03	Vanderbilt	NR	17	A	Ĺ	50-84	34
1/26/03		NR	24	A	Ĺ	59-71	13
	Georgia Vanderhilt					63-85	
2/9/03	Validorbiik	NR	18	Н	Ļ	00 00	22
2/13/03	Arkansas	NR	13	Н	L	60-70	10
2/16/03	Miss. State	NR	16	Α	L	46-96	50
2/27/03	So. Carolina	NR	16	Α	L	51-97	46
3/2/03	Tennessee	NR	3	Н	L	69-84	15
	04 (0-7)					_	
Date	Opponent	UK Rank	Opp. Rank	Site	W/L	Score	Point Diff.
11/25/03	UNC	NR	13	Н	L	59-75	16
1/11/04	Georgia	NR	12	Н	L	53-74	21
1/18/04	LSU	NR	14	Н	L	69-70	1
1/29/04	Tennessee	NR	1	Н	L	72-81	9
2/5/04	Auburn	NR	19	Н	L	54-71	17
2/8/04	Florida	NR	24	Α	L	56-76	20
2/29/04	Georgia	NR	19	Α	L	62-73	11
2004-	05 (1-5)						
Date	Opponent	UK Rank	Opp. Rank	Site	W/L	Score	Point Diff.
11/27/04	Rutgers	NR	17	N	L	60-75	15
1/13/05	Georgia	NR	18	H	w	71-63	8
1/23/05	Tennessee	NR	7	A	Ļ	49-67	18
		1100			L	67-73	6
1/27/05	Vanderbilt	NR	23	Н			
1/27/05 2/6/05	Vanderbilt Georgia	NR	18	Α	L	64-68	4
1/27/05	Vanderbilt				L L	64-68 58-81	
1/27/05 2/6/05 2/17/05	Vanderbilt Georgia LSU	NR	18	Α			4
1/27/05 2/6/05 2/17/05	Vanderbilt Georgia LSU	NR NR	18 1	A A	L	58-81	4 23
1/27/05 2/6/05 2/17/05 2005-0 Date	Vanderbilt Georgia LSU D6 (2-5) Opponent	NR NR UK Rank	18 1 Opp. Rank	A A Site	L W/L	58-81 Score	23 Point Diff.
1/27/05 2/6/05 2/17/05 2005-1 Date 12/18/05	Vanderbilt Georgia LSU D6 (2-5) Opponent LSU	NR NR UK Rank NR	18 1 Opp. Rank 3	A A Site	W/L L	58-81 Score 36-66	23 Point Diff.
1/27/05 2/6/05 2/17/05 2005-4 Date 12/18/05 1/26/06	Vanderbilt Georgia LSU D6 (2-5) Opponent LSU Tennessee	NR NR UK Rank NR NR	18 1 Opp. Rank 3 1	A A Site H H	W/L L W	58-81 Score 36-66 66-63	23 Point Diff. 30 3
1/27/05 2/6/05 2/17/05 2/17/05 2005-1 Date 12/18/05 1/26/06 2/2/06	Vanderbilt Georgia LSU D6 (2-5) Opponent LSU	NR NR UK Rank NR	18 1 Opp. Rank 3 1 14	A A Site H H A	W/L L	58-81 Score 36-66 66-63 57-91	23 Point Diff. 30 3 34
1/27/05 2/6/05 2/17/05 2005-4 Date 12/18/05 1/26/06	Vanderbilt Georgia LSU D6 (2-5) Opponent LSU Tennessee	NR NR UK Rank NR NR	18 1 Opp. Rank 3 1	A A Site H H	W/L L W	58-81 Score 36-66 66-63	23 Point Diff. 30 3
1/27/05 2/6/05 2/17/05 2/17/05 2005-1 Date 12/18/05 1/26/06 2/2/06	Vanderbilt Georgia LSU DE (2-5) Opponent LSU Tennessee Georgia	NR NR UK Rank NR NR NR 21	18 1 Opp. Rank 3 1 14	A A Site H H A	W/L L W L	58-81 Score 36-66 66-63 57-91	23 Point Diff. 30 3 34
1/27/05 2/6/05 2/17/05 2/17/05 2005-1 Date 12/18/05 1/26/06 2/2/06 2/23/06 3/3/06	Vanderbilt Georgia LSU D6 (2-5) Opponent LSU Tennessee Georgia Vanderbilt	NR NR UK Rank NR NR 21 NR	18 1 Opp. Rank 3 1 14 23	Site H H A A	W/L L W L L	Score 36-66 66-63 57-91 55-72 88-70	4 23 Point Diff. 30 34 17 18
1/27/05 2/6/05 2/17/05 2/17/05 2/05-1 Date 12/18/05 1/26/06 2/2/06 2/23/06 3/3/06 3/4/06	Vanderbilt Georgia LSU DG (2-5) Opponent LSU Tennessee Georgia Vanderbilt Florida LSU	NR NR NR NR NR NR NR NR NR NR	18 1 Opp. Rank 3 1 14 23 23 3	A A Site H H A A N N	W/L L W L L W	58-81 Score 36-66 66-63 57-91 55-72 88-70 52-79	Point Diff. 30 34 17 18 17
1/27/05 2/6/05 2/17/05 2/17/05 2005-1 Date 12/18/05 1/26/06 2/2/06 2/23/06 3/3/06	Vanderbilt Georgia LSU DE (2-5) Opponent LSU Tennessee Georgia Vanderbilt Florida	NR NR NR NR NR NR 21 NR NR	18 1 Opp. Rank 3 1 14 23 23	Site H H A A	W/L L W L L	Score 36-66 66-63 57-91 55-72 88-70	4 23 Point Diff. 30 34 17 18
1/27/05 2/6/05 2/17/05 2/17/05 2005-1 Date 12/18/05 1/26/06 2/2/06 3/3/06 3/4/06 3/20/06	Vanderbilt Georgia LSU DG (2-5) Opponent LSU Tennessee Georgia Vanderbilt Florida LSU	NR NR NR NR NR 21 NR NR NR	18 1 Opp. Rank 3 1 14 23 23 3	A A Site H H A A N N	W/L L W L L W	Score 36-66 66-63 57-91 55-72 88-70 52-79 63-67	4 23 Point Diff. 30 3 34 17 18 17 4
1/27/05 2/6/05 2/17/05 2/17/05 2/05-1 2/05-1 1/26/06 2/2/06 2/2/06 2/23/06 3/3/06 3/4/06 3/20/06	Vanderbilt Georgia LSU D6 (2-5) Opponent LSU Tennessee Georgia Vanderbilt Florida LSU Michigan St. D7 (0-7)	NR NR NR NR NR 21 NR NR NR	0pp. Rank 3 1 14 23 23 3 16	A A Site H H A A N N	W/L L W L L W	Score 36-66 66-63 57-91 55-72 88-70 52-79 63-67	Point Diff. 30 34 17 18 17
1/27/05 2/6/05 2/17/05 2/17/05 2/05-1 2/05-1 1/26/06 2/2/06 2/2/06 2/23/06 3/3/06 3/4/06 3/20/06	Vanderbilt Georgia LSU DE (2-5) Opponent LSU Tennessee Georgia Vanderbilt Florida LSU Michigan St.	NR NR NR NR NR NR NR NR NR NR	18 1 Opp. Rank 3 1 14 23 23 3	Site H H A A N N	W/L L W L W L L	58-81 Score 36-66 66-63 57-91 55-72 88-70 52-79	4 23 Point Diff. 30 3 34 17 18 17 4
1/27/05 2/6/05 2/17/05 2/17/05 2/05-4 Date 12/18/05 1/26/06 2/2/06 3/3/06 3/4/06 3/20/06 2/20/06	Vanderbilt Georgia LSU DE (2-5) Opponent LSU Tennessee Georgia Vanderbilt Florida LSU Michigan St. D7 (0-7) Opponent	NR NR UK Rank NR 21 NR NR NR NR NR	0pp Rank 3 1 14 23 23 3 16 0pp Rank	A A A Site H H A A N N N Site A	W/L W L L W L L W L L	58-81 Score 36-66 66-63 57-91 55-72 88-70 52-79 63-67 Score 75-83	4 23 Point Diff. 30 3 34 17 18 17 4 Point Diff. 4
1/27/05 2/6/05 2/17/05 2005-1 Date 12/18/05 1/26/06 2/23/06 3/3/06 3/4/06 3/20/06 2005-1 2005-1 2/23/06 2/23/06 3/20/06 2/23/06 1/26/06	Vanderbilt Georgia LSU DE (2-5) Opponent LSU Tennessee Georgia Vanderbilt Florida LSU Michigan St. D7 (0-7) Opponent Louisville Ohio State	NR NR UK Rank NR NR 21 NR NR NR NR NR NR NR NR NR	18 1 Opp. Rank 3 1 14 23 23 3 16 Opp. Rank 19 7	A A A Site H H A A N N N N Site A A A	W/L L W L L W L L L L L L L L	\$core 36-66 66-63 57-91 55-72 88-70 52-79 63-67 \$core 75-83 51-53	4 23 Point Diff. 30 3 3 44 17 18 18 17 4 4 Point Diff. 8 2 2
1/27/05 2/6/05 2/17/05 2005-1 Date 12/18/05 1/26/06 2/22/06 2/23/06 3/3/06 3/4/06 3/20/06 2005-1 1/26/06 2/23/06 2/23/06 2/23/06 1/26/06 1	Vanderbilt Georgia LSU Opponent LSU Tennessee Georgia Vanderbilt Florida LSU Michigan St. D7 (D-7) Opponent Louisville Ohio State LSU	NR NR UK Rank NR NR 21 NR NR NR NR NR	18 1 Opp. Rank 3 1 14 23 23 3 16 Opp. Rank 19 7	Site H H A N N N Site A A A	W/L L W L L W L L L L L L L L L L L L L	Score 36-66 66-63 57-91 55-72 88-70 52-79 63-67 Score 75-83 51-53 58-76	4 23 Point Diff. 30 3 34 17 18 17 4 Point Diff. 8 2 18
1/27/05 2/6/05 2/17/05 2/17/05 2/17/05 2/27/06 2/2/06 2/23/06 3/3/06 3/3/06 3/20/06 2/23/06 1/6/07 2/23/06 1/6/07 2/23/06	Vanderbilt Georgia LSU DE (2-5) Opponent LSU Tennessee Georgia Vanderbilt Florida LSU Michigan St. DE (0-7) Opponent Louisville Ohio State LSU Vanderbilt Vanderbilt Vanderbilt	NR NR UK Rank NR 21 NR NR NR NR NR NR NR NR	0pp_Rank 3 1 14 23 23 3 16 0 0 16 0 19 7 8 8 15 0 15 0 16 0 15 0 15 0 15 0 15 0 15 0	Site H H A N N N Site A A H	W/L L W L L U W/L L L	58-81 Score 36-66 66-63 57-91 55-72 88-70 52-79 63-67 Score 75-83 51-53 58-76 62-63	4 23 Point Diff. 30 3 34 17 18 17 4 Point Diff. 8 2 18 11
1/27/05 2/6/05 2/17/05 2/17/05 2/17/05 2/205 1/26/06 2/23/06 2/23/06 3/3/06 3/4/06 3/20/06 2/206 2/23/06 1/2/06 1/2/06 1/2/07 1/18/07 1/18/07 1/18/07 2/11/07	Vanderbilt Georgia LSU UBG (2-5) Opponent LSU Tennessee Georgia Vanderbilt Florida LSU Opponent LSU Opponent LSU Ondo Opponent LSU Vanderbilt Florida LSU Vanderbilt Tennessee LSU Vanderbilt Tennessee	NR NR UK Rank NR NR 21 NR NR NR NR NR NR NR NR	0pp Rank 3 1 14 23 23 3 16 0pp Rank 7 8 15 3	Site H H A N N N Site A A A A A A A A A A A A A A A A A A A	W/L L L L L L L L L L L L L L L L L L L	Score 36-66 66-63 57-91 55-72 88-70 63-67 Score 52-79 63-67 50-63 67 50-63	4 23 Point Diff. 30 3 3 4 17 18 17 4 Point Diff. Point Diff. 8 2 18 1 22
1/27/05 2/6/05 2/17/05 2/17/05 2/27/05 1/26/06 2/2/06 2/23/06 3/3/06 3/3/06 3/20/06 2/23/06 2/23/06 1/20/06 1/	Vanderbilt Georgia LSU DE (2-5) Opponent LSU Tennessee Georgia LSU Tennessee Georgia LSU Michigan St. D7 (0-7) Opponent LSU Vanderbilt Tennessee Georgia Georgia Georgia Georgia Georgia Georgia Georgia	NR NR UK Rank NR	18 1 Opp. Rank 3 1 14 23 23 3 16 Opp. Rank 19 7 8 15 3 11	A A A A A A A A A A A A A A A A A A A	W/L L L L L L L L L L L L L L L L L L L	Score 36-68 66-63 57-91 55-72 88-70 52-79 63-67 Score 75-83 51-53 58-76 62-63 62-84 (OT)	4 23 Point Diff. 30 33 34 17 18 17 4 Point Diff. 8 2 18 1 22 10
1/27/05 2/6/05 2/17/05 2/17/05 2/17/05 2/205 1/26/06 2/23/06 2/23/06 3/3/06 3/4/06 3/20/06 2/206 2/23/06 1/2/06 1/2/06 1/2/07 1/18/07 1/18/07 1/18/07 2/11/07	Vanderbilt Georgia LSU UBG (2-5) Opponent LSU Tennessee Georgia Vanderbilt Florida LSU Opponent LSU Opponent LSU Ondo Opponent LSU Vanderbilt Florida LSU Vanderbilt Tennessee LSU Vanderbilt Tennessee	NR NR UK Rank NR NR 21 NR NR NR NR NR NR NR NR	0pp Rank 3 1 14 23 23 3 16 0pp Rank 7 8 15 3	Site H H A N N N Site A A A A A A A A A A A A A A A A A A A	W/L L L L L L L L L L L L L L L L L L L	Score 36-66 66-63 57-91 55-72 88-70 63-67 Score 52-79 63-67 50-63 67 50-63	4 23 Point Diff. 30 3 3 4 17 18 17 4 Point Diff. Point Diff. 8 2 18 1 22
1/27/05 2/6/05 2/17/05 2005-1 Date 12/18/05 1/26/06 2/23/06 3/20/06 3/20/06 2/23/06 3/20/06 2/23/06 3/20/06 2/23/06 3/20/06 2/23/06 3/20/06 2/23/06 3/20/06 2/23/06 3/20/06 2/23/06 3/20/06 2/23/06 3/20/06 2/23/06 3/20/06 2/23/06 3/20/06 2/23/06 3/20/06 2/23/06 3/20/06 2/23/06 3/20/06 2/23/06 3/20/06 2/23/06 3/20/06 2/23/06 3/20/06 3/20/06 2/23/06 3/20/06 3/20/06 3/20/06 3/20/06 3/20/06 3/20/06 3/20/06 3/20/06 3/20/06 3/20/06 3/20/06 3/20/06 3/20/06	Vanderbilt Georgia LSU DE (2-5) Opponent LSU Tenessee Georgia LSU Tenessee Georgia LSU Michigan St. D7 (0-7) Opponent LOuisville Ohio State LSU Vanderbilt Vanderbilt Vanderbilt Georgia Georgia	NR NR UK Rank NR	18 1 Opp. Rank 3 1 14 23 23 3 16 Opp. Rank 19 7 8 15 3 11	A A A A A A A A A A A A A A A A A A A	W/L L L L L L L L L L L L L L L L L L L	Score 36-68 66-63 57-91 55-72 88-70 52-79 63-67 Score 75-83 51-53 58-76 62-63 62-84 (OT)	4 23 Point Diff. 30 33 34 17 18 17 4 Point Diff. 8 2 18 1 22 10
1/27/05 2/6/05 2/17/05 2/17/05 205-1 Date 12/18/05 1/26/06 2/23/06 3/20/06 2/23/06 3/20/06 2/23/06 3/20/06 2/23/06 1/1/18/07 1/18/07 2/11/07 2/15/07 3/2/07	Vanderbilt Georgia LSU 106 (2-5) Opponent LSU Tennessee Georgia Vanderbilt Florida LSU Michigan St. DO pponent Louisville Ohio State LSU Vanderbilt Tennessee Georgia Georgia Georgia UBB (2-9)	NR N	18 1	A A A H A A H N N	W/L L L L L L L L L L L L L L L L L L L	58-81 Score 36-66 66-63 57-91 55-72 88-70 52-79 63-67 Score 75-83 51-53 58-76 62-63 62-64 72-82 (OT)	4 23 Point Diff. 30 3 3 34 17 18 17 4 Point Diff. 8 2 2 18 11 222 100 322
1/27/05 2/6/05 2/16/05 Date 12/18/05 1/26/06 2/23/06 3/3/06 3/3/06 3/20/06 2/23/06 3/20/06 1/6/07 1/18/07 2/11/07 2/11/07 2/11/07 2/11/07 2/11/07 2/11/07 2/11/07 2/11/07 2/11/07 2/11/07 2/11/07 2/11/07 2/11/07 2/11/07	Vanderbilt Georgia LSU DE (2-5) Opponent LSU Tennessee Georgia Vanderbilt Florida LSU Michigan St. LSU Opponent LSU Vanderbilt Vanderbilt Tennessee Georgia Georgia Georgia Georgia Georgia	NR NR NR NR 121 NR	18 1 Opp. Rank 3 1 14 23 3 16 Opp. Rank 19 7 8 15 3 11 10 Opp. Rank	Site H H A A N N N N Site A A A H A H N State	W/L W U W U U W/L U U W/L U U U U U U U U U U U U U	58-81 Score 36-66 66-63 57-91 55-72 88-70 52-79 63-67 Score 75-83 51-53 51-53 62-63 62-64 72-82 (OT) Score	4 23 Point Diff. 30 30 33 34 177 18 27 18 21 18 22 10 32 Point Diff. 9
1/27/05 2/6/05 2/6/05 2/17/05 2005-4 Date 12/18/05 1/26/06 2/2/06 2/2/06 2/2/06 3/4/06 3/4/06 3/2/06 3/4/06 3/2/06 1/6/07 2/11/07 2/11/07 2/11/07 2/11/07 2/11/07 2/15/07 2/15/07 Date Date 11/14/07	Vanderbilt Georgia LSU 106 (2-5) Opponent LSU Tennessee Georgia Vanderbilt Florida LSU Michigan St. 100 Opponent Louisville Ohio State LSU Vanderbilt Tennessee Georgia Geor	NR NR UK Rank NR NR 121 NR NR NR NR NR NR NR NR UK Rank NR NR NR NR NR NR NR	18 1 Opp. Rank 3 1 144 23 23 3 16 Opp. Rank 19 7 8 15 3 11 10 Opp. Rank 14	A A A A A A A A A A A A A A A A A A A	W/IL L L L L L L L L L L L L L L L L L L	58-81 Score 36-66 66-63 57-91 55-72 88-70 52-79 63-67 Score 75-83 51-53 56-263 62-84 72-82 (OT) 40-72 Score 65-75	4 23 Point Diff. 30 3 34 177 188 177 4 Point Diff. 8 2 2 10 3 2 Point Diff. 10 10 11 11 11 11 11 11 11 11 11 11 11 1
1/27/05 2/6/05 2/6/05 2/17/05 2005-1 Date 1/26/06 2/23/06 2/23/06 3/2/06 3/2/06 3/2/06 3/2/06 3/2/06 3/2/06 3/2/06 3/2/07 2/11/07 2/11/07 2/11/07 2/15/07 3/2/07 2007-1 Date 11/14/07 11/24/07	Vanderbilt Georgia LSU DE (2-5) Opponent LSU Tennessee Georgia Vanderbilt Florida Vanderbilt Florida Vanderbilt Florida Usy Michigan St. Usy Vanderbilt Louisville Ohio State LSU Vanderbilt Tennessee Georgia Georgia Georgia Georgia Georgia Georgia Georgia Georgia Tevas	NR NR NR NR 21 NR NR NR NR NR NR NR NR NR NR NR NR NR	0pp. Rank 3 1 14 23 23 3 16 0pp. Rank 19 7 8 15 3 11 10 0pp. Rank 14 21	Site H H A A N N N N N Site A A A H A H N N N N N N N N N N N N N N	W/L L L L L L L L L L L L L L L L L L L	58-81 Score 36-66 66-63 57-91 55-72 88-70 52-79 63-67 Score 75-83 51-53 58-76 62-84 72-82 (OT) 40-72 Score 65-75 60-72	4 23 Point Diff. 30 33 44 17 18 17 4 Point Diff. 8 2 18 1 2 2 10 32 Point Diff. 10 12
1/27/05 2/6/05 2/6/05 2/17/05 2005-1 Date 12/18/05 1/26/06 2/2/06 2/2/306 3/4/06 3/4/06 3/2/06 2/2/306 1/6/07 1/18/07 1/18/07 2/15/07 2/15/07 3/2/07 1/12/28/07 1/12/28/07	Vanderbilt Georgia LSU DE (E-5) Opponent LSU Tennessee Georgia Vanderbilt Florida LSU Michigan St. DO Opponent LSU Vanderbilt Florida LSU Opponent LSU Opponent LOUSVIII Opponent Georgia Georgia Georgia Georgia Opponent Georgia Opponent Georgia Opponent Texas	NR NR NR NR 21 NR NR NR NR NR NR NR NR NR NR NR NR NR	18 1 Opp. Rank 3 1 14 23 23 3 16 Opp. Rank 15 3 11 10 Opp. Rank 14 21 23	Site H H A A N N N N Site A A A H A A H N N N N N N N N N N N N N	W/L L W/L L W/L L L L L L L L L L L L L	58-81 Score 36-66 66-63 57-91 55-72 88-70 52-79 63-67 75-83 51-53 58-76 62-63 62-84 72-82 (OT) Score 65-75 60-72 62-71	4 23 Point Diff. 30 344 177 4 Point Diff. 8 2 18 11 22 10 32 Point Diff. 10 12 9
1/27/05 2/6/05 2/17/05 2/05-1 2/05 2/05-1 2/06 2/2/06 2/2/06 2/2/06 3/3/06 3/4/06 3/2/06 1/6/07 1/18/07 2/11/07 2/11/07 2/11/07 2/11/07 1/2/2/07 1/2/2/07	Vanderbilt Georgia LSU DE (E-5) Opponent LSU Tennessee Georgia Vanderbilt Florida Vanderbilt Florida Vanderbilt Florida Vanderbilt Florida Vanderbilt Florida Vanderbilt Florida Tennessee Georgia Georgia Georgia Georgia Georgia Tevas ODU Tennessee ODU Tennessee	NR NR UK Rank NR NR 21 NR	0pp. Rank 1 1 14 23 23 3 16 0pp. Rank 19 7 8 15 3 11 10 0pp. Rank 14 22 23 22 2	Site H H A A N N N N Site A A H A H N N N H H H	W/L L W L L W L L L L L L L L L L L L L	58-81 Score 36-66 66-63 57-91 55-72 88-70 52-79 63-67 Score 75-83 58-76 62-63 62-64 72-82 (OT) 40-72 Score 65-75 60-72 62-74 60-72 62-74 60-72 60-72 60-71	4 23 Point Diff. 30 3 344 17 188 177 4 Point Diff. 8 2 22 188 1 222 100 32 Point Diff. 9 255
1/27/05 2/6/05 2/6/05 2/17/05 2005-1 Date 12/18/05 1/26/06 2/2/06 2/2/306 3/4/06 3/4/06 3/2/06 2/2/306 1/6/07 1/18/07 1/18/07 2/15/07 2/15/07 3/2/07 1/12/28/07 1/12/28/07	Vanderbilt Georgia LSU 106 (2-5) Opponent LSU Tennessee Georgia LSU Tennessee Georgia LSU Michigan St. DO (20-7) Copponent LSU Michigan St. DO (20-7) Copponent Louisville Ohio State LSU Vanderbilt Tennessee Georgia Georgia Opponent George Wash. Texas ODU Tennessee Aubrum	NR NR NR NR 21 NR NR NR NR NR NR NR NR NR NR NR NR NR	18 1 Opp. Rank 3 1 14 23 23 3 16 Opp. Rank 15 3 11 10 Opp. Rank 14 21 23	Site H H A A N N N N Site A A A H A H N N H H H H H	W/L L W/L L W/L L L L L L L L L L L L L	58-81 Score 36-66 66-63 57-91 55-72 88-70 52-79 63-67 75-83 51-53 58-76 62-63 62-84 72-82 (OT) Score 65-75 60-72 62-71	4 23 Point Diff. 30 33 344 177 188 177 4 Point Diff. 8 2 2 18 1 1 22 10 32 Point Diff. 10 12 2 5 7
1/27/05 2/6/05 2/17/05 2/05-1 2/05 2/05-1 2/06 2/2/06 2/2/06 2/2/06 3/3/06 3/4/06 3/2/06 1/6/07 1/18/07 2/11/07 2/11/07 2/11/07 2/11/07 1/2/2/07 1/2/2/07	Vanderbilt Georgia LSU DE (E-5) Opponent LSU Tennessee Georgia Vanderbilt Florida Vanderbilt Florida Vanderbilt Florida Vanderbilt Florida Vanderbilt Florida Vanderbilt Florida Tennessee Georgia Georgia Georgia Georgia Georgia Tevas ODU Tennessee ODU Tennessee	NR NR UK Rank NR NR 21 NR	0pp. Rank 1 1 14 23 23 3 16 0pp. Rank 19 7 8 15 3 11 10 0pp. Rank 14 22 23 22 2	Site H H A A N N N N Site A A H A H N N N H H H	W/L L W/L L L L L L L L L L L L L L L L	58-81 Score 36-66 66-63 57-91 55-72 88-70 52-79 63-67 Score 75-83 58-76 62-63 62-64 72-82 (OT) 40-72 Score 65-75 60-72 62-74 60-72 62-74 60-72 60-72 60-71	4 23 Point Diff. 30 3 344 17 188 177 4 Point Diff. 8 2 22 188 1 222 100 32 Point Diff. 9 255
1/27/105 2/26/05 2/17/05 2/26/05 2/17/05 2/26/05 2/27/05 2/26/05 2/26/06 2/2/06 2/2/06 2/2/06 2/2/06 2/2/06 2/2/06 2/2/06 2/2/06 2/2/06 2/2/06 2/2/06 2/2/06 2/2/06 2/2/06 2/2/07 2/1/07 2/1/07 2/1/07 1/1/08 1/2/08 1/2/08	Vanderbilt Georgia LSU 106 (2-5) Opponent LSU Tennessee Georgia Vanderbilt Florida LSU Michigan St. 107 (10-7) Opponent Louisville Ohio State LSU Vanderbilt Tennessee Georgia Georgia Georgia Tennessee Georgia Tennessee Auburn LSU	NR NR NR NR NR 21 NR	0pp. Rank 3 1 14 223 33 16 0pp. Rank 19 7 8 15 3 11 10 0pp. Rank 21 22 20 9	Site H A A N N N N Site A A H N N H H H H H	W/L L W/L L L L L L L L L L L L L L L L	58-81 Score 36-66 66-63 57-91 55-72 88-70 52-79 63-67 Score 75-83 51-53 58-76 62-63 62-84 40-72 Score 65-75 60-72 62-72 62-71 60-72 62-72 62-72 62-72 62-72 62-72 62-72	4 23 3 4 3 4 4 5 4 5 4 5 6 6 6 6 6 6 6 6 6 6 6 6 6
1/27/105 2/16/105 2/17/105 2/16/105 2/17/105 2/16/105 2/1	Vanderbilt Georgia LSU 106 (2-5) Opponent LSU Tennessee Georgia LSU Vanderbilt Florida LSU Michigan St. LSU Opponent LSU Opponent LSU Opponent LSU Vanderbilt Tennessee Georgia Georgia Georgia Tennessee Georgia Georgia Tevas ODU Tevase Auburn LSU LSU LSU Tennessee Auburn LSU Georgia	NR NR NR NR 11 NR	0pp_Rank 3 1 14 23 23 3 16 0pp_Rank 19 7 8 15 3 11 10 0pp_Rank 14 22 20 9 17	Site H A A N N N Site A A A H A H H H H H H H H H H H H H H	W/L U W/L U U U U U U U U U U U U U	58-81 Score 36-66 66-63 57-91 55-72 88-70 52-79 63-67 Score 75-83 51-53 51-53 51-53 51-62 62-84 72-82 (OT) 40-72 Score 65-75 60-72 62-71 40-65 46-72 40-65-55 46-72 47-44	4 23 3 3 3 3 4 4 7 7 1 8 8 8 2 2 18 8 1 10 10 10 10 10 10 10 10 10 10 10 10 1
1/27/05 2/6/05 2/17/05 2/26/05 2/17/05 2/26/05 2/17/05 Date 1/2/18/05 1/2/6/05 3/2/06 3/2/06 2/23/06 3/2/06 2/23/06 3/2/06 2/23/06 3/2/06 2/23/06 3/2/06 2/23/06 3/2/07 2/15/07 2/15/07 3/2/07 2/15/07 3/2/07 2/15/07 3/2/07 1/17/06 1/2/06 3/2/06 3/2/06 2/2/06 3/2/06 3/2/07 2/15/07 3/2/07 2/15/07 3/2/07 2/15/07 3/2/07 3	Vanderbilt Georgia LSU 106 (2-5) Opponent LSU Tennessee Georgia Vanderbilt Florida LSU Michigan St. 100 (State Coorgia Georgia Georgia Georgia Georgia Georgia Ceorgia Georgia Ceorgia Ceorgi	NR NR NR NR 11 NR	0pp. Rank 3 1 144 233 3 16 0pp. Rank 19 7 8 15 3 11 10 0pp. Rank 21 22 20 9 17 2	Site H A A N N N N Site A A A H H H H H H H H H H H H H H H H	W/L L W/L L L L L L L L L L L L L L L L	58-81 Score 36-66 66-63 57-91 55-72 88-70 52-79 63-67 Score 75-63 51-53 58-76 62-63 62-84 40-72 Score 65-75 60-72 62-71 40-65 62-74 40-65 62-64 62-74 40-47 47-48	4 23 3 4 4 4 5 4 5 4 5 6 6 6 6 6 6 6 6 6 6 6 6
1/27/105 2/26/05 2/17/05 2/26/05 2/17/05 2/26/05 2/17/05 2/26/05 2/27/06 2/22/06 3/4/06 3/2/06 3/4/06 3/2/06 2/23/06 3/4/06 3/4/06 3/2/06 2/23/06 3/4/06 3/2/06 2/23/06 1/2/3/06 1/2/3/06 1/2/3/06 1/2/3/06 1/2/3/07 1/2/3/07 1/2/3/07 1/2/3/07 1/2/3/07 1/2/3/07 1/2/3/07 1/2/3/07 1/2/3/07	Vanderbilt Georgia LSU DE (2-5) Opponent LSU Tennessee Georgia Vanderbilt Florida Vanderbilt Florida Vanderbilt Florida Usylle Ohio State LSU Vanderbilt Tennessee Georgia Georgia Georgia Georgia Georgia Ceorgia Georgia Ceorgia Ce	NR NR NR NR 11 NR	0pp_Rank 3 1 14 23 23 3 16 0pp_Rank 19 7 8 15 3 11 10 0pp_Rank 14 22 20 9 17 2 25	Site H A A N N N N Site A A A H A H H H H H A A A A A A A A A	W/L U U U U U U U U U U U U U U U U U U U	58-81 Score 36-66 66-63 57-91 55-72 88-70 52-79 63-67 Score 75-83 51-53 56-76 62-84 72-82 (OT) 40-72 Score 65-75 60-72 62-71 40-65 62-55 46-72 40-74 40-75 40-76 40-7	4 23 3 3 9 9 10 10 10 11 11 12 12 12 12 12 12 12 12 12 12 12
1/27/105 2/26/105 2/17/105 2/26/105 2/17/105 2/26/105 2/27/105 2/26/105 2/27/105 2/27/106 2/27/106 2/27/107 2/2	Vanderbilt Georgia LSU 106 (2-5) Opponent LSU Tennessee Georgia Vanderbilt Florida LSU Michigan St. 107 (10-7) Opponent Louisville Ohio State LSU Vanderbilt Tennessee Georgia Georgia Georgia Ceorgia Ceorg	NR NR NR NR 21 NR	18 1 1 14 23 23 3 16	Site HHAANNNN Site AAAHAHN Site ANHHHHAAAAA	W/L L L L L L L L L L L L L L L L L L L	58-81 Score 36-66 66-63 57-91 55-72 88-70 52-79 63-67 Score 75-83 58-76 62-63 62-84 40-72 40-72 40-72 40-72 47-44 49-65 62-55 62-71 40-65 62-65 47-72 47-74 49-66 48-52	4 23 3 4 4 4 4 7 7 7 4 4 4 1 4 1 4 1 4 1 4 1 4
1/27/05 2/6/05 2/17/05 2/26/05 2/17/05 2/26/05 2/17/05 2/26/05 2/27/05 2/27/05 2/27/05 2/27/06 2/27/07 2/2/2/2/07 2/2/2/2/07 2/2/2/2/2/2/2/2/2/2/2/2/2/2/2/2/2/2/2/	Vanderbilt Georgia LSU DE (E-5) Opponent LSU Tennessee Georgia Vanderbilt Florida Vanderbilt Florida Vanderbilt Florida Vanderbilt Florida Vanderbilt Florida Vanderbilt Florida Tennessee Georgia Georgia DB (3-9) Opponent Tevas ODU Tennessee Aubum LSU Georgia Tennessee Aubum LSU Georgia	NR N	18 1 1 1 1 1 1 1 1 1 1 1 1 1 1 1 1 1 1	Site HHAAANNNN Site AAAHHN Site ANHHHHAAAAN	W/L W/L U W/L U U U U U U U U U U U U U	58-81 Score 36-66 66-63 57-91 55-72 88-70 52-79 63-67 Score 75-83 58-76 62-64 72-82 (OT) 40-72 Score 65-75 60-72 47-44 45-17 49-66 48-52 48-62 48-62 48-62 48-63	4 23 3 9 Point Diff. 18 18 18 18 18 18 18 18 18 18 19 19 19 19 19 19 19 19 19 19 19 19 19
1/27/105 2/26/105 2/17/105 2/26/105 2/17/105 2/26/105 2/27/105 2/26/105 2/27/105 2/27/106 2/27/106 2/27/107 2/2	Vanderbilt Georgia LSU 106 (2-5) Opponent LSU Tennessee Georgia Vanderbilt Florida LSU Michigan St. 107 (10-7) Opponent Louisville Ohio State LSU Vanderbilt Tennessee Georgia Georgia Georgia Ceorgia Ceorg	NR NR NR NR 21 NR	18 1 1 14 23 23 3 16	Site HHAANNNN Site AAAHAHN Site ANHHHHAAAAA	W/L L L L L L L L L L L L L L L L L L L	58-81 Score 36-66 66-63 57-91 55-72 88-70 52-79 63-67 Score 75-83 58-76 62-63 62-84 40-72 40-72 40-72 40-72 47-44 49-65 62-55 62-71 40-65 62-65 47-72 47-74 49-66 48-52	4 23 3 4 4 4 4 7 7 7 4 4 4 1 4 1 4 1 4 1 4 1 4
1/27/05 2/6/05 2/17/05 2/26/05 2/17/05 2/26/05 2/17/05 2/26/05 2/23/06 3/4/06 3	Vanderbilt Georgia LSU 106 (2-5) Opponent LSU Tennessee Georgia Vanderbilt Florida Vanderbilt Florida Vanderbilt Florida LSU Vanderbilt Tennessee Georgia Georgia Georgia Uanderbilt Tennessee Auburn LSU Georgia LSU Georgia Georgia Georgia LSU	NR N	18 1 1 1 1 1 1 1 1 1 1 1 1 1 1 1 1 1 1	Site HHAAANNNN Site AAAHHN Site ANHHHHAAAAN	W/L W/L U W/L U U U U U U U U U U U U U	58-81 Score 36-66 66-63 57-91 55-72 88-70 52-79 63-67 Score 75-83 58-76 62-64 72-82 (OT) 40-72 Score 65-75 60-72 47-44 45-17 49-66 48-52 48-62 48-62 48-62 48-63	4 23 3 9 Point Diff. 18 18 18 18 18 18 18 18 18 18 19 19 19 19 19 19 19 19 19 19 19 19 19
1/27/105 2/26/05 2/17/05 2/26/05 2/17/05 2/26/05 2/17/05 2/26/05 2/27/05 2/27/05 2/27/05 2/27/05 2/27/05 2/27/05 2/27/05 2/27/05 2/27/05 2/27/05 2/27/07 2/27/	Vanderbilt Georgia LSU DE (E-5) Opponent LSU Tennessee Georgia Vanderbilt Florida LSU Michigan St. DO Opponent LSU Opponent Georgia Georgia UBB (B-9) Texas Ceorgia Tennessee Vanderbilt LSU Georgia Tennessee Vanderbilt LSU Georgia Tennessee Vanderbilt LSU Opponent LSU Georgia Tennessee LSU Opponent	NR NR NR NR 11 NR	0pp_Rank 3 1 14 23 23 3 16 0pp_Rank 19 7 8 15 3 11 10 0pp_Rank 14 21 22 20 9 17 2 22 6 6 23 7	Site H A A N N N N Site A A A H A H N N H H H H A A A A N N N N	W/L W/L U W/L U U U U U U U U U U U U U	58-81 Score 36-66 66-63 57-91 55-72 88-70 52-79 63-67 75-83 51-53 58-76 62-63 62-81 40-72 Score 65-75 60-72 40-65 62-71 40-65 62-71 40-65 62-71 40-65 48-62 49-66	4 23 3 9 Point Diff. 18 18 18 17 7 18 18 18 19 19 19 19 19 19 19 19 19 19 19 19 19
1/27/105 2/26/05 2/17/05 2/26/05 2/17/05 2/26/05 2/17/05 2/26/05 2/17/05 2/26/05 2/23/06 3/20/06 3/20/06 3/20/06 3/20/06 3/20/07 2/11/07 2/11/07 2/11/07 2/11/07 2/11/07 2/11/07 2/11/07 2/11/2/07 1/17/08 3/07/08 3/07/08 3/07/08 3/07/08 3/07/08 3/07/08 2/21/08	Vanderbilt Georgia LSU 106 (2-5) Opponent LSU Tennessee Georgia Vanderbilt Florida LSU Michigan St. 107 (10-7) Opponent Louisville Ohio State LSU Vanderbilt Tennessee Georgia Georgia Georgia Ceorgia Ceorg	NR N	18 1 Opp. Rank 3 1 144 23 23 3 16	Site A A A A A A A A A A N N H H H H A A A A	W/L W/L U U U U U U U U U	\$core 36-66 66-63 57-91 55-72 88-70 52-79 63-67 \$\$core 75-83 51-53 58-76 62-63 62-64 40-72 \$\$core 65-75 60-72 62-71 40-65 62-55 75-50 49-66 \$\$Score \$\$core 66-75 51-79 49-66 \$\$c2-61 49-66 \$\$c3-61 49-66 \$\$\$core 66-75-75 60-72 62-71 49-66 \$\$c3-61 49-66 \$\$c3-61 49-66 \$\$\$c3-61 49-66 \$\$\$c3-61 49-66 \$\$\$c3-61 49-66 \$\$\$c3-61 49-66 \$\$\$c3-61 49-66 \$\$\$c3-61 49-66 \$\$\$\$c3-61 49-66 \$\$\$\$c3-61 49-66 \$\$\$\$c3-61 49-66 \$\$\$\$c3-61 49-66 \$\$\$\$c0re \$\$\$\$c0re \$\$\$\$c0re \$\$\$\$c0re \$\$\$\$c0re \$\$\$\$\$c0re \$\$\$\$c0re \$\$\$\$c0re \$\$\$\$\$c0re \$\$\$\$\$c0re \$\$\$\$\$c0re \$\$\$\$\$c0re \$\$\$\$\$c0re \$\$\$\$\$c0re \$\$\$\$\$c0re \$\$\$\$\$c0re \$\$\$\$\$\$c0re \$\$\$\$\$c0re \$\$\$\$\$c0re \$\$\$\$\$c0re \$\$\$\$\$c0re \$\$\$\$\$c0re \$\$\$\$\$\$c0re \$\$\$\$\$\$c0re \$\$\$\$\$\$c0re \$\$\$\$\$c0re \$\$\$\$\$c0re \$\$\$\$\$\$c0re \$\$\$\$\$\$\$c0re \$\$\$\$\$\$\$c0re \$\$\$\$\$\$\$c0re \$\$\$\$\$\$\$c0re \$\$\$\$\$\$\$\$\$\$c0re \$	4 23 3 4 4 4 5 4 5 4 5 6 6 6 6 6 6 6 6 6 6 6 6
1/27/105 2/6/05 2/17/	Vanderbilt Georgia LSU DE (2-5) Opponent LSU Tennessee Georgia Vanderbilt Florida Vanderbilt Florida Vanderbilt Florida Vanderbilt Florida Vanderbilt Florida Vanderbilt Tennessee Georgia Georgia Georgia Georgia Georgia Ceorgia Georgia Ceorgia LSU DO Doponent LSU Copponent LSU	NR N	0pp_Rank 3 1 14 23 23 3 16 0pp_Rank 19 7 8 15 3 11 10 0pp_Rank 14 23 22 20 9 17 2 25 6 6 23 7	Site AAAAAANN Site AAAAANN Site AAAANN Site AAAANN	W/L W/L U W/L U U U U U U U U U U U U U	58-81 Score 36-66 66-63 57-91 55-72 88-70 52-79 63-67 Score 75-83 51-53 58-76 62-84 72-82 (OT) 40-72 Score 65-75 60-72 62-71 40-72 62-71 40-72 62-71 40-75 62-75 62-75 62-75 62-75 62-75 62-71 62-75 62-7	4 23 3 9 9 9 9 9 9 9 9 9 9 9 9 9 9 9 9 9
1/27/105 2/26/05 2/17/05 2/26/05 2/17/05 2/26/05 2/17/05 2/26/05 2/17/05 2/26/05 2/23/06 3/20/06 3/20/06 3/20/06 3/20/06 3/20/07 2/11/07 2/11/07 2/11/07 2/11/07 2/11/07 2/11/07 2/11/07 2/11/2/07 1/17/08 3/07/08 3/07/08 3/07/08 3/07/08 3/07/08 3/07/08 2/21/08	Vanderbilt Georgia LSU 106 (2-5) Opponent LSU Tennessee Georgia Vanderbilt Florida LSU Michigan St. 107 (10-7) Opponent Louisville Ohio State LSU Vanderbilt Tennessee Georgia Georgia Georgia Ceorgia Ceorg	NR N	0pp. Rank 3 1 14 23 23 3 16 0pp. Rank 19 0pp. Rank 19 11 10 0pp. Rank 21 22 25 6 23 7 0pp. Rank 23 22 25 6 23 7	A A A A A A A A A A A A A A A A A A A	W/L L L L L L L L W L L L L L L L L L L	\$core 36-66 66-63 57-91 55-72 88-70 52-79 63-67 \$\$core 75-83 51-53 58-76 62-63 62-64 40-72 \$\$core 65-75 60-72 62-71 40-65 62-55 75-50 49-66 \$\$Score \$\$core 66-75 51-79 49-66 \$\$c2-61 49-66 \$\$c3-61 49-66 \$\$\$core 66-75-75 60-72 62-71 49-66 \$\$c3-61 49-66 \$\$c3-61 49-66 \$\$\$c3-61 49-66 \$\$\$c3-61 49-66 \$\$\$c3-61 49-66 \$\$\$c3-61 49-66 \$\$\$c3-61 49-66 \$\$\$c3-61 49-66 \$\$\$\$c3-61 49-66 \$\$\$\$c3-61 49-66 \$\$\$\$c3-61 49-66 \$\$\$\$c3-61 49-66 \$\$\$\$c0re \$\$\$\$c0re \$\$\$\$c0re \$\$\$\$c0re \$\$\$\$c0re \$\$\$\$c0re \$\$\$\$c0re \$\$\$\$c0re \$\$\$\$\$c0re \$\$\$\$\$c0re \$\$\$\$\$c0re \$\$\$\$\$c0re \$\$\$\$\$c0re \$\$\$\$\$c0re \$\$\$\$\$c0re \$\$\$\$\$c0re \$\$\$\$\$\$c0re \$\$\$\$\$c0re \$\$\$\$\$\$c0re \$\$\$\$\$\$c0re \$\$\$\$\$\$c0re \$\$\$\$\$\$c0re \$\$\$\$\$\$c0re \$\$\$\$\$\$\$\$c0re \$\$\$\$\$\$\$\$\$c0re \$	4 23 3 4 4 4 7 7 7 7 7 Point Diff. 17 7 7 Point Diff. 2 3 -6 3 -6 4 7 7 7 7 7 7 7 7 7 7 7 7 7 7 7 7 7 7
1/27/105 2/6/05 2/17/	Vanderbilt Georgia LSU DE (2-5) Opponent LSU Tennessee Georgia Vanderbilt Florida Vanderbilt Florida Vanderbilt Florida Vanderbilt Florida Vanderbilt Florida Vanderbilt Tennessee Georgia Georgia Georgia Georgia Georgia Ceorgia Georgia Ceorgia LSU DO Doponent LSU Copponent LSU	NR N	0pp_Rank 3 1 14 23 23 3 16 0pp_Rank 19 7 8 15 3 11 10 0pp_Rank 14 23 22 20 9 17 2 25 6 6 23 7	Site AAAAAANN Site AAAAANN Site AAAANN Site AAAANN	W/L W/L U W/L U U U U U U U U U U U U U	58-81 Score 36-66 66-63 57-91 55-72 88-70 52-79 63-67 Score 75-83 51-53 58-76 62-84 72-82 (OT) 40-72 Score 65-75 60-72 62-71 40-72 62-71 40-72 62-71 40-75 62-75 62-75 62-75 62-75 62-75 62-71 62-75 62-7	4 23 3 9 9 9 9 9 9 9 9 9 9 9 9 9 9 9 9 9
1/27/105 2/26/105 2/17/105 2/26/105 2/17/105 2/26/105 2/27/105 2/27/105 2/27/105 2/27/105 2/27/106 2/27/106 2/27/106 2/27/106 2/27/106 2/27/107 2/15/107 2/15/107 2/15/107 2/15/107 2/15/107 1/17/108 1/2	Vanderbilt Georgia LSU DE (2-5) Opponent LSU Tennessee Georgia Vanderbilt Florida Vanderbilt LSU Vanderbilt LSU Vanderbilt Tennessee Georgia Georgia Georgia Georgia Georgia Georgia Georgia Georgia Ceorgia Ceorgia Georgia LSU Ceorgia LSU Ceorgia Tennessee	NR N	0pp. Rank 3 1 14 23 23 3 16 0pp. Rank 19 0pp. Rank 19 11 10 0pp. Rank 21 22 25 6 23 7 0pp. Rank 23 22 25 6 23 7	A A A A A A A A A A A A A A A A A A A	W/L L L L L L L L W L L L L L L L L L L	58-81 Score 36-66 66-63 57-91 55-72 88-70 52-79 63-67 Score 75-83 58-76 62-63 62-84 40-72 40-85 62-67 66-75 60-72 62-71 40-85 62-84 62-71 40-85 62-84 62-71 40-85 62-85 62-87 63-75 60-72 62-71 69-72 62-71 69-72 62-71 69-72 69-76 69-7	4 23 3 4 4 4 7 7 7 7 7 Point Diff. 17 7 7 Point Diff. 2 3 -6 3 -6 4 7 7 7 7 7 7 7 7 7 7 7 7 7 7 7 7 7 7
1/27/105 2/26/05 2/17/05 2/26/05 2/17/05 2/26/05 2/17/05 2/26/05 2/17/05 2/26/05 2/17/05 2/27/06 2/23/06 3/4/06 3/20/06 3/4/06 3/20/06 2/23/06 1/2/06	Vanderbilt Georgia LSU 106 (2-5) Opponent LSU Tennessee Georgia Vanderbilt Florida LSU Michigan St. 107 (10-7) Opponent Louisville Ohis State Ceorgia Georgia Georgia Ceorgia Georgia Ceorgia LSU Ceorgia Florida	NR N	0pp_Rank 1 0pp_Rank 1 14 23 23 3 16 0pp_Rank 19 7 8 15 3 11 10 0pp_Rank 14 22 20 9 17 2 20 9 17 2 25 6 6 23 7	A A A A A A A A A A A A A A A A A A A	W/L L L L L L L L L L L L L L L L L L L	58-81 Score 36-66 66-63 57-91 55-72 88-70 52-79 63-67 Score 75-83 51-53 58-76 62-64 72-82 (OT) 40-72 Score 65-75 60-72 47-44 45-17 49-66 48-52 44-67 59-75 94-66	4 23 3 9 Point Diff. 18 8 2 2 18 1 12 2 2 10 10 12 12 12 12 12 12 12 12 12 12 12 12 12
1/27/05 2/6/05 2/17/05 2/26/05 2/17/05 2/26/05 2/17/05 2/26/05 2/27/06	Vanderbilt Georgia LSU 106 (2-5) Opponent LSU Tennessee Georgia Vanderbilt Florida Vanderbilt Florida Vanderbilt Florida Vanderbilt Florida Vanderbilt Louisville Ohio State LSU Vanderbilt Tennessee Georgia Georgia Georgia Georgia Georgia Georgia LSU Uanderbilt LSU Georgia Georgia Georgia LSU Georgia Ceorgia Georgia LSU Georgia Ceorgia Ceorgia Ceorgia Ceorgia LSU Opponent LSU Ceorgia Ceorgia LSU Ceorgia Ceorgia Ceorgia LSU Ceorgia Ceorgia Ceorgia LSU Ceorgia Ceorgia LSU Ceorgia Ceorgia LSU Ceorgia Ceorgia Ceorgia Ceorgia LSU Ceorgia Ceorgia LSU Ceorgia Ceorgia LSU Ceorgia Ceorgia LSU Ceorgia Ceorgia LSU Ceorgia Ceo	NR N	0pp. Rank 3 1 14 23 23 3 16 0pp. Rank 19 7 8 15 3 11 10 0pp. Rank 14 21 23 20 9 17 2 25 6 6 23 7 Opp. Rank 23 11 22 20 20 20 20 20 21 21 22 20 20 20 20 20 21 22 20 20 20 20 20 20 20 21 21 22 20 20 20 20 20 20 20 20 20 20 20 20	Site HHAAAAANNN Site AAAHH	W/L W/L L L L L L L L L L	58-81 Score 36-66 66-63 57-91 55-72 88-70 52-79 63-67 Score 75-83 51-53 58-76 62-63 72-82 (OT) 40-72 80-72 62-71 40-72 62-71 40-85 62-84 40-85 62-85 62-84 40-85 62-85 62-85 62-85 62-86 62-72 47-44 65-75 62-85 62-85 62-86 62-86 62-86 62-86 63-75 64-86 63-75 64-86 64-86 64-87 64-87 64-87 64-87 65-72	4 23 3 3 9 9 9 9 9 9 9 9 9 9 9 9 9 9 9 9
1/27/105 2/26/05 2/17/05 2/26/05 2/17/05 2/26/05 2/17/05 2/26/05 2/27/05 2/27/05 2/27/05 2/27/05 2/27/05 2/27/05 2/27/05 2/27/05 2/27/05 2/27/05 2/27/05 2/27/07 2/27/	Vanderbilt Georgia LSU 106 (2-5) Opponent LSU Tennessee Georgia Vanderbilt Florida LSU Michigan St. 107 (0-7) Opponent LSU Opponent LSU Opponent LSU Opponent LSU Opponent LSU Opponent LSU Opponent Steepia Georgia Georgia Georgia Usu Georgia Tennessee Vanderbilt LSU Georgia Tennessee Vanderbilt LSU Opponent Vanderbilt	NR N	0pp. Rank 3 1 14 23 23 3 16 0pp. Rank 19 7 8 15 3 11 10 0pp. Rank 14 21 22 20 9 17 2 25 6 23 7 0pp. Rank 21 21 21 22 25 6 23 7	A A Site H H A A A A A A A A A A A A A A A A A	W/L W/L U W/L U U U U U U U U U U U U U	58-81 Score 36-66 66-63 57-91 55-72 88-70 52-79 63-67 75-83 58-76 62-81 62-81 62-81 40-72 85-76 62-71 40-85 62-71 40-85 62-71 40-85 62-71 40-85 62-75 60-72 47-44 48-52 57-50 49-66 Score 44-67 59-75 64-69 81	4 23 3 3 3 4 4 4 1 1 1 1 1 1 1 1 1 1 1 1 1
1/27/05 2/6/05 2/17/05 2/26/05 2/17/05 2/26/05 2/17/05 2/26/05 2/17/05 2/26/05 2/27/06 2/23/06 3/4/06 3/4/06 3/2/006 2/23/06 3/4/06 3/2/006 2/23/06 3/2/006 2/23/06 3/2/006 2/23/06 3/2/07 2/1/	Vanderbilt Georgia LSU DE (2-5) Opponent LSU Tennessee Georgia Vanderbilt Florida Vanderbilt LSU Vanderbilt LSU Vanderbilt Tennessee Georgia Georgia Georgia Georgia Georgia Georgia Georgia Georgia Ceorgia Ceorgia Georgia LSU Ceorgia LSU Ceorgia Tennessee	NR N	0pp_Rank 1 0pp_Rank 1 14 23 23 3 16 0pp_Rank 19 7 8 15 3 11 10 0pp_Rank 14 22 20 9 17 2 20 9 17 2 25 6 6 23 7	A A A A A A A A A A A A A A A A A A A	W/L L L L L L L L L L L L L L L L L L L	58-81 Score 36-66 66-63 57-91 55-72 88-70 52-79 63-67 Score 75-83 51-53 58-76 62-64 72-82 (OT) 40-72 Score 65-75 60-72 47-44 45-17 49-66 48-52 44-67 59-75 94-66	Point!
1/27/05 2/6/05 2/17/05 2/26/05 2/17/05 2/26/05 2/17/05 2/26/05 2/27/06	Vanderbilt Georgia LSU 106 (2-5) Opponent LSU Tennessee Georgia Vanderbilt Florida Vanderbilt Florida Vanderbilt Florida Vanderbilt Florida Vanderbilt Louisville Ohio State LSU Vanderbilt Tennessee Georgia Georgia Georgia Georgia Georgia Georgia LSU Uanderbilt LSU Georgia Georgia Georgia LSU Georgia Ceorgia Georgia LSU Georgia Ceorgia Ceorgia Ceorgia Ceorgia LSU Opponent LSU Ceorgia Ceorgia LSU Ceorgia Ceorgia Ceorgia LSU Ceorgia Ceorgia Ceorgia LSU Ceorgia Ceorgia LSU Ceorgia Ceorgia LSU Ceorgia Ceorgia Ceorgia Ceorgia LSU Ceorgia Ceorgia LSU Ceorgia Ceorgia LSU Ceorgia Ceorgia LSU Ceorgia Ceorgia LSU Ceorgia Ceo	NR N	0pp. Rank 3 1 14 23 23 3 16 0pp. Rank 19 7 8 15 3 11 10 0pp. Rank 14 21 23 20 9 17 2 25 6 6 23 7 Opp. Rank 23 11 22 20 20 20 20 20 21 21 22 20 20 20 20 20 21 22 20 20 20 20 20 20 20 21 21 22 20 20 20 20 20 20 20 20 20 20 20 20	Site HHAAAAANNN Site AAAHH	W/L W/L L L L L L L L L L	58-81 Score 36-66 66-63 57-91 55-72 88-70 52-79 63-67 Score 75-83 51-53 58-76 62-63 72-82 (OT) 40-72 80-72 62-71 40-72 62-71 40-85 62-84 40-85 62-85 62-84 40-85 62-85 62-85 62-85 62-86 62-72 47-44 65-75 62-85 62-85 62-86 62-86 62-86 62-86 63-75 64-86 63-75 64-86 64-86 64-87 64-87 64-87 64-87 65-72	Point Difficult 11 11 11 11 11 11 11 11 11 11 11 11 11

REVIEW



REGULAR-SEASON TOURNAMENTS

The University of Kentucky Wildcats are 83-36 in regular-season tournaments with 27 tournament titles.

1975-76

Christmas Tournament

W, Gulf Coast, 79-77 L, Delta State, 89-40 L, Anderson College, 81-71

Tennessee Tech Tournament

Cookeville, Tenn.

L, Tennessee, 70-67 W, Austin Peay, 76-61

Louisville Classic

Louisville, Ky.

W, Bellarmine, 72-52 L, Eastern Kentucky, 70-54

1976-77

Christmas Tournament

L, Belhaven, 74-56 W, Indiana, 57-46 W, Pittsburgh, 74-67 W, Central Missouri, 74-67

Tennessee Tech Tournament

Cookeville, Tenn.

W, UT-Chattanooga, 75-58 W, UT-Martin, 63-56 L, Tennessee Tech, 92-69

1977-78

*MTSU Tournament

Murfreesboro, Tenn.

W, Memphis State, 101-94 W, Miss. U. for Women, 78-75

All-Tournament Team

Debbie Mack, Geri Grigsby

Lady Kat Invitational

Lexington, Ky.

L, Alabama, 66-62 W, Indiana, 73-34

All-LKIT

Linda Edelman, Kentucky Debra Oden, Kentucky (Chandler-Blanding Cup recipient)

1978-79

MTSU Tournament

Murfreesboro, Tenn. L, MTSU, 90-87 L, Miss. U. for Women, 81-76 OT

Lady Kat Invitational

Lexington, Ky. W, Florida, 80-69 L, Dayton, 72-52

1979-80

*Lady Kat Invitational

Lexington, Ky. W, Georgia, 82-61 W, Mississippi State, 86-68

All-Tournament Team

Patty Jo Hedges, Kentucky Mary Boatwright, Miss. State Bernadette Locke, Georgia Vicki McCall, Miss. State Liz Lukschu, Kentucky

1980-81

*Lady Kat Invitational

Lexington, Ky.

W, James Madison, 72-54 W, Indiana State, 93-80

All-Tournament Team

Maria Donhoff, Kentucky Patty Jo Hedges, Kentucky MVP – Valerie Still, Kentucky Judy Ellner, Indiana State Peggy Jackson, Indiana State Donna Firebaugh, James Madison

1981-82

Detroit Classic Tournament

Detroit, Mich.

L, N.C. State, 77-67 W, Seton Hall, 90-62

All-Tournament Team

Patty Jo Hedges, Kentucky Valerie Still, Kentucky

*Lady Kat Invitational

Lexington, Ky.

W, Cincinnati, 79-66 W, Southern Illinois, 74-56

All-Tournament Team

MVP-Valerie Still, Kentucky Patty Jo Hedges, Kentucky Lea Wise, Kentucky Cheryl Cook, Cincinnati D.D. Plab, Southern Illinois

1982-83

*Lady Kat Invitational

Lexington, Ky. W, South Florida, 93-65 W. Arkansas. 77-43

All-Tournament Team

Patty Jo Hedges, Kentucky Valerie Still, Kentucky MVP - Lea Wise, Kentucky Maxine Farmer, Georgia State Bettye Fiscus, Arkansas

1983-84

*Lady Kat Dial Classic

Lexington, Ky.

W, Eastern Kentucky, 77-67 W, Valdosta State, 89-69

* - Won the tournament title

All-Tournament Team

MVP - Karen Mosley, Kentucky Lisa Collins, Kentucky Tina Cottle, Eastern Kentucky Janet Huff, Wisconsin Gina Bozeman, Valdosta State

1984-85

*Lady Kat Dial Classic

W, Morehead State, 77-66 W, West Virginia, 70-63

All-Tournament Team

MVP - Leslie Nichols, Kentucky Diane Stephens, Kentucky Georgeann Wells, West Virginia Olivia Breadley, Morehead St. Connie Applelman, Morehead St.





C.Q. Data Systems Tournament at N.C. State

Raleigh, N.C. (Reynolds Coliseum)

W, N.C. State, 78-69 L, Old Dominion, L, 66-59

All-Tournament Team

Leslie Nichols, Kentucky Sandy Harding, Kentucky

1985-86

*Lady Kat Dial Classic

Lexington, Ky.

W, Cleveland State, 101-63 W, MTSU, 85-77

MVP - Leslie Nichols, Kentucky Debbie Miller, Kentucky Jodie Whitaker, Kentucky Kim Webb, MTSU Janet Knight, Clemson

1986-87

*Lady Kat Invitational

Lexington, Ky.

W, Bowling Green St., 74-62 W, Illinois State, 78-70

All-Tournament Team

MVP – Bebe Croley, Kentucky Sandy Harding, Kentucky Ellen McGrew, Illinois State Susan Willman, Illinois State Jackie Motycka, Bowling Green

St. John's Christmas Tournament

Jamaica, N.Y. (Alumni Hall)

W, Howard, 65-62 L, Duke, 68-63

1987-88

*Lady Kat Invitational

Lexington, Ky.

W, Louisville, 98-77 W, East Carolina, 93-75

All-Tournament Team

Belitta Croley, Kentucky
Pam Shrum, Kentucky
MVP – Jodie Whitaker
Sue Niessen, Central Michigan
Monique Pompili, East Carolina
Alma Bethea, East Carolina

1988-89

*Lady Kat Invitational

Lexington, Ky.

W, American University, 84-46 W, Radford, 89-83

All-Tournament Team

MVP – Jodie Whitaker, Kentucky Kristi Cushenberry, Kentucky Patrinda Toney, Radford Stephanie Howard, Radford Polly Innerarity, Florida A&M

1989-90

*Lady Kat Invitational

Lexington, Ky.

W, Kentucky State, 121-44 W, Missouri, 102-84

All-Tournament Team

MVP – Kristi Cushenberry, Kentucky Vanessa Foster-Sutton, Kentucky Tracye Davis, Kentucky Lisa Sanbothe, Missouri Amy Humphries, Evansville

*Michigan State Holiday Classic

East Lansing, Mich.

(Jack Breslin Student Events Center)

W, Michigan State, 89-72 W, Miami (Fla.), 80-71

All-Tournament Team

Kristi Cushneberry, Kentucky

1990-91

*Lady Kat Invitational

Lexington, Ky.

W, Kent State, 114-83 W, Duquesne, 101-56

All-Tournament Team

MVP – Jocelyn Mills, Kentucky Stacy McIntyre, Kentucky Stephanie Greer, Valparaiso Ann Forbes, Kent State Darcie Vincent, Duguense

*Nevada-Reno New Year's Classic

Reno, Nevada (Old Gym)

W, Northeast Louisiana, 73-66 W, Indiana, 78-71

All-Tournament Team

Stacy McIntyre, Kentucky Kristi Cushenberry, Kentucky

1991-92

Lady Kat Invitational

Lexington, Ky.

W, Wichita State, 79-58 L, Houston, 76-70

All-Tournament Team

Tedra Eberhart, Kentucky MVP – Stacy McIntyre, Kentucky Darla Simpson, Houston LaShawn Johnson, Houston Tami Varnado, Alcorn State

Kansas Dial Classic

Lawrence, Kan. (Allen Fieldhouse)

W, St. John's, 83-77 L, Kansas, 62-51

St. John's Cahill Classic

Jamaica, N.Y. (Alumni Hall)

W, Holy Cross, 87-69 L, St. John's, 73-64

All-Tournament Team Stacy McIntyre, Kentucky

1992-93

*Lady Kat Invitational

Lexington, Ky.

W, Murray State, 89-55 W, Connecticut, 75-54

All-Tournament Team

MVP - Jocelyn Mills, Kentucky Mia Daniel, Kentucky Darlene Saar, George Washington Jennifer Rizzotti, Connecticut Jennifer Parker, Murray State

Iowa Amana Hawkeye Classic

Iowa City, Iowa (Carver-Hawkeye Arena)

L, UNC-Charlotte, 57-54 W, West Virginia, 73-63 **All-Tournament Team** Jocelyn Mills, Kentucky

Wichita State Pizza Hut Classic

Wichita, Kan. (Levitt Arena)

L, Oklahoma State, 61-57 W, Chicago State, 95-33 **All-Tournament Team**

Stacey Reed, Kentucky



1993-94

*Lady Kat Invitational

Lexington, Ky.

W, Marist, 96-65

W, Georgetown, 87-82

All-Tournament Team

MVP - Tedra Eberhart, Kentucky Stacey Reed, Kentucky Christe Jordan, Kentucky Nadira Ricks, Georgetown Jean-Marie Lesko, Marist

*Citrus Sports Travel Holiday Classic

Orlando, Fla. (UCF Arena)

W, Central Florida, 87-45

W, Florida State, 58-55

All-Tournament Team

Stacey Reed, Kentucky

1994-95

Lady Kat Invitational

Lexington, Ky.

W, UMass, 73-55 W, St. John's, 67-54

All-Tournament Team

MVP - Stacey Reed, Kentucky Vonda Jackson, Kentucky Tawana Jackson, St. John's Traci Parsons, Eastern Michigan Melissa Gurile, UMass

1995-96

*UK Invitational Tournment

Lexington, Ky.

W, UNC-Asheville, 98-76

W, Toledo, 88-76

All-Tournament Team

Tiffany Wait, Kentucky

Northwestern Inv. Tournament

Evanston, III. (Welsh-Ryan Arena)

W, Loyola (Md.), 67-54

L, Northwestern, 78-42

All-Tournament Team

Shaunda Roberts, Kentucky

Big Four ACC Classic

Greensboro, N.C.

L, Duke, 73-54

L, N.C. State, 66-62

All-Tournament Team

Kim Denkins, Kentucky

1996-97

Western Michigan Tournament

Kalamazoo, Mich. (University Arena)

L, Michigan, 68-54

W, Western Michigan, 61-44

*Villanova Wildcat Classic

Villanova, Penn. (duPont Pavilion)

W, Alaska-Anchorage, 76-41

W, Villanova, 63-54

All-Tournament Team

MVP - Nikki Hay, Kentucky

1997-98

Nebraska CableVision Classic

Lincoln, Neb. (Bob Devaney Sports Center)

W, Illinois-Chicago, 60-46

L. Nebraska, 68-59

All-Tournament Team

Laura Meadows, Kentucky Tiffany Wait, Kentucky

*Citizen's Bank Dartmouth Classic

Hanover, N.H. (Leede Arena)

W, UMass, 57-51

W, Northeastern, 76-39

All-Tournament Team

MVP - Jaye Barnes, Kentucky Laura Meadows, Kentucky

1998-99

Rainbow Wahine Classic

Honolulu, Hawaii (Stan Sheriff Center)

W, Louisville, 73-62

W. Hawaii. 66-57

L. UCLA, 64-54

All-Tournament Team

Jaye Barnes, Kentucky

*Wichita State Shocker Shootout

Wichita, Kan. (Levitt Arena)

W. Eastern Illinois, 90-71

W. Wichita State, 58-51

All-Tournament Team

MVP - Jaye Barnes, Kentucky Tiffany Wait, Kentucky

1999-00

Coaches vs. Cancer Challenge

Hartford, Conn. (Hartford Civic Center)

L, Connecticut, 68-62

L, Clemson, 70-65

All-Tournament Team

Erica Jackson, Kentucky

2000-01

Pepperdine Classic

Malibu, Calif. (Firestone Fieldhouse)

L, Missouri, 86-51

L, Houston, 78-77

Baptist Health Systems Women's Fab Four Classic

Miami, Fla. (Golden Panther Arena)

W, Florida International, 60-58

2001-02

Lady Tiger Classic

Memphis, Tenn. (Elma Roane Field House)

W, Sam Houston State, 100-55

L, Memphis, 63-55

All-Tournament Team

Rita Adams, Kentucky

SeSe Helm, Kentucky Charity Clay, UMKC

Princess Swilley, Memphis MVP - Shannon Hamp, Memphis

*Dartmouth Blue Sky **Restaurant Group Classic**

Hanover, N.H. (Edward Leede Arena)

W, Southern Mississippi, 59-44

W, Lafayette, 83-60

All-Tournament Team

MVP - SeSe Helm, Kentucky LaTonya McDole, Kentucky Katherine Hanks, Dartmouth

Jennifer Bayer, Lafayette Lana Lewis, Southern Mississippi

La'Tasha Summerall, Southern Mississippi

2002-03

Seattle Times Husky Classic

Seattle, Wash. (Bank of America Arena)

W, Pacific, 77-61

L. Washington, 88-56

All-Tournament Team

MVP - Giuliana Mendiola, Washington

Sara Potts, Kentucky

Loree Payne, Washington

Andrea Lalum, Washington

Nancy Dinges, Pacific

Caitlin Crist, Saint Bonaventure



Hawaii Invitational

Honolulu, Hawaii (Stan Sheriff Center)

L, Hawaii, 70-59 W, Long Island, 72-64

All-Tournament Team

Co-MVP - Christen Roper, Hawaii - (Co-MVP) Co-MVP - Natasja Allen, Hawaii Jenny Pfeiffer, Kentucky Tamika Dudley, Long Island Constance Jinks, UNLV Jade Abele, Hawaii

2003-04

Odwalla Classic

San Francisco, Calif. (War Memorial Gym) W, Duquesne, 90-83

L, San Francisco, 67-59

All-Tournament Team

MVP - SeSe Helm, Kentucky Keiko Tate, Kentucky Carey Souer, San Francisco Toni Russell, San Francisco Ashley Hallstead, Davidson

2004-05

Paradise Jam (St. John Bracket - Round Robin) St. Thomas, US Virgin Islands (UVI Sports and Fitness Center)

W, Duquesne, 73-70 L, South Dakota State, 55-57 L, #17/18 Rutgers, 60-75

All-Tournament Team

MVP - Michelle Campbell, Rutgers Sara Potts, Kentucky Chelsea Newton, Rutgers Matee Ajavon, Rutgers Shannon Howell, Oregon State Shannon Schlagel, South Dakota State

Pepperdine Thanksgiving Classic

Malibu, Calif. (Firestone Fieldhouse)

W, Indiana State 68-58 W, Hofstra 67-54

All-Tournament Team

MVP - Sarah Elliott, Kentucky Samantha Mahoney, Kentucky Jasmane Clarendon, Pepperdine Melanie Boeglin, Indiana State Cigi McCollin, Hofstra Lizanne Murphy, Hofstra

2005-06

Pepperdine Thanksgiving Classic

Malibu, Calif. (Firestone Fieldhouse)

W, Indiana State 68-58 W, Hofstra 67-54

All-Tournament Team

MVP - Sarah Elliott, Kentucky Samantha Mahoney, Kentucky Jasmane Clarendon, Pepperdine Melanie Boeglin, Indiana State Cigi McCollin, Hofstra Lizanne Murphy, Hofstra

2006-07

Women's Sports Foundation Tournament

Lexington, Ky. (Memorial Coliseum)

W, Washington State 80-51 L. Indiana 51-54

All-Tournament Team

MVP - Jamie Braun, Indiana Sarah Elliott, Kentucky Samantha Mahoney, Kentucky Kim Roberson, Indiana Alex Tchangoue, Wake Forest

Odwalla Classic

San Francisco, Calif. (War Memorial Gym)

L, Delaware 70-86 W. Southern Illinois 78-59

All-Tournament Team

MVP -Tyresa Smith, Delaware Sarah Elliott, Kentucky Dominique Carter, San Francisco Chrissy Fisher, Delaware Carlai Moore, Southern Illinois

Wells Fargo New Year's Classic

San Antonio, Texas (USTA Convocation Center)

W, Kent State 82-47 W, Memphis 86-51

All-Tournament Team

Sarah Elliott, Kentucky Vivian Ewalefo, UTSA Lynsey Freeman, UTSA Jamilah Humes, Kent State Aroha Jennings, Memphis

2007-08

Rainbow Wahine Classic

Honolulu, Hawaii (Stan Sheriff Center)

L, Minnesota 80-92 L, #21/22 Texas 60-72 W, Lipscomb 76-55

All-Tournament Team

MVP – Danielle Hood, Hartford Brittainey Raven, Texas Emily Fox, Minnesota Ashley Ellis-Milan, Minnesota Lyndra Littles, Virginia Monica Wright, Virginia Diana Delva, Hartford Marylynne Schaefer, Hartford

2008-09

Courtyard LaGuardia Turkey Classic Brooklyn, N.Y. (Wellness, Recreating and Athletic Center)

W, Yale, 87-82 W, Long Island, 46-43

All-Tournament Team

MVP - Carly Ormerod, Kentucky Amber Smith, Kentucky Connie James, Long Island Ashley Palmer, Long Island Melissa Colborne, Yale



Kentucky won the Courtyard LaGuardia Turkey Classic title last season for its 27th tournament title in school history. Carly Ormerod was named the Most Valuable Player while Amber Smith was named to the All-Tournament team.

CATS IN THE SOUTHEASTERN CONFERENCE


KENTUCKY AND THE SEC

Women's basketball first came under the auspices of the Southeastern Conference for the 1982-83 season. Games played between SEC teams before that time are not counted in the all-time SEC standings, since there was no uniform number of conference games played each season prior to that time. From 1980-85, the SEC champion was the winner of the SEC Tournament. Since 1986, the SEC champion has been determined by a round robin schedule. The tournament continues to be held to decide the recipient of the league's automatic NCAA tournament bid.

Four Kentucky players have been named to the SEC All-Tournament team:

Valerie Still (1980, 1981, 1982*) Patty Jo Hedges (1982) Jodie Whitaker (1988) Stacy McIntyre (1992) *Tournament MVP


UK's last SEC All-Tournament Team selection was Stacy McIntyre in 1992. That year, the Cats defeated Arkansas and Auburn in the first and second rounds before falling to Tennessee in the semifinal game, 94-80. UK's semifinal appearance in North Little Rock, Ark., last season was the highest SEC Tournament finish for the Cats since a semifinal appearance in 1999.



ANNUAL SOUTHEASTERN CONFERENCE CHAMPIONS

Year	Overall Champio	on SEC	Overall	Coach	UK Seed/Finish	Tournament Champion (Site)
1980	Tennessee		33-5	Pat Head	Semifinals	Tennessee (Knoxville, Tenn.)
1981	Auburn		26-7	Joe Ciampi	Semifinals	Auburn (Baton Rouge, La.)
1982	Kentucky		24-8	Terry Hall	Finals	Kentucky (Lexington, Ky.)
1983	Georgia	4-4	27-7	Andy Landers	E2/Quarterfinals	Georgia (Knoxville, Tenn.)
1984	Georgia	7-1	30-3	Andy Landers	E3/Quarterfinals	Georgia (Athens, Ga.)
1985	Tennessee	4-4	22-10	Pat Summitt	E4/1st Round	Tennessee (Oxford, Miss.)
1986	Georgia	9-0	30-2	Andy Landers	6/Quarterfinals	Georgia (Athens, Ga.)
1987	Auburn	8-1	31-2	Joe Ciampi	7/Quarterfinals	Auburn (Albany, Ga.)
1988	Auburn	9-0	32-3	Joe Ciampi	10/Quarterfinals	Tennessee (Albany, Ga.)
1989	Auburn	9-0	32-2	Joe Ciampi	8/1st Round	Tennessee (Albany, Ga.)
1990	Tennessee	8-1	27-6	Pat Summitt	8/1st Round	Auburn (Albany, Ga.)
1991	Georgia	9-0	28-4	Andy Landers	5/Quarterfinals	LSU (Albany, Ga.)
1992	Ole Miss	11-0	29-3	Van Chancellor	6/Semifinals	Tennessee (Albany, Ga.)
1993	Tennessee	11-0	29-3	Pat Summitt	6/Quarterfinals	Vanderbilt (Chattanooga, Tenn.)
1994	Tennessee	11-0	31-2	Pat Summitt	7/Quarterfinals	Tennessee (Chattanooga, Tenn.)
1995	Tennessee	11-0	34-3	Pat Summitt	9/Quarterfinals	Vanderbilt (Chattanooga, Tenn.)
1996	Georgia	10-1	28-5	Andy Landers	12/1st Round	Tennessee (Chattanooga, Tenn.)
1997	Georgia	11-1	25-6	Andy Landers	10/1st Round	Auburn (Chattanooga, Tenn.)
1998	Tennessee	14-0	39-0	Pat Summitt	8/1st Round	Tennessee (Columbus, Ga.)
1999	Tennessee	13-1	31-3	Pat Summitt	7/Semifinals	Tennessee (Chattanooga, Tenn.)
2000	Georgia	13-1	32-4	Andy Landers	9/Quarterfinals	Tennessee (Chattanooga, Tenn.)
	Tennessee	13-1	33-4	Pat Summitt		
2001	Tennessee	14-0	31-3	Pat Summitt	12/1st Round	Georgia (Memphis, Tenn.)
2002	Tennessee	13-1	29-5	Pat Summitt	12/Quarterfinals	Vanderbilt (Nashville, Tenn.)
2003	Tennessee	14-0	33-5	Pat Summitt	9/1st Round	LSU (North Little Rock, Ark.)
2004	Tennessee	14-0	30-3	Pat Summitt	11/1st Round	Vanderbilt (Nashville, Tenn.)
2005	LSU	14-0	33-3	Pokey Chatman	10/1st Round	Tennessee (Greenville, S.C.)
2006	LSU	13-1	31-4	Pokey Chatman	4/Semifinals	Tennessee (North Little Rock, Ark.)
2007	Tennessee	14-0	34-3	Pat Summitt	7/Quarterfinals	Vanderbilt (Duluth, Ga.)
2008	LSU	14-0	31-6	Van Chancellor	4/Semifinals	Tennessee (Nashville, Tenn.)
2009	Auburn	12-2	30-4	Melanie Balcomb	10/1st Round	Vanderbilt (North Little Rock, Ark.)

Note: From 1980-85, the SEC champion was the winner of the SEC Tournament. Since 1986, the SEC champion has been determined by a roundrobin schedule. The tournament continues to be held to decide the recipient of the league's automatic NCAA tournament bid.



UK's Valerie Still shares the record for most points by an individual in the SEC Tournament with Tennessee's Shelia Collins. Both players scored 90 points in three games in 1982 and 1985, respectively. Still also holds the record for most rebounds by an individual in the tournament, grabbing 44 boards in three games in 1980. Still garnered SEC Tournament MVP honors in 1982 after being named to the All-Tournament team the two previous seasons.




Hoops

CATS IN THE NCAA TOURNAMENT



Back Row (L-R): Matt Brigance (Mgr.), Aaron Webber (Mgr.), Freddie Perry (Mgr.), Justin Scott (Video Coordinator), Jason Nehring (Strength & Conditioning Coach), Trisha Matysak (Athletic Trainer), Emily Jones (Mgr.), Beth Davis (Head Mgr.). Second Row (L-R): LaQwesha "Moe" Gamble, Jenn'e Jackson, Jennifer "Lanky" Humphrey, Sarah Elliott, Eleia Roddy, Afton Perry, Stephanie Stumbo, Chante' Bowman. Front Row (L-R): Assistant Coach Vonn Read, Head Coach Mickie DeMoss, Carly Ormerod, Oreonna Taylor, Samantha Mahoney, Nastassia Alcius, Jenny Pfeiffer, Assistant Coach Niya Butts, Assistant Coach Pam Stackhouse.



Back Row (L-R): Strength Coach Chris Rounds, Manager LaTrice Hogan, Manager Trey Clark, Head Coach Bernadette Mattox, Assistant Coach Leslie Nichols, Katie Vieth, Shantia Owens, Laura Meadows, Tanesha Seaton, Stephanie Christman, Assistant Coach Meghan Burke, Assistant Coach Rick Griffith, Manager Wes Thompson, Manager Erica Lynch, Athletic Trainer Arny Plas. Seated (L-R): Natalie Martinez, Rae Keith, Carolyn Alexander, Tiffany Wait, Jaye Barnes, Kenya Young, Erica Jackson, LaTonya McDole.



Back Row (L-R): Ilene Hauser, Grad. Asst.; Lisa Bressman, Grad Asst.; Jennifer Gray, Christe Jordan, Cathy Proctor, Tedra Eberhart, Coach Sharon Fanning, Jocelyn Mills, Rebekah Reasor, Tiundra Love, Pattresa Leonard, Karen Booker, Asst.; Jerry McLaughlin, Asst. Coach. Seated (L-R): Lucresia Hunter, Trainer; Diana Pardee, Manager; Mia Daniel, Stacy McIntyre, Jamie Hobgood, Tracye Davis, Kristi Cushenberry, Kayla Campbell, Karen Killen, Jennifer Johnson, Manager: Stacve Buzzanca. Manager.

2005-06 Overall Record: 22-9

NCAA Bridgeport (Conn.) Regional • Rosemont, III.

1st • Kentucky 69, Chattanooga 59 2nd • Michigan State 67, Kentucky 63

- Mickie DeMoss led the Wildcats to their sixth alltime appearance in the NCAA Tournament and their first bid to the Big Dance since 1999.
- UK's No. 5 seed was its highest seed since the 1983 season and its first No. 5 seed in NCAA Tournament history.
- UK's 10-point win (69-59) over Chattanooga in the first round marked UK's largest margin of victory in an NCAA Tournament game.

1998-99 Overall Record: 21-11

NCAA West Regional • Los Angeles, Calif.

1st • Kentucky 98, Nebraska 92 2nd • UCLA 87, Kentucky 63

- For the first time in 17 years, the UK women's basketball team won a first round game in the NCAA Tournament, defeating Nebraska 98-92 in 1999.
- The Cats' 64 second-half points were the most scored by a team in a half in the history of the West Regional first or second round.
- Kentucky's 98 points vs. Nebraska in 1999 were the most by the Wildcats in a NCAA Tournament game in school history.

1990-91 Overall Record: 20-9

NCAA East Region • Harrisonburg, Va.

1st • James Madison 70, Kentucky 62

- Under the direction of head coach Sharon Fanning, the Wildcats made their first appearance in the NCAA Tournament since 1985-86.
- It marked Coach Fanning's first-ever trip to the Big Dance.
- UK narrowly fell to James Madison, a team that later went on to defeat top-seeded Penn State in the second round.


CATS IN THE NCAA TOURNAMENT

1985-86 Overall Record: 18-11

NCAA Midwest Region • Des Moines, Iowa

1st • Drake 73, Kentucky 70

- The 1985-86 team, led by Coach Terry Hall, defeated four Top 20 teams en route to the NCAA Tournament.
- The Cats lost a three-point hearbreaker despite a career-high 24 points and 10 assists from junior Sandy Harding. Drake hit 9-of-16 free throws compared to UK's 0-of-1.




Back Row (L-R): Terry Hall, Coach; Sue Stanley, Trainer; Laurie Hudgens, Shell Miller, Karen Mosley, Melanie Warren, Debbie Miller, Leslie Nichols, Cindy Noble, Asst. Coach; Donna Murphy, Asst. Coach. Seated (L-R): Michele Pennie, Monique Tarantini, Pam Shrum, Jodie Whitaker, Bebe Croley, Lynne Elbert, Sandy Harding.

1982-83 Overall Record: 23-5

NCAA Mideast Region • Lexington, Ky.

1st • Indiana 87, Kentucky 76

- The Wildcats were ranked as high as No. 4 nationally during the 1982-83 season but were upset by Indiana in the first round of the NCAA Tournament.
- All-American Valerie Still had 28 points and 13 rebounds but the Wildcats couldn't overcome the hot-shooting Hoosiers. IU shot 64.6 percent for the game, including 82.4 percent (14-of-17) in the second half. Three IU players scored over 20 points.




Back Row (L-R): Terri Naiser, Valerie Still, Jody Runge, Sally Loughton, Karen Mosley, Leslie Nichols, Lisa Collins. Seated (L-R): Diane Stephens, Donna Martin, Patty Jo Hedges, Lea Wise, Audre Andrew, Lynnette Lewis.

1981-82 Overall Record: 24-8

NCAA Midwest Regionals • Ruston, La.

1st • Kentucky 88, Illinois 80 2nd • Kentucky 73, South Carolina 69 3rd • Louisiana Tech 82, Kentucky 60

- Coach Terry Hall led the Lady Kats to their finest season ever, a 24-8 campaign that ended in the Midwest Regional championship, where UK fell to No. 1-ranked and eventual national champion Louisiana Tech on the Lady Techsters' home floor.
- By the end of the season, UK was playing so well that Hall proclaimed, "If we had been in any other region, we would have been in the Final Four."



Back Row (L-R): Terry Hall, Coach; Lynn Norenberg, Grad. Asst.; Kathy Lokie, Valerie Still, Jody Runge, Grace Odrick, Terri Naiser, Tayna Fogle, Dottie Berry, Asst. Coach; Mimi Porter, Trainer. Seated (L-R): Michele Oberst, Manager; Lisa Collins, Donna Martin, Patty Jo Hedges, Lori Edgington, Lea Wise, Diane Stephens, Gary Loyd, Manager.

NTUCKY

INCATS


STAFF

RFVIFI

REFE



CATS IN THE POSTSEASON WNIT



Back Row (L-R): Coach Debbie Yow, Maria Donhoff, Pam Browning, Laura Upton, Liz Lukschu, Jeannine Mjoseth, Janet Timperman, Assistant Coach Diane Beauchamp. Front Row (L-R): Manager Margaret LaFontaine, Debra Oden, Linda Edelman, Geri Grigsby, Debbie Mack, Terry Boyd, Mitzi Combs, Trainer



Front Row (L-R): Kris Miller, Stacy McIntyre, Tracye Davis, Kristi Cushenberry, Tammy Dowdell, Jennifer Johnson, Malinka Salhi. Back Row (L-R): Assistant Coach Karen Booker, Graduate Asst. Lisa Bressman, Graduate Asst. Jane Dalton, Asst. Coach Jerry McLaughlin, Mia Daniel, Vanessa Foster-Sutton, Cathy Proctor, Lisa Ellis, Pattresa Leonard, Josh Mills, Associate Trainer Sue Stanley, Head Manager Susan Crabtree, Manager Tracy Livingston, Head Coach Sharon Fanning.



Back Row (L-R): Chante' Bowman, Keiko Tate, Eleia Roddy, Jennifer Humphrey, Sarah Elliott, Afton Perry, Stephanie Stumbo, Sade Buley. Front Row (L-R): Assistant Coach Matthew Mitchell, Coach Mickie DeMoss, Angela Phillips, Nastassia Alcius, Danyelle Payne, Sara Potts, Samantha Mahoney, Assistant Coach Pam Stackhouse, Assistant Coach Niya Butts.

1977-78 Overall Record: 23-12

March 16, 1978

W, Kentucky 92, Kansas 87 (2OT)

Amarillo, Texas

March 17, 1978

L, Texas 75, Kentucky 60

Amarillo, Texas

March 18, 1978

W, Kentucky 79, Cal St. Long Beach 69

Amarillo, Texa

Vanessa Foster-Sutton scored in double-figures throughout the 1990 NWIT Tournament and was named to the All-Tournament team along with teammate Kristi Cushenberry.

1989-90

NWIT Champions Overall Record: 23-12

March 22, 1990

W, Kentucky 76, Maine 66

Amarillo, Texas (n/a)

March 23, 1990

W, Kentucky 80, Miami (FL) 68

Amarillo, Texas (400)

March 24, 1990

W, Kentucky 85, Toledo 76

Amarillo, Texas (400)

Sara Potts was named to the 2005 WNIT All-Tournament team after averaging 27.8 points per game during the four-game postseason run. Potts tallied two 30-plus point games vs. UTC and Xavier.

2004-05

WNIT Final Four Overall Record: 23-12

March 18, 2005

W, Kentucky 79, Eastern Michigan 68

Lexington, Ky. (2,125)

March 20, 2005

W, Kentucky 91, Chattanooga 54

Lexington, Ky. (2,035)

March 24, 2005

W, Kentucky 67, Xavier 62

Lexington, Ky. (3,531)

March 28, 2005

L, West Virginia 80, Kentucky 75 (2OT)

Lexington, Ky. (3,452)

CATS IN THE POSTSEASON WNIT

2006-07 Overall Record: 20-14

March 15, 2007

W, Kentucky 65, Oakland 56

Rochester, Mich. (1,030)

March 19, 2007

W, Kentucky 85, Ball State 82

Muncie, Ind. (3,581)

March 22, 2007

L, Wisconsin 67, Kentucky 61

Madison, Wisc. (2,420)

Jenny Pfeiffer nailed five three-pointers against Oakland in the first round of the 2007 WNIT. She finished with a game-high 21 points. Jennifer Humphrey also pulled down a game-high 10 boards.



Back Row (L-R): Brittany Edelen, Jenni'e Jackson, Jennifer Humphrey, Sarah Elliott, Eleia Roddy, Lydia Watkins, Amani Franklin. Front Row (L-R): Assistant Coach Vonn Read, Head Coach Mickie DeMoss, Carly Ormerod, Chante' Bowman, Nastassia Alcius, Samantha Mahoney, Jenny Pfeiffer, Moe Gamble, Assistant Coach Pam Stackhouse, Assistant Coach Niya Butts.

2007-08 Overall Record: 17-16

March 21, 2008

W, Kentucky 68, Middle Tennessee 66 (OT)

Lexington, Ky. (1,608)

March 26, 2008

W, Kentucky 84, James Madison 76

Lexington, Ky. (1,703)

March 30, 2008

L, Marquette 69, Kentucky 64

Lexington, Ky. (2,102)

Lydia Watkins came off the bench to score 16 points and grab a game-high 16 rebounds in the 68-66 overtime win over Middle Tennessee. UK advanced all the way to the quarterfinals of the 2008 WNIT before falling to eventual champion Marquette, 69-64.



Back Row (L-R): Christian Stefanopoulos (Video Coordinator), Leslie Lusk (Student Trainer), Melinda Redinger (Mgr.), Stephanie Tracey-Simmons (Strength Coach), Tricia Matysak (Head Trainer), Katie Kaiser (Mgr.), Beth Davis (Administrative Assistant). Middle Row (L-R): Assistant Coach Wendy Palmer, Assistant Coach Vonn Read, Lydia Watkins, Jenn'e Jackson, Eleia Roddy, Sarah Elliott, Catina Bett, Amani Franklin, Victoria Dunlap, (Assoc. Head Coach Niya Butts), Pam Stackhouse (Asst. AD/Women's Basketball), Matthew Mitchell (Head Coach). Front Row (L-R): Brittany Edelen, Amber Smith, Carly Ormerod, Chanté Bowman, Samantha Mahoney, Carly Morrow, Ail Lomax, Chelsea Chowning.

2008-09 Overall Record: 16-16

March 19, 2009

W, Kentucky 81, Chattanooga 76 (OT)

Lexington, Ky. (1,037)

March 22, 2009

L, Wisconsin 49, Kentucky 45

Madison, Wis. (1,169)

Amber Smith – who tied a career high with 17 points – sank eight free throws in the overtime period and Victoria Dunlap scored a career-high 24 points to lead UK to an 81-76 overtime victory over Chattanooga in the first round of the 2009 WNIT.



Back Row (L-R): Lindsay Halligan (Mgr.), Dr. Robert Hosey (Team Doctor), Dean DiMarco (Mgr.), Melinda Redinger (Mgr.), Stephanie Tracey-Simmons (Strength Coach), Tricia Matysak (Head Trainer), David Stefanopoulos (Mgr.), Donovan Rogers (Mgr.), Angelique Moss (Student Trainer), Middle Row (L-R): Pam Stackhouse (Asst. AD/Women's Basketball), Sarah Rowe, Amani Franklin, Jenn'e Jackson, Jackie Sanders, Catina Bett, Eleia Roddy, Lydia Watkins, Victoria Dunlap, Rebecca Gray, Keyla Snowden, Christian Stefanopoulos (Video Coordinator). Front Row (L-R): Assistant Coach Kyra Elzy, Matthew Mitchell (Head Coach), Brittany Edelen, Carly Ormerod, Amber Smith, Carly Morrow, Assistant Coach Matt Insell, Assistant Coach Wendy Palmer.

REVIEW

JORDS

₹



MEMORIAL COLISEUM

"My Old Kentucky Home" • Capacity 8,500

The women's team has carved a 310-138 (69.1%) home-court record into the history of the Coliseum. Over the past six seasons, the Cats have compiled an impressive 55-25 (69.7%) record in the storied Coliseum and have ranked in the nation's top 25 in average attendance all six years.

General Admission



HOME ATTENDANCE AVERAGES

Year	Games	Total Att.	Avg.
2008-09 (21st)	17	75,194	4,423
2007-08 (23rd)	18	85,769	4,765
2006-07 (13th)	15	87,943	5,863 !
2005-06 (20th)	15	77,411	5,161
2004-05 (20th)	19	90,663 !	4,772
2003-04 (16th)	14	72,553	5,182
2002-03	13	22,024	1,694
2001-02	11	12,681	1,153
2000-01	12	17,746	1,479
1999-00	12	29,643	2,470
1998-99	10	18,443	1,844
1997-98	11	15,728	1,430
1996-97	10	6,817	682
1995-96	11	8,456	769
1994-95	13	15,540	1,195
1993-94	13	17,649	1,358
1992-93	13	19,511	1,501
1991-92	13	17,087	1,314
1990-91	14	16,011	1,143
1989-90	14	18,777	1,341
1988-89	13	14,575	1,121
1987-88	16	13,400	837
1986-87	13	18,025	1,386
1985-86	16	18,887	1,180
1984-85	16	23,990	1,499
1983-84	17	18,880	1,110
1982-83	17	61,975	# 3,645
1981-82	19	41,000	2,158
1980-81	15	29,224	1,948
1979-80	15	22,500	1,500
		THE RESERVE OF THE PARTY.	

! New Season Record Years include games at Rupp Arena 1974-79 attendance not available # Led the nation

Situated along Euclid Avenue on the University of Kentucky campus, Memorial Coliseum is the home of one of the richest basketball traditions in the nation. It is also home to the University of Kentucky women's basketball team, a team that has returned glory and excitement to a facility that has known a wealth of both.

For 25 years, the historic coliseum housed the renowned Kentucky Wildcats men's team which won two national championships and 16 Southeastern Conference titles while playing in the facility under the direction of legendary coaches Adolph Rupp and Joe B. Hall. When the Wildcats moved downtown to 23,000-seat Rupp Arena in 1976, the then-11,500 seat Coliseum became the exclusive basketball home for the women's team.

Although the Coliseum is nicknamed "the house that Rupp built," University President H.L. Donovan is credited with beginning the plans for the Coliseum's construction in 1941 when he recommended a building that would "properly take care of our athletics, our health services, our physical education and our recreation."

Memorial Coliseum was completed in 1950 at a cost of \$3,925,000. The huge building was dedicated to serve as a memorial to the nearly 10,000 Kentuckians who lost their lives in World War II and the Korean conflict. The Coliseum covers an entire city block and has as much space as a seven-story office building.

A new state-of-the-art floor was installed in the summer of 2007, as the original 52-year-old floor was taken out in place of a playing surface that will be much more friendly to each athlete's tendencies and will cut down on injuries. A new sound system and speaker cluster were added in the summer of 2008.



YEAR-BY-YEAR RECORD IN MEMORIAL (Since 1975-76)

1975-76	6-4	1993-94	9-4
1976-77	8-3	1994-95	7-5
1977-78	13-2	1995-96	6-5
1978-79	5-7	1996-97	4-6
1979-80	12-1	1997-98	7-5
1980-81	15-0	1998-99	7-3
1981-82	16-2	1999-2000	7-5
1982-83	15-2	2000-01	5-7
1983-84	11-6	2001-02	3-8
1984-85	10-5	2002-03	7-5
1985-86	13-2	2003-04	6-6
1986-87	8-5	2004-05	12-4
1987-88	12-4	2005-06	9-2
1988-89	9-4	2006-07	8-3
1989-90	11-3	2007-08	9-4
1990-91	10-3	2008-09	11-6
1991-92	9-4		
1992-93	10-3	Total: 310-13	88 (.691)

SINGLE-GAME ATTENDANCE RECORDS -MEMORIAL COLISEUM (SINCE 1980-81 - 5,000 AND UP)

1. 10,622	Old Dominion	2/05/83
2. 8,429	Tennessee	1/29/04
3. 8,223	Auburn	2/18/83
4. 8,200	Tennessee	2/09/83
5. 8,130	Tennessee	1/23/00
6. 7,643	Mississippi State	2/20/05
7. 7,565	Ole Miss	1/14/07
8. 7,278	Tennessee	1/17/08
9. 7,100	Tennessee	1/22/90
10. 6,868	Tennessee	2/19/09
11. 6,853	LSU	1/18/04
12. 6,712	Austin Peay	12/30/03
13. 6,308	Tennessee	3/02/03
14. 6,051	Vanderbilt	2/08/09
15. 6,035	Georgia	1/11/04
16. 6,031	Alabama	2/22/04
17. 6,010	South Carolina	1/04/07
18, 5,965	Ole Miss	2/16/06
19. 5,950	Florida	2/05/06
20. 5,813	Florida	2/04/07
5,800	Vanderbilt	2/12/83
5,727	Tennessee	2/18/94
5,680	Vanderbilt	2/01/07
5,570	Arkansas	1/11/09
5,533	South Carolina	2/21/99
5,391	Detroit	11/29/06
5,359	Indiana	11/12/06
5,330	Tennessee	1/18/98
5,325	Tennessee	1/21/01
5,216	Xavier	12/10/03
5,200	South Carolina	1/24/81
5,200	Tennessee!	2/28/82
5,200	Old Dominion	1/13/85
5,165	Washington State	11/10/06
5,139	Arkansas	1/16/00
5,136	Mississippi Valley State	12/19/06
5,112	Georgia	2/26/09
5,108	Southern	12/21/06
5,067	Texas-Pan American	1/02/07
5,035	Alabama State	12/08/06
5,027	LSU	1/25/09
5,002	Tennessee	2/08/92
! - SEC To	urnament Championship	

MEMORIAL COLISEUM RECORDS

Team

	Kentucky	Opponent
Points in a game	121 vs. Kentucky State - 11/24/89	102, Miami (OH) - 12/21/02
Points in a half	64 (2nd) vs. Miami - 2/8/86	64 (2nd), Tennessee - 2/18/88
Margin of victory	77 vs. Kentucky State - 11/24/89	72, Tennessee - 1/21/01
Field goals	53 vs. Kentucky State - 11/24/89	42, Tennessee - 1/21/01
Field goals att.	92 vs. Kentucky State - 11/24/89	90, Memphis State, 1/31/82
Field goal pct.	71.4 vs. Alabama - 2/7/87	70.2, Vanderbilt - 1/11/01
3-PT goals	13 vs. South Carolina - 1/7/97	11, Marist - 11/26/93
3-PT goals att.	29 vs. Auburn - 1/29/95	30, Mississippi State - 2/17/96; MVSU - 12/19/06
3-PT goal pct.	85.7 vs. Florida - 2/11/89	66.7, Vanderbilt - 2/9/03
Free throws	33 vs. Louisville - 2/19/92	31, Austin Peay - 11/15/98
Free throws att.	50 vs. Louisville - 2/19/92	49, Austin Peay - 11/15/98
Free throw pct.	100.0 (11-11) vs. Furman - 12/6/08	100.0, Louisville - 2/22/00
Rebounds	66 vs. National College - 2/9/82	63, Tennessee - 1/21/01
Assists	33 vs. Michigan - 1/23/82	29, U of L - 2/23/82; Tennessee - 2/28/82
Turnovers	35 vs. Tennessee - 1/14/96	43, Winthrop - 1/3/00
Blocked shots	19 vs. North Carolina A&T - 12/6/05	11, IUPUI - 12/30/08; UTC - 11/30/81; Dayton - 2/24/87
Steals	24 vs. Morehead State - 2/20/90	20, Memphis State - 12/4/93
Personal fouls	33 vs. Indiana - 12/7/93	36, Marquette - 12/2/89

Individual

	Kentucky	Opponent
Points in a game	42, Valerie Still vs. Charleston - 12/19/82	39, Cornelia Gayden, LSU - 2/26/94
FG	16, Valerie Still vs. Seton Hall - 12/5/81	16, Tanya Haave, Tennessee - 2/9/83
FGA	26, Stacey Reed vs. Miss. St 1/16/94	29, Daphne Smith, Detroit - 2/26/86
3-PT goals	7, Sara Potts vs. High Point -1/06/04	6, Sandy Brown, Tennessee - 2/25/88,
	7, Sara Potts vs. Chattanooga - 3/20/05	6, Jean-Marie Lesko, Marist 11/26/93
3-PT goals att.	17, Shandra Roberts vs. USC - 1/24/96	17, Sandy Brown, Tennessee- 2/25/88
3-PT goals pct.	100.0, Kristi Cushenberry (5-of-5) vs. Alabama - 2	1/17/89 100.0, Kristi Green (3-of-3), IU- 12/15/96
(min. 3 made)	100.0, Carly Ormerod (4-of-4) vs. LSU - 12/18/05	100.0, Courtney Boylan, Michigan (4-of-4), 11/15/08)
FT	14, Valerie Still vs. Charleston - 12/19/82	15, Druecilla Conners, Morehead St 12/20
	14, S. McIntyre vs. Houston - 11/30/91	
FT att.	16, Valerie Still vs. Charleston - 12/19/82	19, Druecilla Conners, Morehead St 12/20/87
Rebounds	27, Valerie Still vs. National College - 2/9/82	25, Anne Donovan, ODU - 2/5/83
Assists	16, P.J. Hedges vs. Cincinnati - 1/15/82	12, Lea Henry, Tennessee - 2/28/82
Blocked shots	6, Jody Runge vs. Memphis State - 1/31/82	6, several times, last -
	Julia Whitted, IUPUI (1	12/30/08) and Krista Phillips, Michigan (11/15/08)
Steals	11, Leslie Nichols vs. U of L - 2/14/86	11, M. Marciniak, Tennessee - 1/14/96

Miscellaneous

Win-Loss	310-138 (69.1%)
Most Home Wins In Season	17 (1981-82)
Largest Attendance in Memorial	10,622 vs. Old Dominion, 2/5/83

Note: Memorial Coliseum Records (since 1980-81); UK holds a 20-11 record in Rupp Arena (1977-2007)



BIG GAMES AT MEMORIAL COLISEUM

February 28, 1982 SEC Championship

Led by SEC Tournament MVP Valerie Still and all-tournament selection Patty Jo Hedges, the Lady Kats defeated Tennessee, 80-74, to capture the SEC Championship in Memorial Coliseum. Following the game, the ecstatic home crowd stormed the court for a victory celebration that lasted nearly 30 minutes.

February 5, 1983

On this date, 10,622 enthusiastic fans packed Memorial Coliseum to watch sixth-ranked Kentucky come from 10 points down in the second half for an 80-66 upset win over No. 5 Old Dominion. The crowd was the largest in history to watch a women's college basketball game, and during the Cats' three remaining home games, UK played to an average of 7,600 fans.

January 24, 1986

After dropping six of its previous 11 games, Kentucky regrouped to upset the 11th-ranked Tennessee Lady Vols 96-82 before a Memorial Coliseum crowd estimated at 3,400. Forward Leslie Nichols led UK with 26 points, 19 in the first half. Debbie Miller had 20, while Karen Mosley and Jodie Whitaker each added 18 points as Kentucky recorded its largest margin of victory over the Lady Vols. Former Lady Vol All-American Cindy Noble was serving as a UK assistant coach under Terry Hall.

January 23, 1991

Trailing 65-64, Kentucky's Pattresa Leonard sandwiched two free throws around a Florida timeout with :29 left, and blocked a shot by senior Florida center Erika Lang 20 seconds later to help Kentucky to a 67-65 victory vs. Florida. Junior guard Kristi Cushenberry, who led UK with 18 points, scored her 1,000th point on this night.

December 5, 1992

The Cats won their 13th UK Invitational Tournament with a 75-54 win over national powerhouse Connecticut, which featured sophomore Rebecca Lobo, who would later become one of the most heralded female players ever.

January 19, 1993

Sophomore Stacey Reed drove to the Coliseum's midcourt and made a three-point desperation shot as the hom sounded to push UK to a 62-60 victory over 17th-ranked and 1992 NCAA runner-up Western Kentucky. The win marked the second consecutive year the Cats had beaten nationally ranked WKU in the final seconds of the game.

January 16, 1994

Suffering from a sore back, Tedra Eberhart scored six of Kentucky's final 10 points and broke a 71-71 tie with SEC foe Mississippi State with 3:19 left on the clock for the 81-79 win. The victory marked No. 300 for head coach Sharon Fanning.

February 7, 1999

Playing host to Coach Bernadette Mattox's alma mater Georgia, the Cats defeated the eighth-ranked Bulldogs, 80-76. It marked UK's first win over UGA in six years and Mattox's first over a top-10 opponent.

January 6, 2000

LaTonya McDole hit a running one-hander in the lane at the buzzer to give the Cats a 71-69 upset over No. 5 Auburn in the Cats' SEC home opener. Despite playing with foul trouble most of the game, McDole led UK with 21 points in the Cats' first win over a top-five opponent in 15 years.

January 29, 2004

It was an exciting and emotional conference matchup, as border rival and top-ranked Tennessee met Kentucky in the second-largest attended women's basketball game in Memorial Coliseum history. After spending 18 seasons on the sidelines at UT, Coach Mickie DeMoss went head-to-head with her former boss Pat Summitt. Trailing by only five points with two minutes remaining and despite a career-high 29 points from Sara Potts, the Wildcats fell to the Lady Vols 81-72.

March 24, 2005

Senior Sara Potts sank a jumper from the left wing with 35 seconds remaining, as Kentucky rallied from a 14-point second-half deficit to defeat Xavier, 67-62, and advance to the semifinal round of the WNIT. The shot by Potts, who scored 29 of her 31 points in the second half, gave the Wildcats their first lead since the 17-minute mark of the first half.

January 14, 2007

This was a special day in Memorial Coliseum as over 570 Kentuckians, who made the ultimate sacrifice in the U.S. Armed Forces, were honored during halftime of the Ole Miss game. Since its completion in 1950, Memorial Coliseum has borne the names of thousands of Kentucky's war dead. But the lists of names – framed and hung on the walls of the ramps along two sides of the coliseum – had not been updated since the end of the Vietnam War. Their names now join those of their predecessors along the walls in the Coliseum.

January 20, 2008

Kentucky hit a season-best 20-of-24 free throws and out-rebounded Auburn 44-34 to take a thrilling 62-55 win against the No. 20/18 Tigers in front of 4,511 fans. It was the Cats' first win against a ranked opponent of the season and the first win over Auburn in Memorial Coliseum since 2000. Kentucky native and senior Chelsea Chowning, who played just eight minutes in the game, came off the bench to drain a pivotal three-pointer to give the Wildcats the lead with 2:09 to go. She hit 3-of-4 free throws in the game's final two minutes, including one after Auburn head coach Nell Fortner was assessed a technical foul with 31 seconds left in the game.

March 21, 2008

Kentucky battled back from an 11-point deficit to notch a 68-66 overtime win against Middle Tennessee in the second round of the WNIT. Sophomore Lydia Watkins charted her first career double-double with 16 points and 16 rebounds. With time ticking down in overtime, MTSU's Amber Holt nailed a wide open three pointer with five seconds left to cut UK's lead to just one, 67-66. MTSU fouled Chelsea Chowning with two seconds to go and she hit one of two free-throw attempts to clinch the victory.

March 26, 2008

Senior guard Samantha Mahoney turned in the finest performance of her career by scoring a personal-best 30 points, including five three-pointers, to help direct the Wildcats to an 84-76 win over James Madison in the third round of the WNIT. Mahoney, who helped the Cats rally from a sixpoint second-half deficit, became the first Wildcat to score 30 or more point in a game since standout Sara Potts scored 32 against Xavier in the 2005 WNIT third round.

February 19, 2009

For the first time since 1986, Kentucky defeated No. 13/19 Tennessee in Memorial Coliseum. The Wildcats, who held a sizeable advantage for the majority of the second half, beat the Lady Vols 66-56 in front of a season-high 6,868 fans to mark the third-largest victory against Tennessee in 51 meetings. Amani Franklin and Eleia Roddy each scored a team-high 18 points to give Kentucky its second win against Tennessee since 2006.

March 19, 2009

Appearing in a school-record fifth consecutive postseason, Kentucky appeared to have locked up a WNIT first round victory against Chattanooga. But, the Cats gave up a 12-point second-half lead, when the Lady Mocs' Erin Ogan drained a three-pointer with 13 seconds remaining to force overtime. Competing their first overtime contest of the 2008-09 campaign, the Wildcats outscored Chattanoga 15-10 in the extra period en route to the 81-76 victory.





KENTUCKY WOMEN'S BASKETBALL

RETIRED JERSEY—VALERIE STILL

UK's All-Time Leading Scorer and Rebounder, UK Hall of Fame Charter Class

UK Great Valerie Still

Some programs have a once-in-a-lifetime player who serves as a standard for all future student-athletes. An exceptional personality. An outstanding role model. A great basketball player. For Kentucky, that player is Valerie Still.

Although Still played long ago (1979-83), she remains the "Top Cat" in UK women's basketball annals. She was honored as such on January 12, 2003 with a jersey retirement ceremony at halftime of the Alabama game. She became the first female letter winner in any UK sport to have her jersey retired.

Still is the leader among all Wildcats (men or women) for career scoring (2,763) and rebounding (1,525). She was a consensus All-American. She led the program in scoring four straight seasons with a career average of 23.2. At one point during the 1981-82 season, she led the nation in both scoring and rebounding before finishing second in both categories (24.8 ppg and 14.3 rpg).

She led the Cats to their highest national ranking (4th) in 1983 and helped UK roll up a 30game home court win streak from 1980-82. In 1983, Still led the sixth-ranked Cats to an 80-66 upset over powerhouse Old Dominion before a record crowd of 10,622 in UK's Memorial Coli-

After leaving Kentucky, Still had a successful career in the Italian Professional League. While in Italy, Still was a television actress and hosted her own TV show, "Still Basket." She is also an accomplished print model and a professional caliber jazz, pop and concert pianist.

Upon her return to the United States, Still became a charter member of the American Basketball League for Women and was a two-time MVP of the ABL Championship Series. Still later played for the Washington Mystics of the WNBA before retiring from basketball. She also was an assistant coach for the Orlando Miracle for two seasons.


Still returned to Lexington to complete her degree in animal sciences and graduated with honors in 2001. She went on to earn a master's degree in African American and African studies at The Ohio State University and is currently working on a doctorate in sports and humanties from there as well.

In September 2005, Still was inducted into the charter class in the newly created UK Ath-

letics Hall of Fame. She was the only female of the 88 inductees.

Still lives in Powell, Ohio with her son, Aaron. Along with teaching and completing her doctorate at OSU, Still runs The Valerie Still Foundation, a not-for-profit organization that works to ensure that girls are encouraged and instructed to develop their talents.

UK Athletics Director Mitch Barnhart and UK President Dr. Lee Todd Jr. present Still with her Hall of Fame honor in September 2005.



Still was presented with the key to the city of Lexington in 2003 by Mayor Teresa Isaac.



ALL-AMERICANS



Pam Browning



Kristi Cushenberry

UK



Maria Donhoff



Valerie Still



Vanessa Foster-Sutton

Kodak All-American

Valerie Still	Center	
Valerie Still	Center	
Valerie Still	Forward	

Additional All-Americans

American Women's Sports Federation

alerie Still	Center	.1982 - First team

Street & Smith's All-Americans

Valerie Still	. Center	1983 - First team	
Valerie Still	. Center	1982 - First team	
Valerie Still	Forward	1981 - First team	
Valerie Still	Forward		
Pam Browning	Center		

Basketball Weekly All-American

Valerie Still Cer	enter	1983
Valerie Still Cer	enter	1982

NWIT All-Americans

Maria Donhoff	Forward	 	 	1978
/anessa Foster-Sutton	Center .	 	 	1990
Kristi Cushenberry	Guard	 	 	1990

All-America Freshman Team

Valerie Still	 980

Additional Academic Honors

Tiffany Wait	. Guard	1999, 2000
District 4 - Second Team	GTE CoSIDA All-America	

Chelsea Chowning

2008 ESPN The Magazine Academic All-American (Third Team) • Major - Pharmacy

OUTLO

CATS

STAFF

R

RES

HISTO

N S



CATS' SEC HONORS

SEC ACADEMIC HONOR ROLL

The SEC Academic Honor Roll recognizes players with a grade point average of 3.0 or better either on a cumulative basis or for the previous academic year. Through the years Kentucky has had 37 student-athletes named to the SEC Academic Honor Roll 62 times.

1998

1997

1996

1995 Karri Koach 3.67

1994 Jennifer Gray 3.33

1993 Jennifer Gray 3.22

1992

1991

1990

1986

1985

1984

Julie Swarens-

Beickman 3.87

Karri Koach 3.40 Julie Swarens 3.93

Stacey Reed 3.14

Karri Koach 3.21

Cathy Proctor 3.15

Jennifer Gray 3.39 Stacy McIntyre 3.16

Mia Daniel 3.00 Cathy Proctor 3.00

Kristi Cushenberry 3.31

Rebekah Reasor 3.24

Vanessa Foster-Sutton 3.25

Laurie Hudgens 3.00

Michelle Miller 3.5

Michelle Miller 3.5

Diane Stephens 3.3

Donna Martin 3.38

Jody Runge 3.17

FINALIST

Tiffany Wait - 2000

BOYD McWHORTER

SCHOLAR-ATHLETE OF THE YEAR

3.74

Tiffany Wait 3.72

Tiffany Wait 3.41

Julie Swarens- Beickman

2009

Carly Morrow Carly Ormerod Eleia Roddy

2008

Chanté Bowman Chelsea Chowning Sarah Elliott Carly Ormerod Eleia Roddy

2007

Chanté Bowman Jennifer Humphrey Samantha Mahoney Carly Ormerod

2006

Jennifer Humphrey Samantha Mahoney Carly Ormerod Eleia Roddy Oreonna Taylor

2005

Sara Potts Jennifer Humphrey

2004

Jenerrie Everette Jennifer Goin Kristen Grassi Sara Potts

2003

Kristin Connolly 3.68 Jennifer Schultz 3.07 Jenny Pfeiffer

2001

Stephanie Christman 3.24 Tiffany Wait 3.25 Katie Vieth 3.26 Natalie Martinez 3.23 Laura Meadows 3.68

2000

Carolyn Alexander 3.23 Natalie Martinez 3.42 Laura Meadows 3.84 Katie Vieth 3.50 Tiffany Wait 3.19

1999

Laura Meadows 3.20 Katie Vieth 3.35 Tiffany Wait 3.03

SEC Good Works Team

1999 - Tiffany Wait

2000 - Laura Meadows

2001 - LaTonya McDole

2002 - SeSe Helm 2003 - SeSe Helm

2004 - Shambrica Jones

2005 - Afton Perry

2006 - Stephanie Stumbo

2007 - Eleia Roddy

2008 - Samantha Mahoney

2009- Carly Ormerod

SEC Players of the Week

Jan. 27, 1987	Sandy Harding
Feb. 13, 1989	Jodie Whitaker
March 1, 1993	Jocelyn Mills
Jan. 24, 1994	Stacey Reed
Dec. 15, 1998	Jaye Barnes
Feb. 8, 1999	Tiffany Wait
Jan. 3, 2000	LaTonya McDole
Nov. 24, 2003	SeSe Helm
Jan. 17, 2005	Sarah Elliott
Jan. 5, 2009	Victoria Dunlap

SEC Freshman of the Week

The SEC began a Freshman of the	Week in 2006
Dec. 12, 2005	Carly Ormerod
Feb. 13, 2006	Carly Ormerod
Nov. 25, 2007	.Victoria Dunlap
Dec. 30, 2007	Amber Smith
Jan. 13, 2008	.Victoria Dunlap
Feb. 10, 2008	.Victoria Dunlap

Frank Ham Society of Characte

Tiffany Wait											.1999
Stephanie Stumbo											.2006
Katie Vieth											.2000
Chanté Bowman											.2008
Carly Ormerod											.2008

The Frank Ham Society of Character is given to UK student-athletes for exceptional commitment to academic excellence, athletic participation, and personal development, being a role model, and career preparation. It is the highest honor the UK Athletic Department bestows on its student-athletes.

SEC FRESHMAN ACADEMIC HONOR ROLL

2005

Carly Ormerod Oreonna Taylor

2008

Carly Morrow Amber Smith

To earn a spot on the team each student-athlete must 1) have a cumulative GPA of 3.00 or above at the nominating institution; 2) be on scholarship or a letter winner; 3) have completed 24 semester hours of non-remedial credit at the nominating institution; and 4) have been a member of the varsity team for the sport's entire NCAA Championship segment.

The SEC has recogonized the Freshman Academic Honor Roll since 2003.

SEC Coach of the Year

Mickie DeMoss 2006 - AP and Coaches



FIRST-TEAM ALL-SEC (COACHES)



Valerie Still 1982. 1983



Patty Jo Hedges 1983



Leslie Nichols 1984, 1985, 1986



Sandy Harding 1987



Belitta Croley 1988

ALL-SEC TEAM

Overall, Kentucky has had 30 players named to the All-SEC teams 41 times. Nine players have been named to the All-SEC Freshman Team and UK has charted 10 Players of the Week. Six times UK has boasted a Freshman of the Week.

All-SEC (Coaches)

Second Team

Second ream
Jodie Whitaker
Tracye Davis
Stacey Reed
Tedra Eberhart1994
Kim Denkins1996
Jaye Barnes
Laura Meadows
Tiffany Wait
SeSe Helm
Sara Potts
Samantha Mahoney
Sarah Elliott
Victoria Dunlap
Eleia Roddy

Honorable Mention

SEC All-Freshman Team

 (The Tennessean sponsored the All-Freshman team from 1987 to 1997. The SEC did not honor a freshman team in 1999.)

 Kristi Cushenberry
 First Team -1989

 Jocelyn Mills
 1990

 Laura Meadows
 1998

 Selia "SeSe" Helm
 2001

 Sarah Elliott
 2005

 Samantha Mahoney
 2005

 Carly Ormerod
 2006

 Victoria Dunlap *
 2008

 Amber Smith *
 2008

* Unanimous selection

Scholar-Athlete of the Year



Vanessa Foster-Sutton



Jocelyn Mills 1993



Stacey Reed 1994

AII-SEC (AP)

Second Team

Sara Potts	.2004
Sarah Elliot	.2007
Victoria Dunlap	.2009

Third Team

Rita Adams		03
------------	--	----

Honorable Mention

Sarah Elliott	2006
Jennifer Humphrey	nd 2007
Samantha Mahoney	nd 2007
Eleia Roddy	2009

Note: From 1989 to 1997 the Coaches All-SEC team was sponsored by The Tennessean. The Associated Press started their own All-SEC team in 1997.

DID YOU KNOW?

- The SEC has had **56** student-athletes named as a First-Team All-America selection. Those **56** have been named a total of 83 times since the 1982-83 season (first year of SEC sponsorship).
- **SEVEN** Naismith Player of the Year winners have come from the SEC.
- SEC teams have provided 130 All-Region performers, including 28 Most Outstanding Players.
- Over the past 28-years, **38** Final Four All-Tournament Team members have come from SEC
- NINE NCAA Post-Graduate Scholarship winners and 26 Academic All-Americas hail from the SEC.

MEDIA INFO

1,000 POINT CLUB



UK HOOPS

WILDCATS

STAFF

REVIEW

OPPONENTS

MEDIA INFO

	1. V	alerie	5ti	II (6-	1, Ce	enter, 1	980-83	3) - 2,	763	
Year	GP/GS	FG-FGA	PCT	FT-FTA	PCT	REB-AVG	PTS-AVG	Blocks	Steals	Assists
1979-80	29-29	256-463	55.3	129-183	70.0	403-13.9	641-22.1	46	43	32
1980-81	30-30	260-447	58.1	108-154	70.1	329-10.9	628-20.9	53	64	37
1981-82	32-32	329-565	58.2	136-199	68.3	457-14.3	794-24.8	39	56	46
1982-83	28-28	273-456	59.9	154-212	72.6	336-12.0	700-25.0	18	38	24
Career	119-119	1118-1931	57.8	527-748	70.0	1525-12.8	2763-23.2	156	201	139



Ē	e. Les	lie Ni	cho	Is (6·	.O, F	orward	, 1983-	86) -	1,797	
Year	GP/GS	FG-FGA	PCT	FT-FTA	PCT	REB-AVG	PTS-AVG	Blocks	Steals	Assists
1982-83	28-28	130-247	52.6	58-88	67.0	197-7.0	318-11.3	38	36	59
1983-84	27-25	208-379	54.9	80-97	82.5	218-8.0	496-18.4	11	64	80
1984-85	27-26	211-423	49.9	75-96	78.1	247-9.1	497-18.4	23	74	68
1985-86	29-29	208-399	52.1	70-87	80.4	215-7.4	486-16.7	30	104	116
Career	111-108	757-1448	52.3	283-368	76.9	877-7.9	1797-18.2	102	278	323



3.	5ama	ntha .	Mah	oney	(5-1	D, Gua	ard,	2005	-2008	3) - 1	,60	7
Year	GP/GS	FG-FGA	PCT	3P-3PA	PCT	FT-FTA	PCT	REB-AVG	PTS-AVG	Blocks	Steals	Assists
2004-05	34-27	127-296	.429	17-38	.447	91-145	.628	109-3.2	362-10.6	17	30	67
2005-06	31-27	134-346	.387	25-97	.258	77-103	.748	81-2.6	370-11.9	11	38	75
2006-07	34-34	148-388	.381	31-107	.290	94-136	.691	121-3.6	421-12.4	23	40	86
2007-08	33-33	151-406	.372	40-113	.354	106-161	.658	100-3.0	448-13.6	6	32	74
Career	132-121	560-1436	.390	113-355	.318	368-545	.675	411-3.1	1601/12.1	57	140	302



4	4. Pai	n Brown	ing (l	6-0, Ce	nter,	1975-2	78] - 1,	598	
Year	GP/GS	FG-FGA	PCT	FT-FTA	PCT	REB-AVG	PTS-AVG	Steals	Assist
1974-75	26	Stats Not Available					297-11.4		
1975-76	20	Stats Not Available					268-13.4		
1976-77	26		_	196-263	74.5	13.5	663-25.5		
1977-78	35-31	127-293	43.3	112-160	70.0	229-7.4	366-11.8		5
Career	107						1598-14.9	_	



5. Sara Potts (6-0, Guard, 2002-05) - 1,563												
Year	GP/GS	FG-FGA	PCT	3P-3PA	PCT	FT-FTA	PCT	REB-AVG	PTS-AVG	Blocks	Steals	Assists
2001-02	28-15	82-221	.371	50-147	.340	24-33	.727	63-2.3	238-8.5	3	22	39
2002-03	27-27	118-293	.403	74-163	.454	16-27	.593	104-3.9	326-12.1	6	33	46
2003-04	28-28	166-429	.387	66-186	.355	71-91	.780	183-6.5	469-16.8	2	38	51
2004-05	34-34	186-446	.417	81-223	.363	77-89	.865	179-5.3	530-15.6	6	40	40
Career	117-104	552-1389	.397	271-719	.377	188-240	.783	529-4.5	1563-13.4	17	133	176



	6. Sar	ah El	lioti	t (6-6	5, CE	nter,	. 20	05-20	. (800	1,5	02	
Year	GP/GS	FG-FGA	PCT	3P-3PA	PCT	FT-FTA	PCT	REB-AVG	PTS-AVG	Blocks	Steals	Assists
2004-05	34-11	149-267	.558	0-0	.000	56-83	.675	185-5.4	354-10.4	49	11	13
2005-06	31-26	149-273	.546	0-1	.000	49-73	.671	183-5.9	347-11.2	40	13	34
2006-07	34-33	208-372	.559	0-0	.000	44-69	.638	237-7.0	460-13.5	50	10	26
2007-08	33-29	151-309	.489	0-0	.000	39-52	.750	195-5.9	341/10.3	56	16	29
Career	132-99	657-1221	.538	0-1	.000	88-277	.679	800-6.1	1502/11.4	195	50	102

7.	Elisa	beth	Luk	schu	(6-4	, Centi	er, 1971	3-81) -	1,48	8
Year	GP/GS	FG-FGA	PCT	FT-FTA	PCT	REB-AVG	PTS-AVG	Blocks	Steals	Assists
1977-78	35-23	100-182	55.0	42-70	58.6	142-6.2	242-10.5	-	-	3
1978-79	27-23	156-275	56.7	88-122	72.1	192-7.1	400-14.8	22	34	35
1979-80	29-29	169-274	61.7	104-147	71.0	201-6.9	442-15.2	13	23	24
1980-81	28-26	161-268	60.0	82-121	67.7	187-6.6	404-14.7	20	20	20
Career	119-101	586-999	58.7	316-460	68.7	722-6.0	1488-12.5	-	-	82




8.	5elia	"5es	je"	Helm	<i>[6-4</i>	4, Cei	ntei	r, 200	01-04) - 1	,487	7
Year	GP/GS	FG-FGA	PCT	3P-3PA	PCT	FT-FTA	PCT	REB-AVG	PTS-AVG	Blocks	Steals	Assists
2000-01	24-21	115-246	.467	2-7	.286	62-72	.861	112-4.7	294-12.3	5	14	7
2001-02	29-29	198-388	.510	4-11	.364	92-115	.800	194-6.7	492-17.0	9	24	17
2002-03	27-26	122-251	.486	7-18	.389	58-79	.734	176-6.5	309-11.4	12	16	27
2003-04	28-27	155-310	.500	3-15	.200	79-103	.767	190-6.8	392-14.0	21	11	18
Career	108-103	590-1195	.494	16-51	.314	291-369	.789	672/6.2	1487-13.8	37	75	69



	9. 51	tacey	Reed	i (5-7	, Gu	ard,	199	2-95)	- 1,48	2	
Year	GP/GS	FG-FGA	PCT	3P-3PA	PCT	FT-FTA	PCT	REB-AVG	PTS-AVG	Steals	Assists
1991-92	30-26	88-266	33.1	30-114	26.3	62-83	74.7	88-2.9	268-8.9	69	90
1992-93	28-28	104-264	39.4	65-168	38.7	45-56	80.4	112-4.0	318-11.4	68	101
1993-94	28-28	171-411	41.6	44-135	32.6	123-162	75.9	191-6.8	509-18.2	97	138
1994-95	28-28	149-377	39.5	37-131	28.2	52-69	75.4	190-6.8	387-13.8	75	113
Career	114-110	512-1318	38.0	176-548	32.0	282-370	76.0	581-5.1	1482-13.0	309	442



10). Tiff	any W	ait (5-11,	Guai 1,44		war	d, 199	6-200	0) -	
Year	GP/GS	FG-FGA	PCT	3P-3PA	PCT	FT-FTA	PCT	REB-AVG	PTS-AVG	Steals	Assists
1995-96	6-2	19-38	50.0	8-22	36.4	24-32	75.0	10-1.7	70-11.7	8	10
1996-97	27-26	118-271	43.5	16-41	39.0	82-110	75.5	107-4.0	335-12.4	42	103
1997-98	28-28	105-259	40.5	16-51	31.4	98-119	82.4	81-2.9	324-11.6	48	75
1998-99	32-32	135-338	39.9	46-110	41.8	121-149	81.2	103-3.2	437-13.7	33	93
1999-2000	29-29	90-236	38.1	29-95	30.5	70-90	77.8	72-2.5	279-9.6	44	58
Career	122-117	467-1142	41.0	115-319	36.1	396-500	79.2	383-3.1	1445-11.8	175	339



	11. Jod	die Wh	itak	er (5	-7, E	iuard	, 19	86-89] - 1,4	33	
Year	GP/GS	FG-FGA	PCT	3P-3PA	PCT	FT-FTA	PCT	REB-AVG	PTS-AVG	Steals	Assists
1985-86	26-20	123-234	52.6	-	-	33-39	84.6	56-2.1	279-10.7	40	119
1986-87	28-28	152-330	46.1	_	-	36-43	83.7	103-3.7	340-12.1	41	90
1987-88	29-29	164-419	39.1	48-126	38.1	80-92	87.0	133-4.6	456-15.7	44	177
1988-89	28-23	132-334	39.5	32-91	35.2	62-85	72.9	107-3.8	358-128	33	78
Career	111-100	571-1317	43.0	80-217	36.8	211-259	81.0	399-3.6	1433-12.9	158	464



12. F	Kristi L	Cushen	berr	y (5-9,	. Gua	ard/Fo	rwai	rd, 198	:9-92)	- 1,3	58
Year	GP/GS	FG-FGA	PCT	3P-3PA	PCT	FT-FTA	PCT	REB-AVG	PTS-AVG	Steals	Assists
1988-89	28-26	129-268	48.1	18-35	51.4	85-100	85.0	109-3.9	361-12.9	2	52
1989-90	31-23	134-290	46.2	22-51	43.1	66-91	72.5	81-2.6	356-11.5	25	49
1990-91	29-29	108-258	41.9	36-99	36.4	67-86	77.9	88-3.0	319-11.0	31	63
1991-92	30-29	94-234	40.2	34-92	37.0	100-130	76.9	90-3.0	322-10.7	37	62
Career	118-107	465-1050	44.0	110-277	39.7	318-407	78.0	368-3.11	1358-11.5	95	226



WILD

S

STAFF

RFVIFW

RFCORD

HISTOR

HONORS

OPPONENTS

WEDIA INFO



13	3. Bel	itta (Crole	ey (5	-10,	Foru	ard	, 198	5-88)	- 1,	339	1
Year	GP/GS	FG-FGA	PCT	3P-3PA	PCT	FT-FTA	PCT	REB-AVG	PTS-AVG	Blocks	Steals	Assists
1984-85	16-3	44-103	42.7	_	-	26-32	81.2	65-4.1	114-7.1	3	21	14
1985-86	27-22	150-314	47.8	_	_	28-51	54.9	146-5.4	328-12.1	10	45	57
1986-87	28-28	209-409	51.1	_	_	77-98	78.6	198-7.1	495-17.7	16	73	56
1987-88	23-20	166-322	51.6	1-1	100.0	69-87	79.3	190-8.3	402-17.5	16	43	73
Career	94-73	569-1148	49.0	1-1	100.0	200-268	74.0	599-6.4	1339-14.2	45	182	200



14	4. Sta	cy Mc	Inty	re (5-	8, F	orwa	rd, i	1989-9	92) - 1	,215	5
Year	GP/GS	FG-FGA	PCT	3P-3PA	PCT	FT-FTA	PCT	REB-AVG	PTS-AVG	Steals	Assists
1988-89	26-2	22-61	36.1	_	-	18-36	50.0	93-3.6	62-2.4	15	19
1989-90	31-24	88-230	38.3	2-13	15.4	58-90	64.4	147-4.7	236-7.6	44	71
1990-91	29-29	155-350	44.3	28-101	27.7	96-130	73.8	149-5.1	434-15.0	68	72
1991-92	30-30	162-337	48.1	35-99	35.4	124-160	77.5	148-4.9	483-16.1	62	49
Career	116-85	427-978	43.0	65-213	30.5	296-416	71.0	537-4.6	1215-10.5	189	211



	15. M	laria	Don	hoff	(5-11,	Guard	i, 1978	-81) -	1,187	
Year	GP/GS	FG-FGA	PCT	FT-FTA	PCT	REB-AVG	PTS-AVG	Blocks	Steals	Assists
1977-78	33-35	165-370	45.0	83-131	63.4	199-6.0	413-12.5	-	_	35
1978-79	29-13	115-267	43.1	72-105	68.6	174-6.0	302-10.4	9	27	38
1979-80	29-29	86-205	42.0	52-71	73.2	152-5.2	224-7.7	7	28	42
1980-81	30-30	103-224	45.9	42-70	60.0	167-5.5	248-8.2	3	27	82
Career	121-107	469-1066	44.0	249-377	66.0	692-5.7	1187-9.8	-	-	197



16.	LaTo	nya M	cVol	e (6-1	, Fo	rwari	d, 19	999-2L	JUZJ -	1,18	8 U
Year	GP/GS	FG-FGA	PCT	3P-3PA	PCT	FT-FTA	PCT	REB-AVG	PTS-AVG	Steals	Assists
1998-99	32-17	99-219	.452	5-21	.238	62-99	.626	175-5.5	265-8.3	40	44
1999-2000	29-29	127-292	.435	0-2	.000	81-129	.628	175-6.0	335-11.6	57	45
2000-01	27-25	140-292	.479	2-7	.286	63-116	.543	345/12.8	193-7.1	77	55
2001-02	29-29	104-235	.443	1-7	.143	26-62	.419	168-5.8	235-8.1	69	57
Career	117-100	470-1038	.453	8-37	.216	232-406	.571	711-6.1	1180-10.1	243	201



	17	. Lea	Wis	e (5-	7, Gu	iard, 1	980-83] - 1,12	79	
Year	GP/GS	FG-FGA	PCT	FT-FTA	PCT	REB-AVG	PTS-AVG	Blocks	Steals	Assists
1979-80	29-29	101-232	43.5	36-52	69.2	65-2.2	238-8.2	2	32	101
1980-81	31-29	96-224	42.8	39-51	76.4	63-2.0	231-7.4	5	47	104
1981-82	32-30	162-333	48.6	46-63	73.0	79-2.5	370-11.6	6	43	134
1982-83	28-28	139-295	47.1	62-77	80.5	66-2.3	340-12.1	3	36	125
Career	120-116	498-1084	45.0	183-243	75.3	273-2.3	1179-9.8	16	158	464



1	8. Pa	tty J	o He	edges	(5-7	7, Guar	d, 1980)-83) -	1,176	5
Year	GP/GS	FG-FGA	PCT	FT-FTA	PCT	REB-AVG	PTS-AVG	Blocks	Steals	Assists
1979-80	29-19	88-212	41.5	40-53	75.5	63-2.2	216-7.4	16	60	141
1980-81	31-31	107-259	41.3	69-94	73.4	111-3.5	283-9.1	10	78	181
1981-82	32-31	122-322	37.8	80-116	68.9	134-4.2	324-10.1	8	61	209
1982-83	28-28	141-296	47.6	71-102	69.6	133-4.7	353-12.6	10	73	200
Career	120-109	458-1089	42.0	260-365	71.0	441-3.7	1176-9.8	44	272	731



	19. Ju	ocelyn	Mill	ls (6-	O, C	entei	·, 19	90-93] - 1,1	70	
Year	GP/GS	FG-FGA	PCT	3P-3PA	PCT	FT-FTA	PCT	REB-AVG	PTS-AVG	Steals	Assists
1989-90	28-7	92-181	50.8	_	-	56-78	71.8	132-4.7	240-8.6	24	16
1990-91	28-28	136-279	48.7	_	-	85-135	63.0	250-8.9	360-12.9	54	31
1991-92	19-4	47-115	40.9	_	_	44-65	67.7	111-5.8	138-7.3	16	15
1992-93	28-28	174-344	50.6	2-9	22.2	82-124	66.1	210-7.5	432-15.4	41	30
Career	103-67	449-919	48.0	2-9	22.2	267-402	66.0	703-6.8	1170-11.4	135	92

20. Karen Mosle	j (6-3, Forward/Center,	1983-86) - 1,135
-----------------	-------------------------	------------------

Year	GP/GS	FG-FGA	PCT	FT-FTA	PCT	REB-AVG	PTS-AVG	Blocks	Steals	Assists
1982-83	28-0	44-82	53.6	33-51	65.0	94-3.3	121-4.3	2	12	6
1983-84	28-15	148-286	51.7	58-71	81.7	186-6.6	354-12.6	11	23	30
1984-85	26-26	142-293	48.4	53-77	68.8	179-6.9	337-12.9	18	29	21
1985-86	27-23	136-248	54.8	51-73	69.9	174-6.4	323-12.0	16	28	31
Career	109-64	470-909	51.0	195-272	71.0	633-5.8	1135-10.4	47	92	88



21. Janet Timperman (5-10, Guard/Forward, 1976-79) - 1,080

Year	GP/GS	FG-FGA	PCT	FT-FTA	PCT	REB-AVG	PTS-AVG	Steals	Assists
1975-76		Stats Not Available							
1976-77	-	-	-	-	-	9.5	12.6	-	-
1977-78	35-35	135-344	39.2	23-35	69.0	152-4.3	293.8.4	-	60
1978-79	29-27	112-284	39.4	31-40	77.5	136-4.7	255-8.8	52	52
Career: Complete career stats not available									



22. Tedra Eberhart (5-11, Guard/Forward, 1991-94) - 1,071

Year	GP/GS	FG-FGA	PCT	3P-3PA	PCT	FT-FTA	PCT	REB-AVG	PTS-AVG	Blocks	Steals	Assists
1990-91	29-0	55-131	42.0	_	_	19-24	79.2	73-2.5	130-4.5	7	23	16
1991-92	29-1	77-173	44.5	-	-	38-51	74.5	84-2.9	211-7.3	4	38	15
1992-93	27-26	103-262	39.3	-	-	51-84	60.7	150-5.6	270-10.0	7	57	44
1993-94	28-28	168-367	45.8	38-101	37.6	86-113	76.1	180-6.4	460-16.4	11	70	64
Career	113-55	458-933	49.0	38-101	37.6	194-272	71.0	487-4.3	1071-9.5	29	188	139



23. Kim Denkins (6-3, Center, 1995-98) - 1,057

Year	GP/GS	FG-FGA	PCT	FT-FTA	PCT	REB-AVG	PTS-AVG	Blocks	Steals	Assists
1994-95	27-9	56-131	42.7	35-48	72.9	142-5.3	147-5.4	16	25	17
1995-96	27-27	159-310	51.3	99-138	71.7	242-9.0	417-15.4	15	30	23
1996-97	25-21	88-199	44.2	71-94	75.5	193-7.7	247-9.9	13	25	31
1997-98	28-20	91-173	52.6	64-88	72.7	185-6.6	246-8.8	22	28	24
Career	107-77	394-813	48.0	269-368	73.0	762-7.1	1057-9.9	66	108	95



24. Debbie Miller (6-1, Guard, 1984-87) - 1,031

Year	GP/GS	FG-FGA	PCT	FT-FTA	PCT	REB-AVG	PTS-AVG	Blocks	Steals	Assists
1983-84	24-0	24-46	52.1	21-25	84.0	74-3.0	609-2.9	2	9	11
1984-85	28-27	73-149	49.0	53-66	80.3	151-5.4	199-7.1	22	30	29
1985-86	29-23	138-229	60.3	84-108	77.8	168-5.8	360-12.4	20	36	16
1986-87	28-28	161-275	58.5	81-101	80.2	223-8.0	403-14.4	22	37	27
Career	109-78	396-699	56.0	239-300	79.0	616-5.7	1031-8.5	66	112	83



25. Laura Meadows (6-3, Forward/Guard, 1998-2000) - 1,024

.,	07/00											
Year	GP/GS	FG-FGA	PCT	3P-3PA	PCT	FT-FTA	PCT	REB-AVG	PTS-AVG	Blocks	Steals	Assists
1997-98	28-27	114-329	.347	43-129	.333	39-54	.722	162-5.8	310-11.1	35	47	93
1998-99	32-32	147-339	.434	31-94	.330	67-97	.691	195-6.1	392-12.3	33	42	93
1999-2000	29-21	140-271	.517	3-15	.200	39-68	.574	188-6.5	322-11.1	27	39	62
Career	89-80	401-939	.427	77-238	.324	145-219	.662	545-6.1	1024-11.5	95	128	248



26. Sandy Harding (5-10, Guard, 1984-87) - 1,023

Year	GP/GS	FG-FGA	PCT	FT-FTA	PCT	REB-AVG	PTS-AVG	Steals	Assists
1983-84	28-27	76-158	48.1	27-38	71.0	71-2.5	179-6.4	55	168
1984-85	27-25	84-181	46.4	60-74	81.1	58-2.1	228-8.4	52	170
1985-86	28-25	114-229	49.8	37-45	82.2	63-2.2	265-9.5	53	183
1986-87	28-28	151-287	52.6	49-67	73.1	99-3.5	351-12.5	64	185
Career	111-105	425-855	49.0	173-224	77.0	291-2.6	1023-9.2	224	706



HOOPS

WILDCATS

STAFF

RFVIFW

RECORD

HISTORY

OPPONE

MEDIA INF



ALL-TIME LET

Adams, Rita2000-2003 Alcius, Natassia2004-2007 Alexander, Carolyn1999-2000 Andrew, Audre1983
FB- Baker, Stephanie 1993-1995 Baluyut, Arlene 1979 Barber, Cathy 1980 Barnes, Jaye 1998-1999 Beickman, Julie 1996 Bett, Catina 2008-2009 Bonets, Aisha 2001 Bowman, Chanté 2005-2008 Boyd, Patrice 1997-1998 Boyd, Terry 1978 Browning, Pam 1978
Campbell, Kayla 1991-1994 Christman, Stephanie 1998-2000 Chowning, Chelsea 2008 Collins, Lisa 1981-1984 Combs, Mitzi 1978 Croley, Bebe 1985-1988 Cushenberry, Kristi 1989-1992 Custard, Mary 1989
Daniel, Mia
Eagan
Fetter, Denise

Gamble, LaQwesha
-H-
Harding, Sandy
Jackson, Erica
*/
Keith, Rae
-L-
Ladson, E'Lisa 2004 Langelier, Melissa 2000 Leonard, Pattresa 1990-1992 Lewis, Lynnette 1981, 1983-1984 Lokie, Kathy 1981-1982 Love, Tiundra 1991 Lukschu, Liz 1978-1981 Lykins 1978
-M-
Mack, Debbie .1978-1979 Mahoney, Samantha .2005-2008 Manning, Shawn .1996-1997 Martin, Donna .1981-1984 Martinez, Natalie .1997-2000 McDole, LaTonya .1999-2002 McIntyre, Stacy .1989-1992 McKinley, Becky .1993 Meadows, Laura .1998-2000

TERWINNERS	5
Mendeng, Alvine .2001-2002 Miller, Debbie .1984-1987 Miller, Kris .1987-1990 Miller, Shelly .1985-1986 Mills, Jocelyn .1990-1993 Mitchell, Domonique .1996 Mjoseth, Jeannie .1978 Morrow, Carly .2008-Present Mosley, Karen .1983-1986 Mountain, Ruth .1989	
-№- Naiser, Terri	
Oden, Debra	
Patterson, Niecee	
Reasor, Rebekah	
Salhi, Malinka	

Stumbo, Stephanie2003-06 Swarens, Julie1993-1995
-T- Tarantini, Monique .1985-1988 Tate, Keiko .2002-2005 Taylor, Oreonna .2006 Tillman, Tory .1996 Timperman, Janet .1978-1979
-L/- Upton, Laura1978
-V - Vieth, Katie
-W- Wait, Tiffany
Wardford, Keeoma1994-1995 Warren, Melanie1984-1987 Watkins, Lydia2007-Present Webb, Marcia1986-1989 Whitaker, Jodie1986-1983

MISS BASKETBALL & UK HOOPS

Kentucky has been the home to seven winners of Kentucky's Miss Basketball award, including this year's A'dia Mathies. The award, given annually to the top high school basketball player in the state of Kentucky, has been awarded annually since 1976.

Kentucky Miss Basketball Winners at UK

1977	Geri Grigsby, McDowell
	(1978-80)

1980 Lisa Collins, Laurel County (1981-84)

1986 Kris Miller, Owensboro Catholic (1987-90)

1992 Becky Miller, Bullitt East (1993)

2005 Carly Ormerod, Sacred Heart (2006-2009) Rebecca Gray, Scott Country 2007

(2009-Present) 2009 A'dia Mathies, Iroquois (2010-Present)

Stoglin, Stephanie 2001-2002

Hoops - Hoops

YEAR-BY-YEAR STARTERS

1977-78

- F—Debra Oden (10.9 ppg, 10.6 rpg), So. F—Janet Timperman (8.4 ppg, 4.3 rpg), Jr. G—Linda Edelman (9.0 ppg, 3.3 rpg), So.
- G—Geri Grigsby (7.8 ppg, 1.4 rpg), Fr.
- G—Debbie Mack (6.8 ppg, 0.9 rpg), Jr.

1978-79

- F—Debra Oden (8.9 ppg, 7.8 rpg), Jr. F—Janet Timperman (8.8 ppg, 4.7 rpg), Sr. C—Elisabeth Lukschu (14.8 ppg, 7.1 rpg), So. G—Linda Edelman (7.5 ppg, 4.3 rpg), Jr.
- G—Geri Grigsby (7.4 ppg, 1.9 rpg), So.

1979-80

F—Valerie Still (22.1 ppg, 13.9 rpg), Fr. F—Maria Donhoff (7.7 ppg, 5.2 rpg), Jr. C—Elisabeth Lukschu (15.2 ppg, 6.9 rpg), Jr. G—Patty Jo Hedges (7.4 ppg, 2.2 rpg), Fr. G—Lea Wise (8.2 ppg, 2.2 rpg), Fr.

1980-81

F—Maria Donhoff (8.2 ppg, 5.5 rpg), Sr. F—Valerie Still (20.9 ppg, 10.9 rpg), So. C—Elisabeth Lukschu (14.7 ppg, 6.6 rpg), Sr. G—Patty Jo Hedges (8.1 ppg, 3.5 rpg), So. G—Lea Wise (7.4 ppg, 2.0 rpg), So.

1981-82

F—Tanya Fogle (10.9 ppg, 5.6 rpg), Sr. F—Valerie Still (24.8 ppg, 14.3 rpg), Jr. G—Lisa Collins (7.7 ppg, 4.2 rpg), So. G—Patty Jo Hedges (10.1 ppg, 4.2 rpg), Jr. G—Lea Wise (11.6 ppg, 2.5 rpg), Jr.

1982-83

F—Leslie Nichols (11.4 ppg, 7.0 rpg), Fr. F—Valerie Still (25.0 ppg, 12.0 rpg), Jr. G—Lisa Collins (7.3 ppg, 3.7 rpg), So. G—Patty Jo Hedges (12.6 ppg, 4.7 rpg), Sr. G—Lea Wise (12.1 ppg, 2.3 rpg), Sr.

1983-84

F—Lisa Collins (12.3 ppg, 3.7 rpg), Sr.
F—Leslie Nichols (18.4 ppg, 8.0 rpg), So.
C—Jody Runge (9.0 ppg, 3.7 rpg), Sr.
G—Sandy Harding (6.4 ppg, 2.5 rpg), Fr.
G—Diane Stephens (12.7 ppg, 2.9 rpg), Jr.

1984-85

F—Karen Mosley (12.9 ppg, 6.9 rpg), Jr.
F—Leslie Nichols (18.4 ppg, 9.1 rpg), Jr.
C—Debbie Miller (7.1 ppg, 5.4 rpg), So.
G—Diane Stephens (12.6 ppg, 3.7 rpg), Sr.
G—Sandy Harding (8.4 ppg, 2.1 rpg), So.

1985-86

F—Karen Mosley (12.0 ppg, 6.4 rpg), Sr. F—Leslie Nichols (16.7 ppg, 7.4 rpg), Sr. C—Debbie Miller (12.4 ppg, 5.8 rpg), So. G—Belitta Croley (12.1 ppg, 5.4 rpg), So. G—Sandy Harding (9.5 ppg, 2.2 rpg), Jr.

1986-87

F—Pam Shrum (3.4 ppg, 2.8 rpg), So. C—Debbie Miller (14.4 ppg, 8.0 rpg), Sr. G—Belitta Croley (17.7 ppg, 7.1 rpg), Jr. G—Sandy Harding (12.5 ppg, 3.5 rpg), Sr. G—Jodie Whitaker (12.1 ppg, 3.7 rpg), So.

1987-88

F—Pam Shrum (13.7 ppg, 7.1 rpg), Jr. F—Lora Spencer (6.2 ppg, 4.5 rpg), So. G—Belitta Croley (17.5 ppg, 8.3 rpg), Sr. G—Monique Tarantini (7.6 ppg, 3.6 rpg), Sr. G—Jodie Whitaker (15.7 ppg, 4.6 rpg), So.

1988-89

- F—Kristi Cushenberry (12.9 ppg, 3.9 rpg), Fr. F—Pam Shrum (8.5 ppg, 4.0 rpg), So. C—Vanessa Foster-Sutton (8.5 ppg, 6.1 rpg), Jr.
- G—Ruth Mountain (9.6 ppg, 4.2 rpg), Jr. G—Jodie Whitaker (12.8 ppg, 3.8 rpg), Sr.

1989-90

F—Vanessa Foster-Sutton (12.5 ppg, 7.6 rpg), Sr.
F—Stacy McIntyre (7.6 ppg, 4.7 rpg), So.
C—Lisa Ellis (11.4 ppg, 7.0 rpg), Sr.
G—Kristi Cushenberry (11.5 ppg, 2.6 rpg), So.
G—Malinka Salhi (6.1 ppg, 1.8 rpg), Sr.

1990-91

F—Patressa Leonard (8.3 ppg, 5.5 rpg), So. F—Stacy McIntyre (15.0 ppg, 5.1 rpg), Jr. C—Jocelyn Mills (12.9 ppg, 8.9 rpg), So. G—Kristi Cushenberry (11.0 ppg, 3.0 rpg), Jr. G—Tracye Davis (9.9 rpg, 3.4 rpg), Sr.

1991-92

F—Patressa Leonard (7.8 ppg, 6.0 rpg), Jr. F—Stacy McIntyre (16.1 ppg, 4.9 rpg), Sr. C—Jennifer Gray (4.6 ppg, 3.2 rpg), So. G—Kristi Cushenberry (10.7 ppg, 3.0 rpg), Sr. G—Stacey Reed (8.9 ppg, 2.9 rpg), Fr.

1992-93

F—Mia Daniel (10.7 ppg, 6.5 rpg), Sr. F—Jocelyn Mills (15.4 ppg, 7.5 rpg), Sr. C—Jennifer Gray (7.8 ppg, 4.4 rpg), Jr. G—Tedra Eberhart (10.0 ppg, 5.6 rpg), Jr. G—Stacey Reed (11.4 ppg, 4.0 rpg), So.

1993-94

F—Christie Jordan (7.3 ppg, 4.5 rpg), Sr. C—Karri Koach (6.2 ppg, 4.8 rpg), Jr. G—Tedra Eberhart (16.4 ppg, 6.4 rpg), Sr. G—Christina Jansen (7.6 ppg, 2.4 rpg), So. G—Stacey Reed (18.2 ppg, 6.8 rpg), Jr.

1994-95

F—Stephanie Baker (1.7 ppg, 2.2 rpg), Sr. C—Karri Koach (12.4 ppg, 5.9 rpg), Sr. G—Christina Jansen (6.8 ppg, 3.1 rpg), Jr. G—Stacey Reed (13.8 ppg, 6.8 rpg), Sr. G—Chrissy Roberts (7.9 ppg, 3.0 rpg), So.

1995-96

F—Shawn Manning (6.3 ppg, 4.0 rpg), Fr. F—Shaunda Roberts (17.8 ppg, 7.1 rpg), So. C—Kim Denkins (15.4 ppg, 9.0 rpg), So. G—Julie Beickman (5.6 ppg, 2.3 rpg), Sr. G—Christina Jansen (4.3 ppg, 3.5 rpg), Sr.

1996-97

F—Kim Denkins (9.9 ppg, 7.7 rpg), Jr.
C—Katie Vieth (7.4 ppg, 3.6 rpg), Fr.
G—Nikki Hay (8.3 ppg, 5.0 rpg), Jr.
G—Natalie Martinez (6.3 ppg, 2.2 rpg), Fr.
G—Tiffany Wait (12.4 ppg, 4.0 rpg), Fr.

1997-98

F—Jaye Barnes (14.7 ppg, 5.7 rpg), Jr. F—Natalie Martinez (3.9 ppg, 2.1 rpg), So. C—Kim Denkins (8.8 ppg, 6.6 rpg), Sr. G—Laura Meadows (11.1 ppg, 5.8 rpg), Fr. G—Tiffany Wait (11.6 ppg, 2.9 rpg), Fr.

1998-99

F—LaTonya McDole (8.3 ppg, 5.5 rpg), Fr. C—Shantia Owens (8.3 ppg, 6.4 rpg), Jr. G—Erica Jackson (11.5 ppg, 3.0 rpg), Jr. G—Laura Meadows (12.2 ppg, 6.1 rpg), So. G—Tiffany Wait (13.7 ppg, 3.2 rpg), Jr.

1999-00

F—LaTonya McDole (11.6 ppg, 6.0 rpg), So. C—Shantia Owens (9.2 ppg, 7.6 rpg), Sr. G—Erica Jackson (10.7 ppg, 3.1 rpg), Sr. G—Laura Meadows (11.1 ppg, 6.5 rpg), Jr. G—Tiffany Wait (9.6 ppg, 2.5 rpg), Sr.

2000-01

F—LaTonya McDole (12.8 ppg, 7.1 rpg), Jr. F—Alvine Mendeng (6.4 ppg, 4.7 rpg), Fr. C—SeSe Helm (12.3 ppg, 4.7 rpg), Fr. G—Rita Adams (9.1 ppg, 3.7 rpg), So. G—Dasieka Hawthome (5.9 ppg, 2.2 rpg), Fr.

2001-02

F—Shambrica Jones (6.0 ppg, 3.9 rpg), So. F—LaTonya McDole (8.1 ppg, 5.8 rpg), Sr. C—SeSe Helm (17.0 ppg, 6.7 rpg), So. G—Rita Adams (11.0 ppg, 4.6 rpg), Jr. G—Sara Potts (8.5 ppg, 2.3 rpg), Fr.

2002-03

F—Jennifer Humphrey (7.2 ppg, 5.5 rpg), Fr. C—SeSe Helm (11.4 ppg, 6.5 rpg), Jr. G—Rita Adams (13.6 ppg, 3.9 rpg), Sr. G—Jenny Pfeiffer (10.3 ppg, 2.3 rpg), Fr. G—Sara Potts (12.1 ppg, 3.9 rpg), So.

2003-04

F—Shambrica Jones (7.0 ppg, 5.9 rpg), Sr. C—SeSe Helm (14.0 ppg, 6.8 rpg), Sr. G—Jenny Pfeiffer (11.8 ppg, 1.5 rpg), So. G—Angela Phillips (6.0 ppg, 2.3 rpg), Fr. G—Sara Potts (16.8 ppg, 6.5 rpg), Jr.

2004-05

F—Sara Potts (15.6 ppg, 5.3 rpg), Sr.
F—Chanté Bowman (4.9 ppg, 3.9 rpg), Fr.
C—Jennifer Humphrey (6.9 ppg, 6.0 rpg), Jr.
G—Angela Phillips (4.6 ppg, 1.7 rpg), So.
G—Sam Mahoney (10.6 ppg, 3.2 rpg), Fr.

2005-06

- F—Jennifer Humphrey (6.1 ppg, 8.5 rpg), Sr. F—Chanté Bowman (2.7 ppg, 2.5 rpg), So. C— Sarah Elliott (11.2 ppg, 5.9 rpg), So. G—Carly Ormerod (9.6 ppg, 3.0 rpg), Fr.
- G—Sam Mahoney (11.9 ppg, 2.6 rpg), So.
- 2006-07
- F—Jennifer Humphrey (8.6 ppg, 10.3 rpg), Sr. F—Chanté Bowman (3.5 ppg, 2.2 rpg), Jr. C—Sarah Elli0ott (13.5 ppg, 7.0 rpg), Jr. G—Carly Ormerod (9.8 ppg, 3.7 rpg), So. G—Sam Mahoney (12.4 ppg, 3.6 rpg), Jr.

2007-08

- F Victoria Dunlap (7.3 ppg, 6.9 rpg), Fr. F – Amani Franklin (6.5 ppg, 3.7 rpg), So. C – Sarah Elliott (10.3 ppg, 5.9 rpg), Sr. G – Amber Smith (6.7 ppg, 3.4 rpg), Fr.
- G Sam Mahoney (13.6 ppg, 3.0 rpg), Sr.

2008-09

- F Victoria Dunlap (12.8 ppg, 9.1 rpg), So. F - Amani Franklin (11.3 ppg, 4.9 rpg), Jr. C - Eleia Roddy (12.1 ppg, 8.2 rpg), Sr. G - Amber Smith (7.8 ppg, 2.2 rpg), So.
- G Carly Ormerod (5.8 ppg, 3.5 rpg), Sr. Note: Starters are listed by most games started

HISTORY

MEDIA INFO

CATS BY THE NUMBERS



Ormerod, Carly



Mathies, A'dia Roddy, Eleia



2 Chowning, Chelsea Sanders, Jackie



Grigsby, Geri Potts, Sara Riley, Crystal Rowe, Sarah Sizemore, Bonnie Spencer, Lora Taylor, Oreonna



Adams, Rita Elliott, Sarah Martinez, Natalie Reed, Stacey Snowden, Keyla Stephens, Diane



Alexander, Carolyn Grigsby, Geri Harding, Sandy Hoskins, Debbie Johnson, Jennifer Morrow, Carly Schultz, Jenny Stewart, Theresa



Alcius, Natassia Collins, Lisa Cowan, Nancy Edelman, Linda Lomax, Ali McIntyre, Stacy Mendeng, Alvine





Cushenberry, Kristi Payne, Danyelle Simpson, Lyssa Still, Valerie Watkins, Lydia



Boyd, Terry
Connolly, Kristin
Ellis, Lisa
Fetter, Denisse
Galloway, Cathy
Hedges, Patty Jo



Embry, Robyn Hobgood, Jamie Phillips, Angela Sarkalahti, Anne Tarantini, Monique Wise, Lea



Edelen, Brittany Ellis, Racquel Mack, Debbie Mitchell, Domonique Whitaker, Jodie Young, Nikki



Browning, Pam Bowman, Chanté Grassi, Kristen Miller, Shelly



Davis, Tracye
Donhoff, Maria
Jackson, Jenn'e
Lewis, Karen
McDole, LaTonya
Payne, Danyelle
Postell, Porsha



Adams, Rita
Andrew, Audre
Barber, Cathy
Lokie, Kathy
Pennie, Michele
Stumbo, Stephanie
Wardford, Keeoma



Combs, Mitzi
Custard, Mary
Galloway, Terri
Gamble, LaQwesha
Gray, Rebecca
Hawthorne, Dasieka
Hay, Nikki
Keith, Rae
Langelier, Melissa
Leonard, Pattresa
Stumbo, Stephanie



Elbert, Lynne
Foster-Sutton, Vanessa
Jackson, Erica
Love, Tiundra
Martin, Donna
Smith, Amber



Barry, Ceal Frankin, Amani Goin, Jennifer Roberts, Chrissy Runge, Jody Tillman, Tory Vieth, Katie



Barnes, Jaye Cole, Anna Combs, Mitzi Daniel, Mia Jones, Shambrica Warren, Melaine



31 Eberhart, Tedra



Bett, Catina Edgington, Lori Humphrey, Jennifer Miller, Kris Reasor, Rebekah Roberts, Shaunda Ross, Natasha



Baluyut, Arlene Campbell, Kayla Christman, Stephanie Deters, Ann Greenfield, Carmen Kidd, Lisa Miller, Debbie Naiser, Terri Ousley, Beth Patterson, Niecee Pfeiffer, Jenny



Baker, Stephanie Dunlap, Victoria Killen, Karen Owens, Shantia Perry, Afton Shrum, Pam



Bonets, Aisha Boyd, Patrice Grigsby, Geri McKinley, Becky Peterson, Latasha



Harrell, Davitria Henderson, Brittany Jansen, Christina Lewis, Lynnette Tate, Keiko Young, Kenya



41 Ladson, E'Lisa Runge, Jody Webb, Marcia



Hudgens, Laurie Mills, Jocelyn Seaton, Tanesha



Jordan, Christie Kogoy, Beth Mjoseth, Jeannie



Beickman, Julie Freeman, Shannon Meadowns, Laura Mosley, Karen Swarens, Julie



45 Manning, Shawn Stoglin, Stephanie Upton, Laura



Croley, Bebe Garland, Sharon Higginbotham, Stephanie



Baker, Stephanie Jackson, Vonda Oden, Debra



Denkins, Kim Dowdell, Tammy Gray, Jennifer



Helm, SeSe Lukschu, Liz Manning, Shawn



Fogle, Tanya Proctor, Cathy Stevens, Angel

Note: Some players wore multiple numbers over the course of their career, all numbers each individual wore are listed. Numbers begin 1978-present.

The followings players' numbers were unavailable: Eagan (1978), Hurst (1978), Lykins (1978), Mountain (1989), and Rose (1983).

Sophomores Crystal Riley, Rebecca Gray & Keyla Snowden with Coach Matthew Mitchell



KENTUCKY WOMEN'S BASKETBALL

Hoops

2009-2010 OPPONENTS

BOSTON



Nov. 13, 2009 Lexington, Ky.



Aly Hinton

Quick Facts

Location: Boston, Mass. Enrollment: 16,572 Founded: 1839 Conference: America East Nickname: Terriers Colors: Scarlet & White

Arena (Capacity): Case Gymnasium (1,800)

University Personnel

President: Robert A. Brown Athletics Director: Michael P. Lynch Athletics Department Phone: (617) 353-4630

Media Information

Basketball Contact: Stefanie Howlett Office Phone: (617) 353-7787 E-mail Address: howlett@bu.edu SID Mailing Address:

285 Babcock Street Boston, MA 02215

Press Row Phone: (617) 437-0102 Web site: www.goterriers.com FAX Number: (617) 358-4762

Basketball Office Phone: (617) 353-5864

Coaching Staff

Head Coach (Alma Mater): Kelly Greenberg (La Salle, '89)

Record at Boston: 93-63 (6th season)
Overall Record: 177-117 (10th season)

Assistant Coach: Michael Leflar, Mary Helen Walker, Charmaine Kinneary

Kentucky vs. Boston

Series Record: 1st meeting

Opponent Team Info

2008-09 Record: 25-8 Conference Record (Place): 16-0 (1st) Starters Returning/Lost: 1/4 Letterwinners Returning/Lost: 8/4

Newcomers: 6

BUTLER



Beth Couture

Nov. 15, 2009 Lexington, Ky.



Susan Lester

MOREHEAD STATE



Nov. 17, 2009 Morehead, Ky.



Mike Bradbury Cl

Quick Facts

Location: Indianapolis, Ind. Enrollment: 4,200 Founded: 1855 Conference: Horizon Nickname: Bulldogs Colors: Blue & White

Arena (Capacity): Hinkle Fieldhouse (10,000)

University Personnel

President: Dr. Bobby Fong Athletics Director: Barry Collier

Athletics Department Phone: (317) 940-9375

Media Information

Basketball Contact: Josh Rattray Office Phone: (317) 940-9994 E-mail Address: jrattray@butler.edu

SID Mailing Address: Butler University Athletics Hinkle Fieldhouse 510 W. 49th Street Indianapolis, IN 46208

Press Row Phone: (317) 940-9817 Web site: www.butlersports.com FAX Number: (317) 940-9808

Basketball Office Phone: (317) 940-9692

Coaching Staff

Head Coach (Alma Mater): Beth Couture (Erskine, '84)
Record at Butler: 105-103 (8th season)

Overall Record: 363-232 (20th season)
Assistant Coaches: Amy Cherubini, Seph Hatley, Angel

Mason

Kentucky vs. Butler

Series Record: 3-0 At Lexington: 2-0 At Indianapolis: 1-0 At Neutral: 0-0 Overall Streak: Won 3

Last Game: Nov. 19, 2004, UK 82 - BU 44 (H)

Opponent Team Info

2008-09 Record: 20-12

Conference Record (Place): 14-4 (2nd) Starters Returning/Lost: 4/1 Letterwinners Returning/Lost: 9/4

Newcomers: 4

Quick Facts

Location: Morehead, Ky. Enrollment: 8,981 Founded: 1887 Conference: Ohio Valley Nickname: Eagles Colors: Royal Blue & Gold

Arena (Capacity): Johnson Arena (6,500)

University Personnel

President: Dr. Wayne D. Andrews Athletics Director: Brian Hutchinson Athletics Department Phone: (606) 783-2088

Media Information

Basketball Contact: Matt Schabert Office Phone: (606) 783-2557

E-mail Address: m.schabert@moreheadstate.edu

SID Mailing Address:

111 Playforth Place, AAC Room 156

Morehead, KY 40351

Press Row Phone: (606) 783-2500
Web site: www.msueagles.com
FAX Number: (606) 783-2550
Basketball Office Phone: (606) 783-2126

Coaching Staff

Head Coach (Alma Mater): Mike Bradbury

(Chattanooga, '93)

Record at Morehead: 28-33 (3rd season)

Overall Record: Same

Assistant Coaches: Harry Elifson, Valerie King, Tomeka

Brown

Graduate Assistant Coach: Tarah Combs

Kentucky vs. Morehead State

Series Record: 22-4 At Lexington: 16-1 At Morehead: 6-3 At Neutral: 0-0

Overall Streak: Won 3

Last Game: Feb. 15, 1995, UK 78 - MSU 49 (H)

Opponent Team Info

2008-09 Record: 17-14

Conference Record (Place): 11-7 (4th) Starters Returning/Lost: 4/1 Letterwinners Returning/Lost: 10/4

UT-CHATTANOOGA



Nov. 22. 2009 Lexington, Ky.



Shanara Hollinguest

UC SANTA BARBARA



Nov. 25. 2009 Santa Barbara, Calif.



Jordan Franey



MCNEESE STATE

Nov 28

2009

Ky.

Kendra Wells

Quick Facts

Location: Chattanooga, Tenn. Enrollment: 9,807

Founded: 1886 Conference: Southern Nickname: Mocs

Colors: Navy, Old Gold & Silver

Arena (Capacity): The McKenzie Arena (10, 928)

University Personnel

Chancellor: Dr. Roger Brown Athletics Director: Rick Hart

Athletics Department Phone: (423) 425-4495

Media Information

Basketball Contact: Anne Wehunt Office Phone: (423) 425-4618 E-mail Address: Anne-Wehunt@utc.edu

SID Mailing Address:

615 McCallie Ave., Dept. 3503 Chattanooga, TN 37403-2504 Web site: www.gomocs.com FAX Number: (423) 425-2160

Basketball Office Phone: (423) 425-4494

Coaching Staff

Head Coach (Alma Mater): Wes Moore (Tennessee, '85) Record at Chattanooga: 266-76 (11 years)

Overall Record: 466-132 (20 years) Associate Head Coach: Nikki Blassingame

Assistant Coaches: Mike Murray, Amanda Eaton-Burge Volunteer Assistant Coach: Michael Scruggs

Kentucky vs. Chattanooga

Series Record: 7-0 At Lexington: 4-0 At Chattanooga: 1-0 At Neutral: 1-0 Overall Streak: Won 7

Last Game: March 19, 2009 (no site listed for Feb. 24, 1975 game)

Opponent Team Info

2008-09 Record: 22-10

Conference Record (Place): 17-3 (1st) Starters Returning/Lost: 3/2 Letterwinners Returning/Lost: 8/4

Newcomers: 4

Quick Facts

Lindsay Gottlieb

Location: Santa Barbara, Calif.

Enrollment: 20,847 Founded: 1944 Conference: Big West Nickname: Gauchos Colors: Blue & Gold

Arena (Capacity): The Thunderdome (6,000)

University Personnel

Chancellor: Dr. Henry Yang Athletics Director: Mark Massari

Athletics Department Phone: (805) 893-3272

Media Information

Basketball Contact: Matt Hurst Office Phone: (805) 893-8603

E-mail Address: Matt.Hurst@athletics.ucsb.edu

SID Mailing Address:

ICA Building Suite 2201

Santa Barbara, CA 93106-5200 Press Row Phone: (805) 893-4361/4516 Web site: www.UCSBgauchos.com FAX Number: (805) 893-5225 Basketball Office Phone: (805) 893-7211

Coaching Staff

Head Coach (Alma Mater): Lindsay Gottlieb (Brown, '99)

Record at UCSB: 22-10 (2nd season)

Overall Record: Same

Assistant Coaches: Kelly Barsky, Jaida Williams,

Selena Ho

Kentucky vs. UC Santa Barbara

Series Record: 1-0 At Lexington: 1-0 At Santa Barbara: 0-0 At Neutral: 0-0 Overall Streak: Won 1

Last Game: Dec. 21, 2008, UK 69 - UCSB 58 (H)

Opponent Team Info

2008-09 Record: 22-9

Conference Record (Place): 15-1 (1st) Starters Returning/Lost: 1/4 Letterwinners Returning/Lost: 8/7

Newcomers: 5

Quick Facts

Brooks Donald Williams

Location: Lake Charles, La. Enrollment: 8,922 Founded: 1935 Conference: Southland Nickname: Cowgirls Colors: Royal Blue & Yellow

Arena (Capacity): Burton Coliseum (8,000)

University Personnel

President: Dr. Robert Hebert Athletics Director: Tommy McClelland Athletics Department Phone: (337) 475-5200

Media Information

Basketball Contact: Pam LaFosse Office Phone: (337) 475-5926

E-mail Address: plafosse@mcneese.edu

SID Mailing Address:

Box 92735 Lake Charles, LA 70609

Web site: www.yalebulldogs.com FAX Number: (337) 475-5928 Basketball Office Phone: (337) 475-5476

Coaching Staff

Head Coach (Alma Mater): Brooks Donald Williams

(Mississippi State, '00)

Record at McNeese: 24-37 (3rd season)

Overall Record: Same

Assistant Coaches: Garry Brodhead, Jada Mincy, Sallie

Guillory

Kentucky vs. McNeese State

Series Record: 1st meeting

Opponent Team Info

2008-09 Record: 14-16 Conference Record (Place): 6-10 (7th) Starters Returning/Lost: 3/2 Letterwinners Returning/Lost: 8-4



MIAMI (OHIO)



Dec 1 2009 Lexington,



Courtney Reed

Quick Facts

Location: Oxford. Ohio Enrollment: 16.300 Founded: 1809

Maria Fantanarosa

Conference: Mid-American Nickname: RedHawks Colors: Red & White

Arena (Capacity): Millett Hall (6,400)

University Personnel

President: Dr. David C. Hodge Athletics Director: Brad Bates

Athletics Department Phone: (513) 529-3113

Media Information

Basketball Contact: Michael Roth Office Phone: (513) 529-7092 E-mail Address: rothmb@muohio.edu

SID Mailing Address:

Millett Hall Oxford, OH 45056

Press Row Phone: (513) 529-7276 Web site: www.MURedHawks.com FAX Number: (513) 297-3963

Basketball Office Phone: (513) 529-3300

Coaching Staff

Head Coach (Alma Mater): Maria Fantanarosa (Miami, '90)

Record at MU: 177-148 (12th season) Overall Record: 184-168 (13th season) Associate Head Coach: Lisa Hayden Assistant Coaches: Colleen Day, Vicki Hall

Kentucky vs. Miami (Ohio)

Series Record: 13-2 At Lexington: 7-0 At Oxford: 6-2 At Neutral: 0-0 Overall Streak: Won 3

Last Game: Jan. 3, 2009, UK 80 - MU 55 (A)

Opponent Team Info

2008-09 Record: 16-15

Conference Record (Place): 7-9 (4th/East)

Starters Returning/Lost: 2-3 Letterwinners Returning/Lost: 8/5

Newcomers: 3

CINCINNATI



Dec. 4, 2009 Cincinnati. Ohio



Kahla Roudebush

FLORIDA A&M



Dec. 13 2009 Lexington, Ky.



LeDawn Gibson

Deidra Jones

Quick Facts

Location: Cincinnati, Ohio Enrollment: 36,518 Founded: 1819 Conference: Big East Nickname: Bearcats Colors: Red & Black

Jamelle Elliott

Arena (Capacity): Fifth Third Arena (13,176)

University Personnel

President: Monica Rimai Athletics Director: Mike Thomas

Athletics Department Phone: (513) 556-5191

Media Information

Basketball Contact: Jeremy Martin Office Phone: (513) 556-5191 E-mail Address: Jeremy.Martin@uc.edu

SID Mailing Address: 2751 O'Varsity Way, Suite 860 Richard E. Lindner Center P.O. Box 210021 Cincinnati. OH 45221-0021 Press Row Phone: (513) 556-3800

Web site: GoBEARCATS.com FAX Number: (513) 556-0619 Basketball Office Phone: (513) 556-2255

Coaching Staff

Head Coach (Alma Mater): Jamelle Elliott (Connecticut, '96)

Record at UC: (1st season) Overall Record: same

Associate Head Coach: Mark Ehlen

Assistant Coaches: LaRita Wilcher, E. Todd Moore

Kentucky vs. Cincinnati

Series Record: 18-6 At Lexington: 13-0 At Cincinnati: 5-5 At Neutral: 0-1 Overall Streak: Won 1

Last Game: Nov. 17, 2008, UK 58 - UC 55 (H)

Opponent Team Info

2008-09 Record: 14-17

Conference Record (Place): 3-13 (16th) Starters Returning/Lost: 3/2 Letterwinners Returning/Lost: 6/2

Newcomers: 4

Quick Facts

Location: Tallahassee, Fla. Enrollment: 12,000 Founded: 1887

Conference: Mid-Eastern Athletic

Nickname: Rattlers Colors: Orange & Green

Arena (Capacity): Gaither Gym (3,365)

University Personnel

President: Dr. James Ammons Athletics Director: William "Bill" Hayes Athletics Department Phone: (850) 599-3868

Media Information

Basketball Contact: Ronnie Johnson Office Phone: (850) 599-3200

E-mail Address: Ronnie.Johnson@famu.edu

SID Mailing Address: FAMU Sports Information Gaither Athletic Center 1835 Wahnish Way Tallahassee, FL 32307

Press Row Phone: (850) 599-8440 / 8441 Web site: www.thefamurattlers.com FAX Number: (850) 599-3206

Basketball Office Phone: (850) 561-2193

Coaching Staff

Head Coach (Alma Mater): LeDawn Gibson (Warner

Southern, '00)

Record at Florida A&M: 14-17 (2nd season)

Overall Record: same

Assistant Coaches: Latasha Shipman, Stephen Joyner,

Andrea Johnson

Kentucky vs. Florida A&M

Series Record: 1-0 At Lexington: 1-0 At Tallahassee: 0-0 At Neutral: 0-0 Overall Streak: Won 1

Last Game: Nov. 21, 2005, UK 84 - FAMU 55 (H)

Opponent Team Info

2008-09 Record: 14-17

Conference Record (Place): 9-7 (9th) Starters Returning/Lost: 2/3 Letterwinners Returning/Lost: 4/6

LOUISVILLE



Dec. 20. 2009 Lexington,



Deseree' Byrd

Quick Facts

Location: Louisville, Ky. Enrollment: 22.000 Founded: 1798 Conference: Big East Nickname: Cardinals Colors: Red, Black & White

Arena (Capacity): Freedom Hall (18,865)

University Personnel

President: Dr. James Ramsey Athletics Director: Tom Jurich

Athletics Department Phone: (502) 852-5732

Media Information

Basketball Contact: Kim Pemberton Office Phone: (502) 852-6581

E-mail Address: kapemb01@louisville.edu

SID Mailing Address:

2100 S. Floyd St., SAC Rm. E203

Louisville, KY 40208

Press Row Phone: (502) 852-5567 Web site: www.UofLsports.com FAX Number: (502) 852-7401

Basketball Office Phone: (502) 852-7401

Coaching Staff

Head Coach (Alma Mater): Jeff Walz

(Northern Kentucky, '95)

Record at Louisville: 60-15 (3rd season)

Overall Record: Same

Assistant Coaches: Stephanie Norman, Michelle

Clark-Heard, Bethann Ord

Kentucky vs. Louisville

Series Record: 28-17 At Lexington: 18-4 At Louisville: 9-12 At Neutral: 1-1 Overall Streak: Lost 5

Last Game: Dec. 14, 2008, UK 59 - UofL 75 (A)

Opponent Team Info

2008-09 Record: 34-5

Conference Record (Place): 14-2 (2nd) Starters Returning/Lost: 2/3 Letterwinners Returning/Lost: 6/5

Newcomers: 6

UT-MARTIN



Dec. 22. 2009 Lexington, Ку.



Allison Wright

Quick Facts

Location: Martin, Tenn. Enrollment: 7,200 Founded: 1900 Conference: Ohio Valley Nickname: Skyhawks Colors: Navy Blue & Orange

Arena (Capacity): Skyhawk Arena (7,000)

University Personnel

Chancellor: Dr. Tom Rakes Athletics Director: Phil Dane

Athletics Department Phone: (731) 881-7660

Media Information

Basketball Contact: Matthew Maxev Office Phone: (731) 881-7632 A P. 777

E-mail Address: mmaxey@utm.edu

SID Mailing Address: 1022 Elam Center Martin, TN 38238

Press Row Phone: (731) 881-7694 Web site: www.utmsports.com FAX Number: (731) 881-7624 Basketball Office Phone: (731) 881-7681

Coaching Staff

Head Coach (Alma Mater): Kevin McMillan (Rhodes, '89)

Record at UT Martin: (1st season) Overall Record: (1st season)

Assistant Coaches: Brian Haskins, Jessica Gravson Graduate Assistant Coach: Heather Scruggs

Kentucky vs. UT Martin

Series Record: 3-0 At Lexington: 2-0 At Martin: 1-0 At Neutral: 0-0 Overall Streak: Won 3

Last Game: Dec. 28, 1999, UK 93 - UTM 55 (H)

Opponent Team Info

2008-09 Record: 2-27

Conference Record (Place): 0-18 (11th) Starters Returning/Lost: 2/3 Letterwinners Returning/Lost: 4/7

Newcomers: 8

MIDDLE TENNESSEE STATE



Murfreesboro. Tenn





Alysha Clark

Quick Facts

Location: Murfreesboro, Tenn.

Enrollment: 25,191 Founded: 1911 Conference: Sun Belt Nickname: Blue Raiders Colors: Royal Blue & White

Arena (Capacity): Murphy Center (11,520)

University Personnel

President: Dr. Sidney McPhee Athletics Director: Chris Massaro

Athletics Department Phone: (615) 898-2450

Media Information

Basketball Contact: Travis Woods Office Phone: (615) 898-5270

E-mail Address: woods@goblueraiders.com

SID Mailing Address: MTSU Box 20 Murfreesboro, TN 37132 Web site: GoBlueRaiders.com FAX Number: (615) 898-5626

Basketball Office Phone: (615) 898-2968

Coaching Staff

Head Coach (Alma Mater): Rick Insell (Middle Tennessee, '77)

Record at MTSU: 100-33 (5th season)

Overall Record: Same

Assistant Coaches: Allison Clark, Khadija J. Head,

Tom Hodges

Graduate Assistant Coach: Krystle Horton

Kentucky vs. Middle Tennessee

Series Record: 9-2 At Lexington: 5-1 At Murfreesboro: 3-1 At Neutral: 1-0 Overall Streak: Won 6

Last Game: Dec. 28, 1999, UK 93 - UTM 55 (H)

Opponent Team Info

2008-09 Record: 28-6

Conference Record (Place): 17-1 (1st) Starters Returning/Lost: 5/0 Letterwinners Returning/Lost: 10/0



MISSISSIPPI VALLEY STATE



Jan 1 2010 Lexington,



Kanesha Smith



Athens, Ga. Feb. 11, 2010 Lexington, Kv.

GEORGIA

Jan. 7,

2010



Ashley Houts

VANDERBILT

Jan. 10,



2010 Lexington, Ky. Feb. 18. 2010 Nashville, Tenn.



Melanie Balcomb Merideth Marsh

Quick Facts

Location: Itta Bena, Miss. Enrollment: 3,767 Founded: 1950

Conference: Southwestern Athletic

Nickname: Delta Devils Colors: Forest Green & White

Arena (Capacity): R.W. Harrison Complex (6,500)

University Personnel

President: Dr. Donna H. Oliver Athletics Director: Donald Ray Sims Athletics Department Phone: (662) 254-3550

Media Information

Basketball Contact: William Bright Jr. Office Phone: (662) 254-3011 E-mail Address: sportsinfo@mvsu.edu

SID Mailing Address:

MVSU Department of Athletics

14000 Hwy 82 West Itta Bena, MS 38941

Press Row Phone: (662) 299-3639 Web site: www.mvsu.edu FAX Number: (662) 254-3639 Basketball Office Phone: (662) 254-3024

Coaching Staff

Head Coach (Alma Mater): Nate Kilbert (MVSU, '87) Record at MVSU: 81-148 (9th season)

Overall Record: Same

Assistant Coaches: Alyse Wells-Kilbert, Tasha Thomas-

Kentucky vs. Mississippi Valley

Series Record: 1-0 At Lexington: 1-0 At Itta Bena: 0-0 At Neutral: 0-0 Overall Streak: Won 1

Last Game: Dec. 19, 2006, UK 84 - MVSU 37 (H)

Opponent Team Info

2008-09 Record: 13-19

Conference Record (Place): 9-9 (5th) Starters Returning/Lost: 3/2 Letterwinners Returning/Lost: 8/5

Newcomers: 6

Quick Facts

Location: Athens. Ga. Enrollment: 33 831 Founded: 1785

Andy Landers

Conference: Southeastern Nickname: Lady Bulldogs Colors: Red & Black

Arena (Capacity): Stegeman Coliseum (10,523)

University Personnel

President: Dr. Michael F. Adams Athletics Director: Damon Evans

Athletics Department Phone: (706) 542-9036

Media Information

Basketball Contact: Mike Moblev Office Phone: (706) 542-1621

E-mail Address: mmobley@sports.uga.edu

SID Mailing Address: P.O. Box 1472 Athens, GA 30613

Press Row Phone: (706) 542-8052 Web site: www.georgiadogs.com FAX Number: (706) 542-9339

Basketball Office Phone: (706) 542-1176

Coaching Staff

Head Coach (Alma Mater): Andy Landers

(Tennessee Tech, '74)

Record at UGA: 725-239 (31st season) Overall Record: 807-260 (35th season) Assistant Coaches: La'Keshia Frett, Kim Hairston,

Cameron Newbauer

Kentucky vs. Georgia

Series Record: 11-31 At Lexington: 7-11 At Athens: 3-14 At Neutral: 1-6 Overall Streak: Lost 2

Last Game: March 5, 2009, UK 64 - UGA 82 (N)

Opponent Team Info

2008-09 Record: 18-14

Conference Record (Place): 7-7 (7th) Starters Returning/Lost: 4/1 Letterwinners Returning/Lost: 6-4

Newcomers: 7

Quick Facts

Location: Nashville, Tenn. Enrollment: 6.532 Founded: 1873

Conference: Southeastern Nickname: Commodores Colors: Black & Gold

Arena (Capacity): Memorial Gymnasium (14,168)

University Personnel

Chancellor: Nicholas S. Zeppos Vice Chancellor: David Williams II

Athletics Department Phone: (615) 322-4727

Media Information

Basketball Contact: Chris Weinman Office Phone: (615) 343-4121

E-mail Address: chris.weinman@vanderbilt.edu

SID Mailing Address: 2601 Jess Neely Drive Nashville, TN 37212

Press Row Phone: (615) 320-0436 Web site: www.vucommodores.com FAX Number: (615) 343-7064 Basketball Office Phone: (615) 343-8482

Coaching Staff

Head Coach (Alma Mater): Melanie Balcomb

(Trenton State, '84)

Record at Vanderbilt: 172-61 (7th season) Overall Record: 335-165 (16 seasons)

Assistant Coaches: Vicky Picott, Lisa Cermignano,

Kim Rosamond

Kentucky vs. Vanderbilt

Series Record: 12-26 At Lexington: 7-10 At Nashville: 4-13 At Neutral: 1-3 Overall Streak: Lost 13

Last Game: Feb. 8, 2009, UK 62 - VU 72 (H)

Opponent Team Info

2008-09 Record: 26-9

Conference Record (Place): 10-4 (2nd) Starters Returning/Lost: 3/2 Letterwinners Returning/Lost: 8/5

SOUTH CAROLINA



Feb. 21, 2010 Lexington, Ky.



Lakeisha Sutton

ALABAMA

Jan 17



2010 Lexington, Ky.



Tierney Jenkins

.

ARKANSAS

Jan 21



2010 Lexington, Ky. -Feb. 7, 2010 Fayetteville, Ark.



Charity Ford

Quick Facts

Location: Columbia, S.C. Enrollment: 27,390 Founded: 1801

Conference: Southeastern Nickname: Gamecocks Colors: Garnet & Black

Arena (Capacity): Colonial Life Arena (18,000)

University Personnel

President: Dr. Harris Pastides
Athletics Director: Eric Hyman

Athletics Department Phone: (803) 777-5204

Media Information

Basketball Contact: Diana Koval
Office Phone: 803-777-7977
E-mail Address: dkoval@mailbox.sc.edu

SID Mailing Address:

Roost "B" 1322 Heyward St. Columbia, SC 29208

Press Row Phone: (803) 777-6182 Web site: www.GamecocksOnline.com FAX Number: (803) 777-2967 Basketball Office Phone: (803) 777-0371

Coaching **St**aff

Head Coach (Alma Mater): Dawn Staley (Virginia, '92) Record at South Carolina: 10-18 (2nd season) Overall Record: 182-98 (10th season) Assistant Coaches: Lisa Boyer, Carla McGhee,

Nikki McCray

Kentucky vs. South Carolina

Series Record: 26-16 At Lexington: 15-5 At Columbia: 8-11 At Neutral: 3-0 Overall Streak: Won 2

Last Game: March 1, 2009, UK 70 - USC 53 (A)

Opponent Team Info

2008-09 Record: 10-18

Conference Record (Place): 2-12 (11th)

Starters Returning/Lost: 4/1 Letterwinners Returning/Lost: 6/6

Newcomers: 5

Quick Facts

Wendell Hudson

Location: Tuscaloosa, Ala. Enrollment: 27,052 Founded: 1831 Conference: Southeastern

Conference: Southeastern Nickname: Crimson Tide Colors: Crimson & White

Arena (Capacity): Coleman Coliseum (15,316)

University Personnel

President: Dr. Robert E. Witt Athletics Director: Mal Moore

Athletics Department Phone: (205) 348-3697

Media Information

Basketball Contact: Jessica Paré Office Phone: (205) 348-3673 E-mail Address: jpare@ia.ua.edu SID Mailing Address:

P.O. Box 870391 Tuscaloosa, AL 35487-0391 Press Row Phone: (205) 348-6084 Web site: www.rolltide.com

FAX Number: (205) 348-8841 Basketball Office Phone: (205) 348-7077

Coaching Staff

Head Coach (Alma Mater): Wendell Hudson

(Alabama, '73)

Record at Alabama: 13-17 (2nd season)
Overall Record: 252-144 (14th season)
Associate Head Coach: Joni Crenshaw
Assistant Coaches: Ty Evans, Stacey Franklin

Kentucky vs. Alabama

Series Record: 19-15 At Lexington: 11-5 At Tuscaloosa: 5-9 At Neutral: 3-1 Overall Streak: Won 4

Last Game: Jan. 15, 2009, UK 67 - UA 57 (A)

Opponent Team Info

2008-09 Record: 13-17

Conference Record (Place): 1-13 (12th) Starters Returning/Lost: 5/0 Letterwinners Returning/Lost: 10/2

Newcomers: 5

Quick Facts

Location: Fayetteville, Ark. Enrollment: 17,938 Founded: 1871 Conference: Southeastern

Conference: Southeastern Nickname: Razorbacks Colors: Cardinal & White

Arena (Capacity): Bud Walton Arena (19,500)

University Personnel

President: Dr. G. David Gearhart Athletics Director: Jeff Long

Athletics Department Phone: (479) 575-4959

Media Information

Basketball Contact: Jeri Thorpe Office Phone: (479) 575-5037 E-mail Address: jthorpe@uark.edu SID Mailing Address: 131 Barnhill Arena

Press Row Phone: (479) 575-6622 Web site: www.arkansasrazorbacks.com FAX Number: (479) 575-7481 Basketball Office Phone: (479) 575-3707

Coaching Staff

Fayetteville, AR 72703

Head Coach (Alma Mater): Tom Collen

(Bowling Green, '77)

Record at Arkansas: 35-27 (3rd season)
Overall Record: 242-96 (12th season)
Associate Head Coach: Tim Eatman

Assistant Coaches: Zenarae Antoine, Greg Collins

Kentucky vs. Arkansas

Series Record: 12-12 At Lexington: 8-3 At Fayetteville: 2-8 At Neutral: 2-1 Overall Streak: Won 6

Last Game: Jan. 11, 2009, UK 72 - ARK 63 (H)

Opponent Team Info

2008-09 Record: 18-14

Conference Record (Place): 6-8 (8th) Starters Returning/Lost: 2/3 Letterwinners Returning/Lost: 9/3



AUBURN



Jan. 24, 2010 Lexington, Ky. -Feb. 28, 2010 Auburn, Ala.



Nell Fortner Alli Smalley

Quick Facts

Location: Auburn, Ala. Enrollment: 24,137 Founded: 1856 Conference: Southeastern Nickname: Tigers

Colors: Burnt Orange & Navy Blue

Arena (Capacity): Beard-Eaves-Memorial Coliseum

(10,500)

University Personnel

President: Dr. Jay Gogue Athletics Director: Jay Jacobs

Athletics Department Phone: (334) 844-4750

Media Information

Basketball Contact: Matt Crouch
Office Phone: (334) 844-9709
E-mail Address: mcrouch@auburn.edu

SID Mailing Address: P.O. Box 351

Auburn, AL 36831-0351

Press Row Phone: (334) 844-1933

Web site: www.auburntigers.com
FAX Number: (334) 844-9807

Basketball Office Phone: (334) 844-9200

Coaching Staff

Head Coach (Alma Mater): Nell Fortner (Texas, '82)

Record at Auburn: 101-57 (6th season)
Overall Record: 118-68 (7th season)
Assistant Coaches: Kerry Cremeans,
Mark Simons, Ayesha Whitfield

Kentucky vs. Auburn

Series Record: 11-24 At Lexington: 4-10 At Auburn: 5-9 At Neutral: 2-5 Overall Streak: Lost 1

Last Game: Feb. 12, 2009, UK 69 - AUB 81 A)

Opponent Team Info

2008-09 Record: 30-4

Conference Record (Place): 12-2 (1st) Starters Returning/Lost: 1-4 Letterwinners Returning/Lost: 7-4

Newcomers: 4

LSU



Van Chancellor

Jan. 28, 2010 Baton Rouge, La.



Allison Hightower

MISSISSIPPI STATE



Jan. 31, 2010 Starkville, Miss.



Sharon Fanning-Otis

Alexis Rack

Quick Facts

Location: Baton Rouge, La. Enrollment: 25,896 Founded: 1860 Conference: Southeastern Nickname: Tigers

Colors: Purple & Gold

Arena (Capacity): Pete Maravich Assembly Center

13.468)

University Personnel

President: Dr. John V. Lombardi Athletics Director: Joe Alleva

Athletics Department Phone: (225) 578-8001

Media Information

Basketball Contact: Bill Martin
Office Phone: (225) 578-8204
E-mail Address: wmarti4@lsu.edu
SID Mailing Address:

Baton Rouge, LA 70894-5095 Press Row Phone: (225) 578-8226 Web site: www.LSUsports.net FAX Number: (225) 578-1861

Basketball Office Phone: (225) 578-6643

Coaching Staff

P.O. Box 25095

Head Coach (Alma Mater): Van Chancellor

(Mississippi St., '65)

Record at LSU: 50-17 (3rd season)

Overall Record: 489-171 (22nd season)

Associate Head Coach: Bob Starkey

Assistant Coaches: Travis Mays, Kenya Larkin-Landers

Kentucky vs. LSU

Series Record: 7-28 At Lexington: 4-10 At Baton Rouge: 2-11 At Neutral: 1-7 Overall Streak: Lost 16

Last Game: Feb. 22, 2009, UK 56 - LSU 57 (A)

Opponent Team Info

2008-09 Record: 19-11

Conference Record (Place): 10-4 (T-2nd) Starters Returning/Lost: 4-1

Letterwinners Returning/Lost: 9-2

Newcomers: 5

Quick Facts

Location: Starkville, Miss. Enrollment: 17,824 Founded: 1878 Conference: Southeastern Nickname: Lady Bulldogs

Colors: Maroon & White
Arena (Capacity): Humphrey Coliseum (10,500)

University Personnel

President: Dr. Mark Keenum Athletics Director: Greg Byrne

Athletics Department Phone: (662) 325-2532

Media Information

Basketball Contact: Jay Middleton
Office Phone: (662) 325-0972

E-mail Address: jmiddleton@athletics.msstate.edu

SID Mailing Address: P.O. Box 5308

Mississippi State, MS 39762 Press Row Phone: (662) 325-3776 Web site: www.mstateathletics.com FAX Number: (662) 325-2563 Basketball Office Phone: (662) 325-0198

Coaching Staff

Head Coach (Alma Mater): Sharon Fanning-Otis

(UT-Chattanooga, '75)

Record at MSU: 233-186 (15th season) Overall Record: 556-412 (34th season)

Assistant Coaches: Franqua Bedell, Greg Franklin,

Sharrona Reaves

Kentucky vs. Mississippi State

Series Record: 16-17 At Lexington: 8-8 At Starkville: 5-8 At Neutral: 3-1 Overall Streak: Lost 1

Last Game: Jan. 18, 2009, UK 45 - UA 52 (A)

Opponent Team Info

2008-09 Record: 23-10

Conference Record (Place): 8-6 (6th) Starters Returning/Lost: 4/1 Letterwinners Returning/Lost: 11/3



OLE MISS



Feb 4 2010 Lexington,



Bianca Thomas

FLORIDA



2010 Lexington, Ky.

Feb 18



Steffi Sorensen

Angie Bjorklund

TENNESSEE

Feb. 25.

2010 Knoxville.

Tenn.

Quick Facts

Location: Oxford, Miss. Enrollment: 17,325 Founded: 1848 Conference: Southeastern

Nickname: Lady Rebels Colors: Cardinal Red & Navy Blue

Arena (Capacity): C.M. "Tad" Smith Coliseum (8,910)

University Personnel

Chancellor: Dr. Dan Jones Athletics Director: Pete Boone

Athletics Department Phone: (662) 915-7241

Media Information

Basketball Contact: Jay D'Abramo Office Phone: (662) 915-7896 SID Mailing Address:

P.O. Box 217 University, MS 38677

E-mail Address: jdabramo@olemiss.edu Press Row Phone: (662) 236-1931 Web site: www.olemisssports.com FAX Number: (662) 915-7006 Basketball Office Phone: (662) 915-7592

Coaching Staff

Head Coach (Alma Mater): Renee Ladner (Ole Miss, '81)

Record at Ole Miss: 31-31 (3rd season) Overall Record: Same

Assistant Coaches: Jocelyn McGilberry, Armintie Price,

Marlene Stollings

Kentucky vs. Ole Miss

Series Record: 10-20 At Lexington: 5-9 At Oxford: 4-11 At Neutral: 1-0 Overall Streak: Lost 1

Last Game: Feb. 1, 2009, UK 60 - Ole Miss 69 (A)

Opponent Team Info

2008-09 Record: 18-15

Conference Record (Place): 5-9 (T-9th) Starters Returning/Lost: 4/1 Letterwinners Returning/Lost: 12/1

Newcomers: 1

Quick Facts

Amanda Butlei

Location: Gainesville, Fla. Enrollment: 50,576 Founded: 1853 Conference: Southeastern

Nickname: Gators Colors: Orange & Blue

Arena (Capacity): Stephen C. O'Connell Center

University Personnel

President: Dr. Bernie Machen Athletics Director: Jeremy N. Foley

Athletics Department Phone: (352) 375-4683

Media Information

Basketball Contact: Kathy Cafazzo Office Phone: (352) 375-4683, ext. 6133 E-mail Address: kathyc@gators.uaa.ufl.edu

SID Mailing Address: P.O. Box 14485

Gainesville, FL 32604-2485 Press Row Phone: (352) 367-1801 Web site: www.GatorZone.com FAX Number: (352) 375-4809

Basketball Office Phone: (352) 375-4683, ext. 5511

Coaching Staff

Head Coach (Alma Mater): Amanda Butler (Florida, '95)

Record at Florida: 43-22 (3rd season) Overall Record: 83-44 (5th season)

Assistant Coaches: Susie Gardner, David Lowery,

Brenda Mock Kirkpatrick

Kentucky vs. Florida

Series Record: 19-22 At Lexington: 10-9 At Gainesville: 7-10 At Neutral: 2-3 Overall Streak: Lost 1

Last Game: Jan. 29, 2009, UK 59 - UF 74 (H)

Opponent Team Info

2008-09 Record: 24-8

Conference Record (Place): 9-5 (T-4th) Starters Returning/Lost: 3/2 Letterwinners Returning/Lost: 9/5

Newcomers: 5

Quick Facts

Pat Summitt

Location: Knoxville, Tenn. Enrollment: 26.400 Founded: 1794

Conference: Southeastern Nickname: Lady Volunteers Colors: Orange & White

Arena (Capacity): Thompson-Boling Arena (21,678)

University Personnel

President: Dr. Jan Simek Athletics Director: Joan Cronan

Athletics Department Phone: (865) 974-0001

Media Information

Basketball Contact: Debby Jennings Office Phone: (865) 974-4275 E-mail Address: djennings@utk.edu SID Mailing Address:

117 Stokely Athletics Center Knoxville, TN 37996-3110 Press Row Phone: (865) 974-0110 Web site: www.UTLadyVols.com FAX Number: (865) 974-8875

Basketball Office Phone: (865) 974-0600

Coaching Staff

Head Coach (Alma Mater): Pat Summitt

(Tennessee-Martin, '74)

Record at Tennessee: 1,005-193 (36th season)

Overall Record: Same

Associate Head Coach: Holly Warlick Assistant Coaches: Dean Lockwood.

Daedra Charles-Furlow

Kentucky vs. Tennessee

Series Record: 7-44 At Lexington: 5-20 At Knoxville: 2-19 At Neutral: 0-5 Overall Streak: Win 1

Last Game: Feb. 19, 2010, UK 66 - UT 56 (H)

Opponent Team Info

2008-09 Record: 22-11

Conference Record (Place): 9-5 (5th) Starters Returning/Lost: 3/1 Letterwinners Returning/Lost: 10/2



OPPONENT MEDIA RELATIONS INFORMATION

Alabama

(Jessica Paré)

Office Phone: (205) 348-3673 Press Row Phone: (205) 348-6084 E-mail: jpare@ia.ua.edu

Web site: www.rolltide.com

Arkansas

(Jeri Thorpe)

Office Phone: (479) 575-5037 Press Row Phone: (479) 575-6622

E-mail: jthorpe@uark.edu

Web site:

www.ArkansasRazorbacks.com

Auburn

(Matt Crouch)

Office Phone: (334) 844-9709
Press Row Phone: (334) 844-1933
E-mail: mcrouch@auburn.edu
Web site: www.auburntigers.com

Boston

(Stefanie Howlett)

Office Phone: (617) 353-7787 E-mail: howlett@bu.edu Web site: www.goterriers.com

Butler

(Josh Rattray)

Office Phone: (317) 940-9994 E-mail: jrattray@butler.edu Web site: www.butlersports.com

Chattanooga

(Anne Wehunt)

Office Phone: (423) 425-4618 E-mail: Anne-Wehunt@uts.com Web site: www.gomocs.com

Cincinnati

(Jeremy Martin)

Office Phone: (513) 556-5191
Press Row Phone: (513) 556-3800
E-mail: Jeremy.Martin@uc.edu
Web site: www.GoBEARCATS.com

Florida

(Kathy Cafazzo)

Office Phone: (352) 375-4683 x 6133 Press Row Phone: (352) 367-1801 E-mail: kathyc@gators.uaa.ufl.edu Web site: www.GatorZone.com

Florida A&M

(Ronnie Johnson)

Office Phone: (850) 561-2701 E-mail: Ronnie.Johnson@famu.edu Web site: www.thefamurattlers.com

Georgia

(Mike Mobley)

Office Phone: (706) 542-1621
Press Row Phone: (706) 542-8052
E-mail: mmobley@sports.uga.edu
Web site: www.georgiadogs.com

Louisville

(Kim Pemberton)

Office Phone: (502) 852-6581 Press Row Phone: (502) 852-5567 E-mail: kapemb01@louisville.edu Web site: www.uoflsports.com

L5U

(Bill Martin)

Office Phone: (225) 578-8204 Press Row Phone: (225) 578-8226 E-mail: wmarti4@lsu.edu Web site: www.LSUSports.net

McNeese State

(Pam LaFosse)

Office Phone: (337) 475-5207 E-mail: plafosse@mcneese.edu Web site: www.mcneesesports.com

Miami (Ohio)

(Michael Roth)

Office Phone: (513) 529-7092 E-mail: rothmb@muohio.edu Web site: www.MURedHawks.com

Middle Tennessee

(Travis Woods)

Office Phone: (615) 898-5270
Press Row Phone: (615) 898-2807
E-mail: woods@goblueraiders.com
Web site: www.GoBlueRaiders.com

Ole Miss

(Jay D'Abramo)

Office Phone: (662) 915-7896 Press Row Phone: (662) 236-1931 E-mail: jdabramo@olemiss.edu Web site: www.OleMissSports.com

Mississippi State

(Jay Middleton)

Office Phone: (662) 325-0972 Press Row Phone: (662) 236-1931

E-mail: jmiddle-

ton@athletics.msstate.edu

Web site: www.mstateathletics.com

Mississippi Valley St.

(William Bright Jr.)

Office Phone: (662) 254-3011 E-mail: sportsinfo@mvsu.edu Web site: www.mvsu.edu/athletics

Morehead State

(Matt Schabert)

Office Phone: (606) 783-2556 Press Row Phone: (606) 783-2500 E-mail:

m.schabert@moreheadstate.edu **Web site:** www.msueagles.com

South Carolina

(Diana Koval)

Office Phone: (803)-777-7977
Press Row Phone: (803) 777-6182
E-mail: dkoval@mailbox.sc.edu
Web site: www.USCSports.com

Tennessee

(Debby Jennings)

Office Phone: (865) 974-4275 Press Row Phone: (865) 974-0110 E-mail: djennings@utk.edu Web site: www.utladyvols.com

UC Santa Barbara

(Matt Hurst)

Office Phone: (805) 893-8603 Press Row Phone: (803) 893-

4361/4516

E-mail: Matt.Hurst@athletics.ucsb.edu
Web site: www.UCSgauchos.com

UT-Martin

(Matthew Maxey)

Office Phone: (731) 881-7632 E-mail: mmaxey@utm.edu Web site: www.utmsports.com

Vanderbilt

(Chris Weinman)

Office Phone: (615) 343-4121 Press Row Phone: (615) 320-0436 E-mail: chris.weinman@vanderbilt.edu Web site: www.vucommodores.com

2009-10 TRAVEL HEADQUARTERS

Nov. 24-25

UC Santa BarbaraFess Parker's Doubletree

Resort 633 East Cabrillo Blvd. Santa Barbara, CA 93103 (PH) 805-884-8505

(FX) 805-962-8198

Dec. 3-4 Cincinnati

Marriott Kingsgate Conference Hotel 151 Goodman Dr. Cincinnati, OH 45219 (PH) 513-487-3800 (FX) 513-487-3810

Dec. 27-28 Middle Tennessee

Embassy Suites 1200 Conference Center Murfreesboro, TN 37129 (PH) 615-890-4464 (FX) 615-890-4465

Jan. 6-7 Georgia

Hilton Garden Inn 390 East Washington St. Athens, GA 30601 (PH) 706-353-6800 (FX) 706-353-6807

Jan. 13-14

South Carolina Inn at USC 1619 Pendleton St. Columbia, SC 29201 (PH) 803-779-7779 (FX) 803-779-2197

Jan. 27-28 LSU

Embassy Suites 4914 Constitution Ave. Baton Rouge, LA 70808 (PH) 225-924-6566 (FX) 225-923-3712

Jan. 30-31 Mississippi State

Comfort Suites 801 Russell St. Starkville, MS 39759 (PH) 662-324-9595

•

Feb. 6-7 Arkansas

Cosmopolitan Hotel 70 North East Ave. Fayetteville, AR 72701 (PH) 479-442-5555 (FX) 479-442-2105

Feb. 13-14 Vanderbilt

Marriott Nashville at Vanderbilt 2555 West End Ave. Nashville, TN 37203 (PH) 615-321-1300 (FX) 615-340-5142

Feb. 24-25 Tennessee

Knoxville Marriott 500 Hill Ave. SE Knoxville, TN 37915 (PH) 865-637-1234 (FX) 865-637-1193

Feb. 27-28 Auburn

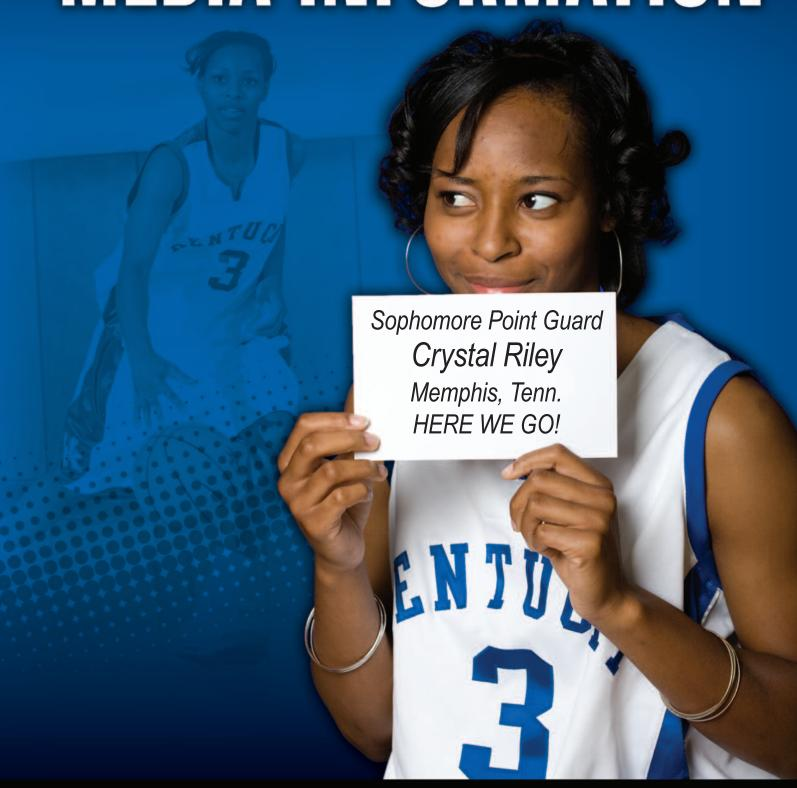
Marriott Auburn Opelika 3700 Robert Trent Jones Trail

Opelika, AL 36801 (PH) 334-741-9292 (FX) 334-741-9733

Mar. 3-7 SEC Championship

Holiday Inn Gwinnett Center 6310 Sugarloaf Parkway Duluth, GA 30097 (PH) 770-476-2022 (FX) 770-510-1808

MEDIA INFORMATION



KENTUCKY WOMEN'S BASKETBALL



UK ATHLETICS DIRECTORY

UK MEDIA RELATIONS & PUBLICATIONS DIRECTORY

DeWayne Peevy Associate Athletics Director Office: (859) 257-8398 adpe222@uky.edu





Tony Neely Media Relations DirectorOffice: (859) 257-8411
Home: (859) 224-9493
tneely@uky.edu



Brent Ingram

Media Relations Director

Office: (859) 257-8504

Home: (859) 608-6230

brent.ingram@uky.edu

Assistant





John Hayden Assistant Media Relations Director Office: (859) 257-8429 Home: (859) 559-9399 jhayd2@uky.edu



Pete Camagna
Assistant Media Relations
Director/Internet Coord.
Office: (859) 257-8502
pca222@uky.edu







David Coyle Staff PhotographerOffice: (859) 257-3838
Home: (859) 266-1605







Craig Hornberger Publications Director Office: (859) 257-8550 Home: (859) 223-6431 hornberger@uky.edu





Kim Troxall Creative DirectorOffice: (859) 257-8566
kim.troxall@uky.edu







Matt Hernandez
Publications Asst.
Office: (859) 257-8601
matt.hernandez@uky.edu

Frequently Called Numbers Media Relations......(859) 257-3838

Joe Craft Center Ticket Office(859) 257-18 or (800) 928-CA	ΓS
Memorial Coliseum Press Row(859) 323-59	00
Media Relations Fax(859) 323-43	
Twitterukaawildc	ats
FacebookKentucky Wildo	ats

Mailing/Overnight Address:

University of Kentucky Media Relations Joe Craft Center 338 Lexington Avenue Lexington, KY 40506

Administration......257-8000
Mitch Barnhart, Athletics Director

Rob Mullens, Deputy Director of Athletics
John Cropp, Associate Director of Athletics\Administration
Russ Pear, Associate Director of Athletics\Operations
Lisa Peterson, Associate Director of Athletics\Finance\SWA
Leon Smith, Assistant Director of Athletics/Advancement
Sandy Morgan, Executive Associate to Athletics Director

Basketball Office257-6046

Matthew Mitchell, Head Coach
Kyra Elzy, Assistant Coach/Recruiting Coordinator
Matt Insell, Assistant Coach
Shalon Pillow, Assistant Coach
Pam Stackhouse, Assistant Director of Athletics/Women's Basketball
Christian Stefanopoulos, WBB Coaching Video Coordinator

Kevin Saal, Events Coordinator

Jamie Moberly, Events Coordinator

Lori Donaldson, Director of Major Gifts Elizabeth Briggs, K Fund Relations Coordinator

Compliance......257-8604
Sandy Bell, Senior Associate Athletics Director/Student Services
John Butler, Assistant Director of Athletics/Compliance

Marketing & Licensing257-8022
Jason Schlafer, Assistant Director of Athletics\Marketing, Licensing

Leslie Bray, Special Events Director Lisa Pearson, Assistant Marketing Director Nathan Schwake, Assistant Marketing Director

Heather McAtee, Director of Compliance

Ticket Office.....257-1818

Joe Sharpe, Assistant Director of Athletics\Ticket Operations Barbara Osborne, Ticket Manager Cathy Hurst, Assistant Ticket Manager Kim Irwin, Ticket Office Accountant

Strength/Condition & Training257-2750Courtney Jones, Senior Athletic Trainer

Stephanie Tracey-Simmons, Strength/Conditioning Coach

Video257-4830

Tim Asher, Coaching Video Director Shane Fannin, Sports Video Director Brad Nally, Video Productions Coordinator

HISTORY

STAFF



MEDIA POLICIES AND PROCEDURES

MEDIA POLICIES

Credential Requests

Current season credentials previously issued for football and/or men's basketball, will be accepted for use in covering home UK Hoops games. If you do not have season credentials for football or men's basketball but wish to cover UK Hoops throughout the season, e-mail your season credential requests by Nov. 3 to:

Susan Lax

Associate Director of Media Relations E-mail: slax0@uky.edu

SEC Credential Policy

By accepting or using a media credential ("Credential") for access to any game or athletic contest sponsored or hosted by the Southeastern Conference (the "SEC") or by any one or more of its member institutions (herein an "Event" or the "Events") each person and entity issued such a Credential (herein referred to, along with the employer of each such person, collectively as a "Bearer") agrees to the following terms and conditions:

Each Bearer must be and hereby represents that he or she is acting on a specific assignment for an accredited media agency and has a legitimate working function in connection with the Event attended. The Credential is not transferable and may be revoked at any time.

The rights and privileges granted to Bearer may be terminated if any term or condition for use of the Credential is breached. The unauthorized use of the Credential subjects the Bearer to ejection from the Event.

While within the Event venue, Bearer shall, at all times, adhere to the policies in place for the Event, abide by and respect access limitations, and accept and follow directions provided by the SEC or the SEC member institution(s) hosting the Event.

Bearer assumes all risks incidental to the performance by the Bearer of Bearer's services in connection with the Event and assumes all risks incidental to each Event, whether occurring before, during or after the actual playing of the Event, and agrees that the SEC, its member institutions, and their respective agents, employees, directors, officers, student-athletes, coaches, and contractors shall not be liable for bodily injury, property damage or theft losses suffered or incurred by Bearer at the Event. Bearer understands that sports contests are physical, and that in the normal course of play it is possible for balls, players, or other objects to leave the court, track, course, or field of play and impact spectators. Bearer hereby waives and releases any and all Claims (as defined below) against the SEC and its member institutions arising directly or indirectly from any such injury, including those attributable to their negligence or that of their agents.

In the event that the name or likeness of Bearer is included in any broadcast, telecast, photograph, film, video or other media taken in connection with any Event, Bearer grants the SEC (or, if the media is controlled by a SEC member, grants such SEC member) the nonexclusive, transferable, perpetual right and license to use (and to sublicense the use of) such name and likeness in any media worldwide whether now known or thereafter devised.



Media Services

Interview Policies-General - All interviews with Kentucky women's basketball players or staff members must be arranged through the Media Relations office. Media should never contact a player or coach directly. Team locker rooms, and other team quarters are private team areas. Media members are not permitted in these areas unless accompanied by appropriate University personnel.

Practice — Practice usually runs from 3-6 p.m. on the women's court of the Joe Craft Center. Media planning to attend practice should call in advance due to changing practice schedules during the season. Player and coaches interviews can be conducted following each practice. Gameday shoot-arounds are closed to the media.

News Conference — Coach Mitchell and selected players meet with members of the media in the Memorial Coliseum media room at schedule times to be announced.

Telephone Player Interviews — Request telephone interviews at least 24 hours in advance through the Media Relations office. Telephone requests will be returned when players' schedules allow.

Radio Call-In Shows/Internet Chats — As specified by the Southeastern Conference, no players will be allowed to participate in live radio shows or on live chat sessions on the Internet other than UKAthletics.com. Coach Mitchell may participate in radio shows as his schedule allows.

Postgame Interviews — Selected players and both head coaches will be available to the media following a 10-minute cooling off period at the end of the game in the Memorial Coliseum media room.

Approximately 10 minutes after the game ends, Coach Mitchell conducts his postgame press conference while a player is taken to the Big Blue Sports Network. Following Coach Mitchell's press conference and the visiting team's press conference, selected UK players are brought to the

media interview room.

SIDs from each school should be asked to coordinate any other interview requests.

Quotes will be available for all working media in the UK Media Relations Office and on the official UK web site. UKAthletics.com

UKAthletics.com — The official Web site for University of Kentucky Athletics is updated 24 hours before each game with the latest game notes and and guotes from Coach Mitchell and selected players.

Following each game, the site will post a game box score with summary, postgame quotes and notes from all home games and updated season statistics.

Accessing Publicity Photos/Logos — Media members wishing to obtain photos and logos of the University of Kentucky men's basketball team may do so by utilizing the XOS Vault System. Please contact a member of the UK Media Relations Office for the website and login information.

Radio/TV Rights — Broadcasting rights to UK Hoops games are assigned exclusively to IMG College (formerly Host Communications) of Lexington. Contact Mike Dodson, network coordinator, at (859) 226-HOST for questions. Two phone lines and an ISDN line are provided for visiting radio on press row.

Video Highlights/Feeds — UKAA Video Services can provide highlight footage of most UK games. Contact Brad Nally at (859) 257-9863 to request assistance. Video highlight feeds for non-televised games will be announced prior the games.

Game Day Media Services

Media Parking — A limited number of parking spaces are available in the back of Memorial Coliseum off Rose Street and College Blvd. Requests for parking should be made when submitting press and/or photo credential requests



Bearer agrees to indemnify and save harmless the SEC, its member institutions, and their respective agents, employees, directors, officers, student-athletes, coaches, and contractors, of and from any and all claims, liabilities, demands and causes of action asserted by persons and entities other than the SEC and its member institutions (jointly "Claims") arising out of any act or omission, or anything done or purported to have been done, by Bearer, including but not limited to Claims arising from Bearer's breach of any term or condition hereof. With respect to any Claim that might give rise to liability of the Bearer as an indemnitor, the indemnified party shall: (a) have the right to fully participate in the litigation of such claim with counsel selected by the indemnified party at the sole expense of the Bearer, and (b) not be obligated, without its consent, to participate in any settlement of such Claim.

SEC Real-Time Internet Policy

By acceptance and use of an SEC media credential, the holder agrees to the following conditions for any and all athletic events hosted by the SEC and its member institutions:

- 1. The SEC and its member institutions grant a media organization a limited license to use certain gathered information on the media organization's own Internet or online site beginning at the start of an athletic event and up to the conclusion of such event, all subject to the following limitations and conditions:
- (a) No more than 10 still photographs may be used for news coverage of the game and other editorial purposes during the event.
- (b) Video tape may only be shown as part of a single, non-archived, online "simulcast" of a television station's regularly-scheduled news program.
- (c) While a game is in progress, the use of textual statistical information is time-delayed and limited in amount (e.g., updates pertaining to score, injuries and national, conference or institutional record-breaking performances, a condensed half-time story) so that an organization's Internet or online game coverage does not undercut the authorized and rights-paying fee organization's rights to play-by-play accounts of the game and/or exclusivity as to such rights.
- 2. Any proposed media use on an Internet or online sight of the game information that is more detailed and/or more than described above will require separate written authorization by the SEC and/or its member institutions. However, such written authorization will not permit the use of game information in entertainment contexts and will not authorize game coverage that, due to immediacy or detail, constitutes or approaches a play-by-play account of a game.
- 3. Should any of these conditions be breached, the SEC and/or its member institutions will issue a written warning for the first violation. If this violation occurs during the last game of the institutions' regularly-scheduled season, the media organization may not be credentialed for the SEC Tournament. A second violation of this policy will result in revocation of credentials to cover future basketball games hosted by the SEC and/or its member institutions.

Media Entrance/Will Call — The media entrance is ocated in the back of Memorial Coliseum (behind Papa John's and Qdoba). The entrance is marked MEDIA ROOM. Credentials are not available at the public Will Call window on Euclid Avenue and will not be mailed.

Media Room — The media room is located in Memorial Coliseum and can be accessed through the hallway on the press row side of the Coliseum. Working facilities, with electrical outlets and a limited number of telephones, are available.

Media Services — The University of Kentucky uses a computerized statistics system. Working media will receive:

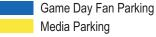
- · Game program and notes
- · Halftime statistics
- · Final statistics
- · Complete play-by-play
- · Shot charts
- Coach and player quotes

Wireless Access — Memorial Coliseum offers free wireless internet service to media members. To log on, open a browser window, go to https://ukwg1.uky.edu, sign in as a Guest and type in a valid email address.

To use the UK Wireless Network, you must select the 'ukyedu' network name (SSID, service set identifier) from the list of available wireless networks that appear in your wireless card configuration program, and WEP (wireless encryption protocol) must be disabled.

For more information about wireless access to UK computing systems, please see the Wireless Authentication page (http://www.uky.edu/Wireless/authentication.html).

Press Row Telephone — Working media not able to attend games at Memorial Coliseum may get score updates by dialing (859) 323-5900 or by logging on to the official web site: UKAthletics.com





Photographers — The photo zones are located in each end zone of the playing floor. Some photo spots have been assigned. Because of safety concerns, no shooting is allowed on either sideline. See David Coyle at the site for technical assistance.



Matthew Mitchell discusses upcoming games during weekly press conferences in the Memorial Coliseum media room.

Hoops -

FOLLOWING THE CATS

MEDIA OUTLETS

Print Media

Associated Press (Jeff McMurray) 100 Midland Ave. Lexington, KY 40508 (859) 254-2070 Fax (859) 255-1137

Danville Advocate-Messenger

(Larry Vaught) larry@amnews.com 330 South Fourth St. Danville, KY 40422 (859) 236-2551 Fax (859) 236-9566

The State-Journal

(Philip Case, Brian Rickerd, Chase Sewell) sports@state-journal.com 1216 Wilkerson Blvd. Frankfort, KY 40601 (502) 227-4556 Fax (502) 227-2831

Kentucky Kernel

sports@kykernel.com 026 Grehan Journalism Bldg Lexington, KY 40506 (859) 257-1915 Fax (859) 323-1906

Kentucky New Era

(Joe Wilson, Kevin Hoffman) jwilson@kentuckynewera.com P.O. Box 729 Hopkinsville, KY 42241 (270) 886-4444 jwilson@kentuckynewera.com

Lexington-Herald Leader

(Jennifer Smith) Jsmith3@herald-leader.com 100 Main and Midland Lexington, KY 40508 (859) 231-3227 (800) 950-6397 Fax (859) 255-7236

Louisville Courier-Journal

(Eric Crawford, Jody Demling, Brett Dawson) 525 W. Broadway Louisville, KY 40202 (502) 582-4011 (800) 765-4011 Fax (502) 582-7186

Murray Ledger & Time

(Michael Dan, Tommy Dillard)) 1001 Whitnell Ave. Murray, KY 42071 (270) 753-1916 sports@murrayledger.com

Paducah Sun

(Steve Millizer, Joey Fosko) smillizer@paducahsun.com jfosko@paducahsun.com P.O. Box 2300 Paducah, KY 42002 (270) 575-8665 (800) 599-1771

Radio

WVLK Radio

(Larry Glover, Scott Johnson) news@WVLKam.com 300 W. Vine St. Lexington, KY 40507 (859) 253-5900 Fax (859) 253-5943

WLAP Radio

(Aaron Trimmer) 2601 Nicholasville Rd. Lexington, KY 40503 (859) 422-1000 Fax (859) 422-1038

IMG Sports

(Dick Gabriel, Mike Dodson, Neil Price) dick.gabriel@imgworld.com, neil.price@imgworld.com, mike.dodson@imgworld.com 546 East Main Street Lexington, KY 40508 (859) 226-4678

Kentucky Network

(Doug Ormay) dougormay@clearchannel.com P.O. Box 1084 Louisville, KY 40201 (502) 479-2253 (888) 566-0001

WHAS Radio

(Lachlan McLean) lach@whas.com 4000 #1 Radio Dr. Louisville, KY 40218 (502) 479-2222

WLXG Radio

(Chris Cross, Mike Cameron) celliott@Imcomm.com 401 W. Main St., Suite 301 Lexington, KY 40507 (859) 233-1515

WLW Radio

WEW Natio
(Bill Dennison)
seg@700wlw.com
8044 Montgomery Rd., Suite 650
Cincinnati, OH 45236
(513) 686-8300





The University of Kentucky is in the midst of a landmark 10-year deal for the University's expanded multi-media marketing rights.

The agreement was signed in 2005 with IMG College (formerly Host Communications) and Gray Television. IMG partnered with Lexington's top-rated television station, WKYT, to pay the University \$80.5 million over the 10 years of the agreement, making it one of the most lucrative deals of its kind in NCAA history.

Also, enhancing Kentucky's national presence is the SEC's new unprecedented 15-year deal with ESPN. Beginning in 2009, at least 60 SEC women's basketball games will be available on national or regional television.

"The SEC Network, through the efforts of ESPN, will be the largest college sports syndication television package in the country," SEC Commissioner Mike Slive said. "The SEC will be the most widely distributed conference in the country, utilizing every known distribution platform, including national network, national cable, over the air syndication, regional cable, Internet, broadband, and mobile TV phones, all of which will be supplemented by the SEC Digital Network and our local institutional packages."

ESPN's deal is reportedly worth more than \$2 billion, the most lucrative in history for a college athletics conference.

In addition to the SEC TV pacts, the Big Blue Sports Network features full-game action of five selected UK Hoops home games that also will be broadcast on Fox Sports Net South. The crew includes WKYT-TV sports anchor Christi Thomas (left) as the analyst and former WHAS-TV sports anchor Garry Gupton (right) on play-by-play. Sideline reporter Carl Nathe (not pictured) also is a member of the BBSN TV crew for UK Hoops.

UK HOOPS BIG BLUE NETWORK TELEVISED GAMES

Dec. 13	
Dec. 20	Louisville 1:00 pm
Jan. 10	Vanderbilt 1:00 pm
Feb. 4	





FOLLOWING THE CATS

THE MATTHEW MITCHELL TV SHOW

The Matthew Mitchell Show, featuring highlights of recent games and player profiles, is hosted by Coach Mitchell along with co-host Christi Thomas. The show can be seen on Lexington's WKYT Channel 27 (Cable 2) and also is available on UKAthletics.com. Check local listings for dates and times.





Here's a breakdown of the WOMEN'S BASKETBALL SEC TV deal:

- SEC teams will play a minimum of EIGHT games (16 appearances) on ESPN or ESPN2 and one of the networks will also televise the conference tournament championship game.
- ESPNU will also feature a minimum of EIGHT games (16 appearances) by SEC teams, in addition to the women's conference tournament semifinals.
- · ESPN Regional Television (known as the SEC Network) will syndicate ONE gameof-the-week during the regular season.
- In addition to the ESPN games, FS South will air a minimum of 16 games and CSS will air a minimum of 16 games.
- The NCAA Tournament 1st/2nd rounds will be on FS South or CSS (decision has not been made yet); the Semifinals will be on ESPNU and the Championship on ESPN or ESPN2.
- · In addition to the SEC/ESPN TV pacts, the Big Blue Sports Network will feature full-game, tape-delayed action of at least FIVE UK women's basketball home games that are not televised by ESPN. The network serves eight over-the-air stations and Fox Sports Net South on cable.



MEDIA OUTLETS

Speciality Publications

The Cats' Pause (Darrell Bird, Matt May) dbird@catspause.com sportswriter22@hotmail.com 2623 Regency Road Lexinaton, KY 40503 (859) 278-3474 Fax (859) 278-3477

The Kentucky Alumnus

(Liz Howard Demoran) uadlizxa@uky.edu 400 Rose St., King Alumni House, Lexington, KY 40506 (859) 257-8905 Fax (859) 323-1063

Kentucky Sports Report (Stephen John)

www.kentuckysportsreport.com steve@kysportsreport.com

Kentucky Ink

(Jared Bonshire, Chris Fisher) P.O. Box 411 Bardstown, KY 40004 (407) 617-9193 E-Mail: jaredbonshire@kentuckyink.com chrisfisher@kentuckyink.com

Television Stations

WKYT-TV (Rob Bromley, David Patrick, Brandon Fisher) sportstip@wkyt.com 2851 Winchester Road

Lexington, KY 40502

(859) 299-0411

WLEX-TV

(Alan Cutler, Brent Carney, Mary Jo Perino) mperino@wlextv.com, bcarney@wlextv.com, acutler@wlextv.com P.O. Box 1457 Lexington, KY 40591 (859) 259-1818

WTVQ-TV

(Dan Rieffer, Kent Spencer) drieffer@wtvq.com kspencer@wtvq.com 6940 Man O War Blvd. Lexington, KY 40509 (859) 299-3636

WDRB-TV

FOX (Tom Lane. John Lewis, Mike Olmstead) lane@fox41.com, jewis@fox41.com, molmstead@fox41.com 624 W. Muhammad Ali Blvd. Louisville, KY 40203 (502) 584-6441

WAVE-TV

(Bob Domine. Mike Hartnett, Kent Taylor, Kendrick Haskins) 725 South Floyd Louisville, KY 40203 (502) 561-4144 (800) 800-9283 sports@wave3.com

WHAS-TV

(Danielle Santoro. abc Kyle Draper) Kyle.draper@whas11.com 520 W. Chestnut Louisville, KY 40202 (502) 582-7256 (800) 367-3519

WLKY-TV

(Fred Cowgill, Keith Farmer) fcowgill@wlky.com, kfarmer@wlky.com P.O. Box 6205 Louisville, KY 40206 (502) 893-7300; (800) 359-6198

WYMT-TV

(Derek Forrest, Briam Milam, Jeff Archer) derek.forrest@wymtnews.com, brian.milam@wymtnews.com, Jeff.archer@wymtnews.com P.O. Box 1299 Hazard, KY 41702 (606) 436-5757 (800) 467-9968

WBKO-TV

FOX (Jeff Woods, James Brandenburg) sports@wbko.com 2727 Russellville Road Bowling Green, KY 42102 (270) 781-1313

WPSD-TV

NBC (Jeff Bidwell) ibidwell@wpsdtv.com 100 Television Lane Paducah, KY 42003 (270) 415-1993



STAFF



CATS ON THE RADIO

THE MATTHEW MITCHELL RADIO SHOW



The Matthew Mitchell Call-In Radio Show will run each Monday throughout the regular-season from 8-8:30 p.m. ET on the Big Blue Sports Radio Network live from Qdoba Mexican Grill on UK's campus. Neil Price will serve as the host of the women's basketball coaches show for the fifth consecutive season. Fans have the opportunity to ask Coach Mitchell questions in person or by calling in the show.

UK HOOPS BIG BLUE NETWORK RADIO AFFILIATES

Market	Frequency	Station
Cadiz	1110/106.5	WKDZ-AM/FM
Dry Ridge	106.5	WNKR-FM
Harlan	970	WFSR-AM
	105.1	WTUK-FM
Hopkinsville	1230/98.7	WHOP-AM/FM
Lexington *	630	WLAP-AM
	105.5	WMJK-FM
Louisville	1080	WKJK-AM
	840	#WHAS-AM
Monticello	101.7	WKYM-FM
Morganfield	1550/101.3	WMSK-AM/FM

* - ALL UK Hoops games

Neil PricePlay-by-Play Broadcaster

Neil Price, a 14-year radio veteran, enters his fifth season as the Voice of UK Hoops on the Big Blue Sports Network. He also serves as the host of the Coach Matthew Mitchell and the Coach Gary Henderson radio show, the Wildcat Sports Update (a daily radio feature on the network, highlighting UK's Olympic sports programs), and is the radio play-by-play announcer for UK Baseball.

Price had a memorable first season as a member of the Big Blue Network, serving as the play-by-play announcer for a UK Hoops squad that advanced to its first NCAA Tournament since 1998-99 and a UK baseball squad that completed an historic worst-to-first turnaround to claim the school's first SEC title. His last two seasons, UK Hoops has advanced to the third and quarterfinal rounds of the WNIT, respectively.



Price, a native of Russellville, Tenn., joined the Big Blue Sports Network from Middle Tennessee State, where he spent three seasons as the school's broadcast coordinator. He called the action for the Blue Raiders' women's basketball and baseball teams, and was the sideline reporter for football broadcasts.

Price, a 2003 graduate of MTSU, received his bachelor's degree in mass communications with an emphasis in electronic media journalism. While working at MTSU, he also began his master's degree in physical education with an emphasis in sport management. Prior to MTSU, he attended Walters State Community College in Morristown, Tenn., where he earned an associates degree in general studies with an emphasis in broadcasting.

At the young age of 15, Price began working in the broadcasting business at WCRK in Morristown. He learned everything from serving as a studio producer for high school and college sports broadcasts to disc jockeying during morning and afternoon drives. He even worked as a part-time news anchor and reporter. It was also where he debuted as a radio sports broadcaster, serving as a playby-play announcer and color commentator on Morristown East HS football, basketball, and baseball broadcasts.

Price, 28, resides in Lexington.

The rights to the UK broadcasts are owned by Host Communications and Gray Television with WLAP Radio Lexington serving as the flagship station. For information on the Big Blue Sports Network, contact Mike Dodson at Host Communications, (859) 226-HOST.

Hoops

THE SOUTHEASTERN CONFERENCE

SEC ADMINISTRATIVE STAFF









Mark Womack Executive Associate Commissioner



Debbie Corum Associate Commissioner



Greg Sankey Associate Commissioner



Mark Whitworth Associate Commissioner



Assistant Commissioner



Gil Grimes Assistant Commissioner



Craig Mattox Assistant Commissioner

SEC Staff

Kathryn Poe-Switzer - Executive Associate to Commissioner Slive; Peggy Blake - Dir. of Business Operations; Charlie Hussey - Dir. of Marketing/Licensing; David Knight - Dir. of Championship Ticket Operations; Sylvia Hagan Barnes - Assoc. Dir. of Sports Administration; Ginny Thomas - Asst. Dir. of Football Administration; Torie Johnson - Asst. Dir. of Championships; John Gibson, Asst. Dir. Championship Ticket Operations; BC Romano - Video Coordinator; Marianne Clancy - Compliance Assistant; Dauna Koonce - Admin. Asst./Championships; Brett Nolan - Administrative Asst./Marketing; Brenda Gray - Receptionist.



Charles Bloom Associate Commissioner



Craig Pinkerton Men's Basketball Contact



Tammy Wilson Women's Basketball Contact



Chuck Dunlap Associate Media Relations Director



Ayanna Wakefiel Assistant Media Relations Director

SEC Office

2201 Richard Arrington Blvd. N. • Birmingham, AL 35203-1103 • Main Phone: (205) 458-3000 Fax: (205) 458-3030 SECsports.com • Twitter - SECSportsUpdate • Facebook - Southeastern Conference

Tournament Teleconferences

The SEC Women's Basketball Tournament teleconference will take place Monday, March 1 at 2 p.m. (ET). All twelve coaches will appear in alphabetical order by school for five minutes each.

The postseason teleconference is set for Wednesday, March 17 at 2 p.m. (ET). It will feature coaches from all SEC teams participating in the NCAA and WNIT tournaments.

Media wishing to participate in any of the teleconferences should contact the SEC Media Relations Office for details. The schedule below is tentative and subject to change:

2:00 p.m. Wendell Hudson, Alabama
2:05 p.m. Tom Collen, Arkansas
2:10 p.m. Nell Fortner, Aubum
2:15 p.m. Amanda Butler, Florida
2:30 p.m. Andy Landers, Georgia
2:35 p.m. Matthew Mitchell, Kentucky
2:40 p.m. Van Chancellor, LSU
2:45 p.m. Renee Ladner, Ole Miss
2:50 p.m. Sharon Fanning-Otis, Miss. State
2:55 p.m. Dawn Staley, South Carolina
3:00 p.m. Pat Summitt, Tennessee
3:05 p.m. Melanie Balcomb, Vanderbilt

SEC On The Web

Southeastern Conference basketball information can be accessed on the Web at www.SECsports.com.

Basketball information and statistics are updated throughout the week with standings, statistics, schedules, notes and other information available.

SEC Information

Releases, statistics and the last box score are available from each of the 12 Southeastern Conference schools 24-hours-a-day via SECsports.com.

SEC Player of the Week

The SEC will name a Player of the Week and a Freshman of the Week throughout the 2009-10 season. Each week's selection will be selected on Monday for Tuesday a.m. publication.

SEC History

The Southeastern Conference was formed Dec. 8-9, 1932, to include 13 schools: Alabama, Auburn, Florida, Georgia, Georgia Tech, Kentucky, LSU, Ole Miss, Mississippi State, Sewanee, Tennessee, Tulane and Vanderbilt.

Frank L. McVey of Kentucky was the first president of the league. The first commissioner was former Mississippi governor Martin Conner (1940-48), followed by Bernie Moore (1948-66), A.M. "Tonto" Coleman (1966-72), Dr. Boyd McWhorter (1972-86), Dr. Harvey Schiller (1986-90) and Roy Kramer (1990-2002).

The first SEC champions were crowned in 1933 in base-ball, basketball, football and outdoor track. Cross country, golf, swimming, tennis and indoor track were added later. The SEC began recognizing women's championships during the 1979-80 school year and women's athletics officially came under the auspices of the conference office on Sept. 1, 1984.

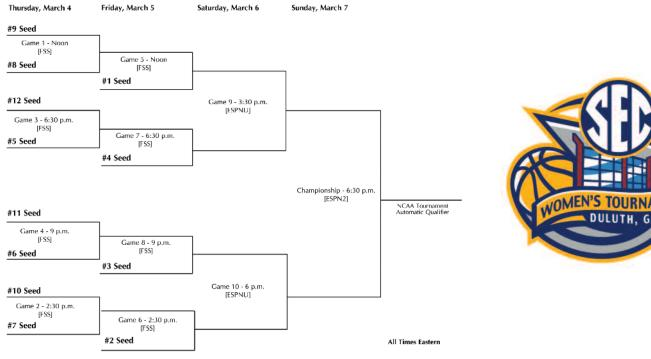
The SEC currently regulates nine men's sports and 11 women's sports. The men's sports are baseball, basketball, football, golf, swimming, tennis and track (indoor, outdoor and cross country). The women's sports are basketball, golf, gymnastics, soccer, softball, swimming, tennis, track and volleyball.

SEC GAME FORMAT

The conference schedule has increased from 14 games to 16, beginning in the 2009-10 season. Each institution will play every other member institution once. Each team will also play five additional games consisting of one permanent opponent (South Carolina), two rotating opponents from its division (Georgia and Vanderbilt) and two rotating opponents from the other division (Auburn and Arkansas). The league as a whole is divided into the Eastern and Western Divisions but the women will not use a division format for scheduling.

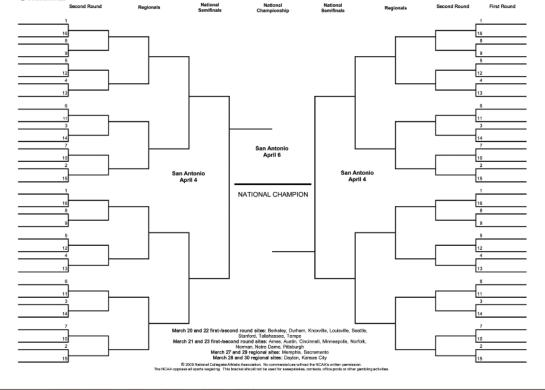
SEC/NCAA TOURNAMENT BRACKETS

2010 SEC WOMEN'S BASKETBALL TOURNAMENT BRACKET March 4-7 • The Arena at Gwinnett Center (10,309) • Duluth, Ga.





2010 NCAA®Division I Women's BASKETBALL CHAMPIONSHIP







THE VICTORY CLUB



The Victory Club is the official booster club of Kentucky women's basketball. They support UK through financial contributions, game attendance and community visibility. They also arrange bus trips, tailgates, receptions, half-time hospitality and much, much more.

Join the UK Women's Basketball family by e-mailing the Victory Club at UKVictoryClub@gmail .com or visiting UKathletics.com for more information.

Tamara Bayer, President Karen Hedberg, Vice President



A special award was introduced at halftime of the Vanderbilt game last season called the "Susan B. Feamster Trailblazer Award." Presented by the Victory Club, the award is aimed to recognize alumni or friends of the program who have helped grow the game of basketball through their actions. Pictured above, former Wildcats' head coach Sue Feamster presented the inaugural award to the first recipient, Gloria Singletary. Singletary, who was not able to attend, was instrumental in regaining the varsity status of women's basketball in 1974. The wife of former UK President, the late Otis A. Singletary, Mrs. Singletary's efforts have been felt across the entire UK campus, from athletics to art and beyond.



For the past three seasons, the Victory Club has presented "A Day in the Park with Matthew Mitchell." The event is free for UK Hoops fans and their families. It features food, inflatable games, music and a meet and greet with the Wildcat coaches and players.





The "Stephanie Stumbo Award" is given each year by the Victory Club in recognition of an individual who has made outstanding and unselfish contributions to Kentucky Women's Basketball. Recipients:

Stephanie Stumbo - 2005-06 Chante' Bowman - 2006-07 Chelsea Chowning - 2007-08 Carly Ormerod - 2008-09



The Victory Club also annually hosts an end-of-the-year banquet for the women's basketball team called "Hoopla."



HISTORY

STAFF

CATS ON THE INTERNET

Can't make it to Memorial Coliseum to watch the women's game? No problem. You can see and hear all of the action of UK's home basketball games on the Internet. Just log on to www.UKAthletics.com, click on the women's basketball link and either listen to WLAP's live broadcast or watch as the stats are updated live on our web site.

UKathletics.com

For mobile device updates, visit: UKathletics.com/m



 Cat Scratches, the official blog of UK Athletics, provides daily features, columns and recaps







- Articles, statistics, schedules, photos, media guides, desktop wallpapers and rosters for UK's 22 varsity sports are located on our site.
- Extreme Access provides live and archived video of selected home events and press conferences, with live audio available for many home and away events.
- Live blogs of selected home and away UK women's basketball events, gives the fan the most complete in-game resource in college women's basketball.
- Follow the official UK Athletics Facebook and Twitter pages to get up-to-theminute information on Kentucky sports.







STAFF

HISTORY

RADIO/TELEVISION CHART



5-9 - Fr. Louisville, Ky. (Iroquois HS)



5-5 - So. - TR Memphis, Tenn. (Hillcrest HS/LSU)



5-7 - So. - TR Lexington, Ky. (Lexington Catholic HS/Akron)



5-11 - Jr. Chattanooga, Tenn. (Chattanooga Girls Preparatory)



6-1 - Sr. Hopkinsville, Ky. (Christian Co. HS)




























IT'S OUR TIME

2009-2010 SCHEDULE

NOVEMBER

13	(Fri)	BOSTON UNIVERSITY	Lexington, Ky.	11:00 am
15	(Sun)	BUTLER	Lexington, Ky.	2:00 pm
17	(Tue)	at Morehead State	Morehead, Ky.	7:00 pm
22	(Sun)	UT CHATTANOOGA	Lexington, Ky.	6:00 pm
25	(Wed)	at UC Santa Barbara	Santa Barbara, Calif.	TBA
28	(Sat)	MCNEESE STATE	Lexington, Ky.	TBA

DECEMBER

1 (Tue)	Miami (Ohio)	Lexington, Ky.	7:00 pm
4 (Fri)	at Cincinnati	Cincinnati, Ohio	11:00 am
12 (Sat)	FLORIDA A&M	Lexington, Ky.	2:00 pm
20 (Sun)	LOUISVILLE	Lexington, Ky.	2:00 pm
22 (Tue)	UT MARTIN	Lexington, Ky.	7:00 pm
28 (Mon)	at Middle Tennessee State	Murfreesboro, Tenn.	8:00 pm

JANUARY

1	(Fri)	MISSISSIPPI VALLEY ST	ATE Lexington, Ky.	7:00 pm
7	(Thu)	* at Georgia	Athens, Ga.	7:00 pm
10	(Sun)	* VANDERBILT	Lexington, Ky.	2:00 pm
14	(Thu)	* at South Carolina	Columbia, S.C.	7:00 pm
17	(Sun)	* ALABAMA	Lexington, Ky.	2:00 pm
21	(Thu)	* ARKANSAS	Lexington, Ky.	7:00 pm
24	(Sun)	* AUBURN	Lexington, Ky.	2:00 pm
28	(Thu)	* at LSU	Baton Rouge, La.	8:00 pm
31	(Sun)	* at Mississippi State	Starkville, Miss.	3:00 pm

FEBRUARY

4	(Thu)	* OLE MISS	Lexington, Ky.	7:00 pm
7	(Sun)	* at Arkansas	Fayetteville, Ark.	3:00 pm
11	(Thu)	* GEORGIA	Lexington, Ky.	7:00 pm
14	(Sun)	* at Vanderbilt	Nashville, Tenn.	3:00 pm
18	(Thu)	* FLORIDA	Lexington, Ky.	7:00 pm
21	(Sun)	* SOUTH CAROLINA	Lexington, Ky.	2:00 pm
25	(Thu)	* at Tennessee	Knoxville, Tenn.	7:00 pm
28	(Sun)	* at Auburn	Auburn, Ala.	3:00 pm
MAF	RCH 4-7	SEC Tournament	Duluth, Ga.	TBA

^{*} Denotes SEC game • Home games **BOLD ALL CAPS**All times EST and subject to change



UKathletics.com

