2015 KENTUCKY 2015

FOOTBALL



THE CHARLOTTE GAME

KENTUCKY

(4-6, 2-6 SEC)

9/5	UL Lafayette [ESPNU]	W, 40-33
9/12	*at South Carolina [SECN]	W, 26-22
9/19	*Florida [SECN]	L, 14-9
9/26	*No. 23/25 Missouri [SECN]	W, 21-13
10/3	Eastern Kentucky [SECN]	W, 34-27 (ot)
10/15	*Auburn [ESPN]	L, 30-27
10/24	*at Mississippi State [SECN]	L, 42-16
10/31	*Tennessee [SECN]	L, 52-21
11/7	*at Georgia [SECN]	L, 27-3
11/14	*at Vanderbilt [SECN]	L, 21-17
11/21	Charlotte [SECN]	7:30 p.m.
11/28	Louisville [SECN]	12:00 p.m.
All time	s FT: * SFC game	

CHARLOTTE (2-8, 0-7 C-USA)

9/4	at Georgia State [ESPNU]	W, 23-20
9/12	Presbyterian [ASN]	W, 34-10
9/19	*at Middle Tennessee State	L, 73-14
9/26	*Florida Atlantic [ASN]	L, 17-7
10/2	Temple [CBSCS]	L, 37-3
10/17	*Old Dominion [ASN]	L, 37-34
10/24	*Southern Miss [ASN]	L, 44-10
10/31	*Marshall [FSN]	L, 34-10
11/7	*Florida International [ASN]	L, 48-31
11/17	*UT San Antonio [FCS]	L, 30-27 (ot)
11/21	at Kentucky [SECN]	7:30 p.m.
11.28	*at Rice [ASN]	3:30 p.m.
All time	es ET; * CUSA game	

ABOUT THE GAME

TV • SEC NET	WORK (ALTERNATE CHANNEL)
Play-by-Play	Dave Baker
Analyst	Clint Stoerner

RADIO • UK SPORTS NETWORK

Play-by-Play	Tom Leach
Analyst	Jeff Piecoro
Sideline	Dick Gabriel

SATELLITE RADIO Channel 191 - XM Channel 157 - Sirius

INTERNET RADIO • www.UKathletics.com Live Audio - free; Live Stats

TICKETS • available, www.ukathletics.com

HASHTAG · #CHARvsUK

SATURDAY, NOV. 21 • 7:30 P.M. EST • SEC NETWORK LEXINGTON, KY. • COMMONWEALTH STADIUM (61,000)

GAME 11

UK PLAYS HOST TO CHARLOTTE ON HEROES' DAY

After a two-game stretch on the road to conclude its conference slate, Kentucky will return to The New Commonwealth Stadium for a two-game homestand to end the regular season, beginning with a matchup with Charlotte at 7:30 p.m. ET. Saturday is UK's annual Heroes' Day game as it will honor all active, reserve and veteran members of the armed forces along with police, firefighters and first responders.

Kentucky is coming off a 21-17 loss at Vanderbilt last week to conclude its league schedule. After taking an early lead, the Wildcats fell behind 21-10. UK fought back to get into position to win the game behind a stout defensive effort and explosive runs from Jojo Kemp and Boom Williams.

UK held Vanderbilt to 301 total yards of offense, with Khalid Henderson and Mike Edwards each forcing fumbles. Senior Farrington Huguenin had a career-high 10 tackles, with junior Jason Hatcher notching a pair of tackles for a loss in an eight-tackle effort. Offensively, sophomore Boom Williams returned to the field after missing the previous game due to injury. Williams rushed 13 times for 115 yards, including a 66-yard carry in the second half. The quarterback combo of Drew Barker and Patrick Towles completed 15 passes for 127 yards.

GAME CENTER - #CHARvsUK

	KENTUCKY WILDCATS		CHARLOTTE 49ERS
Record:	4-6, 2-6 Southeastern Conference	Record:	2-8, 0-7 Conference USA
Ranking:	Not ranked	Ranking:	Not ranked
Coach:	Mark Stoops (Iowa, 1989)	Coach:	Brad Lambert (Kansas State, 1987)
Last Game:	L, 21-17 at Vanderbilt	Last Game:	L, 30-27 vs. UT San Antonio
Record:	11-23 (Third season)	Record:	12-19 (Third season)
at UK:	11-23 (Third season)	at CHAR:	12-19 (Third season)
vs. CHAR:	First meeting	vs. UK:	First meeting
Series Recor	· · · · · · · · · · · · · · · · · · ·		
In Lexingto	n: First meeting		

QUICK NOTES

• With 115 yards at Vanderbilt last week, sophomore TB Boom Williams collected his sixth career 100-yard rushing performance. Williams has 678 rushing yards on the season, most for a Wildcat in five years.

• Sophomore WR Dorian Baker leads the team with 53 receptions. Since 2004, Baker's 53 catches are the third-most through 10 games, behind only Randall Cobb (63; 2010) and Keenan Burton (57, 2006).

Senior DE Farrington Huguenin had a career-high 10 tackles at Vanderbilt last week.

• Junior QB Patrick Towles ranks sixth in UK history in passing yards (5,029), completions (424), pass attempts (755) and total offense (5,384).

• Kentucky has started three freshmen in the secondary in 2015, including CB Derrick Baity, S Mike Edwards and CB Chris Westry.

• Junior center Jon Toth is on the watch list for the Rimington Trophy, given to the NCAA's top center. Toth has made a team-leading 33 consecutive starts.

• Sophomore Austin MacGinnis has turned in a strong season, going 13-of-16 in field-goal attempts, to make him 34-for-43 in his career. MacGinnis has 162 points in his career, ranking just two points behind 10th place Moe Williams (1993-95).

• Senior LB Josh Forrest leads UK defensively with 77 tackles, including 3.5 sacks and five pass break-ups. Forrest - a former WR recruit out of Paducah, Ky. - ranked third in the SEC in tackles per game as a junior, totaling 110 stops.

• Freshman QB Drew Barker threw his first career TD pass last week at Vanderbilt, a seven-yard strike to junior WR Ryan Timmons.

• UK's running back combination of junior Jojo Kemp, sophomores Mikel Horton and Boom Williams, and freshman Sihiem King have combined for 1,344 rushing yards on 251 carries, good for 5.35 yards per carry.

• Senior punter Landon Foster is a semifinalist for the Wuerffel Trophy, given to the nation's top community servant. He is also a semifinalist for the Campbell Trophy, which honors the nation's top scholar athlete and is a member of the AFCA AllState Good Works Team.

• For the first time in school history, Kentucky's first six games were all decided by eight points or less.

• Kentucky has won 26 consecutive games when staked to a third-quarter lead, the longest streak in the SEC. UK is 9-0 in the coach Mark Stoops era when holding a lead entering the fourth quarter.

• The UK campus is in the midst of more than \$1.7 billion of construction projects. UK Athletics is financing \$65 million of the new Academic Science Building, believed to be the first athletic department in the nation to provide the majority of financing for a campus academic building.

2015 KENTUCKY FOOTBALL • #ALLIN

UK Media Relations Susan Lax WEEKLY MEDIA SCHEDULE - GAME 11 - CHARLOTTE GAME			E GAME	859 slax0		
Monday - 16	Tuesday - 17	Wednesday - 18	Thursday - 19	Friday - 20	Saturday - 21	Sunda
Weekly		Stoops SEC telecon-			Kentucky vs. Charlotte	

'ence 12:40 p.m. news luncheon. Offensive players/ No availability 7:30 p.m. ET Lunch 11:15 a.m. No availability coaches post Stoops post practice Defensive players/ Coach Stoops at practice coaches post post-game noon practice availability

QUICK FACTS

Location: Lexington, Ky. Founded: 1865 Enrollment: 30,000 Nickname: Wildcats Colors: Blue (PMS 286) and White Conference: Southeastern (Eastern Division) Stadium: Commonwealth Stadium (61,000) President: Dr. Eli Capilouto Athletics Director: Mitch Barnhart Faculty Representative: Joseph L. Fink III

COACHING STAFF

Head Coach: Mark Stoops

Assistant Coaches:

- Derrick Ansley, cornerbacks
- Andy Buh, outside linebackers
- Jimmy Brumbaugh, defensive line
- Jonathan Cooley, graduate assistant/defense
- Shannon Dawson, offensive coordinator, QBs
- Max Drisko, graduate assistant/offense
- D.J. Eliot, defensive coordinator, linebackers
- Tommy Mainord, wide receivers
- Vince Marrow, tight ends, recruiting coord.
- Mark Pelini, graduate assistant/offense
- John Schlarman, offensive line
- Chad Scott, RBs, running game coord.

- Casey Vance, graduate assistant/defense

MEDIA RELATIONS STAFF DIRECTORY Assistant AD/Media Relations/Stoops Contact

- Tony Neely 859-257-3838 tneely@uky.edu
- Assoc. Media Relations Dir./Football Contact Susan Lax - 859-257-8420 slax0@uky.edu
- Assoc. Media Relations Director Eric Lindsey - 859-257-8429 eric.lindsey@uky.edu
- Senior Assistant Media Relations Director Deb Moore - 859-257-8506 deb.moore@email.uky.edu
- Asst. Media Relations Director/Ast. Football Contact Evan Crane - 859-257-8431 wesley.crane@uky.edu
- Asst. Media Relations Director/Ast. Football Contact Brent Ingram - 859-257-8504 brent.ingram@email.uky.edu
- Assistant Media Relations Director Jake Most - 859-257-3838 jake.most@email.uky.edu

Assistant Media Relations Director Chris Shoals - 859-257-3652

- christopher.shoals@email.uky.edu Office Coordinator
- Stephanie Guy 859-257-3838 stephanie.guy@uky.edu

MEDIA INFORMATION

CREDENTIAL REQUESTS

Media credentials for the 2015 University of Kentucky football home schedule should be requested online at www.sportssystems.com/kentucky.

Credentials should be requested by the sports editor/director of the media entity. All of the credential requests from a media outlet should go on one credential form. If you have any questions, please contact Susan Lax at 859-257-3838.

Credentials for away games should be requested through the home team media relations director.

UK WEBSITE -- UKATHLETICS.COM

Visit the official University of Kentucky Athletics web site at UKathletics.com. The official Southeastern Conference web site is secsports.com.

COLLEGEPRESSBOX.COM

collegepressbox.com is the official media website for Division I football. Access and download weekly game notes, quotes, statistics, media guides, headshots, logos and more for each conference and its member schools. Login information will be distributed to accredited media or you can apply for a password by sending an e-mail to password@collegepressbox.com.

UK ATHLETICS LAUNCHES FOOTBALL GAMEDAY SITE

UKathletics.com has introduced an interactive, informative Football Gameday site designed to answer questions for fans that plan on attending the 2015 home games.

The site is broken down into eight categories: Shuttle Info, Directions and Traffic, Parking, Maps, RV Information, Commonwealth Stadium A-Z, About Lexington and Traditions. Should you have additional questions or concerns regarding your Gameday experience, please submit an email to UKGameday@uky.edu.

UK MEDIA CONFERENCE

Every Monday - excluding bye weeks - head coach Mark Stoops will host a news conference/luncheon in Wildcat Den inside Gate 1 of Commonwealth Stadium. Lunch will be served at 11:15 a.m. with Coach Stoops talking at Noon.

UK NEWS CONFERENCE VIDEO

The Mark Stoops news conferences held on Mondays during the season will be available to the media for video download through XOS Video. E-mail Susan Lax for access information.

SEC HEAD COACHES' TELECONFERENCE

The SEC head coaches' teleconference is on Wednesdays from 11 a.m. to 1 p.m. ET. Coach Mark Stoops' time slot is 12:40 p.m. The call-in number is 877-381-5694. A passcode will be issued each week by the SEC office.

INTERVIEWS AT PRACTICE

Interviews will be conducted at the Nutter Training Center or by telephone at the conclusion of each practice on Tuesdays and Wednesdays.

FOLLOW KENTUCKY FOOTBALL ON SOCIAL MEDIA



@UKFootball @UKCoachStoops @UKStoopsTroops @CoachDawsonUK @CoachEliot @DansleyAnsley @CoachBrumbaugh
 @CoachMainordUK
 @vincemarrow
 @CoachSchlarman
 @CoachChadScott
 @UKCoachBuh

9.257.3838 0@uky.edu

ay - 22



Kentucky Football

Kentucky Wildcats



UKFootball

UKStoopsTroops

GAME NOTES VS. CHARLOTTE

LAST TIME OUT

· Kentucky had a 21-17 loss at Vanderbilt in its road and SEC finale last Saturday.

• After taking an early lead on the strength of an Austin MacGinnis field goal, Vanderbilt rallied with three touchdowns in the first half and took a 21-10 lead into halftime.

UK fought back behind its defense, which held the Commodores to just 301 yards of total offense, forcing a
pair of fumbles. A two-yard rush from Jojo Kemp brought UK to a 21-17 margin. The Dores' defense then stiffened
and kept UK off the board for the win.

• UK had 225 total yards rushing, second-most allowed this season by VU, also throwing for 127 yards behind the quarterback combination of freshman Drew Barker and junior Patrick Towles.

• Sophomore TB Boom Williams had his sixth career 100+ yard rushing outing, going for 115 yards on 13 carries, including a 66-yard scamper in the second half. UK also got eight carries for 53 yards from Kemp, with Barker rushing for 26 yards and Towles scambling for 26.

• Sophomore WR Dorian Baker led UK with seven catches for 42 yards, with sophomore WR Jeff Badet giong for 50 yards on two catches, including a 42-yard strike from Barker.

• Defensively, senior DE Farrington Huguenin had a career-high 10 tackles, with senior DT Cory Johnson and junior LB/DE Jason Hatcher each charting eight stops. Hatcher had a pair of key tackles for a loss in the second half, helping keep the Wildcats in the game.

• S Mike Edwards, one of three freshmen starting in the secondary, added six tackles and forced his first career fumble.

A WIN ON SATURDAY WOULD ...

• Improve Kentucky to 5-6, giving UK five wins in consecutive seasons for the first time since 2010-11.

• Give UK a 3-0 record in non-conference play.

· Improve UK to 147-126-4 in CWS (.536), including 11-10 under Mark Stoops.

SCOUTING THE 49ERS

• The Charlotte 49ers are in a debut season in Conference USA after beginning its football program in 2013.

• The 49ers spent two seasons as an FCS independent program, before stepping into the FBS for the 2015 season.

• Charlotte is coached by Brad Lambert, who has helped build the 49ers from scratch. Hired in 2011, Lambert has build the program from the ground up, recruiting its first players, designing a stadium, hiring a staff and building a fan base.

• The 49ers have averaged 19.3 points per game, totaling 168.4 rushing yards and 184.4 passing yards per game. Charlotte opponents have averaged 35 points per game, 155.8 rushing yards and 249.3 passing yards.

• A trio of quarterbacks have accumulated 1,844 passing yards and 10 TDs on the year, with Lee McNeill playing in all 10 games, Matt Johnson throwing for a team-high six TDs, and Brooks Barden throwing for 320 yards and three TDs in five games.

• TB Kalif Phillips has rushed 189 times for 961 yards, a 5.1 yards per carry average, with five TDs and 96.1 yards per game.

• WR Austin Duke leads the club with 47 catches for 527 yards and five TDs. Trent Bostick has 25 catches for 347 yards and two TDs, with T.L. Ford II grabbing 20 catches for 193 yards.

• The 49ers have nine interceptions on the year and defensively Larry Ogunjobi, Chris Layton-Molby and Nick Cook are tied for the team lead with 52 tackles. Ogunjobi has 13.5 tackles for a loss.

	COMPARISON STATS	
Kentucky		Charlotte
4-6	Record	2-8
2-6	Conference Record	0-7
21.4	Scoring/Game	19.3
362.9	Total Offense/Game	352.8
144.5	Rushing Yards/Game	168.4
218.4	Passing Yards/Game	184.4
21.6	Kickoff Returns (avg.)	20.3
7.0	Punt Returns (avg.)	4.5
39.5	Punting (avg.)	37.2
28:46	Time of Possession/Game	29:16
36%	Third Down Conv. (pct.)	37%
65%	Fourth Down Conversion (pct.)	58%
28.1	Points Allowed/Game	35.0
400.8	Total Yards Allowed/Game	405.1
189.3	Rush Yards Allowed/Game	155.8
211.5	Pass Yards Allowed/Game	249.3

SEC STANDINGS

EASTERN DIVISION				
Team	SEC	Pct.	All	Pct.
Florida	7-1	.875	9-1	.900
Georgia	5-3	.625	7-3	.700
Tennessee	3-3	.500	6-4	.600
Vanderbilt	2-4	.333	4-6	.400
Kentucky	2-6	.250	4-6	.400
Missouri	1-5	.167	5-5	.500
South Carolina	1-7	.125	3-7	.300
WESTERN DIVISI	ON			
Team	SEC	Pct.	All	Pct.
Alabama	6-1	.857	9-1	.900
LSU	4-2	.667	7-2	.778
Arkansas	4-2	.667	6-4	.600
Ole Miss	4-2	.667	7-3	.700
Mississippi St.	3-3	.500	7-3	.700
Texas A&M	3-3	.500	7-3	.700
Auburn	2-5	.286	5-5	.500



SATURDAY IN THE SEC ...

Saturday, Nov. 21

Charleston Southern at Alabama - 4 p.m. ET Miss. State at Arkansas - 7 p.m. ET Idaho at Auburn - 4 p.m. ET Florida Atlantic at Florida - 12 p.m. ET Georgia Southern at Georgia - 7 p.m. ET Charlotte at Kentucky - 7:30 p.m. ET LSU at Ole Miss - 3:30 p.m. ET Tennessee at Missouri - 7:15 p.m. ET The Citadel at South Carolina - 12 p.m. ET Texas A&M at Vanderbilt - 7:30 p.m. ET



NATIONAL POLLS (NOV. 15)

AP TOP 25

Michigan Stanford Florida State LSU Utah Navy Northwestern Wisconsin USC Oregon	10-0 9-1 10-0 9-1 9-1 9-1 9-1 9-1 8-1 9-1 8-2 8-2 8-2 8-2 8-2 8-2 8-2 8-2 8-2 7-3	1496 1460 1424 1301 1286 1216 1182 1055 1008 946 6 857 2 791 5 790 3 738 1 668 8 559 3 549 8 559 3 544 8 465 3 397 4 338 2 201 -
Oregon Washington State	7-3 7-3	
	Ohio State(23) Alabama(4) Oklahoma State Notre Dame Iowa Oklahoma Florida Michigan State Baylor TCU North Carolina Houston Michigan Stanford Florida State LSU Utah Navy Northwestern Wisconsin USC	Ohio State(23) 10-0 Alabama(4) 9-1 Oklahoma State 10-0 Notre Dame 9-1 Iowa 10-0 Oklahoma 9-1 Iowa 9-1 Florida 9-1 Baylor 8-1 TCU 9-1 North Carolina 9-1 Houston 10-0 Michigan 8-2 Stanford 8-2 State 8-2 LSU 7-2 Utah 8-2 Navy 8-1 Northwestern 8-2 USC 7-3 Oregon 7-3 Washington State 7-3

UK Opponents Receiving Votes: Mississippi State 25, Georgia 8

AMWAY COACHES TOP 25

UK Opponents Receiving Votes: Georgia 35, Louisville 3

KENTUCKY IN THE POLLS

DATEAPCOPreseason NRNRWeek 1NRWeek 2NRWeek 3NRWeek 4NRWeek 5NRWeek 6NRWeek 7RVWeek 8NRWeek 9NRWeek 10NRWeek 12NRNeek 13-	ACHES BCS - - - - - - - - - - - NR NR NR NR
--	--

KENTUCKY'S 2016 SCHEDULE ANNOUNCED

The 2016 Kentucky football schedule will feature seven home games and five road tilts.

 Kentucky will face a challenging schedule in 2016, including home conference games with South Carolina. Vanderbilt, Georgia and Mississippi State, UK will travel to Florida, Alabama, Tennessee, Missouri and non-conference foe Louisville.

• UK will open its schedule with the 2016 lidlifter vs. Southern Miss on Sept. 3 at Commonwealth Stadium. The Wildcats will then travel to Florida on Sept. 10 to open its league slate, before breaking from SEC play to host New Mexico State on Sept. 17.

• The Wildcats will then face three SEC foes, hosting South Carolina (Sept. 24) and Vanderbilt (Oct. 8), and traveling to Tuscaloosa to face Alabama (Oct. 1). UK will break for an open date on Oct. 15, before hosting Mississippi State on Oct. 22 and traveling to face Missouri on Oct. 29.

· Kentucky will play host to Georgia on Nov. 5 and travel to Tennessee on Nov. 12, before concluding its home schedule with Austin Peay on Nov. 19. Kentucky and Louisville will conclude the regular season on Nov. 26 at Papa John's Cardinal Stadium. It marks the second consecutive season UK will finish the year with two straight non-conference games.

· For the 25th consecutive year, the 2016 regular season will culminate with the SEC Championship Game on Saturday, December 3 at the Georgia Dome in Atlanta.

Sept. 3 Sept. 10 Sept. 17 Sept. 24 Oct. 1 Oct. 8 Oct. 15 Oct. 22 Oct. 29 Nov. 5 Nov. 12 Nov. 19	SOUTHERN MISS at Florida NEW MEXICO STATE SOUTH CAROLINA at Alabama VANDERBILT open date MISSISSIPPI STATE at Missouri GEORGIA at Tennessee AUSTIN PEAY
Nov. 19	AUSTIN PEAY
Nov. 26	at Louisville

BACK-TO-BACK 400

· With 497 total offensive yards vs. Auburn, followed by 423 at Mississippi State, it marked the first time since 2010 that UK had consecutive 400-yard games against SEC opponents.

BOOM!

4

· Williams has totaled 678 rushing yards this season, most for a Wildcat in a season in five years, since Derrick Locke had 887 yards in 2010.

• Williams currently ranks eighth in the SEC with 84.8 rushing yards per game.

• Williams finished with 77.6 rushing yards per game in SEC play, good for 543 yards on 88 carries, a 6.2 yard average.

• Williams is the first UK player with three 100-yard rushing games against SEC opponents in a single season since Derrick Locke in 2009.

· Williams is averaging 6.9 yards per carry this season, tied with Leonard Fournette in that category among the SEC's top-10 rushers.

· Against Mississippi State, Boom Williams reached 1,000 yards in the 16th game of his career. Over the last 30 years, he is the second earliest Wildcat to reach 1,000, trailing only Moe Williams, who reached career yard 1,000 in his 13th game.

He now has 1,164 rushing yards for his career and ranks 29th on the UK career rushing list.

 Williams picked up where he left off last season vs. Louisville with consecutive 100+ yard rushing performances to start the season. He became the first player to rush for 100 yards in three consecutive games since Derrick Locke in 2010.

· In the win at South Carolina, Williams had the most rushing yards by a Kentucky player in an SEC road win (107) since Derrick Locke against Vanderbilt on November 14, 2009 (144).

Most	Consecutive	100-yard	games	(4 or more)
6	Sonny Co	-	-	1975 – 10/1

- Sonny Collins 9/13/1975 - 10/18/1975
- 10/26/2002 11/16/2002 Artose Pinner
- 4 Derrick Locke 9/4/2010 - 9/25/2010
- 3 Several players, including Boom Williams

TWO BACKS REACH 1.000 CAREER YARDS IN SAME YEAR

UK running backs Boom Williams and Jojo Kemp each reached the 1,000-yard mark in career rushing this season, marking the sixth time in school history that two Wildcats have reached 1,000 career yards in the same season - also Sonny Collins and Doug Kotar in 1973; Chris Hill and Rod Stewart in 1978; Mark Higgs and Marc Logan in 1985; Damon Hood and Moe Williams in 1994; and Derek Homer and Anthony White in 1998.

MILESTONES TO WATCH FOR ...

Senior punter Landon Foster's career average of 41.8 yards per punt ranks him third in UK history. He has punted for 10,253 yards, the first UK player to reach 10,000 punting yards and the 10th in SEC history.
Junior QB Patrick Towles has 5,028 passing yards for his career, ranking sixth in UK history. He needs 541 more to tie Bill Ransdell (1983-86) for fifth.

• Towles is sixth in completions (424) and needs 45 more to tie Ransdell (469) for fifth.

• Towles has 755 career pass attempts and needs 29 more to tie Ransdell (816) for fifth.

• **Towles** has 5,381 yards of total offense in his career, ranking sixth in UK history. He needs 75 yards to equal Ransdell for fifth.

• **Ryan Timmons** has 967 receiving yards for his career. He needs 33 receiving yards to become the 25th player in school history to reach 1,000 career receiving yards.

• Junior RB **Jojo Kemp** has 1,181 yards rushing in his career, ranking 27th in UK history and needs 69 yards to equal Rod Stewart (1975-78) for 26th.

• Sophomore RB **Boom Williams** has 1,164 career rushing yards and ranks 29th on the career rushing list. He needs three yards to equal Doug Kotar (1971-73) for 28th in UK history.

• Sophomore WR **Garrett Johnson** has 891 career receiving yards and needs just 109 to become the 25th player in UK history to haul in at least 1,000 receiving yards.

LEWIS OUT FOR REGULAR SEASON

 Kentucky senior DT Melvin Lewis has suffered a regular-season ending leg injury, it was announced by Coach Mark Stoops before UK faced Mississippi State. He went through successful surgery on Tuesday, Oct. 20 to repair a broken fibula.

• Lewis is an emotional and physical leader for the Wildcats, serving as one of UK's captains in his first six games of the year. In his first six games of the year, Lewis had 20 tackles and a sack.

CATS IN THE CLOSE ONES

 UK's first six games were decided by eight points or less. Dating back to 1881, Kentucky has never opened a season with six consecutive games decided by eight points or less.

• The last time UK had six straight games (in the same season) decided by eight or less came in 1975.

 With wins in the first two games it marked the first time UK won consecutive close ones (games decided by seven points or less) since 2006, when the Wildcats defeated Mississippi State (34-31) and Georgia (24-20).

"FIRSTS" UNDER STOOPS

· Kentucky has experienced several "firsts" this season to boast about:

• The win over South Carolina marked UK's first road win since a 2010 win at Louisville, snapping a 22-game losing skid.

• The USC win was UK's first SEC road win since defeating Georgia in 2009.

• UK's win over Missouri marked its first win over a ranked opponent since upsetting South Carolina in 2010, snapping an 18-game losing streak to ranked teams.

• The win over No. 23/25 Missouri marked Stoops' first win over a ranked opponent and snapped Missouri's 11-game road winning streak, which was the third-longest active streak in the nation.

• The win over No. 23/25 Missouri marked UK's first win over a defending SEC Eastern Division Champion since 2006 vs. Georgia.

• UK's win over Eastern Kentucky marked the first overtime win in the Stoops era and tied for the largest fourth-quarter comeback (behind by 14) in school history.

GRINDING OUT THE VICTORIES

• One of the goals Coach Mark Stoops established for 2015 was to be a more physical running team, especially when needed at the end of games. UK has been able to do that successfully in wins this season.

• Tied at 33 with 4:37 left against UL Lafayette in the season opener, Kentucky went on a 58-yard drive for the game-winning touchdown. Seven of the nine plays on the drive were running plays, including a 12-yard run by Mikel Horton for the touchdown.

• Clinging to a 26-22 lead at South Carolina with 4:32 remaining. UK ran out the clock with nine straight rushing plays, earning three first downs in the process.

• Nursing a 21-13 advantage over Missouri with 2:26 left in the game, UK ran the ball seven consecutive plays, generating two first downs and running out the clock to secure the win.

 UK's explosive fourth quarter keyed a comeback win over Eastern Kentucky, with UK scoring 21 unanswered points on its final three possessions, including an overtime drive to finish the game.

CONSECUTIVE SELL-OUTS IN THE NEW CWS

• After a \$120-million reinvention, Kentucky has had consecutive sell-out crowds in The New CWS for the first time since 2009.

• In the opening-win over UL Lafayette, 62,933 filled the 61,000 capacity stadium, and in the SEC home opener vs. Florida, a crowd of 63,040 filled The New CWS. Despite inclement weather, a total of 63,380 attended

KENTUCKY BY THE NUMBERS

KENTUCKY	BY	TH	E	NU	M	BEF	25
Record SEC				2-	·6		1-20
West East Non-Conference Home Road Neutral site	• • • •		•••	2- 3-	·0 ·3	 1(7-3)-10
Neutral site Night Day TV Games CBS	 	 	•••	4- 0- 4-	·4 ·2 ·6	6 5 1	5-13 5-10 I-23
ESPN. ESPNU ESPNU ESPN2. ESPNews SEC Network. Fox Sports South.	· · · · · · · · · · · · · · · · · · ·	· · · · ·		0- 1- 0- 0- 3-	·1 ·0 ·0 ·0		0-4 2-4 0-2 0-1 7-10
UK scores on first p Opp scores on first UK scores first Opponent scores fir UK leads after 1st q Opponent leads afte Teams are tied aftei UK leads at halftime Opponent leads at h Teams are tied at hi UK leads after 3rd c Opponent leads afte Teams are tied aftei Game goes to overt	alftim alftim uarte ar 3rd ar 3rd ime.	r quai quari ne e er qua quar	rter ter rter ter	3 1 0 3 0 1 1 1	·1 ·4 ·0 ·0 ·0 ·0 ·0		8-2 3-17 0-5 9-0)-23 2-1 7-0 1-23 1-0 1-1
Scoring less than 20 Scoring 20+ points. Scoring 30+ points. Allowing less than 2 Allowing 20+ points Allowing 30+ points) pts 0 pts 	 		0- 2- 2- 1- 2- 1-	4 2 0 1 2 3		I-14 8-9 7-4 7-2 3-18 2-15
UK has more total y Opponent has more UK has more rushin Opponent has more UK has more passir Opponent has more Rushing for less tha Rushing for over 10 Rushing for 200+ ya Passing for 200+ ya Passing for 300+ ya	ards total g yar rush g yar pass n 100 0 yar ards rds rds	yarc ds ing y rds sing y yar ds	ds . vard vard ds	2- 2- 2- ls 2- ls 1- 3- 1- 3- 1-	2 5 6 2 1 5 1	10	8-2 8-4 3-19 10-6 1-7 0-15 6-4 7-7 3-3
UK has 100-yard rus Opponent has 100-y							
No turnovers One or two turnover 3 or more turnovers No takeaways 3 or more takeaway	'S			. 2-	·5		5-16
UK has more penalt Opponent has more Teams have equal p	ies pena penal	alties ties		2- 2- 0-	·3 ·2 ·1	(6-10 5-10 0-3
UK has more time o Opp. has more time	f pos of po	sess	ion ssio	3- on 2-	2 4	6	6-6 6-16
UK defense scores Opponent defense s UK returns KO/Punt Opponent returns K Playing on natural g Playing on artificial Wearing blue unifor Wearing white unifo Wearing blue jersey Wearing blue jersey Wearing blue unifor Wearing grey unifor Wearing blue unifor	scores for to O/Pu rass surfac ms. rms. rms/b s/whi rms. ms/gr ms	s ouch nt fo ce blue pa rey p	dov r TI	0- vn 0-) . 0- 3- 0- 0- ts 1- 5 . 2- s . 0- s . 0- s . 0-	·1 ·1 ·2 ·1 ·1 ·1 ·1 ·1	{	1-3 0-0 0-4 2-7 2-2 0-3 1-9 4-1 1-3 1-2



Commonwealth Stadium

On game day, Commonwealth Stadium often becomes the third-largest city in Kentucky.

• The Wildcats are in their 43rd season at Commonwealth Stadium, their first in the newly \$120 million renovated venue.

• Since its opening in 1973, Kentucky has played 276 games within the friendly confines of Commonwealth Stadium. UK has a 146-126-4 record in CWS (.536), 10-10 under Mark Stoops.

• UK announced its first sellout since 2010 when 62,933 fans attended the season opener vs. Louisiana Lafayette on Sept. 5.

• Since the 1999 expansion, UK has averaged 63,030 fans per game and ranked in the nation's top 30 teams in attendance for 13 seasons. Both the single game and season attendance record has been broken in recent years.

• The playing surface is named C.M. Newton Field in honor of the former UK Director of Athletics.

Commonwealth Stadium Renovations:

Through a \$120-million reinvention, Commonwealth Stadium has been transformed into a state-of-the-art facility. As the Kentucky football program enters a new era, the Big Blue Nation will enjoy an intimate game-day atmosphere to match. The experience will begin outside the stadium, as the longtime home of the Wildcats will undergo a dramatic external facelift. The new Commonwealth Stadium has taken on a modern look, but one that remains uniquely Kentucky. Inside, the capacity of Commonwealth has been reduced over the course of the two-year project, but the value of all remaining seats will be increased, from the top of the upper deck to front-row seats at midfield. Concourses have been revamped and widened throughout the stadium with improved concessions, restrooms and security. Players and coaches will reap the benefits of the new Commonwealth Stadium as well, as new home-team facilities will be built, while a new multi-purpose recruiting room will play host to future Wildcats on their on-campus visits. For more information, visit TheNewCWS.com.

Facts and Figures on Commonwealth Stadium:

Seating Capacity: 61,000, including the Commonwealth Suites.

<u>Playing Field:</u> UK switched from natural grass to synthetic turf for the 2015 season. Other SEC schools with a turf surface are: Arkansas, Ole Miss, Mississippi State and Missouri.

<u>Video Boards</u>: Video boards by Daktronics measuring at 39 by 79 feet, each, bring a total of 6,162 square feet of video capability. The video boards put UK among the nation's leaders in video square footage. The interior seating bowl also has LED ribbon boards.

Sound System: Sportsound system delivers pounding bass energy, smooth mid- and high-range frequencies, and high-impact entertainment. Components of the sound system include a main speaker cluster behind the end zone, under-balcony speakers and concourse speakers.

Game Day Experiences

<u>The "Cat Walk"</u>: Fans are encouraged to greet the team when the Wildcats arrive for the "Cat Walk." The team buses will arrive at the Nutter Field House approximately two hours and 15 minutes before the game and the players will make the "Cat Walk" to their stadium entry point at Gate 1. Fans are encouraged to line up on the sidewalk and cheer the players as they enter the stadium. A siren will be sounded while the team buses are on their way to the stadium. That's the fans' cue to proceed to the Cat Walk area to greet the team.

TOP ATTENDANCES FOR THE NEW CWS

- 1. 63,407 Auburn, 2015
- 2. 63,380 EKU, 2015
- 3. 63,040 Florida, 2015
- 62,933 UL Lafayette, 2015
 60,886 Tennessee, 2015

<u>Wildcat Park:</u> Fans of all ages, but especially the younger Wildcats, will enjoy playing at the newly named Wildcat Park, located outside of the southwest corner (outside Gate 9) of Commonwealth Stadium. There are inflatable games that are available two hours before kickoff.

TRACKING KENTUCKY'S OPPONENTS

Opponent	UK vs. Opp	Opp. Record	Last Game	Next Up	
UL Lafayette	Sept. 5	4-5	L, 32-25 at South Alabama	vs. New Mexico State - 5 p.m. ET	
South Carolina	Sept. 12	3-7	L, 24-14 vs. Florida	vs. The Citadel - 12 p.m. ET	
Florida	Sept. 19	9-1	W, 24-14 at South Carolina	vs. Florida Atlantic - 12 p.m. ET	
Missouri	Sept. 26	5-5	W, 20-16 vs. BYU	vs. Tennessee - 7:15 p.m. ET	
Eastern Kentucky	Oct. 3	6-4	W, 41-34 at Murray State	at Eastern Illinois - 2 p.m. ET	
Auburn	Oct. 15	5-5	L, 20-13 vs. Georgia	vs. Idaho - 4 p.m. ET	
Mississippi State	Oct. 24	7-3	L, 31-6 vs. Alabama	at Arkansas - 7 p.m. ET	
Tennessee	Oct. 31	6-4	W, 24-0 vs. North Texas	at Missouri - 7:15 p.m. ET	
Georgia	Nov. 7	7-3	W, 20-13 at Auburn	vs. Georgia Southern - 7 p.m. ET	
Vanderbilt	Nov. 14	4-6	W, 21-17 vs. Kentucky	vs. Texas A&M - 7:30 p.m. ET	
Charlotte	Nov. 21	2-8	L, 30-27 vs. UT San Antonio	at Kentucky - 7:30 p.m. ET	
Louisville	Nov. 28	6-4	W, 38-31 at Virginia	at Pitt - 3:45 p.m. ET	

UK's matchup with in-state foe EKU, a record in The New CWS.

• The UK-Auburn game, UK's first home Thursday game since 1939, marked a new high of 63,407 at The New CWS.

ONE OF THE NATION'S YOUNGEST OFFENSES

Kentucky has one of the youngest offenses in the nation this year. UK's three offensive seniors are offensive linemen Jordan Swindle and Zach West, along with wide receiver Joey Herrick.

Fewest Seniors at Offensive Skill Positions (QB, RB, WR, TE) UCF - 0

Kentucky - 1 Nevada - 1 Old Dominion - 1 Pitt - 1 Syracuse – 1 Wake Forest - 1

Fewest Seniors on Offense Florida State - 2 Nevada - 2 Pitt - 2 Wake Forest - 2 **Kentucky - 3** Old Dominion - 3

• UK is currently starting only one senior and two juniors on offense, along with seven sophomores and one true freshman.

• Speaking of young offenses, here's how a few of our young players are faring in their first two seasons at UK:

Most Rushing Yards In A Player's First Two Seasons At UK

- 1. 1,733 Moe Williams
- 2. 1,715 Sonny Collins
- 3. 1,359 Bill Leskovar
- 4. 1,370 Alfred Rawls
- 5. 1,310 Rafael Little
- 6. 1,218 Derek Homer
- 7. 1,164 Stanley "Boom" Williams
- 8. 1,146 Derrick Ramsey
- 9. 1,087 Mark Higgs
- 10. 1,053 Rodger Bird

Most Receiving Yards In A Player's First Two Seasons At UK

1. 1,289 Chris Matthews

- 2. 1,200 Steve Johnson
- 3. 1,154 Derek Abney
- 4. 1,111 Javess Blue
- 5. 998 Tom Hutchinson
- 6. 974 Felix Wilson
- 7. 974 Aaron Boone

INTERCEPTIONS

Player	2015	Career	
J.D. Harmon	2	4	
Chris Westry	2	2	
Josh Forrest	1	4	
Khalid Henderson	1	2	
A.J. Stamps	0	4	
Marcus McWilson	0	3	
Fred Tiller	0	2	

TRACKING THE SACK LEADERS

Player	2015	Career
Josh Forrest	3.5	4.5
Cory Johnson	2.0	4.5
Jason Hatcher	1.0	4.5
Khalid Henderson	1.0	2.0
Melvin Lewis	1.0	1.5
Chris Westry	1.0	1.0
Regie Meant	1.0	3.0
Farr. Huguenin	1.0	1.0
Denzil Ware	1.0	1.0
Marcus McWilson	1.0	1.0
Jabari Johnson	0.5	0.5
Blake McClain	0.0	3.0
Ryan Flannigan	0.0	0.5

DOUBLE-FIGURE TACKLERS

Player	2015	Career
Josh Forrest	3	8
Marcus McWilson	2	3
Cory Johnson	2	2
Ryan Flannigan	1	3
Khalid Henderson	1	2
A.J. Stamps	1	1
Farrington Huguenin	1	1

LEADERS

LE	ADERS			
P/	ASSING			
UK	COMP-ATT-INT-YDS-TD			
Patrick Towles	180-322-13-2,077-9			
Drew Barker	13-19-2-107-1			
CHARLOTTE	COMP-ATT-INT-YDS-TD			
Lee McNeill	91-178-10-825-1			
Matt Johnson	45-81-8-699-6			
Brooks Barden	35-65-3-320-3			
RI	JSHING			
UK	ATT-YDS-TD			
Boom Williams	98-678-3			
Jojo Kemp	82-376-3			
Mikel Horton	65-254-3			
CHARLOTTE	ATT-YDS-TD			
Kalif Phillips	189-961-5			
Andrew Buie	106-398-1			
RECEIVING				
UK	REC-YDS-TD			
Dorian Baker	52-514-3			
Garrett Johnson	39-620-2			
CHARLOTTE	REC-YDS-TD			
Austin Duke	47-527-5			
	41-021-0			
ТА	CKLES			
UK	TACKLES			
Josh Forrest (LB)	77			
Marcus McWilson (S)	65			
CHARLOTTE	TACKLES			
Larry Ogunjobi (DL), N				
Caleb Clayton-Molby (
	, 02			

STAT SUPERLATIVES

Here are some career statistical superlatives among current players:

<u>Most Games Played:</u> Landon Foster (46), Farrington Huguenin (46), Khalid Henderson (45), Kelly Mason (44)

Most Games Started: Jon Toth (33), Jordan Swindle (32), Zach West (32), Cody Quinn (32)

<u>Consecutive Games Started:</u> Jon Toth (33), Josh Forrest (22), Patrick Towles (22), Ramsey Meyers (22)

Consecutive Games with Double-Figure Tackles: Farrington Huguenin 1

923	Larry Seiple
-----	--------------

8.

9. 902 Steve Meilinger 10. 891 Garrett Johnson

Most Receptions In A Player's First Two Seasons At UK

wost Red	ephons in A Playe
1. 106	Derek Abney
2.93	Chris Matthews
3. 77	Ryan Timmons
4. 72	Steve Johnson
72	Javess Blue
72	Derek Homer
7. 71	Dorian Baker
8.65	Phil Thompson
9. 62	Tom Hutchinson
10. 61	Jimmy Robinson
61	Garrett Johnson

FRESH FACES

UK started four freshmen in the season opener, including RT George Asafo-Adjei, TE C.J. Conrad, DE/LB
Denzil Ware (redshirt) and CB Chris Westry.

· UK started three true freshmen for the first time since 2000.

• Fourteen freshmen played in the season opener, including Asafo-Adjei, Conrad, Ware, Westry, LB Josh Allen, DB Derrick Baity, DE Tymere Dubose, DB Mike Edwards, LB Nico Firios, RB Sihiem King, LB Jordan Jones, DE Adrian Middleton, WR Thaddeus Snodgrass and DB Darius West.

• In UK's comeback win over Eastern Kentucky, UK did not start a senior on offense for the first time since starting lineups are available, dating back to 1993.

STABLE OF RUNNING BACKS

• Kentucky is blessed to be able to go four deep on the running back depth chart, including sophomores Boom Williams and Mikel Horton, junior Jojo Kemp and freshman Sihiem King.

• Williams leads the running-back group with 678 yards on 98 carries, adding three TDs.

• Kemp has carried it 82 times for 376 yards, including three TDs. Horton, a physical bruiser, has three touchdowns on 65 carries and 254 yards.

An explosive talent, King got his first extended action at MSU and has six carries for 36 yards.

• UK's running backs have combined to rush for 1,344 rushing yards on 251 carries, good for 5.35 yards per carry.

UK LEADS SEC IN HOLDING THIRD-QUARTER LEADS

Kentucky has won 26 consecutive games when staked to a lead at the end of the third quarter, dating back
to a 2008 loss vs. South Carolina.

- UK is 9-0 in the Mark Stoops era when holding a third-quarter lead.
- · Kentucky leads the SEC with its 26 consecutive wins when staked to a third-quarter lead.

NOT JUST PASS CATCHERS

• A key element of the Kentucky running game is the dedication of the UK receivers in blocking. Wide receivers coach Tommy Mainord has developed a reputation as coaching units that emphasize run blocking, dating back to his time at Texas Tech, Lamar and Sam Houston State.

• UK has several big bodies to contribute to the run game, including 6-foot-5 Blake Bone and 6-3 Dorian Baker.

C.J. JOHNSON HAVING OUTSTANDING SEASON; SHOWS SPEED WITH 77-YARD FUMBLE RETURN

Johnson is having an outstanding senior season. He has 59 tackles on the year, including a career-high 19 stops in the overtime win over Eastern Kentucky. He was named SEC Defensive Lineman of the Week following his 11-tackle performance in the win over Missouri.

- Johnson's 59 tackles are the most for a UK defensive tackle since Marvin Major had 60 in the 1997 season.
- UK had its first defensive touchdown of the year vs. Tennessee when the 300-pound Johnson picked up a UT fumble and raced 77 yards for a touchdown.
- Johnson is the first UK player to return a fumble for a touchdown since Mike Douglas vs. Louisville in 2014.

TOTH A CANDIDATE FOR RIMINGTON TROPHY

Kentucky currently boasts two upperclassmen starters on the offensive line, including senior left tackle
Jordan Swindle and junior center Jon Toth.

 A 6-foot-5, 310-pound product of Indianapolis, Toth (pronounced "Toeth" with a long "o" sound) has started 25 consecutive games. He was a 2013 SEC All-Freshman Team selection by the league coaches and was named SEC Offensive Lineman of the Week after UK rolled to 656 total yards vs. UT Martin in 2014.

2015 TEAM CAPTAINS

Game captains for the 2015 season will be decided on a week-by-week basis. They are listed below.

UL Lafayette	Josh Forrest, Melvin Lewis, A.J. Stamps, Patrick Towles
South Carolina	Josh Forrest, Melvin Lewis, A.J. Stamps, Patrick Towles, Jordan Swindle
Florida	Melvin Lewis, A.J. Stamps, Patrick Towles, Jordan Swindle
Missouri	
Eastern Kentucky	
Auburn	Melvin Lewis, A.J. Stamps, Patrick Towles, Jordan Swindle
Mississippi State	Josh Forrest, A.J. Stamps, Patrick Towles, Jordan Swindle
Tennessee A	.J. Stamps, Farrington Huguenin, Josh Forrest, Patrick Towles, Jordan Swindle
Georgia	Farrington Huguenin, Josh Forrest, Patrick Towles, Jordan Swindle
Vanderbilt	Farrington Huguenin, Josh Forrest, Patrick Towles, Jordan Swindle
Charlotte	ТВА
Louisville	ТВА

• Toth is on the preseason Rimington Trophy Watch List, given to the nation's top center.

MACGINNIS ON PACE TO BECOME UK'S TOP SCORER

Sophomore kicker Austin MacGinnis is on pace to become UK's leading scorer. He has already recorded 162
points and needs two more to move into the top 10 scoring list.

- Has made 13 of 16 field goals and his 81.2 percent mark is fourth in the SEC in percentage made.
- Hit a 44-yard field goal in the season opener vs. ULL which marked his 11th straight, was a new school record.
- Set school records in 2014 for most points in a season (104), most field goals in a season (21), most extra points in a season without a miss (41-of-41), most kickoff touchbacks in a season (25), longest field goal in school history (54 yards at Tennessee) and consecutive field goals made (9).

FOSTER NAMED TO ALLSTATE AFCA GOOD WORKS TEAM



Senior punter Landon Foster has been named to the 2015 Allstate AFCA (American Football Coaches Association) Good Works Team®. Landon is one of 22 student-athletes selected, including one of just 11 Football Bowl Subdivision players, honored for making a positive impact on others and their communities.

Foster has been very involved in community service projects during his time at Kentucky. In May of 2014, he represented UK Football on a week-long community service trip to Ethiopia where he interacted with residents of impoverished communities, visited imprisoned men, helped widows, cared for orphans, and helped renovate houses. On the trip, he befriended a 14-year-old boy living in the streets of Korah named Dejene. He was so moved by the boy's resilience and character to succeed despite his circumstances that Foster worked through an organization called "Adoption Ministry of Youth with a Mission" to pay out of his own pocket to sponsor Dejene. He sent his own money for four months to help pay for his food, clothing, shelter and schooling until Dejene (now named Joshua) was able to move to America with a family from North Carolina.

Foster's other community service activities include being a frequent visitor to Indian Summer Camp, a cancer survivor camp for kids ages 6-11. He volunteers to speak at local elementary schools and other summer camps and he has taken blankets to Kentucky Children's Hospital and served as a "Breakfast with Santa" volunteer during Christmas, helping Santa Claus pass out presents.

Foster also excels in the classroom. He was named Academic All-America second team by the College Sports Information Directors of America in 2014 and is a three-time Southeastern Conference Academic Honor Roll Member. Set to graduate with a double major in finance and marketing in May of 2015, Foster maintains a 3.97 grade point average.

He also is a semifinalist for the the Wuerffel Trophy and the Campbell Trophy.

ON THE WATCH LISTS

<u>CJ Conrad, Freshman, TE, #87</u> - John Mackey Award Midseason Watch List (nation's top tight end)

Josh Forrest, Senior, LB, #45

Butkus Award Watch List (nation's top linebacker)
Bednarik Award Watch List (nation's top defender)

Landon Foster, Senior, P, #9

Wuerffel Trophy Semifinalist (top community servant)
Campbell Trophy Semifinalist (Scholar-Athlete Award)

Austin MacGinnis, Sophomore, PK, #99 - Lou Groza Award Watch List (nation's top placekicker)

Jon Toth, Junior, Junior, C, #72 - Rimington Trophy Watch List (nation's top center)

Boom Williams, Sophomore, RB, #18 - Paul Hornung Award Watch List (nation's most versatile player)

HONORING THE CATS IN 2015

C.J. Conrad, Freshman, TE, #87 - Mackey Award Tight End of the Week Honorable Mention (9/28)

Landon Foster, Senior, P, #9 - AFCA All-State Good Works Team - Wuerffel Trophy and Campbell Trophy Semifinalist - CoSIDA Academic All-District

Cory Johnson, Senior, DT, #67 - SEC Defensive Lineman of the Week (9/28)

Austin MacGinnis, Sophomore, PK, #99 - Preseason 2nd-team All-SEC (Coaches) - Preseason 3rd-team All-SEC (Media)

Jordan Swindle, Senior, OT, #70 - Preseason 3rd-team All-SEC (Coaches) - CoSIDA Academic All-District

A.J. Stamps, Senior, S, #1 - Preseason 3rd-team All-SEC (Coaches) - Preseason 3rd-team All-SEC (Media)

Charles Walker, Sophomore, WR, #88 - CoSIDA Academic All-District

Chris Westry, Freshman, CB, #21

 SEC Defensive Player of the Week vs. South Carolina by CollegeFootballMadness.com
 SEC Freshman of the Week vs. South Carolina by the SEC office To see the SEC Network's feature story on Landon and Josh (Dejene), copy this link: http://www.secsports.com/video/13897808/uk-foster-experiences-life-changing-trip-ethiopia
 VOTE FOSTER AS THE TEAM CAPTAIN

Kentucky fans can vote for the 2015 Allstate AFCA Good Works Team® Captain at ESPN.com/Allstate through Nov. 25, 2015. The Team Captain and his fellow award recipients will be invited to New Orleans to participate in a community project before the 2016 Allstate® Sugar Bowl®.

Use this link to vote: bit.ly/Vote4Landon



ACADEMIC SUCCESS

 Last year, UK had 24 players on the SEC Fall Academic Honor Roll and five were named to the SEC First-Year Academic Honor Roll.

• Six current Wildcats already have completed their bachelor degrees (see picture, from left) - Kelly Mason, Jabari Johnson, Farrington Huguenin, Josh Forrest, Melvin Lewis and Zach West.

• In addition, Jordan Swindle, Patrick Towles and Glenn Faulkner are all expected to graduate in December with their undergraduate degrees.

• Players on track to graduate in May are: Daron Blaylock, Zack Blaylock, Landon Foster, Khalid Henderson, C.J. Johnson, Cody Quinn, Fred Tiller and Kelly Mason (with a second bachelor's degree).

• Several key UK players have strong cume GPAs over their academic careers, including Swindle (3.906), Mason (3.927), Jon Toth (3.33), Charles Walker (3.973), Austin MacGinnis (3.738) and Landon Foster (3.97).

TRIO EARNS COSIDA ACADEMIC ALL-DISTRICT ACCOLADES

• Kentucky seniors Landon Foster and Jordan Swindle, and sophomore Charles Walker, were named Academic All-District by the College Sports Information Directors Association (CoSIDA).

• Foster, UK's four-year starting punter out of Franklin, Tenn., has a 3.97 cumulative GPA with a double major in finance and marketing. A semifinalist for the Wuerffel Trophy, given to the nation's top community servant, Foster is a three-year Academic All-Southeastern Conference selection and a second-team CoSIDA Academic All-America selection in 2014. Foster is also is a semifinalist for the Campbell Trophy, awarded to the nation's top scholar-athlete and is a member of the AFCA AllState Good Works Team.

• A native of St. Johns, Fla., Swindle is kinesiology major with a 3.91 cumulative GPA.

• Walker, a native of Louisville, Ky., owns a 3.97 cumulative GPA as a finance major.

CONRAD ON MACKEY AWARD WATCH LIST

• Kentucky's C.J. Conrad has been named to the midseason watch list for the 2015 John Mackey Award, given annually to the nation's best tight end, it was announced on Wednesday afternoon. Conrad, a 6-foot-5, 245-pound product of LaGrange, Ohio, is one of just two freshman tight ends in the nation honored on the Mackey Award Midseason Watch List.

• Conrad has emerged as a notable weapon in run and pass blocking. In UK's win over No. 23/25 Missouri, Conrad broke out as a receiving option, nabbing three catches for 57 yards and a touchdown. Following the UK win, Conrad was named one of two honorable mentions for the Mackey Tight End of the Week award.

• The John Mackey Award has been presented since 2000 and includes 13 former winners who have graduated to the NFL. The Mackey Award is determined by a selection committee and will be announced on Dec. 9 at the College Football Awards.

• Conrad ranks fifth on the team with 14 catches, collecting 147 yards and one TD. He posted career highs with six catches for 56 yards at Mississippi State.

BIG-PLAY BADET

• Speedy sophomore wide receiver Jeff Badet has been a big-play performer for the Wildcats. So far this season, he has long balls of 37 yards (touchdown), 42 yards, 43 yards, 45 yards, 36 yards (touchdown) and 42 yards.

PRONUNCIATION GUIDE

George Asafo-Adjei: ah-SAH-fo ad-JAY Jeff Badet: bah-DETT Derrick Baity: same as "batey" Kei Beckham: same as "kee" Alvonte Bell: al-VON-tay Daron Blaylock: same as "Darren" Kengera Daniel: ken-JAIR-uh Tymere Dubose: du-BOSE Nico Firios: NEE-ko FEER-ee-ose Jabari Greenwood: jah-BAR-ee Khalid Henderson: kah-LEED Mikel Horton: my-KELL Farrington Huegenin: HUEG-in-in Jabari Johnson: jah-BAR-ee Sihiem King: si-HEEM Bryan Kirshe: KER-she Jarrett LaRubbio: lah-RUE-bee-o Regie Meant: same as "Reggie" and "mint" Cole Mosier: MO-zher Tavin Richardson: TAY-vin Jervontius Stallings: jer-VON-tee-us Jon Toth: TOETH (long "o" sound) Patrick Towles: TOLES (long "o" sound) Denzil Ware: den-ZEL

WHERE ARE THE COACHES

SIDELINE

Derrick Ansley, cornerbacks Andy Buh, outside linebackers Jimmy Brumbaugh, defensive line Shannon Dawson, offensive coordinator, QBs Vince Marrow, tight ends, recruiting coord. John Schlarman, offensive line Chad Scott, RBs, running game coord. Casey Vance, graduate assistant/defense

PRESS BOX

D.J. Eliot, defensive coordinator, linebackers Tommy Mainord, wide receivers Mark Pelini, graduate assistant/offense Max Drisko, graduate assistant/offense

Max Drisko, graduate assistant/oriense

Jonathan Cooley, graduate assistant/defense



HEAD COACH MARK STOOPS THIRD SEASON

- Named the 37th head coach of the Kentucky football program on Nov. 27, 2012

- Accomplished major defensive turnarounds at Arizona and Florida State.

- First task as UK coach was to put together a bright and energetic coaching staff. Stoops hired defensive coordinator D.J. Eliot, who has been with the Wildcats in each of the first two seasons of the Stoops era, and offensive coordinator Shannon Dawson from West Virginia in 2015.

- During Stoops' three seasons at FSU, the Seminoles went 10-4, 9-4 and 12-2, including wins over South Carolina in the 2010 Chick-fil-A Bowl, Notre Dame in the 2011 Champs Sports Bowl and Northern Illinois in the 2013 Orange Bowl.

- Developed many players to NFL careers, including Antoine Cason, Michael Johnson, Philip Buchanon, Kelly Jennings, Brandon Meriweather, Ed Reed, Antrel Rolle, Mike Rumph, Sean Taylor and Brian Lee.

PERSONAL

Born: July 9, 1967 Hometown: Youngstown, Ohio Alma Mater: Iowa, 1989 Family: Wife, Chantel; Sons, Will and Zack.

COACHING EXPERIENCE

1990-91 - Iowa Graduate Assistant Coach 1992-95 - Nordonia HS Assistant Coach (DB) 1996 - South Florida Assistant Coach (DB) 1997-99 - Wyoming Assistant Coach (DB) 2000 - Houston Co-Defensive Coord./Safeties 2001-2003 - Miami (Fla.) Assistant Coach (DB) 2004-2009 - Arizona Defensive Coord./DB 2010-12 - Florida State Defensive Coord./DB 2013 - Present - Kentucky Head Coach

HEAD COACHING RECORD

Year	School	Overall	SEC
2013	Kentucky	2-10	0-8
2014	Kentucky	5-7	2-6
2015	Kentucky	4-6	2-6
Total:	-	11-23	4-20

STAMPS LEADS TEAM IN PBU

 Kentucky's secondary is led by senior safety A.J.
 Stamps, a preseason third-team All-SEC selection by the league coaches and media.

• Stamps, a junior college transfer in 2014, has started 21 of 23 games of his UK career, owning 105 tackles, four interceptions and 12 pass break-ups. He had a career-high 11 tackles at Georgia.

 Stamps leads the team in pass breakups with eight.

WR TURNED LB, FORREST NOW A TACKLING MACHINE

• Kentucky's front seven is led by senior linebacker Josh Forrest, a native of Paducah, Ky., who was recruited to UK as a wide receiver but transitioned to a linebacker as a freshman.

• Forrest is coming off a season where he ranked third in the SEC in tackles per game and had 110 stops. He is picking up right where he left off as he currently leads the team with 77 stops. His 4.5 tackles for loss, including 3.5 sacks are team highs.

 As a former wide receiver, Forrest excels in pass defense. He has seven pass breakups and four interceptions in his career. His pickoff on the final play against UL Lafayette sealed UK's 40-33 victory.

• Forrest had a 15-tackle effort in the season opener and had seven tackles in the win at South Carolina. His fourth pass break-up of the season helped UK force South Carolina to a key field goal attempt in the second half in the red zone.

• He has eight games in his career with double-figure tackles, most recently Nov. 7 at Georgia.

WESTRY ONE OF NATION'S TOP YOUTHFUL DEFENDERS

 CB Chris Westry is one of just 18 freshmen in the nation and one of four SEC freshmen to have intercepted at least two passes in 2015 (the others in the SEC are Carlton Davis of Auburn and Minkah Fitzpatrick and Ronnie Harrison of Alabama). His second interception of the season came against Mississippi State was when he nabbed a second-quarter bomb by Dak Prescott. It marked Prescott's first interception of the season, snapping a streak of 288 consecutive passes without interception.

WESTRY NAMED SEC FRESHMAN OF THE WEEK AFTER USC WIN

• A native of Orange Park, Fla., Chris Westry's big performance was highlighted by the interception to clinch the game – his first career pick off. It helped UK to its first win at South Carolina since 1999. The 6-foot-4 corner added his first career sack in the second quarter, forcing the Gamecocks to punt. In the third quarter, Westry had a pair of big plays, including a quarterback hurry to thwart a USC drive, and then recording a key pass breakup in the end zone on a fade route to force a field-goal attempt.

FAMILY TIES AT KENTUCKY

• OL Zach Myers is the son of former UK offensive lineman Brad Myers (1984-87). Brad blocked for three of the top rushers in UK history - George Adams, Mark Higgs and Marc Logan.

ART STILL SELECTED TO COLLEGE FOOTBALL HALL OF FAME

Art Still, whose dominance at defensive end helped lead Kentucky to some of its greatest moments in school history, was named to the College Football Hall of Fame by the National Football Foundation.

Originally from Camden, N.J., Still played at Kentucky from 1974-77 under Coach Fran Curci. Still helped the Wildcats to a 19-4 record in his final two seasons. UK went 9-3 in his junior year, winning a share of the Southeastern Conference championship, and capped the season with a 21-0 blanking of North Carolina in the Peach Bowl. The Cats were ranked 18th in the final Associated Press poll.

UK posted a 10-1 mark in his senior season, finishing the campaign No. 6 in the final AP ranking. The Wildcats went 7-3 against Top-20 ranked teams his last two seasons, winning the last five in a row vs. ranked foes Florida, North Carolina, West Virginia, at Penn State and at LSU. Paced by Still's dominating performances, Kentucky led the SEC in total defense and rushing defense.


Still was a four-year starter who totaled 327 tackles during his career, an amazing figure for a defensive end. Quarterback sacks were not kept during his career and tackles for loss are available only for his senior year, when he compiled 22 TFL - a school record that "Still" stands.

One interesting fact about Still is that he also saw significant action on offense as a tight end in short-yardage or goalline situations, averaging approximately 15 plays per game and frequently helping pave the way for touchdowns or first downs. Kentucky rushed for 269.1 yards per game in 1976, the second-highest mark in school history, and rushed for 228.7 yards per game in 1977.

Still was a unanimous first-team All-America selection in 1977 as chosen by AP, United Press International, Football Writers Association of America, the American Football Coaches Association, Newspaper Enterprise Association, Walter Camp Football Foundation, The Sporting News and Football News.

Still was a finalist for the Lombardi Award and the UPI National Lineman of the Year. He was the Brooks-Irvine Memorial Football Club of South Jersey College Player of the Year.

To read more about Still's accomplishments go to UKAthletics.com



CATS IN THE NFL



A total of 14 former Kentucky Wildcats are currently on National Football League rosters. Here is the list, along with their years at UK:

Arizona Cardinals #98 Corey Peters, DT (2006-09)

Atlanta Falcons #83 Jacob Tamme, TE (2004-07)

Baltimore Ravens #90 Za'Darius Smith, OLB (2013-14)

Cleveland Browns #64 Darrian Miller, OT (2011-14)

Denver Broncos #59 Danny Trevathan, LB (2008-11) **#** 1. 2. 3. 4. 5. 6. 7.

Detroit Lions #75 Larry Warford, G (2009-12)

Green Bay Packers #8 Tim Masthay, P (2005-08) #18 Randall Cobb, WR (2008-10)

Indianapolis Colts #27 Winston Guy, S (2008-11)

Pittsburgh Steelers #48 Bud Dupree, OLB (2011-14)

San Diego Chargers #13 Steve Johnson, WR (2006-07)

Seattle Seahawks #13 Chris Matthews (2009-10)

Tennessee Titans

#54 Avery Williamson (2010-13) #59 Wesley Woodyard (2004-07)

KENTUCKY CAREER RECORDS

CAREER PASSING LEADERS

Yards	TD
	TD
10,354	78
9,360	79
8,435	74
5,680	38
5,564	22
5,028	24
4,514	26
4,351	50
4,148	24
3,459	16
3,380	26
3,070	21
2,759	11
2,704	13
2,566	12
Yards	TD
10,354	78
8,435	74
9,360	79
5,680	38
5,564	22
5,028	24
4,148	24
	10,354 9,360 8,435 5,680 5,564 5,028 4,514 4,351 4,148 3,459 3,380 3,070 2,759 2,704 2,566 Yards 10,354 8,435 9,360 5,680 5,564 5,028

CAREER PASSING ATTEMPTS LEADERS

Player	Years	Com	Att	Int	Pct	Yards	TD
Jared Lorenzen	2000-03	862	1514	41	.569	10,354	78
Andre' Woodson	2004-07	791	1278	25	.619	9,360	79
Tim Couch	1996-98	795	1184	35	.671	8,435	74
Mike Hartline	2007-10	523	855	25	.612	5,680	38
Bill Ransdell	1983-86	469	816	29	.575	5,564	22
Patrick Towles	2012, 2014-present	424	755	23	.562	5,028	24
Randy Jenkins	1979-83	363	699	53	.519	4,148	24

CAREER RECEIVING YARDAGE LEADERS

	L	AREER RECEIVI			ADEKS	
#	Player	Years	Rec	Yards	Avg	TD
1.	Craig Yeast	1995-98	208	2,899	13.9	28
2.	Keenan Burton	2003-07	189	2,376	12.6	25
3.	Derek Abney	2000-03	197	2,339	11.9	18
4.	Dicky Lyons, Jr.	2004, 2006-08	141	1,752	12.4	18
5.	Quentin McCord	1996, 1998-2000	112	1,743	15.6	15
6.	La'Rod King	2009-12	134	1,706	12.7	17
7.	Randall Cobb	2008-10	144	1,661	11.5	13
8.	Anthony White	1996-99	194	1,520	7.8	8
	Felix Wilson	1977-79	90	1,508	16.8	10
10.	Tom Hutchinson	1960-62	94	1,483	15.7	9
11.	Kevin Coleman	1995-98	107	1,428	13.3	13
12.	Larry Seiple	1964-66	72	1,422	19.8	10
13.	Jacob Tamme	2004-07	133	1,417	10.6	11
14.	Rafael Little	2004-07	131	1,324	10.1	5
15.	James Whalen	1997-99	120	1,324	11.0	13
16.	Rick Kestner	1963-65	82	1,280	15.6	10
17.	Chris Matthews	2009-10	93	1,289	13.9	12
18.	Derek Smith	1999-2001	89	1,224	13.8	9
19.	Phil Logan	1987-90	83	1,219	14.7	7
20.	Steve Meilinger	1951-53	75	1,210	16.1	17
21.	Steve Johnson	2006-07	72	1,200	16.6	14
22.	Javess Blue	2013-14	72	1,111	15.4	9
23.	Derek Homer	1997-2000	129	1,052	8.2	2
24.	Demarco Robinson	2011-14	86	1,028	12.0	9 2 3
-	Ryan Timmons	2013-present	85	967	11.4	5
-	Garrett Johnson	2014-present	61	891	14.6	4

KENTUCKY CAREER RECORDS

CAREER RUSHING LEADERS

	CANEENIN					
# Player	Years	Att	Yards	Avg	TD	
1. Sonny Collins	1972-75	777	3,835	4.9	26	
2. Moe Williams	1993-95	618	3,333	5.4	26	
3. Rafael Little	2004-07	580	2,996	5.2	16	
4. Mark Higgs	1984-87	532	2,892	5.4	25	
5. George Adams	1981-84	638	2,648	4.2	25	
6. Derrick Locke	2007-10	518	2,618	5.1	22	
7. Artose Pinner	1999-2002	438	2,105	4.8	17	
8. Marc Logan	1983-86	389	1,769	4.5	11	
9. Derrick Ramsey	1975-77 1996-99	446 364	1,764	3.9 4.8	25 11	
10. Anthony White 11. Rodger Bird	1963-65	397	1,758 1,699	4.0	21	
12. Derek Homer	1997-2000	353	1,689	4.8	11	
13. Ivy Joe Hunter	1985-88	361	1,687	4.7	19	
14. Bill Leskovar	1949-51	324	1,664	5.1	9	
15. Steve Campassi	1972-75	370	1,609	4.3	8	
16. Raymond Sanders	2010-13	340	1,542	4.5	11	
17. Al Baker	1986-90	378	1,534	4.1	15	
18. Mike Fanuzzi	1971-74	344	1,484	4.3	16	
19. Bobby Cravens	1956-58	323	1,448	4.5	6	
20. Tony Dixon	2004, 2006-08	345	1,388	4.0	16	
21. Alfred Rawls	1988-89	286	1,370	4.8	16	
22. Randy Brooks	1976-80	358	1,314	3.7	6	
23. Don Phelps	1946-49	295	1,297	4.4	15	
24. Randall Cobb	2008-10	228	1,313	5.8	22	
25. Chris Hill	1975-78	260	1,264	4.9	4	
26. Rod Stewart	1975-78	268	1,250	4.7	9	
27. Jojo Kemp	2013-present	252	1,181	4.7	10	
28. Doug Kotar	1971-73	293	1,167	3.9	5	
29. Boom Williams	2014-present	172	1,164	6.8	8	
30. Damon Hood	1991-94	281 264	1,144	4.1 4.2	9 4	
31. Shawn Donigan	1978-82 1967-69	204 281	1,120 1,047	4.2 3.7	4	
32. Roger Gann 33. Dicky Lyons	1966-68	328	1,047	3.2	18	
34. Tom Fillion	1951-53	208	1,042	4.9	8	
35. Terry Samuels	1990-93	247	1,012	4.1	5	
	1000 00	271	1,012	7.1	Ū	
	CAREER TOTA	LOFF	ENSE LEA	DERS		
No. Player	Years	Rush	Pass	Plays	Yards	
1. Jared Lorenzen	2000-03	283	10,354	1,793	10,637	
2. Andre' Woodson	2004-07	490	9,360	1,510	8,870	
3. Tim Couch	1996-98	275	8,435	1,338	8,160	
4. Mike Hartline	2007-10	205	5,680	930	5,660	
5. Bill Ransdell	1983-86	108	5,564	996	5,456	
6. Patrick Towles	2012, 2014-present	352	5,028	962	5,381	
Pookie Jones	1991-93	854	3,459	871	4,313	
Rick Norton	1963-65	375	4,514	812	4,139	
9. Babe Parilli	1949-51	248	4,351	684	4,103	
10. Randy Jenkins	1979-83	306	4,148	870	3,842	
	CAREER SO	ORIN	G LEADEI	RS		
No.Player	Years	TD	FG	PAT	Pts	
1. Lones Seiber	2006-09	0	49	158	305	
2. Joey Worley	1984-87	0	57	75	246	
3. Seth Hanson	1997-98, 2000-01	Ő	35	127	232	
4. Taylor Begley	2002-05	Õ	36	118	226	
Randall Cobb	2008-10	37	0	2	226	
6. Craig Yeast	1995-98	32	0	0	192	
7. Craig McIntosh	2009-12	0	31	81	174	
8. Doug Pelfrey	1990-92	0	34	65	167	
9. George Adams	1981-84	27	0	2	166	
10.Moe Williams	1993-95	27	0 0	1	164	
- Austin MacGinnis	2014-present	0	34	60	162	
	LUIT-present	v		00	102	

CATS SCRATCHES

SENIOR LB • JOSH FORREST

Began college career as a wide receiver before moving to defense in 2012

• Completed his degree in community service and leadership development and is working toward a second major in communications

• Teammate of J.D. Harmon at Tilghman High School in Paducah, Ky.

SENIOR P • LANDON FOSTER

• Boasts a 3.97 GPA with a double major in finance and marketing

Dad, Cliff, played football at Tennessee

SENIOR NG • MELVIN LEWIS

Native of Compton, Calif.

• One of four boys in his family. Younger brothers, Chris and Robert, both play collegiate sports. Chris is a junior offensive lineman at New Mexico and Robert is a freshman basketball player at San Bernardino Valley College

• Completed his degree in community service and leadership development and is working toward a second major in sociology

JUNIOR CB • J.D. HARMON

• Teammate of Josh Forrest at Tilghman High School in Paducah, Ky.

 Won the state championship in the long jump and triple jump in both his junior and senior season of high school

JUNIOR OL • ZACH MYERS

• Father, Brad, was an offensive lineman at UK from 1984-87, blocking for three of the top rushers in UK history - George Adams, Mark Higgs and Marc Logan

JUNIOR • QB • PATRICK TOWLES

 Grandson of Baseball Hall of Fame pitcher (and former United States Senator) Jim Bunning
 Nickname is Patty Ice

JUNIOR • WR • RYAN TIMMONS

• Five-time Kentucky state champion in track ... Won the 100-meter dash as a sophomore, junior and senior ... Also the 200-meter state titlist as a junior and senior

• Twin sister, Raven, is student assistant in the UK football office

DARON AND ZACK BLAYLOCK

Fraternal twins

JUNIOR • FB • WILL THOMAS COLLINS

• Walk-on from Jackson, Ky., who earned a starting spot in the first two games

Nickname is Taco Meat

SOPHOMORE • DT • REGIE MEANT

 Born in Boston to Haitian immigrants but moved to Haiti when he was six months old

• Spoke only Creole until the age of five when he moved to Florida

- Didn't start playing football until high school
- Has added approx. 30 lbs since coming to UK

SOPHOMORE • RB • STANLEY WILLIAMS

Nickname is Boom

• Wears uniform number 18 to follow the legacy of former Wildcat greats Jacob Tamme and Randall Cobb



\$165 MILLION OF KENTUCKY FOOTBALL CONSTRUCTION

Kentucky's two major football construction projects total \$165 million.

 A \$120 million "reimagining" of Commonwealth Stadium was completed for the 2015 season. The project gave CWS a new look for the exterior, wider and redesigned concourses, new concession

stands and restrooms, new suites and other premium seating, a recruiting room and a new press box.
Construction began in January 2015 on a new \$45 million practice/office complex (98,000 square feet) being built on the south side of the existing Nutter Field House (see picture above). The comprehensive complex features state-of-the-art practice, office and support facilities for the players and coaches. Completion is planned in time for the 2016 season.

• There is one set of twins on the team this season in defenders Daron and Zack Blaylock.

• UK junior wide receiver Ryan Timmons has a twin sister named Raven, who is a student assistant in the football office.

• Freshman LB Elijah Barnett's father, Oliver, starred at UK from 1985-89, before playing six seasons in the NFL.

DID YOU KNOW?

• This is the 125th season of intercollegiate football for the UK football program.

• Kentucky is in its third season under head coach Mark Stoops, who has energized the UK fan base with record-setting recruiting classes, facility upgrades and an influx in talent.

• The Wildcats are in their first season under offensive coordinator Shannon Dawson, who joined the UK staff from West Virginia.

• Three current Wildcats traveled to Ethiopia in May for a week-long service trip - Alex Montgomery, Austin MacGinnis and Marcus McWilson.

 Three current Wildcats traveled to Prague, Czech Republic for a two-week leadership class this sum mer - Landon Foster, Jordan Swindle and Zach West

• The Kentucky cheerleaders have won an unprecedented 20 national cheerleading championships, including 16 of the last 20, at the annual Universal Cheerleaders Association championships.

 Kentucky is one of only 10 schools that have won an NCAA men's basketball championship while also having a claim on a national championship in football.

• UK is one of only seven universities in the U.S. that have programs in agriculture, engineering, law, medicine and pharmacy on a single campus.

 UK great kick returner Derek Abney (2000-03), who set or tied seven NCAA records, has been named to the Football Writers Association 75th Anniversary Team. Abney totaled eight kick-return touchdowns in his career.

THURSDAY REWIND: AUBURN OUTLASTS UK COMEBACK BID

• Seeking its fifth win of the season and its first over Auburn at home since 1966, Kentucky fell behind to the Tigers and mounted a fierce rally. UK's comeback was spurred by a strong second-half defense and 17 points in the second period, but lost the ball on downs at the Auburn 43 with 25 seconds to thwart UK's comeback attempt.

• UK was led on the ground offensively by 113 yards and two TDs from Boom Williams. Patrick Towles notched his fifth career and second consecutive game of 300+ passing yards, throwing for 359 yards, with sophomore WR Garrett Johnson's 160 receiving yards on nine catches marking the most for a UK wide out since 2010.

• Defensively, Marcus McWilson tied his career high with 10 tackles, equaling his output at LSU in 2014.

MIZZOU WIN: UK TOPPLES FIRST RANKED FOE IN STOOPS ERA

• Kentucky posted a 21-13 win over No. 23/25 Missouri to improve to 2-1 in conference play and 3-1 overall.

• UK fell behind before QB Patrick Towles scampered for a 14-yard touchdown to even the game at halftime. UK's offense then went to work with a pair of TD drives, including a 24-yard TD pass from Towles to freshman TE C.J. Conrad in the third quarter for a 14-10 lead, and a five-yeard strike to WR Dorian Baker for a 21-10 advantage with 6:20 remaining in the fourth quarter. UK's defense then held Mizzou to a field goal with three minutes remaining and junior RB Jojo Kemp helped UK churn out the clock for its first win over a ranked foe since 2010.

DEFENSIVE NUGGETS VS. FLORIDA

• Kentucky did not allow a UF score in the second half, the first time the Cats have shut out an opponent in the 2nd half since vs. ULM on Oct. 11, 2014.

• Kentucky allowed their fewest points vs. Florida (14) since Nov. 15, 1986 (3).

• Kentucky allowed their fewest yards of total offense against Florida (245) since Nov. 15, 1986 (241).

• Kentucky held Florida scoreless in the second half for just the third time in the last 30 seasons (1986, 2005, 2015).

• Kentucky held Florida to less than 60 offensive plays for just the third time in the last 30 seasons (1986, 2008, 2015).

UK OPENS THE NEW CWS AND 2015 WITH WIN OVER UL LAFAYETTE

• Kentucky opened the game with a 75-yard touchdown rush from sophomore tailback Boom Williams, marking the first UK touchdown on the first play from scrimmage since 2009 vs. Eastern Kentucky.

• UK totaled the next 14 points to stretch its lead on touchdown passes of at least 35 yards to Garrett Johnson and Jeff Badet, with Badet returning to the field after missing 2014 due to injury.

• Lafayette then rallied with its first touchdown run but UK answered with a pair of Austin MacGinnis field goals to take a 27-7 lead.

• After UK owned a 33-10 lead in the third quarter, ULL then scored 23 straight points to even the game at 33-33 with 3:34 left in regulation.

• The Wildcats then went on a 58-yard drive on nine plays, with sophomore tailback Mikel Horton breaking loose for a 12-yard touchdown run with 57 seconds remaining.

• Senior LB Josh Forrest then picked off the final pass of the game to clinch the win.

• UK's offense went for 435 yards in the win, charting a pair of 90-yard drives in the first quarter, including a 99-yard drive to take a 14-point lead.

 QB Patrick Towles threw for 257 yards and a career-high equaling three TDs, with sophomores Jeff Badet, Garrett Johnson and Blake Bone sharing in the TD grabs.

• Sophomore TB Boom Williams, whose 75-yard TD run to open the game was the longest of his career, finished with a career-best 135 yards on just 10 carries.

• Sophomore TB Mikel Horton's game-winning touchdown run in the fourth quarter was his third career TD.

• Senior LB Josh Forrest had a dynamic game in leading UK to the season-opening win. Forrest had 15 tackles, defending three passes and hauling in the game-clinching interception as time expired. He added a sack, with his pick the fourth of his career.

NEW OFFENSIVE COORDINATOR FOR THE WILDCATS

Kentucky brought in a new offensive coordinator during the offseason as Shannon Dawson takes over for Neal Brown, who is now the head coach at Troy.

The players' adaptation in the spring was not as

KENTUCKY IN OVERTIME GAMES

Kentucky is 3-6 in overtime all-time, including a 3-4 mark at home and 0-2 record away. Date Home/Away **Number of Overtimes Final Score** Opponent W, 40-34 Oct. 4, 1997 Alabama Home 1 Sept. 2, 2000 Louisville 1 L, 40-34 Away Nov. 1, 2003 Arkansas Home 7 (NCAA record) L, 71-63 Oct. 13, 2007 LSU Home 3 W, 43-37 4 Nov. 24, 2007 Tennessee Home L, 52-50 Nov. 28, 2009 Tennessee Home 1 L, 30-24 Sept. 15, 2012 Western Kentucky Home 1 L, 32-31 Sept. 13, 2014 Florida 3 L, 36-30 Away 1 Oct. 3, 2015 Eastern Kentucky Home W. 34-27

drastic as one might think. Dawson and Brown have similar systems, each coming from the coaching tree whose roots are in the Hal Mumme offensive philosophy.

Dawson spent the previous four years at West Virginia, the last three as offensive coordinator, and the Mountaineers threw for more than 3,000 yards each season. In 2014, WVU ranked in the nation's top 12 in total offense and passing offense, averaging almost 500 vards and 33.5 points per game. In addition to the success throwing the ball, WVU also had a physical running attack, averaging more than 180 yards per game.

Dawson also was offensive coordinator at Stephen F. Austin (2008-10) and Millsaps College (2006-07). He built dynamic offenses while helping engineer dramatic turnarounds at each school, as those teams won four conference championships during that five-year period.

2015 SCHEDULE NOTES

 Kentucky will play eight home games in 2015, joining the 2007 season as the only years in school history that the Wildcats have had eight home contests.

 Kentucky's first nine opponents in 2015 advanced to postseason play last year. All totaled, 10 of UK's 12 opponents were in the postseason - nine bowl teams plus FCS playoff participant Eastern Kentucky.

It will be Kentucky's first-ever meeting with Charlotte. Charlotte will play its first season as an FBS team (Conference USA) in 2015.

· For the second consecutive season, the UK-Louisville game will be on the final weekend of the regular season. Prior to 2014, the UK-UofL game had been played early in the season since the series renewed in 1994.

· Kentucky and Tennessee will face off in the month of October for the first time since 1909. It will only be the fourth time in UK's 125-year history it has faced Tennessee in the month of October.

• The Wildcats will have a four-game home stretch from Sept. 19 to Oct. 15, marking the longest homestand since the 2001 team started the season with four straight home games.

· Kentucky's game against Auburn will be on Thursday, Oct. 15. It will be the first Thursday home game since 1939.

· UK ends the regular season with consecutive non-conference games for the first time since it entered the SEC in 1933.

STOOPS AND CO. MAKING A HIT IN RECRUITING

• In just three seasons at the helm of the Kentucky football program, head coach Mark Stoops and his staff have been making noise on the recruiting trail. Kentucky's three classes under Stoops have ranked in the top 50 by all four major recruiting services, while the 2016 class currently ranks in the top half.

· Next year, three players who are currently sitting out due to NCAA transfer rules, also will be eligible to play:

g -	Greg Hart Courtney Love De'Niro Laster	6-5, TE 6-2, LB 6-4, LB	Youngsto	Dhio (Nebraska) own, Ohio (Nebraska d Heights, Ohio (Min	
n g e g	2013 Rivals #29 ESPN #36 247 Sports #41 Scout.com #38	2014 Rivals #1 ESPN #2 247 Spor Scout.co	20 ts #23	2015 Rivals #35 ESPN #43 247Sports #38 Scout.com #45	2016 Rivals #16 ESPN #26 247 Sports #20 Scout.com #23
d	000ul.00m #00	00000.000	Π πΔ Ι	00000.0011 #+0	000ut.00m #20

WHEN WAS THE LAST TIME ...

KENTUCKY

Scored 40 points: 40 vs. UL Lafavette, Sept. 5, 2015 Scored 50 points: 59 vs. UT Martin, Aug. 30, 2014 Shut Out an Opponent: vs. Miami (42-0). Sept. 5, 2009 Shut Out an Opponent in the 2nd half: vs. Florida, Sept. 19, 2015 Scored on first series: FG vs. Vanderbilt, Nov. 14, 2015 Scored on first play from scrimmage of game: vs. UL Lafayette, Sept. 5, 2015 Scored a TD on first series: vs. UL Lafayette, Sept. 5, 2015 Had 25 First Downs: 30 vs. Mississippi State, Oct. 25, 2015 Had 30 First Downs: 30 vs. Mississippi State, Oct. 25, 2015 Had 250 yards rushing: 262 vs. Miami (OH), Sept. 7, 2013 Had 300 yards rushing: 342 vs. Samford, Nov. 17, 2012 Had below 50 yards rushing: 48 vs. Florida, Sept. 28, 2013 Had 300 yards passing: 359 vs. Auburn, Oct. 15, 2015 Had 400 yards passing: 401 vs. Mississippi State, Oct. 25, 2014 Had below 50 yards passing: 15 vs. Tennessee, Nov. 26, 2011 Had 500 yards total offense: 504 vs. Mississippi State, Oct. 25, 2014 Had 600 yards total offense: 656 vs. UT Martin, Aug. 30, 2014 Had below 200 yards total offense: 180 vs. Georgia, Nov. 17, 2015 Held opp. below 100 yards rushing: 77 vs. ULM, Oct. 11, 2014 Held opp. below 50 yards rushing: -2 vs. Samford, Nov. 17, 2012 Held opp. below 100 yards passing: 85 vs. Vanderbilt, Sept. 27, 2014 3 Held opp. below 50 yards passing: 23 vs. Miami (OH), Sept. 7, 2013 Held opponent below 200 vards total offense: 139 vs. Vanderbilt, Sept. 27, 2014 Held opp. below 100 yards total offense: 91 vs. Vanderbilt, Nov. 16, 1996 Recorded a safety: at South Carolina, Sept. 12, 2015 Recorded zero penalties: vs. Auburn. Oct. 17, 2009

Had a player with 30 rush attempts: 31 by Artose Pinner vs. Vanderbilt, Nov. 16, 2002
Had a player rush for 100 yards: 115 by Boom Williams vs. Vanderbilt, Nov. 14, 2015
Had a player rush for 100 yards in consecutive games: Boom Williams, 3 in 2014-15
Had a player rush for 100 yards in four consecutive games: Derrick Locke, 2010
Had a true freshman rush for 100 yards: 126 by Boom Williams, vs. Louisville, Nov. 29, 2014

Had a player rush for 200 yards: 224 by Artose Pinner vs. Vanderbilt, Nov. 16, 2002 Had 2 players rush for 100 yards: Randall Cobb (170) and Derrick Locke (145) vs.

Vanderbilt, Nov. 13, 2010

- Had a player with 3 rushing touchdowns: 3 by Jojo Kemp, vs. South Carolina, Oct. 4, 2014
- Had a player with 50 pass attempts: 60 by Maxwell Smith, vs. WKU, Sept. 15, 2012
- Had a player with 60 pass attempts: 60 by Maxwell Smith, vs. WKU, Sept. 15, 2012
- Had a player with 30 pass completions: 37 by Maxwell Smith, vs. WKU, Sept. 15, 2012
- Had a player with 300 passing yards: 359 by Patrick Towles, vs. Auburn, Oct. 15, 2015 Had 2 players pass for 100 yards: Maxwell Smith (109), Jalen Whitlow (105) vs.

Louisville, Sept. 14, 2013 Had a player with 3 or more touchdowns passes: 3 by Patr

- Had a player with 3 or more touchdowns passes: 3 by Patrick Towles, vs. ULL, Sept. 5, 2015
- Had a player with 2 passing touchdowns and 2 rushing touchdowns: Patrick Towles, vs. Mississippi State, Oct. 25, 2014
- Had a player with 10 pass receptions: 10 by Ryan Timmons vs. Ohio, Sept. 6, 2014 Had a player with 100 yards receiving: 160 by Garrett Johnson vs. Auburn, Oct. 15, 2015 Had 2 players with 100 yards receiving: 116 by Matt Roark and 102 by La'Rod King,

vs. Ole Miss, Nov. 5, 2011 Had a player with 2 touchdown recentioned 2 by Dialy Lynce, Investigation of 200, 200

Had a player with 3 touchdown receptions: 3 by Dicky Lyons, Jr. vs. Florida, Oct. 20, 2007 Had a player with 100 rushing and 100 receiving yards in the same game: Rafael

Little (132 rushing, 114 receiving) vs. Vanderbilt, Nov. 11, 2006 Had a 100-yard rusher and a 100-yard receiver in the same game: Stanley "Boom"

Williams (113 rushing), Garrett Johnson (160 receiving) vs. Auburn, Oct. 15, 2015 Had a player score a TD by rushing and receiving in the same game: Jonathan George, vs. Kent State. Sept. 8, 2012

Had a player throw a TD pass and score a rushing and receiving TD in the same game: Randall Cobb vs. Auburn, Oct. 9, 2010

Had a player throw at least two TD passes and score a rushing TD in consecutive games: Patrick Towles in 2015

Had a player throw a TD pass, score a receiving TD and score on a punt return for a TD in the same game: Randall Cobb vs. WKU, Sept. 11, 2010

Had a player return a kickoff for a TD: Derrick Locke (100 yards) vs. Louisville, Sept. 19, 2009

- Had a player return a punt for a TD: Randall Cobb (50 yards) vs. WKU, Sept. 11, 2010 Had a player return an interception for a TD: Fred Tiller vs. Louisville (40 yards),
- Nov. 29, 2014
- Had a player recover/return a fumble for a TD: C.J. Johnson vs. Tennessee (77 yards), Oct. 31, 2015
- Had two defensive TDs in the same game: Mike Douglas (fumble) and Fred Tiller (interception) vs. Louisville, Nov. 29, 2014
- Had a player block a punt: Josh Forrest vs. Alabama State, Nov. 2, 2013
- Had a player block a field goal: Farrington Huguenin vs. EKU, Oct. 3, 2015
- Had a player block a PAT: Farrington Huguenin vs. Tennessee, Nov. 24, 2012
- Had a player return a blocked FG for a TD: David Jones (57 yards) vs. Vanderbilt, Nov. 15, 2008
- Had a player return a blocked punt for a TD: Andrew Hopewell (6 yards), vs. Arkansas, Nov. 1, 2006
- Had a player score a TD on a fake field goal: Joe Mansour (25 yards), vs. Florida, Sept. 28, 2013
- Had a field goal of 50 yards or more: Austin MacGinnis (54 yards) vs. Tennessee, Nov. 15, 2014
- Played an overtime game: vs. EKU, Oct. 3, 2015 (W, 34-27) Won an overtime game: vs. EKU, Oct. 3, 2015 - (W, 34-27)

OPPONENT

- Scored 40 points: 52 by Tennessee, Oct. 31, 2015
- Scored 50 points: 52 by Tennessee, Oct. 31, 2015
- Shut Out Kentucky: 0-40 by Vanderbilt, Nov. 3, 2012
- Shut Out Kentucky in 2nd half: by Georgia, Nov. 7, 2015
- Rushed for 300 yards: 300 by Georgia, Nov. 7, 2015
- Passed for 300 yards: 382 by Mississippi State, Oct. 25, 2015
- Had 500 yards of total offense: 586 by Mississippi State, Oct. 25, 2015
- Recorded a safety: Louisville, Aug. 31, 2008
- Blocked a Kentucky punt: at Vanderbilt, Nov. 14, 2015
- Blocked a Kentucky field goal: Florida, Sept. 25, 2010
- Blocked a Kentucky PAT: at Vanderbilt, Nov. 16, 2013
- Had a player with 30 rush attempts: 33, Ralph Webb (Vanderbilt), Nov. 14, 2015
- Had a player with 100 yards rushing: 113 Ralph Webb (Vanderbilt), Nov. 14, 2015
- Had a player with 200 yards rushing: 252 by Anthony Dixon (MSU), Oct. 31, 2009
- Had two players with 100 yards rushing: 124 by T.J. Yeldon (Alabama), 106 by Kenyan Drake (Alabama), Oct. 12, 2013
- Had a player with 40 pass attempts: 43, Jeff Driskel (Florida), Sept. 13, 2014
- Had a player with 25 pass completions: 25 by Dak Prescott (MSU), Oct. 24, 2015
- Had a player with 300 yards passing: 382 by Dak Prescott (MSU), Oct. 24, 2015
- Had two players with 100 yards passing: 183 by Aaron Murray and 189 by Hutson Mason (Georgia), Nov. 23, 2013
- Had a player with 10 pass receptions: 15, Demarcus Robinson (Florida), Sept. 13, 2014
- Had a player with 100 yards receiving: 100 by Josh Malone (Tennessee),
- Oct. 15, 2015 Had a player with 200 yards receiving: 216 by Demarcus Robinson (Florida), Sept. 13, 2014
- Had two players with 100 yards receiving: 188, Tavarres King and 103, Malcolm Mitchell (Georgia), Oct. 20, 2012
- Had a player return a kickoff for a TD: Evan Berry (UT), 100 yards, Oct. 31, 2015
- Had a player return a punt for a TD: Cameron Sutton (UT), 84 yards, Oct. 31, 2015
- Had a player return a blocked FG for a TD: Neiko Thorpe (69 yards) vs. Auburn, Oct. 17, 2009
- Had a player return a blocked punt for a TD: Chris Rainey (23 yards) vs. Florida, Sept. 26, 2009
- Had a player return an interception for a TD: Jaylen Watkins (Florida), 26 yards, Sept. 22, 2012
- Had a player return a fumble for a TD: Chris Wade (Miami (OH)), 6 yards, Sept. 7, 2013

2015 NUMERICAL ROSTER

No.	Name	Pos.	Ht.	Wt.	Cl-Exp.	Hometown (High School/Previous College)
1*	Ryan Timmons	WR	5-10	192	Jr-2L	Frankfort, Ky. (Franklin County)
1*	A.J. Stamps	S	6-0	205	Sr-1L	Vicksburg, Miss. (Vicksburg/East Mississippi Community College)
2	Dorian Baker	WR	6-3	208	So-1L	Cleveland Heights, Ohio (Cleveland Heights)
3*	Fred Tiller	CB	6-0	180	Sr-3L	Homerville, Ga. (Clinch County)
3*	Jojo Kemp	RB	5-10	200	Jr-2L	DeLand, Fla. (DeLand)
4*	Mikel Horton	RB	6-1	226	So-1L	West Chester, Ohio (Lakota West)
4*	Marcus Walker	DB	6-1	185	Fr-HS	Lake Wales, Fla. (Lake Wales)
5	Kendall Randolph	CB	6-0	180	So-1L	Tallahassee, Fla. (Lincoln)
6*	Blake Bone	WR	6-5	208	So-1L	Woodruff, S.C. (Woodruff)
6*	Jason Hatcher	DE/LB	6-3	252	Jr-2L	Louisville, Ky. (Trinity)
7*	Drew Barker	QB	6-3	225	Fr-RS	Burlington, Ky. (Conner)
7*	Daron Blaylock	LB	6-1	226	Sr-3L	Marietta, Ga. (Walton)
8*	Kobie Walker	LB	6-3	210	Fr-RS	Baltimore, Md. (Our Lady of Good Counsel)
8*	Jabari Greenwood	WR	6-3	195	Fr-HS	Washington, D.C. (Gonzaga)
9*	Landon Foster	Р	6-1	178	Sr-3L	Franklin, Tenn. (Independence)
9*	Garrett Johnson	WR	5-11	182	So-1L	Winter Garden, Fla. (West Orange)
10	Sihiem King	RB	5-9	172	Fr-HS	Moultrie, Ga. (Colquitt County)
11*	J.D. Harmon	CB	6-2	197	Jr-2L	Paducah, Ky. (Tilghman)
11*	Tavin Richardson	WR	6-3	218	Fr-HS	Duncan, S.C. (Byrnes)
12	Reese Phillips	QB	6-2	225	So-1L	Signal Mountain, Tenn. (Signal Mountain)
13	Jeff Badet	WR	6-0	182	So-1L	Orlando, Fla. (Freedom)
14	Patrick Towles	QB	6-5	240	Jr-2L	Ft. Thomas, Ky. (Highlands)
15	Marcus McWilson	S	6-0	208	Jr-2L	Youngstown, Ohio (Cardinal Mooney)
16*	Cody Quinn	CB	5-10	180	Sr-3L	Middletown, Ohio (Middletown)
16*	Davis Mattingly	QB	6-4	225	Fr-HS	Louisville, Ky. (Male)
17*	Alexander Montgomery	WR	6-2	210	So-1L	Weston, Fla. (Cypress Bay)
17*	Zack Blaylock	S	6-0	193	Jr-1L	Marietta, Ga. (Walton)
18*	Stanley "Boom" Williams	RB	5-9	196	So-1L	Monroe, Ga. (George Walton Academy)
18*	Glenn Faulkner	S	6-2	208	Sr-3L	East St. Louis, III. (East St. Louis)
19	Joey Herrick	WR	6-1	203	Sr-2L	Dripping Springs, Texas (Dripping Springs/Kilgore College)
20*	Kengera Daniel	DE	6-5	260	Fr-HS	Raleigh, N.C. (Millbrook)
20*	Ryan Kendall	WR	5-10	193	Fr-RS	Charlotte, N.C. (Cuthbertson)
21	Chris Westry	DB	6-4	185	Fr-HS	Orange Park, Fla. (Oakleaf)
22	Khalid Henderson	LB	6-1	235	Sr-3L	Mableton, Ga. (Pebblebrook)
23	Jared Tucker	CB	5-11	175	Fr-RS	Stone Mountain, Ga. (Stephenson)
24	Blake McClain	CB	5-11	195	Jr-2L	Winter Park, Fla. (Winter Park)
25	Darius West	S	6-0	206	Fr-RS	Lima, Ohio (Central Catholic)
26	Will Jackson	DB	6-3	200	Fr-HS	Washington, D.C. (St. John's College High)
27	Mike Edwards	S	6-0	200	Fr-RS	Cincinnati, Ohio (Winton Woods)
28	Kei Beckham	DB	5-11	170	Fr-HS	Trotwood, Ohio (Trotwood-Madison)
29	Derrick Baity	DB	6-3	180	Fr-HS	Tampa, Fla. (H.B. Plant)
31*	David Bouvier	WR	5-9	163	Fr-RS	Lexington, Ky. (Lexington Catholic)
31*	Darien Jennings	DB	6-0	180	Fr-HS	Columbus, Ohio (Reynoldsburg)
32*	Eli Brown	LB	6-2	208	Fr-HS	Bowling Green, Ky. (Warren East)
32*	William Mahone	RB	5-9	190	So-Sq	Cincinnati, Ohio (Lakota East)
33	Ryan Flannigan	LB	6-2	225	Sr-1L	Missouri City, Texas (Marshall/Blinn College)
34	Jordan Jones	LB	6-2	215	Fr-HS	Youngstown, Ohio (Cardinal Mooney)
35	Denzil Ware	DE/LB	6-2	255	Fr-RS	Opp, Ala. (Senior)
36	Jacob Hyde	DT/FB	6-2	320	So-Sq	Manchester, Ky. (Clay County)
37	Spencer Foy	LB	6-4	225	So-Tr	Louisville, Ky. (St. Xavier/Louisville)
38	Alex Brownell	LB	6-2	210	Fr-HS	Union, Ky. (Ryle)
39	Elijah Barnett	LB	6-3	220	Fr-HS	Lexington, Ky. (Henry Clay)
40	Nico Firios	LB	6-2	230	Fr-RS	Longwood, Fla. (Lyman)
41	Josh Allen	LB	6-5	210	Fr-HS	Montclair, N.J. (Montclair)
43	Logan Blue	LB/LS	6-4	246	Fr-RS	Owensboro, Ky. (Owensboro)
44*	Max Strong	K	5-11	181	Jr-Sq	Louisville, Ky. (Trinity)
44*	De'Niro Laster	LB	6-4	226	So-Tr	Cleveland Heights, Ohio (Cleveland Heights/Minnesota)
45	Josh Forrest	LB	6-3	255	Sr-3L	Paducah, Ky. (Tilghman)

2015 NUMERICAL ROSTER

No.	Name	Pos.	Ht.	Wt.	Cl-Exp.	Hometown (High School/Previous College)
46	Connor John	LB	6-1	230	Fr-HS	Crestwood, Ky. (South Oldham)
47	Jabari Johnson	DE/LB	6-1	272	Sr-2L	Stone Mountain, Ga. (Stephenson)
48	Will Thomas Collins	FB	5-11	238	Jr-Sq	Jackson, Ky. (Breathitt County/Pikeville)
49	Tanner Fink	TE/FB	6-2	233	Jr-Sq	Louisville, Ky. (North Oldham)
51	Courtney Love	LB	6-2	245	So-Tr	Youngstown, Ohio (Cardinal Mooney/Nebraska)
53	Blake Best	LS	6-1	250	Fr-HS	Duluth, Ga. (Peachtree Ridge)
55	David Baumer	OG	6-5	307	Fr-RS	Cincinnati, Ohio (LaSalle)
56	Sullivan Simpson	OL	6-3	280	Fr-HS	Lexington, Ky. (Henry Clay)
57	Zach Myers	С	6-3	300	Jr-Sq	Miamisburg, Ohio (Miamisburg)
59	Kelly Mason	LS	6-3	235	Sr-3L	Rockton, III. (Hononegah)
60	Calvin Taylor Jr.	OL	6-9	295	Fr-HS	Augusta, Ga. (Augusta Christian)
61	Tristen Salyer	OL	6-5	325	Fr-HS	Oil Springs, Ky. (Johnson Central)
62	Dylan Greenberg	С	6-2	308	So-Sq	Tucson, Ariz. (Salpointe Catholic/Youngstown State)
64	George Asafo-Adjei	ОТ	6-5	325	Fr-HS	West Chester, Ohio (Lakota West)
65	Jervontius Stallings	С	6-3	335	Fr-RS	Hoover, Ala. (Spain Park)
67*	Cory "C.J." Johnson	DT	6-3	300	Sr-1L	Columbia, S.C. (Chambersburg (Pa.)/ASA College)
67*	Jarrett LaRubbio	OG	6-6	297	Fr-RS	Middletown, Ohio (Lakota East)
68	Nick Haynes	OG	6-3	308	So-1L	Niceville, Fla. (Niceville)
69*	Matt Elam	DT	6-7	360	So-1L	Elizabethtown, Ky. (John Hardin)
69*	Ramsey Meyers	OG	6-4	320	So-1L	Orange Park, Fla. (Ridgeview)
70	Jordan Swindle	ОТ	6-7	309	Sr-3L	St. Johns, Fla. (Creekside)
71	Logan Stenberg	OL	6-6	330	Fr-HS	Madison, Ala. (James Clemens)
72	Jon Toth	С	6-5	310	Jr-2L	Indianapolis, Ind. (Brebeuf Jesuit)
73	Kyle Meadows	ОТ	6-5	298	So-1L	West Chester, Ohio (Lakota West)
74	Cole Mosier	OG	6-6	335	So-1L	Walton, Ky. (Walton-Verona)
75	Zach West	OG	6-4	305	Sr-3L	Lexington, Ky. (Lexington Christian Academy)
76	Levon Livingston	OL	6-7	250	Fr-HS	Washington, D.C. (Ballou)
77	Mason Wolfe	OL	6-6	325	Fr-HS	Henderson, Ky. (Henderson County)
78	Zane Williams	DT	6-4	285	Jr-Sq	Lexington, Ky. (Dunbar)
80	C.J. Walker	WR	5-11	186	Fr-HS	Lexington, Ky. (Bryan Station)
82	T.V. Williams	WR	5-10	155	So-1L	McKinney, Texas (McKinney)
85	Greg Hart	TE	6-5	240	So-Tr	Dayton, Ohio (Archbishop Alter/Nebraska)
86	Darryl Long	TE	6-4	246	Fr-RS	Westerville, Ohio (South)
87	C.J. Conrad	TE	6-5	245	Fr-HS	LaGrange, Ohio (Keystone)
88	Charles Walker	WR	5-11	203	So-1L	Louisville, Ky. (St. Xavier)
90	Melvin Lewis	DT	6-4	332	Sr-1L	Compton, Calif. (Compton/Fullerton College)
91	Farrington Huguenin	DE	6-4	282	Sr-3L	Columbia, S.C. (Dreher/North Carolina Tech)
92	Alvonte Bell	DE	6-5	260	Jr-JC	Miramar, Fla. (Everglades/Pearl River Community College)
93	Bryan Kirshe	P	6-0	150	Fr-RS	Sarasota, Fla. (Out of Door Academy)
94	Courtney Miggins	DT	6-5	285	Jr-JC	Lithonia, Ga. (Miller Grove/Pearl River Community College)
95	Miles Butler	K	5-9	171	Fr-RS	Paducah, Ky. (Tilghman)
96	Regie Meant	DT	6-4	302	So-1L	Cape Coral, Fla. (Baker)
98	Tymere Dubose	DT	6-5	315	Fr-RS	Youngstown, Ohio (Youngstown Christian)
99*	Austin MacGinnis	K	5-10	175	So-1L	Wedowee, Ala. (Prattville)
99*	Adrian Middleton	DT	6-3	295	Fr-RS	Bowling Green, Ky. (South Warren)
55			0.5	255	1110	bowing creen, ky. (South Warten)

NOTES: * indicates duplicate numbers ... Class is eligibility for the 2015 season ... #L = number of letters earned ... Tr = transfer from fouryear school ... JC = junior college ... Sq = squad member who has not earned a letter ... RS = redshirt ... HS = high school

KENTUCKY PRONUNCIATION GUIDE

George Asafo-Adjei: ah-SAH-fo ad-JAY Kei Beckham: same as "kee" Kengera Daniel: ken-JAIR-uh Jabari Greenwood: jah-BAR-ee Farrington Huegenin: HUEG-in-in Bryan Kirshe: KER-she Regie Meant: same as "Reggie" Jervontius Stallings: jer-VON-tee-us Denzil Ware: den-ZEL Jeff Badet: bah-DETT Alvonte Bell: al-VON-tay Tymere Dubose: du-BOSE Khalid Henderson: kah-LEED Jabari Johnson: jah-BAR-e Jarrett LaRubbio: lah-RUE-bee-o Cole Mosier: MO-zher Jon Toth: TOETH (long "o" sound) Derrick Baity: same as "batey" Daron Blaylock: same as "Darren" Nico Firios: NEE-ko FEER-ee-ose Mikel Horton: my-KELL Sihiem King: sigh-HEEM Levon Livingston: luh-VON Tavin Richardson: TAY-vin Patrick Towles: TOLES (long "o" sound)

			2015 GAME-BY-GAME STATS									
Game	Score	First Downs	Time of Poss.	Rushing (No-Yds-TD)	Passing (Cmp-Att-Int-Yds-T	Total Offense D) (Plays-Yds-TD)	3rd Down Conv.	Fumbles-Lost				
KENTUCKY	40	18	22:55	26-178-2	16-34-1-257-3	60-435-5	5-of-14	1-0				
vs. UL Lafayette	33	28	37:05	47-247-4	26-41-2-232-0	88-479-4	7-of-19	2-2				
KENTUCKY	26	19	31:48	38-207-3	21-29-1-192-0	67-399-3	4-of-14	3-0				
at South Carolina	22	22	28:12	34-195-1	17-27-1-222-1	61-417-2	2-of-10	1-0				
KENTUCKY	9	14	28:07	41-115-0	8-24-2-126-0	65-241-0	6-of-18	0-0				
vs. Florida	14	16	31:53	37-120-2	13-22-1-125-0	59-245-2	2-of-11	1-0				
KENTUCKY	21	18	31:02	38-120-1	22-27-0-249-2	65-369-3	9-of-14	2-0				
vs. Missouri	13	24	28:58	33-111-0	18-35-0-227-1	68-338-1	6-of-14	1-0				
KENTUCKY	34	24	28:45	36-55-2	29-42-2-329-3	78-384-5	7-of-16	1-1				
vs. EKU	27	20	31:15	51-180-2	19-32-0-183-2	83-363-4	8-of-18	2-1				
KENTUCKY	27	25	30:33	33-138-3	27-44-1-359-0	77-497-3	5-of-13	0-0				
vs. Auburn	30	21	29:27	47-152-3	17-28-0-255-0	75-407-3	11-of-18	0-0				
KENTUCKY	16	30	32:51	33-163-1	30-52-3-260-0	85-423-1	8-of-16	0-0				
at Miss. State	42	30	27:05	36-204-3	26-36-1-382-3	72-586-6	5-of-11	0-0				
KENTUCKY	21	18	30:17	32-165-1	16-33-1-184-1	65-349-2	2-of-13	1-1				
vs. Tennessee	52	21	29:43	43-249-3	16-26-1-233-2	69-482-5	8-of-15	3-1				
KENTUCKY	3	8	22:24	24-79-0	9-23-2-101-0	47-180-0	3-of-12	1-1				
at Georgia	27	21	37:36	52-300-2	10-19-0-90-1	71-390-3	5-of-13	3-2				
KENTUCKY	17	12	29:03	37-225-1	15-34-2-127-1	71-352-2	4-of-16	1-1				
at Vanderbilt	21	13	30:57	42-135-0	13-26-0-166-2	68-301-2	6-of-17	3-2				

KENTUCKY

vs. Charlotte

KENTUCKY

vs. Louisville

					GAN	ME-BY-GAME RUSHING
(No-Yds-TD)	Horton	Kemp	King	Timmons	s Towles	B.Williams
vs. UL Lafayette	6-28-1	3-34-0	0-0-0	1-(-3)-0	6-(-16)-0	10-135-1
at South Carolina	2-20-1	13-78-1	1-1-0	0-0-0	4-8-1	14-107-0
vs. Florida	9-21-0	8-22-0	0-0-0	0-0-0	8-(-8)-0	16-80-0
vs. Missouri	6-11-0	13-66-0	0-0-0	1-4-0	9-21-1	7-21-0
vs. EKU	9-13-0	14-46-1	0-0-0	0-0-0	13-(-4)-1	DNP
vs. Auburn	5-10-1	5-3-0	0-0-0	0-0-0	7-12-0	16-113-2
at Miss. State	1-2-0	2-2-0	3-31-0	0-0-0	6-13-1	18-95-0
vs. Tennessee	14-109-0	4-24-0	0-0-0	0-0-0	9-20-1	4-12-0
at Georgia	9-35-0	12-48-0	2-4-0	0-0-0	1-(-8)-0	DNP
at Vanderbilt	4-5-0	8-53-1	0-0-0	0-0-0	8-26-0	13-115-0
vs. Charlotte						
vs. Louisville						

					GAI	VIE-BY-GA	ME RECEI	VING			
Rec-Yds-TD)	Badet	Baker	Bone	Conrad	Kemp	Herrick	Johnson	Timmons	Walker	B.Williams	T.Williams
s. UL Lafayette	1-37-1	3-50-0	3-34-1	0-0-0	2-3-0	0-0-0	5-85-1	1-36-0	1-12-0	0-0-0	0-0-0
South Carolina	4-62-0	4-51-0	2-10-0	0-0-0	1-0-0	0-0-0	4-39-0	1-2-0	0-0-0	4-23-0	0-0-0
Florida	1-45-0	4-38-0	0-0-0	0-0-0	0-0-0	0-0-0	1-10-0	1-20-0	0-0-0	0-0-0	0-0-0
. Missouri	1-7-0	5-51-1	1-5-0	3-55-1	0-0-0	0-0-0	6-119-0	1-4-0	0-0-0	4-7-0	0-0-0
EKU	4-59-1	8-86-2	7-85-0	0-0-0	1-9-0	0-0-0	3-25-0	0-0-0	1-12-0	DNP	0-0-0
Auburn	5-67-0	6-66-0	2-17-0	3-22-0	0-0-0	0-0-0	9-160-0	0-0-0	1-20-0	1-7-0	0-0-0
liss. State	3-19-0	7-56-0	1-8-0	6-56-0	0-0-0	0-0-0	5-74-0	1-8-0	1-8-0	2-16-0	1-(-5)-0
Tennessee	3-29-0	5-43-0	1-22-0	1-6-0	0-0-0	0-0-0	2-50-1	2-16-0	0-0-0	1-(-1)-0	0-0-0
Georgia	1-16-0	3-31-0	1-5-0	0-0-0	0-0-0	DNP	3-49-0	0-0-0	0-0-0	DNP	0-0-0
Vanderbilt	2-50-0	7-42-0	0-0-0	1-8-0	0-0-0	DNP	1-9-0	1-7-1	1-9-0	0-0-0	0-0-0
Charlotte											

vs. Louisville

2015 GAME-BY-GAME STATS

	GAME-B	Y-GAME PA	SSING		GAI	ME-BY-G		TING	GAME-BY-GAM	E FIELD GOALS
(Cmp-Att-Int-Yds-TD)	Towles	Bark	er	(No-Yds-	Avg-LG-	In20)	Foster	FG Made (Miss)	MacGinnis
vs. UL Lafayette		16-34-1-257	7-3 DNP		vs. UL La	afayette		4-182-45.5-52-0	vs. UL Lafayette	44 24 (46)
at South Carolina		21-29-1-192	2-0 DNP		at South	Carolin	а	5-182-36.4-47-1	at South Carolina	29
vs. Florida		8-24-2-126-	0 DNP		vs. Flori	da		5-201-40.2-45-2	vs. Florida	29 22 45
vs. Missouri		22-27-0-249	9-2 DNP		vs. Miss	ouri		5-214-42.8-51-2	vs. Missouri	-
vs. EKU		29-42-2-329	9-3 DNP		vs. EKU			5-203-40.6-51-1	vs. EKU	-
vs. Auburn		27-44-1-359	9-0 DNP		vs. Aubu	ırn		4-143-35.8-42-0	vs. Auburn	28 31
at Miss. State		23-42-2-218	3-0 7-9-	1-42-0	at Miss.	State		4-153-38.2-47-2	at Miss. State	44 (48) 48 32
vs. Tennessee		16-33-1-184	1-1 DNP		vs. Tenn	essee		6-239-39.8-45-1	vs. Tennessee	-
at Georgia		8-21-2-96-0	1-2-	0-5-0	at Georg	gia		7-296-42.3-53-1	at Georgia	32
at Vanderbilt		10-26-1-67-	0 5-8-	1-60-1	at Vande	erbilt		5-206-41.2-46-1	at Vanderbilt	38 (37)
vs. Charlotte					vs. Char	lotte			vs. Charlotte	
vs. Louisville					vs. Louis	sville			vs. Louisville	
(Taaldaa Taaldaa far		alua)		GAN	1E-BY-GAM	E DEFEN	ISIVE LINE			
(Tackles, Tackles-for				Linkanaa	Clahasan	Lauda	Maant	Middleton	Ware	
Game	Elam	Hatcher	Huguenin				Meant			
vs. UL Lafayette	6-0-0	DNP	2-0-0	7-0.5-0	DNP	9-1-0	5-0-0	1-0-0	7-1-0	
at South Carolina	0-0-0	DNP	5-0-0	3-1-0	1-0-0	1-1-1	2-0-0	0-0-0	0-0-0	
vs. Florida	0-0-0	2-0-0	7-1-0	4-0.5-0.5	6-0.5-0.5	0-0-0	4-1-1	0-0-0	3-0-0	
vs. Missouri	0-0-0	8-1-0	2-0-0	0-0-0	11-1-1	2-0-0	DNP	0-0-0	5-2-1	
vs. EKU	2-0-0	7-0.5-0	6-0-0	1-1-0	19-2.5-1	5-0-0	DNP	0-0-0	3-0-0	
vs. Auburn	6-0-0	7-1-1	3-0-0	5-0-0	1-0-0	3-0-0	4-0.5-0	0-0-0	0-0-0	
at Miss. State	1-0-0	DNP	5-0-0	0-0-0	8-0-0	DNP	1-0-0	0-0-0	6-0.5-0	
vs. Tennessee	2-0-0	0-0-0	0-0-0	0-0-0	3-1-0	DNP	2-0-0	3-0-0	4-1-0	
at Georgia	3-0-0	0-0-0	4-0-0	8-0-0	2-0-0	DNP	4-0-0	0-0-0	3-0.5-0	
at Vanderbilt	1-0-0	8-2-0	10-0-0	0-0-0	8-1-0	DNP	5-0-0	0-0-0	4-0-0	
vs. Charlotte										

vs. Louisville

			GAME-BY	-GAME LINEBACKE	RS		
(Tackles, Tackles-fo	or-Loss, Sacks, F	Pass Breakups)					
Game	Allen	D.Blaylock	Firios	Forrest	Flannigan	Henderson	Jones
vs. UL Lafayette	1-0-0-0	1-0-0-0	1-0-0-0	15-1-1-3	DNP	9-1-1-0	3-0-0-0
at South Carolina	0-0-0-0	0-0-0-0	0-0-0-0	7-0-0-1	DNP	12-1-0-0	0-0-0-0
vs. Florida	0-0-0-0	1-0-0-0	DNP	8-0-0-0	DNP	9-0-0-0	0-0-0-0
vs. Missouri	0-0-0-0	3-0-0-0	DNP	9-2-1-0	8-0-0-2	DNP	2-0-0-0
vs. EKU	0-0-0-0	1-0-0-0	DNP	10-1-1-1	11-0-0-0	1-0-0-0	3-0-0-0
vs. Auburn	0-0-0-0	1-0-0-0	DNP	9-0-0-0	5-0-0-0	4-0.5-0-0	DNP
at Miss. State	0-0-0-0	0-0-0-0	DNP	6-1-1-0	4-0-0-0	2-0.5-0-0	DNP
vs. Tennessee	0-0-0-0	0-0-0-0	DNP	2-1-0-0	5-0-0-0	4-2-0-0	0-0-0-0
at Georgia	0-0-0-1	0-0-0-0	DNP	10-1-0-0	8-0-0-0	9-0-0-0	0-0-0-0
at Vanderbilt	0-0-0-0	0-0-0-0	DNP	1-0-0-0	2-0-0-0	4-0-0-0	1-0-0-0
vs. Charlotte							
vs. Louisville							

				GAME	-BY-GAN	1E DEFENS	IVE BACK	S		
(Tackles, Pass Break	ups, Int.)									
Game	Edwards	Harmon	McClain	McWilson	Quinn	Randolph	n Stamps	Tiller	West	Westry
s. UL Lafayette	1-0-0	6-0-1	0-0-0	7-0-0	4-0-0	3-0-0	4-1-0	0-0-0	1-0-0	4-0-0
South Carolina	0-0-0	2-0-0	4-0-0	5-0-0	3-1-0	0-0-0	9-1-0	0-0-0	0-0-0	2-1-1
s. Florida	0-0-0	2-0-1	3-0-0	7-0-0	0-0-0	0-0-0	2-1-0	0-0-0	0-0-0	1-0-0
s. Missouri	0-0-0	1-0-0	3-1-0	3-1-0	1-1-0	0-0-0	4-0-0	0-0-0	0-0-0	5-1-0
s. EKU	1-0-0	3-1-0	5-0-0	6-0-0	1-0-0	2-0-0	6-1-0	0-0-0	2-0-0	4-1-0
s. Auburn	1-0-0	2-1-0	4-0-0	10-0-0	4-0-0	2-0-0	5-1-0	0-0-0	2-0-0	6-1-0
: Miss. State	7-1-0	1-0-0	4-2-0	6-0-0	2-0-0	1-0-0	4-0-0	1-0-0	4-0-0	3-1-1
s. Tennessee	8-0-0	1-0-0	0-1-0	10-0-0	3-0-0	0-0-0	4-1-0	0-0-0	DNP	1-0-0
t Georgia	6-0-0	3-0-0	2-0-0	9-0-0	0-0-0	0-0-0	11-1-0	1-0-0	DNP	5-1-0
t Vanderbilt	6-1-0	1-0-0	3-0-0	2-0-0	0-0-0	0-1-0	5-1-0	0-0-0	DNP	1-1-0
s. Charlotte										
. Lautauilla										

vs. Louisville

2015 SCORING DRIVE ANALYSIS

GAME OPENING DRIVES

	l	ЈК	OPPON	OPPONENT		
Game	Res/Pts	Yds.	Res/Pts.	Yds.		
UL Lafayette	TD/7	75	Punt/0	3		
South Carolina	INT/0	1	Punt/0	20		
Florida	INT/0	16	Punt/0	7		
Missouri	Punt/0	12	Punt/0	34		
EKU	Fumble/0	27	Downs/0	8		
Auburn	TD/7	75	TD/7	80		
Miss. State	Punt/0	30	Punt/0	8		
Tennessee	Punt/0	0	Fumble/0	43		
Georgia	Punt/0	-4	Punt/0	-5		
Vanderbilt	FG/3	39	Punt/0	4		
Charlotte						
Louisville						
Totals/gm	17/1.7	271/27.1	7/0.7 20	2/20.2		

2ND HALF OPENING DRIVES

	ι	JK	OPPO	NENT
Game	Res/Pts	Yds.	Res/Pts.	Yds.
UL Lafayette	Punt/0	14	Punt/0	8
South Carolina	Punt/0	-1	FG/3	33
Florida	Punt/0	-3	Punt/0	-14
Missouri	Punt/0	-8	Punt/0	30
EKU	TD/6	75	TD/7	54
Auburn	TD/7	75	Punt/0	19
Miss. State	Punt/0	14	Punt/0	31
Tennessee	INT/0	10	TD/7	75
Georgia	Downs/0	27	TD/7	52
Vanderbilt	Punt/0	5	Punt/0	22
Charlotte				
Louisville				
Totals/gm	13/1.3	208/20.8	24/2.4	310/3.1

	GAM	E-BY-G	AME S	5CORI	NG DRIVES	
Game		Time (Poss.)	Qtr./Cloc		Scoring Play	
ULL	1/75	0:16	1/14:44	TD	B. Williams 75 yd rush	Gai
ULL	7/99	2:34	1/6:17	TD	Johnson 35 yd pass from Towles	
ULL	5/95	1:19	2/14:43	TD	Badet 37 yd pass from Towles	UL
ULL	8/47	2:48	2/2:16	FG	MacGinnis 44 yd field goal	Sou
ULL	7/14	1:27	3/9:54	FG	MacGinnis 24 yd field goal	
ULL	5/66	2:09	3/3:47	TD	Bone 5 yd pass from Towles	Flo
ULL	9/58	3:40	4/0:57	TD	Horton 12 yd rush	Mis
USC	10/80	4:07	1/7:49	TD	Horton 8 yd rush	IVIIS
USC	8/76	3:02	1/1:48	TD	Kemp 2 yd rush	EKU
USC	15/59	6:45	2/7:29	FG	MacGinnis 29 yd field goal	
USC	7/76	2:29	2/0:17	TD	Towles 1 yd rush	Aul
USC	0/0	0:00		PAT return	Ware 98 yd PAT return	Mis
UF	14/64	6:44	1/2:04	FG	MacGinnis 29 ys field goal	-
UF	14/75	6:28	4/14:50	FG	MacGinnis 22 yd field goal	Ten
UF	5/41	1:53	4/10:57	FG	MacGinnis 45 yd field goal	Geo
MU	9/71	3:51	2/14:51	TD	Towles 14 yd rush	
MU	9/75	4:06	3/1:58	TD	Conrad 24 yd pass from Towles	Var
MU	9/93	4:23	4/6:20	TD	Baker 5 yd pass from Towles	Cha
EKU	10/81	3:49	1/0:51	TD	Towles 1 yd rush	
EKU	6/75	2:36	3/8:23	TD	Badet 36 yd pass from Towles	Lou
EKU	10/75	2:40	4/4:59	TD	Kemp 7 yd rush	Tot
EKU	0/0	0:00	OT	TD	Baker 3 yd pass from Towles	100
AU	6/75	2:21	1/8:46	TD	Williams 1 yd rush	
AU	10/64	4:04	2/4:55	FG	MacGinnis 28 yd field goal	
AU	9/75	3:11	3/11:49	TD	Williams 6 yd rush	
AU	12/40	4:57	3/1:03	FG	MacGinnis 31 yd field goal	
AU	9/75	3:50	4/4:06	TD	Horton 1 yd rush	
MSU	7/59	2:46 1:53	1/8:19	TD FG	Towles 2 yd rush	
MSU MSU	8/48 5/27	0:24	1/0:56 2/0:03	FG	MacGinnis 44 yd field goal MacGinnis 48 yd field goal	Gai
MSU	12/66	5:32	3/2:55	FG	MacGinnis 32 yd field goal	
UT	0/0	0:00	1/8:23	TD	C.Johnson 77 yd fumble return	UL
UT	14/75	6:15	2/5:39	TD	Towles 1 yd TD rush	Sou
UT	4/75	1:40	3/8:34	TD	Johnson 39 yd pass from Towles	
UGA	4/75	1:37	2/1:12	FG	MacGinnis 32 yd field goal	Flo
VU	14/39	4:38	1/10:22	FG	MacGinnis 32 yd field goal	Mis
VU	5/70	1:55	2/10:22	TD	Timmons 7 yd pass from Barker	
VU	5/91	1:39	3/1:06	TD	Kemp 2 yd rush	EKU
	5,91	1.55	5/ 1.00		Kemp z yu lush	Aul
						Mis

	GAME-BY-GAME TOUCHDOWN DRIVES							DRIVE		IAL	.751	5		
Yds.	TD	Drive	Poss. Time	TDs	Plays	TDs	Game To	otal Drive	TD	FG	MFG	Р	то	4DN
1-9	16	-	00:00-00:59	1	1	1	UL Lafavette	14	5	2	1	4	1	1-1
10-19	2	-	01:00-01:59	4	2	-	· ·	- 11	2	1	0	-	1	2.2
20-29	1	1	02:00-02:59	7	3	-	South Carolina	ə 11	3	1	0	5	1	2-2
30-39	4	1	03:00-03:59	8	4	1	Florida	11	0	3	0	5	2	2-3
40-49	-	-	04:00-04:59	3	5	4	Missouri	10	3	0	0	5	0	0-0
50-59	-	1	05:00-05:59	-	6	2	EKU	14	5	0	0	6	3	2-2
60-69	-	2	06:00-06:59	1	7	4	EKU		-	0	0	0	Э	2-2
70-79	1	13	07:00-07:59	-	8	1	Auburn	11	3	2	0	4	1	1-2
80-89	-	2	08:00-08:59	-	9	6	Miss. State	13	1	3	1	4	3	0-0
90-99	-	4	09:00-09:59	-	10	3	Tennessee	12	2	0	0	6	2	2-3
Total	24	24	10:00-10:59	-	11	-			_	Ũ	•	-	-	
			11:00-11:59	-	12	-	Georgia	12	0	1	0	7	3	0-1
			12:00-12:59	-	13	-	Vanderbilt	17	2	1	1	6	3	1-3
			13:00-13:59	-	14	1	Charlotte							
			14:00-14:59	-	15	-								
			15:00 - +	-	16	-	Louisville							
							Totals	125	24	13	3	52	19	11-17

EXPLOSIVE PLAYS

RUNS 10+	
(49 runs for 899 yards, 18.35 avg.)	
*Williams, 75 yards	
Horton, 10 yards	
Williams, 11 yards	
Kemp, 32 yards	
Williams, 38 yards	
Horton, 10 yards	
*Horton, 12 yards	
Kemp, 27 yards Williams, 25 yards	
Williams, 23 yalus	
Williams, 24 yards	
Williams, 17 yards Williams, 13 yards	
williams, 13 yards	
Horton, 12 yards Towles, 11 yards	
Towles, 11 yards	
Towles, 33 yards	
Williams, 23 yards	
Williams, 17 yards Williams, 14 yards	
Williams, 14 yards	
Horton, 13 yards	
Kemp, 11 yards	
Kemp, 17 yards	
*Towles, 14 yards	
Williams, 11 yards	
Kemp, 10 yards	
Kemp, 10 yards	
Williams, 60 yards	
Williams, 13 yards	
Towles, 13 vards	
Towles, 12 yards	
Williams, 25 yards	
Williams, 14 yards	
Williams, 20 yards	
Williams, 15 yards	
Williams, 10 yards	
Barker, 10 yards	
King, 16 yards	
King, 12 yards	
Horton, 21 yards	
Towles, 21 yards	
Horton, 18 yards	
Kemp, 13 yards	
Horton 11 vards	
Horton, 11 yards Horton, 10 yards Horton, 18 yards Kemp, 23 yards	
Horton, 10 yarda	
Hulloll, 18 yalus	
Neillip, 23 yalus	
Barker, 17 yards	
Kemp, 14 yards	
Williams, 13 yards	
Williams, 10 yards	
RECEIVING 20+	

RECEIVING 20+

(29 catches for 863 yards, 29.7 avg.) Timmons, 36 yards *Johnson, 35 yards Baker, 29 yards Bone, 28 yards Johnson, 26 yards

Badet, 43 yards Baker, 20 yards Badet, 45 yards Timmons, 20 yards Baker, 20 yards Johnson, 35 yards Johnson, 28 yards Barker, 25 yards Conrad, 24 yards Johnson, 24 yards Bone, 40 yards *Badet, 36 yards Baker, 32 yards Johnson, 39 yards Johnson, 36 yards Badet, 27 yards Baker, 20 yards Walker, 20 yards Conrad, 22 yards *Johnson, 39 yards Johnson, 39 yards Johnson, 39 yards Johnson, 39 yards Maker, 20 yards Conrad, 22 yards *Johnson, 39 yards Johnson, 27 yards Badet, 42 yards
KICK RETURNS 30+ PUNT RETURNS 20+

PUNT RETURNS 20+ (5 returns for 208 yards, 41.6 avg.) Harmon, 60 yard KR King, 31 yard KR King, 48 yard KR King, 39 yard KR King, 30 yard KR

DEFENSIVE RETURNS 20+

*Johnson, 77 yards

* denotes a touchdown scoring play

TOTAL: 84 plays for 2,047 yards, 24.3 avg.

10-YARD PLUS PLAYS BY PLAYER

Player	No.	TD	R	Ρ	KR	PR	IR	FR
Garrett Johnson	25	2	0	25	0	0	0	0
Stanley Williams	24	1	22	2	0	0	0	0
Dorian Baker	22	0	0	22	0	0	0	0
Sihiem King	21	0	2	0	19	0	0	0
Jeff Badet	14	2	0	14	0	0	0	0
Mikel Horton	12	1	8	4	0	0	0	0
Jojo Kemp	9	0	9	0	0	0	0	0
Patrick Towles	6	1	6	0	0	0	0	0
Blake Bone	6	0	0	6	0	0	0	0
Ryan Timmons	6	0	0	3	0	3	0	0
C.J. Conrad	5	1	0	5	0	0	0	0
Charles Walker	3	0	0	3	0	0	0	0
Drew Barker	2	0	2	0	0	0	0	0
J.D. Harmon	2	0	0	0	2	0	0	0
Alex Montgomery	2	0	0	1	1	0	0	0
Cory Johnson	1	1	0	0	0	0	0	1
TOTAL	160	9	49	85	22	3	0	1

Run (10+)		s for 909						
Receiving (20+)		ches for 686						
Kick Returns (30+) Punt Returns (20+) Defensive Returns (20+)	1 for 8	98 yards 4 9 yards						
TOTAL: 86 for 1,976 yards (22.98 avg.)								
LONG PLAYS (10+) BY TH	HE NUM	BERS						
Long Plays By Yards	No.	TD						
100+	0	0						
90-99	0	0						
80-89	0	0						
70-79	2	2						
60-69	3	0						
50-59	0	0						
40-49	5	0						
30-39	16	4						
20-29	35	1						
Long Plays By Type	No.	TD						
Rushing	16	1						
Passing	32	5						
Punt returns	0	0						
Kick returns	12	0						
Interceptions	0	0						
Fumble returns	1	1						
Other	0	0						
TOTAL	61	7						

OPPONENT BIG PLAYS

Total:

GAME-BY-GAME STARTERS

OFFENSIVE STARTERS

	<u>TE/WR</u>	<u>LT</u>	LG	<u>C</u>	<u>RG</u>	<u>RT</u>	<u>WR</u>	WR/TE	<u>RB</u>	<u>RB/WR</u>	<u>QB</u>
Louisiana Lafayette	Conrad	Swindle	West	Toth	Meyers	Asafo-Adjei	Baker	G. Johnson	Williams	Collins	Towles
South Carolina	Conrad	Swindle	West	Toth	Meyers	Asafo-Adjei	Baker	Bone	Williams	Collins	Towles
Florida	Conrad	Swindle	Haynes	Toth	Meyers	Asafo-Adjei	Baker	G. Johnson	Williams	Badet	Towles
Missouri	Walker	Swindle	Haynes	Toth	Meyers	Meadows	Baker	G. Johnson	Williams	Badet	Towles
EKU	Badet	Mosier	West	Toth	Meyers	Meadows	Baker	G. Johnson	Kemp	Horton	Towles
Auburn	Conrad	Swindle	Haynes	Toth	Meyers	Meadows	Baker	G. Johnson	Williams	Badet	Towles
Mississippi State	Conrad	Swindle	Haynes	Toth	Meyers	Meadows	Baker	G. Johnson	Williams	Badet	Towles
Tennessee	Conrad	Swindle	Haynes	Toth	Meyers	Meadows	Baker	G. Johnson	Williams	Badet	Towles
Georgia	Conrad	Swindle	Haynes	Toth	Meyers	Meadows	Baker	G. Johnson	Horton	Badet	Towles
Vanderbilt	Conrad	Swindle	Haynes	Toth	Meyers	Meadows	Baker	G. Johnson	Williams	Badet	Towles

DEFENSIVE STARTERS

	<u>DE</u>	<u>DE</u>	NG/SLB	DT	LB/NCKL	<u>WLB</u>	MLB	<u>CB</u>	<u>S</u>	<u>S</u>	<u>CB</u>
Louisiana Lafayette	Ware	Huguenin	Lewis	Meant	J. Johnson	Henderson	Forrest	Westry	Stamps	McWilson	Quinn
South Carolina	Ware	Huguenin	Lewis	C. Johnson	McClain	Henderson	Forrest	Westry	Stamps	McWilson	Quinn
Florida	Ware	Huguenin	Lewis	Meant	McClain	Henderson	Forrest	Westry	Stamps	McWilson	Quinn
Missouri	Ware	Huguenin	Hatcher	C. Johnson	McClain	Flannigan	Forrest	Westry	Stamps	McWilson	Quinn
EKU	Ware	Huguenin	Hatcher	C. Johnson	McClain	Flannigan	Forrest	Westry	Stamps	McWilson	Quinn
Auburn	J. Johnson	Huguenin	Lewis	Meant	Hatcher	Flannigan	Forrest	Westry	Stamps	McWilson	Quinn
Mississippi State	Ware	Huguenin	Elam	C. Johnson	McClain	Flannigan	Forrest	Westry	Stamps	McWilson	Quinn
Tennessee	Ware	Huguenin	Elam	C. Johnson	Edwards	Flannigan	Forrest	Westry	Stamps	McWilson	Quinn
Georgia	Ware	Huguenin	J. Johnsor	C. Johnson	Edwards	Flannigan	Forrest	Westry	McClain	McWilson	Baity
Vanderbilt	Ware	Huguenin	Meant	C. Johnson	Edwards	Henderson	Forrest	Westry	McClain	McWilson	Baity



KENTUCKY 40, LOUISIANA LAFAYETTE 33 SEPT. 5, 2015 • LEXINGTON, KY. THE NEW CWS (62,933)

Anticipation. Electricity. And then a Boom. Williams, that is.

Kentucky's Stanley "Boom" Williams raced 75 yards for a touchdown on the first play from scrimmage to open the 2015 season and The New Commonwealth Stadium in storybook fashion. But, the Wildcats would need a storybook ending to fend off a late UL Lafayette charge

Sophomore running back Mikel Horton scampered 12 yards for a touchdown with 57 seconds remaining to lift UK to a 40-33 win over visiting UL Lafayette in front of a sellout crowd of 62,933 fans.

After jumping out to a 23-point advantage behind three touchdown passes from junior Patrick Towles, Boom's rushing touchdown and two field goals, Ken-tucky yielded 23 consecutive points to the Ragin' Cajuns

in less than nine minutes of play to the base score at 33. UL Lafayette forced the home team into a three-and-out to take over possession with a chance at seizing the lead with 6:58 remaining. UK senior lineman Melvin Lewis stuffed Louisiana's Elijah McGuire for a three-yard loss to help force the Cajuns into a punt, setting the stage for Horton and the offense.

Needing a score, UK generated a nine-play, 58-yard game-winning drive. Ken-tucky's offense benefited from two 15-yard penalties during the winning push, but Horton was able to take advantage of the miscues to lift Kentucky to the win.

Kentucky quarterback Patrick Towles threw for 257 yards with three touchdowns and one interception. UK generated 435 yards of total offense. Williams secured his third-career 100-yard rushing game on 10 carries for 135 yards, which included the opening-drive score. Horton carried six times for 28 yards and the final touchdown. Sophomore Garrett Johnson led the receiving corps with five catches for 85 yards and a touchdown. Five receivers snared at least one ball for 30 or more receiving yards, and three different receivers caught touchdowns from Towles.

Senior linebacker Josh Forrest paced the defensive effort with 15 tackles, including a sack, three pass breakups and the game-clinching interception. Junior corner J.D. Har-mon was a part of two turnovers for the Cats. He forced a fumble deep in Kentucky's territory to end a lengthy Ragin' Cajun drive in the opening quarter before picking off a pass in the second quarter. Lewis added nine tackles to the defensive effort.

Scoring S	umma	ıry				
ULL	0	7	10	16	-	33
UK	14	10	9	7	-	40

UK – Williams 75 rush (MacGinnis kick) ... 14:44 1st qtr

UK - G. Johnson 35 pass from Towles (MacGinnis kick) ... 6:17 1st gtr

UK - Badet 37 pass from Towles (MacGinnis kick) ... 14:43 2nd qtr

ULL – Haack 4 rush (Artigue kick) ... 8:33 2nd qtr

UK - MacGinnis 44 kick ... 2:16 2nd qtr

UK – MacGinnis 44 kick ... 2:16 2nd qtr UK – MacGinnis 24 kick ... 9:54 3rd qtr ULL – Artigue 31 kick ... 6:04 3rd qtr UK – Bone 5 pass from Towles (MacGinnis no good) ... 3:47 3rd qtr ULL – Pierce 56 rush (Artigue kick) ... 1:26 3rd qtr ULL – Pierce 26 rush (McGuire from Nixon) ... 11:39 4th qtr ULL – Nixon 23 rush (McGuire rush) ... 7:36 4th qtr UK – Horton 12 rush (MacGinnis kick) ... 0:57 4th qtr

Team Statistics	ULL	UK
First Downs	28	18
Rush Att./Net Rush	47/247	26/178
Passing C/A/I	26/41/2	16/34/1
Offensive Plays	88	60
Total Offense	479	435
Fumbles/Lost	2/2	1/0
Penalties/Yards	7/70	4/54
Punts/Average	5/43.4	4/45.5
Third-Down Conv.	7 of 19	5 of 14
Time of Possession	37:05	22:55

Individual Statistics

Rushing (Att.-Yd.-TD)

ULL – Pierce 10-110-2, McGuire 27-86, Nixon 5-37-1, Haack 5-14-1 UK - B. Williams 10-135-1, Kemp 3-34, Horton 6-28-1, Timmons 1-(-3), Towles 6 (-16)

Passing (COMP-ATT-INT-YARDS-TD) ULL – Haack 22-37-2-194-0, Nixon 4-4-0-38-0 UK – Towles 16-34-1-257-3

Receiving (REC-YARDS-TD) ULL – Haynes 8-38, Fuselier 7-69, Robinson 6-61, McGuire 4-56, Riles 1-8 UK – G. Johnson 7-85-1, Baker 3-50, Bone 3-34-1, Kemp 2-3, Badet 1-37, Timmons 1-36, Walker 1-12

Tackles ULL - Tovell 7, DeGrange 5 UK – Forrest 15, Henderson 9

KENTUCKY 26, SOUTH CAROLINA 22 SEPT. 12, 2015 • COLUMBIA, S.C. WILLIAMS BRICE STADIUM (82,178)



It was a tale of two halves, with Kentucky's offense scoring 24 unanswered first-half points before the Wildcat defense made big play after big play in the second half, securing a 26-22 victory over South Carolina in front of

82,178 at Williams-Brice Stadium in Columbia, S.C. Heading into halftime with a 24-7 lead, South Car-olina scored the first 15 points of the second half, including three Elliott Fry field goals and a 33-yard touchdown pass from Perry Orth – who was playing for injured Gamecock quarterback Connor Mitch – to Jerrell Adams, to cut the UK lead to 24-22.

The Gamecocks decided to go for the two-point conversion to try to tie the game before freshman Denzil Ware scooped up a fumble and returned it 98 yards for two points to give UK a 26-22 lead with 8:09 to go in the game. After a short drive by the UK offense, South Carolina

started another drive on a tired Kentucky defense before another freshman made a big play with rookie cornerback Chris Westry earning his first-career interception to put the Wildcats back in the driver's seat.

The Wildcat offense, which struggled for much of the second half, sealed the victory from there, taking the final 4:32 off the clock, including a key 11-yard quarterback draw by Patrick Towles on third down to drain the Gamecocks of timeouts. Sophomore Stanley "Boom" Williams took over from there with a 25-yard rush to end the game.

The victory for Kentucky broke a 22-game losing streak in road games with the Wild-cats last road win coming at Louisville in Sept. 2010. Kentucky's last SEC road victory was at Georgia in Nov. 2009. UK is now 2-0 on the season and starts conference play

with a victory for the first time since defeating Arkansas in 2007 in Fayetteville. Towles was in command in the first half through the air, going 21-for-29 overall for 192 yards. The junior signal caller threw his only interception on the first drive of the game that set up South Carolina deep in Kentucky territory with Mitch rushing in from one-yard out to give USC a 7-0 lead with 12:03 to play in the first quarter.

That was all the Gamecocks would get offensively in the first half as Kentucky rat-tled off the next 24 points to end the half, starting with an eight-yard rush from Horton to tie the game 7-7. Kemp got in on the scoring later in the first quarter, completing an

eight-play drive with a two-yard rush for a touchdown to give Kentucky an 14-7 lead. A USC missed field goal gave possession back to Kentucky with 2:46 to go in the half and Towles and Co. took advantage. After a 20-yard completion to Dorian Baker, Towles connected to Jeff Badet for 43 yards to the USC 11-yard line to set up a 1-yard rush from Towles with 17 seconds to go in the half to give UK a 24-7 lead.

Scoring Summary

UK	14	10	0	2	-	26
USC	7	0	6	9	-	22

USC – Mitch 1 rush (Fry kick) ... 12:03 1st qtr UK – Horton 8 rush (MacGinnis kick) ... 7:49 1st qtr

UK - Kemp 2 rush (MacGinnis kick) ... 1:48 1st qtr

UK – MacGinnis 29 FG ... 7:29 2nd qtr UK – Towles 1 rush (MacGinnis kick) ... 0:17 2nd qtr

USC – Fry 27 FG ... 11:13 3rd qtr USC – Fry 29 FG ... 6:18 3rd qtr

USC - Fry 21 FG ... 14:14 4th qtr

USC - Adams 33 pass from Orth (Cooper fumble) ... 8:09 4th qtr UK - Ware PAT fumble return ... 8:09 4th qtr

-	
UK	SC
22	19
38/207	34/195
21/29/1	17/27/1
67	61
399	417
3/0	1/0
7/74	5/50
5/36.4	3/40.7
4 of 14	2 of 10
31:48	28:12
	22 38/207 21/29/1 67 399 3/0 7/74 5/36.4 4 of 14

Individual Statistics

Rushing (Att.-Yd.-TD) USC – Wilds 16-106, Nunez 2-40, Carson 5-36, Williams 5-18, Mitch 4-7-1, Orth 1-(-5)

UK - Williams 14-107, Kemp 13-78-1, Horton 2-20-1, Towles 4-8-1, King 1-1

Passing (COMP-ATT-INT-YARDS-TD) USC – Orth 13-20-1-179-1, Mitch 4-7-0-43-0 UK – Towles 21-29-1-192-0

Receiving (REC-YARDS-TD)

USC – Cooper 9-100, Adams 3-52-1, Wilds 2-22, Heard 1-31, Samuel 1-10, August 1-7 UK – Baker 4-51, Johnson 4-39, Badet 4-62, Williams 4-23, Horton 1-5, Timmons 1-2, Kemp 1-0

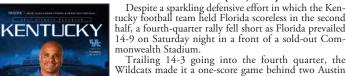
Tackles USC – Walton 11, Johnson 9

UK - Henderson 11, Stamps 9



FLORIDA 14, KENTUCKY 9 SEPT. 19, 2015 • LEXINGTON, KY.

THE NEW CWS (63,040)



Trailing 14-3 going into the fourth quarter, the Wildcats made it a one-score game behind two Austin MacGinnis field goals. UK had the ball twice over the final five minutes in an attempt to score the go-ahead touchdown but Florida held on for the win.

Kentucky's defense stymied the Gator attack for the entire second half. Five Wildcats registered six or more tackles on the night, led by Khalid Henderson's nine stops. UK posted three tackles for a loss and J.D. Har-mon picked off a pass in the end zone to halt a Florida drive in the middle of the third quarter that would have

pushed UF's lead to three scores. The interception sparked a momentum change in the game as UK would go on to put together back-to-back scoring drives.

Following Harmon's interception in the third quarter, Patrick Towles' 33-yard quarterback scramble highlighted a 75-yard drive by the Wildcats to inch closer at 4-6 with 14:50 in the fourth. MacGinnis connected on a 22-yard field goal for the Wildcats to make it a one-possession game.

After the UK defense forced a three-and-out, MacGinnis made it a five-point contest with 10:57 to go with a 45-yard field goal. Towles found Jeff Badet for a 45-yard strike down the left sideline to push the Wildcats into field-goal range as the drive's highlight.

Following UK's third field goal of the game, Florida managed one first down before being forced to punt with 8:34 remaining. Faced with a third-and-10 from its own 22, Towles found Baker open on the right sideline to keep the drive alive. Williams followed with a 14-yard rush, but the drive stalled at UK's 48.

The Gators picked up two first downs and killed 3:44 of clock before punting back to the Wildcats, which began the final drive at their own 20. Towles and Baker hooked up for a 20-yard gain on fourth-and-3 at the Kentucky 27 to keep the drive alive. On a subsequent fourth-down play, Towles' deep ball down the left side line intended for Ryan Timmons was picked off to preserve the Gators' victory.

Ryan Timmons was picked off to preserve the Gators' victory. Florida opened the game's scoring with a 1-yard run by Will Grier on fourth down to go ahead 7-0. Kentucky answered with a 14-play, 64-yard drive that resulted in a MacGinnis 29-yard field goal to make the score 7-3. In the second quarter, the Gators put together an 11-play, 67-yard drive, which ended in a 34-yard field goal attempt by Austin Hardin that was subsequently blocked by UK's CJ Johnson to preserve the 7-3 score. The visitors capped the half by marching 57 yards for a three-yard plunge by running back Kelvin Taylor to push UF's lead to 14-3 with 14 seconds remaining.

Scoring UF UK	Summary 7 3	7 0	0 0	0 6	-	14 9
UK – M UF – Ta UK – M	acGinnis 29 ylor 3 rush acGinnis 22	FG 2: (Hardin k FG 14	:k) 8:48 1s :04 1st qtr ick) 0:14 2 4:50 4th qtr 0:57 4th qtr			
Passing C Offensiv Total Of Fumbles Penalties Punts/Av Third-D	wns :./Net Rush C/A/I e Plays fense /Lost /Yards			UF 16 37/120 13/33/1 59 245 1/0 10/61 6/40.2 2 of 11 31:53	8/24/2 65 241 0/0 5/37 5/40.2 6 of 18	
Rushing UF – Gr		D) Taylor 10	6-45-1, Cronl 8-22, Horton), Team 2-(-7)
UF – Gr	COMP-AT ier 13-22-1- 24-2-126-0		ARDS-TD)			
	g (REC-YA) gee 3-30, R			19, Fulwood	l 2-16, Calla	away 1-34, Taylor

1-7, Showers 1-3 UK - Baker 4-38, Badet 1-45, Timmons 1-20, Horton 1-13, Johnson 1-10

Tackles UF - Davis 10, Neal 9 UK - Henderson 9, Forrest 8



KENTUCKY 21, MISSOURI 13 SEPT. 26, 2015 • LEXINGTON, KY. THE NEW CWS (58,008)

Patrick Towles guided Kentucky to two second-half touchdowns, while pacing the Wildcats to a 21-13 vic-tory over No. 25 Missouri and a myriad of firsts on Sat-urday night at Commonwealth Stadium. The win was UK's first league victory at the New Commonwealth Stadium and its first win over a ranked foe since 2010. Towles directed scoring drives in the third and fourth

Towles directed scoring drives in the third and fourth quarters to ignite the offensive effort in the second half. The junior found C.J. Conrad for a 24-yard strike be-fore connecting with Dorian Baker with less than seven minutes to play to give the Wildcats an 11-point lead it would not relinquish.

Towles had his most consistent game of the season, connecting on 22-of-27 passes for 249 yards with the two touchdown passes. He also added a 14-yard scamper

two four down passes. The also acided a 14-yard scamper for a score in the opening half. Defensively, lineman C.J. Johnson paced the Wildcats with 11 tackles, besting his career high by five. Senior Inebacker Josh Forrest added nine tackles, while junior end/linebacker Jason Hatcher posted eight stops to aid the stout defensive effort.

linebacker Josh Forrest added nine tackles, while junior end/linebacker Jason Hatcher posted eight stops to aid the stout defensive effort. Garrett Johnson led the team in receiving with a season-high 119 yards, including a long of 35 yards that matched his season best. Conrad had a breakout game, not only recording his first career catch but also his first career touchdown with 55 yards of offense through the air. Baker also had a standout game, matching his career high of 51 yards and recording the second touchdown of his career. Mizzou was the first team of the night to scratch the scoreboard, using two third-down conversions to reach the red zone. With 17 yards between himself and the end zone, Mauk tossed a lob to an open J'Mon Moore for a touchdown with a successful extra point to give the Tigers the 7-0 advantage with 3:42 remaining in the opening quarter. Tollowing a rocky start to the drive that found the Wildcats in a first-and-29 situ-ation, Towles found Johnson for consecutive 20-plus-yard throws to move the chains and get UK into Missouri territory for the first time in the contest. Towles used the opening play of the second quarter to dodge and weave through the Tiger defense for a rushing touchdown. That knotted the score 10-7 before sophomore running back Jojo Kemp acted as the catalyst for the team, as three of his carries totaled a combined 37 yards, giving UK a first-and-goal late in the third quarter to set up the Conrad touch-down and put UK on top 14-10. Kentucky continued to pour it on offensively in the final quarter, taking to the air again when Towles first found Johnson for a 35-yard reception, matching the wide receiver's season long, before Baker pulled in a 25-yard toss on the sideline. Another pass to Johnson, fanned out to the left sideline for a 24-yarder, put the Wildcats within five yards of the end zone. Towles then found Baker on a 5-yard lob for his first touchdown of the season and the second of his career, putting UK up 21-10 over the Tigers looked like they would soon

Scoring Summary

N

MU	/	0	3	3	-	13
MU UK	0	7	7	7	-	21

MU – Moore 17 pass from Mauk (Baggett kick) ... 3:49 1st qtr UK – Towles 14 rush (MacGinnis kick) ... 14:51 2nd qtr MU – Baggett 39 FG ... 6:04 3rd qtr UK – Conrad 24 pass from Towles (MacGinnis kick) ... 1:58 3rd qtr UK – Baker 5 pass from Towles (MacGinnis kick) ... 6:20 4th qtr

4U -	 Baggett 	24 FG	. 3:00 4th atr	

Team Statistics	MU	UK
First Downs	24	18
Rush Att./Net Rush	33/111	38/120
Passing C/A/I	18/35/0	22/27/0
Passing C/A/I Offensive Plays Total Offense	68	65
Total Offensé	338	369
Fumbles/Lost	1/0	2/0
Penalties/Yards	3/30	8/91
Punts/Average Third-Down Conv.	6/40.7	5/42.8
Third-Down Conv.	6 of 14	9 of 14
Time of Possession	28:58	31:02

Individual Statistics

Rushing (Att.-Yd.-TD) MU – Witter 11-50, Mauk 11-49, Hansbrough 6-11, Hunt 2-6, Abbington 1-(-1), Lock 2-(-4)

JK – Kemp 13-66, Williams 7-21, Towles 9-21, Horton 6-11, Timmons 1-4, TEAM 1-(-3) UK

Passing (COMP-ATT-INT-YARDS-TD) MU – Mauk 15-30-0-180-1, Lock 3-5-0-47-0 UK – Towles 22-27-0-249-2

Receiving (REC-YARDS-TD) MU – Leftwich 3-44, Reese 3-40, Dilosa 3-24, Hunt 2-37, Brown 2-34, Moore 2-24-1, Wingo 1-13, Hansbrough 1-7, Culkin 1-4 UK – Johnson 6-119, Baker 5-51-1, Wilfliams 4-7, Conrad 3-55-1, Badet 1-7, Bone 1-5, Timmons 1-4, Towles 1-1

Tackles MU – Brothers 10, Scherer 9

UK - Johnson 11, Forrest 9



KENTUCKY 34, EKU 27

KENTUCKY A.J. STA

OCT. 3, 2015 • LEXINGTON, KY. THE NEW CWS (63,380)

Despite trailing by 14 points with less than eight minutes in the fourth quarter, the Kentucky football team celebrated its 100th Homecoming anniversary at The New CWS in thrilling fashion, notching a 34-27 comeback overtime victory over in-state foe Eastern Kentucky University.

Kentucky rallied from a 27-13 deficit late in the fourth quarter with back-to-back touchdown drives. Facing a fourth-and-3 at the end of regulation, Patrick Towles stood in the face of a blitz and found Dorian Baker for a 5-yard touchdown to force overtime.

The duo connected again in overtime with a 3-yard pitch-and-catch to take a 34-27 lead. CJ Johnson, who recorded 19 tackles, the most by a defensive lineman in program history, fittingly sealed the outcome with a game-clinching sack.

The outcome tied the school record for biggest fourth-quarter comeback in school history – previously set a year ago when UK rallied from 14 down in the final stanza to win vs. South Carolina.

Towles rebounded from a two-interception first half to lead the offense for the Wildcats, connecting on 29-of-42 pass attempts for 329 yards and three touchdowns to go along with a rushing score. The duo of Baker and Blake Bone carried the offense in receiving with 86 and 85

ards, respectively. Both bested their career highs by more than 20 yards each, and Baker's two touchdowns, which included the game-tying and game-winning catches, is a career best for the wide receiver.

Kentucky stayed in the game thanks to standout defensive performances by a num-ber of players. Eight of Johnson's 19 tackles were solo stops, including a sack and two-and-a-half tackles for loss. Ryan Flannigan was one tackle off his career best with 11 tackles, Josh Forrest recorded double-digit tackles with 10 stops on the night, and

Farrington Huguenin blocked a field goal and recovered a fumble. For the Colonels, Bennie Coney paced the offense with 19-of-32 passing for 183 yards and two touchdowns. The pair of Thomas Ethan and Dy'Shawn Mobley com-bined for 158 of EKU's 180 rushing yards with 84 yards and 74 yards, respectively. Mobley also led the team in receiving with 50 yards on five catches.

Scoring Summary

ocorning ounninui						
EKU 0 .	6	7	14	0	-	27
UK 7	0	6	14	7	-	34

- UK Towles 1 rush (Butler kick) ... 0:51 1st qtr EKU Borders 6 pass from Coney (Williams kick failed) ... 8:49 2nd qtr EKU Coney 1 rush (Williams kick) ... 10:59 3rd qtr UK Badet 36 pass from Towles (Butler kick failed) ... 8:23 3rd qtr EKU Mobley 6 rush (Williams kick) ... 12:50 4th qtr EKU Borders 15 pass from Coney (Williams kick) ... 7:39 4th qtr UK Kemp 7 rush (Butler kick) ... 4:59 4th qtr UK Baker 5 pass from Towles (Butler kick) ... 0:52 4th qtr UK Baker 3 pass from Towles (Butler kick) ... 0T

- UK Baker 3 pass from Towles (Butler kick) ... OT

Team Statistics	EKU	UK
First Downs	20	24
Rush Att./Net Rush	51/180	36/55
Passing C/A/I	19/32/0	29/42/2
Offensive Plays	83	78
Total Offense	363	384
Fumbles/Lost	2/1	1/1
Penalties/Yards	8/77	6/46
Punts/Average	5/41.4	6/37.3
Third-Down Conv.	8 of 18	7 of 16
Time of Possession	31:15	28:45

Individual Statistics

Rushing (Att.-Yd.-TD) EKU – Thomas 20-84, Mobley 21-74-1, Coney 9-30-1, Beasley 1-(-8) UK – Kemp 14-46-1, Horton 9-13, Towles 13-(-4)-1

Passing (COMP-ATT-INT-YARDS-TD) EKU – Coney 19-32-0-183-2 UK – Towles 29-42-2-329-3

Receiving (REC-YARDS-TD) EKU – Mobley 5-50, Borders 4-38-2, Beasley 3-20, Madon 2-28, Thomas 2-26, Brown 2-15, Miller 1-6 UK – Baker 8-86-2, Bone 7-85, Badet 4-59-1, Horton 4-51, Johnson 3-25, Walker 1-12, Kemp 1-9, Montgomery 1-2

Tackles EKU – Kelly 11, Thomas 10

UK - Johnson 19, Flannigan 11, Forrest 10





AUBURN 30, KENTUCKY 27 OCT. 15, 2015 • LEXINGTON, KY. THE NEW CWS (63.407)

Kentucky scored 17 second-half points and rallied to

Kentucky scored 1/ second-half points and rallied to within one score, but the Auburn Tigers held on for a 30-27 win in front of 63,407 fans in The New CWS in the first Thursday night primetime game in program history. Auburn earned a 10-point advantage at 30-20 with less than eight minutes to play before the Wildcats pulled to within three following a Mikel Horton 1-yard plunge. Kentucky got the ball back at its own 15-yard line with 2:12 remaining and drove into Auburn territory, but lost the ball on downs as the Tigers clinched the victory the ball on downs as the Tigers clinched the victory.

Auburn took little time in taking an early lead thanks to the combination of Sean White and Ricardo Louis moving the chains with a pair of 20-plus-yard receptions. Once in the red zone, the Tigers turned to Peyton Barber to carry the ball in for a 1-yard rushing touchdown and a 7-0 advantage with just under four minutes into the quarter.

The Wildcats quickly retaliated, covering 75 yards on just six plays. Boom Wil-liams broke through the Auburn defense and tore away for a 60-yard dash to put the Wildcats at first-and-goal from the 3-yard line. Williams completed the drive with consecutive rushes, tying the game at 7-7. Three Daniel Carlson field goals and a Kerryon Johnson TD rush allowed Auburn

to open up a 23-10 halftime lead.

Kentucky came out energized in the second half, with Patrick Towles spreading out the offense through the air as Johnson, Jeff Badet and Dorian Baker combined for 50 receiving yards to set up Williams for a 13-yard rush along the left sideline. Williams shouldered his way through the Auburn line and extended his arm with the ball in hand to complete a 6-yard rush for his second touchdown of the game. Within just over three minutes' time, the Wildcats were within six points of the Tigers, 23-17. The Wildcats' defense came up with some impactful plays following the touch-down, forcing Auburn to concede a punt on consecutive drives. Highlighted by a 13-yard rush by Toutee and an 11 word near the CL Consect the set.

yard rush by Towles and an 11-yard pass to C.J. Conrad, who pulled two Auburn defenders along with him to give the team a first down, UK was able to lessen the deficit

to 23-20 with 1:03 remaining in the quarter after an Austin MacGinnis field goal. The fourth quarter saw the Tigers retaliate, aided by a 34-yard pass to Louis to reach the red zone. Barber added another rushing touchdown with 7:56 remaining in the contest, as the Wildcats fell behind 30-20.

With plenty of fight left, Kentucky answered back immediately. Towles found Blake Bone for an 11-yard pass and later launched to Badet on the Auburn 2-yard line for a 27-yard catch. Horton scored for the Wildcats on a 1-yard rush, once more bringing the Blue and White within three points of the Tigers, 30-27.

Scoring Summary

AU	. 14	9	0	7	-	30
UK	7	3	10	7	-	27

AU - Barber 1 rush (Carlson kick) ... 11:07 1st qtr

UK - Williams 1 rush (MacGinnis kick) ... 8:46 1st qtr

UK – Williams 1 rush (MacGinnis kick) ... 8:40 1st qtr AU – Johnson 6 rush (Carlson kick) ... 6:10 1st qtr AU – Carlson 34 FG ... 8:59 2nd qtr AU – Carlson 29 FG ... 4:53 2nd qtr AU – Carlson 29 FG ... 1:43 2nd qtr AU – Carlson 52 FG ... 00:00 2nd qtr UK – Williams 6 rush (MacGinnis kick) ... 11:49 3rd qtr UK – MacGinnis 31 FG ... 1:03 3rd qtr AU – Barber 3 rush (Carlson kick) ... 7:56 4th UK – Horton 1 rush (MacGinnis kick) ... 4:06 4th

UK - Horton 1 rush (MacGinnis kick) ... 4:06 4th

Team Statistics	EKU	UK
First Downs	21	25
Rush Att./Net Rush	47/152	33/138
Passing C/A/I	17/28/0	27/44/1
Offensive Plays	75	77
Total Offense	407	497
Fumbles/Lost	0/0	0/0
Penalties/Yards	5/49	5/37
Punts/Average	5/40.8	4/35.8
Third-Down Conv.	11 of 18	5 of 13
Time of Possession	29:27	30:33

Individual Statistics

Rushing (Att.-Yd.-TD) AU – Barber 26-92-2, Johnson 9-36-1, Louis 1-9, Thomas 4-8, White 6-7, team 1-0 UK – B. Williams 16-113-2, Towles 7-12, Horton 5-10-1, Kemp 6-3

Passing (COMP-ATT-INT-YARDS-TD) AU – White 17-27-0-255-0, team 0-1-0-0-0

UK - Towles 27-44-1-359-0

Receiving (REC-YARDS-TD) AU – Louis 7-154, Davis 5-49, Smith 2-13, Barber 1-16, Johnson 1-14, Stevens 1-9 UK - Johnson 9-160, Baker 6-66, Badet 5-67, Conrad 2-22, Bone 2-17, Walker 1-20, B. Williams 1-7

Tackles

AU – Ford 14, Frost 11 UK - McWilson 10, Forrest 9



MISSISSIPPI STATE 42, KENTUCKY 16 OCT. 24, 2015 • STARKVILLE, MISS. DAVIS WADE STADIUM (61,168)



Mississippi State scored 21 points in the second quarter behind the impressive play of Bulldog senior quarter-back Dak Prescott, handing Kentucky its first road loss of the season Saturday, 42-16, at Davis Wade Stadium in Starkville, Miss.

Prescott was the star of the game, going 25-for-35 through the air for 348 yards and three touchdowns, while rushing 13 times for 117 yards and three touchdowns on the ground. Brandon Holloway was the team's second-leading rusher, carrying the ball six times for 36 yards. Holloway was also the team's leading receiver with five catches for 98 yards and a touchdown.

Kentucky quarterback Patrick Towles went 23-for-42 in the game for 218 yards, rushing for a touchdown on six carries for 13 yards. Boom Williams was the leading rusher for Kentucky, carrying the ball 18 times for 95

yards, including a 25-yard rush. Dorian Baker had seven receptions for 56 yards, while tight end C.J. Conrad had a career game with six receptions for 56 yards and sophomore Juice Johnson had five catches for 74 yards.

Kentucky (4-3, 2-3 Southeastern Conference) scored first when Towles put in a quarterback sneak from two yards out to complete a seven-play, 69-yard drive in the first quarter. After the Bulldogs responded with a Prescott touchdown run to tie the game 7-7, UK put together an eight-play drive to retake the lead 10-7 after an Austin MacGinnis 44-yard field goal, his first of three on the day.

That was the last lead the Wildcats would claim as Mississippi State opened up the lead with three straight touchdowns in the second quarter, including two in the final 1:34 of the half. Prescott was at the center of all three touchdowns, throwing a 13-yard score to De'Runnya Wilson and eight-yard TD pass to Holloway before rushing in for 20 yards late in the first half.

MacGinnis added a 48-yard field goal with three seconds to go in the half and a 32-yarder late in the third quarter before Prescott connected with Darrion Hutcherson to increase the lead to 35-16. Prescott put the finishing touches on the win with 9:14 to play in the fourth quarter, rushing in from 18 yards out to give the Bulldogs a 42-16 victory.

Scoring Summary UK $\frac{10}{7}$ 3 21 16 42 0 7 3 7 MSU UK – Towles 2 rush (MacGinnis kick) ... 8:19 1st qtr MSU – Prescott 1 rush (Graves kick) ... 2:49 1st qtr UK – MacGinnis 44 FG ... 0:56 1st qtr MSU – Wilson 13 pass from Prescott (Graves kick) ... 13:38 2nd qtr MSU – Holloway 8 pass from Prescott (Graves kick) ... 1:34 2nd qtr MSU – Prescott 20 rush (Graves kick) ... 0:34 2nd qtr UK – MacGinnis 32 FG ... 2:55 3rd qtr MSU – Hutcherson 13 pass from Prescott ... 0:59 3rd qtr MSU – Prescott 18 rush (Graves kick) ... 9:14 4th qtr

Team Statistics	UK	MSU
First Downs	30	30
Rush Att./Net Rush	33/163	36/204
Passing C/A/I	30/52/3	26/36/1
Offensive Plays	85	72
Total Offense	423	586
Fumbles/Lost	0/0	0/0
Penalties/Yards	3/30	6/62
Punts/Average	4/38.2	3/37.3
Third-Down Conv.	8 of 16	5 of 11
Time of Possession	32:51	27.05
Time of Possession	32:51	27:05

Individual Statistics

Rushing (Att.-Yd.-TD) MSU – Prescott 13-117-3, Holloway 6-36, Williams 8-27, Dear 3-12, Lee 5-7,

Firzgerald 1-5 UK – S. Williams 18-95, King 3-31, Barker 3-20, Towles 6-13, Kemp 2-2, Horton 1-2

Passing (COMP-ATT-INT-YARDS-TD) MSU – Prescott 25-35-1-348-3, Ross 1-1-0-34-0 UK – Towles 23-42-2-218-0, Barker 7-9-1-42-0

Receiving (REC-YARDS-TD) MSU – Holloway 5-98-1, Gray 5-56, Wilson 4-91-1, Hutcherson 3-40-1, Brown 2-35, Morrow 2-24, Ross 2-11, Dear 1-9, Williams 1-9, Johnson 1-9 UK – Baker 7-56, Conrad 6-56, Johnson 5-74, Badet 3-19, Montgomery 2-16, S. Williams 2-16, Timmons 1-8, Bone 1-8, Walker 1-8, King 1-4, T.V. Williams 1-(-5)

Tackles MSU – Coman 9, R. Brown 7, B. Brown 7

UK - C.J. Johnson 8, Edwards 7

8



TENNESSEE 52, KENTUCKY 21 OCT. 3, 2015 • LEXINGTON, KY. THE NEW CWS (60,886)

Kentucky fell while hosting Tennessee in a 52-21 decision inside The New Commonwealth Stadium on Sat-urday, Oct. 31, as the Volunteers used four touchdowns in the third quarter to clinch the game.

Josh Dobbs was the offensive leader for the Volunteers on 16-of-26 passing for 233 yards and two touchdowns. Dobbs added 51 rushing yards and two TDs on the ground. Josh Malone led the receiving corps with 103 yards and one touchdown on four catches.

The UK defense shined on Tennessee's opening possession, with Marcus McWilson sacking Dobbs, forcing a fumble that was picked up by C.J. Johnson, who returned it for a 77-yard touchdown.

Tennessee retaliated shortly thereafter, with Dobbs scoring on a 28-yard run to equalize the score at 7-7 with

2:45 remaining in the opening quarter. After the Vols added a field goal to go up 10-7, Kentucky was able to swing the lead to a 14-10 advantage, penetrating the red zone after Patrick Towles had a 21-yard scamper to break out of fourth-and-5. With a 6-yard lob to CJ Conrad, the Wildcats earned a first-and-goal but quickly found themselves at fourth down once more. Towles took charge again, with a 1-yard scramble that would land him in the end zone.

However, the lead changed hands again after a 75-yard pass from Dobbs found its way into the hands of Malone. Tennessee put more points up to close out the half, fueled by a 63-yard run by Alvin Kamara that set Dobbs up for a 1-yard rush for a touchdown.

The Volunteers started off the second half with a pair of touchdowns within five minutes, both courtesy of Jalen Hurd. He first caught a 37-yard pass and later ran in a 4-vard carry.

Kentucky found a way to break through the UT defense, scoring in just four plays and traversing 75 yards of the field. Mikel Horton started things with an 18-yard carry, and Towles finished with a 39-yard TD pass to Garrett Johnson. Tennessee responded with a pair of touchdowns to complete the scoring.

Scoring Summary

UT °	7	17	28	0	-	52
UK	7	7	7	0	-	21

UK – Johnson 77 fumble recovery (MacGinnis kick) ... 8:23 1st qtr UT – Dobbs 28 rush (Medley kick) ... 2:45 1st qtr UT – Medley 44 FG ... 11:54 2nd qtr UT – Malone 75 pass from Dobbs (Medley kick) ... 5:29 2nd qtr UT – Malone 75 pass from Dobbs (Medley kick) ... 5:26 2nd qtr UT – Dobbs 1 rush (Medley kick) ... 00:40 2nd qtr UT – Hurd 37 pass from Dobbs (Medley kick) ... 10:56 3rd qtr UT – Hurd 37 pass from Towles (MacGinnis kick) ... 8:34 3rd qtr UK – Johnson 39 pass from Towles (MacGinnis kick) ... 8:34 3rd qtr UT – Berry 100 kickoff return (Medley kick) ... 5:29 3rd qtr UT – Sutton 84 punt return (Medley kick) ... 5:29 3rd qtr

Team Statistics First Downs Rush Att./Net Rush Passing C/A/I Offensive Plays Total Offense Fumbles/Lost Penalties/Yards Punts/Average Third-Down Conv.	UT 21 43/249 16/26/1 69 482 3/1 6/65 2/35.5 8 of 15 20:42	UK 18 32/165 16/33/1 65 349 1/1 9/93 6/39.8 2 of 13 20:17
Time of Possession	29:43	30:17

Individual Statistics

Rushing (Att.-Yd.-TD) UT – Kamara 4-70, Hurd 18-61-1, Kelly 10-58, Dobbs 7-51-2, Young 2-11, team 1-0, Jennings 1-(-2) UK – Horton 14-109, Kemp 4-24, Towles 9-20-1, Williams 4-12, Johnson 1-0

Passing (COMP-ATT-INT-YARDS-TD) UT – Dobbs 16-26-1-233-2 UK – Towles 16-33-1-184-1

Receiving (REC-YARDS-TD) UT – Pearson 5-37, Malone 4-103-1, Wolf 2-27, Kamara 2-13, Hurd 1-37, Jennings 1-11, Smith 1-5 UK – Baker 5-43, Badet 3-29, Johnson 2-50-1, Timmons 2-16, Bone 1-22, Horton 1-19, Conrad 1-6, Williams 1-(-1)

Tackles UT – Randolph 10, Barnett 7 UK – McWilson 10, Edwards 8



GEORGIA 27, KENTUCKY 3 NOV. 7, 2015 • ATHENS, GA. SANFORD STADIUM (92,746)



The University of Georgia football team scored 14 points in the third quarter to open up a 21-point lead and roll to a 27-3 victory over Kentucky at Sanford Stadium.

Georgia started the scoring, getting a 28-yard touch-down rush by Terry Godwin with 8:57 to play in the first quarter to put the Bulldogs up 7-0. The two teams traded field goals the reminder of the

first half with Marshall Morgan hitting from 22 yards and UK's Austin MacGinnis hitting from 32 yards to cut the UGA halftime lead to 10-3.

Georgia took control of the game in the third quarter. Kentucky received the opening kickoff of the second half and elected to go for it on fourth-and-short near midfield, but could not convert. The Bulldogs marched 52 yards down the field with Sony Michel's one-yard scoring rush giving UGA a 17-3 lead.

The Bulldogs added to that lead late in the third quarter when Keith Marshall scored on a 10-yard pass from quarterback Greyson Lambert to put UGA up 24-3. Georgia added a 27-yard field goal by Morgan in the fourth quarter to put the finishing touches on the 27-3 victory.

The Wildcat offense struggled to find momentum in the game with quarterback Patrick Towles going 8-for-21 for 96 yards. Redshirt freshman quarterback Drew Barker replaced Towles in the fourth quarter and went 1-for-2 with a five-yard pass.

Junior running back Jojo Kemp paced the UK ground game with 12 carries for 48 yards, while sophomore Mikel Horton had nine carries for 35 yards. Sophomore wide receiver Garrett Johnson had three receptions for 49 yards, including a 27-yard grab, while sophomore Dorian Baker had three receptions for 31 yards and Jeff Badet had one catch for 16 yards.

Senior linebacker Josh Forrest had 10 tackles in the game with one tackle-for-loss, while safety Marcus McWilson had nine tackles and senior safety A.J. Stamps had a career-high 11 tackles, 0.5 tackles for loss and one pass breakup.

Scoring	Sun	nmary				
UK	0	3	0	0	-	3
UGA	10	0	14	3	-	27

UGA – Goodwin 28 rush (Morgan kick) ... 8:57 1st qtr UGA – Morgan 22 FG ... 2:03 1st qtr UK – MacGinnis 32 FG ... 1:12 2nd qtr UGA – Michel 1 rush (Morgan kick) ... 6:28 3rd qtr UGA – Marshall 10 pass from Lambert (Morgan kick) ... 2:36 3rd qtr UGA – Morgan 27 FG ... 8:47 4th qtr

Team Statistics	UK	UGA
First Downs	8	21
Rush Att./Net Rush	24/79	52/300
Passing C/A/I	9/23/2	10/19/0
Passing C/A/I Offensive Plays	47	71
Total Offense	180	390
Fumbles/Lost	1/1	3/2
Penalties/Yards	7/58	6/60
Punts/Average	7/42.3	4/46.8
Third-Down Conv.	3 of 12	5 of 13
Time of Possession	22:24	37:36

Individual Statistics


Rushing (Att.-Yd.-TD) UGA – Michel 24-165-1, Marshall 13-60, Douglas 7-27, Godwin 4-26-1, McKenzie 2-14, Lambert 1-4, Hicks 1-4 UK – Kemp 12-48, Horton 9-35, King 2-4, Towles 1-(-8)

Passing (COMP-ATT-INT-YARDS-TD) UGA – Lambert 6-13-0-64-1, Ramsey 4-6-0-26-0 UK – Towles 8-21-2-96-0, Barker 1-2-0-5-0

Receiving (REC-YARDS-TD) UGA – Mitchell 4-52, McKenzie 2-10, Marshall 1-10-1, Douglas 1-7, Rome 1-6, Harris 1-5 UK - Johnson 3-49, Baker 3-31, Badet 1-16, Bone 1-5, King 1-0

Tackles UGA – Ganus 8, Floyd 5 UK – Stamps 11, Forrest 10





VANDERBILT 21, KENTUCKY 17 NOV. 14, 2015 • NASHVILLE, TENN. VANDERBILT STADIUM (30,301)

Sophomore running back Stanley "Boom" Williams rushed 13 times for 115 yards on Saturday as Kentucky fell to Vanderbilt 21-17 in Nashville.

Williams had rushes of 66 and 38 yards in his return from an elbow injury

Kentucky got on the board first in the game, as Austin MacGinnis hit a 38-yard field goal in the first quarter. But Vandy took its first lead later in that period when Kyle Shurmur hit Kyle Anderton for a four-yard touchdown to give the Commodores a 7-3 lead.

In the second quarter, Kentucky got into the end zone when redshirt freshman quarterback Drew Barker connected with Ryan Timmons on a seven-yard pass to make it 10-7 Kentucky. That marked Barker's first career touchdown pass.

 $\frac{17}{21}$

On Kentucky's next possession, Barker was intercepted by Oren Burks, who returned the pick 30 yards for a touchdown to give Vanderbilt a 14-10 lead before the half.

Vanderbilt tacked on another touchdown before the half when Shurmur connected

with Caleb Scott on a 37-yard pass, giving the Commodores a 21-10 lead at the break. The second half was largely dominated by the defenses. In fact, the only score after the break came when Kentucky running back Jojo Kemp found the end zone from two

yards out with 1:06 left in the third quarter, pulling Kentucky within four points. Kentucky starting quarterback Patrick Towles was 10 of 26 through the air for

67 yards with an interception, while Barker hit on 5-of-8 passes for 60 yards, with a touchdown and an interception.

Kentucky wide receiver Dorian Baker caught seven passes for 42 yards in the game, while teammate Jeff Badet caught two passes for 50 yards.

Scoring	g Summar	y			
UK '	3	7	7	0	
VU	7	14	0	0	

- UK Austin MacGinnis 38 yd field goal, 14-39 ... 10:22 1st qtr VU Kyle Anderton 4 yd pass from Kyle Shurmur (Hayden Lekacz kick) ... 00:36 1st qtr UK Ryan Timmons 7 yd pass from Drew Barker (MacGinnis kick) ... 10:23 2nd qtr VU Oren Burks 30 yd interception return (Lekacz kick) ... 5:10 2nd qtr VU Caleb Scott 37 yd pass from Kyle Shurmur (Lekacz kick) ... 0:37 2nd qtr UK Jojo Kemp 2 yd run (MacGinnis kick)... 1:06 3rd qtr

Team Statistics	UK	VU
First Downs	12	13
Rush Att./Net Rush	37/225	42/135
Passing C/A/I	15-34-2	13-26-0
Passing C/A/I Offensive Plays	71	68
Total Offense	352	301
Fumbles/Lost	1-1	3-2
Penalties/Yards	4-31	3-25
Punts/Average Third-Down Conv.	6/211	9/331
Third-Down Conv.	4 of 16	6 of 17
Time of Possession	29:03	30:57

Individual Statistics

Rushing (Art.-Yd.-TD) VU – Webb 33-115, Rivers 4-16, Sherfield 1-3, Shurmur 1-2, Darrius Sims 3-4 UK – Williams 13-115, Kemp 8-53, Barker 4-36, Towles 8-26, Horton 4-5

Passing (COMP-ATT-INT-YARDS-TD) VU – Shurmur 13-26-0-166-2 UK – Towles 10-26-1-67-0, Barker 5-8-1-60-1

Receiving (REC-YARDS-TD) VU – Scott 3-87, Sherfield 3-51, Webb 3-13, Rayford 1-7, Anderton 1-4, Rivers 1-2, _Scheu 1-2

UK – Baker 7-42, Badet 2-50, King 2-2, Johnson 1-9, Walker 1-9, Conrod 1-8, Timmons 1-7

Tackles VU – Cunningham, 10, McGaster 6 UK – Huguenin 10, Johnson 8, Hatcher 8



#14 Patrick Towles QB Jr. | Three touchdown passes vs. ULL tying career high on 16 comp. for 257 yards ... 21 comp. at South Carolina, including 43-yard pass ... Rushing TDs vs. USC and Mizzou - 8 in his career ... 33-yard rush against Florida ... Great vs. MU with 22 comp. for 249 yards, including two passing TDs and one rushing TD ... Three TD passes and first 300+ yard game of season vs. EKU ... Season-high 359 yards vs. Auburn ... Rushing TD vs. MSU ... Threw and rushed for a score vs. Tennessee.

Game	C-A-I	Yds	TD	Long	Game	C-A-I	Yds	TD	Long	Passing Attempts: 45 at Florida, 2014
ULL*	16-34-1	257	3	37	UT*	16-33-1	184	1	39	Passing Completions: 29, 2x, last vs. EKU, 2015
USC*	21-29-1	192	0	43	UGA*	8-21-2	96	0	27	Passing Yards: 390 vs. Miss. State, 2014
UF*	8-24-2	126	0	45	VU*	10-26-1	67	0	19	Passing Touchdowns: 3, 3x, last vs. EKU, 2015
MU*	22-27-0	249	2	35	CHAR					Passing Long: 83 vs. ULM, 2014
EKU*	29-42-2	329	3	40	UL					Career 300+ yard games: 5, last vs. Auburn, 2015
AU*	27-44-1	359	0	39	Season	180-322-13	2,077	9	45	Rushing Attempts: 23 vs. Miss. State, 2014
MSU*	23-42-2	218	0	22	Career	424-755-23	5,028	24	83	Rushing Yards: 76 vs. Miss. State, 2014
										Rushing Touchdowns: 2 vs. Miss. State, 2014



#7 Drew Barker QB R-Fr. | Threw first career TD pass at Vanderbilt ... Listed as the starter in the depth chart entering the Charlotte game.

Game	C-A-I	Yds	TD	Long	Game	C-A-I	Yds	TD	Long	Passing Attempts: 8 at Vanderbilt, 2015
ULL		DNP			UT		DNP			Passing Completions: 5 at Vanderbilt, 2015
USC		DNP			UGA	1-2-0	5	0	5	Passing Yards: 360 at Vanderbilt. 2015
UF		DNP			VU	5-8-1	60	1	42	Passing Touchdowns: 1 at Vanderbilt, 2015
MU		DNP			CHAR					Passing Long: 42 at Vanderbilt, 2015
EKU		DNP			UL					Rushing Attempts: 4 at Vanderbilt, 2015
AU		DNP			Season	13-19-2	107	1	42	Rushing Yards: 17 at Vanderbilt, 2015
MSU	7-9-1	42	0	11						

#18 Boom Williams RB So. | Team's leading rusher this season with 551 yards ... Career-long 75-yard rush on first play of game for TD vs. ULL ... Went over 100 yards at USC ... Three straight 100-yard games snapped vs. Florida where he had 80 yards on 16 carries ... Seven carries and 21 yards vs. MU ... Did not play vs EKU (coaches' decision) ... Fifth 100+ yd game vs. Auburn with career-high tying 2 TDs ... Great vs. MSU with 95 yards and season-long 14-yard reception ... Suffered an elbow injury vs. Tennessee and did not dress for the game at Georgia.

Game	Att./Rec.	Yds	TD	Long	Game	Att./Rec.	Yds	TD	Long	Attempts: 18, 2x, last at Miss. State, 2015
ULL*	10/0	135/0	1/0	75/0	UT*	4/1	12/-1	0/0	7/-1	Yards Rushing: 135 vs. ULL, 2015
USC*	14/4	107/23	0/0	25/10	UGA		DNP			Rushing TDs: 2, 2x, last vs. Auburn, 2015
UF*	16/0	80/0	0/0	23/0	VU*	13/0	115/0	0/0	66/0	Long Rush: 75 vs. ULL, 2015
MU*	7/4	21/7	0/0	11/7	CHAR					Receptions: 5 at Missouri, 2014
EKU		DNP			UL					Receiving Yards: 58 at Missouri, 2014
AU*	16/1	113/7	2/0	60/0	Season	98/12	678/52	3/0	75/14	Long Reception: 32 at Missouri, 2014
MSU*	18/2	95/16	0/0	25/14	Career (ru	ush) 172	1,164	8	75	Long Kick Return: 75 yards vs. ULM, 2014
					Career (re	ec) 29	214	1	32	Career 100+ rush games: 6, last at Vanderbilt, 2015



#4 Mikel Horton RB So. | Game-winning 12-yard TD rush vs. ULL, running over would-be tackler to get into endzone ... Rushed twice for 20 yards and TD at USC before sustaining injury and missing second half ... Returned vs. UF and had nine carries for 21 yards ... Had four receptions for 51 yards vs. EKU ... Had a TD vs. Auburn ... Had a career game vs. Tennessee in relief of an injuried Boom Williams, setting career highs in carries (14) and yards (110) ... Made first career start at Georgia.

19										
Game	Att.	Yds	TD	Long	Game	Att.	Yds	TD	Long	Attempts: 14 vs. Tennessee, 2016
ULL	6	28	1	12	UT	14	110	0	21	Yards: 110 vs. Tennessee, 2016
USC	2	20	1	12	UGA*	9	35	0	18	Rush TDs: 2 vs. UT Martin, 2014
UF	9	21	0	5	VU	4	5	0	3	Long Rush: 27 at Missouri, 2014
MU	6	11	0	6	CHAR					Receptions: 4 vs. EKU, 2015
EKU*	9	13	0	7	UL					Receiving Yards: 51 vs. EKU, 2015
AU	5	10	1	5	Season	65	254	3	21	Long Reception: 22 vs. EKU, 2015
MSU	1	2	0	2	Career	124	560	5	27	Career 100+ rush games: 1 last vs. Tennessee, 2015



#3 Jojo Kemp RB Jr. | Three rushes vs. ULL, including 32-yarder ... Off the bench for 78 yards and a TD vs. USC ... Key vs. MU with 13 carries for 66 yards, including 17-yard rush mostly in fourth quarter to help clinch win ... Went over 1,000 career rushing yards vs. MU ... Started vs. EKU with 46 rushing yards and a TD ... Led the team with 12 carries for 48 yards.

1										
Game	Att./Rec.	Yds	TD	Long	Game	Att./Rec.	Yds	TD	Long	Attempts: 17 vs. South Carolina, 2014
ULL	3/2	34/3	0/0	32/6	UT	4/0	24/0	0/0	13/0	Yards: 131 vs. South Carolina, 2014
USC	13/1	78/0	1/0	27/0	UGA	12/0	48/0	0/0	9/0	Rush TDs: 3 vs. South Carolina, 2014
UF	8/0	22/0	0/0	11/0	VU	8/0	53/0	1/0	23/0	Long Rush: 47 vs. Louisville, 2013
MU	13/0	66/0	0/0	17/0	CHAR					Receptions: 3 vs. Tennessee, 2013
EKU*	14/1	46/9	1/0	9/9	UL					Receiving Yards: 17 vs. Missouri, 2013
AU	5/0	3/0	0/0	4/0	Season	82/4	376/12	3/0	32/9	Long Reception: 18 vs. Missouri, 2013
MSU	2/0	2/0	0/0	3/0	Career (rus	sh) 252	1,181	10	47	Career 100+ rush games: 1 last vs. South Carolina,
					Career (rec	:) 16	80	0	18	2014



#10 Sihiem King RB Fr. | Had three kickoff returns for 67 yards, including a 31-yard return vs. ULL ... First career rush at USC ... Two kickoff returns for 77 yards vs. Mizzou, including season-best 48 yarder ... Three carries for 31 yards at MSU, all new career highs.

A N										
Game	Att./KR	Yds	TD	Long	Game	Att./KR	Yds	TD	Long	Attempts: 3 at Miss. State, 2015
ULL	0/3	0/67	0/0	0/31	UT	0/3	0/45	0/0	0/21	Yards: 31 at Miss. State, 2015
USC	1/2	1/33	0/0	1/22	UGA	2/3	4/53	0/0	3/27	Rush TDs: n/a
UF	0/1	0/16	0/0	0/16	VU	0/2	0/69	0/0	0/39	Long Rush: n/a
MU	0/2	0/77	0/0	0/48	CHAR					Longest Kick Return: 48 vs. Mizzou, 2015
EKU	0/1	0/2	0/0	0/22	UL					
AU	0/1	0/18	0/0	0/18	Season	6	36	0	16	
MSU	3/2	31/31	0/0	16/20	Season (KR)	20	431	0	48	



#2 Dorian Baker WR So. | Blocking has been key and evident on two UK TDs this season ... Three or more catches in all five games ... Great back-shoulder catch vs. Mizzou that extended a touchdown drive and had his first TD of season vs. Tigers as well ... 5 rec. vs. MU with 51 yards ... Career game vs. EKU with eight rec. for 86 yards and two TD - all career highs ... Caught game-tying and game-winning TD vs. EKU ... Since 2004, has the third-most receptions for a UK player through nine games, behind only Keenan Burton (2006) and Randall Cobb (2010).

Game	Rec.	Yds	TD	Long	Game	Rec.	Yds	TD	Long	Receptions: 8 vs. EKU, 2015
ULL*	3	50	0	29	UT*	5	43	0	13	Receiving Yards: 86 vs. EKU, 2015
USC*	4	51	0	20	UGA*	3	31	0	19	Receiving TDs: 2 vs. EKU, 2015
UF*	4	38	0	20	VU*	7	42	0	19	Long Reception: 33 vs. Ohio, 2014
MU*	5	51	1	25	CHAR					
EKU*	8	86	2	32	UL					
AU*	6	66	0	20	Season	52	514	3	32	
MSU*	7	56	0	14	Career	71	713	4	33	



#6 Blake Bone WR So. | Had 5-yard TD grab and 28-yard over-the-shoulder catch vs. ULL ... Career game vs. EKU with seven catches for 85 yards, including a 40-yard reception to set up a UK touchdown.

Game	Rec.	Yds	TD	Long	Game	Rec.	Yds	TD	Long	Receptions: 7 vs. EKU, 2015
ULL	3	34	1	28	UT	1	22	0	22	Receiving Yards: 85 vs. EKU, 2015
USC*	2	10	0	6	UGA	1	5	0	5	Receiving TDs: 1, three times, last vs. ULL, 2015
UF	0	0	0	0	VU	0	0	0	0	Long Reception: 40 vs. EKU, 2015
MU	1	5	0	5	CHAR					
EKU	7	85	0	40	UL					
AU	2	17	0	11	Season	18	186	1	40	
MSU	1	8	0	8	Career	32	380	3	40	



#13 Jeff Badet WR So. | TD vs. ULL with a 37-yard catch and run ... 43-yard catch that set up a TD late in first half vs. USC ... 45-yard catch against Florida ... Four catches for 59 yards vs. EKU, including 36-yard TD grab to tie game ... Season-best five rec. vs. Auburn for season-best 67 yards ... Averaging 17.3 yards per reception, with four catches of 36+ yards this season.

括										
Game	Rec.	Yds	TD	Long	Game	Rec.	Yds	TD	Long	Receptions: 6 vs. Tennessee, 2013
ULL	1	37	1	37	UT*	3	29	0	15	Receiving Yards: 80 vs. Miami (OH), 2013
USC	4	62	0	43	UGA*	1	16	0	16	Receiving TDs: 1, 3x, last vs. EKU, 2015
UF*	1	45	0	45	VU*	2	50	0	42	Long Reception: 56 vs. Miami (OH), 2013
MU*	1	7	0	7	CHAR					
EKU*	4	59	1	36	UL					
AU*	5	67	0	27	Season	25	391	3	45	
MSU*	3	19	0	11	Career	47	676	4	56	



#1 Ryan Timmons WR Jr. | One catch vs. ULL, a 36-yarder ... One catch for 20 yards vs. UF ... Career long punt return vs. EKU for 19 yards, setting up the game-tying touchdown late in the fourth quarter ... Caught first TD pass of the year at Vanderbilt.

Z	K / A									
Game	Rec./PR	Yds	TD	Long	Game	Rec./PR	Yds	TD	Long	Receptions: 10 vs. Ohio, 2014
ULL	1/1	36/16	0/0	36/16	UT	2/1	16/-1	0/0	13/-1	Receiving Yards: 114 vs. Miss. State, 2014
USC	1/0	2/0	0/0	2/0	UGA	0/2	0/7	0/0	0/12	Receiving TDs: 1, 4x, last at Vanderbilt, 2015
UF	1/2	20/9	0/0	20/7	VU	1/0	7/0	1/0	7/0	Long Reception: 56 vs. UT Martin, 2014
MU	1/1	4/9	0/0	4/9	CHAR					Rush Attempts: 4 vs. Miami (Ohio), 2013
EKU	0/1	0/19	0/0	0/19	UL					Yards Rushing: 37 vs. Miami (Ohio), 2013
AU	0/0	0/0	0/0	0/0	Season	8/8	93/59	1/0	36/19	Long Rush: 33 vs. Western Kentucky, 2013
MSU	1/0	8/0	0/0	8/0	Career	85	967	5	56	Longest Punt Return: 19 vs. EKU, 2015
					Career (PR)	9	72	0	19	



#87 C.J. Conrad TE Fr. | Started three games and been key to UK running game with good blocking ... Breakout performance vs. MU with three catches for 55 yards, including 28 yarder on third down and 24-yard TD grab ... Three rec. vs. AU for 22 yards, including 11 yard catch for first down dragging two defenders ... Career game vs. MSU with 6 rec. for 56 yards.

Game	Rec.	Yds	TD	Long	Game	Rec.	Yds	TD	Long	Receptions: 6 at Miss. State, 2015
ULL*	0	0	0	0	UT*	1	6	0	6	Receiving Yards: 56 at Miss. State, 2015
USC*	0	0	0	0	UGA*	0	0	0	0	Receiving TDs: 1, vs. Mizzou, 2015
UF*	0	0	0	0	VU*	1	8	0	8	Long Reception: 28 yards, vs. Mizzou 2015
MU	3	55	1	28	CHAR					
EKU	0	0	0	0	UL					
AU*	3	22	0	11	Season	14	147	1	28	
MSU*	6	56	0	22						



#9 Garrett Johnson WR So. | UK's leading WR vs. ULL with 5 rec. for 85 yards and a 35-yard TD ... Also had 4 rec. at USC for 39 yards ... One rec. for 10 yards against Gators ... Led UK vs. MU with 6 catches for 119 yards, including 35-yarder, the second 100-yard receiving game of his career ... Made several big catches in long-yardage situations vs. MU ... Great vs. Auburn with 9 rec, for 160 yards - all career highs ... Five catches for 74 yards vs. MSU.

Mr I										
Game	Rec.	Yds	TD	Long	Game	Rec.	Yds	TD	Long	Receptions: 9 vs. Auburn, 2015
ULL*	5	85	1	35	UT*	2	50	1	39	Receiving Yards: 160 vs. Auburn, 2015
USC	4	39	0	19	UGA*	3	49	0	27	Receiving TDs: 2 at Florida, 2014
UF*	1	10	0	10	VU*	1	9	0	9	Long Reception: 60 at Florida, 2014
MU*	6	119	0	35	CHAR					Career 100-yards games: 3, last vs. Auburn, 2015
EKU*	3	25	0	9	UL					
AU*	9	160	0	39	Season	39	620	2	39	
MSU*	5	74	0	19	Career	61	891	4	60	



#19 Joey Herrick WR Sr. | Received a scholarship from Coach Stoops during fall camp after coming to UK as a walk-on ... Suffered a bone bruise vs. Tennessee and missed the game at Georgia and Vanderbilt ... Has been a vital perfomer on special teams in punt and kickoff coverage and return.

Game	Rec.	Yds	TD	Long	Game	Rec.	Yds	TD	Long	Receptions: 2, three times, last at Louisville, 2014
ULL	0	0	0	0	UT	0	0	0	0	Receiving Yards: 59, at Louisville, 2014
USC	0	0	0	0	UGA		DNP			Long Reception: 42, at Louisville, 2014
UF	0	0	0	0	VU		DNP			
MU	0	0	0	0	CHAR					
EKU	0	0	0	0	UL					
AU	0	0	0	0	Season	0	0	0	0	
MSU	0	0	0	0	Career	11	138	0	42	



#88 Charles Walker WR So. | Two catches on the year, both of which have been key catches on crucial fourth-quarter scoring drives ... Has been a key contributer on special teams, appearing in kickoff and punt coverage and return ... Has five tackles on the year ... Returned punts for the first time in his career vs. Vanderbilt.

Game	Rec.	Yds	TD	Long	Game	Rec.	Yds	TD	Long	Receptions: 1, 4x times, last vs. Auburn, 2015
ULL	1	12	0	12	UT	0	0	0	0	Receiving Yards: 20, 3x, last vs. Auburn, 2015
USC	0	0	0	0	UGA	0	0	0	0	Long Reception: 20 vs. Auburn, 2015
UF	0	0	0	0	VU	1	9	0	9	
MU*	0	0	0	0	CHAR					
EKU	1	12	0	12	UL					
AU	1	20	0	20	Season	5	61	0	20	
MSU	1	8	0	8	Career	6	65	0	20	



#45 Josh Forrest LB Sr. | Leads team in tackles with 49 and PBU with five ... Strong start to season with 15 tackles, three PBU, one INT and one sack vs. ULL ... Dominated final possession vs. ULL, making 3 tackles, breaking up two passes and ending game with INT ... Key PBU vs. USC to force Gamecocks to kick field goal deep in redzone ... Eight stops vs. Florida ... Two TFL, one sack and nine stops vs. MU ... Second double-figure tackle game vs. EKU with 10, adding a sack, fumble caused and PBU ... QBH vs. Auburn ... A sack and 6 stops vs. MSU.

Game	TKL	Sack/Y	TFL/Y	FC	FR	INT	QBH	Game	TKL	Sack/Y	TFL/Y	FC	FR	INT	QBH	Total tackles: 20 at Tennessee, 2014
ULL*	15	1/1	1/1	0	0	1	0	UT*	2	0/0	1/0	0	0	0	0	Tackles for loss: 2.5 vs. ULM, 2014
USC*	7	0/0	0/0	0	0	0	0	UGA*	10	0/0	1/6	0	0	0	0	Interceptions: 1, 4x, last vs. ULL, 2015
UF*	8	0/0	0/0	0	0	0	0	VU*	1	0/0	0/0	0	0	0	0	Sacks: 1, 2x, last vs. Mizzou, 2015
MU*	9	0.5/8	1/9	0	0	0	0	CHAR								Pass breakups: 3 vs. ULL, 2015
EKU*	10	1/8	1/8	1	0	0	0	UL								
AU*	9	0/0	0/0	0	0	0	1	Season	77	3.5/20	5.5/27	1	0	1	2	
MSU*	6	1/3	1/3	0	0	0	1	Career	216	4.5/23	15/57	2	0	4	4	



#22 Khalid Henderson LB Sr. | Played well to start the season, including career-best 12 stops at South Carolina, including a QBH and TFL Caused fumble on two-point conversion try that UK returned for a defensive PAT ... Had nine stops in opener vs. ULL and vs. UF ... Half TFL and four stops vs. Auburn.

Game	TKL	Sack/Y	TFL/Y	FC	FR	INT	QBH	Game	TKL	Sack/Y	TFL/Y	FC	FR	INT	QBH	Total tackles: 12 at South Carolina, 2015
ULL*	9	1/8	1/8	0	0	0	1	UT	4	0/0	2/4	0	0	1	0	Sacks: 1, twice, last vs. ULL, 2015
USC*	12	0/0	1/1	0	0	0	1	UGA	9	0/0	0/0	0	0	0	0	Tackles for loss: 2 vs. Tennessee, 2015
UF*	9	0/0	0/0	0	0	0	0	VU	4	0/0	0/0	1	1	0	0	Interceptions: 1 vs. Tennessee, 2015
MU			DNP					CHAR								
EKU	1	0/0	0/0	0	0	0	0	UL								
AU	4	0/0	0.5/0	0	0	0	0	Season	53	1/8	5.0/13	1	1	1	2	
MSU	2	0/0	0.5/0	0	0	0	0	Career	183	2/13	11.5/27	4	4	2	2	



MSU

DNP

#33 Ryan Flannigan LB Sr. | Missed first three games due to injury ... Shined in his return with eight stops, two PBUs and one quarterback hurry in win over MU ... Had season-best 11 tackles vs. EKU ... Five stops vs. Auburn and four vs. MSU.

Game	TKL	Sack/Y	TFL/Y	FC	FR	INT	QBH	Game	TKL	Sack/Y	TFL/Y	FC	FR	INT	QBH	Total tackles: 12 at Tennessee, 2014
ULL			DNP					UT*	5	0/0	0/0	0	0	0	0	Sacks: 0.5 vs. Ohio, 2014
USC			DNP					UGA*	8	0/0	0/0	0	0	0	0	Tackles for loss: 1 at Missouri, 2014
UF			DNP					VU	2	0/0	0/0	0	0	0	0	
MU*	8	0/0	0/0	0	0	0	1	CHAR								
EKU*	11	0/0	0/0	0	0	0	0	UL								
AU*	5	0/0	0/0	0	0	0	0	Season	44	0/0	0/0	0	0	0	1	
MSU*	4	0/0	0/0	0	0	0	0	Career	100	0.5/5	1.5/8	0	0	0	1	

#34 Jordan Jones LB Fr. | Missed time during camp with illness but returned and played well vs. ULL with three tackles ... Two stops vs. Mizzou and three vs. EKU. Total tackles: 3, 2x, last vs. EKU, 2015 Game TKL Sack/Y TFL/Y FC FR INT QBH Game TKL Sack/Y TFL/Y FC FR INT QBH ULL 3 0/0 0/0 0 0 0 0 UT 0 0/0 0/0 0 0 0 0 Sacks: n/a 0 0 0 USC 0 0/0 0 UGA 0/0 0/0 0 Tackles for loss: n/a 0/0 0 0 0 0 UF 0 0/0 0/0 0 0 0 0 VU 1 0/0 0/0 0 0 0 0 MU 2 0/0 0/0 0 0 0 0 CHAR EKU 3 0/0 0 0 0/0 0 0 UL AU DNP Season 9 0/0 0/0 0 0 0 0

	5	#	40 Nico	o Fii	rios	LB Fi	r. First ;	game action	n vs. I	ULL with o	one tack	ile.				
Game	TKL	Sack/Y	TFL/Y	FC	FR	INT	QBH	Game	TKL	Sack/Y	TFL/Y	FC	FR	INT	QBH	Total tackles: 1 vs. ULL, 2015
ULL	1	0/0	0/0	0	0	0	0	UT			DNP					Sacks: n/a
USC	0	0/0	0/0	0	0	0	0	UGA			DNP					Tackles for loss: n/a
UF			DNP					VU			DNP					
MU			DNP					CHAR								
EKU			DNP					UL								
AU			DNP					Season	1	0/0	0/0	0	0	0	0	
MSU			DNP								-					



#90 Melvin Lewis DT Sr. | Key TFL in 4th qtr. vs. ULL that ended drive and allowed UK game-winning scoring drive late in game ... Tied career-high with 9 stops ... Had a sack at South Carolina ... Two stops vs. Mizzou, including a key tackle on third down vs. MU to force a field goal ... Did not start vs. EKU but had five stops ... Missed second half vs. Auburn with lower leg injury and will miss remainder of regular season.

Game	TKL	Sack/Y	TFL/Y	FC	FR	INT	QBH	Game	TKL	Sack/Y	TFL/Y	FC	FR	INT	QBH	Total tackles: 9, twice, last vs. ULL, 2015
ULL*	9	0/0	1/3	0	0	0	0	UT			DNP					Tackles for loss: 1, 4x, last at S. Carolina, 2015
USC*	1	1/5	1/5	0	0	0	0	UGA			DNP					Sacks: 1 at South Carolina, 2015
UF*	0	0/0	0/0	0	0	0	0	VU			DNP					
MU*	2	0/0	0/0	0	0	0	0	CHAR								
EKU	5	0/0	0/0	0	0	0	0	UL								
AU*	3	0/0	0/0	0	0	0	0	Season	20	1/5	2/8	0	0	0	0	
MSU			DNP					Career	57	1.5/7	4.5/14	1	0	0	0	



#69 Matt Elam NG So. | Career-best six tackles vs. ULL ... Had two stops against EKU ... Had six stops vs. Auburn, filling in for Lewis ... First start vs. Miss. State with one stop.

	22															
Game	TKL	Sack/Y	TFL/Y	FC	FR	INT	QBH	Game	TKL	Sack/Y	TFL/Y	FC	FR	INT	QBH	Total tackles: 6, 2x, last vs. Auburn, 2015
ULL	6	0/0	0/0	0	0	0	0	UT*	2	0/0	0/0	0	0	0	0	Tackles for loss: n/a
USC	0	0/0	0/0	0	0	0	0	UGA	3	0/0	0/0	0	0	0	0	Sacks: n/a
UF	0	0/0	0/0	0	0	0	0	VU	1	0/0	0/0	0	0	0	0	
MU	0	0/0	0/0	0	0	0	0	CHAR								
EKU	2	0/0	0/0	0	0	0	0	UL								
AU	6	0/0	0/0	0	0	0	0	Season	21	0/0	0/0	0	0	0	0	
MSU*	1	0/0	0/0	0	0	0	0	Career	31	0/0	0/0	0	0	0	0	



#91 Farrington Huguenin DE Sr. | Two tackles vs. ULL plus a pass breakup ... Career-best five stops at South Carolina and broke that with seven vs. UF, including a TFL ... Two stops vs. Mizzou ... Six tackles and a fumble recovery vs. EKU ... Three stops and a PBU vs. Auburn ... Five stops vs. MSU ... Has served as a team captain for the Tennessee and Georgia games, a first time honor in his career.

Game	TKL	Sack/Y	TFL/Y	FC	FR	INT	QBH	Game	TKL	Sack/Y	TFL/Y	FC	FR	INT	QBH	Total tackles: 10 at Vanderbilt, 2015
ULL*	2	0/0	0/0	0	0	0	0	UT*	0	0/0	0/0	0	0	0	0	Tackles for loss: 1, twice, last vs. Florida, 2015
USC*	5	0/0	0/0	0	0	0	1	UGA*	4	0/0	0/0	0	0	0	0	Sacks: n/a
UF*	7	0/0	1/9	0	0	0	0	VU*	10	0/0	0/0	0	0	0	0	
MU*	2	0/0	0/0	0	0	0	0	CHAR								
EKU*	6	0/0	0/0	0	1	0	0	UL								
AU*	3	0/0	0/0	0	0	0	0	Season	44	0/0	1/9	0	1	0	1	
MSU*	5	0/0	0/0	0	0	0	0	Career	87	0/0	2/11	0	2	0	5	



#35 Denzil Ware DE/LB, Fr. | Seven tackles and TFL in first game action ... Returned fumble on PAT try 98 yards for two key points late vs. USC ... Three stops and a fumble caused vs. UF ... Five stops vs. MU with two TFL and one sack and one PBU ... Three stops vs. EKU ... Six stops and half TFL vs. MSU.

Game	TKL	Sack/Y	TFL/Y	FC	FR	INT	QBH	Game	TKL	Sack/Y	TFL/Y	FC	FR	INT	QBH	Total tackles: 7 vs. ULL, 2015
ULL*	7	0/0	1/3	0	0	0	0	UT*	4	0/0	1/2	0	0	0	0	Tackles for loss: 2 vs. Mizzou, 2015
USC*	0	0/0	0/0	0	0	0	1	UGA*	3	0/0	0.5/1	0	0	0	0	Sacks: 1 vs. Mizzou, 2015
UF*	3	0/0	0/0	1	0	0	0	VU*	4	0/0	0/0	0	0	0	0	
MU*	5	1/4	2/5	0	0	0	1	CHAR								
EKU*	3	0/0	0/0	0	0	0	0	UL								
AU	0	0/0	0/0	0	0	0	0	Season	35	1/4	5/12	1	0	0	2	
MSU*	6	0/0	0.5/1	0	0	0	0									



#6 Jason Hatcher DE/LB Jr. | Did not play first two games but returned vs. UF with two tackles ... Great vs. Mizzou with eight stops, one TFL, one PBU and one QB hurry ... Career-high seven tackles vs. EKU with 0.5 TFL ... Seven stops, including sack against Auburn ... Did not play vs. MSU due to injury.

	X /															
Game	TKL	Sack/Y	TFL/Y	FC	FR	INT	QBH	Game	TKL	Sack/Y	TFL/Y	FC	FR	INT	QBH	Total tackles: 8 at Vanderbilt, 2015
ULL			DNP					UT	0	0/0	0/0	0	0	0	0	Sacks: 1, 3x, last at Florida, 2014
USC			DNP					UGA			DNP					Tackles for loss: 2.5 vs. Ohio, 2014
UF	2	0/0	0/0	0	0	0	0	VU	8	0/0	2/4	0	0	0	0	
MU*	8	0/0	0.5/1	0	0	0	1	CHAR								
EKU*	7	0/0	0.5/1	0	0	0	0	UL								
AU*	7	1/12	1/12	0	0	0	0	Season	32	1/12	4/18	0	0	0	1	
MSU			DNP					Career	79	4.5/34	12.5/52	0	0	0	5	



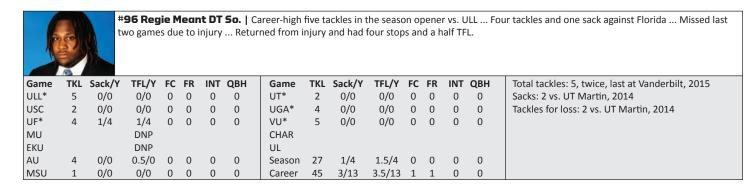
#67 Cory "C.J." Johnson DT Sr. | Started vs. USC with a tackle ... Great game vs. UF with six tackles, including half sack and blocked a field goal ... Career-best night vs. Mizzou with 11 tackles and one sack, but topped that vs. EKU with 19 tackles - most tackles by a UK DL with records back to 1992 ... Also had 2.5 TFL, one sack and a QBH vs. EKU ... Ended EKU game with 4th-down sack in OT ... Led UK with 8 stops at MSU ... Picked up a fumble on a QB sack vs. Tennessee and rumbled 77 yards for a touchdown to give UK the lead.

Game	TKL	Sack/Y	TFL/Y	FC	FR	INT	QBH	Game	TKL	Sack/Y	TFL/Y	FC	FR	INT	QBH	Total tackles: 19 vs. EKU, 2015
ULL			DNP					UT*	3	0/0	1/5	1	1	0	0	Sacks: 2 vs. ULM, 2014
USC*	1	0/0	0/0	0	0	0	0	UGA*	2	0/0	0/0	0	0	0	0	Tackles for loss: 2.5 vs. EKU, 2015
UF*	6	0/0	1/2	0	0	0	0	VU*	8	0/0	1/1	0	0	0	0	Blocked FG: 1 vs. Florida, 2015
MU*	11	1/7	0/0	0	0	0	0	CHAR								
EKU*	19	1/8	2.5/9	0	0	0	1	UL								
AU*	1	0/0	0/0	0	0	0	0	Season	59	2/15	5.5/16	1	1	0	1	
MSU*	8	0/0	0/0	0	0	0	0	Career	69	4.5/26	9.5/37	2	1	0	4	



#47 Jabari Johnson DE/LB Sr. | Career-high seven tackles and 0.5 TFL vs. ULL ... Added a TFL at South Carolina ... First career sack against Florida with four tackles ... Started vs. Auburn and had five tackles ... Set a new career high with eight tackles at Georgia.

Game	TKL	Sack/Y	TFL/Y	FC	FR	INT	QBH	Game	TKL	Sack/Y	TFL/Y	FC	FR	INT	QBH	Total tackles: 8 at Georgia, 2015
ULL*	7	0/0	0.5/6	0	0	0	0	UT	0	0/0	0/0	0	0	0	0	Tackles for loss: 1.5 vs. Miss. State, 2014
USC	3	0/0	0/0	0	0	0	0	UGA	8	0/0	0/0	0	0	0	0	Sacks: 0.5 vs. Florida, 2015
UF*	4	0.5/2	0.5/2	0	0	0	0	VU	0	0/0	0/0	0	0	0	0	
MU	0	0/0	0/0	0	0	0	0	CHAR								
EKU	1	0/0	1/12	0	0	0	0	UL								
AU*	5	0/0	0/0	0	0	0	0	Season	28	0.5/2	2.0/20	0	0	0	0	
MSU	0	0/0	0/0	0	0	0	0	Career	49	0.5/2	5.0/13	0	1	0	0	





#24 Blake McClain DB Jr. | Four tackles and a TFL at South Carolina in Kentucky's Nickel package ... Had three stops vs. Florida and three vs. MU with a pass breakup ... Season-best five stops vs. EKU and four vs. Auburn ... Four stops vs. MSU with two PBU.

		1000														
Game	TKL	Sack/Y	TFL/Y	PBU	FR	INT	QBH	Game	TKL	Sack/Y	TFL/Y	PBU	FR	INT	QBH	Total tackles: 12 vs. Georgia, 2013
ULL	0	0/0	0/0	0	0	0	0	UT	0	0/0	0/0	1	0	0	0	Sacks: 1, 3x, last at Louisville, 2014
USC*	4	0/0	1/1	0	0	0	0	UGA*	2	0/0	0/0	0	0	0	0	Tackles for loss: 1, 4x, last at S. Carolina, 2015
UF*	3	0/0	0/0	0	0	0	0	VU	3	0/0	0/0	0	0	0	0	Interceptions: n/a
MU*	3	0/0	0/0	1	0	0	0	CHAR								
EKU*	5	0/0	0/0	0	0	0	0	UL								
AU*	4	0/0	0/0	0	0	0	0	Season	28	0/0	1/1	4	0	0	0	
MSU*	4	0/0	0/0	2	0	0	0	Career	115	3/25	4/26	16	0	0	3	



#15 Marcus McWilson S Jr. | Seven tackles and a QBH in the opener ... Seven stops vs. Florida, including a tackle at the goal-line to force a fourth down ... Three stops and a PBU vs. Mizzou ... Six or more tackles in three games, including six vs. EKU ... Led UK in tackles vs. Auburn with 10 - second 10+ tackle game ... Six stops vs. MSU ... Had a career game vs. Tennessee, totaling a career-high equaling 10 tackles, a fumble-forcing sack that led to a 77 yard fumble return for a TD, two tackles for a loss, a pass break-ups and one QB hurry.

Game	TKL	Sack/Y	TFL/Y	PBU	FR	INT	QBH	Game	TKL	Sack/Y	TFL/Y	PBU	FR	INT	QBH	Total tackles: 10, 3x, last vs. Tennessee, 2015
ULL*	7	0/0	0/0	0	0	0	1	UT*	10	1/7	2/8	1	0	0	0	Tackles for loss: 2 vs. Tennessee, 2015
USC*	5	0/0	0/0	0	0	0	0	UGA*	9	0/0	0/0	0	0	0	0	Sacks: 1 vs. Tennessee
UF*	7	0/0	0/0	0	0	0	0	VU*	2	0/0	0/0	0	0	0	0	Interceptions: 1, 3x, last at LSU, 2014
MU*	3	0/0	0/0	1	0	0	0	CHAR								PBU: 1, 3x, last vs. Tennessee, 2015
EKU*	6	0/0	0/0	0	0	0	0	UL								
AU*	10	0/0	0/0	0	0	0	0	Season	65	1/7	2/8	2	0	0	1	
MSU*	6	0/0	0/0	0	0	0	0	Career	105	1.5/13	5/18	2	1	3	1	



#11 J.D. Harmon CB Jr. | Had an INT and a fumble forced in opener vs. ULL ... Key open-field tackle on third down at USC that forced the Gamecocks to kick a field goal deep in UK's redzone ... INT vs. Florida with two tackles and a QBH ... Had a PBU vs. EKU with three tackles ... Two stops and a PBU vs. AU.

Game	TKL	Sack/Y	TFL/Y	PBU	FR	INT	QBH	Game	TKL	Sack/Y	TFL/Y	PBU	FR	INT	QBH	Total tackles: 7 vs. Missouri, 2012
ULL	6	0/0	0/0	0	0	1	0	UT	1	0/0	0/0	0	0	0	0	Tackles for loss: 2 vs. UT Martin, 2014
USC	2	0/0	0/0	0	0	0	0	UGA	3	0/0	0/0	0	0	0	0	Sacks: n/a
UF	2	0/0	0/0	0	0	1	0	VU								Interceptions: 2 vs. Missouri, 2012
MU	1	0/0	0/0	0	0	0	0	CHAR								PBU: 2 vs. Kent State, 2012
EKU	3	0/0	0/0	1	0	0	0	UL								
AU	2	0/0	0/0	1	0	0	0	Season	21	0/0	0/0	2	0	2	0	
MSU	1	0/0	0/0	0	0	0	0	Career	74	0/0	2/4	6	1	4	3	




#5 Kendall Randolph DB So. | Three tackles and a 0.5 TFL vs. ULL ... Recovered a fumble at Georgia.

	6															
Game	TKL	Sack/Y	TFL/Y	PBU	FR	INT	QBH	Game	TKL	Sack/Y	TFL/Y	PBU	FR	INT	QBH	Total tackles: 4 vs, UT Martin, 2014
ULL	3	0/0	0.5/6	0	0	0	0	UT	0	0/0	0/0	0	0	0	0	Tackles for loss: 1, twice, last vs. Miss. State, 2014
USC	0	0/0	0/0	0	0	0	0	UGA	0	0/0	0/0	0	1	0	0	Sacks: n/a
UF	0	0/0	0/0	0	0	0	0	VU	0	0/0	0/0	1	0	0	0	Interceptions: n/a
MU	0	0/0	0/0	0	0	0	0	CHAR								PBU: 1, twice, last at Vanderbilt, 2015
EKU	2	0/0	0/0	0	0	0	0	UL								
AU	2	0/0	0/0	0	0	0	0	Season	8	0/0	0.5/6	0	0	0	0	
MSU	1	0/0	0/0	0	0	0	0	Career	24	1/3	2.5/11	2	1	0	3	



#1 A.J. Stamps 5 Sr. | Career-best nine tackles at South Carolina ... Has a PBU in five games ... Four stops vs. MU ... Had a pick-6 returned because of a pass interference penalty away from play ... Six stops vs. EKU with a PBU .. Five stops and a PBU vs. Auburn ... Had a team-high 11 tackles at Georgia.

																-
Game	TKL	Sack/Y	TFL/Y	PBU	FR	INT	QBH	Game	TKL	Sack/Y	TFL/Y	PBU	FR	INT	QBH	Total tackles: 11 at Georgia, 2015
ULL*	4	0/0	0/0	1	0	0	0	UT	4	0/0	0/0	0	0	0	0	Tackles for loss: 1 vs. UT Martin, 2014
USC*	9	0/0	0/0	1	0	0	0	UGA	11	0/0	0.5/5	1	0	0	0	Sacks: n/a
UF*	2	0/0	0/0	1	0	0	0	VU	5	0/0	0/0	0	0	0	0	Interceptions: 1, 3x, last vs. South Carolina, 2014
MU*	4	0/0	0/0	0	0	0	0	CHAR								PBU: 2 vs. South Carolina, 2014
EKU*	6	0/0	0/0	1	0	0	0	UL								
AU*	5	0/0	0/0	1	0	0	0	Season	54	0/0	0.5/5	7	0	0	0	
MSU*	4	0/0	0/0	0	0	0	0	Career	110	0/0	1.5/8	12	0	4	1	



#21 Chris Westry CB Fr. | Great start to his career with four stops in a starting role vs. ULL ... Huge game vs. South Carolina with two tackles, including a sack, key pass breakup vs. Cooper in endzone and a 4th-quarter interception to seal Kentucky's win ... SEC Freshman of Week by league office after USC game, SEC Defensive Player of Week by CollegeSportsMadness.com ... Career-best five stops and a PBU vs. Mizzou ... Four stops and a PBU vs. EKU ... Season-high six stops, half TFL and PBU vs. Auburn ... Had a PBU and an INT vs. MSU - first time Dak Prescott had been intercepted this season.

Game	TKL	Sack/Y	TFL/Y	PBU	FR	INT	QBH	Game	TKL	Sack/Y	TFL/Y	PBU	FR	INT	QBH	Total tackles: 6 vs. Auburn, 2015
ULL*	4	0/0	0/0	0	0	0	0	UT*	1	0/0	0/0	0	0	0	0	Tackles for loss: 1 at South Carolina, 2015
USC*	2	1/8	1/8	1	0	1	1	UGA*	5	0/0	0/0	1	0	0	0	Sacks: 1 at South Carolina, 2015
UF*	1	0/0	0/0	0	0	0	0	VU*	1	0/0	0/0	1	0	0	0	Interceptions: 1 at South Carolina, 2015
MU*	5	0/0	0/0	1	0	0	0	CHAR								PBU: 1, 6x, last at Vanderbilt, 2015
EKU*	4	0/0	0/0	1	0	0	0	UL								
AU*	6	0/0	0.5/1	1	0	0	0	Season	32	1/8	1.5/9	6	0	2	1	
MSU*	3	0/0	0/0	1	0	1	0									



#25 Darius West S Fr. | Three stops in first career action, seeing time on special teams as well ... Two stops vs. EKU and Auburn ... Career high four stops vs. MSU.

Game	TKL	Sack/Y	TFL/Y	PBU	FR	INT	QBH	Game	TKL	Sack/Y	TFL/Y	PBU	FR	INT	QBH	Total tackles: 4 at Miss. State, 2015
ULL	1	0/0	0/0	0	0	0	0	UT			DNP					Tackles for loss: n/a
USC	0	0/0	0/0	0	0	0	0	UGA			DNP					Sacks: n/a
UF	0	0/0	0/0	0	0	0	0	VU	0	0/0	0/0	0	0	0	0	Interceptions: n/a
MU	0	0/0	0/0	0	0	0	0	CHAR								
EKU	2	0/0	0/0	0	0	0	0	UL								
AU	2	0/0	0/0	0	0	0	0	Season	9	0/0	0/0	0	0	0	0	
MSU	4	0/0	0/0	0	0	0	0									



#27 Mike Edwards S Fr. | Has a tackle in three games this season ... Career game vs. MSU with seven tackles and one pass breakup ... Made first career start vs. Tennessee and totaled a career-high eight tackles ... Earned praise from Coach Mark Stoops entering the Georgia game, saying "Mike Edwards has earned the right to be out there almost every play."

Game	TKL	Sack/Y	TFL/Y	PBU	J FR	INT	QBH	Game	TKL	Sack/Y	TFL/Y	PBU	FR	INT	QBH	Total tackles: 8 vs. Tennessee, 2015
ULL	1	0/0	0/0	0	0	0	0	UT*	8	0/0	1/3	0	0	0	0	Tackles for loss: 1 vs. Tennessee, 2015
USC	0	0/0	0/0	0	0	0	0	UGA*	6	0/0	0/0	0	0	0	0	Sacks: n/a
UF	0	0/0	0/0	0	0	0	0	VU*	6	0/0	0/0	1	0	0	0	Interceptions: n/a
MU	0	0/0	0/0	0	0	0	0	CHAR								Pass Breakup: 1 at Miss. State, 2015
EKU	1	0/0	0/0	0	0	0	0	UL								
AU	1	0/0	0/0	0	0	0	0	Season	30	0/0	1/3	2	0	0	0	
MSU	7	0/0	0/0	1	0	0	0									

KENTUCKY FOOTBALL SPECIAL TEAMS PLAYER NOTES

20
24.0

#9 Landon Foster P Sr. | Four punts for a 45.5 average in the opener ... Had a 47-yard punt that pinned Gamecocks back inside 20 yard line late in 4th quarter ... Handling holding duties on field goals ... Good placement vs. MU, helping limit Tigers to average starting field position of 20-yard line ... Has six punts inside the 20-yard line this season ... Pinned MSU inside their own 20-yard line twice ... Member of the Ray Guy Award Candidate list and a semifinalist for the Wuerfell Trophy.

Game	Punts	Avg.	Long	Inside 20	Game	Punts	Avg.	Long	Inside 20	Punts: 8, 3x, last at Tennessee, 2014
ULL	4	45.5	52	0	UT	6	39.8	45	1	Single-game Avg: 50.7 avg vs. Kent State, 2012
USC	5	36.4	47	1	UGA	7	42.3	53	1	Long: 60 at Louisville, 2014
UF	5	40.2	45	2	VU	5	41.2	46	1	
MU	5	42.8	51	2	CHAR					
EKU	5	40.6	51	1	UL					
AU	4	35.8	42	0	Season	50	40.4	53	11	
MSU	4	28.2	47	2	Career	245	41.8	60	66	



#99 Austin MacGinnis K So. | Hit a 44-yarder vs. ULL that was his 11th straight make which set a new school record ... Three field goals vs. Florida, including a season-long 45-yarder ... Did not play vs. EKU due to injury, returned vs. AU with two field goals made and three extra points, but did not handle kickoff duties ... Three field goals at Miss. State, including two from 40+

Game	FG Att.	Made	Miss	PAT	Points	Caree	r Fiel	d Goals	by Dist	ance				FG Attempted: 4, 3x, last at Miss. State, 2015
ULL	3	2	1	4-5	10	Year	1-19	20-29	, 30-39	40-49	50+	Total	Long	Field Goals Made: 4 at Louisville, 2014
USC	1	1	0	3-3	6	2014	0-0	4-5	9-10	5-7	3-5	21-27	54	Long Field Goal: 54 at Tennessee, 2014**
UF	3	3	0	0-0	9	2015	0-0	5-5	4-5	4-6	0-0	13-16	48	Kickoffs: 10 vs. UT Martin, 2014
MU	0	0	0	3-3	3	Total	0-0	9-10	13-15	9-13	3-5	33-41	54	Touchbacks: 7 vs. UT Martin, 2014
EKU			DNP											Points: 16 at Louisville, 2014
AU	2	2	0	3-3	9	MacG	MacGinnis Career Kickoff Statistics						Consecutive FG made: 11**	
MSU	4	3	1	1-1	10	Year	GP	No.	Yards	Av	g.	ТВ	OB	Most points in season: 104, 2014**
UT	0	0	0	3-3	3	2014	12	67	3,961	59	.1	25	1	Most FG in a season: 21, 2014**
UGA	1	1	0	0-0	3	2015	9	34	2,891	62	.5	14	0	Most XP in a season without miss: 41, 2014**
VU	2	1	1	2-2	5	Total	20	101	6,085	60	.2	39	1	Most Touchbacks in a season: 25, 2014**
CHAR														** denotes school record
UL														
Season	13	11	2	14-15	47									
Career	40	32	8	55-55	151									



Score by Quarters Kentucky Opponents

2015 Kentucky Football Kentucky Combined Team Statistics (as of Nov 14, 2015) All games



* Sep 26, 2015 Oct 03, 2015 * Oct 15, 2015 * Oct 24, 2015		lina RI NTUCK	⟨Υ		W 40 W 20 W 21 W 34 L 21 L 10 L 21 L 3	core -33 5-22 -14 1-13 4-27 7-30 5-42 1-52 -27 7-21	Atti 6293 8217 6304 5800 6338 6340 6116 6088 9274 3030	3 8 0 8 0 7 7 8 6 6
Rushing Stanley Williams Jojo Kemp Mikel Horton Patrick Towles Drew Barker Sihiem King Ryan Timmons Total Opponents	gp-gs 8-8 10-1 10-2 10-10 3-0 10-0 10-0 10 10	7 6 2	gain 735 393 263 231 47 36 4 1709 2065	57 17 9 167 1 0 3 264	678 376 254 64 46 36	6.9 4.6 3.9 0.9 6.6 6.0 0.5 4.3 1	Ig 3 75 3 32 3 21 5 33 0 17 0 16 0 4 14 75 20 63	avg/g 84.8 37.6 25.4 6.4 15.3 3.6 0.1 144.5 189.3
Passing Patrick Towles Drew Barker TM Total Opponents	gp-gs 10-10 3-0 1-0 10 10	111.23 112.04 0.00	3 180- 4 13 0 0 5 193-	p-att-in -322-13 -19-2 -1-0 -342-15 -292-6	3 55.9 68.4 0.0 5 56.4	9 207 1 10 1 1 218	07 1 0 0 34 10	lg avg/g 45 207.7 42 35.7 0 0.0 45 218.4 75 211.5
Receiving Dorian Baker Garrett Johnson Jeff Badet Blake Bone C.J. Conrad Stanley Williams Ryan Timmons Mikel Horton Charles Walker Jojo Kemp Sihiem King Alexander Montgo Patrick Towles T.V. Williams Total Opponents	gp-gs 10-10 10-9 10-8 10-1 10-8 8-8 10-0 10-2 10-1 10-1 10-0 10-10 3-0 10 10 10		yds 514 620 391 186 147 52 93 88 61 12 6 18 1 2184 2115	avg 9.9 15.9 15.6 10.3 10.5 4.3 11.6 12.2 3.0 1.5 6.0 1.0 -5.0 11.3 12.1	td 3 2 1 1 0 1 0 0 0 0 0 0 0 0 10 12	32 39 45 40 28 14 36 22 20 9 6 10 1 0 45 22	avg/g 51.4 62.0 39.1 18.6 14.7 6.5 9.3 8.8 6.1 1.2 0.6 2.0 0.1 -1.7 218.4 211.5	
Field Goals Austin MacGinnis	fg 13-16	pct. 0 81.2		20-29 5-5	30-39 4-5	40-49 4-6	50-99 0-0	lg blk 48 0
Scoring Austin MacGinnis Patrick Towles Mikel Horton Jojo Kemp Dorian Baker Stanley Williams Jeff Badet Garrett Johnson Ryan Timmons Cory Johnson Blake Bone C.J. Conrad Miles Butler Denzil Ware Total Opponents	- 13 5 3 3 3 2 2 1 1 1 1 2 5 13		kick 19-20 - - - - - - - - - - - - - - - - - -	PAT rush - - - - - - - - - - - - - - - - - - -	rcv p	Pass 0	dxp saf 	pts 58 30 18 18 18 18 12 12 6 6 6 6 6 6 6 4 2 214 281

Record:	Overall	Home	Away	Neutral
All games	4-6	3-3	1-3	0-0
Conference	2-6	1-3	1-3	0-0
Non-Conference	2-0	2-0	0-0	0-0
Team Statistics			UK	OPP
FIRST DOWNS			186	216
Rushing			79	99
Passing			90	101
Penalty			17	16
RUSHING YARDAGE			1445	1893
Rushing Attempts			338	422
Average Per Rush			4.3	4.5
Average Per Game			144.5	189.3
TDs Rushing			14	20
PASSING YARDAGE		100	2184	2115
Comp-Att-Int		193	-342-15	175-292-6
Average Per Pass			6.4	7.2
Average Per Catch			11.3	12.1
Average Per Game			218.4 10	211.5
TDs Passing TOTAL OFFENSE			3629	12 4008
Average Per Play			5.3	5.6
Average Per Game			362.9	400.8
KICK RETURNS: #-Ya	ards		25-541	33-753
PUNT RETURNS: #-Y			10-70	18-189
INT RETURNS: #-Yar			6-3	15-214
FUMBLES-LOST	45		10-4	16-8
PENALTIES-Yards			58-551	59-549
PUNTS-AVG			52-39.5	48-40.3
TIME OF POSSESSIO	ON/Game		28:46	31:13
3RD-DOWN Conversi	ons		53/146	60/146
4TH-DOWN Conversi	ons		11/17	11/18
Interceptions	no.	yds avg	td Ig	
J.D. Harmon	2	0 0.0		
Chris Westry	2	3 1.5		
Khalid Henderson	1	0 0.0		
Josh Forrest	1	0 0.0	0 0	
Punting	no. V	/ds avg	lg tb fc	i20 50+ blk
Landon Foster	50 20		3 2 12	11 6 1
Team	1	5 5.0	5 0 0	0 0 0
Bryan Kirshe	1		1 0 0	0 0 0
Punt Returns	20	vdc ava	td la	
Ryan Timmons	no. 8	yds avg 59 7.4		
Charles Walker	2	11 5.5		
Total	10	70 7.0		
Opponents	18	189 10.5		
opponents	10	107 10.0	1 01	
Kick Returns	no.	yds avg		
Sihiem King	20	431 21.5		
J.D. Harmon	2	83 41.5		
Ryan Timmons	1	5 5.0		
Alexander Montgomer		16 16.0		
Jabari Johnson	1	6 6.0		
Total	25 33	541 21.6		
Opponents	33	753 22.8	1 100	

				Та	ackles		Sacks	Pass	defense		Fumbles		blkd	
##	Defensive Leaders	gp-gs	ua	а	tot	tfl/yds	no-yds	int-yds	brup	qbh	rcv-yds	ff	kick	saf
45	Josh Forrest	10-10	31	46	77	5.5-27	3.5-20	1-0	5	2		1		
15	Marcus McWilson	10-9	31	34	65	1.5-8	1.0-7		2	1		1		

<u>от</u> 7 0

4th 43 59

3rd 49 75

1st 65 66 2nd 50 81 <u>Total</u> 214 281



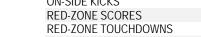


Date	Opponent		Score	Overall	Conference	Time	Attend
Sep 05, 2015	UL LAFAYETTE	W	40-33	1-0	0-0	3:32	62933
* Sep 12, 2015	at South Carolina	W	26-22	2-0	1-0	3:35	82178
* Sep 19, 2015	FLORIDA	L	9-14	2-1	1-1	3:12	63040
* Sep 26, 2015	#23 MISSOURI	W	21-13	3-1	2-1	3:16	58008
Oct 03, 2015	EASTERN KENTUCKY	Wo	34-27	4-1	2-1	3:40	63380
* Oct 15, 2015	AUBURN	L	27-30	4-2	2-2	3:31	63407
* Oct 24, 2015	at Mississippi State	L	16-42	4-3	2-3	3:49	61168
* Oct 31, 2015	TENNESSEE	L	21-52	4-4	2-4	3:26	60886
* Nov 07, 2015	at Georgia	L	3-27	4-5	2-5	3:09	92746
* Nov 14, 2015	at Vanderbilt	L	17-21	4-6	2-6	3:26	30301

2015 Kentucky Football Kentucky Overall Team Statistics (as of Nov 14, 2015) All games



Team Statistics							UK	OPP
SCORING							214	281
Points Per Game							21.4	28.1
Points Off Turnovers							23	65
FIRST DOWNS							186	216
Rushing							79	99
Passing							90	101
Penalty							17	16
RUSHING YARDAGE							1445	1893
Yards gained rushing							1709	2065
Yards lost rushing							264	172
Rushing Attempts							338	422
Average Per Rush							4.3	4.5
							4.5	189.3
Average Per Game							144.5	20
TDs Rushing								
PASSING YARDAGE							2184	2115
Comp-Att-Int							193-342-15	175-292-6
Average Per Pass							6.4	7.2
Average Per Catch							11.3	12.1
Average Per Game							218.4	211.5
TDs Passing							10	12
TOTAL OFFENSE							3629	4008
Total Plays							680	714
Average Per Play							5.3	5.6
Average Per Game							362.9	400.8
KICK RETURNS: #-Yards							25-541	33-753
PUNT RETURNS: #-Yards							10-70	18-189
INT RETURNS: #-Yards							6-3	15-214
KICK RETURN AVERAGE							21.6	22.8
PUNT RETURN AVERAGE							7.0	10.5
INT RETURN AVERAGE							0.5	15.3
FUMBLES-LOST							10-4	16-8
PENALTIES-Yards							58-551	59-549
Average Per Game							55.1	54.9
PUNTS-Yards							52-2055	48-1936
Average Per Punt							39.5	40.3
Net punt average							35.1	37.6
KICKOFFS-Yards							47-2891	56-3428
Average Per Kick							61.5	61.2
Net kick average							38.0	39.1
TIME OF POSSESSION/Gam	۱e						28:46	31:13
3RD-DOWN Conversions	10						53/146	60/146
3rd-Down Pct							36%	41%
4TH-DOWN Conversions							11/17	11/18
4th-Down Pct							65%	61%
SACKS BY-Yards							13-87	25-159
MISC YARDS							0	0
TOUCHDOWNS SCORED							25	35
FIELD GOALS-ATTEMPTS							13-16	12-17
ON-SIDE KICKS							0-0	0-0
RED-ZONE SCORES							(27-33) 82%	(32-43) 74%
RED-ZONE TOUCHDOWNS							(18-33) 55%	(23-43) 53%
PAT-ATTEMPTS							(23-25) 92%	(31-32) 97%
ATTENDANCE							371654	266393
Games/Avg Per Game							6/61942	4/66598
Neutral Site Games								0/0
Score by Quarters	1st	2nd	3rd	4th	OT	Total		
Kentucky	65	50	49	43	7	214		
Opponents	66	81	75	59	0	281		



Score by Quarters	1st	2nd	3rd	4th	ОТ
Kentucky	65	50	49	43	7
Opponents	66	81	75	59	0





2015 Kentucky Football Kentucky Overall Individual Statistics (as of Nov 14, 2015) All games



Rushing	gp-gs	att	gain	loss	net	avg	td	lg	avg/g
Stanley Williams	8-8	98	735	57	678	6.9	3	75	84.8
Jojo Kemp	10-1	82	393	17	376	4.6	3	32	37.6
Mikel Horton	10-2	65	263	9	254	3.9	3	21	25.4
Patrick Towles	10-10	71	231	167	64	0.9	5	33	6.4
Drew Barker	3-0	7	47	1	46	6.6	0	17	15.3
Sihiem King	10-0	6	36	0	36	6.0	0	16	3.6
Ryan Timmons	10-0	2	4	3	1	0.5	0	4	0.1
Garrett Johnson	10-9	1	0	0	0	0.0	0	0	0.0
Team	3-0	6	0	10	-10	-1.7	0	0	-3.3
Total	10	338	1709	264	1445	4.3	14	75	144.5
Opponents	10	422	2065	172	1893	4.5	20	63	189.3

Passing	gp-gs	effic	comp-att-int	pct	yds	td	lg	avg/g
Patrick Towles	10-10	111.23	180-322-13	55.9	2077	9	45	207.7
Drew Barker	3-0	112.04	13-19-2	68.4	107	1	42	35.7
TM	1-0	0.00	0-1-0	0.0	0	0	0	0.0
Total	10	110.95	193-342-15	56.4	2184	10	45	218.4
Opponents	10	130.23	175-292-6	59.9	2115	12	75	211.5

Receiving	gp-gs	no.	yds	avg	td	lg	avg/g
Dorian Baker	10-10	52	514	9.9	3	32	51.4
Garrett Johnson	10-9	39	620	15.9	2	39	62.0
Jeff Badet	10-8	25	391	15.6	2	45	39.1
Blake Bone	10-1	18	186	10.3	1	40	18.6
C.J. Conrad	10-8	14	147	10.5	1	28	14.7
Stanley Williams	8-8	12	52	4.3	0	14	6.5
Ryan Timmons	10-0	8	93	11.6	1	36	9.3
Mikel Horton	10-2	7	88	12.6	0	22	8.8
Charles Walker	10-1	5	61	12.2	0	20	6.1
Jojo Kemp	10-1	4	12	3.0	0	9	1.2
Sihiem King	10-0	4	6	1.5	0	6	0.6
Alexander Montgomery	9-0	3	18	6.0	0	10	2.0
Patrick Towles	10-10	1	1	1.0	0	1	0.1
T.V. Williams	3-0	1	-5	-5.0	0	0	-1.7
Total	10	193	2184	11.3	10	45	218.4
Opponents	10	175	2115	12.1	12	75	211.5

Punt Returns	no.	yds	avg	td	lg
Ryan Timmons	8	59	7.4	0	19
Charles Walker	2	11	5.5	0	6
Total	10	70	7.0	0	19
Opponents	18	189	10.5	1	84
Interceptions	no.	yds	avg	td	lg
Chris Westry	2	3	1.5	0	3
J.D. Harmon	2	0	0.0	0	0
Josh Forrest	1	0	0.0	0	0
Khalid Henderson	1	0	0.0	0	0
Total	6	3	0.5	0	3
Opponents	15	214	14.3	1	53
Kick Returns	no.	yds	avg	td	lg
Sihiem King	20	431	21.5	0	48
J.D. Harmon	2	83	41.5	0	60
Alexander Montgomery	1	16	16.0	0	16
Ryan Timmons	1	5	5.0	0	5
Jabari Johnson	1	6	6.0	0	6
Total	25	541	21.6	0	60
Opponents	33	753	22.8	1	100
Fumble Returns	no.	yds	avg	td	lg
Cory Johnson	1	77	77.0	1	77
Total	1	77	77.0	1	77
Opponents	2	38	19.0	0	24



2015 Kentucky Football Kentucky Overall Individual Statistics (as of Nov 14, 2015) All games



			I			ı –		
				PAT				
Scoring	td	fg	kick	rush	rcv pass	dxp	saf	pts
Austin MacGinnis	-	13-16	19-20	-		-	-	58
Patrick Towles	5	-	-	-		-	-	30
Dorian Baker	3	-	-	-		-	-	18
Stanley Williams	3	-	-	-		-	-	18
Mikel Horton	3	-	-	-		-	-	18
Jojo Kemp	3	-	-	-		-	-	18
Garrett Johnson	2	-	-	-		-	-	12
Jeff Badet	2	-	-	-		-	-	12
Blake Bone	1	-	-	-		-	-	6
Cory Johnson	1	-	-	-		-	-	6
C.J. Conrad	1	-	-	-		-	-	6
Ryan Timmons	1	-	-	-		-	-	6
Miles Butler	-	-	4-5	-		-	-	4
Denzil Ware	-	-	-	-		1	-	2
Total	25	13-16	23-25	-		1	-	214
Opponents	35	12-17	31-32	1-2	1 1-1	-	-	281

Total Offense	g	plays	rush	pass	total	avg/g
Patrick Towles	10	393	64	2077	2141	214.1
Stanley Williams	8	98	678	0	678	84.8
Jojo Kemp	10	82	376	0	376	37.6
Mikel Horton	10	65	254	0	254	25.4
Drew Barker	3	26	46	107	153	51.0
Sihiem King	10	6	36	0	36	3.6
Ryan Timmons	10	2	1	0	1	0.1
Team	3	6	-10	0	-10	-3.3
Total	10	680	1445	2184	3629	362.9
Opponents	10	714	1893	2115	4008	400.8

Field Goals	fg pct. 01-19	20-29 30-39 40-49 50-99 lg blk
Austin MacGinnis	13-16 81.2 0-0	5-5 4-5 4-6 0-0 48 0
FG Sequence	Kentucky	Opponents
UL Lafayette	(44),(24),46	(31)
South Carolina	(29)	42,(27),(29),(21)
Florida	(29),(22),(45)	34
Missouri	-	(39),(24)
Eastern Kentucky	-	47
Auburn	(28),(31)	(34),(29),(52)
Mississippi State	(44),48,(48),(32)	26
Tennessee	-	(44)
Georgia	(32)	(22),38,(27)
Vanderbilt	(38),37	-

Punting	no.	yds	avg	lg	tb	fc	i20	50+	blk
Landon Foster	50	2019	40.4	53	2	12	11	6	1
Team	1	5	5.0	5	0	0	0	0	0
Bryan Kirshe	1	31	31.0	31	0	0	0	0	0
Total	52	2055	39.5	53	2	12	11	6	1
Opponents	48	1936	40.3	55	3	20	20	8	0
Kickoffs	no.	yds	avg	tb	ob	retr	n r	net y	/dln
Austin MacGinnis	34	2124	62.5	14	0				
Miles Butler	13	767	59.0	0	0				
Total	47	2891	61.5	14	0	22.8	3 38	3.0	26
Opponents	56	3428	61.2	28	0	21.6	5 39	9.1	25

Numbers in (parentheses) indicate field goal was made.

2015 Kentucky Football Kentucky Overall Defensive Statistics (as of Nov 15, 2015) All games

DEFENSIVE LEADERS	 GP-GS				-S TFL/Yds		Pass De Int-Yds	-	-			l Kick S	Saf
45 Josh Forrest	10-10	31	46	77	5.5-27	3.5-20	1-0	5	2	•	1	•	•
15 Marcus McWilson	10-9	31	34	65	1.5-8	1.0-7	•	2	1	•	1	•	•
67 Cory Johnson	9-7	23	36	59	5.5-24	2.0-17	•	1	1	1-77	1	1	•
1 A.J. Stamps	10-8	32	22	54	0.5-5	•	•	8	•	•	•	•	•
22 Khalid Henderson	9-4	29	24	53	5.0-13	1.0-8	1-0	•	2	1-0	1	•	•
91 Farrington Huguenin	10-10	20	24	44	1.0-9	•	•	2	1	1-0	•	1	•
33 Ryan Flannigan	7-6	19	24	43	•	•	•	2	1	•	•	•	•
35 Denzil Ware	10-9	20	15	35	5.0-12	1.0-4	•		2	•	1	•	•
21 Chris Westry	10-10	22	10	32	1.5-9	1.0-8	2-3	7	1	•	•	•	
6 Jason Hatcher	7-3	14	18	32	4.0-17	1.0-12	•	2	1	•		•	
27 Mike Edwards	10-3	20	10	30	1.0-3	•	•	2	•	•	1	•	
24 Blake McClain	10-7	17	11	28	1.0-1	•	•	4		•	1		
47 Jabari Johnson	10-3	10	18	28	2.0-20	0.5-2	•			•	•	•	
96 Regie Meant	8-4	14	13	27	1.5-4	1.0-4	•						
11 J.D. Harmon	10-0	9	13	22	•	•	2-0	2	1		1		
69 Matt Elam	10-2	10	11	21	•	•							
90 Melvin Lewis	6-4	8	12	20	2.0-8	1.0-5							
16 Cody Quinn	9-8	13	5	18	1.0-2			2		1-0		-	
29 Derrick Baity	10-2	12	5	17	1.0-1		•	-					
25 Darius West	8-0	6	3	9		•	•	•	•		•	•	•
34 Jordan Jones	7-0	3	6	9	•	•	•	•	•	1-0	•	•	•
19 Joey Herrick	7-0	3	5	8	•	•	•	•	•	1-0	•	•	•
5 Kendall Randolph	8-0	5	3	8	0.5-6	•	•	1	•	1-0	•	•	•
7 Daron Blaylock	10-0	1	6	7	0.5-0	•	•	-	•	1-0	•	•	•
94 Courtney Miggins	10-0 9-0	1	5	, 6	0.5-1	•	•	•	•	•	•	•	•
88 Charles Walker	9-0 10-1	4	2	6	0.5-1	•	•	•	•	•	•	•	•
99 Adrian Middleton	3-0	2	2	8 4	•	•	•	•	•	•	•	•	•
14 Patrick Towles		∠ 3	_		•	•	•	•	•	•	•	•	•
	10-10	2	•		•	•	•	•	•	•	•	•	•
17 Alexander Montgomer	-		1	3	•	•	•	•	•	•	•	•	•
9 Garrett Johnson	10-9	1	1 2	2	•	•	•	•	•	•	•	•	•
3 Fred Tiller	6-0	•	2	2	•	•	•	•	•	•	•	•	•
2 Dorian Baker	10-10	2	•	2	•	•	•	•	•	•	•	•	•
74 Cole Mosier	9-1	1	•	1	•	•	•	•	•	•	•	•	•
57 Zach Myers	10-0	•	1	1	•	•	•	•	•	•	•	•	•
41 Josh Allen	10-0	•	1	1	•	•	•	1	•	•	•	•	•
40 Nico Firios	3-0	1	•	1	•	•	•	•	•	•	•	•	•
98 Tymere Dubose	3-0	1	•	1	•	•	•	•	•	•	•	•	•
9 Landon Foster	10-0	•	1	1	•	•	•	•	•	•	•	•	•
3 Јојо Кетр	10-1	1	•	1	•	•	•	•	•	1-0	1	•	•
6 Blake Bone	10-1	1	•	1	•	•	•	•	•	•	•	•	•
59 Kelly Mason	10-0	1	•	1	•	•	•	•	•	1-0	•	•	•
Total	10-0	393	390	783	40-170	13-87	6-3	41	13	8-77	9	2	•
Opponents	10-0	363	284	647	66-268	25-159	15-214	39	23	4-38	6	1	•



2015 Kentucky Football Kentucky Overall Team Statistics (as of Nov 14, 2015) Conference games



Team Statistics	UK	OPI
SCORING	140	22
Points Per Game	17.5	27.
Points Off Turnovers	13	5
FIRST DOWNS	144	16
Rushing	67	7
Passing	66	8
Penalty	11	1
RUSHING YARDAGE	1212	146
Yards gained rushing	1411	159
Yards lost rushing	199	12
Rushing Attempts	276	32
Average Per Rush	4.4	4.
Average Per Game	151.5	183.
TDs Rushing	10	1
PASSING YARDAGE	1598	170
Comp-Att-Int	148-266-12	130-219-
Average Per Pass	6.0	7.
Average Per Catch	10.8	13
Average Per Game	199.8	212
TDs Passing	4	1
TOTAL OFFENSE	2810	316
Total Plays	542	54
Average Per Play	5.2	5.
Average Per Game	351.2	395.
KICK RETURNS: #-Yards	20-392	24-54
PUNT RETURNS: #-Yards	8-35	14-16
INT RETURNS: #-Yards	4-3	12-19
KICK RETURN AVERAGE	19.6	22
PUNT RETURN AVERAGE	4.4	11.
INT RETURN AVERAGE	0.8	17.
FUMBLES-LOST	8-3	12-
PENALTIES-Yards	48-451	44-40
Average Per Game	56.4	50
PUNTS-Yards	42-1639	38-151
Average Per Punt	39.0	39.
Net punt average	34.1	37.
KICKOFFS-Yards	34-2084	45-276
Average Per Kick	61.3	61.
Net kick average	37.8	39.
TIME OF POSSESSION/Game	29:31	30:2
3RD-DOWN Conversions	41/116	45/10
3rd-Down Pct	35%	419
4TH-DOWN Conversions	8/14	7/1
4th-Down Pct	57%	649
SACKS BY-Yards	9-62	18-10
MISC YARDS	0	
TOUCHDOWNS SCORED	15	2
FIELD GOALS-ATTEMPTS	11-13	11-1
ON-SIDE KICKS	0-0	0-
RED-ZONE SCORES	(21-27) 78%	(26-35) 749
RED-ZONE TOUCHDOWNS	(13-27) 48%	(18-35) 51
PAT-ATTEMPTS	(15-15) 100%	(26-26) 100
ATTENDANCE	245341	26639
	4/61335	4/6659
Games/Avg Per Game	4/01333	4/0005

Score by Quarters	1st	2nd	3rd	4th	ОТ	Total
Kentucky	44	40	34	22	0	140
Opponents	66	68	58	29	0	221



2015 Kentucky Football Kentucky Overall Individual Statistics (as of Nov 14, 2015) Conference games



Rushing	gp-gs	att	gain	loss	net	avg	td	lg	avg/g
Stanley Williams	7-7	88	597	54	543	6.2	2	66	77.6
Jojo Kemp	8-0	65	310	14	296	4.6	2	27	37.0
Mikel Horton	8-1	50	219	6	213	4.3	2	21	26.6
Patrick Towles	8-8	52	198	114	84	1.6	4	33	10.5
Drew Barker	3-0	7	47	1	46	6.6	0	17	15.3
Sihiem King	8-0	6	36	0	36	6.0	0	16	4.5
Ryan Timmons	8-0	1	4	0	4	4.0	0	4	0.5
Garrett Johnson	8-7	1	0	0	0	0.0	0	0	0.0
Team	3-0	6	0	10	-10	-1.7	0	0	-3.3
Total	8	276	1411	199	1212	4.4	10	66	151.5
Opponents	8	324	1594	128	1466	4.5	14	63	183.2

Passing	gp-gs	effic	comp-att-int	pct	yds	td	lg	avg/g
Patrick Towles	8-8	101.68	135-246-10	54.9	1491	3	45	186.4
Drew Barker	3-0	112.04	13-19-2	68.4	107	1	42	35.7
TM	1-0	0.00	0-1-0	0.0	0	0	0	0.0
Total	8	102.04	148-266-12	55.6	1598	4	45	199.8
Opponents	8	135.98	130-219-4	59.4	1700	10	75	212.5

Receiving	gp-gs	no.	yds	avg	td	lg	avg/g
Dorian Baker	8-8	41	378	9.2	1	25	47.2
Garrett Johnson	8-7	31	510	16.5	1	39	63.8
Jeff Badet	8-7	20	295	14.8	0	45	36.9
C.J. Conrad	8-7	14	147	10.5	1	28	18.4
Stanley Williams	7-7	12	52	4.3	0	14	7.4
Blake Bone	8-1	8	67	8.4	0	19	8.4
Ryan Timmons	8-0	7	57	8.1	1	20	7.1
Sihiem King	8-0	4	6	1.5	0	6	0.8
Mikel Horton	8-1	3	37	12.3	0	19	4.6
Charles Walker	8-1	3	37	12.3	0	20	4.6
Alexander Montgomery	8-0	2	16	8.0	0	10	2.0
Patrick Towles	8-8	1	1	1.0	0	1	0.1
Jojo Kemp	8-0	1	0	0.0	0	2	0.0
T.V. Williams	2-0	1	-5	-5.0	0	0	-2.5
Total	8	148	1598	10.8	4	45	199.8
Opponents	8	130	1700	13.1	10	75	212.5

Punt Returns	no.	yds	avg	td	lg
Ryan Timmons	6	24	4.0	0	12
Charles Walker	2	11	5.5	0	6
Total	8	35	4.4	0	12
Opponents	14	167	11.9	1	84
Interceptions	no.	yds	avg	td	lg
Chris Westry	2	3	1.5	0	3
Khalid Henderson	1	0	0.0	0	0
J.D. Harmon	1	0	0.0	0	03
Total	4	3	0.8	0	3
Opponents	12	191	15.9	1	53
Kick Returns	no.	yds	avg	td	lg
Kick Returns Sihiem King	<u>no.</u> 16		avg 21.4	td 0	lg 48
	-	342	<u> </u>		
Sihiem King	16	342	21.4	0	48
Sihiem King J.D. Harmon	16 1	342 23	21.4 23.0	0 0	48 23
Sihiem King J.D. Harmon Jabari Johnson Alexander Montgomery	16 1 1	342 23 6	21.4 23.0 6.0	0 0 0	48 23 6
Sihiem King J.D. Harmon Jabari Johnson	16 1 1 1	342 23 6 16 5	21.4 23.0 6.0 16.0	0 0 0 0	48 23 6 16
Sihiem King J.D. Harmon Jabari Johnson Alexander Montgomery Ryan Timmons	16 1 1 1 1	342 23 6 16 5 392	21.4 23.0 6.0 16.0 5.0	0 0 0 0 0	48 23 6 16 5
Sihiem King J.D. Harmon Jabari Johnson Alexander Montgomery <u>Ryan Timmons</u> Total	16 1 1 1 1 20	342 23 6 16 5 392	21.4 23.0 6.0 16.0 5.0 19.6	0 0 0 0 0	48 23 6 16 5 48
Sihiem King J.D. Harmon Jabari Johnson Alexander Montgomery <u>Ryan Timmons</u> Total	16 1 1 1 1 20	342 23 6 16 5 392	21.4 23.0 6.0 16.0 5.0 19.6	0 0 0 0 0	48 23 6 16 5 48
Sihiem King J.D. Harmon Jabari Johnson Alexander Montgomery <u>Ryan Timmons</u> Total Opponents	16 1 1 1 1 20 24	342 23 6 16 5 392 549	21.4 23.0 6.0 16.0 5.0 19.6 22.9	0 0 0 0 0 1	48 23 6 16 5 48 100
Sihiem King J.D. Harmon Jabari Johnson Alexander Montgomery <u>Ryan Timmons</u> Total Opponents Fumble Returns	16 1 1 1 20 24 no .	342 23 6 16 5 392 549 yds	21.4 23.0 6.0 16.0 5.0 19.6 22.9 avg	0 0 0 0 1 td	48 23 6 16 5 48 100 lg



2015 Kentucky Football Kentucky Overall Individual Statistics (as of Nov 14, 2015) Conference games



				PAT			1		
Scoring	td	fg	kick	rush		pass	dxp	saf	pts
Austin MacGinnis	-	11-13	15-15	-	-	-	-	-	48
Patrick Towles	4	-	-	-	-	-	-	-	24
Mikel Horton	2	-	-	-	-	-	-	-	12
Jojo Kemp	2	-	-	-	-	-	-	-	12
Stanley Williams	2	-	-	-	-	-	-	-	12
Dorian Baker	1	-	-	-	-	-	-	-	6
Ryan Timmons	1	-	-	-	-	-	-	-	6
Cory Johnson	1	-	-	-	-	-	-	-	6
C.J. Conrad	1	-	-	-	-	-	-	-	6
Garrett Johnson	1	-	-	-	-	-	-	-	6
Denzil Ware	-	-	-	-	-	-	1	-	2
Total	15	11-13	15-15	-	-	-	1	-	140
Opponents	27	11-15	26-26	0-1	-	-	-	-	221

Total Offense	g	plays	rush	pass	total	avg/g
Patrick Towles	8	298	84	1491	1575	196.9
Stanley Williams	7	88	543	0	543	77.6
Jojo Kemp	8	65	296	0	296	37.0
Mikel Horton	8	50	213	0	213	26.6
Drew Barker	3	26	46	107	153	51.0
Sihiem King	8	6	36	0	36	4.5
Ryan Timmons	8	1	4	0	4	0.5
Team	3	6	-10	0	-10	-3.3
Total	8	542	1212	1598	2810	351.2
Opponents	8	543	1466	1700	3166	395.8

Field Goals	fg pct. 01-19	20-29	30-39	40-49	50-99	lg blk
Austin MacGinnis	11-13 84.6 0-0	4-4	4-5	3-4	0-0	48 0
FG Sequence	Kentucky		Орро	nents		
South Carolina	(29)		42,(2	7),(29),	(21)	
Florida	(29),(22),(45)		34			
Missouri	-		(39),(24)		
Auburn	(28),(31)		(34),(29),(52)	
Mississippi State	(44),48,(48),(32)		26			
Tennessee	-		(44)			
Georgia	(32)		(22),3	88,(27)		
Vanderbilt	(38),37		-			

Punting	no.	yds	avg	lg	tb	fc	i20	50+	blk
Landon Foster	41	1634	39.9	53	2	8	10	4	1
Team	1	5	5.0	5	0	0	0	0	0
Total	42	1639	39.0	53	2	8	10	4	1
Opponents	38	1512	39.8	55	3	17	17	6	0
Kickoffs	no.	yds	avg	tb	ob	reti	n r	net y	ydln
Austin MacGinnis	26	1621	62.3	10	0				
Miles Butler	8	463	57.9	0	0				
Total	34	2084	61.3	10	0	22.9	9 37	7.8	27
Opponents	45	2762	61.4	23	0	19.0	5 39	9.9	25

Numbers in (parentheses) indicate field goal was made.



2015 Kentucky Football Kentucky Overall Defensive Statistics (as of Nov 14, 2015) Conference games



				Та	ickles		Sacks	Pass o	lefense		Fumbles		blkd	
##	Defensive Leaders	gp-gs	ua	а	tot	tfl/yds	no-yds	int-yds	brup	qbh	rcv-yds	ff	kick	saf
45	Josh Forrest	8-8	22	30	52	3.5-18	1.5-11		1	2				
15	Marcus McWilson	8-7	24	28	52	1.5-8	1.0-7		2			1		
1A	A.J. Stamps	8-6	25	19	44	0.5-5			6					
22	Khalid Henderson	7-3	22	22	44	4.0-5		1-0		1	1-0	1		
67	Cory Johnson	8-6	15	25	40	3.0-15	1.0-9		1		1-77	1	1	
91	Farrington Huguenin	8-8	18	18	36	1.0-9			1	1				
33	Ryan Flannigan	6-5	14	18	32				2	1				
27	Mike Edwards	8-3	19	9	28	1.0-3			2			1		
6A	Jason Hatcher	6-2	12	13	25	3.5-16	1.0-12		1	1				
35	Denzil Ware	8-7	15	10	25	4.0-9	1.0-4			2		1		
21	Chris Westry	8-8	16	8	24	1.5-9	1.0-8	2-3	6	1				
24	Blake McClain	8-6	16	7	23	1.0-1			4			1		
96	Regie Meant	7-3	12	10	22	1.5-4	1.0-4							
47	Jabari Johnson	8-2	7	13	20	0.5-2	0.5-2							
29	Derrick Baity	8-2	11	5	16	1.0-1								
69	Matt Elam	8-2	5	8	13									
1B	J.D. Harmon	8-0	5	8	13			1-0	1	1				
16	Cody Quinn	7-6	10	3	13	1.0-2			2					
19	Joey Herrick	5-0	3	5	8									
94	Courtney Miggins	7-0	1	5	6	0.5-1								
25	Darius West	6-0	5	1	6									
88	Charles Walker	8-1	4	2	6									
90	Melvin Lewis	4-3	4	2	6	1.0-5	1.0-5							
7A	Daron Blaylock	8-0		5	5									
34	Jordan Jones	5-0	1	2	3						1-0			
5	Kendall Randolph	6-0	2	1	3				1		1-0			
9B	Adrian Middleton	2-0	2	1	3									
14	Patrick Towles	8-8	2		2									
17	Alexander Montgomery	8-0	1	1	2									
2	Dorian Baker	8-8	2		2									
3A	Fred Tiller	5-0		2	2									
57	Zach Myers	8-0		1	1									
6	Blake Bone	8-1	1		1									
98	Tymere Dubose	2-0	1		1									
59	Kelly Mason	8-0	1		1									
9A	Landon Foster	8-0		1	1									
9	Garrett Johnson	8-7		1	1									
74	Cole Mosier	7-0	1		1									
3	Jojo Kemp	8-0	1		1						1-0	1		
41	Josh Allen	8-0							1					
	Total	8	300	284	584	30-113	9-62	4-3	31	10	5-77	7	1	
	Opponents	8	297	228	525	51-201	18-109	12-191	29	20	3-14	5	1	



2015 Kentucky Football Kentucky Team Game-by-Game (as of Nov 14, 2015) All games



TEAM STATISTICS

			Rushin	g		Receiving			Pas	sing			Kic	k Retu	urns		Pu	nt Retu	urns	1	tot	
Date	Opponent	no.	yds	td	lg	no.	yds	td	lg	cmp-att-int	yds	td	lg	no.	yds	td	lg	no.	yds	td	Ig	off
Sep 05	UL LAFAYETTE	26	178	2	75	16	257	3	37	16-34-1	257	3	37	4	127	0	60	1	16	0	16	435
Sep 12	at South Carolina	38	207	3	27	21	192	0	43	21-29-1	192	0	43	2	33	0	22	0	0	0	0	399
Sep 19	FLORIDA	41	115	0	33	8	126	0	45	8-24-2	126	0	45	1	16	0	16	2	9	0	7	241
Sep 26	MISSOURI	38	120	1	17	22	249	2	35	22-27-0	249	2	35	3	82	0	48	1	9	0	9	369
Oct 03	EASTERN KENTUCKY	36	55	2	9	29	329	3	40	29-42-2	329	3	40	1	22	0	22	1	19	0	19	384
Oct 15	AUBURN	33	138	3	60	27	359	0	39	27-44-1	359	0	39	1	18	0	18	0	0	0	0	497
Oct 24	at Mississippi State	33	163	1	25	30	260	0	22	30-52-3	260	0	22	4	70	0	23	0	0	0	0	423
Oct 31	TENNESSEE	32	165	1	21	16	184	1	39	16-33-1	184	1	39	3	45	0	21	1	-1	0	0	349
Nov 07	at Georgia	24	79	0	18	9	101	0	27	9-23-2	101	0	27	3	53	0	27	2	7	0	12	180
Nov 14	at Vanderbilt	37	225	1	66	15	127	1	42	15-34-2	127	1	42	3	75	0	39	2	11	0	6	352
Kentucky		338	1445	14	75	193	2184	10	45	193-342-15	2184	10	45	25	541	0	60	10	70	0	19	3629
		422	1893	20	63	175	2115	12	75	175-292-6	2115	12	75	33	753	1	100	18	189	1	84	4008

Games: 10 • Avg/rush: 4.3 • Avg/catch: 11.3 • Pass effic: 110.95 • KR avg: 21.6 • PR avg: 7.0 • All purpose avg/game: 424.3 • Total offense avg/gm: 362.9

			Tackles		Sacks	Fun	nble	Pass	Defens	e	blkd	PAT A	Attempt	s		off	
Date Opponent	ι ι	а	a total	tfl-yds	no-yds	ff	fr-yds	int-yds	qbh	brup	kick	kick	rush	rcv	saf	t/o	pts
Sep 05 UL LAFAYETTE	4	8 4	8 96	5.0-27	2.0-9	1	2-0	2-0	2	5	0	4-5	0	0	0	10	40
Sep 12 at South Carolina	a 4	31	6 59	4.0-15	2.0-13	0	0-0	1-3	4	4	0	3-3	0	0	0	0	26
Sep 19 FLORIDA	3	03	6 66	3.0-17	2.0-8	1	0-0	1-0	1	1	1	0-0	0	0	0	3	9
Sep 26 MISSOURI	3	0 4	0 70	4.0-21	2.0-19	0	0-0	0-0	3	7	0	3-3	0	0	0	0	21
Oct 03 EASTERN KENT	UCKY 4	55	8 103	5.0-30	2.0-16	1	1-0	0-0	1	5	1	4-5	0	0	0	0	34
Oct 15 AUBURN	4	0 5	2 92	3.0-14	1.0-12	0	0-0	0-0	1	4	0	3-3	0	0	0	0	27
Oct 24 at Mississippi Sta	ate 4	72	8 75	3.0-5	1.0-3	0	0-0	1-0	1	4	0	1-1	0	0	0	0	16
Oct 31 TENNESSEE	3	7 2	2 59	8.0-24	1.0-7	2	1-77	1-0	0	3	0	3-3	0	0	0	7	21
Nov 07 at Georgia	3	06	6 96	2.0-12	0.0-0	2	2-0	0-0	0	4	0	0-0	0	0	0	3	3
Nov 14 at Vanderbilt	4	3 2	4 67	3.0-5	0.0-0	2	2-0	0-0	0	4	0	2-2	0	0	0	0	17
Kentucky	39	3 39	D 783	40.0-170	13.0-87	9	8-77	6-3	13	41	2	23-25	0	0	0	23	214
-	36	3 28	4 647	66.0-268	25.0-159	6	4-38	15-214	23	39	1	31-32	1	1	0	65	281

					Pun	ting					Field	Goals			Ki	ckoffs		
Date	Opponent	no.	yds	avg	long	blkd	tb	fc	50+	i20	md-att	long	blkd	no.	yds	avg	tb	ob
Sep 05	UL LAFAYETTE	4	182	45.5	52	0	0	1	1	0	2-3	44	0	8	503	62.9	4	0
Sep 12	at South Carolina	5	182	36.4	47	0	0	1	0	1	1-1	29	0	5	325	65.0	3	0
Sep 19	FLORIDA	5	201	40.2	45	0	0	2	0	2	3-3	45	0	4	254	63.5	1	0
Sep 26	MISSOURI	5	214	42.8	51	0	0	1	2	2	0-0	0	0	4	246	61.5	0	0
Oct 03	EASTERN KENTUCKY	6	234	39.0	51	0	0	3	1	1	0-0	0	0	5	304	60.8	0	0
Oct 15	AUBURN	4	143	35.8	42	0	1	0	0	0	2-2	31	0	6	361	60.2	0	0
Oct 24	at Mississippi State	4	153	38.2	47	0	0	2	0	2	3-4	48	0	5	301	60.2	3	0
Oct 31	TENNESSEE	6	239	39.8	45	0	0	0	0	1	0-0	0	0	4	260	65.0	3	0
Nov 07	at Georgia	7	296	42.3	53	0	1	0	2	1	1-1	32	0	2	102	51.0	0	0
Nov 14	at Vanderbilt	6	211	35.2	46	1	0	2	0	1	1-2	38	0	4	235	58.8	0	0
Kentuck	y	52	2055	39.5	53	1	2	12	6	11	13-16	48	0	47	2891	61.5	14	0
	-	48	1936	40.3	55	0	3	20	8	20	12-17	52	2	56	3428	61.2	28	0



2015 Kentucky Football Kentucky Opponent Game-by-Game (as of Nov 14, 2015) All games



OPPONENT STATISTICS

			Rushin	g		I	Receiving		Pas	sing			Kic	k Retu	urns		Pu	nt Retu	urns		tot	
Date	Opponent	no.	yds	td	lg	no.	yds	td	lg	cmp-att-int	yds	td	lg	no.	yds	td	lg	no.	yds	td	Ig	off
Sep 05	UL LAFAYETTE	47	247	4	56	26	232	0	43	26-41-2	232	0	43	4	77	0	23	1	-2	0	0	479
Sep 12	at South Carolina	34	195	1	34	17	222	1	33	17-27-1	222	1	33	2	42	0	21	2	24	0	24	417
Sep 19	FLORIDA	37	120	2	13	13	125	0	34	13-22-1	125	0	34	3	51	0	23	1	37	0	37	245
Sep 26	MISSOURI	33	111	0	14	18	227	1	28	18-35-0	227	1	28	4	58	0	19	2	6	0	5	338
Oct 03	EASTERN KENTUCKY	51	180	2	13	19	183	2	31	19-32-0	183	2	31	5	127	0	42	3	24	0	29	363
Oct 15	AUBURN	47	152	3	13	17	255	0	41	17-28-0	255	0	41	6	155	0	34	1	1	0	1	407
Oct 24	at Mississippi State	36	204	3	21	26	382	3	63	26-36-1	382	3	63	2	38	0	22	1	0	0	0	586
Oct 31	TENNESSEE	43	249	3	63	16	233	2	75	16-26-1	233	2	75	1	100	1	100	2	99	1	84	482
Nov 07	at Georgia	52	300	2	45	10	90	1	24	10-19-0	90	1	24	2	36	0	19	2	9	0	9	390
Nov 14	at Vanderbilt	42	135	0	16	13	166	2	37	13-26-0	166	2	37	4	69	0	26	3	-9	0	3	301
Opponent	S	422	1893	20	63	175	2115	12	75	175-292-6	2115	12	75	33	753	1	100	18	189	1	84	4008
		338	1445	14	75	193	2184	10	45	193-342-15	2184	10	45	25	541	0	60	10	70	0	19	3629

Games: 10 • Avg/rush: 4.5 • Avg/catch: 12.1 • Pass effic: 130.23 • KR avg: 22.8 • PR avg: 10.5 • All purpose avg/game: 516.4 • Total offense avg/gm: 400.8

			Та	ckles		Sacks	Fun	nble	Pass I	Defens	e	blkd	PAT A	Attempt	s		off	
Date	Opponent	ua	а	total	tfl-yds	no-yds	ff	fr-yds	int-yds	qbh	brup	kick	kick	rush	rcv	saf	t/o	pts
Sep 05	UL LAFAYETTE	33	14	47	8.0-30	3.0-17	0	0-0	1-1	1	6	0	2-2	1	1	0	8	33
Sep 12	at South Carolina	49	10	59	2.0-8	1.0-5	2	0-14	1-0	2	2	0	1-1	0	0	0	7	22
Sep 19	FLORIDA	33	38	71	10.0-58	6.0-50	0	0-0	2-64	3	3	0	2-2	0	0	0	7	14
Sep 26	MISSOURI	31	46	77	7.0-21	2.0-11	1	0-0	0-0	0	2	0	1-1	0	0	0	0	13
Oct 03	EASTERN KENTUCKY	33	42	75	7.0-37	4.0-33	1	1-24	2-22	2	4	0	3-4	0	0	0	6	27
Oct 15	AUBURN	37	28	65	6.0-25	3.0-17	0	0-0	1-0	1	2	0	3-3	0	0	0	3	30
Oct 24	at Mississippi State	53	24	77	10.0-27	1.0-6	0	0-0	3-9	5	7	0	6-6	0	0	0	7	42
Oct 31	TENNESSEE	38	20	58	5.0-13	2.0-7	1	1-0	1-26	5	5	0	7-7	0	0	0	7	52
Nov 07	at Georgia	19	32	51	3.0-14	1.0-8	0	1-0	2-62	0	4	0	3-3	0	0	0	6	27
Nov 14	at Vanderbilt	37	30	67	8.0-35	2.0-5	1	1-0	2-30	4	4	1	3-3	0	0	0	14	21
Oppone	nts	363	284	647	66.0-268	25.0-159	6	4-38	15-214	23	39	1	31-32	1	1	0	65	281
		393	390	783	40.0-170	13.0-87	9	8-77	6-3	13	41	2	23-25	0	0	0	23	214

					Pun	iting					Field	Goals			Ki	ckoffs		
Date	Opponent	no.	yds	avg	long	blkd	tb	fc	50+	i20	md-att	long	blkd	no.	yds	avg	tb	ob
Sep 05	UL LAFAYETTE	5	217	43.4	51	0	0	2	2	1	1-1	31	0	6	342	57.0	1	0
Sep 12	at South Carolina	3	122	40.7	53	0	0	1	1	1	3-4	29	0	6	381	63.5	4	0
Sep 19	FLORIDA	6	241	40.2	50	0	1	0	1	1	0-1	0	1	3	188	62.7	2	0
Sep 26	MISSOURI	6	244	40.7	55	0	0	3	1	5	2-2	39	0	4	245	61.2	1	0
Oct 03	EASTERN KENTUCKY	5	207	41.4	49	0	0	1	0	2	0-1	0	1	5	324	64.8	4	0
Oct 15	AUBURN	5	204	40.8	53	0	1	2	1	2	3-3	52	0	6	386	64.3	5	0
Oct 24	at Mississippi State	3	112	37.3	50	0	0	3	1	2	0-1	0	0	7	427	61.0	3	0
Oct 31	TENNESSEE	2	71	35.5	43	0	0	1	0	1	1-1	44	0	9	532	59.1	5	0
Nov 07	at Georgia	4	187	46.8	53	0	1	0	1	1	2-3	27	0	6	386	64.3	3	0
Nov 14	at Vanderbilt	9	331	36.8	49	0	0	7	0	4	0-0	0	0	4	217	54.2	0	0
Oppone	nts	48	1936	40.3	55	0	3	20	8	20	12-17	52	2	56	3428	61.2	28	0
		52	2055	39.5	53	1	2	12	6	11	13-16	48	0	47	2891	61.5	14	0





INDIVIDUAL GAME HIGHS

Rushes	18	Stanley Williams at Mississippi State (Oct 24, 2015)
Yards Rushing	135	Stanley Williams vs UL Lafayette (Sep 05, 2015)
TD Rushes	2	Stanley Williams vs Auburn (Oct 15, 2015)
Long Rush	75	Stanley Williams vs UL Lafayette (Sep 05, 2015)
Pass attempts	44	Patrick Towles vs Auburn (Oct 15, 2015)
Pass completions	29	Patrick Towles vs Eastern Kentucky (Oct 03, 2015)
Yards Passing	359	Patrick Towles vs Auburn (Oct 15, 2015)
TD Passes	3	Patrick Towles vs UL Lafayette (Sep 05, 2015)
	3	Patrick Towles vs Eastern Kentucky (Oct 03, 2015)
Long Pass	45	Patrick Towles vs Florida (Sep 19, 2015)
Receptions	9	Garrett Johnson vs Auburn (Oct 15, 2015)
Yards Receiving	160	Garrett Johnson vs Auburn (Oct 15, 2015)
TD Receptions	2	Dorian Baker vs Eastern Kentucky (Oct 03, 2015)
Long Reception	45	Jeff Badet vs Florida (Sep 19, 2015)
Field Goals	3	Austin MacGinnis vs Florida (Sep 19, 2015)
	3	Austin MacGinnis at Mississippi State (Oct 24, 2015)
Long Field Goal	48	Austin MacGinnis at Mississippi State (Oct 24, 2015)
Punts	7	Landon Foster at Georgia (Nov 07, 2015)
Punting Avg	45.5	Landon Foster vs UL Lafayette (Sep 05, 2015)
Long Punt	53	Landon Foster at Georgia (Nov 07, 2015)
Punts inside 20	2	Landon Foster vs Florida (Sep 19, 2015)
	2	Landon Foster vs Missouri (Sep 26, 2015)
	2	Landon Foster at Mississippi State (Oct 24, 2015)
Long Punt Return	19	Ryan Timmons vs Eastern Kentucky (Oct 03, 2015)
Long Kickoff Return	60	J.D. Harmon vs UL Lafayette (Sep 05, 2015)
Tackles	19	Cory Johnson vs Eastern Kentucky (Oct 03, 2015)
Sacks	1.0	Khalid Henderson vs UL Lafayette (Sep 05, 2015)
	1.0	Josh Forrest vs UL Lafayette (Sep 05, 2015)
	1.0	Chris Westry at South Carolina (Sep 12, 2015)
	1.0	Melvin Lewis at South Carolina (Sep 12, 2015)
	1.0	Regie Meant vs Florida (Sep 19, 2015)
	1.0	Denzil Ware vs Missouri (Sep 26, 2015)
	1.0	Josh Forrest vs Eastern Kentucky (Oct 03, 2015)
	1.0	Cory Johnson vs Eastern Kentucky (Oct 03, 2015)
	1.0	Jason Hatcher vs Auburn (Oct 15, 2015)
	1.0	Josh Forrest at Mississippi State (Oct 24, 2015)
	1.0	Marcus McWilson vs Tennessee (Oct 31, 2015)
Tackles For Loss	2.5	Cory Johnson vs Eastern Kentucky (Oct 03, 2015)
Interceptions	1	J.D. Harmon vs UL Lafayette (Sep 05, 2015)
	1	Josh Forrest vs UL Lafayette (Sep 05, 2015)
	1	Chris Westry at South Carolina (Sep 12, 2015)
	1	J.D. Harmon vs Florida (Sep 19, 2015)
	1	Chris Westry at Mississippi State (Oct 24, 2015)
	1	Khalid Henderson vs Tennessee (Oct 31, 2015)





TEAM GAME HIGHS

Rushes	41	vs Florida (Sep 19, 2015)
Yards Rushing	225	at Vanderbilt (Nov 14, 2015)
Yards Per Rush	6.8	vs UL Lafayette (Sep 05, 2015)
TD Rushes	3	at South Carolina (Sep 12, 2015)
	3	vs Auburn (Oct 15, 2015)
Pass attempts	52	at Mississippi State (Oct 24, 2015)
Pass completions	30	at Mississippi State (Oct 24, 2015)
Yards Passing	359	vs Auburn (Oct 15, 2015)
Yards Per Pass	9.2	vs Missouri (Sep 26, 2015)
TD Passes	3	vs UL Lafayette (Sep 05, 2015)
	3	vs Eastern Kentucky (Oct 03, 2015)
Total Plays	85	at Mississippi State (Oct 24, 2015)
Total Offense	497	vs Auburn (Oct 15, 2015)
Yards Per Play	7.2	vs UL Lafayette (Sep 05, 2015)
Points	40	vs UL Lafayette (Sep 05, 2015)
Sacks By	2	vs UL Lafayette (Sep 05, 2015)
	2	at South Carolina (Sep 12, 2015)
	2	vs Florida (Sep 19, 2015)
	2	vs Missouri (Sep 26, 2015)
	2	vs Eastern Kentucky (Oct 03, 2015)
First Downs	30	at Mississippi State (Oct 24, 2015)
Penalties	9	vs Tennessee (Oct 31, 2015)
Penalty Yards	93	vs Tennessee (Oct 31, 2015)
Turnovers	3	vs Eastern Kentucky (Oct 03, 2015)
	3	at Mississippi State (Oct 24, 2015)
	3	at Georgia (Nov 07, 2015)
	3	at Vanderbilt (Nov 14, 2015)
Interceptions By	2	vs UL Lafayette (Sep 05, 2015)
Punts	7	at Georgia (Nov 07, 2015)
Punting Avg	45.5	vs UL Lafayette (Sep 05, 2015)
Long Punt	53	at Georgia (Nov 07, 2015)
Punts inside 20	2	vs Florida (Sep 19, 2015)
	2	vs Missouri (Sep 26, 2015)
	2	at Mississippi State (Oct 24, 2015)
Long Punt Return	19	vs Eastern Kentucky (Oct 03, 2015)





OPPONENT INDIVIDUAL GAME HIGHS

Rushes	33	Ralph Webb, at Vanderbilt (Nov 14, 2015)
Yards Rushing	165	Sony Michel, at Georgia (Nov 07, 2015)
TD Rushes	3	Dak Prescott, at Mississippi State (Oct 24, 2015)
Long Rush	63	Kamara, A., vs Tennessee (Oct 31, 2015)
Pass attempts	37	Haack, Brooks, vs UL Lafayette (Sep 05, 2015)
Pass completions	25	Dak Prescott, at Mississippi State (Oct 24, 2015)
Yards Passing	348	Dak Prescott, at Mississippi State (Oct 24, 2015)
TD Passes	3	Dak Prescott, at Mississippi State (Oct 24, 2015)
Long Pass	75	Dobbs, J., vs Tennessee (Oct 31, 2015)
Receptions	9	Pharoh Cooper, at South Carolina (Sep 12, 2015)
Yards Receiving	154	Ricardo Louis, vs Auburn (Oct 15, 2015)
TD Receptions	2	BORDERS, Devin, vs Eastern Kentucky (Oct 03, 2015)
Long Reception	75	Malone, J., vs Tennessee (Oct 31, 2015)
Field Goals	3	Elliott Fry, at South Carolina (Sep 12, 2015)
	3	Daniel Carlson, vs Auburn (Oct 15, 2015)
Long Field Goal	52	Daniel Carlson, vs Auburn (Oct 15, 2015)
Punts	9	Tommy Openshaw, at Vanderbilt (Nov 14, 2015)
Punting Avg	47.7	Brice Ramsey, at Georgia (Nov 07, 2015)
Long Punt	55	Fatony, Corey, vs Missouri (Sep 26, 2015)
Punts inside 20	5	Fatony, Corey, vs Missouri (Sep 26, 2015)
Long Punt Return	84	Sutton, C., vs Tennessee (Oct 31, 2015)
Long Kickoff Return	100	Berry, Ev., vs Tennessee (Oct 31, 2015)
Tackles	14	Johnathan Ford, vs Auburn (Oct 15, 2015)
Sacks	2.0	Tovell, D., vs UL Lafayette (Sep 05, 2015)
	2.0	A. Mccalister, vs Florida (Sep 19, 2015)
	2.0	J. Bullard, vs Florida (Sep 19, 2015)
	2.0	Barnett, D., vs Tennessee (Oct 31, 2015)
	2.0	Caleb Azubike, at Vanderbilt (Nov 14, 2015)
Tackles For Loss	5.0	Tovell, D., vs UL Lafayette (Sep 05, 2015)
Interceptions	2	Taveze Calhoun, at Mississippi State (Oct 24, 2015)
	2	D. Sanders, at Georgia (Nov 07, 2015)
	2	Oren Burks, at Vanderbilt (Nov 14, 2015)





OPPONENT TEAM GAME HIGHS

Rushes	52	at Georgia (Nov 07, 2015)
Yards Rushing	300	at Georgia (Nov 07, 2015)
Yards Per Rush	5.8	vs Tennessee (Oct 31, 2015)
TD Rushes	4	vs UL Lafayette (Sep 05, 2015)
Pass attempts	41	vs UL Lafayette (Sep 05, 2015)
Pass completions	26	vs UL Lafayette (Sep 05, 2015)
	26	at Mississippi State (Oct 24, 2015)
Yards Passing	382	at Mississippi State (Oct 24, 2015)
Yards Per Pass	10.6	at Mississippi State (Oct 24, 2015)
TD Passes	3	at Mississippi State (Oct 24, 2015)
Total Plays	88	vs UL Lafayette (Sep 05, 2015)
Total Offense	586	at Mississippi State (Oct 24, 2015)
Yards Per Play	8.1	at Mississippi State (Oct 24, 2015)
Points	52	vs Tennessee (Oct 31, 2015)
Sacks By	6	vs Florida (Sep 19, 2015)
First Downs	30	at Mississippi State (Oct 24, 2015)
Penalties	10	vs Florida (Sep 19, 2015)
Penalty Yards	77	vs Eastern Kentucky (Oct 03, 2015)
Turnovers	4	vs UL Lafayette (Sep 05, 2015)
Interceptions By	3	at Mississippi State (Oct 24, 2015)
Punts	9	at Vanderbilt (Nov 14, 2015)
Punting Avg	46.8	at Georgia (Nov 07, 2015)
Long Punt	55	vs Missouri (Sep 26, 2015)
Punts inside 20	5	vs Missouri (Sep 26, 2015)
Long Punt Return	84	vs Tennessee (Oct 31, 2015)



2015 Kentucky Football Kentucky Red-Zone Results (as of Nov 14, 2015) All games



Kentucky Inside Opponent Red-Zone

				Times	Times	Total		Rush	Pass	FGs		Failed	to sco	re inside	RZ	
Date	Opponent		Score	In RZ	Scored	Pts	TDs	TDs	TDs	Made	FGA	Down	Int	Fumb	Half	Game
Sep 05, 2015	UL LAFAYETTE	W	40-33	3	3	16	2	1	1	1	0	0	0	0	0	0
Sep 12, 2015	at South Carolina	W	26-22	4	4	24	3	3	0	1	0	0	0	0	0	0
Sep 19, 2015	FLORIDA	L	9-14	2	2	6	0	0	0	2	0	0	0	0	0	0
Sep 26, 2015	MISSOURI	W	21-13	3	3	21	3	1	2	0	0	0	0	0	0	0
Oct 03, 2015	EASTERN KENTUCKY	W	34-27	3	3	21	3	2	1	0	0	0	0	0	0	0
Oct 15, 2015	AUBURN	L	27-30	6	5	27	3	3	0	2	0	0	1	0	0	0
Oct 24, 2015	at Mississippi State	L	16-42	3	2	10	1	1	0	1	0	0	0	0	1	0
Oct 31, 2015	TENNESSEE	L	21-52	2	1	7	1	1	0	0	0	1	0	0	0	0
Nov 07, 2015	at Georgia	L	3-27	1	1	3	0	0	0	1	0	0	0	0	0	0
Nov 14, 2015	at Vanderbilt	L	17-21	6	3	17	2	1	1	1	1	1	1	0	0	0
	Totals			33	27	152	18	13	5	9	1	2	2	0	1	0
	27 of 22 (01 00/)															

27 of 33 (81.8%)

Opponents Inside Kentucky Red-Zone

				Times	Times	Total		Rush	Pass	FGs		Failed	to sco	re inside	RZ	
Date	Opponent		Score	In RZ	Scored	Pts	TDs	TDs	TDs	Made	FGA	Down	Int	Fumb	Half	Game
Sep 05, 2015	UL LAFAYETTE	W	40-33	2	2	10	1	1	0	1	0	0	0	0	0	0
Sep 12, 2015	at South Carolina	W	26-22	5	4	16	1	1	0	3	1	0	0	0	0	0
Sep 19, 2015	FLORIDA	L	9-14	4	2	14	2	2	0	0	1	0	1	0	0	0
Sep 26, 2015	MISSOURI	W	21-13	2	2	10	1	0	1	1	0	0	0	0	0	0
Oct 03, 2015	EASTERN KENTUCKY	W	34-27	6	4	27	4	2	2	0	0	1	0	0	1	0
Oct 15, 2015	AUBURN	L	27-30	5	5	27	3	3	0	2	0	0	0	0	0	0
Oct 24, 2015	at Mississippi State	L	16-42	8	6	42	6	3	3	0	1	1	0	0	0	0
Oct 31, 2015	TENNESSEE	L	21-52	4	2	14	2	2	0	0	0	0	0	1	1	0
Nov 07, 2015	at Georgia	L	3-27	5	4	20	2	1	1	2	0	1	0	0	0	0
Nov 14, 2015	at Vanderbilt	L	17-21	2	1	7	1	0	1	0	0	1	0	0	0	0
	Totals			43	32	187	23	15	8	9	3	4	1	1	2	0
	32 of 43 (74.4%)															



2015 Kentucky Football Kentucky By-Quarter Statistics (as of Nov 14, 2015) All games



3rd-Down Conversions

Date	Opponent		Score	Overa	all	1st O	tr	2nd C	0tr	3rd C	ltr	4th Q	tr	Overti	ime
Sep 05, 2015	UL LAFAYETTE	W	40-33	5-14	35.7	2-3	66.7	2-5	40.0	1-4	25.0	0-2	0.0		
Sep 12, 2015	at South Carolina	W	26-22	4-14	28.6	1-3	33.3	2-4	50.0	0-3	0.0	1-4	25.0		
Sep 19, 2015	FLORIDA	L	9-14	6-18	33.3	3-5	60.0	0-2	0.0	2-5	40.0	1-6	16.7		
Sep 26, 2015	MISSOURI	W	21-13	9-14	64.3	1-2	50.0	5-6	83.3	0-2	0.0	3-4	75.0		
Oct 03, 2015	EASTERN KENTUCKY	W	34-27	7-16	43.8	3-5	60.0	1-3	33.3	0-2	0.0	2-5	40.0	1-1	100.0
Oct 15, 2015	AUBURN	L	27-30	5-13	38.5	1-2	50.0	2-4	50.0	2-5	40.0	0-2	0.0		
Oct 24, 2015	at Mississippi State	L	16-42	8-16	50.0	1-3	33.3	4-8	50.0	0-1	0.0	3-4	75.0		
Oct 31, 2015	TENNESSEE	L	21-52	2-13	15.4	0-3	0.0	2-6	33.3	0-2	0.0	0-2	0.0		
Nov 07, 2015	at Georgia	L	3-27	3-12	25.0	1-4	25.0	1-3	33.3	0-3	0.0	1-2	50.0		
Nov 14, 2015	at Vanderbilt	L	17-21	4-16	25.0	2-6	33.3	1-4	25.0	0-2	0.0	1-4	25.0		
	Kentucky			53-146	36.3	15-36	41.7	20-45	44.4	5-29	17.2	12-35	34.3	1-1	100.0
	Opponents			60-146	41.1	19-42	45.2	16-35	45.7	11-30	36.7	14-38	36.8	0-1	0.0

4th-Down Conversions

Date	Opponent		Score	Over	all	1st C	<u>D</u> tr	2nd (⊇tr	3rd (Ωtr	4th C	2tr	Overtir	ne
Sep 05, 2015	UL LAFAYETTE	W	40-33	1-1	100.0	0-0	0.0	0-0	0.0	0-0	0.0	1-1	100.0		
Sep 12, 2015	at South Carolina	W	26-22	2-2	100.0	1-1	100.0	1-1	100.0	0-0	0.0	0-0	0.0		
Sep 19, 2015	FLORIDA	L	9-14	2-3	66.7	0-0	0.0	0-0	0.0	1-1	100.0	1-2	50.0		
Sep 26, 2015	MISSOURI	W	21-13	0-0	0.0	0-0	0.0	0-0	0.0	0-0	0.0	0-0	0.0		
Oct 03, 2015	EASTERN KENTUCKY	W	34-27	2-2	100.0	0-0	0.0	0-0	0.0	1-1	100.0	1-1	100.0	0-0	0.0
Oct 15, 2015	AUBURN	L	27-30	1-2	50.0	0-0	0.0	0-0	0.0	1-1	100.0	0-1	0.0		
Oct 24, 2015	at Mississippi State	L	16-42	0-0	0.0	0-0	0.0	0-0	0.0	0-0	0.0	0-0	0.0		
Oct 31, 2015	TENNESSEE	L	21-52	2-3	66.7	0-0	0.0	2-2	100.0	0-0	0.0	0-1	0.0		
Nov 07, 2015	at Georgia	L	3-27	0-1	0.0	0-0	0.0	0-0	0.0	0-1	0.0	0-0	0.0		
Nov 14, 2015	at Vanderbilt	L	17-21	1-3	33.3	1-2	50.0	0-1	0.0	0-0	0.0	0-0	0.0		
	Kentucky			11-17	64.7	2-3	66.7	3-4	75.0	3-4	75.0	3-6	50.0	0-0	0.0
	Opponents			11-18	61.1	4-5	80.0	2-3	66.7	1-2	50.0	4-7	57.1	0-1	0.0

Time of Possession

Date	Opponent		Score	Overall	1st Qtr	2nd Qtr	3rd Qtr	4th Qtr	Overtime
Sep 05, 2015	UL LAFAYETTE	W	40-33	22:55	5:25	5:40	7:12	4:38	
Sep 12, 2015	at South Carolina	W	26-22	31:48	8:11	9:14	7:22	7:01	
Sep 19, 2015	FLORIDA	L	9-14	28:07	9:11	3:22	9:24	6:10	
Sep 26, 2015	MISSOURI	W	21-13	31:02	6:02	9:39	6:42	8:39	
Oct 03, 2015	EASTERN KENTUCKY	W	34-27	28:45	9:55	4:44	6:19	7:47	0:00
Oct 15, 2015	AUBURN	L	27-30	30:33	6:50	6:04	10:36	7:03	
Oct 24, 2015	at Mississippi State	L	16-42	32:51	7:37	9:19	8:14	7:41	
Oct 31, 2015	TENNESSEE	L	21-52	30:17	5:17	9:52	9:59	5:09	
Nov 07, 2015	at Georgia	L	3-27	22:24	5:40	6:33	5:33	4:38	
Nov 14, 2015	at Vanderbilt	L	17-21	29:03	8:17	9:00	4:26	7:20	
	Kentucky		Total	287:45	72:25	73:27	75:47	66:06	0:00
			Avg.	28:46	7:14	7:20	7:34	6:36	0:00
	Opponents		Total	312:11	77:35	76:29	74:13	83:54	0:00
			Avg.	31:13	7:45	7:38	7:25	8:23	0:00



2015 Kentucky Football Kentucky - "Money" Plays [Yardlines 1 to 99]



Money plays are defined as plays resulting in first down or a touchdown

MONEY RUSHERS	1st	TD	No.	Att
Stanley Williams	27	3	29	98
Jojo Kemp	20	3	21	82
Pátrick Tówles	14	5	17	46
Mikel Horton	13	3	15	65
Sihiem King	3	0	3	6
Drew Barker	2	0	2	7
TOTALS	79	14	87	313

MONEY RECEPTIONS	1st	TD	No.	Rec
Dorian Baker	24	3	26	52
Garrett Johnson	25	2	25	52 39 25 18
Jeff Badet	15	2	15	25
Blake Bone	7	1	8	18
C.J. Conrad	6	1	7	14
Mikel Horton	4	0	4	7
Ryan Timmons	2	1	3	8
Stanley Williams Charles Walker	3	0	3	12
Charles Walker	2	0	2	5
Jojo Kemp Alexander Montgomery	1	0	1	4
Alexander Montgomery	1	0	1	3
TOTALS	90	10	95	193

1ST DOWN MONEY RUSHERS	1st	TD	No.	Att
Stanley Williams	11	2	12	54
Mikel Horton	5	1	6	36 34
Jojo Kemp	2	0	2	34
Sihiem King	1	0	1	2
Patrick Towles	1	0	1	14
Drew Barker	1	0	1	3
TOTALS	21	3	23	148

2ND DOWN MONEY RUSHERS	1st	TD	No.	Att
Jojo Kemp	12	3	13	35
Stanley Williams	9	1	10	34
Mikel Horton	5	2	6	22
Patrick Towles	2	2	3	15
Sihiem King	1	0	1	3
TOTALS	29	8	33	114

3RD DOWN MONEY RUSHERS	1st	TD	No.	Att
Patrick Towles	7	2	8	11
Stanley Williams	7	0	7	10
Jojo Kémp	5	0	5	11
Sihiem King	1	0	1	1
Mikel Horton	1	0	1	5
Drew Barker	1	0	1	2
TOTALS	22	2	23	41

4TH DOWN MONEY RUSHERS	1st	TD	No.	Att
Patrick Towles	4	1	5	6
Mikel Horton	2	0	2	2
Jojo Kemp	1	0	1	2
TOTALS	7	1	8	10

1ST DOWN MONEY RECEPTIONS	1st	TD	No.	Rec
Dorian Baker	11	2	13	26
Garrett Johnson	8	1	8	15
Jeff Badet	7	1	7	12
C.J. Conrad	2	1	3	6
Mikel Horton	2	0	2	4
Blake Bone	1	1	2	8
Stanley Williams	1	0	1	2
TOTALS	32	6	36	81

2ND DOWN

MONEY RECEPTIONS	1st	TD	No.	Rec
Garrett Johnson	7	0	7	13
Jeff Badet	5	0	5	7
Dorian Baker	4	0	4	14
Blake Bone	3	0	3	4
Ryan Timmons	1	1	2	3
Stanley Williams Charles Walker	2	0	2	8
	1	0	1	3
C.J. Conrad	1	0	1	5
Jojo Kemp	1	0	1	1
TOTALS	25	1	26	61

3RD DOWN

MONEY RECEPTIONS	1st	TD	No.	Rec
Garrett Johnson	9	1	9	10
Dorian Baker	7	0	7	10
Blake Bone	3	0	3	6
Jeff Badet	3	1	3	6
C.J. Conrad	3	0	3	3
Mikel Horton	2	0	2	3
Alexander Montgomery	1	0	1	1
Ryan Timmons	1	0	1	2
Charles Walker	1	0	1	2
TOTALS	30	2	30	47

4TH DOWN MONEY RECEPTIONS	1st	TD	No.	Rec
Dorian Baker	2	1	2	2
Garrett Johnson	1	0	1	1
TOTALS	3	1	3	4



2015 Kentucky Football **Kentucky - Long Plays**

Opponent



10-YARD PLUS PLAYS

10-YA Yds	RD PLU Type	IS PLAYS Player(s)
77*	FR	Cory Johnson
75*	Rush	Stanley Williams
66	Rush	Stanley Williams
60	Rush	Stanley Williams
60	KR	J.D. Harmon
48	KR	Sihiem King
45	Pass	Jeff Badet from Patrick Towles
43 42	Pass Pass	Jeff Badet from Patrick Towles Jeff Badet from Drew Barker
42 40	Pass Pass	Blake Bone from Patrick Towles
39*	Pass	Garrett Johnson from Patrick Towles
39	Pass	Garrett Johnson from Patrick Towles
39	KR	Sihiem King
38	Rush	Stanley Williams
38	Rush	Stanley Williams
37* 36*	Pass	Jeff Badet from Patrick Towles
30 36	Pass Pass	Jeff Badet from Patrick Towles Garrett Johnson from Patrick Towles
36	Pass	Ryan Timmons from Patrick Towles
35	Pass	Garrett Johnson from Patrick Towles
35*	Pass	Garrett Johnson from Patrick Towles
33	Rush	Patrick Towles
32	Pass	Dorian Baker from Patrick Towles
32	Rush	Jojo Kemp Sibiom King
31 30	KR KR	Sihiem King Sihiem King
29	KR	Sihiem King
29	Pass	Dorian Baker from Patrick Towles
28	Pass	Blake Bone from Patrick Towles
28	Pass	C.J. Conrad from Patrick Towles
28	Pass	Garrett Johnson from Patrick Towles
27 27	Pass Pass	Jeff Badet from Patrick Towles Garrett Johnson from Patrick Towles
27	rass KR	Sihiem King
27	Rush	Jojo Kemp
26	Pass	Garrett Johnson from Patrick Towles
25	Pass	Dorian Baker from Patrick Towles
25	Rush	Stanley Williams
25 24*	Rush	Stanley Williams
24 24	Pass Pass	C.J. Conrad from Patrick Towles Garrett Johnson from Patrick Towles
24	Rush	Stanley Williams
24	Pass	Garrett Johnson from Patrick Towles
23	Rush	Jojo Kemp
23	KR	J.D. Harmon
23	Pass	Garrett Johnson from Patrick Towles
23 22	Rush KR	Stanley Williams Sihiem King
22	KR	Sihiem King
22	Pass	Mikel Horton from Patrick Towles
22	Pass	C.J. Conrad from Patrick Towles
21	Rush	Patrick Towles
21 21	KR	Sihiem King
20	Rush Pass	Mikel Horton Dorian Baker from Patrick Towles
20	Pass	Charles Walker from Patrick Towles
20	KR	Sihiem King
20	Pass	Dorian Baker from Patrick Towles
20	Pass	Ryan Timmons from Patrick Towles
20 20	Rush	Stanley Williams Dorian Baker from Patrick Towles
20 19	Pass Pass	Garrett Johnson from Patrick Towles
19	Pass	Dorian Baker from Patrick Towles
19	Pass	Blake Bone from Patrick Towles
19	Pass	Garrett Johnson from Patrick Towles
19	Pass	Mikel Horton from Patrick Towles
19 19	PR	Ryan Timmons Sibiom King
19	KR Pass	Sihiem King Dorian Baker from Patrick Towles
18	Rush	Mikel Horton
18	Pass	Jeff Badet from Patrick Towles
18	KR	Sihiem King
18	Rush	Mikel Horton
18 17	Pass	Mikel Horton from Patrick Towles
17	Rush Rush	Stanley Williams Jojo Kemp
17	Ruon	oojo rionik

Tennessee UL Lafayette Vanderbilt
UL Lafayette Vanderbilt
Vanderbilt
A 1
Auburn
UL Lafayette
Missourí
Florida
South Carolina
Vanderbilt
Eastern Kentucky
Tennessee
Auburn
Vanderbilt
UL Lafayette
Vanderbilt
UL Lafayette
Eastern Kentucky
Auburn
UL Lafayette
Missouri
UL Lafayette
Florida
Eastern Kentucky
UL Lafayette
UL Lafayette
Vanderbilt
Missouri
UL Lafayette
UL Lafayette
Missouri
Missouri
Auburn
Aubuili
Georgia
Georgia
South Carolina
UL Lafayette
Missouri
Mississippi State
Mississippi State
South Carolina
Julii Garuina
Missouri
Missouri Missouri
Missouri Missouri South Carolina
Missouri Missouri South Carolina Missouri
Missouri Missouri South Carolina Missouri Vanderbilt
Missouri Missouri South Carolina Missouri Vanderbilt
Missouri Missouri South Carolina Missouri Vanderbilt Mississippi State
Missouri Missouri South Carolina Missouri Vanderbilt Mississippi State Auburn
Missouri Missouri South Carolina Missouri Vanderbilt Mississippi State Auburn
Missouri Missouri South Carolina Missouri Vanderbilt Mississippi State Auburn Florida
Missouri Missouri South Carolina Missouri Vanderbilt Mississippi State Auburn Florida South Carolina
Missouri Missouri South Carolina Missouri Vanderbilt Mississippi State Auburn Florida South Carolina Eastern Kentucky
Missouri Missouri South Carolina Missouri Vanderbilt Mississippi State Auburn Florida South Carolina Eastern Kentucky
Missouri Missouri South Carolina Missouri Vanderbilt Mississispi State Auburn Florida South Carolina Eastern Kentucky Eastern Kentucky
Missouri Missouri South Carolina Missouri Vanderbilt Mississispi State Auburn Florida South Carolina Eastern Kentucky Eastern Kentucky Mississippi State
Missouri Missouri South Carolina Missouri Vanderbilt Mississispi State Auburn Florida South Carolina Eastern Kentucky Eastern Kentucky Mississippi State
Missouri Missouri South Carolina Missouri Vanderbilt Mississippi State Auburn Florida South Carolina Eastern Kentucky Eastern Kentucky Mississippi State Tennessee
Missouri Missouri South Carolina Missouri Vanderbilt Mississippi State Auburn Florida South Carolina Eastern Kentucky Eastern Kentucky Mississippi State Tennessee Tennessee
Missouri Missouri South Carolina Missisouri Vanderbilt Mississispi State Auburn Florida South Carolina Eastern Kentucky Eastern Kentucky Mississippi State Tennessee Tennessee Tennessee
Missouri Missouri South Carolina Missouri Vanderbilt Mississippi State Auburn Florida South Carolina Eastern Kentucky Eastern Kentucky Mississippi State Tennessee Tennessee
Missouri Missouri South Carolina Missisouri Vanderbilt Mississispi State Auburn Florida South Carolina Eastern Kentucky Mississippi State Tennessee Tennessee Tennessee Florida
Missouri Missouri South Carolina Missouri Vanderbilt Mississippi State Auburn Florida South Carolina Eastern Kentucky Mississippi State Tennessee Tennessee Florida Auburn
Missouri Missouri South Carolina Missouri Vanderbilt Mississippi State Auburn Florida South Carolina Eastern Kentucky Mississippi State Tennessee Tennessee Florida Auburn Mississippi State
Missouri Missouri South Carolina Missouri Vanderbilt Mississippi State Auburn Florida South Carolina Eastern Kentucky Mississippi State Tennessee Tennessee Florida Auburn Mississippi State
Missouri Missouri South Carolina Missouri Vanderbilt Mississippi State Auburn Florida South Carolina Eastern Kentucky Mississippi State Tennessee Tennessee Florida Auburn Mississippi State South Carolina
Missouri Missouri South Carolina Missouri Vanderbilt Mississippi State Auburn Florida South Carolina Eastern Kentucky Eastern Kentucky Mississippi State Tennessee Tennessee Florida Auburn Mississippi State South Carolina Florida
Missouri Missouri South Carolina Missouri Vanderbilt Mississippi State Auburn Florida South Carolina Eastern Kentucky Eastern Kentucky Mississippi State Tennessee Tennessee Florida Auburn Mississippi State South Carolina Florida Mississippi State
Missouri Missouri South Carolina Missouri Vanderbilt Mississippi State Auburn Florida South Carolina Eastern Kentucky Eastern Kentucky Mississippi State Tennessee Tennessee Florida Auburn Mississippi State South Carolina Florida Mississippi State
Missouri Missouri South Carolina Missouri Vanderbilt Mississippi State Auburn Florida South Carolina Eastern Kentucky Mississippi State Tennessee Tennessee Florida Auburn Mississippi State South Carolina Florida Mississippi State Auburn Mississippi State Auburn Mississippi State Auburn
Missouri Missouri South Carolina Missouri Vanderbilt Mississippi State Auburn Florida South Carolina Eastern Kentucky Mississippi State Tennessee Tennessee Florida Auburn Mississippi State South Carolina Florida Mississippi State Auburn Mississippi State Auburn Mississippi State Auburn
Missouri Missouri South Carolina Missouri Vanderbilt Mississippi State Auburn Florida South Carolina Eastern Kentucky Mississippi State Tennessee Florida Auburn Mississippi State South Carolina Florida Mississippi State Auburn Mississippi State Auburn Mississippi State Auburn Mississippi State Auburn Mississippi State Auburn Mississippi State Georgia
Missouri Missouri South Carolina Missouri Vanderbilt Mississippi State Auburn Florida South Carolina Eastern Kentucky Mississippi State Tennessee Florida Auburn Mississippi State South Carolina Florida Mississippi State Auburn Mississippi State Auburn Mississippi State Auburn Mississippi State Auburn Mississippi State Auburn Mississippi State Georgia
Missouri Missouri South Carolina Missouri Vanderbilt Mississippi State Auburn Florida South Carolina Eastern Kentucky Mississippi State Tennessee Tennessee Florida Auburn Mississippi State South Carolina Florida Mississippi State Auburn Mississippi State Auburn Mississippi State Auburn Mississippi State Georgia Tennessee
Missouri Missouri South Carolina Missouri Vanderbilt Mississippi State Auburn Florida South Carolina Eastern Kentucky Mississippi State Tennessee Tennessee Florida Auburn Mississippi State South Carolina Florida Mississippi State Auburn Mississippi State Auburn Mississippi State Georgia Tennessee South Carolina
Missouri Missouri South Carolina Missouri Vanderbilt Mississippi State Auburn Florida South Carolina Eastern Kentucky Mississippi State Tennessee Tennessee Florida Auburn Mississippi State South Carolina Florida Mississippi State Auburn Mississippi State Auburn Mississippi State Georgia Tennessee South Carolina Tennessee
Missouri Missouri South Carolina Missouri Vanderbilt Mississippi State Auburn Florida South Carolina Eastern Kentucky Mississippi State Tennessee Tennessee Florida Auburn Mississippi State South Carolina Florida Mississippi State Auburn Mississippi State Auburn Mississippi State Georgia Tennessee South Carolina Tennessee
Missouri Missouri South Carolina Missouri Vanderbilt Mississippi State Auburn Florida South Carolina Eastern Kentucky Mississippi State Tennessee Florida Auburn Mississippi State South Carolina Florida Mississippi State Auburn Mississippi State Auburn Mississippi State Georgia Tennessee South Carolina Tennessee South Carolina Tennessee Eastern Kentucky
Missouri Missouri South Carolina Missouri Vanderbilt Mississippi State Auburn Florida South Carolina Eastern Kentucky Mississippi State Tennessee Tennessee Florida Auburn Mississippi State South Carolina Florida Mississippi State Georgia Tennessee South Carolina Tennessee South Carolina Tennessee South Carolina Tennessee Eastern Kentucky UL Lafayette
Missouri Missouri South Carolina Missouri Vanderbilt Mississippi State Auburn Florida South Carolina Eastern Kentucky Eastern Kentucky Mississippi State Tennessee Tennessee Florida Auburn Mississippi State South Carolina Florida Mississippi State Auburn Mississippi State Georgia Tennessee South Carolina Tennessee South Carolina Tennessee South Carolina Tennessee Eastern Kentucky UL Lafayette Vanderbilt
Missouri Missouri South Carolina Missouri Vanderbilt Mississippi State Auburn Florida South Carolina Eastern Kentucky Mississippi State Tennessee Florida Auburn Mississippi State South Carolina Florida Mississippi State Auburn Mississippi State Georgia Tennessee South Carolina Tennessee South Carolina Tennessee South Carolina Tennessee Eastern Kentucky UL Lafayette Vanderbilt Georgia
Missouri Missouri South Carolina Missouri Vanderbilt Mississippi State Auburn Florida South Carolina Eastern Kentucky Mississippi State Tennessee Florida Auburn Mississippi State South Carolina Florida Mississippi State Auburn Mississippi State Georgia Tennessee South Carolina Tennessee South Carolina Tennessee South Carolina Tennessee Eastern Kentucky UL Lafayette Vanderbilt Georgia
Missouri Missouri South Carolina Missouri Vanderbilt Mississippi State Auburn Florida South Carolina Eastern Kentucky Eastern Kentucky Mississippi State Tennessee Florida Auburn Mississippi State South Carolina Florida Mississippi State Auburn Mississippi State Georgia Tennessee South Carolina Tennessee South Carolina Tennessee Eastern Kentucky UL Lafayette Vanderbilt Georgia South Carolina
Missouri Missouri South Carolina Missouri Vanderbilt Mississippi State Auburn Florida South Carolina Eastern Kentucky Eastern Kentucky Mississippi State Tennessee Florida Auburn Mississippi State South Carolina Florida Mississippi State Auburn Mississippi State Georgia Tennessee South Carolina Tennessee South Carolina Tennessee South Carolina Tennessee Eastern Kentucky UL Lafayette Vanderbilt Georgia South Carolina Auburn
Missouri Missouri South Carolina Missouri Vanderbilt Mississippi State Auburn Florida South Carolina Eastern Kentucky Eastern Kentucky Mississippi State Tennessee Tennessee Florida Auburn Mississippi State South Carolina Florida Mississippi State Auburn Mississippi State Georgia Tennessee South Carolina Tennessee Eastern Kentucky UL Lafayette Vanderbilt Georgia South Carolina Auburn Tennessee
Missouri Missouri South Carolina Missouri Vanderbilt Mississippi State Auburn Florida South Carolina Eastern Kentucky Eastern Kentucky Mississippi State Tennessee Tennessee Florida Auburn Mississippi State South Carolina Florida Mississippi State Auburn Mississippi State Georgia Tennessee South Carolina Tennessee Eastern Kentucky UL Lafayette Vanderbilt Georgia South Carolina Auburn Tennessee
Missouri Missouri South Carolina Missouri Vanderbilt Mississippi State Auburn Florida South Carolina Eastern Kentucky Eastern Kentucky Mississippi State Tennessee Florida Auburn Mississippi State South Carolina Florida Mississippi State South Carolina Florida Mississippi State Georgia Tennessee South Carolina Tennessee Eastern Kentucky UL Lafayette Vanderbilt Georgia South Carolina Auburn Tennessee Eastern Kentucky UL Lafayette Vanderbilt Georgia South Carolina Auburn Tennessee Eastern Kentucky
Missouri Missouri South Carolina Missouri Vanderbilt Mississippi State Auburn Florida South Carolina Eastern Kentucky Eastern Kentucky Mississippi State Tennessee Tennessee Florida Auburn Mississippi State South Carolina Florida Mississippi State Georgia Tennessee South Carolina Tennessee Eastern Kentucky UL Lafayette Vanderbilt Georgia South Carolina Tennessee Eastern Kentucky UL Lafayette Vanderbilt Georgia South Carolina Tennessee Eastern Kentucky UL Lafayette Vanderbilt Georgia South Carolina Auburn Tennessee Eastern Kentucky Florida
Missouri Missouri South Carolina Missouri Vanderbilt Mississippi State Auburn Florida South Carolina Eastern Kentucky Eastern Kentucky Mississippi State Tennessee Florida Auburn Mississippi State South Carolina Florida Mississippi State South Carolina Florida Mississippi State Georgia Tennessee South Carolina Tennessee Eastern Kentucky UL Lafayette Vanderbilt Georgia South Carolina Auburn Tennessee Eastern Kentucky UL Lafayette Vanderbilt Georgia South Carolina Auburn Tennessee Eastern Kentucky

Long Plays By Yards	No.	1	D					
100+	0		0					
90-99	0		0					
80-89	0		0					
70-79	2 3		2					
60-69 F0 F0	3 0		0 0					
50-59 40-49	0 5		0					
30-39	16		4					
20-29	35		1					
		-						
Long Plays By Type	No.		<u>D</u>					
Rushing	16		1					
Passing	32		5					
Punt returns	0		0					
Kick returns	12 0		0 0					
Interceptions Fumble returns	1		1					
Other	0		0					
TOTAL	61		7					
	VED							
10-YARD PLUS BY PLA Player	YER No.	TD	R	Р	KR	PR	IR	FR
Player	No.							<u>FR</u> 0
Player Garrett Johnson		TD 2 1	R 0 22	P 25 2	KR 0 0	PR 0 0	IR 0 0	FR 0 0
Player Garrett Johnson Stanley Williams Dorian Baker	No. 25 24 22	2	0	25	0	0	0	0
Player Garrett Johnson Stanley Williams Dorian Baker Sihiem King	No. 25 24 22 21	2 1 0 0	0 22 0 2	25 2 22 0	0 0 0 19	0 0 0 0	0 0 0 0	0 0 0 0
Player Garrett Johnson Stanley Williams Dorian Baker Sihiem King Jeff Badet	No. 25 24 22 21 14	2 1 0 2	0 22 0 2 0	25 2 22 0 14	0 0 0 19 0	0 0 0 0 0	0 0 0 0 0	0 0 0 0 0
Player Garrett Johnson Stanley Williams Dorian Baker Sihiem King Jeff Badet Mikel Horton	No. 25 24 22 21 14 12	2 1 0 2 1	0 22 0 2 0 8	25 2 22 0 14 4	0 0 19 0	0 0 0 0 0 0	0 0 0 0 0	0 0 0 0 0
Player Garrett Johnson Stanley Williams Dorian Baker Sihiem King Jeff Badet Mikel Horton Jojo Kemp	No. 25 24 22 21 14 12 9	2 1 0 2 1 0	0 22 0 2 0 8 9	25 2 22 0 14 4 0	0 0 19 0 0 0	0 0 0 0 0 0 0	0 0 0 0 0 0 0	0 0 0 0 0 0 0
Player Garrett Johnson Stanley Williams Dorian Baker Sihiem King Jeff Badet Mikel Horton Jojo Kemp Patrick Towles	No. 25 24 22 21 14 12 9 6	2 1 0 2 1 0 1	0 22 0 2 0 8 9 6	25 2 22 0 14 4 0 0	0 0 19 0 0 0 0	0 0 0 0 0 0 0 0	0 0 0 0 0 0 0 0	0 0 0 0 0 0 0 0
Player Garrett Johnson Stanley Williams Dorian Baker Sihiem King Jeff Badet Mikel Horton Jojo Kemp Patrick Towles Blake Bone	No. 25 24 22 21 14 12 9 6 6	2 1 0 2 1 0 1 0	0 22 0 2 0 8 9 6 0	25 2 22 0 14 4 0 0 6	0 0 19 0 0 0 0 0	0 0 0 0 0 0 0 0 0 0	0 0 0 0 0 0 0 0 0	0 0 0 0 0 0 0 0 0
Player Garrett Johnson Stanley Williams Dorian Baker Sihiem King Jeff Badet Mikel Horton Jojo Kemp Patrick Towles Blake Bone Ryan Timmons	No. 25 24 22 21 14 12 9 6 6 6	2 1 0 2 1 0 1 0 0	0 22 0 2 0 8 9 6 0 0	25 2 22 0 14 4 0 6 3	0 0 19 0 0 0 0 0 0	0 0 0 0 0 0 0 0 0 0 3	0 0 0 0 0 0 0 0 0 0	0 0 0 0 0 0 0 0 0 0
Player Garrett Johnson Stanley Williams Dorian Baker Sihiem King Jeff Badet Mikel Horton Jojo Kemp Patrick Towles Blake Bone Ryan Timmons C.J. Conrad	No. 25 24 22 21 14 12 9 6 6 6	2 1 0 2 1 0 1 0 0 1	0 22 0 2 0 8 9 6 0 0 0	25 2 22 0 14 4 0 6 3 5	0 0 19 0 0 0 0 0 0 0 0	0 0 0 0 0 0 0 0 0 0 3 0	0 0 0 0 0 0 0 0 0 0 0 0	0 0 0 0 0 0 0 0 0 0 0 0 0
Player Garrett Johnson Stanley Williams Dorian Baker Sihiem King Jeff Badet Mikel Horton Jojo Kemp Patrick Towles Blake Bone Ryan Timmons	No. 25 24 22 21 14 12 9 6 6 6	2 1 0 2 1 0 1 0 0	0 22 0 2 0 8 9 6 0 0 0 0 0	25 2 22 0 14 4 0 6 3	0 0 19 0 0 0 0 0 0	0 0 0 0 0 0 0 0 0 0 3	0 0 0 0 0 0 0 0 0 0	0 0 0 0 0 0 0 0 0 0
Player Garrett Johnson Stanley Williams Dorian Baker Sihiem King Jeff Badet Mikel Horton Jojo Kemp Patrick Towles Blake Bone Ryan Timmons C.J. Conrad Charles Walker	No. 25 24 22 21 14 12 9 6 6 6	2 1 0 2 1 0 1 0 1 0 1 0	0 22 0 2 0 8 9 6 0 0 0	25 2 22 0 14 4 0 6 3 5 3	0 0 19 0 0 0 0 0 0 0 0 2	0 0 0 0 0 0 0 0 0 0 3 0 0	0 0 0 0 0 0 0 0 0 0 0 0 0	
Player Garrett Johnson Stanley Williams Dorian Baker Sihiem King Jeff Badet Mikel Horton Jojo Kemp Patrick Towles Blake Bone Ryan Timmons C.J. Conrad Charles Walker Drew Barker J.D. Harmon Alexander Montgomery	No. 25 24 22 21 14 12 9 6 6 6 6 5 3 2 2 2 2 2	2 1 0 2 1 0 1 0 0 1 0 0 0 0 0	0 22 0 2 0 8 9 6 0 0 0 0 0 0 0 0 0 0	$\begin{array}{c} 25\\ 2\\ 22\\ 0\\ 14\\ 4\\ 0\\ 6\\ 3\\ 5\\ 3\\ 0\\ 0\\ 1\end{array}$	0 0 19 0 0 0 0 0 0 0 0 0 2 1	0 0 0 0 0 0 0 0 0 0 0 0 0 0 0 0 0 0	0 0 0 0 0 0 0 0 0 0 0 0 0 0 0 0 0 0 0	
Player Garrett Johnson Stanley Williams Dorian Baker Sihiem King Jeff Badet Mikel Horton Jojo Kemp Patrick Towles Blake Bone Ryan Timmons C.J. Conrad Charles Walker Drew Barker J.D. Harmon Alexander Montgomery Cory Johnson	No. 25 24 22 21 14 12 9 6 6 6 6 6 5 3 2 2 2 2 2 1	2 1 0 2 1 0 1 0 0 1 0 0 0 0 1	0 22 0 2 0 8 9 6 0 0 0 0 0 0 0 0 0 0	$\begin{array}{c} 25\\ 2\\ 22\\ 0\\ 14\\ 4\\ 0\\ 6\\ 3\\ 5\\ 3\\ 0\\ 0\\ 1\\ 0\end{array}$	0 0 19 0 0 0 0 0 0 0 0 0 0 0 2 1 0	0 0 0 0 0 0 0 0 0 0 0 0 0 0 0 0 0 0 0	0 0 0 0 0 0 0 0 0 0 0 0 0 0 0 0 0 0 0	0 0 0 0 0 0 0 0 0 0 0 0 0 0 0 0 0 0 1
Player Garrett Johnson Stanley Williams Dorian Baker Sihiem King Jeff Badet Mikel Horton Jojo Kemp Patrick Towles Blake Bone Ryan Timmons C.J. Conrad Charles Walker Drew Barker J.D. Harmon Alexander Montgomery	No. 25 24 22 21 14 12 9 6 6 6 6 5 3 2 2 2 2 2	2 1 0 2 1 0 1 0 0 1 0 0 0 0 0	0 22 0 2 0 8 9 6 0 0 0 0 0 0 0 0 0 0	$\begin{array}{c} 25\\ 2\\ 22\\ 0\\ 14\\ 4\\ 0\\ 6\\ 3\\ 5\\ 3\\ 0\\ 0\\ 1\end{array}$	0 0 19 0 0 0 0 0 0 0 0 0 2 1	0 0 0 0 0 0 0 0 0 0 0 0 0 0 0 0 0 0	0 0 0 0 0 0 0 0 0 0 0 0 0 0 0 0 0 0 0	

LONG PLAYS BY THE NUMBERS

LONGEST PLAYS OF THE YEAR

Rushing

75 Stanley Williams vs UL Lafayette (9/5/2015)

Rushing Touchdown 75 Stanley Williams vs UL Lafayette (9/5/2015)

Passing 45 Jeff Badet from Patrick Towles vs Florida (9/19/2015)

Passing Touchdown 39 Garrett Johnson from Patrick Towles vs Tennessee (10/31/2015)

Punt Return

19 Ryan Timmons vs Eastern Kentucky (10/3/2015)

Kick Return

60 J.D. Harmon vs UL Lafayette (9/5/2015)

Interception Return

Chris Westry vs South Carolina (9/12/2015) 3

Fumble Return

77 Cory Johnson vs Tennessee (10/31/2015)

Punt

53 Landon Foster vs Georgia (11/7/2015)

Field Goal

48 Austin MacGinnis vs Mississippi State (10/24/2015)

Yds	Туре	Player(s)
17	Rush	Stanley Williams
17	Pass	Dorian Baker from Patrick Towles
17	Pass	Garrett Johnson from Patrick Towles
17 17	Rush KR	Drew Barker
16	Pass	Sihiem King Garrett Johnson from Patrick Towles
16	PR	Ryan Timmons
16	KR	Síhiem King
16	Pass	Jeff Badet from Patrick Towles
16 16	Pass Rush	Dorian Baker from Patrick Towles Sihiem King
16	KR	Sihiem King
16	Pass	Garrett Johnson from Patrick Towles
16	KR	Alexander Montgomery
15 15	Pass	Garrett Johnson from Patrick Towles Dorian Baker from Patrick Towles
15	Pass Rush	Stanley Williams
15	Pass	Garrett Johnson from Patrick Towles
15	Pass	Garrett Johnson from Patrick Towles
15	Pass	Jeff Badet from Patrick Towles
14 14	Pass Rush	Stanley Williams from Patrick Towles Stanley Williams
14	Pass	Jeff Badet from Patrick Towles
14	Pass	Dorian Baker from Patrick Towles
14	Pass	Dorian Baker from Patrick Towles
14 14	Rush KR	Stanley Williams
14 14*	Rush	Sihiem King Patrick Towles
14	Rush	Jojo Kemp
13	Pass	Dorian Baker from Patrick Towles
13	Pass	C.J. Conrad from Patrick Towles
13 13	Pass Pass	Ryan Timmons from Patrick Towles Mikel Horton from Patrick Towles
13	Rush	Jojo Kemp
13	Pass	Jeff Badet from Patrick Towles
13	Pass	Dorian Baker from Patrick Towles
13 13	Pass Pass	Dorian Baker from Patrick Towles Dorian Baker from Patrick Towles
13	Rush	Stanley Williams
13	Rush	Stanley Williams
13	Rush	Stanley Williams
13 13	Pass Rush	Dorian Baker from Patrick Towles Patrick Towles
12	Pass	Charles Walker from Patrick Towles
12	Pass	Garrett Johnson from Patrick Towles
12	Pass	Charles Walker from Patrick Towles
12 12	KR PR	Sihiem King Ryan Timmons
12	Rush	Mikel Horton
12	Rush	Sihiem King
12	Pass	Jeff Badet from Patrick Towles
12 12	Pass Pass	Garrett Johnson from Patrick Towles Garrett Johnson from Patrick Towles
12*	Rush	Mikel Horton
12	Rush	Patrick Towles
11	Pass	Dorian Baker from Patrick Towles
11 11	KR Pass	Sihiem King Jeff Badet from Drew Barker
11	Rush	Stanley Williams
11	Rush	Jojo Kemp
11	Pass	Dórian Baker from Patrick Towles
11 11	Pass Pass	Blake Bone from Patrick Towles C.J. Conrad from Patrick Towles
11	KR	Sihiem King
11	Pass	Blake Bone from Patrick Towles
11	Rush	Patrick Towles
11 11	Rush Rush	Stanley Williams Mikel Horton
11	Pass	Dorian Baker from Patrick Towles
11	Pass	Garrett Johnson from Patrick Towles
11	Pass	Jeff Badet from Patrick Towles
10 10	Pass Rush	Alexander Montgomery from Drew Barker Mikel Horton
10	Rush	Drew Barker
10	Pass	Blake Bone from Patrick Towles
10	Pass	Stanley Williams from Patrick Towles
10 10	Pass Rush	Dorian Baker from Patrick Towles Mikel Horton
10	Rush	Jojo Kemp
10	Rush	Jojo Kemp
10	Pass	Garrett Johnson from Patrick Towles
10 10	Pass Rush	Garrett Johnson from Patrick Towles Stanley Williams
UU.	ווכוונו	

Opponent South Carolina Auburn Mississippi State Vanderbilt UL Lafayette Auburn UL Lafayette Tennessee Georgia South Carolina Mississippi State Florida Mississippi State Mississippi State Georgia Eastern Kentucky Mississippi State UL Lafayette Auburn Tennessee Mississippi State Mississippi State Auburn Mississippi State South Carolina Florida Georgia Missouri Vanderbilt Eastern Kentucky Mississippi State Tennessee Florida Tennessee Tennessee Tennessee Auburn Mississippi State Auburn Vanderbilt South Carolina Florida Auburn Eastern Kentucky Auburn UL Lafayette Georgia Georgia South Carolina Mississippi State Auburn Auburn Mississippi State UL Lafayette Auburn Mississippi State Mississippi State Mississippi State Missouri Florida UL Lafayette Auburn Auburn South Carolina Eastern Kentucky South Carolina UL Lafayette Tennessee Tennessee Tennessee Eastern Kentucky Mississippi State UL Lafayette Mississippi State Eastern Kentucky South Carolina UL Lafayette Tennessee Missouri Missouri Florida Mississippi State Vanderh





Josh Allen

TACKLES	g	ua	а	total	tfl	pd	ff	fr	blk (qbh
2015	10	0	1	1	0.0-0	1	0	0	0	0
TOTAL	10	0	1	1	0.0-0	1	0	0	0	0

Jeff Badet

RECEIVING	g	rec	yards	td	long	rec/g	g av	/g/c	а	vg/g	
2013	9	22	285	1	56	2.4	1 1	3.0		31.7	
2014	1	0	0	0	0	0.0)	0.0		0.0	
2015	10	25	391	2	45	2.5	51	5.6		39.1	
TOTAL	20	47	676	3	56	2.3	31	4.4	:	33.8	
SCORING	g	td r	rush	rcv	ret p	oat 2pa	t fo	1	total	av	/g/g
2013	9	1	0	1	0	0 0) ()	6	,	0.7
2014	1	0	0	0	0	0 0) ()	0		0.0
2015	10	2	0	2	0	0 0) ()	12		1.2
TOTAL	20	3	0	3	0	0 0) ()	18)	0.9
ALL PURPOSE	g	rush	rcv	pr	kr	ir	total	a١	/g/g	l.	
<u>ALL PURPOSE</u> 2013	<u>g</u> 9	rush 0	<u>rcv</u> 285	<u>рг</u> О	<u>kr</u>	ir O	total 285		<mark>/g/</mark> g 31.7	-	
2013	9	0	285	0	0	0	285	3	31.7		
2013 2014	9 1	0 0	285 0	0	0 0	0 0	285 0	3	31.7 0.0		
2013 2014 2015	9 1 10	0 0 0	285 0 391	0 0 0	0 0 0	0 0 0	285 0 391	3	31.7 0.0 39.1		
2013 2014 2015	9 1 10	0 0 0	285 0 391	0 0 0	0 0 0	0 0 0	285 0 391	3	31.7 0.0 39.1		<u> bh</u>
2013 2014 2015 TOTAL	9 1 10 20	0 0 0 0	285 0 391 676	0 0 0 0	0 0 0	0 0 0 0	285 0 391 676	(1) (1) (1) (1) (1) (1) (1) (1) (1) (1)	31.7 0.0 39.1 33.8		<u>lbh</u> 0
2013 2014 2015 TOTAL TACKLES	9 1 10 20 g	0 0 0 0	285 0 391 676 a	0 0 0 0	0 0 0 0	0 0 0 0 tfl	285 0 391 676 pd	3 3 ff	31.7 0.0 39.1 33.8 fr	blk q	
2013 2014 2015 TOTAL <u>TACKLES</u> 2013	9 1 10 20 g 9	0 0 0 <u>ua</u> 1	285 0 391 676 a 0	0 0 0 tot	0 0 0 al	0 0 0 tfl 0.0-0	285 0 391 676 pd	3 3 ff 0	31.7 0.0 39.1 33.8 <u>fr</u> 0	blk q 0	0
2013 2014 2015 TOTAL <u>TACKLES</u> 2013 2014	9 1 10 20 g 9 1	0 0 0 <u>ua</u> 1	285 0 391 676 a 0 0	0 0 0 tot	0 0 0 al 1	0 0 0 tfl 0.0-0 0.0-0	285 0 391 676 pd 0	3 3 ff 0 0	31.7 0.0 39.1 33.8 <u>fr</u> 0 0	bik g 0	0 0

Derrick Baity

TACKLES	g	ua	а	total	tfl	pd	ff	fr	blk	qbh
2015	10	12	5	17	1.0-1	0	0	0	0	0
TOTAL	10	12	5	17	1.0-1	0	0	0	0	0





Dorian Baker

RECEIVING	g	rec	yards	td	long	rec/g	g av	g/c	a	/g/g	
2014	10	19	199	1	33	1.9	91	0.5	-	19.9	
2015	10	52	514	3	32	5.2	2	9.9	Ę	51.4	
TOTAL	20	71	713	4	33	3.5	5 1	0.0	3	35.7	
SCORING	g	td i	rush i	rcv	ret p	oat 2pa	t fg	, t	otal	av	/g/g
2014	10	1	0	1	0	0 0) ()	6		0.6
2015	10	3	0	3	0	0 0) ()	18		1.8
TOTAL	20	4	0	4	0	0 0) C)	24		1.2
ALL PURPOSE	g	rush	rcv	pr	kr	ir	total	av	′g∕g		
2014	10	0	199	0	0	0	199	1	9.9		
2015	10	0	514	0	0	0	514	5	1.4		
TOTAL	20	0	713	0	0	0	713	3	5.7		
TACKLES	g	ua	а	tot	al	tfl	pd	ff	fr	blk o	jbh
2014	10	0	0		0	0.0-0	0	0	0	0	0
2015	10	2	0		2	0.0-0	0	0	0	0	0
TOTAL	20	2	0		2	0.0-0	0	0	0	0	0

Drew Barker

RUSHING	g	att	yards	td	lo	ng	avg/c	avg	/g		
2015	3	7	46	0		17	6.6	15	.3		
TOTAL	3	7	46	0		17	6.6	15	.3		
PASSING	g	cmp-	att-int	ya	rds	td	long	pct	avg/p	avg/g	effic
2015	3	13-	19-2	1	07	1	42	68.4	5.6	35.7	112.0
TOTAL	3	13-	19-2	1	07	1	42	68.4	5.6	35.7	112.0
TOTAL OFFENSE	g	rush	pass	tota	I	avg/g	L				
2015	3	46	107	153	3	51.0)				
TOTAL	3	46	107	153	3	51.0)				
ALL PURPOSE	g	rush	rcv	pr	kr	ir	tota	al av	g/g		
2015	3	46	0	0	0	0	4	61	5.3		
TOTAL	3	46	0	0	0	0	4	6 1	5.3		

Daron Blaylock

TACKLES	g	ua	а	total	tfl	pd	ff	fr	blk (qbh
2012	11	9	5	14	0.0-0	2	0	0	0	0
2013	12	7	10	17	0.0-0	0	0	0	0	0
2014	10	5	2	7	0.0-0	0	0	0	0	0
2015	10	1	6	7	0.0-0	0	0	0	0	0
TOTAL	43	22	23	45	0.0-0	2	0	0	0	0





Blake Bone

RECEIVING	g	rec	yards	td	long	rec/	g av	rg∕c	a	vg/g	L
2014	11	14	194	2	36	1.	31	3.9	-	17.6)
2015	10	18	186	1	40	1.	81	0.3	-	18.6)
TOTAL	21	32	380	3	40	1.	5 1	1.9	-	18.1	
SCORING	g	td	rush	rcv	ret	pat 2pa	nt fg	1	total	а	vg/g
2014	11	2	0	2	0	0	0 0)	12		1.1
2015	10	1	0	1	0	0	0 0)	6		0.6
TOTAL	21	3	0	3	0	0	0 0)	18		0.9
ALL PURPOSE	g	rush	n rcv	, pr	kr	ir	total	a١	/g/g		
2014	11	0) 194	0	0	0	194	1	7.6		
2015	10	0) 186	0	0	0	186	1	8.6		
TOTAL	21	C	380	0	0	0	380	1	8.1		
TACKLES	g	ua	ı a	tot	al	tfl	pd	ff	fr	blk	qbh
2014	11	1	0)	1	0.0-0	0	0	0	0	0
2015	10	1	0)	1	0.0-0	0	0	0	0	0
TOTAL	21	2	2 0)	2	0.0-0	0	0	0	0	0

Will Thomas Collins

PARTICIPATION	g	
2015	10	No other statistics
TOTAL	10	No other statistics

C.J. Conrad

g	rec	yards	td	long		rec/g	avg	∣∕c av	g∕g
10	14	147	1	28		1.4	10	.5 1	4.7
10	14	147	1	28		1.4	10	.5 1	4.7
g	td	rush	rcv	ret	pat	2pat	fg	total	avg/g
10	1	0	1	0	0	0	0	6	0.6
10	1	0	1	0	0	0	0	6	0.6
g	rush	rcv	pr	kr		ir	total	avg/g	
10	0	147	0	0		0	147	14.7	
10	0	147	0	0		0	147	14.7	
	10 10 10 10 10 <u>g</u> 10	10 14 10 14 10 14 10 1 10 1 10 1 10 1 10	10 14 147 10 14 147 <u>g td rush</u> 10 1 0 10 1 0 <u>g rush rcv</u> 10 0 147	10 14 147 1 10 14 147 1 g td rush rcv 10 1 0 1 10 1 0 1 10 1 0 1 10 1 0 1 10 1 0 1 10 1 0 1 10 0 147 0	10 14 147 1 28 10 14 147 1 28 g td rush rcv ret 10 1 0 1 0 10 1 0 1 0 10 1 0 1 0 10 1 0 1 0 10 1 0 1 0 g rush rcv pr kr 10 0 147 0 0	10 14 147 1 28 10 14 147 1 28 g td rush rcv ret pat 10 1 0 1 0 0 10 1 0 1 0 0 10 1 0 1 0 0 g rush rcv pr kr 10 0 147 0 0	10 14 147 1 28 1.4 10 14 147 1 28 1.4 10 14 147 1 28 1.4 10 14 147 1 28 1.4 10 14 147 1 28 1.4 10 1 0 1 0 0 0 10 1 0 1 0 0 0 0 10 1 0 1 0 0 0 0 10 0 147 0 0 0 0	10 14 147 1 28 1.4 10 10 14 147 1 28 1.4 10 10 14 147 1 28 1.4 10 10 14 147 1 28 1.4 10 10 14 147 1 28 1.4 10 10 1 0 1 0 0 0 0 10 1 0 1 0 0 0 0 0 10 1 0 1 0 0 0 0 147 10 0 147 0 0 0 147	10 14 147 1 28 1.4 10.5 1 10 14 147 1 28 1.4 10.5 1 10 14 147 1 28 1.4 10.5 1 10 14 147 1 28 1.4 10.5 1 10 1 0 1 0 0 0 6 10 1 0 1 0 0 0 6 10 1 0 1 0 0 0 6 10 1 0 1 0 0 0 6 10 1 0 1 0 0 0 6 10 1 0 1 0 0 0 6 10 0 147 0 0 0 147 14.7

Kengera Daniel

PARTICIPATION	g	
2015	2	No other statistics
TOTAL	2	No other statistics

Tymere Dubose

TACKLES	g	ua	а	total	tfl	pd	ff	fr	blk	qbh
2014	0	0	0	0	0.0-0	0	0	0	0	0
2015	3	1	0	1	0.0-0	0	0	0	0	0
TOTAL	3	1	0	1	0.0-0	0	0	0	0	0





Mike Edwards

TACKLES	g	ua	а	total	tfl	pd	ff	fr	blk	qbh
2015	10	20	10	30	1.0-3	2	1	0	0	0
TOTAL	10	20	10	30	1.0-3	2	1	0	0	0

Matt Elam

TACKLES	g	ua	а	total	tfl	pd	ff	fr	blk d	<u>qbh</u>
2014	12	7	3	10	0.0-0	2	0	0	0	0
2015	10	10	11	21	0.0-0	0	0	0	0	0
TOTAL	22	17	14	31	0.0-0	2	0	0	0	0

Ryan Flannigan

TACKLES	g	ua	а	total	tfl	pd	ff	fr	blk	qbh
2014	12	28	29	57	1.5-8	1	0	0	0	0
2015	7	19	24	43	0.0-0	2	0	0	0	1
TOTAL	19	47	53	100	1.5-8	3	0	0	0	1

SACKS	g	ua	а	total	yards
2014	12	0	1	0.5	5
2015	7	0	0	0.0	0
TOTAL	19	0	1	0.5	5





Josh Forrest

SCORING	g	td r	ush	rcv	ret	pat	2pat	fg		total	а	vg/g
2012	9	0	0	0	0	0	0	0)	0		0.0
2013	12	0	0	0	0	0	0	0)	0		0.0
2014	12	1	0	0	1	0	0	0)	6		0.5
2015	10	0	0	0	0	0	0	0)	0		0.0
TOTAL	43	1	0	0	1	0	0	0)	6		0.1
PUNT RETURNS	g	no. y	ards	td	long	av	/g/r	avg	/g			
2012	9	0	0	0	0		0.0	0	0.0			
2013	12	1	-9	0	0		9.0	-0).8			
2014	12	0	0	0	0		0.0		0.0			
2015	10	0	0	0	0		0.0	0	0.0			
TOTAL	43	1	-9	0	0		9.0	-0).2			
INTERCEPTIONS	g	no. y	ards	td	long	av	/g/r	avg	/a			
2012	9	0	0	0	0		0.0		0.0			
2013	12	1	39	Ő	39		9.0		.2			
2014	12	2	32	1	29		6.0		.7			
2015	10	1	0	0	0		0.0		0.0			
TOTAL	43	4	71	1	39		7.8		.7			
	_											
ALL PURPOSE	g	rush	rcv					total	а	vg/g		
2012	9	0	0				0	0		0.0		
2013	12	0	0				9	30		2.5		
2014	12	0	0	-			2	32		2.7		
2015	10	0	0				0	0		0.0		
TOTAL	43	0	0	-9) () 7	1	62		1.4		
TACKLES	g	ua	a	to	tal		tfl	pd	ff	fr	blk	<u>qbh</u>
2011	0	0	0		0		0-0	0	0	0	0	0
2012	9	6	7		13	1.	0-3	0	0	0	0	0
2013	12	9	7		16	0.	5-0	1	0	0	2	0
2014	12	63	47	1	10	8.0	-27	4	1	0	0	2
2015	10	31	46		77		-27	6	1	0	0	2
TOTAL	43	109	107	2	16	15.0	-57	11	2	0	2	4
SACKS	g	ua		а	tota		yards					
2011	0	0		0	0.0		0					
2012	9	0		0	0.0		0					
2013	12	0		0	0.0		0					
2013	12	0		2	1.0		9					
2015	10	3		1	3.5		20					
TOTAL	43	3		3	4.5		29					
	10	5		0	т.,		21					





Landon Foster

RUSHING	g	att	yards	td	lo	ng a	vg/c	av	g∕g		
2012	12	1	-2	0		0	-2.0	-(0.2		
2013	12	0	0	0		0	0.0	(0.0		
2014	12	0	0	0		0	0.0	(0.0		
2015	10	0	0	0		0	0.0	(0.C		
TOTAL	46	1	-2	0		0	-2.0	(0.0		
TOTAL OFFENSE	g	rush	pass	total	;	avg/g					
2012	12	-2	0	-2		-0.2					
2013	12	0	0	0		0.0					
2014	12	0	Ő	0		0.0					
2015	10	0	Õ	0		0.0					
TOTAL	46	-2	Ő	-2		0.0					
	10	-	Ũ	-		0.0					
ALL PURPOSE	g	rush	rcv	pr	kr	ir	total	a	vg/g		
2012	12	-2	0	0	0	0	-2		-0.2		
2013	12	0	0	0	0	0	0		0.0		
2014	12	0	0	0	0	0	0		0.0		
2015	10	0	0	0	0	0	0		0.0		
TOTAL	46	-2	0	0	0	0	-2		0.0		
PUNTING	g	no.	yards	s lo	ng	av	g				
2012	12	61	2617	7 Į	58	42.	9				
2013	12	68	2807	7 Į	59	41.	3				
2014	12	66	2810) (60	42.	6				
2015	10	50	2019) !	53	40.	4				
TOTAL	46	245	10253		60	41.	8				
TACKLES	g	ua	а	total		tfl	-	ff	fr	blk (<u>qbh</u>
2012	12	1	0	1		0.0-0		0	0	0	0
2013	12	1	0	1		0.0-0		0	0	0	0
2014	12	0	0	0		0.0-0	0	0	0	0	0
2015	10	0	1	1		0.0-0		0	0	0	0
TOTAL	46	2	1	3		0.0-0	0	0	0	0	0
KICKOFFS	g	no.	yards		avg						
2012	12	0	C		0.0						
2013	12	0	0		0.0						
2014	12	1	11		1.0						
2015	10	0	C		0.0						
TOTAL	46	1	11	1	1.0						





J.D. Harmon

KICK RETURNS	g	no.	yards	td I	ong	avg/r	avg	/g			
2012	12	0	0	0	0	0.0	0	.0			
2014	12	3	72	0	27	24.0	6	.0			
2015	10	2	83	0	60	41.5	8	.3			
TOTAL	34	5	155	0	60	31.0	4	.6			
INTERCEPTIONS	g	no.	yards	td I	ong	avg/r	avg	/g			
2012	12	2	8	0	8	4.0	0	.7			
2014	12	0	0	0	0	0.0	0	.0			
2015	10	2	0	0	0	0.0	0	.0			
TOTAL	34	4	8	0	8	2.0	0	.2			
ALL PURPOSE	~										
<u>//EE / 0/// 00E</u>	g	rush	rcv	pr	kr	ir	total	a	vg/g		
2012	<u> </u>	rush 0	<u>rcv</u>	<u>pr</u> 0	<u>kr</u> 0	<u>ir</u> 8	total 8	a	<u>vg/g</u> 0.7		
-				-				a			
2012	12	0	0	0	0	8	8	a	0.7		
2012 2014	12 12	0 0	0 0	0	0 72	8 0	8 72	<u>a</u>	0.7 6.0		
2012 2014 2015	12 12 10	0 0 0	0 0 0	0 0 0	0 72 83	8 0 0	8 72 83	<u>a</u>	0.7 6.0 8.3		
2012 2014 2015	12 12 10	0 0 0	0 0 0	0 0 0	0 72 83 155	8 0 0	8 72 83	a ff	0.7 6.0 8.3 4.8	blk	q <u>bh</u>
2012 2014 2015 TOTAL	12 12 10 34	0 0 0 0	0 0 0	0 0 0 0	0 72 83 155	8 0 0 8	8 72 83 163		0.7 6.0 8.3 4.8		qbh O
2012 2014 2015 TOTAL TACKLES	12 12 10 34 g	0 0 0 0	0 0 0 0	0 0 0 0 tota	0 72 83 155	8 0 0 8 tfl	8 72 83 163 pd	ff	0.7 6.0 8.3 4.8 fr	bik (
2012 2014 2015 TOTAL <u>TACKLES</u> 2012	12 12 10 34 g 12	0 0 0 <u>ua</u> 17	0 0 0 0 a 7	0 0 0 tota 2 2	0 72 83 155 al	8 0 8 tfl 0.0-0	8 72 83 163 pd 6	ff 0	0.7 6.0 8.3 4.8 fr	blk (0
2012 2014 2015 TOTAL <u>TACKLES</u> 2012 2014	12 12 10 34 g 12 12	0 0 0 <u>ua</u> 17	0 0 0 a 7 12	0 0 0 tota 2 2 2	0 72 83 155 al 4	8 0 8 tfl 0.0-0 2.0-4	8 72 83 163 pd 6 0	ff 0 2	0.7 6.0 8.3 4.8 fr 0 1	<u>bik (</u> 0	0 3

Jason Hatcher

TACKLES	g	ua	а	total	tfl	pd	ff	fr	blk d	<u>ıbh</u>
2013	10	14	5	19	3.0-16	0	0	0	0	3
2014	11	20	8	28	5.5-19	0	0	0	0	1
2015	7	14	18	32	4.0-17	2	0	0	0	1
TOTAL	28	48	31	79	12.5-52	2	0	0	0	5

SACKS	g	ua	а	total	yards
2013	10	2	0	2.0	15
2014	11	1	1	1.5	7
2015	7	1	0	1.0	12
TOTAL	28	4	1	4.5	34





Khalid Henderson

SCORING	g	td ru	ısh	rcv	ret	F	oat 2pa	at	fg		total	a	vg/g
2012	12	0	0	0	0		0	0	0)	0		0.0
2013	12	0	0	0	0		0	0	0)	0		0.0
2014	12	1	0	0	1		0	0	0)	6		0.5
2015	9	0	0	0	0		0	0	0)	0		0.0
TOTAL	45	1	0	0	1		0	0	0)	6		0.1
INTERCEPTIONS	g	no. ya	ards	td	lon	g	avg/i	r	avg	/g			
2012	12	0	0	0) (0	0.0)	0	0.0			
2013	12	1	5	0) !	5	5.0)	0	.4			
2014	12	0	0	0) (0	0.0)	0	0.0			
2015	9	1	0	0) (0	0.0)	0	0.0			
TOTAL	45	2	5	0) !	5	2.5	5	0	0.1			
ALL PURPOSE	g	rush	rcv	r n	or	kr	ir	to	otal	а	vg/g		
2012	12	0	0		0	0	0		0		0.0		
2013	12	Ő	Ő		0	0	5		5		0.4		
2014	12	0	0		0	0	Ō		0		0.0		
2015	9	0	0		0	0	0		0		0.0		
TOTAL	45	0	0		0	0	5		5		0.1		
	-		_		otal		tf		n al	**	£	hlle .	
TACKLES	<u>g</u>	ua 14	a						pd	ff 0		blk (
2012	12	14	12		26		0.0-0		1 2	0 2	1	0	0
2013	12	24 27	27		51		3.0-7		2	2	0	0 0	0
2014 2015	12 9	27	26 24		53 53		3.5-7 5.0-13		2	1	2	0	0 2
TOTAL	9 45	29 94	24 89		53 183		1.5-27		6	4	4	0	2
TOTAL	45	94	09		103	I	1.3-27		0	4	4	0	Z
SACKS	g	ua		а	to	tal	yard	<u>ds</u>					
2012	12	0		0	0	.0		0					
2013	12	1		0	1	.0		5					
2014	12	0		0	0	.0		0					
2015	9	1		0	1	.0		8					
TOTAL	45	2		0	2	.0	1	3					





Mikel Horton

RUSHING	g	att	yards	5	td I	ong	avg	/c	avg/g	
2014	12	59	306)	2	27	5	.2	25.5	
2015	10	65	254	ŀ	3	21	3	.9	25.4	
TOTAL	22	124	560)	5	27	4	.5	25.5	
TOTAL OFFENSE	g	rush	pass	to	otal	avg/	′g			
2014	12	306	0	3	06	25.	5			
2015	10	254	0	2	54	25.	4			
TOTAL	22	560	0	5	60	25.	5			
RECEIVING	g	rec	yards	td	long	j re	ec∕g	avo	g∕c av	g/g
2014	12	2	-6	0	C)	0.2	-3	3.0 -	0.5
2015	10	7	88	0	22	2	0.7	12	2.6	8.8
TOTAL	22	9	82	0	22	2	0.4	9	9.1	3.7
SCORING	g	td r	ush i	rcv	ret	pat 2	2pat	fg	total	avg/g
2014	12	2	2	0	0	0	0	0	12	1.0
2015	10	3	3	0	0	0	0	0	18	1.8
TOTAL	22	5	5	0	0	0	0	0	30	1.4
ALL PURPOSE	g	rush	rcv	pr	kı	r i	r to	otal	avg/g	
2014	12	306	-6	0	C) () 3	00	25.0	
2015	10	254	88	0	C) () 3	842	34.2	
TOTAL	22	560	82	0	C) () 6	42	29.2	

Farrington Huguenin

TACKLES	g	ua	а	total	tfl	pd	ff	fr	blk d	<u>qbh</u>
2011	0	0	0	0	0.0-0	0	0	0	0	0
2012	12	4	7	11	0.0-0	0	0	1	1	3
2013	12	10	4	14	0.0-0	1	0	0	0	1
2014	12	10	8	18	1.0-2	0	0	0	0	0
2015	10	20	24	44	1.0-9	2	0	1	1	1
TOTAL	46	44	43	87	2.0-11	3	0	2	2	5

Jacob Hyde

PARTICIPATION	g	
2013	0	No other statistics
2014	1	No other statistics
2015	2	No other statistics
TOTAL	3	No other statistics



Individual Career History



Cory Johnson

SCORING	g	td ru	sh	rcv	ret	pat 2	2pat	fg	1	total	av	/g/g
2014	12	0	0	0	0	0	0	0		0)	0.0
2015	9	1	0	0	1	0	0	0		6	,	0.7
TOTAL	21	1	0	0	1	0	0	0		6)	0.3
ALL PURPOSE	g	rush	rcv	pr	k	r i	r	total	a	vg∕g	L	
2014	12	0	0	0	() ()	0		0.0)	
2015	9	0	0	0	() ()	0		0.0)	
TOTAL	21	0	0	0	() ()	0		0.0)	
TACKLES	g	ua	а	tot	al		tfl	pd	ff	fr	blk q	bh
2014	12	4	6	1	0	4.0-	23	1	1	0	0	3
2015	9	23	36	Ę	59	5.5-	24	1	1	1	1	1
TOTAL	21	27	42	e	59	9.5-	47	2	2	1	1	4
SACKS	g	ua		а	tota	l ya	ards					
2014	12	2		1	2.5	5	18					
2015	9	1		2	2.0)	17					
TOTAL	21	3		3	4.5	5	35					





Garrett Johnson

RUSHING	g	att	yards	t to	d lo	ng	avg/o	c av	g∕g			
2014	12	0	0) ()	0	0.0) (0.0			
2015	10	1	0) ()	0	0.0) (0.0			
TOTAL	22	1	C) ()	0	0.0) (0.0			
PASSING	g	cmp-	att-int	y	ards	td	long	pct	avg	/p	avg/g	effic
2014	12		1-0		11	0		100.0				192.4
2015	10		0-0		0	0	0			0.0	0.0	0.0
TOTAL	22		1-0		11	Õ	-	100.0		.0		192.4
101/LE					•••	Ũ	• •	100.0		.0	0.0	172.1
TOTAL OFFENSE	g	rush	pass	tot	al	avg/g	L					
2014	12	0	11	1	1	0.9						
2015	10	0	0		0	0.0						
TOTAL	22	0	11	1	1	0.5						
RECEIVING	g	rec	yards	td	long	rec	/g	avg/c	av	g/g		
2014	12	22	271	2	60	1	.8	12.3	2	2.6		
2015	10	39	620	2	39	3	.9	15.9	6	2.0		
TOTAL	22	61	891	4	60	2	.8	14.6	4	0.5		
SCORING	g	td r	ush r		et p	oat 2p	oat	fg	total	av	/g/g	
2014	12	2	0	2	0	0	0	0	12		1.0	
2015	10	2	0	2	0	0	0	0	12		1.2	
TOTAL	22	4	0	4	0	0	0	0	24			
					0	0	0	0	27		1.1	
					0	0	0	0	27		1.1	
KICK RETURNS	g	no. y	ards	td lo	-	avg/	-	vg∕g	27		1.1	
<u>кіск returns</u> 2014	<u>g</u> 12	<u>no.</u> y 1	<u>/ards</u> 17		-	-	′r a	-	27		1.1	
					ong	avg/	<u>'r a</u> 0	ivg/g	27		1.1	
2014	12	1	17	0	ong 17	avg/	<u>'r a</u> 0 0	<u>∎vg/g</u> 1.4	27		1.1	
2014 2015	12 10	1 0	17 0	0 0	ong 17 0	avg/ 17.	<u>'r a</u> 0 0	1.4 0.0	27		1.1	
2014 2015	12 10 22 g	1 0	17 0	0 0	ong 17 0	avg/ 17.	<u>'r a</u> 0 0	1.4 0.0 0.8	vg/g		1.1	
2014 2015 TOTAL	12 10 22	1 0 1	17 0 17	0 0 0	ng 17 0 17	avg/ 17. 0. 17.	<u>′r a</u> 0 0 0	avg/g 1.4 0.0 0.8 al av			1.1	
2014 2015 TOTAL <u>ALL PURPOSE</u>	12 10 22 g	1 0 1 rush	17 0 17 rcv	0 0 0	2 17 0 17 kr	avg/ 17. 0. 17.	<u>'r a</u> 0 0 0 <u>tot</u>	avg/g 1.4 0.0 0.8 al av	vg/g		1.1	
2014 2015 TOTAL <u>ALL PURPOSE</u> 2014	12 10 22 g 12	1 0 1 rush	17 0 17 <u>rcv</u> 271	0 0 0 pr	2000 17 0 17 17 <u>kr</u> 17	avg/ 17.0 17.0 17.0 ir 0	<u>′r a</u> 0 0 0 <u>tot</u> 28	avg/g 1.4 0.0 0.8 al av 38 2 20 6	<u>vg/g</u> 24.0		1.1	
2014 2015 TOTAL <u>ALL PURPOSE</u> 2014 2015	12 10 22 g 12 10	1 0 1 rush 0	17 0 17 rcv 271 620	0 0 0 pr 0	ong 17 0 17 17 <u>kr</u> 17 0	avg/ 17.0 17.0 17.0 ir 0 0	<u>r a</u> 0 0 0 <u>tot</u> 28 62	avg/g 1.4 0.0 0.8 al av 38 2 20 6	<u>vg/a</u> 24.0 52.0		1.1	
2014 2015 TOTAL <u>ALL PURPOSE</u> 2014 2015	12 10 22 g 12 10	1 0 1 rush 0	17 0 17 rcv 271 620	0 0 0 pr 0	ng 17 0 17 17 <u>kr</u> 17 0 17	avg/ 17.0 17.0 17.0 ir 0 0 0	<u>r a</u> 0 0 0 <u>tot</u> 28 62	avg/g 1.4 0.0 0.8 al av 38 20 6 08 4	<u>vg/a</u> 24.0 52.0 41.3	olk q		
2014 2015 TOTAL <u>ALL PURPOSE</u> 2014 2015 TOTAL	12 10 22 g 12 10 22	1 0 1 rush 0 0 0	17 0 17 271 620 891	0 0 9 0 0 0 0 0	ng 17 0 17 17 17 17 0 17	avg/ 17.0 0.1 17.0 ir 0 0 0 0	<u>r a</u> 0 0 <u>tot</u> 28 62 90 fl po	avg/g 1.4 0.0 0.8 al av 38 2 0 6 08 4 a b c c c c c c c c	<u>vg/a</u> 24.0 52.0 41.3	olk q O		
2014 2015 TOTAL ALL PURPOSE 2014 2015 TOTAL TACKLES	12 10 22 g 12 10 22 g 12	1 0 1 rush 0 0 0 0 ua	17 0 17 271 620 891 a 0	0 0 0 0 0 0 0 0 0	ong 17 0 17 17 17 17 0 17 17	avg/ 17.0 17.0 17.0 0 0 0 0 0	r <u>a</u> 0 0 0 0 <u>tot</u> 28 62 90 fl pc 0 0	al avg/g 1.4 0.0 0.8 al av 38 2 00 6 08 4 a ff 0 0	vg/g 24.0 52.0 41.3 fr k		<u>юн</u> О	
2014 2015 TOTAL <u>ALL PURPOSE</u> 2014 2015 TOTAL <u>TACKLES</u> 2014	12 10 22 g 12 10 22 g	1 0 1 rush 0 0 0 0	17 0 17 271 620 891 a	0 0 pr 0 0 0 0 tota	ong 17 0 17 17 17 17 0 17 17	avg/ 17.0 0.1 17.0 ir 0 0 0 0	r <u>a</u> 0 0 0 0 28 62 90 fl pc 0 0	avg/g 1.4 0.0 0.8 al av al av al ff 0 0 0 0 0 0	<u>vg/g</u> 24.0 52.0 41.3 <u>fr t</u> 0	0	<u>Ibh</u>	





Jabari Johnson

KICK RETURNS	g	no. ya	ards	td I	ong	avg/r	avg	/g			
2012	2	0	0	0	0	0.0	С	0.0			
2014	12	2	17	0	10	8.5	1	.4			
2015	10	1	6	0	6	6.0	С).6			
TOTAL	24	3	23	0	10	7.7	1	.0			
ALL PURPOSE	g	rush	rcv	pr	kr	ir	total	а	vg/g		
2012	2	0	0	0	0	0	0		0.0		
2014	12	0	0	0	17	0	17		1.4		
2015	10	0	0	0	6	0	6		0.6		
TOTAL	24	0	0	0	23	0	23		1.0		
TACKLES	g	ua	а	tota	al	tfl	pd	ff	fr	blk (qbh
2011	0	0	0		0	0.0-0	0	0	0	0	0
2012	2	0	1		1	0.0-0	0	0	0	0	0
2013	0	0	0		0	0.0-0	0	0	0	0	0
2014	12	10	10	2	0	4.0-5	0	0	1	0	0
2015	10	10	18	2	-	2.0-20	0	0	0	0	0
TOTAL	24	20	29	4	9	6.0-25	0	0	1	0	0
SACKS	g	ua	2	3	total	yards	5				
2011	0	0	C)	0.0	C)				
2012	2	0	C)	0.0	C)				
2013	0	0	C)	0.0	C)				
2014	12	0	C)	0.0	C					
2015	10	0	1		0.5	2	2				
TOTAL	24	0	1		0.5	2	2				

Jordan Jones

TACKLES	g	ua	а	total	tfl	pd	ff fi		blk (<u>k qbh</u>	
2015	7	3	6	9	0.0-0	0	0	1	0	0	
TOTAL	7	3	6	9	0.0-0	0	0	1	0	0	





Jojo Kemp

RUSHING	g	att	yards	t t	d lo	ong	avg/o	c av	/g/g			
2013	12	100	482		3	47	4.8	3 4	10.2			
2014	11	70	323		4	43	4.6	5 2	29.4			
2015	10	82	376)	3	32	4.6	5 3	37.6			
TOTAL	33	252	1181	1	0	47	4.7	7 3	35.8			
PASSING	g	cmp-	att-int	у	ards	td	long	рс	t avg	g∕p	avg/g	effic
2013	12	0-	0-0		0	0	0	0.0) C	0.0	0.0	0.0
2014	11	0-	1-1		0	0	0	0.0) C	0.0	0.0	-200.0
2015	10	0-	0-0		0	0	0	0.0) C	0.0	0.0	0.0
TOTAL	33	0-	1-1		0	0	0	0.0) (0.0	0.0	-200.0
TOTAL OFFENSE	g	rush	pass	to	tal	avg/g	1					
2013	12	482	0	48	32	40.2	2					
2014	11	323	0	32	23	29.4	1					
2015	10	376	0		76	37.6	ò					
TOTAL	33	1181	0	118	81	35.8	3					
RECEIVING	g	rec	yards	td	long	rec	:/g	avg/	c av	vg/g		
2013	12	9	56	0	18	C).8	6.2	2	4.7		
2014	11	3	12	0	8	C).3	4.0	C	1.1		
2015	10	4	12	0	9	C).4	3.0	C	1.2		
TOTAL	33	16	80	0	18	C).5	5.0	C	2.4		
SCORING	g	td r	ush r	r vo	ret	pat 2	pat	fg	total	a	vg/g	
2013	12	3	3	0	0	0	0	0	18		1.5	
2014	11	4	4	0	0	0	0	0	24		2.2	
2015	10	3	3	0	0	0	0	0	18		1.8	
TOTAL	33	10	10	0	0	0	0	0	60		1.8	
ALL PURPOSE	g	rush	rcv	pr	kr	ir	tot	al a	avg/g			
2013	12	482	56	0	0	0	53	8	44.8			
2014	11	323	12	0	0	0	33	5	30.5			
2015	10	376	12	0	0	0	38	8	38.8			
TOTAL	33	1181	80	0	0	0	126	1	38.2			
TACKLES	g	ua	а	tota	al	1	tfl po	d ff	fr	blk (qbh	
2013	12	0	0		0	0.0-	0 0) ()	0	0	0	
2014	11	1	0		1	0.0-) ()	0	0	0	
2015	10	1	0		1	0.0-	0 0) 1	1	0	0	
TOTAL	33	2	0		2	0.0-	0 0) 1	1	0	0	





Sihiem King

RUSHING	g	att	yards	td	long	avg	/c avg	/g
2015	10	6	36	0	16	6.	0 3	.6
TOTAL	10	6	36	0	16	6.	0 3	.6
TOTAL OFFENSE	g	rush	pass	total	avg	/g		
2015	10	36	0	36	3	.6		
TOTAL	10	36	0	36	3	.6		
RECEIVING	g	rec	yards	td lo	ng r	ec/g	avg/c	avg/g
2015	10	4	6	0	6	0.4	1.5	0.6
TOTAL	10	4	6	0	6	0.4	1.5	0.6
KICK RETURNS	g	no. y	yards	td Ion	g av	⁄g∕r	avg/g	
2015	10	20	431	0 4	82	1.5	43.1	
TOTAL	10	20	431	0 4	82	1.5	43.1	
ALL PURPOSE	g	rush	rcv	pr	kr	ir to	tal av	g∕g
2015	10	36	6	0 43	31	0 4	73 4	7.3
TOTAL	10	36	6	0 43	31	0 4	73 4	7.3

Darryl Long

PARTICIPATION	g	
2014	0	No other statistics
2015	8	No other statistics
TOTAL	8	No other statistics

Austin MacGinnis

SCORING	g	td ru	ish i	rcv	ret	pat	2pat	fg	total	avg/g
2014	12	0	0	0	0	41	0	21	104	8.7
2015	9	0	0	0	0	19	0	13	58	6.4
TOTAL	21	0	0	0	0	60	0	34	162	7.7
FIELD GOALS	g	made	а	tt	long		pct			
2014	12	21	2	7	54	77.8				
2015	9	13	1	6	48		81.2			
TOTAL	21	34	4	3	54		79.1			
KICKOFFS	g	no.	yaı	rds	a۱	/g				
2014	12	67	39	61	59.	.1				
2015	9	34	21	24	62.	.5				
TOTAL	21	101	60	85	60.	2				





Blake McClain

TACKLES	g	ua	а	total	tfl	pd	ff	fr	blk d	<u>qbh</u>
2013	12	37	22	59	1.0-9	5	1	0	0	0
2014	11	14	14	28	2.0-16	7	0	0	0	3
2015	10	17	11	28	1.0-1	4	1	0	0	0
TOTAL	33	68	47	115	4.0-26	16	2	0	0	3

SACKS	g	ua	а	total	yards
2013	12	1	0	1.0	9
2014	11	1	2	2.0	16
2015	10	0	0	0.0	0
TOTAL	33	2	2	3.0	25

Marcus McWilson

SCORING	g	td r	ush	rcv	ret	pat	t 2pa	nt	fg	tota	al a	avg∕g
2013	8	0	0	0	0	C) (0	0	(0	0.0
2014	12	1	0	0	1	C) (0	0		6	0.5
2015	10	0	0	0	0	C) (0	0	(0	0.0
TOTAL	30	1	0	0	1	C) (0	0		6	0.2
INTERCEPTIONS	g	no. y	ards	td	long	é	avg∕r	· 2	ivg/g	1		
2013	8	0	0	0	0		0.0		0.0)		
2014	12	3	47	1	36		15.7		3.9	9		
2015	10	0	0	0	0		0.0		0.0)		
TOTAL	30	3	47	1	36		15.7		1.6	5		
ALL PURPOSE	g	rush	rcv	y p	r k	r	ir	tot	al	avg/	g	
2013	8	0	0) (C	0	0		0	0.0	0	
2014	12	0	0) (C	0	47	4	7	3.9	9	
2015	10	0	0) ()	0	0		0	0.0	0	
TOTAL	30	0	0) (C	0	47	4	7	1.0	6	
TACKLES	g	ua	а	i to	otal		tfl	ро	d f	f fr	blk	qbh
2013	8	3	6)	9	2	.0-8	0) () 1	0	0
2014	12	17	14		31	1	.0-2	2	1 (0 (0	0
2015	10	31	34		65	1	.5-8	2	2 1	10	0	
TOTAL	30	51	54	. 1	05	4.	5-18	e	5 í	1 1	0	1
SACKS	g	ua		а	tota	al	yard	s				
2013	8	0		1	0.	5		5				
2014	12	0		0	0.	0	(0				
2015	10	1		0	1.	0		7				
TOTAL	30	1		1	1.	5	1	2				





Regie Meant

ALL PURPOSE	g	rush	rcv	pr	kr	ir	total	a	vg/g	Į	
2014	11	0	0	0	0	0	0		0.0)	
2015	8	0	0	0	0	0	0		0.0)	
TOTAL	19	0	0	0	0	0	0		0.0)	
TACKLES	g	ua	а	total		tfl	pd	ff	fr	blk (qbh
2013	0	0	0	0		0.0-0	0	0	0	0	0
2014	11	9	9	18		2.0-9	0	1	1	0	0
2015	8	14	13	27		1.5-4	0	0	0	0	0
TOTAL	19	23	22	45	3	3.5-13	0	1	1	0	0
SACKS	g	ua	а	to	otal	yards	5				
2013	0	0	0	(0.0	C)				
2014	11	2	0	2	2.0	ç)				
2015	8	1	0	-	0.1	4	ŀ				
TOTAL	19	3	0	3	3.0	13	3				

Adrian Middleton

TACKLES	g	ua	а	total	tfl	pd	ff	fr	blk o	qbh
2014	1	0	0	0	0.0-0	0	0	0	0	0
2015	3	2	2	4	0.0-0	0	0	0	0	0
TOTAL	4	2	2	4	0.0-0	0	0	0	0	0

Courtney Miggins

TACKLES	g	ua	а	total	tfl	pd	ff	fr	blk (qbh
2015	9	1	5	6	0.5-1	0	0	0	0	0
TOTAL	9	1	5	6	0.5-1	0	0	0	0	0

Alexander Montgomery

RECEIVING	g	rec	yards	td	td long		g av	/g/c	a	vg/g	
2015	9	3	18	0	10	0.3	3	6.0	6.0 2.		
TOTAL	9	3	18	0	10	0.3	3	6.0		2.0	
KICK RETURNS	g	no.	yards	td I	ong	avg/r	avg	/g			
2015	9	1	16	0	16	16.0	1	.8			
TOTAL	9	1	16	0	16	16.0	1	.8			
ALL PURPOSE	g	rush	rcv	pr	kr	ir	total	a	vg/g		
2015	9	0	18	0	16	0	34		3.8		
TOTAL	9	0	18	0	16	0	34		3.8		
TACKLES	g	ua	а	tot	al	tfl	pd	ff	fr	blk (qbh
2015	9	2	1		3	0.0-0	0	0	0	0	0
TOTAL	9	2	1		3	0.0-0	0	0	0	0	0





Resse Phillips

PARTICIPATION	g	
2015	6	No other statistics
TOTAL	6	No other statistics

Cody Quinn

TACKLES	g	ua	а	total	tfl	pd	ff	fr	blk (qbh
2012	11	21	4	25	0.0-0	5	0	0	0	0
2013	9	16	11	27	1.5-2	3	0	0	0	0
2014	12	24	11	35	0.0-0	6	0	0	0	0
2015	9	13	5	18	1.0-2	2	0	1	0	0
TOTAL	41	74	31	105	2.5-4	16	0	1	0	0

Kendall Randolph

TACKLES	g	ua	а	total	tfl	pd	ff	fr	blk (<u>qbh</u>
2014	12	11	5	16	2.0-5	1	1	1	0	3
2015	8	5	3	8	0.5-6	1	0	1	0	0
TOTAL	20	16	8	24	2.5-11	2	1	2	0	3

SACKS	g	ua	а	total	yards
2014	12	1	0	1.0	3
2015	8	0	0	0.0	0
TOTAL	20	1	0	1.0	3

A.J. Stamps

INTERCEPTIONS	g	no.	yards	td lo	ong	avg∕r	avg	/g			
2014	12	4	103	0	50	25.8	8	.6			
2015	10	0	0	0	0	0.0	0	.0			
TOTAL	22	4	103	0	50	25.8	4	.7			
ALL PURPOSE	a	rush	rcv	pr	kr	ir	total	a	vg/g		
2014	12	0	0	0	0	103	103		8.6		
2015	10	0	0	0	0	0	0		0.0)	
TOTAL	22	0	0	0	0	103	103		4.7		
TACKLES	-		-	tata		161	n al		£	h.U.	~~~
	g	ua	а	tota		tfl	pd	ff	fr	DIK	qbh
2014	12	41	15	56	Ś	1.0-3	9	0	0	0	1
2015	10	32	22	54	1	0.5-5	8	0	0	0	0
TOTAL	22	73	37	110)	1.5-8	17	0	0	0	1





Fred Tiller

SCORING	g	td ru	ush	rcv	ret	р	at 2pa	t fç	1	total	a	vg∕g
2012	11	0	0	0	0		0 0) ()	0		0.0
2013	12	0	0	0	0		0 () ()	0		0.0
2014	12	1	0	0	1		0 () ()	6		0.5
2015	6	0	0	0	0		0 () ()	0		0.0
TOTAL	41	1	0	0	1		0 () ()	6		0.1
INTERCEPTIONS	g	no. y	ards	td	long	1	avg/r	avg	ı∕g			
2012	11	0	0	0	C)	0.0	C	0.0			
2013	12	0	0	0	C)	0.0	C	0.0			
2014	12	2	69	1	40)	34.5	5	5.8			
2015	6	0	0	0	C)	0.0	C	0.0			
TOTAL	41	2	69	1	40)	34.5	1	.7			
ALL PURPOSE	g	rush	rcv	p p	or I	ĸ٢	ir	total	а	ivg∕g		
2012	11	0	0		0	0	0	0		0.0		
2013	12	0	0		0	0	0	0		0.0		
2014	12	0	0		0	0	69	69		5.8		
2015	6	0	0		0	0	0	0		0.0		
TOTAL	41	0	0		0	0	69	69		1.7		
TACKLES	g	ua	а	te	otal		tfl	pd	ff	fr	blk (qbh
2012	11	20	7		27		0.0-0	2	0	0	0	0
2013	12	35	14		49		4.0-4	4	0	2	0	0
2014	12	31	15		46		1.0-7	11	0	0	0	0
2015	6	0	2		2		0.0-0	0	0	0	0	0
TOTAL	41	86	38	1	24	5	5.0-11	17	0	2	0	0
SACKS	g	ua		а	tot	al	yard	<u>s</u>				
2012	11	0		0	0.	0	()				
2013	12	0		0	0.	0	()				
2014	12	0		1	0.	5	é	5				
2015	6	0		0	0.	0	()				
TOTAL	41	0		1	0.	5	e	5				





Ryan Timmons

RUSHING	g	att	yards		td l	ong	avg/c	avg	/g	
2013	12	12	91		0	33	7.6	7	.6	
2014	12	5	-9		0	0	-1.8	-0		
2015	10	2	1		0	4	0.5		.1	
TOTAL	34	19	83		0	33	4.4		.4	
	• •	• •	00		•	00		_		
TOTAL OFFENSE	g	rush	pass	to	otal	avg/g	L			
2013	12	91	0		91	7.6				
2014	12	-9	0		-9	-0.8				
2015	10	1	0		1	0.1				
TOTAL	34	83	0		83	2.4				
RECEIVING	g	rec	yards	td	long	rec	/g a	vg/c	avg	/g
2013	12	32	338	2	51	2	.7 '	10.6	28	3.2
2014	12	45	536	2	56	3	.8	11.9	44	1.7
2015	10	8	93	1	36	C		11.6	9	9.3
TOTAL	34	85	967	5	56			11.4		3.4
SCORING	g	td i	rush i	cv	ret	pat 2p	oat f	g to	otal	avg/g
2013	12	2	0	2	0	0	0	0	12	1.0
2014	12	2	0	2	0	0	0	0	12	1.0
2015	10	1	0	1	0	0	0	0	6	0.6
TOTAL	34	5	0	5	0	0	0	0	30	0.9
PUNT RETURNS	g	no.	yards	td	long	avg	′r av	g/g		
2013	12	0	0	0	0	0.	0	0.0		
2014	12	1	13	0	13	13.	0	1.1		
2015	10	8	59	0	19	7.		5.9		
TOTAL	34	9	72	0	19	8.	0	2.1		
KICK RETURNS	g	no.	yards	td	long	avg	′r av	g∕g		
2013	12	2	38	0	35	19.	0	3.2		
2014	12	0	0	0	0	0.		0.0		
2015	10	1	5	0	5	5.	0	0.5		
TOTAL	34	3	43	0	35	14.		1.3		
ALL PURPOSE	g	rush	rcv	pr	kr	ir	total	avg	g∕g	
2013	12	91	338	0	38	0	467	38	3.9	
2014	12	-9	536	13	0		540		5.0	
2015	10	1	93	59	5	-	158		5.8	
TOTAL	34	83	967	72	43		1165		4.3	
	• •	00			.0	5		5		





Patrick Towles

RUSHING	g	att	yards	td	lo	ong	avg/	c a	vg/g			
2012	5	11	-14			7	-1.3	3	-2.8			
2014	12	145	303	6		48	2.1	1 2	25.2			
2015	10	71	64	5		33	0.9	9	6.4			
TOTAL	27	227	353	11		48	1.6	5 ć	13.1			
PASSING	g		-att-int		rds		long				avg/g	
2012	5	19	-40-1	2	33	1	32			5.8	46.6	99.7
2014	12	225	-393-9	27	18	14	83	57.	3	6.9	226.5	122.5
2015	10	180-	322-13	20	77	9	45	55.			207.7	
TOTAL	27	424-	755-23	50	28	24	83	56.	2	6.7	186.2	116.5
TOTAL OFFENSE	g	rush	pass	tota		avg/g	l					
2012	5	-14	233	219	9	43.8	}					
2014	12	303	2718	3021	1	251.8	}					
2015	10		2077	214		214.1						
TOTAL	27		5028	538		199.3						
RECEIVING	g	rec	yards	td lo	ong	rec	/g	avg/	c a	vg/g	L	
2012	5	0	0	0	0	С	0.0	0.	0	0.0)	
2014	12	1	11	0	11).1	11.	0	0.9		
2015	10	1	1	0	1	С).1	1.	0	0.1		
TOTAL	27	2	12	0	11).1	6.	0	0.4		
SCORING	g	td	rush r	cv re	t	pat 2p	oat	fg	total	а	vg/g	
2012	5	0	0	0 ()	0	0	0	0		0.0	
2014	12	6	6	0 ()	0	0	0	36		3.0	
2015	10	5	5)	0	0	0	30		3.0	
TOTAL	27	11	11	0 ()	0	0	0	66		2.4	
ALL PURPOSE	g	rush	rcv	pr	kr	ir	tot	al	avg/g			
2012	5	-14	0	0	0	0	-1	4	-2.8			
2014	12	303	11	0	0	0	31	4	26.2			
2015	10	64	1	0	0	0	6	5	6.5			
TOTAL	27	353	12	0	0	0	36	5	13.5			
TACKLES	g	ua	а	total		t	fl po	d ff	fr	blk	qbh	
2012	5	0	0	0		0.0-	0 0	0 (0	0	0	
2013	0	0	0	0		0.0-	0 0	0 0	0	0	0	
2014	12	1	0	1		0.0-		0 0		0	0	
2015	10	3	0	3		0.0-		0 0	0	0	0	
TOTAL	27	4	0	4		0.0-		0 0	0	0	0	





Charles Walker

RECEIVING	g	rec	yards	td	long	rec/o	av av	g∕c	a	vg/g	L
2014	12	1	4	0	4	0.1		4.0		0.3	1
2015	10	5	61	0	20	0.5	5 12	2.2		6.1	
TOTAL	22	6	65	0	20	0.3	3 10	0.8		3.0)
PUNT RETURNS	g	no.	yards	td lo	ong	avg/r	avg	/g			
2014	12	0	0	0	0	0.0	0	.0			
2015	10	2	11	0	6	5.5	1	.1			
TOTAL	22	2	11	0	6	5.5	0	.5			
ALL PURPOSE	g	rush	rcv	pr	kr	ir	total	a١	/g/g		
2014	12	0	4	0	0	0	4		0.3		
2015	10	0	61	11	0	0	72		7.2		
TOTAL	22	0	65	11	0	0	76		3.5		
TACKLES	g	ua	а	tota	I	tfl	pd	ff	fr	blk	qbh
TACKLES 2014	<u>g</u> 12	<u>ua</u> 2	<u>a</u> 1		1 <u></u> 3	tfl 0.0-0	pd O	ff O	<u>fr</u> 0	blk O	qbh 0
				3							

Denzil Ware

SCORING	g	td ru	sh	rcv	ret	pat	2pat	fg	g	tota	l a	vg∕g
2015	10	0	0	0	0	0	0	()	2	2	0.2
TOTAL	10	0	0	0	0	0	0	()	2	2	0.2
TACKLES	g	ua	а	t	otal		tfl	pd	ff	fr	blk	qbh
2014	0	0	0		0	0.	0-0	0	0	0	0	0
2015	10	20	15		35	5.0	-12	0	1	0	0	2
TOTAL	10	20	15		35	5.0	-12	0	1	0	0	2
SACKS	g	ua		а	tota	l y	ards					
2014	0	0		0	0.0)	0					
2015	10	1		0	1.0)	4					
TOTAL	10	1		0	1.0)	4					

Darius West

TACKLES	g	ua	а	total	tfl	pd	ff	fr	blk	qbh
2015	8	6	3	9	0.0-0	0	0	0	0	0
TOTAL	8	6	3	9	0.0-0	0	0	0	0	0





Chris Westry

INTERCEPTIONS	g	no. ya	rds	td lo	ng	avg∕r	avg	/g			
2015	10	2	3	0	3	1.5	0	.3			
TOTAL	10	2	3	0	3	1.5	0	.3			
ALL PURPOSE	g	rush	rcv	pr	kr	ir	total	a	vg/g		
2015	10	0	0	0	0	3	3		0.3		
TOTAL	10	0	0	0	0	3	3		0.3		
TACKLES	g	ua	а	total		tfl	pd	ff	fr	blk (qbh
2015	10	22	10	32		1.5-9	9	0	0	0	1
TOTAL	10	22	10	32		1.5-9	9	0	0	0	1
SACKS	g	ua	a	n to	otal	yards	<u>i</u>				
2015	10	1	C) .	1.0	8	}				
TOTAL	10	1	C) .	1.0	8	5				

Stanley Williams

RUSHING	g	att	yards	. 1	td	long	avg/c	av	g/g	
2014	10	74	486		5	58	6.6	4	8.6	
2015	8	98	678		3	75	6.9	8	4.8	
TOTAL	18	172	1164		8	75	6.8	6	4.7	
TOTAL OFFENSE	g	rush	pass	to	tal	avg/	g			
2014	10	486	0	4	86	48.	6			
2015	8	678	0	6	78	84.8	8			
TOTAL	18	1164	0	11	64	64.	7			
RECEIVING	g	rec	yards	td	long	g re	c/g	avg/c	avo	g∕g
2014	10	17	162	1	32	2	1.7	9.5	16	5.2
2015	8	12	52	0	14	1	1.5	4.3	e	5.5
TOTAL	18	29	214	1	32	2	1.6	7.4	11	1.9
SCORING	g	td r	rush r	cv	ret	pat 2	pat	fg	total	avg/g
2014	10	6	5	1	0	0	0	0	36	3.6
2015	8	3	3	0	0	0	0	0	18	2.2
TOTAL	18	9	8	1	0	0	0	0	54	3.0
KICK RETURNS	g	no.	yards	td I	ong	avg	∕r a	vg/g		
2014	10	19	511	0	75	26	.9 !	51.1		
2015	8	0	0	0	0	0	.0	0.0		
TOTAL	18	19	511	0	75	26	.9	28.4		
ALL PURPOSE	g	rush	rcv	pr	k	r ir	tota	al a	vg/g	
2014	10	486	162	0	511	0 1	115	9 1 [.]	15.9	
2015	8	678	52	0	C		73	0 9	91.2	
TOTAL	18	1164	214	0	511	0	188	9 10	04.9	





T.V. Williams

RUSHING	g	att	yards	td	l lo	ng	avg	/c	avg/	<u>'q</u>
2014	5	0	17	0)	0	0.	0	3.	4
2015	3	0	0	0)	0	0.	0	0.	0
TOTAL	8	0	17	C)	0	0.	0	2.	1
RECEIVING	g	rec	yards	td I	ong	re	c∕g	av	g∕c	avg/g
2014	5	4	64	0	42		0.8	10	6.0	12.8
2015	3	1	-5	0	0		0.3	-!	5.0	-1.7
TOTAL	8	5	59	0	42		0.6	1	1.8	7.4
ALL PURPOSE	g	rush	rcv	pr	kr	ir	t to	otal	avg	/g
2014	5	17	64	0	0	0)	81	16	5.2
2015	3	0	-5	0	0	0)	-5	-1	.7
TOTAL	8	17	59	0	0	0)	76	ç	9.5



Opponents

400.8

2015 Kentucky Football Kentucky Individual Season/Career Statistics (as of Nov 14, 2015) All games



SEASON CAREER gain Rushing loss net avg td lg avg/g gain loss net avg td avg/g gp att gp att lg Stanley Williams 6.9 84.8 6.8 64.7 Jojo Kemp 4.6 37.6 4.7 35.8 3.9 25.4 4.5 25.5 Mikel Horton 0.9 Patrick Towles 6.4 1.6 13.1 6.6 15.3 15.3 Drew Barker 6.6 Sihiem King 6.0 3.6 6.0 3.6 Ryan Timmons 0.5 0.1 4.4 2.4 Garrett Johnson 0.0 0.0 0.0 0.0 Team -1.7 -10 -3.3 Total 4.3 144.5 Opponents 4.5 189.3 Passing effic comp-att-int pct yds td lg avg/g effic comp-att-int pct yds td lg avg/g gp gp Patrick Towles 111.23 180-322-13 55.9 207.7 424-755-23 56.2 116.50 186.2 112.04 Drew Barker 13-19-2 13-19-2 68.4 35.7 3 112.04 68.4 35.7 ТΜ 0.00 0-1-0 0.0 0.0 Total 110.95 193-342-15 56.4 45 218.4 130.23 175-292-6 59.9 2115 12 Opponents 75 211.5 Receiving yds avg td lq avg/g no. yds avg td lq avg/g gp no. gp Dorian Baker 9.9 51.4 10.0 35.7 Garrett Johnson 15.9 40.5 62.0 14.6 Jeff Badet 15.6 39.1 14.4 33.8 Blake Bone 10.3 18.6 11.9 18.1 C.J. Conrad 10.5 14.7 10.5 14.7 Stanley Williams 4.3 6.5 11.9 7.4 Ryan Ťimmons 11.6 9.3 11.4 28.4 Mikel Horton 12.6 8.8 9.1 3.7 Charles Walker 12.2 6.1 10.8 3.0 Jojo Kemp 3.0 1.2 5.0 2.4 Sihiem King 1.5 0.6 1.5 0.6 Alexander Montgomery 6.0 2.0 2.0 6.0 Patrick Towles 0.1 0.4 1.0 6.0 T.V. Williams -1.7 -5 -5.0 7.4 11.8 Total 11.3 218.4 12.1 75 211.5 Opponents <u>plays</u> **Total Offense** <u>plays</u> total avg/g rush total rush pass pass avg/g q q Patrick Towles 214.1 199.3 Stanley Williams 84.8 64.7 Jojo Kemp 37.6 35.8 25.4 Mikel Horton 25.5 51.0 Drew Barker 51.0 Sihiem King 3.6 3.6 Ryan Timmons 0.1 2.4 Team -10 -10 -3.3 Total 362.9



2015 Kentucky Football Kentucky Individual Season/Career Statistics (as of Nov 14, 2015) All games

CAREER



SEASON

		1		PA	г		1						PA	λT					
Scoring	td	fg	kick	rush		pass	dxp	saf	pts	td	fg	kick	rus		cv pa	ass	dxp s	saf	pts
Austin MacGinnis	-	13-16	19-20	-	-	-	-	-	58	-	34-43	60-61	-		-	-	-	-	162
Patrick Towles	5	-	-	-	-	-	-	-	30	11	-	-	-		-	-	-	-	66
Dorian Baker	3	-	-	-	-	-	-	-	18	4	-	-	-		-	-	-	-	24
Jojo Kemp	3	-	-	-	-	-	-	-	18	10	-	-	-		-	-	-	-	60
Mikel Horton	3	-	-	-		-	-	-	18	5	-	-			-	-		-	30
Stanley Williams	3	-	-	-	-	-	-	-	18	9	-	-	-		-	-	-	-	54
Garrett Johnson	2	-	-	-		-	-	-	12	4	-	-			-	-		-	24
Jeff Badet	2	-	-	-	-	-	-	-	12	3	-	-	-		-	-	-	-	18
Cory Johnson	1	-	-	-	-	-	-	-	6	1	-	-			-	-		-	6
C.J. Conrad	1	-	-	-	-	-	-	-	6	1	-	-	-		-	-	-	-	6
Blake Bone	1	-	-	-	-		-	-	6	3	-	-			-	-			18
Ryan Timmons	1	-	-	-	-	-	-	-	6	5	-	-	-		-	-	-	-	30
Miles Butler		-	4-5			-	-		4	-		4-5	-		-	-			4
Denzil Ware		-		-		-	1	-	2	-		+ 5				-	1	-	2
Total	25	13-16	23-25				1		214										2
Opponents		12-17	31-32	1-2	1	1-1	-	-	281										
орронскиз	55	12-17	JI-JZ	1-2		1-1	-	_	201										
Punt Returns	no.	vde	01/0	td l	~					no	vdc	01/0	td	la					
Ryan Timmons			avg 7.4	td l 0 1						<u>no.</u> 9	yds 72	avg 8.0	<u>td</u>	<u>lg</u> 19					
Charles Walker	2		5.5		9 6					2	11	5.5	0	6					
Total	10			0 1						Z	11	5.5	U	0					
	18		10.5	1 8															
Opponents	10	109	10.5	1 0	4														
Kick Returns	no.	. yds	avg	td l	a					no.	yds	avg	td	la					
Sihiem King	20			0 4						20	431	21.5	0	<u>lg</u> 48					
J.D. Harmon	20		41.5	0 6						5	155	31.0	0	40 60					
Jabari Johnson										3	23	7.7	0	10					
Ryan Timmons	1				6 5					3	43	14.3	0	35					
Alexander Montgomery	1		16.0							3 1	43	14.3	0	35 16					
Total	25			0 1						I	10	10.0	0	10					
	25		21.0	1 10															
Opponents	33	/53	22.8	1 10	U														
Interceptions	no.	yds	avg	td l	a					no.	yds	avg	td	lg					
Chris Westry	2				<u>y</u> 3					2	<u>yus</u> 3	1.5	0	<u>iy</u> 3					
J.D. Harmon	2			-	0					4	8	2.0	0	8					
Josh Forrest	1				0					4	71	17.8	1	39					
Khalid Henderson	1									2	5	2.5	0	5					
Total	6		0.0	0	<u>0</u> 3					Z	5	2.0	0	0					
Opponents	15	214	14.3	1 5	3														
Fumble Returns	no.	vds	21/0	td le	a					no	vde	avg	td	la					
Cory Johnson	110.			td log 1 7						 <u>no.</u> 1	<u>yds</u> 77	77.0	1	<u>lg</u> 77					
Total	1		77.0	1 7						I	11	11.0	1	11					
	2		19.0	0 2															
Opponents	Z	. 38	19.0	U 24	4														



2015 Kentucky Football Kentucky Individual Season/Career Statistics (as of Nov 14, 2015) All games



SEASON

CAREER

All Purpose	g	rush	rcv	pr	kr	ir	total	avg/g	g	rush	rcv	pr	kr	ir	total	avg/g
Stanley Williams	8	678	52	0	0	0	730	91.2	18	1164	214	0	511	0	1889	104.9
Garrett Johnson	10	0	620	0	0	0	620	62.0	22	0	891	0	17	0	908	41.3
Dorian Baker	10	0	514	0	0	0	514	51.4	20	0	713	0	0	0	713	35.7
Sihiem King	10	36	6	0	431	0	473	47.3	10	36	6	0	431	0	473	47.3
Jeff Badet	10	0	391	0	0	0	391	39.1	20	0	676	0	0	0	676	33.8
Jojo Kemp	10	376	12	0	0	0	388	38.8	33	1181	80	0	0	0	1261	38.2
Mikel Horton	10	254	88	0	0	0	342	34.2	22	560	82	0	0	0	642	29.2
Blake Bone	10	0	186	0	0	0	186	18.6	21	0	380	0	0	0	380	18.1
Ryan Timmons	10	1	93	59	5	0	158	15.8	34	83	967	72	43	0	1165	34.3
C.J. Conrad	10	0	147	0	0	0	147	14.7	10	0	147	0	0	0	147	14.7
J.D. Harmon	10	0	0	0	83	0	83	8.3	34	0	0	0	155	8	163	4.8
Charles Walker	10	0	61	11	0	0	72	7.2	22	0	65	11	0	0	76	3.5
Patrick Towles	10	64	1	0	0	0	65	6.5	27	353	12	0	0	0	365	13.5
Drew Barker	3	46	0	0	0	0	46	15.3	3	46	0	0	0	0	46	15.3
Alexander Montg	9	0	18	0	16	0	34	3.8	9	0	18	0	16	0	34	3.8
Jabari Johnson	10	0	0	0	6	0	6	0.6	24	0	0	0	23	0	23	1.0
Chris Westry	10	0	0	0	0	3	3	0.3	10	0	0	0	0	3	3	0.3
T.V. Williams	3	0	-5	0	0	0	-5	-1.7	8	17	59	0	0	0	76	9.5
Team	3	-10	0	0	0	0	-10	-3.3								
Total	10	1445	2184	70	541	3	4243	424.3								
Opponents	10	1893	2115	189	753	214	5164	516.4								
Field Coole				ط امم	a blk	1				aood	long	blkd				
Field Goals			tt goo						att 43	<u>good</u> 34	long 54	blkd 0				
Austin MacGinnis Total			6 1 6 1			<u>)</u>			43	34	54	0				
			7 1			2										
Opponents		I	/ 1	Ζ Ο.	Ζ.	2										
Punting				no.	yds a	vg lg	blk		no.	yds	avg lg	blk				
Landon Foster				50 2	019 40				245	10253	41.8 60					
Bryan Kirshe				1	31 31	.0 31	0		1	31	31.0 31	0				
Team				1	55	.0 5	0									
Total				52 2	055 39	0.5 53	1									
Opponents					936 40		0									
Kickoffs		no.		vg tb	ob				no.	yds	avg tb					
Austin MacGinnis			2124 62		0				101		60.2 39					
Miles Butler			767 59		0				13	767	59.0 C	0				
Total			2891 6		0											
Opponents		56	3428 6	1.2 28	0											

2015 Kentucky Football Kentucky Individual Season/Career Statistics (as of Nov 14, 2015) All games

		SEASO	N STAT	TISTI	CS										CAREER	R STA	TISTIC	:s					
KICKOFFS	No.	Yds	Avg	тв	ов	Retn	Net		n 				No.	Yd	s Avg	f TB	ОВ						
Austin MacGinnis	34	2124	62.5	14	0	••••				•••			101	608	5 60.2	39	1						
Miles Butler	13	767	59.0	0	0	• • • • •				• • •			13	76	7 59.0) ()	0						
Total	47	2891	61.5	14	0	753	38.0	2	6														
Opponents	56	3428	61.2	28	0	541	39.1	2	5														
DEFENSIVE LEADERS		Solo	Ast	Tota	1	TFL S	acks	Int	PBU	FR	FF	Blk	GP	Solo	Ast To	tal	TFL	Sacks					Blk
45 Josh Forrest	10	31	46	7	7	5.5	3.5	1	5		1		43	109	107	216	15.0	4.5	4	7		2	2
15 Marcus McWilson	10	31	34	6	5	1.5	1.0		2		1		30	51	54	105	4.5	1.5	3	3	1	1	
67 Cory Johnson	9	23	36	5	9	5.5	2.0		1	1	1	1	21	27	42	69	9.5	4.5		2	1	2	1
1A A.J. Stamps	10	32	22	5	4	0.5			8				22	73	37	110	1.5		4	13			
22 Khalid Henderson	9	29	24	5	3	5.0	1.0	1		1	1		45	94	89	183	11.5	2.0	2	4	4	4	
91 Farrington Huguenin	n 10	20	24	4	4	1.0			2	1		1	46	44	43	87	2.0			3	2		2
33 Ryan Flannigan	7	19	24	4	3	0.0			2				19	47	53	100	1.5	0.5		3			
35 Denzil Ware	10	20	15	3	5	5.0	1.0				1		10	20	15	35	5.0	1.0				1	
6A Jason Hatcher	7	14	18	3	2	4.0	1.0		2				28	48	31	79	12.5	4.5		2			
21 Chris Westry	10	22	10	3	2	1.5	1.0	2	7				10	22	10	32	1.5	1.0	2	7			
27 Mike Edwards	10	20	10	3	0	1.0			2		1		10	20	10	30	1.0			2		1	
47 Jabari Johnson	10	10	18	2	8	2.0	0.5						24	20	29	49	6.0	0.5			1		
24 Blake McClain	10) 17	11	2	8	1.0			4		1		33	68	47	115	4.0	3.0		16		2	
96 Regie Meant	ε	14	13	2	7	1.5	1.0						19	23	22	45	3.5	3.0			1	1	
1B J.D. Harmon	10) 9	13	2	2	0.0		2	2		1		34	43	32	75	2.0		4	6	1	3	
69 Matt Elam	10) 10	11	2	1	0.0							22	17	14	31	0.0			2			
90 Melvin Lewis	e	5 8	12	2	0	2.0	1.0						18	22	35	57	4.5	1.5				1	
16 Cody Quinn	ç		5	1	8	1.0			2	1			41	74	31	105	2.5			16	1		
29 Derrick Baity	10	12	5	1	7	1.0							10	12	5	17	1.0						
25 Darius West	ε		3		9	0.0							8	6	3	9	0.0						
34 Jordan Jones	7	3	6		9	0.0				1			7	3	6	9	0.0				1		
5 Kendall Randolph	ε	5	3		8	0.5			1	1			20	16	8	24	2.5	1.0		2	2	1	
19 Joey Herrick	5	3	5		8	0.0							26	3	5	8	0.0						
7A Daron Blaylock	10) 1	6		7	0.0							43	22	23	45	0.0			2			
88 Charles Walker	10		2		6	0.0							22	6	3	9	0.0						
94 Courtney Miggins			5		6	0.5								1	5	6	0.5						
9B Adrian Middleton	3		2		4	0.0							4	2	2	4	0.0						
17 Alexander Montgomer			1		3	0.0							9	2	1	3	0.0						
14 Patrick Towles	10				3	0.0							27	4		4	0.0						
3A Fred Tiller	e		2		2	0.0							41	86	38	124	5.0	0.5	2	15	2		
9 Garrett Johnson	10		1		2	0.0							22	2	1	3	0.0						•
2 Dorian Baker	10) 2			2	0.0							20	2		2	0.0						•
57 Zach Myers	10) .	1		1	0.0							14		1	1	0.0						•
59 Kelly Mason	10				1	0.0				1			45	3	3	6	0.0				1		
74 Cole Mosier					1	0.0				-			20	1		1	0.0						
98 Tymere Dubose	3				1	0.0							3	1		1	0.0						
40 Nico Firios	3				1	0.0							3	1		1	0.0					•	
41 Josh Allen	10		1		1	0.0			1				10	-	1	1	0.0			1			
6 Blake Bone	10		-		1	0.0			-				21	2	-	2	0.0			-		•	
3 Jojo Kemp	10				1	0.0			-	1	1		33	2		2	0.0				1	1	
9A Landon Foster	10				1	0.0			-	-	-		46	2	1	3	0.0				-		
Total	10		390	78		40	13	6	41	8	9	2		-	-	-		•	-	-	-	-	-
Opponents	10		284	64		66	25	15	39	4	6	1											
	- •									-	-	-											

2015 KENTUCKY FOOTBALL DEPTH CHART (as of Mon. Nov. 16)

	OFFENSE		DEFENSE
TE	87 C.J. Conrad, 6-5, 245, Fr-HS 86 Darryl Long, 6-4, 246, Fr-RS	DE	91 Farrington Huguenin, 6-4, 282, Sr-3L 94 Courtney Miggins, 6-5, 285, Jr-JC
LT	70 Jordan Swindle, 6-7, 309, Sr-3L 74 Cole Mosier, 6-6, 335, So-1L	NG	69 Matt Elam, 6-7, 360, So-1L 99 Adrian Middleton, 6-3, 295, FrRS
LG	68 Nick Haynes, 6-5, 308, So-1L 75 Zach West, 6-4, 309, Sr-3L	DT	67 Cory Johnson, 6-3, 300, Sr-1L 96 Regie Meant, 6-4, 302, So-1L
С	72 Jon Toth, 6-5, 310, Jr-2L 57 Zach Myers, 6-3, 300, Jr-Sq	DE/LB	35 Denzil Ware, 6-2, 255, Fr-RS 47 Jabari Johnson, 6-1, 272, Sr-2L
RG	69 Ramsey Meyers, 6-4, 320, So-1L 74 Cole Mosier, 6-6, 335, So-1L 65 Jervontius "Bunchy" Stallings, 6-3, 335, Fr-RS	SLB	6 Jason Hatcher, 6-3, 252, Jr-2L 41 Josh Allen, 6-5, 210, FrHS
RT	73 Kyle Meadows, 6-5, 298, So-1L 64 George Asafo-Adjei, 6-5, 325, Fr-HS	MLB	45 Josh Forrest, 6-3, 255, Sr-3L 34 Jordan Jones, 6-2, 215, Fr-HS
WR	13 Jeff Badet, 6-0, 182, So-1L 6 Blake Bone, 6-5, 208, So-1L 82 T.V. Williams, 5-10, 155, So-1L	WLB O	22 Khalid Henderson, 6-1, 235, Sr-3L or 33 Ryan Flannigan, 6-2, 225, Sr-1L 34 Jordan Jones, 6-2, 215, Fr-HS
WR	2 Dorian Baker, 6-3, 208, So-1L 9 Garrett Johnson, 5-11, 182, So-1L	NICKEL	24 Blake McClain, 5-11, 195, Jr-2L 5 Kendall Randolph, 6-0, 180, So-1L
WR	9 Garrett Johnson, 5-11, 182, So-1L 1 Ryan Timmons, 5-10, 192, Jr-2L 88 Charles Walker, 5-11, 203, So-1L	СВ	21 Chris Westry, 6-4, 185, Fr-HS 11 J.D. Harmon, 6-2, 197, Jr-2L 3 Fred Tiller, 6-0, 180, Sr-3L
QB	7 Drew Barker, 6-3, 225, Fr-RS 14 Patrick Towles, 6-5, 240, Jr-2L	S	15 Marcus McWilson, 6-0, 208, Jr-2L 24 Blake McClain, 5-11, 195, Jr-2L
FB	12 Reese Phillips, 6-2, 225, So-1L 48 Will Tom Collins, 5-11, 238, Jr-Sq	S	27 Mike Edwards, 6-0, 200, Fr-RS 1 A.J. Stamps, 6-0, 205, Sr-1L
ĨĎ	49 Tanner Fink, 6-2, 233, Jr-Sq	СВ	29 Derrick Baity, 6-3, 180, Fr-HS 5 Kendall Randolph, 6-0, 180, So-1L
RB c	18 Stanley "Boom" Williams, 5-9, 196, So-1L or 4 Mikel Horton, 6-1, 226, So-1L 3 Jojo Kemp, 5-10, 200, Jr-2L	SNAP	or 16 Cody Quinn, 5-10, 180, Sr-3L 59 Kelly Mason, 6-3, 235, Sr-3L
	10 Sihiem King, 5-9, 172, Fr-HS		SPECIALISTS

К 99 Austin MacGinnis, 5-10, 175, So-1L 95 Miles Butler, 5-9, 171, Fr-RS

12 Reese Phillips, 6-2, 225, So.-1L

HOL

- Ρ 9 Landon Foster, 6-1, 178, Sr-3L 93 Bryan Kirshe, 6-0, 150, Fr-RS
- KOR 10 Sihiem King, 5-9, 172, Fr-HS 11 J.D. Harmon, 6-2, 197, Jr-2L 1 Ryan Timmons, 5-10, 192, Jr-2L 13 Jeff Badet, 6-0, 182, So-1L
- PR 1 Ryan Timmons, 5-10, 192, Jr-2L 82 T.V. Williams, 5-10, 155, So-1L