# 2015 KENTUCKY 2015

## FOOTBALL





## THE VANDERBILT GAME

#### **KENTUCKY** (4-5, 2-5 SEC)

9/5	UL Lafayette [ESPNU]	W, 40-33
9/12	*at South Carolina [SECN]	W, 26-22
9/19	*Florida [SECN]	L, 14-9
9/26	*No. 23/25 Missouri [SECN]	W, 21-13
10/3	Eastern Kentucky [SECN]	W, 34-27 (ot)
10/15	*Auburn [ESPN]	L, 30-27
10/24	*at Mississippi State [SECN]	L, 42-16
10/31	*Tennessee [SECN]	L, 52-21
11/7	*at Georgia [SECN]	L, 27-3
11/14	*at Vanderbilt [SECN]	4:00 p.m.
11/21	Charlotte [SECN+]	7:30 p.m.
11/28	Louisville	TBD
All time	s FT: * SFC game	

#### VANDERBILT (3-6, 1-4 SEC)

9/3	Western Kentucky [SECN]	L, 14-12
9/12	*No. 10/9 Georgia [CBS]	L, 31-14
9/19	Austin Peay [SECN]	W, 47-7
9/26	*at No. 3/5 Ole Miss [ESPNU]	L, 27-16
10/3	at Middle Tenn. St. [CBSCS]	W, 17-13
10/17	*at South Carolina [SECN]	L, 19-10
10/24	*Missouri [SECN]	W, 10-3
10/31	at No. 18/29 Houston [ESPN2]	L, 34-0
10/31	at No. 18/29 Houston [ESPN2]	L, 34-0
11/7	*at No. 11/12 Florida [ESPN]	L, 9-7
11/14 11/21 11/28	*Kentucky [SECN] *Texas A&M [SECN] *at Tennessee es ET; * SEC game	4:00 p.m. 7:30 p.m. TBD

#### ABOUT THE GAME

#### **TV • SEC NETWORK**

Play-by-Play	Tom Hart
Analyst	Andre Ware
Sideline	Laura Rutledge

#### RADIO • UK SPORTS NETWORK

Play-by-Play	Tom Leach
Analyst	Jeff Piecoro
Sideline	Dick Gabriel

SATELLITE RADIO Channel 190 - XM Channel 83 - Sirius

INTERNET RADIO • www.UKathletics.com Live Audio - free; Live Stats

TICKETS · available, www.vucommodores.com

HASHTAG • #UKvsVU

## SATURDAY, NOV. 14 • 4 P.M. EST • SEC NETWORK NASHVILLE, TENN. • VANDERBILT STADIUM (40,550)

**GAME 10** 

## UK WRAPS UP SEC SLATE IN ROAD FINALE AT VANDERBILT

The Kentucky football team will seek to end Southeastern Conference play with its fifth win of the season in its road finale at Vanderbilt on Saturday, with kickoff slated for 4 p.m. ET at Vanderbilt Stadium.

Kentucky is coming off a setback at Georgia last week, with the Bulldogs scoring 17 unanswered points in the second half to post the 27-3 win.

The Wildcats are seeking their second consecutive win over Vanderbilt, after posting a 17-7 win over the Commodores in Lexington last season. The two teams have met every season since 1945, with UK leading the series by a narrow margin, 42-41-4.

UK has averaged 22.6 points per game in 2015, totaling 135.8 rushing yards and 228.7 passing yards per game. Sophomore TB Boom Williams has led the rushing attack with 563 yards and three TDs, with junior QB Patrick Towles throwing for 2,011 yards and 10 TDs. Sophomore WR Dorian Baker paces the club with 45 catches, with sophomore WR Garrett Johnson leading the team with 611 receiving yards, on 38 catches. Defensively, senior LB Josh Forrest has a team-high 76 tackles and 3.5 sacks.

## GAME CENTER - #UKvsVU

	KENTU	KY WILDCAT	5	VAN	IDERB	ILT COMMODORES	
Record:	4-5, 2-5 8	Southeastern Co	nference	Record:	3-6, 1-4	4 SEC	
Ranking:	Not ranke	d		Ranking:	Not rar	nked	
Coach:	Mark Stor	ops (lowa, 1989)	)	Coach:	Derek I	Mason (N. Arizona, 1993)	
Last Game:	L, 27-3 at	Georgia		Last Game:	L, 9-7 a	at Florida	
Record:	11-22 (Th	ird season)		Record:	6-15 (S	Second season)	
at UK:	11-22 (Th	ird season)		at VU:	6-15 (S	Second season)	
vs. VU:	1-1			vs. UK:	0-1		
		K laada 40.44		Leet Meetine			
Series Recor In Nashville		K leads, 42-41-4 U leads, 26-19-2		Last Meeting	:	Kentucky won, 17-7 (H)	
minastiville	. V	0 leaus, 20-19-4	<u> </u>				

## **QUICK NOTES**

• Junior QB Patrick Towles ranks sixth in UK history in passing yards (4,962), completions (414), attempts (729) and total offense (5,291).

 Senior LB Josh Forrest - recruited to UK as a wide receiver out of Paducah, Ky. - has 76 tackles on the year to lead the team and is sixth in the SEC in tackles. After his eighth career double-digit tackle effort last week at Georgia, Forrest has 215 tackles in his career. He ranked third in the SEC in tackles per game with 110 stops in 2014.

• Freshman CB Chris Westry has had a big impact on the UK secondary in 2015, starting all nine games. Westry has two interceptions, 31 tackles and six pass break-ups, with one interception coming at Mississippi State, the first interception thrown this season by Buldogs' quarterback Dak Prescott.

• UK is looking for its first win in Nashville over Vanderbilt since 2009, a 24-13 win. Derrick Locke rushed 25 times for 144 yards in the win, with Randall Cobb totaling two TDs and 99 yards rushing.

• Sophomore WR Dorian Baker has a team-high 45 catches. Since 2004, only two UK receivers have had 45 receptions in their first nine games, Randall Cobb (59, 2010) and Keenan Burton (46, 2006). Baker has made a habit of key catches, with 25 of his 45 receptions going for a first down or TD.

• Junior center Jon Toth is on the watch list for the Rimington Trophy, given to the NCAA's top center. Toth has made a team-leading 32 consecutive starts.

• Last week at Georgia, true freshman CB Derrick Baity made his first collegiate start, joining Westry and safety Mike Edwards as three freshmen who started in the UK secondary.

• UK's running back combination of junior Jojo Kemp, sophomores Mikel Horton and Boom Williams, and freshman Sihiem King have combined for 1,171 rushing yards on 226 carries, good for 5.18 yards per carry.

• Senior punter Landon Foster is a semifinalist for the Wuerffel Trophy, given to the nation's top community servant. He is also a candidate for the Ray Guy Award, awarded to the NCAA's top punter, and the Campbell Trophy, which honors the nation's top scholar athlete.

• For the first time in school history, Kentucky's first six games were all decided by eight points or less.

• Kentucky has won 27 consecutive games when staked to a third-quarter lead, the longest streak in the SEC. UK is 10-0 in the coach Mark Stoops era when holding a lead entering the fourth quarter.

• The UK campus is in the midst of more than \$1.7 billion of construction projects. UK Athletics is financing \$65 million of the new Academic Science Building, believed to be the first athletic department in the nation to provide the majority of financing for a campus academic building.

#### 2015 KENTUCKY FOOTBALL • #ALLIN

UK Media Relations Susan Lax	WEEK	LY MEDIA SCHE	DULE - GAME 1	.0 - VANDERBI	LT GAME	859.257. slax0@uk
Monday - 9	Tuesday - 10	Wednesday - 11	Thursday - 12	Friday - 13	Saturday - 14	Sunday - 1
Weekly		Stoops SEC telecon-			Kentucky at	

#### vveekiy ference 12:40 p.m. Vanderbilt news luncheon. Offensive players/ No availability 4 p.m. ET Lunch 11:15 a.m. coaches post Stoops post practice No availability Defensive players/ Coach Stoops at practice coaches post post-game noon practice availability

#### QUICK FACTS

Location: Lexington, Ky. Founded: 1865 Enrollment: 30.000 Nickname: Wildcats Colors: Blue (PMS 286) and White Conference: Southeastern (Eastern Division) Stadium: Commonwealth Stadium (61,000) President: Dr. Eli Capilouto Athletics Director: Mitch Barnhart Faculty Representative: Joseph L. Fink III

#### **COACHING STAFF**

Head Coach: Mark Stoops

Assistant Coaches:

- Derrick Ansley, cornerbacks
- Andy Buh, outside linebackers
- Jimmy Brumbaugh, defensive line
- Jonathan Cooley, graduate assistant/defense
- Shannon Dawson, offensive coordinator, QBs
- Max Drisko, graduate assistant/offense
- D.J. Eliot, defensive coordinator, linebackers
- Tommy Mainord, wide receivers
- Vince Marrow, tight ends, recruiting coord.
- Mark Pelini, graduate assistant/offense
- John Schlarman, offensive line
- Chad Scott, RBs, running game coord.
- Casey Vance, graduate assistant/defense

#### MEDIA RELATIONS STAFF DIRECTORY Assistant AD/Media Relations/Stoops Contact

- Tony Neely 859-257-3838 tneely@uky.edu
- Assoc. Media Relations Dir./Football Contact Susan Lax - 859-257-8420 slax0@uky.edu
- Assoc. Media Relations Director Eric Lindsey - 859-257-8429 eric.lindsey@uky.edu
- Senior Assistant Media Relations Director Deb Moore - 859-257-8506 deb.moore@email.uky.edu
- Asst. Media Relations Director/Ast. Football Contact Evan Crane - 859-257-8431 wesley.crane@uky.edu
- Asst, Media Relations Director/Ast, Football Contact Brent Ingram - 859-257-8504 brent.ingram@email.uky.edu
- Assistant Media Relations Director Jake Most - 859-257-3838 jake.most@email.uky.edu
- Assistant Media Relations Director Chris Shoals - 859-257-3652
- christopher.shoals@email.uky.edu Office Coordinator
- Stephanie Guy 859-257-3838 stephanie.guy@uky.edu

## **MEDIA INFORMATION**

#### CREDENTIAL REQUESTS

Media credentials for the 2015 University of Kentucky football home schedule should be requested online at www.sportssystems.com/kentucky.

Credentials should be requested by the sports editor/director of the media entity. All of the credential requests from a media outlet should go on one credential form. If you have any questions, please contact Susan Lax at 859-257-3838.

Credentials for away games should be requested through the home team media relations director.

#### **UK WEBSITE -- UKATHLETICS.COM**

Visit the official University of Kentucky Athletics web site at UKathletics.com. The official Southeastern Conference web site is secsports.com.

#### COLLEGEPRESSBOX.COM

collegepressbox.com is the official media website for Division I football. Access and download weekly game notes, quotes, statistics, media guides, headshots, logos and more for each conference and its member schools. Login information will be distributed to accredited media or you can apply for a password by sending an e-mail to password@collegepressbox.com.

#### UK ATHLETICS LAUNCHES FOOTBALL GAMEDAY SITE

UKathletics.com has introduced an interactive, informative Football Gameday site designed to answer questions for fans that plan on attending the 2015 home games.

The site is broken down into eight categories: Shuttle Info, Directions and Traffic, Parking, Maps, RV Information, Commonwealth Stadium A-Z, About Lexington and Traditions. Should you have additional questions or concerns regarding your Gameday experience, please submit an email to UKGameday@uky.edu.

#### UK MEDIA CONFERENCE

Every Monday - excluding bye weeks - head coach Mark Stoops will host a news conference/luncheon in Wildcat Den inside Gate 1 of Commonwealth Stadium. Lunch will be served at 11:15 a.m. with Coach Stoops talking at Noon.

#### UK NEWS CONFERENCE VIDEO

The Mark Stoops news conferences held on Mondays during the season will be available to the media for video download through XOS Video. E-mail Susan Lax for access information.

#### SEC HEAD COACHES' TELECONFERENCE

The SEC head coaches' teleconference is on Wednesdays from 11 a.m. to 1 p.m. ET. Coach Mark Stoops' time slot is 12:40 p.m. The call-in number is 877-381-5694. A passcode will be issued each week by the SEC office.

#### INTERVIEWS AT PRACTICE

Interviews will be conducted at the Nutter Training Center or by telephone at the conclusion of each practice on Tuesdays and Wednesdays.

#### FOLLOW KENTUCKY FOOTBALL ON SOCIAL MEDIA



@UKFootball @UKCoachStoops @UKStoopsTroops @CoachDawsonUK @CoachEliot @DanslevAnslev

@CoachBrumbaugh @CoachMainordUK @vincemarrow @CoachSchlarman @CoachChadScott @UKCoachBuh

.3838 v.edu

15



Kentucky Football



UKFootball

UKStoopsTroops

Kentucky Wildcats

## **GAME NOTES VS. VANDERBILT**

#### SERIES VS. VANDERBILT

• Kentucky leads the all-time series with Vanderbilt, 42-41-4. The Commodores lead the series in Nashville, 26-19-2.

- Kentucky won the last meeting, 17-7 in 2014 in Lexington.
- The series began in 1896, with a 6-0 Vanderbilt win in Nashville.
- Since a two-year hiatus in the series from 1943-44, the teams have met each season since 1945.
- Biggest UK win: 49 (52-3) in 1978 in Lexington.
- Biggest Vanderbilt win: 50 (50-0) in 1897 in Nashville.
- · Games decided by 7 points or less: Vanderbilt leads, 13-11-4.

#### **UK'S TENNESSEE NATIVES**

UK has just two natives of Tennessee on its roster, senior punter Landon Foster (Franklin) and sophomore QB Reese Phillips (Signal Mountain).

#### IN THE LAST MEETING IN THE SERIES

• In the last meeting between the two teams, Kentucky posted a 17-7 win, riding a strong defensive performance to the first SEC win in the Coach Mark Stoops era.

In a game with all the scoring done in the first half, UK's defense pitched a shutout, with the only Vanderbilt
points coming on an interception return for a TD from Darrius Sims to tie the game early in the second quarter.

• UK then scored the final 10 points on the game, with QB Patrick Towles pushing it in from a yard out with eight seconds in the half to complete a 12-play drive.

• UK held Vanderbilt to eight first downs, 54 yards rushing and 85 yards passing. UK totaled 384 total yards, including 201 in the air.

• TB Braylon Heard led UK with 15 carries for 62 yards, with TB Jojo Kemp rushing for 60 yards on eight carries.

• Towles was 23-for-30 for 201 yards, one TD and one interception, also rushing it 15 times. WR Javess Blue had a team-high four catches for 35 yards, with Towles connecting with 11 different receivers.

• Defensively, UK was led by 1.5 sacks from Bud Dupree, with Ashely Lowery, Marcus McWilson and A.J. Stamps each intercepting a pass.

• Vanderbilt's ground game was led by Ralph Webb, who had 44 yards on 13 carries. QB Wade Freebeck was 8-for-25 for 85 yards, connecting three times to C.J. Duncan.

## A WIN ON SATURDAY WOULD ...

Improve Kentucky to 5-5, giving UK five wins in consecutive seasons for the first time since 2010-11.

- · Give the Wildcats their first win in Nashville since 2009.
- Lift UK to two road SEC wins in a single season for the first time since a seven-win season in 2009.
- Give the Wildcats a 3-5 record in SEC play, marking their first three-win season in league action since 2009.
- · Give Kentucky three SEC wins for only the fifth time since 2000.

• Give Kentucky three wins against the SEC Eastern Division for the first time since the league split into divisions in 1992.

Kentucky		Vanderbilt
4-5	Record	3-6
2-5	Conference Record	1-4
22.6	Scoring/Game	14.8
364.4	Total Offense/Game	339.8
135.8	Rushing Yards/Game	154.9
228.7	Passing Yards/Game	184.9
21.2	Kickoff Returns (avg.)	19.8
7.4	Punt Returns (avg.)	7.2
40.1	Punting (avg.)	40.1
28:45	Time of Possession/Game	32:43
38%	Third Down Conv. (pct.)	39%
69%	Fourth Down Conversion (pct.)	50%
28.9	Points Allowed/Game	17.4
411.9	Total Yards Allowed/Game	316.1
195.3	Rush Yards Allowed/Game	112.4
216.6	Pass Yards Allowed/Game	203.7

#### SEC STANDINGS

EASTERN DIVISION				
Team	SEC	Pct.	All	Pct.
Florida	6-1	.857	8-1	.889
Georgia	4-3	.571	6-3	.667
Tennessee	3-3	.500	5-4	.556
Kentucky	2-5	.286	4-5	.445
Vanderbilt	1-4	.200	3-6	.333
Missouri	1-5	.167	4-5	.445
South Carolina	1-6	.143	3-6	.333
WESTERN DIVISI	ON			
Team	SEC	Pct.	All	Pct.
Alabama	5-1	.833	8-1	.889
LSU	4-1	.800	7-1	.875
Ole Miss	4-2	.667	7-3	.700
Mississippi St.	3-2	.600	7-2	.778
Arkansas	3-2	.600	5-4	.556
Texas A&M	3-3	.500	6-3	.667
Auburn	2-4	.333	5-4	.556



## SATURDAY IN THE SEC ...

#### Saturday, Nov. 14

Arkansas at LSU [ESPN] - 7:15 p.m. ET Alabama at Mississippi St. [CBS] - 3:30 p.m. ET Florida at S. Carolina [ESPN] - 12 p.m. ET Georgia at Auburn [CBS] - 12 p.m. ET North Texas at Tennessee [SECN] - 12 p.m. ET Kentucky at Vanderbilt [SECN] - 4 p.m. ET W. Carolina at Texas A&M [ESPNU] - 7 p.m. ET BYU at Missouri [SECN] - 7:30 p.m. ET



#### NATIONAL POLLS (NOV. 8)

#### AP TOP 25

12345678910 <b>1</b> 12345678920222	TCU Michigan State Michigan Houston North Carolina UCLA Florida State <b>Mississippi State</b> Temple Navy	9-0 9-0 8-1 8-0 9-0 8-1 8-1 8-1 8-1 8-1 8-1 8-1 7-2 9-0 8-1 7-2 8-1 7-2 8-1	1489 1460 1351 1256 1219 1144 1091 1050 900 3 <b>887</b> 858 2 841 8 807 8 684 1 561 2 506 4 403 4 379 2 <b>357 4</b> 310 2 2182
21 22 23 24 25	l emple Navy Wisconsin Northwestern Memphis		

#### UK Opponents Receiving Votes: n/a

#### **AMWAY COACHES TOP 25**

1Ohio State(34)2Clemson(21)3Baylor(5)4Alabama(3)5Oklahoma State6Notre Dame7Stanford8Iowa9LSU10Florida11Oklahoma12TCU13Utah14Michigan State15Michigan16Houston17North Carolina18UCLAFlorida State20Mississippi State21Temple22Wisconsin23Navy24Northwestern25Memphis	9-0 9-0 8-0 8-1 9-0 8-1 9-0 7-1 <b>8-1</b> 8-1 8-1 8-1 8-1 8-1 8-1 7-2 9-0 8-1 7-2 7-2 7-2 8-1 8-2 7-1 7-2 8-1	$\begin{array}{c} 1526\\ 1511\\ 1439\\ 1410\\ 1267\\ 1234\\ 1197\\ 1119\\ 1023\\ 949\\ 2\\ 936\\ 2\\ 898\\ 9\\ 862\\ 1\\ 849\\ 8\\ 683\\ 2\\ 524\\ 4\\ 413\\ 4\\ 413\\ 3\\ 326\\ 3\\ 227\\ -\\ 212\\ -\\ 166\\ -\\ 147\\ 9\end{array}$
---	---	--

UK Opponents Receiving Votes: Georgia 5

#### **KENTUCKY IN THE POLLS**

DATE Presease Week 1 Week 2 Week 3 Week 4 Week 5 Week 6 Week 6 Week 8 Week 9 Week 10	NR NR NR NR NR NR NR NR	<u>Coaches</u> NR NR RV RV RV RV RV RV NR NR NR	BCS - - - - - - - - - - NR
	) NR		- NR NR
Week 12 Week 13	2 -	-	-

#### SCOUTING THE DORES

Vanderbilt (3-6, 1-4 SEC) enters the game on a two-game losing streak, with both loses coming on the road. Last week, VU suffered a narrow 9-7 loss at No. 11 Florida, suffering the setback on a 43-yard field goal with just over two minutes remaining in regulation.

 Vandy has wins over Austin Peay and Middle Tennessee in non-conference play, owning a 10-3 win over Missouri on Oct. 24.

• The Dores are averaging 14.8 points per game, totaling 154.9 rushing and 184.9 passing yards per game.

Defensively, VU has allowed 17.4 points per game, 112.4 rushing yards and 203.7 passing yards per game. · Ralph Webb leads the team with 811 yards on 198 carries with five TDs. Darrius Sims has 216 yards on 33 carries. QB Johnny McCrary has thrown for 1,529 yards and six TDs in seven starts, with Kyle Shurmur making two starts.

 Trent Sherfield leads the team with 41 catches for 518 yards and two TDs. Steven Scheu and Webb each have 21 catches.

 Defensively, LB Zach Cunningham has 68 tackles, 12.5 tackles for a loss and 3.5 sacks. Darreon Herring has 46 tackles, with Oren Burks, Ryan White and Jahmel McIntosh (two) owning interceptions.

 Tommy Openshaw is 12-of-19 in field goal attempts, with a long of 49. Openshaw has also punted 54 times for 40.7 yards, with a long of 78 and 19 punts downed inside the 20-yard line.

#### KENTUCKY'S 2016 SCHEDULE ANNOUNCED

The 2016 Kentucky football schedule will feature seven home games and five road tilts.

 Kentucky will face a challenging schedule in 2016, including home conference games with South Carolina, Vanderbilt, Georgia and Mississippi State. UK will travel to Florida, Alabama, Tennessee, Missouri and non-conference foe Louisville.

• UK will open its schedule with the 2016 lidlifter vs. Southern Miss on Sept. 3 at Commonwealth Stadium. The Wildcats will then travel to Florida on Sept. 10 to open its league slate, before breaking from SEC play to host New Mexico State on Sept. 17.

• The Wildcats will then face three SEC foes, hosting South Carolina (Sept. 24) and Vanderbilt (Oct. 8), and traveling to Tuscaloosa to face Alabama (Oct. 1). UK will break for an open date on Oct. 15, before hosting Mississippi State on Oct. 22 and traveling to face Missouri on Oct. 29.

· Kentucky will play host to Georgia on Nov. 5 and travel to Tennessee on Nov. 12, before concluding its home schedule with Austin Peay on Nov. 19. Kentucky and Louisville will conclude the regular season on Nov. 26 at Papa John's Cardinal Stadium. It marks the second consecutive season UK will finish the year with two straight non-conference games.

· For the 25th consecutive year, the 2016 regular season will culminate with the SEC Championship Game on Saturday, December 3 at the Georgia Dome in Atlanta.

Sept. 3	SOUTHERN MISS
Sept. 10	at Florida
Sept. 17	NEW MEXICO STATE
Sept. 24	SOUTH CAROLINA
Oct. 1	at Alabama
Oct. 8	VANDERBILT
Oct. 15	open date
Oct. 22	MISSISSIPPI STATE
Oct. 29	at Missouri
Nov. 5	GEORGIA
Nov. 12	at Tennessee
Nov. 19	AUSTIN PEAY
Nov. 26	at Louisville

#### BACK-TO-BACK 400

 With 497 total offensive yards vs. Auburn, followed by 423 at Mississippi State, it marked the first time since 2010 that UK had consecutive 400-yard games against SEC opponents.

#### BOOM!

> Against Mississippi State, Boom Williams reached 1,000 yards in the 16th game of his career. Over the last 30 years, he is the second earliest Wildcat to reach 1,000, trailing only Moe Williams, who reached career yard 1,000 in his 13th game.

> He now has 1,049 rushing yards for his career, becoming the 35th player in school history to reach 1,000 career rushing yards.

• Williams has totaled 563 rushing yards this season to lead UK's ground attack.

· Williams has 428 rushing yards through the first five SEC games of the season, and had 187 through the first two games of the year, which marked the most by a Kentucky player since Rafael Little in 2005 (197).

· Williams picked up where he left off last season vs. Louisville with consecutive 100+ yard rushing performances to start the season. He became the first player to rush for 100 yards in three consecutive games since Derrick Locke in 2010.

## MILESTONES TO WATCH FOR ...

Senior punter Landon Foster's career average of 41.9 yards per punt ranks him third in UK history. He has punted for 10,047 yards, the first UK player to reach 10,000 punting yards and the 10th in SEC history.
Junior QB Patrick Towles has 4,962 passing yards for his career, ranking sixth in UK history. He needs 602 more to tie Bill Ransdell (1983-86) for fifth.

• Towles is sixth in completions (414) and needs 55 more to tie Ransdell (469) for fifth.

• Towles has 729 career pass attempts and needs 55 more to tie Ransdell (816) for fifth.

• **Towles** has 5,291 yards of total offense in his career, ranking sixth in UK history. He needs 165 yards to equal Ransdell for fifth.

• **Ryan Timmons** has 960 receiving yards for his career. He needs 40 receiving yards to become the 25th player in school history to reach 1,000 career receiving yards.

• Junior RB **Jojo Kemp** has 1,128 yards rushing in his career, ranking 29th in UK history and needs 16 yards to equal Damon Hood (1991-94) for 28th.

• Sophomore RB **Boom Williams** has 1,049 career rushing yards and ranks 31st on the career rushing list. He needs 71 yards to pass Shawn Donigan for 30th place.

• Sophomore WR **Garrett Johnson** has 882 career receiving yards and needs just 118 to become the 25th player in UK history to haul in at least 1,000 receiving yards.

• In the win at South Carolina, Williams had the most rushing yards by a Kentucky player in an SEC road win (107) since Derrick Locke against Vanderbilt on November 14, 2009 (144).

• Williams ranks seventh in the SEC in rushing with 343 yards – 85.8 per game – on 47 carries. He has added seven catches for 30 yards.

Most Consecutive 100-yard games (4 or more)

6	Sonny Collins	9/	/13/1975 -	- 10/18/1975

- 4 Artose Pinner 10/26/2002 11/16/2002
- 4 Derrick Locke 9/4/2010 9/25/2010
- 3 Several players, including Boom Williams

#### TWO BACKS REACH 1,000 CAREER YARDS IN SAME YEAR

UK running backs Boom Williams and Jojo Kemp each reached the 1,000-yard mark in career rushing this season, marking the sixth time in school history that two Wildcats have reached 1,000 career yards in the same season – also Sonny Collins and Doug Kotar in 1973; Chris Hill and Rod Stewart in 1978; Mark Higgs and Marc Logan in 1985; Damon Hood and Moe Williams in 1994; and Derek Homer and Anthony White in 1998.

#### LEWIS OUT FOR REGULAR SEASON

 Kentucky senior DT Melvin Lewis has suffered a regular-season ending leg injury, it was announced by Coach Mark Stoops before UK faced Mississippi State. He went through successful surgery on Tuesday, Oct. 20 to repair a broken fibula.

• Lewis is an emotional and physical leader for the Wildcats, serving as one of UK's captains in his first six games of the year. In his first six games of the year, Lewis had 20 tackles and a sack.

#### CATS IN THE CLOSE ONES

 UK's first six games were decided by eight points or less. Dating back to 1881, Kentucky has never opened a season with six consecutive games decided by eight points or less.

• The last time UK had six straight games (in the same season) decided by eight or less came in 1975.

 With wins in the first two games it marked the first time UK won consecutive close ones (games decided by seven points or less) since 2006, when the Wildcats defeated Mississippi State (34-31) and Georgia (24-20).

#### **"FIRSTS" UNDER STOOPS**

· Kentucky has experienced several "firsts" this season to boast about:

• The win over South Carolina marked UK's first road win since a 2010 win at Louisville, snapping a 22-game losing skid.

• The USC win was UK's first SEC road win since defeating Georgia in 2009.

• UK's win over Missouri marked its first win over a ranked opponent since upsetting South Carolina in 2010, snapping an 18-game losing streak to ranked teams.

• The win over No. 23/25 Missouri marked Stoops' first win over a ranked opponent and snapped Missouri's 11-game road winning streak, which was the third-longest active streak in the nation.

• The win over No. 23/25 Missouri marked UK's first win over a defending SEC Eastern Division Champion since 2006 vs. Georgia.

• UK's win over Eastern Kentucky marked the first overtime win in the Stoops era and tied for the largest fourth-quarter comeback (behind by 14) in school history.

#### **KENTUCKY BY THE NUMBERS**

RENI	ULKY	<b>BY</b>	111-	NUI	(ID)	
West Fast	· · · · · · · · · · · · · · · · · · ·	· · · · · ·	· · · · · ·	2-5		4-19 0-6 4-13
Non-Conf Home Road Neutral si Night	erence	· · · · · · · · · · · · · · · · · · ·	· · · · · · · · · · · · · · · · · · ·	2-0 3-3 1-2 0-0 4-4		7-3 10-10 1-11 0-1 6-13
TV Game CBS ESPN ESPNU ESPN2. ESPNew SEC Ne Fox Spo	s			4-5 0-0 0-1 1-0 0-0 0-0 3-4 0-0		11-22 0-1 0-4 2-4 0-2 0-1 7-9 1-1
Opponent Teams ar UK leads Opponent Teams ar Game goo	after 1st c leads after at halftime leads at h e tied at h after 3rd c leads after e tied after es to over	uarter er 1st q r 1st q e halftime alftime quarter er 3rd q time	quarter uarter e quarte uarter			8-2 3-16 0-5 9-0 0-22 2-1 7-0 1-22 1-0 1-1
Scoring 2 Scoring 3 Allowing 1 Allowing 2	ess than 20 0+ points. 0+ points. ess than 2 20+ points 30+ points	20 pts.	· · · · · ·	2-2 2-0 1-1		8-9 7-4 7-2 3-17
UK has m Opponent UK has m Opponent UK has m Opponent Rushing f Rushing f Passing for Passing for	iore rushir has more lore passii has more or less tha or over 10 or 200+ ya or 200+ ya	e rushii ng yaro passi an 100 0 yard ards ards	ls ng yaro ds ng yar yards s	2-0 ds 2-6 3-2 ds 1-3 1-1 3-4 3-1		8-3 3-19 10-6 1-15 1-7 10-14 6-3 7-7
UK has 10 Opponent	00-yard ru has 100-	sher . yard ru	 Isher .	2-2 2-3		6-5 3-13
3 or more No takeav	ers o turnovers turnovers vays takeaway	rs	· · · · · ·	2-4 1-1 2-1	·	5-15 1-3 3-3
UK has m Opponent Teams ha	iore penal has more ive equal	e penal	ties	2-2		5-10
UK has m Opp. has	ore time o more time	of poss e of pos	essior	n 3-2 on 2-3		6-6 6-15
UK defens Opponent UK return Opponent Playing of Playing of Wearing v Wearing v Wearing t Wearing t Wearing t Wearing t	s KO/Pun returns K n natural g n artificial blue unifor vhite unifor blue jersey black unifor blue unifor	scores t for to O/Pun grass . surface ms prms/bl vs/white rms ms/are	uchdo t for T e ue par e pants	0-0 wn 0-0 D. 0-1 1-2 3-3 0-1 0-0 s2-0 0-1 ts.0-1		1-2 0-0 0-4 8-16 2-6 2-2 0-2 1-9 4-1 1-3 1-2

Wearing blue uniforms/grey pants. 0-0 ...... 1-1



## Commonwealth Stadium

## On game day, Commonwealth Stadium often becomes the third-largest city in Kentucky.

• The Wildcats are in their 43rd season at Commonwealth Stadium, their first in the newly \$120 million renovated venue.

• Since its opening in 1973, Kentucky has played 276 games within the friendly confines of Commonwealth Stadium. UK has a 146-126-4 record in CWS (.536), 10-10 under Mark Stoops.

• UK announced its first sellout since 2010 when 62,933 fans attended the season opener vs. Louisiana Lafayette on Sept. 5.

• Since the 1999 expansion, UK has averaged 63,030 fans per game and ranked in the nation's top 30 teams in attendance for 13 seasons. Both the single game and season attendance record has been broken in recent years.

• The playing surface is named C.M. Newton Field in honor of the former UK Director of Athletics.

#### Commonwealth Stadium Renovations:

Through a \$120-million reinvention, Commonwealth Stadium has been transformed into a state-of-the-art facility. As the Kentucky football program enters a new era, the Big Blue Nation will enjoy an intimate game-day atmosphere to match. The experience will begin outside the stadium, as the longtime home of the Wildcats will undergo a dramatic external facelift. The new Commonwealth Stadium has taken on a modern look, but one that remains uniquely Kentucky. Inside, the capacity of Commonwealth has been reduced over the course of the two-year project, but the value of all remaining seats will be increased, from the top of the upper deck to front-row seats at midfield. Concourses have been revamped and widened throughout the stadium with improved concessions, restrooms and security. Players and coaches will reap the benefits of the new Commonwealth Stadium as well, as new home-team facilities will be built, while a new multi-purpose recruiting room will play host to future Wildcats on their on-campus visits. For more information, visit TheNewCWS.com.

#### Facts and Figures on Commonwealth Stadium:

Seating Capacity: 61,000, including the Commonwealth Suites.

<u>Playing Field:</u> UK switched from natural grass to synthetic turf for the 2015 season. Other SEC schools with a turf surface are: Arkansas, Ole Miss, Mississippi State and Missouri.

<u>Video Boards:</u> Video boards by Daktronics measuring at 39 by 79 feet, each, bring a total of 6,162 square feet of video capability. The video boards put UK among the nation's leaders in video square footage. The interior seating bowl also has LED ribbon boards.

Sound System: Sportsound system delivers pounding bass energy, smooth mid- and high-range frequencies, and high-impact entertainment. Components of the sound system include a main speaker cluster behind the end zone, under-balcony speakers and concourse speakers.

#### **Game Day Experiences**

<u>The "Cat Walk"</u>: Fans are encouraged to greet the team when the Wildcats arrive for the "Cat Walk." The team buses will arrive at the Nutter Field House approximately two hours and 15 minutes before the game and the players will make the "Cat Walk" to their stadium entry point at Gate 1. Fans are encouraged to line up on the sidewalk and cheer the players as they enter the stadium. A siren will be sounded while the team buses are on their way to the stadium. That's the fans' cue to proceed to the Cat Walk area to greet the team.

TOP ATTENDANCES FOR THE NEW CWS

- 1. 63,407 Auburn, 2015
- 2. 63,380 EKU, 2015
- 3. 63,040 Florida, 2015
- 62,933 UL Lafayette, 2015
   60,886 Tennessee, 2015
- 5. 00,000 Tennessee, 2015

<u>Wildcat Park:</u> Fans of all ages, but especially the younger Wildcats, will enjoy playing at the newly named Wildcat Park, located outside of the southwest corner (outside Gate 9) of Commonwealth Stadium. There are inflatable games that are available two hours before kickoff.

### TRACKING KENTUCKY'S OPPONENTS

Opponent	UK vs. Opp	Opp. Record	Last Game	Next Up
UL Lafayette	Sept. 5	4-4	W, 23-21 vs. Georgia State	at South Alabama (11/12) - 7:30 p.m. ET
South Carolina	Sept. 12	3-6	L, 27-24 at Tennessee	vs. Florida (11/14) - 12 p.m. ET
Florida	Sept. 19	8-1	W, 9-7 vs. Vanderbilt	at South Carolina (11/14) - 12 p.m. ET
Missouri	Sept. 26	4-5	L, 31-13 vs. Mississippi State	vs. BYU (11/14) - 7:30 p.m. ET
Eastern Kentucky	Oct. 3	5-4	L, 42-35 vs. UT Martin	at Murray State (11/14) - 2 p.m. ET
Auburn	Oct. 15	5-4	W, 26-10 vs. Texas A&M	vs. Georgia (11/14) - 12 p.m. ET
Mississippi State	Oct. 24	7-2	W, 31-13 at Missouri	vs. Alabama (11/14) - TBD
Tennessee	Oct. 31	5-4	W, 27-24 vs. South Carolina	vs. North Texas (11/14) - 12 p.m. ET
Georgia	Nov. 7	6-3	W, 27-3 vs. Kentucky	at Auburn (11/14) - 12 p.m. ET
Vanderbilt	Nov. 14	3-6	L, 9-7 at Florida	vs. Kentucky (11/14) - 4 p.m. ET
Charlotte	Nov. 21	2-7	L, 48-31 at FIU	vs. UT San Antonio - 2 p.m. ET
Louisville	Nov. 28	5-4	W, 47-17 vs. Syracuse	vs. Virginia (11/14) - 12:30 p.m. ET

#### **GRINDING OUT THE VICTORIES**

• One of the goals Coach Mark Stoops established for 2015 was to be a more physical running team, especially when needed at the end of games. UK has been able to do that successfully in wins this season.

• Tied at 33 with 4:37 left against UL Lafayette in the season opener, Kentucky went on a 58-yard drive for the game-winning touchdown. Seven of the nine plays on the drive were running plays, including a 12-yard run by Mikel Horton for the touchdown.

• Clinging to a 26-22 lead at South Carolina with 4:32 remaining. UK ran out the clock with nine straight rushing plays, earning three first downs in the process.

• Nursing a 21-13 advantage over Missouri with 2:26 left in the game, UK ran the ball seven consecutive plays, generating two first downs and running out the clock to secure the win.

• UK's explosive fourth quarter keyed a comeback win over Eastern Kentucky, with UK scoring 21 unanswered points on its final three possessions, including an overtime drive to finish the game.

## CONSECUTIVE SELL-OUTS IN THE NEW CWS

• After a \$120-million reinvention, Kentucky has had consecutive sell-out crowds in The New CWS for the first time since 2009.

• In the opening-win over UL Lafayette, 62,933 filled the 61,000 capacity stadium, and in the SEC home opener vs. Florida, a crowd of 63,040 filled The New CWS. Despite inclement weather, a total of 63,380 attended UK's matchup with in-state foe EKU, a record in The New CWS.

• The UK-Auburn game, UK's first home Thursday game since 1939, marked a new high of 63,407 at The New CWS.

#### ONE OF THE NATION'S YOUNGEST OFFENSES

Kentucky has one of the youngest offenses in the nation this year. UK's three offensive seniors are offensive linemen Jordan Swindle and Zach West, along with wide receiver Joey Herrick.

Fewest Seniors at Offensive Skill Positions (QB, RB, WR, TE)

UCF - 0 **Kentucky - 1** Nevada - 1 Old Dominion - 1 Pitt - 1 Syracuse - 1 Wake Forest - 1

Fewest Seniors on Offense Florida State - 2 Nevada - 2 Pitt - 2 Wake Forest - 2 **Kentucky - 3** Old Dominion - 3

• UK is currently starting only one senior and two juniors on offense, along with seven sophomores and one true freshman.

#### **FRESH FACES**

UK started four freshmen in the season opener, including RT George Asafo-Adjei, TE C.J. Conrad, DE/LB
Denzil Ware (redshirt) and CB Chris Westry.

INTERCEPTIONS							
Player	2015	Career					
J.D. Harmon	2	4					
Chris Westry	2	2					
Josh Forrest	1	4					
Khalid Henderson	1	2					
A.J. Stamps	0	4					
Marcus McWilson	0	3					
Fred Tiller	0	2					

## TRACKING THE SACK LEADERS

Player	2015	Career	
Josh Forrest	3.5	4.5	
Cory Johnson	2.0	4.5	
Jason Hatcher	1.0	4.5	
Khalid Henderson	1.0	2.0	
Melvin Lewis	1.0	1.5	
Chris Westry	1.0	1.0	
Regie Meant	1.0	3.0	
Farr. Huguenin	1.0	1.0	
Denzil Ware	1.0	1.0	
Marcus McWilson	1.0	1.0	
Jabari Johnson	0.5	0.5	
Blake McClain	0.0	3.0	
Ryan Flannigan	0.0	0.5	

## DOUBLE-FIGURE TACKLERS

Player	2015	Career
Josh Forrest	3	8
Marcus McWilson	2	3
Cory Johnson	2	2
Ryan Flannigan	1	3
Khalid Henderson	1	2
A.J. Stamps	1	1
Khalid Henderson	1 1 1	2

L	.EADERS
	PASSING
UK	COMP-ATT-INT-YDS-TD
Patrick Towles	170-296-12-2,011-10
VU	COMP-ATT-INT-YDS-TD
Johnny McCrary	144-263-12-1,529-6
	RUSHING
UK	ATT-YDS-TD
Boom Williams	85-564-3
Jojo Kemp	74-323-2
Mikel Horton	61-249-3
VU	ATT-YDS-TD
Ralph Webb	198-811-5
Darrius Sims	33-216-0
Johnny McCray	63-169-2
	RECEIVING
UK	REC-YDS-TD
Dorian Baker	45-472-3
Garrett Johnson	38-611-2
Jeff Badet	23-342-3
VU	REC-YDS-TD
Trent Sherfield	41-518-2
Steven Scheu	21-202-0
Ralph Webb	21-175-2
	TACKLES
UK	TACKLES
Josh Forrest (LB)	76
Marcus McWilson (	(S) 63
VU	TACKLES

#### STAT SUPERLATIVES

68

46

Here are some career statistical superlatives among current players:

Zach Cunningham (LB)

Darreon Herring (LB)

<u>Most Games Played:</u> Landon Foster (45), Farrington Huguenin (45), Khalid Henderson (44), Kelly Mason (43)

Most Games Started: Zach West (32), Cody Quinn (32), Jon Toth (32), Jordan Swindle (31)

<u>Consecutive Games Started:</u> Jon Toth (32), Josh Forrest (21), Patrick Towles (21), Ramsey Meyers (21)

Consecutive Games with Double-Figure Tackles: A.J. Stamps 1, Josh Forrest 1 · UK started three true freshmen for the first time since 2000.

 Fourteen freshmen played in the season opener, including Asafo-Adjei, Conrad, Ware, Westry, LB Josh Allen, DB Derrick Baity, DE Tymere Dubose, DB Mike Edwards, LB Nico Firios, RB Sihiem King, LB Jordan Jones, DE Adrian Middleton, WR Thaddeus Snodgrass and DB Darius West.

• In UK's comeback win over Eastern Kentucky, UK did not start a senior on offense for the first time since starting lineups are available, dating back to 1993.

#### STABLE OF RUNNING BACKS

• Kentucky is blessed to be able to go four deep on the running back depth chart, including sophomores Boom Williams and Mikel Horton, junior Jojo Kemp and freshman Sihiem King.

• Williams leads the running-back group with 563 yards on 85 carries, adding three TDs.

• Kemp has carried it 74 times for 323 yards, including two TDs. Horton, a physical bruiser, has three touchdowns on 61 carries and 249 yards.

- An explosive talent, King got his first extended action at MSU and has six carries for 36 yards.
- UK's running backs have combined to rush for 1,171 yards on 226 carries, good for a 5.2 yard average.

## UK LEADS SEC IN HOLDING THIRD-QUARTER LEADS

• Kentucky has won 26 consecutive games when staked to a lead at the end of the third quarter, dating back to a 2008 loss vs. South Carolina.

- UK is 9-0 in the Mark Stoops era when holding a third-quarter lead.
- · Kentucky leads the SEC with its 26 consecutive wins when staked to a third-quarter lead.

## NOT JUST PASS CATCHERS

• A key element of the Kentucky running game is the dedication of the UK receivers in blocking. Wide receivers coach Tommy Mainord has developed a reputation as coaching units that emphasize run blocking, dating back to his time at Texas Tech, Lamar and Sam Houston State.

• UK has several big bodies to contribute to the run game, including 6-foot-5 Blake Bone and 6-3 Dorian Baker.

## C.J. JOHNSON HAVING OUTSTANDING SEASON; SHOWS SPEED WITH 77-YARD FUMBLE RETURN

• UK had its first defensive touchdown of the year vs. Tennessee when 300-pound defensive tackle C.J. Johnson picked up a UT fumble and raced 77 yards for a touchdown.

• Johnson is the first UK player to return a fumble for a touchdown since Mike Douglas vs. Louisville in 2014.

• Johnson is having an outstanding senior season. He has 51 tackles on the year, including a career-high 19 stops in the overtime win over Eastern Kentucky. He was named SEC Defensive Lineman of the Week following his 11-tackle performance in the win over Missouri.

• Johnson's 51 tackles are the most for a UK defensive tackle since Corey Peters (now with the Arizona Cardinals) had 56 tackles in the 2009 season.

#### TOTH A CANDIDATE FOR RIMINGTON TROPHY

Kentucky currently boasts two upperclassmen starters on the offensive line, including senior left tackle
Jordan Swindle and junior center Jon Toth.

• A 6-foot-5, 310-pound product of Indianapolis, Toth (pronounced "Toeth" with a long "o" sound) has started 25 consecutive games. He was a 2013 SEC All-Freshman Team selection by the league coaches and was named SEC Offensive Lineman of the Week after UK rolled to 656 total yards vs. UT Martin in 2014.

• Toth is on the preseason Rimington Trophy Watch List, given to the nation's top center.

#### MACGINNIS ON PACE TO BECOME UK'S TOP SCORER

• Sophomore kicker Austin MacGinnis is on pace to become UK's leading scorer. He has already recorded 157 points in just 20 career games and needs seven more to move into the top 10 scoring list.

- Currently ranks 10th in the SEC in scoring (kicks) with 53 points. He is 17-of-18 on PATs this season and 12-of-14 (.857) on field goals (percentage is tied for second in the SEC).
- · Hit a 44-yard field goal in the season opener vs. ULL which marked his 11th straight, was a new school record.

• Set school records in 2014 for most points in a season (104), most field goals in a season (21), most extra points in a season without a miss (41-of-41), most kickoff touchbacks in a season (25), longest field goal in school history (54 yards at Tennessee) and consecutive field goals made (9).

#### FOSTER NAMED TO ALLSTATE AFCA GOOD WORKS TEAM

Senior punter Landon Foster has been named to the 2015 Allstate AFCA (American Football Coaches Association) Good Works Team®. Landon is one of 22 student-athletes selected, including one of just 11 Football Bowl Subdivision players, honored for making a positive impact on others and their communities.

Foster has been very involved in community service projects during his time at Kentucky. In May of 2014, he represented UK Football on a week-long community service trip to Ethiopia where he interacted with residents of impoverished communities, visited imprisoned men, helped widows, cared for orphans, and helped renovate houses. On the trip, he befriended a 14-year-old boy living in the streets of Korah named Dejene. He was so

## **2015 TEAM CAPTAINS**

Game captains for the 2015 season will be decided on a week-by-week basis. They are listed below.

UL Lafayette
South Carolina Josh Forrest, Melvin Lewis, A.J. Stamps, Patrick Towles, Jordan Swindle
Florida Melvin Lewis, A.J. Stamps, Patrick Towles, Jordan Swindle
Missouri
Eastern Kentucky Melvin Lewis, A.J. Stamps, Patrick Towles, Jordan Swindle
Auburn
Mississippi StateJosh Forrest, A.J. Stamps, Patrick Towles, Jordan Swindle
Tennessee
Georgia Farrington Huguenin, Josh Forrest, Patrick Towles, Jordan Swindle
Vanderbilt
Charlotte
Louisville

moved by the boy's resilience and character to succeed despite his circumstances that Foster worked through an organization called "Adoption Ministry of Youth with a Mission" to pay out of his own pocket to sponsor Dejene. He sent his own money for four months to help pay for his food, clothing, shelter and schooling until Dejene (now named Joshua) was able to move to America with a family from North Carolina.

Foster's other community service activities include being a frequent visitor to Indian Summer Camp, a cancer survivor camp for kids ages 6-11. He volunteers to speak at local elementary schools and other summer camps and he has taken blankets to Kentucky Children's Hospital and served as a "Breakfast with Santa" volunteer during Christmas, helping Santa Claus pass out presents.

Foster also excels in the classroom. He was named Academic All-America second team by the College Sports Information Directors of America in 2014 and is a three-time Southeastern Conference Academic Honor Roll Member. Set to graduate with a double major in finance and marketing in May of 2015, Foster maintains a 3.97 grade point average.

He also is candidate for the Ray Guy Award and is a semifinalist for the the Wuerffel Trophy and the Campbell Trophy.

• To see the SEC Network's feature story on Landon and Josh (Dejene), copy this link:

http://www.secsports.com/video/13897808/uk-foster-experiences-life-changing-trip-ethiopia

#### VOTE FOSTER AS THE TEAM CAPTAIN

Kentucky fans can vote for the 2015 Allstate AFCA Good Works Team® Captain at ESPN.com/Allstate through Nov. 25, 2015. The Team Captain and his fellow award recipients will be invited to New Orleans to participate in a community project before the 2016 Allstate® Sugar Bowl®.

Use this link to vote: bit.ly/Vote4Landon



#### ACADEMIC SUCCESS

 Last year, UK had 24 players on the SEC Fall Academic Honor Roll and five were named to the SEC First-Year Academic Honor Roll.

• Six current Wildcats already have completed their bachelor degrees (see picture, from left) - Kelly Mason, Jabari Johnson, Farrington Huguenin, Josh Forrest, Melvin Lewis and Zach West.

• In addition, Jordan Swindle, Patrick Towles and Glenn Faulkner are all expected to graduate in December with their undergraduate degrees.

• Players on track to graduate in May are: Daron Blaylock, Zack Blaylock, Landon Foster, Khalid Henderson, C.J. Johnson, Cody Quinn, Fred Tiller and Kelly Mason (with a second bachelor's degree).

• Several key UK players have strong cume GPAs over their academic careers, including Swindle (3.906), Mason (3.927), Jon Toth (3.33), Charles Walker (3.973), Austin MacGinnis (3.738) and Landon Foster (3.97).

#### **ON THE WATCH LISTS**

CJ Conrad, Freshman, TE, #87 - John Mackey Award Midseason Watch List (nation's top tight end)

#### Josh Forrest, Senior, LB, #45

Butkus Award Watch List (nation's top linebacker)
Bednarik Award Watch List (nation's top defender)

#### Landon Foster, Senior, P, #9

Wuerffel Trophy Semifinalist (top community servant)
Campbell Trophy Semifinalist (Scholar-Athlete Award)
Ray Guy Award (nation's top punter)

#### Austin MacGinnis, Sophomore, PK, #99

- Lou Groza Award Watch List (nation's top placekicker)

Jon Toth, Junior, Junior, C, #72 - Rimington Trophy Watch List (nation's top center)

Boom Williams, Sophomore, RB, #18 - Paul Hornung Award Watch List (nation's most versatile player)

#### **HONORING THE CATS IN 2015**

C.J. Conrad, Freshman, TE, #87 - Mackey Award Tight End of the Week Honorable Mention (9/28)

Landon Foster, Senior, P, #9 - AFCA All-State Good Works Team - Wuerffel Trophy and Campbell Trophy Semifinalist - CoSIDA Academic All-District

Cory Johnson, Senior, DT, #67 - SEC Defensive Lineman of the Week (9/28)

Austin MacGinnis, Sophomore, PK, #99 - Preseason 2nd-team All-SEC (Coaches) - Preseason 3rd-team All-SEC (Media)

Jordan Swindle, Senior, OT, #70 - Preseason 3rd-team All-SEC (Coaches) - CoSIDA Academic All-District

A.J. Stamps, Senior, S, #1 - Preseason 3rd-team All-SEC (Coaches) - Preseason 3rd-team All-SEC (Media)

Charles Walker, Sophomore, WR, #88 - CoSIDA Academic All-District

## Chris Westry, Freshman, CB, #21

 SEC Defensive Player of the Week vs. South Carolina by CollegeFootballMadness.com
 SEC Freshman of the Week vs. South Carolina by the SEC office

## TRIO EARNS COSIDA ACADEMIC ALL-DISTRICT ACCOLADES

Kentucky seniors Landon Foster and Jordan Swindle, and sophomore Charles Walker, were named Academic All-District by the College Sports Information Directors Association (CoSIDA).

• Foster, UK's four-year starting punter out of Franklin, Tenn., has a 3.97 cumulative GPA with a double major in finance and marketing. A semifinalist for the Wuerffel Trophy, given to the nation's top community servant, Foster is a three-year Academic All-Southeastern Conference selection and a second-team CoSIDA Academic All-America selection in 2014. Foster is also is a semifinalist for the Campbell Trophy, awarded to the nation's top scholar-athlete and a candidate for the Ray Guy Award, given to the NCAA's best punter. He also is a member of the AFCA AllState Good Works Team.

- A native of St. Johns, Fla., Swindle is kinesiology major with a 3.91 cumulative GPA.
- Walker, a native of Louisville, Ky., owns a 3.97 cumulative GPA as a finance major.

### CONRAD ON MACKEY AWARD WATCH LIST

Kentucky's C.J. Conrad has been named to the midseason watch list for the 2015 John Mackey Award, given annually to the nation's best tight end, it was announced on Wednesday afternoon. Conrad, a 6-foot-5, 245-pound product of LaGrange, Ohio, is one of just two freshman tight ends in the nation honored on the Mackey Award Midseason Watch List.

• Conrad has started four of UK's seven games, emerging as a notable weapon in run and pass blocking. In UK's win over No. 23/25 Missouri, Conrad broke out as a receiving option, nabbing three catches for 57 yards and a touchdown. Following the UK win, Conrad was named one of two honorable mentions for the Mackey Tight End of the Week award.

• The John Mackey Award has been presented since 2000 and includes 13 former winners who have graduated to the NFL. The Mackey Award is determined by a selection committee and will be announced on Dec. 9 at the College Football Awards.

• Conrad ranks fifth on the team with 13 catches, collecting 139 yards and one TD. He posted career highs with six catches for 56 yards at Mississippi State.

#### **BIG-PLAY BADET**

• Speedy sophomore wide receiver Jeff Badet has been a big-play performer for the Wildcats. So far this season, he has long balls of 37 yards (touchdown), 43 yards, 45 yards, 36 yards (touchdown) and 27 yards.

#### STAMPS A SECONDARY VETERAN

Kentucky's secondary is led by senior safety A.J. Stamps, a preseason third-team All-SEC selection by the league coaches and media.

• Stamps, a junior college transfer in 2014, has started 21 of 22 games of his UK career, owning 105 tackles, four interceptions and 12 pass break-ups. He had a career-high 11 tackles last week at Georgia.

#### WR TURNED LB, FORREST NOW A TACKLING MACHINE

• Kentucky's front seven is led by senior linebacker Josh Forrest, a native of Paducah, Ky., who was recruited to UK as a wide receiver but transitioned to a linebacker as a freshman.

• Forrest is coming off a season where he ranked third in the SEC in tackles per game and had 110 stops. He is picking up right where he left off as he currently leads the team with 76 stops. His 4.5 tackles for loss, including 3.5 sacks are team highs.

 As a former wide receiver, Forrest excels in pass defense. He leads the team along with safety A.J. Stamps and defensive back Chris Westry with five passes defended. He also has a team-high tying two QB hurries and one interception this season. His pickoff on the final play against UL Lafayette sealed UK's 40-33 victory.

• Forrest had a 15-tackle effort in the season opener and had seven tackles in the win at South Carolina. His fourth pass break-up of the season helped UK force South Carolina to a key field goal attempt in the second half in the red zone.

• He has eight games in his career with double-figure tackles, most recently Nov. 7 at Georgia.

#### WESTRY ONE OF NATION'S TOP YOUTHFUL DEFENDERS

CB Chris Westry is one of just 18 freshmen in the nation and one of four SEC freshmen to have intercepted at least two passes in 2015 (the others in the SEC are Carlton Davis of Auburn and Minkah Fitzpatrick and Ronnie Harrison of Alabama). His second interception of the season came against Mississippi State was when he nabbed a second-quarter bomb by Dak Prescott. It marked Prescott's first interception of the season, snapping a streak of 288 consecutive passes without interception.

#### WESTRY NAMED SEC FRESHMAN OF THE WEEK AFTER USC WIN

• A native of Orange Park, Fla., Chris Westry's big performance was highlighted by the interception to clinch the game – his first career pick off. It helped UK to its first win at South Carolina since 1999. The 6-foot-4 corner added his first career sack in the second quarter, forcing the Gamecocks to punt. In the third quarter, Westry had a pair of big plays, including a quarterback hurry to thwart a USC drive, and then recording a key pass breakup in the end zone on a fade route to force a field-goal attempt.

#### **PRONUNCIATION GUIDE**

George Asafo-Adjei: ah-SAH-fo ad-JAY

Jeff Badet: bah-DETT

Derrick Baity: same as "batey"

Kei Beckham: same as "kee"

Alvonte Bell: al-VON-tay

Daron Blaylock: same as "Darren"

Kengera Daniel: ken-JAIR-uh

Tymere Dubose: du-BOSE

Nico Firios: NEE-ko FEER-ee-ose

Jabari Greenwood: jah-BAR-ee

Khalid Henderson: kah-LEED

Mikel Horton: my-KELL

Farrington Huegenin: HUEG-in-in

Jabari Johnson: jah-BAR-ee

Sihiem King: si-HEEM

Bryan Kirshe: KER-she

Jarrett LaRubbio: lah-RUE-bee-o

Regie Meant: same as "Reggie" and "mint"

Cole Mosier: MO-zher

Tavin Richardson: TAY-vin

Jervontius Stallings: jer-VON-tee-us

**Jon Toth:** TOETH (long "o" sound)

Patrick Towles: TOLES (long "o" sound) Denzil Ware: den-ZEL

## WHERE ARE THE COACHES

#### SIDELINE

Derrick Ansley, cornerbacks Andy Buh, outside linebackers Jimmy Brumbaugh, defensive line Shannon Dawson, offensive coordinator, QBs Tommy Mainord, wide receivers Vince Marrow, tight ends, recruiting coord. John Schlarman, offensive line

Chad Scott, RBs, running game coord.

Casey Vance, graduate assistant/defense

#### PRESS BOX

D.J. Eliot, defensive coordinator, linebackers

Mark Pelini, graduate assistant/offense

Max Drisko, graduate assistant/offense

Jonathan Cooley, graduate assistant/defense



## HEAD COACH MARK STOOPS THIRD SEASON

- Named the 37th head coach of the Kentucky football program on Nov. 27, 2012

- Accomplished major defensive turnarounds at Arizona and Florida State.

- First task as UK coach was to put together a bright and energetic coaching staff. Stoops hired defensive coordinator D.J. Eliot, who has been with the Wildcats in each of the first two seasons of the Stoops era, and offensive coordinator Shannon Dawson from West Virginia in 2015.

- During Stoops' three seasons at FSU, the Seminoles went 10-4, 9-4 and 12-2, including wins over South Carolina in the 2010 Chick-fil-A Bowl, Notre Dame in the 2011 Champs Sports Bowl and Northern Illinois in the 2013 Orange Bowl.

- Developed many players to NFL careers, including Antoine Cason, Michael Johnson, Philip Buchanon, Kelly Jennings, Brandon Meriweather, Ed Reed, Antrel Rolle, Mike Rumph, Sean Taylor and Brian Lee.

#### PERSONAL

Born: July 9, 1967 Hometown: Youngstown, Ohio Alma Mater: Iowa, 1989 Family: Wife, Chantel; Sons, Will and Zack.

#### **COACHING EXPERIENCE**

1990-91 - Iowa Graduate Assistant Coach 1992-95 - Nordonia HS Assistant Coach (DB) 1996 - South Florida Assistant Coach (DB) 1997-99 - Wyoming Assistant Coach (DB) 2000 - Houston Co-Defensive Coord./Safeties 2001-2003 - Miami (Fla.) Assistant Coach (DB) 2004-2009 - Arizona Defensive Coord./DB 2010-12 - Florida State Defensive Coord./DB 2013 - Present - Kentucky Head Coach

#### HEAD COACHING RECORD

Year	School	Overall	SEC
2013	Kentucky	2-10	0-8
2014	Kentucky	5-7	2-6
2015	Kentucky	4-5	2-5
Total:		11-22	4-19

#### FAMILY TIES AT KENTUCKY

 OL Zach Myers is the son of former UK offensive lineman Brad Myers (1984-87). Brad blocked for three of the top rushers in UK history - George Adams, Mark Higgs and Marc Logan.

• There is one set of twins on the team this season in defenders Daron and Zack Blaylock.

• UK junior wide receiver Ryan Timmons has a twin sister named Raven, who is a student assistant in the football office.

• Freshman LB Elijah Barnett's father, Oliver, starred at UK from 1985-89, before playing six seasons in the NFL.

#### DID YOU KNOW?

• This is the 125th season of intercollegiate football for the UK football program.

 Kentucky is in its third season under head coach Mark Stoops, who has energized the UK fan base with record-setting recruiting classes, facility upgrades and an influx in talent.

• The Wildcats are in their first season under offensive coordinator Shannon Dawson, who joined the UK staff from West Virginia.

 Three current Wildcats traveled to Ethiopia in May for a week-long service trip - Alex Montgomery, Austin MacGinnis and Marcus McWilson.

 Three current Wildcats traveled to Prague, Czech Republic for a two-week leadership class this sum mer - Landon Foster, Jordan Swindle and Zach West

• The Kentucky cheerleaders have won an unprecedented 20 national cheerleading championships, including 16 of the last 20, at the annual Universal Cheerleaders Association championships.

 Kentucky is one of only 10 schools that have won an NCAA men's basketball championship while also having a claim on a national championship in football.

• UK is one of only seven universities in the U.S. that have programs in agriculture, engineering, law, medicine and pharmacy on a single campus.

 UK great kick returner Derek Abney (2000-03), who set or tied seven NCAA records, has been named to the Football Writers Association 75th Anniversary Team. Abney totaled eight kick-return touchdowns in his career.

#### THURSDAY REWIND: AUBURN OUTLASTS UK COMEBACK BID

• Seeking its fifth win of the season and its first over Auburn at home since 1966, Kentucky fell behind to the Tigers and mounted a fierce rally. UK's comeback was spurred by a strong second-half defense and 17 points in the second period, but lost the ball on downs at the Auburn 43 with 25 seconds to thwart UK's comeback attempt.

• UK was led on the ground offensively by 113 yards and two TDs from Boom Williams. Patrick Towles notched his fifth career and second consecutive game of 300+ passing yards, throwing for 359 yards, with sophomore WR Garrett Johnson's 160 receiving yards on nine catches marking the most for a UK wide out since 2010.

• Defensively, Marcus McWilson tied his career high with 10 tackles, equaling his output at LSU in 2014.

#### ART STILL SELECTED TO COLLEGE FOOTBALL HALL OF FAME

Art Still, whose dominance at defensive end helped lead Kentucky to some of its greatest moments in school history, was named to the College Football Hall of Fame by the National Football Foundation.

Originally from Camden, N.J., Still played at Kentucky from 1974-77 under Coach Fran Curci. Still helped the Wildcats to a 19-4 record in his final two seasons. UK went 9-3 in his junior year, winning a share of the Southeastern Conference championship, and capped the season with a 21-0 blanking of North Carolina in the Peach Bowl. The Cats were ranked 18th in the final Associated Press poll.

UK posted a 10-1 mark in his senior season, finishing the campaign No. 6 in the final AP ranking. The Wildcats went 7-3 against Top-20 ranked teams his last two seasons, winning the last five in a row vs. ranked foes Florida, North Carolina, West Virginia, at Penn State and at LSU. Paced by Still's dominating performances, Kentucky led the SEC in total defense and rushing defense.


Still was a four-year starter who totaled 327 tackles during his career, an amazing figure for a defensive end. Quarterback sacks were not kept during his career and tackles for loss are available only for his senior year, when he compiled 22 TFL - a school record that "Still" stands.

One interesting fact about Still is that he also saw significant action on offense as a tight end in short-yardage or goalline situations, averaging approximately 15 plays per game and frequently helping pave the way for touchdowns or first downs. Kentucky rushed for 269.1 yards per game in 1976, the second-highest mark in school history, and rushed for 228.7 yards per game in 1977.

Still was a unanimous first-team All-America selection in 1977 as chosen by AP, United Press International, Football Writers Association of America, the American Football Coaches Association, Newspaper Enterprise Association, Walter Camp Football Foundation, The Sporting News and Football News.

Still was a finalist for the Lombardi Award and the UPI National Lineman of the Year. He was the Brooks-Irvine Memorial Football Club of South Jersey College Player of the Year.

To read more about Still's accomplishments go to UKAthletics.com



## CATS IN THE NFL



A total of 14 former Kentucky Wildcats are currently on National Football League rosters. Here is the list, along with their years at UK:

Arizona Cardinals #98 Corey Peters, DT (2006-09)

Atlanta Falcons #83 Jacob Tamme, TE (2004-07)

Baltimore Ravens #90 Za'Darius Smith, OLB (2013-14)

Cleveland Browns #64 Darrian Miller, OT (2011-14)

Denver Broncos #59 Danny Trevathan, LB (2008-11) # 1. 2. 3. 4. 5. 6. 7.

Detroit Lions #75 Larry Warford, G (2009-12)

<u>Green Bay Packers</u> #8 Tim Masthay, P (2005-08) #18 Randall Cobb, WR (2008-10)

Indianapolis Colts #27 Winston Guy, S (2008-11)

Pittsburgh Steelers #48 Bud Dupree, OLB (2011-14)

San Diego Chargers #13 Steve Johnson, WR (2006-07)

Seattle Seahawks #13 Chris Matthews (2009-10)

#### Tennessee Titans

#54 Avery Williamson (2010-13) #59 Wesley Woodyard (2004-07)

## **KENTUCKY CAREER RECORDS**

#### CAREER PASSING LEADERS

#	Player	Years	Com	Att	Int	Pct	Yards	TD
1.	Jared Lorenzen	2000-03	862	1514	41	.569	10,354	78
2.	Andre' Woodson	2004-07	791	1278	25	.619	9,360	79
3.	Tim Couch	1996-98	795	1184	35	.671	8,435	74
4.	Mike Hartline	2007-10	523	855	25	.612	5,680	38
5.	Bill Ransdell	1983-86	469	816	29	.575	5,564	22
6.	Patrick Towles	2012, 2014-present	414	729	22	.568	4,962	24
7.	Rick Norton	1963-65	298	598	44	.498	4,514	26
8.	Babe Parilli	1949-51	331	592	37	.559	4,351	50
9.	Randy Jenkins	1979-83	363	699	53	.519	4,148	24
10.	Pookie Jones	1991-93	263	504	19	.522	3,459	16
11.	Dusty Bonner	1997, 99	313	479	13	.653	3,380	26
12.	Maxwell Smith	2011-13	292	86	9	.608	3,070	21
13.	Jerry Woolum	1960-62	216	407	24	.531	2,759	11
14.	Bernie Scruggs	1969-71	239	493	31	.485	2,704	13
15.	Freddie Maggard	1988-91	239	419	19	.570	2,566	12
		CAREER COM	IPLETIC	ON LEADE	RS			
#	Player	Years	Com	Att	Int	Pct	Yards	TD
1.	Jared Lorenzen	2000-03	862	1514	41	.569	10,354	78
2.	Tim Couch	1996-98	795	1184	35	.671	8,435	74
3.	Andre' Woodson	2004-07	791	1278	25	.619	9,360	79
4.	Mike Hartline	2007-10	523	855	25	.612	5,680	38
5.	Bill Ransdell	1983-86	469	816	29	.575	5,564	22
6.	Patrick Towles	2012, 2014-present	414	729	22	.568	4,962	24
7.	Randy Jenkins	1979-83	363	699	53	.519	4,148	24
	C	AREER PASSIN	G ATTE	MPTS LE	ADERS	5		

Player	Years	Com	Att	Int	Pct	Yards	TD
Jared Lorenzen	2000-03	862	1514	41	.569	10,354	78
Andre' Woodson	2004-07	791	1278	25	.619	9,360	79
Tim Couch	1996-98	795	1184	35	.671	8,435	74
Mike Hartline	2007-10	523	855	25	.612	5,680	38
Bill Ransdell	1983-86	469	816	29	.575	5,564	22
Patrick Towles	2012, 2014-present	414	729	22	.568	4,962	24
Randy Jenkins	1979-83	363	699	53	.519	4,148	24

#### CAREER RECEIVING YARDAGE LEADERS

	LAREER RELEIV	ING YA	ARDAGE L	EADER:	>	
# Player	Years	Rec	Yards	Avg	TD	
1. Craig Yeast	1995-98	208	2,899	13.9	28	
2. Keenan Burton	2003-07	189	2,376	12.6	25	
3. Derek Abney	2000-03	197	2,339	11.9	18	
4. Dicky Lyons, Jr.	2004, 2006-08	141	1,752	12.4	18	
5. Quentin McCord	1996, 1998-2000	112	1,743	15.6	15	
6. La'Rod King	2009-12	134	1,706	12.7	17	
7. Randall Cobb	2008-10	144	1,661	11.5	13	
8. Anthony White	1996-99	194	1,520	7.8	8	
9. Felix Wilson	1977-79	90	1,508	16.8	10	
10. Tom Hutchinson	1960-62	94	1,483	15.7	9	
11. Kevin Coleman	1995-98	107	1,428	13.3	13	
12. Larry Seiple	1964-66	72	1,422	19.8	10	
13. Jacob Tamme	2004-07	133	1,417	10.6	11	
14. Rafael Little	2004-07	131	1,324	10.1	5	
15. James Whalen	1997-99	120	1,324	11.0	13	
16. Rick Kestner	1963-65	82	1,280	15.6	10	
17. Chris Matthews	2009-10	93	1,289	13.9	12	
18. Derek Smith	1999-2001	89	1,224	13.8	9	
19. Phil Logan	1987-90	83	1,219	14.7	7	
20. Steve Meilinger	1951-53	75	1,210	16.1	17	
21. Steve Johnson	2006-07	72	1,200	16.6	14	
22. Javess Blue	2013-14	72	1,111	15.4	9 2	
23. Derek Homer	1997-2000	129	1,052	8.2	2	
24. Demarco Robinson	2011-14	86	1,028	12.0	3	
- Ryan Timmons	2013-present	84	960	11.4	4	
- Garrett Johnson	2014-present	60	882	14.7	4	

## **KENTUCKY CAREER RECORDS**

#### CAREER RUSHING LEADERS

# Player	Years	Att	Yards	Avg	TD					
1. Sonny Collins	1972-75	777	3,835	4.9	26					
2. Moe Williams	1993-95	618	3,333	5.4	26					
3. Rafael Little	2004-07	580	2,996	5.2	16					
4. Mark Higgs	1984-87	532	2,892	5.4	25					
5. George Adams 6. Derrick Locke	1981-84 2007-10	638 518	2,648 2,618	4.2 5.1	25 22					
7. Artose Pinner	1999-2002	438	2,010	4.8	17					
8. Marc Logan	1983-86	389	1,769	4.5	11					
9. Derrick Ramsey	1975-77	446	1,764	3.9	25					
10. Anthony White	1996-99	364	1,758	4.8	11					
11. Rodger Bird	1963-65	397	1,699	4.2	21					
12. Derek Homer	1997-2000	353	1,689	4.8	11					
13. Ivy Joe Hunter	1985-88	361	1,687	4.7	19					
14. Bill Leskovar	1949-51	324	1,664	5.1	9					
15. Steve Campassi	1972-75	370	1,609	4.3	8					
16. Raymond Sanders	2010-13	340	1,542	4.5	11					
17. Al Baker	1986-90	378	1,534	4.1	15					
18. Mike Fanuzzi	1971-74	344	1,484	4.3	16					
19. Bobby Cravens	1956-58	323	1,448	4.5	6					
20. Tony Dixon 21. Alfred Rawls	2004, 2006-08	345	1,388	4.0 4.8	16 16					
21. Andy Brooks	1988-89 1976-80	286 358	1,370 1,314	4.0 3.7	6					
23. Don Phelps	1946-49	295	1,297	4.4	15					
24. Randall Cobb	2008-10	228	1,313	5.8	22					
25. Chris Hill	1975-78	260	1,264	4.9	4					
26. Rod Stewart	1975-78	268	1,250	4.7	9					
27. Doug Kotar	1971-73	293	1,167	3.9	5					
28. Damon Hood	1991-94	281	1,144	4.1	9					
29. Jojo Kemp	2013-present	244	1,128	4.7	9					
30. Shawn Donigan	1978-82	264	1,120	4.2	4					
31. Boom Williams	2014-present	159	1,049	6.6	8					
32. Roger Gann	1967-69	281	1,047	3.7	4					
33. Dicky Lyons	1966-68	328	1,042	3.2	18					
34. Tom Fillion	1951-53	208	1,017	4.9	8					
35. Terry Samuels	1990-93	247	1,012	4.1	5					
	CAREER TOTA	L OFFE	NSE LEA	DERS						
No. Player	Years	Rush	Pass	Plays	Yards					
1. Jared Lorenzen	2000-03	283	10,354	1,793	10,637					
2. Andre' Woodson	2004-07	490	9,360	1,510	8,870					
3. Tim Couch	1996-98	275	8,435	1,338	8,160					
4. Mike Hartline 5. Bill Ransdell	2007-10 1983-86	205 108	5,680 5,564	930 996	5,660 5,456					
	2012, 2014-present		5,564 <b>4 962</b>	996 948	5,456 <b>5 291</b>					
6. Patrick Towles 7. Pookie Jones	1991-93	<b>329</b> 854	<b>4,962</b> 3,459	<b>948</b> 871	<b>5,291</b> 4,313					
8. Rick Norton	1963-65	375	4,514	812	4,139					
9. Babe Parilli	1949-51	248	4,351	684	4,103					
10. Randy Jenkins	1979-83	306	4,148	870	3,842					
	CAREER SO		LEADER	S						
No.Player	Years	TD	FG	PAT	Pts					
1. Lones Seiber	2006-09	0	49	158	305					
2. Joey Worley	1984-87	0		75	246					
3. Seth Hanson	1997-98, 2000-01	0	35	127	232					
4. Taylor Begley	2002-05	Ő	36	118	226					
Randall Cobb	2008-10	37	0	2	226					
6. Craig Yeast	1995-98	32	0	0	192					
7. Craig McIntosh	2009-12	0	31	81	174					
8. Doug Pelfrey	1990-92	0	34	65	167					
9. George Adams	1981-84	27	0	2	166					
10.Moe Williams	1993-95	27	0	1	164					
- Austin MacGinnis	2014-present	0	33	58	157					

#### CATS SCRATCHES

#### SENIOR LB • JOSH FORREST

Began college career as a wide receiver before moving to defense in 2012

• Completed his degree in community service and leadership development and is working toward a second major in communications

• Teammate of J.D. Harmon at Tilghman High School in Paducah, Ky.

#### SENIOR P • LANDON FOSTER

• Boasts a 3.97 GPA with a double major in finance and marketing

Dad, Cliff, played football at Tennessee

#### SENIOR NG • MELVIN LEWIS

Native of Compton, Calif.

• One of four boys in his family. Younger brothers, Chris and Robert, both play collegiate sports. Chris is a junior offensive lineman at New Mexico and Robert is a freshman basketball player at San Bernardino Valley College

• Completed his degree in community service and leadership development and is working toward a second major in sociology

#### JUNIOR CB • J.D. HARMON

• Teammate of Josh Forrest at Tilghman High School in Paducah, Ky.

 Won the state championship in the long jump and triple jump in both his junior and senior season of high school

#### JUNIOR OL • ZACH MYERS

• Father, Brad, was an offensive lineman at UK from 1984-87, blocking for three of the top rushers in UK history - George Adams, Mark Higgs and Marc Logan

#### JUNIOR • QB • PATRICK TOWLES

 Grandson of Baseball Hall of Fame pitcher (and former United States Senator) Jim Bunning
 Nickname is Patty Ice

#### JUNIOR • WR • RYAN TIMMONS

• Five-time Kentucky state champion in track ... Won the 100-meter dash as a sophomore, junior and senior ... Also the 200-meter state titlist as a junior and senior

• Twin sister, Raven, is student assistant in the UK football office

#### DARON AND ZACK BLAYLOCK

Fraternal twins

#### JUNIOR • FB • WILL THOMAS COLLINS

• Walk-on from Jackson, Ky., who earned a starting spot in the first two games

Nickname is Taco Meat

#### SOPHOMORE • DT • REGIE MEANT

 Born in Boston to Haitian immigrants but moved to Haiti when he was six months old

• Spoke only Creole until the age of five when he moved to Florida

- Didn't start playing football until high school
- Has added approx. 30 lbs since coming to UK

## SOPHOMORE • RB • STANLEY WILLIAMS

Nickname is Boom

• Wears uniform number 18 to follow the legacy of former Wildcat greats Jacob Tamme and Randall Cobb



## \$165 MILLION OF KENTUCKY FOOTBALL CONSTRUCTION

Kentucky's two major football construction projects total \$165 million.

 A \$120 million "reimagining" of Commonwealth Stadium was completed for the 2015 season. The project gave CWS a new look for the exterior, wider and redesigned concourses, new concession stands and restrooms, new suites and other premium seating, a recruiting room and a new press box.

 Construction began in January 2015 on a new \$45 million practice/office complex (98,000 square feet) being built on the south side of the existing Nutter Field House (see picture above). The comprehensive complex features state-of-the-art practice, office and support facilities for the players and coaches. Completion is planned in time for the 2016 season.

## MIZZOU WIN: UK TOPPLES FIRST RANKED FOE IN STOOPS ERA

Kentucky posted a 21-13 win over No. 23/25
Missouri to improve to 2-1 in conference play and 3-1
overall.

• UK fell behind before QB Patrick Towles scampered for a 14-yard touchdown to even the game at halftime. UK's offense then went to work with a pair of TD drives, including a 24-yard TD pass from Towles to freshman TE C.J. Conrad in the third quarter for a 14-10 lead, and a five-yeard strike to WR Dorian Baker for a 21-10 advantage with 6:20 remaining in the fourth quarter. UK's defense then held Mizzou to a field goal with three minutes remaining and junior RB Jojo Kemp helped UK churn out the clock for its first win over a ranked foe since 2010.

## DEFENSIVE NUGGETS VS. FLORIDA

• Kentucky did not allow a UF score in the second half, the first time the Cats have shut out an opponent in the 2nd half since vs. ULM on Oct. 11, 2014.

• Kentucky allowed their fewest points vs. Florida (14) since Nov. 15, 1986 (3).

• Kentucky allowed their fewest yards of total offense against Florida (245) since Nov. 15, 1986 (241).

• Kentucky held Florida scoreless in the second half for just the third time in the last 30 seasons (1986, 2005, 2015).

• Kentucky held Florida to less than 60 offensive plays for just the third time in the last 30 seasons (1986, 2008, 2015).

## UK OPENS THE NEW CWS AND 2015 WITH WIN OVER UL LAFAYETTE

• Kentucky opened the game with a 75-yard touchdown rush from sophomore tailback Boom Williams, marking the first UK touchdown on the first play from scrimmage since 2009 vs. Eastern Kentucky.

• UK totaled the next 14 points to stretch its lead on touchdown passes of at least 35 yards to Garrett Johnson and Jeff Badet, with Badet returning to the field after missing 2014 due to injury.

• Lafayette then rallied with its first touchdown run but UK answered with a pair of Austin MacGinnis field goals to take a 27-7 lead.

• After UK owned a 33-10 lead in the third quarter, ULL then scored 23 straight points to even the game at 33-33 with 3:34 left in regulation.

• The Wildcats then went on a 58-yard drive on nine plays, with sophomore tailback Mikel Horton breaking loose for a 12-yard touchdown run with 57 seconds remaining.

• Senior LB Josh Forrest then picked off the final pass of the game to clinch the win.

• UK's offense went for 435 yards in the win, charting a pair of 90-yard drives in the first quarter, including a 99-yard drive to take a 14-point lead.

• QB Patrick Towles threw for 257 yards and a career-high equaling three TDs, with sophomores Jeff Badet, Garrett Johnson and Blake Bone sharing in the TD grabs.

• Sophomore TB Boom Williams, whose 75-yard TD run to open the game was the longest of his career, finished with a career-best 135 yards on just 10 carries.

• Sophomore TB Mikel Horton's game-winning touchdown run in the fourth quarter was his third career TD.

· Senior LB Josh Forrest had a dynamic game in

leading UK to the season-opening win. Forrest had 15 tackles, defending three passes and hauling in the game-clinching interception as time expired. He added a sack, with his pick the fourth of his career.

## NEW OFFENSIVE COORDINATOR FOR THE WILDCATS

Kentucky brought in a new offensive coordinator during the offseason as Shannon Dawson takes over for Neal Brown, who is now the head coach at Troy.

The players' adaptation in the spring was not as drastic as one might think. Dawson and Brown have similar systems, each coming from the coaching tree whose roots are in the Hal Mumme offensive philosophy.

Dawson spent the previous four years at West Virginia, the last three as offensive coordinator, and the Mountaineers threw for more than 3,000 yards each season. In 2014, WVU ranked in the nation's top 12 in total offense and passing offense, averaging almost 500 yards and 33.5 points per game. In addition to the success throwing the ball, WVU also had a physical running attack, averaging more than 180 yards per game.

Dawson also was offensive coordinator at Stephen F. Austin (2008-10) and Millsaps College (2006-07). He built dynamic offenses while helping engineer dramatic turnarounds at each school, as those teams won four conference championships during that fiveyear period.

#### **2015 SCHEDULE NOTES**

• Kentucky will play eight home games in 2015, joining the 2007 season as the only years in school history that the Wildcats have had eight home contests.

• Kentucky's first nine opponents in 2015 advanced to postseason play last year. All totaled, 10 of UK's 12 opponents were in the postseason – nine bowl teams plus FCS playoff participant Eastern Kentucky.

• It will be Kentucky's first-ever meeting with Charlotte. Charlotte will play its first season as an FBS team (Conference USA) in 2015.

• For the second consecutive season, the UK-Louisville game will be on the final weekend of the regular season. Prior to 2014, the UK-UofL game had been played early in the season since the series renewed in 1994.

• Kentucky and Tennessee will face off in the month of October for the first time since 1909. It will only be the fourth time in UK's 125-year history it has faced Tennessee in the month of October.

• The Wildcats will have a four-game home stretch from Sept. 19 to Oct. 15, marking the longest homestand since the 2001 team started the season with four straight home games.

• Kentucky's game against Auburn will be on Thursday, Oct. 15. It will be the first Thursday home game since 1939.

• UK ends the regular season with consecutive non-conference games for the first time since it entered the SEC in 1933.

KENTUCKY IN OVERTIME GAMES
----------------------------

Date	Opponent	Home/Away	Number of Overtimes	Final Score
Oct. 4, 1997	Alabama	Home	1	W, 40-34
Sept. 2, 2000	Louisville	Away	1	L, 40-34
Nov. 1, 2003	Arkansas	Home	7 (NCAA record)	L, 71-63
Oct. 13, 2007	LSU	Home	3	W, 43-37
Nov. 24, 2007	Tennessee	Home	4	L, 52-50
Nov. 28, 2009	Tennessee	Home	1	L, 30-24
Sept. 15, 2012	Western Kentucky	Home	1	L, 32-31
Sept. 13, 2014	Florida	Away	3	L, 36-30
Oct. 3, 2015	Eastern Kentucky	Home	1	W, 34-27

#### **STOOPS AND CO. MAKING A HIT IN RECRUITING**

• In just three seasons at the helm of the Kentucky football program, head coach Mark Stoops and his staff have been making noise on the recruiting trail. Kentucky's three classes under Stoops have ranked in the top 50 by all four major recruiting services, while the 2016 class currently ranks in the top half.

• Next year, three players who are currently sitting out due to NCAA transfer rules, also will be eligible to play:

Greg Hart Courtney Love De'Niro Laster	6-5, TE 6-2, LB 6-4, LB	Dayton, Ohio (Nebraska) Youngstown, Ohio (Nebraska) Cleveland Heights, Ohio (Minnesota)					
<u>2013</u>	<u>2014</u>	<u>2015</u>	<u>2016</u>				
Rivals #29	Rivals #17	Rivals #35	Rivals				
ESDN #36	ESDN #20	ESDN #13	ESDN				

2013	2014	2015	2010
Rivals #29	Rivals #17	Rivals #35	Rivals #16
ESPN #36	ESPN #20	ESPN #43	ESPN #26
247 Sports #41	247 Sports #23	247Sports #38	247 Sports #20
Scout.com #38	Scout.com #21	Scout.com #45	Scout.com #23

## WHEN WAS THE LAST TIME ...

## KENTUCKY

Scored 40 points: 40 vs. UL Lafavette, Sept. 5, 2015 Scored 50 points: 59 vs. UT Martin, Aug. 30, 2014 Shut Out an Opponent: vs. Miami (42-0). Sept. 5, 2009 Shut Out an Opponent in the 2nd half: vs. Florida, Sept. 19, 2015 Scored on first series: TD vs. UL Lafayette, Sept. 5, 2015 Scored on first play from scrimmage of game: vs. UL Lafayette, Sept. 5, 2015 Scored a TD on first series: vs. UL Lafayette, Sept. 5, 2015 Had 25 First Downs: 30 vs. Mississippi State, Oct. 25, 2015 Had 30 First Downs: 30 vs. Mississippi State, Oct. 25, 2015 Had 250 yards rushing: 262 vs. Miami (OH), Sept. 7, 2013 Had 300 yards rushing: 342 vs. Samford, Nov. 17, 2012 Had below 50 yards rushing: 48 vs. Florida, Sept. 28, 2013 Had 300 yards passing: 359 vs. Auburn, Oct. 15, 2015 Had 400 yards passing: 401 vs. Mississippi State, Oct. 25, 2014 Had below 50 yards passing: 15 vs. Tennessee, Nov. 26, 2011 Had 500 yards total offense: 504 vs. Mississippi State, Oct. 25, 2014 Had 600 yards total offense: 656 vs. UT Martin, Aug. 30, 2014 Had below 200 yards total offense: 180 vs. Georgia, Nov. 17, 2015 Held opp. below 100 yards rushing: 77 vs. ULM, Oct. 11, 2014 Held opp. below 50 yards rushing: -2 vs. Samford, Nov. 17, 2012 Held opp. below 100 yards passing: 85 vs. Vanderbilt, Sept. 27, 2014 3 Held opp. below 50 yards passing: 23 vs. Miami (OH), Sept. 7, 2013 Held opponent below 200 vards total offense: 139 vs. Vanderbilt, Sept. 27, 2014 Held opp. below 100 yards total offense: 91 vs. Vanderbilt, Nov. 16, 1996 Recorded a safety: at South Carolina, Sept. 12, 2015 Recorded zero penalties: vs. Auburn. Oct. 17, 2009 Had a player with 30 rush attempts: 31 by Artose Pinner vs. Vanderbilt, Nov. 16, 2002

Had a player rush for 100 yards: 109 by Mikel Horten vs. Tennessee, Oct. 31, 2015
Had a player rush for 100 yards in consecutive games: Boom Williams, 3 in 2014-15
Had a player rush for 100 yards in four consecutive games: Derrick Locke, 2010
Had a true freshman rush for 100 yards: 126 by Boom Williams, vs. Louisville, Nov. 29, 2014

Had a player rush for 200 yards: 224 by Artose Pinner vs. Vanderbilt, Nov. 16, 2002 Had 2 players rush for 100 yards: Randall Cobb (170) and Derrick Locke (145) vs.

Vanderbilt, Nov. 13, 2010

- Had a player with 3 rushing touchdowns: 3 by Jojo Kemp, vs. South Carolina, Oct. 4, 2014
- Had a player with 50 pass attempts: 60 by Maxwell Smith, vs. WKU, Sept. 15, 2012
- Had a player with 60 pass attempts: 60 by Maxwell Smith, vs. WKU, Sept. 15, 2012
- Had a player with 30 pass completions: 37 by Maxwell Smith, vs. WKU, Sept. 15, 2012
- Had a player with 300 passing yards: 359 by Patrick Towles, vs. Auburn, Oct. 15, 2015 Had 2 players pass for 100 yards: Maxwell Smith (109), Jalen Whitlow (105) vs.

Louisville, Sept. 14, 2013 Had a player with 3 or more touchdowns passes: 3 by Patrick

- Had a player with 3 or more touchdowns passes: 3 by Patrick Towles, vs. ULL, Sept. 5, 2015
- Had a player with 2 passing touchdowns and 2 rushing touchdowns: Patrick Towles, vs. Mississippi State, Oct. 25, 2014
- Had a player with 10 pass receptions: 10 by Ryan Timmons vs. Ohio, Sept. 6, 2014 Had a player with 100 yards receiving: 160 by Garrett Johnson vs. Auburn, Oct. 15, 2015 Had 2 players with 100 yards receiving: 116 by Matt Roark and 102 by La'Rod King,

vs. Ole Miss, Nov. 5, 2011

Had a player with 3 touchdown receptions: 3 by Dicky Lyons, Jr. vs. Florida, Oct. 20, 2007 Had a player with 100 rushing and 100 receiving yards in the same game: Rafael

Little (132 rushing, 114 receiving) vs. Vanderbilt, Nov. 11, 2006 Had a 100-yard rusher and a 100-yard receiver in the same game: Stanley "Boom"

Williams (113 rushing), Garrett Johnson (160 receiving) vs. Auburn, Oct. 15, 2015 Had a player score a TD by rushing and receiving in the same game: Jonathan George, vs. Kent State. Sept. 8, 2012

Had a player throw a TD pass and score a rushing and receiving TD in the same game: Randall Cobb vs. Auburn, Oct. 9, 2010

Had a player throw at least two TD passes and score a rushing TD in consecutive games: Patrick Towles in 2015

- Had a player throw a TD pass, score a receiving TD and score on a punt return for a TD in the same game: Randall Cobb vs. WKU, Sept. 11, 2010
- Had a player return a kickoff for a TD: Derrick Locke (100 yards) vs. Louisville, Sept. 19, 2009
- Had a player return a punt for a TD: Randall Cobb (50 yards) vs. WKU, Sept. 11, 2010 Had a player return an interception for a TD: Fred Tiller vs. Louisville (40 yards),
- Nov. 29, 2014
- Had a player recover/return a fumble for a TD: C.J. Johnson vs. Tennessee (77 yards), Oct. 31, 2015
- Had two defensive TDs in the same game: Mike Douglas (fumble) and Fred Tiller (interception) vs. Louisville, Nov. 29, 2014
- Had a player block a punt: Josh Forrest vs. Alabama State, Nov. 2, 2013
- Had a player block a field goal: Farrington Huguenin vs. EKU, Oct. 3, 2015
- Had a player block a PAT: Farrington Huguenin vs. Tennessee, Nov. 24, 2012
- Had a player return a blocked FG for a TD: David Jones (57 yards) vs. Vanderbilt, Nov. 15, 2008
- Had a player return a blocked punt for a TD: Andrew Hopewell (6 yards), vs. Arkansas, Nov. 1, 2006
- Had a player score a TD on a fake field goal: Joe Mansour (25 yards), vs. Florida, Sept. 28, 2013
- Had a field goal of 50 yards or more: Austin MacGinnis (54 yards) vs. Tennessee, Nov. 15, 2014
- Played an overtime game: vs. EKU, Oct. 3, 2015 (W, 34-27) Won an overtime game: vs. EKU, Oct. 3, 2015 - (W, 34-27)

## **OPPONENT**

- Scored 40 points: 52 by Tennessee, Oct. 31, 2015
- Scored 50 points: 52 by Tennessee, Oct. 31, 2015
- Shut Out Kentucky: 0-40 by Vanderbilt, Nov. 3, 2012
- Shut Out Kentucky in 2nd half: by Georgia, Nov. 7, 2015
- Rushed for 300 yards: 300 by Georgia, Nov. 7, 2015
- Passed for 300 yards: 382 by Mississippi State, Oct. 25, 2015
- Had 500 yards of total offense: 586 by Mississippi State, Oct. 25, 2015
- Recorded a safety: Louisville, Aug. 31, 2008
- Blocked a Kentucky punt: vs. Missouri, Nov. 9, 2013
- Blocked a Kentucky field goal: Florida, Sept. 25, 2010
- Blocked a Kentucky PAT: at Vanderbilt, Nov. 16, 2013
- Had a player with 30 rush attempts: 34, Antonio Andrews (WKU), Sept. 15, 2012
- Had a player with 100 yards rushing: 165 by Sony Michel (UGA), Nov. 7, 2015
- Had a player with 200 yards rushing: 252 by Anthony Dixon (MSU), Oct. 31, 2009
- Had two players with 100 yards rushing: 124 by T.J. Yeldon (Alabama), 106 by Kenyan Drake (Alabama), Oct. 12, 2013
- Had a player with 40 pass attempts: 43, Jeff Driskel (Florida), Sept. 13, 2014
- Had a player with 25 pass completions: 25 by Dak Prescott (MSU), Oct. 24, 2015
- Had a player with 300 yards passing: 382 by Dak Prescott (MSU), Oct. 24, 2015
- Had two players with 100 yards passing: 183 by Aaron Murray and 189 by Hutson Mason (Georgia), Nov. 23, 2013
- Had a player with 10 pass receptions: 15, Demarcus Robinson (Florida), Sept. 13, 2014
- Had a player with 100 yards receiving: 100 by Josh Malone (Tennessee),
- Oct. 15, 2015 Jad a player with 200 yards receiving: 216 by Demarcus Rebinson (Elerida), Sept. 12
- Had a player with 200 yards receiving: 216 by Demarcus Robinson (Florida), Sept. 13, 2014
- Had two players with 100 yards receiving: 188, Tavarres King and 103, Malcolm Mitchell (Georgia), Oct. 20, 2012
- Had a player return a kickoff for a TD: Evan Berry (UT), 100 yards, Oct. 31, 2015
- Had a player return a punt for a TD: Cameron Sutton (UT), 84 yards, Oct. 31, 2015
- Had a player return a blocked FG for a TD: Neiko Thorpe (69 yards) vs. Auburn, Oct. 17, 2009
- Had a player return a blocked punt for a TD: Chris Rainey (23 yards) vs. Florida, Sept. 26, 2009
- Had a player return an interception for a TD: Jaylen Watkins (Florida), 26 yards, Sept. 22, 2012
- Had a player return a fumble for a TD: Chris Wade (Miami (OH)), 6 yards, Sept. 7, 2013

## 2015 NUMERICAL ROSTER

No.	Name	Pos.	Ht.	Wt.	Cl-Exp.	Hometown (High School/Previous College)
1*	Ryan Timmons	WR	5-10	192	Jr-2L	Frankfort, Ky. (Franklin County)
1*	A.J. Stamps	S	6-0	205	Sr-1L	Vicksburg, Miss. (Vicksburg/East Mississippi Community College)
2	Dorian Baker	WR	6-3	208	So-1L	Cleveland Heights, Ohio (Cleveland Heights)
3*	Fred Tiller	CB	6-0	180	Sr-3L	Homerville, Ga. (Clinch County)
3*	Jojo Kemp	RB	5-10	200	Jr-2L	DeLand, Fla. (DeLand)
4*	Mikel Horton	RB	6-1	226	So-1L	West Chester, Ohio (Lakota West)
4*	Marcus Walker	DB	6-1	185	Fr-HS	Lake Wales, Fla. (Lake Wales)
5	Kendall Randolph	CB	6-0	180	So-1L	Tallahassee, Fla. (Lincoln)
6*	Blake Bone	WR	6-5	208	So-1L	Woodruff, S.C. (Woodruff)
6*	Jason Hatcher	DE/LB	6-3	252	Jr-2L	Louisville, Ky. (Trinity)
7*	Drew Barker	QB	6-3	225	Fr-RS	Burlington, Ky. (Conner)
7*	Daron Blaylock	LB	6-1	226	Sr-3L	Marietta, Ga. (Walton)
8*	Kobie Walker	LB	6-3	210	Fr-RS	Baltimore, Md. (Our Lady of Good Counsel)
8*	Jabari Greenwood	WR	6-3	195	Fr-HS	Washington, D.C. (Gonzaga)
9*	Landon Foster	Р	6-1	178	Sr-3L	Franklin, Tenn. (Independence)
9*	Garrett Johnson	WR	5-11	182	So-1L	Winter Garden, Fla. (West Orange)
10	Sihiem King	RB	5-9	172	Fr-HS	Moultrie, Ga. (Colquitt County)
11*	J.D. Harmon	CB	6-2	197	Jr-2L	Paducah, Ky. (Tilghman)
11*	Tavin Richardson	WR	6-3	218	Fr-HS	Duncan, S.C. (Byrnes)
12	Reese Phillips	QB	6-2	225	So-1L	Signal Mountain, Tenn. (Signal Mountain)
13	Jeff Badet	WR	6-0	182	So-1L	Orlando, Fla. (Freedom)
14	Patrick Towles	QB	6-5	240	Jr-2L	Ft. Thomas, Ky. (Highlands)
15	Marcus McWilson	S	6-0	208	Jr-2L	Youngstown, Ohio (Cardinal Mooney)
16*	Cody Quinn	CB	5-10	180	Sr-3L	Middletown, Ohio (Middletown)
16*	Davis Mattingly	QB	6-4	225	Fr-HS	Louisville, Ky. (Male)
17*	Alexander Montgomery	WR	6-2	210	So-1L	Weston, Fla. (Cypress Bay)
17*	Zack Blaylock	S	6-0	193	Jr-1L	Marietta, Ga. (Walton)
18*	Stanley "Boom" Williams	RB	5-9	196	So-1L	Monroe, Ga. (George Walton Academy)
18*	Glenn Faulkner	S	6-2	208	Sr-3L	East St. Louis, III. (East St. Louis)
19	Joey Herrick	WR	6-1	203	Sr-2L	Dripping Springs, Texas (Dripping Springs/Kilgore College)
20*	Kengera Daniel	DE	6-5	260	Fr-HS	Raleigh, N.C. (Millbrook)
20*	Ryan Kendall	WR	5-10	193	Fr-RS	Charlotte, N.C. (Cuthbertson)
21	Chris Westry	DB	6-4	185	Fr-HS	Orange Park, Fla. (Oakleaf)
22	Khalid Henderson	LB	6-1	235	Sr-3L	Mableton, Ga. (Pebblebrook)
23	Jared Tucker	CB	5-11	175	Fr-RS	Stone Mountain, Ga. (Stephenson)
24	Blake McClain	CB	5-11	195	Jr-2L	Winter Park, Fla. (Winter Park)
25	Darius West	S	6-0	206	Fr-RS	Lima, Ohio (Central Catholic)
26	Will Jackson	DB	6-3	200	Fr-HS	Washington, D.C. (St. John's College High)
27	Mike Edwards	S	6-0	200	Fr-RS	Cincinnati, Ohio (Winton Woods)
28	Kei Beckham	DB	5-11	170	Fr-HS	Trotwood, Ohio (Trotwood-Madison)
29	Derrick Baity	DB	6-3	180	Fr-HS	Tampa, Fla. (H.B. Plant)
31*	David Bouvier	WR	5-9	163	Fr-RS	Lexington, Ky. (Lexington Catholic)
31*	Darien Jennings	DB	6-0	180	Fr-HS	Columbus, Ohio (Reynoldsburg)
32*	Eli Brown	LB	6-2	208	Fr-HS	Bowling Green, Ky. (Warren East)
32*	William Mahone	RB	5-9	190	So-Sq	Cincinnati, Ohio (Lakota East)
33	Ryan Flannigan	LB	6-2	225	Sr-1L	Missouri City, Texas (Marshall/Blinn College)
34	Jordan Jones	LB	6-2	215	Fr-HS	Youngstown, Ohio (Cardinal Mooney)
35	Denzil Ware	DE/LB	6-2	255	Fr-RS	Opp, Ala. (Senior)
36	Jacob Hyde	DT/FB	6-2	320	So-Sq	Manchester, Ky. (Clay County)
37	Spencer Foy	LB	6-4	225	So-Tr	Louisville, Ky. (St. Xavier/Louisville)
38	Alex Brownell	LB	6-2	210	Fr-HS	Union, Ky. (Ryle)
39	Elijah Barnett	LB	6-3	220	Fr-HS	Lexington, Ky. (Henry Clay)
40	Nico Firios	LB	6-2	230	Fr-RS	Longwood, Fla. (Lyman)
41	Josh Allen	LB	6-5	210	Fr-HS	Montclair, N.J. (Montclair)
43	Logan Blue	LB/LS	6-4	246	Fr-RS	Owensboro, Ky. (Owensboro)
44*	Max Strong	K	5-11	181	Jr-Sq	Louisville, Ky. (Trinity)
44*	De'Niro Laster	LB	6-4	226	So-Tr	Cleveland Heights, Ohio (Cleveland Heights/Minnesota)
45	Josh Forrest	LB	6-3	255	Sr-3L	Paducah, Ky. (Tilghman)

## **2015 NUMERICAL ROSTER**

No.	Name	Pos.	Ht.	Wt.	Cl-Exp.	Hometown (High School/Previous College)
46	Connor John	LB	6-1	230	Fr-HS	Crestwood, Ky. (South Oldham)
47	Jabari Johnson	DE/LB	6-1	272	Sr-2L	Stone Mountain, Ga. (Stephenson)
48	Will Thomas Collins	FB	5-11	238	Jr-Sq	Jackson, Ky. (Breathitt County/Pikeville)
49	Tanner Fink	TE/FB	6-2	233	Jr-Sq	Louisville, Ky. (North Oldham)
51	Courtney Love	LB	6-2	245	So-Tr	Youngstown, Ohio (Cardinal Mooney/Nebraska)
53	Blake Best	LS	6-1	250	Fr-HS	Duluth, Ga. (Peachtree Ridge)
55	David Baumer	OG	6-5	307	Fr-RS	Cincinnati, Ohio (LaSalle)
56	Sullivan Simpson	OL	6-3	280	Fr-HS	Lexington, Ky. (Henry Clay)
57	Zach Myers	С	6-3	300	Jr-Sq	Miamisburg, Ohio (Miamisburg)
59	Kelly Mason	LS	6-3	235	Sr-3L	Rockton, III. (Hononegah)
60	Calvin Taylor Jr.	OL	6-9	295	Fr-HS	Augusta, Ga. (Augusta Christian)
61	Tristen Salyer	OL	6-5	325	Fr-HS	Oil Springs, Ky. (Johnson Central)
62	Dylan Greenberg	С	6-2	308	So-Sq	Tucson, Ariz. (Salpointe Catholic/Youngstown State)
64	George Asafo-Adjei	ОТ	6-5	325	Fr-HS	West Chester, Ohio (Lakota West)
65	Jervontius Stallings	С	6-3	335	Fr-RS	Hoover, Ala. (Spain Park)
67*	Cory "C.J." Johnson	DT	6-3	300	Sr-1L	Columbia, S.C. (Chambersburg (Pa.)/ASA College)
67*	Jarrett LaRubbio	OG	6-6	297	Fr-RS	Middletown, Ohio (Lakota East)
68	Nick Haynes	OG	6-3	308	So-1L	Niceville, Fla. (Niceville)
69*	Matt Elam	DT	6-7	360	So-1L	Elizabethtown, Ky. (John Hardin)
69*	Ramsey Meyers	OG	6-4	320	So-1L	Orange Park, Fla. (Ridgeview)
70	Jordan Swindle	ОТ	6-7	309	Sr-3L	St. Johns, Fla. (Creekside)
71	Logan Stenberg	OL	6-6	330	Fr-HS	Madison, Ala. (James Clemens)
72	Jon Toth	С	6-5	310	Jr-2L	Indianapolis, Ind. (Brebeuf Jesuit)
73	Kyle Meadows	ОТ	6-5	298	So-1L	West Chester, Ohio (Lakota West)
74	Cole Mosier	OG	6-6	335	So-1L	Walton, Ky. (Walton-Verona)
75	Zach West	OG	6-4	305	Sr-3L	Lexington, Ky. (Lexington Christian Academy)
76	Levon Livingston	OL	6-7	250	Fr-HS	Washington, D.C. (Ballou)
77	Mason Wolfe	OL	6-6	325	Fr-HS	Henderson, Ky. (Henderson County)
78	Zane Williams	DT	6-4	285	Jr-Sq	Lexington, Ky. (Dunbar)
80	C.J. Walker	WR	5-11	186	Fr-HS	Lexington, Ky. (Bryan Station)
82	T.V. Williams	WR	5-10	155	So-1L	McKinney, Texas (McKinney)
85	Greg Hart	TE	6-5	240	So-Tr	Dayton, Ohio (Archbishop Alter/Nebraska)
86	Darryl Long	TE	6-4	246	Fr-RS	Westerville, Ohio (South)
87	C.J. Conrad	TE	6-5	245	Fr-HS	LaGrange, Ohio (Keystone)
88	Charles Walker	WR	5-11	203	So-1L	Louisville, Ky. (St. Xavier)
90	Melvin Lewis	DT	6-4	332	Sr-1L	Compton, Calif. (Compton/Fullerton College)
91	Farrington Huguenin	DE	6-4	282	Sr-3L	Columbia, S.C. (Dreher/North Carolina Tech)
92	Alvonte Bell	DE	6-5	260	Jr-JC	Miramar, Fla. (Everglades/Pearl River Community College)
93	Bryan Kirshe	P	6-0	150	Fr-RS	Sarasota, Fla. (Out of Door Academy)
94	Courtney Miggins	DT	6-5	285	Jr-JC	Lithonia, Ga. (Miller Grove/Pearl River Community College)
95	Miles Butler	K	5-9	171	Fr-RS	Paducah, Ky. (Tilghman)
96	Regie Meant	DT	6-4	302	So-1L	Cape Coral, Fla. (Baker)
98	Tymere Dubose	DT	6-5	315	Fr-RS	Youngstown, Ohio (Youngstown Christian)
99*	Austin MacGinnis	K	5-10	175	So-1L	Wedowee, Ala. (Prattville)
99*	Adrian Middleton	DT	6-3	295	Fr-RS	Bowling Green, Ky. (South Warren)
55			0.5	255	1110	bowing creen, ky. (South Warten)

NOTES: \* indicates duplicate numbers ... Class is eligibility for the 2015 season ... #L = number of letters earned ... Tr = transfer from fouryear school ... JC = junior college ... Sq = squad member who has not earned a letter ... RS = redshirt ... HS = high school

#### KENTUCKY PRONUNCIATION GUIDE

George Asafo-Adjei: ah-SAH-fo ad-JAY Kei Beckham: same as "kee" Kengera Daniel: ken-JAIR-uh Jabari Greenwood: jah-BAR-ee Farrington Huegenin: HUEG-in-in Bryan Kirshe: KER-she Regie Meant: same as "Reggie" Jervontius Stallings: jer-VON-tee-us Denzil Ware: den-ZEL Jeff Badet: bah-DETT Alvonte Bell: al-VON-tay Tymere Dubose: du-BOSE Khalid Henderson: kah-LEED Jabari Johnson: jah-BAR-e Jarrett LaRubbio: lah-RUE-bee-o Cole Mosier: MO-zher Jon Toth: TOETH (long "o" sound) Derrick Baity: same as "batey" Daron Blaylock: same as "Darren" Nico Firios: NEE-ko FEER-ee-ose Mikel Horton: my-KELL Sihiem King: sigh-HEEM Levon Livingston: luh-VON Tavin Richardson: TAY-vin Patrick Towles: TOLES (long "o" sound)

			2015 G <i>A</i>	ME-BY-C	GAME STAT	5		
Game	Score	First Downs	Time of Poss.	Rushing (No-Yds-TD)	Passing (Cmp-Att-Int-Yds-TD	Total Offense ) (Plays-Yds-TD)	3rd Down Conv.	Fumbles-Lost
KENTUCKY	40	18	22:55	26-178-2	16-34-1-257-3	60-435-5	5-of-14	1-0
vs. UL Lafayette	33	28	37:05	47-247-4	26-41-2-232-0	88-479-4	7-of-19	2-2
KENTUCKY	26	19	31:48	38-207-3	21-29-1-192-0	67-399-3	4-of-14	3-0
at South Carolina	22	22	28:12	34-195-1	17-27-1-222-1	61-417-2	2-of-10	1-0
KENTUCKY	9	14	28:07	41-115-0	8-24-2-126-0	65-241-0	6-of-18	0-0
vs. Florida	14	16	31:53	37-120-2	13-22-1-125-0	59-245-2	2-of-11	1-0
KENTUCKY	21	18	31:02	38-120-1	22-27-0-249-2	65-369-3	9-of-14	2-0
vs. Missouri	13	24	28:58	33-111-0	18-35-0-227-1	68-338-1	6-of-14	1-0
KENTUCKY	34	24	28:45	36-55-2	29-42-2-329-3	78-384-5	7-of-16	1-1
vs. EKU	27	20	31:15	51-180-2	19-32-0-183-2	83-363-4	8-of-18	2-1
KENTUCKY	27	25	30:33	33-138-3	27-44-1-359-0	77-497-3	5-of-13	0-0
vs. Auburn	30	21	29:27	47-152-3	17-28-0-255-0	75-407-3	11-of-18	0-0
KENTUCKY	16	30	32:51	33-163-1	30-52-3-260-0	85-423-1	8-of-16	0-0
at Miss. State	42	30	27:05	36-204-3	26-36-1-382-3	72-586-6	5-of-11	0-0
KENTUCKY	21	18	30:17	32-165-1	16-33-1-184-1	65-349-2	2-of-13	1-1
vs. Tennessee	52	21	29:43	43-249-3	16-26-1-233-2	69-482-5	8-of-15	3-1
KENTUCKY	3	8	22:24	24-79-0	9-23-2-101-0	47-180-0	3-of-12	1-1
at Georgia	27	21	37:36	52-300-2	10-19-0-90-1	71-390-3	5-of-13	3-2

KENTUCKY

at Vanderbilt

KENTUCKY

vs. Charlotte

KENTUCKY

vs. Louisville

					GAN	IE-BY-GAME RUSHING
(No-Yds-TD)	Horton	Kemp	King	Timmons	Towles	B.Williams
vs. UL Lafayette	6-28-1	3-34-0	0-0-0	1-(-3)-0	6-(-16)-0	10-135-1
at South Carolina	2-20-1	13-78-1	1-1-0	0-0-0	4-8-1	14-107-0
vs. Florida	9-21-0	8-22-0	0-0-0	0-0-0	8-(-8)-0	16-80-0
vs. Missouri	6-11-0	13-66-0	0-0-0	1-4-0	9-21-1	7-21-0
vs. EKU	9-13-0	14-46-1	0-0-0	0-0-0	13-(-4)-1	DNP
vs. Auburn	5-10-1	5-3-0	0-0-0	0-0-0	7-12-0	16-113-2
at Miss. State	1-2-0	2-2-0	3-31-0	0-0-0	6-13-1	18-95-0
vs. Tennessee	14-109-0	4-24-0	0-0-0	0-0-0	9-20-1	4-12-0
at Georgia at Vanderbilt vs. Charlotte vs. Louisville	9-35-0	12-48-0	2-4-0	0-0-0	1-(-8)-0	DNP

					GAI	ME-BY-GA	ME RECEI	VING			
(Rec-Yds-TD)	Badet	Baker	Bone	Conrad	Kemp	Herrick	Johnson	Timmons	Walker	B.Williams	T.Williams
vs. UL Lafayette	1-37-1	3-50-0	3-34-1	0-0-0	2-3-0	0-0-0	5-85-1	1-36-0	1-12-0	0-0-0	0-0-0
at South Carolina	4-62-0	4-51-0	2-10-0	0-0-0	1-0-0	0-0-0	4-39-0	1-2-0	0-0-0	4-23-0	0-0-0
vs. Florida	1-45-0	4-38-0	0-0-0	0-0-0	0-0-0	0-0-0	1-10-0	1-20-0	0-0-0	0-0-0	0-0-0
vs. Missouri	1-7-0	5-51-1	1-5-0	3-55-1	0-0-0	0-0-0	6-119-0	1-4-0	0-0-0	4-7-0	0-0-0
vs. EKU	4-59-1	8-86-2	7-85-0	0-0-0	1-9-0	0-0-0	3-25-0	0-0-0	1-12-0	DNP	0-0-0
vs. Auburn	5-67-0	6-66-0	2-17-0	3-22-0	0-0-0	0-0-0	9-160-0	0-0-0	1-20-0	1-7-0	0-0-0
at Miss. State	3-19-0	7-56-0	1-8-0	6-56-0	0-0-0	0-0-0	5-74-0	1-8-0	1-8-0	2-16-0	1-(-5)-0
vs. Tennessee	3-29-0	5-43-0	1-22-0	1-6-0	0-0-0	0-0-0	2-50-1	2-16-0	0-0-0	1-(-1)-0	0-0-0
at Georgia at Vanderbilt	1-16-0	3-31-0	1-5-0	0-0-0	0-0-0	DNP	3-49-0	0-0-0	0-0-0	DNP	0-0-0

at Vanderbilt vs. Charlotte

vs. Louisville

## 2015 GAME-BY-GAME STATS

	GAME-B	BY-GAME PA	SSING		GA	ME-BY-G	AME PUN	TING	GAME-BY-GAM	E FIELD GOALS
(Cmp-Att-Int-Yds-TD	)	Towles	Bark	ær	(No-Yds	-Avg-LG-	n20)	Foster	FG Made (Miss)	MacGinnis
vs. UL Lafayette		16-34-1-257	7-3 DNP	)	vs. UL L	afayette		4-182-45.5-52-0	vs. UL Lafayette	44 24 (46)
at South Carolina		21-29-1-192	2-0 DNP		at South	n Carolina	Э	5-182-36.4-47-1	at South Carolina	29
vs. Florida		8-24-2-126-	0 DNP	)	vs. Flori	da		5-201-40.2-45-2	vs. Florida	29 22 45
vs. Missouri		22-27-0-249	-2 DNP	)	vs. Miss	ouri		5-214-42.8-51-2	vs. Missouri	-
vs. EKU		29-42-2-329	-3 DNP	)	vs. EKU			5-203-40.6-51-1	vs. EKU	-
vs. Auburn		27-44-1-359	-0 DNP	,	vs. Aub	urn		4-143-35.8-42-0	vs. Auburn	28 31
at Miss. State		23-42-2-218	3-0 7-9-	1-42-0	at Miss.	State		4-153-38.2-47-2	at Miss. State	44 (48) 48 32
vs. Tennessee		16-33-1-184	I-1 DNP	,	vs. Tenr	lessee		6-239-39.8-45-1	vs. Tennessee	-
at Georgia		8-21-2-96-0	1-2-	0-5-0	at Geor	gia		7-296-42.3-53-1	at Georgia	32
at Vanderbilt					at Vand	erbilt			at Vanderbilt	
vs. Charlotte					vs. Char	lotte			vs. Charlotte	
vs. Louisville					vs. Loui	sville			vs. Louisville	
				GAN	1E-BY-GAM	E DEFEN	ISIVE LINE			
(Tackles, Tackles-for	-Loss, Sa	cks)								
Game	Elam	Hatcher	Huguenin	J.Johnson	C.Johnson	Lewis	Meant	Middleton	Ware	
vs. UL Lafayette	6-0-0	DNP	2-0-0	7-0.5-0	DNP	9-1-0	5-0-0	1-0-0	7-1-0	
at South Carolina	0-0-0	DNP	5-0-0	3-1-0	1-0-0	1-1-1	2-0-0	0-0-0	0-0-0	
vs. Florida	0-0-0	2-0-0	7-1-0	4-0.5-0.5	6-0.5-0.5	0-0-0	4-1-1	0-0-0	3-0-0	
vs. Missouri	0-0-0	8-1-0	2-0-0	0-0-0	11-1-1	2-0-0	DNP	0-0-0	5-2-1	
vs. EKU	2-0-0	7-0.5-0	6-0-0	1-1-0	19-2.5-1	5-0-0	DNP	0-0-0	3-0-0	
vs. Auburn	6-0-0	7-1-1	3-0-0	5-0-0	1-0-0	3-0-0	4-0.5-0	0-0-0	0-0-0	
at Miss. State	1-0-0	DNP	5-0-0	0-0-0	8-0-0	DNP	1-0-0	0-0-0	6-0.5-0	
_										

vs. Tennessee at Georgia at Vanderbilt 2-0-0

3-0-0

0-0-0

0-0-0

0-0-0

4-0-0

0-0-0

8-0-0

- vs. Charlotte
- vs. Louisville

GAME-BY-GAME LINEBACKERS											
(Tackles, Tackles-for-Loss, Sacks, Pass Breakups)											
Game	Allen	D.Blaylock	Firios	Forrest	Flannigan	Henderson	Jones				
vs. UL Lafayette	1-0-0-0	1-0-0-0	1-0-0-0	15-1-1-3	DNP	9-1-1-0	3-0-0-0				
at South Carolina	0-0-0-0	0-0-0-0	0-0-0-0	7-0-0-1	DNP	12-1-0-0	0-0-0-0				
vs. Florida	0-0-0-0	1-0-0-0	DNP	8-0-0-0	DNP	9-0-0-0	0-0-0-0				
vs. Missouri	0-0-0-0	3-0-0-0	DNP	9-2-1-0	8-0-0-2	DNP	2-0-0-0				
vs. EKU	0-0-0-0	1-0-0-0	DNP	10-1-1-1	11-0-0-0	1-0-0-0	3-0-0-0				
vs. Auburn	0-0-0-0	1-0-0-0	DNP	9-0-0-0	5-0-0-0	4-0.5-0-0	DNP				
at Miss. State	0-0-0-0	0-0-0-0	DNP	6-1-1-0	4-0-0-0	2-0.5-0-0	DNP				
vs. Tennessee	0-0-0-0	0-0-0-0	DNP	2-1-0-0	5-0-0-0	4-2-0-0	0-0-0-0				
at Georgia	0-0-0-1	0-0-0-0	DNP	10-1-0-0	8-0-0-0	9-0-0-0	0-0-0-0				
at Vanderbilt											

DNP

DNP

3-1-0

2-0-0

2-0-0

4-0-0

3-0-0

0-0-0

4-1-0

3-0.5-0

```
vs. Charlotte
```

vs. Louisville

GAME-BY-GAME DEFENSIVE BACKS	
------------------------------	--

				GAINE	DI GAN		IVE DACK				
(Tackles, Pass Break	ups, Int.)										
Game	Edwards	Harmon	McClain	McWilson	Quinn	Randolph	n Stamps	Tiller	West	Westry	
vs. UL Lafayette	1-0-0	6-0-1	0-0-0	7-0-0	4-0-0	3-0-0	4-1-0	0-0-0	1-0-0	4-0-0	
at South Carolina	0-0-0	2-0-0	4-0-0	5-0-0	3-1-0	0-0-0	9-1-0	0-0-0	0-0-0	2-1-1	
vs. Florida	0-0-0	2-0-1	3-0-0	7-0-0	0-0-0	0-0-0	2-1-0	0-0-0	0-0-0	1-0-0	
vs. Missouri	0-0-0	1-0-0	3-1-0	3-1-0	1-1-0	0-0-0	4-0-0	0-0-0	0-0-0	5-1-0	
vs. EKU	1-0-0	3-1-0	5-0-0	6-0-0	1-0-0	2-0-0	6-1-0	0-0-0	2-0-0	4-1-0	
vs. Auburn	1-0-0	2-1-0	4-0-0	10-0-0	4-0-0	2-0-0	5-1-0	0-0-0	2-0-0	6-1-0	
at Miss. State	7-1-0	1-0-0	4-2-0	6-0-0	2-0-0	1-0-0	4-0-0	1-0-0	4-0-0	3-1-1	
vs. Tennessee	8-0-0	1-0-0	0-1-0	10-0-0	3-0-0	0-0-0	4-1-0	0-0-0	DNP	1-0-0	
at Georgia at Vanderbilt	6-0-0	3-0-0	2-0-0	9-0-0	0-0-0	0-0-0	11-1-0	1-0-0	DNP	5-1-0	

vs. Charlotte

vs. Louisville

## 2015 SCORING DRIVE ANALYSIS

Johnson 35 yd pass from Towles

Badet 37 yd pass from Towles

MacGinnis 44 yd field goal

MacGinnis 24 vd field goal

Bone 5 yd pass from Towles

MacGinnis 29 vd field goal

MacGinnis 22 yd field goal

MacGinnis 45 yd field goal

Conrad 24 yd pass from Towles Baker 5 yd pass from Towles

Badet 36 yd pass from Towles

Baker 3 vd pass from Towles

MacGinnis 28 yd field goal

MacGinnis 31 yd field goal

MacGinnis 44 yd field goal MacGinnis 48 yd field goal

Ware 98 yd PAT return MacGinnis 29 ys field goal

Scoring Play

B. Williams 75 yd rush

Horton 12 yd rush Horton 8 yd rush

Kemp 2 yd rush

Towles 1 yd rush

Towles 14 yd rush

Towles 1 yd rush

Kemp 7 yd rush

Williams 1 yd rush

Williams 6 yd rush

Horton 1 vd rush

Towles 2 yd rush

**GAME-BY-GAME SCORING DRIVES** 

TD

TD

TD

FG

FG

TD

TD

TD

TD

FG

TD

FG

FG

FG

TD

TD

TD

TD

TD

TD

TD

TD

FG

TD

FG

TD

TD

FG

FG

4/8:09 PAT return

1/14:44

1/6:17

2/14:43

2/2:16

3/9:54

3/3:47

4/0:57

1/7:49

1/1:48

2/7:29

2/0:17

1/2:04

4/14:50

4/10:57

2/14:51

3/1:58

4/6:20

1/0:51

3/8:23

4/4:59

OT

1/8:46

2/4:55

3/11:49

3/1:03

4/4:06

1/8:19

1/0:56

2/0:03

Plays/Yards Time (Poss.) Qtr./Clock Res.

0:16

2:34

1:19

2:48

1:27

2:09

3:40

4:07

3:02

6:45

2:29

0:00

6:44

6:28

1:53

3:51

4:06

4.23

3:49

2:36

2:40

0:00

2:21

4:04

3:11

4:57

3:50

2:46

1:53

0:24

Game ULL

ULL

ULL

ULL

ULL

ULL

ULL

USC

USC

USC

USC

USC

UF

UF

UF

MU

MU

MU

EKU

EKU

EKU

EKU

AU

AU

AU

AU

AU

MSU

MSU

MSU

1/75

7/99

5/95

8/47

7/14

5/66

9/58

10/80

8/76

15/59

7/76

Ó/0

14/64

14/75

5/41

9/71

9/75

9/93

10/81

6/75 10/75

0/0

6/75

10/64

9/75

12/40

9/75

7/59

8/48

5/27

## **GAME OPENING DRIVES**

	l	ЛК	ОРРО	OPPONENT				
Game	Res/Pts	Yds.	Res/Pts.	Yds.				
UL Lafayette	TD/7	75	Punt/0	3				
South Carolina	INT/0	1	Punt/0	20				
Florida	INT/0	16	Punt/0	7				
Missouri	Punt/0	12	Punt/0	34				
EKU	Fumble/0	27	Downs/0	8				
Auburn	TD/7	75	TD/7	80				
Miss. State	Punt/0	30	Punt/0	8				
Tennessee	Punt/0	0	Fumble/0	43				
Georgia	Punt/0	-4	Punt/0	-5				
Vanderbilt								
Charlotte								
Louisville								
Totals/gm	14/1.5	232/25.7	7/0.7	198/22				

## 2ND HALF OPENING DRIVES

	ı	JK	OPPO	NENT
Game	Res/Pts	Yds.	Res/Pts.	Yds.
UL Lafayette	Punt/0	14	Punt/0	8
South Carolina	Punt/0	-1	FG/3	33
Florida	Punt/0	-3	Punt/0	-14
Missouri	Punt/0	-8	Punt/0	30
EKU	TD/6	75	TD/7	54
Auburn	TD/7	75	Punt/0	19
Miss. State	Punt/0	14	Punt/0	31
Tennessee	INT/0	10	TD/7	75
Georgia	Downs/0	27	TD/7	52
Vanderbilt				
Charlotte				
Louisville				
Totals/gm	13/1.4	203/22.5	24/2.6	288/32

Totals/gm         13/1.4         24/2.6         288/32           Totals/gm         13/1.4         2012         24/2.6         288/32           Totals/gm         13/1.4         2012         2         2         Colspan="6">Colspan="6"	MSU UT UT UGA	3/ 12/ 0/ 14/ 4/ 4/	66 5 0 0 75 6 75 1	5:15 .:40	3/2:55 1/8:23 2/5:39 3/8:34 2/1:12	FG TD TD TD J FG	MacGinnis 32 MacGinnis 32 C.Johnson 77 yd fi Towles ohnson 39 yd pass MacGinnis 32	yd field goal umble return 1 yd TD rush from Towles	UL Lafayette South Carolina Florida Missouri EKU Auburn Miss. State Miss. State Georgia Georgia Vanderbilt Charlotte Louisville	Punt/0 Punt/0 Punt/0 TD/6 TD/7 Punt/0 INT/0 Downs/0	14 -1 -3 75 75 14 10 27		F Pi Pi T Pi Pi T	unt/0 G/3 unt/0 unt/0 D/7 unt/0 D/7 D/7	-	8 33 -14 30 54 19 31 75 52
$\begin{array}{c ccccccccccccccccccccccccccccccccccc$		GAN	1E-BY	-GAMI	E TOU	CHDO		ES							28	8/32
$\begin{array}{c ccccccccccccccccccccccccccccccccccc$	Yds.	TD	Drive	Poss.	Time	TDs	Plays	TDs	Game Tot	al Drive	TD	FG	MFG	Р	то	4DN
10-19       2       -       01:00-01:59       2       2       -       South Carolina       11       3       1       0       5       1       2-2         20-29       1       1       02:00-02:59       7       3       -       Florida       11       0       3       0       5       2       2-3         30-39       4       1       03:00-03:59       8       4       1       Florida       11       0       3       0       5       2       2-3         40-49       -       -       04:00-04:59       3       5       2       Missouri       10       3       0       0       5       0       0-0       5       0       0-0       5       0 </td <td></td> <td></td> <td>-</td> <td></td>			-													
20-29       1       1       02:00-02:59       7       3       -       -       Florida       11       0       3       0       5       2       2-3         30-39       4       1       03:00-03:59       8       4       1       Florida       11       0       3       0       5       2       2-3         40-49       -       -       04:00-04:59       3       5       2       Missouri       10       3       0       0       5       0       0-0         50-59       -       1       05:00-05:59       -       6       2       EKU       14       5       0       0       6       3       2-2         60-69       -       2       06:00-06:59       1       7       4       Auburn       11       3       2       0       4       1       1-2         70-79       1       12       07:00-07:59       -       8       1       Miss. State       13       1       3       1       4       3       0-0         90-99       -       3       09:00-09:59       -       11       -       Fennessee       12       0       1       0 <td></td> <td></td> <td>-</td> <td></td> <td></td> <td></td> <td></td> <td>-</td> <td></td> <td></td> <td></td> <td></td> <td></td> <td></td> <td></td> <td></td>			-					-								
40-49       -       -       04:00-04:59       3       5       2       Missouri       10       3       0       0       5       0       0-0         50-59       -       1       05:00-05:59       -       6       2       EKU       14       5       0       0       6       3       2-2         60-69       -       2       06:00-06:59       1       7       4       Auburn       11       3       2       0       4       1       1-2         70-79       1       12       07:00-07:59       -       8       1       Auburn       11       3       2       0       4       1       1-2         80-89       -       2       08:00-08:59       -       9       6       Miss. State       13       1       4       3       0-0         90-99       -       3       09:00-09:59       -       10       3       Tennessee       12       2       0       0       6       2       2-3         Total       22       22       10:00-10:59       -       13       -       Yanderbilt       1       0       7       3       0-1								-					-		_	
50-59       -       1       05:00-05:59       -       6       2       Infision 1       10       5       0       0       6       3       2         60-69       -       2       06:00-06:59       1       7       4       Auburn       11       3       2       0       4       1       1-2         70-79       1       12       07:00-07:59       -       8       1       Auburn       11       3       2       0       4       1       1-2         80-89       -       2       08:00-08:59       -       9       6       Miss. State       13       1       3       1       4       3       0-0         90-99       -       3       09:00-09:59       -       10       3       Tennessee       12       2       0       0       6       2       2-3         Total       22       22       10:00-10:59       -       12       -       Georgia       12       0       1       0       7       3       0-1         11:00-11:59       -       13       -       Vanderbilt       -       -       -       Louisville       -       -       -		-														
60-69       -       2       06:00-06:59       1       7       4       EKO       14       5       0       0       6       3       2-2         70-79       1       12       07:00-07:59       -       8       1       Auburn       11       3       2       0       4       1-2         80-89       -       2       08:00-08:59       -       9       6       Miss. State       13       1       3       1       4       3       0-0         90-99       -       3       09:00-09:59       -       10       3       Tennessee       12       2       0       0       6       2       2-3         Total       22       22       10:00-10:59       -       12       -       Georgia       12       0       1       0       7       3       0-1         11:00-11:59       -       13       -       Vanderbilt       -       EKO       1       0       7       3       0-1         12:00-12:59       -       13       -       Vanderbilt       -       EKO       -       -       -       -       -       -       -       -       -						3			Missouri	10	3	0	0	5	0	0-0
70-79       1       12       07:00-07:59       -       8       1       Auburn       11       3       2       0       4       1       1-2         80-89       -       2       08:00-08:59       -       9       6       Miss. State       13       1       3       1       4       3       0-0         90-99       -       3       09:00-09:59       -       10       3       Tennessee       12       2       0       0       6       2       2-3         Total       22       22       10:00-10:59       -       11       -       Georgia       12       0       1       0       7       3       0-1         11:00-11:59       -       13       -       Vanderbilt       1       0       7       3       0-1         12:00-12:59       -       13       -       Vanderbilt       -       Vanderbilt       - <td< td=""><td></td><td>-</td><td></td><td></td><td></td><td>-</td><td></td><td></td><td>EKU</td><td>14</td><td>5</td><td>0</td><td>0</td><td>6</td><td>3</td><td>2-2</td></td<>		-				-			EKU	14	5	0	0	6	3	2-2
80-89       -       2       08:00-08:59       -       9       6       Miss. State       13       1       3       1       4       3       0-0         90-99       -       3       09:00-09:59       -       10       3       Tennessee       12       2       0       0       6       2       2-3         Total       22       22       10:00-10:59       -       11       -       Georgia       12       0       1       0       7       3       0-1         11:00-11:59       -       13       -       Vanderbilt       -       Georgia       12       0       1       0       7       3       0-1         12:00-12:59       -       13       -       Vanderbilt       Charlotte       -		1				-		-	Auburn	11	3	2	0	4	1	1-2
Total       22       22       10:00-10:59       -       11       -       Tennessee       12       2       0       0       6       2       2-3         11:00-11:59       -       12       -       Georgia       12       0       1       0       7       3       0-1         12:00-12:59       -       13       -       Vanderbilt       Vanderbilt       -		_		08:00	0-08.59	-	9	6	Miss. State	13	1	3	1	4	3	0-0
Total       22       22       10:00-10:59       -       11       -       Georgia       12       0       1       0       7       3       0-1         11:00-11:59       -       12       -       Georgia       12       0       1       0       7       3       0-1         12:00-12:59       -       13       -       Vanderbilt       Vanderbilt       13:00-13:59       -       14       1       Charlotte       -       -       -       Louisville       - <td>80-89</td> <td>-</td> <td></td> <td></td> <td>, 00.00</td> <td></td>	80-89	-			, 00.00											
11:00-11:39       -       12       -       Vanderbilt         12:00-12:59       -       13       -       Vanderbilt         13:00-13:59       -       14       1       Charlotte         14:00-14:59       -       15       -       Louisville				09:00		-	10	3	Tennessee		2	0	0	6	2	2-3
13:00-13:59       -       14       1       Charlotte         14:00-14:59       -       15       -       Louisville         15:00 - +       -       16       -       Louisville	90-99	-		10:00	)-09:59 )-10:59	- -	11	3		12					_	
14:00-14:59     -     15     -       15:00 - +     -     16     -	90-99	-		10:00 11:00	)-09:59 )-10:59 )-11:59	- - -	11 12	3 - -	Georgia	12					_	
15:00 - + - 16 - Louisville	90-99	-		10:00 11:00 12:00	)-09:59 )-10:59 )-11:59 )-12:59	- - -	11 12 13	- -	Georgia Vanderbilt	12					_	
	90-99	-		10:00 11:00 12:00 13:00	)-09:59 )-10:59 )-11:59 )-12:59 )-13:59		11 12 13 14	- -	Georgia Vanderbilt	12					_	
	90-99	-		10:00 11:00 12:00 13:00 14:00	)-09:59 )-10:59 )-11:59 )-12:59 )-12:59 )-13:59 )-14:59		11 12 13 14 15	- -	Georgia Vanderbilt Charlotte	12					_	

## EXPLOSIVE PLAYS

DUNE 10.
RUNS 10+
(44 runs for 822 yards, 18.69 avg.)
*Williams, 75 yards
Horton, 10 yards
Williams, 11 yards
Kemp, 32 yards
Williams, 38 yards
Horton, 10 yards
*Horton, 12 yards
Kemp, 27 yards
Williams, 25 yards
Williams, 24 yards
Williams, 17 yards
Williams, 13 yards
Horton, 12 yards
Towles, 11 yards
Towles, 33 yards
Williams, 23 yards
Williams, 17 yards
Williams, 14 yards
Horton, 13 yards
Kemp, 11 yards
Kemp, 17 yards
*Towles, 14 yards
Williams, 11 yards
Kemp, 10 yards
Kemp, 10 yards
Williams, 60 yards
Williams, 13 yards
Towles, 13 yards
Towles, 12 yards
Williams, 25 yards
Williams, 14 yards
Williams, 20 yards
Williams, 15 yards
Williams, 10 yards
Barker, 10 yards
King, 16 yards
King, 12 yards
Horton, 21 yards
Towlos 21 yards
Towles, 21 yards
Horton, 18 yards
Kemp, 13 yards
Horton, 11 yards
Horton, 10 yards
Horton, 18 yards
RECEIVING 20+

#### **RECEIVING 20+**

(28 catches for 821 yards, 29.4 avg.)
Timmons, 36 yards
*Johnson, 35 yards
Baker, 29 yards
Bone, 28 yards
Johnson, 26 yards
Badet, 43 yards
Baker, 20 yards
Badet, 45 yards
Timmons, 20 yards
Baker, 20 yards

EXPLOSIVE PLATS			
Johnson, 35 yards	OPPONENT BIG PLAYS		
Johnson, 28 yards	Total:		
Barker, 25 yards	Run (10+)		ns for 871
Conrad, 24 yards		yards	
Johnson, 24 yards	Receiving (20+)		ches for 591
Bone, 40 yards		yards	
*Badet, 36 yards	Kick Returns (30+)		98 yards
Baker, 32 yards	Punt Returns (20+)	1 for 8	
Horton, 22 yards	Defensive Returns (20+)	3 for 9	99 yards
Johnson, 39 yards			
Johnson, 36 yards	TOTAL: 80 for 1,759 yard	s (21.9	8 avg.)
Badet, 27 yards			
Johnson, 23 yards	LONG PLAYS (10+) BY T		
Baker, 20 yards	Long Plays By Yards	No.	
Walker, 20 yards	100+	0	0
Conrad, 22 yards	90-99	0	0
*Johnson, 39 yards	80-89	0	0
Johnson, 27 yards	70-79	2	2
	60-69	2	0
KICK RETURNS 30+	50-59	0	0
PUNT RETURNS 20+	40-49	4	0
(3 returns for 139 yards, 46.3 avg.)	30-39	13	4
Harmon, 60 yard KR	20-29	34	1
King, 31 yard KR			
King, 48 yard KR	Long Plays By Type	No.	
	Rushing	13	1
DEFENSIVE RETURNS 20+	Passing	31	5
*Johnson, 77 yards	Punt returns	0	0
* denotes a touchdown scoring play	Kick returns	10	0
	Interceptions	0	0
TOTAL: 76 plays for 1,859 yards, 24.46 avg.	Fumble returns	1	1
	Other	0	0
	TOTAL	55	7

## 10-YARD PLUS PLAYS BY PLAYER

Player	No.	TD	R	Ρ	KR	PR	IR	FR
Garrett Johnson	25	2	0	25	0	0	0	0
Dorian Baker	21	0	0	21	0	0	0	0
Stanley Williams	20	1	18	2	0	0	0	0
Sihiem King	19	0	2	0	17	0	0	0
Jeff Badet	13	2	0	13	0	0	0	0
Mikel Horton	12	1	8	4	0	0	0	0
Jojo Kemp	7	0	7	0	0	0	0	0
Patrick Towles	6	1	6	0	0	0	0	0
Ryan Timmons	6	0	0	3	0	3	0	0
Blake Bone	6	0	0	6	0	0	0	0
C.J. Conrad	5	1	0	5	0	0	0	0
Charles Walker	3	0	0	3	0	0	0	0
J.D. Harmon	2	0	0	0	2	0	0	0
Alex Montgomery	2	0	0	1	1	0	0	0
Cory Johnson	1	1	0	0	0	0	0	1
Drew Barker	1	0	1	0	0	0	0	0
TOTAL	149	9	42	83	20	3	0	1

## GAME-BY-GAME STARTERS

## **OFFENSIVE STARTERS**

Georgia

Ware

Louisiana Lafayette South Carolina Florida Missouri EKU	<u>TE/WR</u> Conrad Conrad Conrad Walker Badet	LT Swindle Swindle Swindle Swindle Mosier	LG West West Haynes Haynes West	C Toth Toth Toth Toth Toth	<u>RG</u> Meyer Meyer Meyer Meyer	s Asafo-Adj s Asafo-Adj s Meadows	ei Baker	Bone G. Jo G. Jo	hnson	<u>RB</u> Williams Williams Williams Kemp	<u>RB/WR</u> Collins Collins Badet Badet Horton	<u>QB</u> Towles Towles Towles Towles Towles
Auburn Missississi State	Conrad	Swindle	Haynes	Toth	Meyer		Baker		hnson	Williams	Badet	Towles
Mississippi State Tennessee	Conrad Conrad	Swindle Swindle	Haynes Haynes	Toth Toth	Meyer Meyer		Baker Baker		hnson hnson	Williams Williams	Badet Badet	Towles Towles
Georgia	Conrad	Swindle	Haynes	Toth	Meyer		Baker	G. Jo	hnson	Horton	Badet	Towles
DEFENSIVE STARTE	E <b>RS</b> DE	DE	<u>NG/SLB</u>	DT		LB/NCKL	<u>WLB</u>	<u>MLB</u>	<u>CB</u>	<u>S</u>	<u>S</u>	<u>CB</u>
Louisiana Lafayette	Ware	Huguenin	Lewis	Mean		J. Johnson	Henderson	Forrest	Westry		McWilson	Quinn
South Carolina	Ware	Huguenin	Lewis		nnson	McClain	Henderson	Forrest	Westry		McWilson	Quinn
Florida	Ware Ware	Huguenin	Lewis	Mean C. Joł		McClain McClain	Henderson	Forrest	Westry		McWilson McWilson	Quinn
Missouri EKU	Ware	Huguenin Huguenin	Hatcher Hatcher		nson	McClain	Flannigan Flannigan	Forrest Forrest	Westry Westry	•	McWilson McWilson	Quinn Quinn
Auburn	J. Johnson	0	Lewis	Mean		Hatcher	Flannigan	Forrest	Westry		McWilson	Quinn
Mississippi State	Ware	Huguenin	Elam	C. Joł		McClain	Flannigan	Forrest	Westry	Stamps	McWilson	Quinn
Tennessee	Ware	Huguenin	Elam	C. Joł	nnson	Edwards	Flannigan	Forrest	Westry	Stamps	McWilson	Quinn

Edwards

Flannigan

Forrest

Westry

McClain McWilson

Baity

Huguenin J. Johnson C. Johnson



**KENTUCKY 40, LOUISIANA LAFAYETTE 33** SEPT. 5, 2015 • LEXINGTON, KY. THE NEW CWS (62,933)

Anticipation. Electricity. And then a Boom. Williams, that is.

Kentucky's Stanley "Boom" Williams raced 75 yards for a touchdown on the first play from scrimmage to open the 2015 season and The New Commonwealth Stadium in storybook fashion. But, the Wildcats would need a storybook ending to fend off a late UL Lafayette charge

Sophomore running back Mikel Horton scampered 12 yards for a touchdown with 57 seconds remaining to lift UK to a 40-33 win over visiting UL Lafayette in front of a sellout crowd of 62,933 fans.

After jumping out to a 23-point advantage behind three touchdown passes from junior Patrick Towles, Boom's rushing touchdown and two field goals, Ken-tucky yielded 23 consecutive points to the Ragin' Cajuns

in less than nine minutes of play to the base score at 33. UL Lafayette forced the home team into a three-and-out to take over possession with a chance at seizing the lead with 6:58 remaining. UK senior lineman Melvin Lewis stuffed Louisiana's Elijah McGuire for a three-yard loss to help force the Cajuns into a punt, setting the stage for Horton and the offense.

Needing a score, UK generated a nine-play, 58-yard game-winning drive. Ken-tucky's offense benefited from two 15-yard penalties during the winning push, but Horton was able to take advantage of the miscues to lift Kentucky to the win.

Kentucky quarterback Patrick Towles threw for 257 yards with three touchdowns and one interception. UK generated 435 yards of total offense. Williams secured his third-career 100-yard rushing game on 10 carries for 135 yards, which included the opening-drive score. Horton carried six times for 28 yards and the final touchdown. Sophomore Garrett Johnson led the receiving corps with five catches for 85 yards and a touchdown. Five receivers snared at least one ball for 30 or more receiving yards, and three different receivers caught touchdowns from Towles.

Senior linebacker Josh Forrest paced the defensive effort with 15 tackles, including a sack, three pass breakups and the game-clinching interception. Junior corner J.D. Har-mon was a part of two turnovers for the Cats. He forced a fumble deep in Kentucky's territory to end a lengthy Ragin' Cajun drive in the opening quarter before picking off a pass in the second quarter. Lewis added nine tackles to the defensive effort.

Scoring S	umma	ıry				
ULL	0	7	10	16	-	33
UK	14	10	9	7	-	40

UK – Williams 75 rush (MacGinnis kick) ... 14:44 1st qtr

UK - G. Johnson 35 pass from Towles (MacGinnis kick) ... 6:17 1st gtr

UK - Badet 37 pass from Towles (MacGinnis kick) ... 14:43 2nd qtr

ULL – Haack 4 rush (Artigue kick) ... 8:33 2nd qtr

UK - MacGinnis 44 kick ... 2:16 2nd qtr

UK – MacGinnis 44 kick ... 2:16 2nd qtr UK – MacGinnis 24 kick ... 9:54 3rd qtr ULL – Artigue 31 kick ... 6:04 3rd qtr UK – Bone 5 pass from Towles (MacGinnis no good) ... 3:47 3rd qtr ULL – Pierce 56 rush (Artigue kick) ... 1:26 3rd qtr ULL – Pierce 26 rush (McGuire from Nixon) ... 11:39 4th qtr ULL – Nixon 23 rush (McGuire rush) ... 7:36 4th qtr UK – Horton 12 rush (MacGinnis kick) ... 0:57 4th qtr

Team Statistics	ULL	UK
First Downs	28	18
Rush Att./Net Rush	47/247	26/178
Passing C/A/I	26/41/2	16/34/1
Offensive Plays	88	60
Total Offense	479	435
Fumbles/Lost	2/2	1/0
Penalties/Yards	7/70	4/54
Punts/Average	5/43.4	4/45.5
Third-Down Conv.	7 of 19	5 of 14
Time of Possession	37:05	22:55

#### **Individual Statistics**

Rushing (Att.-Yd.-TD)

ULL – Pierce 10-110-2, McGuire 27-86, Nixon 5-37-1, Haack 5-14-1 UK - B. Williams 10-135-1, Kemp 3-34, Horton 6-28-1, Timmons 1-(-3), Towles 6 (-16)

Passing (COMP-ATT-INT-YARDS-TD) ULL – Haack 22-37-2-194-0, Nixon 4-4-0-38-0 UK – Towles 16-34-1-257-3

Receiving (REC-YARDS-TD) ULL – Haynes 8-38, Fuselier 7-69, Robinson 6-61, McGuire 4-56, Riles 1-8 UK – G. Johnson 7-85-1, Baker 3-50, Bone 3-34-1, Kemp 2-3, Badet 1-37, Timmons 1-36, Walker 1-12

Tackles ULL - Tovell 7, DeGrange 5 UK – Forrest 15, Henderson 9

## **KENTUCKY 26, SOUTH CAROLINA 22** SEPT. 12, 2015 • COLUMBIA, S.C. WILLIAMS BRICE STADIUM (82,178)



It was a tale of two halves, with Kentucky's offense scoring 24 unanswered first-half points before the Wildcat defense made big play after big play in the second half, securing a 26-22 victory over South Carolina in front of

82,178 at Williams-Brice Stadium in Columbia, S.C. Heading into halftime with a 24-7 lead, South Car-olina scored the first 15 points of the second half, including three Elliott Fry field goals and a 33-yard touchdown pass from Perry Orth – who was playing for injured Gamecock quarterback Connor Mitch – to Jerrell Adams, to cut the UK lead to 24-22.

The Gamecocks decided to go for the two-point conversion to try to tie the game before freshman Denzil Ware scooped up a fumble and returned it 98 yards for two points to give UK a 26-22 lead with 8:09 to go in the game. After a short drive by the UK offense, South Carolina

started another drive on a tired Kentucky defense before another freshman made a big play with rookie cornerback Chris Westry earning his first-career interception to put the Wildcats back in the driver's seat.

The Wildcat offense, which struggled for much of the second half, sealed the victory from there, taking the final 4:32 off the clock, including a key 11-yard quarterback draw by Patrick Towles on third down to drain the Gamecocks of timeouts. Sophomore Stanley "Boom" Williams took over from there with a 25-yard rush to end the game.

The victory for Kentucky broke a 22-game losing streak in road games with the Wild-cats last road win coming at Louisville in Sept. 2010. Kentucky's last SEC road victory was at Georgia in Nov. 2009. UK is now 2-0 on the season and starts conference play

with a victory for the first time since defeating Arkansas in 2007 in Fayetteville. Towles was in command in the first half through the air, going 21-for-29 overall for 192 yards. The junior signal caller threw his only interception on the first drive of the game that set up South Carolina deep in Kentucky territory with Mitch rushing in from one-yard out to give USC a 7-0 lead with 12:03 to play in the first quarter.

That was all the Gamecocks would get offensively in the first half as Kentucky rat-tled off the next 24 points to end the half, starting with an eight-yard rush from Horton to tie the game 7-7. Kemp got in on the scoring later in the first quarter, completing an

eight-play drive with a two-yard rush for a touchdown to give Kentucky an 14-7 lead. A USC missed field goal gave possession back to Kentucky with 2:46 to go in the half and Towles and Co. took advantage. After a 20-yard completion to Dorian Baker, Towles connected to Jeff Badet for 43 yards to the USC 11-yard line to set up a 1-yard rush from Towles with 17 seconds to go in the half to give UK a 24-7 lead.

#### Scoring Summary

UK	14	10	0	2	-	26
USC	7	0	6	9	-	22

USC – Mitch 1 rush (Fry kick) ... 12:03 1st qtr UK – Horton 8 rush (MacGinnis kick) ... 7:49 1st qtr

UK - Kemp 2 rush (MacGinnis kick) ... 1:48 1st qtr

UK – MacGinnis 29 FG ... 7:29 2nd qtr UK – Towles 1 rush (MacGinnis kick) ... 0:17 2nd qtr

USC – Fry 27 FG ... 11:13 3rd qtr USC – Fry 29 FG ... 6:18 3rd qtr

USC - Fry 21 FG ... 14:14 4th qtr

USC - Adams 33 pass from Orth (Cooper fumble) ... 8:09 4th qtr UK - Ware PAT fumble return ... 8:09 4th qtr

-	
UK	SC
22	19
38/207	34/195
21/29/1	17/27/1
67	61
399	417
3/0	1/0
7/74	5/50
5/36.4	3/40.7
4 of 14	2 of 10
31:48	28:12
	22 38/207 21/29/1 67 399 3/0 7/74 5/36.4 4 of 14

#### **Individual Statistics**

Rushing (Att.-Yd.-TD) USC – Wilds 16-106, Nunez 2-40, Carson 5-36, Williams 5-18, Mitch 4-7-1, Orth 1-(-5)

UK - Williams 14-107, Kemp 13-78-1, Horton 2-20-1, Towles 4-8-1, King 1-1

Passing (COMP-ATT-INT-YARDS-TD) USC – Orth 13-20-1-179-1, Mitch 4-7-0-43-0 UK – Towles 21-29-1-192-0

#### Receiving (REC-YARDS-TD)

USC – Cooper 9-100, Adams 3-52-1, Wilds 2-22, Heard 1-31, Samuel 1-10, August 1-7 UK – Baker 4-51, Johnson 4-39, Badet 4-62, Williams 4-23, Horton 1-5, Timmons 1-2, Kemp 1-0

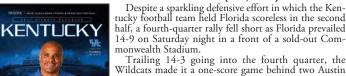
#### Tackles USC – Walton 11, Johnson 9

UK - Henderson 11, Stamps 9



#### FLORIDA 14, KENTUCKY 9 SEPT. 19, 2015 • LEXINGTON, KY.

THE NEW CWS (63,040)



Trailing 14-3 going into the fourth quarter, the Wildcats made it a one-score game behind two Austin MacGinnis field goals. UK had the ball twice over the final five minutes in an attempt to score the go-ahead touchdown but Florida held on for the win.

Kentucky's defense stymied the Gator attack for the entire second half. Five Wildcats registered six or more tackles on the night, led by Khalid Henderson's nine stops. UK posted three tackles for a loss and J.D. Har-mon picked off a pass in the end zone to halt a Florida drive in the middle of the third quarter that would have

pushed UF's lead to three scores. The interception sparked a momentum change in the game as UK would go on to put together back-to-back scoring drives.

Following Harmon's interception in the third quarter, Patrick Towles' 33-yard quarterback scramble highlighted a 75-yard drive by the Wildcats to inch closer at 4-6 with 14:50 in the fourth. MacGinnis connected on a 22-yard field goal for the Wildcats to make it a one-possession game.

After the UK defense forced a three-and-out, MacGinnis made it a five-point contest with 10:57 to go with a 45-yard field goal. Towles found Jeff Badet for a 45-yard strike down the left sideline to push the Wildcats into field-goal range as the drive's highlight.

Following UK's third field goal of the game, Florida managed one first down before being forced to punt with 8:34 remaining. Faced with a third-and-10 from its own 22, Towles found Baker open on the right sideline to keep the drive alive. Williams followed with a 14-yard rush, but the drive stalled at UK's 48.

The Gators picked up two first downs and killed 3:44 of clock before punting back to the Wildcats, which began the final drive at their own 20. Towles and Baker hooked up for a 20-yard gain on fourth-and-3 at the Kentucky 27 to keep the drive alive. On a subsequent fourth-down play, Towles' deep ball down the left side line intended for Ryan Timmons was picked off to preserve the Gators' victory.

Ryan Timmons was picked off to preserve the Gators' victory. Florida opened the game's scoring with a 1-yard run by Will Grier on fourth down to go ahead 7-0. Kentucky answered with a 14-play, 64-yard drive that resulted in a MacGinnis 29-yard field goal to make the score 7-3. In the second quarter, the Gators put together an 11-play, 67-yard drive, which ended in a 34-yard field goal attempt by Austin Hardin that was subsequently blocked by UK's CJ Johnson to preserve the 7-3 score. The visitors capped the half by marching 57 yards for a three-yard plunge by running back Kelvin Taylor to push UF's lead to 14-3 with 14 seconds remaining.

<b>Scoring</b> UF UK	<b>Summary</b> 7 3	7 0	0 0	0 6	-	14 9
UK – M UF – Ta UK – M	acGinnis 29 ylor 3 rush acGinnis 22	FG 2: (Hardin k FG 14	:k) 8:48 1s :04 1st qtr ick) 0:14 2 4:50 4th qtr 0:57 4th qtr			
Passing C Offensiv Total Of Fumbles Penalties Punts/Av Third-D	wns :./Net Rush C/A/I e Plays fense /Lost /Yards			UF 16 37/120 13/33/1 59 245 1/0 10/61 6/40.2 2 of 11 31:53	8/24/2 65 241 0/0 5/37 5/40.2 6 of 18	
Rushing UF – Gr		D) Taylor 10	6-45-1, Cronl 8-22, Horton			), Team 2-(-7)
UF – Gr	COMP-AT ier 13-22-1- 24-2-126-0		ARDS-TD)			
	g (REC-YA) gee 3-30, R			19, Fulwood	l 2-16, Calla	away 1-34, Taylor

1-7, Showers 1-3 UK - Baker 4-38, Badet 1-45, Timmons 1-20, Horton 1-13, Johnson 1-10

Tackles UF - Davis 10, Neal 9 UK - Henderson 9, Forrest 8



## **KENTUCKY 21, MISSOURI 13** SEPT. 26, 2015 • LEXINGTON, KY. THE NEW CWS (58,008)

Patrick Towles guided Kentucky to two second-half touchdowns, while pacing the Wildcats to a 21-13 vic-tory over No. 25 Missouri and a myriad of firsts on Sat-urday night at Commonwealth Stadium. The win was UK's first league victory at the New Commonwealth Stadium and its first win over a ranked foe since 2010. Towles directed scoring drives in the third and fourth

Towles directed scoring drives in the third and fourth quarters to ignite the offensive effort in the second half. The junior found C.J. Conrad for a 24-yard strike be-fore connecting with Dorian Baker with less than seven minutes to play to give the Wildcats an 11-point lead it would not relinquish.

Towles had his most consistent game of the season, connecting on 22-of-27 passes for 249 yards with the two touchdown passes. He also added a 14-yard scamper

two four down passes. The also acided a 14-yard scamper for a score in the opening half. Defensively, lineman C.J. Johnson paced the Wildcats with 11 tackles, besting his career high by five. Senior Inebacker Josh Forrest added nine tackles, while junior end/linebacker Jason Hatcher posted eight stops to aid the stout defensive effort.

linebacker Josh Forrest added nine tackles, while junior end/linebacker Jason Hatcher posted eight stops to aid the stout defensive effort. Garrett Johnson led the team in receiving with a season-high 119 yards, including a long of 35 yards that matched his season best. Conrad had a breakout game, not only recording his first career catch but also his first career touchdown with 55 yards of offense through the air. Baker also had a standout game, matching his career high of 51 yards and recording the second touchdown of his career. Mizzou was the first team of the night to scratch the scoreboard, using two third-down conversions to reach the red zone. With 17 yards between himself and the end zone, Mauk tossed a lob to an open J'Mon Moore for a touchdown with a successful extra point to give the Tigers the 7-0 advantage with 3:42 remaining in the opening quarter. Tollowing a rocky start to the drive that found the Wildcats in a first-and-29 situ-ation, Towles found Johnson for consecutive 20-plus-yard throws to move the chains and get UK into Missouri territory for the first time in the contest. Towles used the opening play of the second quarter to dodge and weave through the Tiger defense for a rushing touchdown. That knotted the score 10-7 before sophomore running back Jojo Kemp acted as the catalyst for the team, as three of his carries totaled a combined 37 yards, giving UK a first-and-goal late in the third quarter to set up the Conrad touch-down and put UK on top 14-10. Kentucky continued to pour it on offensively in the final quarter, taking to the air again when Towles first found Johnson for a 35-yard reception, matching the wide receiver's season long, before Baker pulled in a 25-yard toss on the sideline. Another pass to Johnson, fanned out to the left sideline for a 24-yarder, put the Wildcats within five yards of the end zone. Towles then found Baker on a 5-yard lob for his first touchdown of the season and the second of his career, putting UK up 21-10 over the Tigers looked like they would soon

#### Scoring Summary

N

MU	/	0	3	3	-	13
MU UK	0	7	7	7	-	21

MU – Moore 17 pass from Mauk (Baggett kick) ... 3:49 1st qtr UK – Towles 14 rush (MacGinnis kick) ... 14:51 2nd qtr MU – Baggett 39 FG ... 6:04 3rd qtr UK – Conrad 24 pass from Towles (MacGinnis kick) ... 1:58 3rd qtr UK – Baker 5 pass from Towles (MacGinnis kick) ... 6:20 4th qtr

4U -	<ul> <li>Baggett</li> </ul>	24 FG	. 3:00 4th atr	

Team Statistics	MU	UK
First Downs	24	18
Rush Att./Net Rush	33/111	38/120
Passing C/A/I	18/35/0	22/27/0
Passing C/A/I Offensive Plays Total Offense	68	65
Total Offensé	338	369
Fumbles/Lost	1/0	2/0
Penalties/Yards	3/30	8/91
Punts/Average Third-Down Conv.	6/40.7	5/42.8
Third-Down Conv.	6 of 14	9 of 14
Time of Possession	28:58	31:02

#### **Individual Statistics**

Rushing (Att.-Yd.-TD) MU – Witter 11-50, Mauk 11-49, Hansbrough 6-11, Hunt 2-6, Abbington 1-(-1), Lock 2-(-4)

JK – Kemp 13-66, Williams 7-21, Towles 9-21, Horton 6-11, Timmons 1-4, TEAM 1-(-3) UK

Passing (COMP-ATT-INT-YARDS-TD) MU – Mauk 15-30-0-180-1, Lock 3-5-0-47-0 UK – Towles 22-27-0-249-2

Receiving (REC-YARDS-TD) MU – Leftwich 3-44, Reese 3-40, Dilosa 3-24, Hunt 2-37, Brown 2-34, Moore 2-24-1, Wingo 1-13, Hansbrough 1-7, Culkin 1-4 UK – Johnson 6-119, Baker 5-51-1, Wilfliams 4-7, Conrad 3-55-1, Badet 1-7, Bone 1-5, Timmons 1-4, Towles 1-1

Tackles MU – Brothers 10, Scherer 9

UK - Johnson 11, Forrest 9



## **KENTUCKY 34, EKU 27**

# KENTUCKY A.J. STA

#### OCT. 3, 2015 • LEXINGTON, KY. THE NEW CWS (63,380)

Despite trailing by 14 points with less than eight minutes in the fourth quarter, the Kentucky football team celebrated its 100th Homecoming anniversary at The New CWS in thrilling fashion, notching a 34-27 comeback overtime victory over in-state foe Eastern Kentucky University.

Kentucky rallied from a 27-13 deficit late in the fourth quarter with back-to-back touchdown drives. Facing a fourth-and-3 at the end of regulation, Patrick Towles stood in the face of a blitz and found Dorian Baker for a 5-yard touchdown to force overtime.

The duo connected again in overtime with a 3-yard pitch-and-catch to take a 34-27 lead. CJ Johnson, who recorded 19 tackles, the most by a defensive lineman in program history, fittingly sealed the outcome with a game-clinching sack.

The outcome tied the school record for biggest fourth-quarter comeback in school history – previously set a year ago when UK rallied from 14 down in the final stanza to win vs. South Carolina.

Towles rebounded from a two-interception first half to lead the offense for the Wildcats, connecting on 29-of-42 pass attempts for 329 yards and three touchdowns to go along with a rushing score. The duo of Baker and Blake Bone carried the offense in receiving with 86 and 85

ards, respectively. Both bested their career highs by more than 20 yards each, and Baker's two touchdowns, which included the game-tying and game-winning catches, is a career best for the wide receiver.

Kentucky stayed in the game thanks to standout defensive performances by a num-ber of players. Eight of Johnson's 19 tackles were solo stops, including a sack and two-and-a-half tackles for loss. Ryan Flannigan was one tackle off his career best with 11 tackles, Josh Forrest recorded double-digit tackles with 10 stops on the night, and

Farrington Huguenin blocked a field goal and recovered a fumble. For the Colonels, Bennie Coney paced the offense with 19-of-32 passing for 183 yards and two touchdowns. The pair of Thomas Ethan and Dy'Shawn Mobley com-bined for 158 of EKU's 180 rushing yards with 84 yards and 74 yards, respectively. Mobley also led the team in receiving with 50 yards on five catches.

#### Scoring Summary

ocorning ounninui						
EKU 0 .	6	7	14	0	-	27
UK 7	0	6	14	7	-	34

- UK Towles 1 rush (Butler kick) ... 0:51 1st qtr EKU Borders 6 pass from Coney (Williams kick failed) ... 8:49 2nd qtr EKU Coney 1 rush (Williams kick) ... 10:59 3rd qtr UK Badet 36 pass from Towles (Butler kick failed) ... 8:23 3rd qtr EKU Mobley 6 rush (Williams kick) ... 12:50 4th qtr EKU Borders 15 pass from Coney (Williams kick) ... 7:39 4th qtr UK Kemp 7 rush (Butler kick) ... 4:59 4th qtr UK Baker 5 pass from Towles (Butler kick) ... 0:52 4th qtr UK Baker 3 pass from Towles (Butler kick) ... 0T

- UK Baker 3 pass from Towles (Butler kick) ... OT

Team Statistics	EKU	UK
First Downs	20	24
Rush Att./Net Rush	51/180	36/55
Passing C/A/I	19/32/0	29/42/2
Offensive Plays	83	78
Total Offense	363	384
Fumbles/Lost	2/1	1/1
Penalties/Yards	8/77	6/46
Punts/Average	5/41.4	6/37.3
Third-Down Conv.	8 of 18	7 of 16
Time of Possession	31:15	28:45

#### **Individual Statistics**

Rushing (Att.-Yd.-TD) EKU – Thomas 20-84, Mobley 21-74-1, Coney 9-30-1, Beasley 1-(-8) UK – Kemp 14-46-1, Horton 9-13, Towles 13-(-4)-1

Passing (COMP-ATT-INT-YARDS-TD) EKU – Coney 19-32-0-183-2 UK – Towles 29-42-2-329-3

Receiving (REC-YARDS-TD) EKU – Mobley 5-50, Borders 4-38-2, Beasley 3-20, Madon 2-28, Thomas 2-26, Brown 2-15, Miller 1-6 UK – Baker 8-86-2, Bone 7-85, Badet 4-59-1, Horton 4-51, Johnson 3-25, Walker 1-12, Kemp 1-9, Montgomery 1-2

Tackles EKU – Kelly 11, Thomas 10

UK - Johnson 19, Flannigan 11, Forrest 10





#### AUBURN 30, KENTUCKY 27 OCT. 15, 2015 • LEXINGTON, KY. THE NEW CWS (63.407)

Kentucky scored 17 second-half points and rallied to

Kentucky scored 1/ second-half points and rallied to within one score, but the Auburn Tigers held on for a 30-27 win in front of 63,407 fans in The New CWS in the first Thursday night primetime game in program history. Auburn earned a 10-point advantage at 30-20 with less than eight minutes to play before the Wildcats pulled to within three following a Mikel Horton 1-yard plunge. Kentucky got the ball back at its own 15-yard line with 2:12 remaining and drove into Auburn territory, but lost the ball on downs as the Tigers clinched the victory the ball on downs as the Tigers clinched the victory.

Auburn took little time in taking an early lead thanks to the combination of Sean White and Ricardo Louis moving the chains with a pair of 20-plus-yard receptions. Once in the red zone, the Tigers turned to Peyton Barber to carry the ball in for a 1-yard rushing touchdown and a 7-0 advantage with just under four minutes into the quarter.

The Wildcats quickly retaliated, covering 75 yards on just six plays. Boom Wil-liams broke through the Auburn defense and tore away for a 60-yard dash to put the Wildcats at first-and-goal from the 3-yard line. Williams completed the drive with consecutive rushes, tying the game at 7-7. Three Daniel Carlson field goals and a Kerryon Johnson TD rush allowed Auburn

to open up a 23-10 halftime lead.

Kentucky came out energized in the second half, with Patrick Towles spreading out the offense through the air as Johnson, Jeff Badet and Dorian Baker combined for 50 receiving yards to set up Williams for a 13-yard rush along the left sideline. Williams shouldered his way through the Auburn line and extended his arm with the ball in hand to complete a 6-yard rush for his second touchdown of the game. Within just over three minutes' time, the Wildcats were within six points of the Tigers, 23-17. The Wildcats' defense came up with some impactful plays following the touch-down, forcing Auburn to concede a punt on consecutive drives. Highlighted by a 13-yard rush by Toutee and an 11 word near the CL Consect the set.

yard rush by Towles and an 11-yard pass to C.J. Conrad, who pulled two Auburn defenders along with him to give the team a first down, UK was able to lessen the deficit

to 23-20 with 1:03 remaining in the quarter after an Austin MacGinnis field goal. The fourth quarter saw the Tigers retaliate, aided by a 34-yard pass to Louis to reach the red zone. Barber added another rushing touchdown with 7:56 remaining in the contest, as the Wildcats fell behind 30-20.

With plenty of fight left, Kentucky answered back immediately. Towles found Blake Bone for an 11-yard pass and later launched to Badet on the Auburn 2-yard line for a 27-yard catch. Horton scored for the Wildcats on a 1-yard rush, once more bringing the Blue and White within three points of the Tigers, 30-27.

#### **Scoring Summary**

AU	. 14	9	0	7	-	30
UK	7	3	10	7	-	27

AU - Barber 1 rush (Carlson kick) ... 11:07 1st qtr

UK - Williams 1 rush (MacGinnis kick) ... 8:46 1st qtr

UK – Williams 1 rush (MacGinnis kick) ... 8:40 1st qtr AU – Johnson 6 rush (Carlson kick) ... 6:10 1st qtr AU – Carlson 34 FG ... 8:59 2nd qtr AU – Carlson 29 FG ... 4:53 2nd qtr AU – Carlson 29 FG ... 1:43 2nd qtr AU – Carlson 52 FG ... 00:00 2nd qtr UK – Williams 6 rush (MacGinnis kick) ... 11:49 3rd qtr UK – MacGinnis 31 FG ... 1:03 3rd qtr AU – Barber 3 rush (Carlson kick) ... 7:56 4th UK – Horton 1 rush (MacGinnis kick) ... 4:06 4th

UK - Horton 1 rush (MacGinnis kick) ... 4:06 4th

Team Statistics	EKU	UK
First Downs	21	25
Rush Att./Net Rush	47/152	33/138
Passing C/A/I	17/28/0	27/44/1
Offensive Plays	75	77
Total Offense	407	497
Fumbles/Lost	0/0	0/0
Penalties/Yards	5/49	5/37
Punts/Average	5/40.8	4/35.8
Third-Down Conv.	11 of 18	5 of 13
Time of Possession	29:27	30:33

#### **Individual Statistics**

Rushing (Att.-Yd.-TD) AU – Barber 26-92-2, Johnson 9-36-1, Louis 1-9, Thomas 4-8, White 6-7, team 1-0 UK – B. Williams 16-113-2, Towles 7-12, Horton 5-10-1, Kemp 6-3

Passing (COMP-ATT-INT-YARDS-TD) AU – White 17-27-0-255-0, team 0-1-0-0-0

UK - Towles 27-44-1-359-0

Receiving (REC-YARDS-TD) AU – Louis 7-154, Davis 5-49, Smith 2-13, Barber 1-16, Johnson 1-14, Stevens 1-9 UK - Johnson 9-160, Baker 6-66, Badet 5-67, Conrad 2-22, Bone 2-17, Walker 1-20, B. Williams 1-7

#### Tackles

AU – Ford 14, Frost 11 UK - McWilson 10, Forrest 9



#### **MISSISSIPPI STATE 42, KENTUCKY 16** OCT. 24, 2015 • STARKVILLE, MISS. DAVIS WADE STADIUM (61,168)



Mississippi State scored 21 points in the second quarter behind the impressive play of Bulldog senior quarter-back Dak Prescott, handing Kentucky its first road loss of the season Saturday, 42-16, at Davis Wade Stadium in Starkville, Miss.

Prescott was the star of the game, going 25-for-35 through the air for 348 yards and three touchdowns, while rushing 13 times for 117 yards and three touchdowns on the ground. Brandon Holloway was the team's second-leading rusher, carrying the ball six times for 36 yards. Holloway was also the team's leading receiver with five catches for 98 yards and a touchdown.

Kentucky quarterback Patrick Towles went 23-for-42 in the game for 218 yards, rushing for a touchdown on six carries for 13 yards. Boom Williams was the leading rusher for Kentucky, carrying the ball 18 times for 95

yards, including a 25-yard rush. Dorian Baker had seven receptions for 56 yards, while tight end C.J. Conrad had a career game with six receptions for 56 yards and sophomore Juice Johnson had five catches for 74 yards.

Kentucky (4-3, 2-3 Southeastern Conference) scored first when Towles put in a quarterback sneak from two yards out to complete a seven-play, 69-yard drive in the first quarter. After the Bulldogs responded with a Prescott touchdown run to tie the game 7-7, UK put together an eight-play drive to retake the lead 10-7 after an Austin MacGinnis 44-yard field goal, his first of three on the day.

That was the last lead the Wildcats would claim as Mississippi State opened up the lead with three straight touchdowns in the second quarter, including two in the final 1:34 of the half. Prescott was at the center of all three touchdowns, throwing a 13-yard score to De'Runnya Wilson and eight-yard TD pass to Holloway before rushing in for 20 yards late in the first half.

MacGinnis added a 48-yard field goal with three seconds to go in the half and a 32-yarder late in the third quarter before Prescott connected with Darrion Hutcherson to increase the lead to 35-16. Prescott put the finishing touches on the win with 9:14 to play in the fourth quarter, rushing in from 18 yards out to give the Bulldogs a 42-16 victory.

## Scoring Summary UK $\frac{10}{7}$ 3 21 16 42 0 7 3 7 MSU UK – Towles 2 rush (MacGinnis kick) ... 8:19 1st qtr MSU – Prescott 1 rush (Graves kick) ... 2:49 1st qtr UK – MacGinnis 44 FG ... 0:56 1st qtr MSU – Wilson 13 pass from Prescott (Graves kick) ... 13:38 2nd qtr MSU – Holloway 8 pass from Prescott (Graves kick) ... 1:34 2nd qtr MSU – Prescott 20 rush (Graves kick) ... 0:34 2nd qtr UK – MacGinnis 32 FG ... 2:55 3rd qtr MSU – Hutcherson 13 pass from Prescott ... 0:59 3rd qtr MSU – Prescott 18 rush (Graves kick) ... 9:14 4th qtr

Team Statistics	UK	MSU
First Downs	30	30
Rush Att./Net Rush	33/163	36/204
Passing C/A/I	30/52/3	26/36/1
Offensive Plays	85	72
Total Offense	423	586
Fumbles/Lost	0/0	0/0
Penalties/Yards	3/30	6/62
Punts/Average	4/38.2	3/37.3
Third-Down Conv.	8 of 16	5 of 11
Time of Possession	32:51	27.05
Time of Possession	32:51	27:05

#### **Individual Statistics**

Rushing (Att.-Yd.-TD) MSU – Prescott 13-117-3, Holloway 6-36, Williams 8-27, Dear 3-12, Lee 5-7,

Firzgerald 1-5 UK – S. Williams 18-95, King 3-31, Barker 3-20, Towles 6-13, Kemp 2-2, Horton 1-2

Passing (COMP-ATT-INT-YARDS-TD) MSU – Prescott 25-35-1-348-3, Ross 1-1-0-34-0 UK – Towles 23-42-2-218-0, Barker 7-9-1-42-0

Receiving (REC-YARDS-TD) MSU – Holloway 5-98-1, Gray 5-56, Wilson 4-91-1, Hutcherson 3-40-1, Brown 2-35, Morrow 2-24, Ross 2-11, Dear 1-9, Williams 1-9, Johnson 1-9 UK – Baker 7-56, Conrad 6-56, Johnson 5-74, Badet 3-19, Montgomery 2-16, S. Williams 2-16, Timmons 1-8, Bone 1-8, Walker 1-8, King 1-4, T.V. Williams 1-(-5)

Tackles MSU – Coman 9, R. Brown 7, B. Brown 7

UK - C.J. Johnson 8, Edwards 7

## 8



## **TENNESSEE 52, KENTUCKY 21** OCT. 3, 2015 • LEXINGTON, KY. THE NEW CWS (60,886)

Kentucky fell while hosting Tennessee in a 52-21 decision inside The New Commonwealth Stadium on Sat-urday, Oct. 31, as the Volunteers used four touchdowns in the third quarter to clinch the game.

Josh Dobbs was the offensive leader for the Volunteers on 16-of-26 passing for 233 yards and two touchdowns. Dobbs added 51 rushing yards and two TDs on the ground. Josh Malone led the receiving corps with 103 yards and one touchdown on four catches.

The UK defense shined on Tennessee's opening possession, with Marcus McWilson sacking Dobbs, forcing a fumble that was picked up by C.J. Johnson, who returned it for a 77-yard touchdown.

Tennessee retaliated shortly thereafter, with Dobbs scoring on a 28-yard run to equalize the score at 7-7 with

2:45 remaining in the opening quarter. After the Vols added a field goal to go up 10-7, Kentucky was able to swing the lead to a 14-10 advantage, penetrating the red zone after Patrick Towles had a 21-yard scamper to break out of fourth-and-5. With a 6-yard lob to CJ Conrad, the Wildcats earned a first-and-goal but quickly found themselves at fourth down once more. Towles took charge again, with a 1-yard scramble that would land him in the end zone.

However, the lead changed hands again after a 75-yard pass from Dobbs found its way into the hands of Malone. Tennessee put more points up to close out the half, fueled by a 63-yard run by Alvin Kamara that set Dobbs up for a 1-yard rush for a touchdown.

The Volunteers started off the second half with a pair of touchdowns within five minutes, both courtesy of Jalen Hurd. He first caught a 37-yard pass and later ran in a 4-vard carry.

Kentucky found a way to break through the UT defense, scoring in just four plays and traversing 75 yards of the field. Mikel Horton started things with an 18-yard carry, and Towles finished with a 39-yard TD pass to Garrett Johnson. Tennessee responded with a pair of touchdowns to complete the scoring.

## Scoring Summary

UT °	7	17	28	0	-	52
UK	7	7	7	0	-	21

UK – Johnson 77 fumble recovery (MacGinnis kick) ... 8:23 1st qtr UT – Dobbs 28 rush (Medley kick) ... 2:45 1st qtr UT – Medley 44 FG ... 11:54 2nd qtr UT – Malone 75 pass from Dobbs (Medley kick) ... 5:39 2nd qtr UT – Malone 75 pass from Dobbs (Medley kick) ... 5:26 2nd qtr UT – Dobbs 1 rush (Medley kick) ... 00:40 2nd qtr UT – Hurd 37 pass from Dobbs (Medley kick) ... 10:56 3rd qtr UT – Hurd 37 pass from Towles (MacGinnis kick) ... 8:34 3rd qtr UK – Johnson 39 pass from Towles (MacGinnis kick) ... 8:34 3rd qtr UT – Berry 100 kickoff return (Medley kick) ... 5:29 3rd qtr UT – Sutton 84 punt return (Medley kick) ... 5:29 3rd qtr

Team Statistics First Downs Rush Att./Net Rush Passing C/A/I Offensive Plays Total Offense Fumbles/Lost Penalties/Yards Punts/Average Third-Down Conv.	UT 21 43/249 16/26/1 69 482 3/1 6/65 2/35.5 8 of 15 20:42	UK 18 32/165 16/33/1 65 349 1/1 9/93 6/39.8 2 of 13 20:17
Time of Possession	29:43	30:17

#### Individual Statistics

Rushing (Att.-Yd.-TD) UT – Kamara 4-70, Hurd 18-61-1, Kelly 10-58, Dobbs 7-51-2, Young 2-11, team 1-0, Jennings 1-(-2) UK – Horton 14-109, Kemp 4-24, Towles 9-20-1, Williams 4-12, Johnson 1-0

Passing (COMP-ATT-INT-YARDS-TD) UT – Dobbs 16-26-1-233-2 UK – Towles 16-33-1-184-1

Receiving (REC-YARDS-TD) UT – Pearson 5-37, Malone 4-103-1, Wolf 2-27, Kamara 2-13, Hurd 1-37, Jennings 1-11, Smith 1-5 UK – Baker 5-43, Badet 3-29, Johnson 2-50-1, Timmons 2-16, Bone 1-22, Horton 1-19, Conrad 1-6, Williams 1-(-1)

Tackles UT – Randolph 10, Barnett 7 UK – McWilson 10, Edwards 8



#### **GEORGIA 27, KENTUCKY 3** NOV. 7, 2015 • ATHENS, GA. SANFORD STADIUM (92,746)



The University of Georgia football team scored 14 points in the third quarter to open up a 21-point lead and roll to a 27-3 victory over Kentucky at Sanford Stadium.

Georgia started the scoring, getting a 28-yard touch-down rush by Terry Godwin with 8:57 to play in the first quarter to put the Bulldogs up 7-0. The two teams traded field goals the reminder of the

first half with Marshall Morgan hitting from 22 yards and UK's Austin MacGinnis hitting from 32 yards to cut the UGA halftime lead to 10-3.

Georgia took control of the game in the third quarter. Kentucky received the opening kickoff of the second half and elected to go for it on fourth-and-short near midfield, but could not convert. The Bulldogs marched 52 yards down the field with Sony Michel's one-yard scoring rush giving UGA a 17-3 lead.

The Bulldogs added to that lead late in the third quarter when Keith Marshall scored on a 10-yard pass from quarterback Greyson Lambert to put UGA up 24-3. Georgia added a 27-yard field goal by Morgan in the fourth quarter to put the finishing touches on the 27-3 victory.

The Wildcat offense struggled to find momentum in the game with quarterback Patrick Towles going 8-for-21 for 96 yards. Redshirt freshman quarterback Drew Barker replaced Towles in the fourth quarter and went 1-for-2 with a five-yard pass.

Junior running back Jojo Kemp paced the UK ground game with 12 carries for 48 yards, while sophomore Mikel Horton had nine carries for 35 yards. Sophomore wide receiver Garrett Johnson had three receptions for 49 yards, including a 27-yard grab, while sophomore Dorian Baker had three receptions for 31 yards and Jeff Badet had one catch for 16 yards.

Senior linebacker Josh Forrest had 10 tackles in the game with one tackle-for-loss, while safety Marcus McWilson had nine tackles and senior safety A.J. Stamps had a career-high 11 tackles, 0.5 tackles for loss and one pass breakup.

Scorin	g Sumi	mary						
UK	0	3	0	0	-	3		
UGA	10	Ō	14	3	-	27		
UGA – UK – 1	- Morg MacGii	an 22 F 1nis 32	G 2:0 FG 1	)3 1st ( :12 2n	qtr d atr	8:57 1st 8 3rd qtr organ kick	qtr :) 2:36 :	3rd qtr

Team Statistics	UK	UGA
First Downs	8	21
Rush Att./Net Rush	24/79	52/300
Passing C/A/I	9/23/2	10/19/0
Passing C/A/I Offensive Plays	47	71
Total Offense	180	390
Fumbles/Lost	1/1	3/2
Penalties/Yards	7/58	6/60
Punts/Average	7/42.3	4/46.8
Third-Down Conv.	3 of 12	5 of 13
Time of Possession	22:24	37:36

#### **Individual Statistics**

Rushing (Att.-Yd.-TD) UGA – Michel 24-165-1, Marshall 13-60, Douglas 7-27, Godwin 4-26-1, McKenzie 2-14, Lambert 1-4, Hicks 1-4 UK – Kemp 12-48, Horton 9-35, King 2-4, Towles 1-(-8)

Passing (COMP-ATT-INT-YARDS-TD) UGA – Lambert 6-13-0-64-1, Ramsey 4-6-0-26-0 UK – Towles 8-21-2-96-0, Barker 1-2-0-5-0

Receiving (REC-YARDS-TD) UGA – Mitchell 4-52, McKenzie 2-10, Marshall 1-10-1, Douglas 1-7, Rome 1-6, Harris 1-5 UK – Johnson 3-49, Baker 3-31, Badet 1-16, Bone 1-5, King 1-0

Tackles UGA – Ganus 8, Floyd 5 UK – Stamps 11, Forrest 10



## 2015 Kentucky Football Kentucky Combined Team Statistics (as of Nov 09, 2015) All games



Sep 05, 2015 UL L. * Sep 12, 2015 at So * Sep 19, 2015 FLOF * Sep 26, 2015 #23 M Oct 03, 2015 EAS * Oct 15, 2015 AUB * Oct 24, 2015 at Mi	AISSOURI FERN KENTL JRN ssissippi Stat NESSEE			W U U U U U U U U U U U U U U U U U U U	Score 40-33 26-22 9-14 21-13 34-27 27-30 16-42 21-52 3-27	At 6293 8217 6304 5800 6338 6340 6116 6088 9274	33 78 10 38 30 37 58 36
Rushing Stanley Williams Jojo Kemp Mikel Horton Patrick Towles Sihiem King Drew Barker Ryan Timmons Total Opponents	2-0	5 595 4 340 1 258 3 200 6 36 3 20 2 4 1 1453	loss 32 17 9 162 0 0 3 233 167	net 563 323 249 38 36 20 1 1220 1758	6.6 4.4 4.1 0.6 6.0 6.7 0.5 4.1	td         lg           3         75           2         32           3         21           5         33           0         16           0         10           0         4           13         75           20         63	avg/g 80.4 35.9 27.7 4.2 4.0 10.0 0.1 135.6 195.3
Passing Patrick Towles Drew Barker TM Total Opponents	9-9 110 2-0 90 1-0 0 9 11	).44 8 ).00 5.09 178	)-296-1: 3-11-1 0-1-0	2 5 7 3 5	7.4 20 2.7 0.0 7.8 20	yds         td           010         9           47         0           0         0           057         9           049         10	Igavg/g45223.31123.500.045228.675216.6
Receiving Dorian Baker Garrett Johnson Jeff Badet Blake Bone C.J. Conrad Stanley Williams Mikel Horton Ryan Timmons Charles Walker Jojo Kemp Alexander Montgomery Sihiem King Patrick Towles T.V. Williams Total Opponents	9-0 9-1 9-1 8-0 9-0 9-9	5 472 8 611 3 341 8 186 3 139 2 52 7 88 7 86 4 52 4 12 3 188 2 4 1 1 1 -5 8 2057	avg 10.5 16.1 14.8 10.3 10.7 4.3 12.6 12.3 13.0 6.0 2.0 1.0 -5.0 11.6 12.0	2 2 1 0 0 0 0 0 0 0 0 0 0 0 0 0	32 39 45 40 28 14 22 36 20 9 10 4 1 0 45	avg/g 52.4 67.9 20.7 15.4 7.4 9.8 9.6 5.8 1.3 2.2 0.4 0.1 -1.7 228.6 216.6	
Field Goals Austin MacGinnis		t. 01-19 7 0-0	<b>20-29</b> 5-5	<b>30-39</b> 3-3		50-99 0-0	<b>lg blk</b> 48 0
			PA	Т			
Scoring Austin MacGinnis	td fg - 12-14	kick	rush	rcv	pass	dxp saf	pts 53
Austin MacGinnis Patrick Towles Mikel Horton Dorian Baker	5 - 3 - 3 -		-	-	-		30 18 18
Stanley Williams Jojo Kemp	3 - 2 -	-	-	-	-		18 12
Garrett Johnson	2 -	-	-	-	-		12
Jeff Badet C.J. Conrad	2 - 1 -	-	-	-	-		12 6
Cory Johnson	1 -	-	-	-	-		6
Blake Bone Miles Butler	1 -	- 4-5	-	-	-		6 4
Denzil Ware		-	-	-	-	1 -	2
Total Opponents	23 12-14 32 12-17	21-23 28-29	- 1-2	- 1	- 1-1	1 -	197 260
		•		-	_		200
Score by Quarters Kentucky	<u>1st</u> 62		<u>d 4th</u> 2 43			<u>otal</u> 197	
Opponents	59		5 59			260	
					Tack		
## Defensive Leaders 45 Josh Forrest		gp-gs 9-9	<u>ua</u> 30		<u>a</u> 46	<u>tot</u> 76	tfl/yds 5.5-27
1D Marcus McWilson		0_8	20		40 2 <i>1</i>	63	15-8

Record: All games Conference Non-Conference	Overall 4-5 2-5 2-0	Home 3-3 1-3 2-0	Away 1-2 1-2 0-0	Neutral 0-0 0-0 0-0
Team Statistics FIRST DOWNS Rushing Passing			UK 174 70 87	OPP 203 93 94
Penalty RUSHING YARDAGE Rushing Attempts Average Per Rush Average Per Game	E		17 1220 301 4.1 135.6	16 1758 380 4.6 195.3
TDs Rushing PASSING YARDAGE Comp-Att-Int Average Per Pass Average Per Catch		178-3	13 2057 308-13 6.7 11.6	20 1949 162-266-6 7.3 12.0
Average Per Game TDS Passing TOTAL OFFENSE Average Per Play Average Per Game			228.6 9 3277 5.4 364.1	216.6 10 3707 5.7 411.9
KICK RĚTURNS: #-Y PUNT RETURNS: #-' INT RETURNS: #-Ya FUMBLES-LOST	Yards		22-466 8-59 6-3 9-3	29-684 15-198 13-184 13-6
PENALTIES-Yards PUNTS-AVG TIME OF POSSESSI 3RD-DOWN Convers 4TH-DOWN Convers	ions	4	54-520 6-40.1 28:45 49/130 10/14	56-524 39-41.2 31:15 54/129 11/16
Interceptions Chris Westry J.D. Harmon Josh Forrest Khalid Henderson	no. 2 2 1 1	ydsavg31.500.000.000.0	td         lg           0         3           0         0           0         0           0         0           0         0	
Punting Landon Foster Bryan Kirshe	45 181	<b>ds avg lg</b> 13 40.3 53 31 31.0 31	3 2 10	<b>i20 50+ blk</b> 10 6 0 0 0 0
<b>Punt Returns</b> Ryan Timmons Total Opponents	no. 8 8 15	yds avg 59 7.4 59 7.4 198 13.2	tdlg019019184	
Kick Returns Sihiem King J.D. Harmon Ryan Timmons Alexander Montgomer Total Opponents	no. 18 2 1 ry 1 22 29	yds avg 362 20.1 83 41.5 5 5.0 16 16.0 466 21.2 684 23.6	td         lg           0         48           0         60           0         5           0         16           0         60           1         100	

				Та	ackles		Sacks	Pass	defense		Fumbles		blkd	
##	Defensive Leaders	gp-gs	ua	а	tot	tfl/yds	no-yds	int-yds	brup	qbh	rcv-yds	ff	kick	saf
45	Josh Forrest	9-9	30	46	76	5.5-27	3.5-20	1-0	5	2		1		
1D	Marcus McWilson	9-8	29	34	63	1.5-8	1.0-7		2	1		1		
67	Cory Johnson	8-6	18	33	51	4.5-23	2.0-17		1	1	1-77	1	1	
22	Khalid Henderson	8-3	28	21	49	5.0-13	1.0-8	1-0		2				



## 2015 Kentucky Football Kentucky Game Results (as of Nov 09, 2015) All games



Date	Opponent		Score	Overall	Conference	Time	Attend
Sep 05, 2015	UL LAFAYETTE	W	40-33	1-0	0-0	3:32	62933
* Sep 12, 2015	at South Carolina	W	26-22	2-0	1-0	3:35	82178
* Sep 19, 2015	FLORIDA	L	9-14	2-1	1-1	3:12	63040
* Sep 26, 2015	#23 MISSOURI	W	21-13	3-1	2-1	3:16	58008
Oct 03, 2015	EASTERN KENTUCKY	Wo	34-27	4-1	2-1	3:40	63380
* Oct 15, 2015	AUBURN	L	27-30	4-2	2-2	3:31	63407
* Oct 24, 2015	at Mississippi State	L	16-42	4-3	2-3	3:49	61168
* Oct 31, 2015	TENNESSEE	L	21-52	4-4	2-4	3:26	60886
* Nov 07, 2015	at Georgia	L	3-27	4-5	2-5	3:09	92746

## 2015 Kentucky Football Kentucky Overall Team Statistics (as of Nov 09, 2015) All games



Team Statistics							UK	OPP
SCORING							197	260
Points Per Game							21.9	28.9
Points Off Turnovers							23	51
FIRST DOWNS							174	203
Rushing							70	93
Passing							87	94
Penalty							17	16
RUSHING YARDAGE							1220	1758
Yards gained rushing							1453	1925
Yards lost rushing							233	167
Rushing Attempts							301	380
Average Per Rush							4.1	4.6
Average Per Game							135.6	195.3
TDs Rushing							133.0	20
PASSING YARDAGE							2057	1949
							178-308-13	162-266-6
Comp-Att-Int								
Average Per Pass							6.7	7.3
Average Per Catch							11.6	12.0
Average Per Game							228.6	216.6
TDs Passing							9	10
TOTAL OFFENSE							3277	3707
Total Plays							609	646
Average Per Play							5.4	5.7
Average Per Game							364.1	411.9
KICK RETURNS: #-Yards							22-466	29-684
PUNT RETURNS: #-Yards							8-59	15-198
INT RETURNS: #-Yards							6-3	13-184
KICK RETURN AVERAGE							21.2	23.6
PUNT RETURN AVERAGE							7.4	13.2
INT RETURN AVERAGE							0.5	15.3
FUMBLES-LOST							9-3	13-6
PENALTIES-Yards							54-520	56-524
Average Per Game							57.8	58.2
PUNTS-Yards							46-1844	39-1605
Average Per Punt							40.1	41.2
Net punt average							34.9	38.1
KICKOFFS-Yards							43-2656	52-3211
Average Per Kick							61.8	61.8
Net kick average							37.7	39.3
TIME OF POSSESSION/Gam	e						28:45	31:15
3RD-DOWN Conversions	0						49/130	54/129
3rd-Down Pct							38%	42%
4TH-DOWN Conversions							10/14	11/16
4th-Down Pct							71%	69%
SACKS BY-Yards							13-87	23-154
MISC YARDS							0	
							23	0 32
TOUCHDOWNS SCORED								
FIELD GOALS-ATTEMPTS							12-14	12-17
ON-SIDE KICKS							0-0	0-0
RED-ZONE SCORES							(24-27) 89%	(31-41) 76%
RED-ZONE TOUCHDOWNS							(16-27) 59%	(22-41) 54%
PAT-ATTEMPTS							(21-23) 91%	(28-29) 97%
ATTENDANCE							371654	236092
Games/Avg Per Game							6/61942	3/78697
Neutral Site Games								0/0
Score by Quarters	1st	2nd	3rd	4th	OT	Total		
			10					
Kentucky Opponents	62 59	43 67	42 75	43 59	7 0	197 260		





# 2015 Kentucky Football Kentucky Overall Individual Statistics (as of Nov 09, 2015) All games



Rushing	gp-gs	att	gain	loss	net	avg	td	lg	avg/g
Stanley Williams	7-7	85	595	32	563	6.6	3	75	80.4
Jojo Kemp	9-1	74	340	17	323	4.4	2	32	35.9
Mikel Horton	9-2	61	258	9	249	4.1	3	21	27.7
Patrick Towles	9-9	63	200	162	38	0.6	5	33	4.2
Sihiem King	9-0	6	36	0	36	6.0	0	16	4.0
Drew Barker	2-0	3	20	0	20	6.7	0	10	10.0
Ryan Timmons	9-0	2	4	3	1	0.5	0	4	0.1
Garrett Johnson	9-8	1	0	0	0	0.0	0	0	0.0
Team	2-0	6	0	10	-10	-1.7	0	0	-5.0
Total	9	301	1453	233	1220	4.1	13	75	135.6
Opponents	9	380	1925	167	1758	4.6	20	63	195.3

Passing	gp-gs	effic	comp-att-int	pct	yds	td	lg	avg/g
Patrick Towles	9-9	116.40	170-296-12	57.4	2010	9	45	223.3
Drew Barker	2-0	90.44	8-11-1	72.7	47	0	11	23.5
TM	1-0	0.00	0-1-0	0.0	0	0	0	0.0
Total	9	115.09	178-308-13	57.8	2057	9	45	228.6
Opponents	9	130.34	162-266-6	60.9	1949	10	75	216.6

Receiving	gp-gs	no.	yds	avg	td	lg	avg/g
Dorian Baker	9-9	45	472	10.5	3	32	52.4
Garrett Johnson	9-8	38	611	16.1	2	39	67.9
Jeff Badet	9-7	23	341	14.8	2	45	37.9
Blake Bone	9-1	18	186	10.3	1	40	20.7
C.J. Conrad	9-7	13	139	10.7	1	28	15.4
Stanley Williams	7-7	12	52	4.3	0	14	7.4
Mikel Horton	9-2	7	88	12.6	0	22	9.8
Ryan Timmons	9-0	7	86	12.3	0	36	9.6
Charles Walker	9-1	4	52	13.0	0	20	5.8
Jojo Kemp	9-1	4	12	3.0	0	9	1.3
Alexander Montgomery	8-0	3	18	6.0	0	10	2.2
Sihiem King	9-0	2	4	2.0	0	4	0.4
Patrick Towles	9-9	1	1	1.0	0	1	0.1
T.V. Williams	3-0	1	-5	-5.0	0	0	-1.7
Total	9	178	2057	11.6	9	45	228.6
Opponents	9	162	1949	12.0	10	75	216.6

Punt Returns	no.	yds	avg	td	lg
Ryan Timmons	8	59	7.4	0	19
Total	8	59	7.4	0	19
Opponents	15	198	13.2	1	84
Intercontions	<b>n</b> 0	vdc	0.V.G	td	la
Interceptions	no.	yds 3	avg 1.5		lg 2
Chris Westry	2			0	3
J.D. Harmon	2	0	0.0	0	0
Khalid Henderson	1	0	0.0	0	0
Josh Forrest	1	0	0.0	0	03
Total	6	3	0.5	0	3
Opponents	13	184	14.2	0	53
Kick Returns	no.	yds	avg	td	lg
Sihiem King	18	362	20.1	0	48
J.D. Harmon	2	83	41.5	0	60
Ryan Timmons	1	5	5.0	0	5
Alexander Montgomery	1	16	16.0	0	16
Total	22	466	21.2	0	60
Opponents	29	684	23.6	1	100
Fumble Detume		مامر		امد	1
Fumble Returns	no.	yds	avg	td	lg
Cory Johnson	1	77	77.0	1	77
Total	1	77	77.0	1	77
Opponents	2	38	19.0		24



## 2015 Kentucky Football Kentucky Overall Individual Statistics (as of Nov 09, 2015) All games



				PAT					
Scoring	td	fg	kick	rush	rcv	pass	dxp	saf	pts
Austin MacGinnis	-	12-14	17-18	-	-	-	-	-	53
Patrick Towles	5	-	-	-	-	-	-	-	30
Dorian Baker	3	-	-	-	-	-	-	-	18
Mikel Horton	3	-	-	-	-	-	-	-	18
Stanley Williams	3	-	-	-	-	-	-	-	18
Jeff Badet	2	-	-	-	-	-	-	-	12
Jojo Kemp	2	-	-	-	-	-	-	-	12
Garrett Johnson	2	-	-	-	-	-	-	-	12
Blake Bone	1	-	-	-	-	-	-	-	6
C.J. Conrad	1	-	-	-	-	-	-	-	6
Cory Johnson	1	-	-	-	-	-	-	-	6
Miles Butler	-	-	4-5	-	-	-	-	-	4
Denzil Ware	-	-	-	-	-	-	1	-	2
Total	23	12-14	21-23	-	-	-	1	-	197
Opponents	32	12-17	28-29	1-2	1	1-1	-	-	260

Total Offense	g	plays	rush	pass	total	avg/g
Patrick Towles	9	359	38	2010	2048	227.6
Stanley Williams	7	85	563	0	563	80.4
Jojo Kemp	9	74	323	0	323	35.9
Mikel Horton	9	61	249	0	249	27.7
Drew Barker	2	14	20	47	67	33.5
Sihiem King	9	6	36	0	36	4.0
Ryan Timmons	9	2	1	0	1	0.1
Team	2	6	-10	0	-10	-5.0
Total	9	609	1220	2057	3277	364.1
Opponents	9	646	1758	1949	3707	411.9

Field Goals	fg	pct. 01-19	20-29	30-39	40-49	50-99	lg	blk		
Austin MacGinnis	12-14	85.7 0-0	5-5	3-3	4-6	0-0	48	0		
FG Sequence	Kentuc	ky		Oppo	nents					
UL Lafayette	(44),(24	4),46		(31)						
South Carolina	(29)			42,(27),(29),(21)						
Florida	(29),(22	2),(45)		34						
Missouri	-			(39),(24)						
Eastern Kentucky	-			47						
Auburn	(28),(31	1)		(34),(	29),(52	)				
Mississippi State	(44),48	,(48),(32)		26						
Tennessee	-			(44)						
Georgia	(32)			(22),3	8,(27)					

Punting	no.	yds	avg	lg	tb	fc	i20	50+	blk
Landon Foster	45	1813	40.3	53	2	10	10	6	0
Bryan Kirshe	1	31	31.0	31	0	0	0	0	0
Total	46	1844	40.1	53	2	10	10	6	0
Opponents	39	1605	41.2	55	3	13	16	8	0
Kickoffs	no.	yds	avg	tb	ob	retr	י ו	net	ydln
Kickoffs Austin MacGinnis	-	<b>yds</b> 1889	<u> </u>	tb 14	<b>ob</b> 0	retr	ו ו	net	ydln
	-	1889	63.0			retr	<u>ו ו</u>	net	ydln
Austin MacGinnis	30 13	1889	63.0 59.0	14	0 0	retr 23.6			ydln 27
Austin MacGinnis Miles Butler	30 13 43	1889 767	63.0 59.0 61.8	14 0	0 0 0		5 37	7.7	

Numbers in (parentheses) indicate field goal was made.

#### 2015 Kentucky Football Kentucky Overall Defensive Statistics (as of Nov 07, 2015) All games

	•				-s								
DEFENSIVE LEADERS	GP-GS	Solo	Ast '	Total	TFL/Yds	No-Yds	Int-Yds	BrUp	QBH	Rcv-Yds	FF K	ick S	Saf
45 Josh Forrest	 9-9	30	46	76	5.5-27	3.5-20	1-0	5	2	•	1		•
15 Marcus McWilson	9-8	29	34	63	1.5-8	1.0-7		2	1	•	1		
67 Cory Johnson	8-6	18	33	51	4.5-23	2.0-17		1	1	1-77	1	1	
1 A.J. Stamps	9-8	27	22	49	0.5-5	•	•	7		•			
22 Khalid Henderson	8-3	28	21	49	5.0-13	1.0-8	1-0		2	•			
33 Ryan Flannigan	6-6	17	24	41	•	•	•	2	1	•	•	•	
91 Farrington Huguenin	9-9	15	19	34	1.0-9	•	•	2	1	1-0	•	1	
21 Chris Westry	9-9	21	10	31	1.5-9	1.0-8	2-3	6	1	•	•	•	
35 Denzil Ware	9-8	17	14	31	5.0-12	1.0-4	•		2	•	1	•	
47 Jabari Johnson	9-3	10	18	28	2.0-20	0.5-2	•			•			
24 Blake McClain	9-6	15	10	25	1.0-1	•	•	4		•	1		
27 Mike Edwards	9-2	15	9	24	1.0-3	•	•	1	•	•	•	•	
6 Jason Hatcher	6-3	11	13	24	2.0-13	1.0-12	•	2	1	•	•	•	
96 Regie Meant	7-3	12	10	22	1.5-4	1.0-4	•		•	•	•	•	
11 J.D. Harmon	9-0	8	13	21	•	•	2-0	2	1	•	1	•	
69 Matt Elam	9-3	9	11	20	•	•	•		•	•	•	•	
90 Melvin Lewis	6-4	8	12	20	2.0-8	1.0-5	•		•	•	•	•	
16 Cody Quinn	9-8	13	5	18	1.0-2	•	•	2	•	1-0	•	•	
29 Derrick Baity	9-1	10	4	14	1.0-1	•	•			•			
25 Darius West	7-0	6	3	9	•	•	•		•	•	•	•	
19 Joey Herrick	7-0	3	5	8	•	•	•			•			
5 Kendall Randolph	7-0	5	3	8	0.5-6	•	•		•	1-0	•	•	
34 Jordan Jones	6-0	2	6	8	•	•	•	•	•	•	•	•	
7 Daron Blaylock	9-0	1	6	7	•	•	•		•	•	•	•	
94 Courtney Miggins	8-0	1	5	6	0.5-1	•	•	•	•	•	•	•	
88 Charles Walker	9-1	4	1	5	•	•	•	•	•	•	•	•	
99 Adrian Middleton	3-0	2	2	4	•	•	•	•	•	•	•	•	
14 Patrick Towles	9-9	3	•	3	•	•	•		•	•	•		•
2 Dorian Baker	9-9	2		2	•	•	•		•	•	•		
3 Fred Tiller	5-0	•	2	2	•	•	•	•	•	•	•	•	
9 Garrett Johnson	9-8	1	1	2	•	•	•		•	•	•		
17 Alexander Montgomery	7 8-0	1	1	2	•	•	•		•	•	•		•
74 Cole Mosier	9-1	1	•	1	•	•	•	•	•	•	•	•	
57 Zach Myers	9-0		1	1	•	•	•	•	•	•	•	•	
41 Josh Allen	9-0		1	1	•	•	•	1	•	•	•	•	
40 Nico Firios	3-0	1	•	1	•	•	•		•	•	•	•	
98 Tymere Dubose	3-0	1	•	1	•	•	•	•	•	•	•	•	•
9 Landon Foster	9-0	•	1	1	•	•	•	•	•	•	•	•	•
3 Jojo Kemp	9-1	1	•	1	•	•	•	•	•	1-0	1	•	•
6 Blake Bone	9-1	1	•	1	•	•	•	•	•	•	•	•	•
59 Kelly Mason	9-0	1	•	1	•	•	•	•	•	1-0	•	•	•
Total	9-0	350	366	716	37-165	13-87	6-3	37	13	6-77	7	2	•
Opponents	9-0	326	254	580	59-234	23-154	13-184	35	19	3-38	5	•	•



## 2015 Kentucky Football Kentucky Overall Team Statistics (as of Nov 09, 2015) Conference games



Team Statistics	UK	OP
SCORING	123	20
Points Per Game	17.6	28
Points Off Turnovers	13	3
FIRST DOWNS	132	15
Rushing	58	6
Passing	63	7
Penalty	11	1
RUSHING YARDAGE	987	133
Yards gained rushing	1155	145
Yards lost rushing	168	12
Rushing Attempts	239	28
Average Per Rush	4.1	4
Average Per Game	141.0	190
TDs Rushing	9	
PASSING YARDAGE	1471	153
Comp-Att-Int	133-232-10	117-193
Average Per Pass	6.3	7
Average Per Catch	11.1	13
Average Per Game	210.1	219
TDs Passing	3	217
TOTAL OFFENSE	2458	286
Total Plays	471	4
Average Per Play	5.2	6
Average Per Game	351.1	409
KICK RETURNS: #-Yards	17-317	20-48
PUNT RETURNS: #-Yards	6-24	11-1
INT RETURNS: #-Yards	4-3	10-10
KICK RETURN AVERAGE	18.6	24
PUNT RETURN AVERAGE	4.0	16
INT RETURN AVERAGE	0.8	17
FUMBLES-LOST	7-2	9
PENALTIES-Yards	44-420	41-3
Average Per Game	60.0	53
PUNTS-Yards	36-1428	29-118
Average Per Punt	39.7	40
Net punt average	33.7	37
KICKOFFS-Yards	30-1849	41-254
Average Per Kick	61.6	62
Net kick average	37.3	40
TIME OF POSSESSION/Game	29:35	30:2
3RD-DOWN Conversions	37/100	30.2
3rd-Down Pct	37%	42
4TH-DOWN Conversions		
4th-Down Pct	7/11	7
	64%	78
SACKS BY-Yards	9-62	16-10
	0	
TOUCHDOWNS SCORED	13	
FIELD GOALS-ATTEMPTS	10-11	11-
ON-SIDE KICKS	0-0	0
RED-ZONE SCORES	(18-21) 86%	(25-33) 76
RED-ZONE TOUCHDOWNS	(11-21) 52%	(17-33) 52
PAT-ATTEMPTS	(13-13) 100%	(23-23) 100
ATTENDANCE	245341	23609
Games/Avg Per Game	4/61335	3/7869
Neutral Site Games		0,

Score by Quarters	1st	2nd	3rd	4th	от	Total
Kentucky	41	33	27	22	0	123
Opponents	59	54	58	29	0	200



# 2015 Kentucky Football Kentucky Overall Individual Statistics (as of Nov 09, 2015) Conference games



Rushing	gp-gs	att	gain	loss	net	avg	td	lg	avg/g
Stanley Williams	6-6	75	457	29	428	5.7	2	60	71.3
Jojo Kemp	7-0	57	257	14	243	4.3	1	27	34.7
Mikel Horton	7-1	46	214	6	208	4.5	2	21	29.7
Patrick Towles	7-7	44	167	109	58	1.3	4	33	8.3
Sihiem King	7-0	6	36	0	36	6.0	0	16	5.1
Drew Barker	2-0	3	20	0	20	6.7	0	10	10.0
Ryan Timmons	7-0	1	4	0	4	4.0	0	4	0.6
Garrett Johnson	7-6	1	0	0	0	0.0	0	0	0.0
Team	2-0	6	0	10	-10	-1.7	0	0	-5.0
Total	7	239	1155	168	987	4.1	9	60	141.0
Opponents	7	282	1454	123	1331	4.7	14	63	190.1

Passing	gp-gs	effic	comp-att-int	pct	yds	td	lg avg/g
Patrick Towles	7-7	107.51	125-220-9	56.8	1424	3	45 203.4
Drew Barker	2-0	90.44	8-11-1	72.7	47	0	11 23.5
TM	1-0	0.00	0-1-0	0.0	0	0	0 0.0
Total	7	106.23	133-232-10	57.3	1471	3	45 210.1
Opponents	7	136.92	117-193-4	60.6	1534	8	75 219.1

Receiving	gp-gs	no.	yds	avg	td	lg	avg/g
Dorian Baker	7-7	34	336	9.9	1	25	48.0
Garrett Johnson	7-6	30	501	16.7	1	39	71.6
Jeff Badet	7-6	18	245	13.6	0	45	35.0
C.J. Conrad	7-6	13	139	10.7	1	28	19.9
Stanley Williams	6-6	12	52	4.3	0	14	8.7
Blake Bone	7-1	8	67	8.4	0	19	9.6
Ryan Timmons	7-0	6	50	8.3	0	20	7.1
Mikel Horton	7-1	3	37	12.3	0	19	5.3
Charles Walker	7-1	2	28	14.0	0	20	4.0
Alexander Montgomery	7-0	2	16	8.0	0	10	2.3
Sihiem King	7-0	2	4	2.0	0	4	0.6
Patrick Towles	7-7	1	1	1.0	0	1	0.1
Jojo Kemp	7-0	1	0	0.0	0	2	0.0
T.V. Williams	2-0	1	-5	-5.0	0	0	-2.5
Total	7	133	1471	11.1	3	45	210.1
Opponents	7	117	1534	13.1	8	75	219.1

Punt Returns	no.	yds	avg	td	lg
Ryan Timmons	6	24	4.0	0	12
Total	6	24	4.0	0	12
Opponents	11	176	16.0	1	84
Interceptions	no.	yds	avg	td	lg
Chris Westry	2	3	1.5	0	3
J.D. Harmon	1	0	0.0	0	0
Khalid Henderson	1	0	0.0	0	0
Total	4	3	0.8	0	3
Opponents	10	161	16.1	0	53
Kick Returns	no.	yds	avg	td	lg
Sihiem King	14	273	19.5	0	48
Alexander Montgomery	1	16	16.0	0	16
J.D. Harmon	1	23	23.0	0	23
Ryan Timmons	1	5	5.0	0	5
Total	17	317	18.6	0	48
Opponents	20	480	24.0	1	100

Fumble Returns	no.	yds avg	td	lg
Cory Johnson	1	77 77.0	1	77
Total	1	77 77.0	1	77
Opponents	1	14 14.0	0	14



# 2015 Kentucky Football Kentucky Overall Individual Statistics (as of Nov 09, 2015) Conference games



				PAT					
Scoring	td	fg	kick	rush		pass	dxp	saf	pts
Austin MacGinnis	-	10-11	13-13	-	-	-	-	-	43
Patrick Towles	4	-	-	-	-	-	-	-	24
Mikel Horton	2	-	-	-	-	-	-	-	12
Stanley Williams	2	-	-	-	-	-	-	-	12
Dorian Baker	1	-	-	-	-	-	-	-	6
Garrett Johnson	1	-	-	-	-	-	-	-	6
C.J. Conrad	1	-	-	-	-	-	-	-	6
Jojo Kemp	1	-	-	-	-	-	-	-	6
Cory Johnson	1	-	-	-	-	-	-	-	6
Denzil Ware	-	-	-	-	-	-	1	-	2
Total	13	10-11	13-13	-	-	-	1	-	123
Opponents	24	11-15	23-23	0-1	-	-	-	-	200

Total Offense	g	plays	rush	pass	total	avg/g
Patrick Towles	7	264	58	1424	1482	211.7
Stanley Williams	6	75	428	0	428	71.3
Jojo Kemp	7	57	243	0	243	34.7
Mikel Horton	7	46	208	0	208	29.7
Drew Barker	2	14	20	47	67	33.5
Sihiem King	7	6	36	0	36	5.1
Ryan Timmons	7	1	4	0	4	0.6
Team	2	6	-10	0	-10	-5.0
Total	7	471	987	1471	2458	351.1
Opponents	7	475	1331	1534	2865	409.3

Field Goals	fg pc	t. 01-19	20-29	30-39	40-49	50-99	lg	blk
Austin MacGinnis	10-11 90.	9 0-0	4-4	3-3	3-4	0-0	48	0
FG Sequence	Kentucky			Орро	nents			
South Carolina	(29)			42,(2	7),(29),	(21)		
Florida	(29),(22),(4	ō)		34				
Missouri	-			(39),(	24)			
Auburn	(28),(31)			(34),(	29),(52	)		
Mississippi State	(44),48,(48)	,(32)		26				
Tennessee	-			(44)				
Georgia	(32)			(22),3	8,(27)			

Punting	no.	yds	avg	lg	tb	fc	i20	50+	blk
Landon Foster	36	1428	39.7	53	2	6	9	4	0
Total	36	1428	39.7	53	2	6	9	4	0
Opponents	29	1181	40.7	55	3	10	13	6	0
Kickoffs	no.	yds	avg	tb	ob	reti	n r	net y	ydIn
Kickoffs Austin MacGinnis			<b>avg</b> 63.0		<b>ob</b> 0	reti	n r	net y	ydIn
		1386				reti	n r	net y	<u>ydln</u>
Austin MacGinnis	22 8	1386 463	63.0	10 0	0 0	reti 24.0			ydIn 27

Numbers in (parentheses) indicate field goal was made.



# 2015 Kentucky Football Kentucky Overall Defensive Statistics (as of Nov 09, 2015) Conference games



#         Deressive Leaders         oppose         intydes         intydes					Та	ckles		Sacks	Pass o	lefense		Fumbles		blkd	
ID       Marcus McWilson       7-6       22       28       50       1.58       1.0-7       2       .       1       .       .         22       Khald Henderson       6-2       21       19       40       4.0.5       .	##	Defensive Leaders	gp-gs	ua	а	tot	tfl/yds	no-yds	int-yds	brup	qbh	rcv-yds	ff	kick	saf
22       Khald Henderson       6-2       21       19       40       4.0.5        1	45	Josh Forrest	7-7	21	30	51	3.5-18	1.5-11		1	2				
IA       A.J. Stamps       7.6       20       19       39       0.5.5        5           67       Cory Johnson       7.5       10       2.2       32       2.0.14       10.9        2       1 <td>1D</td> <td>Marcus McWilson</td> <td>7-6</td> <td>22</td> <td>28</td> <td>50</td> <td>1.5-8</td> <td>1.0-7</td> <td></td> <td>2</td> <td></td> <td></td> <td>1</td> <td></td> <td></td>	1D	Marcus McWilson	7-6	22	28	50	1.5-8	1.0-7		2			1		
67       Cary Johnson       7.5       10       22       32       2.0.14       1.0.9        1        1        1        1        1        1        1        1          1          1	22	Khalid Henderson	6-2	21	19	40	4.0-5		1-0		1				
33       Ryan Flannigan       5-5       12       18       30       .       .       .       2       1       .	1A	A.J. Stamps	7-6	20	19	39	0.5-5			5					
91       Farington Huguenin       7.7       13       13       26       1.0-9        1       1           21       Chris Westry       7.7       15       8       23       1.6-9       1.0-8       2.3       5       1            35       Denzil Ware       7.6       12       9       21       4.0-9       1.0-4        2       1            47       Jabazi Johnson       7.2       14       6       20       1.0-1	67	Cory Johnson	7-5	10	22	32	2.0-14	1.0-9		1		1-77	1	1	
21       Chris Westry       7.7       15       8       23       1.5.9       1.0.8       2.3       5       1           27       Mike Edwards       7.2       14       8       22       1.0.3        1        1          1         1           1          1           1 </td <td>33</td> <td>Ryan Flannigan</td> <td>5-5</td> <td>12</td> <td>18</td> <td>30</td> <td></td> <td></td> <td></td> <td>2</td> <td>1</td> <td></td> <td></td> <td></td> <td></td>	33	Ryan Flannigan	5-5	12	18	30				2	1				
211       Chris Westry       7.7       15       8       23       1.5.9       1.0.8       2.3       5       1           27       Mike Edwards       7.2       14       8       22       1.0.3         1	91	Farrington Huguenin	7-7	13	13	26	1.0-9			1	1				
27       Mike Edwards       7-2       14       8       22       1.0-3        1           35       Denzil Ware       7-6       12       9       21       40-9       1.0-4        2        1          43       Blake McClain       7-5       12       9       8       17       1.5-12       1.0-12        1 <td>21</td> <td></td> <td>7-7</td> <td>15</td> <td>8</td> <td>23</td> <td>1.5-9</td> <td>1.0-8</td> <td>2-3</td> <td>5</td> <td>1</td> <td></td> <td></td> <td></td> <td></td>	21		7-7	15	8	23	1.5-9	1.0-8	2-3	5	1				
24       Blake McClaim       7.5       14       6       20       1.0-1          1.0.1	27		7-2	14	8	22	1.0-3			1					
24       Blake McClaim       7.5       14       6       20       1.0-1          1	35	Denzil Ware	7-6	12	9			1.0-4			2		1		
47       Jabari Johnson       7-2       7       13       20       0.5-2       0.5-2       .	24	Blake McClain	7-5	14	6	20				4			1		
6A       Jason Hatcher       5-2       9       8       17       1.5-12       1.0-12       .       1       1       .	47	Jabari Johnson	7-2	7	13			0.5-2							
96       Regie Meant       6-2       10       7       17       1.5-4       1.0-4       . </td <td>6A</td> <td>Jason Hatcher</td> <td>5-2</td> <td>9</td> <td>8</td> <td></td> <td></td> <td>1.0-12</td> <td></td> <td>1</td> <td>1</td> <td></td> <td></td> <td></td> <td></td>	6A	Jason Hatcher	5-2	9	8			1.0-12		1	1				
16       Cody Quinn       7-6       10       3       13       1.0-2       .       2       .	96	Regie Meant	6-2	10	7	17		1.0-4							
29       Derrick Baity       7-1       9       4       13       1.0-1       .	16		7-6	10	3	13				2					
1B       J.D. Harmon       7.0       4       8       12        1.0       1       1           69       Matt Elam       7.2       4       8       12	29														
69       Matt Elam       7-2       4       8       12       .       <					8				1-0	1	1				
19       Joey Herrick       5-0       3       5       8 <td< td=""><td>69</td><td></td><td></td><td></td><td></td><td></td><td></td><td></td><td></td><td></td><td></td><td></td><td></td><td></td><td></td></td<>	69														
90       Melvin Lewis       4.3       4       2       6       1.0-5       1.0-5				3											
25       Darius West       5-0       5       1       6       .		•					1.0-5	1.0-5							
94       Courtney Miggins       6-0       1       5       6       0.5-1       . <td></td>															
7A       Daron Blaylock       7-0       .       5       5       .	94				5	6	0.5-1								
88       Charles Walker       7-1       4       1       5       .															
9B       Adrian Middleton       2-0       2       1       3       .	88	•		4											
5       Kendall Randolph       5-0       2       1       3       .       .       .       1-0       .       .         3A       Fred Tiller       4-0       .       2       2       .					1										
3A       Fred Tiller       4-0       .       2       2       .	5				1							1-0			
14       Patrick Towles       7-7       2       .       2       .					2	2									
2       Dorian Baker       7-7       2       .       2       .	14			2											
34       Jordan Jones       4-0       .       2       2       .	2	Dorian Baker	7-7	2		2									
98       Tymere Dubose       2-0       1       .       1       .	34	Jordan Jones	4-0		2										
9A       Landon Foster       7-0       1       1       .	98	Tymere Dubose		1		1									
74       Cole Mosier       7-0       1       1       .					1	1									
6       Blake Bone       7-1       1       .       1       . <t< td=""><td>74</td><td></td><td>7-0</td><td>1</td><td></td><td>1</td><td></td><td></td><td></td><td></td><td></td><td></td><td></td><td></td><td></td></t<>	74		7-0	1		1									
6       Blake Bone       7-1       1       .       1       . <t< td=""><td>17</td><td></td><td></td><td></td><td>1</td><td>1</td><td></td><td></td><td></td><td></td><td></td><td></td><td></td><td></td><td></td></t<>	17				1	1									
57       Zach Myers       7-0       .       1       1       .       <	6			1		1									
57       Zach Myers       7-0       .       1       1       .       <	59	Kelly Mason	7-0	1		1									
3       Jojo Kemp       7-0       1       .       1       .       .       .       .       .       1-0       1       .       .         9       Garrett Johnson       7-6       .       1       1       .					1	1									
9         Garrett Johnson         7-6         .         1         1         .				1		1						1-0	1		
41         Josh Allen         7-0         .         .         .         .         1         .         <					1	1									
Total         7         257         260         517         27-108         9-62         4-3         27         10         3-77         5         1         .										1					
				257	260	517	27-108	9-62	4-3		10	3-77	5	1	
Opponents 7 260 198 458 43-166 16-104 10-161 25 16 2-14 4		Opponents	7	260	198	458	43-166	16-104	10-161	25	16	2-14	4		



# 2015 Kentucky Football Kentucky Team Game-by-Game (as of Nov 09, 2015) All games



## TEAM STATISTICS

			Rushin	g		I	Receivir	ng		Pas	ssing		1	Kio	k Retu	urns		Pu	nt Ret	urns		tot
Date	Opponent	no.	yds	td	lg	no.	yds	td	lg	cmp-att-int	yds	td	lg	no.	yds	td	lg	no.	yds	td	Ig	off
Sep 05	UL LAFAYETTE	26	178	2	75	16	257	3	37	16-34-1	257	3	37	4	127	0	60	1	16	0	16	435
Sep 12	at South Carolina	38	207	3	27	21	192	0	43	21-29-1	192	0	43	2	33	0	22	0	0	0	0	399
Sep 19	FLORIDA	41	115	0	33	8	126	0	45	8-24-2	126	0	45	1	16	0	16	2	9	0	7	241
Sep 26	MISSOURI	38	120	1	17	22	249	2	35	22-27-0	249	2	35	3	82	0	48	1	9	0	9	369
Oct 03	EASTERN KENTUCKY	36	55	2	9	29	329	3	40	29-42-2	329	3	40	1	22	0	22	1	19	0	19	384
Oct 15	AUBURN	33	138	3	60	27	359	0	39	27-44-1	359	0	39	1	18	0	18	0	0	0	0	497
Oct 24	at Mississippi State	33	163	1	25	30	260	0	22	30-52-3	260	0	22	4	70	0	23	0	0	0	0	423
Oct 31	TENNESSEE	32	165	1	21	16	184	1	39	16-33-1	184	1	39	3	45	0	21	1	-1	0	0	349
Nov 07	at Georgia	24	79	0	18	9	101	0	27	9-23-2	101	0	27	3	53	0	27	2	7	0	12	180
		301	1220	13	75	178	2057	9	45	178-308-13	2057	9	45	22	466	0	60	8	59	0	19	3277
Opponent	S	380	1758	20	63	162	1949	10	75	162-266-6	1949	10	75	29	684	1	100	15	198	1	84	3707

Games: 9 • Avg/rush: 4.1 • Avg/catch: 11.6 • Pass effic: 115.09 • KR avg: 21.2 • PR avg: 7.4 • All purpose avg/game: 422.8 • Total offense avg/gm: 364.1

		Та	ckles	1	Sacks	Fun	nble	Pass I	Defens	e	blkd	PAT A	Attempt	s		off	
Date Opponent	ua	а	total	tfl-yds	no-yds	ff	fr-yds	int-yds	qbh	brup	kick	kick	rush	rcv	saf	t/o	pts
Sep 05 UL LAFAYETTE	48	48	96	5.0-27	2.0-9	1	2-0	2-0	2	5	0	4-5	0	0	0	10	40
Sep 12 at South Carolina	43	16	59	4.0-15	2.0-13	0	0-0	1-3	4	4	0	3-3	0	0	0	0	26
Sep 19 FLORIDA	30	36	66	3.0-17	2.0-8	1	0-0	1-0	1	1	1	0-0	0	0	0	3	9
Sep 26 MISSOURI	30	40	70	4.0-21	2.0-19	0	0-0	0-0	3	7	0	3-3	0	0	0	0	21
Oct 03 EASTERN KENTUCKY	45	58	103	5.0-30	2.0-16	1	1-0	0-0	1	5	1	4-5	0	0	0	0	34
Oct 15 AUBURN	40	52	92	3.0-14	1.0-12	0	0-0	0-0	1	4	0	3-3	0	0	0	0	27
Oct 24 at Mississippi State	47	28	75	3.0-5	1.0-3	0	0-0	1-0	1	4	0	1-1	0	0	0	0	16
Oct 31 TENNESSEE	37	22	59	8.0-24	1.0-7	2	1-77	1-0	0	3	0	3-3	0	0	0	7	21
Nov 07 at Georgia	30	66	96	2.0-12	0.0-0	2	2-0	0-0	0	4	0	0-0	0	0	0	3	3
	350	366	716	37.0-165	13.0-87	7	6-77	6-3	13	37	2	21-23	0	0	0	23	197
Opponents	326	254	580	58.0-233	23.0-154	5	3-38	13-184	19	35	0	28-29	1	1	0	51	260

					Pun	nting					Field	Goals	1		Ki	ckoffs		
Date Opp	ponent	no.	yds	avg	long	blkd	tb	fc	50+	i20	md-att	long	blkd	no.	yds	avg	tb	ob
Sep 05 UL	LAFAYETTE	4	182	45.5	52	0	0	1	1	0	2-3	44	0	8	503	62.9	4	0
Sep 12 at S	South Carolina	5	182	36.4	47	0	0	1	0	1	1-1	29	0	5	325	65.0	3	0
Sep 19 FLC	ORIDA	5	201	40.2	45	0	0	2	0	2	3-3	45	0	4	254	63.5	1	0
Sep 26 MIS	SSOURI	5	214	42.8	51	0	0	1	2	2	0-0	0	0	4	246	61.5	0	0
Oct 03 EAS	STERN KENTUCKY	6	234	39.0	51	0	0	3	1	1	0-0	0	0	5	304	60.8	0	0
Oct 15 AUE	BURN	4	143	35.8	42	0	1	0	0	0	2-2	31	0	6	361	60.2	0	0
Oct 24 at M	Aississippi State	4	153	38.2	47	0	0	2	0	2	3-4	48	0	5	301	60.2	3	0
Oct 31 TEN	NNESSEE	6	239	39.8	45	0	0	0	0	1	0-0	0	0	4	260	65.0	3	0
Nov 07 at G	Georgia	7	296	42.3	53	0	1	0	2	1	1-1	32	0	2	102	51.0	0	0
		46	1844	40.1	53	0	2	10	6	10	12-14	48	0	43	2656	61.8	14	0
Opponents		39	1605	41.2	55	0	3	13	8	16	12-17	52	2	52	3211	61.8	28	0



## 2015 Kentucky Football Kentucky Opponent Game-by-Game (as of Nov 09, 2015) All games



## **OPPONENT STATISTICS**

			Rushin	g		I	Receivir	ng		Pas	ssing			Kic	k Retu	urns		Pu	nt Ret	urns		tot
Date	Opponent	no.	yds	td	lg	no.	yds	td	lg	cmp-att-int	yds	td	lg	no.	yds	td	lg	no.	yds	td	Ig	off
Sep 05	UL LAFAYETTE	47	247	4	56	26	232	0	43	26-41-2	232	0	43	4	77	0	23	1	-2	0	0	479
Sep 12	at South Carolina	34	195	1	34	17	222	1	33	17-27-1	222	1	33	2	42	0	21	2	24	0	24	417
Sep 19	FLORIDA	37	120	2	13	13	125	0	34	13-22-1	125	0	34	3	51	0	23	1	37	0	37	245
Sep 26	MISSOURI	33	111	0	14	18	227	1	28	18-35-0	227	1	28	4	58	0	19	2	6	0	5	338
Oct 03	EASTERN KENTUCKY	51	180	2	13	19	183	2	31	19-32-0	183	2	31	5	127	0	42	3	24	0	29	363
Oct 15	AUBURN	47	152	3	13	17	255	0	41	17-28-0	255	0	41	6	155	0	34	1	1	0	1	407
Oct 24	at Mississippi State	36	204	3	21	26	382	3	63	26-36-1	382	3	63	2	38	0	22	1	0	0	0	586
Oct 31	TENNESSEE	43	249	3	63	16	233	2	75	16-26-1	233	2	75	1	100	1	100	2	99	1	84	482
Nov 07	at Georgia	52	300	2	45	10	90	1	24	10-19-0	90	1	24	2	36	0	19	2	9	0	9	390
		380	1758	20	63	162	1949	10	75	162-266-6	1949	10	75	29	684	1	100	15	198	1	84	3707
Kentucky		301	1220	13	75	178	2057	9	45	178-308-13	2057	9	45	22	466	0	60	8	59	0	19	3277

Games: 9 • Avg/rush: 4.6 • Avg/catch: 12.0 • Pass effic: 130.34 • KR avg: 23.6 • PR avg: 13.2 • All purpose avg/game: 530.3 • Total offense avg/gm: 411.9

		Та	ckles		Sacks	Fun	nble	Pass I	Defens	е	blkd	PAT A	Attempt	s		off	
Date Opponent	ua	а	total	tfl-yds	no-yds	ff	fr-yds	int-yds	qbh	brup	kick	kick	rush	rcv	saf	t/o	pts
Sep 05 UL LAFAYETTE	33	14	47	8.0-30	3.0-17	0	0-0	1-1	1	6	0	2-2	1	1	0	8	33
Sep 12 at South Carolina	49	10	59	2.0-8	1.0-5	2	0-14	1-0	2	2	0	1-1	0	0	0	7	22
Sep 19 FLORIDA	33	38	71	10.0-58	6.0-50	0	0-0	2-64	3	3	0	2-2	0	0	0	7	14
Sep 26 MISSOURI	31	46	77	7.0-21	2.0-11	1	0-0	0-0	0	2	0	1-1	0	0	0	0	13
Oct 03 EASTERN KENTUCKY	33	42	75	7.0-37	4.0-33	1	1-24	2-22	2	4	0	3-4	0	0	0	6	27
Oct 15 AUBURN	37	28	65	6.0-25	3.0-17	0	0-0	1-0	1	2	0	3-3	0	0	0	3	30
Oct 24 at Mississippi State	53	24	77	10.0-27	1.0-6	0	0-0	3-9	5	7	0	6-6	0	0	0	7	42
Oct 31 TENNESSEE	38	20	58	5.0-13	2.0-7	1	1-0	1-26	5	5	0	7-7	0	0	0	7	52
Nov 07 at Georgia	19	32	51	3.0-14	1.0-8	0	1-0	2-62	0	4	0	3-3	0	0	0	6	27
	326	254	580	58.0-233	23.0-154	5	3-38	13-184	19	35	0	28-29	1	1	0	51	260
Kentucky	350	366	716	37.0-165	13.0-87	7	6-77	6-3	13	37	2	21-23	0	0	0	23	197

	1			Pur	nting					Field	Goals	1		Ki	ckoffs		
Date Opponent	no.	yds	avg	long	blkd	tb	fc	50+	i20	md-att	long	blkd	no.	yds	avg	tb	ob
Sep 05 UL LAFAYETTE	5	217	43.4	51	0	0	2	2	1	1-1	31	0	6	342	57.0	1	0
Sep 12 at South Carolina	3	122	40.7	53	0	0	1	1	1	3-4	29	0	6	381	63.5	4	0
Sep 19 FLORIDA	6	241	40.2	50	0	1	0	1	1	0-1	0	1	3	188	62.7	2	0
Sep 26 MISSOURI	6	244	40.7	55	0	0	3	1	5	2-2	39	0	4	245	61.2	1	0
Oct 03 EASTERN KENTUCKY	5	207	41.4	49	0	0	1	0	2	0-1	0	1	5	324	64.8	4	0
Oct 15 AUBURN	5	204	40.8	53	0	1	2	1	2	3-3	52	0	6	386	64.3	5	0
Oct 24 at Mississippi State	3	112	37.3	50	0	0	3	1	2	0-1	0	0	7	427	61.0	3	0
Oct 31 TENNESSEE	2	71	35.5	43	0	0	1	0	1	1-1	44	0	9	532	59.1	5	0
Nov 07 at Georgia	4	187	46.8	53	0	1	0	1	1	2-3	27	0	6	386	64.3	3	0
	39	1605	41.2	55	0	3	13	8	16	12-17	52	2	52	3211	61.8	28	0
Kentucky	46	1844	40.1	53	0	2	10	6	10	12-14	48	0	43	2656	61.8	14	0



# 2015 Kentucky Football Kentucky Game Superlatives (as of Nov 09, 2015) All games



### INDIVIDUAL GAME HIGHS

Rushes	18	Stanley Williams at Mississippi State (Oct 24, 2015)
Yards Rushing	135	Stanley Williams vs UL Lafayette (Sep 05, 2015)
TD Rushes	2	Stanley Williams vs Auburn (Oct 15, 2015)
Long Rush	75	Stanley Williams vs UL Lafayette (Sep 05, 2015)
Pass attempts	44	Patrick Towles vs Auburn (Oct 15, 2015)
Pass completions	29	Patrick Towles vs Fastern Kentucky (Oct 03, 2015)
Yards Passing	359	Patrick Towles vs Auburn (Oct 15, 2015)
TD Passes	3	Patrick Towles vs UL Lafayette (Sep 05, 2015)
101 00000	3	Patrick Towles vs Eastern Kentucky (Oct 03, 2015)
Long Pass	45	Patrick Towles vs Florida (Sep 19, 2015)
Receptions	9	Garrett Johnson vs Auburn (Oct 15, 2015)
Yards Receiving	160	Garrett Johnson vs Auburn (Oct 15, 2015)
TD Receptions	2	Dorian Baker vs Eastern Kentucky (Oct 03, 2015)
Long Reception	45	Jeff Badet vs Florida (Sep 19, 2015)
Field Goals	3	Austin MacGinnis vs Florida (Sep 19, 2015)
	3	Austin MacGinnis at Mississippi State (Oct 24, 2015)
Long Field Goal	48	Austin MacGinnis at Mississippi State (Oct 24, 2015)
Punts	7	Landon Foster at Georgia (Nov 07, 2015)
Punting Avg	45.5	Landon Foster vs UL Lafayette (Sep 05, 2015)
Long Punt	53	Landon Foster at Georgia (Nov 07, 2015)
Punts inside 20	2	Landon Foster vs Florida (Sep 19, 2015)
	2	Landon Foster vs Missouri (Sep 26, 2015)
	2	Landon Foster at Mississippi State (Oct 24, 2015)
Long Punt Return	19	Ryan Timmons vs Eastern Kentucky (Oct 03, 2015)
Long Kickoff Return	60	J.D. Harmon vs UL Lafayette (Sep 05, 2015)
Tackles	19	Cory Johnson vs Eastern Kentucky (Oct 03, 2015)
Sacks	1.0	Khalid Henderson vs UL Lafayette (Sep 05, 2015)
	1.0	Josh Forrest vs UL Lafayette (Sep 05, 2015)
	1.0	Chris Westry at South Carolina (Sep 12, 2015)
	1.0	Melvin Lewis at South Carolina (Sep 12, 2015)
	1.0	Regie Meant vs Florida (Sep 19, 2015)
	1.0	Denzil Ware vs Missouri (Sep 26, 2015)
	1.0	Josh Forrest vs Eastern Kentucky (Oct 03, 2015)
	1.0	Cory Johnson vs Eastern Kentucky (Oct 03, 2015)
	1.0	Jason Hatcher vs Auburn (Oct 15, 2015)
	1.0	Josh Forrest at Mississippi State (Oct 24, 2015)
	1.0	Marcus McWilson vs Tennessee (Oct 31, 2015)
Tackles For Loss	2.5	Cory Johnson vs Eastern Kentucky (Oct 03, 2015)
Interceptions	1	J.D. Harmon vs UL Lafayette (Sep 05, 2015)
	1	Josh Forrest vs UL Lafayette (Sep 05, 2015)
	1	Chris Westry at South Carolina (Sep 12, 2015)
	1	J.D. Harmon vs Florida (Sep 19, 2015)
	1	Chris Westry at Mississippi State (Oct 24, 2015)
	1	Khalid Henderson vs Tennessee (Oct 31, 2015)



# 2015 Kentucky Football Kentucky Game Superlatives (as of Nov 09, 2015) All games



# TEAM GAME HIGHS

Rushes 4 <sup>2</sup>	VS	Florida (Sep 19, 2015)
Yards Rushing 207		South Carolina (Sep 12, 2015)
Yards Per Rush 6.8		UL Lafayette (Sep 05, 2015)
TD Rushes		South Carolina (Sep 12, 2015)
		Auburn (Oct 15, 2015)
Pass attempts 52	e at	Mississippi State (Oct 24, 2015)
Pass completions 30	at at	Mississippi State (Oct 24, 2015)
Yards Passing 359	vs	Auburn (Oct 15, 2015)
Yards Per Pass 9.2	vs vs	Missouri (Sep 26, 2015)
TD Passes	vs vs	UL Lafayette (Sep 05, 2015)
	VS	Eastern Kentucky (Oct 03, 2015)
Total Plays 85	i at	Mississippi State (Oct 24, 2015)
Total Offense 497	VS VS	Auburn (Oct 15, 2015)
Yards Per Play 7.2	. vs	UL Lafayette (Sep 05, 2015)
Points 40	vs vs	UL Lafayette (Sep 05, 2015)
Sacks By	2 VS	UL Lafayette (Sep 05, 2015)
2	e at	South Carolina (Sep 12, 2015)
2	2 VS	Florida (Sep 19, 2015)
2	VS	Missouri (Sep 26, 2015)
2	2 VS	Eastern Kentucky (Oct 03, 2015)
First Downs 30	) at	Mississippi State (Oct 24, 2015)
Penalties	VS VS	Tennessee (Oct 31, 2015)
Penalty Yards 93	VS	Tennessee (Oct 31, 2015)
Turnovers	VS	Eastern Kentucky (Oct 03, 2015)
	at	Mississippi State (Oct 24, 2015)
	at at	Georgia (Nov 07, 2015)
Interceptions By 2	2 VS	UL Lafayette (Sep 05, 2015)
Punts	' at	Georgia (Nov 07, 2015)
Punting Avg 45.5	vs vs	UL Lafayette (Sep 05, 2015)
Long Punt 53	at at	Georgia (Nov 07, 2015)
Punts inside 20	2 VS	Florida (Sep 19, 2015)
		Missouri (Sep 26, 2015)
		Mississippi State (Oct 24, 2015)
Long Punt Return 19	VS VS	Eastern Kentucky (Oct 03, 2015)



# 2015 Kentucky Football Kentucky Game Superlatives (as of Nov 09, 2015) All games



# OPPONENT INDIVIDUAL GAME HIGHS

Rushes	27	McGuire, Elijah, vs UL Lafayette (Sep 05, 2015)
Yards Rushing	165	Sony Michel, at Georgia (Nov 07, 2015)
TD Rushes	3	Dak Prescott, at Mississippi State (Oct 24, 2015)
Long Rush	63	Kamara, A., vs Tennessee (Oct 31, 2015)
Pass attempts	37	Haack, Brooks, vs UL Lafayette (Sep 05, 2015)
Pass completions	25	Dak Prescott, at Mississippi State (Oct 24, 2015)
Yards Passing	348	Dak Prescott, at Mississippi State (Oct 24, 2015)
TD Passes	3	Dak Prescott, at Mississippi State (Oct 24, 2015)
Long Pass	75	Dobbs, J., vs Tennessee (Oct 31, 2015)
Receptions	9	Pharoh Cooper, at South Carolina (Sep 12, 2015)
Yards Receiving	154	Ricardo Louis, vs Auburn (Oct 15, 2015)
TD Receptions	2	BORDERS, Devin, vs Eastern Kentucky (Oct 03, 2015)
Long Reception	75	Malone, J., vs Tennessee (Oct 31, 2015)
Field Goals	3	Elliott Fry, at South Carolina (Sep 12, 2015)
	3	Daniel Carlson, vs Auburn (Oct 15, 2015)
Long Field Goal	52	Daniel Carlson, vs Auburn (Oct 15, 2015)
Punts	6	J. Townsend, vs Florida (Sep 19, 2015)
	6	Fatony, Corey, vs Missouri (Sep 26, 2015)
Punting Avg	47.7	Brice Ramsey, at Georgia (Nov 07, 2015)
Long Punt	55	Fatony, Corey, vs Missouri (Sep 26, 2015)
Punts inside 20	5	Fatony, Corey, vs Missouri (Sep 26, 2015)
Long Punt Return	84	Sutton, C., vs Tennessee (Oct 31, 2015)
Long Kickoff Return	100	Berry, Ev., vs Tennessee (Oct 31, 2015)
Tackles	14	Johnathan Ford, vs Auburn (Oct 15, 2015)
Sacks	2.0	Tovell, D., vs UL Lafayette (Sep 05, 2015)
	2.0	A. Mccalister, vs Florida (Sep 19, 2015)
	2.0	J. Bullard, vs Florida (Sep 19, 2015)
	2.0	Barnett, D., vs Tennessee (Oct 31, 2015)
Tackles For Loss	5.0	Tovell, D., vs UL Lafayette (Sep 05, 2015)
Interceptions	2	Taveze Calhoun, at Mississippi State (Oct 24, 2015)
	2	D. Sanders, at Georgia (Nov 07, 2015)



# 2015 Kentucky Football Kentucky Red-Zone Results (as of Nov 09, 2015) All games



## Kentucky Inside Opponent Red-Zone

				Times	Times	Total		Rush	Pass	FGs		Failed	to sco	re inside	RZ	
Date	Opponent		Score	In RZ	Scored	Pts	TDs	TDs	TDs	Made	FGA	Down	Int	Fumb	Half	Game
Sep 05, 2015	UL LAFAYETTE	W	40-33	3	3	16	2	1	1	1	0	0	0	0	0	0
Sep 12, 2015	at South Carolina	W	26-22	4	4	24	3	3	0	1	0	0	0	0	0	0
Sep 19, 2015	FLORIDA	L	9-14	2	2	6	0	0	0	2	0	0	0	0	0	0
Sep 26, 2015	MISSOURI	W	21-13	3	3	21	3	1	2	0	0	0	0	0	0	0
Oct 03, 2015	EASTERN KENTUCKY	W	34-27	3	3	21	3	2	1	0	0	0	0	0	0	0
Oct 15, 2015	AUBURN	L	27-30	6	5	27	3	3	0	2	0	0	1	0	0	0
Oct 24, 2015	at Mississippi State	L	16-42	3	2	10	1	1	0	1	0	0	0	0	1	0
Oct 31, 2015	TENNESSEE	L	21-52	2	1	7	1	1	0	0	0	1	0	0	0	0
Nov 07, 2015	at Georgia	L	3-27	1	1	3	0	0	0	1	0	0	0	0	0	0
	Totals			27	24	135	16	12	4	8	0	1	1	0	1	0
	0.4 ( 0.7 ( 0.0 0.0 ( )															

24 of 27 (88.9%)

# Opponents Inside Kentucky Red-Zone

			Times	Times	Total		Rush	Pass	FGs		Failed	to sco	re inside	RZ	
Opponent		Score	In RZ	Scored	Pts	TDs	TDs	TDs	Made	FGA	Down	Int	Fumb	Half	Game
UL LAFAYETTE	W	40-33	2	2	10	1	1	0	1	0	0	0	0	0	0
at South Carolina	W	26-22	5	4	16	1	1	0	3	1	0	0	0	0	0
FLORIDA	L	9-14	4	2	14	2	2	0	0	1	0	1	0	0	0
MISSOURI	W	21-13	2	2	10	1	0	1	1	0	0	0	0	0	0
EASTERN KENTUCKY	W	34-27	6	4	27	4	2	2	0	0	1	0	0	1	0
AUBURN	L	27-30	5	5	27	3	3	0	2	0	0	0	0	0	0
at Mississippi State	L	16-42	8	6	42	6	3	3	0	1	1	0	0	0	0
TENNESSEE	L	21-52	4	2	14	2	2	0	0	0	0	0	1	1	0
at Georgia	L	3-27	5	4	20	2	1	1	2	0	1	0	0	0	0
Totals			41	31	180	22	15	7	9	3	3	1	1	2	0
	UL LAFAYETTE at South Carolina FLORIDA MISSOURI EASTERN KENTUCKY AUBURN at Mississippi State TENNESSEE at Georgia	UL LAFAYETTEWat South CarolinaWFLORIDALMISSOURIWEASTERN KENTUCKYWAUBURNLat Mississippi StateLTENNESSEELat GeorgiaL	UL LAFAYETTEW40-33at South CarolinaW26-22FLORIDAL9-14MISSOURIW21-13EASTERN KENTUCKYW34-27AUBURNL27-30at Mississippi StateL16-42TENNESSEEL21-52at GeorgiaL3-27	Opponent         Score         In RZ           UL LAFAYETTE         W         40-33         2           at South Carolina         W         26-22         5           FLORIDA         L         9-14         4           MISSOURI         W         21-13         2           EASTERN KENTUCKY         W         34-27         6           AUBURN         L         27-30         55           at Mississippi State         L         16-42         8           TENNESSEE         L         21-52         4           at Georgia         L         3-27         55	Opponent         Score         In RZ         Scored           UL LAFAYETTE         W         40-33         2         2           at South Carolina         W         26-22         55         4           FLORIDA         L         9-14         4         2           MISSOURI         W         21-13         2         2           EASTERN KENTUCKY         W         34-27         66         44           AUBURN         L         27-30         55         5           at Mississippi State         L         16-42         8         6           TENNESSEE         L         21-52         44         2           at Georgia         L         3-27         5         4	Opponent         Score         In RZ         Scored         Pts           UL LAFAYETTE         W         40-33         2         2         10           at South Carolina         W         26-22         5         4         16           FLORIDA         L         9-14         4         2         14           MISSOURI         W         21-13         2         2         10           EASTERN KENTUCKY         W         34-27         6         4         27           AUBURN         L         27-30         5         5         27           at Mississippi State         L         16-42         8         6         42           TENNESSEE         L         21-52         4         2         14           at Georgia         L         3-27         5         4         20	Opponent         Score         In RZ         Scored         Pts         TDs           UL LAFAYETTE         W         40-33         2         2         10         1           at South Carolina         W         26-22         55         4         16         1           FLORIDA         L         9-14         4         2         14         2           MISSOURI         W         21-13         2         2         10         1           EASTERN KENTUCKY         W         34-27         66         44         27         4           AUBURN         L         27-30         5         5         27         3           at Mississippi State         L         16-42         8         66         42         6           TENNESSEE         L         21-52         4         20         2         14         2           at Georgia         L         3-27         5         4         20         2	Opponent         Score         In RZ         Scored         Pts         TDs         TDs           UL LAFAYETTE         W         40-33         2         2         10         1         1           at South Carolina         W         26-22         5         4         16         1         1           FLORIDA         L         9-14         4         2         14         2         2           MISSOURI         W         21-13         2         2         10         1         0           EASTERN KENTUCKY         W         34-27         66         44         27         4         2           AUBURN         L         27-30         5         5         27         3         3           at Mississippi State         L         16-42         8         6         42         6         3           TENNESSEE         L         21-52         4         2         14         2         2           at Georgia         L         3-27         5         4         20         2         1	Opponent         Score         In RZ         Scored         Pts         TDs         TDs         TDs           UL LAFAYETTE         W         40-33         2         2         10         1         1         0           at South Carolina         W         26-22         5         4         16         1         1         0           FLORIDA         L         9-14         4         2         14         2         2         0           MISSOURI         W         21-13         2         2         10         1         0         1           EASTERN KENTUCKY         W         34-27         6         4         27         4         2         2           AUBURN         L         27-30         5         5         27         3         3         0           at Mississippi State         L         16-42         8         6         42         6         3         3           TENNESSEE         L         21-52         4         20         2         1         1	Opponent         Score         In RZ         Scored         Pts         TDs         TDs         TDs         Made           UL LAFAYETTE         W         40-33         2         2         10         1         1         0         1           at South Carolina         W         26-22         5         4         16         1         1         0         3           FLORIDA         L         9-14         4         2         14         2         2         0         0           MISSOURI         W         21-13         2         2         10         1         0         1         1           EASTERN KENTUCKY         W         34-27         6         4         27         4         2         2         0           AUBURN         L         27-30         5         5         27         3         3         0         2           at Mississippi State         L         16-42         8         6         42         6         3         3         0           TENNESSEE         L         21-52         4         20         2         1         1         2           at Georgia	Opponent         Score         In RZ         Scored         Pts         TDs         TDs         TDs         Made         FGA           UL LAFAYETTE         W         40-33         2         2         10         1         1         0         1         0           at South Carolina         W         26-22         5         4         16         1         1         0         3         1           FLORIDA         L         9-14         4         2         14         2         2         0         0         1         0           MISSOURI         W         21-13         2         2         10         1         0         1         0           EASTERN KENTUCKY         W         34-27         6         4         27         4         2         2         0         0           AUBURN         L         27-30         5         5         27         3         3         0         2         0           at Mississippi State         L         16-42         8         6         42         6         3         3         0         1           TENNESSEE         L         21-52         4 </td <td>Opponent         Score         In RZ         Scored         Pts         TDs         TDs         TDs         Made         FGA         Down           UL LAFAYETTE         W         40-33         2         2         10         1         1         0         1         0         0           at South Carolina         W         26-22         5         4         16         1         1         0         3         1         0           FLORIDA         L         9-14         4         2         14         2         2         0         0         1         0         1         0           MISSOURI         W         21-13         2         2         10         1         0         1         0         0         1         0         0         1         0         0         1         0         0         1         0         0         1         0         0         1         0         0         1         0         0         1         0         0         1         0         0         1         0         1         0         0         1         1         0         0         1         1</td> <td>Opponent         Score         In RZ         Scored         Pts         TDs         TDs         TDs         Made         FGA         Down         Int           UL LAFAYETTE         W         40-33         2         2         10         1         1         0         1         0</td> <td>Opponent         Score         In RZ         Scored         Pts         TDs         TDs         TDs         Made         FGA         Down         Int         Fumb           UL LAFAYETTE         W         40-33         2         2         10         1         1         0         1         0</td> <td>OpponentScoreIn RZScoredPtsTDsTDsTDsMadeFGADownIntFumbHalfUL LAFAYETTEW<math>40-33</math>22101101000000at South CarolinaW<math>26-22</math>541611031000000FLORIDAL<math>9-14</math>42142200101000000MISSOURIW<math>21-13</math>221010100&lt;</td>	Opponent         Score         In RZ         Scored         Pts         TDs         TDs         TDs         Made         FGA         Down           UL LAFAYETTE         W         40-33         2         2         10         1         1         0         1         0         0           at South Carolina         W         26-22         5         4         16         1         1         0         3         1         0           FLORIDA         L         9-14         4         2         14         2         2         0         0         1         0         1         0           MISSOURI         W         21-13         2         2         10         1         0         1         0         0         1         0         0         1         0         0         1         0         0         1         0         0         1         0         0         1         0         0         1         0         0         1         0         0         1         0         0         1         0         1         0         0         1         1         0         0         1         1	Opponent         Score         In RZ         Scored         Pts         TDs         TDs         TDs         Made         FGA         Down         Int           UL LAFAYETTE         W         40-33         2         2         10         1         1         0         1         0	Opponent         Score         In RZ         Scored         Pts         TDs         TDs         TDs         Made         FGA         Down         Int         Fumb           UL LAFAYETTE         W         40-33         2         2         10         1         1         0         1         0	OpponentScoreIn RZScoredPtsTDsTDsTDsMadeFGADownIntFumbHalfUL LAFAYETTEW $40-33$ 22101101000000at South CarolinaW $26-22$ 541611031000000FLORIDAL $9-14$ 42142200101000000MISSOURIW $21-13$ 221010100<

31 of 41 (75.6%)



# 2015 Kentucky Football Kentucky By-Quarter Statistics (as of Nov 09, 2015) All games



#### 3rd-Down Conversions

Date	Opponent		Score	Overa	all	1st Q	tr	2nd C	2tr	3rd C	<u>)</u> tr	4th C	ltr	Overt	ime
Sep 05, 2015	UL LAFAYETTE	W	40-33	5-14	35.7	2-3	66.7	2-5	40.0	1-4	25.0	0-2	0.0		
Sep 12, 2015	at South Carolina	W	26-22	4-14	28.6	1-3	33.3	2-4	50.0	0-3	0.0	1-4	25.0		
Sep 19, 2015	FLORIDA	L	9-14	6-18	33.3	3-5	60.0	0-2	0.0	2-5	40.0	1-6	16.7		
Sep 26, 2015	MISSOURI	W	21-13	9-14	64.3	1-2	50.0	5-6	83.3	0-2	0.0	3-4	75.0		
Oct 03, 2015	EASTERN KENTUCKY	W	34-27	7-16	43.8	3-5	60.0	1-3	33.3	0-2	0.0	2-5	40.0	1-1	100.0
Oct 15, 2015	AUBURN	L	27-30	5-13	38.5	1-2	50.0	2-4	50.0	2-5	40.0	0-2	0.0		
Oct 24, 2015	at Mississippi State	L	16-42	8-16	50.0	1-3	33.3	4-8	50.0	0-1	0.0	3-4	75.0		
Oct 31, 2015	TENNESSEE	L	21-52	2-13	15.4	0-3	0.0	2-6	33.3	0-2	0.0	0-2	0.0		
Nov 07, 2015	at Georgia	L	3-27	3-12	25.0	1-4	25.0	1-3	33.3	0-3	0.0	1-2	50.0		
	Kentucky			49-130	37.7	13-30	43.3	19-41	46.3	5-27	18.5	11-31	35.5	1-1	100.0
	Opponents			54-129	41.9	17-38	44.7	14-31	45.2	10-26	38.5	13-33	39.4	0-1	0.0

#### 4th-Down Conversions

Date	Opponent		Score	Over	all	1st C	Ωtr	2nd	Qtr	3rd (	Ωtr	4th C	2tr	Overtin	ne
Sep 05, 2015	UL LAFAYETTE	W	40-33	1-1	100.0	0-0	0.0	0-0	0.0	0-0	0.0	1-1	100.0		
Sep 12, 2015	at South Carolina	W	26-22	2-2	100.0	1-1	100.0	1-1	100.0	0-0	0.0	0-0	0.0		
Sep 19, 2015	FLORIDA	L	9-14	2-3	66.7	0-0	0.0	0-0	0.0	1-1	100.0	1-2	50.0		
Sep 26, 2015	MISSOURI	W	21-13	0-0	0.0	0-0	0.0	0-0	0.0	0-0	0.0	0-0	0.0		
Oct 03, 2015	EASTERN KENTUCKY	W	34-27	2-2	100.0	0-0	0.0	0-0	0.0	1-1	100.0	1-1	100.0	0-0	0.0
Oct 15, 2015	AUBURN	L	27-30	1-2	50.0	0-0	0.0	0-0	0.0	1-1	100.0	0-1	0.0		
Oct 24, 2015	at Mississippi State	L	16-42	0-0	0.0	0-0	0.0	0-0	0.0	0-0	0.0	0-0	0.0		
Oct 31, 2015	TENNESSEE	L	21-52	2-3	66.7	0-0	0.0	2-2	100.0	0-0	0.0	0-1	0.0		
Nov 07, 2015	at Georgia	L	3-27	0-1	0.0	0-0	0.0	0-0	0.0	0-1	0.0	0-0	0.0		
	Kentucky			10-14	71.4	1-1	100.0	3-3	100.0	3-4	75.0	3-6	50.0	0-0	0.0
	Opponents			11-16	68.8	4-5	80.0	2-3	66.7	1-1	100.0	4-6	66.7	0-1	0.0

#### Time of Possession

Date	Opponent		Score	Overall	1st Qtr	2nd Qtr	3rd Qtr	4th Qtr	Overtime
Sep 05, 2015	UL LAFAYETTE	W	40-33	22:55	5:25	5:40	7:12	4:38	
Sep 12, 2015	at South Carolina	W	26-22	31:48	8:11	9:14	7:22	7:01	
Sep 19, 2015	FLORIDA	L	9-14	28:07	9:11	3:22	9:24	6:10	
Sep 26, 2015	MISSOURI	W	21-13	31:02	6:02	9:39	6:42	8:39	
Oct 03, 2015	EASTERN KENTUCKY	W	34-27	28:45	9:55	4:44	6:19	7:47	0:00
Oct 15, 2015	AUBURN	L	27-30	30:33	6:50	6:04	10:36	7:03	
Oct 24, 2015	at Mississippi State	L	16-42	32:51	7:37	9:19	8:14	7:41	
Oct 31, 2015	TENNESSEE	L	21-52	30:17	5:17	9:52	9:59	5:09	
Nov 07, 2015	at Georgia	L	3-27	22:24	5:40	6:33	5:33	4:38	
	Kentucky		Total	258:42	64:08	64:27	71:21	58:46	0:00
			Avg.	28:44	7:07	7:09	7:55	6:31	0:00
	Opponents		Total	281:14	70:52	70:29	63:39	76:14	0:00
			Avg.	31:14	7:52	7:49	7:04	8:28	0:00



# 2015 Kentucky Football Kentucky - "Money" Plays [Yardlines 1 to 99]



Money plays are defined as plays resulting in first down or a touchdown

MONEY RUSHERS	1st	TD	No.	Att
Stanley Williams	22	3	24	85
Jojo Kémp	18	2	18	74
Pátrick Tówles	14	5	17	40
Mikel Horton	12	3	14	61
Sihiem King	3	0	3	6
Drew Barker	1	0	1	3
TOTALS	70	- 13	- 77	278

MONEY RECEPTIONS	1st	TD	No.	Rec
Dorian Baker	23	3	25	45
Garrett Johnson	25	2	25	45 38 23 18
Jeff Badet	14	3	15	23
Blake Bone	7	1	8	18
C.J. Conrad	5	1	6	13
Mikel Horton	4	0	4	7
Stanley Williams	3	0	3	12
Ryan Timmons	2	0	2	7
Charles Walker	2	0	2	4
Alexander Montgomery	1	0	1	3
Jojo Kemp	1	0	1	4
TOTALS	87	10	92	178

1ST DOWN MONEY RUSHERS	1st	TD	No.	Att
Stanley Williams	10	2	11	48
Mikel Horton	5	1	6	35
Patrick Towles	1	1	2	14
Drew Barker	1	0	1	2
Jojo Kemp	1	0	1	30
Sihiem King	1	0	1	2
TOTALS	19	4	22	136

2ND DOWN MONEY RUSHERS	1st	TD	No.	Att
Jojo Kemp	12	2	12	32
Stanley Williams	6	1	7	29
Mikel Horton	5	2	6	22
Patrick Towles	2	2	3	11
Sihiem King	1	0	1	3
TOTALS	26	7	29	101

3RD DOWN MONEY RUSHERS	1st	TD	No.	Att
Patrick Towles	7	2	8	11
Stanley Williams	6	0	6	8
Jojo Kémp	4	0	4	10
Mikel Horton	1	0	1	3
Sihiem King	1	0	1	1
TOTALS	19	2	20	34

4TH DOWN MONEY RUSHERS	1st	TD	No.	Att
Patrick Towles	4	0	4	4
Mikel Horton	1	0	1	1
Jojo Kemp	1	0	1	2
TOTALS	6	0	6	7

1ST DOWN MONEY RECEPTIONS	1st	TD	No.	Rec
Dorian Baker	10	2	12	23
Garrett Johnson	8	1	8	14
Jeff Badet	6	1	6	11
C.J. Conrad	2	1	3	6
Mikel Horton	2	0	2	4
Blake Bone	1	1	2	8
Stanley Williams	1	0	1	2
TOTALS		6	34	75

#### 2ND DOWN

MONEY RECEPTIONS	1st	TD	No.	Rec
Garrett Johnson	7	0	7	13
Jeff Badet	5	0	5	7
Dorian Baker	4	0	4	11
Blake Bone	3	0	3	4
Stanley Williams Charles Walker	2	0	2	8
Charles Walker	1	0	1	2
Ryan Timmons	1	0	1	2
C.J. Conrad	1	0	1	5
Jojo Kemp	1	0	1	1
TOTALS	25	0	25	55

# 3RD DOWN

1st	TD	No.	Rec
9	1	9	10
7	0	7	9
3	2	4	5
3	0	3	6
2	0	2	3
2	0	2	2
1	0	1	2
1	0	1	1
1	0	1	2
29	3	30	44
	1st 9 7 3 2 2 1 1 1 29	1st         TD           9         1           7         0           3         2           3         0           2         0           2         0           1         0           1         0           29         3	1st         TD         No.           9         1         9           7         0         7           3         2         4           3         0         3           2         0         2           2         0         2           1         0         1           1         0         1           29         3         30

4TH DOWN MONEY RECEPTIONS	1st	TD	No.	Rec
Dorian Baker	2	1	2	2
Garrett Johnson	1	0	1	1
TOTALS	3	1	3	4



# 2015 Kentucky Football **Kentucky - Long Plays**

Opponent



#### **10-YARD PLUS PLAYS** Yds Type Player(s)

Yds	Туре	Player(s)
77*	FR	Cory Johnson
75*	Rush	Stanley Williams
60	KR	J.D. Harmon
60	Rush	Stanley Williams
48	KR	Sihiem King
45	Pass	Jeff Badet from Patrick Towles
43	Pass	Jeff Badet from Patrick Towles
40	Pass	Blake Bone from Patrick Towles
39	Pass	Garrett Johnson from Patrick Towles
39*	Pass	Garrett Johnson from Patrick Towles
38	Rush	Stanley Williams
37*	Pass	Jeff Badet from Patrick Towles
36*	Pass	Jeff Badet from Patrick Towles
36	Pass	Ryan Timmons from Patrick Towles
36	Pass	Garrett Johnson from Patrick Towles
35*	Pass	Garrett Johnson from Patrick Towles
35	Pass	Garrett Johnson from Patrick Towles
33	Rush	Patrick Towles
32	Rush	Jojo Kemp
32	Pass	Dorian Baker from Patrick Towles
31	KR	Sihiem King
29	KR	Sihiem King
29	Pass	Dorian Baker from Patrick Towles
28	Pass	Garrett Johnson from Patrick Towles
28	Pass	C.J. Conrad from Patrick Towles
28	Pass	Blake Bone from Patrick Towles
27	KR	Sihiem King
27	Pass	Garrett Johnson from Patrick Towles
27	Rush	Jojo Kemp
27	Pass	Jeff Badet from Patrick Towles
26 25	Pass	Garrett Johnson from Patrick Towles Stanley Williams
25 25	Rush Pass	Dorian Baker from Patrick Towles
25	Rush	
23	Pass	Stanley Williams Garrett Johnson from Patrick Towles
24*	Pass	C.J. Conrad from Patrick Towles
24	Pass	Garrett Johnson from Patrick Towles
24	Rush	Stanley Williams
23	KR	J.D. Harmon
23	Pass	Garrett Johnson from Patrick Towles
23	Rush	Stanley Williams
22	KR	Sihiem King
22	Pass	C.J. Conrad from Patrick Towles
22	Pass	Mikel Horton from Patrick Towles
22	KR	Sihiem King
21	Rush	Mikel Horton
21	Rush	Patrick Towles
21	KR	Sihiem King
20	KR	Sihiem King
20	Pass	Dorian Baker from Patrick Towles
20	Pass	Dorian Baker from Patrick Towles
20	Rush	Stanley Williams
20	Pass	Ryan Timmons from Patrick Towles
20	Pass	Dorian Baker from Patrick Towles
20	Pass	Charles Walker from Patrick Towles
19	Pass	Dorian Baker from Patrick Towles
19	PR	Ryan Timmons
19	KR	Sihiem King
19	Pass	Blake Bone from Patrick Towles
19	Pass	Mikel Horton from Patrick Towles
19	Pass	Garrett Johnson from Patrick Towles
19	Pass	Garrett Johnson from Patrick Towles
18	Rush	Mikel Horton
18	Pass	Mikel Horton from Patrick Towles
18	Pass	Jeff Badet from Patrick Towles
18 10	KR	Sihiem King Mikel Horton
18 17	Rush	Mikel Horton
17 17	Rush	Jojo Kemp Garrett Johnson from Patrick Towles
17 17	Pass	
17 17	Rush	Stanley Williams Dorian Baker from Patrick Towles
17	Pass KR	Sihiem King
17	Rush	Stanley Williams
16	KUSII KR	Sihiem King
16	PR	Ryan Timmons
16	Rush	Sihiem King

Opponent
Tennessee
UL Lafayette
UL Lafayette
Auburn
Missouri
Florida
South Carolina
Eastern Kentucky
Auburn
Tennessee
UL Lafayette
UL Lafayette
Eastern Kentucky
UL Lafayette
Auburn
UL Lafayette
Missouri
Florida
UL Lafayette
Eastern Kentucky
UL Lafayette
Missourí
UL Lafayette
Missouri
Missouri
UL Lafayette
Georgia
Georgia
South Carolina
Auburn
UL Lafayette
South Carolina
Missouri
Mississippi State
Missouri
Missouri
Missouri
South Carolina
Mississippi State
Auburn
Florida
Eastern Kentucky
Mississippi State
Eastern Kentucky
South Carolina
Tennessee
Tennessee
Tennessee
Mississippi State
Florida
South Carolina
Mississippi State
Florida
Auburn
Auburn
Georgia
Eastern Kentucky
UL Lafayette
Tennessee
Tennessee
South Carolina
Mississippi State
Coorgio
Georgia
Eastern Kentucky
South Carolina
Auburn
Tennessee
Missouri
Mississippi State
South Carolina
Auburn
UL Lafayette
Florida
Florida
UL Lafayette
Mississippi State

NUMBE No.		D			
0 0 2 2 0 4 13 34		0 0 2 0 0 4 1			
No.	1	D			
13 31 0 10 0 1 0 55		1 5 0 0 1 0 7			
YER No.	TD	R	Р	KR	PR
25 21 20 19 13 12 7 6	2 0 1 0 2 1 0 1	0 0 18 2 0 8 7 6	25 21 2 0 13 4 0 0	0 0 0 17 0 0 0 0	0 0 0 0 0 0 0 0 0
	No.           0           0           0           0           0           13           34           No.           13           31           0           10           0           55           YER           No.           25           21           20           19           13           12           7	0 0 2 2 4 13 34 <b>No. 1</b> 13 31 0 10 0 55 <b>YER</b> <b>No. TD</b> 25 2 21 0 20 1 1 9 0 20 1 1 9 0 21 2 1 2 7 0 2 1 1 9 0 2 0 1 3 2 2 1 0 2 1 0 0 1 0 0 1 0 0 1 0 0 1 0 0 1 0 0 1 0 0 1 0 0 1 0 0 1 0 0 1 0 0 1 0 0 0 1 0 0 0 1 0 0 0 1 0 0 0 0 0 1 0	$\begin{array}{c ccccc} \hline No. & TD \\ \hline 0 & 0 \\ 0 & 0 \\ 0 & 0 \\ 2 & 2 \\ 2 & 0 \\ 0 & 0 \\ 4 & 0 \\ 13 & 4 \\ 34 & 1 \\ \hline \hline No. & TD \\ \hline 13 & 1 \\ 31 & 5 \\ 0 & 0 \\ 13 & 4 \\ 34 & 1 \\ \hline \hline No. & TD \\ \hline 13 & 1 \\ 31 & 5 \\ 0 & 0 \\ 13 & 4 \\ 34 & 1 \\ \hline \hline No. & TD \\ \hline 13 & 1 \\ 31 & 5 \\ \hline 0 & 0 \\ 13 & 4 \\ 34 & 1 \\ \hline \hline No. & TD \\ \hline 13 & 1 \\ 31 & 5 \\ \hline 0 & 0 \\ 13 & 4 \\ 34 & 1 \\ \hline \hline 0 & 0 \\ 20 & 0 \\ 21 & 0 \\ 20 & 1 \\ 18 \\ 19 & 0 \\ 2 \\ 13 & 2 \\ 13 & 2 \\ 13 & 2 \\ 13 & 2 \\ 13 & 2 \\ 12 & 1 \\ 8 \\ 7 & 0 \\ 7 \\ \hline \end{array}$	$\begin{array}{c ccccccccccccccccccccccccccccccccccc$	$\begin{array}{c ccccccccccccccccccccccccccccccccccc$

12	1	8	4	0	0	0	0
7	0	7	0	0	0	0	0
6	1	6	0	0	0	0	0
6	0	0	3	0	3	0	0
6	0	0	6	0	0	0	0
5	1	0	5	0	0	0	0
3	0	0	3	0	0	0	0
2	0	0	0	2	0	0	0
2	0	0	1	1	0	0	0
1	1	0	0	0	0	0	1
1	0	1	0	0	0	0	0
149	9	42	83	20	3	0	1
	7 6 6 5 3 2 2 1	7 0 6 1 6 0 5 1 3 0 2 0 1 1 1 0	$\begin{array}{cccccccccccccccccccccccccccccccccccc$	$\begin{array}{cccccccccccccccccccccccccccccccccccc$	$\begin{array}{cccccccccccccccccccccccccccccccccccc$	$\begin{array}{cccccccccccccccccccccccccccccccccccc$	$\begin{array}{cccccccccccccccccccccccccccccccccccc$

#### LONGEST PLAYS OF THE YEAR

Rushing 75 Stanley Williams vs UL Lafayette (9/5/2015)

Rushing Touchdown 75 Stanley Williams vs UL Lafayette (9/5/2015)

Passing 45 Jeff Badet from Patrick Towles vs Florida (9/19/2015)

Passing Touchdown 39 Garrett Johnson from Patrick Towles vs Tennessee (10/31/2015)

#### Punt Return

19 Ryan Timmons vs Eastern Kentucky (10/3/2015)

#### Kick Return

60 J.D. Harmon vs UL Lafayette (9/5/2015)

#### Interception Return

Chris Westry vs South Carolina (9/12/2015) 3

#### Fumble Return

77 Cory Johnson vs Tennessee (10/31/2015)

#### Punt

53 Landon Foster vs Georgia (11/7/2015)

#### Field Goal

48 Austin MacGinnis vs Mississippi State (10/24/2015)

Yds	Туре	Player(s)
16	Pass	Garrett Johnson from Patrick Towles
16	Pass	Jeff Badet from Patrick Towles
16	KR	Sihiem King
16	Pass	Garrett Johnson from Patrick Towles
16	KR	Alexander Montgomery
16	Pass	Dorian Baker from Patrick Towles
15	Pass	Dorian Baker from Patrick Towles
15	Rush	Stanley Williams
15	Pass	Garrett Johnson from Patrick Towles
15	Pass	Garrett Johnson from Patrick Towles
15	Pass	Jeff Badet from Patrick Towles
15	Pass	Garrett Johnson from Patrick Towles
14	Rush	Stanley Williams
14	Pass	Stanley Williams from Patrick Towles
14*	Rush	Patrick Towles
14	Pass	Dorian Baker from Patrick Towles
14	Pass	Jeff Badet from Patrick Towles
14	Rush	Stanley Williams
14	KR	Sihiem King
14	Pass	Dorian Baker from Patrick Towles
13	Rush	Patrick Towles
13	Pass	Dorian Baker from Patrick Towles
13	Pass	Ryan Timmons from Patrick Towles
13	Rush	Jojo Kemp Stanlov Williamo
13 13	Rush	Stanley Williams
13	Pass Pass	Dorian Baker from Patrick Towles Dorian Baker from Patrick Towles
13	Pass	Dorian Baker from Patrick Towles
13	Rush	Stanley Williams
13	Pass	Mikel Horton from Patrick Towles
13	Pass	Jeff Badet from Patrick Towles
13	Pass	C.J. Conrad from Patrick Towles
13	Pass	Dorian Baker from Patrick Towles
12	Rush	Sihiem King
12	Pass	Jeff Badet from Patrick Towles
12	Pass	Garrett Johnson from Patrick Towles
12*	Rush	Mikel Horton
12	Pass	Charles Walker from Patrick Towles
12	Pass	Garrett Johnson from Patrick Towles
12	Rush	Mikel Horton
12	KR .	Sihiem King
12	Rush	
	Pass	
12	Pass	Charles Walker from Patrick Towles
12 11	PR	Ryan Timmons Sibiom King
11	KR	Sihiem King Mikel Herten
11	Rush Rush	Mikel Horton Stanley Williams
11	Pass	Dorian Baker from Patrick Towles
11	Rush	Jojo Kemp
11	Rush	Patrick Towles
11	Pass	C.J. Conrad from Patrick Towles
11	Rush	Stanley Williams
11	Pass	Dorian Baker from Patrick Towles
11	Pass	Jeff Badet from Drew Barker
11	Pass	Dorian Baker from Patrick Towles
11	KR	Sihiem King
11	Pass	Blake Bone from Patrick Towles
11	Pass	Blake Bone from Patrick Towles
11	Pass	Garrett Johnson from Patrick Towles
11	Pass	Jeff Badet from Patrick Towles
10	Rush	Mikel Horton
10	Pass	Garrett Johnson from Patrick Towles
10	Pass	Alexander Montgomery from Drew Barker
10	Rush	Stanley Williams
10	Pass	Dorian Baker from Patrick Towles
10	Rush	Drew Barker Blake Bane from Datrick Towles
10 10	Pass Rush	Blake Bone from Patrick Towles Mikel Horton
10	Pass	Garrett Johnson from Patrick Towles
10	Pass	Stanley Williams from Patrick Towles
10	Rush	Jojo Kemp
10	Rush	Jojo Kemp
. •		a tr

Opponent Auburn Georgia Tennessee Mississippi State Mississippi State South Carolina Eastern Kentucky Mississippi State UL Lafayette Georgia Tennessee Auburn Mississippi State Mississippi State Missouri Mississippi State Auburn Florida Georgia South Carolina Auburn Mississippi State Tennessee Tennessee South Carolina Eastern Kentucky Florida Auburn Auburn Florida Tennessee Mississippi State Tennessee Mississippi State Auburn Auburn UL Lafayette UL Lafayette Mississippi State South Carolina Georgia Auburn Auburn Eastern Kentucky Georgia Mississippi State Tennessee UL Lafayette UL Lafayette Florida South Carolina Auburn Missouri Mississippi State Mississippi State Tennessee South Carolina Eastern Kentucky Auburn Tennessee Eastern Kentucky UL Lafayette Florida Mississippi State Mississippi State UL Lafayette Mississippi State Eastern Kentucky Tennessee Mississippi State South Carolina Missouri Missouri



9 646

Opponents

3707 411.9

## 2015 Kentucky Football Kentucky Individual Season/Career Statistics (as of Nov 09, 2015) All games



#### SEASON CAREER Rushing att loss net avg td lg avg/g gain loss net td avg/g gp gain att avg lg gp Stanley Williams 6.6 80.4 6.6 61.7 Jojo Kemp 4.4 35.9 4.6 35.2 Mikel Horton 27.7 26.4 4.1 4.6 0.6 Patrick Towles 4.2 1.5 12.6 6.0 4.0 Sihiem King 6.0 4.0 Drew Barker 6.7 10.0 6.7 10.0 Ryan Timmons 0.5 0.1 4.4 2.5 Garrett Johnson 0.0 0.0 0.0 0.0 Team -1.7 -5.0 -10 Total 4.1 135.6 Opponents 4.6 195.3 Passing effic comp-att-int pct yds td lg avg/g gp effic comp-att-int pct yds td lg avg/g gp Patrick Towles 116.40 170-296-12 57.4 223.3 414-729-22 118.78 56.8 190.8 90.44 Drew Barker 8-11-1 72.7 23.5 8-11-1 72.7 90.44 23.5 ТΜ 0.00 0-1-0 0.0 0.0 Total 115.09 178-308-13 57.8 228.6 60.9 1949 10 Opponents 130.34 162-266-6 75 216.6 Receiving yds avg td lq avg/g no. yds avg td lq avg/g gp no gp Dorian Baker 10.5 52.4 10.5 35.3 Garrett Johnson 67.9 42.0 16.1 14.7 Jeff Badet 37.9 32.9 14.8 13.9 Blake Bone 19.0 10.3 20.7 11.9 C.J. Conrad 10.7 15.4 10.7 15.4 7.4 Stanley Williams 7.4 12.6 4.3 Mikel Horton 12.6 9.8 9.1 3.9 Ryan Timmons 12.3 9.6 29.1 11.4 Charles Walker 13.0 5.8 11.2 2.7 Jojo Kemp 3.0 1.3 5.0 2.5 Alexander Montgomery 2.2 6.0 6.0 2.2 Sihiem King 2.0 0.4 2.0 0.4 Patrick Towles 1.0 0.1 0.5 6.0 T.V. Williams -1.7 -5 -5.0 7.4 11.8 Total 11.6 228.6 12.0 75 216.6 Opponents <u>plays</u> **Total Offense** plays total avg/g rush total rush pass pass avg/g q q Patrick Towles 227.6 203.4 Stanley Williams 80.4 61.7 Jojo Kemp 35.9 35.2 Mikel Horton 27.7 26.4 Drew Barker 33.5 33.5 Sihiem King 4.0 4.0 Ryan Timmons 0.1 2.5 Team -10 -10 -5.0 Total 364.1



# 2015 Kentucky Football Kentucky Individual Season/Career Statistics (as of Nov 09, 2015) All games



## SEASON

CAREER

			I	PA	г								P	АТ					
Scoring	td	fq	kick	rush		pass	dxp	saf	pts	td	fg	kick		sh	rcv	pass	dxp	saf	pts
Austin MacGinnis	-	12-14	17-18	-	-	. <u>.</u>	- 1	-	53	-	33-41	58-59		-	-	-	-	-	157
Patrick Towles	5	-	-	-	-	-	-	-	30	11	-	-		-	-	-	-	-	66
Dorian Baker	3	-	-	-	-	-	-	-	18	4	-	-		-	-	-	-	-	24
Stanley Williams	3	-	-	-	-	-	-	-	18	9	-	-		-	-	-	-	-	54
Mikel Horton	3	-	-	-	-	-	-	-	18	5	-	-		-	-	-	-	-	30
Jeff Badet	2	-	-	-	-	-	-	-	12	3	-	-		-	-	-	-	-	18
Garrett Johnson	2	-	-	-	-	-	-	-	12	4	-	-		-	-	-	-	-	24
Jojo Kemp	2	-	-	-	-	-	-	-	12	9	-	-		-	-	-	-	-	54
C.J. Conrad	1	-	-	-	-	-	-	-	6	1	-	-		-	-	-	-	-	6
Blake Bone	1	-	-	-	-	-	-	-	6	3	-	-		-	-	-	-	-	18
Cory Johnson	1	-	-	-	-	-	-	-	6	1	-	-		-	-	-	-	-	6
Miles Butler	-	-	4-5	-	-	-	-	-	4	-	-	4-5		-	-	-	-	-	4
Denzil Ware	-	-	-	-	-	-	1	-	2	-	-	-		-	-	-	1	-	2
Total		12-14	21-23	-	-		1	-	197										
Opponents	32	12-17	28-29	1-2	1	1-1	-	-	260										
Punt Returns	no			td l						no.	yds	avg	td	l	g				
Ryan Timmons	8			0 1	2					9	72	8.0	0	10	9				
Total	8			0 1															
Opponents	15	5 198	13.2	1 8	1														
Kick Returns	no			td l						no.	yds	avg	td	l	g				
Sihiem King	18			0 4						18	362	20.1	0	48					
J.D. Harmon	2	2 83	41.5	0 6	)					5	155	31.0	0	60					
Ryan Timmons	1				5					3	43	14.3	0	3!					
Alexander Montgomery	1		16.0	0 1						1	16	16.0	0	10	6				
Total	22			0 6															
Opponents	29	9 684	23.6	1 10	)														
Interceptions	no			td l						no.	yds	avg	td	lo	<u>g</u>				
Chris Westry	2				3					2	3	1.5	0						
J.D. Harmon	2				)					4	8	2.0	0	8					
Khalid Henderson	1	I 0	0.0	0	)					2	5	2.5	0		5				
Josh Forrest	1			0	)					4	71	17.8	1	30	9				
Total	6				3														
Opponents	13	3 184	14.2	0 5	3														
Fumble Returns	no			td l	]					no.	yds	avg	td	l	g				
Cory Johnson	1			1 7						1	77	77.0	1	7	7				
Total	1			1 7															
Opponents	2	2 38	19.0	0 2	1														



# 2015 Kentucky Football Kentucky Individual Season/Career Statistics (as of Nov 09, 2015) All games



#### SEASON

CAREER

All Purpose	g	rush	rcv	pr	kr	ir	total	avg/g	<u> </u>	rush	rcv	pr	kr	ir	total	avg/g
Stanley Williams	7	563	52	0	0	0	615	87.9	17	1049	214	0	511	0	1774	104.4
Garrett Johnson	9	0	611	0	0	0	611	67.9	21	0	882	0	17	0	899	42.8
Dorian Baker	9	0	472	0	0	0	472	52.4	19	0	671	0	0	0	671	35.3
Sihiem King	9	36	4	0	362	0	402	44.7	9	36	4	0	362	0	402	44.7
Jeff Badet	9	0	341	0	0	0	341	37.9	19	0	626	0	0	0	626	32.9
Mikel Horton	9	249	88	0	0	0	337	37.4	21	555	82	0	0	0	637	30.3
Jojo Kemp	9	323	12	0	0	0	335	37.2	32	1128	80	0	0	0	1208	37.8
Blake Bone	9	0	186	0	0	0	186	20.7	20	0	380	0	0	0	380	19.0
Ryan Timmons	9	1	86	59	5	0	151	16.8	33	83	960	72	43	0	1158	35.1
C.J. Conrad	9	0	139	0	0	0	139	15.4	9	0	139	0	0	0	139	15.4
J.D. Harmon	9	0	0	0	83	0	83	9.2	33	0	0	0	155	8	163	4.9
Charles Walker	9	0	52	0	0	0	52	5.8	21	0	56	0	0	0	56	2.7
Patrick Towles	9	38	1	0	0	0	39	4.3	26	327	12	0	0	0	339	13.0
Alexander Montg	8	0	18	0	16	0	34	4.2	8	0	18	0	16	0	34	4.2
Drew Barker	2	20	0	0	0	0	20	10.0	2	20	0	0	0	0	20	10.0
Chris Westry	9	0	0	0	0	3	3	0.3	9	0	0	0	0	3	3	0.3
T.V. Williams	3	0	-5	0	0	0	-5	-1.7	8	17	59	0	0	0	76	9.5
Team	2	-10	0	0	0	0	-10	-5.0								
Total	9	1220	2057	59	466	3	3805	422.8								
Opponents	9	1758	1949	198	684	184	4773	530.3								
Field Goals			att good	d Ion	a bik	ч			att	aood	long	blkd				
Austin MacGinnis			att good 14 12			0			<u>41</u>	<u>good</u> 33	54	blkd 0				
Total			14 12		0	0			41	33	54	0				
Opponents			14 12			2										
Opponents		I	1/ 1/	2 0.	ζ.	Z										
Punting				no.	yds a	vg lg	blk		no.	yds	avg lo	a pik				
Landon Foster				45 1						10047	41.9 60					
Bryan Kirshe				1		1.0 31	Ő		1	31	31.0 3					
Total				46 1						0.	0.110 0					
Opponents					605 41											
oppononio				0, 1	000 1		Ū									
Kickoffs		no.	yds a	vg tb	ob				no.	yds	avg ti	o ob				
Austin MacGinnis		30	1889 63	3.0 14	0				97	5850	60.3 39	7 1				
Miles Butler		13	767 59	0 0.0	0				13	767	59.0 (	) 0				
Total			2656 61		0											
Opponents			3211 61		0											

### 2015 Kentucky Football Kentucky Individual Season/Career Statistics (as of Nov 07, 2015) All games

#### SEASON STATISTICS

CAREER STATISTICS

DEFENSIVE LEADERS	GP	Solo	Ast	Total	TFL	Sacks	Int	PBU	FR	FF	Blk	GP	Solo	Ast	Total	TFL	Sacks	Int	PBU	FR	FF 1	Blk
45 Josh Forrest	9	30	46	76	5.5	3.5	1	 5		1		42	108	107	215	15.0	4.5	4			2	2
15 Marcus McWilson	9	29	34	63	1.5	1.0	-	2	:	1	•	29	49	54	103	4.5	1.5	3	3	1	1	4
67 Cory Johnson	8	18	33	51	4.5	2.0	•	1	1	1	1	20	22	39	61	8.5	4.5	5	2	1	2	1
1 A.J. Stamps	9	27	22	49	0.5	2.0	•	7	-	-	-	21	68	37	105	1.5	1.5	4	12	-	2	-
22 Khalid Henderson	8	28	21	49	5.0	1.0	1	-	•	:	•	44	93	86	179	11.5	2.0	2	4	3	3	•
33 Ryan Flannigan	6	17	24	41	0.0		-	2	•	•	•	18	45	53	98	1.5	0.5	-	3		Š	•
91 Farrington Huguenin	9	15	19	34	1.0		•	2	1	•	1	45	39	38	77	2.0		•	3	2	•	2
35 Denzil Ware	9	17	14	31	5.0	1.0	•	-	-	1	-	9	17	14	31	5.0	1.0	•		-	1	-
21 Chris Westry	9	21	10	31	1.5	1.0	2	6		-		و	21	10	31	1.5	1.0	2	6		-	
47 Jabari Johnson	و	10	18	28	2.0	0.5	-					23	20	29	49	6.0	0.5	-		1		
24 Blake McClain	9	15	10	25	1.0			4		1		32	66	46	112	4.0	3.0		16	-	2	
6 Jason Hatcher	6	11	13	24	2.0	1.0		2		-		27	45	26	71	10.5	4.5		2			
27 Mike Edwards	9	15	9	24	1.0			1				9	15	9	24	1.0			1			
96 Regie Meant	7	12	10	22	1.5	1.0						18	21	19	40	3.5	3.0			1	1	
11 J.D. Harmon	9	8	13	21	0.0		2	2		1		33	42	32	74	2.0	•	4	6	1	3	•
69 Matt Elam	9	9	11	20	0.0							21	16	14	30	0.0	•		2			
90 Melvin Lewis	6	8	12	20	2.0	1.0						18	22	35	57	4.5	1.5				1	
16 Cody Quinn	9	13	5	18	1.0	•	•	2	1	•	•	41	74	31	105	2.5	•	•	16	1		•
29 Derrick Baity	9	10	4	14	1.0							9	10	4	14	1.0						
25 Darius West	7	6	3	9	0.0							7	6	3	9	0.0						
19 Joey Herrick	7	3	5	8	0.0							26	3	5	8	0.0						
5 Kendall Randolph	7	5	3	8	0.5				1			19	16	8	24	2.5	1.0		1	2	1	
34 Jordan Jones	6	2	6	8	0.0							6	2	6	8	0.0						
7 Daron Blaylock	9	1	6	7	0.0							42	22	23	45	0.0	•		2			
94 Courtney Miggins	8	1	5	6	0.5							8	1	5	6	0.5	•					
88 Charles Walker	9	4	1	5	0.0				•		•	21	6	2	8	0.0						
99 Adrian Middleton	3	2	2	4	0.0				•	•	•	4	2	2	4	0.0		•				
14 Patrick Towles	9	3	•	3	0.0				•	•	•	26	4		4	0.0		•				
9 Garrett Johnson	9	1	1	2	0.0		•		•	•	•	21	2	1	3	0.0		•	•	•	•	•
17 Alexander Montgomery	8	1	1	2	0.0	•	•		•	•	•	8	1	1	2	0.0	•	•	•		•	•
2 Dorian Baker	9	2	•	2	0.0	•	•	•	•	•	•	19	2	•	2	0.0	•	•	•	•	•	•
3 Fred Tiller	5	•	2	2	0.0	•	•	•	•	•	•	40	86	38	124	5.0	0.5	2	15	2	•	•
74 Cole Mosier	9	1	•	1	0.0	•	•	•	•	•	•	20	1	•	1	0.0	•	•	•	•	•	•
57 Zach Myers	9	•	1	1	0.0	•	•	•	•	•	•	13	•	1	1	0.0	•	•	•	•	•	•
59 Kelly Mason	9	1	•	1	0.0	•	•	•	1	•	•	44	3	3	6	0.0	•	•	•	1	•	•
98 Tymere Dubose	3	1	•	1	0.0	•	•	•	•	•	•	3	1	•	1	0.0	•	•	•	•	•	•
40 Nico Firios	3	1	•	1	0.0	•	•	•	•	•	•	3	1	•	1	0.0	•	•	•	•	•	•
41 Josh Allen	9	•	1	1	0.0	•	•	1	•	•	•	9	•	1	1	0.0	•	•	1	•	•	•
6 Blake Bone	9	1	•	1	0.0	•	•	•	•	•	•	20	2	•	2	0.0	•	•	•	•	•	•
3 Jojo Kemp	9	1	•	1	0.0	•	•	•	1	1	•	32	2	•	2	0.0	•	•	•	1	1	•
9 Landon Foster	9	•	1	1	0.0	•	•	•	•	•	•	45	2	1	3	0.0	•	•	•	•	•	•
Total	9	350	366	716	37	13	6	37	6	7	2											
Opponents	9	326	254	580	59	23	13	35	3	5	•											



# Individual Career History



## Ryan Flannigan

TACKLES	g	ua	а	total	tfl	pd	ff	fr	blk o	qbh
2014	12	28	29	57	1.5-8	1	0	0	0	0
2015	6	17	24	41	0.0-0	2	0	0	0	1
TOTAL	18	45	53	98	1.5-8	3	0	0	0	1
SACKS	g	ua	а	total	yards					
2014	12	0	1	0.5	5					
2015	6	0	0	0.0	0					
TOTAL	18	0	1	0.5	5					





#### Josh Forrest

SCORING	g	td r	ush	rcv	ret	pat	2pat	fg		total	a	ivg∕g
2012	9	0	0	0	0	0	0	C	)	0		0.0
2013	12	0	0	0	0	0	0	С	)	0		0.0
2014	12	1	0	0	1	0	0	С	)	6		0.5
2015	9	0	0	0	0	0	0	С	)	0		0.0
TOTAL	42	1	0	0	1	0	0	С	)	6		0.1
PUNT RETURNS	g	no. y	ards	td	long	a	/g/r	avg	/g			
2012	9	0	0	0	0		0.0	С	0.0			
2013	12	1	-9	0	0	-	9.0	-C	).8			
2014	12	0	0	0	0		0.0	C	0.0			
2015	9	0	0	0	0		0.0	C	0.0			
TOTAL	42	1	-9	0	0	-	9.0	-C	).2			
INTERCEPTIONS	g	no. y	ards	td	long	a	/g/r	avg	/g			
2012	9	0	0	0	0		0.0	С	0.0			
2013	12	1	39	0	39	3	9.0	3	.2			
2014	12	2	32	1	29	1	6.0	2	.7			
2015	9	1	0	0	0		0.0	C	0.0			
TOTAL	42	4	71	1	39	1	7.8	1	.7			
ALL PURPOSE	g	rush	rcv	/ р	r k	r	ir	total	а	ivg∕g		
2012	9	0	C	) (	) (	C	0	0		0.0		
2013	12	0	С	) _9	) (	) 3	9	30		2.5		
2014	12	0	С	) (	) (	) 3	2	32		2.7		
2015	9	0	С	) (	) (	C	0	0		0.0		
TOTAL	42	0	С	) _9	) (	7 C	1	62		1.5		
TACKLES	g	ua	a	n to	otal		tfl	pd	ff	fr	blk	qbh
2011	0	0	C	)	0	0.	0-0	0	0	0	0	0
2012	9	6	7	'	13	1.	0-3	0	0	0	0	0
2013	12	9	7	'	16	0.	5-0	1	0	0	2	0
2014	12	63	47	' 1	10	8.0	-27	4	1	0	0	2
2015	9	30	46	)	76	5.5	-27	6	1	0	0	2
TOTAL	42	108	107	2	15	15.0	-57	11	2	0	2	4
SACKS	g	ua		а	tota	ı .	yards					
2011	0	0		0	0.0		0					
2012	9	0		0	0.0		0					
2013	12	0		Õ	0.0		0					
2014	12	0		2	1.0		9					
2015	. 2	3		1	3.		20					
TOTAL	42	3		3	4.		29					
		0		0			- /					





#### Landon Foster

RUSHING	g	att	yards	td	loi	ng a	vg/c	av	g∕g		
2012	12	1	-2	0		0	-2.0	-(	0.2		
2013	12	0	0	0		0	0.0	(	0.0		
2014	12	0	0	0		0	0.0	(	0.0		
2015	9	0	0	0		0	0.0	(	0.0		
TOTAL	45	1	-2	0		0	-2.0		0.0		
TOTAL OFFENSE	g	rush	pass	total	ź	avg/g					
2012	12	-2	0	-2		-0.2					
2013	12	0	0	0		0.0					
2014	12	0	0	0		0.0					
2015	9	0	0	0		0.0					
TOTAL	45	-2	0	-2		0.0					
ALL PURPOSE	g	rush	rcv	pr	kr	ir	total	2	vg/g		
2012	<u> </u>	-2		-		0					
		_	0	0	0	-	-2		-0.2		
2013	12	0	0	0	0	0	0		0.0		
2014	12	0	0	0	0	0	0		0.0		
2015	9	0	0	0	0	0	0		0.0		
TOTAL	45	-2	0	0	0	0	-2		0.0		
PUNTING	g	no.	yards	s lo	ng	av	g				
2012	12	61	2617	7 <u>र</u>	58	42.	9				
2013	12	68	2807	7 5	59	41.	3				
2014	12	66	2810	) (	60	42.	6				
2015	9	45	1813	3 5	53	40.	3				
TOTAL	45	240	10047		60	41.	9				
								~~			
TACKLES	g	ua	a	total		tfl		ff		blk (	
2012	12	1	0	1		0.0-0		0	0	0	0
2013	12	1	0	1		0.0-0		0	0	0	0
2014	12	0	0	0		0.0-0		0	0	0	0
2015	9	0	1	1		0.0-0		0	0	0	0
TOTAL	45	2	1	3		0.0-0	0	0	0	0	0
KICKOFFS	g	no.	yards	5	avg						
2012	12	0	C	)	0.0						
2013	12	0	C		0.0						
2014	12	1	11		1.0						
2015	9	0	C		0.0						
TOTAL	45	1	11		1.0						
	.0										





### J.D. Harmon

KICK RETURNS	g	no.	yards	td I	ong	avg/r	avg	/g			
2012	12	0	0	0	0	0.0	0	0.0			
2014	12	3	72	0	27	24.0	6	.0			
2015	9	2	83	0	60	41.5	9	.2			
TOTAL	33	5	155	0	60	31.0	4	.7			
INTERCEPTIONS	g	no.	yards	td I	ong	avg/r	avg	/g			
2012	12	2	8	0	8	4.0	0	.7			
2014	12	0	0	0	0	0.0	0	0.0			
2015	9	2	0	0	0	0.0	0	0.0			
TOTAL	33	4	8	0	8	2.0	0	.2			
ALL PURPOSE	g	rush	rcv	pr	kr	ir	total	а	vg/g		
ALL PURPOSE	<u>g</u> 12	rush 0	<u>rcv</u>	pr 0	<u>kr</u>	<u>ir</u> 8	total 8	a	<u>vg∕g</u> 0.7		
-								a			
2012	12	0	0	0	0	8	8	a	0.7		
2012 2014	12 12	0 0	0 0	0	0 72	8 0	8 72	<u>a</u>	0.7 6.0		
2012 2014 2015	12 12 9	0 0 0	0 0 0	0 0 0	0 72 83	8 0 0	8 72 83	a	0.7 6.0 9.2		
2012 2014 2015	12 12 9	0 0 0	0 0 0	0 0 0	0 72 83 155	8 0 0	8 72 83	a ff	0.7 6.0 9.2 4.9		qbh
2012 2014 2015 TOTAL	12 12 9 33	0 0 0 0	0 0 0	0 0 0 0	0 72 83 155	8 0 0 8	8 72 83 163		0.7 6.0 9.2 4.9		<b>qbh</b> O
2012 2014 2015 TOTAL TACKLES	12 12 9 33 g	0 0 0 0	0 0 0 0	0 0 0 0 tot	0 72 83 155 al	8 0 0 8 tfl	8 72 83 163 <b>pd</b>	ff	0.7 6.0 9.2 4.9 <b>fr</b>	bik (	
2012 2014 2015 TOTAL <u>TACKLES</u> 2012	12 12 9 33 <b>g</b> 12	0 0 0 <u>ua</u> 17	0 0 0 0 <b>a</b> 7	0 0 0 0 tot	0 72 83 155 al 4 9	8 0 8 <b>tfl</b> 0.0-0	8 72 83 163 <b>pd</b> 6	ff 0	0.7 6.0 9.2 4.9 <b>fr</b>	bik (	0
2012 2014 2015 TOTAL <b>TACKLES</b> 2012 2014	12 12 9 33 <b>g</b> 12 12	0 0 0 <u>ua</u> 17	0 0 0 <b>a</b> 7 12	0 0 0 tot: 2 2 2	0 72 83 155 al 4 9	8 0 8 <b>tfl</b> 2.0-4	8 72 83 163 <b>pd</b> 6 0	ff 0 2	0.7 6.0 9.2 4.9 <b>fr</b> 0 1	<u>blk</u> 0 0	0 3

#### **Jason Hatcher**

							<u>qbh</u>
5	19	3.0-16	0	0	0	0	3
8	28	5.5-19	0	0	0	0	1
13	24	2.0-13	2	0	0	0	1
26	71	10.5-48	2	0	0	0	5
	8 13	8 28 13 24	8 28 5.5-19 13 24 2.0-13	8 28 5.5-19 0 13 24 2.0-13 2	8         28         5.5-19         0         0           13         24         2.0-13         2         0	8         28         5.5-19         0         0         0           13         24         2.0-13         2         0         0	8         28         5.5-19         0         0         0         0           13         24         2.0-13         2         0         0         0

SACKS	g	ua	а	total	yards
2013	10	2	0	2.0	15
2014	11	1	1	1.5	7
2015	6	1	0	1.0	12
TOTAL	27	4	1	4.5	34





#### **Khalid Henderson**

SCORING	g	td	rush	rcv	re	t	pat	2pa	t f	g	total	а	vg/g
2012	12	0	0	0	C	)	0	C	) (	0	0		0.0
2013	12	0	0	0	C	)	0	C	) (	0	0		0.0
2014	12	1	0	0	1	l	0	C	) (	0	6		0.5
2015	8	0	0	0	C	)	0	C	) (	0	0		0.0
TOTAL	44	1	0	0	1		0	C	) (	0	6		0.1
INTERCEPTIONS	g	no.	yards	to	d lor	ng	a١	/g/r	av	g∕g			
2012	12	0	0	C	)	0		0.0	(	0.0			
2013	12	1	5	(	)	5		5.0	(	0.4			
2014	12	0	0	C	)	0		0.0	(	0.0			
2015	8	1	0	0	)	0		0.0	(	0.0			
TOTAL	44	2	5	C	)	5		2.5	(	0.1			
ALL PURPOSE	g	rush	rc\	,	pr	kr		ir	total	a	avg/g		
2012	12	0	0	)	0	0		0	0		0.0		
2013	12	0	C	)	0	0		5	5		0.4		
2014	12	0	C	)	0	0		0	0		0.0		
2015	8	0	0	)	0	0		0	0		0.0		
TOTAL	44	0	C	)	0	0		5	5		0.1		
TACKLES	g	ua	á	n t	otal			tfl	pd	ff	fr	blk	<u>qbh</u>
2012	12	14	12	2	26		0.	0-0	1	0	1	0	0
2013	12	24	27	7	51		3.	0-7	2	2	0	0	0
2014	12	27			53		3.	5-7	2	1	2	0	0
2015	8	28	21		49		5.0	-13	1	0	0	0	2
TOTAL	44	93	86	•	179	1	1.5	-27	6	3	3	0	2
SACKS	g	u	а	а	to	tal		ards	<u>i</u>				
2012	12	(	0	0	C	0.0		C	)				
2013	12		1	0	1	0.1		5	5				
2014	12		0	0	C	0.0		C	)				
2015	8		1	0	1	0.1		8	3				
TOTAL	44		2	0	2	2.0		13	8				





## Joey Herrick

RUSHING	g	att	yards	td	lon	ng av	/g/c	avç	ı∕g		
2013	7	1	-10	0		0 -1	0.0	-1	1.4		
2014	12	0	0	0		0	0.0	0	0.0		
2015	7	0	0	0		0	0.0	C	0.0		
TOTAL	26	1	-10	0		0 -1	0.0	-(	).4		
TOTAL OFFENSE	g	rush	pass	total	а	vg/g					
2013	7	-10	0	-10		-1.4					
2014	12	0	0	0		0.0					
2015	7	0	0	0		0.0					
TOTAL	26	-10	0	-10		-0.4					
RECEIVING	g	rec	yards	td lo	ng	rec/g	g av	/g/c	a	vg/g	
2013	7	3	22	0	9	0.4	1	7.3		3.1	
2014	12	8	116	0 4	42	0.7	71	4.5		9.7	
2015	7	0	0	0	0	0.0	)	0.0		0.0	
TOTAL	26	11	138	0 4	42	0.4	1 1	2.5		5.3	
ALL PURPOSE	g	rush	rcv	pr	kr	ir	total	av	/g/g	L	
2013	7	-10	22	0	0	0	12		1.7		
2014	12	0	116	0	0	0	116		9.7		
2015	7	0	0	0	0	0	0		0.0	)	
TOTAL	26	-10	138	0	0	0	128		4.9	)	
TACKLES	g	ua	а	total		tfl	pd	ff	fr	blk d	<u>qbh</u>
2013	7	0	0	0		0.0-0	0	0	0	0	0
2014	12	0	0	0		0.0-0	0	0	0	0	0
2015	7	3	5	8		0.0-0	0	0	0	0	0
TOTAL	26	3	5	8		0.0-0	0	0	0	0	0

# **Mikel Horton**

RUSHING	g	att	yards	; 1	td I	ong	avg/	c	avg/g	
2014	12	59	306	)	2	27	5.	2	25.5	
2015	9	61	249	)	3	21	4.	1	27.7	
TOTAL	21	120	555	,	5	27	4.	6	26.4	
		_								
TOTAL OFFENSE	g	rush	pass	to	tal	avg/	g			
2014	12	306	0	3	06	25.	5			
2015	9	249	0	2	49	27.	7			
TOTAL	21	555	0	5	55	26.	4			
RECEIVING	g	rec	yards	td	long	j re	ec∕g	avg	/c av	g∕g
2014	12	2	-6	0	C	)	0.2	-3	.0 -	0.5
2015	9	7	88	0	22	2	0.8	12	.6	9.8
TOTAL	21	9	82	0	22	2	0.4	9	9.1	3.9
SCORING	g	td r	rush r	cv	ret	pat 2	2pat	fg	total	avg/g
2014	12	2	2	0	0	0	0	0	12	1.0
2015	9	3	3	0	0	0	0	0	18	2.0
TOTAL	21	5	5	0	0	0	0	0	30	1.4
ALL PURPOSE	g	rush	rcv	pr	kı	r ir	to	tal	avg/g	
2014	12	306	-6	0	C	) C	) 30	00	25.0	
2015	9	249	88	0	C	) C	) 33	37	37.4	
TOTAL	21	555	82	0	C	) C	63	37	30.3	





## **Farrington Huguenin**

TACKLES	g	ua	а	total	tfl	pd	ff	fr	blk d	qbh
2011	0	0	0	0	0.0-0	0	0	0	0	0
2012	12	4	7	11	0.0-0	0	0	1	1	3
2013	12	10	4	14	0.0-0	1	0	0	0	1
2014	12	10	8	18	1.0-2	0	0	0	0	0
2015	9	15	19	34	1.0-9	2	0	1	1	1
TOTAL	45	39	38	77	2.0-11	3	0	2	2	5

# Jacob Hyde

PARTICIPATION	g	
2013	0	No other statistics
2014	1	No other statistics
2015	2	No other statistics
TOTAL	3	No other statistics

# Cory Johnson

SCORING	g	td ru	ısh	rcv	ret	ра	t 2pa	t fg		total	a	vg/g
2014	12	0	0	0	0	(	) C	) ()		0		0.0
2015	8	1	0	0	1	(	) C	) ()		6		0.8
TOTAL	20	1	0	0	1	(	) C	) 0		6		0.3
ALL PURPOSE	g	rush	rcv	р	r I	kr	ir	total	a	vg/g	l	
2014	12	0	0	(	)	0	0	0		0.0		
2015	8	0	0	(	C	0	0	0		0.0		
TOTAL	20	0	0	(	C	0	0	0		0.0		
	-		_							£	<b>h</b> 11/	arla la
TACKLES	g	ua	a		otal		tfl	pd	ff	fr	blk	
2014	12	4	6		10	4.	0-23	1	1	0	0	3
2015	8	18	33		51	4.	5-23	1	1	1	1	1
TOTAL	20	22	39		61	8.	5-46	2	2	1	1	4
SACKS	g	ua		а	tot	al	yards	5				
2014	12	2		1	2.	5	18	3				
2015	8	1		2	2.	0	17	7				
TOTAL	20	3		3	4.	5	35	5				





#### Garrett Johnson

RUSHING	g	att	yards	; t	d lo	ng	avg	/c	av	g∕g			
2014	12	0	0	)	0	0	0	0.0	(	0.0			
2015	9	1	0	)	0	0	0	0.0	(	0.0			
TOTAL	21	1	0	)	0	0	0	.0	(	0.0			
PASSING	g	cmp-	att-int	3	yards	td	lon	g	pct	avg	ı∕p	avg/g	effic
2014	12	1-	1-0		11	0	1	110	0.0	11	.0	0.9	192.4
2015	9	0-	0-0		0	0			0.0		0.0	0.0	0.0
TOTAL	21	1-	1-0		11	0	1	110	0.0	11	.0	0.5	192.4
TOTAL OFFENSE	q	rush	pass	to	tal	avg/g							
2014	12	0	11		11	0.9	-						
2015	9	0	0		0	0.0							
TOTAL	21	0	11		11	0.5							
TOTAL	21	0				0.5							
RECEIVING	g	rec	yards	td	long	rec	/g	av	'g∕c	av	′g∕g		
2014	12	22	271	2	60	1	.8	1	2.3	2	2.6		
2015	9	38	611	2	39	4	.2	1	6.1	6	7.9		
TOTAL	21	60	882	4	60	2	.9	1	4.7	4	2.0		
SCORING	g	td r	ush r	cv	ret p	oat 2p	oat	fg		total	a	vg/g	
2014	12	2	0	2	0	0	0	0		12		1.0	
2015	9	2	0	2	0	0	0	0		12		1.3	
TOTAL	21	4	0	4	0	0	0	0		24		1.1	
TOTAL	21	т	0	7	0	0	0	0		27		1.1	
KICK RETURNS	g	no. y	ards	td I	ong	avg/	′r	avg	/g				
2014	12	1	17	0	17	17.			.4				
2015	9	0	0	0	0	0.	0	0	0.0				
TOTAL	21	1	17	0	17	17.	0	0	.8				
ALL PURPOSE	g	rush	rcv	pr	kr	ir	t	otal	a	vg/g			
2014	12	0	271	0	17	0		288		24.0			
2015	9	0	611	0	0	0		511		57.9			
TOTAL	21	0	882	0	17	0		399		12.8			
TOTAL	21	0	002	0	17	0	C	577	-	+2.0			
TACKLES	g	ua	а	tota	al	t	fl	pd	ff	fr	blk (	qbh	
2014	12	1	0		1	0.0-	0	0	0	0	0	0	
2015	9	1	1		2	0.0-	0	0	0	0	0	0	
TOTAL	21	2	1		3	0.0-		0	0	0	0	0	
	~ '	~			0	0.0-	0	0	0	0	0	0	





#### Jabari Johnson

KICK RETURNS	g	no. ya	ards	td I	ong	avg/r	avg	/g			
2012	2	0	0	0	0	0.0	0	0.0			
2014	12	2	17	0	10	8.5	1	.4			
2015	9	0	0	0	0	0.0	0	0.0			
TOTAL	23	2	17	0	10	8.5	0	).7			
ALL PURPOSE	g	rush	rcv	pr	kr	ir	total	а	vg/g		
2012	2	0	0	0	0	0	0		0.0		
2014	12	0	0	0	17	0	17		1.4		
2015	9	0	0	0	0	0	0		0.0		
TOTAL	23	0	0	0	17	0	17		0.7		
TACKLES	g	ua	а	tota	al	tfl	pd	ff	fr	blk (	qbh
2011	0	0	0		0	0.0-0	0	0	0	0	0
2012	2	0	1		1	0.0-0	0	0	0	0	0
2013	0	0	0		0	0.0-0	0	0	0	0	0
2014	12	10	10	2	0	4.0-5	0	0	1	0	0
2015	9	10	18	2	8	2.0-20	0	0	0	0	0
TOTAL	23	20	29	4	9	6.0-25	0	0	1	0	0
SACKS	g	ua	2	1	total	yards	5				
2011	0	0	C	)	0.0	C	)				
2012	2	0	C	)	0.0	C	)				
2013	0	0	C	)	0.0	C	)				
2014	12	0	C	)	0.0	C					
2015	9	0	1		0.5	2	2				
TOTAL	23	0	1		0.5	2	<u>)</u>				

#### Jordan Jones

TACKLES	g	ua	а	total	tfl	pd	ff	fr	blk (	qbh
2015	6	2	6	8	0.0-0	0	0	0	0	0
TOTAL	6	2	6	8	0.0-0	0	0	0	0	0





## Jojo Kemp

RUSHING	g	att	yards			ong	avg/c	: av	g∕g			
2013	12	100	482		3	47	4.8	4	0.2			
2014	11	70	323		4	43	4.6	2	9.4			
2015	9	74	323		2	32	4.4	3	5.9			
TOTAL	32	244	1128		9	47	4.6	3	5.2			
PASSING	g	cmp-	att-int	, y	ards	td	long	pct	ave	g∕p	avg/g	effic
2013	12	0-	0-0		0	0	0	0.0	) (	0.C	0.0	0.0
2014	11		1-1		0		0	0.0		0.0		-200.0
2015	9	0-	0-0		0	0	0	0.0		0.C	0.0	0.0
TOTAL	32		1-1		0		0	0.0		0.0		-200.0
TOTAL OFFENSE	g	rush	pass	to	tal	avg/g	1					
2013	12	482	0		82	40.2	2					
2014	11	323	0	32	23	29.4	ŀ					
2015	9	323	0		23	35.9						
TOTAL	32	1128	0	112	28	35.2	2					
RECEIVING	g	rec	yards	td	long	rec	:/g	avg/c	: av	∕g/g		
2013	12	9	56	0	18	C	9.8	6.2	2	4.7		
2014	11	3	12	0	8	C	).3	4.0	)	1.1		
2015	9	4	12	0	9	C	).4	3.0	)	1.3		
TOTAL	32	16	80	0	18	C	).5	5.0	)	2.5		
SCORING	g	td r	ush r	cv i	ret	pat 2	oat	fg	total	a	vg/g	
2013	12	3	3	0	0	0	0	0	18		1.5	
2014	11	4	4	0	0	0	0	0	24		2.2	
2015	9	2	2	0	0	0	0	0	12		1.3	
TOTAL	32	9	9	0	0	0	0	0	54		1.7	
ALL PURPOSE	g	rush	rcv	pr	kr	ir	tota	al a	vg/g			
2013	12	482	56	0	0	0	53	8	44.8			
2014	11	323	12	0	0	0	33	5	30.5			
2015	9	323	12	0	0	0	33		37.2			
TOTAL	32	1128	80	0	0	0	120	8	37.8			
TACKLES	g	ua	а	tota	al	t	fl po	l ff	fr	blk (	qbh	
2013	12	0	0		0	0.0-			0	0	0	
2014	11	1	0		1	0.0-		0	0	0	0	
2015	9	1	0		1	0.0-			1	0	0	
TOTAL	32	2	0		2	0.0-		1	1	0	0	





## Sihiem King

RUSHING	g	att	yards	td	long	avg	/c avg	<u>/g</u>
2015	9	6	36	0	16	6.	.0 4	.0
TOTAL	9	6	36	0	16	6.	.0 4	.0
TOTAL OFFENSE	g	rush	pass	total	avg	/g		
2015	9	36	0	36	4	.0		
TOTAL	9	36	0	36	4	.0		
RECEIVING	g	rec	yards	td lo	ng r	ec/g	avg/c	avg/g
2015	9	2	4	0	4	0.2	2.0	0.4
TOTAL	9	2	4	0	4	0.2	2.0	0.4
KICK RETURNS	g	no.	yards	td lon	g av	′g∕r	avg/g	
2015	9	18	362	0 43	82	0.1	40.2	
TOTAL	9	18	362	0 4	82	0.1	40.2	
ALL PURPOSE	g	rush	rcv	pr	kr	ir to	otal av	g∕g
2015	9	36	4	0 36	62	0 4	02 4	4.7
TOTAL	9	36	4	0 36	52	0 4	02 4	4.7

# Bryan Kirshe

PUNTING	g	no.	yards	long	avg
2015	1	1	31	31	31.0
TOTAL	1	1	31	31	31.0

# Darryl Long

PARTICIPATION	g	
2014	0	No other statistics
2015	7	No other statistics
TOTAL	7	No other statistics

## Austin MacGinnis

SCORING	g	td r	ush	rcv	ret	pat	2pat	fg	total	avg/g
2014	12	0	0	0	0	41	0	21	104	8.7
2015	8	0	0	0	0	17	0	12	53	6.6
TOTAL	20	0	0	0	0	58	0	33	157	7.8

FIELD GOALS	g	made	att	long	pct
2014	12	21	27	54	77.8
2015	8	12	14	48	85.7
TOTAL	20	33	41	54	80.5
KICKOFFS	g	no.	yards	avg	
2014	10	17	20/1	FO 1	

<u> </u>	110.	yarus	uvy
12	67	3961	59.1
8	30	1889	63.0
20	97	5850	60.3
	12 8 20	12 67 8 30	12 67 3961 8 30 1889





### Kelly Mason

TACKLES	g	ua	а	total	tfl	pd	ff	fr	blk d	<u>qbh</u>
2011	0	0	0	0	0.0-0	0	0	0	0	0
2012	12	0	0	0	0.0-0	0	0	0	0	0
2013	11	2	2	4	0.0-0	0	0	0	0	0
2014	12	0	1	1	0.0-0	0	0	0	0	0
2015	9	1	0	1	0.0-0	0	0	1	0	0
TOTAL	44	3	3	6	0.0-0	0	0	1	0	0

#### Blake McClain

TACKLES	g	ua	а	total	tfl	pd	ff	fr	blk (	<u>qbh</u>
2013	12	37	22	59	1.0-9	5	1	0	0	0
2014	11	14	14	28	2.0-16	7	0	0	0	3
2015	9	15	10	25	1.0-1	4	1	0	0	0
TOTAL	32	66	46	112	4.0-26	16	2	0	0	3
SACKS	g	ua	а	tota	al yards	5				
2013	12	1	0	1.0	0 9	)				
2014	11	1	2	2.0	0 16	)				
2015	9	0	0	0.0	0 C	)				
TOTAL	32	2	2	3.0	0 25	5				

#### Marcus McWilson

SCORING	g	td r	rush	rcv	ret	pat	2pat	t fg		total	a	vg/g
2013	8	0	0	0	0	0	0	) C	)	0		0.0
2014	12	1	0	0	1	0	0	) C	)	6		0.5
2015	9	0	0	0	0	0	0	) C	)	0		0.0
TOTAL	29	1	0	0	1	0	0	) C	)	6		0.2
INTERCEPTIONS	g	no.	yards	td	long	a١	/g/r	avg	/g			
2013	8	0	0	0	0		0.0	С	0.0			
2014	12	3	47	1	36	1	5.7	3	.9			
2015	9	0	0	0	0		0.0	С	0.0			
TOTAL	29	3	47	1	36	1	5.7	1	.6			
ALL PURPOSE	g	rush	rcv	p p	r k	r	ir	total	а	vg/g		
2013	8	0	0	0	) (	C	0	0		0.0		
2014	12	0	0	0	) (	) 4	7	47		3.9		
2015	9	0	0	0	) (	C	0	0		0.0		
TOTAL	29	0	0	0	) (	) 4	7	47		1.6		
TACKLES	g	ua	а	to	otal		tfl	pd	ff	fr	blk (	qbh
2013	8	3	6		9	2.	0-8	0	0	1	0	0
2014	12	17	14		31	1.	0-2	4	0	0	0	0
2015	9	29	34		63	1.	5-8	2	1	0	0	1
TOTAL	29	49	54	1	03	4.5	-18	6	1	1	0	1
SACKS	g	ua	a	а	tota	d y	ards	<u>i</u>				
2013	8	C	)	1	0.5	5	5	,				
2014	12	C	)	0	0.0	C	0	)				
2015	9	1		0	1.(	C	7	'				
TOTAL	29	1		1	1.5	5	12	2				





### **Regie Meant**

ALL PURPOSE	g	rush	rcv	pr	kr	ir	total	a	vg/g	L	
2014	11	0	0	0	0	0	0		0.0	)	
2015	7	0	0	0	0	0	0		0.0	)	
TOTAL	18	0	0	0	0	0	0		0.0		
TACKLES	g	ua	а	total		tfl	pd	ff	fr	blk (	qbh
2013	0	0	0	0		0.0-0	0	0	0	0	0
2014	11	9	9	18		2.0-9	0	1	1	0	0
2015	7	12	10	22		1.5-4	0	0	0	0	0
TOTAL	18	21	19	40	3	3.5-13	0	1	1	0	0
SACKS	g	ua	а	to	otal	yards	5				
2013	0	0	0	(	0.0	C	)				
2014	11	2	0	2	2.0	9	)				
2015	7	1	0	-	0.1	4	ŀ				
TOTAL	18	3	0	3	3.0	13	3				

## Adrian Middleton

TACKLES	g	ua	а	total	tfl	pd	ff	fr	blk o	qbh
2014	1	0	0	0	0.0-0	0	0	0	0	0
2015	3	2	2	4	0.0-0	0	0	0	0	0
TOTAL	4	2	2	4	0.0-0	0	0	0	0	0

# **Courtney Miggins**

TACKLES	g	ua	а	total	tfl	pd	ff	fr	blk	<u>qbh</u>
2015	8	1	5	6	0.5-1	0	0	0	0	0
TOTAL	8	1	5	6	0.5-1	0	0	0	0	0

# Alexander Montgomery

RECEIVING	g	rec	yards	td	long	rec/g	g av	g/c	a	/g/g	
2015	8	3	18	0	10	0.4	1	6.0	1	2.2	
TOTAL	8	3	18	0	10	0.4	1	6.0		2.2	
KICK RETURNS	g	no.	yards	td I	ong	avg/r	avg	/g			
2015	8	1	16	0	16	16.0	2	.0			
TOTAL	8	1	16	0	16	16.0	2	.0			
ALL PURPOSE	g	rush	rcv	pr	kr	ir	total	a	vg/g		
2015	8	0	18	0	16	0	34		4.2		
TOTAL	8	0	18	0	16	0	34		4.2		
TACKLES	g	ua	а	tot	al	tfl	pd	ff	fr	blk (	qbh
2015	8	1	1		2	0.0-0	0	0	0	0	0
TOTAL	8	1	1		2	0.0-0	0	0	0	0	0





## **Resse Phillips**

PARTICIPATION	g	
2015	5	No other statistics
TOTAL	5	No other statistics

# Cody Quinn

TACKLES	g	ua	а	total	tfl	pd	ff	fr	blk (	qbh
2012	11	21	4	25	0.0-0	5	0	0	0	0
2013	9	16	11	27	1.5-2	3	0	0	0	0
2014	12	24	11	35	0.0-0	6	0	0	0	0
2015	9	13	5	18	1.0-2	2	0	1	0	0
TOTAL	41	74	31	105	2.5-4	16	0	1	0	0

# Kendall Randolph

TACKLES	g	ua	а	total	tfl	pd	ff	fr	blk o	<u>qbh</u>
2014	12	11	5	16	2.0-5	1	1	1	0	3
2015	7	5	3	8	0.5-6	0	0	1	0	0
TOTAL	19	16	8	24	2.5-11	1	1	2	0	3

SACKS	g	ua	а	total	yards
2014	12	1	0	1.0	3
2015	7	0	0	0.0	0
TOTAL	19	1	0	1.0	3

# A.J. Stamps

INTERCEPTIONS	g	no.	yards	td lo	ong	avg∕r	avg	/g			
2014	12	4	103	0	50	25.8	8	8.6			
2015	9	0	0	0	0	0.0	0	0.0			
TOTAL	21	4	103	0	50	25.8	4	.9			
ALL PURPOSE	g	rush	rcv	pr	kr	ir	total	а	vg/g	I	
2014	12	0	0	0	0	103	103		8.6	)	
2015	9	0	0	0	0	0	0		0.0	)	
TOTAL	21	0	0	0	0	103	103		4.9	)	
TACKLES	g	ua	а	tota	I	tfl	pd	ff	fr	blk	qbh
2014	12	41	15	56	5	1.0-3	9	0	0	0	1
2015	9	27	22	49	7	0.5-5	7	0	0	0	0
TOTAL	21	68	37	105	5	1.5-8	16	0	0	0	1





# Fred Tiller

SCORING	g	td r	ush	rcv	re	t	pat	2pa	t f	g	total	a	vg/g
2012	11	0	0	0	(	0	0	C	) (	0	0		0.0
2013	12	0	0	0	(	0	0	0	) (	0	0		0.0
2014	12	1	0	0		1	0	C	) (	0	6		0.5
2015	5	0	0	0	(	0	0	C	) (	0	0		0.0
TOTAL	40	1	0	0		1	0	C	) (	0	6		0.2
INTERCEPTIONS	g	no. y	ards	tc	l lo	ng	av	⁄g∕r	av	g∕g			
2012	11	0	0	C	)	0		0.0	(	0.0			
2013	12	0	0	C	)	0		0.0	(	0.0			
2014	12	2	69	1	4	10	3	4.5	!	5.8			
2015	5	0	0	C	)	0		0.0	(	0.0			
TOTAL	40	2	69	1	2	10	3	4.5		1.7			
ALL PURPOSE	g	rush	rcv	<u> </u>	or	kr		ir	total	a	nvg∕g		
2012	11	0	0	)	0	0		0	0		0.0		
2013	12	0	0	)	0	0		0	0		0.0		
2014	12	0	0	)	0	0	6	9	69		5.8		
2015	5	0	0	)	0	0		0	0		0.0		
TOTAL	40	0	0	)	0	0	6	9	69		1.7		
TACKLES	g	ua	а	t	otal			tfl	pd	ff	fr	blk (	qbh
2012	11	20	7		27		0.	0-0	2	0	0	0	0
2013	12	35	14		49		4.	0-4	4	0	2	0	0
2014	12	31	15		46		1.	0-7	11	0	0	0	0
2015	5	0	2		2		0.	0-0	0	0	0	0	0
TOTAL	40	86	38		124		5.0	-11	17	0	2	0	0
SACKS	g	ua	1	а	to	otal	د	ard	<u>s</u>				
2012	11	0	)	0	(	0.0		C	)				
2013	12	0	)	0	(	0.0		C	)				
2014	12	0	)	1	(	0.5		e	Ś				
2015	5	0	)	0	(	0.0		C	)				
TOTAL	40	C	)	1	(	0.5		e	Ś				





## **Ryan Timmons**

RUSHING	g	att	yards	5	td l	ong	avg/c	avç	g∕g	
2013	12	12	91		0	33	7.6	7	7.6	
2014	12	5	-9	)	0	0	-1.8		D.8	
2015	9	2	1		0	4	0.5	(	D.1	
TOTAL	33	19	83	3	0	33	4.4		2.5	
TOTAL OFFENSE	g	rush	pass		otal	avg/g	1			
2013	12	91	0		91	7.6	)			
2014	12	-9	0		-9	-0.8	3			
2015	9	1	0		1	0.1				
TOTAL	33	83	0		83	2.5	5			
RECEIVING	g	rec	yards	td	long	rec	:/g a	vg/c	avç	<mark>ı∕g</mark>
2013	12	32	338	2	51	2	2.7 *	10.6	28	3.2
2014	12	45	536	2	56	3		11.9		1.7
2015	9	7	86	0	36			12.3		9.6
TOTAL	33	84	960	4	56			11.4		9.1
SCORING	g	td ı	rush i	rcv	ret	pat 2	oat f	g t	total	avg/g
2013	12	2	0	2	0	0	0	0	12	1.0
2014	12	2	0	2	0	0	0	0	12	1.0
2015	9	0	0	0	0	0	0	0	0	0.0
TOTAL	33	4	0	4	0	0	0	0	24	0.7
PUNT RETURNS	g	no.	yards	td	long	avg	∕r av	g∕g		
2013	12	0	0	0	0	0.	0	0.0		
2014	12	1	13	0	13	13.		1.1		
2015	9	8	59	0	19	7.		6.6		
TOTAL	33	9	72	0	19	8.		2.2		
KICK RETURNS	g	no.	yards	td	long	avg	∕r av	g∕g		
2013	12	2	38	0	35	19.	0	3.2		
2014	12	0	0	0	0	0.		0.0		
2015	9	1	5	0	5	5.	0	0.6		
TOTAL	33	3	43	0	35	14.		1.3		
		U		•			•			
ALL PURPOSE	g	rush	rcv	pr	kr	ir	total	a١	/g/g	
2013	12	91	338	0	38	0	467	3	38.9	
2014	12	-9	536	13	0		540		15.0	
2015	9	1	86	59	5	0	151		6.8	
TOTAL	33	83	960	72	43		1158		35.1	
						5				





#### **Patrick Towles**

RUSHING	g	att					avg/		/g/g			
2012	5	11	-14			7	-1.3		-2.8			
2014	12	145	303			48	2.1		25.2			
2015	9	63	40			33	0.6		4.4			
TOTAL	26	219	329	11		48	1.5	5 1	2.7			
PASSING	g	cmp	att-int	ya	ards	td	long	рс	t avg	g∕p	avg/g	effic
2012	5	19	40-1	2	233	1	32	47.5	5 !	5.8	46.6	99.7
2014	12	225	393-9	27	718	14	83			6.9	226.5	122.5
2015	9	170-	296-12	20	011	10	45	57.4	1 (	6.8	223.4	117.5
TOTAL	26	414-	729-22	49	962	25	83	56.8	3 (	6.8	190.8	119.2
TOTAL OFFENSE	g	rush	pass	tota		avg/g	-					
2012	5	-14	233	21		43.8						
2014	12		2718	302		251.8						
2015	9	40	2011	205	1	227.9	)					
TOTAL	26	329	4962	529	1	203.5	,					
RECEIVING	g	rec	yards	td I				avg/		/g/c	-	
2012	5	0	0	0	0		0.0	0.0		0.0		
2014	12	1	11	0	11	C	).1	11.(	)	0.9	9	
2015	9	1	1	0	1	C	).1	1.0	)	0.1	l	
TOTAL	26	2	12	0	11	C	).1	6.0	)	0.5	5	
SCORING	g	td ı	rush r	cv re	et	pat 2p	bat	fg	total	а	ivg∕g	
2012	5	0	0	0	0	0	0	0	0		0.0	
2014	12	6	6	0	0	0	0	0	36		3.0	
2015	9	5	5	0	0	0	0	0	30		3.3	
TOTAL	26	11	11	0	0	0	0	0	66		2.5	
ALL PURPOSE	g	rush	rcv	pr	kr		tot		avg/g			
2012	5	-14	0	0	0	0	-1		-2.8			
2014	12	303	11	0	0	0	31	4	26.2			
2015	9	40	1	0	0	0	4	1	4.6			
TOTAL	26	329	12	0	0	0	34	1	13.1			
TACKLES	g	ua	а	total		t	fl po	d ff	fr	blk	qbh	
2012	5	0	0	0	)	0.0-	0 0	) ()	0	0	0	
2013	0	0	0	0	)	0.0-	0 0	0 (	0	0	0	
2014	12	1	0	1		0.0-		) ()	0	0	0	
2015	9	3	0	3		0.0-		) ()	0	0	0	
TOTAL	26	4	0	4		0.0-	0 0	) ()	0	0	0	





#### **Charles Walker**

RECEIVING	g	rec	yards	td	long	rec/g	g av	g/c	a	vg/g	1
2014	12	1	4	0	4	0.1	1	4.0		0.3	3
2015	9	4	52	0	20	0.4	1 1	3.0		5.8	3
TOTAL	21	5	56	0	20	0.2	2 1	1.2		2.7	7
ALL PURPOSE	g	rush	rcv	pr	kr	ir	total	a	vg/g		
2014	12	0	4	0	0	0	4		0.3		
2015	9	0	52	0	0	0	52		5.8		
TOTAL	21	0	56	0	0	0	56		2.7		
TACKLES	g	ua	а	tota	I	tfl	pd	ff	fr	blk	qbh
2014	12	2	1	3	3	0.0-0	0	0	0	0	0
2015	9	4	1	5	5	0.0-0	0	0	0	0	0
TOTAL	21	6	2	8	3	0.0-0	0	0	0	0	0

## Denzil Ware

SCORING	g	td ru	ısh	rcv	ret	pat :	2pat	f	g	total	a	vg/g
2015	9	0	0	0	0	0	0	(	)	2		0.2
TOTAL	9	0	0	0	0	0	0	(	)	2		0.2
									~~			
TACKLES	g	ua	2	a to	otal		tfl	pd	ff	fr	blk	qbh
2014	0	0	C	)	0	0.0	)-0	0	0	0	0	0
2015	9	17	14	Ļ	31	5.0-	12	0	1	0	0	2
TOTAL	9	17	14	ŀ	31	5.0-	12	0	1	0	0	2
SACKS	g	ua		а	tota	al ya	<u>ards</u>					
2014	0	0		0	0.0	C	0					
2015	9	1		0	1.0	C	4					
TOTAL	9	1		0	1.(	C	4					

### **Darius West**

TACKLES	g	ua	а	total	tfl	pd	ff	fr	blk	qbh
2015	7	6	3	9	0.0-0	0	0	0	0	0
TOTAL	7	6	3	9	0.0-0	0	0	0	0	0





## **Chris Westry**

INTERCEPTIONS	g	no. ya	rds	td lo	ng	avg/r	avg	/g			
2015	9	2	3	0	3	1.5	0	.3			
TOTAL	9	2	3	0	3	1.5	0	.3			
ALL PURPOSE	g	rush	rcv	pr	kr	ir	total	а	vg/g		
2015	9	0	0	0	0	3	3		0.3		
TOTAL	9	0	0	0	0	3	3		0.3		
TACKLES	g	ua	а	total		tfl	pd	ff	fr	blk (	qbh
2015	9	21	10	31		1.5-9	8	0	0	0	1
TOTAL	9	21	10	31		1.5-9	8	0	0	0	1
SACKS	g	ua	á	a te	otal	yards	<u>i</u>				
2015	9	1	(	)	1.0	8	}				
TOTAL	9	1	(	)	1.0	8	5				

# Stanley Williams

RUSHING	g	att	yards	; 1	td I	ong	avg/	c av	/g/g	
2014	10	74	486	)	5	58	6.6	5 Z	18.6	
2015	7	85	563	1	3	75	6.6	58	30.4	
TOTAL	17	159	1049	)	8	75	6.6	56	51.7	
TOTAL OFFENSE	g	rush	pass	to	tal	avg/	9			
2014	10	486	0	4	86	48.0	5			
2015	7	563	0	5	63	80.4	4			
TOTAL	17	1049	0	10	49	61.	7			
RECEIVING	g	rec	yards	td	long	n re	c/g	avg/	c avg	g∕g
2014	10	17	162	1	32	<u>,  </u>	1.7	9.5	5 10	5.2
2015	7	12	52	0	14	ŀ	1.7	4.3	3 7	7.4
TOTAL	17	29	214	1	32	<u>.</u>	1.7	7.4	4 12	2.6
SCORING	g	td r	ush r	cv	ret	pat 2	pat	fg	total	avg/g
2014	10	6	5	1	0	0	0	0	36	3.6
2015	7	3	3	0	0	0	0	0	18	2.6
TOTAL	17	9	8	1	0	0	0	0	54	3.2
KICK RETURNS	g	no. y	yards	td I	ong	avg	/r a	avg/g		
2014	10	19	511	0	75	26	.9	51.1		
2015	7	0	0	0	0	0	.0	0.0		
TOTAL	17	19	511	0	75	26	.9	30.1		
ALL PURPOSE	g	rush	rcv	pr	kı	r ir	tot	al a	avg/g	
2014	10	486	162	0	511	0	115	59 1	15.9	
2015	7	563	52	0	C		61	5	87.9	
TOTAL	17	1049	214	0	511	0	177	4 1	04.4	





## T.V. Williams

RUSHING	g	att	yards	td	l lo	ng	avg	/c	avg/	<u>'q</u>
2014	5	0	17	0	)	0	0.	0	3.	4
2015	3	0	0	0	)	0	0.	0	0.	0
TOTAL	8	0	17	C	)	0	0.	0	2.	1
RECEIVING	g	rec	yards	td I	ong	re	c∕g	av	g∕c	avg/g
2014	5	4	64	0	42		0.8	10	6.0	12.8
2015	3	1	-5	0	0		0.3	-!	5.0	-1.7
TOTAL	8	5	59	0	42		0.6	1	1.8	7.4
ALL PURPOSE	g	rush	rcv	pr	kr	ir	t to	otal	avg	/g
2014	5	17	64	0	0	0	)	81	16	5.2
2015	3	0	-5	0	0	0	)	-5	-1	.7
TOTAL	8	17	59	0	0	0	)	76	ç	9.5



9 646

Opponents

3707 411.9

#### 2015 Kentucky Football Kentucky Individual Season/Career Statistics (as of Nov 07, 2015) All games



#### SEASON CAREER Rushing att loss net avg td lg avg/g gain loss net td avg/g gp gain att avg lg gp Stanley Williams 6.6 80.4 6.6 61.7 Jojo Kemp 4.4 35.9 4.6 35.2 27.7 26.4 Mikel Horton 4.1 4.6 0.6 Patrick Towles 4.4 1.5 12.7 6.0 4.0 Sihiem King 6.0 4.0 Drew Barker 6.7 10.0 6.7 10.0 Ryan Timmons 0.5 0.1 4.4 2.5 Garrett Johnson 0.0 0.0 0.0 0.0 Team -1.7 -5.0 -10 Total 4.1 135.8 Opponents 4.6 195.3 Passing effic comp-att-int pct yds td lg avg/g gp effic comp-att-int pct yds td lg avg/g gp Patrick Towles 117.54 170-296-12 57.4 223.4 414-729-22 119.25 56.8 190.8 90.44 8-11-1 23.5 90.44 8-11-1 72.7 Drew Barker 72.7 23.5 ТΜ 0.00 0-1-0 0.0 0.0 Total 116.19 178-308-13 57.8 45 228.7 130.34 162-266-6 60.9 1949 10 Opponents 75 216.6 Receiving yds avg td lq avg/g no. yds avg td lq avg/g gp no gp Dorian Baker 10.5 52.4 10.5 35.3 Garrett Johnson 67.9 42.0 16.1 14.7 Jeff Badet 14.9 38.0 13.9 33.0 Blake Bone 10.3 19.0 20.7 11.9 C.J. Conrad 10.7 15.4 10.7 15.4 7.4 Stanley Williams 7.4 12.6 4.3 Mikel Horton 12.6 9.8 9.1 3.9 Ryan Timmons 12.3 9.6 29.1 11.4 Charles Walker 13.0 5.8 11.2 2.7 Jojo Kemp 3.0 1.3 5.0 2.5 Alexander Montgomery 2.2 6.0 6.0 2.2 Sihiem King 2.0 0.4 2.0 0.4 Patrick Towles 1.0 0.1 0.5 6.0 T.V. Williams -1.7 -5 -5.0 7.4 11.8 Total 11.6 228.7 12.0 75 216.6 Opponents <u>plays</u> **Total Offense** plays total rush total rush pass avg/g pass avg/g q q Patrick Towles 227.9 203.5 Stanley Williams 80.4 61.7 Jojo Kemp 35.9 35.2 Mikel Horton 27.7 26.4 Drew Barker 33.5 33.5 Sihiem King 4.0 4.0 Ryan Timmons 0.1 2.5 Team -10 -10 -5.0 Total 364.4



#### 2015 Kentucky Football Kentucky Individual Season/Career Statistics (as of Nov 07, 2015) All games

CAREER



pts

157

66

24

24

54

30

24

54

6

18

6

4

2

#### SEASON

PAT PAT Scoring kick rush td fq kick rush td fg rcv pass dxp saf pts rcv pass dxp saf Austin MacGinnis 12-14 17-18 53 33-41 58-59 -------5 30 Patrick Towles 11 --3 Dorian Baker 18 4 -------\_ . Jeff Badet 3 18 4 --Stanley Williams 3 18 9 ------\_ ---3 Mikel Horton 18 5 ---Garrett Johnson 2 12 -4 ----\_ ---Jojo Kemp 2 12 9 ---C.J. Conrad 1 6 1 ---------Blake Bone 1 6 3 -Cory Johnson 1 6 1 -\_ -. -\_ Miles Butler 4-5 4-5 --4 ---Denzil Ware 1 2 -1 \_ \_ -Total 24 12-14 21-23 - -1 203 --32 12-17 28-29 Opponents 1-2 1 1-1 260 --Punt Returns no. yds td lg yds td avg no. avg lg Ryan Timmons 8 59 7.4 0 19 9 72 8.0 0 19 Total 8 59 7.4 0 19 Opponents 15 198 13.2 1 84 **Kick Returns** no. yds avg td lg no. yds avg td lg 48 Sihiem King 362 20.1 48 18 362 20.1 18 0 0 83 41.5 J.D. Harmon 2 0 60 5 155 31.0 0 60 Ryan Timmons 5 5.0 0 5 3 43 14.3 0 35 1 Alexander Montgomery 1 16 16.0 0 1 0 16 16 16.0 16 Total 22 466 21.2 0 60 Opponents 29 684 23.6 1 100 Interceptions no. yds avg td lg no. yds avg td lg Chris Westry 1.5 2 3 1.5 0 3 2 3 0 3 J.D. Harmon 2 0 0.0 0 0 4 8 2.0 0 8 Khalid Henderson 2 2.5 0 0.0 0 0 0 1 5 5 Josh Forrest 1 0.0 4 39 0 0 0 71 17.8 1 Total 6 3 0.5 0 3 13 184 14.2 Opponents 0 53 **Fumble Returns** no. yds avg td lg no yds avg td lg Cory Johnson 1 77 77.0 1 77 1 77 77.0 1 77 Total 1 77 77.0 1 77 Opponents 2 38 19.0 0 24



#### 2015 Kentucky Football Kentucky Individual Season/Career Statistics (as of Nov 07, 2015) All games



#### SEASON

CAREER

All Purpose	g	rush	rcv	pr	kr	ir	total	avg/g	g	rush	rcv	pr	kr	ir	total	avg/g
Stanley Williams	7	563	52	0	0	0	615	87.9	17	1049	214	0	511	0	1774	104.4
Garrett Johnson	9	0	611	0	0	0	611	67.9	21	0	882	0	17	0	899	42.8
Dorian Baker	9	0	472	0	0	0	472	52.4	19	0	671	0	0	0	671	35.3
Sihiem King	9	36	4	0	362	0	402	44.7	9	36	4	0	362	0	402	44.7
Jeff Badet	9	0	342	0	0	0	342	38.0	19	0	627	0	0	0	627	33.0
Mikel Horton	9	249	88	0	0	0	337	37.4	21	555	82	0	0	0	637	30.3
Jojo Kemp	9	323	12	0	0	0	335	37.2	32	1128	80	0	0	0	1208	37.8
Blake Bone	9	0	186	0	0	0	186	20.7	20	0	380	0	0	0	380	19.0
Ryan Timmons	9	1	86	59	5	0	151	16.8	33	83	960	72	43	0	1158	35.1
C.J. Conrad	9	0	139	0	0	0	139	15.4	9	0	139	0	0	0	139	15.4
J.D. Harmon	9	0	0	0	83	0	83	9.2	33	0	0	0	155	8	163	4.9
Charles Walker	9	0	52	0	0	0	52	5.8	21	0	56	0	0	0	56	2.7
Patrick Towles	9	40	1	0	0	0	41	4.6	26	329	12	0	0	0	341	13.1
Alexander Montg	8	0	18	0	16	0	34	4.2	8	0	18	0	16	0	34	4.2
Drew Barker	2	20	0	0	0	0	20	10.0	2	20	0	0	0	0	20	10.0
Chris Westry	9	0	0	0	0	3	3	0.3	9	0	0	0	0	3	3	0.3
T.V. Williams	3	0	-5	0	0	0	-5	-1.7	8	17	59	0	0	0	76	9.5
Team	2	-10	0	0	0	0	-10	-5.0								
Total	9	1222	2058	59	466	3	3808	423.1								
Opponents	9	1758	1949	198	684	184	4773	530.3								
Field Cools		_		مرما له	a hllu	J					lana	لمالط				
Field Goals			att goo 4 1						att 41	<b>good</b> 33	long 54	blkd 0				
Austin MacGinnis			4 1			2			41	33	54	0				
Total						)										
Opponents		I	7 1	2 5	Ζ.	2										
Punting				no.	yds a	vg lg	blk		no.	yds	avg lg	blk				
Landon Foster				45 1		).3 53				10047	41.9 60					
Bryan Kirshe				1	31 31				1	31	31.0 31					
Total				46 1						0.	0.10 0.	0				
Opponents					605 41											
oppononio				0, 1	000 1	.2 00	Ū									
Kickoffs		no.		vg tb	ob				no.	yds	avg tb					
Austin MacGinnis				3.0 14	0				97	5850	60.3 39	1				
Miles Butler		13	767 59	9.0 0	0				13	767	59.0 C	0				
Total			2656 6		0											
Opponents		52 3	3211 6	1.8 28	0											

#### 2015 Kentucky Football Kentucky Individual Season/Career Statistics (as of Nov 07, 2015) All games

#### SEASON STATISTICS

CAREER STATISTICS

DEFENSIVE LEADERS	GP	Solo	Ast	Total	TFL	Sacks	Int	PBU	FR	FF	Blk	GP	Solo	Ast	Total	TFL	Sacks	Int	PBU	FR	FF 1	Blk
45 Josh Forrest	9	30	46	76	5.5	3.5	1	 5		1		42	108	107	215	15.0	4.5	4			2	2
15 Marcus McWilson	9	29	34	63	1.5	1.0	-	2	:	1	•	29	49	54	103	4.5	1.5	3	3	1	1	4
67 Cory Johnson	8	18	33	51	4.5	2.0	•	1	1	1	1	20	22	39	61	8.5	4.5	5	2	1	2	1
1 A.J. Stamps	9	27	22	49	0.5	2.0	•	7	-	-	-	21	68	37	105	1.5	1.5	4	12	-	2	-
22 Khalid Henderson	8	28	21	49	5.0	1.0	1	-	•	:	•	44	93	86	179	11.5	2.0	2	4	3	3	•
33 Ryan Flannigan	6	17	24	41	0.0		-	2	•	•	•	18	45	53	98	1.5	0.5	-	3		Š	•
91 Farrington Huguenin	ĝ	15	19	34	1.0		•	2	1	•	1	45	39	38	77	2.0		•	3	2	•	2
35 Denzil Ware	9	17	14	31	5.0	1.0	•	-	-	1	-	9	17	14	31	5.0	1.0	•		-	1	-
21 Chris Westry	9	21	10	31	1.5	1.0	2	6		-		و	21	10	31	1.5	1.0	2	6		-	
47 Jabari Johnson	و	10	18	28	2.0	0.5	-					23	20	29	49	6.0	0.5	-		1		
24 Blake McClain	9	15	10	25	1.0			4		1		32	66	46	112	4.0	3.0		16	-	2	
6 Jason Hatcher	6	11	13	24	2.0	1.0		2		-		27	45	26	71	10.5	4.5		2			
27 Mike Edwards	9	15	9	24	1.0			1				9	15	9	24	1.0			1			
96 Regie Meant	7	12	10	22	1.5	1.0						18	21	19	40	3.5	3.0			1	1	
11 J.D. Harmon	9	8	13	21	0.0		2	2		1		33	42	32	74	2.0	•	4	6	1	3	•
69 Matt Elam	9	9	11	20	0.0							21	16	14	30	0.0	•		2			
90 Melvin Lewis	6	8	12	20	2.0	1.0						18	22	35	57	4.5	1.5				1	
16 Cody Quinn	9	13	5	18	1.0	•	•	2	1	•	•	41	74	31	105	2.5	•	•	16	1		•
29 Derrick Baity	9	10	4	14	1.0							9	10	4	14	1.0						
25 Darius West	7	6	3	9	0.0							7	6	3	9	0.0						
19 Joey Herrick	7	3	5	8	0.0						•	26	3	5	8	0.0						
5 Kendall Randolph	7	5	3	8	0.5				1		•	19	16	8	24	2.5	1.0		1	2	1	
34 Jordan Jones	6	2	6	8	0.0						•	6	2	6	8	0.0						
7 Daron Blaylock	9	1	6	7	0.0							42	22	23	45	0.0	•		2			
94 Courtney Miggins	8	1	5	6	0.5							8	1	5	6	0.5	•					
88 Charles Walker	9	4	1	5	0.0				•	•	•	21	6	2	8	0.0					•	
99 Adrian Middleton	3	2	2	4	0.0				•	•	•	4	2	2	4	0.0		•				
14 Patrick Towles	9	3	•	3	0.0				•	•	•	26	4		4	0.0		•				
9 Garrett Johnson	9	1	1	2	0.0		•		•	•	•	21	2	1	3	0.0		•	•	•	•	•
17 Alexander Montgomery	8	1	1	2	0.0	•	•		•	•	•	8	1	1	2	0.0	•	•	•		•	•
2 Dorian Baker	9	2	•	2	0.0	•	•	•	•	•	•	19	2	•	2	0.0	•	•	•	•	•	•
3 Fred Tiller	5	•	2	2	0.0	•	•	•	•	•	•	40	86	38	124	5.0	0.5	2	15	2	•	•
74 Cole Mosier	9	1	•	1	0.0	•	•	•	•	•	•	20	1	•	1	0.0	•	•	•	•	•	•
57 Zach Myers	9	•	1	1	0.0	•	•	•	•	•	•	13	•	1	1	0.0	•	•	•	•	•	•
59 Kelly Mason	9	1	•	1	0.0	•	•	•	1	•	•	44	3	3	6	0.0	•	•	•	1	•	•
98 Tymere Dubose	3	1	•	1	0.0	•	•	•	•	•	•	3	1	•	1	0.0	•	•	•	•	•	•
40 Nico Firios	3	1	•	1	0.0	•	•	•	•	•	•	3	1	•	1	0.0	•	•	•	•	•	•
41 Josh Allen	9	•	1	1	0.0	•	•	1	•	•	•	9	•	1	1	0.0	•	•	1	•	•	•
6 Blake Bone	9	1	•	1	0.0	•	•	•	•	•	•	20	2	•	2	0.0	•	•	•	•	•	•
3 Jojo Kemp	9	1	•	1	0.0	•	•	•	1	1	•	32	2	•	2	0.0	•	•	•	1	1	•
9 Landon Foster	9	•	1	1	0.0	•	•	•	•	•	•	45	2	1	3	0.0	•	•	•	•	•	•
Total	9	350	366	716	37	13	6	37	6	7	2											
Opponents	9	326	254	580	59	23	13	35	3	5	•											



**#14 Patrick Towles QB Jr.** | Three touchdown passes vs. ULL tying career high on 16 comp. for 257 yards ... 21 comp. at South Carolina, including 43-yard pass ... Rushing TDs vs. USC and Mizzou - 8 in his career ... 33-yard rush against Florida ... Great vs. MU with 22 comp. for 249 yards, including two passing TDs and one rushing TD ... Three TD passes and first 300+ yard game of season vs. EKU ... Season-high 359 yards vs. Auburn ... Rushing TD vs. MSU ... Threw and rushed for a score vs. Tennessee.

Game	C-A-I	Yds	TD	Long	Game	C-A-I	Yds	TD	Long	Passing Attempts: 45 at Florida, 2014
ULL*	16-34-1	257	3	37	UT*	16-33-1	184	1	39	Passing Completions: 29, 2x, last vs. EKU, 2015
USC*	21-29-1	192	0	43	UGA*	8-21-2	96	0	27	Passing Yards: 390 vs. Miss. State, 2014
UF*	8-24-2	126	0	45	VU					Passing Touchdowns: 3, 3x, last vs. EKU, 2015
MU*	22-27-0	249	2	35	CHAR					Passing Long: 83 vs. ULM, 2014
EKU*	29-42-2	329	3	40	UL					Career 300+ yard games: 5, last vs. Auburn, 2015
AU*	27-44-1	359	0	39	Season	170-296-12	2,011	9	45	Rushing Attempts: 23 vs. Miss. State, 2014
MSU*	23-42-2	218	0	22	Career	414-729-22	4,962	24	83	Rushing Yards: 76 vs. Miss. State, 2014
										Rushing Touchdowns: 2 vs. Miss. State, 2014



**#18 Boom Williams RB So.** | Team's leading rusher this season with 551 yards ... Career-long 75-yard rush on first play of game for TD vs. ULL ... Went over 100 yards at USC ... Three straight 100-yard games snapped vs. Florida where he had 80 yards on 16 carries ... Seven carries and 21 yards vs. MU ... Did not play vs EKU (coaches' decision) ... Fifth 100+ yd game vs. Auburn with career-high tying 2 TDs ... Great vs. MSU with 95 yards and season-long 14-yard reception ... Suffered an elbow injury vs. Tennessee and did not dress for the game at Georgia.

	2.									
Game	Att./Rec.	Yds	TD	Long	Game	Att./Rec.	Yds	TD	Long	Attempts: 18, 2x, last at Miss. State, 2015
ULL*	10/0	135/0	1/0	75/0	UT*	4/1	12/-1	0/0	7/-1	Yards Rushing: 135 vs. ULL, 2015
USC*	14/4	107/23	0/0	25/10	UGA		DNP			Rushing TDs: 2, 2x, last vs. Auburn, 2015
UF*	16/0	80/0	0/0	23/0	VU					Long Rush: 75 vs. ULL, 2015
MU*	7/4	21/7	0/0	11/7	CHAR					Receptions: 5 at Missouri, 2014
EKU		DNP			UL					Receiving Yards: 58 at Missouri, 2014
AU*	16/1	113/7	2/0	60/0	Season	85/12	563/52	3/0	75/14	Long Reception: 32 at Missouri, 2014
MSU*	18/2	95/16	0/0	25/14	Career (rush	) 159	1,049	8	75	Long Kick Return: 75 yards vs. ULM, 2014
					Career (rec)	29	214	1	32	Career 100+ rush games: 5 last vs. Auburn, 2015



**#4 Mikel Horton RB So.** | Game-winning 12-yard TD rush vs. ULL, running over would-be tackler to get into endzone ... Rushed twice for 20 yards and TD at USC before sustaining injury and missing second half ... Returned vs. UF and had nine carries for 21 yards ... Had four receptions for 51 yards vs. EKU ... Had a TD vs. Auburn ... Had a career game vs. Tennessee in relief of an injuried Boom Williams, setting career highs in carries (14) and yards (110) ... Made first career start at Georgia.

100	and the second s									
Game	Att.	Yds	TD	Long	Game	Att.	Yds	TD	Long	Attempts: 14 vs. Tennessee, 2016
ULL	6	28	1	12	UT	14	110	0	21	Yards: 110 vs. Tennessee, 2016
USC	2	20	1	12	UGA*	9	35	0	18	Rush TDs: 2 vs. UT Martin, 2014
UF	9	21	0	5	VU					Long Rush: 27 at Missouri, 2014
MU	6	11	0	6	CHAR					Receptions: 4 vs. EKU, 2015
EKU*	9	13	0	7	UL					Receiving Yards: 51 vs. EKU, 2015
AU	5	10	1	5	Season	61	249	3	21	Long Reception: 22 vs. EKU, 2015
MSU	1	2	0	2	Career	120	555	5	27	Career 100+ rush games: 1 last vs. Tennessee, 2015



**#3 Jojo Kemp RB Jr.** | Three rushes vs. ULL, including 32-yarder ... Off the bench for 78 yards and a TD vs. USC ... Key vs. MU with 13 carries for 66 yards, including 17-yard rush mostly in fourth quarter to help clinch win ... Went over 1,000 career rushing yards vs. MU ... Started vs. EKU with 46 rushing yards and a TD ... Led the team with 12 carries for 48 yards.

Game	Att./Rec.	Yds	TD	Long	Game A	Att./Rec.	Yds	TD	Long	Attempts: 17 vs. South Carolina, 2014
ULL	3/2	34/3	0/0	32/6	UT	4/0	24/0	0/0	13/0	Yards: 131 vs. South Carolina, 2014
USC	13/1	78/0	1/0	27/0	UGA	12/0	48/0	0/0	9/0	Rush TDs: 3 vs. South Carolina, 2014
UF	8/0	22/0	0/0	11/0	VU					Long Rush: 47 vs. Louisville, 2013
MU	13/0	66/0	0/0	17/0	CHAR					Receptions: 3 vs. Tennessee, 2013
EKU*	14/1	46/9	1/0	9/9	UL					Receiving Yards: 17 vs. Missouri, 2013
AU	5/0	3/0	0/0	4/0	Season	74/4	323/12	2/0	32/9	Long Reception: 18 vs. Missouri, 2013
MSU	2/0	2/0	0/0	3/0	Career (rush)	244	1,198	9	47	Career 100+ rush games: 1 last vs. South Carolina,
					Career (rec)	16	80	0	18	2014



**#10 Sihiem King RB Fr.** | Had three kickoff returns for 67 yards, including a 31-yard return vs. ULL ... First career rush at USC ... Two kickoff returns for 77 yards vs. Mizzou, including season-best 48 yarder ... Three carries for 31 yards at MSU, all new career highs.

A N										
Game	Att./KR	Yds	TD	Long	Game	Att./KR	Yds	TD	Long	Attempts: 3 at Miss. State, 2015
ULL	0/3	0/67	0/0	0/31	UT	0/3	0/45	0/0	0/21	Yards: 31 at Miss. State, 2015
USC	1/2	1/33	0/0	1/22	UGA	2/3	4/53	0/0	3/27	Rush TDs: n/a
UF	0/1	0/16	0/0	0/16	VU					Long Rush: n/a
MU	0/2	0/77	0/0	0/48	CHAR					Longest Kick Return: 48 vs. Mizzou, 2015
EKU	0/1	0/2	0/0	0/22	UL					
AU	0/1	0/18	0/0	0/18	Season	6	36	0	16	
MSU	3/2	31/31	0/0	16/20	Season (KR	18 (	362	0	48	



**#2 Dorian Baker WR So.** | Blocking has been key and evident on two UK TDs this season ... Three or more catches in all five games ... Great back-shoulder catch vs. Mizzou that extended a touchdown drive and had his first TD of season vs. Tigers as well ... 5 rec. vs. MU with 51 yards ... Career game vs. EKU with eight rec. for 86 yards and two TD - all career highs ... Caught game-tying and game-winning TD vs. EKU ... Since 2004, has the third-most receptions for a UK player through nine games, behind only Keenan Burton (2006) and Randall Cobb (2010).

1 A 1 A										
Game	Rec.	Yds	TD	Long	Game	Rec.	Yds	TD	Long	Receptions: 8 vs. EKU, 2015
ULL*	3	50	0	29	UT*	5	43	0	13	Receiving Yards: 86 vs. EKU, 2015
USC*	4	51	0	20	UGA*	3	31	0	19	Receiving TDs: 2 vs. EKU, 2015
UF*	4	38	0	20	VU					Long Reception: 33 vs. Ohio, 2014
MU*	5	51	1	25	CHAR					
EKU*	8	86	2	32	UL					
AU*	6	66	0	20	Season	45	472	3	32	
MSU*	7	56	0	14	Career	64	671	4	33	



**#6 Blake Bone WR So.** | Had 5-yard TD grab and 28-yard over-the-shoulder catch vs. ULL ... Career game vs. EKU with seven catches for 85 yards, including a 40-yard reception to set up a UK touchdown.

	A									
Game	Rec.	Yds	TD	Long	Game	Rec.	Yds	TD	Long	Receptions: 7 vs. EKU, 2015
ULL	3	34	1	28	UT	1	22	0	22	Receiving Yards: 85 vs. EKU, 2015
USC*	2	10	0	6	UGA	1	5	0	5	Receiving TDs: 1, three times, last vs. ULL, 2015
UF	0	0	0	0	VU					Long Reception: 40 vs. EKU, 2015
MU	1	5	0	5	CHAR					
EKU	7	85	0	40	UL					
AU	2	17	0	11	Season	18	186	1	40	
MSU	1	8	0	8	Career	32	380	3	40	



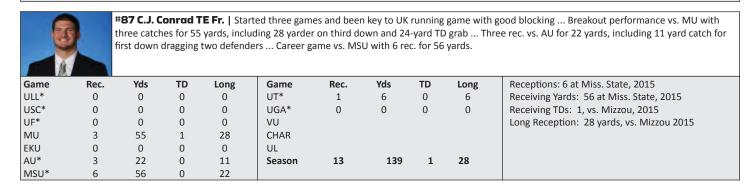
**#13 Jeff Badet WR So.** | TD vs. ULL with a 37-yard catch and run ... 43-yard catch that set up a TD late in first half vs. USC ... 45-yard catch against Florida ... Four catches for 59 yards vs. EKU, including 36-yard TD grab to tie game ... Season-best five rec. vs. Auburn for season-best 67 yards ... Averaging 17.3 yards per reception, with four catches of 36+ yards this season.

Game	Rec.	Yds	TD	Long	Game	Rec.	Yds	TD	Long	Receptions: 6 vs. Tennessee, 2013
ULL	1	37	1	37	UT*	3	29	0	15	Receiving Yards: 80 vs. Miami (OH), 2013
USC	4	62	0	43	UGA*	1	16	0	16	Receiving TDs: 1, 3x, last vs. EKU, 2015
UF*	1	45	0	45	VU					Long Reception: 56 vs. Miami (OH), 2013
MU*	1	7	0	7	CHAR					
EKU*	4	59	1	36	UL					
AU*	5	67	0	27	Season	23	342	3	45	
MSU*	3	19	0	11	Career	45	627	4	56	



**#1 Ryan Timmons WR Jr.** | One catch vs. ULL, a 36-yarder ... One catch for 20 yards vs. UF ... Career long punt return vs. EKU for 19 yards, setting up the game-tying touchdown late in the fourth quarter.

4	N I									
Game	Rec./PR	Yds	TD	Long	Game	Rec./PR	Yds	TD	Long	Receptions: 10 vs. Ohio, 2014
ULL	1/1	36/16	0/0	36/16	UT	2/1	16/-1	0/0	13/-1	Receiving Yards: 114 vs. Miss. State, 2014
USC	1/0	2/0	0/0	2/0	UGA	0/2	0/7	0/0	0/12	Receiving TDs: 1, 4x, last vs. S. Carolina, 2014
UF	1/2	20/9	0/0	20/7	VU					Long Reception: 56 vs. UT Martin, 2014
MU	1/1	4/9	0/0	4/9	CHAR					Rush Attempts: 4 vs. Miami (Ohio), 2013
EKU	0/1	0/19	0/0	0/19	UL					Yards Rushing: 37 vs. Miami (Ohio), 2013
AU	0/0	0/0	0/0	0/0	Season	7/8	86/59	0/0	36/19	Long Rush: 33 vs. Western Kentucky, 2013
MSU	1/0	8/0	0/0	8/0	Career	82	944	4	56	Longest Punt Return: 19 vs. EKU, 2015
					Career (PR)	9	72	0	19	





**#9 Garrett Johnson WR So.** | UK's leading WR vs. ULL with 5 rec. for 85 yards and a 35-yard TD ... Also had 4 rec. at USC for 39 yards ... One rec. for 10 yards against Gators ... Led UK vs. MU with 6 catches for 119 yards, including 35-yarder, the second 100-yard receiving game of his career ... Made several big catches in long-yardage situations vs. MU ... Great vs. Auburn with 9 rec, for 160 yards - all career highs ... Five catches for 74 yards vs. MSU.

Game	Rec.	Yds	TD	Long	Game	Rec.	Yds	TD	Long	Receptions: 9 vs. Auburn, 2015
ULL*	5	85	1	35	UT*	2	50	1	39	Receiving Yards: 160 vs. Auburn, 2015
USC	4	39	0	19	UGA*	3	49	0	27	Receiving TDs: 2 at Florida, 2014
UF*	1	10	0	10	VU					Long Reception: 60 at Florida, 2014
MU*	6	119	0	35	CHAR					Career 100-yards games: 3, last vs. Auburn, 2015
EKU*	3	25	0	9	UL					
AU*	9	160	0	39	Season	38	611	2	39	
MSU*	5	74	0	19	Career	60	882	4	60	



**#19 Joey Herrick WR Sr.** | Received a scholarship from Coach Stoops during fall camp after coming to UK as a walk-on ... Suffered a bone bruise vs. Tennessee and missed the game at Georgia ... Has been a vital perfomer on special teams in punt and kickoff coverage and return.

0										
Game	Rec.	Yds	TD	Long	Game	Rec.	Yds	TD	Long	Receptions: 2, three times, last at Louisville, 2014
ULL	0	0	0	0	UT	0	0	0	0	Receiving Yards: 59, at Louisville, 2014
USC	0	0	0	0	UGA		DNP			Long Reception: 42, at Louisville, 2014
UF	0	0	0	0	VU					
MU	0	0	0	0	CHAR					
EKU	0	0	0	0	UL					
AU	0	0	0	0	Season	0	0	0	0	
MSU	0	0	0	0	Career	11	138	0	42	



**#88 Charles Walker WR So.** | Two catches on the year, both of which have been key catches on crucial fourth-quarter scoring drives ... Has been a key contributer on special teams, appearing in kickoff and punt coverage and return ... Has five tackles on the year.

R										
Game	Rec.	Yds	TD	Long	Game	Rec.	Yds	TD	Long	Receptions: 1, 4x times, last vs. Auburn, 2015
ULL	1	12	0	12	UT	0	0	0	0	Receiving Yards: 20, 3x, last vs. Auburn, 2015
USC	0	0	0	0	UGA	0	0	0	0	Long Reception: 20 vs. Auburn, 2015
UF	0	0	0	0	VU					
MU*	0	0	0	0	CHAR					
EKU	1	12	0	12	UL					
AU	1	20	0	20	Season	4	52	0	20	
MSU	1	8	0	8	Career	5	56	0	20	



**#45 Josh Forrest LB Sr.** | Leads team in tackles with 49 and PBU with five ... Strong start to season with 15 tackles, three PBU, one INT and one sack vs. ULL ... Dominated final possession vs. ULL, making 3 tackles, breaking up two passes and ending game with INT ... Key PBU vs. USC to force Gamecocks to kick field goal deep in redzone ... Eight stops vs. Florida ... Two TFL, one sack and nine stops vs. MU ... Second double-figure tackle game vs. EKU with 10, adding a sack, fumble caused and PBU ... QBH vs. Auburn ... A sack and 6 stops vs. MSU.

1 A A																
Game	TKL	Sack/Y	TFL/Y	FC	FR	INT	QBH	Game	TKL	Sack/Y	TFL/Y	FC	FR	INT	QBH	Total tackles: 20 at Tennessee, 2014
ULL*	15	1/1	1/1	0	0	1	0	UT*	2	0/0	1/0	0	0	0	0	Tackles for loss: 2.5 vs. ULM, 2014
USC*	7	0/0	0/0	0	0	0	0	UGA*	10	0/0	1/6	0	0	0	0	Interceptions: 1, 4x, last vs. ULL, 2015
UF*	8	0/0	0/0	0	0	0	0	VU								Sacks: 1, 2x, last vs. Mizzou, 2015
MU*	9	0.5/8	1/9	0	0	0	0	CHAR								Pass breakups: 3 vs. ULL, 2015
EKU*	10	1/8	1/8	1	0	0	0	UL								
AU*	9	0/0	0/0	0	0	0	1	Season	76	3.5/20	5.5/27	1	0	1	2	
MSU*	6	1/3	1/3	0	0	0	1	Career	215	4.5/23	15/57	2	0	4	4	



**#22 Khalid Henderson LB Sr.** | Played well to start the season, including career-best 12 stops at South Carolina, including a QBH and TFL .... Caused fumble on two-point conversion try that UK returned for a defensive PAT ... Had nine stops in opener vs. ULL and vs. UF ... Half TFL and four stops vs. Auburn.

	20 A															
Game	TKL	Sack/Y	TFL/Y	FC	FR	INT	QBH	Game	TKL	Sack/Y	TFL/Y	FC	FR	INT	QBH	Total tackles: 12 at South Carolina, 2015
ULL*	9	1/8	1/8	0	0	0	1	UT	4	0/0	2/4	0	0	1	0	Sacks: 1, twice, last vs. ULL, 2015
USC*	12	0/0	1/1	0	0	0	1	UGA	9	0/0	0/0	0	0	0	0	Tackles for loss: 2 vs. Tennessee, 2015
UF*	9	0/0	0/0	0	0	0	0	VU								Interceptions: 1 vs. Tennessee, 2015
MU			DNP					CHAR								
EKU	1	0/0	0/0	0	0	0	0	UL								
AU	4	0/0	0.5/0	0	0	0	0	Season	49	1/8	5.0/13	0	0	1	2	
MSU	2	0/0	0.5/0	0	0	0	0	Career	179	2/13	11.5/27	3	3	2	2	



**#33 Ryan Flannigan LB Sr.** | Missed first three games due to injury ... Shined in his return with eight stops, two PBUs and one quarterback hurry in win over MU ... Had season-best 11 tackles vs. EKU ... Five stops vs. Auburn and four vs. MSU.

Game	TKL	Sack/Y	TFL/Y	FC	FR	INT	QBH	Game	TKL	Sack/Y	TFL/Y	FC	FR	INT	QBH	Total tackles: 12 at Tennessee, 2014
ULL			DNP					UT*	5	0/0	0/0	0	0	0	0	Sacks: 0.5 vs. Ohio, 2014
USC			DNP					UGA*	8	0/0	0/0	0	0	0	0	Tackles for loss: 1 at Missouri, 2014
UF			DNP					VU								
MU*	8	0/0	0/0	0	0	0	1	CHAR								
EKU*	11	0/0	0/0	0	0	0	0	UL								
AU*	5	0/0	0/0	0	0	0	0	Season	41	0/0	0/0	0	0	0	1	
MSU*	4	0/0	0/0	0	0	0	0	Career	98	0.5/5	1.5/8	0	0	0	1	



**#34 Jordan Jones LB Fr.** | Missed time during camp with illness but returned and played well vs. ULL with three tackles ... Two stops vs. Mizzou and three vs. EKU.

Game	TKL	Sack/Y	TFL/Y	FC	FR	INT	QBH	Game	TKL	Sack/Y	TFL/Y	FC	FR	INT	QBH	Total tackles: 3, 2x, last vs. EKU, 2015
ULL	3	0/0	0/0	0	0	0	0	UT	0	0/0	0/0	0	0	0	0	Sacks: n/a
USC	0	0/0	0/0	0	0	0	0	UGA	0	0/0	0/0	0	0	0	0	Tackles for loss: n/a
UF	0	0/0	0/0	0	0	0	0	VU								
MU	2	0/0	0/0	0	0	0	0	CHAR								
EKU	3	0/0	0/0	0	0	0	0	UL								
AU			DNP					Season	8	0/0	0/0	0	0	0	0	
MSU			DNP													

		#4	40 Nico	o Fir	ios	LB Fi	:   First (	game action	n vs. l	JLL with o	one tack	le.				
Game	TKL	Sack/Y	TFL/Y	FC	FR	INT	QBH	Game	TKL	Sack/Y	TFL/Y	FC	FR	INT	QBH	Total tackles: 1 vs. ULL, 2015
ULL	1	0/0	0/0	0	0	0	0	UT			DNP					Sacks: n/a
USC	0	0/0	0/0	0	0	0	0	UGA			DNP					Tackles for loss: n/a
UF			DNP					VU								
MU			DNP					CHAR								
EKU			DNP					UL								
AU			DNP					Season	1	0/0	0/0	0	0	0	0	
MSU			DNP													



**#90 Melvin Lewis DT Sr.** | Key TFL in 4th qtr. vs. ULL that ended drive and allowed UK game-winning scoring drive late in game ... Tied career-high with 9 stops ... Had a sack at South Carolina ... Two stops vs. Mizzou, including a key tackle on third down vs. MU to force a field goal ... Did not start vs. EKU but had five stops ... Missed second half vs. Auburn with lower leg injury and will miss remainder of regular season.

Game	TKL	Sack/Y	TFL/Y	FC	FR	INT	QBH	Game	TKL	Sack/Y	TFL/Y	FC	FR	INT	QBH	Total tackles: 9, twice, last vs. ULL, 2015
ULL*	9	0/0	1/3	0	0	0	0	UT			DNP					Tackles for loss: 1, 4x, last at S. Carolina, 2015
USC*	1	1/5	1/5	0	0	0	0	UGA			DNP					Sacks: 1 at South Carolina, 2015
UF*	0	0/0	0/0	0	0	0	0	VU								
MU*	2	0/0	0/0	0	0	0	0	CHAR								
EKU	5	0/0	0/0	0	0	0	0	UL								
AU*	3	0/0	0/0	0	0	0	0	Season	20	1/5	2/8	0	0	0	0	
MSU			DNP					Career	57	1.5/7	4.5/14	1	0	0	0	



**#69 Matt Elam NG So.** | Career-best six tackles vs. ULL ... Had two stops against EKU ... Had six stops vs. Auburn, filling in for Lewis ... First start vs. Miss. State with one stop.

	2 1															
Game	TKL	Sack/Y	TFL/Y	FC	FR	INT	QBH	Game	TKL	Sack/Y	TFL/Y	FC	FR	INT	QBH	Total tackles: 6, 2x, last vs. Auburn, 2015
ULL	6	0/0	0/0	0	0	0	0	UT*	2	0/0	0/0	0	0	0	0	Tackles for loss: n/a
USC	0	0/0	0/0	0	0	0	0	UGA	3	0/0	0/0	0	0	0	0	Sacks: n/a
UF	0	0/0	0/0	0	0	0	0	VU								
MU	0	0/0	0/0	0	0	0	0	CHAR								
EKU	2	0/0	0/0	0	0	0	0	UL								
AU	6	0/0	0/0	0	0	0	0	Season	20	0/0	0/0	0	0	0	0	
MSU*	1	0/0	0/0	0	0	0	0	Career	30	0/0	0/0	0	0	0	0	



**#91 Farrington Huguenin DE Sr.** | Two tackles vs. ULL plus a pass breakup ... Career-best five stops at South Carolina and broke that with seven vs. UF, including a TFL ... Two stops vs. Mizzou ... Six tackles and a fumble recovery vs. EKU ... Three stops and a PBU vs. Auburn ... Five stops vs. MSU ... Has served as a team captain for the Tennessee and Georgia games, a first time honor in his career.

Game	TKL	Sack/Y	TFL/Y	FC	FR	INT	QBH	Game	TKL	Sack/Y	TFL/Y	FC	FR	INT	QBH	Total tackles: 7 vs. Florida, 2015
ULL*	2	0/0	0/0	0	0	0	0	UT*	0	0/0	0/0	0	0	0	0	Tackles for loss: 1, twice, last vs. Florida, 2015
USC*	5	0/0	0/0	0	0	0	1	UGA*	4	0/0	0/0	0	0	0	0	Sacks: n/a
UF*	7	0/0	1/9	0	0	0	0	VU								
MU*	2	0/0	0/0	0	0	0	0	CHAR								
EKU*	6	0/0	0/0	0	1	0	0	UL								
AU*	3	0/0	0/0	0	0	0	0	Season	34	0/0	1/9	0	1	0	1	
MSU*	5	0/0	0/0	0	0	0	0	Career	77	0/0	2/11	0	2	0	5	



**#35 Denzil Ware DE/LB, Fr.** | Seven tackles and TFL in first game action ... Returned fumble on PAT try 98 yards for two key points late vs. USC ... Three stops and a fumble caused vs. UF ... Five stops vs. MU with two TFL and one sack and one PBU ... Three stops vs. EKU ... Six stops and half TFL vs. MSU.

Game	TKL	Sack/Y	TFL/Y	FC	FR	INT	QBH	Game	TKL	Sack/Y	TFL/Y	FC	FR	INT	QBH	Total tackles: 7 vs. ULL, 2015
ULL*	7	0/0	1/3	0	0	0	0	UT*	4	0/0	1/2	0	0	0	0	Tackles for loss: 2 vs. Mizzou, 2015
USC*	0	0/0	0/0	0	0	0	1	UGA*	3	0/0	0.5/1	0	0	0	0	Sacks: 1 vs. Mizzou, 2015
UF*	3	0/0	0/0	1	0	0	0	VU								
MU*	5	1/4	2/5	0	0	0	1	CHAR								
EKU*	3	0/0	0/0	0	0	0	0	UL								
AU	0	0/0	0/0	0	0	0	0	Season	31	1/4	5/12	1	0	0	2	
MSU*	6	0/0	0.5/1	0	0	0	0									



**#6 Jason Hatcher DE/LB Jr.** | Did not play first two games but returned vs. UF with two tackles ... Great vs. Mizzou with eight stops, one TFL, one PBU and one QB hurry ... Career-high seven tackles vs. EKU with 0.5 TFL ... Seven stops, including sack against Auburn ... Did not play vs. MSU due to injury.

Game	TKL	Sack/Y	TFL/Y	FC	FR	INT	QBH	Game	TKL	Sack/Y	TFL/Y	FC	FR	INT	QBH	Total tackles: 7 vs. EKU, 2015
ULL			DNP					UT	0	0/0	0/0	0	0	0	0	Sacks: 1, 3x, last at Florida, 2014
USC			DNP					UGA			DNP					Tackles for loss: 2.5 vs. Ohio, 2014
UF	2	0/0	0/0	0	0	0	0	VU								
MU*	8	0/0	0.5/1	0	0	0	1	CHAR								
EKU*	7	0/0	0.5/1	0	0	0	0	UL								
AU*	7	1/12	1/12	0	0	0	0	Season	24	1/12	2/14	0	0	0	1	
MSU			DNP					Career	71	4.5/34	10.5/48	0	0	0	5	



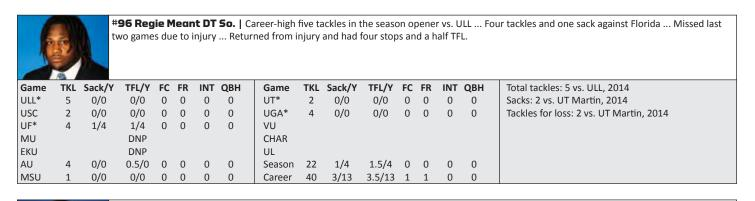
**#67 Cory "C.J." Johnson DT Sr. |** Started vs. USC with a tackle ... Great game vs. UF with six tackles, including half sack and blocked a field goal ... Career-best night vs. Mizzou with 11 tackles and one sack, but topped that vs. EKU with 19 tackles - most tackles by a UK DL with records back to 1992 ... Also had 2.5 TFL, one sack and a QBH vs. EKU ... Ended EKU game with 4th-down sack in OT ... Led UK with 8 stops at MSU ... Picked up a fumble on a QB sack vs. Tennessee and rumbled 77 yards for a touchdown to give UK the lead.

Game	TKL	Sack/Y	TFL/Y	FC	FR	INT	QBH	Game	TKL	Sack/Y	TFL/Y	FC	FR	INT	QBH	Total tackles: 19 vs. EKU, 2015
ULL			DNP					UT*	3	0/0	1/5	1	1	0	0	Sacks: 2 vs. ULM, 2014
USC*	1	0/0	0/0	0	0	0	0	UGA*	2	0/0	0/0	0	0	0	0	Tackles for loss: 2.5 vs. EKU, 2015
UF*	6	0/0	1/2	0	0	0	0	VU								Blocked FG: 1 vs. Florida, 2015
MU*	11	1/7	0/0	0	0	0	0	CHAR								
EKU*	19	1/8	2.5/9	0	0	0	1	UL								
AU*	1	0/0	0/0	0	0	0	0	Season	51	2/15	4.5/16	1	1	0	1	
MSU*	8	0/0	0/0	0	0	0	0	Career	61	4.5/26	8.5/37	2	1	0	4	



**#47 Jabari Johnson DE/LB Sr.** | Career-high seven tackles and 0.5 TFL vs. ULL ... Added a TFL at South Carolina ... First career sack against Florida with four tackles ... Started vs. Auburn and had five tackles ... Set a new career high with eight tackles at Georgia.

Game	TKL	Sack/Y	TFL/Y	FC	FR	INT	QBH	Game	TKL	Sack/Y	TFL/Y	FC	FR	INT	QBH	Total tackles: 8 at Georgia, 2015
ULL*	7	0/0	0.5/6	0	0	0	0	UT	0	0/0	0/0	0	0	0	0	Tackles for loss: 1.5 vs. Miss. State, 2014
USC	3	0/0	0/0	0	0	0	0	UGA	8	0/0	0/0	0	0	0	0	Sacks: 0.5 vs. Florida, 2015
UF*	4	0.5/2	0.5/2	0	0	0	0	VU								
MU	0	0/0	0/0	0	0	0	0	CHAR								
EKU	1	0/0	1/12	0	0	0	0	UL								
AU*	5	0/0	0/0	0	0	0	0	Season	28	0.5/2	2.0/20	0	0	0	0	
MSU	0	0/0	0/0	0	0	0	0	Career	49	0.5/2	5.0/13	0	1	0	0	





**#24 Blake McClain DB Jr.** | Four tackles and a TFL at South Carolina in Kentucky's Nickel package ... Had three stops vs. Florida and three vs. MU with a pass breakup ... Season-best five stops vs. EKU and four vs. Auburn ... Four stops vs. MSU with two PBU.

	6 A															
Game	TKL	Sack/Y	TFL/Y	PBU	FR	INT	QBH	Game	TKL	Sack/Y	TFL/Y	PBU	FR	INT	QBH	Total tackles: 12 vs. Georgia, 2013
ULL	0	0/0	0/0	0	0	0	0	UT	0	0/0	0/0	1	0	0	0	Sacks: 1, 3x, last at Louisville, 2014
USC*	4	0/0	1/1	0	0	0	0	UGA*	2	0/0	0/0	0	0	0	0	Tackles for loss: 1, 4x, last at S. Carolina, 2015
UF*	3	0/0	0/0	0	0	0	0	VU								Interceptions: n/a
MU*	3	0/0	0/0	1	0	0	0	CHAR								
EKU*	5	0/0	0/0	0	0	0	0	UL								
AU*	4	0/0	0/0	0	0	0	0	Season	25	0/0	1/1	4	0	0	0	
MSU*	4	0/0	0/0	2	0	0	0	Career	112	3/25	4/26	16	0	0	3	



**#15 Marcus McWilson S Jr.** | Seven tackles and a QBH in the opener ... Seven stops vs. Florida, including a tackle at the goal-line to force a fourth down ... Three stops and a PBU vs. Mizzou ... Six or more tackles in three games, including six vs. EKU ... Led UK in tackles vs. Auburn with 10 - second 10+ tackle game ... Six stops vs. MSU ... Had a career game vs. Tennessee, totaling a career-high equaling 10 tackles, a fumble-forcing sack that led to a 77 yard fumble return for a TD, two tackles for a loss, a pass break-ups and one QB hurry.

Game	TKL	Sack/Y	TFL/Y	PBU	FR	INT	QBH	Game	TKL	Sack/Y	TFL/Y	PBU	FR	INT	QBH	Total tackles: 10, 3x, last vs. Tennessee, 2015
ULL*	7	0/0	0/0	0	0	0	1	UT*	10	1/7	2/8	1	0	0	0	Tackles for loss: 2 vs. Tennessee, 2015
USC*	5	0/0	0/0	0	0	0	0	UGA*	9	0/0	0/0	0	0	0	0	Sacks: 1 vs. Tennessee
UF*	7	0/0	0/0	0	0	0	0	VU								Interceptions: 1, 3x, last at LSU, 2014
MU*	3	0/0	0/0	1	0	0	0	CHAR								PBU: 1, 3x, last vs. Tennessee, 2015
EKU*	6	0/0	0/0	0	0	0	0	UL								
AU*	10	0/0	0/0	0	0	0	0	Season	63	1/7	2/8	2	0	0	1	
MSU*	6	0/0	0/0	0	0	0	0	Career	103	1.5/13	5/18	2	1	3	1	



#11 J.D. Harmon CB Jr. | Had an INT and a fumble forced in opener vs. ULL ... Key open-field tackle on third down at USC that forced the Gamecocks to kick a field goal deep in UK's redzone ... INT vs. Florida with two tackles and a QBH ... Had a PBU vs. EKU with three tackles ... Two stops and a PBU vs. AU.

Game	TKL	Sack/Y	TFL/Y	PBU	FR	INT	QBH	Game	TKL	Sack/Y	TFL/Y	PBU	FR	INT	QBH	Total tackles: 7 vs. Missouri, 2012
ULL	6	0/0	0/0	0	0	1	0	UT	1	0/0	0/0	0	0	0	0	Tackles for loss: 2 vs. UT Martin, 2014
USC	2	0/0	0/0	0	0	0	0	UGA	3	0/0	0/0	0	0	0	0	Sacks: n/a
UF	2	0/0	0/0	0	0	1	0	VU								Interceptions: 2 vs. Missouri, 2012
MU	1	0/0	0/0	0	0	0	0	CHAR								PBU: 2 vs. Kent State, 2012
EKU	3	0/0	0/0	1	0	0	0	UL								
AU	2	0/0	0/0	1	0	0	0	Season	21	0/0	0/0	2	0	2	0	
MSU	1	0/0	0/0	0	0	0	0	Career	74	0/0	2/4	6	1	4	3	



AU

MSU

	<b>Y</b>															
Game	TKL	Sack/Y	TFL/Y	PBU	J FR	INT	QBH	Game	TKL	Sack/Y	TFL/Y	PBL	I FR	INT	QBH	Total tackles: 4 vs, UT Martin, 2014
ULL	3	0/0	0.5/6	0	0	0	0	UT	0	0/0	0/0	0	0	0	0	Tackles for loss: 1, twice, last vs. Miss. State, 2014
USC	0	0/0	0/0	0	0	0	0	UGA	0	0/0	0/0	0	1	0	0	Sacks: n/a
UF	0	0/0	0/0	0	0	0	0	VU								Interceptions: n/a
MU	0	0/0	0/0	0	0	0	0	CHAR								PBU: 1 vs. Tennessee, 2014
EKU	2	0/0	0/0	0	0	0	0	UL								

0.5/6 0 0 0 0

2.5/11 1 1 0 3

#5 Kendall Randolph DB So. | Three tackles and a 0.5 TFL vs. ULL ... Recovered a fumble at Georgia.

0/0

1/3

Season

Career

8

24



2

1

0/0

0/0

0/0


0/0

0 0 0 0

0 0 0 0

#1 A.J. Stamps S Sr. | Career-best nine tackles at South Carolina ... Has a PBU in five games ... Four stops vs. MU ... Had a pick-6 returned because of a pass interference penalty away from play ... Six stops vs. EKU with a PBU .. Five stops and a PBU vs. Auburn ... Had a team-high 11 tackles at Georgia.

Game	TKL	Sack/Y	TFL/Y	PBU	FR	INT	QBH	Game	TKL	Sack/Y	TFL/Y	PBU	FR	INT	QBH	Total tackles: 11 at Georgia, 2015
ULL*	4	0/0	0/0	1	0	0	0	UT	4	0/0	0/0	0	0	0	0	Tackles for loss: 1 vs. UT Martin, 2014
USC*	9	0/0	0/0	1	0	0	0	UGA	11	0/0	0.5/5	1	0	0	0	Sacks: n/a
UF*	2	0/0	0/0	1	0	0	0	VU								Interceptions: 1, 3x, last vs. South Carolina, 2014
MU*	4	0/0	0/0	0	0	0	0	CHAR								PBU: 2 vs. South Carolina, 2014
EKU*	6	0/0	0/0	1	0	0	0	UL								
AU*	5	0/0	0/0	1	0	0	0	Season	49	0/0	0.5/5	7	0	0	0	
MSU*	4	0/0	0/0	0	0	0	0	Career	105	0/0	1.5/8	12	0	4	1	



#21 Chris Westry CB Fr. | Great start to his career with four stops in a starting role vs. ULL ... Huge game vs. South Carolina with two tackles, including a sack, key pass breakup vs. Cooper in endzone and a 4th-quarter interception to seal Kentucky's win ... SEC Freshman of Week by league office after USC game, SEC Defensive Player of Week by CollegeSportsMadness.com ... Career-best five stops and a PBU vs. Mizzou ... Four stops and a PBU vs. EKU ... Season-high six stops, half TFL and PBU vs. Auburn ... Had a PBU and an INT vs. MSU - first time Dak Prescott had been intercepted this season.

Game	TKL	Sack/Y	TFL/Y	PBU	FR	INT	QBH	Game	TKL	Sack/Y	TFL/Y	PBU	FR	INT	QBH	Total tackles: 6 vs. Auburn, 2015
ULL*	4	0/0	0/0	0	0	0	0	UT*	1	0/0	0/0	0	0	0	0	Tackles for loss: 1 at South Carolina, 2015
USC*	2	1/8	1/8	1	0	1	1	UGA*	5	0/0	0/0	1	0	0	0	Sacks: 1 at South Carolina, 2015
UF*	1	0/0	0/0	0	0	0	0	VU								Interceptions: 1 at South Carolina, 2015
MU*	5	0/0	0/0	1	0	0	0	CHAR								PBU: 1, 4x, last vs. Auburn, 2015
EKU*	4	0/0	0/0	1	0	0	0	UL								
AU*	6	0/0	0.5/1	1	0	0	0	Season	31	1/8	1.5/9	6	0	2	1	
MSU*	3	0/0	0/0	1	0	1	0									



**#25 Darius West S Fr. |** Three stops in first career action, seeing time on special teams as well ... Two stops vs. EKU and Auburn ... Career high four stops vs. MSU.

	Y 1															
Game	TKL	Sack/Y	TFL/Y	PBU	FR	INT	QBH	Game	TKL	Sack/Y	TFL/Y	PBU	FR	INT	QBH	Total tackles: 4 at Miss. State, 2015
ULL	1	0/0	0/0	0	0	0	0	UT			DNP					Tackles for loss: n/a
USC	0	0/0	0/0	0	0	0	0	UGA			DNP					Sacks: n/a
UF	0	0/0	0/0	0	0	0	0	VU								Interceptions: n/a
MU	0	0/0	0/0	0	0	0	0	CHAR								
EKU	2	0/0	0/0	0	0	0	0	UL								
AU	2	0/0	0/0	0	0	0	0	Season	9	0/0	0/0	0	0	0	0	
MSU	4	0/0	0/0	0	0	0	0									



**#27 Mike Edwards S Fr.** | Has a tackle in three games this season ... Career game vs. MSU with seven tackles and one pass breakup ... Made first career start vs. Tennessee and totaled a career-high eight tackles ... Earned praise from Coach Mark Stoops entering the Georgia game, saying "Mike Edwards has earned the right to be out there almost every play."

Game	TKL	Sack/Y	TFL/Y	PBU	FR	INT	QBH	Game	TKL	Sack/Y	TFL/Y	PBU	FR	INT	QBH	Total tackles: 8 vs. Tennessee, 2015
ULL	1	0/0	0/0	0	0	0	0	UT*	8	0/0	1/3	0	0	0	0	Tackles for loss: 1 vs. Tennessee, 2015
USC	0	0/0	0/0	0	0	0	0	UGA*	6	0/0	0/0	0	0	0	0	Sacks: n/a
UF	0	0/0	0/0	0	0	0	0	VU								Interceptions: n/a
MU	0	0/0	0/0	0	0	0	0	CHAR								Pass Breakup: 1 at Miss. State, 2015
EKU	1	0/0	0/0	0	0	0	0	UL								
AU	1	0/0	0/0	0	0	0	0	Season	24	0/0	1/3	1	0	0	0	
MSU	7	0/0	0/0	1	0	0	0									

#### **KENTUCKY FOOTBALL SPECIAL TEAMS PLAYER NOTES**



**#9 Landon Foster P Sr.** | Four punts for a 45.5 average in the opener ... Had a 47-yard punt that pinned Gamecocks back inside 20 yard line late in 4th quarter ... Handling holding duties on field goals ... Good placement vs. MU, helping limit Tigers to average starting field position of 20-yard line ... Has six punts inside the 20-yard line this season ... Pinned MSU inside their own 20-yard line twice ... Member of the Ray Guy Award Candidate list and a semifinalist for the Wuerfell Trophy.

Game	Punts	Avg.	Long	Inside 20	Game	Punts	Avg.	Long	Inside 20	Punts: 8, 3x, last at Tennessee, 2014
ULL	4	45.5	52	0	UT	6	39.8	45	1	Single-game Avg: 50.7 avg vs. Kent State, 2012
USC	5	36.4	47	1	UGA	7	42.3	53	1	Long: 60 at Louisville, 2014
UF	5	40.2	45	2	VU					
MU	5	42.8	51	2	CHAR					
EKU	5	40.6	51	1	UL					
AU	4	35.8	42	0	Season	45	40.3	53	10	
MSU	4	28.2	47	2	Career	240	41.9	60	65	



**#99** Austin MacGinnis K So. | Hit a 44-yarder vs. ULL that was his 11th straight make which set a new school record ... Three field goals vs. Florida, including a season-long 45-yarder ... Did not play vs. EKU due to injury, returned vs. AU with two field goals made and three extra points, but did not handle kickoff duties ... Three field goals at Miss. State, including two from 40+

Game	FG Att.	Made	Miss	PAT	Points	Caree	r Fiel	d Goals	by Dist	ance				FG Attempted: 4, 3x, last at Miss. State, 2015
ULL	3	2	1	4-5	10				30-39		50+	Total	Long	Field Goals Made: 4 at Louisville, 2014
USC	1	1	0	3-3	6	2014	0-0	4-5	9-10	5-7	3-5	21-27	54	Long Field Goal: 54 at Tennessee, 2014**
UF	3	3	0	0-0	9	2015	0-0	5-5	3-3	4-6	0-0	12-14	48	Kickoffs: 10 vs. UT Martin, 2014
MU	0	0	0	3-3	3	Total	0-0	9-10	12-13	9-13	3-5	33-41	54	Touchbacks: 7 vs. UT Martin, 2014
EKU			DNP											Points: 16 at Louisville, 2014
AU	2	2	0	3-3	9	MacG	innis	Career	Kickoff	Statis	ics			Consecutive FG made: 11**
MSU	4	3	1	1-1	10	Year	GP	No.	Yards	Av	g.	ТВ	OB	Most points in season: 104, 2014**
UT	0	0	0	3-3	3	2014	12	67	3,961	59	.1	25	1	Most FG in a season: 21, 2014**
UGA	1	1	0	0-0	3	2015	8	30	1,889	63	.0	14	0	Most XP in a season without miss: 41, 2014**
VU						Total	19	97	5,850	60	.3	39	1	Most Touchbacks in a season: 25, 2014**
CHAR														** denotes school record
UL														
Season	13	11	2	14-15	47									
Career	40	32	8	55-55	151									

# 2015 KENTUCKY FOOTBALL DEPTH CHART (as of Mon. Nov. 9)

OFFENSE		DEFENSE	
_			
TE	87 C.J. Conrad, 6-5, 245, Fr-HS 86 Darryl Long, 6-4, 246, Fr-RS	DE	91 Farrington Huguenin, 6-4, 282, Sr-3L 94 Courtney Miggins, 6-5, 285, Jr-JC
LT	70 Jordan Swindle, 6-7, 309, Sr-3L		92 Alvonte Bell, 6-5, 260, Jr-JC
LI	74 Cole Mosier, 6-6, 335, So-1L	NG	69 Matt Elam, 6-7, 360, So-1L 99 Adrian Middleton, 6-3, 295, FrRS
LG	68 Nick Haynes, 6-5, 308, So-1L		55 Aurian Miduleton, 0-5, 255, 11-15
	75 Zach West, 6-4, 309, Sr-3L	DT	67 Cory Johnson, 6-3, 300, Sr-1L 96 Regie Meant, 6-4, 302, So-1L
С	72 Jon Toth, 6-5, 310, Jr-2L		
	57 Zach Myers, 6-3, 300, Jr-Sq	DE/LB	47 Jabari Johnson, 6-1, 272, Sr-2L 35 Denzil Ware, 6-2, 255, Fr-RS
RG	69 Ramsey Meyers, 6-4, 320, So-1L		
	74 Cole Mosier, 6-6, 335, So-1L 65 Jervontius "Bunchy" Stallings, 6-3, 335, Fr-RS	SLB	6 Jason Hatcher, 6-3, 252, Jr-2L 41 Josh Allen, 6-5, 210, FrHS
	os jervontius bunchy stannigs, o-s, sss, ri-ns		41 JUSH Allell, 0-5, 210, FI-FI5
RT	73 Kyle Meadows, 6-5, 298, So-1L	MLB	45 Josh Forrest, 6-3, 255, Sr-3L
	64 George Asafo-Adjei, 6-5, 325, Fr-HS		34 Jordan Jones, 6-2, 215, Fr-HS
WR	13 Jeff Badet, 6-0, 182, So-1L	WLB	22 Khalid Henderson, 6-1, 235, Sr-3L
	6 Blake Bone, 6-5, 208, So-1L	01	r 33 Ryan Flannigan, 6-2, 225, Sr-1L
	82 T.V. Williams, 5-10, 155, So-1L		34 Jordan Jones, 6-2, 215, Fr-HS
WR	2 Dorian Baker, 6-3, 208, So-1L	NICKEL	24 Blake McClain, 5-11, 195, Jr-2L
	9 Garrett Johnson, 5-11, 182, So-1L		5 Kendall Randolph, 6-0, 180, So-1L
WR	9 Garrett Johnson, 5-11, 182, So-1L	СВ	21 Chris Westry, 6-4, 185, Fr-HS
	1 Ryan Timmons, 5-10, 192, Jr-2L		11 J.D. Harmon, 6-2, 197, Jr-2L
	88 Charles Walker, 5-11, 203, So-1L		3 Fred Tiller, 6-0, 180, Sr-3L
QB	14 Patrick Towles, 6-5, 240, Jr-2L	S	15 Marcus McWilson, 6-0, 208, Jr-2L
	7 Drew Barker, 6-3, 225, Fr-RS		24 Blake McClain, 5-11, 195, Jr-2L
	12 Reese Phillips, 6-2, 225, So-1L	6	
FB	48 Will Tom Collins, 5-11, 238, Jr-Sq	S	27 Mike Edwards, 6-0, 200, Fr-RS 1 A.J. Stamps, 6-0, 205, Sr-1L
10	49 Tanner Fink, 6-2, 233, Jr-Sq		17.3. 500, 203, 51 12
		СВ	29 Derrick Baity, 6-3, 180, Fr-HS
RB	18 Stanley "Boom" Williams, 5-9, 196, So-1L		5 Kendall Randolph, 6-0, 180, So-1L
	or 4 Mikel Horton, 6-1, 226, So-1L 3 Jojo Kemp, 5-10, 200, Jr-2L	0	or 16 Cody Quinn, 5-10, 180, Sr-3L
	10 Sihiem King, 5-9, 172, Fr-HS		SPECIALISTS
		SNAP	59 Kelly Mason, 6-3, 235, Sr-3L

- HOL 12 Reese Phillips, 6-2, 225, So.-1L
- K 99 Austin MacGinnis, 5-10, 175, So-1L 95 Miles Butler, 5-9, 171, Fr-RS
- P 9 Landon Foster, 6-1, 178, Sr-3L 93 Bryan Kirshe, 6-0, 150, Fr-RS
- KOR 10 Sihiem King, 5-9, 172, Fr-HS 11 J.D. Harmon, 6-2, 197, Jr-2L 1 Ryan Timmons, 5-10, 192, Jr-2L 13 Jeff Badet, 6-0, 182, So-1L
- PR 1 Ryan Timmons, 5-10, 192, Jr-2L 82 T.V. Williams, 5-10, 155, So-1L