Louisville Basketball Quick Facts

Louisville Ba	Oitotbail	adion i doto
Location	Lou	isville, Ky. 40292
Founded / Enrolln	nent	1798 / 22,000
Nickname / Colors	s Cardina	ls / Red and Black
Conference		Atlantic Coast
Home Court	KFC Yun	n! Center (22,000)
President		r. James Ramsey
Vice President for	Athletics	Tom Jurich
Head Coach	Rick I	Pitino (UMass '74)
U of L Record		379-127 (15th yr.)
Overall Record		733-255 (31st yr.)
Asst. Coaches	Mike Balado	, Kenny Johnson,
		Ralph Willard
Dir. of Basketball		David Padgett
All-Time Record		66-885 (102nd yr.)
All-Time NCAA To	ournament R	ecord 75-42
(41	Appearance	es, 10 Final Fours,
Three NCAA Chan	npionships -	1980, 1986, 2013)
Importa	nt Phone Nu	ımbers
Athletics Office		(502) 852-5732
Basketball Office		(502) 852-6651
Sports Informatio	n Office	(502) 852-6581

2015-16 Schedule/Results

email: kenny@GoCards.com

SID - Kenny Klein, cell

Date		υμμυτιετίτ τν	I IIII (E I)
Novem	ıbeı	r	
Sun.	1	BELLARMINE ~ WAV	E W 71-55
Mon.	9	KENTUCKY WESLEYAN ~ WAV	E W 77-68
Fri.	13	SAMFORD ESPN	3 W 86-45
Tues.	17	HARTFORD + ESPN	3 W 87-52
Sat.	21	NORTH FLORIDA + ESPN	3 W 89-61
Tues.	24	ST. FRANCIS BROOKLYN + RSI	N W 85-41
Sat.	28	Saint Louis # ASN/WAV	E W 77-57

(502) 599-7865

Sat.	28	Saint Louis # ASN/WAVE	: W 77-57
Decen	nbei	r	
Wed.	2	at Michigan State * ESPN	L 67-71
Sat.	5	GRAND CANYON ESPN3	W 111-63
Sat.	12	EASTERN MICHIGAN RSN	W 86-53
Wed.	16	KENNESAW STATE ESPNU	J W 94-57
Sat.	19	WESTERN KENTUCKY ESPNU	J W 78-56
Tues.	22	UMKC!RSN	I W 75-47
Wed.	23	UTAH VALLEY! ESPNU	J W 98-68
Sat.	26	at Kentucky CBS	12:06 pm
Janua			
Sun.	3	WAKE FOREST ESPNU	J 8 p.m.
		at NC State ESPN/ESPN2	

mui.	- 1	at NO State Lot N/Lot NZ	<i>ι</i> μ.π.
Sun.	10	at ClemsonRSN	Noon
Thur.	14	PITTSBURGH ESPN/ESPN2	9 p.m.
Wed.	20	FLORIDA STATE ESPNU	9 p.m.
Sat.	23	at Georgia Tech ESPN/ESPN2	4 p.m.
Wed.	27	at Virginia Tech ACCN/WAVE	8 p.m.
Sat.	30	VIRGINIA CBS	1 pm.
Februa	ary		

- 1	NORTH CAROLINA	ESPN	7 p.m.
6	BOSTON COLLEGE	ACCN/WHAS	Noon
8	at Duke	ESPN	7 p.m.
13	at Notre Dame	ESPN/ESPN2	4 or 9 p.m.
17	SYRACUSE	ESPN/ESPN2	7 p.m.
20	DUKE	ESPN/ESPN2	Noon
24	at Pittsburgh	. ACCN/WAVE	8 p.m.
	6 8 13 17 20	6 BOSTON COLLEGE 8 at Duke	1 NORTH CAROLINA ESPN 6 BOSTON COLLEGE ACCN/WHAS 8 at Duke ESPN/ESPN2 13 at Notre Dame ESPN/ESPN2 17 SYRACUSE ESPN/ESPN2 20 DUKE ESPN/ESPN2 24 at Pittsburgh ACCN/WAVE

Sat. 27 at Miami ACCN/WHAS 2 p.m.

Sat. 12 Verizon Center, Washington, DC

* ACC/Big 10 Challenge, Louisville, KY ~ exhibition game
+ Brooklyn Hoops Holiday Invitational, Louisville, KY

Brooklyn Hoops Holiday Invitational, Eodisville, KY
Brooklyn Hoops Holiday Invitational, Brooklyn, NY
! Billy Minardi Classic, Louisville, KY





1980, 1986, 2013 NCAA Champions 🗆 10 NCAA Final Fours 🗆 41 NCAA Tournament Appearances

Sports Information • University of Louisville • Louisville, KY 40292 • www.GoCards.com Phone: (502) 852-6581 • Fax: (502) 852-7401 • email: kenny@GoCards.com • Twitter: @KKcards

Louisville Cardinals (11-1) vs. **Kentucky Wildcats** (9-2)



Wednesday, Dec. 26 ■ 12:06 p.m. ET ■ Rupp Arena ■ Lexington, Ky.

PROBABLE STARTING LINEUPS

Louisville (11-1)	Ht.	Wt.	Yr.	PPG	RPG	Hometown
F 0 Damion LEE	6-6	210	Gr.	17.3	4.3	Baltimore, Md.
F 13 Raymond SPALDING	6-10	210	Fr.	6.3	4.8	Louisville, Ky.
C 32 Chinanu ONUAKU	6-10	240	So.	9.5	7.5	Lanham, Md.
G 2 Quentin SNIDER	6-2	180	So.	10.1	2.5	Louisville, Ky.
G 3 Trey LEWIS	6-2	185	Gr.	14.7	4.1	Garfield Heights, Ohio
Kentucky (9-2)	Ht.	Wt.	Yr.	PPG	RPG	Hometown
Kentucky (9-2) F 1 Skal LABISSIERE	Ht. 6-11		Yr. Fr.	PPG 9.8		Hometown Port-au-Prince, Haiti
, ,			Fr.		3.6	
F 1 Skal LABISSIERE	6-11	225	Fr. Sr.	9.8 9.3	3.6 7.3	Port-au-Prince, Haiti
F 1 Skal LABISSIERE F 22 Alex POYTHRESS	6-11 6-8	225 230	Fr. Sr.	9.8 9.3 12.0	3.6 7.3 3.6	Port-au-Prince, Haiti Clarksville, Tenn.
F 1 Skal LABISSIERE F 22 Alex POYTHRESS G 3 Tyler ULIS	6-11 6-8 5-9	225 230 160	Fr. Sr. So.	9.8 9.3 12.0	3.6 7.3 3.6 5.6	Port-au-Prince, Haiti Clarksville, Tenn. Chicago, III.

Louisville plays its second true road game of the season the day after Christmas as the Cardinals face intrastate rival Kentucky in Lexington, Ky. on Saturday. Louisville beat Utah Valley 98-68 in its second game of the Billy Minardi Classic on Dec. 23 as Trey Lewis totaled 21 points, seven rebounds and hit 7-of-10 shots from the field. The Wildcats (9-2), ranked 11th in the USA Today poll and 12th by AP, fell 74-67 to Ohio State in the CBS Sports Classic on Dec. 19 in their last game as guard Jamal Murray scored a careerhigh 33 points. Kentucky had the week off prior to facing the Cardinals.

GAME FACTS

Site: Rupp Arena (23,500),

Lexington, Ky.

Television: CBS - Tom McCarthy, play-by-play; Bill Raftery, analyst; Dana Jacobson, reporter.

Radio: WKRD (790 AM) Paul Rogers, play-by-play; Bob Valvano, analyst (Sirius channel 83, XM 194) Series History: Kentucky leads 15-33 (8-12 in Louisville, 5-17 in Lexington,

2-4 neutral)

Last Meeting: UK 58, UofL 50
(Dec. 27, 2014 in KFC Yum! Center)

UofL National Ranking: 15th USA
Today, 16th Associated Press

Officials: Doug Shows,
Mike Roberts, Pat Adams

Next UofL Game: Jan. 3 vs.

Wake Forest, KFC Yum! Center, 8 p.m. ET (ESPNU) - ACC opener

CARD FILE

- Louisville's **134 victories** over the last five years are the **second-most wins in the nation** in that stretch. Louisville and Wichita State are the only schools in the nation to win 30 games in three of the last four seasons.
- UofL leads in the nation in scoring margin (+30.2), is second in rebounding margin (+14.9) and scoring defense (55.9), and is fifth in field goal percentage defense (352)
- UofL has a **26-3 record** during the month of December over the last four years, winning 14 of its last 16 in that month.
- Louisville is **sixth in the nation** in field goal percentage (.519). UofL has shot above 50 percent in nine of its 12 games. The Cards shot 50 percent or above on eight occasions all last season. UofL is 13th nationally in scoring (86.1 ppg).
- Louisville has opened with at least a 11-1 record through 12 games for the sixth straight season. The Cards have won at least 11 of their first 13 games each of the last five years (12-1 last year).
- UofL has an all-time 10-5 record vs. teams ranked No. 12 in the AP poll, winning seven of those last 10. UofL has won 27 of its last 50 against AP ranked foes.
- Louisville has a **60-33 record** over the last 10 years on its opponents' home court.
- Damion Lee has been the Cardinals' top scorer in eight of 12 games this season. He is among the ACC leaders in scoring (17.3, 5th), steals (1.8, 3rd) and free throw percentage (.891, 3rd).

■ About Kentucky — Louisville plays its second true road game of the season the day after Christmas as the Cardinals face intrastate rival Kentucky in Lexington, Ky. on Saturday. The Wildcats (9-2), ranked 11th in the

USA Today poll and 12th by AP, fell 74-67 to Ohio State in the CBS Sports Classic on Dec. 19 in their last game as guard Jamal Murray scored a career-high 33 points. Kentucky had the week off prior to facing the Cardinals. Kentucky has won 27 straight home games and is 61-1 against nonconference opponents in Rupp Arena in Coach John Calipari's seven seasons there.

Louisville trails the all-time series against Kentucky 15-33. UK has won seven of the last eight. The Wildcats hold a 24-11 advantage since the series resumed in 1983. Current UofL Coach Rick Pitino had a 6-2 record as the Wildcats' head coach in games against Louisville; and has a 5-11





Statistical Comparison

	UK	UofL
Record	. 9-2	11-1
Scoring Average	78.4	86.1
Points Allowed	65.6	55.9
Scoring Margin+	12.7 -	+30.2
FG Percentage	.471	.519
Opp. FG Percentage	.399	.352
3-Pt. Percentage	.297	.381
FT Percentage	.674	.680
Rebound Margin	+8.6 -	+14.9
Turnover Margin	+1.3	+4.8

record facing UK. The campuses are 78 miles apart, connected by Interstate 64.

Louisville fell 58-50 to the top-ranked Wildcats last season as the Cardinals made just 25.9 percent of its field goals, with Terry Rozier scoring 15 points to lead UofL.

The two teams have met in NCAA Tournament competition on six occasions, with Louisville winning twice. UofL won 80-68 in overtime in the 1983 Mideast Regional championship in Knoxville, Tenn. in a game labeled as the first "Dream Game." The two teams had not met in regular season play for 62 years before the current series was renewed in 1983; the rivals have met all 33 seasons since. UofL has a collective 83-67 all-time record against current members of the SEC.

■ Cards-Cats Ties — Louisville Coach Rick Pitino coached eight years at Kentucky (1989-97, 219-50 record), including guiding the Wildcats to the 1996 NCAA Championship and a 1997 national runner-up finish. A jersey hangs in his honor in Rupp Arena.

☐ UofL assistant coach Ralph Willard was associate head coach on Pitino's first staff at Kentucky in 1989-90 before leaving to become the head coach at Western Kentucky.

☐ Kentucky assistant coach Kenny Payne played at Louisville from 1985-89 and totaled 1,083 career points. He was a freshman on the Cardinals' 1986 NCAA Championship team. He averaged 14.5 points, 5.7 rebounds and shot 50.8 percent from the field as a senior. He had 10 points and five rebounds against UK his junior year (12/12/87) and totaled 16 points and five rebounds as a senior (12/31/88).

☐ UofL equipment manager Vinny Tatum was a student manager at UK under Pitino for four years (1990-93).

☐ UofL Director of Player Development Wayne Turner helped Kentucky win the 1996 and 1998 national titles in his four seasons there (1995-99). UK's career leader in steals (238), Turner worked on UK's staff in 2010-11 while completing his undergraduate degree. He had 11 points, four assists and two steals vs. Louisville as a senior in 1998-99.

☐ Louisville began its run to the 2013 NCAA Championship in Kentucky's Rupp Arena, beating North Carolina A&T 79-48 in the second round and Colorado State 82-56 in the third round.

2015-16 University of Kentucky Wildcats Men's Basketball Roster

No. Name	Pos.	Yr.	Ht.	Wt.	Hometown (Previous School)
00 Marcus Lee	F	Jr.	6-9	224	Antioch, Calif. / Deer Valley
 Skal Labissiere 	F	Fr.	6-11	225	Port-au-Prince, Haiti / Lausanne Collegiate School
3 Tyler Ulis	G	So.	5-9	160	Chicago, III. / Marian Catholic
4 Charles Matthews	G	Fr.	6-6	189	Chicago, III. / St. Rita High School
10 Jonny David	G	Fr.	6-2	175	Pittsburgh, Pa. / Mt. Lebanon
11 Mychal Mulder	G	Jr.	6-4	185	Windsor, Canada / Vincennes University
13 Isaiah Briscoe	G	Fr.	6-3	202	Newark, N.J. / Roselle Catholic
15 Isaac Humphries	F	Fr.	7-0	260	Sydney, Australia / La Lumiere School
22 Alex Poythress	F	Sr.	6-8	230	Clarksville, Tenn. / Northeast
23 Jamal Murray	G	Fr.	6-4	207	Kitchener, Canada / Athlete Institute
24 EJ Floreal	G	Jr.	6-4	203	Palo Alto, Calif. / Dunbar
25 Dominique Hawkins	G	Jr.	6-0	190	Richmond. Ky. / Madison Central
32 Dillon Pulliam	G	So.	6-3	180	Cynthiana, Ky. / Transylvania University
35 Derek Willis	F	Jr.	6-9	220	Mt. Washington, Ky. / Bullitt East
Head Coach: John Ca	inari	Δsst	Coac	hes:	Kenny Payne John Robic Tony Barbee

Last Meeting vs. Kentucky

Kentucky 58, Louisville 50 Dec. 27, 2014 -- KFC YUM! CENTER Basketball Hall of Fame Shootout

Louisville	e 50										
Player	min	FG	3FG	FT	Reb	Ast	T0	BL	ST	PF	TP
Harrell	f 40	4-9	0-1	1-3	8	0	2	1	2	3	9
Blackshear	f 35	2-9	0-2	6-9	1	0	3	0	2	4	10
Onuaku	c 20	0-2	0-0	0-0	5	0	1	0	2	2	0
Rozier	g 37	5-18	1-5	4-4	8	0	0	0	2	1	15
Jones	g 37	3-15	1-5	6-8	3	1	1	0	2	3	13
Snider	1	0-0	0-0	0-0	0	0	0	0	0	1	0
Mathiang	20	0-3	0-0	0-0	5	0	2	1	0	2	0
Aaron	10	1-2	1-1	0-0	1	0	0	0	0	0	3
Team					2						
Totals	200	15-58	3-14	17-24	33	1	9	2	10	16	50
Total FG%	1st H:	6-28	21.4%	2nd H	: 9-	30 30	0.0%	Ga	ıme:	25	.9%
3-Pt. FG%	1st H:		14.3%			7 28					
F Throw %	1st H:	5- 6	83.3%	2nd H	: 12-	18 60	6.7%	Ga	ıme:	70	.8%
Kentucky	58										
Player	min	FG	3FG	FT	Reb	Ast	T0	BL	ST	PF	TP
Towns	f 26	3-7	0-0	4-5	9	0	4	0	0	2	10
Cauley-Ste	inf 23	2-5	0-0	1-2	6	0	0	0	3	4	5
Lyles	f 30	3-6	0-0	0-0	9	4	2	0	1	3	6
Harrison, Aa		2-10	2-7	1-2	3	1	1	0		3	7
Harrison, A		1-6	1-1	0-0	3	4	6	0	0	3	3
Lee	10	1-1	0-0	0-0	3	0	1	3		0	2
Booker	28	3-5	1-2	2-2	2	0	0	0	0	3	9
Ulis	26	5-8	2-4	2-3	1	2	0	0	0	1	14
Johnson	11	1-2	0-0	0-0	9	0	4	0	0	1	2
Team					1						
Totals	200	21-50	6-14	10-14	46	11	18	3	6	20	58
Total FG%	1st H:		36.0%								
3-Pt. FG%	1st H:		33.3%			8 50					
F Throw %	1st H:	0- 0	0.0%	2nd H	: 10-	14 7	1.4%	Ga	ıme:	71	.4%
Score by P	eriods	1st 2	nd Tota	ıl		Atte		ice:	22	,812	2
Kentucky			36 5			Ties				•	
Kentucky Louisville			36 5 32 5			Ties Lead		ang	es:	2	

Series vs. Kentucky (Won 15, Lost 33)

Series vs. Rentu	CKy	(WOII 13, LUST 33)	
DateUL	UK	Date UL	UK
Feb. 15, 1913 (A) 10	34	Jan. 2, 2001 (H) 62	64
Feb. 7, 1914 (A) 17	22	Dec. 29, 2001 (A) 62	82
Mar. 3, 1914 (H) 13	26	Dec. 28, 2002 (H) 81	63
Jan. 23, 1915 (A) 14	18	Dec. 27, 2003 (A) 65	56
Feb. 27, 1915 (H) 26	15	Dec. 18, 2004 (H) 58	60
Feb. 12, 1916 (A) 26	22	Dec. 17, 2005 (A) 61	73
Feb. 22, 1916 (H) 24	32	Dec. 16, 2006 (H) 49	61
Jan. 17, 1922 (H) 14	38	Jan. 5, 2008 (A) 89	75
Jan. 21, 1922 (A) 22	29	Jan. 3, 2009 (H) 74	71
Mar. 27, 1948 (N)* . 57	91	Jan. 2, 2010 (A) 62	71
Mar. 20, 1951 (N)** 68	79	Date UL	UK
Mar. 13, 1959 (N)+ . 76	61	Dec. 31, 2010 (H) 63	78
Mar. 26, 1983 (N)		Dec. 31, 2011 (A) 62	69
(OT) @80	68	Mar. 31, 2012 (N) # 61	69
Nov. 26, 1983 (A) 44	65	Dec. 29, 2012 (H) 80	77
Mar. 22, 1984 (A) [^] .67	72	Dec. 28, 2013 (A) 66	73
Dec. 15, 1984 (H) 71	64	Mar. 28, 2014 (N) ! 69	74
Dec. 28, 1985 (A) 64	69	Dec. 27, 2104 (H) 50	58
Dec. 27, 1986 (H) 51	85	* Olympic Trials	
Dec. 12, 1987 (A) 75	76	(New York, NY)	
Dec. 31, 1988 (H) 97	75	**NCAA Eastern Region	
Dec. 30, 1989 (A) 86	79	(Raleigh,NC) +NCAA Midwest Region	
Dec. 29, 1990 (H) 85	93	(Evanston, IL)	
Dec. 28, 1991 (A) 89	103	@NCAA Mideast Region	
Dec. 12, 1992 (H) 68	88	(Knoxville, TN)	
Nov. 27, 1993 (A) 70	78	^ NCAA Mideast Region	
Jan. 1, 1995 (H) 88	86	(Lexington, KY)	
Dec. 23, 1995 (A) 66	89	# NCAA National Semifina	ıls
Dec. 31, 1996 (H) 54	74	(New Orleans, LA)	
Dec. 27, 1997 (A) 79	76	! NCAA Midwest Region (Indianapolis, IN)	
Dec. 26, 1998 (H) 83	74	(IIIuiaiiapolis, IIV)	
Dec. 18, 1999 (A) 46	76		

■ Hall of Famers — Saturday's game will be the first of five times this season that Hall of Fame Coach Rick Pitino will face another member of the Hall of Fame. UofL will play four games vs. Hall of Fame coaches in February in Jim Boeheim, Roy Williams and Mike Krzyzewski twice.

2015-16 Louisville Cardinals Roster

No.	. Name	Pos.	Ht.	Wt.	Yr.	Hometown (Previous School)
0	Damion Lee	G	6-6	210	Sr.	Baltimore, Md. (Drexel)
2	Quentin Snider	G	6-2	175	So.	Louisville, Ky. (Ballard HS)
3	Trey Lewis	G	6-2	185	Sr.	Garfield Heights, Ohio (Cleveland State)
4	Dillon Avare	G	6-0	155	So.	Lexington, Ky. (Lexington Catholic HS)
5	Matz Stockman	F/C	7-0	250	So.	Oslo, Norway (Canarias Basketball Acad.)
10	Jaylen Johnson	F	6-9	225	So.	Ypsilanti, Mich. (Ypsilanti HS)
11	Jay Henderson	G	6-4	180	Fr.	Orlando, Fla. (Lake Highland Prep)
12	Mangok Mathiang	F/C	6-10	220	Jr.	Melbourne, Australia (IMG Academy)
13	Ray Spalding	F	6-10	210	Fr.	Louisville, Ky. (Trinity HS)
14	Anas Mahmoud	F	7-0	210	So.	Cairo, Egypt (West Oaks Academy)
22	Deng Adel	F	6-7	200	Fr.	Melbourne, Australia (Victory Rock Prep)
23	David Levitch	G	6-3	180	Jr.	Goshen, Ky. (North Oldham HS)
30	Ryan McMahon	G	6-0	165	Fr.	Sarasota, Fla. (Cardinal Mooney HS)
32	Chinanu Onuaku	F/C	6-10	245	So.	Lanham, Md. (Riverdale Baptist HS)
45	Donovan Mitchell	G	6-3	210	Fr.	Greenwich, Conn. (Brewster Academy)

Pronunciations: Adel (uh-DELL), Avare (A-var), Levitch (LEV-itch), Anas Mahmoud (AHnus mah-MOOD), Mangok Mathiang (MANG-go, silent "K" MATH-ee-ang), Chinanu Onuaku (Chih-NAH-noo On-ooh-AH-koo), Matz (Motts).

■ Card File — Trey Lewis was honored as the Most Outstanding Player of the 14th Annual Billy Minardi Classic, averaging 19.0 points, 5.0 rebounds and connecting on 6of-12 three-pointers in the two games. He scored 21 points and grabbed a season-high matching seven rebounds in the second round against Utah Valley ... UofL swatted a season-high matching nine blocks vs. Utah Valley, its second consecutive and fourth time with nine blocks this season ... Louisville has averaged 19.8 points off turnovers this season, averaging 1.3 points per opponent turnover ... Louisville shot a season-high 50 percent from three-point range against Western Kentucky (7-of-14). At the defensive end, the Cardinals limited the Hilltoppers to 11.1 percent three-point accuracy (2-of-18) for a team that entered the game connecting on 40.1 percent of its threes ... Louisville has a 26-3 record during the month of December over the last four years, winning 14 of its last 16 in that month ... The Cardinals have produced double-digit steals in four games this season, including grabbing 12 vs. Utah Valley in its last game. UofL is second in the ACC in steals (8.4) ... Louisville has shot above 50 percent in nine of its 12 games this season, starting the season with five straight 50 percent-plus games. UofL shot 50 percent or above on eight occasions all of last season ... Louisville has won 125 consecutive games when scoring at least 85 points in regulation and is 105-0 in those games under Pitino ... Louisville has started six different combinations this season in its 12 games. Nine different players have started games for the Cardinals this season and 10 Cardinals are averaging at least 12 minutes a game ... Quentin Snider and Ray Spalding are the first Jefferson County high school products to start multiple games together in 21 years, since DeJuan Wheat and Jason Osborne in 1994-95 ... Rick Pitino coached his 500th game at the University of Louisville when the Cardinals played at Michigan State on Dec. 2. He has a 379-127 record in his 15th year at UofL ... Matz Stockman is averaging 6.5 points and 3.3 rebounds in his four appearances over the last five games. He totaled a career-high eight points and five rebounds in 11 minutes against Kennesaw State, the most extensive action of his career ... Louisville held No. 3 Michigan State to a pair of free throws over the first seven minutes of its game Dec. 2 and led 18-5 about 10 minutes into the game ... UofL has held four teams below 30 percent shooting from the field, including a season-best 21.0 percent vs. Samford.

- Happy Holidays The Cardinals have enjoyed success in recent years with their first game after Christmas. Louisville has won 18 of its last 22 games played after Christmas, including 11 of the last 14 under UofL Coach Rick Pitino. All but three of those have been UofL home games. The Cardinals fell to Kentucky on Dec. 27, 2014 in UofL's first game after Christmas last season.
- Event Champions Louisville claimed the Brooklyn Hoops Holiday Invitational title by sweeping its four games in the five-team, round-robin event in November. It was the 28th regular season tournament championship for the Cardinals.

'15-16 NATIONAL RANKINGS

- '	
	sociated Press ec. 21)
1	Michigan State
2	Kansas
3 4 5 6 7	Oklahoma
4	Maryland
5	Virginia
6	Xavier
7	North Carolina
8	Arizona
9	Butler
10	Providence
11	Iowa State
12	- · · · · ,
13	Miami (Fla.)
14	Purdue
15	Duke
16	Louisville
17	Villanova
18	SMU
19	West Virginia
20	G. Washington
21	Texas A&M
23	Cincinnati
23	Baylor
24	Utah
25	South Carolina

Λ	AL	NANNINUƏ
		A Today ec. 21)
	1	Michigan State
	2	Oklahoma
	3	Kansas
	2 3 4 5 6 7	Maryland
	5	Virginia
	6	Xavier
		North Carolina
	8	Arizona
	9	Iowa State
	10	
	11	
	12	
	13	
	14	
	15	
	16	- (- /
	17	
	_	West Virginia
		Texas A&M
	20	
	21	Cincinnati
	22	
	23	
		Gonzaga
	25	Vanderbilt

Louisville in the Polls rv = receiving votes						
Date	AP	USAT	Date	AP	USAT	
Preseasor	1 rv	rv	Dec. 7	22	19	
Nov. 16	rv	rv	Dec. 14.	19	16	
Nov. 23	rv	rv	Dec. 21 .	16	15	
Nov. 30	24	22				

■ Computers — Louisville is No. 24 nationally in the ratings percentage index (RPI) and fourth in the Sagarin Ratings through Dec. 23. UofL has the nation's No. 3 defense in Ken Pomoroy's adjusted defensive ratings and are sixth overall.

■ Cards Sixth All-Time in the Polls
— Louisville has been ranked in the
Associated Press poll on 592 occasions,
sixth most all-time (completed the 201415 season with a streak of 60 consecutive
weeks). UofL has been ranked among the
nation's top 10 in the preseason poll four
of the last five years (unranked this year,
eighth in 2014-15, third in 2013-14, second
in 2012-13, ninth in 2011-12). Until the
first three polls of this year, the last time
UofL was not in the poll was in the March
5, 2012 poll -- a year in which UofL
advanced to the Final Four.

Louisville Career Double-Doubles

Chinanu Onuaku (2)

Western Ky. (H) 12/19/15 10 pts., 12 reb. Jacksonville St. (H) 11/17/14 12 pts., 10 reb. Marshall (H) 11/21/14 10 pts., 11 reb.

Mangok Mathiang (1)

Saint Louis (N) 11/28/15 17 pts., 13 reb.

Raymond Spalding (1)

North Florida (H) 11/21/15 18 pts., 12 reb.

■ Quality Start — Louisville is off to an impressive start at both ends of the floor through its first 12 games. Defensively through games of Dec. 23, the Cardinals are second in the nation in rebound margin (+14.9) and scoring defense (55.9 points), fifth in field goal percentage defense (.352) and 13th in turnover margin (+4.8). UofL is second in the ACC in steals (8.4) while leading the league in scoring margin, scoring defense, three-point defense, field goal percentage defense, field goal percentage and rebounding margin. Louisville has a differential of 16.7 percent between its shooting percentage and its opponents. Each of UofL's 11 victories have been by 20 or more points. The Cards have won six consecutive games by at least 20 points for the first time ever. UofL is third in the nation in Ken Pomeroy's adjusted defensive statistics through Dec. 23.

Offensively, the Cardinals are sixth in the nation in field goal percentage (.519) and lead the nation in scoring margin (+30.2 points). UofL has surpassed the 50 percent mark in nine games. This year is the first that the Cards have shot above 50 percent from the field in its first five games of the season since at least 1971-72 (when complete records are available). The Cardinals have shot above 60 percent from the field for a half in six of the last 10 games, including a high of 69.6 percent vs. Saint Louis. Louisville scored 80 or more points in its four first games for the second straight season. UofL

is 33rd nationally in fewest turnovers per game (10.9).

■ Cards Continue Productive Defense — Louisville teams under Rick Pitino have been known for their defensive intensity and the 2015-16 unit has followed in that tradition. UofL has limited its opponents to 57 or less points in eight of its 12 games this season, allowing an average of 55.9 points, second-best in the nation in scoring defense. Louisville committed fewer turnovers than its opponent in 11 games and is 13th in the nation in turnover margin (+4.8), committing single digit turnovers in three games this season.

Louisville has ranked among the nation's top 40 in field goal percentage defense in 12 of the past 14 years, including this season's .352 percentage, which ranks fifth nationally. UofL has held eight of its opponents under 40 percent shooting from the field, six under 36 percent and four under 30 percent.

■ Rebounding Strength — Louisville is second in the nation in rebounding margin with a +14.9 advantage and is 17th in offensive rebounds per game (14.8). The Cards have had a double-digit rebounding margin in six of its last 11 games. Louisville has more than doubled its opponent's rebound total in five games (vs. North Florida, St. Francis, Saint Louis, Grand Canyon and Kennesaw St.) after having done that only five times in the previous 1,000 games. The Cards have registered a +30 or better rebounding advantage in a single game in each of the past two years after finishing with a 53-22 margin vs. North Florida and 55-20 vs. Grand Canyon. Last season, UofL outrebounded Jacksonville State 60-26 on Nov. 17, 2014. Nine different UofL players average three or more rebounds. UofL was outrebounded

40-30 at Michigan State, a team which leads the nation in rebound margin.

- Success vs. Top 25 Foes -- Louisville has won 27 of its last 50 against AP ranked opponents, falling at No. 3 Michigan State on Dec. 2 in its last Top 25 matchup. Louisville has a 46-36 record against Top 25 teams over the last nine years (0-1 this year, 4-7 last year, 5-5 in 2013-14, 9-3 in 2012-13). UofL has been victorious seven of the last 16 times it has faced an AP top-five opponent. UofL has won 17 of its last 35 games when facing Top 10 teams, spanning the last nine vears.
- Finals Week The last day of classes for the fall semester at the University of Louisville was Dec. 7 with final examinations completed from Dec. 9-15. The first day of the spring semester at UofL will be Jan. 6.
- Injury Update Mangok Mathiang broke his left foot on Dec. 19 against Western Kentucky. He had surgery to insert a screw on Dec. 20 and is expected out 6-8 weeks. Deng Adel, a starter in the Cards' first two games who had been out since he suffered a knee injury in practice on Nov. 20, returned to action for the last two games. Anas Mahmoud also returned to play against Utah Valley after missing three games with a sprained ankle.

3	
U of L Natio	
Percentage	Defense
2002-03	31st
2003-04	2nd
2004-05	8th
2005-06	49th
2006-07	25th
2007-08	8th
2008-09	22nd
2009-10	161st
2010-11	12th
2011-12	6th
2012-13	37th
2013-14	20th
2014-15	23rd
2015-16	5th

Percentage	Defense
2002-03	31st
2003-04	2nd
2004-05	8th
2005-06	49th
2006-07	25th
2007-08	8th
2008-09	22nd
2009-10	. 161st
2010-11	12th
2011-12	6th
2012-13	37th
2013-14	20th
2014-15	23rd
2015-16	5th

Louisville in NCAA Statistics Nat'l. (through Dec. 23) Category Rank Stat +30.2 Scoring Margin Rebound Margin +14.9 2 55.9 Scoring Defense FG Percentage Defense .352 Field Goal Percentage .519 Rebounds Per Game 43.1 Scoring Offense 13 86.1 Turnover Margin +4.8 Offensive Rebounds/Game 14.8 Blocked Shots Per Game 5.8 25 3 Pt FG Pct. Defense .290 Steals 8.4 Turnovers Per Game 10.9

■ Lee a Candidate for Erving Award UofL graduate guard/forward Damion Lee is among 20 watch list members for the 2016 Julius Erving Small Forward of the Year Award presented by the University of Massachusetts and the Naismith Memorial Basketball Hall of Fame. Lee was sixth among the nation's top small forwards in a preseason ranking of the postion by The Sporting News. He was also cited on CBSSports.com's list of the Top 100 players entering the 2015-16 season. Lee is playing his final collegiate season at UofL after transferring from Drexel, where he was the nation's No. 4 scorer last year (21.4 ppg). He leads the Cardinals in scoring and is fifth in the ACC, averaging 17.3 points while connecting on 50.8 percent of his shots from the field.

Lee is also on the 2016 Naismith Trophy Men's College Player of the Year 50 man early season watch list. He is one of nine ACC players included. The list will be pared to the midseason 30 on Feb. 11 and ten finalists will be named on March 2. The winner will be announced on April 3.

■ Card Clips — Anas Mahmoud returned to action for the first time since spraining his ankle in practice on Dec. 15, matching a career high with four blocked shots in nine minutes against Utah Valley ... Louisville matched a season-high with 10 three-point goals against Kennesaw State and hit 7-of-14 threes vs. Western Kentucky ... Louisville has dominated inside this season, scoring 51 percent of its points in the paint (518 points in 12 games, 43.2 per game) ... Quentin Snider's 53 assists with just 15 turnovers this season ranks him third in the ACC and 26th in the nation in assists-toturnover ratio (3.53). He has committed a turnover an average of one every 22 minutes. He handed out a career-high eight assists against both Grand Canyon and Kennesaw State ... Chinanu Onuaku produced his first double-double of the season with 10 points, 12 rebounds and two blocked shots against Western Kentucky. He nearly had consecutive double-doubles, totaling 10 points, nine rebounds vs. UMKC. He scored a careerhigh 18 points against Hartford, adding nine rebounds and two blocked shots. His previous high of 12 points vs. Jacksonville State had been set one year ago on the same date (Nov. 17, 2014). Onuaku has grabbed six or more rebounds in 10 of his last 11 games ... Forward Herbert Crook (1984-88), a starter on the Cardinals' 1986 NCAA Championship team, was among six 2015 inductees to the UofL Athletic Hall of Fame.

■ 28 Former Pitino Assistants/Players Became Head Coaches -- UofL Coach Rick Pitino has had 28 of his former assistants or players rise to a collegiate head coaching position. Pitino's son, Richard Pitino, added his name in April 2012 when he was named head coach at FIU and is now at Minnesota. There are 10 additional former assistants as current head coaches to bring the total to 11 active, including Mick Cronin at Cincinnati; Scott Davenport at Bellarmine; Kevin Keatts at UNC Wilmington, Steve Masiello at Manhattan; Marvin Menzies at New Mexico State; Kareem Richardson at Missouri-Kansas City; Reggie Theus at Cal State Northridge; Kevin Willard at Seton Hall; and Tubby Smith at Texas Tech. Pitino's nine Division I former assistants as current head coaches is the most in the nation. Three active coaches reached the 2015 NCAA Tournament (Cronin, Masiello and Menzies).

Pitino has a collective 40-10 record in games against his former assistants (3-0 vs. Ralph Willard; 7-5 Tubby Smith; 7-0 Billy Donovan, 7-5 Mick Cronin, 1-0 Scott Davenport, 1-0 Marvin Menzies, 6-0 Kevin Willard, 2-0 Steve Masiello, 2-0 Richard Pitino, 2-0 Kareem Richardson, 1-0 Kevin Keatts, 1-0 Reggie Theus). Davenport's team won the 2011 NCAA Division II Championship. Indiana Pacers head coach Frank Vogel was a student manager for Pitino at Kentucky and his video coordinator with the Celtics. Pitino coached former Golden State Warriors coach Mark Jackson at the New York Knicks. Donovan moved from Florida to the NBA's Oklahoma City Thunder. Eastern Kentucky coach Dan McHale was a program assistant at Louisville for two seasons. Seven former Pitino players also became collegiate head coaches, five of which are currently active including Travis Ford of Oklahoma St.; Mark Pope of Utah Valley; Sean Woods of Morehead St.; Donovan and Masiello. Including games against both his former assistants and former players who went on to become collegiate head coaches, Pitino is 47-11 (record vs. former players as head coaches: 3-1 vs. Travis Ford, 2-0 vs. John Pelphrey, 1-0 Scott Padgett, Mark Pope 1-0 and Donovan).

■ Cards Sign Impressive Duo — Louisville signed a pair of outstanding high school products in November including V.J. King, a 6-7, 180-pound guard/forward from Paul VI Catholic High School in Fairfax, Va.; and Frankie Hughes, a 6-3, 170-pound guard from Garfield Heights (Ohio) High School.

King averaged 18.5 points, 12.3 rebounds and 4.2 assists as a junior last season in helping Paul VI to a 20-15 record. A first-team all-state, all-area and all-conference selection as a junior, King is ranked No. 21 nationally by Scout.com, 24th by Rivals.com, 25th by 247Sports.com and is No. 27 in the ESPN 100.

Originally from North Carolina, King moved to Akron, Ohio, where he played at St. Vincent-St. Mary -- the alma mater of LeBron James -- through his sophomore season before transferring. He averaged 16.2 points as a sophomore in helping SVSM to a 19-10 record and 2013 Ohio Division II State Tournament semifinals.

King has won two gold medals as a member of two USA Basketball team in the 2013 FIBA Americas U16 Championship in Maldonado, Uruguay, averaging 8.2 points and 5.2 rebounds; and the 2014 FIBA U17 World Championship in Dubai, United Arab Emirates where he averaged 6.7 points and 2.9 rebounds. He participated in the 2015 USA Basketball Junior National Team minicamp in October.

Hughes averaged 17 points, 5.8 rebounds and 5.1 assists as a junior last season in leading Garfield Heights to a 24-4 record and the Ohio Division I semifinals, only the third time the school had advanced to that level in the state tournament. He signed with the Cardinals on Nov. 11 on his 18th birthday.

Hughes had 14 points and 11 rebounds in the state semifinal game. Current Louisville guard Trey Lewis also played at Garfield Heights, leading his team to the state semifinals during his senior year in 2011. Terry Rozier, who played two seasons with the Cardinals before joining the Boston Celtics this season, also hailed from the Cleveland area at Shaker Heights High School.

Hughes is ranked among the nation's top 200 players by 247Sports.com, Hughes scored a season-high 28 points against Mentor. He averaged 10.7 points per game as a sophomore. He averaged 7.9 points, 3.5 rebounds and three assists during the 2015 summer AAU competition.

■ Lewis A Good Works Team Nominee -- UofL guard Trey Lewis is among a group of 154 nominees for the 2016 Allstate National Association of Basketball Coaches (NABC) Good Works Team®. The distinguished award shines a spotlight on a select group of student-athletes who have shown dedication to service in their communities. Former UofL guard Peyton Siva received recognition on the Allstate NABC Good Works team as a senior in 2013. A graduate transfer from Cleveland, Lewis has a passion for community service and doing his best to make an impact off the court. Whether if it is talking to local schools, church groups, summer camps, participating in health education, or visiting those who have suffered traumatic accidents, Lewis invests significant personal time to connect with each individual.

- Cardinal Spurts In its 12 games this season, Louisville has produced 33 runs of 8-0 or better, including separate runs of 10-0, 9-0 and three 8-0 runs in its last game vs. Utah Valley. UofL had a season-best 21-0 run vs. Hartford on Nov. 17. Louisville has forced its opponents into 39 scoring droughts of three minutes or more, including three separate scoring droughts of 3:17, 3:51 and 3:00 against Utah Valley. UofL had a season-best 9:24 period of scoreless defense vs. Hartford.
- International Flavor Louisville has an international flavor with four players on its roster hailing from foreign countries. Mangok Mathiang was born in Sudan, Africa and lived in Melbourne, Australia where he also played rugby and Australian Rules Football before coming to the United States. He played a season at Carbondale (III.) Brehm Prep School before signing with the Cardinals. Deng Adel followed a similar path as he was born in the Sudan, grew up in Australia and spent his senior year of high school in Florida. From Cairo, Egypt, Anas Mahmoud played a year at West Oaks Academy in Orlando, Florida before joining the Cards. He speaks four languages. Matz Stockman, from Oslo, Norway, attended school in Spain's Canary Islands during the 2013-14 season before his trek to the U.S.
- Redshirt Planned for McMahon -- A redshirt season is planned for freshman guard Ryan McMahon. The 2015 Florida Class 3A Player of the Year, McMahon averaged 26.4 points, 3.3 assists, 3.0 rebounds and 2.5 steals last season in leading Cardinal Mooney to a 26-4 record and the state final four for the first time in school history. He had been considered a candidate for a redshirt year to allow for physical development when he intially signed with Louisville.
- Ear It Pronunciations -- Trouble with pronunciations? Check out the Ear It pronunciations for the Cardinals' players from the men's basketball roster on www.GoCards.com. The links next to player names on the roster are supplied by TheNameEngine.com, an interactive audio service that provides proper audio pronunciations and phonetic spellings.
- Bench Production -- Louisville's depth has been evident through the Cardinals' first 12 games this season, with UofL averaging 29.4 points off the bench. Last season, Louisville averaged just 9.9 points off the bench and had four games in which the bench was scoreless. Louisville has just three fewer bench points than it had all of last season. Louisville leads the ACC with a 12.0 points per game scoring margin over the reserves from opposing teams. UofL's bench scored 36 points vs. Utah Valley.

■ Cards Are Light on Returning Experience -- Louisville has just two players on its roster -- junior center Mangok Mathiang (out with an injury) and junior guard David Levitch -- that have played with the Cardinals more than a year. UofL returns just 17 percent of its scoring and a guarter of its assists from last season's 27-9 NCAA Elite Eight team. It is the lowest percentage of scoring returning for Louisville since 1972-73

when UofL was without a returning starter from its 1972 Final Four team and returned just 9.7 percent of its scoring (254 of 2,614). Quentin Snider's 146 points in 2014-15 ranks him as UofL's top returning scorer, which is the lowest figure for a UofL top returning scorer since 1972-73 (Bill Bunton, 121 points).

UofL Returning Player Statistics				
Points	434 of 2483	17%		
Rebounds	468 of 1351	35%		
Assists	102 of 419	24%		
Minutes Played . 2	2339 of 7250	32%		
Starts	48 of 180	27%		

NCAA Elite Eight

Kentucky 32

North Carolina.24

Duke 20

UCLA20

Kansas 19

Appearances

North Carolina . 25

Kentucky 25

Duke 23

Louisville 20

Kansas 20

(since 1975)

Appearances

(since 1951)

■ Cardinals Reached 14th Elite Eight -- Louisville advanced to its 14th NCAA Elite Eight in 2015 and third in the last four years. Louisville's 14 Elite Eight appearances rank sixth nationally. The NCAA recognizes Elite 8 records since 1951, the first year that all teams in the tournament would be required to win at least one game to advance to the Elite

Eight. The Cardinals have a 10-4 record in regional championship games, winning two of their last three. UofL has reached the Elite Eight five of the last eight years and the Cardinals have participated in two of the last four Final Fours (UofL years in Elite Eight: 1959, 1972, 1975, 1980, 1982, 1983, 1986, 1997, 2005, 2008, 2009, 2012, 2013, 2015).

Louisville 14 ■ Cards Have 13 Straight 20-Win Seasons — Louisville is Michigan State 13 one of four Division I schools in the nation which has won 20 or more games in each of the past 13 seasons. Reaching 20 victories last year and extending their streaks are Kansas (26), Duke (19), Gonzaga (17), and Louisville (13). UofL Coach Rick Pitino has won at least 20 games in a season on 23 occasions. ranking him fifth among active coaches in 20-win seasons and 11th overall. Pitino won 30 in a single season for the sixth time in 2013-14. UofL has won at least 19 games in 41 of the last 45 years.

■ Cardinals Reached 21st Sweet 16 -- Louisville advanced to its 21st NCAA Sweet 16 appearance and a school-record fourth straight in 2014-15. The Cardinals and Michigan State are the only two teams that have reached **NCAA Sweet 16**

the last four Sweet 16s. Only three teams have been to more Sweet 16 appearances than Louisville's 21 since the NCAA began Sweet 16 records in 1975 (North Carolina 26, Kentucky 26, Duke 24). The Cards have won seven of their last eight regional semifinal games and Louisville has a 15-12 record in NCAA regional semifinal games (14-8 since 1975), including a 6-1 mark under Rick Pitino. Louisville has been to at least the Sweet 16 in seven of the last 11 years, has reached the Elite

Eight five of the last eight years and has been to two of the last four Final Fours. Louisville's NCAA Sweet 16 teams: 1975, 1978, 1979, 1980, 1982, 1983, 1984, 1986, 1988, 1989, 1993, 1994, 1996, 1997, 2005, 2008, 2009, 2012, 2013, 2014, 2015.

■ Impressive Victory vs. Grand Canyon — The 61 points in the opening 20 minutes were the most for Louisville in the first half of a game since scoring 61 against

Towson State on Dec. 7, 1998; and the most in any half since a 61-point second half against Northwestern St. on Nov. 18, 2006 ... UofL improved to 107-1 all-time when reaching the century mark in scoring ... The Cards' +35 advantage on the glass vs. Grand Canvon (55-20) was the program's largest rebounding margin at least since 1970, when complete records are available ... UofL had a 26-5 advantage on the glass in the first half, the largest margin in any half since outrebounding Jacksonville St. 37-13 in the second half on Nov. 17, 2014.

Most Wins, (SInce 2011-		
Team	Record	Pct.
Kentucky	135-28	.828
Louisville	134-31	.812
Gonzaga	131-23	.851
Arizona	129-30	.811
Wichita St.	128-26	.831
Duke	127-28	.819
Kansas	125-34	.786

■ Scoring Leader -- Graduate transfer Damion Lee has scored in double figures in all 12 games this season and has been the Cardinals' top scorer in eight games. His 17.3 scoring average leads the Cardinals and is fifth in the ACC. The co-captain is shooting 50.8 percent from the field and is tied for the team leads with 25 three-pointers (in 55 attempts, .385; ninth in the ACC). He has scored a season-high 24 points twice, topping 20 points on four occasions. Lee was the nation's No. 4 scorer last year, averaging 21.4 points per game as a junior at Drexel.

- total of 1,905 toys were donated by Cardinal fans at a collection at the Louisville's Dec. 19 game against Western Kentucky. The toys will be donated to Kosair Children's Hospital around the holidays. The collection was associated with UofL Athletics' CardsCARE program and Kyle's Korner for Kids, the community outreach established in 2011 by former Cards' forward Kyle Kuric while a UofL student. About 2,000 toys have been donated annually by Cardinal fans at similar collections in previous years. Kuric, who has been playing basketball for Herbalife Gran Canaria in Spain for the past two seasons, is currently recovering from brain surgery. He helped the Cardinals reach the 2012 Final Four as a senior.
- Three With 375 Louisville is the only NCAA Division I men's basketball program to have three different coaches with at least 375 victories at the school. Current Cards' Coach Rick Pitino has won 379 games in his 15th season at UofL, his predecessor Denny Crum won 675 games in 30 years (1971-2001) and Bernard "Peck" Hickman won 443 in his 23 years guiding the Cardinals (1944-67). Kansas can join that list when Bill Self wins his 375th game at Kansas (362) as Phog Allen (590) and Roy Williams (418) have at least 375 wins there (through Dec. 23).

■ Cards Among Nation's Best in Pitino Era — Louisville is among 17 programs in the nation that have won at least 70 percent of its games over the last 14 years. Louisville has a .749 winning percentage since U of L Coach Rick Pitino took over the reins of the Cardinal program, seventh best in the nation.

Best Winning Percentage Last 15 Years Louisville is among the top 20 programs in the nation in winning percentage over the last 15 seasons under Pitino. (records through Dec. 23)

				- /
School	2015-16	2001-15	Total	Pct.
Duke	9-2	410-87	419-89	.825
Kansas	10-1	415-90	425-91	.824
Gonzaga	10-3	386-87	396-90	.815
Memphis	8-3	379-112	387-115	.771
Kentucky	9-2	383-115	392-117	.770
Pittsburgh	10-1	364-122	374-123	.753
Louisville	11-1	368-126	379-127	.749
Syracuse	9-3	366-124	375-127	.747
Florida	8-3	365-130	373-133	.737
Wisconsin	8-5	357-125	365-130	.737
North Carolin	na 10-2	359-137	369-139	.726
Arizona	12-1	343-136	355-137	.722
Connecticut	8-3	349-135	357-138	.721
Michigan Sta	te 13-0	357-146	370-146	.717
Butler	10-1	334-138	344-139	.712
Ohio State	7-5	330-132	337-137	.711
Xavier	12-0	332-141	344-141	.709
Texas	8-3	334-149	342-152	.692

■ Impressive Academic Performance -- While the University of Louisville men's basketball team has performed well on the court, the Cardinals have excelled in the classroom as well. The team produced a collective 3.26 grade point average for 2014-15, just below its record 3.40 GPA from the previous season. Louisville has received an NCAA Public Recognition Award in 2013 and 2014 for ranking among the top 10 percent in men's basketball in the Academic Progress Rate, which measures academic eligibility, retention and graduation for student-athletes. The Cardinals had a perfect 1000 APR in the most recent four-year period, all while winning a combined 121 games — the second-most in the nation in that stretch — and the Cardinals won the 2013 NCAA Championship and reached the 2012 Final Four.

A total of 15 of 16 Cardinals earned a 3.0 or better for the 2014 fall semester, including seven with a 3.4 or above. The men's basketball team has been around a collective 3.0 GPA for 14 consecutive semesters. Louisville placed a league-high seven individuals on the 21-member 2015 ACC All-Academic Team. Prior to entering the ACC, UofL's men's basketball team earned its league's last four Team Academic Excellence Awards, which recognized the highest collective grade-point averages in each of the 23 conference sports (2014 American Athletic Conferenc, 2011-13 Big East).

■ Challenging Schedule — Three participants from the 2015 NCAA Final Four are among a challenging schedule that UofL will face this season. Louisville has played a schedule ranked among the top 16 toughest by the ratings percent index (RPI) in seven of the last eight seasons. Sixteen of the Cards' 31 games will be played against teams that participated in post-season competition last season, including 10 from the 2015 NCAA Tournament. Nineteen of the Cardinals' games will be played against teams that won at least 17 games last season.

Eleven of Louisville's 31 games this season will be against teams that were ranked among the nation's top 25 or were receiving votes in the preseason USA Today coaches poll, including six games among teams in the top six (1 North Carolina, 1 Kentucky, 4 Duke twice, 6 Virginia twice, 13 Michigan State, 18 Notre Dame; receiving votes: NC State, Florida State, Miami). Four of the top 20 teams in the preseason poll hail from the ACC, with four more among those receiving votes (including Louisville). The two teams that shared the preseason top ranking are among the Cardinals' foes.

- Anniversary Year for Two Championship teams The 2015-16 season marks notable anniversaries for two of Louisville's national championship teams. It is the 30th anniversary for UofL's 1986 NCAA Championship team (32-7 record), which was guided by future Hall of Fame Coach Denny Crum and featured four starters that currently rank among the top 11 scorers all-time at UofL: Pervis Ellison (2,143 career points), Milt Wagner (1,836), Herbert Crook (1,723) and Billy Thompson (1,685); starting guard Jeff Hall was also a career 1,000-point scorer (1,294). Louisville defeated Duke 72-69 in the 1986 title game and Ellison became the second freshman in NCAA history to be named the Most Outstanding Player after producing 25 points and 11 rebounds against the Blue Devils. This season also marks the 60th anniversary of the Cardinals' 1956 National Invitation Tournament title. The 1956 NIT Champions, which UofL Coach Peck Hickman had directed to a No. 6 national ranking entering the tournament, beat third-ranked Dayton 93-80 in the title game to cap a 26-3 season. Former U of L All-America Charlie Tyra was honored as the Most Valuable Player of the 1956 NIT, scoring 29 points against St. Joseph's in the national semifinal.
- Non-Conference Success -- Louisville has a 190-43 record (.815) against non-conference opponents in Coach Rick Pitino's 15 seasons (includes post-season). The Cardinals are 131-10 at home in regular season non-conference games under Pitino, including a 56-3 mark over the last six seasons in the KFC Yum! Center.
- Pitino Fourth in Wins Through 31 Seasons -- UofL Coach Rick Pitino is fourth in most career coaching victories through 31 seasons, passing Jerry Tarkanian on Dec. 16. Pitino needs seven victories to add to his 733 current total to tie him for third on the list with Dean Smith (North Carolina).

Best Career Coaching Starts by Wins - 31 Seasons				Current Most	
Coach, School Seasons				Consecutive	
1. Mike Krzyzewski, Army & Duke 1976-2006				Appearances	
2. Jim Boeheim, Syracuse	750	264	.740	in the Sweet 16	
3. Dean Smith, North Carolina	740	219	.772	4 Louisville	
4. Rick Pitino, Hawaii, Boston U., Providence,	·				
Kentucky & Louisville 1976, 79-83, 86-87, 90-97, 2002-15	733	255	.742	4 Michigan St.	
5. Jerry Tarkanian, Long Beach St., UNLV				3 Arizona	
& Fresno State 1969-92, 96-2002	729	201	.784		
6. Bob Huggins, Walsh, Akron, Cincinnati,					
Kansas St. & West Virginia 1981-2005, 07-13	723	286	.717		
7. Lute Olson, Long Beach St., Iowa & Arizona 1974-2004	710	249	.740		

HEAD COACH RICK PITINO

In his 31st season as a collegiate head coach and 15th at Louisville, UofL Coach **Rick Pitino** has compiled a 733-255 overall record (379-127 at UofL). A member of the Naismith Memorial



Basketball Hall of Fame, he is the first coach to take three different schools to the NCAA Final Four -- including his 2005. 2012 and 2013 Cardinal teams -- and the first to win an NCAA Championship at two different schools after guiding Louisville to the 2013 NCAA title. Among active coaches, Pitino (Massachusetts '74) has the second-highest winning percentage in NCAA Tournament games (.746 winning percentage, 53-18 record in 20 NCAA tournament appearances) and his overall .741 winning percentage ranks him 14th among active coaches. He guided Kentucky to three NCAA Final Four appearances in eight seasons (1989-97). winning the 1996 NCAA Championship and reaching the national title game in 1997. He has also served as head coach at Providence College (1985-87, 1987 Final Four), Boston University (1978-83), Hawaii (last six games in 1975-76) as well as the NBA New York Knicks (1987-89) and Boston Celtics (1997-2001).

Rick Pitino - Head Coaching History							
School	First yr.	Last yr.	W	L	Pct.		
Hawaii	1975-76	1975-76	2	4	.333		
Boston U.	1978-79	1982-83	91	51	.641		
Providence	1985-86	1986-87	42	23	.646		
Kentucky	1989-90	1996-97	219	50	.814		
Louisville	2001-02	Present	379	127	.750		
Total (31 seasons) 733 255 .74					.742		

Pitino's Milestone Collegiate Victories

No.	Date	Score
1	2/28/76	Hawaii 82, Portland 58
100	12/21/86	Providence 93, Howard 84
200	3/22/92	Kentucky 106, Iowa State 98
300	1/20/96	Kentucky 124, TCU 80
400	12/7/03	Louisville 56, Holy Cross 40
500	11/24/07	Louisville 64, Old Dominion 53
600	11/11/11	Louisville 83, UT Martin 48
700	11/26/14	Louisville 45, Cleveland St. 33

Pitino's Milestone Louisville Victories

No.	Date	Score
1	11/18/01	Louisville 92, South Alabama 38
100	12/4/05	Louisville 67, Arkansas State 55
200	3/27/09	Louisville 103, Arizona 64
300	3/4/13	Louisville 67, Cincinnati 57
350	12/14/14	Louisville 68, UNC Wilmington 57

Active Coaches with 700 wins (thru Dec. 23)					
Coach, school	Record Pct.				
Mike Krzyzewski, Duke	1027-312 .766				
Jim Boeheim, Syracuse	972-335 .744				
Bob Huggins, West Virginia	779-313 .713				
Roy Williams, North Carolina	a 760-204 .788				
Rick Pitino, Louisville	733-255 .742				

■ Two Cards in International Competition -- Two UofL players competed in international events during the summer. Sophomore forward/center Chinanu Onuaku won a gold medal as a member of the 2015 USA Basketball Men's U19 World Championship Team, while junior center Mangok Mathiang competed with Australia in the 2015 World University Games.

In seven games during the event played June 27-July 5 in Heraklion, Crete, Greece, **Onuaku** started six games and averaged 4.6 points, 5.0 rebounds, hit 13-of-20 field goals (.650) and added 10 steals and a team-high 12 blocked shots while averaging 16 minutes a game for the deep USA squad, coached by Arizona's Sean Miller. Onuaku's 1.7 blocked shots were the sixth-most in the 16-team event. His team was named the co-2015 USA Basketball Team of the Year.

Onuaku totaled six points, eight rebounds and a team-high four blocked shots in 28 minutes in the USA's 79-71 overtime victory over Croatia, claiming its second straight U19 World Championship, the first USA back-to-back titles in the event since 1983. Former UofL forward Montrezl Harrell was a member of the 2013 gold medal winning team.



Mathiang led the 23-team World University Games in rebounding and finished tied for eighth in scoring, producing five double-doubles. He started all eight games for Australia, averaging 13.5 points and 10.3 rebounds while shooting 56.1 percent from the field (46-of-82, fourth-best in the event) and adding seven blocked shots. His top scoring effort was 23 points against Chinese Taipei and his best rebounding game was 17 against the home nation Korea. The USA won the gold medal.

Australia (5-3) finished 10th in the event played in Gwangju, South Korea July 4-13. Mathiang was born in Sudan, Africa, but lived in Melbourne, Australia before moving to the United States in 2010 to attend prep school.

Former Cardinal Luke Hancock had been the last UofL player to participate in the World University Games, finishing ninth with the USA squad in the 2013 games played in Kazan. Russia.

In addition to the players, UofL's Rick Pitino coached the Puerto Rico National Team in the summer of 2015 in three international competitions. He guided an injury depleted Puerto Rico team to a fifth-place finish in the 2015 FIBA Americas tournament, keeping hopes alive for Olympic qualification.

The participation by both players, as well as Pitino's coaching stint with the Puerto Rico national team, were also part of the ACC Worldwide initiative that seeks to further the conference's member institutions internationally through promotion, marketing and athletic competition.

■ Cardinals Visited Puerto Rico -- The Cardinals gained valuable experience with its 10 days of practice and series of seven games over five days against the Puerto Rico National Team and Junior Team during their Aug. 10-17 visit to Puerto Rico. The competition coincided with UofL Coach Rick Pitino's decision to serve as the head coach of the Puerto Rico basketball team in two international events this summer. The opportunity to face off against the Puerto Rican teams was among the top reasons that Pitino took the position. UofL attained a waiver to allow the Commonwealth of Puerto Rico, a United States territory, to serve as the destination for the team's foreign trip as Pitino was serving as head coach of the Puerto Rico National Team.

Louisville recently visited Puerto Rico for the 2014 Armed Forces Classic, facing Minnesota in Aguadilla, Puerto Rico for the opening game last season in a hangar at the Coast Guard's US Air Station Borinquen.

■ Two NBA Draft Picks -- A pair of UofL underclassmen were selected in the 2015 NBA Draft as guard Terry Rozier was selected in the first round by the Boston Celtics as the 16th overall pick, while forward Montrezl Harrell was taken in the second round by the Houston Rockets as the 32nd selection. Rozier left UofL following his sophomore year while Harrell played three seasons with the Cardinals.

A total of 68 former Louisville players have been selected in the NBA Draft, including five in the last three years. Currently with the Memphis Grizzlies, Russ Smith was selected by the Philadelphia 76ers in the second round of the 2014 NBA Draft with the 47th overall pick, and was subsequently traded to the New Orleans Pelicans. Gorgui Dieng was a first-round selection and the 21st overall pick by the Utah Jazz in 2013, with his rights subsequently traded to the Minnesota Timberwolves, where he has played the last two seasons. Peyton Siva was a second round choice of the Detroit Pistons in 2013 with the 56th pick overall.

Louisville has produced 22 first-round NBA Draft choices, including 11 in the top ten and five among the top three picks (Pervis Ellison first in 1989; Wes Unseld second in 1968; Darrell Griffith second in 1980; Charlie Tyra second in 1957; Rodney McCray third in 1983).

10 Things About Louisville Basketball

- 1. Louisville's 134 victories over the last five years are the second-most wins in the nation in that stretch (Kentucky leads with 135 through Dec. 23).
- 2. Louisville and Wichita State are the only schools in the nation to win at least 30 games in three of the last four seasons seasons, including a school-record 35 victories by UofL's 2012-13 NCAA Championship team (30 in 2011-12, 31 in 2013-14).
- 3. Louisville reached the NCAA Sweet 16 for a school-record fourth straight time in 2015 (tied for the most in the nation)and the 21st occasion in school history. Michigan State is the only other school that has reached each of the last four Sweet 16s. The Cardinals have been to the Elite Eight in five of the last eight years.
- 4. Louisville Coach Rick Pitino reached his 700th collegiate coaching win in 2014. He is one of five active collegiate coaches in the Basketball Hall of Fame, four of which are in the ACC.
- 5. The Cards' 2014-15 senior class was the winningest in UofL history, winning a combined 123 games over the last four years.
- 6. Louisville, Syracuse and VCU are the only three teams to rank among the top 25 nationally in steals over the last five years. In 2014-15, UofL ranked among the national defensive leaders in blocked shots (5.4, 13th in the NCAA), steals (7.9, 23rd), three-point field goal percentage defense (30.3, 19th), scoring defense (59.8, 23rd), and field goal percentage defense (.392, 23rd).
- 7. Louisville is one of just four schools which have won 20 or more games in each of the last 13 seasons. Louisville has won at least 19 games in 41 of the last 45 years.
- 8. While also winning on the court, Louis-ville has earned its last four consecutive conference top team academic excellence awards. The Cardinals have a perfect Academic Progress Rate score for the most recent four-year period (2009-13). The team posted a record 3.40 grade point average collectively for the 2013-14 academic year and had a collective 326 mark in 2014-15.
- 9. Louisville has won 10 of its last 11 conference tournament games, claiming three of its last four conference tournament championships. Six of the last 13 NCAA Championships have been won by current ACC schools, including the Cardinals' 2013 title.
- 10. Louisville has a 60-33 record in road games over the last 10 years (.645) and has a 32-6 record in neutral site games over the past five seasons (.842).

■ Cards Have Been Tough on the Road — UofL has a 60-33 record over the last 10 years on its opponent's home court (.652). Louisville had the most road victories of any school in Big East Conference games over its last seven years in that league and was a league-best 8-1 in its road games in The American during the 2013-14 season. UofL posted a 6-3 road record in its first year in the ACC, fourth-best in the league. The Cardinals have a 52-28 record in conference games on the road over the last nine seasons (.650). In neutral site games, Louisville has a 32-6 record over the last five years (.842) and a 42-13 neutral site record over the last eight years (.763).

In conference games overall, Louisville had the most Big East Conference victories over its eight years in that league during the regular season (from 2005 to 2013). Louisville had a 95-45 Big East record in league victories during the regular season, just ahead of Syracuse and Pittsburgh (both at 92-48). Louisville finished fourth in its first year in the ACC with a 12-6 league record.

- Cards Will Host 2016 NCAA Regional The University of Louisville will serve as the host institution for the South Regional of the 2016 NCAA Division I Men's Basketball Championship to be played March 24 and 26, 2016 at the KFC Yum! Center. It is the first time in which Louisville has served as the site for an NCAA Regional since 1987, when a Rick Pitino coached Providence squad beat Georgetown in the Southeast Regional Championship in Louisville's Freedom Hall to move on to the Final Four. UofL and the KFC Yum! Center also served as host for the Second and Third Rounds of the 2015 NCAA Division I Men's Basketball Championship on March 19 and 21, 2015 at the KFC Yum! Center.
- Mitchell's Effort Among Top Freshmen Starts Freshman guard Donovan Mitchell got off to a great start against Samford in the Cardinals' opener. He is one of just 10 players in Louisville history to score as many as 14 points in a freshman career debut, tying for eighth on that list with 14 off the bench, hitting all four of his field goals, his lone three-pointer and 5-of-6 free throws. He added three steals, three rebounds, and an assist without a turnover -- all in just 17 minutes. His individual scoring high at Brewster Academy last season was 29 points against St. Thomas More.
- Louisville Top College Basketball Market -- Louisville is consistently the highest-rated television market for college basketball on ESPN. Louisville has been the top market each of the last 13 years, averaging a 5.9 rating for the 2014-15 season. Louisville was nearly three points higher than second-place Greensboro, which averaged a 3.0 rating. The remaining top 10 was Raleigh-Durham (2.7), Kansas City (2.4), Columbus (2.1), Cincinnati (1.9), Dayton (1.9) Indianapolis (1.8), Charlotte (1.8) and Memphis (1.8). The Cardinals' NCAA Sweet 16 game against Kentucky in 2014 drew a 51.5 rating and 73 share, making it the second highest-rated event in Louisville television history. Louisville's 2013 NCAA Championship game against Michigan is the top-rated television event all-time in the Louisville market.
- Sixth Season in KFC Yum! Center -- This is Louisville's sixth season in the spectacular KFC Yum! Center, located on the banks of the Ohio River in downtown Louisville. The Cardinals had previously played basketball for 54 years in Freedom Hall (1956-2010). The 22,000-seat multi-purpose arena was built at a cost of \$238 million and includes 71 luxury suites, 62 four- or six-seat premium boxes, over 2,000 side-court club seats and four party suites with a seating capacity of 32 each.

UofL's men's and women's teams have permanent locker rooms. There are five additional team locker rooms, two officials locker rooms, five star dressing rooms, a fullfunction media work room and a full-sized basketball practice court on the event level. The seven levels of the arena (including the upper catwalk) include a collective 721,762 square feet, or roughly the area of 13 football fields.

After passing through the one and a half acre landscaped entry plaza that features a basketball-themed fountain, entering fans can visit the 2,500-square foot U of L adidas store, the 3,000-square foot U of L Hall of Honor, or head to their seats using one of the eight escalators or seven elevators within the building.

Lounge space is abundant within the three that overlook the Ohio River. The



7,000-square foot main concourse restaurant overlooks the river and a main concourse sports bar has views directly into the arena bowl. Two 4,000-square foot club lounges on the event level, as well as the terrace club and premium box lounges, provide amenities for their respective patrons. The KFC Yum! Center served as the site for the NCAA Men's Basketball Tournament second and third rounds in 2012 and 2015, will be the site for the South Regional in March 2016 and was the site for the 2012 NCAA Women's Volleyball Championship on December 13 and 15.

Louisville won ...

- ... 27 games for the 13th time in school history in 2014-15, including reaching that total or higher six times in the last eight years.
- ... 48 of its last 64 post-season tournament games over the last 11 years (including conference, NCAA and NIT since 2005). Louisville is 25-4 in the postseason over the last four years.
- ... 26 of its last 34 games in the NCAA Tournament (since 2005), advancing to the final eight teams five times in the last eight years (2008, 2009, 2012, 2013, 2015).
- ... 29 of 36 games during the month of March over the last four years.
- ... 134 games over the last five years, the second-most wins in the nation in that stretch (Kentucky leads with 135 through Dec. 22). Louisville and Wichita State are the only two schools in the nation to win 30 games in three of the last four seasons, including a schoolrecord 35 victories by the Cardinals' 2012-13 NCAA Championship team. ... 20 games for the 13th straight season,
- a feat accomplished by only four schools. ... 12 ACC regular season games in 2014-15. Louisville has won at least 10 league games for eight straight seasons. UofL has finished in the top three in its conference six of the last nine years.
- ... 10 of its last 11 conference tournament games. Louisville is 15-3 with three championships over its last seven conference tournaments, reaching the title game five times. Louisville has won three of its last four conference titles.
- Cards Receiving Mention in Preseason National Polls — Preseason prognosticators from several college basketball publications and polls have placed the University of Louisville among the nation's top teams. Here's a look at where a few of the publications and polls have the Cardinals ranked heading into the 2015-16 season:

UofL Preseason Rankings

Athlon Sports 2	23ra
Ken Pomeroy2	25th
USA Today coaches poll2	27th
(second among those receiving vote	s)
USA Today coaches poll32	2nd
(seventh among those receiving vote	es)
College Sports Madness3	39th
CBSSports.com5	0th
Blue Ribbon Yearbook unran	ked

■ Guide Online — The UofL Men's Basketball Guide is available online at GoCards.com, specifically at http:// www.gocards.com/sports/2015/9/30/ MBB_0930151153.aspx

ATLANTIC COAST CONFERENCE

■ Cards Chosen Seventh in ACC Preseason Poll — Louisville was chosen seventh in the Atlantic Coast Conference men's basketball race in 2015-16 in a

preseason poll of media, behind No.1 North Carolina. North Carolina guard Marcus Paige and Virginia guard Malcolm Brodgon were the preseason Co-Players of the Year while Duke forward Brandson Ingram was named the preseason Freshman of the Year. Louisville finished fourth in its inaugural season in the ACC last year. The league championship will be staged March 8-12 at the Verizon Center in Washington, D.C.

2014-15 ACC Preseason Media Poll									
1. N. Carolina 9. Syracuse									
Virginia	10. Pittsburgh								
3. Duke	11. Wake Forest								
Notre Dame	12. Clemson								
5. Miami	13. Georgia Tech								
Florida State	14. Virginia Tech								
7. Louisville	15. Boston College								
8. NC State									

- Statistical Trends UofL is 167-9 over the last 15 seasons under Coach Rick Pitino when scoring 80 or more points (8-0 this season, 11-0 in 2014-15) ... Over the past 15 years under Pitino, Louisville is 125-6 when shooting 50 percent or better from the field (9-0 this season, 8-0 in 2014-15) ... UofL is 304-46 when holding its opponent below 70 points over the past 15 years under Pitino (11-0 this season, 24-4 in 2014-15, 27-1 in 2013-14, 32-1 in 2012-13).
- Wake Forest Awaits Next Louisville opens the new year with its first Atlantic Coast Conference game of the season as the Cardinals face Wake Forest in the KFC Yum! Center on Jan. 3. Wake Forest (8-3) has won six of its last seven games, falling to No. 6 Xavier 78-70 on Dec. 22 in its last outing after leading by 18 in the first half. The Demon Deacons will play at LSU on Dec. 29 prior to facing the Cardinals in both teams' ACC opener.

Senior forward Devin Thomas, who totaled 31 points and 11 rebounds against Louisville last year, is second in the ACC and 16th nationally in rebounding with 10.5 boards per game. Thomas is ninth in the ACC in scoring (16.6), fourth in blocked shots (2.0) and has 27 career double-doubles. Louisville has won three of its four previous meetings against Wake Forest, including an 85-76 victory on Jan. 7, 2015 in Winston-Salem, N.C. in the Cards' first-ever ACC game. UofL has won its conference opening game in six of the last seven seasons. In their first game of the new year, the Cardinals have won six of their last seven games in the last seven years.

Cardinals in the NCAA Tournament

■ Louisville made its 41st NCAA Tournament appearance in 2015. The Cardinals have reached the NCAA Tournament 32 of the last 39 years (nine straight, 12 of the last 13, 14 of the last 17 years, and 20 of last 24). The Cards have reached the Sweet 16 on 21 occasions (four straight) and have advanced to the Elite Eight five of the last eight

seasons. Louisville is sixth in tournament victories (75) and is fifth in tournament appearances (41). UofL has a 75-42 overall NCAA Tournament record, reaching the Final Four 10 times.

- Only four teams -- Kentucky (55), North Carolina (46), UCLA (45), and Kansas (44) -- have more NCAA Tournament appearances than Louisville's 41.
- U of L Coach Rick Pitino has a 53-18 record in NCAA Tournament play (.746), ranking him second among active coaches in winning percentage and 10th all time. Only three coaches have coached more Final Four teams than Pitino's seven, a feat matched by one other. Pitino is the first coach to win an NCAA Championship at two different scho lead three different teams to the Final Four; is or

to lead four different schools to the NCAA Tournament; and one of 11 active collegiate coaches who have won an NCAA Championship.

- Only three teams have been to more Sweet 16 appearances than Louisville's 21 since the NCAA began Sweet 16 records in 1975 (North Carolina 26, Kentucky 26, Duke 24).
- U of L Coach Rick Pitino has guided

20 teams to NCAA tournament

nools; the first to one of 11 coaches	Michigan State 9 Indiana8
U of L in the NC	AA Tournament
NCAA Tournament	Appearances 41
(32 of the last 39 y	ears; 20 of last 24)
All-Time NCAA Tou	ırn. Record 75-42
Sweet 16 Appearar	nces21
	nces 10
NCAA Championsh	ips 3

Pitino's NCAA Tourn. Record 53-18

Pitino's NCAA Tourn. Appearances . 20

All-Time NCAA

Appearances

North Carolina . 18

UCLA 17

Kentucky 17

Duke 16

Kansas 14

Ohio State 11

Louisville 10

Final Four

(ACC Standings through Dec. 25)	
School ACC Overall	Streak
Louisville 0-0 11-1	W 6
Miami 0-0 10-1	W 5
Pittsburgh 0-0 10-1	W 6
Virginia 0-0 10-1	W 9
North Carolina 0-0 10-2	W 3
Duke 0-0 9-2	L 1
Florida State 0-0 9-2	W 5
Georgia Tech 0-0 9-3	W 2
NC State 0-0 9-3	W 5
Syracuse 0-0 9-3	W 2
Notre Dame 0-0 8-3	W 1
Wake Forest 0-0 8-3	L 1
Virginia Tech 0-0 8-4	L 1
Clemson 0-0 7-5	L 2
Boston College 0-0 6-6	W 3

Upcoming ACC Games Saturday, December 26 Louisville at Kentucky - CBS Noon



Sunday, December 27

Texas Southern at Syracuse - ESPNU 2:00

Monday, December 28 UNCG at North Carolina - ESPNU6:00 Elon at Duke - ESPNU8:00

Tuesday, December 29

Liberty at Notre Dame - ESPNU	3:00
Florida State at Florida - ESPN2	7:00
Princeton at Miami - ESPN3	7:00
Northeastern at NC State - RSN	7:00
Duquesne at Georgia Tech - ESPN3	7:00
Wake Forest at LSU - SECN	8:00

Louisville in ACC Statistics

Team Statistics	Stat	Rank
Scoring Offense	86.1	4
Scoring Defense	55.9	1
Scoring Margin	+30.2	1
FT Percentage	680	11
FG Percentage	519	1
FG Pct. Defense	352	1
3-Pt. Percentage	381	6
3-Pt. Percentage Defense	290	1
Rebounding Margin	+14.9	1
Blocked Shots	5.8	3
Assists	15.3	4
Steals	8.4	2
Turnover Margin	+4.8	1
Assists-Turnover Ratio		
3FG Made	6.8	8

Scoring 5. Damion Lee 17.3 18. Trey Lewis 14.7
Rebounding 11. Chinanu Onuaku 7.5 25. Mangok Mathiang 5.7
Assists 10. Quentin Snider 4.4
Assists-Turnovers Ratio 3. Quentin Snider 3.53

Three-Pointers Made	
10. Damion Lee	2.1
10. Trey Lewis	2.1
Three Point Percenta	ge
7. Trey Lewis	431
9. Damion Lee	385
Offensive Rebounds	
5. Chinanu Onuaku	3.0
Free Throw Percentag	ge
3. Damion Lee	891

Blocked Shots 3. Damion Lee 1.8 4. Chinanu Onuaku 2.0

appearances, including 12 of his last 13 years at Louisville (nine straight). His last six straight Kentucky teams reached the NCAA Tournament. The Wildcats won the 1996 NCAA title and were national runner-up in 1997 under his guidance.

Last time an individual had ...

	For Louisville	For A Louisville Opponent
30 or more points	31 by Wayne Blackshear vs. CSUN (12/23/14)	31 by Devin Thomas, Wake Forest (1/4/15)
35 or more points	42 by Russ Smith vs. Houston (3/14/14)	36 by Scottie Reynolds, Villanova (1/11/10)
20 points in a half	20 by Chris Jones vs. Clemson, 2H (1/7/15)	24 by Austin Freeman, Georgetown, 2H (2/23/10)
15 or more rebounds	15 by Montrezl Harrell vs. North Carolina (1/31/15)	18 by Ryan Taylor, Marshall (11/21/14)
20 or more rebounds	23 by Ellis Myles vs. Tennessee St. (12/1/01)	21 by Dwayne Whitfield, Jackson St. (11/23/94)
A four-point play	Russ Smith vs. Kentucky (12/31/11)	Jimenez Porcher, FIU (12/5/14)
12 made free throws	12 by Russ Smith vs. UConn, 15 att. (1/18/14)	12 by Anthony Davis, Kentucky (12/31/11)
7 made three-point goals	7 by Preston Knowles vs. Syracuse (2/12/11)	7 by Anthony Mason Jr., St. John's (1/26/08)
10 or more assists	11 by Chris Jones vs. Virginia Tech (1/13/15)	10 by Elfrid Payton, Louisiana Lafayette (12/7/13)
5 or more blocked shots	5 by Chinanu Onuaku vs. UMKC (12/22/15)	5 by Cheikh Mbodj, Cincinnati (3/4/13)
5 or more steals	5 by Damion Lee vs. Michigan State (12/2/15)	5 by Will Cummings, Temple (2/27/14)

The Last Time a Team ...

	Louisville	Opponent
Scored 100 points	111-63 win over Grand Canyon (12/5/15)	101-104 5OT loss to Notre Dame (2/9/13)
Scored less than 50 points	52-47 loss at Virginia (2/7/15)	75-47 victory over UMKC (12/22/15)
Scored 60 points in a half	61 vs. Gr. Canyon; 1st H of 111-63 win (12/5/15) 60 by Tulane; 2nd H of 109-96 win (1/18/90)
Scored under 20 points in a half	17 vs. Georgia Tech; 1H of 52-51 win (2/23/15)	19 by Kennesaw St. 1H, 94-57 UL win (12/16/15)
Had a +20 Rebound Margin	25 (47-22) vs. Kennesaw State (12/16/15)	26 (57-31) by Kentucky (12/31/11)
Grabbed 60 or more rebounds	60 vs. Jacksonville State (11/17/14)	60 by George Mason (1/4/94)
Grabbed less than 25 rebounds	24 vs. USF (1/12/12)	22 by Kennesaw State (12/16/15)
Shot 60% or better from the field	.652 (30-46) vs. Pittsburgh (1/25/15)	.614 (43-70) by Charlotte (2/11/01)
Shot 30% or below from the field	.295 (18-61) vs. Duke (1/17/15)	.298 (14-47) by UMKC (12/22/15)
Shot 70% from the field for a half	.708 (17-24) vs. Pittsburgh in 1st H (1/25/15)	.765 (13-17) by Georgetown in 2nd H (1/31/11)
Made 5 or less free throws	4 vs. Kennesaw State (12/16/15)	2 by UC Irvine (3/20/15)
Made 15 three-point goals	16 (in 30 attempts) vs. Rutgers (2/16/14)	17 by Notre Dame (2/4/06)
Made No three-point goals	0 vs. Pittsburgh (2/11/15)	0 by Cal State Northridge (12/23/14)
Shot 60% from the three-point line	.739 (17-23) vs. Morgan State (12/27/10)	.600 (9-15) by Providence (1/10/12)
Handed out 25 or more assists	28 vs. UCF (12/31/13)	25 by Notre Dame (2/28/08)
Handed out 5 or less assists	1 vs. Kentucky (12/27/14)	5 by St. Francis (11/24/15)
Committed 25 or more turnovers	26 vs. West Virginia (1/31/09)	25 by FIU (12/5/14)
Committed 5 or fewer turnovers	5 vs. NC State (2/14/15)	2 by Virginia (2/7/15)
Blocked 10 or more shots	11 vs. Cal State Northridge (12/23/14)	14 by Connecticut (3/4/06)
Had No Blocked Shots	0 vs. North Carolina A&T (3/21/13)	0 by UMKC (12/22/15)
Had 15 or more steals	16 vs. Savannah State (11/24/14)	19 by Rutgers (3/13/14)
Had No Steals	0 vs. Saint Louis (2/12/03)	0 by Saint Louis (3/22/14)

■ Tickets Available -- A limited number of tickets for UofL's home men's basketball games are on sale now. Tickets are \$43 each and are located in the upper corners and end court areas of the KFC Yum! Center. Tickets are on sale at the UofL Ticket Office, located near Gate 2 of Papa John's Cardinal Stadium at 2800 South Floyd Street. The ticket office is open weekdays from 9 a.m. until 5 p.m. Cardinal fans may also purchase tickets by visiting Ticketmaster online, calling 1-800-745-3000 or by visiting any Ticketmaster Ticket Center.

In addition to the single-game tickets, a nine-game package including all of the Cardinals' ACC home games this season is also available through an online sale. The \$387 nine-game ticket package is available through the "My Cardinals Account" link at the top of www.GoCards.com.

■ Cards vs. Non-Conference Foes -- Louisville has won 46 of its last 47 non-conference games at home in the KFC Yum! Center, spanning the last five seasons. The Cardinals won 35 straight over non-conference opponents between falling to Kentucky on Dec. 27 last season and its previous home non-conference loss on Dec. 31, 2010 to Kentucky. The only other non-conference loss UofL has suffered in the KFC Yum! Center was a 52-46 setback at the hands of Drexel on Dec. 14, 2010. Louisville is in its sixth season in the spectacular KFC Yum! Center with an overall 91-13 record in home games, including a 56-3 record against non-conference opponents. UofL has won 38 consecutive home games in November spanning the last 24 years, including a perfect 25-0 record in the KFC Yum! Center.

U of L Radio Network Affiliates

WHAS 840 AM Louisville, Ky.
(Flagship Station)
WKRD 790 AM Louisville, Ky.
WCKY 1530 AM Cincinnati, Ohio
WWRW 105.5 FM Lexington, Ky.
WSFC 1240 AM Somerset, Ky.
WYMC 1430 AM Mayfield, Ky.
WLME 102.7 FM Owensboro, Ky.
WPAD 1560 AM Paducah, Ky.
WCCK 95.7 FM Calvert City, Ky.
WKDO 98.7 FM Liberty, Ky.
WWXL 1450 AM Manchester, Ky.

Sirius XM Satellite Radio
The radio broadcast is also available for a fee through GoCards.com and CardsMobile,

the Cards' official Android/iPhone app.



0 Damion Lee

G 6-6 210 Gr. - Tr Baltimore, Md. (Drexel)

- Graduate transfer has been the top scorer for the Cardinals in eight games this season. His 17.3 points per game scoring average is fifth in the ACC. He has scored in double digits in all 12 games.
- Matched a season-high with 24 points against Grand Canyon while also totaling six rebounds and three assists.
- Grabbed a season-high five steals at No. 3 Michigan, adding a team-best 23 points. He had four steals against Western Kentucky and has nine steals in his last three games.
- Ranks third in the ACC in steals (1.8), third in free throw percentage (.891), ninth in three point goal percentage (.385) and 10th in three-pointers per game (2.1).
- Reached the 1700 point in his career against Kennesaw State. He has scored 1,746 career points, including his 1,538 points at Drexel.
 - Totaled 21 points and a season-high eight rebounds and four assists vs. St. Francis.
 - Tri-captain with Trey Lewis and Mangok Mathiang.
- Top scorer for Louisville during the Cardinals' trip to Puerto Rico in August, averaging 23.6 points, 6.2 rebounds and connecting on 15-of-38 three-pointers (.395), with a high game of 36 points against the Puerto Rico National Team.
- Fourth leading scorer in the nation as a junior at Drexel last season, averaging 21.4 points per game. His 1,538 career points in three seasons at Drexel ranks 10th on the Dragons' all-time scoring list. He scored a career-high 34 points vs. Old Dominion as a sophomore.
- Born Oct. 21, 1992 ... Graduate school major is special education, with a concentration in assistive technology. He earned a general humanities and social science degree at Drexel in June.

0 Damion Lee Gar	3-Point Rebounds																							
Opponent	Date	GSI	Min	FGI	FGA	Pct	FG	FGA	Pct	FT	FTA	Pct	Off	Def	Tot	Avg	PF	F0	Α	TO	Blk	Stl	Pts	Avg
SAMFORD	11/13/15	*	20	5	11	.455	2	4	.500	2	21	.000	1	4	5	5.0	2	0	0	1	0	2	14	14.0
HARTFORD	11/17/15	*	27	5	11	.455	2	7	.286	6	7	.857	0	1	1	3.0	1	0	3	0	0	2	18	16.0
NORTH FLORIDA	11/21/15	*	38	10	16	.625	2	4	.500	2	21	.000	1	6	7	4.3	1	0	3	2	0	0	24	18.7
ST. FRANCIS	11/24/15	*	35	8	12	.667	1	4	.250	4	6	.667	2	6	8	5.3	2	0	4	1	0	2	21	19.3
vs Saint Louis	11/28/15	*	20	4	7	.571	1	3	.333	1	2	.500	0	0	0	4.2	5	1	0	2	0	0	10	17.4
at Michigan State	12/2/15	*	38	8	15	.533	2	8	.250	5	51	.000	0	3	3	4.0	2	0	0	4	0	5	23	18.3
GRAND CANYON	12/5/15	*	28	7	13	.538	4	7	.571	6	6 1	.000	0	6	6	4.3	2	0	3	0	0	1	24	19.1
EASTERN MICH.	12/12/15	*	30	4	10	.400	2	6	.333	6	61	.000	0	4	4	4.3	1	0	2	1	0	1	16	18.8
KENNESAW ST.	12/16/15	*	26	5	9	.556	4	7	.571	4	4 1	.000	1	6	7	4.6	0	0	0	2	0	0	18	18.7
WESTERN KY.	12/19/15	*	36	4	12	.333	2	5	.400	5	7	.714	0	6	6	4.7	1	0	3	1	0	4	15	18.3
UMKC	12/22/15	*	29	5	8	.625	2	4	.500	2	21	.000	1	2	3	4.5	2	0	1	2	0	3	14	17.9
UTAH VALLEY	12/23/15	*	21	2	8	.250	1	6	.167	6	6 1	.000	1	0	1	4.3	1	0	2	0	0	2	11	17.3

0 Damion Lee Season Highs

Points 24 vs. North Florida (11/21) vs. Grand Canyon (12/5) Reb. 8 vs. St. Francis Brooklyn (11/24) Asst. 4 vs. St. Francis Brooklyn (11/24) Blocks none

FGM 10 vs. North Florida (11/21) FGA 16 vs. North Florida (11/21) 3FGM 4 vs. Grand Canyon (12/5)

Steals 5 vs. Michigan St.(12/2)

vs. Kennesaw St. (12/16) 3FGA 8 vs. Michigan St.(12/2)

FT 6 (4 times) latest: vs. Utah Valley (12/23)

FTA 7 vs. Hartford (11/17)

vs. Western Kentucky (12/19)

0 Damion Lee

Games With	Season	Career*
Double-Figure scoring	12	86
6 or more rebounds	4	40
4 or more assists	1	12
A blocked shot	0	21
A steal	9	69
A three-pointer	12	91
20+ points	4	32
30+ points	0	7
*career includes previous scho	ools	

0 Damion Lee Statistics

Year	GP	GS	Min	Avg	FG	FGA	Pct	3FG 3	BFGA	Pct	FT	FTA	Pct	OReb [OReb	Reb	Avg	PF	FO	Ast	TO	Blk	Stl	Pts	Avg
2015-16	12	12	348	29.0	67	132	.508	25	65	.385	49	55	.891	7	44	51	4.3	20	1	21	16	0	22	208	17.3
TOTAL	12	12	348	29.0	67	132	.508	25	65	.385	49	55	.891	7	44	51	4.3	20	1	21	16	0	22	208	17.3

2 Quantin Spidar Statistics

2 Quentin Snider

G 6-1 180 So. - 1L Louisville, Ky. (Ballard HS)

- Among the top three in minutes played, he has scored at least nine points in 10 games this season.
- His 53 assists with just 15 turnovers this season ranks him third in the ACC and 24th nationally in assists-to-turnover ratio (3.50). His 4.4 assists per game is sixth in the ACC. He has committed a turnover an average of just once every 22 minutes of action.
- Led the Cardinals with a career-high matching 16 points and four assists against Western Kentucky.
- Handed out a career-best eight assists against Grand Canyon, adding 12 points and four rebounds in the game. Also dished out eight assists against Kennesaw State.
- Handed out as many as six assists four times this year, which was his freshman year high accomplished vs. North Carolina on March 12, 2015.
- The Cardinals' top returning scorer (4.1 ppg), he started 10 of the Cardinals' last 11 games as a freshman. He committed just three turnovers in four NCAA Tournament games while averaging 11.0 points, 4.1 rebounds and 2.0 assists.
- Scored a career-high 16 points, grabbed five rebounds, handed out two assists, committed just one turnover in 37 minutes, and sank two free throws with 8.9 seconds remaining for the winning margin as the Cardinals prevailed 57-55 over UC Irvine in the NCAA Second Round.
- Named to the 2015 All-ACC Academic Men's Basketball team, one of a leaguehigh seven Cardinals selected for the honor.
 - Born Feb. 14, 1995 ... Major is communication.

2 Quentin Snider Game-by-Game Opponent Date GS Min FGFGA Pct FG FGA Pct FT FTA Pct Off Def Tot Avg PF FO A TO Blk Stl Pts Avg SAMFORD 11/13/15 24 5 8 .625 2 4 .500 0 1 .000 0 3 3 3.0 1 0 4 1 0 2 12 12.0 **HARTFORD** 3 .333 11/17/15 26 4 8 500 1 0 0 .000 0 3 3 3.0 1 0 6 0 0 0 9 10.5 NORTH FLORIDA 11/21/15 * 33 4 14 .286 1 5 .200 0 0 .000 1 3 4 3.3 0 0 6 2 0 0 9 10.0 ST. FRANCIS 11/24/15 * 27 4 10 .400 2 4 .500 0 0 .000 0 2 2 3.0 1 0 2 2 0 1 10 10.0 11/28/15 * 39 3 7 .429 1 2 .500 3 4 .750 0 1 2.6 3 0 4 vs Saint Louis 1 0 0 0 10 12/2/15 * 25 at Michigan State 2 8 .250 0 1 .000 0 0 .000 1 - 1 2 2.5 4 0 1 0 0 1 4 GRAND CANYON 12/5/15 * 25 5 9 .556 1 5 .200 1 2 .500 2 2 4 2.7 2 0 8 2 0 1 12 EASTERN MICH. 12/12/15 * 28 4 8 .500 2 6 .333 3 4 .750 0 3 3 2.8 2 0 4 1 0 0 13 KENNESAW ST. 12/16/15 * 21 4 9 .444 1 3 .333 0 0 .000 0 3 3 2.8 1 0 8 2 0 1 9 5 14 .357 WESTERN KY. 12/19/15 36 3 31.000 3 4 .750 2 2 4 2.9 3 0 4 2 0 0 16 12/22/15 * 24 1 4 .250 0 2 .000 0 0 .000 0 0 0 2.6 2 0 2 1 0 2 2 9.6 **UMKC** UTAH VALLEY 12/23/15 * 22 5 7 .714 2 21.000 3 4 .750 1 0 1 2.5 1 0 4 2 0 3 15 10.1

3-Point



2 Quentin Snider Season Highs

Points 16 vs. Western Kentucky (12/19)

Reb. 4 (3 times) *latest:* vs. Western Ky. (12/19)

Asst. 8 vs. Grand Canyon (12/5)

vs. Kennesaw St. (12/16)

Blocks none

Steals 3 vs. Utah Valley (12/23)

FGM 5 (4 times) latest: vs. Utah Valley (12/23)

FGA 14 vs. North Florida (11/21)

vs. Western Kentucky (12/19)

3FGM 3 vs. Western Kentucky (12/19)

3FGA 6 vs. Eastern Michigan (12/12)

FT 3 (4 times) latest: vs. Utah Valley (12/23)

FTA 4 (4 times) latest: vs. Utah Valley (12/23)

2 Quentin Snider Career Highs

Points 16 vs. UC Irvine (3/20/15)

vs. Western Kentucky (12/19/15)

Reb. 5 (3 times) *latest:* vs. Michigan State (3/29/15)

Asst. 8 vs. Grand Canyon (12/5/15)

vs. Kennesaw St. (12/16/15)

Blocks 1 vs. Michigan State (3/29/15)

Steals 3 vs. Utah Valley (12/23/15)

FGM 6 vs. UC Irvine (3/20/15)

FGA 14 vs. North Florida (11/21/15)

vs. Western Kentucky (12/19/15)

3FGM 3 (3 times) latest: vs. Western Ky. (12/19/15)

3FGA 9 vs. Syracuse (2/18/15)

FT 3 (5 times) *latest:* vs. Utah Valley (12/23/15)

FTA 6 vs. NC State (3/27/15)

2 Quentin Snider

Games With	Season	Career
Double-Figure scoring	7	13
6 or more rebounds	0	0
4 or more assists	9	14
A blocked shot	0	1
A steal	7	14
A three-pointer	10	21
20+ points	0	0

Z QUEIIIIII	Siliue	Juan	เอแบอ																						
Year	GP	GS	Min	Avg	FG	FGA	Pct	3FG	BFGA	Pct	FT	FTA	Pct	OReb I	DReb	Reb	Avg	PF	FO	Ast	TO	Blk	Stl	Pts	Avg
2014-15	36	10	589	16.4	53	152	.349	19	67	.284	21	38	.553	9	49	58	1.6	43	0	47	29	1	11	146	4.1
2015-16	12	10	330	27.5	46	106	.434	16	40	.400	13	19	.684	8	22	30	2.5	21	0	53	15	0	11	121	10.1
TOTAL	48	20	919	19.1	99	258	.384	35	107	.327	34	57	.596	17	71	88	1.8	64	0	100	44	1	22	267	5.6

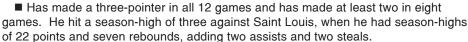
Rebounds

3 Trey Lewis

*Л*ОШКИПИЗ

G 6-2 185 Gr. - Tr. Garfield Heights, Ohio (Cleveland State)

- Graduate transfer is a starter in the Cards' backcourt.
- Second-leading scorer for Louisville (14.7) and second in assists (2.8).
- Named the Billy Minardi Classic MVP after leading the Cardinals in scoring consecutive nights with 17 points against UMKC and 21 points against Utah Valley, averaging 19.0 points and 5.0 rebounds.



- Has scored 1,253 career points, including his 1,098 points at Penn State and Cleveland State.
 - Produced 21 points, six rebounds and six assists at No. 3 Michigan State.
 - Handed out season-best seven assists against St. Francis.
 - Tri-captain with Damion Lee and Mangok Mathiang.
- Led Cleveland State in scoring last season, averaging 16.3 points (fifth in Horizon League) while burying a CSU single-season record 96 three-pointers (.423, 96-of-227).
- Entered the season with 1,098 points in his three collegiate seasons, including 111 as a freshman at Penn State. He scored a career-high 32 points against Mt. Vernon Nazarine on Dec. 15, tying the CSU single-game record with nine three-pointers.
- Born Oct. 18, 1992 ... Graduate school major is higher education. He earned a communication management degree at Cleveland State in May.

3 Trey Lewis Gam	e-by-Gar	ne					3-F	oint				Re	bou	nds										
Opponent	Date	GS	Min	FGI	FGA	Pct	FG	FGA	Pct	FT	FT/	N Pct	Off	Def	Tot	Avg	PF	FO	Α	ТО	Blk	Stl	Pts	Avg
SAMFORD	11/13/15	, *	23	1	8	.125	1	4	.250	4	6	.667	0	2	2	2.0	1	0	6	3	1	0	7	7.0
HARTFORD	11/17/15	*	25	4	8	.500	2	4	.500	1	11	1.000	0	5	5	3.5	2	0	3	1	0	1	11	9.0
NORTH FLORIDA	11/21/15	*	36	7	16	.438	1	3	.333	0	0	.000	1	3	4	3.7	1	0	1	0	0	1	15	11.0
ST. FRANCIS	11/24/15	*	29	2	8	.250	1	4	.250	2	2	1.000	1	5	6	4.3	2	0	7	1	0	1	7	10.0
vs Saint Louis	11/28/15	*	36	7	15	.467	3	7	.429	5	6	.833	1	6	7	4.8	1	0	2	2	0	2	22	12.4
at Michigan State	12/2/15	*	36	7	13	.538	2	6	.333	5	5	1.000	3	3	6	5.0	2	0	3	3	0	1	21	13.8
GRAND CANYON	12/5/15	*	24	5	6	.833	2	2 1	.000	4	4	1.000	1	3	4	4.9	1	0	0	2	0	1	16	14.1
EASTERN MICH.	12/12/15	*	24	4	9	.444	3	6	.500	0	0	.000	0	1	1	4.4	2	0	4	4	0	2	11	13.8
KENNESAW ST.	12/16/15	*	28	5	10	.500	3	7	.429	0	0	.000	1	2	3	4.2	2	0	1	1	0	1	13	13.7
WESTERN KY.	12/19/15	*	30	7	11	.636	1	3	.333	0	0	.000	0	1	1	3.9	3	0	3	3	0	1	15	13.8
UMKC	12/22/15	*	26	5	11	.455	3	6	.500	4	5	.800	0	3	3	3.8	1	0	1	0	1	1	17	14.1
UTAH VALLEY	12/23/15	*	25	7	10	.700	3	6	.500	4	6	.667	0	7	7	4.1	1	0	2	1	0	0	21	14.7

3 Trey Lewis Season Highs

Points 22 vs. Saint Louis (11/28) Reb. 7 vs. Saint Louis (11/28) vs. Utah Valley (12/23)

Asst. 7 vs. St. Francis Brooklyn (11/24)

Blocks 1 vs. Samford (11/13) vs. UMKC (12/22)

Steals 2 vs. Saint Louis (11/28)

vs. Eastern Michigan (12/12)

FGM 7 (5 times) latest: vs. Utah Valley (12/23)

FGA 16 vs. North Florida (11/21)

3FGM 3 (5 times) latest: vs. Utah Valley (12/23)

3FGA 7 vs. Saint Louis (11/28)

vs. Kennesaw St. (12/16)

FT 5 vs. Saint Louis (11/28) vs. Michigan St.(12/2)

FTA 6 (3 times) latest: vs. Utah Valley (12/23)

3 Trey Lewis

Games With	Season	Career*
Double-Figure scoring	10	67
6 or more rebounds	4	17
4 or more assists	3	31
A blocked shot	2	17
A steal	10	61
A three-pointer	12	92
20+ points	3	18
*career includes previous sch	ools	

3 Trev Lewis Statistics

Year	GP	GS	Min	Avg	FG	FGA	Pct	3FG 3	FGA	Pct	FT	FTA	Pct	OReb [DReb	Reb	Avg	PF	FO	Ast	TO	Blk	Stl	Pts	Avg
2015-16	12	12	342	28.5	61	125	.488	25	58	.431	29	35	.829	8	41	49	4.1	19	0	33	21	2	12	176	14.7
TOTAL	12	12	342	28.5	61	125	.488	25	58	.431	29	35	.829	8	41	49	4.1	19	0	33	21	2	12	176	14.7

4 Dillon Avare

G 6-0 155 So. - 1L Lexington, Ky. (Lexington Catholic HS)

- Reserve walk-on has played in four games this season.
- Was unavailable for action for seven games with a foot injury, but has returned to active status and played in the last two games.
- Buried his two three-point attempts vs. Hartford to score a career-high six points.
- Made a key free throw in the second half of the Cardinals' 2015 NCAA East Region championship game against Michigan State.
 - Redshirted the 2013-14 season.
- Averaged 11.2 points, 2.8 rebounds and a team-high 4.3 assists as a senior in 2012-13 in helping Lexington Catholic post a 22-12 record and reach the 11th Region championship game.
- Played with fellow UofL walk-on David Levitch on the same AAU team before high school.
 - Born March 18, 1995 ... Major is economics with a minor in finance.

4 Dillon Avare Ga	ame-by-Ga	ame			3-	Point				Re	bour	ds										
Opponent	Date	GS Min	FGF	GA F	ct F	FGA	Pct	FT	FTA	Pct	Off [Def	Tot	Avg	PF	F0	Α	то	Blk	Stl	Pts	Avg
SAMFORD	11/13/15	3	0	0.0	00 (0 0	.000	0	0	.000	0	0	0	0.0	1	0	1	1	0	0	0	0.0
HARTFORD	11/17/15	4	2	21.0	00 2	2 2	1.000	0	0	.000	0	0	0	0.0	1	0	0	0	0	0	6	3.0
UMKC	12/22/15	2	0	1 .0	00 () 1	.000	0	0	.000	0	0	0	0.0	0	0	0	0	0	0	0	2.0
UTAH VALLEY	12/23/15	5	0	2 .0	00 () 1	.000	0	0	.000	0	0	0	0.0	1	0	0	0	0	0	0	1.5

4 Dillon Avare Statistics GP GS Min Avg FG FGA Pct 3FG 3FGA Pct FT FTA Pct OReb DReb Reb Avg

2014-15	8	0	27	3.4	1	5	.200	0	4	.000	2	3	.667	1	3	4	0.5	3	0	0	1	0	0	4	0.5
2015-16	4	0	14	3.5	2	5	.400	2	4	.500	0	0	.000	0	0	0	0.0	3	0	1	1	0	0	6	1.5
TOTAL	12	0	41	3.4	3	10	.300	2	8	.250	2	3	.667	1	3	4	0.3	6	0	1	2	0	0	10	0.8

5 Matz Stockman

F/C 7-0 210 So. - 1L Oslo, Norway (Canarias Basketball Acad.)

- First name is pronounced Motts.
- Scored in all seven of his appearances this season.
- Is averaging 6.5 points and 3.3 rebounds in his four appearances over the last five games.
- Scored a career-high eight points against Kennesaw State while grabbing a career-high five rebounds.
 - Had six points and two rebounds in five minutes against Eastern Michigan.
- Scored eight points in the second half of the Cards' first game against the Puerto Rico Junior team during UofL's summer trip to Puerto Rico.
 - Has a 7-6 wingspan.
- Stockman and fellow freshmen Anas Mahmoud are the first seven-footers to play for the Cardinals since Felton Spencer, a 7-0 center from Louisville who scored 1,168 points at UofL from 1986-90.
 - Born Jan. 10, 1995 ... Major is undecided.

5 Matz Stockman	Game-by	/-Game				3-F	oint				Re	bou	nds										
Opponent	Date	GS Min	FGF	GA	Pct	FG	FGA	Pct	FT	FTA	Pct	Off	Def	Tot	Avg	PF	F0	Α	то	Blk	Stl	Pts	Avg
SAMFORD	11/13/15	5 8	1	1	1.000	0	0	.000	0	0	.000	0	0	0	0.0	0	0	0	0	0	0	2	2.0
HARTFORD	11/17/15	6	0	1	.000	0	0	.000	1	2	.500	1	2	3	1.5	0	0	0	1	0	0	1	1.5
GRAND CANYON	12/5/15	6	2	3	.667	0	0	.000	0	0	.000	2	2	4	2.3	2	0	1	1	0	0	4	2.3
EASTERN MICH.	12/12/15	5 5	2	2	1.000	0	0	.000	2	2 1	.000	1	1	2	2.3	0	0	0	0	0	0	6	3.3
KENNESAW ST.	12/16/15	5 11	4	5	.800	0	0	.000	0	0	.000	2	3	5	2.8	3	0	0	0	0	0	8	4.2
UMKC	12/22/15	12	2	4	.500	0	0	.000	2	3	.667	0	1	1	2.5	2	0	0	0	2	0	6	4.5
UTAH VALLEY	12/23/15	5 10	2	3	.667	0	0	.000	2	6	.333	3	2	5	2.9	1	0	0	1	0	0	6	4.7



4 Dillon Avare Season Highs

Points 6 vs. Hartford (11/17)
Reb none
Asst 1 vs. Samford (11/13)
Blocks none
Steals none
FGM 2 vs. Hartford (11/17)
FGA 2 vs. Hartford (11/17)
vs. Utah Valley (12/23)
3FGM 2 vs. Hartford (11/17)
3FGA 2 vs. Hartford (11/17)
FT none ` ´

FTA none

PF FO Ast

4 Dillon Avare Career Highs

4 Dillon Avale Caleer Highs
Points 6 vs. Hartford (11/17/15)
Reb 3 vs. Savannah St. (11/24/14)
Asst 1 vs. Samford (11/13/15)
Blocks none
Steals none
FGM 2 vs. Hartford (11/17/15)
FGA 3 vs. Jacksonville St. (11/17/14)
3FGM 2 vs. Hartford (11/17/15)
3FGA 2 vs. Jacksonville St. (11/17/14)
vs. Hartford (11/17/15)
FT 1 vs. Jacksonville St. (11/17/14)
vs. Michigan State (3/29/15)
FTA 2 vs. Jacksonville St. (11/17/14)

5 Matz Stockman Season Highs

J Matz Stockman Scason Highs
Points 8 vs. Kennesaw St. (12/16)
Reb 5 vs. Kennesaw St. (12/16)
vs. Utah Valley (12/23)
Asst 1 vs. Grand Canyon (12/5)
Blocks 2 vs. UMKC (12/22)
Steals none
FGM 4 vs. Kennesaw St. (12/16)
FGA 5 vs. Kennesaw St. (12/16)
3FGM none
3FGA none
FT 2 (3 times) <i>latest:</i> vs. Utah Valley (12/23)
FTA 6 vs. Utah Valley (12/23)

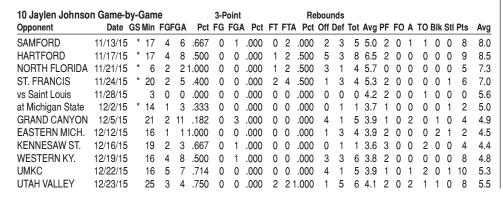
5 Matz Stockman Career Highs
Points 8 vs. Kennesaw St. (12/16/15)
Reb 5 vs. Kennesaw St. (12/16/15)
vs. Utah Valley (12/23/15)
Asst 1 vs. Savannah St. (11/24/14)
vs. Grand Canyon (12/5/15)
Blocks 2 (3 times) <i>latest:</i> vs. UMKC (12/22/15)
Steals 1 vs. Jacksonville St. (11/17/14)
vs. Fla. International (12/5/14)
FGM 4 vs. Kennesaw St. (12/16/15)
FGA 5 vs. Kennesaw St. (12/16/15)
3FGM none
3FGA none
FT 2 (3 times) latest: vs. Utah Valley (12/23/15)
FTA 6 vs. Lltah Valley (12/23/15)

D IVIALZ SIL	CKIIIa	II Stat	เรแบร																							
Year	GP	GS	Min	Avg	FG	FGA	Pct	3FG 3	FGA	Pct	FT	FTA	Pct	OReb	DReb	Reb	Avg	PF	FO	Ast	TO	Blk	Stl	Pts	Avg	
2014-15	4	0	22	5.5	2	5	.400	0	0	.000	0	2	.000	2	9	11	2.8	6	0	1	3	4	2	4	1.0	
2015-16	7	0	58	8.3	13	19	.684	0	0	.000	7	13	.538	9	11	20	2.9	8	0	1	3	2	0	33	4.7	
TOTAL	44		00	7.0	4.5	0.4	005			000	7	4.5	407	44	-00	04	0.0	4.4						07	0.4	

10 Jaylen Johnson

F 6-9 225 So. - 1L Ypsilanti, Mich. (Ypsilanti HS)

- Starter at power forward for the Cardinals in five games.
- Has averaged 9.0 points and 5.7 rebounds over the last three games.
- Had eight points and six rebounds against Western Kentucky, his most productive game since the second game of the year.
- Scored a career-high 10 points against UMKC while also pulling down five rebounds.
- Nearly produced a double-double against Hartford in the Cards' second game of the year with nine points and eight rebounds.
- Scored at least five points in seven games and grabbed at least four rebounds in nine games.
- A finalist for the 2014 Hal Schram Mr. Basketball award in Michigan, Johnson was a first team all-state selection and was the *Ann Arbor News* Washtenaw County Player of the Year.
- His mother Janetta Johnson played for Wisconsin and professionally in Portugal. Her 130 blocked shots in 1988-89 is the Badgers' single-season record.
 - Born Aug. 7, 1996 ... Major is communication.





10 Jaylen Johnson Season Highs

Points 10 vs. UMKC (12/22)
Reb. 8 vs. Hartford (11/17)
Asst. 2 vs. Grand Canyon (12/5)
vs. Utah Valley (12/23)

Blocks 2 vs. Eastern Michigan (12/12) Steals 1 (4 times) *latest:* vs. UMKC (12/22)

FGM 5 vs. UMKC (12/22) FGA 11 vs. Grand Canyon (12/5)

3FGM none

3FGA 3 vs. Grand Canyon (12/5) FT 2 vs. St. Francis Brooklyn (11/24) vs. Utah Valley (12/23)

FTA 4 vs. St. Francis Brooklyn (11/24)

10 Jaylen Johnson Career Highs

Points 10 vs. UMKC (12/22/15)

Reb. 8 vs. Hartford (11/17/15)

Asst. 2 vs. Grand Canyon (12/5/15)

vs. Utah Valley (12/23/15)

Blocks ... 2 vs. Eastern Michigan (12/12/15)

Steals ... 1 (8 times) *latest*: vs. UMKC (12/22/15)

FGM 5 vs. UMKC (12/22/15)

FGA 11 vs. Grand Canyon (12/5/15)

3FGM 1 vs. Savannah St. (11/24/14)

3FGA 3 vs. Grand Canyon (12/5/15)

FT 2 vs. St. Francis Brooklyn (11/24/15)

vs. Utah Valley (12/23/15)
FTA 4 vs. St. Francis Brooklyn (11/24/15)

10 Jaylen Johnson

,		
Games With	Season	Career
Double-Figure scoring		1
6 or more rebounds	3	3
4 or more assists	0	0
A blocked shot	3	6
A steal	4	8
A three-pointer	0	1
20+ points		0

10 Jaylen Johnson Statistics

Year	GP	GS	Min	Avg	FG	FGA	Pct	3FG 3F	FGA	Pct	FT	FTA	Pct	OReb I	OReb	Reb	Avg	PF	FO	Ast	TO	Blk	StI	Pts	Avg
2014-15	23	0	106	4.6	13	27	.481	1	1	1.000	2	5	.400	13	16	29	1.3	20	0	2	6	3	4	29	1.3
2015-16	12	5	190	15.8	30	58	.517	0	6	.000	6	12	.500	24	25	49	4.1	20	0	6	7	4	4	66	5.5
TOTAL	35	5	296	8.5	43	85	.506	1	7	.143	8	17	.471	37	41	78	2.2	40	0	8	13	7	8	95	2.7

11 Jay Henderson

G 6-4 180 Fr. - HS Orlando, Fla. (Lake Highland Prep)

- Walk-on who transferred to UofL from St. John's, where he attended college but did not play basketball there his freshman year.
 - Has seen action in eight games this season.
- Knocked down his first three-pointer of the season against Kennesaw State, for a season-high three points, his first collegiate points.
- Scored a team-high 16 points in the Cardinals opening game against the Puerto Rico Junior Team in August.
- Averaged 13.1 points, 3.3 rebounds, 1.7 assists and 1.5 steals as a senior in 2013-14 in helping Lakeland Prep post a 28-4 record and win the second straight Florida Class 4A state championship. He scored over 1,100 points in his final three seasons at Lake Highland Prep.
- His father Jay played basketball at Penn State (1986-90), where he received the team's Dave Phillips Memorial Unsung Hero Award.
 - Born April 8, 1995 ... Major is undecided.

11 Jay Henderson	Game-b	y-Game	è			3-P	oint				Re	bour	nds										
Opponent	Date	GS Min	FGF	GA	Pct	FG	FGA	Pct	FT	FT/	A Pct	Off	Def	Tot	Avg	PF	F0	Α	то	Blk	Stl	Pts	Avg
SAMFORD	11/13/15	5 4	0	1	.000	0	0	.000	0	0	.000	0	0	0	0.0	0	0	1	0	0	0	0	0.0
HARTFORD	11/17/15	5 2	0	1	.000	0	0	.000	0	0	.000	0	0	0	0.0	1	0	0	0	0	0	0	0.0
NORTH FLORIDA	11/21/15	5 1	0	0	.000	0	0	.000	0	0	.000	0	0	0	0.0	0	0	0	0	0	0	0	0.0
at Michigan State	12/2/15	0+	0	0	.000	0	0	.000	0	0	.000	0	0	0	0.0	0	0	0	0	0	0	0	0.0
GRAND CANYON	12/5/15	5 1	0	0	.000	0	0	.000	0	0	.000	0	0	0	0.0	0	0	0	0	0	0	0	0.0
KENNESAW ST.	12/16/15	5 4	1	3	.333	1	2	.500	0	0	.000	0	1	1	0.2	0	0	1	0	0	2	3	0.5
UMKC	12/22/15	5 1	0	0	.000	0	0	.000	0	0	.000	0	0	0	0.1	0	0	0	0	0	0	0	0.4
UTAH VALLEY	12/23/15	5	0	2	.000	0	2	.000	0	0	.000	0	0	0	0.1	0	0	0	1	0	0	0	0.4

11 Jay Henderson Season/Career Highs

11 Jay Henderson

Games With	Season	Career
Double-Figure scoring	0	0
6 or more rebounds	0	0
4 or more assists	0	0
A blocked shot	0	0
A steal	1	1
A three-pointer	1	1
20+ points		0

11 Jay Henderson Statistics

Year	GP	GS	Min	Avg	FG	FGA	Pct	3FG 3I	FGA	Pct	FT	FTA	Pct	OReb D	Reb	Reb	Avg	PF	FO	Ast	TO	Blk	StI	Pts	Avg
2015-16	8	0	18	2.3	1	7	.143	1	4	.250	0	0	.000	0	1	1	0.1	1	0	2	1	0	2	3	0.4
TOTAL	8	0	18	2.3	1	7	.143	1	4	.250	0	0	.000	0	1	1	0.1	1	0	2	1	0	2	3	0.4

30 Ryan McMahon

INTERNATURE

G 6-0 165 Fr. - HS Sarasota, Fla. (Cardinal Mooney HS)

- A redshirt season is planned for him this year to allow for physical development.
- Saw action in both preseason exhibition games, scoring two points on a pair of free throws against Bellarmine.
- Averaged 26.4 points, 3.3 assists, 3.0 rebounds and 2.5 steals last season in leading Cardinal Mooney to a 26-4 record and the state final four for the first time in school history. He made 51 percent of his three-pointers (127-of-249) and 83 percent at the free throw line.
 - Honored as the 2015 Florida Class 3A Player of the Year.
- Finished third in the 2015 voting for Florida Mr. Basketball and was named to the Class 3A all-tournament team after scoring 16 points as his team fell in the state semifinals.
- Scored nine points against the Puerto Rico Junior Team in August in the Cardinals' opening game.
- His father Dave played basketball at Valparaiso, his mother Kim played volleyball and his sister played volleyball at Jacksonville.
 - Born Sept. 22, 1996 ... Major is business (finance).

(A			
1	(100
	-		
		1	

3FGA none FT none FTA none

30 Ryan McMahon

Points none

Reb. none Asst. none

Blocks none

Steals none

FGM none

FGA none

3FGM none

Season/Career Highs

30 Ryan McMahon

Games With	Season	Career
Double-Figure scoring	0	0
6 or more rebounds	0	0
4 or more assists	0	0
A blocked shot	0	0
A steal	0	0
A three-pointer	0	0
20+ points	0	0

30 Ryan McMaho	n Game-by-Game	3-Point		Rebounds		
Opponent	Date GS Min FGFGA	Pct FG FGA	Pct FT FTA	Pct Off Def Tot	Avg PF FO A TO Blk Stl Pts	Avg
none						

30 Ryan McMahon Statistics

Year				Avg	FG	FGA	Pct	3FG 3	FGA	Pct	FT	FTA	Pct	OReb D	Reb	Reb	Avg	PF	FO	Ast	TO	Blk	Stl	Pts	Avg
2015-16	0	0	0	0.0	0	0	.000	0	0	.000	0	0	.000	0	0	0	0.0	0	0	0	0	0	0	0	0.0
TOTAL	0	0	0	0.0	0	0	.000	0	0	.000	0	0	.000	0	0	0	0.0	0	0	0	0	0	0	0	0.0

12 Mangok Mathiang

F/C 6-10 220 Jr. - 2L Melbourne, Australia (IMG Academy)

- Pronounced MANG-go (like the fruit), with a silent "K"; MATH-ee-
- Broke the fifth metatarsal in his left foot against Western Kentucky. He had a screw inserted in the bone on Dec. 20 and is expected to be out 6-8 weeks with the injury, missing the last two games.



- Most experienced player on the team had developed at both ends of the floor.
- Tri-captain with Trey Lewis and Damion Lee.
- Has a steal in seven games and a blocked shot in seven games this season.
- MVP of the Brooklyn Hoops Holiday Invitational championship game vs. Saint Louis when he produced his first career double-double with 17 points and 13 rebounds.
- Led the 23-team 2015 World University Games in rebounding and finished tied for eighth in scoring, producing five double-doubles. He started all eight games for Australia, averaging 13.5 points and 10.3 rebounds.
- Top reserve/part-time starter at center was fourth on the team in rebounding (4.7) as a sophomore. He blocked a shot in 21 games.
- Named to the 2015 All-ACC Academic Men's Basketball team, one of a leaguehigh seven Cardinals selected for the honor.
- Had a blocked shot in 28 games his freshman year and finished seventh in the AAC in blocked shots per game (1.4).
- Born in Sudan, Africa, Mathiang lived in Melbourne, Australia for many years before moving to the United States to play a season of high school basketball at Carbondale (III.) Brehm Prep School in 2010-11.
 - Born Oct. 8, 1992 ... Major is communication with a minor in Marketing. 3-Point

12 Manyok Mauna	ing Gain	e-by-Ga	anne			3-F	OIIII				ne	boui	ius										
Opponent	Date	GS Min	FGF	GA	Pct	FG	FGA	Pct	FT	FTA	Pct	Off	Def	Tot	Avg	PF	FO	Α	то	Blk	Stl	Pts	Avg
SAMFORD	11/13/15	5 21	3	4	.750	0	0	.000	0	0	.000	2	5	7	7.0	2	0	1	1	3	1	6	6.0
HARTFORD	11/17/15	18	2	3	.667	0	0	.000	0	0	.000	1	4	5	6.0	4	0	0	0	1	1	4	5.0
NORTH FLORIDA	11/21/15	16	3	7	.429	0	0	.000	2	4	.500	4	1	5	5.7	2	0	0	0	3	1	8	6.0
ST. FRANCIS	11/24/15	5 7	1	4	.250	0	0	.000	1	2	.500	3	3	6	5.8	2	0	0	1	0	0	3	5.3
vs Saint Louis	11/28/15	* 34	6	8	.750	0	0	.000	5	6	.833	7	6	13	7.2	3	0	0	1	2	1	17	7.6
at Michigan State	12/2/15	20	3	6	.500	0	0	.000	1	2	.500	4	0	4	6.7	1	0	1	2	0	1	7	7.5
GRAND CANYON	12/5/15	* 19	2	3	.667	0	0	.000	3	6	.500	2	2	4	6.3	3	0	0	2	1	1	7	7.4
EASTERN MICH.	12/12/15	16	3	5	.600	0	0	.000	2	3	.667	0	3	3	5.9	2	0	0	0	0	1	8	7.5
KENNESAW ST.	12/16/15	16	4	5	.800	0	0	.000	0	0	.000	2	3	5	5.8	1	0	2	3	1	0	8	7.6
WESTERN KY.	12/19/15	21	0	3	.000	0	0	.000	3	6	.500	1	4	5	5.7	2	0	1	1	1	0	3	7.1

Rehounds

12 Mangok Mathiang Season Highs

Points 17 vs. Saint Louis (11/28) Reb. 13 vs. Saint Louis (11/28) Asst. 2 vs. Kennesaw St. (12/16) Blocks 3 vs. Samford (11/13) vs. North Florida (11/21)

Steals 1 (7 times) latest: vs. Eastern Michigan (12/12)

FGM 6 vs. Saint Louis (11/28) FGA 8 vs. Saint Louis (11/28)

3FGM none 3FGA none

FT 5 vs. Saint Louis (11/28)

FTA 6 (3 times) *latest*: vs. Western Ky. (12/19)

12 Mangok Mathiang Career Highs

Points 17 vs. Saint Louis (11/28/15) Reb. 13 vs. Saint Louis (11/28/15)

Asst. 2 (7 times) *latest:* vs. Kennesaw St. (12/16/15)

Blocks 5 vs. NC State (2/14/15)

Steals 3 vs. Cal State Northrige (12/23/14)

FGM 6 vs. Saint Louis (11/28/15) FGA 8 vs. Saint Louis (11/28/15)

3FGM none

3FGA none

FT 5 vs. Pittsburgh (1/25/15)

vs. Saint Louis (11/28/15)

FTA 6 (4 times) latest: vs. Grand Canyon (12/5/15)

12 Mangok Mathiang

Games With	Season	Career
Double-Figure scoring	1	5
6 or more rebounds	3	25
4 or more assists	0	0
A blocked shot	7	59
A steal	7	30
A three-pointer	0	0
20+ points	0	0

12 Mangok Mathiang Statistics

12 Mangok Mathiang Game-by-Game

Year	GP	GS	Min	Avg	FG	FGA	Pct	3FG 3F	GA	Pct	FT	FTA	Pct	OReb	DReb	Reb	Avg	PF	FO	Ast	TO	Blk	Stl	Pts	Avg
2013-14	37	14	545	14.7	47	89	.528	0	0	.000	39	63	.619	68	64	132	3.6	64	1	15	24	51	13	133	3.6
2014-15	34	9	635	18.7	31	80	.388	0	0	.000	26	54	.481	80	79	159	4.7	82	3	16	26	47	19	88	2.6
2015-16	10	2	188	18.8	27	48	.563	0	0	.000	17	29	.586	26	31	57	5.7	22	0	5	11	12	7	71	7.1
TOTAL	81	25	1368	16.9	105	217	.484	0	0	.000	82	146	.562	174	174	348	4.3	168	4	36	61	110	39	292	3.6

13 Ray Spalding

F 6-10 210 Fr. - HS Louisville, Ky. (Trinity HS)

- Starter in the last four games and five of the last six, averaging 7.0 points and 5.7 rebounds in the last three games.
- Made his first collegiate start against Grand Canyon, totaling eight points, seven rebounds and two blocked shots in 14 minutes.
- Scored in double figures in back-to-back games in November, scoring a total of 30 points while connecting on 14-of-17 shots from the field (.824).
 - Leads the team with 13 dunks.
- Earned his first collegiate double-double vs. North Florida with season highs of 18 points, 12 rebounds, four steals, two blocked shots and 31 minutes played.
- Played in all seven games during the Cards' trip to Puerto Rico in August, he scored a high of 17 points and grabbed eight rebounds vs. the Puerto Rico Junior Team.
- His 7-6 wingspan aids him in leading the team in deflections in nearly every practice.
- His AAU team "The Ville" beat the Albany (N.Y.) City Rocks to win the 11th grade AAU National Championship played in Louisville.
- Twice honored as a first-team all-state selection, he averaged 13.0 points, 8.7 rebounds and 3.1 blocked shots as a senior for Trinity High School, which was the topranked team in the state before falling in the Seventh Region semifinals.
 - His uncle Manuel Forrest played for Louisville (1981-82, 1983-85).
 - Born March 11, 1997 ... Major is undecided.

13 Ray Spalding (Game-by-	Gam	е				3-F	oint				Re	bour	nds										
Opponent	Date	GS M	lin	FGF	GA	Pct	FG	FGA	Pct	FT	FTA	Pct	Off I	Def	Tot	Avg	PF	FO	Α	то	Blk	Stl	Pts	Avg
SAMFORD	11/13/15	5	9	1	3	.333	0	0	.000	0	0	.000	1	4	5	5.0	2	0	0	0	0	0	2	2.0
HARTFORD	11/17/15	5	7	1	1	1.000	0	0	.000	1	5	.200	1	1	2	3.5	1	0	0	1	0	0	3	2.5
NORTH FLORIDA	11/21/15	; ;	31	8	10	.800	0	0	.000	2	2 1	.000	4	8	12	6.3	2	0	0	1	2	4	18	7.7
ST. FRANCIS	11/24/15	;	13	6	7	.857	0	0	.000	0	3	.000	1	2	3	5.5	2	0	0	1	2	0	12	8.8
vs Saint Louis	11/28/15	,	7	0	0	.000	0	0	.000	0	0	.000	0	1	1	4.6	0	0	0	1	0	0	0	7.0
at Michigan State	12/2/15	,	6	0	0	.000	0	0	.000	0	0	.000	0	0	0	3.8	1	0	1	1	0	0	0	5.8
GRAND CANYON	12/5/15	* *	14	3	5	.600	0	0	.000	2	3	.667	3	4	7	4.3	4	0	0	1	2	1	8	6.1
EASTERN MICH.	12/12/15	,	18	4	4	1.000	0	0	.000	3	6	.500	2	5	7	4.6	1	0	2	2	3	2	11	6.8
KENNESAW ST.	12/16/15	* .	15	0	3	.000	0	0	.000	0	0	.000	1	2	3	4.4	2	0	0	0	0	1	0	6.0
WESTERN KY.	12/19/15	* 2	23	3	5	.600	0	0	.000	0	1	.000	0	3	3	4.3	3	0	1	0	1	0	6	6.0
UMKC	12/22/15	* 2	24	3	7	.429	0	0	.000	0	0	.000	3	6	9	4.7	3	0	2	0	1	0	6	6.0
UTAH VALLEY	12/23/15	* .	19	3	4	.750	0	0	.000	3	6	.500	1	4	5	4.8	1	0	2	1	0	2	9	6.3



Reb. 12 vs. North Florida (11/21) Asst. 2 (3 times) *latest:* vs. Utah Valley (12/23) Blocks 3 vs. Eastern Michigan (12/12)

Steals 4 vs. North Florida (11/21) FGM 8 vs. North Florida (11/21) FGA 10 vs. North Florida (11/21)

3FGM none 3FGA none

FT 3 vs. Eastern Michigan (12/12) vs. Utah Valley (12/23)

FTA 6 vs. Eastern Michigan (12/12) vs. Utah Valley (12/23)

13 Ray Spalding

Games With	Season	Career
Double-Figure scoring	3	3
6 or more rebounds	4	4
4 or more assists	0	0
A blocked shot	6	6
A steal	5	5
A three-pointer	0	0
20+ points		0

13 Ray Spalding Statistics

Year	GP	GS	Min	Avg	FG	FGA	Pct	3FG 3	FGA	Pct	FT	FTA	Pct	OReb [DReb	Reb	Avg	PF	FO	Ast	TO	Blk	StI	Pts	Avg
2015-16	12	5	186	15.5	32	49	.653	0	0	.000	11	26	.423	17	40	57	4.8	22	0	8	9	11	10	75	6.3
TOTAL	12	5	186	15.5	32	49	.653	0	0	.000	11	26	.423	17	40	57	4.8	22	0	8	9	11	10	75	6.3

14 Anas Mahmoud

*Л*ОШКИПИЗ

F 7-0 210 So. - 1L Cairo, Egypt (West Oaks Academy)

- Full name is Anas Osama Mahmoud (pronounced AH-nuss mah-MOOD).
- Sprained his ankle in practice on Dec. 15 and missed three games. He returned to action against Utah Valley, playing nine minutes while matching a career-high with four blocks.
- All of his 14 blocked shots have come in his last seven games. including matching a career-high four against Grand Canyon.
- Swatted three blocked shots at Michigan State, adding six rebounds and two points.
 - Scored a career-best seven points twice this season off the bench.
 - Skilled, long big man has played in all seven games this season.
 - Grabbed six rebounds in 11 minutes of action against Samford.
- Top game as a freshman was at Western Kentucky when he scored six points, pulled down five rebounds and blocked three shots in 23 minutes of action.
- Came to the United States in September 2013 for his senior year at West Oaks. He began playing basketball on club teams in Egypt when he was 12 and played in recent years with Egyptian national teams.
 - Speaks four languages, including English, Arabic, French and German.
 - Born May 5, 1995 ... Major is engineering.

14 Anas Mahmoud	d Game-I	oy-Gai	me	е			3-P	oint				Re	ebou	nds										
Opponent	Date	GS Mi	n	FGF	GΑ	Pct	FG	FGA	Pct	FT	FT/	A Pct	Off	Def	Tot	Avg	PF	FO	Α	то	Blk	Stl	Pts	Avg
SAMFORD	11/13/15	5 1	1	0	1	.000	0	0	.000	0	1	.000	2	4	6	6.0	4	0	0	1	0	1	0	0.0
HARTFORD	11/17/15	,	6	1	2	.500	0	0	.000	1	2	.500	1	1	2	4.0	0	0	0	0	0	0	3	1.5
NORTH FLORIDA	11/21/15)	2	0	0	.000	0	0	.000	0	0	.000	0	0	0	2.7	1	0	0	0	0	0	0	1.0
ST. FRANCIS	11/24/15	1	3	3	4	.750	0	0	.000	1	4	.250	1	1	2	2.5	0	0	1	1	2	0	7	2.5
vs Saint Louis	11/28/15	2	5	3	3	1.000	0	0	.000	1	1	1.000	1	3	4	2.8	1	0	1	1	1	1	7	3.4
at Michigan State	12/2/15	2	5	1	5	.200	0	0	.000	0	4	.000	4	2	6	3.3	1	0	0	1	3	1	2	3.2
GRAND CANYON	12/5/15	5 1	4	1	1	1.000	0	0	.000	2	2	1.000	0	3	3	3.3	0	0	0	0	4	1	4	3.3
EASTERN MICH.	12/12/15	* (4	0	1	.000	0	0	.000	0	0	.000	0	0	0	2.9	3	0	1	1	0	0	0	2.9
UTAH VALLEY	12/23/15	5	9	0	0	.000	0	0	.000	1	2	.500	0	2	2	2.8	1	0	1	2	4	0	1	2.7

14 Anas Mahmoud Season Highs

Points 7 vs. St. Francis Brooklyn (11/24) vs. Saint Louis (11/28)

Reb. 6 vs. Samford (11/13), Michigan St.(12/2) Asst. 1 (4 times) *latest:* vs. Utah Valley (12/23)

Blocks 4 vs. Grand Canyon (12/5)

vs. Utah Valley (12/23)

Steals 1 (4 times) latest: vs. Grand Canyon (12/5)

FGM 3 vs. St. Francis Brooklyn (11/24) vs. Saint Louis (11/28)

FGA 5 vs. Michigan St. (12/2)

3FGM none 3FGA none

FT 2 vs. Grand Canyon (12/5)

FTA 4 vs. St. Francis Brooklyn (11/24) vs. Michigan St.(12/2)

14 Anas Mahmoud Career Highs

Points 7 vs. St. Francis Brooklyn (11/24/15) vs. Saint Louis (11/28/15)

Reb. 7 vs.Ohio State (12/3/14)

vs. Cal State Northridge (12/23/14)

Asst. 3 vs. Wake Forest (1/4/15)

Blocks 4 vs. Grand Canyon (12/5/15) vs. Utah Valley (12/23/15)

Steals 2 vs. Wake Forest (1/4/15)

FGM 3 vs. St. Francis Brooklyn (11/24/15)

vs. Saint Louis (11/28/15)

FGA 5 vs. Michigan State(12/2/15)

3FGM none 3FGA none

FT 3 vs.Ohio State (12/3/14)

FTA 4 (3 times) latest: vs. Michigan St.(12/2/15)

14 Anas Mahmoud

Games With	Season	Career
Double-Figure scoring	0	0
6 or more rebounds	2	4
4 or more assists	0	0
A blocked shot	5	18
A steal	4	7
A three-pointer	0	0
20+ points	0	0

14 Anas Mahmoud Statistics

Year	GP	GS	Min	Avg	FG	FGA	Pct	3FG 3	FGA	Pct	FT	FTA	Pct	OReb I	DReb	Reb	Avg	PF	FO	Ast	TO	Blk	Stl	Pts	Avg
2014-15	30	2	236	7.9	13	25	.520	0	0	.000	9	12	.750	17	24	41	1.4	30	0	11	14	20	4	35	1.2
2015-16	9	1	109	12.1	9	17	.529	0	0	.000	6	16	.375	9	16	25	2.8	11	0	4	7	14	4	24	2.7
TOTAL	39	3	345	8.8	22	42	.524	0	0	.000	15	28	.536	26	40	66	1.7	41	0	15	21	34	8	59	1.5

22 Deng Adel

<u> LOUISVII 443</u>

G/F 6-7 200 Fr. - HS Melbourne, Australia (Victory Rock Prep)

- Starter at small forward in the first two games before an injury sidelined him.
- Missed eight games with a sprained left knee suffered in practice on Nov. 20. He returned to practice on Dec. 20 and played 11 minutes against UMKC in first game back on the court.
- Scored a season-high eight points against Utah Valley in 15 minutes of action in his second game back from a knee injury.
 - Productive at both ends of the floor.
- Totalled 35 points, nine rebounds and six assists in a preseason public intrasquad scrimmage.
 - Has a 7-0 wingspan.
- Was born in Sudan, Africa and moved to Australia as a child, following a similar path as current UofL forward/center Mangok Mathiang.
- An all-state selection and top 25 prospect nationally, he averaged 19.1 points, 8.2 rebounds and 4.0 assists last season for Victory Rock Prep in Bradenton, Fla. as his team posted a 27-9 record.
 - Born Feb. 1, 1997 ... Major is undecided.

22 Deng Adel Le	e Game-by-Ga	ame)			3-P	oint				Re	bou	nds										
Opponent	Date GS	Min	FGF	GΑ	Pct	FG	FGA	Pct	FT	FTA	Pct	Off	Def	Tot	Avg	PF	FO	Α	то	Blk	Stl	Pts	Avg
SAMFORD	11/13/15 *	18	0	3	.000	0	0	.000	6	8	.750	1	3	4	4.0	1	0	2	4	0	0	6	6.0
HARTFORD	11/17/15 *	16	1	3	.333	0	0	.000	1	11	.000	1	2	3	3.5	4	0	1	1	0	0	3	4.5
UMKC	12/22/15	11	0	0	.000	0	0	.000	0	0	.000	0	2	2	3.0	0	0	1	1	0	0	0	3.0
UTAH VALLEY	12/23/15	15	3	5	.600	0	0	.000	2	3	.667	0	1	1	2.5	1	0	1	2	0	0	8	4.3

22 Deng Adel Season Highs

Points 8 vs. Utah Valley (12/23) Reb. 4 vs. Samford (11/13) Asst. 2 vs. Samford (11/13)

Blocks none Steals none

FGM 3 vs. Utah Valley (12/23) FGA 5 vs. Utah Valley (12/23)

3FGM none

3FGA none FT 6 vs. Samford (11/13)

FTA 8 vs. Samford (11/13)

22 Deng Adel Statistics

Year	GP	GS	Min	Avg	FG	FGA	Pct	3FG 3	FGA	Pct	FT	FTA	Pct	OReb DI	Reb	Reb	Avg	PF	FO	Ast	TO	Blk	Stl	Pts	Avg	
2015-16	4	2	60	15.0	4	11	.364	0	0	.000	9	12	.750	2	8	10	2.5	6	0	5	8	0	0	17	4.3	
TOTAL	4	2	60	15.0	4	11	.364	0	0	.000	9	12	.750	2	8	10	2.5	6	0	5	8	0	0	17	4.3	

23 David Levitch

JMUSSJIY 4

G 6-3 180 Jr. - 2L Goshen, Ky. (North Oldham HS)

- Last name is pronunced LEV-itch.
- Has seen action in 10 games this season.
- Dependable presence on the court.
- Scored a career-high nine points against both Grand Canyon and vs. Cal State Northridge (12-23-14) as a sophomore.
 - Played in all five post-season games as a sophomore,

contributing a rebound and an assist against UC Irvine in the NCAA Second Round.

- Saw action in 18 games as a freshman, including a pair of AAC Tournament contests.
- Averaged 24.0 points, 5.7 rebounds and 4.3 assists as a senior in helping North Oldham High School produce an 18-11 record. His scoring average ranked him seventh in the state.
 - Born Sept. 28, 1994 ... Major is sport administration.

23 David Levitch	Game-by	-Game			3-F	oint				Re	bour	nds										
Opponent	Date	GS Min	FGF	GA Pct	FG	FGA	Pct	FT	FTA	Pct	Off I	Def	Tot	Avg	PF	FO	Α	то	Blk	Stl	Pts	Avg
SAMFORD	11/13/15	11	1	1 1.000	1	11	.000	1	2	.500	0	1	1	1.0	1	0	0	1	0	0	4	4.0
HARTFORD	11/17/15	8	1	2 .500	0	1	.000	0	0	.000	0	1	1	1.0	0	0	2	0	0	0	2	3.0
NORTH FLORIDA	11/21/15	2	0	0 .000	0	0	.000	0	0	.000	0	0	0	0.7	0	0	0	0	0	1	0	2.0
ST. FRANCIS	11/24/15	9	0	1 .000	0	0	.000	0	0	.000	1	1	2	1.0	1	0	1	0	0	0	0	1.5
vs Saint Louis	11/28/15	5 2	0	1 .000	0	1	.000	0	0	.000	0	0	0	8.0	0	0	0	0	0	0	0	1.2
GRAND CANYON	12/5/15	8	3	3 1.000	2	21	.000	1	2	.500	0	1	1	0.8	0	0	0	1	0	0	9	2.5
EASTERN MICH.	12/12/15	9	1	1 1.000	0	0	.000	0	0	.000	0	1	1	0.9	1	0	0	1	0	1	2	2.4
KENNESAW ST.	12/16/15	15	2	3 .667	1	2	.500	0	1	.000	1	0	1	0.9	2	0	2	0	0	0	5	2.8
UMKC	12/22/15	3	0	0 .000	0	0	.000	0	0	.000	0	0	0	0.8	0	0	0	0	0	0	0	2.4
UTAH VALLEY	12/23/15	14	0	1 .000	0	0	.000	4	4 1	.000	0	1	1	8.0	2	0	0	0	0	2	4	2.6
OO David Lavitale (

23 David Levitch Season Highs

Points 9 vs. Grand Canyon (12/5) Reb. 2 vs. St. Francis Brooklyn (11/24) Asst. 2 vs. Hartford (11/17), Kennesaw St. (12/16)

ASSI. 2 VS. Hartioru († 1717), Kerinesaw Si. († 2710

Blocks none

Steals 2 vs. Utah Valley (12/23) FGM 3 vs. Grand Canyon (12/5)

FGA 3 vs. Grand Canyon (12/5), Ken. St. (12/16)

3FGM 2 vs. Grand Canyon (12/5)

3FGA 2 vs. Grand Canyon (12/5), Ken. St. (12/16)

FT 4 vs. Utah Valley (12/23)

FTA 4 vs. Utah Valley (12/23)

23 David Levitch Career Highs

Points 9 vs. Cal State Northrige (12/23/14) vs. Grand Canyon (12/5/15)

Reb. 2 vs. Louisiana Lafayette (12/7/13) vs. St. Francis Brooklyn (11/24/15)

Asst. 2 vs. Hartford (11/17/15)

vs. Kennesaw St. (12/16/15)

Blocks none

Steals 2 vs. Marshall (11/21/14)

vs. Utah Valley (12/23/15)

FGM 3 vs. Cal State Northrige (12/23/14)

vs. Grand Canyon (12/5/15)

FGA 4 vs. Cal State Northrige (12/23/14)

3FGM 3 vs. Cal State Northrige (12/23/14)

3FGA 4 vs. Cal State Northrige (12/23/14) FT 4 vs. Utah Valley (12/23/15)

FTA 4 (4 times) *latest:* Utah Valley (12/23/15)

23 David Levitch Statistics

Year	GP	GS	Min	Avg	FG	FGA	Pct	3FG 3	FGA	Pct	FT	FTA	Pct	OReb [DReb	Reb	Avg	PF	FO	Ast	TO	Blk	Stl	Pts	Avg
2013-14	18	0	47	2.6	4	15	.267	3	8	.375	5	8	.625	0	6	6	0.3	7	0	3	3	0	1	16	0.9
2014-15	21	1	101	4.8	4	15	.267	4	10	.400	12	17	.706	4	2	6	0.3	13	0	6	5	0	4	24	1.1
2015-16	10	0	81	8.1	8	13	.615	4	7	.571	6	9	.667	2	6	8	0.8	7	0	5	3	0	4	26	2.6
TOTAL	49	1	229	4.7	16	43	.372	11	25	.440	23	34	.676	6	14	20	0.4	27	0	14	11	0	9	66	1.3

32 Chinanu Onuaku

*Л*ОШКИПИЗ

F/C 6-10 245 So. - 1L Lanham, Md. (Riverdale Baptist HS)

- Name is pronounced chih-NAH-noo on-ooh-AHH-koo.
- Produced his first double-double of the season against Western Kentucky, totaling 10 points, a career-high matching 12 rebounds and two blocked shots in 21 minutes.
- Nearly reached another double-double against UMKC with 10 points, nine rebounds and a season-best matching five blocked shots.
- Fourth in the ACC in blocks (2.0), he has grabbed six or more rebounds in 10 games this season.
- Scored a career-high 18 points against Hartford, adding nine rebounds and two blocked shots. His previous high of 12 points against Jacksonville State had been set a year ago on the same date (Nov. 17, 2014).
 - Grabbed a career-high 12 rebounds vs. St. Francis, adding eight points.
 - Matched a season-high with five blocks against UMKC and Samford.
- Began shooting free throws underhanded this summer to improve his percentage, currently rising over 10 percentage points over last season.
- Won a gold medal as the starting center for the 2015 USA Basketball Men's U19 World Championship Team in Heraklion, Crete, Greece.
- Started 26 games as a freshman and ranked ninth in the ACC in blocked shots (1.2 blocks per game), blocking a shot in 20 games as a freshman.
- Named to the 2015 All-ACC Academic Men's Basketball team, one of a leaguehigh seven Cardinals selected for the honor.
- His brother Arinze Onuaku played for Syracuse from 2005-10 and opened the season on the New Orleans Pelicans roster. His sister Ify played basketball at Florida A&M (2004-08).

Rehounds

3-Point

■ Born Nov. 1, 1996 ... Major is communication.

32 Chinanu Onuaku Game-by-Game

32 Cilillanu Cilua	22 Olillanu Oliuaku Gallie-by-Gallie											ne	boui	ius										
Opponent	Date	GS	Min	FGI	FGA	Pct	FG	FGA	Pct	FT	FTA	Pct	Off	Def	Tot	Avg	PF	F0	Α	TO I	Blk	Stl	Pts	Avg
SAMFORD	11/13/15	*	14	5	5	1.000	0	0	.000	1	1.1	.000	0	5	5	5.0	2	0	2	0	5	0	11	11.0
HARTFORD	11/17/15	*	25	8	13	.615	0	0	.000	2	4	.500	5	4	9	7.0	2	0	0	2	2	1	18	14.5
NORTH FLORIDA	11/21/15	*	25	3	6	.500	0	0	.000	0	0	.000	4	5	9	7.7	0	0	5	2	1	5	6	11.7
ST. FRANCIS	11/24/15	*	27	4	8	.500	0	0	.000	0	0	.000	7	5	12	8.8	0	0	0	1	1	0	8	10.8
vs Saint Louis	11/28/15	*	11	2	2	1.000	0	0	.000	1	2	.500	0	2	2	7.4	4	0	0	3	0	1	5	9.6
at Michigan State	12/2/15	*	16	1	4	.250	0	0	.000	0	0	.000	0	6	6	7.2	4	0	0	1	1	0	2	8.3
GRAND CANYON	12/5/15		18	3	7	.429	0	1	.000	4	8	.500	2	4	6	7.0	4	0	1	1	1	1	10	8.6
EASTERN MICH.	12/12/15	*	22	6	10	.600	0	0	.000	0	0	.000	2	5	7	7.0	2	0	0	2	2	1	12	9.0
KENNESAW ST.	12/16/15	*	19	8	10	.800	0	0	.000	0	0	.000	3	4	7	7.0	0	0	0	1	0	0	16	9.8
WESTERN KY.	12/19/15	*	21	5	8	.625	0	0	.000	0	0	.000	7	5	12	7.5	4	0	0	2	2	1	10	9.8
UMKC	12/22/15	*	28	3	5	.600	0	0	.000	4	6	.667	3	6	9	7.6	4	0	2	3	5	0	10	9.8
UTAH VALLEY	12/23/15	*	17	3	3	1.000	0	0	.000	0	0	.000	3	3	6	7.5	3	0	4	0	4	1	6	9.5

32 Chinanu Onuaku Season Highs Points 18 vs. Hartford (11/17)

Reb. 12 vs. St. Francis Brooklyn (11/24) vs. Western Kentucky (12/19)

Asst. 5 vs. North Florida (11/21)

Blocks 5 vs. Samford (11/13)

vs. UMKC (12/22)

Steals 5 vs. North Florida (11/21)

FGM 8 vs. Hartford (11/17)

vs. Kennesaw St. (12/16)

FGA 13 vs. Hartford (11/17)

3FGM none

3FGA 1 vs. Grand Canyon (12/5)

FT 4 vs. Grand Canyon (12/5)

vs. UMKC (12/22)

FTA 8 vs. Grand Canyon (12/5)

32 Chinanu Onuaku Career Highs

Points 18 vs. Hartford (11/17/15)

Reb. 12 vs. St. Francis Brooklyn (11/24/15)

vs. Western Kentucky (12/19/15)

Asst. 5 vs. Fla. International (12/5/14)

vs. North Florida (11/21/15) Blocks 7 vs. Cleveland St. (11/26/14)

Steals 5 vs. North Florida (11/21/15)

FGM 8 vs. Hartford (11/17/15) vs. Kennesaw St. (12/16/15)

FGA 13 vs. Hartford (11/17/15)

3FGM none

3FGA 1 vs. Grand Canyon (12/5/15)

FT 4 (3 times) latest: vs. UMKC (12/22/15)

FTA 8 vs. Grand Canyon (12/5/15)

32 Chinanu Onuaku

Games With	Season	Career
Double-Figure scoring	7	10
6 or more rebounds	10	22
4 or more assists	1	2
A blocked shot	10	29
A steal	7	25
A three-pointer	0	0
20+ points	0	0

32 Chinan	u Onu	aku S	tatistic	S																					
Year	GP	GS	Min	Avg	FG	FGA	Pct	3FG 3	FGA	Pct	FT	FTA	Pct	OReb	DReb	Reb	Avg	PF	FO	Ast	TO	Blk	Stl	Pts	Avg
2014-15	35	26	623	17.8	45	73	.616	0	0	.000	14	30	.467	69	91	160	4.6	83	1	19	44	42	26	104	3.0
2015-16	12	11	243	20.3	51	81	.630	0	1	.000	12	21	.571	36	54	90	7.5	29	0	14	18	24	11	114	9.5
TOTAL	47	37	866	18.4	96	154	.623	0	1	.000	26	51	.510	105	145	250	5.3	112	1	33	62	66	37	218	4.6

45 Donovan Mitchell

IMISIMUZ

G 6-3 210 Fr. - HS Greenwich, Conn. (Brewster Academy)

- Double-figure scorer in five games, including three of the last six.
- His 10 points and season-high matching seven rebounds against Kennesaw State included a one-handed dunk that was the No. 8 play of the day on ESPN.
- Had 13 points and a season-high seven rebounds against Grand Canvon.
 - Knocked down a season-high three 3-pointers against Utah Valley.
- One of just 10 players in Louisville history to score as many as 14 points in a freshman career debut, tying for eighth on that list with 14 off the bench, hitting all four of his field goals, his lone three-pointer and 5-of-6 free throws. He added three steals, three rebounds, and an assist without a turnover -- all in just 17 minutes.
 - Talented, high-flying freshman has played at least 10 minutes in every game.
- An All-New England selection and top 30 prospect nationally, he averaged 14.3 points, 5.7 rebounds, 2.4 assists and 1.8 steals in 2014-15, helping Brewster Academy to a 34-1 record and its second straight National Prep Championship in 2015.
- MVP of two high school all-star games. He was the White Team MVP in the 2015 Kentucky Derby Festival Classic with 21 points, six steals, two rebounds and two assists while winning the dunk contest. He totaled 30 points, nine steals, three rebounds and three assists (12-of-19 FG) as the MVP of the 2015 Jordan Brand Classic Regional Game.
- His father Donovan Sr. is the Manager of Player Operations and Community Outreach with the New York Mets. He played seven years in professional baseball.

3-Point

■ Born Sept. 7, 1996 ... Major is communication.

45 Donovan Mitchell Game-by-Game Opponent Date GS Min FGFGA Pct FG FGA Pct FT FTA Pct Off Def Tot Avg PF FO A TO Blk Stl Pts Avg SAMFORD 11/13/15 17 4 4 1.000 1 11.000 5 6 .833 0 3 3 3.0 3 0 1 0 0 3 14 **HARTFORD** 11/17/15 13 0 2 .000 0 2 .000 0 0 .000 1 1 2 2.5 4 0 0 1 0 0 0 NORTH FLORIDA 11/21/15 10 1 4 .250 0 0 .000 2 21.000 2 4 6 3.7 5 1 0 1 0 0 4 20 5 6 .833 1 2 .500 0 0 .000 3 3 6 4.3 1 0 2 1 0 1 11 ST. FRANCIS 11/24/15 7.3 11/28/15 23 4 .000 4 4 1.000 0 3 3 4.0 2 0 3 vs Saint Louis 1 6 .167 0 0 2 .000 0 0 .000 0 0 0 3.3 5 1 1 20 3 6 .500 0 0 0 at Michigan State 12/2/15 GRAND CANYON 12/5/15 22 5 9 .556 1 2 .500 2 3 .667 5 2 7 3.9 3 0 2 1 0 1 13 7.7 EASTERN MICH. 12/12/15 28 2 7 .286 1 4 .250 0 0 .000 2 4 6 4.1 3 0 7 2 0 2 5 KENNESAW ST. 12/16/15 26 5 8 .625 0 2 .000 0 0 .000 0 7 7 4.4 3 0 3 1 0 1 10 7.7 WESTERN KY. 12/19/15 17 2 4 .500 1 2 .500 0 0 .000 1 1 2 4.2 1 0 2 2 0 2 5 7.4 **UMKC** 12/22/15 24 3 8 .375 1 4 .250 3 4 .750 0 2 2 4.0 4 0 3 1 0 1 10 **UTAH VALLEY** 13 3 7 .429 3 5 .600 0 0 .000 1 2 3 3.9 3 0 1 1 0 1 9 12/23/15

45 Donovan Mitchell Season/Career Highs

Points 14 vs. Samford (11/13) Reb. 7 vs. Grand Canyon (12/5) vs. Kennesaw St. (12/16)

Asst. 7 vs. Eastern Michigan (12/12)

Blocks none

Steals 3 vs. Samford (11/13)

FGM 5 (3 times) latest: vs. Kennesaw St. (12/16)

FGA 9 vs. Grand Canyon (12/5) 3FGM 3 vs. Utah Valley (12/23)

3FGA 5 vs. Utah Valley (12/23) FT 5 vs. Samford (11/13)

FTA 6 vs. Samford (11/13)

45 Donovan Mitchell

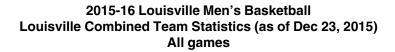
Games With	Season	Career
Double-Figure scoring	5	5
6 or more rebounds	5	5
4 or more assists	1	1
A blocked shot	0	0
A steal	9	9
A three-pointer	7	7
20+ points	0	0

45 Donovan Mitchell Statistics

Year	GP	GS	Min	Avg	FG	FGA	Pct	3FG 3	FGA	Pct	FT	FTA	Pct	OReb [DReb	Reb	Avg	PF	FO	Ast	TO	Blk	Stl	Pts	Avg
2015-16	12	0	233	19.4	34	71	.479	9	30	.300	16	19	.842	15	32	47	3.9	37	2	25	11	0	14	93	7.8
TOTAL	12	0	233	19.4	34	71	.479	9	30	.300	16	19	.842	15	32	47	3.9	37	2	25	11	0	14	93	7.8

Rehounds







RECORD:	OVERALL	HOME	AWAY	NEUTRAL
ALL GAMES	11-1	10-0	0-1	1-0
CONFERENCE	0-0	0-0	0-0	0-0
NON-CONFERENCE	11-1	10-0	0-1	1-0

					Total		3-Poi	nt	F-Thro	w		Rebou	ınds									
##	Player	gp-gs	min	avg	fg-fga	fg%	3fg-fga	3fg%	ft-fta	ft%	off	def	tot	avg	pf	dq	а	to	blk	stl	pts	avg
00	LEE, Damion	12-12	348	29.0	67-132	.508	25-65	.385	49-55	.891	7	44	51	4.3	20	1	21	16	0	22	208	17.3
03	LEWIS, Trey	12-12	342	28.5	61-125	.488	25-58	.431	29-35	.829	8	41	49	4.1	19	0	33	21	2	12	176	14.7
02	SNIDER, Quentin	12-10	330	27.5	46-106	.434	16-40	.400	13-19	.684	8	22	30	2.5	21	0	53	15	0	11	121	10.1
32	ONUAKU, Chinanu	12-11	243	20.3	51-81	.630	0-1	.000	12-21	.571	36	54	90	7.5	29	0	14	18	24	11	114	9.5
45	MITCHELL, Donovan	12-0	233	19.4	34-71	.479	9-30	.300	16-19	.842	15	32	47	3.9	37	2	25	11	0	14	93	7.8
12	MATHIANG, Mangok	10-2	188	18.8	27-48	.563	0-0	.000	17-29	.586	26	31	57	5.7	22	0	5	11	12	7	71	7.1
13	SPALDING, Ray	12-5	186	15.5	32-49	.653	0-0	.000	11-26	.423	17	40	57	4.8	22	0	8	9	11	10	75	6.3
10	JOHNSON, Jaylen	12-5	190	15.8	30-58	.517	0-6	.000	6-12	.500	24	25	49	4.1	20	0	6	7	4	4	66	5.5
05	STOCKMAN, Matz	7-0	58	8.3	13-19	.684	0-0	.000	7-13	.538	9	11	20	2.9	8	0	1	3	2	0	33	4.7
22	ADEL, Deng	4-2	60	15.0	4-11	.364	0-0	.000	9-12	.750	2	8	10	2.5	6	0	5	8	0	0	17	4.3
14	MAHMOUD, Anas	9-1	109	12.1	9-17	.529	0-0	.000	6-16	.375	9	16	25	2.8	11	0	4	7	14	4	24	2.7
23	LEVITCH, David	10-0	81	8.1	8-13	.615	4-7	.571	6-9	.667	2	6	8	8.0	7	0	5	3	0	4	26	2.6
04	AVARE, Dillon	4-0	14	3.5	2-5	.400	2-4	.500	0-0	.000	0	0	0	0.0	3	0	1	1	0	0	6	1.5
11	HENDERSON, Jay	8-0	18	2.3	1-7	.143	1-4	.250	0-0	.000	0	1	1	0.1	1	0	2	1	0	2	3	0.4
_	Team										15	8	23									
	Total	12	2400		385-742	.519	82-215	.381	181-266	.680	178	339	517	43.1	226	3	183	131	69	101	1033	86.1
	Opponents	12	2400		224-636	.352	67-231	.290	156-233	.670	114	224	338	28.2	227	-	115	189	30	68	671	55.9

TEAM STATISTICS	LOU	OPP
SCORING	1033	671
Points per game	86.1	55.9
Scoring margin	+30.2	-
FIELD GOALS-ATT	385-742	224-636
Field goal pct	.519	.352
3 POINT FG-ATT	82-215	67-231
3-point FG pct	.381	.290
3-pt FG made per game	6.8	5.6
FREE THROWS-ATT	181-266	156-233
Free throw pct	.680	.670
F-Throws made per game	15.1	13.0
REBOUNDS	517	338
Rebounds per game	43.1	28.2
Rebounding margin	+14.9	-
ASSISTS	183	115
Assists per game	15.3	9.6
TURNOVERS	131	189
Turnovers per game	10.9	15.8
Turnover margin	+4.8	-
Assist/turnover ratio	1.4	0.6
STEALS	101	68
Steals per game	8.4	5.7
BLOCKS	69	30
Blocks per game	5.8	2.5
ATTENDANCE	199270	19070
Home games-Avg/Game	10-19927	1-14797
Neutral site-Avg/Game	-	1-4273

Score by Periods	181	zna	lotais
Louisville	511	522	1033
Opponents	318	353	671

Date	Opponent		Score	Att.
11/13/15	SAMFORD	W	86-45	20347
11/17/15	HARTFORD	W	87-52	18910
11/21/15	NORTH FLORIDA	W	89-61	20413
11/24/15	ST. FRANCIS BROOKLYN	W	85-41	19112
11/28/15	vs Saint Louis	W	77-57	4273
12/2/15	at Michigan State	L	67-71	14797
12/5/15	GRAND CANYON	W	111-63	20380
12/12/15	EASTERN MICHIGAN	W	86-53	20649
12/16/15	KENNESAW STATE	W	94-57	19288
12/19/15	WESTERN KENTUCKY	W	78-56	21606
12/22/15	MISSOURI-KANSAS CITY	W	75-47	19419
12/23/15	UTAH VALLEY	W	98-68	19146

^{* -} Conference game

2015-16 Louisville Men's Basketball Results

RECORD: 11-1 Overall (ACC 0-0, Home 10-0, Away 0-1, Neutral 1-0)

UL Result Margin

Date Opponent

Date	Opponent	OL	Hesuit	ıvıaı yırı	44-F	riigii Scorei	riigii riebouriuei	riigii Assisis	Attenuance
N 1	BELLARMINE ~	W	71-55	+16	exh.	14 Johnson	10 Johnson	8 Snider	18,612
N 9	KENTUCKY WESLEYAN ~	W	77-68	+9	exh.	19 Lee	8 Mathiang	4 Snider	15,794
N 13	SAMFORD	W	86-45	+41	1-0	14 Lee, Mitchell	7 Mathiang	6 Lewis	20,347
N 17	HARTFORD +	W	87-52	+35	2-0	18 Lee, Onuaku	9 Onuaku	6 Snider	18,910
N 21	NORTH FLORIDA+	W	89-61	+28	3-0	24 Lee	12 Spalding	6 Snider	20,413
N 24	ST. FRANCIS BROOKLYN +	W	85-41	+44	4-0	21 Lee	12 Onuaku	7 Lewis	19,112
N 28	Saint Louis #	W	77-57	+20	5-0	22 Lewis	13 Mathiang	4 Snider	4,273
D 2	Michigan State %	L	67-71	-4	5-1	23 Lee	6 Onuaku, Lewis, Ma	ahmoud 3 Lewis	14,797
D 5	GRAND CANYON	W	111-63	+48	6-1	24 Lee	7 Spalding, Mitchell	8 Snider	20,380
D 12	EASTERN MICHIGAN	W	86-53	+33	7-1	16 Lee	7 Onuaku, Spalding	7 Mitchell	20,649
D 16	KENNESAW STATE	W	94-57	+37	8-1	18 Lee	7 Onuaku, Lee, Mitcl	nell 8 Snider	19,288
D 19	WESTERN KENTUCKY	W	78-56	+22	9-1	16 Snider	12 Onuaku	4 Snider	21,606
D 22	MISSOURI KANSAS CITY >	W	75-47	+28	10-1	17 Lewis	9 Onuaku	3 Mitchell	19,419
D 23	UTAH VALLEY >	W	98-68	+30	11-1	21 Lewis	7 Lewis	4 Snider, Onuaku	19,146
Rema	ining Schedule								
Dece	mber								
Sat.	26 at Kentucky				Lexir	ngton, Ky.	Noon	CBS	
Janu	arv								
Sun.	3 WAKE FOREST *				KFC	YUM! CENTE	R 8:00 p.m.	ESPNU	
Thur.					Ralei	igh, N.C.	7:00 p.m.	ESPN/ESPN2	
Sun.	10 at Clemson *					nville, S.C.	Noon	RSN	
Thur.	14 PITTSBURGH *				KFC	YUM! CENTE	R 9:00 p.m.	ESPN/ESPN2	
Wed.	20 FLORIDA STATE *				KFC	YUM! CENTE	R 9:00 p.m.	ESPNU	
Sat.	23 at Georgia Tech *				Atlan	ta, Ga.	4:00 p.m.	ESPN/ESPN2	
Wed.						ksburg, Va.	8:00 p.m.	ACCN/WAVE-TV	
Sat.	30 VIRGINIA *				KFC	YUM! CENTE	R 1:00 p.m.	CBS	
Febru	uary								
Mon.					KFC	YUM! CENTE	R 7:00 p.m.	ESPN	
Sat.	6 BOSTON COLLEGE	*				YUM! CENTE		ACCN/WHAS-TV	
Mon.	8 at Duke *					am, N.C.	7:00 p.m.	ESPN	
Sat.	13 at Notre Dame *					h Bend, Ind.		ESPN/ESPN2	
Wed.						YUM! CENTEI	.	ESPN/ESPN2	
Sat.	20 DUKE *					YUM! CENTEI		ESPN/ESPN2	
Wed.						ourgh, Pa.	8:00 p.m.	ACCN/WAVE-TV	
Sat.	27 at Miami *				Cora	l Gables, Fla.	2:00 p.m.	ACCN/WHAS-TV	
Marc									
Tues						YUM! CENTE	<u> </u>	ACCN/WAVE-TV	
Sat.	5 at Virginia *	•				lottesville, Va.	TBA	ESPN/ESPN2	
Tues.	8- at ACC Championsh12	ııp				nington, D.C. zon Center			
Sat.	C Notwork (ACCN) consists of	noarl	v 100 offil	iotoo inoli			C TV in Louisville for a	alastad ayanta. The AC	C'a ragional

High Scorer

High Rebounder

High Assists

Attendance

The ACC Network (ACCN) consists of nearly 120 affiliates, including WAVE-TV and WHAS-TV in Louisville for selected events. The ACC's regional sports network (RSN) consists of Fox Sports South, Fox Sports Carolinas, Fox Sports Florida, Sun Sports, Fox Sports Indiana, Fox Sports Midwest, Comcast SportsNet Mid-Atlantic, NESN, YES Network, MSG Network and ROOT Sports. All games are broadcast on the UofL Sports Radio Network produced by Learfield Sports (locally on WHAS Radio/840 AM or WKRD/790 AM in Louisville).

[~] Exhibition game

^{*} ACC game

⁺ Brooklyn Hoops Holiday Invitational (Louisville, Ky.)

[#] Brooklyn Hoops Holiday Invitational (Brooklyn, N.Y.)

[%] ACC/Big 10 Challenge (East Lansing, Mich.)

> Billy Minardi Classic (Louisville, Ky.)

2015-16 Louisville Men's Basketball Game-by-Game Team Statistics

Teams Samford LOUISVILLE	FG-FGA 13-62 30-56	.210 .536	3Pt-Att 3-19 7-15	Pct .158 .467	FT-FTA 16-22 19-29	Pct .727 .655	0 15 9	D 22 37	Reb 37 46	PF-D 27-0 22-0	Asst 5 19	T0 18 14	Blk 5 9	StI 7 9	1H 27 48	2H 18 38	OT TOT 45 86
Hartford	14-43	.326	3-17	.176	21-27	.778	4	22	26	22-1	7	13	1	2	31	21	52
LOUISVILLE	33-65	.508	7-19	.368	14-24	.583	16	28	44	23-0	15	7	3	5	45	42	87
North Florida	20-57	.351	11-23	.478	10-11	.909	6	16	22	13-0	11	15	5	5	41	20	61
LOUISVILLE	38-75	.507	4-12	.333	9-12	.750	22	31	53	12-1	15	8	6	12	43	46	89
St. Francis Brooklyn	14-47	.298	6-22	.273	7-15	.467	8	16	24	20-1	5	15	2	3	24	17	41
LOUISVILLE	35-65	.538	5-14	.357	10-21	.476	20	31	51	13-0	17	9	5	6	43	42	85
Saint Louis	20-41	.488	8-15	.500	9-14	.643	2	12	14	20-0	12	14	0	4	27	30	57
LOUISVILLE	26-49	.531	5-17	.294	20-25	.800	13	23	36	21-1	10	11	3	7	30	47	77
Michigan State	23-54	.426	9-23	.391	16-22	.727	17	23	40	14-0	17	16	8	7	29	42	71
LOUISVILLE	26-60	.433	4-17	.235	11-16	.688	14	16	30	21-1	7	13	4	10	32	35	67
Grand Canyon	20-54	.370	3-13	.231	20-28	.714	7	13	20	24-1	6	15	1	4	30	33	63
LOUISVILLE	38-70	.543	10-22	.455	25-36	.694	23	32	55	22-0	17	11	9	8	61	50	111
Eastern Michigan	19-64	.297	4-26	.154	11-16	.688	17	20	37	18-0	8	17	2	9	21	32	53
LOUISVILLE	31-58	.534	8-22	.364	16-21	.762	10	30	40	19-0	20	14	7	11	37	49	86
Kennesaw State	22-57	.386	4-17	.235	9-18	.500	5	17	22	9-0	10	11	1	8	19	38	57
LOUISVILLE	40-68	.588	10-24	.417	4-5	.800	12	35	47	17-0	17	12	1	6	41	53	94
Western Kentucky	22-53	.415	2-18	.111	10-20	.500	10	25	35	16-0	12	16	3	6	16	40	56
LOUISVILLE	30-65	.462	7-14	.500	11-18	.611	15	25	40	19-0	14	11	4	8	34	44	78
UMKC	14-47	.298	6-19	.316	13-19	.684	12	19	31	16-0	9	19	0	5	22	25	47
LOUISVILLE	27-55	.491	6-17	.353	15-20	.750	12	24	36	19-0	13	10	9	8	38	37	75
Utah Valley	23-57	.404	8-18	.444	14-21	.667	11	19	30	28-1	13	19	2	8	31	37	68
LOUISVILLE	31-56	.554	9-22	.409	27-39	.692	12	27	39	18-0	19	12	9	11	59	39	98

2015-16 Louisville Game-by-Game Individual Points, Rebounds & Assists

				00	02	03	04	05	10	11
Opponent	Date	Score		LEE,DAMION	SNIDER,QUE	LEWIS,TREY	AVARE,DILL	STOCKMAN,M	JOHNSON,JA	HENDERSON,
SAMFORD	11/13/15	86-45	W	14-5-0	12-3-4	7-2-6	0-0-1	2-0-0	8-5-1	0-0-1
HARTFORD	11/17/15	87-52	W	18-1-3	9-3-6	11-5-3	6-0-0	1-3-0	9-8-0	0-0-0
NORTH FLORIDA	11/21/15	89-61	W	24-7-3	9-4-6	15-4-1	DNP	DNP	5-4-0	0-0-0
ST. FRANCIS BROOKLYN	11/24/15	85-41	W	21-8-4	10-2-2	7-6-7	DNP	DNP	6-4-0	DNP
vs Saint Louis	11/28/15	77-57	W	10-0-0	10-1-4	22-7-2	DNP	DNP	0-0-0	DNP
at Michigan State	12/2/15	67-71	L	23-3-0	4-2-1	21-6-3	DNP	DNP	2-1-0	0-0-0
GRAND CANYON	12/5/15	111-63	W	24-6-3	12-4-8	16-4-0	DNP	4-4-1	4-5-2	0-0-0
EASTERN MICHIGAN	12/12/15	86-53	W	16-4-2	13-3-4	11-1-4	DNP	6-2-0	2-4-0	DNP
KENNESAW STATE	12/16/15	94-57	W	18-7-0	9-3-8	13-3-1	DNP	8-5-0	4-1-0	3-1-1
WESTERN KENTUCKY	12/19/15	78-56	W	15-6-3	16-4-4	15-1-3	DNP	DNP	8-6-0	DNP
MISSOURI-KANSAS CITY	12/22/15	75-47	W	14-3-1	2-0-2	17-3-1	0-0-0	6-1-0	10-5-1	0-0-0
UTAH VALLEY	12/23/15	98-68	W	11-1-2	15-1-4	21-7-2	0-0-0	6-5-0	8-6-2	0-0-0

				12	13	14	22	23	32	45
Opponent	Date	Score		MATHIANG,M	SPALDING,R	MAHMOUD,AN	ADEL,DENG	LEVITCH,DA	ONUAKU,CHI	MITCHELL,D
SAMFORD	11/13/15	86-45	W	6-7-1	2-5-0	0-6-0	6-4-2	4-1-0	11-5-2	14-3-1
HARTFORD	11/17/15	87-52	W	4-5-0	3-2-0	3-2-0	3-3-1	2-1-2	18-9-0	0-2-0
NORTH FLORIDA	11/21/15	89-61	W	8-5-0	18-12-0	0-0-0	DNP	0-0-0	6-9-5	4-6-0
ST. FRANCIS BROOKLYN	11/24/15	85-41	W	3-6-0	12-3-0	7-2-1	DNP	0-2-1	8-12-0	11-6-2
vs Saint Louis	11/28/15	77-57	W	17-13-0	0-1-0	7-4-1	DNP	0-0-0	5-2-0	6-3-3
at Michigan State	12/2/15	67-71	L	7-4-1	0-0-1	2-6-0	DNP	DNP	2-6-0	6-0-1
GRAND CANYON	12/5/15	111-63	W	7-4-0	8-7-0	4-3-0	DNP	9-1-0	10-6-1	13-7-2
EASTERN MICHIGAN	12/12/15	86-53	W	8-3-0	11-7-2	0-0-1	DNP	2-1-0	12-7-0	5-6-7
KENNESAW STATE	12/16/15	94-57	W	8-5-2	0-3-0	DNP	DNP	5-1-2	16-7-0	10-7-3
WESTERN KENTUCKY	12/19/15	78-56	W	3-5-1	6-3-1	DNP	DNP	DNP	10-12-0	5-2-2
MISSOURI-KANSAS CITY	12/22/15	75-47	W	DNP	6-9-2	DNP	0-2-1	0-0-0	10-9-2	10-2-3
UTAH VALLEY	12/23/15	98-68	W	DNP	9-5-2	1-2-1	8-1-1	4-1-0	6-6-4	9-3-1

2015-16 Louisville Men's Basketball Miscellaneous Statistics

Louisville's Record When the Cardinals
Lead at halftime 11-1
Trail at halftime0-0
Are tied at halftime 0-0
Shoot better from the field than opponent 11-1
Shoot worse from the field than opponent 0-0
Shoot 50 percent or better from the field 9-0
Shoot below 50 percent from the field 2-1
Opp. shoots 50 pct. or better from the field 0-0
Opp. shoots below 50 pct. from the field 11-1
Make 7 or fewer three-point goals 7-1
Make more than 7 three-point goals 4-0
Attempt 20 or fewer three-point goals 7-1
Attempt more than 20 three-point goals 4-0
Shoot more free throws than their opp 8-0
Opponent shoots more free throws 3-1
Outrebound their opponent
Are outrebounded by their opponent 0-1
Bench outscores the opponent bench 10-0
Opponent bench outscores their bench 1-1
Commit fewer turnovers than their opp 10-1
Commit more turnovers than their opp 1-0
Commit same number of turnover as opp 0-0
Commit 15 or fewer turnovers
Commit more than 15 turnovers 0-0
Lead with 5:00 Remaining 11-0
Trail with 5:00 Remaining
Tied with 5:00 Remaining
1-3 point margins 0-0
4-5 point margins 0-1
6-10 point margins 0-0
11-19 point margins
20 or more point margins
Overtime games 0-0
Vs. Top 25 teams
Home games
Away games
Neutral games
Score 60-69 points
Score 70-79 points
Score 80-89 points 5-0
Score 90 or more points
Allow 59 or fewer points 8-0
Allow 60-69 points 3-0
Allow 70-79 points 0-1
Allow 80 or more points 0-0
Double-Doubles
Mathiang 1 Onuaku 1
Spalding1
Points Off Turnovers
Louisville 238 Opponents 113
Bench Scoring
Louisville 353 (29.4) Opp 208 (17.3)
Rebounding Advantage
Laujavilla 11 Oppopanta 1
Louisville 11 Opponents 1
Attendance
Attendance Home 199,270 (19,927 avg.)
Attendance Home 199,270 (19,927 avg.) Away 14,797 (14,797 avg.)
Attendance Home 199,270 (19,927 avg.) Away 14,797 (14,797 avg.) Neutral 4,273 (4,273 avg.)
Attendance Home 199,270 (19,927 avg.) Away 14,797 (14,797 avg.)

asketbali Mis
Double-Figure Scoring Games 12 Lee 12 Lewis 10 Onuaku 7 Snider 7 Mitchell 5 Spalding 3 Johnson 1 Mathiang 1
Games Leading UL in Scoring Lee 8 Lewis 3 Mitchell 1 Onuaku 1 Snider 1
Games Leading UL in Rebounding Onuaku 7 Spalding 4 Lewis 2 Mathiang 2 Mitchell 2 Lee 1 Mahmoud 1
Games Leading UL in Assists Snider
Scored Louisville's First Points Who 3 Lee 3 Onuaku 3 Johnson 2 Snider 2 Lewis 1 Spalding 1 How Jumper 4 Free Throw 3 Layup 2
Three-pointer 2 Dunk 1 Dunks 45 Spalding 13 Onuaku 11 Johnson 7 Mitchell 5 Lee 4 Stockman 3 Mahmoud 1 Mathiang 1

JGIIA	แบบนอ ง	tationi	3		
Jump	Balls Contro	lled			
	ville		(Onuaku 8, I	Mahmoud	1)
Oppor	nents	3			
_	ng Lineups				
W-L	Forward	Forward	Center	Guard	Guard
4-0	Spalding	Lee	Onuaku	Snider	Lewis
2-0	Johnson	Adel	Onuaku	Lee	Lewis
2-1 1-0	Johnson Mathiang	Lee Lee	Onuaku Onuaku	Snider Snider	Lewis Lewis
1-0	Spalding	Lee	Mathiang	Snider	Lewis
1-0	Mahmoud	Lee	Onuaku	Snider	Lewis
Scori	ng Summary	4-111-1	. 0. 111-16	OT T	
		1st Hal		OT To	
Louisv		511		100	
Oppor	nents	318	353	67	/1
Leads	and Deficits	}			
			31 vs. Gra	nd Canvor	1 (12/5)
			n . 3 vs. Saint		
	99			gan State	
UL's E	Biggest Halftim	ne Deficit			
	come				
			55 (106-51)	vs. Grand C	anyon (12/5)
UL's E	Biggest 2nd Ha			Michigan (Ctata (10/0)
III's E	liggoet 2nd H		st: (38-31) vs. 7 (58-65) v		
	Riggest 2nd H		7 (30-03) V	s. Michiga	11 State (12/2)
			2 (53-55) v	s. Michiga	n State (12/2)
			55 (106-51)		
UL's E	Biggest Lead E				
			st: (21-8) vs. N		
UL's E	Riggest Overal	II Deficit	7 (9-16) vs		
III's F	Riggest Deficit	Overcome	7 (9-16) vs		State (12/2)
OLSE	nggest Delicit	Overcome	/ (5 10) vs		2.(11/21)
Home	, Road and H	lalf Statistics	;		
Halftin	ne Leads	l	JL 12, Opp 0,	Tied 0	
			526 (333-633))	
	Away from Ho G% in KFC Y				
	G% III KFC 1				
			667 (150-225))	
	Away from Ho				
	g Average				
IN KE	C Yum! Cent	er 8	38.9 (889 pts.) 72.0 (144 pts.)		
	Scoring Avera		2.0 (144 pts.)		
			54.3 (543 pts.)		
Opp. S	Scoring Avera	ge			
			64.0 (128 pts.))/E\
			61 vs. Grand C 53 vs. Kennes		
			30 vs. Kennes 30 vs. Saint Lo		
			35 vs. Michiga		
			31 vs. Grand C		
Larges	st Halftime De	ficitr	none		

2015-16 Louisville Men's Basketball Team Superlatives

Louisville High	Louisville Low	Statistical Category	Opponent High	Opponent Low
111 vs. Grand Canyon (12/5)	67 vs. Michigan State (12/2)	Points	71 by Michigan State (12/2)	41 by St. Francis Brooklyn (11/24)
61 vs. Grand Canyon (12/5)	30 vs. Saint Louis (11/28)	First Half Points	41 by North Florida (11/21)	16 by Western Ky. (12/19)
53 vs. Kennesaw St. (12/16)	35 vs. Michigan State (12/2)	Second Half Points	42 by Michigan State (12/2)	17 by St. Francis Brooklyn (11/24)
40 vs. Kennesaw St. (12/16)	26 vs. Saint Louis (11/28)	Field Goals	23 by Michigan State (12/2)	13 by Samford (11/13)
	vs. Michigan State (12/2)		by Utah Valley (12/23)	
75 vs. North Florida (11/21)	49 vs. Saint Louis (11/28)	Field Goal Attempts	64 by Eastern Michigan (12/12)	41 by Saint Louis (11/28)
.588 vs. Kennesaw St. (12/16)	.433 vs. Michigan State (12/2)	FG Percentage	.488 by Saint Louis (11/28)	.210 by Samford (11/13)
10 vs. Grand Canyon (12/5)	4 vs. North Florida (11/21)	3-Point Field Goals	11 by North Florida (11/21)	2 by Western Ky. (12/19)
vs. Kennesaw St. (12/16)	vs. Michigan State (12/2)			
24 vs. Kennesaw St. (12/16)	12 vs. North Florida (11/21)	3-Point Field Goal Att.	26 by Eastern Michigan (12/12)	13 by Grand Canyon (12/5)
.500 vs. Western Ky. (12/19)	.235 vs. Michigan State (12/2)	3-Point FG Percentage	.500 by Saint Louis (11/28)	.111 by Western Ky. (12/19)
27 vs. Utah Valley (12/23)	4 vs. Kennesaw St. (12/16)	Free Throws	21 by Hartford (11/17)	7 by St. Francis Brooklyn (11/24)
39 vs. Utah Valley (12/23)	5 vs. Kennesaw St. (12/16)	Free Throw Attempts	28 by Grand Canyon (12/5)	11 by North Florida (11/21)
.800 vs. Saint Louis (11/28)	.476 vs. St. Francis Brooklyn (11/24)	Free Throw Percentage	.909 by North Florida (11/21)	.467 by St. Francis Brooklyn (11/24)
vs. Kennesaw St. (12/16)				
23 vs. Grand Canyon (12/5)	9 vs. Samford (11/13)	Offensive Rebounds	17 by Michigan State (12/2)	2 by Saint Louis (11/28)
			by Eastern Michigan (12/12)	
37 vs. Samford (11/13)	25 vs. Western Ky. (12/19)	Defensive Rebounds	25 by Western Ky. (12/19)	12 by Saint Louis (11/28)
55 vs. Grand Canyon (12/5)	30 vs. Michigan State (12/2)	Total Rebounds	40 by Michigan State (12/2)	14 by Saint Louis (11/28)
23 vs. Hartford (11/17)	12 vs. North Florida (11/21)	Fouls	28 by Utah Valley (12/23)	9 by Kennesaw St. (12/16)
20 vs. Eastern Michigan (12/12)	7 vs. Michigan State (12/2)	Assists	17 by Michigan State (12/2)	5 by Samford, St. Francis
14 vs. Samford, E. Michigan	7 vs. Hartford (11/17)	Turnovers	19 by UMKC, Utah Valley	11 by Kennesaw St. (12/16)
9 four times	1 vs. Kennesaw St. (12/16)	Blocked Shots	8 by Michigan State (12/2)	0 by Saint Louis (11/28)
latest: vs. Utah Valley (12/23)				by UMKC (12/22)
12 vs. North Florida (11/21)	5 vs. Hartford (11/17)	Steals	9 by Eastern Michigan (12/12)	2 vs. Hartford (11/17)

2015-16 Louisville Men's Basketball Individual Superlatives

	Louisville	Opponent
Points	24 by Damion Lee vs. North Florida (11/21); Grand Canyon (12/5)	25 by Denzel Valentine, Michigan State (12/2)
Field Goals Made	10 by Damion Lee vs. North Florida (11/21)	8 by Dallas Moore, North Florida (11/21)
Field Goals Attempted	16 by D. Lee & T. Lewis vs. North Florida (11/21)	18 by Dallas Moore, North Florida (11/21)
Highest FG Pct. (min. 5 made)	100 (5-5) by Chinanu Onuaku vs. Samford (11/13)	.778 (7-9) by Mike Crawford, Saint Louis (11/28)
3-Point Field Goals Made	4 by Damion Lee vs. Grand Canyon (12/5), Kennesaw St. (12/16)	5 by Bryn Forbes, Michigan State (12/2)
3-Point Field Goals Attempted	8 by Damion Lee vs. Michigan State (12/2)	9 by Bryn Forbes, Michigan State (12/2)
3-Point FG Pct. (min. 3 made)	100 (3-3) by Quentin Snider vs. Western Kentucky (12/19)	.800 (4-5) by Mike Crawford, Saint Louis (11/28)
Free Throws Made	6 four times	9 by Christen Cunningham, Samford (11/13)
	latest: by Damion Lee vs. Utah Valley (12/23)	
Free Throws Attempted	8 by Deng Adel vs. Samford (11/13)	9 by Christen Cunningham, Samford (11/13)
	by Chinanu Onuaku vs. Grand Canyon (12/5)	
Free Throw Pct. (min. 8 made)	none	100 (9-9) by Christen Cunningham, Samford (11/13)
		(8-8) by Denzel Valentine, Michigan State (12/2)
Offensive Rebounds	7 three times	7 by James Thompson IV, Eastern Michigan (12/12)
	latest: by Chinanu Onuaku vs. Western Kentucky (12/19)	
Defensive Rebounds	8 by Ray Spalding vs. North Florida (11/21)	10 by Kenny Goins, Michigan State (12/2)
Total Rebounds	13 by Mangok Mathiang vs. Saint Louis (11/28)	13 by Kenny Goins, Michigan State (12/2)
		by James Thompson IV, Eastern Michigan (12/12)
Turnovers	4 by three players	6 by Martez Harrison, UMKC (12/22)
	latest: by Trey Lewis vs. Eastern Michigan (12/12)	
Assists	8 by Quentin Snider vs. Grand Canyon (12/5), Kennesaw St. (12/16)	7 by Denzel Valentine, Michigan State (12/2)
Blocked Shots	5 by Chinanu Onuaku vs. Samford (11/13), UMKC (12/22)	3 three times
		latest: by Ben Lawson, Western Ky. (12/19)
Steals	5 by Chinanu Onuaku vs. North Florida (11/21)	3 by Nigel Snipes, Western Kentucky (12/19)
	by Damion Lee vs. Michigan State (12/2)	by Martez Harrison, UMKC (12/22)
Minutes Played (regulation game)	39 by Quentin Snider vs. Saint Louis (11/28)	40 by K. Ray & Y. Brown, Kennesaw St. (12/16)
Minutes Played (overtime game)	none	none

2015-16 Box Scores

Louisville 71, Bellarmine 55 (exhibition)
Nov. 1, 2015 KFC YUM! CENTER

2-3

Mahmoud

Louisville	2 71											
Player	min	FG	3FG	FT	Reb	Ast	T0	BL	ST	PF	TP	
Mathiang	f 22	2-6	0-0	3-4	10	0	1	0	0	3	7	
Adel	f 22	1-5	0-1	5-6	2	0	1	0	1	1	7	
Onuaku	c 19	2-4	0-0	0-2	8	1	1	2	2	5	4	
Lee	g 20	3-9	1-3	2-2	5	3	0	0	1	2	9	
Lewis	g 19	3-5	2-4	2-2	1	2	1	0	1	2	10	
Snider	27	1-6	1-2	0-0	0	8	1	0	1	3	3	
Avare	3	0-1	0-1	0-0	0	1	0	0	0	1	0	
Stockman	3	0-1	0-0	1-2	0	0	0	0	0	0	1	
Johnson	22	6-8	0-1	2-2	10	0	1	0	0	1	14	
Henderson	2	0-0	0-0	0-0	0	0	0	0	0	0	0	
Spalding	7	0-0	0-0	0-0	- 1	1	0	1	0	1	0	

5 0-2 5 0-1 0-0 2-2 0 1 0 0 2 0 2 0 0 1 Levitch 0-2 McMahon 0-1 Mitchell 16 3-6 2-4 0-0 Team 200 23-57 7-19 18-25 41 17 11 5 7 25 71 Totals Total FG% 1st H: 10-30 33.3% 2nd H: 13-27 48.1% Game: 40.4% 3-Pt. FG% 1st H: 2- 9 22.2% 2nd H: 5-10 50.0% Game: 36.8%

F Throw % 1st H: 10-12 83.3% 2nd H: 8-13 61.5% Game: 72.0%

Bellarmine 55 Player min FG FT Reb Ast TO BL ST PF TP f 32 3-13 f 24 6-12 2-6 2-6 1 0 3 11 0 0 3 20 Suggs 4 6-6 Derksen Kolo c 17 2-6 0-1 4-5 2 3 0 0 4 Troutman, Rug 32 3-9 0-1 1-5 0-1 4-6 g 23 0 0 0-1 Parrish 21 0-0 0-0 0-3 3 Troutman, Rh 0-0 0-0 0-0 0-1 0-0 0-0 0 0 Ramser Bach 5 0-1 0-0 0-1 0 0 0 2 0 0 0 0 0 Knott 0-0 0-0 0-0 n 0-0 Coles 14 0-1 1 0-0 0-1 0-0 0-0 0-0 Eberhard 0 0 Hunter 0 1-4 Fredrick 0-2 Schurfranz 3 0-1 0-0 0-0 2 0 0 0 0 0 n 2 0 0 0 0 2 0 9 0-0 Landry 0-0 0-0

200 16-50 5-22 18-28 36 10 13 1 3 19 55 Totals Total FG% 1st H: 9-30 30.0% 2nd H: 7-20 35.0% Game: 32.0% 3-Pt. FG% 1st H: 3-13 23.1% 2nd H: 2- 9 22.2% Game: 22.7% F Throw % 1st H: 5-10 50.0% 2nd H: 13-18 72.2% Game: 64.3%

Attendance: 18,612 Score by Periods 1st 2nd Total 26 29 55 32 39 71 Ties: 3 Lead Changes: 2 Bellarmine Louisville

Louisville 77, Kentucky Wesleyan 68 (exhibition) Nov. 9, 2015 -- KFC YUM! CENTER

Louisville	e 77										
Player	min	FG	3FG	FT	Reb	Ast	T0	BL	ST	PF	TP
Lee	f 31	6-17	1-7	6-7	4	3	- 1	1	2	2	19
Mahmoud	f 13	2-3	0-0	2-2	3	1	1	3	1	1	6
Onuaku	c 16	4-5	0-0	3-4	6	0	5	2	0	4	11
Snider	g 27	2-10	2-5	0-0	3	4	0	0	0	1	6
Lewis	g 23	204	1-3	3-4	5	2	0	0	0	3	8
Stockman	1	0-1	0-0	0-0	0	0	0	0	0	0	0
Johnson	18	1-3	0-0	1-2	4	0	1	0	0	2	3
Mathiang	21	3-5	0-0	0-3	8	0	0	6	2	2	6
Spalding	10	1-1	0-0	0-0	3	0	1	0	0	2	2
Adel	16	2-4	1-2	2-2	3	3	1	0	2	0	7
Levitch	14	1-2	1-1	3-4	1	0	0	0	1	3	6
McMahon	3	0-2	0-2	0-0	0	0	2	0	0	0	0
Mitchell	7	0-1	0-1	3-4	1	0	1	0	0	0	3
Team					1						
Totals	200	24-58	6-21	23-32	42	13	13	12	8	20	77

Total FG% 1st H: 12-31 38.7% 2nd H: 12-27 44.4% Game: 41.4% 3-Pt. FG% 1st H: 3-10 30.0% 2nd H: 3-11 27.3% Game: 28.6% F Throw % 1st H: 11-14 78.6% 2nd H: 12-18 66.7% Game: 71.9%

Kentucky Wesleyan 68

Player	min	FG	3FG	FT	Reb	Ast	T0	BL	ST	PF	TP
Blackwell	f 32	8-19	4-12	2-2	4	1	1	0	0	2	22
Morgan	c 31	1-4	0-0	0-1	4	1	0	0	0	3	2
Fillyaw	g 29	3-9	1-4	0-0	4	2	2	0	1	4	7
Jacks	g 28	3-9	0-0	7-8	12	0	3	0	1	3	13
Bosley	g 33	5-11	1-3	7-9	5	2	3	0	0	3	18
Manning	14	0-4	0-1	0-0	0	3	2	0	0	1	0
Deveaux	9	0-0	0-0	0-0	0	1	2	0	1	1	0
Langford	15	2-4	0-1	2-2	5	0	2	0	1	0	6
Fuggins	9	0-1	0-0	0-0	2	0	0	2	0	5	0
Team					4						
Totals	200	22-61	6-21	18-22	40	10	15	2	4	22	68
Total FG%	1st H:	10-31	32.3%	2nd H	: 12-	30 4	0.0%	Ga	me	: 36	.1%

Score by Periods 1st 2nd Total Attendance: 15,794 Kentucky Wesleyan 29 39 68 Ties: 2 Lead Changes: 2 38 39 77 Louisville

3-Pt. FG% 1st H: 2-10 22.0% 2nd H: 4-11 36.4% Game: 28.6% FThrow % 1st H: 7- 9 77.8% 2nd H: 11-13 84.6% Game: 81.8%

Louisville 86, Samford 45 Nov. 13, 2015 -- KFC YUM! CENTER

Louisville 86

Player	min	FG	3FG	FT	Reb	Ast	T0	BL	ST	PF	TP
Johnson	f 17	4-6	0-1	0-2	5	1	1	0	0	2	8
Adel	f 18	0-3	0-0	6-8	4	2	4	0	0	1	6
Onuaku	c 14	5-5	0-0	1-1	5	2	0	5	0	2	11
Lee	g 20	5-11	2-4	2-2	5	0	1	0	2	2	14
Lewis	g 23	1-8	1-4	4-6	2	6	3	1	0	1	7
Snider	24	5-8	2-4	0-1	3	4	1	0	2	1	12
Avare	3	0-0	0-0	0-0	0	1	1	0	0	1	0
Stockman	8	1-1	0-0	0-0	0	0	0	0	0	0	2
Henderson	4	0-1	0-0	0-0	0	1	0	0	0	0	0
Mathiang	21	3-4	0-0	0-0	7	1	1	3	1	2	6
Spalding	9	1-3	0-0	0-0	5	0	0	0	0	2	2
Mahmoud	11	0-1	0-0	0-1	6	0	1	0	1	4	0
Levitch	11	1-1	1-1	1-2	1	0	1	0	0	1	4
Mitchell	17	4-4	1-1	5-6	3	1	0	0	3	3	14
Team					0						
Totals	200	30-56	7-15	19-29	46	19	14	9	9	22	86
Total FG%	1st H:	14-27	51.9%	2nd H	l: 16-	29 5	5.2%	Ga	me:	53	.6%
2 D+ EC0/	1 at U	4 7	E7 10/	2nd L	l. 2	0 0.	7 50/	Ca	ma	16	70/

EC 3EC ET Rob Act TO RI ST DE TD

3-Pt. FG% 1st H: 4- 7 57.1% 2nd H: 3- 8 37.5% Game: 46.7% FThrow % 1st H: 16-24 66.7% 2nd H: 3- 5 60.0% Game: 65.5%

Samford 45

Player	min	FG	3FG	FT	Reb	Ast	T0	BL	ST	PF	TP
Shabazz	f 20	1-7	0-5	2-2	3	0	2	1	1	4	4
Adams	f 9	1-1	0-0	0-3	3	0	3	0	1	3	0
Johnson I.	g 20	0-5	0-1	0-0	3	0	3	0	1	3	0
Cunningham	g 33	3-15	0-2	9-9	6	2	4	0	1	2	15
Jones-Gibson	g 21	0-6	0-3	2-2	2	1	2	0	2	4	2
Johnson M.	16	2-5	1-3	1-2	2	1	2	0	2	3	6
Rose	30	4-11	2-3	0-0	5	0-	0	0	0	0	10
Smith	15	0-2	0-1	0-0	2	0	1	0	0	4	0
Dickey	4	0-2	0-1	0-0	0-0	0	0	0	0	0	0
Walker	13	1-2	0-0	0-0	3	1	0	1	0	1	2
Quinn	11	1-4	0-0	2-2	3	0	0	1	0	1	4
Peters	8	0-2	0-0	0-2	2	0	2	1	0	3	0
Team					3		1				
Totals	200	13-62	3-19	16-22	37	5	18	5	7	27	45

Total FG% 1st H: 7-33 21.2% 2nd H: 6-29 20.7% Game: 21.0% 3-Pt. FG% 1st H: 1- 9 11.1% 2nd H: 2-10 20.0% Game: 15.8% FThrow % 1st H: 12-12 100% 2nd H: 4-10 40.0% Game: 72.7%

Score by Periods 1st 2nd Total Attendance: 20,347 Samford 27 18 45 Ties: 1 Lead Changes: 2 48 38 85

Louisville 87, Hartford 52 Nov. 17, 2015 -- KFC YUM! CENTER **Brooklyn Hoops Holiday Invitational**

Louisville 87

Plaver

Johnson	f 17	4-8	0-0	1-2	8	0	0	0	0	2	9	
Adel	f 16	1-3	0-0	1-1	3	1	1	0	0	4	3	
Onuaku	c 25	8-13	0-0	2-4	9	0	2	2	1	2	18	
Lee	g 27	5-11	2-7	6-7	1	3	0	0	2	1	18	
Lewis	g 25	4-8	2-4	1-1	5	3	1	0	1	2	11	
Snider	26	4-8	1-3	0-0	3	6	0	0	0	1	9	
Avare	4	2-2	2-2	0-0	0	0	0	0	0	1	6	
Stockman	6	0-1	0-0	1-2	3	0	1	0	0	0	1	
Henderson	2	0-1	0-0	0-0	0	0	0	0	0	1	0	
Mathiang	18	2-3	0-0	0-0	5	0	0	1	1	4	4	
Spalding	7	1-1	0-0	1-5	2	0	1	0	0	1	3	
Mahmoud	6	1-2	0-0	1-2	2	0	0	0	0	0	3	
Levitch	8	1-2	0-1	0-0	1	2	0	0	0	0	2	
Mitchell	13	0-2	0-2	0-0	2	0	1	0	0	4	0	
Team Totals	200	33-65	7-19	14-24	0 44	15	7	3	5	23	87	
Total FG% 3-Pt. FG%	1st H: 1st H:	19-37 4-11	51.4% 36.4%	2nd H: 2nd H:).0% 7.5%				.8%	

min FG 3FG FT Reb Ast TO BL ST PF TP

F Throw % 1st H: 3- 3 100% 2nd H: 11-21 52.4% Game: 58.3%

Hartford 52 Plaver

	-										
Player	min	FG	3FG	FT	Reb	Ast	T0	BL	ST	PF	TP
Carroll	f 12	0-3	0-0	0-0	1	0	0	0	0	5	0
Graham	g 27	2-8	0-0	4-5	1	2	3	0	0	2	8
Thomas	g 31	7-14	2-6	4-4	4	1	0	0	0	3	20
Dyson	g 16	1-4	0-2	3-4	3	0	0	0	0	1	5
Lynch	g 21	2-3	0-1	2-2		0	0	0	0	4	6
Wilkerson	8	0-0	0-0	2-2	_	0	1	0	0	3	2
Dunne	7	0-3	0-3	1-2		0	0	0	0	0	1
Ross	24	0-4						-	1		3
					2		_	-	0	1	5
					1	-	-	-	0	0	0
					-	-		•	0	-	2
					-	-	1		1	-	0
Plousis					-		1	-	0		0
Cooper Team	8	0-1	0-1	0-0	0 2	2	0	0	0	2	0
Totals	200	14-43	3-17	21-27	26	7	13	1	2	22	52
	Carroll Graham Thomas Dyson Lynch Wilkerson Dunne Ross Blagojevic Fay Weir Hobbs Plousis Cooper Team	Player min Carroll f 12 Graham g 31 Thomas g 31 Lynch g 16 Lynch g 21 Wilkerson punne Toss 24 Blagojevic 24 Fay 22 Weir 7 Hobbs 11 Plousis 2 Cooper 8	Player min FG Carroll f 12 0-3 Graham g 27 2-8 Thomas g 31 7-14 Dyson g 16 1-4 Lynch g 21 2-3 Wilkerson 7 0-3 Ross 24 0-4 Blagojevic 24 2-3 Fay 0-0 0-0 Weir 7 0-0 Hobbs 11 0-0 Plousis 2 0-0 Cooper 1 0-0 Team 0-1 0-1	Player min FG 3FG Carroll f 12 0-3 0-0 Graham g 27 2-8 0-0 Thomas g 31 7-14 2-6 Dyson g 21 2-3 0-1 Wilkerson 8 0-0 0-0 Dunne 7 0-3 0-3 Ross 24 0-4 0-2 Blagojevic 24 2-3 1-2 Fay 2 0-0 0-0 Weir 7 0-0 0-0 Hobbs 11 0-0 0-0 Plousis 2 0-0 0-0 Cooper 2 0-0 0-0 Team 0-1 0-1 0-1	Player min FG 3FG FT Carroll f 12 0-3 0-0 0-0 Graham g 27 2-8 0-0 4-5 Thomas g 31 7-14 2-6 4-4 Dyson g 16 1-4 0-2 3-4 Lynch 8 0-0 0-0 2-2 Wilkerson 8 0-0 0-0 2-2 Dunne 7 0-3 0-3 1-2 Ross 24 0-4 0-2 3-4 Blagojevic 24 2-3 1-2 0-0 Weir 7 0-0 0-0 0-2 Hobbs 11 0-0 0-0 0-2 Hobbs 11 0-0 0-0 0-2 Cooper 2 0-0 0-0 0-2 Team 0-1 0-1 0-1 0-1	Player min FG 3FG FT Reb Carroll f 12 0-3 0-0 0-0 1 Graham g 27 2-8 0-0 4-5 1 Thomas g 31 7-14 2-6 4-4 4 Dyson g 21 2-3 0-1 2-2 1 Unch 8 0-0 0-0 2-2 1 Wilkerson 8 0-0 0-0 2-2 1 Ross 24 0-4 0-2 3-4 3 Blagojevic 24 2-3 1-2 0-0 2 2 Fay 2 0-0 0-0 0-2 2 5 Hobbs 11 0-0 0-0 0-0 0 0 Plousis 2 0-0 0-0 0-2 2 5 Cooper 3 0-1 0-1 0-0 0 0	Player min FG 3FG FT Reb Ast Carroll f 12 0-3 0-0 0-0 1 0 Graham g 27 2-8 0-0 4-5 1 2 Thomas g 31 7-14 2-6 4-4 4 3 0 Lynch g 21 2-3 0-1 2-2 1 0 Wilkerson 8 0-0 0-0 2-2 2 0 Dunne 7 0-3 0-3 1-2 1 0 Ross 24 0-4 0-2 3-4 3 1 Blagojevic 24 2-3 1-2 0-0 2 2 1 Fay 2 0-0 0-0 0-2 2 5 0 Weir 7 0-0 0-0 0-2 2 5 0 Hobbs 11 0-0 0-0<	Player min FG 3FG FT Reb Ast TO Carroll f 12 0-3 0-0 0-0 1 0 0 Graham g 27 2-8 0-0 4-5 1 2 3 Thomas g 31 7-14 2-6 4-4 4 1 0 Dyson g 21 2-3 0-1 2-2 1 0 0 Lynch 8 0-0 0-0 2-2 2 0 1 0 0 Wilkerson 8 0-0 0-0 2-2 2 0 0 0 Ross 24 0-4 0-2 3-4 3 1 4 Blagojevic 24 2-3 1-2 0 0 2 1 2 Fay 2 0-0 0-0 0 0 1 0 0 Weir 7	Player min FG 3FG FT Reb Ast TO BL Carroll f 12 0-3 0-0 0-0 1 0 0 0 0 1 0	Player min FG 3FG FT Reb Ast TO BL ST Carroll f 12 0-3 0-0 0-0 1 0 <	Player min FG 3FG FT Reb 4st TO BL ST PF Carroll f 12 0-3 0-0 0-0 1 0

Total FG% 1st H: 9-21 42.9% 2nd H: 5-22 22.7% Game: 32.6% 3-Pt. FG% 1st H: 2-6 33.3% 2nd H: 1-11 9.1% Game: 17.6% F Throw % 1st H: 11-12 91.7% 2nd H: 10-15 66.7% Game: 77.8%

Score by Periods 1st 2nd Total Attendance: 18,910 31 21 52 45 42 87 Hartford Ties: 2 Louisville Lead Changes: 2

Louisville 89, North Florida 61 Nov. 21, 2015 -- KFC YUM! CENTER **Brooklyn Hoops Holiday Invitational**

Louisville 89

2001071110 00													
Player	min	FG	3FG	FT	Reb	Ast	T0	BL	ST	PF	TP		
Lee	f 38	10-16	2-4	2-2	7	3	2	0	0	1	24		
Johnson	f 6	2-2	0-0	1-2	4	0	0	0	0	0	5		
Onuaku	c 25	3-6	0-0	0-0	9	5	2	1	5	0	6		
Snider	g 33	4-14	1-5	0-0	4	6	2	0	0	0	9		
Lewis	g 36	7-16	1-3	0-0	4	1	0	0	1	1	15		
Henderson	1	0-0	0-0	0-0	0	0	0	0	0	0	0		
Mathiang	16	3-7	0-0	2-4	5	0	0	3	1	2	8		
Spalding	31	8-10	0-0	2-2	12	0	1	2	4	2	18		
Mahmoud	2	0-0	0-0	0-0	0	0	0	0	0	1	0		
Levitch	2	0-0	0-0	0-0	0	0	0	0	1	0	0		
Mitchell	10	1-4	0-0	2-2	6	0	1	0	0	5	4		
Team					2								
Totals	200	38-75	4-12	9-12	53	15	8	6	12	12	89		
Total FG%	1st H:	17-41	41.5%	2nd H	: 21-	34 6	1.8%	Ga	ıme	50	.7%		

3-Pt. FG% 1st H: 2- 7 28.6% 2nd H: 2- 5 40.0% Game: 33.3% F Throw % 1st H: 7-10 70.0% 2nd H: 2- 2 100% Game: 75.0%

North Florida 61

Player	min	FG	3FG	FT	Reb	Ast	T0	BL	ST	PF	TP
Beech	f 31	5-11	4-7	4-4	4	3	2	1	2	2	18
Davenport	f 26	1-6	0-0	2-2	5	1	4	2	0	3	4
Mackey	g 33	2-7	2-4	3-4	3	2	3	0	0	0	9
Moore	g 34	8-18	4-8	1-1	2	2	2	0	1	1	21
Malonga	g 14	0-3	0-0	0-0	2	1	0	0	0	0	0
Odum	1	0-0	0-0	0-0	0	0	1	0	0	0	0
Blount	4	1-1	0-0	0-0	1	1	0	0	0	0	2
Bodager	22	0-0	0-0	0-0	2	1	0	0	0	3	0
Dauda	5	0-1	0-0	0-0	2	0	3	0	0	3	0
Daniels	30	3-10	1-4	0-0	1	0	0	2	2	1	7
Team					0						
Totals	200	20-57	11-23	10-11	22	11	15	5	5	13	61

Total FG% 1st H: 13-32 40.6% 2nd H: 7-25 28.0% Game: 35.1% 3-Pt. FG% 1st H: 9-16 56.3% 2nd H: 2- 7 28.6% Game: 47.8% F Throw % 1st H: 6- 7 85.7% 2nd H: 4- 4 100% Game: 90.9%

Score by Periods 1st 2nd Total Attendance: 20,413 North Florida 41 20 61 43 46 89 Ties: 2 Lead Changes: 9 Louisville

Louisville 85, St. Francis Brooklyn 41 Nov. 24, 2015 -- KFC YUM! CENTER **Brooklyn Hoops Holiday Invitational**

Louisville 85

min	FG	3FG	FT	Reb	Ast	T0	BL	ST	PF	TP
f 35	8-12	1-4	4-6	8	4	1	0	2	2	21
f 20	2-5	0-0	2-4	4	0	0	0	1	2	6
c 27	4-8	0-0	0-0	12	0	1	1	0	0	8
g 27	4-10	2-4	0-0	2	2	2	0	1	1	10
g 29	2-8	1-4	2-2	6	7	1	0	1	2	7
7	1-4	0-0	1-2	6	0	1	0	0	3	0
13	6-7	0-0	0-3	3	0	1	2	0	2	12
13	3-4	0-0	1-4	2	1	1	2	0	0	7
9	0-1	0-0	0-0	2	1	0	0	0	1	0
20	5-6	1-2	0-0	6	2	1	0	1	1	11
				0						
200	35-65	5-14	10-21	51	17	9	5	6	13	85
	f 35 f 20 c 27 g 27 g 29 7 13 13 9	f 35 8-12 f 20 2-5 c 27 4-8 g 27 4-10 g 29 2-8 7 1-4 13 6-7 13 3-4 9 0-1 20 5-6	f 35 8-12 1-4 f 20 2-5 0-0 c 27 4-8 0-0 g 27 4-10 2-4 g 29 2-8 1-4 7 1-4 0-0 13 6-7 0-0 13 3-4 0-0 9 0-1 0-0 20 5-6 1-2	f 35 8-12 1-4 4-6 f 20 2-5 0-0 2-4 c 27 4-8 0-0 0-0 g 27 4-10 2-4 0-0 g 29 2-8 1-4 2-2 7 1-4 0-0 1-2 13 6-7 0-0 0-3 13 3-4 0-0 1-4 9 0-1 0-0 0-0 20 5-6 1-2 0-0	f 35 8-12 1-4 4-6 8 f 20 2-5 0-0 2-4 4 c 27 4-8 0-0 0-0 12 g 27 4-10 2-4 0-0 2 g 29 2-8 1-4 2-2 6 13 6-7 0-0 0-3 3 13 3-4 0-0 1-4 2 9 0-1 0-0 0-0 2 2 0 5-6 1-2 0-0 6 0	f 35 8-12 1-4 4-6 8 4 f 20 2-5 0-0 2-4 4 0 c 27 4-8 0-0 0-0 12 0 g 27 4-10 2-4 0-0 2 2 g 29 2-8 1-4 2-2 6 0 13 6-7 0-0 0-3 3 0 13 3-4 0-0 1-4 2 1 g 0-1 0-0 0-0 2 1 20 5-6 1-2 0-0 6 2	$ \begin{array}{cccccccccccccccccccccccccccccccccccc$	$ \begin{array}{cccccccccccccccccccccccccccccccccccc$	$ \begin{array}{cccccccccccccccccccccccccccccccccccc$	$ \begin{array}{cccccccccccccccccccccccccccccccccccc$

Total FG% 1st H: 19-31 61.3% 2nd H: 16-34 47.1% Game: 53.8% 3-Pt. FG% 1st H: 3- 5 60.0% 2nd H: 2- 9 22.2% Game: 35.7% F Throw % 1st H: 2- 8 25.0% 2nd H: 8-13 61.5% Game: 47.6%

St. Francis Brooklyn 41

Player	mın	FG	3FG	FI	Keb	Ast	10	RL	SI	۲ŀ	I۲
Hooper	f 26	1-2	0-0	5-7	4	0	3	0	0	4	7
Fall	f 16	0-2	0-0	0-0	6	0	2	1	1	5	0
Jewell	g 23	4-8	3-5	0-4	2	0	2	1	0	0	11
Olafsson	g 20	2-4	1-1	0-0	2	1	0	0	0	2	5
Sanabria	g 34	4-15	2-8	1-2	- 1	2	3	0	0	1	11
Jonsson	29	2-7	0-3	1-2	3	2	1	0	0	0	5
Hopkinson	- 11	0-3	0-2	0-0	- 1	0	1	0	1	1	0
Jenifer	11	0-1	0-1	0-0	- 1	0	1	0	0	4	0
Nurse	1	0-0	0-0	0-0	- 1	0	2	0	1	1	0
Williams	21	0-3	0-1	0-0	1	0	0	0	0	1	0
Alcindor	2	0-1	0-1	0-0	0	0	0	0	0	0	0
Lasic	2	1-1	0-0	0-0	0	0	0	0	0	1	2
Team					2						
Totals	200	14-47	6-22	7-15	24	5	15	2	3	20	41

Total FG% 1st H: 7-22 31.8% 2nd H: 7-25 28.0% Game: 29.8% 3-Pt. FG% 1st H: 3- 8 37.5% 2nd H: 3-14 21.4% Game: 27.3% F Throw % 1st H: 7-11 63.6% 2nd H: 0- 4 0.0% Game: 46.7%

Score by Periods 1st 2nd Total Attendance: 19,112 St. Francis Brooklyn 24 17 41 Louisville 43 42 85 Ties: 1 Lead Changes: 2 Louisville

2015-16 Box Scores

Louisville 77, Saint Louis 57 Nov. 28, 2015 -- Brooklyn, N.Y. (Barclays Center) Brooklyn Hoops Holiday Invitational

Louisville 77													
Player	min	FG	3FG	FT	Reb	Ast	T0	BL	ST	PF	TP		
Lee	f 20	4-7	1-3	1-2	0	0	2	0	0	5	10		
Mathiang	f 34	6-8	0-0	5-6	13	0	1	2	1	3	17		
Onuaku	c 11	2-2	0-0	1-2	2	0	3	0	1	4	5		
Snider	g 39	3-7	1-2	3-4	1	4	0	0	0	3	10		
Lewis	g 36	7-15	3-7	5-6	7	2	2	0	2	1	22		
Johnson	3	0-0	0-0	0-0	0	0	1	0	0	2	0		
Spalding	7	0-0	0-0	0-0	1	0	1	0	0	0	0		
Mahmoud	25	3-3	0-0	1-1	4	1	1	1	1	1	7		
Levitch	2	0-1	0-1	0-0	0	0	0	0	0	0	0		
Mitchell	23	1-6	0-4	4-4	3	3	0	0	2	2	6		
Team					5								
Totals	200	29-49	5-17	20-25	36	10	11	3	7	21	77		

Total FG% 1st H: 10-26 38.5% 2nd H: 16-23 69.6% Game: 53.1% 3-Pt. FG% 1st H: 1-10 10.0% 2nd H: 4- 7 57.1% Game: 29.4% F Throw % 1st H: 9-12 75.0% 2nd H: 11-13 84.6% Game: 80.0%

Saint Louis 57

Gaille Edu	113 01										
Player	min	FG	3FG	FT	Reb	Ast	T0	BL	ST	PF	TP
Agbeko	f 14	0-2	0-0	0-0	2	0	0	0	0	0	0
Gillmann	c 10	0-1	0-0	0-0	0	0	2	0	0	3	0
Reynolds	g 23	3-5	2-2	0-0	0	1	1	0	1	1	8
Yacoubou	g 23	0-2	0-1	0-1	4	2	2	0	0	3	0
Crawford	g 31	7-9	4-5	2-3	2	3	2	0	1	3	20
Bartley	10	2-4	0-1	2-2	1	1	1	0	0	4	6
Yarbrough	24	5-9	1-2	3-6	3	0	1	0	0	1	14
Roby	23	0-1	0-1	0-0	1	4	0	0	0	2	0
Bishop	10	1-4	1-3	2-2	0	0	1	0	1	1	5
Neufeld	30	2-3	0-1	0-0	1	1	1	0	1	1	4
Jolly	2	0-1	0-0	0-0	0	0	0	0	0	1	0
Team					0		3				
Totals	200	20-41	8-16	9-14	14	12	14	0	4	20	57

Total FG% 1st H: 9-20 45.0% 2nd H: 11-21 52.4% Game: 48.8% 3-Pt. FG% 1st H: 5-10 50.0% 2nd H: 3- 6 50.0% Game: 50.0% F Throw % 1st H: 4- 7 57.1% 2nd H: 5- 7 71.4% Game: 64.3%

Score by Periods 1st 2nd Total Attendance: 4,273 Saint Louis 27 30 57 Ties: 7 Lead Changes: 6 Louisville 30 47 77

Michigan State 71, Louisville 67 Dec. 2, 2015 -- East Lansing, Mich. (Breslin Center) Big Ten/ACC Challenge

Louisville 67													
Player	min	FG	3FG	FT	Reb	Ast	T0	BL	ST	PF	TP		
Lee	f 38	8-15	2-8	5-5	3	0	4	0	5	2	23		
Johnson	f 14	1-3	0-0	0-0	1	0	0	0	1	1	2		
Onuaku	c 16	1-4	0-0	0-0	6	0	1	1	0	4	2		
Snider	g 25	2-8	0-1	0-0	2	1	0	0	1	4	4		
Lewis	g 36	7-13	2-6	5-5	6	3	3	0	1	2	21		
Henderson	0+	0-0	0-0	0-0	0	0	0	0	0	0	0		
Mathiang	20	3-6	0-0	1-2	4	1	2	0	1	1	7		
Spalding	6	0-0	0-0	0-0	0	1	1	0	0	1	0		
Mahmoud	25	1-5	0-0	0-4	6	0	1	3	1	1	2		
Mitchell	20	3-6	0-2	0-0	0	1	1	0	0	5	6		
Team					2								
Totals	200	29-49	5-17	20-25	30	10	11	3	7	21	77		

Total FG% 1st H: 14-34 41.2% 2nd H: 12-26 46.2% Game: 43.3% 3-Pt. FG% 1st H: 2-10 20.0% 2nd H: 2- 7 28.6% Game: 23.5% F Throw % 1st H: 2- 5 40.0% 2nd H: 9-11 81.8% Game: 68.8%

Player min FG 3FG FT Reb Ast TO BL ST PF TP Bess f 8 0-2 0-0 0-0 3 0 1 0 1 1 Costello f 26 2-6 0-1 3-4 5 2 3 3 0 7-11 1-3 0 5-9 0 Forbes g 30 2 Nairn Jr. g 26 0-5 0-2 0-0 0 0

Michigan State 71

2 0 20 1 0 g 39 7-16 Valentine 3-8 8-8 5 Ellis III 0-0 0-0 0 Harris 11 1-5 1-3 2-2 2 0 0 2 Clark .lr 6 0-1 0-0 0-0 0 n 0 0 0 2 McQuaid 11 0-0 0-0 0-0 0 0 2 1 1 0 1-2 2 3 1 2 Davis 22 4-6 0-0 6 1 18 2-2 1-2 13 1 3 1 0 2 0-0 Goins Team 200 23-54 9-23 16-22 40 17 16 8 7 14 71 Totals

Total FG% 1st H: 11-27 40.7% 2nd H: 12-27 44.4% Game: 42.6% 3-Pt. FG% 1st H: 3- 8 37.5% 2nd H: 6-15 40.0% Game: 39.1% F Throw % 1st H: 4- 8 50.0% 2nd H: 12-14 85.7% Game: 72.7%

Score by Periods 1st 2nd Total Attendance: 14,797 Michigan State 29 42 71 Louisville 32 35 67 Ties: 5 Lead Changes: 3

Louisville 111, Grand Canyon 63 Dec. 5, 2015 -- KFC YUM! CENTER

Louisville	111										
Player	min	FG	3FG	FT	Reb	Ast	T0	BL	ST	PF	TP
Lee	f 28	7-13	4-7	6-6	6	3	0	0	1	2	24
Spalding	f 14	3-5	0-0	2-3	7	0	1	2	1	4	8
Mathiang	c 19	2-3	0-0	3-6	4	0	2	1	1	3	7
Snider	g 25	5-9	1-5	1-2	4	8	2	0	1	2	12
Lewis	g 24	5-6	2-2	4-4	4	0	2	0	1	1	16
Stockman	6	2-3	0-0	0-0	4	1	1	0	0	2	4
Johnson	21	2-11	0-3	0-0	5	2	0	1	0	1	4
Henderson	1	0-0	0-0	0-0	0	0	0	0	0	0	0
Mahmoud	14	1-1	0-0	2-2	3	0	0	4	1	0	4
Levitch	8	3-3	2-2	1-2	- 1	0	1	0	0	0	9
Onuaku	18	3-7	0-1	4-8	6	1	1	1	1	4	10
Mitchell	22	5-9	1-2	2-3	7	2	1	0	1	3	13
Team					4						
Totals	200	38-70	10-22	25-36	55	17	11	9	8	22	111

Total FG% 1st H: 21-33 63.6% 2nd H: 17-37 45.9% Game: 54.3% Throw % 1st H: 13-18 72.2% 2nd H: 12-18 66.7% Game: 45.5% F Throw % 1st H: 13-18 72.2% 2nd H: 12-18 66.7% Game: 69.4%

Grand Canvon 63

Player	min	FG	3FG	FT	Reb	Ast	T0	BL	ST	PF	TP
Glaze	f 17	2-7	0-1	2-4	0	0	1	0	0	2	6
Ljeskovic	f 11	3-4	0-0	1-2	2	0	0	0	1	3	7
Russell	g 21	1-4	0-0	2-2	0	1	3	0	1	2	4
Braun	g 25	4-7	0-2	7-7	3	1	2	0	1	2	15
Martin	g 24	3-5	1-1	1-1	1	1	2	0	0	2	8
White	13	1-5	0-2	0-0	0	0	1	0	0	0	2
Majerle	16	1-4	1-4	2-2	4	0	1	0	0	0	5
Jackson	16	3-5	1-1	0-0	1	1	1	0	0	3	7
Davis	16	0-5	0-1	4-6	1	2	1	0	0	1	4
Toure	23	2-5	0-0	0-2	6	0	1	1	0	4	4
Estelle	2	0-1	0-1	0-0	1	0	0	0	0	0	0
Vernon	16	0-2	0-0	1-2	1	0	2	0	1	5	1
Team					0						
Totals	200	20-54	3-13	20-28	20	6	15	1	4	24	63

Total FG% 1st H: 8-24 33.3% 2nd H: 12-30 40.0% Game: 37.0% 3-Pt. FG% 1st H: 1- 3 33.3% 2nd H: 2-10 20.0% Game: 23.1% F Throw % 1st H: 13-15 86.7% 2nd H: 7-13 53.8% Game: 71.4%

Score by Periods 1st 2nd Total Attendance: 20,380 Grand Canyon 30 33 63 Louisville 61 50 111 Ties: 3 Lead Changes: 4

Louisville 86, Eastern Michigan 53 Dec. 5. 2015 -- KFC YUM! CENTER

Louisville 86

Player	min	FG	3FG	FT	Reb	Ast	T0	BL	ST	PF	TP
Lee	f 30	4-10	2-6	6-6	4	2	1	0	1	1	16
Mahmoud	f 4	0-1	0-0	0-0	0	1	1	0	0	3	0
Onuaku	c 22	6-10	0-0	0-0	7	0	2	2	1	2	12
Snider	g 28	4-8	2-6	3-4	3	4	1	0	0	2	13
Lewis	g 24	4-9	3-6	0-0	1	4	4	0	2	2	11
Stockman	5	2-2	0-0	2-2	2	0	0	0	0	0	6
Johnson	16	1-1	0-0	0-0	4	0	0	2	1	2	2
Mathiang	16	3-5	0-0	2-3	3	0	0	0	1	2	8
Spalding	18	4-4	0-0	3-6	7	2	2	3	2	1	11
Levitch	9	1-1	0-0	0-0	- 1	0	1	0	1	1	2
Mitchell	28	2-7	1-4	0-0	6	7	2	0	2	3	5
Team					2						
Totals	200	31-58	8-22	16-21	40	20	14	7	11	19	86
Total FC0/	1 at 11	16.00	E0 00/	Ond I	. 45	00 5	0 60/	0			40/

Total FG% 1st H: 16-30 53.3% 2nd H: 15-28 53.6% Game: 53.4% 3-Pt. FG% 1st H: 5-12 41.7% 2nd H: 3-10 30.0% Game: 36.4% F Throw % 1st H: 0- 2 0.0% 2nd H: 16-19 84.2% Game: 76.2%

Eastern Michigan 53

n

Player	min	FG	3FG	FT	Reb	Ast	T0	ΒL	ST	PF	TP
Nazione	f 29	2-6	0-0	1-2	8	0	2	0	0	2	5
Thompson I	Vc 22	6-8	0-0	0-0	13	1	0	0	0	4	12
Bond	g 25	0-5	0-2	0-0	- 1	0	3	0	1	2	0
Mangum IV	g 19	1-11	0-5	0-0	2	1	2	0	0	2	2
Toney	g 27	3-9	0-4	2-2	3	5	3	0	2	1	8
Lee	25	5-10	3-6	6-8	- 1	1	1	0	1	3	19
Price	27	1-7	1-6	0-0	3	0	4	1	2	3	3
Nobles	4	0-1	0-0	1-2	0	0	0	1	1	1	1
Martin	6	1-2	0-0	0-0	2	0	0	0	1	0	2
Alvano	8	0-4	0-2	1-2	- 1	0	0	0	1	0	1
Team					3		1				
Totals	200	19-64	4-26	11-16	37	8	17	2	9	18	53

Total FG% 1st H: 9-29 31.0% 2nd H: 10-35 28.6% Game: 29.7% 3-Pt. FG% 1st H: 0-11 0.0% 2nd H: 4-15 26.7% Game: 15.4% F Throw % 1st H: 3- 6 50.0% 2nd H: 8-10 80.0% Game: 68.8%

Score by Periods 1st 2nd Total Attendance: 20,649 Eastern Michigan 21 32 53 Ties: 0 Louisville 37 49 86 Lead Changes: 3

Louisville 94. Kennesaw State 57 Dec. 16, 2015 -- KFC YUM! CENTER

Louisville 94

Player	min	FG	3FG	FI	Reb	Ast	10	ВL	ST	PF	ΤP
Lee	f 26	5-9	4-7	4-4	7	0	2	0	0	0	18
Spalding	f 15	0-3	0-0	0-0	3	0	0	0	1	2	0
Onuaku	c 19	8-10	0-0	0-0	7	0	1	0	0	0	16
Snider	g 21	4-9	1-3	0-0	3	8	2	0	1	1	9
Lewis	g 28	5-10	3-7	0-0	3	1	1	0	1	2	13
Stockman	11	4-5	0-0	0-0	5	0	0	0	0	3	8
Johnson	19	2-3	0-1	0-0	1	0	2	0	0	3	4
Henderson	4	1-3	1-2	0-0	1	1	0	0	2	0	3
Mathiang	16	4-5	0-0	0-0	5	2	3	1	0	1	8
Levitch	15	2-3	1-2	0-1	1	2	0	0	0	2	5
Mitchell	26	5-8	0-2	0-0	7	3	1	0	1	3	10
Team					4						
Totals	200	40-68	10-24	4-5	47	17	12	1	6	17	94
Total FG%	1st H:	17-33	51.5%	2nd H	23-	35 6	5.7%	Ga	me:	58	.8%
3-Pt. FG%	1st H:	7-15	46.7%	2nd H	: 3-	9 3	3.3%	Ga	me:	41	.7%

F Throw % 1st H: 0- 0 0.0% 2nd H: 4- 5 80.0% Game: 80.0%

Kennesaw State 57

Player	min	FG	3FG	FT	Reb	Ast	T0	BL	ST	PF	TP
Jones	f 25	2-5	0-0	1-4	4	1	1	0	0	0	5
Morena	f 28	1-5	0-1	0-0	3	0	2	0	2	2	2
Ray	g 40	5-14	0-3	3-4	2	5	1	0	2	2	13
Brown	g 40	7-17	2-7	3-4	- 1	0	1	0	1	1	19
Masterson	g 19	2-7	2-6	0-0	3	1	2	0	0	1	6
Hector	21	1-3	0-0	0-0	2	3	2	0	2	2	2
Williams	27	4-6	0-0	2-6	5	0	1	1	1	1	10
Team					2		1				
Totals	200	22-57	4-17	9-18	22	10	11	1	8	9	57

Total FG% 1st H: 7-30 23.3% 2nd H: 15-27 55.6% Game: 38.6% 3-Pt. FG% 1st H: 2- 9 22.2% 2nd H: 2- 8 25.0% Game: 23.5% F Throw % 1st H: 3- 5 60.0% 2nd H: 6-13 46.2% Game: 50.0%

Score by Periods 1st 2nd Total Attendance: 19 288 Eastern Michigan 19 38 57 Louisville 41 53 94 Ties: 0 Lead Changes: 0

Louisville 78, Western Kentucky 56 Dec. 19, 2015 -- KFC YUM! CENTER

Louisville 78

Player	min	FG	3FG	FT	Reb	Ast	TO	BL	ST	PF	TP
Lee	f 36	4-12	2-5	5-7	6	3	1	0	4	1	15
Spalding	f 23	3-5	0-0	0-1	3	1	0	1	0	3	6
Onuaku	c 21	5-8	0-0	0-0	12	0	2	2	1	4	10
Snider	g 36	5-14	3-3	3-4	4	4	2	0	0	3	16
Lewis	g 30	7-11	1-3	0-0	1	3	3	0	1	3	15
Johnson	16	4-8	0-1	0-0	6	0	0	0	0	2	8
Mathiang	21	0-3	0-0	3-6	5	1	1	1	0	2	3
Mitchell	17	2-4	1-2	0-0	2	2	2	0	2	1	5
Team					1						
Totals	200	30-65	7-14	11-18	40	14	11	4	8	19	78
Total FG%	1st H:	13-30	43.3%	2nd H:	17-	35 4	3.6%	Ga	me:	46	.2%
3-Pt. FG%	1st H:	4- 8	50.0%	2nd H:	: 3-	6 5	0.0%	Ga	me:	50	.0%
F Throw %	1st H:	4- 8	50.0%	2nd H	: 7-	10 7	0.0%	Ga	me:	61	.1%

Western Kentucky 56

Player	min	FG	3FG	FT	Reb	Ast	T0	BL	ST	PF	TP	
Lawson	f 26	4-7	0-0	0-1	4	1	1	3	0	3	8	
Johnson	f 30	3-7	0-0	4-5	6	2	2	0	0	2	10	
McNeal	g 27	0-4	0-3	2-4	7	4	4	0	0	0	2	
Cosby	g 33	2-10	1-6	2-2	3	1	1	0	0	1	7	
Edmond	g 23	7-10	0-0	0-2	8	1	1	0	0	3	14	
Hunter	13	2-2	0-0	2-2	2	0	2	0	2	2	6	
Rostov	4	0-0	0-0	0-0	0	0	1	0	0	3	0	
Snipes	17	2-5	0-3	0-2	0	0	2	0	3	1	4	
Waters	12	0-2	0-1	0-2	3	0	1	0	0	1	0	
Harrison-D	ocks15	2-6	1-5	0-0	1	3	0	0	1	0	5	
Team					1		1					
Totals	200	22-53	2-18	10-20	35	12	16	3	6	16	56	
Total FC0/	1 at 11.	7.01	22.20/	0-411	. 45	00 4	2 00/	0-			E0/	

Total FG% 1st H: 7-21 33.3% 2nd H: 15-32 46.9% Game: 41.5% 3-Pt. FG% 1st H: 0- 8 0.0% 2nd H: 2-10 20.0% Game: 11.1% F Throw % 1st H: 2- 4 50.0% 2nd H: 8-16 50.0% Game: 50.0%

Score by Periods 1st 2nd Total Western Kentucky 16 40 56 Louisville 34 44 78

Attendance: 21.606 Ties: 0 Lead Channes: 0

2015-16 Box Scores

Louisville 75, UMKC 47 Dec. 22, 2015 -- KFC YUM! CENTER Billy Minardi Classic

Player	min	FG	3FG	FT	Reb	Ast	T0	BL	ST	PF	TP
Lee	f 29	5-8	2-4	2-2	3	1	2	0	3	2	14
Spalding	f 24	3-7	0-0	0-0	9	2	0	1	0	3	6
Onuaku	c 28	3-5	0-0	4-6	9	2	3	5	0	4	10
Snider	g 24	1-4	0-2	0-0	0	2	1	0	2	2	2
Lewis	g 26	5-11	3-6	4-5	3	1	0	1	1	1	17
Avare	2	0-1	0-1	0-0	0	0	0	0	0	0	0
Stockman	12	2-4	0-0	2-3	1	0	0	2	0	2	6
Johnson	16	5-7	0-0	0-0	5	1	2	0	1	1	10
Henderson	- 1	0-0	0-0	0-0	0	0	0	0	0	0	0
Adel	11	0-0	0-0	0-0	2	1	1	0	0	0	0
Lauritada	0	0.0	0.0	0.0	0	0	0	0	0	0	0

Totals 200 27-55 6-17 15-20 36 13 10 9 8 19 75

Total FG% 1st H: 14-30 46.7% 2nd H: 13-25 52.0% Game: 49.1% 3-Pt. FG% 1st H: 4- 9 44.4% 2nd H: 2 - 8 25.0% Game: 35.3% F Throw % 1st H: 6- 7 85.7% 2nd H: 9-13 69.2% Game: 75.0%

24 3-8 1-4 3-4 2 3 1 0 1 4 10

UMKC 47

Mitchell

Team

Louisville 75

min FG 3FG FT Reb Ast TO BL ST PF TP Player 2-3 0-0 Shayok f 20 1-2 0-1 1 0 2 0 0 1 2-3 2 0 0 2 2 0-0 Austin f 18 0-1 0-0 0-0 1 0 0 1 Smith c 6 g 27 1-10 3 2 1 0 0 2 Boyd 1-8 g 34 4-10 2-3 Harrison King 17 1-8 0-1 0-0 3 2 2 0 2 2 Eriobuna 12 2-5 2-4 2-2 1 0 0 0 0 Steward 10 1-2 1-2 0-0 0 1 0 0 2 Voorhes 0-0 0-0 0-0 1-2 0 0 0 0 0 0 16 0-1 0-0 2 0 2 0 0 0 Leach Newbill 16 1-2 0-0 0-0 3 0 0 0 0 3 9 0-0 0-0 0-0 Ö 0 0 0 Leek Tillman 23 1-3 0-0 1-2 8 1 0 0 3 Totals 200 22-53 2-18 10-20 35 12 16 3 6 16 56

Total FG% 1st H: 8-24 33.3% 2nd H: 6-23 26.1% Game: 29.8% 3-Pt. FG% 1st H: 4- 9 44.4% 2nd H: 2-10 20.0% Game: 31.6% F Throw % 1st H: 2- 2 100% 2nd H: 11-17 64.7% Game: 68.4%

 Score by Periods
 1st
 2nd
 Total
 Attendance:
 19,419

 UMKC
 22
 25
 47
 Ties:
 0

 Louisville
 38
 37
 75
 Lead Changes:
 0

Louisville 98, Utah Valley 68 Dec. 23, 2015 -- KFC YUM! CENTER Billy Minardi Classic

Louisville 98

Player	min	FG	3FG	FT	Reb	Ast	T0	BL	ST	PF	TP
Lee	f 21	2-8	1-6	6-6	- 1	2	0	0	2	1	11
Spalding	f 19	3-4	0-0	3-6	5	2	1	0	2	1	9
Onuaku	c 17	3-3	0-0	0-0	6	4	0	4	1	3	6
Snider	g 22	5-7	2-2	3-4	- 1	4	2	0	3	1	15
Lewis	g 25	7-10	3-6	4-6	7	2	1	0	0	1	21
Avare	5	0-2	0-1	0-0	0	0	0	0	0	1	0
Stockman	10	2-3	0-0	2-6	5	0	1	0	0	1	6
Johnson	25	3-4	0-0	2-2	6	2	1	1	0	2	8
Henderson	5	0-2	0-2	0-0	0	0	1	0	0	0	0
Adel	15	3-5	0-0	2-3	- 1	1	2	0	0	1	8
Levitch	14	0-1	0-0	4-4	- 1	0	0	0	2	2	4
Mitchell	13	3-7	3-5	0-0	3	1	1	0	1	3	9
Team					- 1						
Totals	200	31-56	9-22	27-39	39	19	12	9	11	18	98

Total FG% 1st H: 20-29 69.0% 2nd H: 11-27 40.7% Game: 55.4% 3-Pt. FG% 1st H: 7-11 63.6% 2nd H: 2-11 18.2% Game: 40.9% F Throw % 1st H: 12-16 75.0% 2nd H: 15-23 65.2% Game: 69.2%

Utah Valley 68

Player	min	FG	3FG	FT	Reb	Ast	10	ВL	ST	PF	ΤP
Frey	f 30	6-14	3-8	2-4	6	2	2	2	1	2	17
Bastien	c 20	2-3	0-0	0-0	5	0	2	0	0	4	4
Davis	g 29	5-10	2-2	3-6	4	5	4	0	0	2	15
Jackson	g 35	4-11	0-1	2-3	1	3	0	0	2	4	10
Young	g 26	3-10	1-3	1-1	0	0	3	0	1	3	8
Hamilton	8	0-1	0-0	2-2	2	0	0	0	1	5	2
Schenck	23	1-4	1-2	2-2	3	1	5	0	2	4	5
Cardwell	8	0-0	0-0	0-0	2	1	0	0	0	1	0
Carr	6	0-1	0-1	0-0	2	1	0	0	1	0	0
Ott	2	1-1	1-1	0-0	0	0	1	0	0	1	3
Goodman	13	1-2	0-0	2-3	2	0	1	0	0	2	4
Team					3		1				
Totals	200	23-57	8-18	14-21	30	13	19	2	8	28	68

Total FG% 1st H: 9-26 34.6% 2nd H: 14-31 45.2% Game: 40.4% 3-Pt. FG% 1st H: 3- 9 33.3% 2nd H: 5- 9 55.6% Game: 44.4% F Throw % 1st H: 10-12 83.3% 2nd H: 4- 9 44.4% Game: 66.7%

Score by Periods 1st 2nd Total
Utah Valley 31 37 68
Louisville 59 39 98

Attendance: 19,146 Ties: 0 Lead Changes: 0

Specialty Stats Game-by-Game (UL/Opp)

opoolally olal			(77/									
Opponent	Date	Paint	Off TO	2nd Chnc	Fast Brk	Bench	Opponent	Date	Paint	Off TO	2nd Chnc	Fast Brk	Bench
Samford	11/13/15	40/14	15/12	10/14	14/2	40/22	Grand Canyon	12/5/15	46/24	25/8	31/6	19/2	44/23
Hartford	11/17/15	38/14	16/0	10/2	11/6	28/13	Eastern Michigan	12/12/15	34/26	28/12	15/15	6/2	34/26
North Florida	11/21/15	58/16	23/8	25/2	8/5	30/9	Kennesaw State	12/16/15	50/26	15/10	15/5	6/6	38/12
St. Francis	11/24/15	56/12	22/9	22/4	14/0	33/7	Western Kentucky	12/19/15	36/28	12/11	18/14	9/10	15/16
Saint Louis	11/28/15	40/20	18/11	13/2	6/2	13/29	UMKC	12/22/15	40/16	18/13	16/8	6/4	26/19
Michigan State	12/2/15	40/24	18/11	11/19	8/11	15/19	Utah Valley	12/23/15	40/24	28/13	15/6	4/8	36/14




Damion Lee G 6-6 210 Sr./Gr. Baltimore, Md. (Drexel University)



Quentin **Snider** G 6-2 175 So. Louisville, Ky. (Ballard HS)



Trey Lewis G 6-2 185 Sr./Gr. Garfield Heights, Ohio (Cleveland St. Univ.)



Dillon Avare G 6-0 155 So. Lexington, Ky. (Lex. Catholic HS)



Matz Stockman F/C 7-0 250 So. Oslo, Norway (Canarias Bb. Acad.)



Jaylen Johnson F 6-9 225 So. Ypsilanti, Mich. (Ypsilanti HS)



Jay Henderson G 6-4 180 Fr. Orlando, Fla. (Lake Highland Prep)



Mangok Mathiang F/C 6-10 220 Jr. Melbourne, Australia (IMG Academy/Fla.)



13 Raymond Spalding F 6-10 210 Fr. Louisville, Ky. (Trinity HS)



Anas Mahmoud 7-0 210 So. Cairo, Egypt (West Oaks Acad.)



22 Deng Adel F 6-7 200 Fr. Melbourne, Australia (Victory Rock Prep)



23 David Levitch G 6-3 180 Jr. Goshen, Ky. (North Oldham HS)



Ryan McMahon G 6-0 165 Fr. Sarasota, Fla. (Cardinal Mooney HS)



32 Chinanu Onuaku F/C 6-10 245 So. Lanham. Md. (Riverdale Baptist HS)



45 Donovan Mitchell G 6-3 210 Fr. Greenwich, Conn. (Brewster Academy)

Pronunciations

Adel (uh-DELL) Avare (A-var) Levitch (LEV-itch) Anas Mahmoud (AH-nuss mah-MOOD) Mangok Mathiang (Mango silent "K" MATH-ee-ang) Chinanu Onuaku (Chih-NAH-noo On-ooh-AH-koo), Matz (Motts)

On The Bench



Rick Pitino Head Coach



Ralph Willard Assistant Coach



Mike Balado Assistant Coach



Kenny Johnson David Padgett Assistant Coach



adida

Dir. Basketball Oper.