# **EXAMPLE X CONTRACTOR OF CONTRACT OF CONTRACT. CONTRACT OF CONTRACT. CONTRACT OF CONTRACT. CONTRACT OF CONTRACT OF CONTRACT OF CONTRACT OF CONTRACT OF CONTRACT. CONTRACT OF CONTRACT OF CONTRACT OF CONTRACT OF CONTRACT OF CONTRACT. CONTRACT OF CONTRACT OF CONTRACT OF CONTRACT OF CONTRACT. CONTRACT OF CONTRACT.**

# SCHEDULE/RESULTS (11-3, 1-1 SEC)

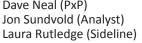
### Date Opponent Time/Result ^OTTAWA W, 117-58 N. 2 N. 6 ^KENTUCKY STATE W, 111-58 N.13 <sup>1</sup>ALBANY W, 78-65 <sup>1</sup>NJIT N.14 W, 87-<sup>2</sup>vs. No. 5/4 Duke W, 74-N. 17 W, 78-N. 20 WRIGHT STATE N. 24 <sup>1</sup>BOSTON UNIVERSITY W, 82-N. 27 <sup>3</sup>vs. South Florida W, 84 N. 30 ILLINOIS STATE W, 75 D. 3 L, 87at UCLA D. 9 EASTERN KENTUCKY W, 88-D. 12 ARIZONA STATE W, 72-L, 74-D. 19 <sup>4</sup>Ohio State D. 26 No. 16/15 LOUISVILLE W, 75 W, 83 J. 2 \*OLE MISS J. 5 \*at LSU L, 85-J. 9 'at Alabama 6 p. J. 12 \*MISSISSIPPI STATE 7 p. J. 16 \*at Auburn 4 p. 7 p. J. 21 at Arkansas J. 23 \*VANDERBILT Т J. 27 \*MISSOURI 9 p. 2-7 p. J. 30 <sup>₅</sup>at Kansas F. 2 at Tennessee 7 p. F. 6 4 p. \*FLORIDA 9 p. F. 9 \*GEORGIA F. 13 at South Carolina No F. 18 \*TENNESSEE 7/8 p. F. 20 \*at Texas A&M F. 23 ALABAMA 7 p. at Vanderbilt F. 27 4 p. M. \*at Florida 7 p. M. 5 ำ รม 2 p. M. 9-13 <sup>6</sup>SEC Tournament

All Times Eastern; HOME GAMES in BOLD CAPS All dates and times are subject to change ^—Exhibition Games; \*—Conference Games; "—Game time will be announced the week of Jan 4 with a start time no earlier than 2 p.m. ET and no later than 7 p.m. ET; 1—Hoophall Miami Invitational (Rupp Arena, Lexington, Ky.); 2—Champions Classic (United Center, Chicago); 3—Hoophall Miami Invitational (American Airlines Arena, Miami); 4—CBS Sports Classic (Barclays Center, Brooklyn, N.Y.); 5—Big 12/SEC Challenge (Allen Fieldhouse, Lawrence, Kan.); 6—SEC Tournament (Bridgestone Arena, Nashville, Tenn.)

# **TV AND RADIO INFO**

KENTUCKY

TV: SEC Network Dave Neal (PxP)



# Radio: UK Radio Network

Tom Leach (PxP) Mike Pratt (Analyst)

Satellite Radio:

Sirius Channel | XM Channel 81|81

# No. 9/8 KENTUCKY Wildcats (11-3, 1-1) at ALABAMA Crimson Tide (9-4, 0-1)

Saturday, Jan. 9 • 6 p.m. ET • Coleman Coliseum (15,383) • Tuscaloosa, Ala.

7		THE MATCHU	JP   #UKvsUA		
All-Time Record: Last Meeting: UK wo Streak: UK h			<b>the Series</b> <b>d:</b> UK leads 105-37 yon 70-55 (1/31/2015) has won three		
Ove Reco Cali	erall On-Co ord at Ken	ohn Calipari <b>urt Record:</b> 646-181 (.781) <b>tucky:</b> 201-41 (.831) <b>ord vs. Alabama:</b> 8-3	Head Coach: Avery Johnson Overall On-Court Record: 9-4 (.692) Record at Alabama: 9-4(.692) Johnson's Record vs. Kentucky: First meeting		
		UK PROBABLE LIN	EUP (BASED OFF LAST OUTING)		
• • •		Marcus Lee Jr. / F / 6-9 / 224 Antioch, Calif.	<ul> <li>Averaging career highs in points (8.4), rebs. (6.9)</li> <li>Tallied two double-doubles this season</li> <li>Leads UK with 26 blocked shots</li> </ul>		
3		<b>Tyler Ulis</b> so./G/5-9/160 Chicago	<ul> <li>Leads the team in assists with a 5.9 average</li> <li>Averaging 7.3 assists over his last seven games</li> <li>Named SEC Player of the Week on Dec. 28</li> </ul>		
13		<b>Isaiah Briscoe</b> Fr. / G / 6-3/ 202 Newark, N.J.	<ul> <li>Scored in double figures in seven games</li> <li>Averaging 10.5 points and guard-best 5.6 rebs.</li> <li>Named SEC Freshman of the Week on Dec. 7</li> </ul>		
22		Alex Poythress Sr. / F / 6-8 / 230 Clarksville, Tenn.	<ul> <li>Team-high three double-doubles on the year</li> <li>Posted 14 points, 6 boards and 3 blocks vs. U of L</li> <li>Averaging 9.0 points and 7.1 rebounds</li> </ul>		
23		<b>Jamal Murray</b> Fr. / G / 6-4 / 207 Kitchener, Ontario	<ul> <li>Averaging team-high 17.1 points per game</li> <li>Recorded career-high 33 points vs. Ohio State</li> <li>Scored in double figures in 12 straight games</li> </ul>		

# WHAT YOU NEED TO KNOW

• Tyler Ulis posted his first career double-double vs. Ole Miss and became the first player in school history to record at least 20 points, at least 10 assists and at least six steals in a single game

- Ulis scored a career-high 23 points in the loss at LSU and has topped the 20-point plateau in three straight games
- Marcus Lee is shooting 69.4 percent over his last seven games
- Jamal Murray has hit a 3-pointer in every game this season
  Murray and Ulis were the first pair of teammates to top 20 points in the same game since James Young and Aaron Harrison did it on Feb. 22, 2014

# **BY THE NUMBERS**

**2,189** National all-time wins leader

**21.3** Tyler Ulis' points per game over the last three contests

**46** Kentucky's regular-season SEC titles

**944-264** UK's all-time regular-season record vs. SEC competition

# **2015-16 ROSTER**

No.	Name	Pos.	Ht.	Wt.	CI.	Hometown (Previous School)
00	Marcus Lee	F	6-9	224	Jr.	Antioch, Calif. (Deer Valley)
1	Skal Labissiere	F	6-11	225	Fr.	Port-au-Prince, Haiti (Lausanne Collegiate)
3	Tyler Ulis	G	5-9	160	So.	Chicago (Marian Catholic)
4	Charles Matthews	G	6-6	189	Fr.	Chicago (Saint Rita)
10	Jonny David	G	6-2	175	Fr.	Pittsburgh (Mt. Lebanon)
11	Mychal Mulder	G	6-4	185	Jr.	Windsor, Ontario (Vincennes University)
13	Isaiah Briscoe	G	6-3	202	Fr.	Newark, N.J. (Roselle Catholic)
14	Tai Wynyard	F	6-10	255	Fr.	Auckland, New Zealand (Rangitoto College)
15	Isaac Humphries	F	7-0	260	Fr.	Sydney, Australia (La Lumiere School)
22	Alex Poythress	F	6-8	230	Sr.	Clarksville, Tenn. (Northeast)
23	Jamal Murray	G	6-4	207	Fr.	Kitchener, Ontario (Athlete Institute)
24	EJ Floreal	G	6-4	203	Jr.	Palo Alto, Calif. (Dunbar)
25	Dominique Hawkins	G	6-0	190	Jr.	Richmond, Ky. (Madison Central)
32	Dillon Pulliam	G	6-3	180	So.	Cynthiana, Ky. (Transylvania University)
35	Derek Willis	F	6-9	220	Jr.	Mt. Washington, Ky. (Bullitt East)

# **COACHING STAFF**

Head Coach: John Calipari (Clarion, 1982) Associate Head Coach: Kenny Payne (Louisville, 2003) Assistant Coach: Tony Barbee (UMass, 1993) Assistant Coach: John Robic (Denison, 1986) Special Asst. to the Head Coach: Joel Justus (UNC Wilmington, 2004) Associate AD/Basketball Operations: Chris Woolard (UCLA, 1997) Asst. Strength Coach: Robert Harris (Kentucky State, 2009) Athletic Trainer: Chris Simmons (Memphis, 2002)

# PRONUNCIATION GUIDE

EJ FLOREAL **DOMINIQUE** Hawkins SKAL LABISSIERE **MYCHAL** Mulder Alex POYTHRESS Tyler ULIS Tai Wynyard John CALIPARI

(FLO-RE-AL) (DOM-A-NEEK) (S-CAL) (LAY-BISS-E-AIR) (like michael) (POY-THRESS) (YOU-LIS) (TIE) (WIN-YARD) (CAL-A-PEAR-EE)



Marcus Lee Jr. / F / 6-9 / 224 Antioch, Calif.



**Skal Labissiere** Fr. / F / 6-11 / 225 Port-au-Prince, Haiti



Isaiah Briscoe Fr. / G / 6-3 / 202 Newark, N.J.



**Dominique Hawkins** Jr. / G / 6-0 / 190 Richmond, Ky.



Tai Wynyard Fr. / F / 6-10 / 255 Auckland, New Zealand



Dillon Pulliam So. / G / 6-3 / 180 Cynthiana, Ky.

# 2015-16 TV CHART

4



**Tyler Ulis** So. / G / 5-9 / 160 Chicago



Isaac Humphries Fr. / F / 7-0 / 260 Sydney, Austrailia

**Derek Willis** 

Jr. / F / 6-9 / 220

Mt. Washington, Ky.

35



**Charles Matthews** 

Fr. / G / 6-6 / 189

Chicago

**Alex Poythress** Sr. / F / 6-8 / 230 Clarksville, Tenn.




Jonny David

Fr. / G / 6-2 / 175

Pittsburgh

10

Jamal Murray Fr. / G / 6-4 / 207 Kitchener, Ontario



Mychal Mulder Jr. / G / 6-4 / 185 Windsor, Ontario



**EJ Floreal** Jr. / G / 6-4 / 203 Palo Alto, Calif.



**Kenny Payne** Associate Head Coach Sixth Season



John Robic Assistant Coach



John Calipari Head Coach Seventh Season







Seventh Season

# WEEKLY MEDIA SCHEDULE - JAN. 4, 2015- JAN. 17, 2016\*\*\*

Monday - 4 SEC teleconference Media availability at the Craft Center	<b>Tuesday - 5</b> at LSU 9 p.m. ET ESPN	Wednesday - 6 John Calipari Call-In Radio Show	Thursday - 7	Friday - 8 Media availability at the Craft Center Travel to Alabama	Saturday - 9 at Alabama 6 p.m. ET SEC Network	Sunday - 10
<b>Monday - 11</b> SEC teleconference Media availability Calipari Radio Show	<b>Tuesday - 12</b> vs. Mississippi State 7 p.m. ET ESPN	Wednesday - 13 Spring semester begins	<b>Thursday - 14</b> Media availability at the Craft Center	Friday - 15 Travel to Auburn	Saturday - 16 at Auburn 4 p.m. ET ESPN/ESPN2	Sunday - 17

# MEDIA INFO

### **Quick Facts**

Location: Lexington, Ky. Founded: 1865 Enrollment: 30.000 Nickname: Wildcats Colors: Blue (PMS 286) and White Conference: Southeastern Arena: Rupp Arena Capacity: 23,000 President: Dr. Eli Capilouto Athletics Director: Mitch Barnhart Faculty Representative: Joseph L. Fink III

### **Media Relations**

MBB Contact: Eric Lindsev Email: eric.lindsey@uky.edu Phone: 859.619.0944 \*Calipari interviews, MBB contact

Secondary Contact: Deb Moore Email: deb.moore@uky.edu Phone: 859.559.5781 \*Player interviews, game-day contact, credentials

Asst. Contact: Jake Most Email: jake.most@uky.edu Phone: 516.996.3229

Assistant AD for Media Relations: Tony Neely

Office Coordinator: Stephanie Guy Email: stephanie.guy@uky.edu Phone: 859.257.3838 Media will call, credentials

The UK Media Relations office is located in the Joe Craft Center. Office hours are 8 a.m. - 5 p.m. (M-F).

338 Lexington Ave. Lexington, KY 40506

### CREDENTIAL REQUESTS

Requests for single-game credentials should be made as far in advance as possible and no later than five days prior to game day online at sportssystems.com/Kentucky.

IMPORTANT INFORMATION

\*\*\*schedule is tentative and subject to change

### CREDENTIAL CRITERIA

The University of Kentucky's decision to issue credentials to a media outlet for the purposes of covering a UK basketball home or away event is determined by a variety of factors. They include the following:

- Amount of coverage given to Kentucky throughout the season
- Intention/ability to cover all 22 sports at Kentucky Distribution/size of publication: free, subscription, sale on newsstands, website traffic, etc.
- Radio or TV station program format and size of audience
- Length of existence of the publication, amount of original copy generated, number of full-time employees of the publication and the journalistic experience of the reporter(s)
- Attendance at Kentucky media sessions, including Olympic sport opportunities
- Space availability
  - Professionalism, which includes but is not limited to conduct at games, press conferences, practices, on social media, etc.

The University of Kentucky has the right to revoke credentials under its own discretion.

### INTERVIEW POLICIES-GENERAL

All interviews with University of Kentucky basketball players or staff members must be arranged through the Media Relations office. Media should never contact a player or coach directly.

The Wildcat Coal Lodge, dormitories, team locker rooms and other team quarters are private team areas. Media members are not permitted in these areas unless accompanied by appropriate university personnel.

### PRACTICE/PRESS CONFERENCES

Other than announced exceptions, UK basketball practices are closed to the media. UK will accept requests to attend practice. All requests must be made by 10 a.m. on the day of the practice. In cases in which practices are open to the media, no cell phones are allowed in the practice facility.

Player interviews are conducted prior to practices the day before a game and will be available to all UK media in the Joe Craft Center lower-level lobby. UK will accept requests for player interviews, but they must be submitted 24 hours prior to the scheduled availability.

Coach John Calipari or an assistant coach will meet with members of the media immediately following player interviews in the lower level lobby of the Joe Craft Center.

Gameday shoot-arounds are closed to the media.

### **TELEPHONE PLAYER INTERVIEWS**

Telephone interviews are available to the media on a call-back basis. Individual player and coach telephone numbers will not be given to members of the media.

Players are instructed not to conduct interviews when contacted directly by telephone. The UK Media Relations Office will arrange for telephone interviews at a time most convenient for the student-athlete.

Other special requests are handled on a case-by-case basis.

### POSTGAME INTERVIEWS

Following each game, there is a 20-minute cooling-off period, during which time the players shower and dress. Approximately 10 minutes after the game ends, Coach Calipari conducts his postgame press conference while a player is taken to the UK Sports Network.

Following Coach Calipari's press conference and the cooling-off period, selected UK players are brought to the media interview room.

# SOCIAL MEDIA CENTER

### **Official Team News and Connections**

Twitter: Facebook: Instagram: Periscope:	@KentuckyMBB /KentuckyMBB @KentuckyMBB @KentuckyMBB	Is Jc E. D Is Sl
Official UK Athletics: CoachCal.com:	@UKAthletics @CoachCalDotCom	N C N
John Calipari:	@UKCoachCalipari	Ja

Player saiah Briscoe onny David I Floreal ominique Hawkins saac Humphries kal Labissiere /larcus Lee harles Matthews /vchal Mulder amal Murray lex Poythress **Dillon Pulliam** Tyler Ulis Derek Willis Tai Wynyard

Twitter @ZayBriscoe @idavid010 @Eddie Bounce24 @Dhawk 25 @IsaacHumphries7 @OneBigHaitian @JustMarcusLee Ø JustCharles @MychalMulder @BeMore27 @AlextheGreat22 @DPull32 @tulis3 @derek\_willis33 @WynyardTai

Instagram @zaaay\_ @jdavid010 @eddie\_bounce24 @dhawk\_25 @isaachumphries7 @skallywally @justmarcuslee @just.charles @mikemulder11 @jmglitxh27 @alexthegreat22 @dpull32 @tulis3 @dxw\_33 @taiwynyard

# **THE POLLS**

	Jan. 4
Rk.	Team (First-Place Votes)
1.	Kansas (44)
2.	Oklahoma (21)
3.	Maryland
4.	Virginia
5.	Michigan State
6.	North Carolina
7.	Arizona
8.	Providence
9.	Kentucky
10.	Xavier
11.	Villanova
12.	Miami (FL)
13.	Iowa State
14.	Duke
15.	SMU
16.	Louisville
17.	West Virginia
18.	Butler
19.	Iowa
20.	Purdue
21.	Texas A&M
22.	South Carolina
23.	Connecticut
24.	Pittsburgh
25.	Dayton

**Others Receiving Votes:** 

Gonzaga, California, Texas

Tech, George Washington,

St. Mary's, Baylor, Seton Hall,

Colorado, Oregon State, Sain

Joseph's, Wichita State, Utah,

Michigan, Indiana, Cincinnati,

Akron, Oregon

AP Top 25

### USA Today Coaches Jan. 4 Rk. Team (First-Place Votes) Oklahoma (20) 1 Kansas (11) 2 Maryland 3. 4. Michigan State (1) 6. Arizona North Carolina 7. 8. Kentucky Providence 9. 10. Duke 11. Miami (Fla.) 12. Xavier Villanova 13. 14. Iowa State 15. West Virginia 16. Louisville Texas A&M 17. 18. Purdue 19. Butler South Carolina 20. 21. Pittsburgh 22. Gonzaga 23. lowa Connecticut 24. 25. Baylor

Others Receiving Votes: California, Dayton, George Washington, Cincinnati, St. Mary's, Texas Tech, Oregon, Vanderbilt, Utah, Indiana, Colorado, Oregon State, Houston, Southern California

# **UK'S WEEKLY RANKINGS**

DATE	AP	Coaches	RPI
Preseason	2	1	-
Nov. 16	2	2	-
Nov. 23	1	1	-
Nov. 30	1	1	19
Dec. 7	5	4	26
Dec. 14	4	4	12
Dec. 21	12	11	29
Dec. 28	10	11	12
lan 4	9	8	7

# SEC Standings

THE SOUTHEASTERN CONFERENCE

8-4 (.667)

11-3 (.786)

11-3 (.786)

8-6 (.571)

9-4 (.692)

7-6 (.539)

7-7 (.500)

### (Through Jan. 7) SEC (Pct.) GB Overall (Pct.) 2-0 (1.000) 0.0 9-5 (.643) Texas A&M 2-0 (.000) 0.0 12-2 (.857) S. Carolina 1-0 (1.000) 0.5 14-0 (1.000) Arkansas 1-1 (.500) 1.0 7-7 (.500) Auburn 1-1 (.500) 1.0 7-6 (.539) 1-1 (.500) 1.0 9-5 (.643)

1-1 (.500) 1.0

1-1 (.500) 1.0

1-1 (.500) 1.5

1-1 (.500) 1.0

0-1 (.000) 1.5

0-1 (.000) 1.5

Mississippi St. 0-1 (.000) 1.5

Team

Florida

Georgia

Kentucky

Ole Miss

Alabama

Missouri

Tennessee

LSU

Vanderbilt	0-2 (.000)	2.0	8-6 (.571)
Thi≤	Week in	the Sl	EC
Saturday, Jan	. 9		
LSU at Florida		CBS	TBD
Texas A&M at	Tennessee	SEC	1 p.m.
Vanderbilt at S	S. Carolina	ESPNU	3 p.m.
Mississippi St.	at Arkansas	SEC	3:30 p.m.
Kentucky at A	labama	SEC	6 p.m.
Georgia at Ole	e Miss	SEC	8:30 p.m.
Auburn at Mis	souri	ESPN2	9 p.m.
Tuesday, Jan.	12		
Florida at Texa	as A&M	SEC	7 p.m.
Mississippi St	. at Kentucky	ESPN	7 p.m.
Arkansas at M	lissouri	SEC	9 p.m.
Auburn at Var	nderbilt	ESPNU	9 p.m.
Wednesday, J	an. 13		
Tennessee at	Georgia	SEC	7 p.m.
Ole Miss at LS	U	ESPN2	9 p.m.
S. Carolina at	Alabama	SEC	9 p.m.
Saturday, Jan	16		
Missouri at S.	Carolina	SEC	1 p.m.
	<b>•</b> •		•

### Texas A&M at Georgia ESPNU 2 p.m. Tennessee at Mississippi St.SEC 3:30 p.m. Kentucky at Auburn ESPN/ESPN2 4 p.m. Alabama at Vanderbilt SEC 6 p.m. Florida at Ole Miss ESPN2 8 p.m. Arkansas at LSU SEC 8:30 p.m. Tuesday, Jan. 19 ESPNU Mississippi St. at Florida 7 p.m. South Carolina at Ole Miss SEC 7 p.m. LSU at Texas A&M ESPN 9 p.m. Alabama at Auburn SEC 9 p.m. Wednesday, Jan. 20 Georgia at Missouri SEC 7 p.m.

Vanderbilt at Tennessee SEC

9 p.m.

# Kentucky in the SEC and NCAA Stats (Through Jan. 5)

# TEAM

IEAM
CATEGORY         SEC [NCAA] (STAT)           Scoring         9th [98th] (77.6)           Scoring Defense         8th [97th] (67.2)           Scoring Margin         5th [60th] (+10.4)           Free Throw %         11th [285th] (.651)           Field Goal %         11th [285th] (.651)           Field Goal % Def.         8th [98th] (.408)           3-Pt. Field Goal %         11th [274th] (.316)           3-Pt. FG % Def.         4th [48th] (.305)           Rebounding Offense         6th [75th] (39.3)           Rebounding Defense         2nd [34th] (+6.1)           Blocked Shots Per Game         9th [173rd] (13.6)           Steals Per Game         7th [129th] (6.7)           Turnover Margin         8th [133rd] (+0.9)           Assist/TO Rato         8th [170th] (1.0)           Offensive Rebs Per Game         2nd [22th] (25.1)           Defensive Rebound Pct.         11th (.672)           Offensive Rebound Pct.         11th (.672)           Offensive Rebound Pct         1st (.404)           3-Point FG Made Per Game         13th [282nd] (5.6)
INDIVIDUAL
PLAYER SEC [NCAA] (STAT)
<b>3-Point Field-Goal Percentage</b> Jamal Murray5th [97th] (.383)
<b>3-Point Field Goals Per Game</b> Jamal Murray5th [98th] (2.57)
Assist-to-Turnover Ratio Tyler Ulis
Assists Per Game Tyler Ulis2nd [24th] (5.9)
Blocked Shots Per Game Marcus LeeT2nd [65th] (1.9) Skal Labissiere7th [96th] (1.6)
Defensive Rebounds Per Game Alex Poythress
Double-Doubles Alex Poythress
Free-Throw Percentage Tyler Ulis4th [42nd] (.869)
Minutes Per Game Tyler Ulis1st [36th] (35.46) Jamal Murray4th [116th] (33.42) Isaiah Briscoe8th (30.8)
Offensive Rebounds Per Game Marcus Lee
Rebounds Per Game           Alex Poythress         10th [202nd] (7.1)           Marcus Lee         13th [235th] (6.9)           Isaiah Briscoe         19th (5.6)
<b>Scoring</b> Jamal Murray 6th [118th] (17.1) Tyler Ulis16th (14.2)
Steals Per Game Isaiah Briscoe 4th [125th] (1.67) Tyler Ulis T8th [180th] (1.54)

# **HONORING THE CATS**

### Isaiah Briscoe

- SEC Freshman of the Week (12/7/15)
- Wayman Tisdale Watch List

# **Skal Labissiere**

# Wooden Award Watch List

- Kareem Abdul-Jabbar Award Watch List
- Preseason All-SEC First Team (Media) Preseason All-SEC First Team

(Coaches)

- CBSSports.com Preseason All-America First Team
- Sporting News Preseason All-America Second Team
- SEC Co-Freshman of the Week (11/16/15)
- Wayman Tisdale Watch List
- . Oscar Robertson Watch List
- Naismith Watch List •

# Marcus Lee

Allstate Good Works Nominee

# Jamal Murray

- SEC Freshman of the Week
- (12/14/15)
- Miami Hoophall Invite Most Valuable Plaver
- Wooden Award Watch List
- Sporting News Preseason All-America Third Team
- CBSSports.com Preseason All-America Second Team
- Preseason All-SEC Second Team (Coaches)
- Wayman Tisdale Watch List
- Oscar Robertson Watch List
- Naismith Watch List

# Alex Povthress

- Julius Erving Award Watch List
- Preseason All-SEC Second Team (Media)
- Preseason All-SEC Second Team (Coaches)

# **Tyler Ulis**

- SEC Player of the Week (12/28/15)
- College Basketball Talk (NBC Sports) National Player of the Week (12/28/15)
- Wooden Award Watch List
- Lute Olson Award Watch List
- Bob Cousy Award Watch List
- Preseason All-SEC First Team (Media) Preseason All-SEC First Team
- (Coaches)
- SEC Co-Player of the Week (11/23/15) Oscar Robertson Watch List
- Naismith Watch List

# **2015-16 SEASON NOTES**

# Ulis' Career-high 23 Points Not Enough in Loss at LSU

Tyler Ulis scored a career-high 23 points, but it was not enough as No. 9 Kentucky lost at LSU 85-67 on Tuesday night in Baton Rouge, La. The Wildcats scored the first two points of the game but never led again, quickly falling behind to the Tigers, who led by as many as 14 points in the first half. LSU led 37-27 at the break.

In the second half, Kentucky (11-3, 1-1 SEC) fought back and got within four points on a layup by Alex Poythress with 9:36 left in the game, but the Tigers answered with a 9-2 run to stretch the lead back to 11.

Jamal Murray was the only other Wildcat to score in double figures, dropping 21 points in the game. Kentucky shot 41.4 percent from the floor, while LSU shot 49.2 percent. The Tigers also won the battle of the boards, grabbing 46 rebounds compared to just 32 for Kentucky, largely due to foul trouble for Marcus Lee and Poythress.

# Other notables:

- Ulis scored a career-high 23 points, which marked his third consecutive outing of 20 or more points. He's the first player with three straight games of 20 or more points since Julius Randle in 2013
- With Murray's 21 points, the Ulis-Murray duo became the first teammates to score 20 or more in a game since Aaron Harrison and James Young did it vs. LSU on Feb. 22, 2014
- Murray has drained at least one 3-pointer in all 14 games this season. He's the only player in program history to achieve that feat
- Junior Mychal Mulder had a career day with five points and eight rebounds. The eight rebounds were tops on the team

# Statistically Speaking

In most all of sports it's easy to pinpoint areas of improvement in losses versus a team's wins. The 2015-16 edition of the Kentucky Wildcats is no different. Here's a look at some of the key stats in wins compared with those same stats in losses.

# Rebounding

- Kentucky owns the glass in its 11 victories with a rebounding advantage of +9.3
- In the three losses UK is being outrebounded by a +5.7 margin, a difference of 15 rebounds a game
- In victories, UK's two leading rebounders, Marcus Lee and Alex Poythress, are combining for 15.1 rebounds per game. The duo is hauling in an average of 9.7 during a loss

### Scoring

- In Kentucky's 11 victories, scoring is balanced. Five different players are averaging double figures with Jamal Murray leading the way at 15.3 points per game
- In the three losses, only two players (Jamal Murray at 23.7 and Tyler Ulis at 14.3) are reaching double digits
- The Wildcats are sharing the ball at a better rate leading to better scoring opportunities in victories with 14.3 assists per game, compared with just 11.3 in losses

# Minutes

• Tyler Ulis leads the Southeastern Conference with 35.8 minutes played per game. In victories, he's logging 34.8 minutes per game and eight total players are playing 11.7 minutes or more • Ulis averages 39.0 minutes a game in UK's three losses

# **3-Point Shooting**

- The Wildcats do not rely on the 3-point shot in their 11 wins. UK is making an average of 5.0 3-pointers a game and shooting at a 29.6 rate from long range in the victories
- In losses, UK is hitting 13.0 3-pointers a game at 37.5 percent
- UK is shooting 49.0 percent from the field and averaging 41.3 points in the paint in victories
- In losses, the Wildcats are averaging 39.6 percent from the floor and 26.0 points in the paint

# Is the "Energy Guy" the key?

- Marcus Lee is enjoying a breakout season with career highs in points (8.4) and rebounds (7.1), while shooting a team-best 65.0 percent from the floor. Lee is averaging 22.1 minutes a game overall on the season and is the team's catalyst defensively in the paint with a team-high 26 blocks on the season
- In two of UK's three losses, Lee was either in foul trouble (LSU) or missed the majority of the game due to injury (UCLA). He combined for just nine total minutes in those two outings
- When the Wildcats are victorious, Lee is averaging 9.5 points, 7.5 rebounds, 2.4 blocks and is shooting 67.1 percent from the floor in 24.6 minutes a game. In his 39 total minutes (13.0 per game) in UK's three losses, Lee is averaging 3.7 points, 4.3 rebounds, 0.67 blocks and is shooting 50.0 from the floor

# Calipari Wins 200th Career Game at UK in Record Time

With a thrilling 75-73 victory over rival Louisville, John Calipari captured his 200th career win at Kentucky faster than any coach in UK history -- and nearly faster than anyone has ever done it at any other school.

# 2015-16 LEAD-DEFICIT COMPARISON

Opponent	Biggest Lead	Biggest Deficit	Biggest Run	Changes	Ties	Led	Trailed	Result
OTTAWA	<i>59</i> (2nd)	N/A	16-0	0	0	39:47	0:00	UK won 117-58
KENTUCKY STAT	TE 53 (2nd)	N/A	22-0	0	0	39:12	0:00	UK won 111-58
ALBANY	21 (2nd)	N/A	12-2	0	0	38:35	0:00	UK won 78-65
NJIT	34 (2nd)	6 (1st)	15-2	1	2	30:05	6:59	UK won 87-57
vs. Duke	16 (2nd)	2 (1st)	8-0	2	6	33:20	0:05	UK won 74-63
WRIGHT STATE	20 (2nd)	N/A	10-3	0	0	39:08	0:00	UK won 78-63
BOSTON	24 (2nd)	1 (1st)	18-2	2	0	39:17	0:26	UK won 82-62
vs. South Florid	a 31 (2nd)	2 (1st)	17-0	1	2	37:09	0:39	UK won 84-63
ILLINOIS STATE	16 (2nd)	6 (1st)	10-0	3	6	25:27	9:41	UK won 75-63
at UCLA	2 (1st)	15 (2nd)	5-0	1	1	0:30	38:10	UCLA won 87-77
EKU	21 (2nd)	N/A	12-0	0	0	39:42	0:00	UK won 88-67
ARIZONA STATE	23 (2nd)	1 (1st)	10-0	2	3	37:55	0:44	UK won 88-67
vs. Ohio State	3 (1st)	16 (2nd)	7-0	3	1	2:37	35:31	OSU won 74-67
LOUISVILLE	16 (2nd)	5 (1st)	22-2	3	5	30:22	6:53	UK won 75-73
OLE MISS	29 (2nd)	2 (1st)	21-3	2	2	36:59	0:22	UK won 83-61
at LSU	2 (1st)	18 (2nd)	6-0	1	1	0:21	37:15	LSU won 85-67
at Alabama								
MISSISSIPPI ST.								
at Auburn								
at Arkansas								
VANDERBILT								
MISSOURI								
at Kansas								
at Tennessee								
FLORIDA								
GEORGIA								
at S. Carolina								
TENNESSEE								
at Texas A&M								
ALABAMA								
at Vanderbilt								
at Florida								
LSU								

CA	TS ON THE	E CAREER CHARTS	
Career Poi	nts	Career Ass	ists
1. Dan Issel	2,138	1. Dirk Minniefield	646
T92. Heshimu Evans	777	41. Larry Steele	216
T92. Walter Hirsch	777	42. Truman Claytor	213
94. Alex Poythress	775	43. Tyler Ulis	212
Career Rebo	unds	Career Blocked	l Shots
1. Dan Issel	1078	1. Jamaal Magloire	268
49. Jules Camara	516	T26. DeMarcus Cousins	67
50. Alex Poythress	509	T26. Marcus Lee	67
		28. Alex Poythress	65
Career Ste			
1. Wayne Turner	238		
47. Jules Camara	75		
- Tyler Ulis	57		

# NOTES CONTINUED

est to 200 wins at UK prior to Calipari, didn't capture his 200th Wildcat win until his 249th game. The legendary Adolph Rupp reached 200 during his 250th game.

Not only did Calipari reach the 200-win mark in record pace at Kentucky, he also nearly set the all-time Division I mark. With the win over U of L, he became the second-fastest Division I men's basketball coach to reach 200 victories at a single school, behind only LIU-Brooklyn's Clair Bee, who achieved the feat in 231 games.

Calipari is one of just 11 head coaches in Division I men's basketball history with at least 200 victories at two different schools and just the fifth coach at Kentucky to reach the 200-win plateau.

He's currently the only coach in NCAA history with at least 189 victories at three different schools.

### Kentucky Rolls Past Ole Miss in SEC Opener

Kentucky began Southeastern Conference play in dominating fashion with a convincing 83-61 victory over Ole Miss on Saturday in Rupp Arena.

UK's defense slowed down the SEC's leading scorer, Stefan Moody, while UK point guard Tyler Ulis enjoyed another spectacular day. The sophomore from Chicago recorded the first double-double of his career with 20 points and a career-high 10 assists, notching a number of milestones in the process.

Ulis became the first player in program history to record at least 20 points, at least 10 assists and at least six steals in a single game in school history. He was also the first Wildcat with 20 points and 10 assists in a game since John Wall vs. Rider on Nov. 21.2009.

While Ulis did his thing offensively, the Wildcats were suffocating defensivley. Led by Ulis' career-high six steals, UK posted 13 steals for the game and held Ole Miss to 40.0-percent shooting. In the first half alone, the Wildcats limited the Rebels to 23.1 percent.

Thanks to a 21-3 run, Kentucky led 46-22 at halftime, its largest halftime lead of the season.

UK's lead swelled to 29 points in the second half, and the Wildcats never let Ole Miss back into the game with a dominating performance on the glass. Kentucky won the rebounding battle 41-27, which led to a 16-9 advantage in second-chance points.

Other notables:

• UK leads the all-time series with Ole Miss 104-13

• Kentucky extended its home winning streak to 29 games, the fourth-longest win streak in Rupp Arena history

• The Wildcats shot 50 percent from the field, the sixth time this season they have made at least half their shots

• UK limited Ole Miss to 61 points, improving to 124-5 (.961) in the John Calipari era when holding the opponent to 63 points or less

• Ulis' 10 assists marked Kentucky's first 10-assist game since Julius Mays vs. Lafayette on Nov. 16, 2012

• Freshman guard Jamal Murray had 18 points, his 11th consecutive game in double figures

• Junior forward Marcus Lee totaled 13 points and eight rebounds and has made 32 of 43 shots (.744) over his last seven games

 Senior forward Alex Poythress had six points and a gamehigh nine rebounds

 Freshman forward Skal Labissiere had nine points, his highest total since scoring 10 against Eastern Kentucky

### S-E-C! S-E-C! S-E-C!

Kentucky opened Southeastern Conference play last week vs. Ole Miss with the unquestionable reputation as the league's gold

### standard.

Since the SEC's inception in 1932-33, the Wildcats have been the most dominant team in the league, recording a 944-264 mark (.782) in confernce play. Only two other teams have won more than 700 regular-season SEC games (Alabama, Tennessee) and no other team has a better winning percentage.

- UK has averaged 11.5 wins and only 3.2 losses per season in 82 seasons in the SEC
- The Wildcats have won 46 SEC titles and 28 SEC Tournament championships
- Kentucky has won 13 of the last 23 SEC Tournament titles

# Next Man Up

When starting freshman guard Isaiah Briscoe turned his ankle in warmups prior to the Louisville game, all it meant was an opportunity for another player. That man vs. the Cardinals was junior guard Dominique Hawkins.

The Kentucky native cemented his legacy in the rivalry's storied history with the best game of his career. Hawkins posted career highs in points (13), 3-pointers made (three) and minutes (26) to lead the Wildcats over the Cardinals.

But Hawkins is far from the only Wildcat who has embraced the "next man up" mentality and stepped up for the Wildcats this season.

In eight of Kentucky's 14 games this season, a UK scholarhip player has either not played or left the game with an injury or illness (Hawkins was the latest to go down, suffering a left ankle injury during the Ole Miss game and missing the LSU game). It hasn't slowed the Wildcats down too much -- as evidenced by Kentucky's 11-3 record through a difficult nonconference schedule -- but it also speaks to UK's depth and, perhaps, strengthens the notion that we are yet to see the best from this team.

### **Best in the Bluegrass**

Kentucky has been dominant against teams in the state under John Calipari. UK is 14-1 against in-state foes with Calipari at the helm, including 8-1 vs. Lou-isville.

Two of the victories over the Cardinals came in postseason play. UK has won four straight in the series and all four meetings in Rupp Arena.

Here's a list of the meetings between the state's two premier programs since Coach Cal took over at Kentucky:

- Jan. 2, 2010 UK won 71-62 at Rupp Arena
- Dec. 31, 2010 UK won 78-63 at KFC YUM! Center
- Dec. 31, 2011 UK won 69-62 at Rupp Arena

• March 31, 2012 - UK won 69-61 at the Superdome (NCAA Final Four in New Orleans)

- Dec. 29, 2012 Louisville won 80-77 at KFC YUM! Center
- Dec. 28, 2013 UK won 73-66 at Rupp Arena
- March 28, 2014 UK won 74-69 at Lucas Oil Stadium (NCAA Sweet 16 in Indianapolis)
- Dec. 27, 2014 UK won 58-50 at KFC YUM! Center
- Dec. 26, 2015 UK won 75-73 at Rupp Arena

### **Bounce Back**

The Wildcats don't lose very often during the John Calipari era, but when they do, they almost always bounce back.

UK is 29-6 under Calipari following a loss, including the victory over Louisville. Kentucky hasn't dropped back-to-back games since losing a pair to Arkansas and South Carolina on Feb. 27, 2014 and March 1, 2014, respectively.

### Wynyard Joins Wildcats

With the 2015 fall semester now complete, 2016 fall signee Tai Wynyard has enrolled at the University of Kentucky a semester early and joined the Wildcats. He was eligible for UK's game against Ohio State.

Wynard, a 6-foot-10, 255-pound forward, graduated from his hometown school in Auckland, New Zealand. He was the youngest player to make the New Zealand National Team when he made the club at 16 years old.

The burly forward was named the most valuable player of the FIBA 3-on-3 World Championships after leading New Zealand to the gold medal. He was also a part of the World Select Team that edged the USA Junior National Select Team at the 2015 Nike Hoop Summit.

It has not been decided if Wynard will use the spring semester as a redshirt opportunity or if he will suit up for the Wildcats this season.

### **Home-Court Advantage**

Kentucky is currently on a 29-game win streak when playing in the friendly confines of Rupp Arena, the fourth-longest winning streak in the venue's history.

UK's last home loss came on Feb. 27, 2014 in an overtime loss to Arkansas. With an all-time record of 538-64 (.894) in Rupp Arena, Kentucky's current run includes the following streaks:

• Under John Calipari, UK is 111-4 (.965) in Rupp Arena, including 62-1 (.984) against nonconference opponents

• Calipari is just eight wins shy of tying Tubby Smith for the second-most for any UK head coach in the arena

• Prior to the close victory over Louisville, UK had won 13 straight home games by at least 11 points, the longest such streak since a 27-game stretch from 1995-97

• Ole Miss shot 40.0 percent from the field. UK has held the last 54 home opponents and the last 81 nonconference home opponents to less than 50 percent from the field

• Kentucky has won its last 75 games in Rupp Arena when ranked in the top five of the Associated Press Top 25, dating back to the 2003-04 season

# Ulis the Floor General

John Calipari has called sophomore point guard Tyler Ulis possibly the best floor general he's ever coached. Even amid lofty company (i.e. past Calipari point guards like Derrick Rose, Tyreke Evans, John Wall and Brandon Knight), the numbers back it up.

The Chicago native has recorded 184 points and dished out 77 assists in his first 13 games of the season. He sat out the game vs. Illinois State with a right

Notes:

# **OPPONENT CAPSULE**




# Alabama Crimson Tide (9-4, 0-1 SEC)

Head Coach: Avery Johnson (first season) Conference: SEC Series vs. UK: UK leads 55-10

# Key Players:

Retin Obasohan, F, Sr. Shannon Hale, F, Jr. Arthur Edwards, G, Sr. Leading scorer at 14.2 ppg Second-leading scorer at 10.9 ppg Hit a team-best 31 3-pointers



### elbow injury.

Among the milesones Ulis has already achieved include:

• He's the first player in school history to post at least 20 points, at least 10 assists and at least six steals in a single game (vs. Ole Miss)

• He's the only Wildcat since 1972-73 with consecutive games of at least 20 points and at least eight assists (vs. Louisville and Ole Miss)

• Against Ole Miss, he became the first Kentucky player with a 20-point, 10-assist game since John Wall turned the trick vs. Rider on Nov. 21, 2009

• His 10-assist game vs. Ole Miss was the first since Julius Mays achieved the feat on Nov. 16, 2012

• He became the first UK player with at least five assists in four consecutive games since Brandon Knight in 2010-11

• With a career-high 23 points at LSU, he is the first UK guard to score at least 20 points in three consecutive games since Jodie Meeks on Feb. 10, 14 and 17, 2009

• He is the first UK player to have at least 20 points and at least six assists in consecutive SEC games since Ed Davender on Feb. 24 and March 2, 1988

• He was the first Wildcat with at least 15 points and at least five assists in three consecutive games since Wall in 2009-10

• His nine assists vs. UCLA was the most by a Wildcat in a nonconference road game since Saul Smith dished out 10 vs. Michigan State on Dec. 16, 2000

• His 10 assists vs. Ole Miss was the most by a UK player in an SEC opener since Cliff Hawkins recorded 10 vs. Mississippi State on Jan. 5, 2002

### Kentucky Elite under Cal

Since John Calipari took over the program in 2009-10, no one in the country has had more wins than Kentucky and only Duke and Kansas have a better winning percentage. UK is 201-41 during that time span.

1. Duke: 196-38 (.838)

2. Kansas: 196-39 (.834)

- 3. Kentucky: 201-41 (.831)
- 4. Gonzaga: 187-40 (.824)
- 5. Wichita State: 182-43 (.809)

\*numbers through Jan. 5

# Murray Can Score with the Best of Them

Through 14 games of the season, it's already become quite clear freshman guard Jamal Murray is one of the best pure scorers UK has had during the John Calipari era.

He currently leads the Wildcats in scoring at 17.1 points per game. Only Brandon Knight, in 2010-11, has

averaged more in a season under Calipari's watch.

And that only tells half the story:

- His 33 points vs. Ohio State were the second most in a single game in the Cal era
- His 27 second-half points vs. Ohio State were the most of any Wildcat under Cal

• He's made a 3-pointer in all 14 games this season, the only player in program history to hit at least one trey in his first 14 collegiate games

- His seven 3-pointers vs. Ohio State were the second most of the Calipari era
- He's scored in double figures in all but one game this season and 15 or more in 10 of the 14 contests
- His 77.8 percentage from behind the arc vs. Ohio State tied for the second-best 3-point percentage in
- a single game in school history (with a minimum of nine attempts)

• He's the first Wildcat to score in double figures in 10-plus straight games since Julius Randle turned the trick in 2013

# Lee Tabbed Good Works Nominee

Junior Marcus Lee was tabbed to the Allstate Good Works Team nominee list, the National Association of Basketball Coaches announced last week. The five-member Division I team will be announced on Feb. 6, 2016.

- Lee has contributed more than 100 hours of community service while at UK
- He is a 2015 SEC Community Service Team member
- UK's SAAC treasurer
- Worked with various organizations such as God's Pantry, Salvation Army and Samaritan's Feet

# Taking Care of Business

Kentucky's 43-15 record vs. opponents ranked in the Associated Press Top 25 is impressive, but the Wildcats' ability to beat all-comers can't be overlooked. Under John Calipari, UK is 158-26 vs. unranked competition, a .859 winning percentage.

The Wildcats' loss to UCLA was its first loss to an unranked opponent since March 1, 2014.

### **Poythress Returning to Form**

Senior Alex Poythress is quickly returning to the elite athlete that John Calipari expects him to be, after returning from a torn ACL in December of 2014.

Poythress posted double-doubles in back-to-back games vs. Wright State and Boston University (the third

# **UK BY POSSESSION**

Game	Offense PPP	Defense PPP
Albany	1.11	0.93
NJIT	1.21	0.79
vs. Duke	1.10	0.94
Wright State	1.11	0.90
Boston	1.15	0.87
vs. South Florida	1.25	0.94
Illinois State	0.99	0.83
at UCLA	1.10	1.24
Eastern Kentucky	1.21	0.92
Arizona State	1.01	0.82
vs. Ohio State	0.97	1.07
Louisville	1.10	1.07
Ole Miss	1.22	0.90
at LSU	0.96	1.21
at Alabama		
Mississippi State		
at Auburn		
at Arkansas		
Vanderbilt		
Missouri		
at Kansas		
at Tennessee		
at Texas A&M		
Alabama		
at Vanderbilt		
at Florida		
LSU		

Kentucky offensive high - 1.25 vs. South Florida Kentucky offensive low - 0.96 at LSU

Opponent offensive high - 1.24 vs. UCLA Opponent offensive low - 0.79 vs. NJIT

# **CATS IN THE NBA**

At the beginning of the 2015-16 season, 21 former Wildcats were on an opening-day roster, more than any other school in the country. The following listing is as of opening day.

	_	
Name	Team	1
Eric Bledsoe	Phoenix Suns	6
Devin Booker	Phoenix Suns	
Willie Cauley-Stein	Sacramento Kings	
DeMarcus Cousins	Sacramento Kings	
Anthony Davis	New Orleans Pelicans	
Archie Goodwin	Phoenix Suns	r
Aaron Harrison	Charlotte Hornets	
Terrence Jones	Houston Rockets	Y
Enes Kanter	Oklahoma City Thunder	2
Brandon Knight	Phoenix Suns	2
Michael Kidd-Gilchrist	Charlotte Hornets	2
Trey Lyles	Utah Jazz	
Jodie Meeks	Detroit Pistons	2
Nerlens Noel	Philadelphia 76ers	2
Patrick Patterson	Toronto Raptors	2
Tayshaun Prince	Minnesota Timberwolves	2
Julius Randle	Los Angeles Lakers	
Rajon Rondo	Sacramento Kings	
Karl-Anthony Towns	Minnesota Timberwolves	
John Wall	Washington Wizards	-
James Young	Boston Celtics	
0		r

Several former Wildcats are among the NBA league leaders in the major statistical categories. Stats are through Jan. 5. Former UK players are in *BOLD*.

### **Points Per Game**

Stephen Curry (Warriors) - 29.3
DeMarcus Cousins (Kings) - 25.1
Anthony Davis (Pelicans) - 23.4
). Eric Bledsoe (Suns) - 20.4
bounds Per Game
Andre Drummond (Pistons) - 16.0
Anthony Davis (Pelicans) - 11.1
DeMarcus Cousins (Kings) - 10.9
. Julius Randle (Lakers) - 9.5
5. Karl-Anthony Towns (Timberwolves) - 9.
sists Per Game
Rajon Rondo (Kings) - 11.6
lohn Wall (Wizards) - 9.7 Eric Bledsoe (Suns) - 6.1
Enc Dieusde (Suns) - 0.1
ocks Per Game
Hassan Whiteside (Heat) - 4.00
Anthony Davis (Pelicans) - 2.60
Karl-Anthony Towns (Timberwolves) - 1.86
DeMarcus Cousins (Kings) - 1.41
ld-Goal Percentage
DeAndre Jordan (Clippers)727
Enes Kanter (Thunder)569
Karl-Anthony Towns (Timberwolves)528
als Per Game
Russell Westbrook (Thunder) - 2.49
Iohn Wall (Wizards) - 2.13
Eric Bledsoe (Suns) - 2.03
Rajon Rondo (Kings) - 1.91
uble-Doubles
Andre Drummond (Pistons) - 30
Andre Drummond (Pistons) - 50 Anthony Davis (Pelicans) - 21
John Wall (Wizards) - 18
DeMarcus Cousins (Kings) - 17
1. Karl-Anthony Towns (Timberwolves) - 16
Rajon Rondo (Kings) - 16

and fourth of his career), the first Kentucky senior to post consecutive double-doubles since Josh Harrellson in 2010-11.

He then broke out for a 21-point, 13-rebound effort in leading UK past Eastern Kentucky. The 21 points were the most since his career-high of 22 set during his freshman season, and the 13 rebounds marked a new career-best mark. It was the first 20-point, 10-rebound game of his career, and the 21 points were the most for a UK senior since his former teammate Julius Mays scored 24 points against Missouri in the 2012-13 season.

The senior forward just became the 52nd player in program history with 500 career boards after the vicory over Ole Miss. He's the third player in the Calipari era (Terrence Jones and Willie Cauley-Stein) to achieve the feat.

### **Always Efficient**

According to Ken Pomeroy's calculations on kenpom.com, UK's teams under John Calipari have consistently ranked among the most efficient teams in the country per possession.

	Off (Rank)	Def (Rank)	Overall
ear	· · ·	• • •	Overall
)16	112.0 (30)	94.7 (31)	19th
)15	119.3 (5)	86.5 (2)	1st
)14	117.6 (10)	96.9 (41)	11th
)13	108.8 (42)	99.1 (129)	42nd
)12	122.9 (2)	88.2 (9)	1st
)11	118.1 (7)	90.4 (15)	6th
010	116.1 (15)	86.2 (6)	3rd

\*2015-16 rankings through Jan. 5

### Wall vs. Ulis

John Wall, the former No. 1 overall pick and first point guard during the John Calipari era, put up remarkable numbers in his one season at UK. Current UK floor general, Tyler Ulis, is keeping pace with Wall statistically through the first 14 games of the season.

Ulis has 10 games with five or more assists while Wall had 13 through the same point in the season. Ulis protects the ball better than Wall did with just 26 turnovers compared with 52 for Wall. Each player missed one game during the team's first 14 contests, although Ulis missed an additional half against South Florida. Here's a breakdown of their stats:

Player	PPG (Total)	RPG (T)	APG (T)	то (т)	A/TO	SPG(T)
Wall	17.2 (224)	4.0 (52)	7.5 (98)	4.0 (52)	1.9	2.4 (31)
Ulis	14.2 (184)	3.2 (41)	5.9 (77)	2.0 (26)	3.0	1.5 (20)

### **High-Percentage Shots**

Kentucky has scored a whopping 40.6 percent of its points on either layups or dunks, including 48 of the Wildcats' 74 points vs. No. 5/4 Duke. The Wildcats scored their first 16 made field goals against Eastern Kentucky in the paint and finished with 58 of their 88 points in the paint against the Colonels.

Why such high-percentage baskets? It starts on the defensive end where UK is forcing 13.9 turnovers per game. That's led to an average of 15.7 points off turnovers per game, many of the fastbreak variety.

# **Consistently Good**

When you're everyone's Super Bowl, it's hard to stay at the top, but the Wildcats are doing exaclty that under John Calipari.

Before falling out of the top five on Dec. 21, UK had been ranked in the top five of the Associated Press Top 25 for 24 consecutive weeks, the longest such streak since going 30 straight weeks in the top five from 1953-55.

### Three is Better Than Two

UK has the nation's second-longest active streak of consecutive games with a made 3-pointer, knocking down at least one from long range in 953 consecutive games.

The Cats' last game without a made 3-pointer came against Seton Hall on Nov. 26, 1988 a "three-point" loss in the Great Alaska Shootout.

Through games on Jan. 2, UNLV holds the nation's longest streak with 955 consecutive games with a made 3-pointer.

### From the Hunted to the Hunter

As the winningest program in Division I college basketball and eight-time national champions, Kentucky is used to having a target on its back. However, the Wildcats are pretty good at playing the role of the hunted as well.

UK's victory over Duke marked the 11th NCAA defending national champion that the Wildcats have defeated in school history.

- Holy Cross (3/20/1948)
- La Salle (12/22/1954)
- Indiana (12/6/1976)
- Indiana (12/8/1981)

# • Louisville (12/27/1986)

- Indiana (12/5/1987)
- Arkansas (3/12/1995)
- Florida (3/9/2008)
- North Carolina (12/5/2009)
- Louisville (12/28/2013, 3/28/2014)
- Duke (11/17/2015)

# **National Attention**

Kentucky basketball always garners the eyes of the country as UK routinely draws some of the highest national rating numbers on TV for college basketball games. Of course, this season is no different.

UK's game against Duke in the Champions Classic was WatchESPN's most-watched college basketball game ever. Additionally, the game averaged 3,120,000 viewers, the second-most watched Champions Classic game during the event's history.

### **Triple Double-Double**

Three different Wildcats tallied a double-double in the first five games of the season.

Guard Isaiah Briscoe had 11 points and 12 rebounds against NJIT and then junior Marcus Lee and senior Alex Poythress pulled down 10 points and 10 rebounds in games vs. Duke and Wright State, respectivley.

It was the first time since 2009-10 that three different players contributed a double-double in the first five games. DeMarcus Cousins, Patrick Patterson and John Wall achieved the feat through the opening five games in 2009-10.

# **Forever Young**

Kentucky began the 2015-16 season with two veterans in the starting lineup in junior Marcus Lee and sophomore Tyler Ulis.

However, Kentucky once again checks in as one of the youngest teams in terms of experience, according to kenpom.com. UK ranks No. 341 out of 351 in terms of experience per minute.

# Still Big, Still Dominant on the Glass

Though Kentucky isn't quite as big and as long as it was last season, the Wildcats are still one of the tallest teams in the country and still appear to be one of the best on the boards.

Against NJIT, Kentucky grabbed 31 more rebounds than the Highlanders, the best mark of the John Calipari era. The 54 total rebounds ranked as the fourth most of the Coach Cal era, and the 22 offensive rebounds tied for the fourth most in Calipari's seven seasons.

The Wildcats rank first in the Southeastern Conference in offensive rebound percentage (.404) and second in offensive rebounds per game (14.2), rebounds allowed per game (33.2), and rebound margin (plus-6.1).

# **Time to Start Some New Streaks**

The Wildcats' loss at UCLA halted several impressive streaks Kentucky had going:

• Kentucky had won 38 consecutive regular-season games before the loss. UK had not lost since dropping a road contest at Florida on March 8, 2014

• It was the first loss to an unranked opponent since March 1, 2014, halting that streak at 41 straight wins

• UCLA's 52.8-percent shooting was the first time the Wildcats had allowed an opponent to shoot better than 50 percent since Wichita State did it on March 23, 2014, a 50-game streak

# Wildcats Face Tough Nonconference Slate

Entering conference play, of course, signals the end of nonconfernece play -- or close to it. The Wildcats still have a Jan. 30 date with Kansas in the middle of the conference season.

UK's 13-game nonconference schedule features 10 games against teams who advanced to the postseason in 2014-15. That list includes national champion Duke in the third game of the season at the Champions Classic in the United Center in Chicago, which UK won.

In addition to Duke and the upcoming game at Kansas, the Wildcats took on powerhouses such as UCLA, Ohio State and the annual rivalry game with Louisville.

As of Jan. 2, a time in which most teams have completed their nonconference schedule, UK's nonconfernece schedule was ranked 23rd in the country.

# Kentucky Picked to Win SEC

A select panel of both SEC and national media members picked Kentucky to win its 47th SEC regular-season championship in 2015-16. It's the 11th time since the 1998-99 season the Wildcats are the overall preseason favorite.

UK has won the regular-season league title three times in John Calipari's six seasons and twice navigated through the regular-season conference schedule with a perfect record. Last season's 18-0 mark tied the most wins in SEC history.

# Wildcat Trio Tabbed Preseason All-SEC by Media

UK sophomore guard Tyler Ulis and freshman forward Skal Labissiere were tabbed to the six-man All-SEC First Team alongside Danuel House (Texas A&M), Damian Jones (Vanderbilt), Stefan Moody (Ole Miss) and Ben Simmons (LSU).

Senior forward Alex Poythress was named to the All-SEC Second Team with Dorian Finney-Smith (Florida),

# STREAKS

Overall	Lost 1
Unranked Teams anywhere	Lost 1
Ranked Teams anywhere	Won 2
Home	Won 29
Home SEC	Won 11
Home nonconference	Won 32
Home unranked nonconference	Won 28
Home ranked teams	Won 3
Home unranked teams	Won 25
Road	Lost 2
Road SEC	Lost 1
Road ranked teams	Won 1
Road unranked teams	Lost 2
Neutral	Lost 1
Neutral ranked teams	Won 1
Neutral unranked teams	Lost 1

### Active Consecutive Made Starts

Jamal Murray	13
Tyler Ulis	7
Alex Poythress	6
Marcus Lee	3
Isaiah Briscoe	2

### **Active Consecutive Made Free Throws**

Derek Willis	16
Tyler Ulis	4
Jonny David	2
Mychal Mulder	2
Jamal Murray	2
Dominique Hawkins	2
Isaac Humphries	1
Skal Labissiere	1
Marcus Lee	1
Charles Matthews	1

### Active Consecutive Games with a 3-Pointer

Jamal Murray	14
Tyler Ulis	10
Derek Willis	3

Malik Newman (Mississippi State), Charles Mann (Georgia), Tim Quarterman (LSU) and Alex Caruso (Texas A&M).

# Another Four Named Preseason All-SEC by SEC Coaches

Kentucky led the Southeastern Conference with four players on the coaches' preseason All-SEC teams, two more than any other school.

Sophomore Tyler Ulis and freshman Skal Labissere were named to the All-SEC First Team while senior Alex Poythress and freshman Jamal Murray made the All-SEC Second Team.

# Four Wildcats on National Preseason Watch Lists

Yet again blessed with elite talent and tremendous depth, four Wildcats are on preseason watch lists for major national awards.

Skal Labissiere, Jamal Murray and Tyler Ulis were all tabbed to both the Naismith and the USBWA Oscar Robertson watch lists for national players of the year, while Isaiah Briscoe, Labissiere and Murray were placed on the USBWA's Wayman Tisdale Award watch list for the nation's top-performing freshman. Isaiah Briscoe – Wayman Tisdale Watch List

Shall a biosione – Wayman Tisdala Watch List

Skal Labissiere – Wayman Tisdale Watch List, Naismith Watch List, Oscar Robertson Watch List Jamal Murray - Wayman Tisdale Watch List, Naismith Watch List, Oscar Robertson Watch List

Jamai Wurray - Wayman Hsuale Watch List, Naismith Watch List, Oscar Robe

Tyler Ulis – Naismith Watch List, Oscar Robertson Watch List

# Kentucky Signs Super Six in 2016 Class

The Kentucky men's basketball program has put together one of the strongest recruiting classes of all time, signing six of the nation's top players during the early fall signing period. Highly rated prospects Edrice "Bam" Adebayo, De'Aaron Fox, Wenyen Gabriel, Sacha Killeya-Jones, Malik Monk and Tai Wynyard have all signed with UK.

All six players are consensus four- or five-star prospects, and four are ranked in the top 10 by the major national recruiting services. In a class stocked full of highly regarded players, national analysts are already calling this the nation's top signing haul for 2016.

In every season in the Calipari era, the Wildcats have signed either the nation's No. 1 or No. 2 recruiting class. UK looks to continue that streak with the latest additions of Adebayo, Fox, Gabriel, Killeya-Jones, Monk and Wynyard.

- Edrice "Bam" Adebayo, F, 6-9, 230 ranked as high as No. 6 overall by Rivals and ESPN
- De'Aaron Fox, G, 6-3, 170 ranked as high as No. 2 overall by 247Sports
- Wenyen Gabriel, F, 6-9, 200 ranked as high as No. 10 overall by Scout
- Sacha Killeya-Jones, F, 6-10, 207 ranked as high as No. 16 by 247Sports
- Malik Monk, G, 6-3, 185 ranked as high as No. 5 overall by 247Sports and ESPN
- Tai Wynyard, F, 6-9, 230

### **Another Historic NBA Draft for UK**

A record six Wildcats were selected in the 2015 NBA Draft in June, tying Kentucky's NBA record set in 2012. Also tying an NBA record, four Wildcats were

selected in the NBA lottery (the opening 14 picks). Karl-Anthony Towns was selected No. 1 overall, the program's third No. 1 overall selection since 2010. John Calipari has had 25 players selected in the NBA Draft since becoming UK's head coach. Nineteen players have gone in the first round, and he's had three players taken No. 1 overall.

Calipari has had two or more players selected in the NBA Draft in eight consecutive seasons dating back to his time as the head coach at Memphis. He has had at least one player selected in the top 10 of the draft in each of the last eight seasons. No other school has even a first rounder in eight straight seasons. Though Aaron Harrison went undrafted, he was signed by the Charlotte Hornets in the summer and made the Hornets' opening-day roster.

- 1st Karl-Anthony Towns (Minnesota Timberwolves)
- 6th Willie Cauley-Stein (Sacramento Kings)
- 12th Trey Lyles (Utah Jazz)
- 13th Devin Booker (Phoenix Suns)
- 44th Andrew Harrison (Memphis Grizzlies)
- 48th Dakari Johnson (Oklahoma City Thunder)

### Kentucky's NBA Footprint Continues to Grow

The nation's most prolific NBA player-producing program once again leads the country with 21 players on an opening-day NBA roster.

Of the 446 players in the NBA to start the 2015-16 season, approximately 4.7 percent played college basketball at Kentucky. The Wildcats bettered any other college program by two players as the NBA season opened.

Kentucky's NBA dominance was best represented in Phoenix and Sacramento, where a combined seven Wildcats started the 2015-16 season on the respective rosters. Eric Bledsoe, Devin Booker, Archie Goodwin and Brandon Knight were all part of the Phoenix Suns' opening-day roster, while former UK stars Willie Cauley-Stein, DeMarcus Cousins and Rajon Rondo started the year in Sacramento.

Two other franchises – the Charlotte Hornets (Aaron Harrison, Michael Kidd-Gilchrist) and the Minnesota Timberwolves (Tayshaun Prince, Karl-Anthony

# **COMPARING THE CALIPARI ERA THROUGH 14 GAMES**

A look at UK's statistics through 14 games throughout the John Calipari era ...

Year	FG%	Opp. FG%	3-Pt. FG%	FT%	RPG	Assists	TOs.	Blocks	Steals	Points	PPG	Record
2015-16	.469	.408	.316	.651	39.3	190	182	77	94	1,087	77.6	11-3
2014-15	.468	.311	.340	.667	41.4	235	163	114	114	1,068	76.3	14-0
2013-14	.479	.383	.300	.663	44.1	178	179	100	57	1,136	81.1	11-3
2012-13	.489	.371	.357	.640	39.6	223	181	106	109	1,090	77.9	10-4
2011-12	.484	.350	.363	.710	42.1	201	185	129	100	1,142	81.6	13-1
2010-11	.474	.385	.412	.704	40.5	194	157	97	80	1,130	80.7	12-2
2009-10	.505	.382	.422	.695	42.6	241	214	107	99	1,171	83.6	14-0

### Towns) – opened the season with two Wildcats apiece.

### Success Rate Continues at 2015 Graduation

Four Wildcats -- Alex Poythress, Tod Lanter, Brian Long and Sam Malone -- all received their undergraduate degrees during the university's May 2015 commencement ceremonies, continuing the remarkable Success Rate under Calipari.

All 14 players who have been eligible to graduate by the end of their senior years in the Calipari era have received their degrees, including three players (Poythress, Patrick Patterson and Jarrod Polson) who completed their undergraduate degrees in three years.

Additionally, the team received an academic award in May for its Academic Progress Rate score. The Wildcats placed in the top 10 percent of Division I men's basketball schools. The APR provides a real-time look at a team's academic success by the progress of each student-athlete on scholarship.

### **Calipari, Dampier Enshrined in Naismith HOF**

Kentucky Wildcats John Calipari and Louie Dampier were enshrined in the Naismith Memorial Basketball Hall of Fame in September. The fraternity of basketball legends is considered to be one of the ultimate honors in the sport.

Calipari and Dampier were two of 11 basketball legends in the Class of 2015 and the ninth and 10th UK representatives, respectively, to join basketball's fraternity of legends.

### **A Winning Institution**

Both the UK men's and women's basketball teams posted a sixth straight 20-win season in 2014-15. Kentucky is currently one of just four institutions (UK, BYU, Duke and Gonzaga) in the NCAA that has seen both its men's and women's basketball programs tally 20 or more wins in six consecutive seasons.

# 2015-16 LEAD-DEFICIT COMPARISON

A breakdown of Kentucky's most used linupes, including a breakdown of each lineup's +/- statistics:

Most Frequent Lineups	<b>Total Minutes</b>	<b>Points For</b>	Points Against	+/-	+/- per 40 min.
Lee, Ulis, Murray, Poythress, Briscoe	67:54	125	85	+40	+23.56
Lee, Labissiere, Ulis, Murray, Briscoe	53:11	109	73	+36	+27.08
Labissiere, Ulis, Murray, Poythress, Briscoe	49:36	105	85	+20	+16.13
Lee, Ulis, Matthews, Murray, Poythress	22:30	47	28	+19	+33.78
Lee, Ulis, Murray, Willis, Briscoe	16:54	42	31	+11	+26.04
Lee, Labissiere, Ulis, Murray, Willis	15:43	39	34	+5	+12.73
Labissiere, Ulis, Murray, Willis, Briscoe	15:28	30	27	+3	+7.76
Lee, Labissiere, Ulis, Matthews, Murray	12:41	29	16	+13	+41.00
Lee, Ulis, Murray, Poythress, Hawkins	12:22	19	28	-9	-29.11

# **RECORD CHASERS**

# Made 3-pointers through 14 games in Calipari era ...

# Tracking UK's assists in the Calipari era ...

Player	Total 3s	Avg. Per Game	Completed Season	Player	Total Assts.	Assts. Per Game	Asst/TO Ratio
Brandon Knight (10-11)	35	2.50	87 (2.29)	John Wall (09-10)	241	6.5	1.6
James Young (13-14)	32	2.29	82 (2.05)	Marquis Teague (11-12)	191	4.8	1.8
Doron Lamb (11-12)	27	1.93	76 (1.90)	Brandon Knight (10-11)	159	4.2	1.3
Julius Mays (12-13)	21	1.50	65 (1.97)	Andrew Harrison (13-14)	159	4.0	1.5
Aaron Harrison (14-15)	23	1.64	59 (1.51)	Andrew Harrison (14-15)	139	3.6	2.2
Darnell Dodson (09-10)	21	1.50	50 (1.32)	Julius Mays (12-13)	95	2.9	2.5
Jamal Murray (15-16)	36	2.57	98 (2.57)*	Tyler Ulis (15-16)	225*	5.9	3.0
*On pace based on 2.57 av	erage and a 3	8-game schedule		*On pace based on 5.9 aver	rage and a 38-g	ame schedule	

# **UK'S RECORD WHEN**

KENTUCKY RECORD	ALL	SEC	
Leading at halftime:	10-0	1-0	Player
Tied at the half:	1-0	0-0	00-Lee
Trailing at halftime:	0-3	0-1	1-Labi
Shoot 50% or higher:	6-0	1-0	3-Ulis
Shoot less than 50%:	5-3	0-1	4-Mat
			10-Dav
Shoot higher % than opp.:	11-0	1-0	11-Mu
Shoot lower % than opp.:	0-3	0-1	13-Bris
Opp. shoot worse than 50%:	11-2	1-1	14-Wy
Opp. shoot 50% or higher:	0-1	0-0	15-Hu
Score less than 60 points:	0-0	0-0	22-Poy
Score 60-69 points:	0-2	0-1	23-Mu
Score 70-79 points:	6-1	0-0	24-Flo
	5-0		25-Hav
Score 80-89 points:		1-0	35-Wil
Score 90-99 points:	0-0	0-0	
Score 100+ points:	0-0	0-0	
Opp. score less than 60 pts.:	2-0	0-0	
Opp. score 60-69 pts.:	8-0	1-0	Record
Opp. score 70-79 pts.:	1-1	0-0	4-1
Opp. score 80-89 points:	0-2	0-1	2-1
	0-0	0-0	1-1
Opp. score 90-99 points:			
Opp. score 100+ points:	0-0	0-0	1-0
Outrebounded opponent:	8-0	1-0	1-0
Outrebounded by opponent:	1-3	0-1	1-0
Equal number of rebounds:	2-0	0-0	1-0
Fewer turnovers than opp.:	6-1	1-0	
Same turnovers as opp.:	3-0	0-0	
More turnovers than opp.:	2-2	0-1	
Make 8 or more 3-pointers:	1-2	0-0	Player
Make 7 or fewer 3-pointers:	10-1	1-1	00-Lee
Games decided by 5 or fewer:	1-0	0-0	1-Labi
Overtime games:	0-0	0-0	3-Ulis
On CBS:	1-1	0-0	4-Mat
On ESPN/ESPN2/ESPNU:	5-2	0-1	10-Dav
On Fox Sports1:	0-0	0-0	11-Mu
	5-0		13-Bris
On SEC Network/(+):		1-0	14-Wy
On ABC:	0-0	0-0	15-Hu
On FSN:	0-0	0-0	22-Poy
On CSS:	0-0	0-0	23-Mu
vs. SEC at Home:	1-0	1-0	24-Flo
vs. SEC on Road:	0-1	0-1	25-Hav
Games vs. ranked opp.:	2-0	0-0	35-Wil
Games following a loss:	2-0	0-0	
	8-3		
Games following a win:		1-1	
More points in the paint:	9-0	1-0	
Fewer/Same points in the paint	: 2-3	0-1	
More bench points than opp.:	9-1	1-0	
Fewer or same bench pts.:	2-2	0-1	
More 2nd-chance points:	6-0	1-0	
Fewer or same 2nd chance pts.:		0-1	
More or same points off TOs:	10-0	1-0	
Fewer points off TOs:	1-3	0-1	
On Monday:	1-0	0-0	
On Tuesday:	2-1	0-1	
On Wednesday	1-0	0-0	
On Thursday:	0-1	0-0	
On Friday:	3-0	0-0	
On Saturday:	4-1	1-0	
On Sunday:	0-0	0-0	
In November	7-0	0-0	
In December	3-2	0-0	
In January	1-1	1-1	
In February	0-0	0-0	
In March	0-0	0-0	
		0-0	
In April	0-0	0-0	

# WIN/LOSS MARGIN

MARGIN	w	L	
1			
2 3	1		
3			
4			
4 5 6			
6			
7		1	
8 9			
9			
10		1	
11-15	5		
16-20	1	1	
21+	4		

	Tim	es Led				Games	Nith						Total	
Player		. Rebs.	Assts.	Stls.	Blks.			10+ Rebs	3+Asste	3+Blks	3+Stls	3+ 3's	Dunks	Dbl-Dbls(Career)
00-Lee	1 63	- 7	-	2	7	8	-	4	1	4	-	-	18	2 (2)
1-Labissiere		2 -	-	1	6	5	1	-	-	4			14	- (2)
3-Ulis		5 -	10	6	-	9	4	-	11	-	2	1	-	
4-Matthew		, 	-	1	-	1	-	-	-		-	-	3	
10-David	3		_	1		-	_	_	_	_	_	_	5	_
11-Mulder		- 1	-	_	-	-	-	-	-	-	-	-	1	-
13-Briscoe		2 2	3	6	-	- 7	1	-	4	-	2	-	-	-
			5	-	-	-	T	1	4	-	Z	-	-	1(1)
14-Wynyar		1	-	-	-	-	-	-	-	-	-	-	-	-
15-Humphr			-	-		5	-	-	-	-	-	-	-	-
22-Poythre		1 4	-	1	2		1	3	-	1	-	-	18	3 (5)
23-Murray		4 -	1	4	-	13	3	-	6	-	2	4	7	-
24-Floreal			-	-	-		-	-	-	-	-			-
25-Hawkins	S		-	-	-	1	-	-	-	-	-	1	-	-
35-Willis		- 1	-	1	-	2	-	-	1	-	-	1	3	-
										_				
-						_ 5 I A	IK I II	NG LIN	NEUP	5				
										-				
Record		Guard		Gu				ard		Forwa			Forward	
4-1		Tyler Uli			ah Bris			mal Murray			us Lee		Skal Labiss	
2-1		Tyler Uli	is	Isai	ah Bris	coe	Jar	nal Murray		Alex F	oythress		Skal Labiss	iere
1-1		Tyler Uli	is	Isai	ah Bris	coe	Jar	mal Murray		Alex F	oythress		Marcus Le	e
1-0		Tyler Uli	is	Jan	nal Mu	rray	Ch	arles Matth	iews	Marc	us Lee		Skal Labiss	iere
1-0		Tyler Uli			ek Wil			nal Murray			us Lee		Skal Labiss	
1-0		Isaiah B			nal Mu			arles Matth	iews		oythress		Skal Labiss	
1-0		Tyler Uli			nal Mu	,		arles Matth			oythress		Marcus Le	
10		Tyler on		5011		indy	CII		10115	/ IICA I	oy thi coo		Indicus Ec	C
-						ТРЛ	CKIN	IG TH	Е СЛТ	'6				
							CKIN			2				
Diama			Channe			111/2-1	Sure Curk	Turnel						00 /OT)*
Player 00-Lee				ges Dra	wn	4	irst Sub	2	tional 3-Po	Sint Plays			FTA (Last 5:	00/01)
1-Labissiere			1			4		2				(000.)		
	2		-			-						(000.)		
3-Ulis 4-Matthew	_		2					2				0(.000)		
	S		-			3		1				0(000)		
10-David			-			-		-				0(.000)		
11-Mulder			-			-		-				0(.000)		
13-Briscoe			-			2		1				2 (.000)		
14-Wynyar			-			-		-				0 (.000)		
15-Humphr			-			-		1				0(.000)		
22-Poythre	SS		-			4		4				3 (.33)		
23-Murray			1			-		1				7 (.571)		
24-Floreal			-			-		-				0 (.000)		
25-Hawkins	5		1			1		1				5 (1.000)	)	
35-Willis			1			3		-			0-0	0 (.000)		
* single-digit game with 5:0							ne with 5:00 to play							
HOW THE CATS ARE SCORING														
				Do	rco	ntage	of r	Daint	Dictri	hutid	20			
				re	ice	iiiage		Point	וואנוס	Dutio	<b>J</b> 11			
-														
						1								
					/				1					
.					T				1					
.	1.	impers -	107 +	al nai-	tc		.6.74%							
	JL	impers -	182 101	ai poin	LS				1					
					1									
	3-P	ointers -	226 tot	al noir	nts		20.79%	5						
	Jr	Sincers -												
					-1					Percon	tage of D		stribution	
.		Free T	hrows -	237 to	tal		21.80%	6		i cicell	LUBC UI P	Sint Di	SCHOULOII	
			point				-1.00/	ĭ						
			Point	-	_									
		Dunks/L	avuns -	447 tr	otal									
		2 ann 3/ L				7		40.66%						
			points			/ /		/ )						
					-14	-4	_ /	/						
					0.0	20.00	~	/						
						20.00	<sup>%</sup> 40 00	%						
							-0.00	<sup>70</sup> 60.00%						

# TEAM'S FAST FACTS

Shooting Percentage: .469
Avg. Assists Per Game: 13.6
Points off Turnovers Avg.: 15.7
Second-Chance Points Avg.: 15.4
Points in the Paint Avg: 38.0
Fast Break Points Avg.: 8.4
Bench Points Avg.: 19.3
Points Per Possession Avg.: 1.108
Avg. Time of Possession: 16.9

PLAYER DUNK	/LAYUP	JUMPER	3PT	FT
00-Lee	1	1		
1-Labissiere		1		
3-Ulis		2		1
4-Matthews	1			
10-David				
11-Mulder				
13-Briscoe		2		
14-Wynyard				
15-Humphries				
22-Poythress	1	1		1
23-Murray	1	1		
24-Floreal				
25-Hawkins				
35-Willis				

# GAME-BY-GAME LEADERS

Date	Opponent	Result	Points	Rebounds	Blocks	Steals	Assists
11/2	Ottawa #	W, 117-58	Murray - 22^	Murray - 12^	Three with 2^	Murray - 3^	Ulis - 10^
11/6	Kentucky State #	W, 111-58	Labissiere - 22^	Lee - 11^	Poythress - 4^	Two with 3^	Willis - 5^
11/13	Albany	W, 78-65	Murray - 19^	Lee - 8^	Labissiere - 4^	Murray - 3	Murray - 8^
11/14	NJIT	W, 87-57	Labissiere - 26^	Briscoe - 12^	Lee - 3^	Briscoe - 2	Ulis - 5^
11/17	vs. #5/4 Duke <sup>1</sup>	W, 74-63	Ulis - 18^	Lee - 10	Two with 2	Murray - 4^	Ulis - 6^
11/20	Wright State	W, 78-63	Ulis - 21^	Poythress - 10^	Labissiere - 1 <sup>^</sup>	Ulis - 2^	Ulis - 5^
11/24	Boston	W, 82-52	Labissiere - 16^	Poythress - 10^	Labissiere - 3^	Two with 3^	Ulis - 6^
11/27	vs. South Florida <sup>2</sup>	W, 84-63	Murray - 21^	Two with 6	Labissiere - 3^	Two with 2^	Briscoe - 7^
11/30	Illinois State	W, 75-63	Briscoe - 18	Lee - 12^	Two with 2^	Matthews - 2^	Briscoe - 3^
12/3	at UCLA	L, 87-77	Briscoe - 20	Two with 6	Labissiere - 2 ^	Two with 2^	Ulis - 9^
12/9	Eastern Kentucky	W, 88-67	Poythress - 21^	Poythress - 13^	Lee - 5^	Briscoe - 2^	Ulis - 8^
12/12	Arizona State	W, 72-58	Murray - 17^	Lee - 7^	Lee - 5^	Briscoe - 2^	Ulis - 5^
12/19	vs. Ohio State <sup>3</sup>	L, 74-67	Murray - 33^	Lee - 9	Two with 2	Lee - 2	Briscoe - 7^
12/26	Louisville	W, 75-73	Ulis - 21	Lee - 7	Poythress - 3^	Four with 1	Ulis - 8^
1/2	Ole Miss	W, 83-61	Ulis - 20	Poythress - 9^	Lee - 2^	Ulis - 6^	Ulis - 10^
1/5	at LSU	L, 85-67	Ulis - 23^	Mulder - 8	Briscoe - 1	Three with 1	Ulis - 6
1/9	at Alabama						
1/12	Mississippi State						
1/16	at Auburn						
1/21	at Arkansas						
1/23	Vanderbilt						
1/27	Missouri						
1/30	at Kansas						
2/2	at Tennessee						
2/6	Florida						
2/9	Georgia						
2/13	at South Carolina						
2/18	Tennessee						
2/20	at Texas A&M						
2/23	Alabama						
2/27	at Vanderbilt						
3/1	at Florida						
3/5	LSU						

# ^ - Game Leader

1 - Chicago (Champions Classic) 2 - Miami (Hoophall Miami Invitational) 3 - Brooklyn, N.Y. (CBS Sports Classic)	Times Led Points	Times Led Rebounds	Times Led Blocks	Times Led Steals	Times Led Assists
# - exhibition contest	Ulis - 5 Murray - 4 Briscoe - 2 Labissiere - 2 Poythress - 1	Lee - 7 Poythress - 4 Briscoe - 2 Humphries - 1 Mulder - 1 Willis - 1	Lee - 7 Labissiere - 6 Poythress - 2 Briscoe - 1 Humphries - 1	Briscoe - 6 Ulis - 6 Murray - 4 Lee - 2 Labissiere - 1 Matthews - 1 Poythres - 1 Willis - 1	Ulis - 10 Briscoe - 3 Murray - 1



# THE LAST TIME ...

# INDIVIDUALS

- Scored 25 Points: Jamal Murray (33) vs. Ohio State, 12/19/15
- Scored 30 Points: Jamal Murray (33) vs. Ohio State, 12/19/15
- Scored 35 Points: Terrence Jones (35) vs. Auburn, 1/11/11
- Scored 40 Points: Jodie Meeks (45) at Arkansas, 2/14/09
- Scored 45 Points: Jodie Meeks (45) at Arkansas, 2/14/09
- Scored 50 Points: Jodie Meeks (54) at Tennessee, 1/13/09
- Two Players Had 20 Points: Tyler Ulis (23)/ Jamal Murray (21), at LSU, 1/5/16
- Three Players Had 20 Points: DeMarcus Cousins (27)/John Wall (21)/Patrick Patterson (20) vs. Sam Houston State, 11/19/09
- Two Players Had 30 Points: Patrick Patterson (33) and Jodie Meeks (32) vs. Tennessee State, 12/22/08
- Scored 20 Points in Two Straight Games: yler Ulis (3) 12/26/15 - 1/5/16
- Scored 20 Points in Three Straight Games: Tyler Ulis (3) 12/26/15 - 1/5/16
- Scored 20 Points in Four Straight Games: Alex Poythress (4) 11/13/12 - 11/23/12
- Scored 20 points in Five Straight Games: Jodie Meeks (9) 12/29/08 - 1/31/09
- Scored 20 points in Six Straight games: Jodie Meeks (9) 12/29/08 - 1/31/09
- Scored 20 points in Seven Straight games: Jodie Meeks (9) 12/29/08 - 1/31/09
- Scored 20 points in Eight Straight games: Jodie Meeks (9) 12/29/08 - 1/31/09
- Scored 20 points in Nine Straight games: Jodie Meeks (9) 12/29/08 - 1/31/09
- Scored 20 points in 10 Straight games: Kevin Grevey (12) 12/20/74 - 1/27/75
- Scored 20 points in 12 Straight games: Kevin Grevey (12) 12/20/74 - 1/27/75
- Scored 25 Points in Three Straight Games: Tayshaun Prince (3) 3/11/-01-3/1701
- Scored 30 Points in Two Straight Games: Jodie Meeks vs. Appalachian State (46) 12/20/08; vs. Tennessee State (32) 12/22/08
- Scored 30 Points in Three Straight Games: Dan Issel (6) 2/14/70-3/2/70
- Scored in double figures in 10 straight Games: Jamal Murray (12) 11/17/15-1/5/16 Scored in double figures in 15 straight Games: Brandon Knight (28) 11/30/10 - 3/13/11 Scored in double figures in 20 straight Games: Brandon Knight (28) 11/30/10 - 3/13/11 Scored in double figures in 25 straight Games: Brandon Knight (28) 11/30/10 - 3/13/11

Scored in double figures in 30 straight Games: Jodie Meeks (32) 11/14/08 - 3/12/09

- Five Players Scored in Double Figures: Skal Labissiere (16), Tyler Ulis (15), Alex Poythress (14), Jamal Murray (12), Isaiah Briscoe (11) vs. Boston U., 11/24/15
- Six Players Scored in Double Figures: Karl-Anthony Towns (19), Aaron Harrison (18), Dakari Johnson (13), Andrew Harrison (12), Devin Booker (11), Tyler Ulis (10) vs. Auburn, 2/21/15
- Seven Players Scored in Double Figures: Randolph Morris (17), Kelenna Azubuike (15), Patrick Sparks (14), Chuck Hayes (12), Rajon Rondo (11), Ravi Moss (10) and Ramel Bradley (10) vs. Mississippi State 2/19/05
- Four Players with 15 or more points: Julius Mays (24), Alex Poythress (21), Archie Goodwin (18), Ryan Harrow (15) vs. Missouri, 2/23/13
- **Double-Double:** Tyler Ulis (20 points, 10 assists) vs. Ole Miss, 1/2/16
- Triple-Double: Chris Mills (19 points, 10 rebounds, 10 assists) vs. Austin Peay, 12/27/88
- 20-10 (Rebs) Game: Alex Poythress (21 points, 13 rebounds) vs. Eastern Kentucky, 12/9/15
- 20-10 (Assts) Game: Tyler Ulis (20 points, 10 assists) vs. Ole Miss, 1/2/16
- 20-15 Game: Julius Randle (23 points, 15 rebounds) vs. UNC Asheville, 11/8/13
- **30-10 Game:** Tayshaun Prince (33 points, 11 rebounds) vs. Tennessee State, 12/22/98
- Back-to-back 20-10 Games: Julius Randle (2) 11/8/13-11/10/13
- Three Straight 20-10 Games: Julius Randle (3) 11/8/13-11/12/13
- **Double-Double in Points and Rebs.:** Alex Poythress (21 points, 13 rebounds) vs. Eastern Kentucky, 12/9/15
- **Double-Double in Points and Assists:** Tyler Ulis (20 points, 10 assists) vs. Ole Miss, 1/2/16

Double-Double in Points and Blocks: Never Double-Double in Points and Steals: Never

### Double-double in two consecutive games:

Alex Poythress (10 pts, 10 rebs) vs. Wright State, (11/20/15), (14 pts, 10 rbs) vs. Boston U., (11/24/15)

Double-double in three consecutive games: - Julius Randle (19p, 15r) vs. Kansas State, 3/21/14; (13 p, 10 r), vs. Wichita State, 3/23/14; (15 p, 12 r), vs. Louisville, 3/28/14; (16 p, 11 r), vs. Michigan, 3/30/14

- Double-double in four consecutive game: Julius Randle (19p, 15r) vs. Kansas State, 3/21/14; (13 p, 10 r), vs. Wichita State, 3/23/14; (15 p, 12 r), vs. Louisville, 3/28/14; (16 p, 11 r), vs. Michigan, 3/30/14
- Double-double in five consecutive game: Julius Randle (14p, 10r) at Arkansas, (2/27/14); (10p, 15r) at South Carolina (3/1/14); (12 p, 11 r) vs. Alabama, (3/4/14); (16 p, 10 r) at Florida, (3/8/14); (17 p, 16 r) vs. LSU, (3/14/14); (12 p, 11 r) vs. Georgia, (3/15/14)
- Double-double in six consecutive games: Julius Randle (14p, 10r) at Arkansas, (2/27/14); (10p, 15r) at South Carolina (3/1/14); (12 p, 11 r) vs. Alabama, (3/4/14); (16 p, 10 r) at Florida, (3/8/14); (17 p, 16 r) vs. LSU, (3/14/14); (12 p, 11 r) vs. Georgia, (3/15/14)
- **Double-double in seven consecutive games:** Julius Randle (7) 11/18/13-11/27/13
- Double-double in 10 consecutive games: Jim Andrews, 1972-73 season
- Two players record double-doubles: Willie Cauley-Stein (16 points, 13 rebounds), Julius Randle (14 points, 10 rebounds) vs. Arkansas, 2/27/14
- Three players record double-doubles: DeMarcus Cousins (19 pts, 14 rebs)/Patrick Patterson (19 pts, 10 rebs)/John Wall (18 pts, 10 rebs) at Mississippi State, 2/16/10
- Four players record double-doubles: Jack Givens (30 pts, 13 rebs)/Kyle Macy (16 pts, 10 assts)/Mike Phillips (22 pts, 18 rebs)/Rick Robey (23 pts, 13 rebs) vs. Southern Methodist, 11/26/77

Five players record double-doubles: Never

- Made 12 FG in a game: Jamal Murray (13) vs. Ohio State, 12/19/15
- Made 15 FG in a game: Jodie Meeks (17) at Arkansas, 2/14/09
- Made 16 FG in a game: Jodie Meeks (17) at Arkansas, 2/14/09
- Made 17 FG in a game: Jodie Meeks (17) at Arkansas, 2/14/09
- Made 18 FG in a game: Melvin Turpin (18) vs. Georgia, 3/8/84
- Made 19 FG in a game: Dan Issel (19) vs. Alabama, 2/23/70
- Made 20 FG in a game: Dan Issel (23) vs. Ole Miss, 2/7/70
- Made 21 FG in a game: Dan Issel (23) vs. Ole Miss, 2/7/70
- Made 22 FG in a game: Dan Issel (23) vs. Ole Miss, 2/7/70
- Made 23 FG in a game: Dan Issel (23) vs. Ole Miss, 2/7/70

Attempted 17 FG in a game: Jamal Murray (17) at LSU, 1/5/16

- Attempted 18 FG in a game: Jamal Murray (23) vs. Ohio State, 12/19/15
- Attempted 19 FG in a game: Jamal Murray (23) vs. Ohio State, 12/19/15
- Attempted 20 FG in a game: Jamal Murray (23) vs. Ohio State, 12/19/15
- Attempted 25 FG in a game: Jodie Meeks (27) vs. VMI, 11/14/08
- Made 5 3-pointers in a game: Jamal Murray (7) vs. Ohio State (12/19/15)
- Made 6 3-pointers in a game: Jamal Murray (7) vs. Ohio State (12/19/15)
- Made 7 3-pointers in a game: Jamal Murray (7) vs. Ohio State (12/19/15)
- Made 8 3-pointers in a game: Eric Bledsoe (8) vs. East Tennessee State (NCAA Tournament), 3/18/10
- Made 9 3-pointers in a game: Jodie Meeks (10) at Tennessee, 1/13/09
- Made 10 3-pointers in a game: Jodie Meeks (10) at Tennessee, 1/13/09

Made 11 3-pointers in a game: Never

- Attempted 10 3-pointers in a game: Jamal Murray (12) vs. Ole Miss, 1/2/16
- Attempted 15 3-pointers in a game: Jodie Meeks (15) at Tennessee, 1/13/09
- Attempted 16 3-pointers in a game: Derrick Miller (16) vs. LSU 2/15/90
- Attempted 17 3-pointers in a game: Derrick Miller (19) vs. Kansas 12/6/89
- Attempted 18 3-pointers in a game: Derrick Miller (19) vs. Kansas 12/6/89

Attempted 19 3-pointers in a game: Derrick Miller (19) vs. Kansas 12/6/89

Made a 3-pointer in 10 straight games: Jamal Murray (14), 11/13/15-1/5/16 / Tyler Ulis (10), 11/20/1-5/16

Made a 3-pointer in 15 straight games: Julius Mays (18), 12/29/12-3/2/13

Made two 3-pointers in 10 straight games: Jodie Meeks (16), 12/3/08-1/31/09

Made three 3-pointers in 10 straight games: Gerald Fitch (20) 1/14/03-3/23/03

Made three 3-pointers in 15 straight games: Gerald Fitch (20) 1/14/03-3/23/03

Made three 3-pointers in 20 straight games: Gerald Fitch (20) 1/14/03-3/23/03

Made three 3-pointers in 25 straight games: Keith Bogans (29) 3/14/02-2/26/03

- Made 8 FT in a game: Jamal Murray (9), vs. Illinois State, 11/30/15
- Made 9 FT in a game: Jamal Murray (9), vs. Illinois State, 11/30/15
- Made 10 FT in a game: Jamal Murray & Tyler Ulis (10), vs. Wright State, 11/20/15
- Made 11 FT in a game: Dakari Johnson (12), vs. UT Arlington, 11/25/14
- Made 12 FT in a game: Dakari Johnson (12), vs. UT Arlington, 11/25/14
- Made 13 FT in a game: Julius Randle (13) at Ole Miss, 2/18/14
- Made 14 FT in a game: Jodie Meeks (14) at UT, 1/13/09

Made 15 FT in a game: Rodrick Rhodes (16)

vs. Ole Miss 1/18/95

- Made 16 FT in a game: Rodrick Rhodes (16) vs. Ole Miss 1/18/95
- Made 17 FT in a game: Dwight Anderson (18) vs. Mississippi State 2/12/79
- Made 18 FT in a game: Dwight Anderson (18) vs. Mississippi State 2/12/79
- Attempted 10 FT in a game: Jamal Murray (13) Illinois State, 11/30/15

Attempted 15 FT in a game: Julius Randle (16), vs. LSU, 3/14/14

- Attempted 20 FT in a game: Heshimu Evans (20) vs. Ole Miss 3/5/99
- **15 Rebs:** Julius Randle (15) vs. Kanas State, 3/21/14
- **16 Rebs:** Julius Randle (16) vs. LSU, 3/14/14 **20 Rebs:** Jared Prickett (20) vs. Arkansas 2/9/94
- 25 Rebs: Mike Phillips (28) vs. Tennessee 1/10/76
- **30 Rebs:** Cotton Nash (30) vs. Ole Miss 2/8/64 **34 Rebs:** Bob Burrow (34) vs. Temple 12/10/55
- **10+ Rebs in three consecutive games:** Julius Randle (4) 3/21/14-3/30/14
- **10+ Rebs in four consecutive games:** Julius Randle (4) 3/21/14-3/30/14
- **10+ Rebs in five consecutive games:** Julius Randle (10) 2/12/14-3/15/14
- **10+ Rebs in six consecutive games:** Julius Randle (10) 2/12/14-3/15/14
- **10+ Rebs in seven consecutive games:** Julius Randle (10) 2/12/14-3/15/14
- **10+ Rebs in eight consecutive games:** Julius Randle (10) 2/12/14-3/15/14
- **10+ Rebs in nine consecutive games:** Julius Randle (10) 2/12/14-3/15/14
- **10+ Rebs in 10 consecutive games:** Julius Randle (10) 2/12/14-3/15/14

Two players had 10 rebounds: Willie Cauley-Stein (11) and Karl-Anthony Towns (11) vs. Hampton, 3/19/15

- Three players had 10 rebounds: Michael Kidd-Gilchrist (19), Terrence Jones (11), Anthony Davis (10) vs. Louisville, 12/31/11
- 6 Assists: Tyler Ulis (6) at LSU, 1/5/16
- 7 Assists: Tyler Ulis (10) vs. Ole Miss, 1/2/16
- 8 Assists: Tyler Ulis (10) vs. Ole Miss, 1/2/16
- 9 Assists: Tyler Ulis (10) vs. Ole Miss, 1/2/16
- **10 Assists:** Tyler Ulis (10) vs. Ole Miss, 1/2/16 **11 Assists:** John Wall (11) vs. E. Tennessee St.,
- 3/18/10
- 12 Assists: John Wall (16) vs. Hartford, 12/29/09
- 13 Assists: John Wall (16) vs. Hartford, 12/29/09
- 14 Assists: John Wall (16) vs. Hartford, 12/29/09
- **15 Assists:** John Wall (16) vs. Hartford, 12/29/09
- 16 Assists: John Wall (16) vs. Hartford, 12/29/09

- **5+ Assists in Four Consecutive Games:** Tyler Ulis (4) (11/14/15 to 11/24/15)
- 8+ Assists in Two Consecutive Games: Tyler Ulis (2) (12/26/15 to 1/2/16)
- 4 Blocks: Marcus Lee (5) vs. Arizona State, 12/12/15
- 5 Blocks: Marcus Lee (5) vs. Arizona State, 12/12/15
- 6 Blocks: Karl-Anthony Towns (6) vs. Florida, 3/7/15
- 7 Blocks: Karl-Anthony Towns (7) vs. Vanderbilt, 1/20/15
- 8 Blocks: Willie Cauley-Stein (9) vs. Boise State, 12/10/13
- **9 Blocks:** Willie Cauley-Stein (9) vs. Boise State, 12/10/13
- **10 Blocks:** Nerlens Noel (12) at Ole Miss, 1/29/13
- 11 Blocks: Nerlens Noel (12) at Ole Miss, 1/29/13
- **12 Blocks:** Nerlens Noel (12) at Ole Miss, 1/29/13
- 4 Steals: Isaiah Briscoe (4)/Tyler Ulis (6) vs. Ole MIss, 1/2/16
- 5 Steals: Tyler Ulis (6) vs. Ole MIss, 1/2/16
- 6 Steals: Tyler Ulis (6) vs. Ole MIss, 1/2/16
- **7 Steals:** Rajon Rondo (8) vs. Mississippi State, 2/19/05
- 8 Steals: Rajon Rondo (8) vs. Mississippi State, 2/19/05
- Played every minute: Tyler Ulis (40) vs. Arizona State, 12/12/15
- Played 40+ minutes: Aaron Harrison (40) vs. Ole Miss, 1/6/15
- Played more than 50 minutes: Patrick Patterson (50) vs. Vanderbilt, 1/12/08
- Technical Foul: Jamal Murray vs. Wright State, 11/20/15

Fouled Out: Marcus Lee, Alex Poythress at LSU, 1/5/16

- Two Players Fouled Out: Marcus Lee, Alex Poythress at LSU, 1/5/16
- Three Players Fouled Out: Willie Cauley-Stein, Aaron Harrison, Karl-Anthony Towns, at Texas A&M, 1/10/15
- Four Players Fouled Out: Terrence Jones, Josh Harrellson, Brandon Knight, Eloy Vargas, at UNC, 12/4/10

# TEAM

Started four freshmen: Isaiah Briscoe, Jamal Murray, Charles Matthews, Skal Labissiere vs. Illinois State, 11/30/15

Started five freshmen: Aaron Harrison, Andrew Harrison, Dakari Johnson, Julius Randle, James Young vs. Connecticut, 4/7/14

- Scored 90 or More Points: 91 vs. Auburn, 3/14/15 (W, 91-67)
- Scored 90 or More Points (SEC Game): 110 vs. Auburn, 2/21/15 (W, 110-75)
- Scored 100 or More Points: 110 vs. Auburn, 2/21/15 (W, 110-75)
- Scored 100 or More Points (SEC Game): 110 vs. Auburn, 2/21/15 (W, 110-75)
- Scored 110 or More Points: 110 vs. Auburn, 2/21/15 (W, 110-75)
- Scored 110 or More Points (SEC Game): 110 vs. Auburn, 2/21/15 (W, 110-75)
- Scored 120 or More Points: 120 vs. Vanderbilt, 2/7/96 (W, 120-81)
- Scored 120 or More Points (SEC Game): 120 vs. Vanderbilt, 2/7/96 (W, 120-81)
- Scored 130 or More Points: 143 vs. Georgia, 2/27/56 (W, 143-66)
- Scored 140 or More Points: 143 vs. Georgia, 2/27/56 (W, 143-66)

Scored 150 or More Points: Never

- **Scored Less than 50 Points:** 48 vs. Vanderbilt, 3/15/13 (L, 64-48)
- Allowed 90 or More Points: 90 by Indiana, 3/23/12 (W, 102-90)

Allowed 90 or More Points (SEC Game): 90 by Georgia, 3/4/09 (L, 90-85)

- Allowed 100 or More Points: 111 by VMI, 11/14/08 (L, 111-103)
- Allowed 100 or More Points (SEC Game): 101 by Arkansas, 2/10/93 (L, 101-94)
- Allowed Less Than 50 Points: 39 vs. West Virginia, 3/26/15 (W, 78-39)
- Allowed Less Than 50 Points (SEC): 43 vs. South Carolina, 2/14/15 (W, 66-48)
- Shot 70% from the field: .722 vs. Mississippi St., 2/15/86
- Shot 65% from the field: .677 vs. LIU Brooklyn, 11/23/12
- Shot 30% or less from the field: .281 at Texas A&M (1/10/15)
- Allowed 50% shooting: .528 at UCLA, 12/3/15
- Allowed 60% shooting: .640 by Florida, 3/4/07
- Allowed 20% or less shooting: .197 by Montana State, 11/23/14 (12-61)
- Allowed 30% or less shooting: .241 by West Virginia, 3/26/15 (13-54)
- Held opponent to zero 3-pointers: at Auburn, 1/19/13 (0-15)
- **Shot 90% or Better from Free Throw Line:** 90.0 (9-10) vs. Wisconsin (4/4/15) **Shot 100% from Free Throw Line:** 11-11 vs. Florida, 2/7/12

- Shot 50% or Less from Free Throw Line: .500 vs. Ole Miss, 1/2/15 (10-20)
- Attempted 40 FT: vs. Illinois State (46), 11/30/15
- Attempted five or less FT: vs. South Carolina (4) 1/21/06

Made 30 FT: 30 vs. Auburn, 3/14/15 (30-35)

- Hit 10 3-pointers: 11 vs. Louisville, 12/26/15 (11-23)
- Hit 11 3-pointers: 11 vs. Louisville, 12/26/15 (11-23)
- Hit 12 3-pointers: 12 vs. UCLA, 12/20/14 (12-26)
- Hit 13 3-pointers: 15 vs. Georgia, 3/1/12 (15-27)
- Hit 14 3-pointers: 15 vs. Georgia, 3/1/12 (15-27)
- Hit 15 3-pointers: 15 vs. Georgia, 3/1/12 (15-27)
- Hit 16 3-pointers: 16 vs. UNC-Asheville, 12/23/96 (16-33)
- Hit 17 3-pointers: 20 vs. LSU, 3/4/95 (20-35)
- Hit 18 3-pointers: 20 vs. LSU, 3/4/95 (20-35)
- Hit 19 3-pointers: 20 vs. LSU, 3/4/95 (20-35)
- Hit 20 3-pointers: 20 vs. LSU, 3/4/95 (20-35)
- Hit 21 3-pointers: 21 vs. North Carolina,
- 12/27/89 (21-48 Hit 22 3-pointers: Never
- Scored 100 Points in Two Consecutive Games: 3/25/93-3/27/93
- Scored 100 Points in Three Consecutive Games: 12/16/77-12/23/77
- Scored 100 Points in Consecutive SEC Games: 2/27/56-3/3/56
- Won game by 50 points or more: 58 vs. Montana State (W, 86-28) 11/23/14
- Won game by 60 points or more: 62 vs. Vanderbilt (W, 106-44) 3/5/03
- Won game by 70 points or more: 74 vs. Tennessee-Martin (W, 124-50) 11/26/94
- Lost game by 30 points or more: 30 at Tennessee (L, 88-58) 2/16/13
- Lost game by 40 points or more: 41 at Vanderbilt (L, 93-52) 2/12/08
- Lost game by 50 points or more: 55 at Kansas (L, 150-95) 12/9/89
- Lost game by 60 points or more: 70 vs. Central (L, 87-17) 1/28/1910
- Lost game by 70 points or more: 70 vs. Central (L, 87-17) 1/28/1910
- Game decided by one point: vs. Wisconsin, 4/5/14 (W, 74-73)
- Game decided by two points: vs. Louisville, 12/26/15 (W, 75-73)
- Game decided by three points: vs. Ole Miss, 1/6/15 (W, 89-86)
- Two consecutive games decided by one point: vs. North Carolina (W, 73-72) 12/3/11 and at Indiana (L, 73-72) 12/10/11
- Three consecutive games decided by one point: Never

- Two consecutive games decided by two points: at Ole Miss (L, 71-69) 2/1/11 and Florida (L, 70-68) 2/5/11
- Came back from 18-point deficit for win: W, 72-70 vs. Miami Univ. (11/16/09); Trailed 36-18 (7:04 in 1st)
- **Came back from 19-point deficit for win:** W, 80-77 vs. Florida (3/2/94); Trailed 33-14 (7:00 in 1st)
- Came back from 20-point deficit for win: W, 99-95 at LSU (2/15/94); Trailed 68-37 (15:34 in 2nd)
- Came back from 30-point deficit for win: W, 99-95 at LSU (2/15/94); Trailed 68-37 (15:34 in 2nd)
- Came back from 31-point deficit for win: W, 99-95 at LSU (2/15/94); Trailed 68-37 (15:34 in 2nd)
- Pulled down 50 rebounds: 50 (18-32) vs. Eastern Kentucky, 12/9/15
- Pulled down 55 rebounds: 56 (17-39) vs. Robert Morris, 11/17/13
- **Pulled down 60 rebounds:** 62 (19-43) vs. Morehead State, 12/16/96
- Played an Overtime Game: at Texas A&M, 1/10/15 (W, 70-64 2ot) Won an Overtime Game: at Texas A&M,
- 1/10/15 (W, 70-64 2ot)
- **Played an SEC Overtime Game:** at Texas A&M, 1/10/15 (W, 70-64 2ot)
- Won an SEC Overtime Game: at Texas A&M, 1/10/15 (W, 70-64 2ot)
- Lost an Overtime Game: vs. Arkansas, 2/27/14 (L, 71-67)
- Lost an SEC Overtime Game: vs. Arkansas, 2/27/14 (L, 71-67)
- Played Two Overtimes: at Texas A&M,
- 1/10/15 (W, 70-64 2ot)
- **Played Three Overtimes:** vs. Temple 12/7/57 (W, 85-83)
- Played Four Overtimes: Never played four overtime game
- Played consecutive games that went to overtime: 1/6/15 vs. Ole Miss (W, 89-86) and 1/10/15 at Texas A&M (70-64)

### 2015-16 University of Kentucky Men's Basketball

# **Rupp Arena**

Year-by-Year Records

Pct.

1.000

1.000

.889

.889

1.000

1.000

1.000

.667

.778

.875

.667

.933

.846

.923

.800

.917

1.000

.923

.750

.923

1.000

923

.929

1.000

.882

1.000

.867

.571

.875

.867

1.000

.786

1.000

.933

.938

1.000

.800

.733

1.000

.857

.894

Total

9

10

7th

8

4

2

Start

9-0

19-0

14-0

18-0

15-0

18-0

3-0

1-0

4-0

7-0

3-0

1-0

0-1

0-1

14-0

6-0

4-0

12-0

13-0

2-0

11-0

16-0

1-0

13-0

5-0

0-1

8-0

5-0

18-0

1-0

16-0

15-0

15-0

6-0

3-0

16-0

Record

122-14

119-19

111-4

107-7

53-10

26-10

8-0

10-0

3-0

W-L

9-0

19-0

16-2

16-2

18-0

15-0

18-0

12-6

14-4

14-2

10-5

14-1

11-2

12-1

12-3

11-1

14-0

12-1

12-1

13-0

12-1

13-1

16-0

15-2

13-0

13-2

14-2

13-2

18-0

11-3

16-0

14-1

15-1

15-0

12-3

11-4

16-0

12-2

538-64

Years

1976-85

1989-97

1985-89

2007-09

1997-2007

2009-Pres.

Where the Coaches Rank by Wins

8-6

9-3

Season

2015-16

2014-15

2013-14

2012-13

2011-12

2010-11

2009-10

2008-09

2007-08

2006-07

2005-06

2004-05

2003-04

2002-03

2001-02

2000-01

1998-99

1997-98

1996-97

1995-96

1994-95

1993-94

1992-93

1991-92

1990-91

1989-90

1988-89

1987-88

1986-87

1985-86

1984-85

1983-84

1982-83

1981-82

1980-81

1979-80

1978-79

1977-78

1976-77

Total

Coach

Joe B. Hall

**Tubby Smith** 

John Calipari

Eddie Sutton

**Billy Gillispie** 

**Rick Pitino** 

1999-2000

# Cats Rock at Rupp

**RUPP ARENA** 

UK has won 194 of its last 221 home games, including a 54-game winning streak in the venerable arena to begin the John Calipari era. All-time, the Wildcats are 538-64 (.894) in Rupp Arena.

- Among the most notable marks of dominance in the nation's toughest venue to play include:
  - The Wildcats are 285-40 (.877) in regular-season SEC games in the building
  - Kentucky set a new program home record of 19 wins in 2014-15
  - UK is currently on a 29-game winning streak at Rupp Arena, dating back to 2013-14
  - The Wildcats have gone undefeated at home in four of John Calipari's six seasons. Overall,
  - UK has posted a perfect mark in 12 of Rupp Arena's 39 seasons

# **Calipari Owns Record in Rupp**

With UK's 2011-12 season-opening victory over Marist, UK head coach John Calipari recorded his 34th consecutive win in Rupp Arena as UK's head coach. It broke former UK head coach Rick Pitino's longest streak of 33 games in the venue.

The winning streak reached as long as 54 games. Calipari didn't suffer his first loss in Rupp Arena until losing to Baylor in his fourth season. The 54-game run, however, was his longest career winning streak.

### **Pack the House**

Kentucky has led the nation in average home attendance in 17 of the last 20 seasons, including a Rupp Arena record of 24,110 in John Calipari's first season (2009-10) as head coach.

- Kentucky averaged 23,572 fans during the 2015-16 season, the most since 2011-12
- UK has averaged 23,000 or more fans in five of Calipari's six seasons

### The Top-Ranked Team at Home

Kentucky has lost just twice at home as the Associated Press top-ranked team in the history of the program and just once in Rupp Arena. Both losses came by just one point.

The Wildcats are 51-1 all-time as the AP No. 1 team in Rupp Arena since its opening in 1976. The lone loss was to Auburn, 53-52, on Jan. 9, 1988.

# **Coach Cal in Rupp Arena**

It's been downright difficult to beat the Wildcats at Rupp Arena during the John Calipari era. UK is 111-4 (.965) at Rupp Arena under Calipari.

- UK is 16-1 vs. ranked opponents in Rupp in the Calipari era
- The Wildcats are 95-3 vs. unranked teams in Rupp under Calipari
- UK is 62-1 at home vs. nonconference foes under Calipari. The only loss was against Baylor on Dec. 1, 2012

• Calipari notched his 100th career win at Rupp Arena as UK's coach with the Wildcats' 110-75 rout of Auburn on Feb. 21. It took Calipari just 104 games to reach the century mark at home, the fastest of any UK coach

No.	Att.	Opponent	Date	Result
1	24,479	Louisville	1/20/10	W, 71-62
2	24,468	N. Carolina	12/5/09	W, 68-66
3	24,465	Florida	2/10/07	L, 64-61
4	24,459	Florida	2/4/03	W, 70-55
5	24,432	Louisville	12/17/05	W, 73-61
6	24,428	Florida	3/7/15	W, 67-50
7	24,425	Florida	2/15/14	L, 69-59
8	24,416	Arkansas	2/28/15	W, 84-67
9	24,412	Louisville	12/26/15	W, 75-73
10	24,411	LSU	2/28/09	L, 73-70

All-Time Attendance Records in Rupp

### Attendance Records in Rupp 2015-16

No.	Att.	Opponent	Date	Result
1	24,412	Louisville	12/26/15	W, 75-73
2	24,399	Ole Miss	1/2/16	W, 83-61
3	23,665	Arizona State	12/12/15	W, 72-58
4	22,671	NJIT	11/14/15	W, 87-57
5	22,623	Boston U.	11/24/15	W, 82-62

# **Records vs. Most Faced Opponents** in Rupp Arena Era (1976-Pres.)

Opponent	<b>Times Played</b>	Record	Cal Era
Florida	39	32-7	5-1
Tennessee	39	35-4	5-0
Vanderbilt	37	35-2	5-0
Georgia	37	33-4	5-0
Ole Miss	31	30-1	6-0
Alabama	29	24-5	4-0
LSU	29	24-5	3-0
Auburn	28	26-2	3-0
Miss. St.	27	25-2	3-0
S. Carolina	25	23-2	5-0
Louisville	18	14-4	4-0
Arkansas	14	11-3	3-1
E. Kentucky	10	10-0	2-0
Indiana	9	8-1	1-0
Morehead St	.8	8-0	2-0
N. Carolina	7	5-2	3-0
N. Dame	5	5-0	-
Tenn. Tech	5	5-0	-
Kansas	5	4-1	-

# 4-0

# **First-Ballot Hall of Famer**

Kentucky men's basketball coach John Calipari joined basketball's fraternity of legends in September after being elected to the Naismith Memorial Basketball Hall of Fame on the first ballot.

Calipari joined an elite group of basketball players and coaches in the Naismith Hall of Fame, considered to be one of the ultimate honors in the sport.

Calipari and the Class of 2015, which included Dick Bevetta, Wildcat Louie Dampier, Lindsay Gaze, Tom Heinsohn, John Isaacs, Spencer Haywood, Lisa Leslie, Dikembe Mutombo, George Raveling and JoJo White, were enshrined during Hall of Fame festivities in Springfield, Mass., Sept. 10-11.

# Calipari Wins 200th Career Game at UK in Record Time

With a thrilling 75-73 victory over rival Louisville, John Calipari captured his 200th career win at Kentucky faster than any coach in UK history -- and nearly faster than anyone has ever done it at any other school.

Calipari reached the 200-win plateau in his 240th career game at Kentucky. Rick Pitino, previously the fastest to 200 wins at UK prior to Calipari, didn't capture his 200th Wildcat win until his 249th game. The legendary Adolph Rupp reached 200 during his 250th game.

Not only did Calipari reach the 200-win mark in record pace at Kentucky, he also nearly set the all-time Dvision I mark. With the win over U of L, he became the second-fastest Division I men's basketball coach to reach 200 victories at a single school, behind only LIU-Brooklyn's Clair Bee, who achieved the feat in 231 games.

Calipari is one of just 11 head coaches in Division I men's basketball history with at least 200 victories at two different schools and just the fifth coach at Kentucky to reach the 200-win plateau.

He's currently the only coach in NCAA history with at least 189 victories at three different schools. Here's a look at some of the more impressive numbers in Calipari's journey to 200 wins:

- UK beat Florida more than anyone else during the first 200 wins, defeating the Gators 11 times
- Likewise, Kentucky beat Louisville (eight times) more than any other nonconference opponent
- Calipari defeated 89 different Division I schools (25.4 percent) of current Division I schools) during the run
- A total of 176 wins came with UK ranked in the AP Top 25, and 66 of them were while UK was No. 1

# UMass Retires Jersey in Calipari's Honor

As part of a 20th anniversary celebration of the UMass men's basketball 1995-96 Final Four team, the UMass Department of Athletics honored John Calipari on Dec. 16 prior to its game against New Orleans by raising a banner into the rafters at the Mullins Center.

Calipari's banner joined the retired jerseys of five all-time Minutemen: George "Trigger" Burkey, Marcus Camby, Julius "Dr. J" Erving, Lou Roe and Al Skinner.

• Calipari began his head coaching career at UMass where he turned the Minutemen into a national powerhouse from 1988-96

• In addition to the 1995-96's team's 35-2 record and the Final Four appearance, Calipari led the Minutemen to the 1991-92 NCAA Sweet 16, the 1992-93 and 1993-94 NCAA second round, and the 1994-95 NCAA Elite Eight. UMass won five straight Atlantic 10 titles during that span as well

# Nearly Unanimous

John Calipari collected nearly every major national coach of the year award after guiding the historic 2014-15 Wildcats to a perfect regular season and eventually a fourth Final Four appearance in five seasons. Among the awards Calipari won in 2014-15:

- Associated Press National Coach of the Year
- Naismith National Coach of the Year
- NABC National Coach of the Year
- The Sporting News National Coach of the Year

# AHEAD OF THE BARON OF THE BLUEGRASS

• Legendary coach Adolph Rupp won 876 career games while he was the coach of UK. He also led Kentucky to five NCAA titles during his 41-year tenure.

• John Calipari is ahead of the pace with the legend as far as victories to begin his career at UK. Also, Calipari (.831) is ahead of Rupp (.822) in total UK career winning percentage.

Coach	Games	Record	Next Game (243rd Game)
John Calipari	242	201-41	at Alabama (Jan. 9, 2015)
Adolph Rupp	242	193-49	def. Georgia Tech 57-51 (Feb. 16, 1942)
Rick Pitino	242	193-49	def. Georgia 82-77 (Jan. 24, 1996)
Tubby Smith	242	191-51	lost to UAB 76-75 (March 21, 2004)
Joe B. Hall	242	183-59	lost to Duke 55-54 (March 13, 1980)

# **UK VS. AP RANKED FOES**

### In John Calipari Era (2009-Present)

### 43-15, 13-5 SEC

vs. No. 16 Louisville	Dec. 27, 2015	W, 75-73
vs. No. 5 Duke (Chicago)	Nov. 17, 2015	W, 74-63
vs. No. 3 Wisconsin (NCAA)	April 4, 2015	L, 71-64
vs. No. 8 Notre Dame (NCAA)	March 28, 2015	Ŵ, 68-66
vs. No. 20 W. Virginia (NCAA)	March 26, 2015	W, 78-39
vs. No. 18 Arkansas (SECT)	March 15, 2015	W, 78-63
vs. No. 18 Arkansas	Feb. 28, 2015	W, 84-67
at No. 4 Louisville	Dec. 27, 2014	W, 58-50
vs. No. 21 North Carolina	Dec. 13, 2014	W, 84-70
vs. No. 6 Texas	Dec. 5, 2014	W, 63-51
vs. No. 5 Kansas (Indianapolis)		W, 72-40
vs. No. 18 UConn (NCAA)	April 7, 2014	L, 60-54
vs. No. 12 Wisconsin (NCAA)	April 5, 2014	W, 74-73
vs. No. 7 Michigan (NCAA)	March 30, 3014	W, 75-72
vs. No. 5 Louisville (NCAA)	March 28, 2014	W, 74-69
vs. No. 2 Wichita St. (NCAA)	March 23, 2014	W, 78-76
vs. No. 1 Florida (Atlanta)	March 16, 2014	L, 61-60
at No. 1 Florida	March 8, 2014	L, 84-65
vs. No. 3 Florida	Feb. 15, 2014	L, 69-59
vs. No. 4 Louisville	Dec. 28, 2013	W, 73-66
at No. 18 North Carolina	Dec. 14, 2013	L, 82-77
vs. No. 20 Baylor (Dallas)	Dec. 6, 2013	L, 67-62
vs. No. 2 Michigan St. (Chicago)		L, 78-74
vs. No. 11 Florida		W, 61-57
at No. 7 Florida	March 9, 2013 Feb. 12, 2013	L, 69-52
at No. 16 Ole Miss		W, 87-74
at No. 4 Louisville	Jan. 29, 2013 Dec. 29, 2012	L, 80-77
vs. No. 9 Duke (Atlanta)	Nov. 13, 2012	L, 75-68
vs. No. 6 Kansas (NCAA)	April 2, 2012	W, 67-59
vs. No. 17 Louisville (NCAA)	March 31, 2012	W, 69-61
vs. No. 9 Baylor (NCAA)	March 25, 2012	W, 82-70
vs. No. 16 Indiana (NCAA)	March 23, 2012	W, 82-70 W, 87-71
vs. No. 22 Florida		W, 74-71
at No. 16 Florida	March 10, 2012 March 4, 2012	W, 74-71 W, 74-59
vs. No. 8 Florida	Feb. 7, 2012	
vs. No. 4 Louisville	Dec. 31, 2012	W, 78-58 W, 69-62
vs. No. 5 North Carolina		W, 03-02 W, 73-72
	Dec. 3, 2011	W, 75-65
vs. No. 12 Kansas (New York)	Nov. 15, 2011	
vs. No. 9 UConn (NCAA)	April 2, 2011	L, 56-55
vs. No. 7 N. Carolina (NCAA)	March 27, 2011	W, 76-69
vs. No. 1 Ohio State (NCAA)	March 25, 2011	W, 62-60
vs. No. 22 W. Virginia (NCAA)	March 19, 2011	W, 71-63
vs. No. 12 Florida (Atlanta)	March 13, 2011	W, 70-54
vs. No. 21 Vanderbilt	March 1, 2011	W, 68-66
vs. No. 13 Florida	Feb. 26, 2011	W, 76-68
at No. 21 Vanderbilt	Feb. 12, 2011	L, 81-77
at No. 22 Louisville	Dec. 31, 2010	W, 78-63
vs. No. 23 N. Dame (Louisville)		W, 72-58
vs. No. 13 Washington (Maui)	Nov. 23, 2010	W, 74-67
vs. No. 6 W. Virginia (NCAA)	March 27, 2010	L, 73-66
vs. No. 15 Tennessee (Nashville)		W, 74-45
at No. 19 Tennessee	Feb. 27, 2010	L, 74-65
at No. 17 Vanderbilt	Feb. 20, 2010	W, 58-56
vs. No. 12 Tennessee	Feb. 13, 2010	W, 73-62
vs. No. 25 Ole Miss vs. No. 21 Vanderbilt	Feb. 2, 2010	W, 85-75
	Jan. 30, 2010	W, 85-72
vs. No. 14 UConn (New York) vs. No. 10 North Carolina	Dec. 9, 2009 Dec. 5, 2009	W, 64-61 W, 68-66
v3. NO. 10 NOI (II Carolilla	Dec. 3, 2003	w, 00-00

# Calipari's Record at UK vs:

vs. No. 1	1-2
vs. Top 3	2-5
vs. Top 5	9-6
vs. Top 10	17-10
vs. Top 15	26-10
vs. Top 20	34-14
vs. Top 25	43-15
Home	16-1
Away	5-6
Neutral	22-8
SEC Tourney	3-1
NCAA Tourney	13-4

TDAC	JK HEA	DCOA	

IRACKIN	G UK HEAD CUAC	HES
Coach	First 50 Games	Pct.
Calipari	45-5	.900
Smith	45-5	.900
Rupp	43-7	.860
Sutton	41-9	.820
Hall	32-18	.640
Pitino	31-19	.620
Coach	First 100 Games	Pct.
Rupp	89-11	.890
Calipari	87-13	.870
Smith	80-20	.800
Sutton	77-23	.770
Pitino	73-27	.730
Hall	67-33	.670
Coach	First 150 Games	Pct.
Rupp	129-21	.860
Calipari	124-26	.827
Smith	116-34	.773
Pitino	114-36	.760
Hall	110-40	.733
Coach	First 200 Games	Pct.
Rupp	163-37	.815
Calipari	163-37	.815
Pitino	156-44	.780
Smith	156-44	.780
Hall	149-51	.745

# **CALIPARI AT NO. 1**

# Record as Associated Press Top-Ranked Coach Since 2009-10

Coach	Schools	Records
1. John Calipari	Kentucky	66-6
2. Bill Self	Kansas	27-4
3. Mike Krzyzewski	Duke	24-4
4. Jim Boeheim	Syracuse	15-4
5. Tom Crean	Indiana	14-3
6. Thad Matta	Ohio State	13-2
7. Sean Miller	Arizona	12-1
8. Billy Donovan	Florida	11-1
9. Tom Izzo	Michigan State	9-2
10. Roy Williams	North Carolina	8-2

# Record as Associated Press Top-Ranked Coach (Active)

Coach	Schools	Records
1. Mike Krzyzewski	Duke	189-28
2. John Calipari	UK, Memphis, UMass	107-11
3. Roy Williams	UNC, Kansas	95-18
4. Bruce Weber	Illinois	30-2
5. Bill Self	Kansas	29-5
6. Jim Boeheim	Syracuse	24-5
7. Thad Matta	Ohio State	22-3
8. Bob Huggins	Cincinnati	20-4
9. Tom Crean	Indiana	14-3
10. Sean Miller	Arizona	12-1

\*totals through Jan. 5

# **HEAD COACH JOHN CALIPARI**

- Adolph Rupp National Coach of the Year
  - SEC Coach of the Year
- 2015 USBWA District IV Coach of the Year

# 600 On-Court Victories

With a win over No. 5 Kansas on Nov. 18, 2014, John Calipari claimed his 600th on-court victory as a Division I head coach. He became the 13th active Division I coach to achieve the feat.

# Calipari at No. 1

John Calipari is one of just two coaches (Frank McGuire) to lead three programs to a No. 1 ranking. With UK's No. 1 ranking this season, Calipari has guided five of his last seven and six of his last nine teams to the No. 1 ranking (and the eighth time he's done it overall).

- When Coach Cal's teams have been at the top, they're been difficult to knock off:
- Calipari is 107-11 (.907) as the top-ranked Associated Press coach in the country
- $\bullet$  He's 66-6 (.917) when his team is at the top of the AP Top 25 as UK's head coach
- Calipari tallied a 32-4 mark at UMass when the Minutemen were No. 1 and he was 9-1 at Memphis when he had the Tigers at the pinnacle of the rankings

• Calipari (107) trails only Duke's Mike Krzyzewski (189) in active coaches with victories as the No. 1 head coach

# **Big-Game Cal**

John Calipari's teams aren't just good against the best teams in the country, they're great. Not only does Kentucky have a 43-15 record vs. Associated Press Top 25 teams, UK is 5-2 when both teams are ranked in the AP top five under Calipari.

All-time, Calipari is 11-6 in AP top-five matchups. According to the SEC Network, only four coaches have won more such games.

When both teams are ranked in the AP Top 25, Calipari's all-time record is 66-40, including a 36-12 mark at Kentucky. In AP top-10 matchups he's got a 22-11 mark, including 11-4 at UK.

# There's No Place Like Home

Since the 2000 season, John Calipari-coached teams have posted a 264-22 (.923) record at home through Jan. 2, 2016. At UK, Coach Cal is 111-4 (.965) at Rupp Arena.

In four of Calipari's six full seasons at Kentucky, the Wildcats have posted an undefeated record at home, including a school-record 19-0 mark during the 2014-15 season.

Calipari's 54-game winning streak at Rupp Arena to begin his UK coaching career was the longest winning streak since the arena opening in 1976. His current 29-game winning streak is currently fourth.

	Coach	Streak (Yrs)
1.	John Calipari	54 (2010-13)
2.	Rick Pitino	33 (1992-94)
3.	Joe B. Hall	30 (1981-82)
4.	John Calipari	29 (2014-16)
5.	Rick Pitino	27 (1995-97)

# Life on the Road Isn't So Bad Either

As good as John Calipari's team's have been at home, they're nearly as good in hostile environments on the road. Dating back to the 2005-06 season, Calipari has recorded a 76-29 (.724) record on the road.

# **Calipari Unrivaled in Conference**

John Calipari has won 13 league championships (including the 2010, 2012 and 2015 SEC championships) six more than the next-closest coach in the SEC (Ben Howland has seven conference titles). Calipari also has 12 conference tournament titles, seven more than his closest competitor (Howland).

He's tallied a 291-87 (.770) all-time record within conference play as a head coach and owns an 83-21 (.798) record since joining the SEC.

# **Calipari's Undefeated Conference Teams**

John Calipari is believed to be one of three coaches, along with Frank McGuire and Jerry Tarkanian, to lead multiple teams to an unblemished mark in multiple Division I conferences. Calipari did so at Memphis in Conference USA and Kentucky in the SEC.

- McGuire led St. John's in the Metro New York ('51, '52), North Carolina in the ACC ('57)
- and South Carolina in the ACC ('70) to undefeated marks
- Jerry Tarkanian guided Long Beach State in the Pacific Coast Athletics Association ('70,
- '71) and UNLV in the Big West ('87, '91, '92) to perfect conference seasons

### 30 is the new 20

John Calipari has 21 consecutive seasons of 20 or more on-court wins as a collegiate head coach. He leads all active coaches with that streak, ahead of Mike Krzyzewski of Duke (19), Jim Boeheim (17) and Bill Self (17).

More impressive, Calipari has nine seasons with 30 or more on-court wins. Only Mike Krzyzewski (13) and Roy Williams (10) have more.

Calipari is the first coach in NCAA Division I history to record five straight on-court 30-win seasons, notching 30 straight in consecutive seasons from 2005-06 to 2009-10.

# The Success Rate

John Calipari has graduated 100 percent of the players (14 of 14) who have been eligiblie to receive their dipoma by the end of their senior years and exhausted their athletic eligibility. Of that group, Patrick Patterson, Jarrod Polson and Alex Poythress completed their degrees in three years.

In the NCAA's APR, which measures eligibility, retention and graduation, UK has posted a single-year Academic Progress Rate of 979 or higher in every season under Calipari, including a perfect 1,000 in the last two reports. Kentucky's four-year composite score in the most recent report, which was released in May, was a 995, earning the team an NCAA academic award for finishing in the top 10 percent of Division I men's basketball programs.

Under Calipari, the team has also posted a 3.0 grade-point average or better in seven of the last 10 semesters.

# **Double-Digit Win Streaks**

Kentucky's 38-game winning streak in 2014-15 was historic, but it wasn't completely out of the norm for John Calipari. It was the 17th streak of Calipari's career where his teams have won 10 or more consecutive games during the season, the sixth where they have won 20 or more, the fifth where they have won 25 or more, the first where they have won 30 or more, and the first with 35 or more. Here's a list of all of them:

 38 Kentucky, 2014-15
 27 Memphis, 2008-09
 26 Memphis, 2007-08 26 UMass, 1995-96
 25 Memphis, 2006-07
 24 Kentucky, 2011-12
 19 Kentucky, 2009-10
 16 UMass, 1994-95
 15 Memphis, 2005-06
 10. 14 UMass, 1991-92

# **CALIPARI KNOWS DEFENSE**

John Calipari's 2014-15 Kentucky Wildcat team was heralded as one of the best defensive teams ever. However, defense has always been a staple of Calipari-coached teams. Dating back to complete NCAA records beginning in 2001-02, Calipari's teams have been among national leaders in several critical defensive categories (rankings through Jan. 5).

Year	FG % Def.	Rebound Margin	Scoring Margin	Blocks
2001-02 (UM)	13th (39.5)	11th (+6.6)	15th (+11.2)	54th (4.4)
2002-03 (UM)	28th (40.6)	44th (+4.1)	32nd (+8.0)	26th (5.1)
2003-04 (UM)	34th (40.5)	58th (+3.4)	48th (+7.1)	20th (5.0)
2004-05 (UM)	4th (38.4)	75th (+2.9)	62nd (+5.9)	13th (5.4)
2005-06 (UM)	2nd (38.0)	9th (+6.7)	5th (+14.6)	8th (6.4)
2006-07 (UM)	12th (39.0)	28th (+5.3)	5th (+5.8)	12th (5.9)
2007-08 (UM)	12th (39.1)	16th (+6.2)	2nd (+18.0)	8th (6.1)
2008-09 (UM)	1st (37.1)	19th (+6.1)	2nd (+16.3)	7th (6.0)
2009-10 (UK)	3rd (37.8)	4th (+8.1)	6th (+14.3)	4th (7.2)
2010-11 (UK)	15th (39.4)	60th (+3.6)	13th (+11.4)	3rd (6.3)
2011-12 (UK)	1st (37.4)	12th (+6.8)	1st (+16.8)	1st (8.6)
2012-13 (UK)	30th (39.2)	48th (+4.3)	48th (+8.2)	3rd (6.6)
2013-14 (UK)	59th (41.1)	2nd (+9.4)	43rd (+8.2)	13th (5.9)
2014-15 (UK)	1st (35.4)	15th (+6.8)	1st (+20.1)	2nd (6.9)
2015-16 (UK)	98th (40.8)	46th (+6.1)	60th (+10.4)	25th (5.5)

# **RECRUITING TRAIL**

The Wildcats have signed more top-25 players over the past seven seasons than any other school under John Calipari's leadership. A quarter of all Rivals' top-10 prospects nationally over the past eight classes have signed with Coach Cal and the Cats.

PLAYER (YEAR)	ESPN	RIVALS	SCOUT
Edrice Adebayo ('16)	6	6	15
De'Aaron Fox ('16)	7	5	4
Wenyen Gabriel ('16)	23	17	10
Sacha Killeya-Jones ('16)	31	26	29
Malik Monk ('16)	5	6	6
Tai Wynyard ('16)	NR	NR	NR
Isaiah Briscoe ('15)	13	9	15
Isaac Humphries ('15)	49*	35*	50
Skal Labissiere ('15)	11	4	3
Charles Matthews ('15)	47	57	62
Jamal Murray ('15)	NA^	9	12
Devin Booker ('14)	18	30	31
Trey Lyles ('14)	7	8	8
Karl Towns ('14)	6	11	11
Tyler Ulis ('14)	33	33	29
Aaron Harrison ('13)	9	7	6
Andrew Harrison ('13)	5	5	5
Dominique Hawkins ('13)	NR	NR	NR
Dakari Johnson ('13)	7	9	17
Marcus Lee ('13)	25	19	24
Julius Randle ('13)	3	2	2
James Young ('13)	8	11	11
Derek Willis ('13)	NR	115	NR
Archie Goodwin ('12)	15	14	14
Willie Cauley-Stein ('12)	40	40	48
Julius Mays ('12)	NA#	NA#	NA#
Nerlens Noel ('12)	1	2	1
Alex Poythress ('12)	13	8	7
Twany Beckham ('11)	NA#	NA#	NA#
Anthony Davis ('11)	1	2	1
Ryan Harrow ('11)	NA#	NA#	NA#
Michael Kidd-Gilchrist ('11)	4	3	6
Marquis Teague ('11)	8	5	8
Kyle Wiltjer ('11)	19	22	24
Terrence Jones ('10)	9	13	8
Enes Kanter ('10)	25	3	3
Brandon Knight ('10)	4	6	6
Doron Lamb ('10)	29	21	28
Jarrod Polson ('10)	NA@	NA@	NA@
Stacey Poole, Jr. ('10)	51	33	67
Eloy Vargas ('10)	NA	NA	NA
Eric Bledsoe ('09)	NR	23	37
DeMarcus Cousins ('09)	4	2	3
Darnell Dodson ('09)	NA#	NA#	NA#
Jon Hood ('09)	92	40	46
Daniel Orton ('09)	13	22	17
John Wall ('09)	5	1	2
Top-10 Players	18	20	17
Top-15 Players	21	24	24
Top-25 Players	21	30	24
Top-50 Players	34	30	35
i op oor ingero	34	37	

\* - ranking according to the 2016 class

^ - reclassified after final rankings were released

# - transfer

@ - joined team as walk-on

# **UK HONORS UNDER CALIPARI**

### National Player of the Year Adolph Rupp

John Wall (2010) Anthony Davis (2012) Adolph Rupp, AP,

# National Freshman of the Year John Wall (2010) USBWA Anthony Davis (2012) USBWA

BasketballTimes,

Wooden Award

Naismith, USBWA,

### All-America Honors

D. Cousins (2010)	AP - 1st, NABC - 2nd, USBWA - 2nd, SN - 2nd
John Wall (2010)	AP - 1st, NABC - 1st, USBWA - 1st, SN - 1st
Anthony Davis (2012)	AP - 1st, USBWA - 1st, NABC - 1st, SN - 1st
M. Kidd-Gilchrist (2012)	AP - 3rd, USBWA - 2nd, NABC - 3rd, SN - 2nd
Julius Randle (2014) W. Cauley-Stein (2015)	NABC - 3rd NABC - 1st, USBWA - 1st, SN - 1st
K. Towns (2015)	SN - 3rd

### SEC Player of the Year

John Wall	2010 (AP, Coaches
Anthony Davis	2012 (AP, Coaches

### SEC Defensive Player of the Year

Anthony Davis	2012 (Coaches)
Nerlens Noel	2013 (Coaches)
Willie Cauley-Stein	2015 (Coaches)

# SEC Freshman of the Year

SEC Freshinan of the	real	Anthony Davis
DeMarcus Cousins	2010 (Coaches)	Doron Lamb
John Wall	2010 (AP)	Aaron Harrison
Terrence Jones	2011 (Coaches/AP)	Marcus Lee
Anthony Davis	2012 (Coaches/AP)	Julius Randle (MVP)
Nerlens Noel	2013 (Coaches/AP)	Willie Cauley-Stein
Julius Randle	2014 (Coaches/AP)	Andrew Harrison
Karl-Anthony Towns	2015 (Coaches/AP)	K. Towns (MVP)

### SEC Sixth Man of the Year

Darius Miller	2012 (Coaches
Kyle Wiltjer	2013 (Coaches)
Devin Booker	2015 (Coaches)

### All-SEC

AII-SEC	
D. Cousins (2010)	1st (Coaches/AP)
P. Patterson (2010)	1st (Coaches)/2nd (AP)
John Wall (2010)	1st (Coaches/AP)
Terrence Jones (2011)	1st (Coaches/AP)
Brandon Knight (2011)	1st (Coaches)/2nd (AP)
Anthony Davis (2012)	1st (Coaches/AP)
M. Kidd-Gilchrist (2012)	)1st (Coaches/AP)
Terrence Jones (2012)	2nd (Coaches/AP)
Doron Lamb (2012)	2nd (Coaches)
Nerlens Noel (2013)	1st (Coaches/AP)
Julius Randle (2014)	1st (Coaches/AP)
James Young (2014)	2nd (Coaches)
Devin Booker (2015)	2nd (Coaches)
W. Cauley-Stein (2015)	1st (Coaches/AP)
Aaron Harrison (2015)	2nd (Coaches/AP)
K. Towns (2015)	1st (Coaches/AP)

DeAndre Liggins Anthony Davis	
	2011
	2012
Michael Kidd-Gilchrist	2012
Nerlens Noel	2013
Willie Cauley-Stein	2013
Willie Cauley-Stein	2015
Coaches' All-SEC Fresh	nan Team
Eric Bledsoe	2010
DeMarcus Cousins	2010
John Wall	2010
Brandon Knight	2011
Terrence Jones	2011
Doron Lamb	2011
Anthony Davis	2012
Michael Kidd-Gilchrist	2012
Willie Cauley-Stein	2013
Archie Goodwin	2013
Nerlens Noel	2013
Alex Poythress	2013
Julius Randle	2014
James Young	2014
Devin Booker	2015
Trey Lyles	2015
Karl-Anthony Towns	2015
Tyler Ulis	2015
NCAA Final Four Team	
Anthony Davis (MVP)	2012
Michael Kidd-Gilchrist	2012
Doron Lamb	2012
Julius Randle	2014
Junus Nanuic	2014
James Young	2014
James Young	
James Young NCAA Regional Tourna	ment Hone
James Young NCAA Regional Tourna DeMarcus Cousins	ment Hono 2010
James Young <b>NCAA Regional Tourna</b> DeMarcus Cousins John Wall	<b>ment Hono</b> 2010 2010 2011
James Young NCAA Regional Tourna DeMarcus Cousins John Wall Josh Harrellson	<b>ment Hono</b> 2010 2010 2011
James Young NCAA Regional Tourna DeMarcus Cousins John Wall Josh Harrellson Brandon Knight (MVP)	ment Hond 2010 2010 2011 2011 2011 2011
James Young NCAA Regional Tourna DeMarcus Cousins John Wall Josh Harrellson Brandon Knight (MVP) DeAndre Liggins	ment Hond 2010 2010 2011 2011 2011 2011
James Young NCAA Regional Tourna DeMarcus Cousins John Wall Josh Harrellson Brandon Knight (MVP) DeAndre Liggins M. Kidd Gilchrist (MVP)	ment Hond 2010 2010 2011 2011 2011 2012
James Young NCAA Regional Tourna DeMarcus Cousins John Wall Josh Harrellson Brandon Knight (MVP) DeAndre Liggins M. Kidd Gilchrist (MVP) Anthony Davis	ment Hond 2010 2010 2011 2011 2011 2012 2012 201
James Young NCAA Regional Tourna DeMarcus Cousins John Wall Josh Harrellson Brandon Knight (MVP) DeAndre Liggins M. Kidd Gilchrist (MVP) Anthony Davis Doron Lamb	ment Hond 2010 2011 2011 2011 2011 2012 2012 201
James Young NCAA Regional Tourna DeMarcus Cousins John Wall Josh Harrellson Brandon Knight (MVP) DeAndre Liggins M. Kidd Gilchrist (MVP) Anthony Davis Doron Lamb Aaron Harrison	ment Hond 2010 2011 2011 2011 2011 2012 2012 201
James Young NCAA Regional Tourna DeMarcus Cousins John Wall Josh Harrellson Brandon Knight (MVP) DeAndre Liggins M. Kidd Gilchrist (MVP) Anthony Davis Doron Lamb Aaron Harrison Marcus Lee Julius Randle (MVP)	ment Hone 2010 2010 2011 2011 2011 2012 2012 201
James Young NCAA Regional Tourna DeMarcus Cousins John Wall Josh Harrellson Brandon Knight (MVP) DeAndre Liggins M. Kidd Gilchrist (MVP) Anthony Davis Doron Lamb Aaron Harrison Marcus Lee	ment Hond 2010 2010 2011 2011 2011 2012 2012 201

- 11. 12 Memphis, 2007-08 12 Memphis, 2002-03 12 UMass, 1992-93 14. 11 Memphis, 2003-04 15. 10 Memphis, 2001-02
- 10 UMass, 1993-94 10 Kentucky, 2010-11

### **Developing Talent**

John Calipari hasn't just signed the best talent in the country while he's been at Kentucky; he's been the best at developing that talent and getting it ready for the next level.

Of the 23 top-25 players Kentucky has signed prior to this season (according to Rivals), 19 were drafted and 16 were selected in the first round. Those draft numbers don't include Marcus Lee, Alex Poythress and Kyle Wiltjer, who are currently in college.

But that's only half the story. Calipari's players don't just make it to the pros; they're better prepared than anyone else. The proof is in the numbers.

Over the course of his career, Calipari's nearly 40 NBA pros have made approximately \$1.25 billion in NBA contracts alone, which doesn't include endoresement deals and overseas contracts.

### **Calipari's Draft Picks**

In 23 seasons as a head coach, John Calipari has coached 36 NBA Draft picks, including 25 first-round selections, with 14 of those going in the top 10. He's had four players draft No. 1 overall, twice as many as any other coach, and two or more players selected in eight consecutive NBA drafts, dating back to 2008 with Memphis.

PLAYER (SCHOOL)	ROUND	OVERALL	YEAR	
Eric Bledsoe (UK)	First	18th	2010	
Devin Booker (UK)	First	13th	2015	
Antonio Burks (MEM)	Second	36th	2004	
Marcus Camby (UMASS)	First	2nd	1996	
Rodney Carney (MEM)	First	16th	2006	
DeMarcus Cousins (UK)	First	5th	2010	
Willie Cauley-Stein (UK)	First	6th	2015	
Anthony Davis (UK)	First	1st	2012	
Joey Dorsey (MEM)	Second	33rd	2008	
Chris Douglas-Roberts (MEM)	Second	40th	2008	
Robert Dozier (MEM)	Second	60th	2009	
Tyreke Evans (MEM)	First	4th	2009	
Archie Goodwin (UK)	First	29th	2013	
Josh Harrellson (UK)	Second	45th	2011	
Andrew Harrison (UK)	First	44th	2015	
Dakari Johnson (UK)	First	48th	2015	
Terrence Jones (UK)	First	18th	2012	
Enes Kanter (UK)	First	3rd	2011	
Michael Kidd-Gilchrist (UK)	First	2nd	2012	
Brandon Knight (UK)	First	8th	2011	
Doron Lamb (UK)	Second	42nd	2012	
DeAndre Liggins (UK)	Second	53rd	2011	
Trey Lyles (UK)	First	12th	2015	
Darius Miller (UK)	Second	46th	2012	
Nerlens Noel (UK)	First	6th	2013	
Daniel Orton (UK)	First	29th	2010	
Patrick Patterson (UK)	First	14th	2010	
Julius Randle (UK)	First	7th	2014	
Lou Roe (UMASS)	Second	30th	1995	
Derrick Rose (MEM)	First	1st	2008	
Marquis Teague (UK)	First	29th	2012	
Karl-Anthony Towns (UK)	Fiirst	1st	2015	
Dajuan Wagner (MEM)	First	6th	2002	
John Wall (UK)	First	1st	2010	
Shawne Williams (MEM)	First	17th	2006	
James Young (UK)	First	17th	2014	



A "players-first" coach with a penchant for helping people reach their dreams, John Calipari, a Naismith Memorial Basketball Hall of Famer, has guided six teams to the Final Four, led one to a national championship and helped 38 players make it to the NBA during his 23-year college coaching career.

Calipari guided Kentucky to its eighth national championship and his first national title in 2012. In becoming only the second coach in NCAA history to lead three different schools to the Final Four, he has racked up over 600 victories, 16 NCAA Tournament appearances, six Final Fours and numerous national coach of the year honors.

In 2015, Coach Cal led college basketball's first ever 38-0 team, and became one of just three coaches to make four Final Fours in a five-year span. At the end of the season, Calipari became the 96th coach to join the Naismith Memorial Basketball Hall of Fame.

While building a program out of obscurity at Massachusetts, laying the foundation at Memphis and restoring luster at the sport's greatest program at Kentucky, he has totaled the second-most wins in NCAA history in the first 20 years of a college coaching career.

Quite honestly, though, Calipari's on-court success overshadows a much more significant picture.

In his goal to lead a players-first program, he has helped 38 players realize their dreams and guide them to the NBA, including a record five first-round draft picks in 2010. Two years later, six Wildcats heard their names called at the 2012 draft, the most in the two-round draft era. UK, with Calipari's help, would tie those six picks again in 2015, including a record-tying four lottery selections. His four No. 1 overall picks are twice as many as any other coach, and he's had 25 players drafted during his six years at Kentucky, including 19 first-round picks.

Much like he did at UMass, where his players graduated at nearly 80 percent, Calipari has stressed academics. Fifteen of his last 18 seniors at Memphis earned their bachelor's degrees, and all 14 players at UK who were eligible to graduate by the end of their senior years walked away with a diploma in hand, including three players who earned their degree in just three years. The Wildcats posted a 3.11 grade-point average for the 2014 fall semester, the seventh time in the last eight semesters they earned a 3.0 GPA or better.

His foundation, The Calipari Foundation, has raised millions of dollars to help the lives of those in need in the Commonwealth and across the country. In 2010, he used a telethon to raise more than \$1 million for victims of the devastating earthquake in Haiti, and he organized another one in 2012 for victims of Superstorm Sandy. A year after helping raise \$350,000 for charity during the inaugural UK alumni weekend, Calipari was the driving force behind the more than \$1 million that was donated to local and national organizations during the second annual alumni weekend, and then \$1.5 million in 2015.

Author of the New York Times Best Seller "Players First: Coaching from the Inside Out" and "Bounce Back: Overcoming Setbacks to Succeed in Business and in Life," Calipari is a master of communication and maximizing talent. He lives by the motto that "it's never a matter of how far you have fallen, but instead it's about how high you bounce back."



# **BIOGRAPHICAL INFORMATION**

Date of Birth: Feb. 10, 1959 | Wife: Ellen Children: Erin Sue, Megan Rae, Bradley Vincent

# Education

Clarion State (1982)

# Head Coaching Experience

University of Massachusetts (1989-96) New Jersey Nets (NBA) (1997-99) University of Memphis (2001-09) University of Kentucky (2010-present)

# **COACHING AWARDS**

- 2015 Naismith Memorial Basketball Hall of Fame Inductee
- 2015 AP National Coach of the Year
- 2015 Naismith National Coach of the Year
- 2015 NABC National Coach of the Year
- 2015 The Sporting News National Coach of the Year
- 2015 Adolph Rupp National Coach of the Year
- 2015 SEC Coach of the Year (AP/Coaches)
- 2015 USBWA District IV Coach of the Year
- 2012 Nell & John Wooden Coach of the Year Leadership Award
- 2012 Naismith National Coach of the Year Finalist
- 2012 SEC Coach of the Year (AP/Coaches)
- 2010 Adolph Rupp National Coach of the Year
- 2010 Naismith National Coach of the Year Finalist
- 2010 SEC Coach of the Year (AP)
- 2010 Sporting News SEC Coach of the Year
- 2010 Yahoo! Sports SEC Coach of the Year
- 2010 USBWA District IV Coach of the Year
- 2009 NABC National Co-Coach of the Year
- 2009 Sports Illustrated National Coach of the Year
- 2009 Phelan National Coach of the Year
- 2009 Iba National Coach of the Year Finalist
- 2009 C-USA Coach of the Year
- 2008 Naismith National Coach of the Year
- 2008 C-USA Coach of the Year
- 2008 Iba National Coach of the Year Finalist
- 2008 Phelan National Coach of the Year Finalist
- 2007 Phelan National Coach of the Year Finalist
- 2007 USBWA District IV Coach of the Year
- 2007 Basketball Times South Region Coach of the Year
- 2006 C-USA Coach of the Year
- 2004 NABC District 7 Coach of the Year
- 1996 Naismith National Coach of the Year
- 1996 NABC National Coach of the Year
- 1996 The Sporting News National Coach of the Year
- 1996 Atlantic 10 Coach of the Year
- 1995 Naismith National Coach of the Year Finalist
- 1994 Naismith National Coach of the Year Finalist
- 1994 Atlantic 10 Coach of the Year
- 1993 USBWA District I Coach of the Year
- 1993 Atlantic 10 Coach of the Year
- 1992 Eastern Basketball Coach of the Year

# NCAA DIVISION I ACTIVE WINNINGEST COACHES

(On-Court By Percentage - Min. 10 yrs. at Division I level)

COACH/TEAM	YRS.	PCT.
Mark Few/Gonzaga	16	.810
Roy Williams/UNC	27	.788
John Calipari/Kentucky	23	.781
Mike Krzyzewski/Duke	40	.767
Bo Ryan/Wisconsin	31	.764
	Mark Few/Gonzaga Roy Williams/UNC John Calipari/Kentucky Mike Krzyzewski/Duke	Mark Few/Gonzaga16Roy Williams/UNC27John Calipari/Kentucky23Mike Krzyzewski/Duke40

\*numbers going into the 2015-16 season

# SINCE 2005-06 ...

Since the 2005-06 season, John Calipari's on-court record ranks him as the winningest coach. Totals through Jan. 5.

	Соасн	RECORD	
1.	John Calipari	338-56	
2.	Bill Self	320-63	
3.	Mike Krzyzewski	310-66	
4.	Roy Williams	295-89	
5.	Mark Few	293-70	

# **MISCELLANEOUS ON-COURT RECORDS**

Overall Record:	646-181 (.781)
March/April Record:	139-40 (.781)
NCAA Record	
Record in Conference Games:	291-87 (.770)
Record in Conference Tournament	:

- Calipari owns the most single-season wins with 38, tying his own record (Memphis in '08 and UK in '12) in 2016 with 38 wins
- Calipari is one of two coaches (Roy Williams) in NCAA Division I history to have 400 or more wins in the first 16 years as a head coach. Calipari had 416 wins in his first 16 years
- Calipari is the winningest coach in NCAA Division I history for a five-year span with 173 victories (2008-12)
- Calipari is the first coach in NCAA Division I history to record five straight on-court 30-win seasons. Memphis hit the 30-win plateau from 2006-09
- Calipari is one of only two coaches (Rick Pitino) to lead three different schools to a Final Four
- Calipari is one of only three coaches (John Wooden, Mike Kzryzewski) to go to four Final Fours in five seasons
- Calipari started with a 54-0 record in Rupp Arena as head coach of the Wildcats
- Calipari has 25 players that have been chosen in the NBA Draft (19 first-round picks) over the last six seasons
- Calipari has more wins (327) in a 10-year period (2006-15) than any other coach in college basketball history

# **CAL IN CONFERENCE**

	CONFERENCE	Tournament	Conference
SEC COACHES	CHAMPIONSHIPS	Championships	Coach of the Year
Avery Johnson, Alabama	0	0	0
Mike Anderson, Arkansas	1	1	1
Bruce Pearl, Auburn	7	2	7
Michael White, Florida	3	0	2
Mark Fox, Georgia	4	0	3
John Calipari, Kentucky	13	12	9
Johnny Jones, LSU	1	2	0
Kim Anderson, Missouri	6	4	2
Andy Kennedy, Ole Miss	0	1	2
Ben Howland, Mississippi State	7	5	3
Frank Martin, South Carolina	0	0	1
Rick Barnes, Tennessee	3	1	5
Billy Kennedy, Texas A&M	4	2	3
Kevin Stallings, Vanderbilt	2	3	3
TOTALS	51	33	41

# **CALIPARI VS. ALL OPPONENTS**

Alabama 8-3
Albany 1-0
Arizona 1-1
Arizona State 0-1
Arkansas 7-6
Arkansas-Little Rock 3-0
Arkansas-Pine Bluff 1-0
Arkansas State 4-0
Auburn 8-0
Austin Peay6-1
Baylor 1-2
Belmont 2-0
Boise State 1-0
Boston University 7-1
Boston College 2-0
Bradley 1-0
Bucknell 1-0
Buffalo 2-0
BYU 1-0
Cal State Northridge 1-0
Central Conn. St 2-0
Charlotte
Chattanooga 2-0
Christian Brothers 2-0
Cincinnati 6-7
Cleveland State 3-0
Coastal Carolina 1-0
Colorado 1-1
Colorado State 1-1
Columbia 1-0
Connecticut 2-5
Coppin State 1-0
Cornell 1-0
Dartmouth 1-0
Dayton 1-0
Dayton 1-0 DePaul 4-2
Detroit 1-0
Drexel 2-0
Drexer 2-0 Duke 1-2
Duguesne 1-2
East Carolina
East Tennessee State 3-0
ů.
Fairfield 1-0
Florida 12-5
Florida State 1-1
Florida Tech 0-1
Fordham 5-0
Furman 1-0

George Mason 1-0
Georgetown 2-1
George Washington 8-9
Georgia 9-2
Georgia Tech 1-1
Gonzaga 4-0
Grand Canyon 1-0
Hampton 1-0
Hartford 2-0
Harvard 1-0
Holy Cross 4-1
Houston 17-3
Howard 1-0
Illinois 1-1
Illinois State 1-0
Indiana 3-1
Iowa0-1
Iowa State 2-0
Jackson State 2-0
Kansas 3-3
Kansas State 2-0
Keene State 1-0
Kentucky 2-4
Lafayette (Pa.) 1-0
Lamar 4-0
LaSalle 3-0
LIU-Brooklyn 1-0
Lipscomb 1-0
Long Beach State 1-0
Louisiana-Lafayette 2-0
Louisiana Tech 1-1
Louisville 14-6
LSU 8-2
Loyola 1-0
Lowell 2-1
Manhattan 2-0
Marist 2-0
Marshall 6-0
Marquette 3-1
Maryland 5-3
Massachusetts 1-0
Memphis 1-0
Miami (Fla.) 0-1
Miami (Ohio) 2-0
Michigan 1-0
Michigan State 1-1
Middle Tennessee 3-0
Mississippi 12-4
Mississippi State
Mississippi Valley St 1-0

Missouri 5-2
Montana State 1-0
Morehead State 2-0
Murray State 1-0
Nevada 1-0
New Hampshire 5-0
NJIT 1-0
New Mexico 1-0
New Orleans 1-0
North Carolina 5-2
North Carolina State 1-0
North Texas 1-0
Northeastern 2-1
Nothern Kentucky 1-0
Northwestern State 2-0
Notre Dame 2-1
Oakland 1-0
Ohio State 1-2
Oklahoma State 0-2
Old Dominion 2-0
Oral Roberts 1-0
Oregon State 1-0
Pennsylvania 3-0
Penn State 4-4
Pepperdine 1-0
Pittsburgh 2-1
Portland
Princeton 2-0
Providence 3-1
Purdue 2-1
Radford 1-0
Rhode Island 16-2
Rice 4-0
Richmond 1-0
Rider 1-0
Robert Morris 2-1
Rutgers 11-4
Saint Louis 4-3
Samford 3-0
Santa Clara 1-0
Savannah State 1-0
Seton Hall 1-0
Siena 4-0
SMU 8-0
South Carolina 10-2
South Connecticut 1-0
South Florida 1-0
S. Louisiana 1-0
3. LOUISIdIId 1-0

Southern Cal 3-0
Southern Miss 15-4
Southwest Texas St 1-0
St. Bonaventure 17-1
St. John's 1-0
St. Joseph's 15-5
St. Mary's 1-0
St. Peter's 1-0
Stanford 3-2
Syracuse 3-2
TCU 5-1
Temple 13-11
Tennessee 12-5
Tennessee Martin 4-0
Tennessee Tech 1-0
Texas 2-2
Texas A&M 4-1
Texas Arlington 3-0
Towson State 1-0
Tulane 15-0
Tulsa 11-1
UAB 14-3
UCF 6-0
UCLA 3-2
UNC Asheville 2-0
UNC Greensboro 1-0
UNC Wilmington 1-0
USF 9-1
Utah 1-1
UTEP 6-0
Vanderbilt 10-3
Vermont 2-0
Villanova 2-0
Virginia 0-1
Virginia Tech 2-0
Wake Forest 2-1
Washington 1-0
Western Kentucky 2-0
West Virginia 12-7
Wichita State 1-0
Winthrop 2-0
Wisconsin 1-1
Wisconsin-Milwaukee 1-0
Wofford 1-0
Wright State 1-0
Xavier
Yale 1-0
10

# **CALIPARI ERA SINGLE-GAME INDIVIDUAL RECORDS**

	T POINTS	Data
Pts. 35	Player vs. Opponent Terrence Jones vs. Auburn	Date 1-11-11
33	Jamal Murray vs. Ohio St.	12-19-15
32	Doron Lamb vs. Winthrop	12-22-10
30	Brandon Knight vs. W. Va.	3-19-11
29	Eric Bledsoe vs. ETSU	3-18-10
29	Terrence Jones vs. Oklahoma	11-22-10
29	Julius Randle vs. Belmont	12-21-13
28	Anthony Davis vs. Vanderbilt	2-25-12
28	Archie Goodwin vs. Morehead St.	11-21-12
28	Aaron Harrison vs. Robert Morris	11-17-13
27	DeMarcus Cousins at S. Carolina	1-26-10
27	DeMarcus Cousins vs. S. Houston	11-19-09
27	Anthony Davis vs. Arkansas	1-17-12
27	Terrence Jones at LSU	1-28-12
27	Terrence Jones vs. Notre Dame	12-8-10
27	Julius Randle vs. Michigan St.	11-12-13
26	Aaron Harrison vs. Ole Miss	1-6-15
26	Andrew Harrison vs. Tennessee	1-18-14
26	Brandon Knight at Arkansas	2-23-11
20 26	Skal Labissiere vs. Albany	11-14-15
20 26	Doron Lamb vs. Samford	12-20-11
26	Doron Lamb vs. Penn State	
	Kyle Wiltier at Ole Miss	11-19-11
26	kyle wiltjer at Ole Miss James Young vs. Miss. St.	1-29-13
26	5	1-8-14
26	James Young vs. UT Arlington	11-19-13
25	Eric Bledsoe at Florida	1-12-10
25	Terrence Jones at Vanderbilt	2-12-11
25	Terrence Jones vs. ETSU	11-12-10
25	Brandon Knight at Louisville	12-31-10
25	Julius Randle at Ole Miss Karl Towns vs. Notre Dame	2-18-14
25		3-28-15
25	John Wall vs. UConn	12-9-09
Active	: 33, Jamal Murray vs. Ohio St. (12-19-15)	
SEC:	35, Terrence Jones vs. Auburn (1-11-11)	
	, , , , ,	
	ason: 30, Brandon Knight vs. WVU (3-19-11)	
	ourney: 23, John Wall vs. Alabama (3-12-10)	
NCAA	Tourney: 30, Brandon Knight vs. WVU (3-19-11)	
	Arena: 35, Terrence Jones vs. Auburn (1-11-11)	
	e Road: 27, Terrence Jones vs. Auburn (1-11-11)	
	e Road: 27, Terrence Jones at LSU (1-28-12)	
On the SEC Ro	e Road: 27, Terrence Jones at LSU (1-28-12)	
On the SEC Ro	e Road:         27, Terrence Jones at LSU (1-28-12)           pad:         27, Terrence Jones at LSU (1-28-12)           d Opp.:         30, Brandon Knight vs. WVU (3-19-11)	
On the SEC Ro Ranke Freshr	Proad:         27, Terrence Jones at LSU (1-28-12)           pad:         27, Terrence Jones at LSU (1-28-12)           d Opp.:         30, Brandon Knight vs. WVU (3-19-11)           man:         35, Terrence Jones vs. Auburn (1-11-11)	
On the SEC Ro Ranke Freshr	Road:         27, Terrence Jones at LSU (1-28-12)           pad:         27, Terrence Jones at LSU (1-28-12)           d Opp.:         30, Brandon Knight vs. WVU (3-19-11)           man:         35, Terrence Jones vs. Auburn (1-11-11)           more:         27, Terrence Jones at LSU (1-28-12)	
On the SEC Ro Ranke Freshr Sopho Junior	Road:         27, Terrence Jones at LSU (1-28-12)           Jad:         27, Terrence Jones at LSU (1-28-12)           d Opp.         30, Brandon Knight vs. WVU (3-19-11)           man:         35, Terrence Jones vs. Auburn (1-11-11)           more:         27, Terrence Jones vs. Auburn (1-28-12)           :         24, Darius Miller vs. Florida (2-26-11)	
On the SEC Ro Ranke Freshr Sopho Junior Senior	Road:         27, Terrence Jones at LSU (1-28-12)           Dad:         27, Terrence Jones at LSU (1-28-12)           d Opp.:         30, Brandon Knight vs. WVU (3-19-11)           man:         35, Terrence Jones vs. Auburn (1-11-11)           more:         27, Terrence Jones at LSU (1-28-12)           :         24, Darius Miller vs. Florida (2-26-11)           :         24, Julius Mays vs. Missouri (2-23-13)	
On the SEC Ro Ranke Freshr Sopho Junior Senior Opene	Road:         27, Terrence Jones at LSU (1-28-12)           Dad:         27, Terrence Jones at LSU (1-28-12)           d Opp.         30, Brandon Knight vs. WVU (3-19-11)           man:         35, Terrence Jones vs. Auburn (1-11-11)           more:         27, Terrence Jones at LSU (1-28-12)           :         24, Darius Miller vs. Florida (2-26-11)           :         24, Julius Mays vs. Missouri (2-23-13)	
On the SEC Ro Ranke Freshr Sopho Junior Senior Opene SEC O	e Road:         27, Terrence Jones at LSU (1-28-12)           pad:         27, Terrence Jones at LSU (1-28-12)           d Opp.:         30, Brandon Knight vs. WVU (3-19-11)           man:         35, Terrence Jones at LSU (1-28-12)           errence Jones at LSU (1-28-12)         27, Terrence Jones at LSU (1-28-12)           errence Jones at LSU (1-28-12)         24, Darius Miller vs. Florida (2-26-11)           errence Jones vs. ErSU (11-12-10)         25, Terrence Jones vs. ErSU (11-12-10)	
On the SEC Ro Ranke Freshr Sopho Junior Senior Opene SEC Of ***In so	Proad:27, Terrence Jones at LSU (1-28-12)Dad:27, Terrence Jones at LSU (1-28-12)d Opp.:30, Brandon Knight vs. WVU (3-19-11)man:35, Terrence Jones vs. Auburn (1-11-11)more:27, Terrence Jones at LSU (1-28-12):24, Darius Miller vs. Florida (2-26-11):24, Julius Mays vs. Missouri (2-23-13)prener:25, Terrence Jones vs. ETSU (11-12-10)pener:26, Aaron Harrison vs. Ole Miss (1-6-15)pome cases, the most recent occurrence is listed	
On the SEC Ro Ranke Freshr Sopho Junior Senior Opene SEC O **In so MOS	a Road:       27, Terrence Jones at LSU (1-28-12)         bad:       27, Terrence Jones at LSU (1-28-12)         d Opp.:       30, Brandon Knight vs. WVU (3-19-11)         man:       35, Terrence Jones vs. Auburn (1-11-11)         more:       27, Terrence Jones at LSU (1-28-12)         :       24, Darius Miller vs. Florida (2-26-11)         ::       24, Julius Mays vs. Missouri (2-23-13)         ::       25, Terrence Jones vs. ETSU (11-12-10)         pener:       26, Aaron Harrison vs. Ole Miss (1-6-15)         orme cases, the most recent occurrence is listed         ST POINTS IN AN SEC GAME	Dete
On the SEC Ro Ranke Freshr Sopho Junior Senior Opene SEC Of **//n So MOS Pts.	Proad:       27, Terrence Jones at LSU (1-28-12)         pad:       27, Terrence Jones at LSU (1-28-12)         d Opp.:       30, Brandon Knight vs. WVU (3-19-11)         man:       35, Terrence Jones vs. Auburn (1-11-11)         more:       27, Terrence Jones at LSU (1-28-12)         :       24, Darius Miller vs. Florida (2-26-11)         ::       24, Julius Mays vs. Missouri (2-23-13)         ::       25, Terrence Jones vs. ETSU (11-12-10)         pener:       26, Aaron Harrison vs. Ole Miss (1-6-15)         or cases, the most recent occurrence is listed         ST POINTS IN AN SEC GAME         Player vs. Opponent	Date
On the SEC Ro Ranke Freshr Sopho Junior Senior Opene SEC Op **/In so <b>MOS</b> Pts. 35	a Road:       27, Terrence Jones at LSU (1-28-12)         ad:       27, Terrence Jones at LSU (1-28-12)         d Opp.:       30, Brandon Knight vs. WVU (3-19-11)         man:       35, Terrence Jones vs. Auburn (1-11-11)         imore:       27, Terrence Jones at LSU (1-28-12)         :       24, Darius Miller vs. Florida (2-26-11)         ::       24, Julius Mays vs. Missouri (2-23-13)         er:       25, Terrence Jones vs. ETSU (11-12-10)         pener:       26, Aaron Harrison vs. Ole Miss (1-6-15)         opener:       26, TPOINTS IN AN SEC GAME         Player vs. Opponent       Terrence Jones vs. Auburn	1-11-11
On the SEC Ro Ranke Freshr Sopho Junior Senior Opene SEC O **/n so MOS Pts. 35 28	Road: 27, Terrence Jones at LSU (1-28-12)     ad: 27, Terrence Jones at LSU (1-28-12)     d Opp.: 30, Brandon Knight vs. WVU (3-19-11)     man: 35, Terrence Jones vs. Auburn (1-11-11)     more: 27, Terrence Jones at LSU (1-28-12)     : 24, Darius Miller vs. Florida (2-26-11)     : 24, Julius Mays vs. Missouri (2-23-13)     er: 25, Terrence Jones vs. ETSU (11-12-10)     pener: 26, Aaron Harrison vs. Ole Miss (1-6-15)     one cases, the most recent occurrence is listed     ST POINTS IN AN SEC GAME     Player vs. Opponent     Terrence Jones vs. Auburn     Anthony Davis vs. Vanderbilt	1-11-11 2-25-12
On the SEC Ro Ranke Freshr Sopho Junior Senior Opene SEC Ol **//n si MOS Pts. 35 28 27	a Road:       27, Terrence Jones at LSU (1-28-12)         ad:       27, Terrence Jones at LSU (1-28-12)         d Opp.:       30, Brandon Knight vs. WVU (3-19-11)         man:       35, Terrence Jones vs. Auburn (1-11-11)         more:       27, Terrence Jones at LSU (1-28-12)         :       24, Darius Miller vs. Florida (2-26-11)         ::       24, Julius Mays vs. Missouri (2-23-13)         pener:       26, Aaron Harrison vs. Ole Miss (1-6-15)         pener:       26, Aaron Harrison vs. Ole Miss (1-6-15)         precases, the most recent occurrence is listed         ST POINTS IN AN SEC GAME         Player vs. Opponent         Terrence Jones vs. Auburn         Anthony Davis vs. Vanderbilt         DeMarcus Cousins at S. Carolina	1-11-11 2-25-12 1-26-10
On the SEC Ro Ranke Freshr Sopho Junior Senior Opene SEC Of **/n so MOS Pts. 35 28 27 27	a Road:       27, Terrence Jones at LSU (1-28-12)         bad:       27, Terrence Jones at LSU (1-28-12)         d Opp.:       30, Brandon Knight vs. WVU (3-19-11)         man:       35, Terrence Jones vs. Auburn (1-11-11)         more:       27, Terrence Jones at LSU (1-28-12)         :       24, Darius Miller vs. Florida (2-26-11)         ::       24, Julius Mays vs. Missouri (2-23-13)         ::       25, Terrence Jones vs. ETSU (11-12-10)         pener:       26, Aaron Harrison vs. Ole Miss (1-6-15)         pome cases, the most recent occurrence is listed         ST POINTS IN AN SEC GAME         Player vs. Opponent         Terrence Jones vs. Auburn         Anthony Davis vs. Vanderbilt         DeMarcus Cousins at S. Carolina         Anthony Davis vs. Arkansas	1-11-11 2-25-12 1-26-10 1-17-12
On the SEC Ro Ranke Freshr Sopho Junior Senior Opene SEC O **/n so MOS Pts. 35 28	a Road:       27, Terrence Jones at LSU (1-28-12)         ad:       27, Terrence Jones at LSU (1-28-12)         d Opp.:       30, Brandon Knight vs. WVU (3-19-11)         man:       35, Terrence Jones vs. Auburn (1-11-11)         more:       27, Terrence Jones at LSU (1-28-12)         :       24, Darius Miller vs. Florida (2-26-11)         ::       24, Julius Mays vs. Missouri (2-23-13)         pener:       26, Aaron Harrison vs. Ole Miss (1-6-15)         pener:       26, Aaron Harrison vs. Ole Miss (1-6-15)         precases, the most recent occurrence is listed         ST POINTS IN AN SEC GAME         Player vs. Opponent         Terrence Jones vs. Auburn         Anthony Davis vs. Vanderbilt         DeMarcus Cousins at S. Carolina	1-11-11 2-25-12 1-26-10
On the SEC Ro Ranke Freshr Sopho Junior Senior Opene SEC O **/n so MOS Pts. 35 28 27 27 27 27	a Road:       27, Terrence Jones at LSU (1-28-12)         bad:       27, Terrence Jones at LSU (1-28-12)         d Opp.:       30, Brandon Knight vs. WVU (3-19-11)         man:       35, Terrence Jones vs. Auburn (1-11-11)         more:       27, Terrence Jones at LSU (1-28-12)         :       24, Darius Miller vs. Florida (2-26-11)         ::       24, Julius Mays vs. Missouri (2-23-13)         ::       25, Terrence Jones vs. ETSU (11-12-10)         pener:       26, Aaron Harrison vs. Ole Miss (1-6-15)         pome cases, the most recent occurrence is listed         ST POINTS IN AN SEC GAME         Player vs. Opponent         Terrence Jones vs. Auburn         Anthony Davis vs. Vanderbilt         DeMarcus Cousins at S. Carolina         Anthony Davis vs. Arkansas	1-11-11 2-25-12 1-26-10 1-17-12
On the SEC Ro Ranke Freshr Sopho Junior Senior Opene SEC Of **//n so MOS Pts. 35 28 27 27 27 26	a Road:       27, Terrence Jones at LSU (1-28-12)         ad:       27, Terrence Jones at LSU (1-28-12)         d Opp.:       30, Brandon Knight vs. WVU (3-19-11)         man:       35, Terrence Jones vs. Auburn (1-11-11)         imore:       27, Terrence Jones at LSU (1-28-12)         :       24, Darius Miller vs. Florida (2-26-11)         ::       24, Julius Mays vs. Missouri (2-23-13)         ::       25, Terrence Jones vs. ETSU (11-12-10)         pener:       26, Aaron Harrison vs. Ole Miss (1-6-15)         ome cases, the most recent occurrence is listed         ST POINTS IN AN SEC GAME         Player vs. Opponent         Terrence Jones vs. Auburn         Anthony Davis vs. Arkansas         Terrence Jones vs. Atsours         Anthony Davis vs. Arkansas         Terrence Jones at LSU	1-11-11 2-25-12 1-26-10 1-17-12 1-28-12
On the SEC Ro Ranke Freshr Sopho Junior Senior Opene SEC O Pts. 35 28 27 27 27 27 26 26	a Road:       27, Terrence Jones at LSU (1-28-12)         ad:       27, Terrence Jones at LSU (1-28-12)         d Opp.:       30, Brandon Knight vs. WVU (3-19-11)         man:       35, Terrence Jones vs. Auburn (1-11-11)         more:       27, Terrence Jones at LSU (1-28-12)         :       24, Darius Miller vs. Florida (2-26-11)         ::       24, Julius Mays vs. Missouri (2-23-13)         er:       25, Terrence Jones vs. ETSU (11-12-10)         pener:       26, Aaron Harrison vs. Ole Miss (1-6-15)         obme cases, the most recent occurrence is listed         ET POINTS IN AN SEC GAME         Player vs. Opponent         Terrence Jones vs. Auburn         Anthony Davis vs. Vanderbilt         DeMarcus Cousins at S. Carolina         Anthony Davis vs. Arkansas         Terrence Jones at LSU         Aaron Harrison vs. Ole Miss	1-11-11 2-25-12 1-26-10 1-17-12 1-28-12 1-6-15
On the SEC Rc Ranke Freshr Sopho Junior Senior Opene SEC O Pts. 35 28 27 27 27 26 26 26 26	a Road:       27, Terrence Jones at LSU (1-28-12)         ad:       27, Terrence Jones at LSU (1-28-12)         d Opp.:       30, Brandon Knight vs. WVU (3-19-11)         man:       35, Terrence Jones vs. Auburn (1-11-11)         more:       27, Terrence Jones vs. Auburn (1-11-11)         more:       27, Terrence Jones vs. Koluburn (2-28-12)         :       24, Darius Miller vs. Florida (2-26-11)         ::       24, Julius Mays vs. Missouri (2-23-13)         pener:       26, Aaron Harrison vs. Ole Miss (1-6-15)         pener:       20, Boponent         Terrence Jones vs. Auburn       Anthony Davis vs. Vanderbilt         peMarcus Cousins at S. Carolina       Anthony Davis vs. Arkansas         Terrence Jones at LSU       Aaron Harrison vs. Ole Miss         Andrew Harrison vs. Cle Miss       Andrew Harrison vs. Tennessee         Brandon Knight at Arkansas       Brandon Knight at Arkansas	1-11-11 2-25-12 1-26-10 1-17-12 1-28-12 1-6-15 1-18-14
On the SEC Rc Ranke Freshr Sopho Junior Senior Opene SEC Ol ***In si Opene SEC 20 ***In si 27 27 27 27 26 26 26 26 26	<ul> <li>Road: 27, Terrence Jones at LSU (1-28-12)</li> <li>ad: 27, Terrence Jones at LSU (1-28-12)</li> <li>d Opp.: 30, Brandon Knight vs. WVU (3-19-11)</li> <li>man: 35, Terrence Jones vs. Auburn (1-11-11)</li> <li>more: 27, Terrence Jones at LSU (1-28-12)</li> <li>24, Darius Miller vs. Florida (2-26-11)</li> <li>24, Julius Mays vs. Missouri (2-23-13)</li> <li>ar: 25, Terrence Jones vs. ETSU (11-12-10)</li> <li>pener: 26, Aaron Harrison vs. Ole Miss (1-6-15)</li> <li>orme cases, the most recent occurrence is listed</li> <li>TPOINTS IN AN SEC GAME</li> <li>Player vs. Opponent</li> <li>Terrence Jones vs. Auburn</li> <li>Anthony Davis vs. Arkansas</li> <li>Terrence Jones at LSU</li> <li>Aaron Harrison vs. Ole Miss</li> <li>Andrew Harrison vs. Tennessee</li> <li>Brandon Knight at Arkansas</li> <li>Kyle Wiltjer at Ole Miss</li> </ul>	1-11-11 2-25-12 1-26-10 1-17-12 1-28-12 1-6-15 1-18-14 2-23-11 1-29-13
On the SEC Rc Ranke Freshr Sopho Senior Opene SEC O MOS Pts. 35 28 27 27 27 26 26 26 26 26 26 26	a Road:       27, Terrence Jones at LSU (1-28-12)         ad:       27, Terrence Jones at LSU (1-28-12)         d Opp.:       30, Brandon Knight vs. WVU (3-19-11)         man:       35, Terrence Jones vs. Auburn (1-11-11)         more:       27, Terrence Jones at LSU (1-28-12)         :       24, Darius Miller vs. Florida (2-26-11)         ::       24, Julius Mays vs. Missouri (2-23-13)         er:       25, Terrence Jones vs. ETSU (11-12-10)         pener:       26, Aaron Harrison vs. Ole Miss (1-6-15)         pome cases, the most recent occurrence is listed <b>TPOINTS IN AN SEC GAME</b> Player vs. Opponent         Terrence Jones vs. Auburn         Anthony Davis vs. Vanderbilt         DeMarcus Cousins at S. Carolina         Anthony Davis vs. Akansas         Terrence Jones at LSU         Aaron Harrison vs. Ole Miss         Andrew Harrison vs. Tennessee         Brandon Knight at Arkansas         Kyle Wiltjer at Ole Miss         James Young vs. Miss. State	$\begin{array}{c} 1-11-11\\ 2-25-12\\ 1-26-10\\ 1-17-12\\ 1-28-12\\ 1-6-15\\ 1-18-14\\ 2-23-11\\ 1-29-13\\ 1-8-14\\ \end{array}$
On the SEC Rc Ranke Freshr Sopho Junior Senior Openen SEC OQ **/In sc MOS Pts. 35 28 27 27 26 26 26 26 26 26 25	a Road:       27, Terrence Jones at LSU (1-28-12)         ad:       27, Terrence Jones at LSU (1-28-12)         d Opp.:       30, Brandon Knight vs. WVU (3-19-11)         man:       35, Terrence Jones at LSU (1-28-12)         :       24, Darius Miller vs. Florida (2-26-11)         :       24, Julius Mays vs. Missouri (2-23-13)         er:       25, Terrence Jones vs. ETSU (11-12-10)         pener:       26, Aaron Harrison vs. Ole Miss (1-6-15)         porne cases, the most recent occurrence is listed <b>Terrence Jones vs. ETSU (11-12-10)</b> pener:       26, Aaron Harrison vs. Ole Miss (1-6-15)         porne cases, the most recent occurrence is listed <b>Terrence Jones vs. Cayolina</b> Anthony Davis vs. Vanderbilt         DeMarcus Cousins at S. Carolina         Anthony Davis vs. Vanderbilt         DeMarcus Cousins at S. Carolina         Anthony Davis vs. Arkansas         Terrence Jones at LSU         Aaron Harrison vs. Ole Miss         Andrew Harrison vs. Tennessee         Brandon Knight at Arkansas         Kyle Wiltjer at Ole Miss         James Young vs. Miss. State         Eric Bledsoe at Florida	$\begin{array}{c} 1-11-11\\ 2-25-12\\ 1-26-10\\ 1-17-12\\ 1-28-12\\ 1-6-15\\ 1-18-14\\ 2-23-11\\ 1-29-13\\ 1-8-14\\ 1-12-10\\ \end{array}$
On the SEC Rc Ranke Freshr Sopho Junior Senior Opene SEC O **/In si MOS Pts. 335 28 27 27 27 26 26 26 26 26 26 225 25	<ul> <li>Road: 27, Terrence Jones at LSU (1-28-12)</li> <li>ad: 27, Terrence Jones at LSU (1-28-12)</li> <li>d Opp.: 30, Brandon Knight vs. WVU (3-19-11)</li> <li>man: 35, Terrence Jones vs. Auburn (1-11-11)</li> <li>more: 27, Terrence Jones at LSU (1-28-12)</li> <li>24, Darius Miller vs. Florida (2-26-11)</li> <li>24, Julius Mays vs. Missouri (2-23-13)</li> <li>er: 25, Terrence Jones vs. ETSU (11-12-10)</li> <li>pener: 26, Aaron Harrison vs. Ole Miss (1-6-15)</li> <li>pone cases, the most recent occurrence is listed</li> <li>ST POINTS IN AN SEC GAME</li> <li>Player vs. Opponent</li> <li>Terrence Jones vs. Auburn</li> <li>Anthony Davis vs. Vanderbilt</li> <li>DeMarcus Cousins at S. Carolina</li> <li>Anthony Davis vs. Arkansas</li> <li>Terrence Jones at LSU</li> <li>Aaron Harrison vs. Ole Miss</li> <li>Andrew Harrison vs. Tennessee</li> <li>Brandon Knight at Arkansas</li> <li>Kyle Wiltjer at Ole Miss</li> <li>James Young vs. Miss. State</li> <li>Eric Bledsoe at Florida</li> <li>Terrence Jones at Vanderbilt</li> </ul>	$\begin{array}{c} 1\text{-}11\text{-}11\\ 2\text{-}25\text{-}12\\ 1\text{-}26\text{-}10\\ 1\text{-}17\text{-}12\\ 1\text{-}28\text{-}12\\ 1\text{-}6\text{-}15\\ 1\text{-}18\text{-}14\\ 2\text{-}23\text{-}11\\ 1\text{-}29\text{-}13\\ 1\text{-}8\text{-}14\\ 1\text{-}12\text{-}10\\ 2\text{-}12\text{-}11\end{array}$
On the SEC Rc Ranke Freshr Sopho Junior Senior Opend SEC Ol Pts. 35 28 27 27 27 27 27 26 26 26 26 26 26 26 25 25 25	<ul> <li>Road: 27, Terrence Jones at LSU (1-28-12)</li> <li>ad: 27, Terrence Jones at LSU (1-28-12)</li> <li>d Opp.: 30, Brandon Knight vs. WVU (3-19-11)</li> <li>man: 35, Terrence Jones vs. Auburn (1-11-11)</li> <li>more: 27, Terrence Jones at LSU (1-28-12)</li> <li>24, Darius Miller vs. Florida (2-26-11)</li> <li>24, Julius Mays vs. Missouri (2-23-13)</li> <li>25, Terrence Jones vs. ETSU (11-12-10)</li> <li>pener: 26, Aaron Harrison vs. Ole Miss (1-6-15)</li> <li>ore cases, the most recent occurrence is listed</li> <li>TPOINTS IN AN SEC GAME</li> <li>Player vs. Opponent</li> <li>Terrence Jones vs. Auburn</li> <li>Anthony Davis vs. Arkansas</li> <li>Terrence Jones at LSU</li> <li>Aaron Harrison vs. Ole Miss</li> <li>Andrew Harrison vs. Tennessee</li> <li>Brandon Knight at Arkansas</li> <li>Kyle Wiltjer at Ole Miss</li> <li>James Young vs. Miss. State</li> <li>Eric Bledsoe at Florida</li> <li>Terrence Jones at Vanderbilt</li> <li>Julius Randle at Ole Miss</li> </ul>	$\begin{array}{c} 1-11-11\\ 2-25-12\\ 1-26-10\\ 1-17-12\\ 1-28-12\\ 1-6-15\\ 1-18-14\\ 2-23-11\\ 1-29-13\\ 1-8-14\\ 1-12-10\\ 2-12-11\\ 2-18-14\\ \end{array}$
On the SEC Rc Ranke Freshr Sopho Junior Senior Opene SEC O[ **/n sc MOS Pts. 35 28 27 27 27 27 26 26 26 26 26 26 26 26 22 25 22 5 25 22 5 26	<ul> <li>Road: 27, Terrence Jones at LSU (1-28-12)</li> <li>ad: 27, Terrence Jones at LSU (1-28-12)</li> <li>d Opp.: 30, Brandon Knight vs. WVU (3-19-11)</li> <li>man: 35, Terrence Jones vs. Auburn (1-11-11)</li> <li>more: 27, Terrence Jones at LSU (1-28-12)</li> <li>: 24, Darius Miller vs. Florida (2-26-11)</li> <li>: 24, Julius Mays vs. Missouri (2-23-13)</li> <li>er: 25, Terrence Jones vs. ETSU (11-12-10)</li> <li>pener: 26, Aaron Harrison vs. Ole Miss (1-6-15)</li> <li>obme cases, the most recent occurrence is listed</li> </ul> <b>TPOINTS IN AN SEC GAME Player vs. Opponent</b> Terrence Jones vs. Auburn Anthony Davis vs. Vanderbilt DeMarcus Cousins at S. Carolina Anthony Davis vs. Arkansas Terrence Jones vs. Cle Miss Andrew Harrison vs. Ole Miss Andrew Harrison vs. Tennessee Brandon Knight at Arkansas Kyle Wiltjer at Ole Miss James Young vs. Miss. State Eric Bledsoe at Florida Terrence Jones at Florida Terrence Jones at Vanderbilt Julius Randle at Ole Miss James Young vs. Miss. State	$\begin{array}{c} 1-11-11\\ 2-25-12\\ 1-26-10\\ 1-17-12\\ 1-28-12\\ 1-6-15\\ 1-18-14\\ 2-23-11\\ 1-29-13\\ 1-8-14\\ 1-12-10\\ 2-12-11\\ 2-18-14\\ 1-8-14\\ 1-8-14\\ \end{array}$
On the SEC RR Ranke Freshr Sopho Junior Senion Opene SEC OJ **/In si SEC OJ **/In si 35 28 27 27 26 26 26 26 26 26 26 25 25 25 25	<ul> <li>Road: 27, Terrence Jones at LSU (1-28-12)</li> <li>ad: 27, Terrence Jones at LSU (1-28-12)</li> <li>d Opp.: 30, Brandon Knight vs. WVU (3-19-11)</li> <li>man: 35, Terrence Jones vs. Auburn (1-11-11)</li> <li>more: 27, Terrence Jones at LSU (1-28-12)</li> <li>24, Darius Miller vs. Florida (2-26-11)</li> <li>24, Julius Mays vs. Missouri (2-23-13)</li> <li>er: 25, Terrence Jones vs. ETSU (11-12-10)</li> <li>pener: 26, Aaron Harrison vs. Ole Miss (1-6-15)</li> <li>pome cases, the most recent occurrence is listed</li> </ul> <b>TPOINTS IN AN SEC GAME Player vs. Opponent</b> Terrence Jones vs. Auburn Anthony Davis vs. Vanderbilt DeMarcus Cousins at S. Carolina Anthony Davis vs. Arkansas Terrence Jones at LSU Aaron Harrison vs. Ole Miss Andrew Harrison vs. Ole Miss Andrew Harrison vs. Miss. State Eric Bledsoe at Florida Terrence Joneg at Vanderbilt Julius Randle at Ole Miss James Young vs. Miss. State Eric Bledsoe at Florida Terrence Joneg at Vanderbilt Julius Randle at Ole Miss James Young vs. Miss. State Eric Bledsoe at Florida Terrence Jones at Vanderbilt Julius Randle at Ole Miss James Young vs. Miss. State Eric Bledsoe at Florida	$\begin{array}{c} 1-11-11\\ 2-25-12\\ 1-26-10\\ 1-17-12\\ 1-28-12\\ 1-6-15\\ 1-18-14\\ 2-23-11\\ 1-29-13\\ 1-8-14\\ 1-12-10\\ 2-12-11\\ 2-18-14\\ 1-8-14\\ 1-8-14\\ 1-8-14\\ 1-8-14\\ 1-8-14\\ 1-8-14\\ 1-12-10\\ \end{array}$
On the SEC Rc Ranke Freshr Sopho Junior Opene Senior Opene SEC Ol **/n si SEC Ol **/n si 35 28 27 27 27 26 26 26 26 26 26 25 25 25 25 25 25 25	<ul> <li>Road: 27, Terrence Jones at LSU (1-28-12)</li> <li>ad: 27, Terrence Jones at LSU (1-28-12)</li> <li>d Opp.: 30, Brandon Knight vs. WVU (3-19-11)</li> <li>man: 35, Terrence Jones vs. Auburn (1-11-11)</li> <li>more: 27, Terrence Jones at LSU (1-28-12)</li> <li>24, Darius Miller vs. Florida (2-26-11)</li> <li>24, Julius Mays vs. Missouri (2-23-13)</li> <li>er: 25, Terrence Jones vs. ETSU (11-12-10)</li> <li>pener: 26, Aaron Harrison vs. Ole Miss (1-6-15)</li> <li>ome cases, the most recent occurrence is listed</li> </ul> <b>TPOINTS IN AN SEC GAME Player vs. Opponent Terrence</b> Jones vs. Auburn Anthony Davis vs. Vanderbilt DeMarcus Cousins at S. Carolina Anthony Davis vs. Arkansas Terrence Jones at LSU Aaron Harrison vs. Ole Miss Andrew Harrison vs. Tennessee Brandon Knight at Arkansas Kyle Wiltjer at Ole Miss James Young vs. Miss. State Eric Bledsoe at Florida Terrence Jones at Vanderbilt Julius Randle at Ole Miss James Young vs. Miss. State Eric Bledsoe at Vanderbilt Julius Randle at Ole Miss James Young vs. Miss. State Eric Bledsoe at Vanderbilt Julius Randle at Ole Miss James Young vs. Miss. State Eric Bledsoe at Florida Terrence Jones at Vanderbilt Julius Randle at Ole Miss James Young vs. Miss. State Eric Bledsoe at Vanderbilt Julius Randle at Ole Miss James Young vs. Miss. State Eric Bledsoe at Vanderbilt Julius Randle at Ole Miss James Young vs. Miss. State Eric Bledsoe at Florida Terrence Jones at Vanderbilt Julius Randle at Ole Miss James Young vs. Miss. State Eric Bledsoe at Florida Terrence Jones at Vanderbilt Julius Randle at Ole Miss James Young vs. Miss. State Eric Bledsoe at Florida Terrence Jones at Vanderbilt Julius Randle at Ole Miss James Young vs. Miss. State Eric Bledsoe at Flor	$\begin{array}{c} 1-11-11\\ 2-25-12\\ 1-26-10\\ 1-17-12\\ 1-28-12\\ 1-6-15\\ 1-18-14\\ 2-23-11\\ 1-29-13\\ 1-8-14\\ 1-12-10\\ 2-12-11\\ 2-18-14\\ 1-8-14\\ 1-8-14\\ 1-12-10\\ 2-12-11\\ \end{array}$
On the SEC RR Ranke Freshr Sopho Junior Senion Opene SEC OJ **/In si SEC OJ **/In si 35 28 27 27 26 26 26 26 26 26 26 25 25 25 25	<ul> <li>Road: 27, Terrence Jones at LSU (1-28-12)</li> <li>ad: 27, Terrence Jones at LSU (1-28-12)</li> <li>d Opp.: 30, Brandon Knight vs. WVU (3-19-11)</li> <li>man: 35, Terrence Jones vs. Auburn (1-11-11)</li> <li>more: 27, Terrence Jones at LSU (1-28-12)</li> <li>24, Darius Miller vs. Florida (2-26-11)</li> <li>24, Julius Mays vs. Missouri (2-23-13)</li> <li>er: 25, Terrence Jones vs. ETSU (11-12-10)</li> <li>pener: 26, Aaron Harrison vs. Ole Miss (1-6-15)</li> <li>pome cases, the most recent occurrence is listed</li> </ul> <b>TPOINTS IN AN SEC GAME Player vs. Opponent</b> Terrence Jones vs. Auburn Anthony Davis vs. Vanderbilt DeMarcus Cousins at S. Carolina Anthony Davis vs. Arkansas Terrence Jones at LSU Aaron Harrison vs. Ole Miss Andrew Harrison vs. Ole Miss Andrew Harrison vs. Miss. State Eric Bledsoe at Florida Terrence Joneg at Vanderbilt Julius Randle at Ole Miss James Young vs. Miss. State Eric Bledsoe at Florida Terrence Joneg at Vanderbilt Julius Randle at Ole Miss James Young vs. Miss. State Eric Bledsoe at Florida Terrence Jones at Vanderbilt Julius Randle at Ole Miss James Young vs. Miss. State Eric Bledsoe at Florida	$\begin{array}{c} 1-11-11\\ 2-25-12\\ 1-26-10\\ 1-17-12\\ 1-28-12\\ 1-6-15\\ 1-18-14\\ 2-23-11\\ 1-29-13\\ 1-8-14\\ 1-12-10\\ 2-12-11\\ 2-18-14\\ 1-8-14\\ 1-8-14\\ 1-8-14\\ 1-8-14\\ 1-8-14\\ 1-8-14\\ 1-12-10\\ \end{array}$
On the SEC RR Ranke Freshr Sopho Junior Senion Opene SEC O **/In so Pts. 35 28 27 27 27 26 26 26 26 26 26 26 25 25 25 25 25	<ul> <li>Road: 27, Terrence Jones at LSU (1-28-12)</li> <li>ad: 27, Terrence Jones at LSU (1-28-12)</li> <li>d Opp.: 30, Brandon Knight vs. WVU (3-19-11)</li> <li>man: 35, Terrence Jones vs. Auburn (1-11-11)</li> <li>more: 27, Terrence Jones at LSU (1-28-12)</li> <li>: 24, Darius Miller vs. Florida (2-26-11)</li> <li>: 24, Julius Mays vs. Missouri (2-23-13)</li> <li>er: 25, Terrence Jones vs. ETSU (11-12-10)</li> <li>pener: 26, Aaron Harrison vs. Ole Miss (1-6-15)</li> <li>obme cases, the most recent occurrence is listed</li> </ul> <b>TPOINTS IN AN SEC GAME Player vs. Opponent</b> Terrence Jones vs. Auburn Anthony Davis vs. Vanderbilt DeMarcus Cousins at S. Carolina Anthony Davis vs. Vanderbilt DeMarcus Cousins at S. Carolina Anthony Davis vs. Tenessee Brandon Knight at Arkansas Kyle Wiltjer at Ole Miss James Young vs. Miss. State Eric Bledsoe at Florida Terrence Jones at Vanderbilt Julius Randle at Ole Miss James Young vs. Miss. State Eric Bledsoe at Florida Terrence Jones at Vanderbilt Julius Randle at Ole Miss James Young vs. Miss. State Eric Bledsoe at Florida Terrence Jones at Vanderbilt Julius Randle at Ole Miss James Young vs. Miss. State Eric Bledsoe at Florida Terrence Jones at Vanderbilt Julius Randle at Ole Miss James Young vs. Miss. State Eric Bledsoe at Florida Terrence Jones at Vanderbilt Julius Randle at Ole Miss James Young vs. Miss. State Eric Bledsoe at Florida Terrence Jones at Vanderbilt Julius Randle at Ole Miss James Young vs. Miss. State Eric Bledsoe at Florida Terrence Jones at Vanderbilt Julius Randle at Ole Miss James Young vs. Miss. State Eric Bledsoe at Florida Terrence Jones at Vanderbilt Julius Randle at Ole Miss James Young vs. Miss. State Eric Bledsoe at Florida Terrence Jones	$\begin{array}{c} 1-11-11\\ 2-25-12\\ 1-26-10\\ 1-17-12\\ 1-28-12\\ 1-6-15\\ 1-18-14\\ 2-23-11\\ 1-29-13\\ 1-8-14\\ 1-12-10\\ 2-12-11\\ 2-18-14\\ 1-8-14\\ 1-8-14\\ 1-12-10\\ 2-12-11\\ \end{array}$
On the SEC Rearkee Freshr Sopho Junior Senior Opene SEC OJ **/In so SEC OJ **/In so Pts. 35 28 27 27 26 26 26 26 26 26 26 26 25 25 25 25 25 25 25 25 25	<ul> <li>Road: 27, Terrence Jones at LSU (1-28-12)</li> <li>ad: 27, Terrence Jones at LSU (1-28-12)</li> <li>d Opp.: 30, Brandon Knight vs. WVU (3-19-11)</li> <li>man: 35, Terrence Jones vs. Auburn (1-11-11)</li> <li>more: 27, Terrence Jones at LSU (1-28-12)</li> <li>: 24, Darius Miller vs. Florida (2-26-11)</li> <li>: 24, Julius Mays vs. Missouri (2-23-13)</li> <li>er: 25, Terrence Jones vs. ETSU (11-12-10)</li> <li>pener: 26, Aaron Harrison vs. Ole Miss (1-6-15)</li> <li>opener: 26, Aaron Harrison vs. Ole Miss (1-6-15)</li> <li>opener: 26, Aaron Harrison vs. Ole Miss (1-6-15)</li> <li>opener: 27, Terrence Jones vs. Auburn</li> <li>Anthony Davis vs. Vanderbilt</li> <li>DeMarcus Cousins at S. Carolina</li> <li>Anthony Davis vs. Arkansas</li> <li>Terrence Jones at LSU</li> <li>Aaron Harrison vs. Ole Miss</li> <li>Andrew Harrison vs. Tennessee</li> <li>Brandon Knight at Arkansas</li> <li>Kyle Wiltjer at Ole Miss</li> <li>James Young vs. Miss. State</li> <li>Eric Bledsoe at Florida</li> <li>Terrence Jones at Vanderbilt</li> <li>Julius Randle at Ole Miss</li> <li>James Young vs. Miss. State</li> <li>Eric Bledsoe at Florida</li> <li>Terrence Jones at Vanderbilt</li> <li>Julius Randle at Ole Miss</li> <li>James Young vs. Miss. State</li> <li>Eric Bledsoe at Florida</li> <li>Terrence Jones at Vanderbilt</li> <li>Julius Randle at Ole Miss</li> <li>James Young vs. Miss. State</li> <li>Eric Bledsoe at Florida</li> <li>Terrence Jones at Vanderbilt</li> <li>Julius Randle at Ole Miss</li> </ul>	$\begin{array}{c} 1-11-11\\ 2-25-12\\ 1-26-10\\ 1-17-12\\ 1-28-12\\ 1-6-15\\ 1-18-14\\ 2-23-11\\ 1-29-13\\ 1-8-14\\ 1-12-10\\ 2-12-11\\ 2-18-14\\ 1-8-14\\ 1-8-14\\ 1-12-10\\ 2-12-11\\ 2-18-14\\ 1-8-14\\ 1-12-10\\ 2-12-11\\ 2-18-14\\ \end{array}$
On the SEC Re Ranke Freshr Sopho Junior Opene Senior Opene SEC O Pets. 35 28 27 27 26 26 26 26 26 26 26 26 25 25 25 25 25 25 25 25 25 25 25 25 25	<ul> <li>Road: 27, Terrence Jones at LSU (1-28-12)</li> <li>ad: 27, Terrence Jones at LSU (1-28-12)</li> <li>d Opp.: 30, Brandon Knight vs. WVU (3-19-11)</li> <li>man: 35, Terrence Jones vs. Auburn (1-11-11)</li> <li>more: 27, Terrence Jones at LSU (1-28-12)</li> <li>24, Darius Miller vs. Florida (2-26-11)</li> <li>24, Julius Mays vs. Missouri (2-23-13)</li> <li>er: 25, Terrence Jones vs. ETSU (11-12-10)</li> <li>pener: 26, Aaron Harrison vs. Ole Miss (1-6-15)</li> <li>pome cases, the most recent occurrence is listed</li> </ul> <b>TPOINTS IN AN SEC GAME Player vs. Opponent</b> Terrence Jones vs. Carolina Anthony Davis vs. Vanderbilt DeMarcus Cousins at S. Carolina Anthony Davis vs. Vanderbilt DeMarcus Cousins at S. Carolina Anthony Davis vs. Jennessee Brandon Knight at Arkansas Kyle Wiltjer at Ole Miss James Young vs. Miss. State Eric Bledsoe at Florida Terrence Jones at Vanderbilt Julius Randle at Ole Miss James Young vs. Miss. State Eric Bledsoe at Florida Terrence Jones at Vanderbilt Julius Randle at Ole Miss James Young vs. Miss. State Eric Bledsoe at Florida Terrence Jones at Vanderbilt Julius Randle at Ole Miss James Young vs. Miss. State Eric Bledsoe at Florida Terrence Jones at Vanderbilt Julius Randle at Ole Miss James Young vs. Miss. State Eric Bledsoe at Florida Terrence Jones at Vanderbilt Julius Randle at Ole Miss James Young vs. Miss. State Eric Bledsoe at Florida Terrence Jones at Vanderbilt Julius Randle at Ole Miss ST <b>POINTS IN A HALF Player vs. Opponent</b>	1-11-11 2-25-12 1-26-10 1-17-12 1-28-12 1-6-15 1-18-14 2-23-11 1-29-13 1-8-14 1-12-10 2-12-11 2-18-14 1-8-14 1-8-14 1-8-14 1-8-14 2-18-14 2-12-11 2-18-14 <b>Date</b>
On the SEC Rc Reake Freshr Sopho Junior Opene Senior Opene Sec Ol **/In si MOSS Pts. 235 228 27 27 27 26 26 26 26 26 26 26 25 25 25 25 25 25 25 25 25 25 25 25 25	Proad:       27, Terrence Jones at LSU (1-28-12)         ad:       27, Terrence Jones at LSU (1-28-12)         d Opp.:       30, Brandon Knight vs. WVU (3-19-11)         man:       35, Terrence Jones at LSU (1-28-12)         :       24, Darius Miller vs. Florida (2-26-11)         ::       24, Julius Mays vs. Missouri (2-23-13)         ::       24, Julius Mays vs. Missouri (2-23-13)         ::       25, Terrence Jones vs. ETSU (11-12-10)         pener:       26, Aaron Harrison vs. Ole Miss (1-6-15)         opme cases, the most recent occurrence is listed         ST POINTS IN AN SEC GAME         Player vs. Opponent         Terrence Jones vs. Auburn         Anthony Davis vs. Vanderbilt         DeMarcus Cousins at S. Carolina         Anthony Davis vs. Arkansas         Terrence Jones at LSU         Aaron Harrison vs. Ole Miss         Andrew Harrison vs. Tennessee         Brandon Knight at Arkansas         Kyle Wiltjer at Ole Miss         James Young vs. Miss. State         Eric Bledsoe at Florida         Terrence Jones at Vanderbilt         Julius Randle at Ole Miss         James Young vs. Miss. State         Eric Bledsoe at Florida         Terrence Jones at Vanderbilt         Julius Randle a	1-11-11 2-25-12 1-26-10 1-17-12 1-28-12 1-6-15 1-18-14 2-23-11 1-29-13 1-8-14 1-29-13 1-8-14 1-12-10 2-12-11 2-18-14 1-8-14 1-12-10 2-12-11 2-18-14 <b>Date</b> 12-19-15
On the SEC RR Rankee Freshr Sopho Junior Opene SEC O **In so <b>MOS</b> Pts. 35 28 27 27 27 26 26 26 26 26 26 26 25 25 25 25 25 25 25 25 25 25 25 25 25	<ul> <li>Road: 27, Terrence Jones at LSU (1-28-12)</li> <li>ad: 27, Terrence Jones at LSU (1-28-12)</li> <li>d Opp.: 30, Brandon Knight vs. WVU (3-19-11)</li> <li>man: 35, Terrence Jones vs. Auburn (1-11-11)</li> <li>more: 27, Terrence Jones at LSU (1-28-12)</li> <li>24, Darius Miller vs. Florida (2-26-11)</li> <li>24, Julius Mays vs. Missouri (2-23-13)</li> <li>ar: 25, Terrence Jones vs. ETSU (11-12-10)</li> <li>pener: 26, Aaron Harrison vs. Ole Miss (1-6-15)</li> <li>ome cases, the most recent occurrence is listed</li> <li>TPOINTS IN AN SEC GAME</li> <li>Player vs. Opponent</li> <li>Terrence Jones vs. Auburn</li> <li>Anthony Davis vs. Vanderbilt</li> <li>DeMarcus Cousins at S. Carolina</li> <li>Anthony Davis vs. Arkansas</li> <li>Terrence Jones at LSU</li> <li>Aaron Harrison vs. Ole Miss</li> <li>Andrew Harrison vs. Tennessee</li> <li>Brandon Knight at Arkansas</li> <li>Kyle Wiltjer at Ole Miss</li> <li>James Young vs. Miss. State</li> <li>Eric Bledsoe at Florida</li> <li>Terrence Jones at Vanderbilt</li> <li>Julius Randle at Ole Miss</li> <li>James Young vs. Miss. State</li> <li>Eric Bledsoe at Florida</li> <li>Terrence Jones at Vanderbilt</li> <li>Julius Randle at Ole Miss</li> <li>James Young vs. Miss. State</li> <li>Eric Bledsoe at Florida</li> <li>Terrence Jones at Vanderbilt</li> <li>Julius Randle at Ole Miss</li> <li>James Young vs. Miss. State</li> <li>Eric Bledsoe at Florida</li> <li>Terrence Jones at Vanderbilt</li> <li>Julius Randle at Ole Miss</li> <li>James Young vs. Miss. State</li> <li>Eric Bledsoe at Florida</li> <li>Terrence Jones at Vanderbilt</li> <li>Julius Randle at Ole Miss</li> <li>Mand Murray' vs. Ohio State</li> <li>Julius Randle at Ole Miss</li> </ul>	1-11-11 2-25-12 1-26-10 1-17-12 1-28-12 1-6-15 1-18-14 2-23-11 1-29-13 1-8-14 1-12-10 2-12-11 2-18-14 1-8-14 1-12-10 2-12-11 2-18-14 <b>Date</b> 12-19-15 11-12-13
On the SEC RR Rankee Freshr Sopho Junior Senion Opene SEC O V **/n so Pts. 35 28 27 27 27 26 26 26 26 26 26 26 26 26 26 26 25 25 25 25 25 25 25 25 25 25 25 25 25	<ul> <li>Road: 27, Terrence Jones at LSU (1-28-12)</li> <li>ad: 27, Terrence Jones at LSU (1-28-12)</li> <li>d Opp.: 30, Brandon Knight vs. WVU (3-19-11)</li> <li>man: 35, Terrence Jones vs. Auburn (1-11-11)</li> <li>more: 27, Terrence Jones at LSU (1-28-12)</li> <li>24, Darius Miller vs. Florida (2-26-11)</li> <li>24, Julius Mays vs. Missouri (2-23-13)</li> <li>er: 25, Terrence Jones vs. ETSU (11-12-10)</li> <li>pener: 26, Aaron Harrison vs. Ole Miss (1-6-15)</li> <li>opener: 26, Aaron Harrison vs. Ole Miss (1-6-15)</li> <li>opener: 26, Aaron Harrison vs. Ole Miss (1-6-15)</li> <li>opener: 27, Terrence Jones vs. Auburn</li> <li>Anthony Davis vs. Vanderbilt</li> <li>DeMarcus Cousins at S. Carolina</li> <li>Anthony Davis vs. Vanderbilt</li> <li>DeMarcus Cousins at LSU</li> <li>Aaron Harrison vs. Ole Miss</li> <li>Andrew Harrison vs. Tennessee</li> <li>Brandon Knight at Arkansas</li> <li>Kyle Wiltjer at Ole Miss</li> <li>James Young vs. Miss. State</li> <li>Eric Bledsoe at Florida</li> <li>Terrence Jones at Vanderbilt</li> <li>Julius Randle at Ole Miss</li> <li>James Young vs. Miss. State</li> <li>Eric Bledsoe at Florida</li> <li>Terrence Jones at Vanderbilt</li> <li>Julius Randle at Ole Miss</li> <li>James Young vs. Miss. State</li> <li>Eric Bledsoe at Florida</li> <li>Terrence Jones at Vanderbilt</li> <li>Julius Randle at Ole Miss</li> <li>James Young vs. Miss. State</li> <li>Eric Bledsoe at Florida</li> <li>Terrence Jones at Vanderbilt</li> <li>Julius Randle at Ole Miss</li> <li>James Young vs. Miss. State</li> <li>Eric Bledsoe's vs. Mich. State</li> <li>Eric Bledsoe's vs. Morehead St.</li> </ul>	1-11-11 2-25-12 1-26-10 1-17-12 1-28-12 1-6-15 1-18-14 2-23-11 1-29-13 1-8-14 1-12-10 2-12-11 2-18-14 1-8-14 1-12-10 2-12-11 2-18-14 <b>Date</b> <b>12-19-15</b> 11-12-13 11-13-09
On the SEC Rearkee Freshr Sopho Junior Senion Opene SEC OJ SEC OJ Pts. 35 28 27 27 27 26 26 26 26 26 26 26 26 26 26 25 25 25 25 25 25 25 25 25 25 25 25 25	<ul> <li>Road: 27, Terrence Jones at LSU (1-28-12)</li> <li>ad: 27, Terrence Jones at LSU (1-28-12)</li> <li>d Opp.: 30, Brandon Knight vs. WVU (3-19-11)</li> <li>man: 35, Terrence Jones vs. Auburn (1-11-11)</li> <li>more: 27, Terrence Jones at LSU (1-28-12)</li> <li>24, Darius Miller vs. Florida (2-26-11)</li> <li>24, Julius Mays vs. Missouri (2-23-13)</li> <li>er: 25, Terrence Jones vs. ETSU (11-12-10)</li> <li>pener: 26, Aaron Harrison vs. Ole Miss (1-6-15)</li> <li>opener: 26, Aaron Harrison vs. Ole Miss (1-6-15)</li> <li>opener: 26, Aaron Harrison vs. Ole Miss (1-6-15)</li> <li>opener: 27, Terrence Jones at LSU (1-28-12)</li> <li>Terrence Jones vs. Auburn</li> <li>Anthony Davis vs. Vanderbilt</li> <li>DeMarcus Cousins at S. Carolina</li> <li>Anthony Davis vs. Vanderbilt</li> <li>DeMarcus Cousins at LSU</li> <li>Aaron Harrison vs. Ole Miss</li> <li>Andrew Harrison vs. Tennessee</li> <li>Brandon Knight at Arkansas</li> <li>Kyle Wiltjer at Ole Miss</li> <li>James Young vs. Miss. State</li> <li>Eric Bledsoe at Florida</li> <li>Terrence Jones at Vanderbilt</li> <li>Julius Randle at Ole Miss</li> <li>James Young vs. Miss. State</li> <li>Eric Bledsoe at Florida</li> <li>Terrence Jones at Vanderbilt</li> <li>Julius Randle at Ole Miss</li> <li>ST POINTS IN A HALF</li> <li>Player vs. Opponent</li> </ul>	1-11-11 2-25-12 1-26-10 1-17-12 1-28-12 1-6-15 1-18-14 2-23-11 1-29-13 1-8-14 1-12-10 2-12-11 2-18-14 1-8-14 1-8-14 1-8-14 1-8-14 1-8-14 1-12-10 2-12-11 2-18-14 <b>Date</b> <b>12-19-15</b> 11-12-13 11-13-09 1-11-11
On the SEC Rc Ranke Sapho Junior Senion Opene Seco Pets. 35 28 27 27 27 26 26 26 26 26 26 26 26 26 26 26 26 25 25 25 25 25 25 25 25 25 25 22 26 26 26 26 26 26 26 27 27 26 26 26 26 26 27 27 27 26 26 26 27 27 27 26 26 26 26 26 26 27 27 27 26 26 26 26 26 26 27 27 27 26 26 26 26 27 27 27 26 26 26 26 26 27 27 27 26 26 26 26 26 26 27 27 27 26 26 26 26 26 26 26 26 26 26 26 26 26	Proad:       27, Terrence Jones at LSU (1-28-12)         ad:       27, Terrence Jones at LSU (1-28-12)         d Opp.:       30, Brandon Knight vs. WVU (3-19-11)         man:       35, Terrence Jones at LSU (1-28-12)         :       24, Darius Miller vs. Florida (2-26-11)         ::       24, Julius Mays vs. Missouri (2-23-13)         er:       25, Terrence Jones vs. ETSU (1-12-10)         pener:       26, Aaron Harrison vs. Ole Miss (1-6-15)         opner cases, the most recent occurrence is listed <b>Terrence Jones vs. ETSU (1-12-10)</b> pener:       26, Aaron Harrison vs. Ole Miss (1-6-15) <b>Terrence Jones vs. Cayonent Terrence Jones vs. Cayonent Terrence Jones vs. Cayonent Terrence Jones vs. Auburn</b> Anthony Davis vs. Vanderbilt         DeMarcus Cousins at S. Carolina         Anthony Davis vs. Vanderbilt         DeMarcus Cousins at S. Carolina         Anthony Davis vs. Vanderbilt         DeMarcus Cousins at S. Carolina         Anthony Davis vs. Arkansas         Terrence Jones at LSU         Aaron Harrison vs. Tennessee         Brandon Knight at Arkansas </td <td>1-11-11 2-25-12 1-26-10 1-17-12 1-28-12 1-6-15 1-18-14 2-23-11 1-29-13 1-8-14 1-12-10 2-12-11 2-18-14 1-8-14 1-12-10 2-12-11 2-18-14 <b>Date</b> <b>12-19-15</b> 11-12-13 11-13-09</td>	1-11-11 2-25-12 1-26-10 1-17-12 1-28-12 1-6-15 1-18-14 2-23-11 1-29-13 1-8-14 1-12-10 2-12-11 2-18-14 1-8-14 1-12-10 2-12-11 2-18-14 <b>Date</b> <b>12-19-15</b> 11-12-13 11-13-09
On the SEC Rc Ranke Sapho Junior Senion Opene Seco Pets. 35 28 27 27 27 26 26 26 26 26 26 26 26 26 26 26 26 25 25 25 25 25 25 25 25 25 25 22 26 26 26 26 26 26 26 27 27 26 26 26 26 26 27 27 27 26 26 26 27 27 27 26 26 26 26 26 26 27 27 27 26 26 26 26 26 26 27 27 27 26 26 26 26 27 27 27 26 26 26 26 26 27 27 27 26 26 26 26 26 26 27 27 27 26 26 26 26 26 26 26 26 26 26 26 26 26	<ul> <li>Road: 27, Terrence Jones at LSU (1-28-12)</li> <li>ad: 27, Terrence Jones at LSU (1-28-12)</li> <li>d Opp.: 30, Brandon Knight vs. WVU (3-19-11)</li> <li>man: 35, Terrence Jones vs. Auburn (1-11-11)</li> <li>more: 27, Terrence Jones at LSU (1-28-12)</li> <li>24, Darius Miller vs. Florida (2-26-11)</li> <li>24, Julius Mays vs. Missouri (2-23-13)</li> <li>er: 25, Terrence Jones vs. ETSU (11-12-10)</li> <li>pener: 26, Aaron Harrison vs. Ole Miss (1-6-15)</li> <li>opener: 26, Aaron Harrison vs. Ole Miss (1-6-15)</li> <li>opener: 26, Aaron Harrison vs. Ole Miss (1-6-15)</li> <li>opener: 27, Terrence Jones at LSU (1-28-12)</li> <li>Terrence Jones vs. Auburn</li> <li>Anthony Davis vs. Vanderbilt</li> <li>DeMarcus Cousins at S. Carolina</li> <li>Anthony Davis vs. Vanderbilt</li> <li>DeMarcus Cousins at LSU</li> <li>Aaron Harrison vs. Ole Miss</li> <li>Andrew Harrison vs. Tennessee</li> <li>Brandon Knight at Arkansas</li> <li>Kyle Wiltjer at Ole Miss</li> <li>James Young vs. Miss. State</li> <li>Eric Bledsoe at Florida</li> <li>Terrence Jones at Vanderbilt</li> <li>Julius Randle at Ole Miss</li> <li>James Young vs. Miss. State</li> <li>Eric Bledsoe at Florida</li> <li>Terrence Jones at Vanderbilt</li> <li>Julius Randle at Ole Miss</li> <li>ST POINTS IN A HALF</li> <li>Player vs. Opponent</li> </ul>	1-11-11 2-25-12 1-26-10 1-17-12 1-28-12 1-6-15 1-18-14 2-23-11 1-29-13 1-8-14 1-12-10 2-12-11 2-18-14 1-8-14 1-8-14 1-8-14 1-8-14 1-8-14 1-12-10 2-12-11 2-18-14 <b>Date</b> <b>12-19-15</b> 11-12-13 11-13-09 1-11-11
On the SEC RR Rankee Freshr Sopho Junior Openeos SEC Ol **/In So Description SEC OL **/In Secription SEC OL **/IN Secr	Proad:       27, Terrence Jones at LSU (1-28-12)         ad:       27, Terrence Jones at LSU (1-28-12)         d Opp.:       30, Brandon Knight vs. WVU (3-19-11)         man:       35, Terrence Jones at LSU (1-28-12)         :       24, Darius Miller vs. Florida (2-26-11)         ::       24, Julius Mays vs. Missouri (2-23-13)         er:       25, Terrence Jones vs. ETSU (1-12-10)         pener:       26, Aaron Harrison vs. Ole Miss (1-6-15)         opner cases, the most recent occurrence is listed <b>Terrence Jones vs. ETSU (1-12-10)</b> pener:       26, Aaron Harrison vs. Ole Miss (1-6-15) <b>Terrence Jones vs. Cayonent Terrence Jones vs. Cayonent Terrence Jones vs. Cayonent Terrence Jones vs. Auburn</b> Anthony Davis vs. Vanderbilt         DeMarcus Cousins at S. Carolina         Anthony Davis vs. Vanderbilt         DeMarcus Cousins at S. Carolina         Anthony Davis vs. Vanderbilt         DeMarcus Cousins at S. Carolina         Anthony Davis vs. Arkansas         Terrence Jones at LSU         Aaron Harrison vs. Tennessee         Brandon Knight at Arkansas </td <td>1-11-11 2-25-12 1-26-10 1-17-12 1-28-12 1-6-15 1-18-14 2-23-11 1-29-13 1-8-14 1-12-10 2-12-11 2-18-14 1-8-14 1-8-14 1-8-14 1-8-14 1-12-10 2-12-11 2-18-14 <b>Date</b> <b>12-19-15</b> 11-12-13 11-13-09 1-11-11 11-30-09</td>	1-11-11 2-25-12 1-26-10 1-17-12 1-28-12 1-6-15 1-18-14 2-23-11 1-29-13 1-8-14 1-12-10 2-12-11 2-18-14 1-8-14 1-8-14 1-8-14 1-8-14 1-12-10 2-12-11 2-18-14 <b>Date</b> <b>12-19-15</b> 11-12-13 11-13-09 1-11-11 11-30-09
On the SEC RR Ranke Freshr Sopho Junior Senior Opene SEC O **/In so MOS Pts. 35 28 27 27 27 27 27 26 26 26 26 26 26 26 26 25 25 25 25 25 25 25 25 25 25 25 25 25	<ul> <li>Road: 27, Terrence Jones at LSU (1-28-12)</li> <li>ad: 27, Terrence Jones at LSU (1-28-12)</li> <li>d Opp.: 30, Brandon Knight vs. WVU (3-19-11)</li> <li>man: 35, Terrence Jones vs. Auburn (1-11-11)</li> <li>more: 27, Terrence Jones at LSU (1-28-12)</li> <li>24, Darius Miller vs. Florida (2-26-11)</li> <li>24, Julius Mays vs. Missouri (2-23-13)</li> <li>ar: 25, Terrence Jones vs. ETSU (11-12-10)</li> <li>pener: 26, Aaron Harrison vs. Ole Miss (1-6-15)</li> <li>ome cases, the most recent occurrence is listed</li> <li><b>TPOINTS IN AN SEC GAME</b></li> <li>Player vs. Opponent</li> <li>Terrence Jones vs. Auburn</li> <li>Anthony Davis vs. Vanderbilt</li> <li>DeMarcus Cousins at S. Carolina</li> <li>Anthony Davis vs. Arkansas</li> <li>Terrence Jones at LSU</li> <li>Aaron Harrison vs. Ole Miss</li> <li>Andrew Harrison vs. Tennessee</li> <li>Brandon Knight at Arkansas</li> <li>Kyle Wiltjer at Ole Miss</li> <li>James Young vs. Miss. State</li> <li>Eric Bledsoe at Florida</li> <li>Terrence Jones at Vanderbilt</li> <li>Julius Randle at Ole Miss</li> <li>James Young vs. Miss. State</li> <li>Eric Bledsoe at Florida</li> <li>Terrence Jones at Vanderbilt</li> <li>Julius Randle at Ole Miss</li> <li>James Young vs. Miss. State</li> <li>Eric Bledsoe at Florida</li> <li>Terrence Jones at Vanderbilt</li> <li>Julius Randle at Ole Miss</li> <li>James Young vs. Miss. State</li> <li>Eric Bledsoe at Florida</li> <li>Terrence Jones at Vanderbilt</li> <li>Julius Randle at Ole Miss</li> <li>James Young vs. Miss. State</li> <li>Eric Bledsoe at Florida</li> <li>Terrence Jones' vs. Auburn</li> <li>DetMarcus Cousins' vs. Abuvn</li> <li>DeMarcus Cousins' vs. Abuvn</li> <li>DeMarcus Cousins' vs. Abuvn</li> <li>DeMarcus Cousins' vs. Abuvn</li> <li>DeMarcus Cousins' vs. Abuvn</li> </ul>	1-11-11 2-25-12 1-26-10 1-17-12 1-28-12 1-6-15 1-18-14 2-23-11 1-29-13 1-8-14 1-12-10 2-12-11 2-18-14 1-8-14 1-12-10 2-12-11 2-18-14 <b>Date</b> <b>Date</b> <b>12-19-15</b> 11-12-13 11-13-09 1-11-11 11-30-09 1-8-11 12-29-12
On the SEC Reake Freshr Sopho Junior Senion Opene SEC OJ SEC OJ Pts. 35 28 27 27 27 26 26 26 26 26 26 26 26 26 26 26 25 25 25 25 25 25 25 25 25 25 25 25 25	<ul> <li>Road: 27, Terrence Jones at LSU (1-28-12)</li> <li>ad: 27, Terrence Jones at LSU (1-28-12)</li> <li>d Opp.: 30, Brandon Knight vs. WVU (3-19-11)</li> <li>man: 35, Terrence Jones vs. Auburn (1-11-11)</li> <li>more: 27, Terrence Jones at LSU (1-28-12)</li> <li>24, Darius Miller vs. Florida (2-26-11)</li> <li>24, Julius Mays vs. Missouri (2-23-13)</li> <li>er: 25, Terrence Jones vs. ETSU (11-12-10)</li> <li>pener: 26, Aaron Harrison vs. Ole Miss (1-6-15)</li> <li>opener: 26, Aaron Harrison vs. Ole Miss (1-6-15)</li> <li>opener: 26, Aaron Harrison vs. Ole Miss (1-6-15)</li> <li>opener: 2000 State</li> <li>Player vs. Opponent</li> <li>Terrence Jones vs. Auburn</li> <li>Anthony Davis vs. Vanderbilt</li> <li>DeMarcus Cousins at S. Carolina</li> <li>Anthony Davis vs. Vanderbilt</li> <li>DeMarcus Cousins at S. Carolina</li> <li>Anthony Davis vs. Arkansas</li> <li>Terrence Jones at LSU</li> <li>Aaron Harrison vs. Ole Miss</li> <li>Andrew Harrison vs. Tennessee</li> <li>Brandon Knight at Arkansas</li> <li>Kyle Wiltjer at Ole Miss</li> <li>James Young vs. Miss. State</li> <li>Eric Bledsoe at Florida</li> <li>Terrence Jones at Vanderbilt</li> <li>Julius Randle at Ole Miss</li> <li>James Young vs. Miss. State</li> <li>Eric Bledsoe at Florida</li> <li>Terrence Jones at Vanderbilt</li> <li>Julius Randle at Ole Miss</li> <li>ST POINTS IN A HALF</li> <li>Player vs. Opponent</li> <li>Jamal Murray<sup>2</sup> vs. Ohio State</li> <li>Julius Randle at Ole Miss</li> <li>ST POINTS IN A HALF</li> <li>Player vs. Opponent</li> <li>Jamel Murray<sup>2</sup> vs. Ohio State</li> <li>Julius Randle at Ole Miss</li> <li>State</li> <li>Eric Bledsoe<sup>2</sup> vs. Auburn</li> <li>DeMarcus Cousins<sup>2</sup> vs. Asheville</li> <li>Terrence Jones<sup>2</sup> vs. Asheville</li> <li>Terrence Jones<sup>2</sup> vs. Asheville</li> <li>Archie Godwin<sup>2</sup> at Louisville</li> <li>Archie Godwin<sup>2</sup> at Louisville</li></ul>	1-11-11 2-25-12 1-26-10 1-17-12 1-28-12 1-6-15 1-18-14 2-23-11 1-29-13 1-8-14 1-12-10 2-12-11 2-18-14 1-8-14 1-8-14 1-8-14 1-12-10 2-12-11 2-18-14 <b>Date</b> <b>12-19-15</b> 11-12-13 11-13-09 1-11-11 11-30-09 1-8-11 12-29-12 11-17-13
On the SEC Reake Ranke Sapho Junior Senion Opene Sec O Pets. 35 28 27 27 26 26 26 26 26 26 26 26 26 26 26 26 26	<ul> <li>Road: 27, Terrence Jones at LSU (1-28-12)</li> <li>ad: 27, Terrence Jones at LSU (1-28-12)</li> <li>d Opp.: 30, Brandon Knight vs. WVU (3-19-11)</li> <li>man: 35, Terrence Jones at LSU (1-28-12)</li> <li>24, Darius Miller vs. Florida (2-26-11)</li> <li>24, Julius Mays vs. Missouri (2-23-13)</li> <li>er: 25, Terrence Jones vs. ETSU (11-12-10)</li> <li>pener: 26, Aaron Harrison vs. Ole Miss (1-6-15)</li> <li>opme cases, the most recent occurrence is listed</li> <li>TPOINTS IN AN SEC GAME</li> <li>Player vs. Opponent</li> <li>Terrence Jones vs. Case (1-6-15)</li> <li>Demarce Jones vs. Case (1-6-15)</li> <li>Demarce Jones vs. Case (1-6-15)</li> <li>Demarce Jones vs. Auburn</li> <li>Anthony Davis vs. Vanderbilt</li> <li>DeMarcus Cousins at S. Carolina</li> <li>Anthony Davis vs. Vanderbilt</li> <li>DeMarcus Cousins at S. Carolina</li> <li>Anthony Davis vs. Vanderbilt</li> <li>DeMarcus Cousins at S. Carolina</li> <li>Anthony Davis vs. Arkansas</li> <li>Terrence Jones at LSU</li> <li>Aaron Harrison vs. Cennessee</li> <li>Brandon Knight at Arkansas</li> <li>Kyle Wiltjer at Ole Miss</li> <li>James Young vs. Miss. State</li> <li>Eric Bledsoe at Florida</li> <li>Terrence Jones at Vanderbilt</li> <li>Julius Randle at Ole Miss</li> <li>James Young vs. Miss. State</li> <li>Eric Bledsoe at Florida</li> <li>Terrence Jones at Vanderbilt</li> <li>Julius Randle at Ole Miss</li> <li>ST POINTS IN A HALF</li> <li>Player vs. Opponent</li> <li>Jamal Murray<sup>2</sup> vs. Ohio State</li> <li>Julius Randle<sup>2</sup> vs. Mich. State</li> <li>Eric Bledsoe<sup>2</sup> vs. Mohenead St.</li> <li>Terrence Jones<sup>2</sup> vs. Asheville</li> <li>Terrence Jones<sup>2</sup> vs. Asheville</li> <li>Terrence Jones<sup>2</sup> vs. Asheville</li> <li>Terrence Jones<sup>2</sup> at Georgia</li> <li>Archie Goodwin<sup>2</sup> at Louisville</li> <li>Aaron Harrison<sup>1</sup> vs. R. Morris</li> <li>John Wall<sup>2</sup> vs. UConn</li> </ul>	1-11-11 2-25-12 1-26-10 1-17-12 1-28-12 1-6-15 1-18-14 2-23-11 1-29-13 1-8-14 1-12-10 2-12-11 2-18-14 1-8-14 1-8-14 1-8-14 1-8-14 1-8-14 1-8-14 1-8-14 1-8-14 1-8-14 1-8-14 1-8-14 1-12-10 2-12-11 2-18-14 <b>Date</b> <b>Date</b> <b>12-19-15</b> 11-12-13 11-13-09 1-8-11 12-29-12 11-17-13 12-9-09
On the SEC RR Rankee Freshr Sopho Junior Openeos SEC Ol **/In Sc Openeos SEC Ol **/In Sc Openeos 227 237 237 237 237 237 237 237 237 237	<ul> <li>Road: 27, Terrence Jones at LSU (1-28-12)</li> <li>ad: 27, Terrence Jones at LSU (1-28-12)</li> <li>d Opp.: 30, Brandon Knight vs. WVU (3-19-11)</li> <li>man: 35, Terrence Jones vs. Auburn (1-11-11)</li> <li>more: 27, Terrence Jones at LSU (1-28-12)</li> <li>24, Darius Miller vs. Florida (2-26-11)</li> <li>24, Julius Mays vs. Missouri (2-23-13)</li> <li>ar: 25, Terrence Jones vs. ETSU (11-12-10)</li> <li>pener: 26, Aaron Harrison vs. Ole Miss (1-6-15)</li> <li>ome cases, the most recent occurrence is listed</li> <li>TPOINTS IN AN SEC GAME</li> <li>Player vs. Opponent</li> <li>Terrence Jones vs. Auburn</li> <li>Anthony Davis vs. Vanderbilt</li> <li>DeMarcus Cousins at S. Carolina</li> <li>Anthony Davis vs. Arkansas</li> <li>Terrence Jones at LSU</li> <li>Aaron Harrison vs. Ole Miss</li> <li>Andrew Harrison vs. Tennessee</li> <li>Brandon Knight at Arkansas</li> <li>Kyle Wiltjer at Ole Miss</li> <li>James Young vs. Miss. State</li> <li>Eric Bledsoe at Florida</li> <li>Terrence Jones at Vanderbilt</li> <li>Julius Randle at Ole Miss</li> <li>James Young vs. Miss. State</li> <li>Eric Bledsoe at Florida</li> <li>Terrence Jones at Vanderbilt</li> <li>Julius Randle at Ole Miss</li> <li>James Young vs. Miss. State</li> <li>Eric Bledsoe at Florida</li> <li>Terrence Jones at Vanderbilt</li> <li>Julius Randle at Ole Miss</li> <li>James Young vs. Miss. State</li> <li>Eric Bledsoe at Florida</li> <li>Terrence Jones at Vanderbilt</li> <li>Julius Randle? vs. Moho State</li> <li>Julius Randle? vs. Abhor State</li> <li>Eric Bledsoe? vs. Abburn</li> <li>DeMarcus Cousins? vs. Asheville</li> <li>Terrence Jones? at Georgia</li> <li>Archie Goodwin? at Louisville</li> <li>Aaron Harrison 'vs. R. Morris</li> <li>John Wall? vs. Uconn</li> <li>DeMarcus Cousins? vs. Sam Houston</li> </ul>	1-11-11 2-25-12 1-26-10 1-17-12 1-28-12 1-6-15 1-18-14 2-23-11 1-29-13 1-8-14 1-29-13 1-8-14 1-12-10 2-12-11 2-18-14 1-8-14 1-8-14 1-8-14 1-12-10 2-12-11 2-18-14 <b>Date</b> <b>12-19-15</b> 11-12-13 11-13-09 1-8-11 12-29-12 11-17-13 12-9-09 11-19-09
On the SEC RR Rankee Freshr Sopho Junior Senior Opene SEC O **/In so Pts. 35 28 27 27 27 26 26 26 26 26 26 26 26 26 26 26 26 27 27 27 27 27 26 26 26 26 26 26 25 25 25 25 25 25 25 22 27 27 27 26 26 26 26 26 26 26 26 26 26 27 27 27 27 27 26 26 26 26 26 26 26 26 27 27 27 27 27 26 26 26 26 26 26 26 25 25 25 25 25 25 25 25 25 25 25 25 25	<ul> <li>Road: 27, Terrence Jones at LSU (1-28-12)</li> <li>ad: 27, Terrence Jones at LSU (1-28-12)</li> <li>d Opp.: 30, Brandon Knight vs. WVU (3-19-11)</li> <li>man: 35, Terrence Jones vs. Auburn (1-11-11)</li> <li>more: 27, Terrence Jones at LSU (1-28-12)</li> <li>24, Darius Miller vs. Florida (2-26-11)</li> <li>24, Julius Mays vs. Missouri (2-23-13)</li> <li>er: 25, Terrence Jones vs. ETSU (11-12-10)</li> <li>pener: 26, Aaron Harrison vs. Ole Miss (1-6-15)</li> <li>opener: 26, Aaron Harrison vs. Ole Miss (1-6-15)</li> <li>opener: 26, Aaron Harrison vs. Ole Miss (1-6-15)</li> <li>opener: 27, Terrence Jones vs. Auburn</li> <li>Anthony Davis vs. Vanderbilt</li> <li>DeMarcus Cousins at S. Carolina</li> <li>Anthony Davis vs. Arkansas</li> <li>Terrence Jones vs. Carolina</li> <li>Anthony Davis vs. Vanderbilt</li> <li>DeMarcus Cousins at S. Carolina</li> <li>Anthony Davis vs. Arkansas</li> <li>Terrence Jones at LSU</li> <li>Aaron Harrison vs. Ole Miss</li> <li>Andrew Harrison vs. Tennessee</li> <li>Brandon Knight at Arkansas</li> <li>Kyle Wiltjer at Ole Miss</li> <li>James Young vs. Miss. State</li> <li>Eric Bledsoe at Florida</li> <li>Terrence Jones at Vanderbilt</li> <li>Julius Randle at Ole Miss</li> <li>James Young vs. Miss. State</li> <li>Eric Bledsoe at Florida</li> <li>Terrence Jones at Vanderbilt</li> <li>Julius Randle at Ole Miss</li> <li>ST POINTS IN A HALF</li> <li>Player vs. Opponent</li> <li>Jamal Murray<sup>2</sup> vs. Ohio State</li> <li>Julius Randle<sup>2</sup> vs. Morehead St.</li> <li>Terrence Jones<sup>2</sup> vs. Auburn</li> <li>DeMarcus Cousins<sup>2</sup> vs. Asheville</li> <li>Terrence Jones<sup>2</sup> vs. Asheville</li> <li>Terrence Jones<sup>3</sup> vs. Asheville</li> <li>Terrence Jones<sup>3</sup> vs. Asheville</li> <li>Archie Goodwin<sup>2</sup> at Louisville</li> <li>Archie Goodwin<sup>2</sup> at Louisville</li> <li>Archie Goodwin<sup>2</sup> vs. Looisville</li> </ul>	1-11-11 2-25-12 1-26-10 1-17-12 1-28-12 1-6-15 1-18-14 2-23-11 1-29-13 1-8-14 1-29-13 1-8-14 1-2-10 2-12-11 2-18-14 1-8-14 1-8-14 1-12-10 2-12-11 2-18-14 <b>Date</b> <b>12-19-15</b> 11-12-13 11-13-09 1-11-11 11-30-09 1-8-11 12-29-12 11-17-13 12-9-09 11-19-09 12-31-11
On the SEC RR Ranke Freshr Sopho Junior Senion Opene SEC O **/In so Pts. 35 28 27 27 27 26 26 26 26 26 26 26 25 25 25 25 25	<ul> <li>Road: 27, Terrence Jones at LSU (1-28-12)</li> <li>ad: 27, Terrence Jones at LSU (1-28-12)</li> <li>d Opp.: 30, Brandon Knight vs. WVU (3-19-11)</li> <li>man: 35, Terrence Jones vs. Auburn (1-11-11)</li> <li>more: 27, Terrence Jones at LSU (1-28-12)</li> <li>24, Darius Miller vs. Florida (2-26-11)</li> <li>24, Julius Mays vs. Missouri (2-23-13)</li> <li>ar: 25, Terrence Jones vs. ETSU (11-12-10)</li> <li>pener: 26, Aaron Harrison vs. Ole Miss (1-6-15)</li> <li>ome cases, the most recent occurrence is listed</li> <li>TPOINTS IN AN SEC GAME</li> <li>Player vs. Opponent</li> <li>Terrence Jones vs. Auburn</li> <li>Anthony Davis vs. Vanderbilt</li> <li>DeMarcus Cousins at S. Carolina</li> <li>Anthony Davis vs. Arkansas</li> <li>Terrence Jones at LSU</li> <li>Aaron Harrison vs. Ole Miss</li> <li>Andrew Harrison vs. Tennessee</li> <li>Brandon Knight at Arkansas</li> <li>Kyle Wiltjer at Ole Miss</li> <li>James Young vs. Miss. State</li> <li>Eric Bledsoe at Florida</li> <li>Terrence Jones at Vanderbilt</li> <li>Julius Randle at Ole Miss</li> <li>James Young vs. Miss. State</li> <li>Eric Bledsoe at Florida</li> <li>Terrence Jones at Vanderbilt</li> <li>Julius Randle at Ole Miss</li> <li>James Young vs. Miss. State</li> <li>Eric Bledsoe at Florida</li> <li>Terrence Jones at Vanderbilt</li> <li>Julius Randle at Ole Miss</li> <li>James Young vs. Miss. State</li> <li>Eric Bledsoe at Florida</li> <li>Terrence Jones at Vanderbilt</li> <li>Julius Randle? vs. Moho State</li> <li>Julius Randle? vs. Abhor State</li> <li>Eric Bledsoe? vs. Abburn</li> <li>DeMarcus Cousins? vs. Asheville</li> <li>Terrence Jones? at Georgia</li> <li>Archie Goodwin? at Louisville</li> <li>Aaron Harrison 'vs. R. Morris</li> <li>John Wall? vs. Uconn</li> <li>DeMarcus Cousins? vs. Sam Houston</li> </ul>	1-11-11 2-25-12 1-26-10 1-17-12 1-28-12 1-6-15 1-18-14 2-23-11 1-29-13 1-8-14 1-29-13 1-8-14 1-12-10 2-12-11 2-18-14 1-8-14 1-8-14 1-8-14 1-12-10 2-12-11 2-18-14 <b>Date</b> <b>12-19-15</b> 11-12-13 11-13-09 1-8-11 12-29-12 11-17-13 12-9-09 11-19-09

18	Aaron Harrison <sup>2</sup> vs. Belmont	12-21-13
18	Aaron Harrison <sup>2</sup> at Florida	2-7-15
18	Skal Labissiere <sup>1</sup> vs. Albany	11-14-15
18	Kyle Wiltjer <sup>2</sup> vs. Loyola	12-22-11
	<sup>1</sup> - First Half; <sup>2</sup> - Second Half	
MOS	T POINTS OFF THE BENCH	
Pts.	Player vs. Opponent	Date
35	Terrence Jones vs. Auburn	1-11-11
32	Doron Lamb vs. Winthrop	12-22-10
26	Kyle Wiltjer at Ole Miss	1-29-13
24	Doron Lamb at North Carolina	12-4-10
24	Kyle Wiltjer vs. Loyola	12-22-11
23	Kyle Wiltjer vs. Lipscomb	12-15-12
20	Doron Lamb vs. ETSU	11-12-10
20	Doron Lamb at Ole Miss	2-1-11
20	DOI OIT LATID AL OIE WISS	2-1-11
MOG	T 3-POINTERS MADE	
<u>3's</u>	Player vs. Opponent	Date
8	Eric Bledsoe vs. ETSU	3-18-10
7	Jamal Murray vs. Ohio St.	12-19-15
7	Doron Lamb vs. Winthrop	12-22-10
7	Kyle Wiltjer vs. Lipscomb	12-15-12
7	Kyle Wiltjer vs. Lafayette	11-16-12
MOS	ST FREE THROWS	
FTs	Player vs. Opponent	Date
13	Julius Randle vs. Belmont	12-21-13
13	Julius Randle at Ole Miss	2-18-14
12	Anthony Davis vs. Louisville	12-31-11
12	Archie Goodwin vs. Morehead St.	11-21-12
12	Archie Goodwin at Ole Miss	1-29-13
12	Dakari Johnson vs. UT Arlington	11-25-14
11	Aaron Harrison at S. Carolina	3-1-14
11	Terrence Jones vs. LSU	1-15-11
11	Terrence Jones vs. St. John's	12-1-11
11	Julius Randle vs. UNC Asheville	11-8-13
MOS	ST REBOUNDS	
Rebs	Player vs. Opponent	Date
19	Michael Kidd-Gilchrist vs. Louisville	12-31-11
18	DeMarcus Cousins vs. S. Houston	11-19-09
18	DeMarcus Cousins vs. Louisville	1-2-10
18	Anthony Davis vs. Chattanooga	12-17-11
18	Patrick Patterson vs. Rider	11-21-09
17	Terrence Jones at Washington	11-23-10
17	Terrence Jones vs. N. Dame	12-8-10
16	Anthony Davis vs. Kansas	4-2-12
16	Anthony Davis vs. UALR	1-3-12
16	Nerlens Noel vs. Baylor	12-1-12
16	Julius Randle vs. UNC Asheville	11-8-13
16	Julius Randle vs. LSU	3-14-14
15	DeMarcus Cousins vs. Tennessee	3-13-10
15	Anthony Davis vs. St. John's	12-1-11
15	Terrence Jones vs. UConn	4-2-11
15	Julius Randle vs. R. Morris	11-17-13
15	Julius Randle vs. Cleveland St.	11-25-13
15	Julius Randle vs. LSU	2-22-14
15	Julius Randle at S. Carolina	3-1-14
15	Julius Randle vs. Kansas State	3-21-14
10	sando humane voi humouo otute	5 21 17
A c+:	12 Alox Douthross us Fastorn Kontuclus 12 0 15	
Active		
SEC:	15, Julius Randle vs. LSU, 2-22-14	
Postse		
	urney: 16, Julius Randle vs. LSU, 3-14-14	
	Tourney: 16, Anthony Davis vs. Kanas, 4-2-12	
	Arena: 19, Michael Kidd-Gilchrist vs. Louisville, 12-31-11	
	e Road: 17, Terrence Jones at Washington, 11-23-10	
SEC Ro	ad: 15, Julius Randle at S. Carolina, 3-1-14	
Ranke	d Opp.: 19, Michael Kidd-Gilchrist vs. Louisville, 12-31-11	
Freshn		
	more: 13, Dakari Johnson vs. G. Canyon, 11-14-14	
Junior		
Senior	-, ,	
Opene		
SEC Or		
	ome cases, the most recent occurrence is listed	
111 50	אווב נעזבז, נוופ וווטגו ופנפווג טנגעודפוונפ וא וואנפט	
MOS	T OFFENSIVE REBOUNDS	
		Data
Rebs	Player vs. Opponent	Date

Rebs	Player vs. Opponent	Date
9	Willie Cauley-Stein vs. Arkansas	2-27-14
9	DeMarcus Cousins vs. Ole Miss	2-2-10
9	Patrick Patterson vs. Rider	11-21-09
8	DeMarcus Cousins vs. S. Houston	11-19-09
8	DeMarcus Cousins vs. Vanderbilt	1-30-10
8	Dakari Johnson vs. G. Canyon	11-14-14
8	Patrick Patterson at Indiana	12-12-09

# **CALIPARI ERA SINGLE-GAME INDIVIDUAL RECORDS**

39

Nerlens Noel vs. Texas A&M

Rebs	Player	vs. Opponent	Date
15	Terren	ce Jones vs. Notre Dame	12-8-10
14	DeMar	cus Cousins vs. Louisville	1-2-10
13	Anthor	ny Davis vs. Chattanooga	12-17-11
13	Anthor	y Davis vs. LSU	3-9-12
13	Michae	el Kidd-Gilchrist vs. Louisville	12-31-11
13	Terren	ce Jones vs. Washington	11-23-10
12	Anthor	ny Davis vs. UALR	1-3-12
12	Anthor	y Davis vs. Louisville	3-31-12
12	Anthor	ny Davis vs. Kansas	4-2-12
12	Julius F	Randle vs. Kansas State	3-21-14
12	Karl-Ar	nthony Towns vs. Georgia	2-3-15
MOS	T ASSI	STS	
Assts.	Player	vs. Opponent	Date
16	John W	/all vs. Hartford	12-29-09
14	John W	/all vs. UNC Asheville	11-30-09
11	John W	/all vs. Rider	11-21-09
11	John W	/all vs. E. Tennessee St.	3-18-10
10	Julius I	Mays vs. Lafayette	11-16-12
10	Marqu	is Teague vs. Florida	2-7-12
10	Tyler L	Ilis vs. Ole Miss	1-2-16
9	Archie	Goodwin vs. LIU-Brook.	11-23-12
9	Andrev	w Harrison vs. Georgia	3-15-14
9	Andrev	w Harrison vs. Auburn	2-21-15
9	Brando	on Knight vs. S. Carolina	2-19-11
9	DeAnd	re Liggins vs. Winthrop	12-22-10
9	Marqu	is Teague vs. Arkansas	1-17-12
9	Tyler L	Ilis at UCLA	12-3-15
9	John W	/all vs. Vanderbilt	1-30-10
9	John W	/all vs. Tennessee	3-13-10
9	John W	/all vs. Mississippi St.	3-14-10
Active:		10, Tyler Ulis vs. Ole Miss, 1-2-16	
SEC:		10, Tyler Ulis vs. Ole Miss, 1-2-16	

SEC:	10, Tyler Ulis vs. Ole Miss, 1-2-16
Postseason:	11, John Wall vs. E. Tennessee St., 3-18-10
SEC Tourney:	9, Andrew Harrison vs. Georgia, 3-15-14
NCAA Tourney:	11, John Wall vs. E. Tenn. St., 3-18-10
Rupp Arena:	16, John Wall vs. Hartford, 12-29-09
On the Road:	9, Tyler Ulis at UCLA, 12-3-15
SEC Road:	8, Ryan Harrow at Auburn, 1-19-13
Ranked Opp.:	8, Tyler Ulis vs. N. Carolina, 12-13-14
Freshman:	16, John Wall vs. Hartford, 12-29-09
Sophomore:	10, Tyler Ulis vs. Ole Miss, 1-2-16
Junior:	9, DeAndre Liggins vs. Winthrop, 12-22-10
Senior:	10, Julius Mays vs. Lafayette, 11-16-12
Opener:	8, Jamal Murray, vs. Albany, 11-13-15
SEC Opener:	10, Tyler Ulis vs. Ole Miss, 1-2-16
**In some cases,	the most recent occurrence is listed

# MOST POINTS-REBOUNDS-ASSISTS

P-R-A Playe	er vs. Opponent	Date				
47 (27-17-3)	Terrence Jones vs. Notre Dame	12-8-10				
45 (27-18-0)	DeMarcus Cousins vs. Sam Houston	11-19-09				
45 (29-13-3)	Terrence Jones vs. Oklahoma	11-22-10				
44 (24-19-1)	Michael Kidd-Gilchrist vs. Louisville	12-31-11				
42 (35-8-0)	Terrence Jones vs. Auburn	1-11-11				
41 (27-14-0)	Anthony Davis vs. Arkansas	1-17-12				
41 (27-13-1)	Julius Randle vs. Michigan State	11-12-13				
41 (26-10-5)	James Young vs. Mississippi State	1-8-14				
40 (22-9-9)	Archie Goodwin vs. LIU-Brooklyn	11-23-12				
40 (23-16-1)	Julius Randle vs. UNC Asheville	11-8-13				
39 (27-12-0)	DeMarcus Cousins at South Carolina	1-26-10				
39 (18-18-3)	DeMarcus Cousins vs. Louisville	1-2-10				
39 (28-11-0)	Anthony Davis vs. Vanderbilt	2-25-12				
39 (22-16-1)	Anthony Davis vs. UALR	1-3-12				
39 (23-14-2)	Josh Harrellson at Louisville	12-31-10				
39 (25-12-2)	Terrence Jones vs. ETSU	11-12-10				
39 (26-8-5)	Brandon Knight at Arkansas	2-23-11				
39 (29-10-0)	Julius Randle vs. Belmont	12-21-13				
39 (22-14-3)	Julius Randle vs. Nortern Ky.	11-10-13				
38 (28-6-4)	Archie Goodwin vs. Morehead St.	11-21-12				
38 (19-18-1)	Patrick Patterson vs. Rider	11-21-09				
38 (25-13-0)	Julius Randle at Ole Miss	2-18-14				
38 (21-6-11)	John Wall vs. Rider	11-21-09				

### MOST MINUTES WITHOUT A TURNOVER Mins, Player vs. Oppopent

iviins.	Player vs. Opponent	Date
44	Darius Miller at Arkansas	2-23-11
41	Aaron Harrison vs. LSU	2-22-14
40	Tyler Ulis vs. Duke	11-17-15
40	Aaron Harrison vs. Ole Miss	1-6-15
40	Alex Poythress vs. Missouri	2-23-13
39	Anthony Davis vs. Alabama	1-21-12
39	Ryan Harrow at Louisville	12-29-12
39	Michael Kidd-Gilchrist vs. Louisville	12-31-11

Data

MOST BL	OCKED SHOTS	
Blks. Play	er vs. Opponent	Date
12 Ner	ens Noel at Ole Miss	1-29-13
9 Will	ie Cauley-Stein vs. Boise State	12-10-13
9 Will	ie Cauley-Stein vs. Providence	12-1-13
8 Ant	nony Davis at S. Carolina	2-4-12
8 Ant	nony Davis vs. St. John's	12-1-11
8 Ner	ens Noel at Alabama	1-22-13
7 Will	ie Cauley-Stein vs. E. Michigan	11-27-13
7 Will	ie Cauley-Stein vs. Missouri	2-23-13
7 Ant	nony Davis vs. WKU	3-15-12
7 Ant	nony Davis at Vanderbilt	2-11-12
7 Ant	nony Davis vs. Tennessee	1-31-12
7 Ant	nony Davis vs. Arkansas	1-17-12
7 Ant	nony Davis vs. S. Carolina	1-7-12
7 Ant	nony Davis vs. Kansas	11-15-11
7 Ner	ens Noel at Auburn	1-19-13
7 Ner	ens Noel vs. Texas A&M	1-12-13
7 Ner	ens Noel vs. Lipscomb	12-15-12
7 Ner	ens Noel vs. Portland	12-8-12
7 Karl	Anthony Towns vs. Vanderbilt	1-20-15
Active:	5, Marcus Lee vs. Arizona State, 12-12-15	
SEC:	12, Nerlens Noel at Ole Miss, 1-29-13	
Postseason:	7, Anthony Davis vs. WKU, 3-15-12	
<b>SEC Tourney</b>	6, Anthony Davis vs. LSU, 3-11-12	
NCAA Tourn	ey: 7, Anthony Davis vs. WKU, 3-15-12	
Rupp Arena:	9, Willie Cauley-Stein vs. Boise St., 12-10-13	
On the Road	: 12, Nerlens Noel at Ole Miss, 1-29-13	
SEC Road:	12, Nerlens Noel at Ole Miss, 1-29-13	
<b>Ranked Opp</b>	: 12, Nerlens Noel at Ole Miss, 1-29-13	
Freshman:	12, Nerlens Noel at Ole Miss, 1-29-13	
Sophomore:	9, Willie Cauley-Stein vs. Boise St., 12-10-13	
Junior:	5, Marcus Lee vs. Arizona State, 12-12-15	
Senior:	6, Josh Harrellson vs. Penn, 1-3-11	
Opener:	5, Anthony Davis vs. Marist, 11-11-11	
SEC Opener:	7, Anthony Davis vs. S. Carolina, 1-7-12	
**1		

1-12-13

### **MOST STEALS**

\*\*In some cases, the most recent occurrence is listed

	JUSTERES	
Stls.	Player vs. OpponentDate	
6	Willie Cauley-Stein vs. Georgia	1-25-14
6	Nerlens Noel vs. Baylor	12-1-12
6	John Wall vs. UConn	12-9-09
6	John Wall vs. UNC Asheville	11-30-09
6	Tyler Ulis vs. Ole Miss	1-2-16
5	Willie Cauley-Stein vs. Texas	12-5-14
5	Aaron Harrison vs. Arkansas	2-28-15
5	DeAndre Liggins vs. Tennessee	2-8-11
5	Darius Miller at Portland	11-19-10

Active: SEC: Postseason: SEC Tourney: NCAA Tourney: Rupp Arena: On the Road: SEC Road: Ranked Opp.: Freshman: Sophomore: Junior: Sanjor:	<ul> <li>6, Tyler Ulis vs. Ole Miss, 1-2-16</li> <li>6, Tyler Ulis vs. Ole Miss, 1-2-16</li> <li>5, John Wall vs. Miss. State, 3-14-10</li> <li>5, John Wall vs. Miss. State, 3-14-10</li> <li>4, Andrew Harrison vs. W. Virginia, 3-26-15</li> <li>6, Tyler Ulis vs. Ole Miss, 1-2-16</li> <li>5, Darius Miller at Portland, 11-19-10</li> <li>3, Andrew Harrison at Florida, 3-8-14</li> <li>5, Aaron Harrison vs. Arkansas, 2-28-15</li> <li>6, Nerlens Noel vs. Baylor, 12-1-12</li> <li>6, Tyler Ulis vs. Ole Miss, 1-2-16</li> <li>5, Willie Cauley-Stein vs. Texas, 12-5-14</li> <li>4, Josh Harrellson vs. Princeton 3-17-11</li> </ul>
Senior:	4, Josh Harrellson vs. Princeton, 3-17-11
Opener:	4, Aaron Harrison vs. UNC Asheville, 11-8-13
SEC Opener:	6, Tyler Ulis vs. Ole Miss, 1-2-16

\*\*In some cases, the most recent occurrence is listed

# CALIPARI ERA SINGLE-GAME SCORING RECORDS

NOST POI				. IN RUPP ARENA			POINTS IN NCAA	
ts.(Score)	Opp.	Date	Pts.(Score)	Opp.	Date	Pts.(Score)	Орр.	Date
10 (110-75)	Auburn	2/21/15	110 (110-75)	Auburn	2/21/15	54 (54-60)	vs. UConn	4/7/14
08 (108-58)	Marist	11/11/11	108 (108-58)	Marist	11/11/11	55 (55-56)	vs. UConn	4/2/11
05 (105-76)	UT Arlington	11/19/13	105 (105-76)	UT Arlington	11/19/13	56 (56-49)	vs. Kansas St.	3/21/14
04 (104-75)	LIU Brooklyn	11/23/12	104 (104-75)	LIU Brooklyn	11/23/12	59 (59-57)	vs. Princeton	3/17/11
04 (104-61)	Hartford	12/29/09	104 (104-61)	Hartford	12/29/09	62 (62-60)	vs. Ohio State	3/25/11
02 (102-90)	vs. Indiana	3/23/12	102 (102-92)	Sam Houston	11/19/09	62 (62-45)	vs. Cornell	3/25/10
02 (102-92)	Sam Houston	11/19/09	101 (101-49)	Lafayette	11/16/12	64 (64-71)	vs. Wisconsin	4/4/15
01 (101-49)	Lafayette	11/16/12	101 (101-70)	Arkansas	1/23/10	64 (64-51)	vs. Cincinnati	3/21/15
01 (101-70)	Arkansas	1/23/10	93 (93-80)	Belmont	12/21/13	66 (66-73)	vs. W. Virginia	3/27/10
00 (100-71)	vs. ETSU	3/18/10	93 (93-63)	Northern Ky.	11/10/13	67 (67-59)	vs. Kansas	4/2/12
	NTS IN A LOSS		MOST PTS	. IN ROAD GAME	WIN	FEWEST	PTS. IN SEC TOUR	NEY
ts.(Score)	Opp.	Date	Pts.(Score)	Opp.	Date	Pts.(Score)	Opp.	Date
5 (85-87)	at Arkansas	1/14/14	90 (90-73)	at Indiana	12/12/09	48 (48-64)	vs. Vanderbilt	3/15/13
2 (82-87)	at LSU	1/28/14	89 (89-77)	at Florida	1/12/10	60 (60-61)	vs. Florida	3/16/14
7 (77-82)	at N. Carolina	12/14/13	87 (87-74)	at Ole Miss	1/29/13	60 (60-51)	vs. LSU	3/9/12
7 (77-80)	at Louisville	12/19/12	86 (86-52)	at S. Carolina	2/4/12	64 (64-49)	vs. Florida	3/13/15
7 (77-87)	at UCLA	12/3/15	84 (84-79)	at Missouri	2/1/14	64 (64-71)	vs. Vanderbilt	3/11/12
6 (76-77)		2/23/11			2/18/14	70 (70-58)	vs. Georgia	
	at Arkansas		84 (84-70) 81 (81 EE)	at Ole Miss			-	3/15/14
4 (74-78)	vs. Michigan St.	11/12/13	81 (81-55)	at LSU	2/6/10	70 (70-54)	vs. Florida	3/13/11
3 (73-75)	at N. Carolina	12/4/10	81 (81-75)	at Miss. State	2/16/10	72 (72-58)	vs. Alabama	3/12/11
2 (72-73)	at Indiana	12/10/11	80 (80-69)	at Georgia	3/3/10	73 (73-67)	vs. Alabama	3/12/10
1 (71-83)	Texas A&M	1/12/13	78 (78-63)	at Louisville	12/31/10	74 (74-71)	vs. Florida	3/10/12
		ER RANKED TEAM	MOST PO	INTS/HALF		74 (74-45)	vs. Tennessee	3/13/10
s.(Score)	Opp.	Date	Pts.	Opp.	Date	FEWEST	PTS. IN RUPP ARE	NA
02 (102-90)	vs. Indiana	3/23/12	63 <sup>2</sup>	Marist	11/11/11	Pts.(Score)	Opp.	Date
7 (87-74)	at Ole Miss	1/29/13	63 <sup>2</sup>	UT Arlington	11/19/13	55 (55-64)	Baylor	12/1/12
5 (85-72)	Vanderbilt	1/30/10	58 <sup>2</sup>	Auburn	2/21/15	56 (56-46)	Columbia	12/10/14
5 (85-72)	Ole Miss	2/2/10	57 <sup>1</sup>	Arkansas	1/23/10	58 (58-38)	Providence	11/30/14
5 (85-75) 4 (84-70)	North Carolina	12/13/14	57 <sup>1</sup>	Hartford	12/29/09	61 (61-57)	Florida	3/9/13
						01 (01-57)	FIUITUd	5/9/15
4 (84-67)	Arkansas	2/28/15	56 <sup>1</sup>	Drexel	12/21/09			
2 (82-70)	vs. Baylor	3/25/12	55 <sup>1</sup>	LIU-Brooklyn	11/23/12	FEWEST	PTS. IN ROAD GA	ME
8 (78-63)	vs. Arkansas	3/15/15	55 <sup>1</sup>	UT Arlington	11/25/14	Pts.(Score)	Орр.	Date
8 (78-39)	vs. West Virginia	3/26/15	54 <sup>1</sup>	vs. East Tenn. State	3/18/10	50 (50-64)	at Notre Dame	11/29/12
8 (78-76)	vs. Wichita St.	3/23/14	53 <sup>1</sup>	Sam Houston	11/19/09	52 (52-69)	at Florida	2/12/13
8 (78-58)	Florida	2/7/12	53²	Penn	1/3/11	55 (55-48)	at Alabama	3/4/14
8 (78-63)	at Louisville	12/31/10	<sup>1</sup> - First Half; <sup>2</sup>	- Second Half		55 (55-59)	at Alabama	1/22/13
						57 (57-59)	at R. Morris	3/19/13
			FEWEST P	OINTS		57 (57-44)	at Georgia	1/24/12
	. AT NEUTRAL SI		Pts.(Score)	Opp.	Date	58 (58-50)	at Louisville	12/27/14
ts.(Score)	Орр.	Date						
02 (102-90)	vs. Indiana	3/23/12	48 (48-64)	vs. Vanderbilt	3/15/13	58 (58-43)	at S. Carolina	1/24/14
00 (100-71)	vs. ETSU	3/18/10	50 (50-64)	at Notre Dame	11/29/12	58 (58-88)	at Tennessee	2/16/13
4 (94-57)	vs. UNC Ash.	11/30/09	52 (52-69)	at Florida	2/12/13	58 (58-56)	at Vanderbilt	2/20/10
1 (91-67)	vs. Auburn	3/14/15	54 (54-60)	vs. UConn	4/7/14			
0 (90-60)	vs. Wake Forest	3/20/10	55 (55-48)	Alabama	3/4/14	FEWEST	POINTS/HALF	
7 (87-71)	vs. Iowa State	3/17/12	55 (55-64)	Baylor	12/1/12	Pts.	Opp.	Date
5 (85-67)	vs. LSU	3/14/14	55 (55-59)	at Alabama	1/22/13	19 <sup>2</sup>	at Georgia	1/24/12
5 (85-47)	vs. Penn State	11/19/11	55 (55-56)	vs. UConn	4/2/11	21 <sup>1</sup>	vs. UConn	4/2/11
5 (85-47) <b>4 (84-63)</b>			56 (56-46)	Columbia	12/10/14			
• •	vs. South Florida	11/27/15	56 (56-49)	vs. Kansas St.	3/21/14	22 <sup>1</sup>	at Tennessee	3/6/11
3 (83-44)	vs. UCLA	12/20/14	50 (50 +5)	Jub Jt.	5/21/14	22 <sup>2</sup>	at Alabama	1/22/13
						22 <sup>1</sup>	at Louisville	12/27/14
IOST PTS	. IN NCAA TOURI	NEY		POINTS IN A WIN		23 <sup>1</sup>	vs. UConn	12/9/09
s.(Score)	Орр.	Date	Pts.(Score)	Орр.	Date	231	vs. Vanderbilt	3/15/13
02 (102-90)	vs. Indiana	3/23/12	55 (55-48)	Alabama	3/4/14	23 <sup>2</sup>	vs. Maryland	11/9/12
00 (100-71)	vs. ETSU	3/18/10	56 (56-46)	Columbia	12/10/14	23 <sup>2</sup>	vs. UConn	4/7/14
D (90-60)	vs. Wake Forest	3/20/10	56 (56-49)	vs. Kansas St.	3/21/14	23 <sup>1</sup>	Columbia	12/10/14
7 (87-71)	vs. Iowa State	3/17/12	57 (57-44)	at Georgia	1/24/12	<sup>1</sup> - First Half:	<sup>2</sup> - Second Half	
			58 (58-38)	Providence	11/30/14			
2 (82-70)	vs. Baylor	3/25/12	58 (58-50)	at Louisville	12/27/14			
1 (81-66)	vs. WKU	3/15/12	58 (58-43)	at S. Carolina	1/24/14			
9 (79-56)	vs. Hampton	3/19/15		at Vanderbilt	2/20/10			
8 (78-39)	vs. West Virginia	3/26/15	58 (58-56)					
8 (78-76)	vs. Wichita St.	3/23/14	59 (59-57)	vs. Princeton	3/17/11			
6 (76-69)	vs. N. Carolina	3/27/11	60 (60-58) 60 (60-51)	at Vanderbilt vs. LSU	1/10/13 3/9/12			
ΛΟΣΤ ΡΤς	. IN SEC TOURNE	Y	00 (00 31)		5/ 5/ 12			
	Opp.	Date		TS. AT NEUTRAL S				
s.(Score)	vs. Auburn	3/14/15	Pts.(Score)	Орр.	Date			
<b>ts.(Score)</b> 1 (91-67)	vs. LSU	3/14/14	48 (48-64)	vs. Vanderbilt	3/15/13			
1 (91-67)		3/15/15	54 (54-60)	vs. UConn	4/7/14			
1 (91-67) 5 (85-67)	vs Arkansas	2112112	55 (55-56)	vs. UConn	4/2/11			
1 (91-67) 5 (85-67) 8 (78-63)	vs. Arkansas				3/21/14			
1 (91-67) 5 (85-67) 8 (78-63) 5 (75-66)	vs. Ole Miss	3/11/11		vs Kansas St				
1 (91-67) 5 (85-67) 8 (78-63) 5 (75-66) 5 (75-74)	vs. Ole Miss vs. Miss. State	3/11/11 3/14/10	56 (56-49)	vs. Kansas St.				
1 (91-67) 5 (85-67) 8 (78-63) 5 (75-66)	vs. Ole Miss	3/11/11	56 (56-49) 59 (59-57)	vs. Princeton	3/17/11			
1 (91-67) 5 (85-67) 8 (78-63) 5 (75-66) 5 (75-74)	vs. Ole Miss vs. Miss. State	3/11/11 3/14/10	56 (56-49) 59 (59-57) 60 (60-61)	vs. Princeton vs. Florida	3/17/11 3/16/14			
1 (91-67) 5 (85-67) 8 (78-63) 5 (75-66) 5 (75-74) 4 (74-71) 4 (74-45)	vs. Ole Miss vs. Miss. State vs. Florida	3/11/11 3/14/10 3/10/12 3/13/10	56 (56-49) 59 (59-57) 60 (60-61) 60 (60-51)	vs. Princeton vs. Florida vs. LSU	3/17/11 3/16/14 3/9/12			
1 (91-67) 5 (85-67) 3 (78-63) 5 (75-66) 5 (75-74) 4 (74-71) 4 (74-45) 2 (72-58)	vs. Ole Miss vs. Miss. State vs. Florida vs. Tennessee vs. Alabama	3/11/11 3/14/10 3/10/12 3/13/10 3/12/11	56 (56-49) 59 (59-57) 60 (60-61)	vs. Princeton vs. Florida	3/17/11 3/16/14			
1 (91-67) 5 (85-67) 3 (78-63) 5 (75-66) 5 (75-74) 4 (74-71) 4 (74-45) 2 (72-58) 3 (73-67)	vs. Ole Miss vs. Miss. State vs. Florida vs. Tennessee vs. Alabama vs. Alabama	3/11/11 3/14/10 3/10/12 3/13/10 3/12/11 3/12/10	56 (56-49) 59 (59-57) 60 (60-61) 60 (60-51)	vs. Princeton vs. Florida vs. LSU	3/17/11 3/16/14 3/9/12			
. (91-67) 5 (85-67) 8 (78-63) 5 (75-66) 5 (75-74) 4 (74-71) 4 (74-45) 2 (72-58)	vs. Ole Miss vs. Miss. State vs. Florida vs. Tennessee vs. Alabama	3/11/11 3/14/10 3/10/12 3/13/10 3/12/11	56 (56-49) 59 (59-57) 60 (60-61) 60 (60-51) 62 (62-67)	vs. Princeton vs. Florida vs. LSU vs. Baylor	3/17/11 3/16/14 3/9/12 12/6/13			

# **CALIPARI ERA LARGEST MARGINS**

		Date	SEC TOURNAI		Date
argin (Score) 58 (86-28)	Opponent Montana State	11/13/14	<u>Margin (Score)</u> +29 (74-45)	Opponent vs. Tennessee	3/13/10
52 (101-49)	Lafayette	11/16/12	+24 (91-67)	vs. Auburn	3/14/15
0 (108-58)	Marist	11/11/11	+18 (85-67)	vs. LSU	3/14/14
9 (86-37)	Missoui	1/13/15	+16 (70-54)	vs. Florida	3/13/11
8 (92-44)	UT Arlington	11/25/14	+15 (64-49)	vs. Florida	3/13/11
	-		( )		
8 (88-40)	Radford	11/23/11	+15 (78-63)	vs. Arkansas	3/15/15
4 (88-44)	Drexel	12/21/09	+14 (72-58)	vs. Alabama	3/12/11
3 (104-61)	Hartford	12/29/09	+12 (70-58)	vs. Georgia	3/15/14
0 (85-45)	Grand Canyon	11/14/14	+9 (60-51)	vs. LSU	3/9/12
9 (83-44)	vs. UCLA	12/20/14	+9 (75-66)	vs. Ole Miss	3/11/11
9 (78-39)	vs. W. Virginia	3/26/15			
			NCAA TOURN	AMENT	
I RUPP AREN			Margin (Score)	Opponent	Date
argin (Score)	Opponent	Date	+39 (78-39)	vs. W. Virginia	3/26/15
8 (86-28)	Montana State	11/13/14	+30 (90-60)	vs. Wake Forest	3/20/10
2 (101-49)	Lafayette	11/16/12	+29 (100-71)	vs. ETSU	3/18/10
0 (108-58)	Marist	11/11/11	+23 (79-56)	vs. Hampton	3/19/15
9 (86-37)	Missoui	1/13/15	+17 (62-45)	vs. Cornell	3/25/10
8 (92-44)	UT Arlington	11/25/14	+16 (87-71)	vs. Iowa State	3/17/12
3 (88-40)	Radford	11/23/11	+15 (81-66)	vs. WKU	3/15/12
4 (88-44)	Drexel	12/21/09	+13 (64-51)	vs. Cincinnati	3/21/15
3 (104-61)	Hartford	12/29/09	+12 (102-90)	vs. Indiana	3/23/12
0 (85-45)	Grand Canyon	11/14/14	+12 (82-70)	vs. Baylor	3/25/12
3 (87-49)	Robert Morris	11/17/13		-	·
8 (88-50)	Lipscomb	12/15/12			
8 (82-44)	LSU	1/15/11			
		_, _0, 11			
SEC PLAY					
rgin (Score)	Opponent	Date			
9 (86-37)	Missoui	1/13/15			
8 (82-44)	LSU	1/15/11			
(110-75)	Auburn	2/21/15			
(77-43)	South Carolina	2/14/15			
(86-52)	at South Carolina	2/4/12			
(90-59)	South Carolina	2/19/11			
(101-70)	Arkansas	1/23/10			
) (43-36)	Mississippi State				
		2/27/13			
		2/27/13 3/1/12			
30 (79-49)	Georgia	3/1/12			
0 (79-49) 6 (81-55)	Georgia at LSU	3/1/12			
0 (79-49)	Georgia at LSU	3/1/12			
0 (79-49) 6 (81-55) N THE ROAD	Georgia at LSU	3/1/12 2/6/10			
0 (79-49) 6 (81-55) <b>N THE ROAD</b> argin (Score) 4 (86-52)	Georgia at LSU Opponent at South Carolina	3/1/12 2/6/10 Date 2/4/12			
0 (79-49) 6 (81-55) N THE ROAD argin (Score) 4 (86-52) 1 (79-48)	Georgia at LSU Opponent at South Carolina at Portland	3/1/12 2/6/10 Date 2/4/12 11/19/10			
0 (79-49) 6 (81-55) <b>N THE ROAD</b> <b>irgin (Score)</b> 4 (86-52) 1 (79-48) 6 (81-55)	Georgia at LSU Opponent at South Carolina at Portland at LSU	3/1/12 2/6/10 Date 2/4/12 11/19/10 2/6/10			
) (79-49) 5 (81-55) <b>N THE ROAD</b> <b>irgin (Score)</b> 4 (86-52) L (79-48) 5 (81-55) 4 (74-50)	Georgia at LSU Opponent at South Carolina at Portland at LSU at LSU	3/1/12 2/6/10 Date 2/4/12 11/19/10 2/6/10 1/28/12			
0 (79-49) 6 (81-55) <b>N THE ROAD</b> <b>irgin (score)</b> 4 (86-52) 1 (79-48) 6 (81-55) 4 (74-50) 2 (70-48)	Georgia at LSU Opponent at South Carolina at Portland at LSU at LSU at LSU at Alabama	3/1/12 2/6/10 2/4/12 11/19/10 2/6/10 1/28/12 1/17/15			
0 (79-49) 5 (81-55) <b>N THE ROAD</b> <b>irgin (Score)</b> 4 (86-52) L (79-48) 5 (81-55) 4 (74-50) 2 (70-48) 2 (75-53)	Georgia at LSU Opponent at South Carolina at Portland at LSU at LSU at Alabama at Auburn	3/1/12 2/6/10 2/4/12 11/19/10 2/6/10 1/28/12 1/17/15 1/19/13			
<ul> <li>(79-49)</li> <li>(81-55)</li> <li>N THE ROAD</li> <li>(gin (Score)</li> <li>(86-52)</li> <li>(79-48)</li> <li>(81-55)</li> <li>(71-55)</li> <li>(4.74-50)</li> <li>(70-48)</li> <li>(75-53)</li> <li>(66-48)</li> </ul>	Georgia at LSU Opponent at South Carolina at Portland at LSU at LSU at Alabama at Auburn at Tennessee	3/1/12 2/6/10 <b>Date</b> 2/4/12 11/19/10 2/6/10 1/28/12 1/17/15 1/19/13 2/17/15			
) (79-49) 5 (81-55) <b>N THE ROAD</b> <b>rgin (Score)</b> 4 (86-52) (79-48) 5 (81-55) 4 (74-50) 2 (70-48) 2 (75-53) 3 (66-48) 8 (74-56)	Georgia at LSU Opponent at South Carolina at Portland at LSU at LSU at Alabama at Auburn at Tennessee at Mississippi State	3/1/12 2/6/10 Date 2/4/12 11/19/10 2/6/10 1/28/12 1/17/15 1/19/13 2/17/15 2/25/15	KENTUCK	Y'S 100-POINT GAME	5
	Georgia at LSU Dpponent at South Carolina at Portland at LSU at LSU at LSU at Alabama at Auburn at Tennessee at Mississippi State at Indiana	3/1/12 2/6/10 <b>Date</b> 2/4/12 11/19/10 2/6/10 1/28/12 1/17/15 1/19/13 2/17/15 2/25/15 12/12/09		Y'S 100-POINT GAME	
(79-49) (81-55) <b>N THE ROAD</b> rgin (Score) (86-52) (79-48) (81-55) (74-50) (70-48) (75-53) (66-48) (66-48) (74-56) (79-73)	Georgia at LSU Opponent at South Carolina at Portland at LSU at LSU at Alabama at Auburn at Tennessee at Mississippi State	3/1/12 2/6/10 Date 2/4/12 11/19/10 2/6/10 1/28/12 1/17/15 1/19/13 2/17/15 2/25/15	Points (Sc	ore) Opponent	Date
(79-49) (81-55) <b>X THE ROAD</b> (86-52) (79-48) (81-55) (74-50) (70-48) (75-53) (66-48) (74-56) (90-73) (69-53)	Georgia at LSU at South Carolina at Portland at LSU at LSU at Alabama at Auburn at Tennessee at Mississippi State at Indiana at Missouri	3/1/12 2/6/10 <b>Date</b> 2/4/12 11/19/10 2/6/10 1/28/12 1/17/15 1/19/13 2/17/15 2/25/15 12/12/09	Points (Sco 110 (110-7	o <mark>re) Opponent</mark> '5) Auburn	<u>Date</u> 2/21/15
(79-49) (81-55) I THE ROAD (86-52) (79-48) (81-55) (74-50) (70-48) (75-53) (66-48) (74-56) (90-73) (69-53)	Georgia at LSU at South Carolina at Portland at LSU at LSU at Alabama at Auburn at Tennessee at Mississippi State at Indiana at Missouri	3/1/12 2/6/10 <b>Date</b> 2/4/12 11/19/10 2/6/10 1/28/12 1/17/15 1/19/13 2/17/15 2/25/15 12/12/09	Points (Sco 110 (110-7	o <mark>re) Opponent</mark> '5) Auburn	<u>Date</u> 2/21/15
(79-49) (81-55) <b>N THE ROAD</b> rgin (Score) (86-52) (79-48) (81-55) (79-48) (70-48) (70-48) (74-50) (70-48) (74-56) (90-73) (69-53) <b>SUTRAL SITE</b>	Georgia at LSU at South Carolina at Portland at LSU at LSU at Alabama at Auburn at Tennessee at Mississippi State at Indiana at Missouri	3/1/12 2/6/10 <b>Date</b> 2/4/12 11/19/10 2/6/10 1/28/12 1/17/15 1/19/13 2/17/15 2/25/15 12/12/09	Points (Sc 110 (110-7 108 (108-5	o <mark>re) Opponent</mark> /5) Auburn /8) Marist	Date 2/21/15 11/11/11
(79-49) (81-55) I THE ROAD gin (Score) (86-52) (79-48) (81-55) (74-50) (70-48) (75-53) (66-48) (74-56) (90-73) (69-53) UTRAL SITE rgin (Score)	Georgia at LSU at South Carolina at Portland at LSU at LSU at Alabama at Auburn at Tennessee at Mississippi State at Indiana at Missouri	3/1/12 2/6/10 Date 2/4/12 11/19/10 2/6/10 1/28/12 1/17/15 1/19/13 2/17/15 2/25/15 12/12/09 1/29/15 Date	Points (Sc 110 (110-7 108 (108-5 105 (105-7	<b>5) Opponent</b> (5) Auburn (8) Marist (6) UT Arlington	Date 2/21/15 11/11/11 11/19/13
(79-49) (81-55) I THE ROAD (86-52) (79-48) (81-55) (74-50) (70-48) (75-53) (66-48) (74-56) (90-73) (69-53) UTRAL SITE gin (Score) (83-44)	Georgia at LSU Opponent at South Carolina at Portland at LSU at LSU at LSU at Alabama at Auburn at Tennessee at Mississippi State at Indiana at Missouri Opponent vs. UCLA	3/1/12 2/6/10 Date 2/4/12 11/19/10 2/6/10 1/28/12 1/17/15 1/19/13 2/17/15 2/25/15 12/12/09 1/29/15 Date 12/20/14	Points (Sc 110 (110-7 108 (108-5	<b>5) Opponent</b> (5) Auburn (8) Marist (6) UT Arlington	Date 2/21/15 11/11/11
(79-49) (81-55) I THE ROAD rgin (Score) (86-52) (79-48) (81-55) (74-50) (70-48) (75-53) (66-48) (74-56) (90-73) (69-53) UTRAL SITE rgin (Score) (83-44) (78-39)	Georgia at LSU Opponent at South Carolina at Portland at LSU at LSU at Alabama at Alabama at Auburn at Tennessee at Mississippi State at Indiana at Missouri Opponent vs. UCLA vs. W. Virginia	3/1/12 2/6/10 Date 2/4/12 11/19/10 2/6/10 1/28/12 1/17/15 1/19/13 2/17/15 2/25/15 12/12/09 1/29/15 Date 12/20/14 3/26/15	Points (Sc           110 (110-7           108 (108-5           105 (105-7           104 (104-6	<b>5) Opponent</b> (5) Auburn (8) Marist (6) UT Arlington (1) Hartford	Date 2/21/15 11/11/11 11/19/13 12/29/09
(79-49) (81-55) I THE ROAD (86-52) (79-48) (81-55) (74-50) (70-48) (75-53) (66-48) (74-56) (90-73) (69-53) UTRAL SITE (83-44) (78-39) (85-47)	Georgia at LSU Dpponent at South Carolina at Portland at LSU at LSU at Alabama at Auburn at Tennessee at Mississippi State at Indiana at Missouri Dpponent vs. UCLA vs. W. Virginia vs. Penn State	3/1/12 2/6/10 Date 2/4/12 11/19/10 2/6/10 1/28/12 1/17/15 1/19/13 2/17/15 2/25/15 12/12/09 1/29/15 Date 12/20/14 3/26/15 11/19/11	Points (Sc.           110 (110-7)           108 (108-5)           105 (105-7)           104 (104-6)           104 (104-7)	<b>Ore) Opponent</b> (5) Auburn (8) Marist (6) UT Arlington (1) Hartford (5) LIU Brooklyn	Date 2/21/15 11/11/11 11/19/13 12/29/09 11/23/12
(79-49) (81-55) <b>N THE ROAD</b> rgin (Score) (86-52) (79-48) (81-55) (74-50) (70-48) (75-53) (66-48) (66-48) (66-48) (69-53) <b>CUTRAL SITE</b> rgin (Score) (83-44) (78-39) (85-47) (72-40)	Georgia at LSU Dpponent at South Carolina at Portland at LSU at LSU at Alabama at Auburn at Tennessee at Mississippi State at Indiana at Missouri Dpponent vs. UCLA vs. W. Virginia vs. Penn State vs. Kansas	3/1/12 2/6/10 Date 2/4/12 11/19/10 2/6/10 1/28/12 1/17/15 1/19/13 2/17/15 2/25/15 12/12/09 1/29/15 Date 12/20/14 3/26/15 11/19/11 11/18/14	Points (Sc.           110 (110-7)           108 (108-5)           105 (105-7)           104 (104-6)           104 (104-7)           102 (102-5)	Opponent75)Auburn78)Marist76)UT Arlington71)Hartford75)LIU Brooklyn72)Rider	Date 2/21/15 11/11/11 11/19/13 12/29/09 11/23/12 11/21/09
(79-49) (81-55) <b>N THE ROAD</b> rgin (Score) (86-52) (79-48) (81-55) (74-50) (70-48) (74-56) (74-56) (90-73) (66-48) (74-56) (90-73) (69-53) <b>CUTRAL SITE</b> rgin (Score) (83-44) (78-39) (85-47) (72-40) (90-60)	Georgia at LSU Dpponent at South Carolina at Portland at LSU at LSU at Alabama at Auburn at Tennessee at Mississippi State at Indiana at Missouri Dpponent vs. UCLA vs. W. Virginia vs. Penn State vs. Kansas vs. Wake Forest	3/1/12 2/6/10 Date 2/4/12 11/19/10 2/6/10 1/28/12 1/17/15 1/19/13 2/17/15 2/25/15 12/12/09 1/29/15 Date 12/20/14 3/26/15 11/19/11 11/18/14 3/20/10	Points (Sc.           110 (110-7)           108 (108-5)           105 (105-7)           104 (104-6)           104 (104-7)           102 (102-5)	Opponent75)Auburn78)Marist76)UT Arlington71)Hartford75)LIU Brooklyn72)Rider	Date 2/21/15 11/11/11 11/19/13 12/29/09 11/23/12 11/21/09
	Georgia at LSU Opponent at South Carolina at Portland at LSU at LSU at LSU at Alabama at Auburn at Tennessee at Mississippi State at Indiana at Missouri Copponent vs. UCLA vs. W. Virginia vs. Penn State vs. Kansas vs. Wake Forest vs. Tennessee	3/1/12 2/6/10 Date 2/4/12 11/19/10 2/6/10 1/28/12 1/17/15 1/19/13 2/17/15 2/25/15 12/12/09 1/29/15 Date 12/20/14 3/26/15 11/19/11 11/18/14 3/20/10 3/13/10	Points (Sc.           110 (110-7)           108 (108-5)           105 (105-7)           104 (104-6)           104 (104-7)           102 (102-5)           102 (102-5)	Opponent75)Auburn78)Marist76)UT Arlington71)Hartford75)LIU Brooklyn72)Rider70)Indiana	Date 2/21/15 11/11/11 11/19/13 12/29/09 11/23/12 11/21/09 3/23/12
<pre>&gt; (79-49) 5 (81-55) N THE ROAD irgin (Score) 4 (86-52) 1 (79-48) 5 (81-55) 4 (74-50) 2 (70-48) 2 (75-53) 3 (66-48) 3 (74-56) 7 (90-73) 5 (69-53) EUTRAL SITE irgin (Score) 9 (83-44) 9 (78-39) 3 (85-47) 2 (72-40) 9 (90-60) 9 (90-60) 9 (90-60) 9 (90-71)</pre>	Georgia at LSU Opponent at South Carolina at Portland at LSU at LSU at LSU at Alabama at Alabama at Auburn at Tennessee at Mississippi State at Indiana at Missouri Copponent vs. UCLA vs. W. Virginia vs. Penn State vs. Kansas vs. Wake Forest vs. Tennessee vs. ETSU	3/1/12 2/6/10 Date 2/4/12 11/19/10 2/6/10 1/28/12 1/17/15 2/25/15 12/12/09 1/29/15 Date 12/20/14 3/26/15 11/19/11 11/18/14 3/20/10 3/13/10 3/18/10	Points (Sc 110 (110-7 108 (108-5 105 (105-7 104 (104-6 104 (104-7 102 (102-5 102 (102-5 101 (101-7	Opponent75)Auburn78)Marist76)UT Arlington71)Hartford75)LIU Brooklyn72)Rider70)Indiana70)Arkansas	Date 2/21/15 11/11/11 11/19/13 12/29/09 11/23/12 11/21/09 3/23/12 1/23/10
<pre>&gt; (79-49) 5 (81-55) N THE ROAD rgin (Score) 4 (86-52) 4 (79-48) 5 (81-55) 4 (74-50) 2 (70-48) 2 (75-53) 3 (66-48) 3 (66-48) 3 (64-48) 3 (64-48) 3 (64-48) 3 (69-53) EUTRAL SITE rgin (Score) 9 (83-44) 9 (83-44) 9 (83-44) 9 (83-44) 9 (83-44) 9 (83-44) 9 (83-44) 9 (83-44) 9 (78-39) 8 (85-47) 2 (72-40) 9 (90-60) 9 (74-45) 9 (100-71) 4 (91-67)</pre>	Georgia at LSU Dpponent at South Carolina at Portland at LSU at LSU at LSU at Alabama at Auburn at Tennessee at Mississippi State at Indiana at Missouri Dpponent vs. UCLA vs. W. Virginia vs. Penn State vs. Kansas vs. Wake Forest vs. Tennessee vs. ETSU vs. Auburn	3/1/12 2/6/10 Date 2/4/12 11/19/10 2/6/10 1/28/12 1/17/15 2/25/15 12/12/09 1/29/15 Date Date 12/20/14 3/26/15 11/19/11 11/18/14 3/20/10 3/13/10 3/18/10 3/14/15	Points (Sc.           110 (110-7)           108 (108-5)           105 (105-7)           104 (104-6)           104 (104-7)           102 (102-5)           102 (102-5)	Opponent75)Auburn78)Marist76)UT Arlington71)Hartford75)LIU Brooklyn72)Rider70)Indiana70)Arkansas	Date 2/21/15 11/11/11 11/19/13 12/29/09 11/23/12 11/21/09 3/23/12
) (79-49) ; (81-55) <b>N THE ROAD</b> rgin (Score) 4 (86-52) (79-48) ; (81-55) 4 (74-50) 2 (70-48) 2 (75-53) 3 (66-48) 3 (66-48) 3 (66-48) 3 (66-53) <b>EUTRAL SITE</b> rgin (Score) 9 (83-44) 9 (78-39) 8 (85-47) 2 (72-40) 9 (72-40) 9 (72-45) 9 (100-71) 4 (91-67) 5 (79-56)	Georgia at LSU Dpponent at South Carolina at Portland at LSU at LSU at Alabama at Auburn at Tennessee at Missispipi State at Indiana at Missouri Dpponent vs. UCLA vs. W. Virginia vs. Penn State vs. Kansas vs. Wake Forest vs. Tennessee vs. ETSU vs. Auburn vs. Hampton	3/1/12 2/6/10 Date 2/4/12 11/19/10 2/6/10 1/28/12 1/17/15 1/19/13 2/17/15 2/25/15 12/12/09 1/29/15 Date Date 12/20/14 3/26/15 11/19/11 11/18/14 3/20/10 3/13/10 3/18/10 3/14/15 3/19/15	Points (Sc. 110 (110-7 108 (108-9 105 (105-7 104 (104-6 104 (104-7 102 (102-9 102 (102-9 101 (101-7 101 (101-7	Opponent75)Auburn78)Marist76)UT Arlington71)Hartford75)LIU Brooklyn72)Rider70)Indiana70)Arkansas89)Lafayette	Date 2/21/15 11/11/11 11/19/13 12/29/09 11/23/12 11/21/09 3/23/12 1/23/10 11/16/12
<pre>&gt; (79-49) &gt; (79-49) &gt; (81-55) N THE ROAD rgin (Score) 4 (86-52) 4 (79-48) &gt; (81-55) 4 (74-50) 2 (70-48) 2 (70-48) 2 (70-48) 2 (70-53) 8 (66-48) 3 (64-48) 3 (64-48) 3 (64-53) 5 (69-53) EUTRAL SITE rgin (Score) 9 (83-44) 9 (83-44) 9 (78-39) 8 (85-47) 2 (72-40) 9 (72-40) 9 (72-45) 9 (100-71) 4 (91-67) 8 (79-56)</pre>	Georgia at LSU Dpponent at South Carolina at Portland at LSU at LSU at LSU at Alabama at Auburn at Tennessee at Mississippi State at Indiana at Missouri Dpponent vs. UCLA vs. W. Virginia vs. Penn State vs. Kansas vs. Wake Forest vs. Tennessee vs. ETSU vs. Auburn	3/1/12 2/6/10 Date 2/4/12 11/19/10 2/6/10 1/28/12 1/17/15 2/25/15 12/12/09 1/29/15 Date Date 12/20/14 3/26/15 11/19/11 11/18/14 3/20/10 3/13/10 3/18/10 3/14/15	Points (Sc 110 (110-7 108 (108-5 105 (105-7 104 (104-6 104 (104-7 102 (102-5 102 (102-5 101 (101-7	Opponent75)Auburn78)Marist76)UT Arlington71)Hartford75)LIU Brooklyn72)Rider70)Indiana70)Arkansas89)Lafayette	Date 2/21/15 11/11/11 11/19/13 12/29/09 11/23/12 11/21/09 3/23/12 1/23/10
D (79-49) 5 (81-55) N THE ROAD (score) 4 (86-52) 1 (79-48) 5 (81-55) 4 (74-50) 2 (70-48) 2 (70-48) 2 (72-53) 8 (66-48) 8 (74-56) 7 (90-73) 5 (69-53) EUTRAL SITE rigin (score) 9 (83-44) 9 (78-39) 8 (85-47) 2 (72-40) 0 (90-60) 9 (74-45) 9 (100-71) 4 (91-67) 3 (79-56) 2 (73-52)	Georgia at LSU Opponent at South Carolina at Portland at LSU at LSU at LSU at Alabama at Auburn at Tennessee at Mississippi State at Indiana at Missouri Copponent vs. UCLA vs. W. Virginia vs. Penn State vs. Kansas vs. Wake Forest vs. Tennessee vs. ETSU vs. Auburn vs. Hampton vs. Little Rock	3/1/12 2/6/10 Date 2/4/12 11/19/10 2/6/10 1/28/12 1/17/15 1/19/13 2/17/15 2/25/15 12/12/09 1/29/15 Date Date 12/20/14 3/26/15 11/19/11 11/18/14 3/20/10 3/13/10 3/18/10 3/14/15 3/19/15	Points (Sc 110 (110-7 108 (108-5 105 (105-7 104 (104-6 104 (104-7 102 (102-5 102 (102-5 101 (101-7 101 (101-7 100 (100-7	Opponent75)Auburn78)Marist76)UT Arlington71)Hartford75)LIU Brooklyn72)Rider70)Indiana70)Arkansas79)Lafayette71)E. Tennessee St.	Date           2/21/15           11/11/11           11/19/13           12/29/09           11/23/12           11/21/09           3/23/12           1/23/10           11/16/12           3/18/10
D (79-49) 6 (81-55) N THE ROAD 4 (86-52) 1 (79-48) 6 (81-55) 4 (74-50) 2 (70-48) 2 (75-53) 8 (66-48) 8 (74-56) 7 (90-73) 6 (69-53) EUTRAL SITE brgin (Score) 9 (83-44) 9 (78-39) 8 (85-47) 2 (72-40) 0 (90-60) 9 (83-47) 2 (72-40) 0 (90-60) 9 (90-60) 9 (74-45) 9 (100-71) 4 (91-67) 3 (79-56) 2 (73-52) N THE ROAD	Georgia at LSU Opponent at South Carolina at Portland at LSU at LSU at LSU at Alabama at Auburn at Tennessee at Mississippi State at Indiana at Missouri Copponent vs. UCLA vs. W. Virginia vs. Penn State vs. Kansas vs. Wake Forest vs. Tennessee vs. ETSU vs. Auburn vs. Hampton vs. Little Rock	3/1/12 2/6/10 Date 2/4/12 11/19/10 2/6/10 1/28/12 1/17/15 1/19/13 2/17/15 2/25/15 12/12/09 1/29/15 Date 12/20/14 3/26/15 11/19/11 11/18/14 3/20/10 3/13/10 3/18/10 3/18/10 3/19/15 1/3/12	Points (Sc.           110 (110-7)           108 (108-9)           105 (105-7)           104 (104-7)           104 (104-7)           102 (102-9)           101 (101-7)           101 (101-7)           100 (100-7)           YEAR BY	Ore)Opponent'5)Auburn'8)Marist'6)UT Arlington'1)Hartford'5)LIU Brooklyn'2)Rider'0)Indiana'0)Arkansas'9)Lafayette'1)E. Tennessee St.	Date           2/21/15           11/11/11           11/19/13           12/29/09           11/23/12           11/21/09           3/23/12           1/23/10           11/16/12           3/18/10
) (79-49) 5 (81-55) N THE ROAD irgin (Score) 4 (86-52) 1 (79-48) 5 (81-55) 4 (74-50) 2 (70-48) 2 (75-53) 3 (66-48) 8 (74-56) 7 (90-73) 5 (69-53) EUTRAL SITE irgin (Score) 2 (83-44) 9 (78-39) 8 (85-47) 2 (72-40) 9 (90-60) 9 (74-45) 9 (100-71) 4 (91-67) 8 (79-56) 2 (73-52) N THE ROAD Irgin (Score)	Georgia at LSU Opponent at South Carolina at Portland at LSU at LSU at LSU at Alabama at Auburn at Tennessee at Mississippi State at Indiana at Missouri Copponent vs. UCLA vs. W. Virginia vs. Penn State vs. Wake Forest vs. Tennessee vs. ETSU vs. Auburn vs. Hampton vs. Little Rock	3/1/12 2/6/10 Date 2/4/12 11/19/10 2/6/10 1/28/12 1/17/15 2/25/15 12/12/09 1/29/15 Date 12/20/14 3/26/15 11/19/11 11/18/14 3/20/10 3/13/10 3/13/10 3/18/10 3/14/15 3/19/15 1/3/12 Date	Points (Sc 110 (110-7 108 (108-5 105 (105-7 104 (104-6 104 (104-7 102 (102-5 102 (102-5 101 (101-7 101 (101-7 100 (100-7	Opponent75)Auburn78)Marist76)UT Arlington71)Hartford75)LIU Brooklyn72)Rider70)Indiana70)Arkansas79)Lafayette71)E. Tennessee St.	Date           2/21/15           11/11/11           11/19/13           12/29/09           11/23/12           11/21/09           3/23/12           1/23/10           11/16/12           3/18/10
) (79-49) 5 (81-55) N THE ROAD irgin (Score) 4 (86-52) 1 (79-48) 5 (81-55) 4 (74-50) 2 (70-48) 2 (75-53) 3 (66-48) 3 (74-56) 7 (90-73) 5 (69-53) EUTRAL SITE irgin (Score) 9 (83-44) 9 (78-39) 8 (85-47) 2 (72-40) 9 (90-60) 9 (74-45) 9 (100-71) 4 (91-67) 3 (79-56) 2 (73-52) N THE ROAD irgin (Score) 4 (86-52)	Georgia at LSU Opponent at South Carolina at Portland at LSU at LSU at LSU at Alabama at Aluburn at Tennessee at Mississippi State at Indiana at Missouri Opponent vs. UCLA vs. W. Virginia vs. Penn State vs. Wake Forest vs. Tennessee vs. ETSU vs. Auburn vs. Hampton vs. Little Rock	3/1/12 2/6/10 Date 2/4/12 11/19/10 2/6/10 1/28/12 1/17/15 2/25/15 12/12/09 1/29/15 Date Date 12/20/14 3/26/15 11/19/11 11/18/14 3/20/10 3/13/10 3/18/10 3/14/15 3/19/15 1/3/12 Date Date	Points (Sc.           110 (110-7)           108 (108-9)           105 (105-7)           104 (104-7)           104 (104-7)           102 (102-9)           101 (101-7)           101 (101-7)           100 (100-7)           YEAR BY Year	Ore)Opponent'5)Auburn'8)Marist'6)UT Arlington'1)Hartford'5)LIU Brooklyn'2)Rider'0)Indiana'0)Arkansas'9)Lafayette'1)E. Tennessee St.YEAR 100-POINT SCORNo.	Date           2/21/15           11/11/11           11/19/13           12/29/09           11/23/12           11/21/09           3/23/12           1/23/10           11/16/12           3/18/10
D (79-49) 6 (81-55) N THE ROAD argin (Score) 4 (86-52) 1 (79-48) 6 (81-55) 4 (74-50) 2 (70-48) 2 (75-53) 8 (66-48) 8 (64-48) 8 (74-56) 7 (90-73) 6 (69-53) EUTRAL SITE argin (Score) 9 (83-44) 9 (78-39) 8 (85-47) 2 (72-40) 0 (90-60) 9 (74-45) 9 (74-45) 9 (100-71) 4 (91-67) 3 (79-56) 2 (73-52) N THE ROAD argin (Score) 4 (86-52) 6 (81-55)	Georgia at LSU Opponent at South Carolina at Portland at LSU at LSU at Alabama at Auburn at Tennessee at Mississippi State at Indiana at Missouri Opponent vs. UCLA vs. W. Virginia vs. Penn State vs. Kansas vs. Wake Forest vs. Tennessee vs. ETSU vs. Auburn vs. Hampton vs. Little Rock	3/1/12 2/6/10 Date 2/4/12 11/19/10 2/6/10 1/28/12 1/17/15 2/25/15 12/12/09 1/29/15 Date Date 12/20/14 3/26/15 11/19/11 11/18/14 3/20/10 3/13/10 3/13/10 3/13/10 3/18/10 3/14/15 3/19/15 1/3/12 Date	Points (Sc. 110 (110-7)           108 (108-9)           105 (105-7)           104 (104-7)           104 (104-7)           102 (102-9)           101 (101-7)           101 (101-7)           101 (101-7)           100 (100-7)           YEAR BY           Year           2010	Opponent75)Auburn78)Marist76)UT Arlington71)Hartford75)LIU Brooklyn75)Rider70)Indiana70)Arkansas79)Lafayette71)E. Tennessee St.72YeAR73100-POINT SCOR74No.	Date           2/21/15           11/11/11           11/19/13           12/29/09           11/23/12           11/21/09           3/23/12           1/23/10           11/16/12           3/18/10
D (79-49) 6 (81-55) N THE ROAD argin (Score) 4 (86-52) 1 (79-48) 6 (81-55) 4 (74-50) 2 (70-48) 2 (70-48) 2 (75-53) 8 (66-48) 8 (74-56) 7 (90-73) 6 (69-53) EUTRAL SITE argin (Score) 9 (83-44) 9 (78-39) 8 (85-47) 2 (72-40) D (90-60) 9 (74-45) 9 (100-71) 4 (91-67) 3 (79-56) 2 (73-52)	Georgia at LSU Opponent at South Carolina at Portland at LSU at LSU at Alabama at Auburn at Tennessee at Mississippi State at Indiana at Missouri Opponent vs. UCLA vs. W. Virginia vs. Penn State vs. Kansas vs. Wake Forest vs. Tennessee vs. ETSU vs. Auburn vs. Hampton vs. Little Rock	3/1/12 2/6/10 Date 2/4/12 11/19/10 2/6/10 1/28/12 1/17/15 2/25/15 12/12/09 1/29/15 Date Date 12/20/14 3/26/15 11/19/11 11/18/14 3/20/10 3/13/10 3/13/10 3/18/10 3/14/15 3/19/15 1/3/12 Date Date	Points (Sc. 110 (110-7)           108 (108-9)           105 (105-7)           104 (104-7)           104 (104-7)           102 (102-9)           101 (101-7)           101 (101-7)           101 (101-7)           100 (100-7)           YEAR BY           Year           2010           2011	Opponent75)Auburn78)Marist76)UT Arlington71)Hartford75)LIU Brooklyn75)Rider70)Indiana70)Arkansas79)Lafayette71)E. Tennessee St.72Year73Arkansas74O	Date           2/21/15           11/11/11           11/19/13           12/29/09           11/23/12           11/21/09           3/23/12           1/23/10           11/16/12           3/18/10
D (79-49) 6 (81-55) N THE ROAD argin (Score) 4 (86-52) 1 (79-48) 6 (81-55) 4 (74-50) 2 (70-48) 2 (75-53) 8 (66-48) 8 (64-48) 8 (74-56) 7 (90-73) 6 (69-53) EUTRAL SITE argin (Score) 9 (83-44) 9 (78-39) 8 (85-47) 2 (72-40) 0 (90-60) 9 (74-45) 9 (74-45) 9 (100-71) 4 (91-67) 3 (79-56) 2 (73-52) N THE ROAD argin (Score) 4 (86-52) 6 (81-55)	Georgia at LSU Opponent at South Carolina at Portland at LSU at LSU at Alabama at Auburn at Tennessee at Mississippi State at Indiana at Missouri Opponent vs. UCLA vs. W. Virginia vs. Penn State vs. Kansas vs. Wake Forest vs. Tennessee vs. ETSU vs. Auburn vs. Hampton vs. Little Rock	3/1/12 2/6/10 Date 2/4/12 11/19/10 2/6/10 1/28/12 1/17/15 2/25/15 12/12/09 1/29/15 Date Date 12/20/14 3/26/15 11/19/11 11/18/14 3/20/10 3/13/10 3/13/10 3/13/10 3/18/10 3/14/15 3/19/15 1/3/12 Date	Points (Sc. 110 (110-7)           108 (108-9)           105 (105-7)           104 (104-7)           104 (104-7)           102 (102-9)           101 (101-7)           101 (101-7)           101 (101-7)           100 (100-7)           YEAR BY           Year           2010	Opponent75)Auburn78)Marist76)UT Arlington71)Hartford75)LIU Brooklyn75)Rider70)Indiana70)Arkansas79)Lafayette71)E. Tennessee St.72YeAR73100-POINT SCOR74No.	Date           2/21/15           11/11/11           11/19/13           12/29/09           11/23/12           11/21/09           3/23/12           1/23/10           11/16/12           3/18/10
) (79-49) 5 (81-55) N THE ROAD irgin (Score) 4 (86-52) 1 (79-48) 5 (81-55) 4 (74-50) 2 (70-48) 2 (75-53) 8 (66-48) 8 (64-48) 8 (74-56) 7 (90-73) 5 (69-53) EUTRAL SITE irgin (Score) 9 (83-44) 9 (83-44) 9 (78-39) 8 (85-47) 2 (72-40) 9 (78-39) 8 (85-47) 2 (72-40) 9 (78-39) 8 (85-47) 2 (72-40) 9 (78-39) 8 (85-47) 2 (72-40) 9 (78-39) 8 (85-47) 2 (72-50) N THE ROAD irgin (Score) 4 (86-52) 5 (81-55) 4 (74-50)	Georgia at LSU Opponent at South Carolina at Portland at LSU at LSU at Alabama at Auburn at Tennessee at Mississippi State at Indiana at Missouri Opponent vs. UCLA vs. W. Virginia vs. Penn State vs. Kansas vs. Wake Forest vs. Tennessee vs. ETSU vs. Auburn vs. Hampton vs. Little Rock	3/1/12 2/6/10 Date 2/4/12 11/19/10 2/6/10 1/28/12 1/17/15 2/25/15 12/12/09 1/29/15 Date Date 12/20/14 3/26/15 11/19/11 11/18/14 3/20/10 3/13/10 3/13/10 3/18/10 3/14/15 3/19/15 1/3/12 Date Date	Points (Sc. 110 (110-7)           108 (108-5)           105 (105-7)           104 (104-6)           104 (104-7)           102 (102-5)           101 (101-7)           100 (100-7)           YEAR BY Y           Year           2010           2011           2012	Ore)Opponent5)Auburn(8)Marist(6)UT Arlington(1)Hartford(2)Rider(2)Rider(0)Indiana(2)Arkansas(9)Lafayette(1)E. Tennessee St.(7)YEAR 100-POINT SCOR(4)022	Date           2/21/15           11/11/11           11/19/13           12/29/09           11/23/12           11/21/09           3/23/12           1/23/10           11/16/12           3/18/10
) (79-49) 5 (81-55) N THE ROAD rgin (Score) 4 (86-52) 4 (74-50) 5 (81-55) 4 (74-50) 5 (81-55) 4 (74-50) 5 (90-73) 5 (66-48) 5 (74-56) 7 (90-73) 5 (69-53) 5 (010-71) 6 (83-44) 9 (78-39) 9 (88-47) 9 (78-39) 9 (78-39) 9 (88-47) 9 (78-39) 9 (88-47) 9 (78-39) 9 (88-47) 9 (78-39) 9 (88-47) 9 (78-39) 9 (78-39) 9 (88-47) 9 (78-39) 9 (78-39) 9 (78-39) 9 (78-55) 9 (78-55) 9 (79-56) 1 (79-	Georgia at LSU Opponent at South Carolina at Portland at LSU at LSU at LSU at Alabama at Auburn at Tennessee at Mississippi State at Indiana at Missouri COpponent vs. UCLA vs. W. Virginia vs. Penn State vs. Kansas vs. Wake Forest vs. Tennessee vs. ETSU vs. Auburn vs. Hampton vs. Little Rock IN THE SEC Opponent at South Carolina at LSU at Auburn	3/1/12 2/6/10 Date 2/4/12 11/19/10 2/6/10 1/28/12 1/17/15 1/19/13 2/17/15 2/25/15 12/12/09 1/29/15 12/20/14 3/26/15 11/19/11 11/18/14 3/20/10 3/13/10 3/18/10 3/18/10 3/18/10 3/18/10 3/18/15 1/3/12 Date 2/4/12 2/6/10 1/28/12 1/19/13	Points (Sc. 110 (110-7)           108 (108-5)           105 (105-7)           104 (104-7)           102 (102-5)           101 (101-7)           101 (101-7)           100 (100-7)           YEAR BY Y           Year           2010           2011           2012           2013	Ore)Opponent75)Auburn(8)Marist(6)UT Arlington(7)Hartford(7)Hartford(75)LIU Brooklyn(2)Rider(9)Indiana(9)Lafayette(1)E. Tennessee St.(7)Yean State(7)Arkansas(9)Lafayette(1)E. Tennessee St.(7)Yean State(7)Arkansas	Date           2/21/15           11/11/11           11/19/13           12/29/09           11/23/12           11/21/09           3/23/12           1/23/10           11/16/12           3/18/10
(79-49) (81-55) <b>N THE ROAD</b> rgin (Score) (86-52) (79-48) (74-50) (74-50) (74-56) (90-73) (66-48) (74-56) (90-73) (66-48) (83-44) (78-39) (83-47) (78-39) (88-47) (78-39) (88-47) (74-45) (91-67) (91-67) (91-67) (73-52) <b>N THE ROAD</b> rgin (Score) (86-52) (81-55) (74-450) (70-48) (75-56) (70-48) (70-48) (70-48) (86-52) (70-48) (70-48) (70-48) (66-48) (86-52) (70-48) (70-48) (70-48) (70-48) (70-48) (70-48) (75-56) (70-48) (70-48) (70-48) (70-48) (70-48) (70-48) (70-48) (70-48) (70-48) (70-56) (70-48) (70-48) (70-48) (70-48) (70-48) (70-48) (70-48) (70-48) (70-48) (70-48) (70-48) (70-48) (70-48) (70-48) (70-48) (70-48) (70-48) (70-48) (70-48)	Georgia at LSU Opponent at South Carolina at Portland at LSU at LSU at LSU at Alabama at Aluburn at Tennessee at Mississippi State at Indiana at Missouri Copponent vs. UCLA vs. W. Virginia vs. Penn State vs. Wake Forest vs. Tennessee vs. ETSU vs. Auburn vs. Hampton vs. Little Rock IN THE SEC Opponent at South Carolina at LSU at LSU at Alabama at Tennessee	3/1/12 2/6/10 Date 2/4/12 11/19/10 2/6/10 1/28/12 1/17/15 2/25/15 12/12/09 1/29/15 Date Date 12/20/14 3/26/15 11/19/11 11/18/14 3/20/10 3/13/10 3/13/10 3/18/10 3/14/15 3/19/15 1/3/12 Date Date	Points (Sc. 110 (110-7)           108 (108-5)           105 (105-7)           104 (104-6)           104 (104-7)           102 (102-5)           101 (101-7)           100 (100-7)           YEAR BY Y           Year           2010           2011           2012	Ore)Opponent5)Auburn(8)Marist(6)UT Arlington(1)Hartford(2)Rider(2)Rider(0)Indiana(2)Arkansas(9)Lafayette(1)E. Tennessee St.(7)YEAR 100-POINT SCOR(4)022	Date           2/21/15           11/11/11           11/19/13           12/29/09           11/23/12           11/21/09           3/23/12           1/23/10           11/16/12           3/18/10
) (79-49) ; (81-55) <b>X THE ROAD</b> rgin (Score) 4 (86-52) ; (79-48) ; (81-55) 4 (74-50) 2 (70-48) 2 (75-53) 3 (66-48) 3 (74-56) 7 (90-73) 5 (69-53) <b>EUTRAL SITE</b> rgin (Score) 9 (90-73) 5 (69-53) <b>EUTRAL SITE</b> rgin (Score) 9 (90-60) 9 (74-45) 9 (78-39) 8 (85-47) 1 (72-40) 9 (90-60) 9 (74-45) 9 (70-60) 9 (74-45) 9 (79-56) 1 (79-56) 1 (79-56) 1 (79-55) 1 (70-53) 2 (70-48) 3 (74-50) 2 (70-48) 3 (66-48) 5 (74-56)	Georgia at LSU Opponent at South Carolina at Portland at LSU at LSU at LSU at Alabama at Auburn at Tennessee at Mississippi State at Indiana at Missouri Opponent vs. UCLA vs. W. Virginia vs. Penn State vs. Kansas vs. Wake Forest vs. Tennessee vs. ETSU vs. Auburn vs. Little Rock IN THE SEC Opponent at South Carolina at LSU at LSU at Alabama at Tennessee at Mississippi State	3/1/12 2/6/10 Date 2/4/12 11/19/10 2/6/10 1/28/12 1/17/15 2/25/15 12/12/09 1/29/15 Date Date 12/20/14 3/26/15 11/19/11 11/18/14 3/20/10 3/13/10 3/13/10 3/14/15 3/19/15 1/3/12 Date Date	Points (Sc. 110 (110-7)           108 (108-5)           105 (105-7)           104 (104-7)           102 (102-5)           101 (101-7)           101 (101-7)           100 (100-7)           YEAR BY Y           Year           2010           2011           2012           2013           2014	Ore)Opponent75)Auburn(8)Marist(6)UT Arlington(7)Hartford(7)Hartford(75)LIU Brooklyn(9)Indiana(10)Indiana(10)Arkansas(9)Lafayette(11)E. Tennessee St.(7)YEAR 100-POINT SCOR(7)A(7)22211	Date           2/21/15           11/11/11           11/19/13           12/29/09           11/23/12           11/21/09           3/23/12           1/23/10           11/16/12           3/18/10
(79-49) (79-49) (81-55) <b>X THE ROAD</b> rgin (Score) (70-48) (74-50) (74-50) (74-53) (66-48) (74-56) (90-73) (69-53) <b>EUTRAL SITE</b> rgin (Score) (83-44) (78-39) (85-47) (72-40) (90-60) (72-40) (90-60) (74-45) (100-71) (91-67) (79-56) (73-52) <b>X THE ROAD</b> rgin (Score) (86-52) (74-50) (75-53) (74-50) (75-53) (74-50) (74-50) (75-53) (74-50) (74-50) (75-53) (74-56) (74-56) (74-56) (74-56) (74-56) (75-53) (74-56) (74-56) (74-56) (74-56) (74-56) (74-56) (74-56) (74-56) (74-56) (74-56) (74-56) (74-56) (74-56) (74-56) (74-56) (74-56) (74-56) (75-53) (74-56) (74-56) (74-56) (75-53) (74-56) (74-56) (74-56) (74-56) (74-56) (74-56) (75-53) (74-56) (74-56) (74-56) (74-56) (74-56) (74-56) (74-56) (75-53) (74-56)	Georgia at LSU <b>Opponent</b> at South Carolina at Portland at LSU at LSU at LSU at Alabama at Auburn at Tennessee at Mississippi State at Indiana at Missouri <b>Opponent</b> vs. UCLA vs. W. Virginia vs. Penn State vs. Kansas vs. Wake Forest vs. Kansas vs. Wake Forest vs. Tennessee vs. ETSU vs. Auburn vs. Little Rock <b>IN THE SEC</b> <b>Opponent</b> at South Carolina at LSU at LSU at Auburn at Tennessee at Missispipi State at Missispipi State at Missouri	3/1/12 2/6/10 Date 2/4/12 11/19/10 2/6/10 1/28/12 1/17/15 2/25/15 12/12/09 1/29/15 Date Date 12/20/14 3/26/15 11/19/11 11/18/14 3/20/10 3/13/10 3/13/10 3/13/10 3/14/15 3/19/15 1/3/12 Date Date 2/4/12 2/6/10 1/28/12 1/19/13 1/17/15 2/17/15 2/17/15 2/17/15 2/15/15	Points (Sc. 110 (110-7)           108 (108-9)           105 (105-7)           104 (104-7)           104 (104-7)           102 (102-9)           101 (101-7)           101 (101-7)           100 (100-7)           YEAR BY Y           Year           2010           2011           2012           2013           2014           2015	Ore)Opponent(5)Auburn(8)Marist(6)UT Arlington(7)Hartford(7)LIU Brooklyn(2)Rider(0)Indiana(0)Arkansas(9)Lafayette(1)E. Tennessee St.(7)Year 100-POINT SCOR(8)A(9)22211	Date           2/21/15           11/11/11           11/19/13           12/29/09           11/23/12           11/21/09           3/23/12           1/23/10           11/16/12           3/18/10
(79-49) (81-55) <b>J THE ROAD</b> rgin (Score) (86-52) (79-48) (81-55) (74-50) (70-48) (74-50) (70-48) (74-56) (90-73) (69-53) <b>J TRAL SITE</b> rgin (Score) (83-44) (78-39) (83-44) (72-40) (90-60) (74-45) (100-71) (91-67) (73-52) <b>J THE ROAD</b> rgin (Score) (86-52) (81-55) (73-52) <b>J THE ROAD</b> rgin (Score) (86-52) (81-55) (73-52) <b>J THE ROAD</b> rgin (Score) (86-52) (81-55) (74-48) (74-56) (69-53) (74-56) (69-53) (68-53)	Georgia at LSU Opponent at South Carolina at Portland at LSU at LSU at LSU at Alabama at Auburn at Tennessee at Mississippi State at Indiana at Adusurn at Tennessee at Missouri Copponent vs. UCLA vs. W. Virginia vs. Penn State vs. Kansas vs. Wake Forest vs. Tennessee vs. ETSU vs. Auburn vs. Hampton vs. Little Rock IN THE SEC Opponent at South Carolina at LSU at Auburn at Alabama at Tennessee at Mississippi State at Auburn at Auburn at Auburn at Auburn at Auburn	3/1/12 2/6/10 Date 2/4/12 11/19/10 2/6/10 1/28/12 1/17/15 1/19/13 2/17/15 2/25/15 12/12/09 1/29/15 12/20/14 3/26/15 11/19/11 11/18/14 3/26/15 11/19/11 11/18/14 3/20/10 3/13/10 3/18/10 3/19/15 1/3/12	Points (Sc. 110 (110-7)           108 (108-5)           105 (105-7)           104 (104-7)           102 (102-5)           101 (101-7)           101 (101-7)           100 (100-7)           YEAR BY Y           Year           2010           2011           2012           2013           2014	Ore)Opponent75)Auburn(8)Marist(6)UT Arlington(7)Hartford(7)Hartford(75)LIU Brooklyn(9)Indiana(10)Indiana(10)Arkansas(9)Lafayette(11)E. Tennessee St.(7)YEAR 100-POINT SCOR(7)A(7)22211	Date           2/21/15           11/11/11           11/19/13           12/29/09           11/23/12           11/21/09           3/23/12           1/23/10           11/16/12           3/18/10
(79-49) (81-55) <b>X THE ROAD</b> rgin (Score) (86-52) (79-48) (81-55) (74-50) (70-48) (75-53) (66-48) (74-56) (90-73) (69-53) <b>XUTRAL SITE</b> rgin (Score) (83-44) (78-39) (85-47) (72-40) (90-60) (74-45) (100-71) (91-67) (79-56) (73-52) <b>X THE ROAD</b> rgin (Score) (86-52) (81-55) (74-50) (75-53) (70-48) (66-48) (74-56) (69-53)	Georgia at LSU <b>Opponent</b> at South Carolina at Portland at LSU at LSU at LSU at Alabama at Auburn at Tennessee at Mississippi State at Indiana at Missouri <b>Opponent</b> vs. UCLA vs. W. Virginia vs. Penn State vs. Kansas vs. Wake Forest vs. Kansas vs. Wake Forest vs. Tennessee vs. ETSU vs. Auburn vs. Little Rock <b>IN THE SEC</b> <b>Opponent</b> at South Carolina at LSU at LSU at Auburn at Tennessee at Missispipi State at Missispipi State at Missouri	3/1/12 2/6/10 Date 2/4/12 11/19/10 2/6/10 1/28/12 1/17/15 2/25/15 12/12/09 1/29/15 Date Date 12/20/14 3/26/15 11/19/11 11/18/14 3/20/10 3/13/10 3/13/10 3/13/10 3/14/15 3/19/15 1/3/12 Date Date 2/4/12 2/6/10 1/28/12 1/19/13 1/17/15 2/17/15 2/17/15 2/17/15 2/15/15	Points (Sc. 110 (110-7)           108 (108-9)           105 (105-7)           104 (104-7)           104 (104-7)           102 (102-9)           101 (101-7)           101 (101-7)           100 (100-7)           YEAR BY Y           Year           2010           2011           2012           2013           2014           2015	Ore)Opponent(5)Auburn(8)Marist(6)UT Arlington(7)Hartford(7)LIU Brooklyn(2)Rider(0)Indiana(0)Arkansas(9)Lafayette(1)E. Tennessee St.(7)Year 100-POINT SCOR(8)A(9)22211	Date           2/21/15           11/11/11           11/19/13           12/29/09           11/23/12           11/21/09           3/23/12           1/23/10           11/16/12           3/18/10

# **CALIPARI ERA SINGLE-GAME TEAM RECORDS**

# **MOST FIELD GOALS**

FGs.	Орр.	Date
46	Marist	11/11/11
44	Auburn	2/21/15
42	LIU-Brooklyn	11/23/12
41	Hartford	12/29/09
40	Lafayette	11/16/12
38	Wake Forest	3/20/10
37	Arkansas	1/23/10
36	Sam Houston	11/19/09
36	vs. UNC Ashe.	11/30/09
36	at Florida	1/12/10

# FEWEST FIELD GOALS

Орр.	Date
at S. Carolina	3/1/14
Alabama	3/4/14
Louisville	12/31/11
at Auburn	2/12/14
vs. LSU	3/9/12
vs. Vanderbilt	3/15/13
vs. Florida	3/16/14
vs. UConn	4/7/14
at Texas A&M	1/10/15
at S. Carolina	1/24/15
	at S. Carolina Alabama Louisville at Auburn vs. LSU vs. Vanderbilt vs. Florida vs. Uconn at Texas A&M

# MOST FIELD-GOAL ATTEMPTS

FGs.	Opp.	Date	
77	Arkansas	1/23/10	
76	Arkansas	2/27/14	
75	Marist	11/11/11	
73	at LSU	1/28/14	
71	at Georgia	1/8/11	
71	at Arkansas	2/23/11	
71	Baylor	12/1/12	
70	at Florida	1/12/10	
70	LSU	1/15/11	
70	Grand Canyon	11/14/14	

# FEWEST FIELD-GOAL ATTEMPTS

FGs.	Орр.	Date
39	at S. Carolina	1/24/15
40	at R. Morris	3/19/13
41	Tennessee	1/31/12
41	Alabama	1/31/15
42	vs. Cleveland St.	11/24/09
42	vs. LSU	3/9/12
42	vs. Providence	12/1/13
42	Florida	2/15/14
43	at Auburn	1/16/10
43	at Arkansas	3/2/13

### **MOST FREE THROWS**

FTs.	Орр.	Date
35	vs. Indiana	3/23/12
33	at S. Carolina	3/1/14
32	Louisville	12/31/11
31	Indiana	12/11/10
31	Morehead St.	11/21/12
30	vs. Baylor	3/25/12
30	UNC Asheville	11/8/13
30	vs. Auburn	3/14/15
29	at N. Carolina	12/14/13
29	Illinois State	11/30/15

### FEWEST FREE THROWS

FTs.	Орр.	Date	
4	vs. UConn	4/2/11	
6	vs. Princeton	3/17/11	
6	at Alabama	1/22/13	
6	at Florida	2/12/13	
6	vs. Michigan	3/30/14	
7	vs. Wake Forest	3/20/10	
7	at Georgia	1/24/12	
7	at Florida	3/4/12	
7	vs. UCLA	12/20/14	
7	at LSU	2/10/15	

# MOST FREE-THROW ATTEMPTS

MOST FREE-THROW ATTEMPTS			
FTs.	Орр.	Date	
48	UNC Asheville	11/8/13	
46	Illinois State	11/30/15	
44	Indiana	12/11/10	
44	vs. Baylor	3/25/12	
43	Louisville	12/31/11	
43	at N. Carolina	12/14/13	
42	at S. Carolina	3/1/14	
41	Morehead St.	11/21/12	
41	vs. LSU	3/14/14	
40	Alabama	1/21/12	
40	E. Michigan	11/27/13	
40	at Arkansas	1/14/14	
40	at Auburn	2/12/14	
40	Ole Miss	1/6/15	
FEWEST FREE-THROW ATTEMPTS			
FTs.	Орр.	Date	

1 101	ehb.	2410
10	vs. Wisconsin	4/4/15
11	vs. Princeton	3/17/11
11	Georgia	3/1/12
11	Florida	2/7/12
11	at Florida	3/4/12
11	at Alabama	1/22/13
11	at Florida	2/12/13
11	Mississippi St.	2/27/13
11	vs. Michigan	3/30/14
11	at LSU	2/10/15

# MOST 3-POINTERS

3s.	Opp.	Date	
15	vs. ETSU	3/18/10	
15	Georgia	3/1/12	
14	Hartford	12/29/09	
13	ETSU	11/12/10	
12	Vanderbilt	1/30/10	
12	Winthrop	12/22/10	
12	vs. N. Carolina	3/27/11	
12	Chattanooga	12/17/11	
12	vs. UCLA	12/20/14	

### **FEWEST 3-POINTERS**

Opp.	Date
vs. Alabama	3/12/10
Tennessee	1/31/12
vs. LSU	3/9/12
LSU	2/22/14
Texas	12/5/14
	vs. Alabama Tennessee vs. LSU LSU

# MOST 3-POINT ATTEMPTS

3s.	Орр.	Date
33	Arkansas	1/23/10
33	vs. ETSU	3/18/10
33	Chattanooga	12/17/11
32	vs. W. Virginia	3/27/10
28	Hartford	12/29/09
28	vs. Vanderbilt	3/11/12
28	Alabama	3/4/14
28	at Texas A&M	1/10/15
27	vs. UConn	4/2/11
27	Georgia	3/1/12

### FEWEST 3-POINT ATTEMPTS

3s.	Орр.	Date
5	at Tennessee	1/14/12
5	vs. Wisconsin	4/5/14
5	vs. Wisconsin	4/4/15
6	Vanderbilt	1/20/15
6	Florida	3/7/15
7	at Indiana	12/10/11
7	vs. Louisville	3/31/12
7	Providence	11/30/14
7	at Missouri	1/29/15

# **MOST REBOUNDS**

Rebs.	Opp.	Date	
59	Arkansas	1/23/10	
57	Louisville	12/31/11	
56	Robert Morris	11/17/13	
54	NJIT	11/14/15	
53	at LSU	2/6/10	
53	at Miss. State	2/16/10	
53	Montana St.	11/23/14	
53	at Texas A&M	1/10/15	
52	E. Michigan	1/2/13	
52	E. Michigan	11/27/13	

# **FEWEST REBOUNDS**

Rebs.	SI REBOUNDS	Date	
21	Opp. at Tennessee	2/16/13	
21	Alabama	1/31/15	
22	vs. Wisconsin	4/4/15	
24	Tennessee	1/18/14	
24	North Carolina	12/13/14	
24 24	Georgia	2/3/15	
	0		
25	at R. Morris	3/19/13	
25	vs. Baylor	12/6/13	
26 26	Mississippi St. vs. Princeton	2/15/11 3/17/11	
MOS	T OFFENSIVE REE	OUNDS	
Rebs.	Opp.	Date	
26	Arkansas	2/27/14	
24	vs. W. Virginia	3/27/10	
24	Grand Canyon	11/14/14	
22	Arkansas	1/23/10	
22	at Auburn	2/2/14	
22	NJIT	11/14/15	
21	at Indiana	12/12/09	
21	Baylor	12/1/12	
21	at S. Carolina	3/1/14	
21	Columbia	12/10/14	
21	Columbia	12/10/14	
FEWE	ST OFFENSIVE R	BOUNDS	
Rebs.	Орр.	Date	
3	at S. Carolina	1/24/14	
5	Georgia	1/29/11	
5	Mississippi State	2/15/11	
5	Alabama	1/31/15	
5	Georgia	2/3/15	
6	at Florida	2/5/11	
6	vs. Princeton	3/17/11	
6	Tennessee	1/31/12	
6	vs. Louisville	3/31/12	
6	at Florida	3/8/14	
6	vs. Wisconsin	4/4/15	
MOS	T DEFENSIVE REE	OUNDS	
Rebs.	Opp.	Date	
39	E. Michigan	1/2/13	
39	Robert Morris	11/17/13	
38	vs. Cleveland St.	11/24/09	
38	EKU	12/7/14	
38	vs. Hampton	3/19/15	
37	Arkansas		
37	Louisville	1/23/10 12/31/11	
37	at Texas A&M	1/10/15	
36	Marist	11/11/11	
36	Radford	11/23/11	
FEWE	ST DEFENSIVE RI	BOUNDS	
Rebs.	Opp.	Date	
9	at Tennessee	2/16/13	
12	North Carolina	12/12/14	

Rebs.	Орр.	Date
9	at Tennessee	2/16/13
13	North Carolina	12/13/14
15	at Alabama	1/18/11
15	vs. Baylor	12/6/13
16	vs. UConn	11/24/10
16	at Auburn	1/11/12
16	Texas A&M	1/12/13
16	Alabama	1/31/15
16	vs. Wisconsin	4/4/15

# **CALIPARI ERA SINGLE-GAME TEAM RECORDS**

Assts.	Opp.	Date	
30	Hartford	12/29/09	
28	vs. UNC Ash.	11/30/09	
28	LIU-Brooklyn	11/23/12	
25	vs. UCLA	12/20/14	
25	Auburn	2/21/15	
24	vs. ETSU	3/18/10	
24	Marist	11/11/11	
24	Boston	11/21/14	
23	Lafayette	11/16/12	
23	Samford	12/4/12	

# **FEWEST ASSISTS**

Assts.	Opp.	Date
5	LSU	2/22/14
6	Vanderbilt	3/1/11
7	vs. Washington	11/23/10
7	at Tennessee	1/14/12
7	Vanderbilt	2/20/13
7	vs. Vanderilt	3/15/13
7	Boise State	12/10/13
7	at Auburn	2/12/14
7	Arkansas	2/27/14
7	vs. Florida	3/13/15
7	vs. Wisconsin	4/4/15

# MOST TURNOVERS

TOs.	Opp.	Date
24	Morehead St.	11/13/09
23	Sam Houston	11/19/09
21	North Carolina	12/5/09
21	vs. ODU	11/20/11
21	Louisville	12/31/11
20	vs. Cleveland St.	11/24/09
20	E. Michigan	11/27/13
20	Albany	11/13/15

### **FEWEST TURNOVERS**

TOs.	Opp.	Date
3	at S. Carolina	2/4/12
3	at Georgia	3/3/15
4	Portland	11/26/11
4	vs. Wisconsin	4/5/14
4	Columbia	12/10/14
5	Alabama	1/31/15

# MOST BLOCKS

Blks.	Орр.	Date	
18	St. John's	12/1/11	
14	at Georgia	3/3/10	
13	Marist	11/11/11	
13	vs. Kansas	11/15/11	
13	Arkansas	1/17/12	
13	at Ole Miss	1/29/13	
13	vs. UCLA	12/20/14	

### **FEWEST BLOCKS**

Blks.	Орр.	Date	
1	at Florida	3/8/14	
1	vs. Wisconsin	4/5/14	
1	at Missouri	1/29/15	
1	Alabama	1/31/15	
1	Wright State	11/20/15	
1	at LSU	1/5/16	
2	vs. Notre Dame	12/8/10	
2	at Georgia	3/7/13	
2	vs. Vanderbilt	3/15/13	
2	at Vanderbilt	1/11/14	
2	vs. Georgia	3/15/14	
2	vs. Louisville	3/28/14	
2	at Florida	2/7/15	
2	vs. Ole Miss	1/2/16	

MOST STEALS		
Stls.	Орр.	Date
15	Lafayette	11/16/12
13	vs. UConn	12/9/09
13	vs. Ole Miss	1/2/16
12	vs. UNC Ash.	11/30/09
12	Georgia	1/9/10
12	vs. Cornell	3/25/10
12	Portland	11/26/11
12	Lipscomb	12/15/12
12	Providence	11/30/14
12	North Carolina	12/13/14
12	Boston U.	11/24/15

### FEWEST STEALS

Stls.	Opp.	Date	
0	vs. Baylor	12/6/13	
1	Florida	2/26/11	
1	vs. W. Virginia	3/19/11	
1	at R. Morris	3/19/13	
1	vs. Michigan St.	11/12/13	

### MOST PERSONAL FOULS

Fls.	Орр.	Date
31	at N. Carolina	12/14/13
31	at Arkansas	1/14/14
29	at S. Carolina	3/1/14
28	Vanderbilt	1/30/10
27	vs. W. Virginia	3/27/10
27	at UCLA	12/3/15
26	at N. Carolina	12/4/10
26	at Georgia	3/7/13
26	Texas	12/5/14
26	at Texas A&M	1/10/15
26	vs. Auburn	3/14/15

# FEWEST PERSONAL FOULS

Fls.	Орр.	Date
7	Hartford	12/29/09
8	vs. UNC Ash.	11/30/09
8	Drexel	12/21/09
8	Winthrop	12/22/10
8	vs. Princeton	3/17/11
8	vs. Florida	3/10/12
8	Lafayette	11/16/12
8	Montana St.	11/23/14

### **HIGHEST FIELD-GOAL PCT.**

Pct.	Орр.	Date
.677	LIU-Brooklyn	11/23/12
.647	Auburn	2/21/15
.645	Lafayette	11/16/12
.643	vs. Providence	12/1/13
.614	South Carolina	2/5/13
.613	Marist	11/11/11
.603	Hartford	12/29/09
.603	vs. Wake Forest	3/20/10
.600	Sam Houston	11/19/09
.593	Boston	11/30/10

### LOWEST FIELD-GOAL PCT.

Pct.	Орр.	Date					
.269	at S. Carolina	3/1/14					
.281	at Texas A&M	1/10/15					
.296	Baylor	12/1/12					
.298	Louisville	12/31/11					
.309	at Auburn	2/12/14					
.327	Alabama	3/4/14					
.339	vs. UConn	4/2/11					
.342	Arkansas	2/27/14					
.343	vs. W. Virginia	3/27/10					
.346	vs. Vanderbilt	3/15/13					

### HIGHEST FREE-THROW PCT.

Pct.	Орр.	Date							
1.000	Austin Peay	12/19/09							
1.000	Florida	2/7/12							
.958	Tennessee	1/18/14							
.955	at Florida	2/7/15							
.946	vs. Indiana	3/23/12							
.923	at Miss. State	2/25/15							

.900	at Ole Miss	2/18/14
.900	vs. Wisconsin	4/4/15
.895	Drexel	12/21/09
.889	Tennessee	1/31/12
.889	at Alabama	1/17/15
min 10	attempts	

# LOWEST FREE-THROW PCT.

Pct.	Opp.	Date	
.333	vs. UConn	4/2/11	
.391	ETSU	11/12/10	
.412	vs. Wake Forest	3/20/10	
.471	Providence	11/30/14	
.478	at Louisville	12/29/12	
.500	vs. Oklahoma	11/22/10	
.500	vs. Vanderbilt	3/15/13	
.500	vs. Georgia	3/15/14	
.500	vs. Ole Miss	1/2/16	
.522	at LSU	1/5/16	
.522	vs. Baylor	12/6/13	
min 10	attempts		

### **HIGHEST 3-POINT PERCENTAGE**

Pct.	Opp.	Date	
.692	Drexel	12/21/09	
.667	Austin Peay	12/19/09	
.636	vs. Michigan	3/30/14	
.625	Boston	11/30/10	
.600	Florida	2/7/12	
.583	at Florida	2/5/11	
.583	vs. Arkansas	3/15/15	
.579	Lafayette	11/16/12	
.571	at Missouri	2/1/14	
.563	vs. Georgia	3/15/14	
min 10	attempts		

### LOWEST 3-POINT PERCENTAGE

Pct.	Opp.	Date	
.077	vs. Alabama	3/12/10	
.083	Texas	12/5/14	
.091	at Tennessee	2/27/10	
.100	Tennessee	1/31/12	
.118	Columbia	12/10/14	
.125	vs. Cornell	3/25/10	
.125	vs. W. Virginia	3/27/10	
.125	vs. LSU	3/9/12	
.143	Louisville	1/2/10	
.143	Georgia	1/9/10	
<i>min 10</i>	attempts		

### HIGHEST REBOUND MARGIN

Mg.	Орр.	Date
+31	NJIT	11/14/15
+30	Grand Canyon	11/14/14
+28	N. Kentucky	11/10/13
+27	vs. Little Rock	1/3/12
+26	Louisville	12/31/11
+25	Eastern Kentucky	12/9/15
+25	at Indiana	12/12/09
+25	E. Michigan	1/2/13
+24	South Carolina	2/14/15
+23	Drexel	12/21/09
+23	Robert Morris	11/17/13

### LOWEST REBOUND MARGIN

Mg.	Орр.	Date	
-18	at Tennessee	2/16/13	
-16	vs. Maryland	11/9/12	
-16	vs. Baylor	12/6/13	
-15	Tennessee	1/18/14	
-14	at LSU	1/6/16	
-12	vs. Alabama	3/12/10	
-12	at S. Carolina	1/24/14	
-12	Georgia	2/3/15	
-12	vs. Wisconsin	4/4/15	
-11	Texas	12/5/14	
-10	at Georgia	3/3/10	

# Marcus Lee • 6-9 • 224 • Junior • Forward

# Antioch, Calif. (Deer Valley)

KENTUCKY

ПГ

- Second on the team in rebounding with a career-best 6.9 average. Has a team-best 44 offensive rebounds this year
- Shooting a career-best 65 percent from the field this year
   Ranks third in the SEC in shooting percentage
- Ranks third in the SEC in blocks per game (1.9)
- Blocked a career-high five shots vs. Eastern Kentucky and Arizona State. Five blocks is the most by any Wildcat in a game this year
- The first junior or senior at UK with at least five blocks in consecutive games since Andre Riddick in 1993-1994
- Notched his first career double-double with 10 points and 10 rebounds in the win over No. 5 Duke
- Has two double-doubles this year

Marcus has a number of pregame titions. but one of his superstitions is not

Did You Know ...

- Has scored in double figures in eight games this season
  Has played in 78 career games, including all 39 in 2014-15
- Named to the 2015 SEC Community Service Team

superstitions, but one of his superstitions is not telling anyone what they are.

# Marcus Lee's 2015-16 Game-by-Game Stats Total 3-Pointers Free throws Rebounds

				100	al	3-P0IN	ers	Free th	rows		Redon	nas								
Opponent	Date	gs	min	fg-fga	pct	3fg-fga	pct	ft-fta	pct	off	def	tot	avg	pf	а	t/o	blk	sti	pts	avg
ALBANY	11/13/15	*	27	5-7	.714	0-0	.000	2-7	.286	5	3	8	8.0	2	3	1	3	0	12	12.0
NJIT	11/14/15	*	20	4-8	.500	0-0	.000	2-2	1.000	7	1	8	8.0	3	0	0	3	1	10	11.0
vs #5/4 Duke	11/17/15	*	22	5-10	.500	0-0	.000	0-0	.000	5	5	10	8.7	5	1	1	2	0	10	10.7
WRIGHT STATE	11/20/15	*	23	0-1	.000	0-0	.000	0-1	.000	1	6	7	8.3	0	0	0	0	1	0	8.0
BOSTON U.	11/24/15	*	18	4-4	1.000	0-0	.000	1-4	.250	2	0	2	7.0	3	0	2	1	1	9	8.2
vs USF	11/27/15	*	19	2-5	.400	0-0	.000	0-1	.000	3	3	6	6.8	2	0	0	0	1	4	7.5
ILLINOIS STATE	11/30/15		30	6-8	.750	0-0	.000	1-2	.500	7	5	12	7.6	3	0	1	2	0	13	8.3
at UCLA	12/03/15	*	4	1-1	1.000	0-0	.000	0-0	.000	0	2	2	6.9	1	0	0	0	0	2	7.5
EKU	12/9/15		25	5-5	1.000	0-0	.000	1-1	1.000	3	5	8	7.0	2	0	4	5	0	11	7.9
ARIZONA STATE	12/12/15		29	6-8	.750	0-0	.000	2-5	.400	2	5	7	7.0	2	0	1	5	1	14	8.5
vs Ohio State	12/19/15		30	4-7	.571	0-0	.000	4-5	.800	2	7	9	7.2	5	0	2	2	2	12	8.8
#16/15 LOUISVILLE	12/26/15	*	30	4-5	.800	0-0	.000	0-0	.000	4	3	7	7.2	4	0	1	1	1	8	8.8
OLE MISS	01/02/16	*	28	6-9	.667	0-0	.000	1-5	.200	3	5	8	7.2	2	0	0	2	0	13	9.1
at LSU	01/05/16	*	5	0-2	.000	0-0	.000	0-0	.000	0	2	2	6.9	5	0	2	0	0	0	8.4
Totals		10	310	52-80	.650	0-0	.000	14-33	.424	44	52	96	6.9	39	4	15	26	8	118	8.4

# 2015-16 Averages

Games played	
Minutes/game	
Points/game	8.4
FG Pct	65.0
FT Pct	
Rebounds/game	6.9
Assists/game	0.3
Turnovers/game	
Assist/turnover ratio	0.3
Steals/game	0.6
Blocks/game	
-	

# **Season Highs**

# **Career Highs**

Points
3-FG Atts
FT Made
FT Pct (min 3 made)800 (4-5) vs. Ohio St. (12/19/15)
Rebounds
Assists
Steals2 vs. Ohio State (12/19/15)
Blocks 5, twice, last vs. ARIZONA ST. (12/12/15)
Minutes 30, 3x, last vs. LOUISVILLE (12/26/15)

	Marcus Lee's Career Stats															
Year	GP-GS	Min-Avg	FG-FGA	Pct	3FG-FGA	Pct	FT-FTA	Pct	Off-Def-Tot-Avg	PF-FO	Ast	то	Blk	Stl	Pts	Avg
2013-14	25-4	157-6.3	26-42	.619	0-0	.000	7-16	.438	21-15-36-1.4	19-0	2	4	14	0	59	2.4
2014-15	39-0	425-10.9	47-73	.644	0-0	.000	8-25	.320	47-60-107-2.7	61-1	12	18	27	3	102	2.6
2015-16	14-10	310-22.1	52-80	.650	0-0	.000	14-33	.424	44-52-96-6.9	39-3	4	15	26	8	118	8.4
TOTAL	78-14	892-11.4	125-195	.641	0-0	.000	29-74	.392	112-127-239-3.1	119-4	18	37	67	11	279	3.6





# Skal Labissiere • 6-11 • 225 • Freshman • Forward

# Port-au-Prince, Haiti (Lausanne Collegiate School)



# Notes

- Named SEC Co-Freshman of the Week (11/16/15) after averaging team highs in points (17.5) and blocks (3.0) in UK's wins over Albany and NJIT
- He was 7 of 8 from the free-throw line, a new career high in made free throws, in a 17-point performance vs. South Florida
- Had 26 points, five rebounds and a team-leading three blocks in 20 minutes vs. NJIT
- Against Boston U., he led all scorers with 16 points, adding a season-high seven rebounds and three blocked shots • Against NJIT he scored 18 points in 13 first-half minutes. Was a perfect 7 of 7 from the floor and 4 of 4 from the free-throw line in the first half
- His 18 points in the first half vs. NJIT tied for the second-most points by a UK player in the first half in the Coach Calipari era (Aaron Harrison had 19 vs. Robert Morris on Nov. 17, 2014.)
- Preseason All-SEC First Team selection (Coaches and Media)

Skal can speak three languages fluently -French, Creole and English. He did not speak English before moving to the United States.

Did You Know ...

LABISSIERE

Skal Labissiere's 2015-16 Game-by-Game Stats																				
Total 3-Pointers Free throws Rebounds																				
Opponent	Date	gs	min	fg-fga	pct	3fg-fga	pct	ft-fta	pct	off	def	tot	avg	pf	a	t/o	blk	sti	pts	avg
ALBANY	11/13/15		30	3-5	.600	0-0	.000	3-4	.750	1	4	5	5.0	2	0	3	4	0	9	9.0
NJIT	11/14/15	*	21	10-12	.833	0-0	.000	6-6	1.000	3	2	5	5.0	3	0	3	2	1	26	17.5
vs #5/4 Duke	11/17/15	*	13	3-5	.600	0-0	.000	1-2	.500	2	2	4	4.7	5	1	2	1	0	7	14.0
WRIGHT STATE	11/20/15	*	24	6-12	.500	0-0	.000	1-5	.200	2	1	3	4.3	4	0	1	1	0	13	13.8
BOSTON U.	11/24/15	*	29	7-13	.538	0-0	.000	2-5	.400	2	5	7	4.8	3	0	2	3	1	16	14.2
vs USF	11/27/15	*	29	5-8	.625	0-0	.000	7-8	.875	0	4	4	4.7	3	2	0	3	1	17	14.7
ILLINOIS STATE	11/30/15	*	16	0-1	.000	0-0	.000	2-2	1.000	0	2	2	4.3	3	0	1	1	0	2	12.9
at UCLA	12/03/15	*	16	2-3	.667	0-0	.000	2-2	1.000	0	1	1	3.9	4	0	1	2	0	6	12.0
EKU	12/9/15	*	25	3-6	.500	0-0	.000	4-4	1.000	2	2	4	3.9	3	2	3	3	0	10	11.8
ARIZONA STATE	12/12/15	*	13	0-2	.000	0-0	.000	0-0	.000	0	0	0	3.5	5	0	1	1	0	0	10.6
vs Ohio State	12/19/15	*	21	1-7	.143	0-0	.000	0-0	.000	1	4	5	3.6	1	0	0	2	0	2	9.8
#16/15 LOUISVILLE	12/26/15		10	0-3	.000	0-0	.000	2-2	1.000	1	2	3	3.6	2	0	0	0	1	2	9.2
OLE MISS	01/02/16		14	4-7	.571	0-0	.000	1-2	.500	3	0	3	3.5	5	0	0	0	0	9	9.2
at LSU	01/05/16		16	1-3	.333	0-0	.000	1-2	.500	1	1	2	3.4	2	0	1	0	0	3	8.7
Totals		11	277	45-87	.517	0-0	.000	32-44	.727	18	30	48	3.4	45	5	18	23	4	122	8.7

# 2015-16 Averages

Games played Minutes/game Points/game FG Pct Rebounds/game Assists/game Turnovers/game Assist/urnover ratio Steals/game Blocks/game	19.8 8.7 51.7 

# **Season Highs**

Points

# **Career Highs**

	Skal Labissiere's Career Stats															
Year	GP-GS	Min-Avg	FG-FGA	Pct	3FG-FGA	Pct	FT-FTA	Pct	Off-Def-Tot-Avg	PF-FO	Ast	то	Blk	Stl	Pts	Avg
2015-16	14-11	277-19.8	45-87	.517	0-0	.000	32-44	.727	18-30-48-3.4	45-3	5	18	23	4	122	8.7
TOTAL	14-11	277-19.8	45-87	.517	0-0	.000	32-44	.727	18-30-48-3.4	45-3	5	18	23	4	122	8.7

# Tyler Ulis • 5-9 • 160 • Sophomore • Guard

# Chicago (Marian Catholic)



# Notes

- Has scored 20+ points in three straight, the first UK player to do so since Julius Randle in 2013
- With his 20-point, 10-assist game against Ole Miss, became the first Uk player to do so since John Wall in Nov. 2009
- Ranks second in the SEC in assists per game (5.9)
- Named SEC Player of the Week and NBC Sports' College Basketball Talk's national player of the week on Dec. 28
- With four career blocked shots, is tied with Travis Ford (1991-94) for most all-time by a UK player under 6-feet tall
- In two games this season against top-25 opponents, Ulis has averaged 19.5 points, 7.0 assists, 2.5 rebounds, 1.5 steals per game and 1.0 blocks
- Left the South Florida game in the first half with a hyperextended elbow injury. He missed one game after that
- The first UK player with at least five assists in at least seven of the first nine games played in a season since John Wall in 2009-10
- Tabbed SEC Co-Player of the Week (11/23/15) after leading UK to wins over No. 5/4 Duke and Wright State
- Preseason All-SEC First Team selection (Media and Coaches)

# Did You Know ...

ULIS

Tyler idolized Allen Iverson growing up and has always worn No. 3 because of him.

	1	۲y	er l	Jlis' i	201	5-16	i Ga	me-	by-G	ian	ne	Sto	its							
	Total 3-Pointers			Free throws			Rebounds													
Opponent	Date	gs	min	fg-fga	pct	3fg-fga	pct	ft-fta	pct	off	def	tot	avg	pf	а	t/o	blk	stl	pts	avg
ALBANY	11/13/15	*	37	4-9	.444	2-5	.400	2-2	1.000	1	3	4	4.0	3	2	5	0	0	12	12.0
NJIT	11/14/15	*	31	1-8	.125	0-2	.000	3-4	.750	2	3	5	4.5	1	5	1	0	0	5	8.5
vs #5/4 Duke	11/17/15	*	40	6-13	.462	0-4	.000	6-6	1.000	0	4	4	4.3	0	6	0	1	2	18	11.7
WRIGHT STATE	11/20/15	*	36	5-9	.556	1-3	.333	10-12	.833	0	2	2	3.8	1	5	2	0	2	21	14.0
BOSTON U.	11/24/15	*	34	4-12	.333	1-5	.200	6-6	1.000	0	6	6	4.2	1	6	2	0	3	15	14.2
vs USF	11/27/15	*	14	2-4	.500	2-2	1.000	2-2	1.000	2	0	2	3.8	0	2	1	0	2	8	13.2
at UCLA	12/03/15	*	38	2-12	.167	1-5	.200	4-4	1.000	0	2	2	3.6	3	9	2	0	2	9	12.6
EKU	12/9/15	*	39	3-10	.300	2-6	.333	1-2	.500	0	4	4	3.6	0	8	2	0	1	9	12.1
ARIZONA STATE	12/12/15	*	40	3-11	.273	2-7	.286	4-5	.800	1	4	5	3.8	0	6	2	0	0	12	12.1
vs Ohio State	12/19/15	*	39	4-12	.333	1-7	.143	2-2	1.000	1	1	2	3.6	1	4	3	0	1	11	12.0
#16/15 LOUISVILLE	12/26/15	*	39	7-12	.583	4-7	.571	3-4	.750	0	1	1	3.4	2	8	1	1	1	21	12.8
OLE MISS	01/02/16	*	38	8-13	.615	1-6	.167	3-4	.750	1	2	3	3.3	3	10	3	0	6	20	13.4
at LSU	01/05/16	*	40	7-16	.438	2-6	.333	7-8	.875	1	0	1	3.2	1	6	2	0	0	23	14.2
Totals		13	465	56-141	.397	19-65	.292	53-61	.869	9	32	41	3.2	16	77	26	2	20	184	14.2

# 2015-16 Averages

Games played	13
Minutes/game	
Points/game	
FG Pct	
3FG Pct	
FT Pct	86.9
Rebounds/game	3.2
Assists/game	
Turnovers/game	2.0
Assist/turnover ratio	
Steals/game	
Blocks/game	0.2

# Season Highs

# **Career Highs**

Points23 at LSU (1/5/16) FG Made
3FG Made4 vs. LOUISVILLE (12/26/15)
3FG Attempts 7, 3x, last vs. LOUISVILLE (12/26/15)
FT Made 10 vs. WRIGHT STATE (11/20/15)
FTs Atts 12 vs. WRIGHT STATE (11/20/15)
FT Pct (min 3 made) 1.000, 6x, last at UCLA (12/3/15)
Rebounds
Assists
Steals
Blocks1, 4x, , last vs. LOUISVILLE (12/26/15) Minutes40, 3x last at LSU (1/5/16)

Did not play: Illinois State (hyperextended right elbow)

	Tyler Ulis' Career Stats															
Year	GP-GS	Min-Avg	FG-FGA	Pct	3FG-FGA	Pct	FT-FTA	Pct	Off-Def-Tot-Avg	PF-FO	Ast	то	Blk	Stl	Pts	Avg
2014-15	37-0	882-23.8	67-165	.406	33-77	.429	42-52	.808	16-51-67-1.8	56-0	135	38	2	37	209	5.6
2015-16	13-13	465-35.8	56-141	.397	19-65	.292	53-61	.869	9-32-41-3.2	16-0	77	26	2	20	184	14.2
TOTAL	50-13	1347-26.9	123-306	.402	52-142	.366	95-113	.841	25-83-108-2.2	72-0	212	64	4	57	393	7.9

# Charles Matthews • 6-6 • 189 • Freshman • Guard

# Chicago (Saint Rita)



Date 11/13/15 11/14/15

11/17/15

11/20/15

11/24/15

11/27/15

11/30/15

12/03/15

12/9/15

12/12/15

12/19/15

12/26/15

01/02/16

01/05/16

Opponent ALBANY

vs USF

at UCLA

EKU

NJIT vs #5/4 Duke WRIGHT STATE BOSTON U.

ILLINOIS STATE

ARIZONA STATE

#16/15 LOUISVILLE

vs Ohio State

OLE MISS at LSU Totals

# Notes

Total

pct 1.000

.000 .000 0-1 0-0

1.000

.800 .167 1-1 0-1

.250 0-1

.000 0-0

000 0-0

.333 0-0

.000 0-0

.516 1-4

fg-fga

0-2

0-0

2-2 1.000

4-5

1-6

1-4

3-4

0-0

1-3

0-0

16-31

min

15 17

. 13 18

24 34

14

8 0-1

10

10 1-1 1 000 0-0

197

- Started three games this season, including Louisville
- · Had a career-high two steals vs. Ole Miss

Charles Matthews' 2015-16 Game-by-Game Stats

pct .000

.000 .000 1-2 0-0

.000

.000

1.000 2-2 3-8 1.000

.000

.000 0-0

.000

.000 0-0 .000

000 0-0

.000 0-0

000 1-2

.000

Free throws

pct .000

.500 .000 0 0 0 0 0 1.0 0.7 0 0 2 0 0

.000

.375

.000

1.000

000

.000

500

.000

.474 14 11 25 1.8 21 10 13 1 10 42

ft-fta 0-0

0-0 1-4

1-1

0-0

9-19

3-Pointers

3fg-fga 0-0

0-0 0-0

- Played a career-high 34 minutes against Illinois State
- Scored a career-high 11 points on 4-of-5 shooting and knocked down his first career 3 against South Florida

t/o blk 0 0 0

0 1 2.5 1.7

1

0

0 0

0 0

0

0

0 0 0 3.0

4.0

2.4

3.8

4.0

4.1

4 2.3

11

2 3.8

0 3.7

0 34

0

1

0

0

0

1 1

0

0 2.0

2.0 2 2 0

2.1

2.3

2.2

2.1 0

18 2 0 0 0 2 3 32

1.8

Grabbed a career-high seven rebounds against Boston University

Rebounds

def

0

0 1 0.8 3 0 1 0

0 0 19

0

0

tot

2

2 1.9 4 0 0 0 2 3.3

- Made his first career start in the opener against Albany and started against Illinois State and against Louisville
- Averaged 22.0 points per game as a high school senior

# Did You Know ...

MATTHEWS

1

Charles is wearing No. 4 for the first time in his career because coming to Kentucky is a new experience and he wanted a new number to go with it.

# 2015-16 Averages

Companylayed	1.4
Games played	
Minutes/game	
Points/game	3.0
FG Pct	51.6
3FG Pct	25.0
FT Pct	47.4
Rebounds/game	1.8
Assists/game	0.7
Turnovers/game	
Assist/turnover ratio	0.8
Steals/game	0.7
Blocks/game	0.1

# **Season Highs**

# **Career Highs**

Points11 vs. USF (11/27/15	)
FG Made4 vs. USF (11/27/15	)
FG Atts6 vs. ILLINOIS ST. (11/30/15	)
3-FG Made 1 vs. USF (11/27/15	)
3-FG Atts1, 4x, last at UCLA (12/3/15	)
FTs Made 3 vs. ILLINOIS ST. (11/30/15	)
FTs Atts8 vs. ILLINOIS ST. (11/30/15	)
FT Pct (min 3 made)375 (3-8) vs. ILLINOIS ST. (11/30/15	)
Rebounds7 vs. BOSTON (11/24/15	)
Assists	)
Steals2, twice, last vs. Ole Miss (1/2/16	)
Blocks1 vs. ILLINOIS ST. (11/30/15	)
Minutes	)

	Charles Matthews' Career Stats															
Year	GP-GS	Min-Avg	FG-FGA	Pct	3FG-FGA	Pct	FT-FTA	Pct	Off-Def-Tot-Avg	PF-FO	Ast	то	Blk	Stl	Pts	Avg
2015-16	14-3	197-14.1	16-31	.516	1-4	.250	9-19	.474	14-11-25-1.8	21-0	10	13	1	10	42	3.0
TOTAL	14-3	197-14.1	16-31	.516	1-4	.250	9-19	.474	14-11-25-1.8	21-0	10	13	1	10	42	3.0

# Jonny David • 6-2 • 175 • Freshman • Guard

# Pittsburgh (Mt. Lebanon)



# Notes

- Scored his first career points at the free-throw line in the final minute of the USF game
- Saw his first action of his career late in the game vs. NJIT
- Averaged 18.5 points per game as a senior in high school
- An All-State performer and a 1,000-point scorer at Mt. Lebanon

# Did You Know ...

DAVID

His father, Joseph, was his high school coach. Joseph was also one of John Calipari's first players while an assistant coach at Pittsburgh.

	_	 ges
	- T - 1	

# Season Highs

Career Highs
--------------

FG Atts1 3FG Atts1 FTs Made FTs Atts	
Minutes	

Did not play: Albany, vs. #5/4 Duke, Wright State, Illinois State, at UCLA, EKU, Ohio State, #16/15 Louisville, Ole Miss, at LSU

Jonny David's Career Stats																
Year	GP-GS	Min-Avg	FG-FGA	Pct	3FG-FGA	Pct	FT-FTA	Pct	Off-Def-Tot-Avg	PF-FO	Ast	то	Blk	Stl	Pts	Avg
2015-16	4-0	5-1.3	0-1	.000	0-1	.000	2-2	1.000	0-0-0-0.0	0-0	0	1	0	0	2	0.5
TOTAL	4-0	5-1.3	0-1	.000	0-1	.000	2-2	1.000	0-0-0-0.0	0-0	0	1	0	0	2	0.5

Jonny David's 2015-16 Game-by-Ge

Jonny David's 2015-16 Game-by-Game Stats																			
			Tota		3-Pointers		nters Free throws		Rebounds										
Opponent	Date gs	min	fg-fga	pct	3fg-fga	pct	ft-fta	pct	off	def	tot	avg	pf	а	t/o	blk	stl	pts	avg
TILN	11/14/15	2	0-0	.000	0-0	.000	0-0	.000	0	0	0	0.0	0	0	0	0	0	0	0.0
BOSTON U.	11/24/15	1	0-0	.000	0-0	.000	0-0	.000	0	0	0	0.0	0	0	0	0	0	0	0.0
vs USF	11/27/15	1	0-0	.000	0-0	.000	2-2	1.000	0	0	0	0.0	0	0	0	0	0	2	0.7
ARIZONA STATE	12/12/15	1	0-1	.000	0-1	.000	0-0	.000	0	0	0	0.0	0	0	1	0	0	0	0.5
Totals	0	5	0-1	.000	0-1	.000	2-2	1.000	0	0	0	0.0	0	0	1	0	0	2	0.5

# Mychal Mulder • 6-4 • 185 • Junior • Guard

# Windsor, Ontario (Vincennes University)

# Notes

Tota

1.000

.000.

.000 .000 .000 .000 0-0 0-1 0-0

.000

.000

.250

fg-fga

0-0

0-0

0-1

0-0

0-1 0-1

0-0 1-4

• Had career highs with five points and eight rebounds at LSU

Rebounds

def tot

0

0 1 0.9 0

0.9 0

off

0

 tot
 avg
 pf
 a
 t/o
 blk
 stl

 0
 0.0
 0
 0
 0
 0
 0
 0

 2
 1.0
 0
 1
 0
 0
 0
 0

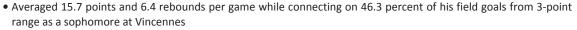
 2
 1.3
 1
 1
 0
 0
 0
 0

1

0 0 0 0 0 0

0

• Made his first career 3-pointer at LSU



avg

1.0 0.7

0.5

0.3

0.3

0.3

0.2 0.7

• A junior-college All-American

Mychal Mulder's 2015-16 Game-by-Game Stats

pct .000

.000 .000 0-0

.000 0-0

.000 0-0

.000 0-0

.000

.000 0-0

.000 0-0

.500

Free throws

pct .000

.000 .000 0 2

.000 0 0 0 1.0 0 0 0 0 0

.000 0 0 0 0.8 0 0 0 0 0 0 0

.000 0 0 0 0.7 0 0 0 0 0

.000

.000 0 0 0 0.8 0 0 0 0 0 0 0

1.000

1 000

ft-fta 0-0

0-0

0-0

2-2

3-Pointers

3fg-fga 0-0

0-0 0-0

0-1 0-1

0-0 1-2 1-5

# Did You Know ...

MULDER

Mychal says the best gift he has ever received in his lifetime was the offer to play basketball at UK.

# 2015-16 Averages

# Season Highs

Career	Hia	ihs
Carcer		

Points
Blocks
Minutes

### Did not play: vs. #5/4 Duke, at UCLA, EKU, Ole Miss

Mychal Mulder's Career Stats																
Year	GP-GS	Min-Avg	FG-FGA	Pct	3FG-FGA	Pct	FT-FTA	Pct	Off-Def-Tot-Avg	PF-FO	Ast	то	Blk	Stl	Pts	Avg
2015-16	10-0	42-4.2	2-8	.250	1-5	.200	2-2	1.000	6-9-15-1.5	1-0	4	0	0	0	7	0.7
TOTAL	10-0	42-4.2	2-8	.250	1-5	.200	2-2	1.000	6-9-15-1.5	1-0	4	0	0	0	7	0.7



Date 11/13/15 11/14/15 11/20/15

11/24/15 11/27/15

11/30/15

12/12/15

12/19/15

12/26/15

01/05/16

gs

Opponent ALBANY

NJIT WRIGHT STATE

WRIGHT STATE BOSTON U. vs USF ILLINOIS STATE ARIZONA STATE vs Ohio State #16/15 LOUISVILLE at LSU Totals

# Isaiah Briscoe • 6-3 • 202 • Freshman • Guard

# Newark, N.J. (Roselle Catholic)



Tota

fg-fga

5-8 7-11

4-10

3-9

7-13

7-10

4-9

1-9 .111 0-1

2-6

35 27

26 5-9

32

35

35 2-8

30

369 52-113

Date gs

11/14/15

11/24/15

11/27/15

11/30/15 \* 27 27

12/03/15

12/9/15

12/12/15

12/19/15

01/02/16

01/05/16

11/17/15 \* 11/20/15 \*

\*

- Ranks fifth in the SEC in steals per game (1.7)
- Averaging 5.6 rebounds a game, tops on the team among guards
- Did not play vs. Louisville after sustaining an ankle injury in pregame warmups
- · Came back in the Ole Miss game and recorded a career-high four steals

Rebounds

def tot

0

3 4 7 6.3 2 5 1 1 3

0

- Dished a career-high-tying seven assists vs. Ohio State. He had seven assists vs. South Florida
- Scored a career-high 20 points at UCLA on 7-of-10 shooting and was named the SEC Freshman of the Week on Dec. 7 after pouring in 38 points to lead the Wildcats in two games

blk

0 4

0

0

0 0 20 13.3

0 2 10 12.9

0

0

5

1

0

0

1 18 12.2

12 11.5 15 12.7

11 12.3 6 11.0

9

3 11.5

6 11.0

12.7

12.4

10.5

- Posted a double-double in his UK debut, scoring 11 points and collecting 12 rebounds against NJIT
- High school All-American by Parade Magazine, USA Today and a McDonald's All-American

12.0

6.0

6.2 6

6.3

5.7 4

5.8

5.6

5.6 2

5.6

6

5 5.5 3 3 0

54 67 5.6 35 34 29 3 20 126

3 7.5 1 1 1 0 2

USA Basketball U19 Team selection

Isaiah Briscoe's 2015-16 Game-by-Game Stats

pct .250 ft-fta

1.000

.000

000 3-7

.000

.000 4-7

.500 5-8

.000 0-3

333 0-2

.000 1-4

000 2-4

.000 1-7

190 18-51

Free throws

0-0

1-3

0-1

pct .000 off

333 0 3

.200

.429

.571

.000

000 0

.250

500

143

.353

3-Pointers

3fg-fga 1-4

0-2

0-1 0-1

0-2

pct .455

.625 1-1

.636

.400

.333

.538 0-2

.700 1 - 2

.556 0-0

444 1-3

250 0-2

333

.460 4-21

# Did You Know ...

Basketball is a part of Isaiah's family. His cousin is Cleveland Cavalier Kyrie Irving, and his older sister, Iesha, played at Syracuse.

#### 2015-16 Averages

Games played Minutes/game Points/game FG Pct 3FG Pct	
FT Pct	35.3
Rebounds/game	5.6
Assists/game	
Turnovers/game	
Assist/turnover ratio	1.2
Steals/game	
Blocks/game	0.3

#### **Season Highs**

#### **Career Highs**

Points

Did not play: Albany (bruised right knee), #16/15 Louisville (ankle)

Isaiah Briscoe's Career Stats																
Year	GP-GS	Min-Avg	FG-FGA	Pct	3FG-FGA	Pct	FT-FTA	Pct	Off-Def-Tot-Avg	PF-FO	Ast	то	Blk	Stl	Pts	Avg
2015-16	12-11	369-30.8	52-113	.460	4-21	.190	18-51	.353	13-54-67-5.6	35-1	34	29	3	20	126	10.5
TOTAL	12-11	369-30.8	52-113	.460	4-21	.190	18-51	.353	13-54-67-5.6	35-1	34	29	3	20	126	10.5

@KentuckyMBB | UKathletics.com



Opponent NJIT

vs #5/4 Duke WRIGHT STATE

ILLINOIS STATE

EKU ARIZONA STATE

vs Ohio State

OLE MISS

at LSU Totals

BOSTON U.

vs USF

at UCLA

# BRISCOE

# Tai Wynyard • 6-10 • 255 • Freshman • Forward

# Auckland, New Zealand (Rangitoto College)





# Notes

- Midyear enrollee who joined the Wildcats on Dec. 17
- Became eligible for the Ohio State game on Dec. 18
- Made the New Zealand National Team at 16 years old, the youngest player ever to make the team
- Named the MVP of the FIBA 3-on-3 World Championships after leading New Zealand to the gold medal
  - Played in the Nike Hoop Summit and the International Jordan Brand Classic

# Did You Know ...

Tai's father, Jason, is a world-champion lumberjack and owns more than 150 individual world titles.

2015-16 Averages

# Tai Wynyard's 2015-16 Game-by-Game Stats

Season Highs

**Career Highs** 

Did not play: Ohio State, #16/15 Louisville, Ole Miss, LSU

# Tai Wynyard's Career Stats

Year	GP-GS	Min-Avg	FG-FGA	Pct	3FG-FGA	Pct	FT-FTA	Pct	Off-Def-Tot-Avg	PF-FO	Ast	то	Blk	Stl	Pts	Avg
2015-16	-	-	-	-	-	-	-	-	-	-	-	-	-	-	-	-
TOTAL	-	-	-	-	-	-	-	-	-	-	-	-	-	-	-	-

# Isaac Humphries • 7-0 • 260 • Freshman • Forward

#### Sydney, Australia (La Lumiere School)

#### Notes

- Logged a career-high 27 minutes at UCLA, where he posted four points and a career-high six rebounds
- Blocked a career-high-tying two shots vs. Duke and South Florida
- Did not play vs. Wright State and Boston University because of a left foot injury
- Gave UK 12 quality minutes in the win over Duke with two points, three rebounds and two blocks
  - Reclassified to the 2015 class and joined the team in August
  - Vital member of Australian U17 team that took silver at 2014 FIBA U17 World Championships

# Did You Know ...

When Isaac needs to relax or de-stress he can be found in UK's Singletary Center playing the piano.

Isaa	c ŀ	lun	nphri	es'	2019	5-16	Ga	me-	by-	Ga	me	: St	at	:5					
			Tota	al	3-Point	ers	Free th	rows		Rebou	nds								
Date	gs	min	fg-fga	pct	3fg-fga	pct	ft-fta	pct	off	def	tot	avg	pf	а	t/o	blk	stl	pts	avg
11/13/15		7	0-1	.000	0-0	.000	4-4	1.000	0	2	2	2.0	0	0	1	0	0	4	4.0
11/14/15		6	2-4	.500	0-0	.000	1-2	.500	1	2	3	2.5	1	0	2	1	0	5	4.5
11/17/15		12	1-3	.333	0-0	.000	0-0	.000	2	1	3	2.7	3	1	1	2	0	2	3.7
11/27/15		11	1-3	.333	0-0	.000	0-0	.000	0	0	0	2.0	3	0	1	2	0	2	3.3
12/03/15		27	1-2	.500	0-0	.000	2-4	.500	2	4	6	2.8	1	0	1	0	0	4	3.4
12/12/15		5	1-1	1.000	0-0	.000	1-1	1.000	1	0	1	2.5	3	0	0	0	0	3	3.3
01/02/16		1	0-1	.000	0-0	.000	0-0	.000	0	0	0	2.1	2	0	1	0	0	0	2.9
01/05/16		7	0-2	.000	0-0	.000	0-0	.000	0	1	1	2.0	3	0	0	0	0	0	2.5

|--|

Games played         8           Minutes/game         9.5           Points/game         2.5           FG Pct         35.3           FT Pct         72.7           Rebounds/game         2.0           Assists/game         0.1           Turnovers/game         0.9           Assist/turnover ratio         0.1           Blocks/eame         0.6	
Blocks/game0.6	

-		
Season	H	ns .

Career	Hig	hs
--------	-----	----

Did not play: Wright State (left foot injury), Boston (left foot injury), Illinois State, EKU, Ohio State, #16/15 Louisville

					ls	aac H	lumphri	ies' Ca	ireer Stats							
Year	GP-GS	Min-Avg	FG-FGA	Pct	3FG-FGA	Pct	FT-FTA	Pct	Off-Def-Tot-Avg	PF-FO	Ast	то	Blk	Stl	Pts	Avg
2015-16	8-0	76-9.5	6-17	.353	0-0	.000	8-11	.727	6-10-16-2.0	16-0	1	7	5	0	20	2.5
TOTAL	8-0	76-9.5	6-17	.353	0-0	.000	8-11	.727	6-10-16-2.0	16-0	1	7	5	0	20	2.5



Opponent ALBANY NJIT vs #5/4 Duke vs USF

OLE MISS

at LSU Totals

at UCLA ARIZONA STATE

# HUMPHRIES

# Alex Poythress • 6-8 • 230 • Senior • Forward

# Clarksville, Tenn. (Northeast)





- Leads the team averaging 7.1 rebounds per game
- Played well in the win over Louisville, especially during a 22-2 run that spanned two halves
- Totaled 21 points and a career-high-tying 13 rebounds, his third double-double of the season and fifth of his career, against EKU - coming nearly a year to the day from tearing his ACL. Tore his ACL on Dec. 11, 2014 and registered the 20-10 game on Dec. 9, 2015
- Posted two straight double-doubles vs. Wright State and Boston U., becoming the first UK senior with consecutive double-doubles since Josh Harrellson in 2010-2011 (12/31/2010 vs. Louisville and 1/3/2011 vs. Penn)

- Has played in a team-high 95 career games
- Returning from an ACL injury that cost him 28 games to conclude the 2014-15 season
- Graduated in three years with a degree in business and is now pursuing a master's degree
- Three-time Academic Team honoree and an All-SEC Freshman team selection in 2013
- Preseason All-SEC Second Team selection (Media and Coaches)

	Alex	Poy	three	5s' 2	015	-16	Gan	ne-bj	y-G	ian	ne :	Sto	at≤	5					
			Tot	al	3-Poin	iters	Free th	rows		Rebou	nds								
Opponent	Date g	s min	fg-fga	pct	3fg-fga	pct	ft-fta	pct	off	def	tot	avg	pf	а	t/o	blk	stl	pts	avg
ALBANY	11/13/15	11	1-2	.500	0-1	.000	0-2	.000	0	3	3	3.0	4	0	0	1	1	2	2.0
NJIT	11/14/15	21	3-5	.600	0-0	.000	3-5	.600	3	4	7	5.0	4	0	1	1	1	9	5.5
vs #5/4 Duke	11/17/15	30	3-10	.300	0-1	.000	3-5	.600	4	3	7	5.7	4	0	0	1	0	9	6.7
WRIGHT STATE	11/20/15	22	3-5	.600	0-1	.000	4-4	1.000	2	8	10	6.8	3	0	0	0	1	10	7.5
BOSTON U.	11/24/15	21	7-8	.875	0-0	.000	0-0	.000	5	5	10	7.4	3	0	1	0	1	14	8.8
vs USF	11/27/15	21	4-6	.667	0-0	.000	0-0	.000	0	5	5	7.0	3	0	0	0	0	8	8.7
ILLINOIS STATE	11/30/15 *	30	3-7	.429	0-1	.000	3-5	.600	2	5	7	7.0	2	2	0	2	1	9	8.7
at UCLA	12/03/15	17	1-6	.167	0-1	.000	2-2	1.000	3	2	5	6.8	5	1	0	0	1	4	8.1
EKU	12/9/15 *	24	9-12	.750	0-2	.000	3-3	1.000	6	7	13	7.4	4	0	1	0	0	21	9.6
ARIZONA STATE	12/12/15 *	19	3-3	1.000	0-0	.000	4-5	.800	0	6	6	7.3	4	0	0	1	1	10	9.6
vs Ohio State	12/19/15 *	28	2-4	.500	1-1	1.000	1-3	.333	2	5	7	7.3	4	1	2	1	0	6	9.3
#16/15 LOUISVILLE	12/26/15 *	34	5-7	.714	0-1	.000	4-7	.571	2	4	6	7.2	1	1	1	3	1	14	9.7
OLE MISS	01/02/16 *	23	2-5	.400	0-1	.000	2-3	.667	3	6	9	7.3	4	0	3	0	0	6	9.4
at LSU	01/05/16 *	26	2-3	.667	0-1	.000	0-3	.000	0	4	4	7.1	5	0	3	0	0	4	9.0
Totals	7	327	48-83	.578	1-11	.091	29-47	.617	32	67	99	7.1	50	5	12	10	8	126	9.0

Alex lists math as his favorite subject in school and playing cards as one of his favorite hobbies.

Did You Know ...

2015-16 Averages
Games played       14         Minutes/game       23.4         Points/game       9.0         FG Pct       9.1         FT Pct       61.7         Rebounds/game       7.1         Assists/game       0.4         Turnovers/game       0.9         Assist/turnover ratio       0.4         Steals/game       0.6         Blocks/game       0.7
Assist/turnover ratio0.4 Steals/game0.6 Blocks/game0.7

#### **Season Highs**

#### **Career Highs**

Points22, twice, last vs. LIU BROOKLYN (11/23/12)
FG Made9, 5x, last vs. EKU (12/9/15)
FG Atts 12, 3x, last vs. EKU (12/9/15)
FG Pct (min 5 made)900 (9-10) vs. LAFAYETTE (11/16/15)
3-FG Made. 2, twice, last vs. TENNESSEE (1/15/13)
3-FG Atts
FTs Made8, 3x, last vs. TEXAS A&M (1/21/14)
FTs Atts10, twice, last vs. LSU (1/26/13)
FT Pct (min 3 made) 1.000, 5x, last vs. WRIGHT ST. (11/20/15)
Rebounds
Assists3, twice, last vs. ROBERT MORRIS (11/17/13)
Steals2, 3x, last vs. Providence (11/30/14)
Blocks
Minutes

#### **Alex Poythress' Career Stats** Off-Def-Tot-Avg GP-GS Min-Avg FG-FGA Pct 3FG-FGA Pct FT-FTA Pct PF-FO то Year Ast Blk Stl Pts Avg 11.2 852-25.8 .689 62-137-199-6.0 2012-13 58 14-33 .424 91-132 88-6 22 66 2013-14 40-0 734-18.4 88-177 .497 8-33 242 50-80 625 72-109-181-4.5 85-2 17 38 29 12 234 5.9 2014-15 8-8 162-20.3 16-42 .381 0-7 12-14 857 12-18-30-3.8 17-1 8 Δ 44 55 2015-16 1-11 32-67-99-7.1 14-7 327-23.4 48-83 578 .091 29-47 617 50-2 12 8 9.0 TOTAL 95-46 2075-21.8 285-531 .537 182-273 240-11 46 23-84 .274 .667 178-331-509-5.4 124 65 33 775 8.2

# Jamal Murray • 6-4 • 207 • Freshman • Guard

# Kitchener, Ontario (Athlete Institute)

# Notes

- The first player in Kentucky history to hit at least one 3-pointer in each of his first 14 games
- Leads UK in scoring at 17.1 points per game
- Has scored in double figures in 13 of 14 games this year and 12-straight
- His point-total (33) against Ohio State was the second most by a UK player in the Calipari era (35 by Terrence Jones vs. Auburn on Jan. 11, 2011)
- With his performance in his UK debut against Albany, he became the first UK player to post at least 19 points, eight assists and three steals since John Wall did so against Rider on Nov. 21, 2009
- Made a career-high seven 3-pointers against Ohio State. All of them came in the second half. He missed just one 3-point attempt in the second half
- Breakout performance in the Pan Am Games as a member of the Canadian National Team with 22 points (all in the second half or overtime) and six assists in a triumph over Team USA to advance to the title game

# Did You Know ...

MURRAY

Reclassified to the 2015 class and joined the team in August

Jamal chose No. 23 because it represents the date of his birth. He also meditates to prepare mentally before each game.

2015-16 Averages

amal Murray's 2015-16 Game-by-Game Stats
--

				Total		3-Point	ers	Free th	rows		Rebou	nds								
Opponent	Date	gs	min	fg-fga	pct	3fg-fga	pct	ft-fta	pct	off	def	tot	avg	pf	а	t/o	blk	stl	pts	avg
ALBANY	11/13/15	*	32	8-15	.533	2-5	.400	1-1	1.000	1	2	3	3.0	3	8	5	0	3	19	19.0
NJIT	11/14/15	*	30	3-13	.231	1-10	.100	1-1	1.000	1	4	5	4.0	2	2	3	0	1	8	13.5
vs #5/4 Duke	11/17/15	*	38	7-17	.412	2-3	.667	0-2	.000	3	2	5	4.3	2	5	3	0	4	16	14.3
WRIGHT STATE	11/20/15	*	34	1-4	.250	1-3	.333	10-10	1.000	0	6	6	4.8	1	1	5	0	0	13	14.0
BOSTON U.	11/24/15	*	31	5-9	.556	2-5	.400	0-0	.000	1	2	3	4.4	4	2	2	0	0	12	13.6
vs USF	11/27/15	*	35	8-16	.500	2-5	.400	3-3	1.000	2	1	3	4.2	0	3	0	0	0	21	14.8
ILLINOIS STATE	11/30/15	*	29	3-9	.333	1-3	.333	9-13	.692	1	4	5	4.3	2	1	4	0	1	16	15.0
at UCLA	12/03/15	*	35	5-16	.313	5-11	.455	2-3	.667	1	4	5	4.4	3	0	3	0	2	17	15.3
EKU	12/9/15	*	36	6-15	.400	2-9	.222	2-4	.500	2	5	7	4.7	2	4	4	1	0	16	15.3
ARIZONA STATE	12/12/15	*	29	4-13	.308	2-6	.333	7-8	.875	1	2	3	4.5	2	5	2	0	0	17	15.5
vs Ohio State	12/19/15	*	34	13-23	.565	7-9	.778	0-0	.000	1	2	3	4.4	3	1	2	0	1	33	17.1
#16/15 LOUISVILLE	12/26/15	*	34	3-14	.214	3-8	.375	3-6	.500	1	5	6	4.5	3	2	7	1	0	12	16.7
OLE MISS	01/02/16	*	39	7-17	.412	4-12	.333	0-0	.000	3	3	6	4.6	1	3	2	0	1	18	16.8
at LSU	01/05/16	*	36	9-17	.529	2-5	.400	1-1	1.000	1	1	2	4.4	2	1	2	0	1	21	17.1
Totals		14	472	82-198	.414	36-94	.383	39-52	.750	19	43	62	4.4	30	38	44	2	14	239	17.1

#### Games played ..... 14 41.4 38.3 Rebounds/game ..... 4.4 Assists/game...... Turnovers/game .. 2.7 3.1 Assist/turnover ratio ..... 0.9 Steals/game..... Blocks/game..... 1.0

#### **Season Highs**

Points	Ohio State (12/19/15) Ohio State (12/19/15) Ohio State (12/19/15) Ohio State (12/19/15) Vs. Ole Miss (1/2/16) Ohio State (12/19/15) /RIGHT ST. (11/20/15) OIS STATE (11/30/15) Jast vs. USF (11/27/15) 7 vs. EKU (12/9/15) s. ALBANY (11/13/15) 4 vs. Duke (11/17/15) OUISVILLE (12/26/15)
--------	--

#### **Career Highs**

Points	
FT Made       10 vs. WRIGHT ST. (11/20/15         FT Attempts       13 vs. ILLINOIS STATE (11/30/15         FT Pct. (min. 3)1.000, twice last vs. USF (11/27/11         Rebounds       7 vs. EKU (12/9/15         Assists       8 vs. ALBANY (11/13/15         Steals       4 vs. Duke (11/17/15         Blocks       1, twice, last vs. LOUISVILLE (12/26/15         Minutes       39 vs. Ole Miss (1/2/16)	) ))))))))))))))))))))))))))))))))))))

						ama	Murray	y's Cai	eer Stats							
Year	GP-GS	Min-Avg	FG-FGA	Pct	3FG-FGA	Pct	FT-FTA	Pct	Off-Def-Tot-Avg	PF-FO	Ast	то	Blk	Stl	Pts	Avg
2015-16	14-14	472-33.7	82-198	.414	3694	.383	39-52	.750	19-43-62-4.4	30-0	38	44	2	14	239	17.1
TOTAL	14-14	472-33.7	82-198	.414	3694	.383	39-52	.750	19-43-62-4.4	30-0	38	44	2	14	239	17.1



# EJ Floréal • 6-4 • 203 • Junior • Guard

# Palo Alto, Calif. (Dunbar)



ARIZ( Totals

#### Notes

- Played for the first time this year against Arizona State, grabbing a rebound in the last minute of the game
- Scored on a dunk in the exhibition win over Ottawa and also added three rebounds and an assist
- Academic All-SEC member as a sophomore
- Played in 17 career games

# Did You Know ...

1

FLOREAL

EJ is a tremendous athlete who also competed in track and field while in high school. He has been tabbed the team's best dunker.

2015-16 Averages

Games played .....

	E	JF	lor	éal's	20	15-10	5 Gc	ıme	-by-	Gai	me	St	at	5						
				Total		3-Point	ers	Free th	rows		Rebou	nds								
nent	Date	gs	min	fg-fga	pct	3fg-fga	pct	ft-fta	pct	off	def	tot	avg	pf	а	t/o	blk	stl	pts	avg
ONA STATE	12/12/15	j	1	0-0	.000	0-0	.000	0-0	.000	1	0	1	1.0	0	0	0	0	0	0	0.0
s		0	1	0-0	000	0-0	000	0-0	000	1	0	1	10	0	0	0	0	0	0	0.0

Season Highs
Rebounds 1 vs. ARIZONA ST. (12/12/15) Minutes 1 vs. ARIZONA ST. (12/12/15)

#### **Career Highs**

Points2, vs. Robert Morris (11/17/13) Rebounds 1, 3x, last vs. ARIZONA ST. (12/12/15) FG Made
3-FG Made
3-FG Atts
FTs Made1, vs. Kansas (11/18/14)
FTs Atts2, vs. Kansas (11/18/14)
FT Pct (min 3 made)
Assists
Steals

Did not play: Albany, NJIT, vs. #5/4 Duke, Wright State, Boston (illness), vs. USF, Illinois State, at UCLA, EKU, Ohio State, #16/15 Louisville, Ole Miss, at LSU

#### **EJ Floréal's Career Stats**

Year	GP-GS	Min-Avg	g FG-FGA	Pct	3FG-FG	A Pct	FT-FTA	Pct	Off-Def-Tot-Avg	PF-FO	Ast	то	Blk	Stl	Pts	Avg
2013-14	3-0	4-1.3	1-1	1.000	0-0	.000	0-0	.000	0-1-1-0.3	1-0	0	0	1	1	2	0.7
2014-15	13-0	20-1.5	0-1	.000	0-0	.000	1-2	.500	0-1-1-0.1	2-0	0	4	0	1	1	0.1
2015-16	1-0	1-1.0	0-0	.000	0-0	.000	0-0	.000	1-0-1-1.0	0-0	0	0	0	0	0	0.0
TOTAL	17-0	25-1.5	1-2	.500	0-0	.000	1-2	.500	1-2-3-0.2	3-0	0	4	1	2	3	0.2

# Dominique Hawkins • 6-0 • 190 • Junior • Guard

# Richmond, Ky. (Madison Central)



#### Notes

- Left the Ole Miss game in the second half with an ankle injury and did not play at LSU
- Had a career game against Louisville with 13 points, adding three 3s prior to that game he'd never made more than one 3 in a game
- Became the first Kentucky native to score in double figures for the Wildcats against Louisville since Darius Miller did so in the 2012 Final Four
- Calipari on Hawkins' performance vs. Louisville: "He'll fight like crazy, he's got a great temperament, a great demeanor. One of the great kids of all time. I mean literally one of the great kids."
- Broke his hand during preseason practices and did not compete in the exhibition games but has played in six regularseason games **Did You Know ...**
- Appeared in 67 career games and has made nine starts

Dominique is the self-proclaimed best video game player on the team. He lists his mom, Denise, as the greatest influence in his life.

#### Dominique Hawkins' 2015-16 Game-by-Game Stats

				Tota	1	3-Point	ers	Free th	rows		Rebou	nds								
Opponent	Date	gs	min	fg-fga	pct	3fg-fga	pct	ft-fta	pct	off	def	tot	avg	pf	а	t/o	blk	stl	pts	avg
ALBANY	11/13/15		11	0-1	.000	0-1	.000	0-0	.000	1	0	1	1.0	3	0	0	0	0	0	0.0
NJIT	11/14/15		3	0-1	.000	0-0	.000	1-2	.500	1	0	1	1.0	2	1	0	0	0	1	0.5
BOSTON U.	11/24/15		3	0-1	.000	0-1	.000	0-0	.000	0	0	0	0.7	1	0	0	0	0	0	0.3
vs USF	11/27/15		9	1-2	.500	1-2	.500	0-0	.000	0	0	0	0.5	0	1	0	0	1	3	1.0
ILLINOIS STATE	11/30/15		24	1-5	.200	0-3	.000	5-7	.714	0	0	0	0.4	1	0	1	1	1	7	2.2
at UCLA	12/03/15		8	1-3	.333	0-1	.000	0-0	.000	2	1	3	0.8	0	0	0	0	0	2	2.2
EKU	12/9/15		6	0-0	.000	0-0	.000	2-2	1.000	1	1	2	1.0	1	2	0	0	0	2	2.1
ARIZONA STATE	12/12/15		2	0-1	.000	0-1	.000	0-0	.000	0	0	0	0.9	0	0	1	0	0	0	1.9
vs Ohio State	12/19/15		2	0-0	.000	0-0	.000	0-0	.000	0	0	0	0.8	0	0	0	0	0	0	1.7
#16/15 LOUISVILLE	12/26/15		26	3-4	.750	3-4	.750	4-6	.667	0	1	1	0.8	3	1	1	0	0	13	2.8
OLE MISS	01/02/16		3	0-1	.000	0-1	.000	0-0	.000	0	0	0	0.7	2	1	0	0	0	0	2.5
Totals		0	97	6-19	.316	4-14	.286	12-17	.706	5	3	8	0.7	13	6	3	1	2	28	2.5

#### 2015-16 Averages

Games played	
Games played Minutes/game Points/game	8.8
Points/game	2.5
FG Pct	31.6
3FG Pct	
FT Pct	
Rebounds/game	0.7
Assists/game	0.5
Turnovers/game	
Assist/turnover ratio	2.0
Steals/game Blocks/game	0.2
Blocks/game	0.1

#### **Season Highs**

#### **Career Highs**

Points
FG Pct (min 5 made)
3FG Made
3FG Pct. (2 made).750 (3-4) LOUISVILLE (12/26/15)
FTs Made
FT Pct (min 5 made) .714 (5-7) vs. ILLINOIS ST. (11/30/15)
Rebs4 vs. Belmont (12/21/13) Assists6 vs. EKU (12/7/14)
Steals
Blocks
WIIIIules

Did not play vs.: Duke, Wright State (illness), at LSU (ankle)

	Dominique Hawkins' Career Stats															
Year	GP-GS	Min-Avg	FG-FGA	Pct	3FG-FGA	Pct	FT-FTA	Pct	Off-Def-Tot-Avg	PF-FO	Ast	то	Blk	Stl	Pts	Avg
2013-14	33-0	283-8.6	9-31	.290	2-16	.125	5-13	.385	7-16-23-0.7	37-0	12	6	1	4	25	0.8
2014-15	23-9	163-7.1	10-35	.286	5-21	.238	4-10	.400	3-13-16-0.7	14-0	14	5	1	7	29	1.3
2015-16	11-0	97-8.8	6-19	.316	4-14	.286	12-17	.706	5-3-8-0.7	13-0	6	3	1	2	28	2.5
TOTAL	67-9	543-8.1	25-85	.294	11-51	.216	21-40	.525	15-32-47-0.7	64-0	32	14	3	13	82	1.2

# Derek Willis • 6-9 • 220 • Junior • Forward

# Mt. Washington, Ky. (Bullitt East)





#### Notes

- Scored double-digit points in UK's opening two games
- After five straight games in single digits, scored 11 points at UCLA to go along with a career-high six rebounds
- Made his first-career start vs. NJIT after he set new career highs in points (14), field goals (four), 3-pointers made (two), field-goal attempts (seven) and minutes played (28)
- Against NJIT he tied his career high with a 4-for-4 mark from the free-throw line and had five rebounds • Has appeared in 46 career games
- Two-time All-SEC Academic Team performer

# Did You Know ...

Derek chose his jersey number because Kevin Durant is his favorite player. He lists pingpong as a hobby outside of basketball.

#### 2015-16 Averages

Games played Minutes/game Points/game FG Pct 3FG Pct Rebounds/game Assists/game Turnovers/game Assist/turnover ratio Steals/game	12.5 5.6 46.4 37.1 100.0 2.2 0.5 0.7 0.7 0.6
	0.6

#### **Season Highs**

#### **Career Highs**

Points

#### Did not play vs. Ohio State (ankle)

	Derek Willis' Career Stats														
Year	GP-GS	Min-Avg FG-FGA	Pct	3FG-3FG	GA Pct	FT-FTA	Pct	Off-Def-Tot-Avg	PF-FO	Ast	то	Blk	Stl	Pts	Avg
2013-14	14-0	39-2.8 3-9	.333	1-6	.167	9-12	.750	1-7-8-0.6	0-0	0	4	0	1	16	1.1
2014-15	19-0	75-3.9 7-18	.389	5-15	.333	6-6	1.000	5-9-14-0.7	5-0	5	8	3	2	25	1.3
2015-16	13-1	162-12.5 26-56	.464	13-35	.371	8-8	1.000	11-17-28-2.2	15-1	6	9	4	8	73	5.6
TOTAL	46-1	276-6.0 36-83	.434	19-56	.339	23-26	.885	17-33-50-1.1	20-1	11	21	7	11	114	2.5

	Der	ek V	Villis'	20	15-1	6 G	ame	e-by-	Ga	me	2 51	tat	s						
			Tota		3-Poin	ers	Free th	rows		Rebou	nds								
Opponent	Date gs	s min	fg-fga	pct	3fg-fga	pct	ft-fta	pct	off	def	tot	avg	pf	а	t/o	blk	stl	pts	avg
ALBANY	11/13/15	28	4-7	.571	2-5	.400	4-4	1.000	2	3	5	5.0	1	3	3	0	2	14	14.0
NJIT	11/14/15 *	17	4-5	.800	3-4	.750	0-0	.000	0	3	3	4.0	1	1	0	2	0	11	12.5
vs #5/4 Duke	11/17/15	7	0-1	.000	0-1	.000	0-0	.000	0	0	0	2.7	1	0	0	0	0	0	8.3
WRIGHT STATE	11/20/15	9	1-3	.333	0-1	.000	0-0	.000	0	0	0	2.0	1	0	0	0	0	2	6.8
BOSTON U.	11/24/15	9	1-6	.167	0-3	.000	0-0	.000	1	1	2	2.0	1	0	0	0	2	2	5.8
vs USF	11/27/15	6	1-3	.333	0-1	.000	0-0	.000	0	0	0	1.7	1	0	1	0	1	2	5.2
ILLINOIS STATE	11/30/15	8	1-2	.500	1-2	.500	2-2	1.000	0	2	2	1.7	0	0	0	1	0	5	5.1
at UCLA	12/03/15	14	4-9	.444	1-4	.250	2-2	1.000	3	3	6	2.3	5	0	0	0	1	11	5.9
EKU	12/9/15	6	1-3	.333	0-2	.000	0-0	.000	0	1	1	2.1	0	1	0	0	0	2	5.4
ARIZONA STATE	12/12/15	14	3-4	.750	1-2	.500	0-0	.000	1	2	3	2.2	1	0	1	1	1	7	5.6
#16/15 LOUISVILLE	12/26/15	16	1-4	.250	1-3	.333	0-0	.000	1	1	2	2.2	0	0	2	0	0	3	5.4
OLE MISS	01/02/16	9	3-4	.750	2-3	.667	0-0	.000	1	0	1	2.1	1	1	2	0	0	8	5.6
at LSU	01/05/16	19	2-5	.400	2-4	.500	0-0	.000	2	1	3	2.2	2	0	0	0	1	6	5.6
Totals	1	162	26-56	.464	13-35	.371	8-8	1.000	11	17	28	2.2	15	6	9	4	8	73	5.6

#### **EXHIBITION GAME ONE KENTUCKY 117, OTTAWA 58**

Official Basketball Box Score -- Game Totals -- Final Statistics Ottawa vs Kentucky 11/2/15 7:00 pm at Rupp Arena - Lexington, KY

Ottawa	58
--------	----

~	ana oo														
			Total	3-Ptr		Rel	bour	ids							
##	Player		FG-FGA	FG-FGA	FT-FTA	Off	Def	Tot	PF	TP	Α	то	Blk	StI	Min
44	Oakes, Preston	f	2-9	0-4	0-0	0	1	1	3	4	1	2	0	0	15
32	O'Con, John	С	0-1	0-0	1-2	1	2	3	2	1	0	1	1	0	17
00	Mitchell, Hollis	g	2-7	0-3	0-0	1	1	2	1	4	3	1	0	1	14
03	Jones, Pat	g	1-5	1-4	0-0	0	2	2	2	3	1	3	0	0	14
33	Norfleet, Marshon	q	6-12	4-8	4-4	0	1	1	1	20	0	2	1	2	19
01	McKinney, Mike		2-4	0-1	0-0	0	1	1	2	4	0	1	0	0	10
05	Shaffer, Tyler		0-2	0-0	0-0	1	0	1	0	0	0	0	0	0	3
10	Brown, Zach		1-3	1-2	0-0	1	0	1	1	3	0	0	0	0	22
11	Okoronkwo, Emeka		1-5	0-2	5-6	1	2	3	1	7	0	3	0	0	11
12	Hasty, Alex		0-1	0-0	0-0	0	0	0	0	0	0	1	0	0	12
13	Gant, Eric		0-3	0-2	0-0	0	0	0	1	0	0	2	0	1	15
14	Bullinger, Logan		2-9	0-0	6-6	1	3	4	1	10	0	0	0	0	24
22	Falk, Riley		0-1	0-0	0-0	0	0	0	1	0	0	1	0	0	4
25	Perez, Devin		0-2	0-1	0-0	0	1	1	0	0	0	0	0	0	3
35	Stackhouse, Dallas		0-1	0-0	2-2	2	2	4	2	2	0	0	0	0	17
	Team					3	1	4							
	Totals		17-65	6-27	18-20	11	17	28	18	58	5	17	2	4	200
3FC	6 % 1st Half: 11-34 32.4% 6 % 1st Half: 6-19 31.6% 7 % 1st Half: 7-8 87.5%	2nd	i half: 0	-31 19.4 -8 0.0 -12 91.7	0% Gan	ne:	17-69 6-27 18-20	22	.2% .2% .0%						Deadball ebounds 0

Kentucky 117

	ntucky 117		Total	3-Ptr		Reb	oun	ds							
##	Player		FG-FGA	FG-FGA	FT-FTA	Off [	Def	Tot	PF	TP	А	то	Blk	Stl	Min
00	Lee,Marcus	f	5-7	0-0	0-1	2	4	6	2	10	0	0	1	2	16
01	Labissiere, Skal	f	9-12	0-0	0-0	0	5	5	4	18	2	1	2	1	22
03	Ulis, Tyler	g	5-10	4-5	3-4	1	3	4	0	17	10	0	0	2	27
13	Briscoe, Isaiah	g	4-6	0-1	3-4	0	3	3	1	11	3	3	0	1	22
23	Murray, Jamal	g	8-15	4-8	2-2	3	9	12	3	22	9	3	1	3	29
04	Matthews, Charles		2-4	0-1	0-2	1	1	2	1	4	3	1	1	0	19
10	David, Jonny		0-1	0-1	0-0	0	2	2	0	0	0	0	0	0	4
11	Mulder, Mychal		2-5	2-4	0-0	1	1	2	1	6	1	0	0	0	9
15	Humphries, Isaac		4-6	0-0	1-3	4	2	6	1	9	0	1	0	1	17
22	Poythress, Alex		3-7	2-2	0-0	2	4	6	3	8	1	1	2	0	17
24	Floreal, EJ		1-1	0-0	0-0	0	3	3	0	2	1	1	0	0	4
35	Willis, Derek		5-6	0-0	0-2	5	2	7	1	10	2	0	2	0	14
	Team					1	0	1				1			
	Totals		48-80	12-22	9-18	20	39	59	17	117	32	12	9	10	200
3FC	6 % 1st Half: 26-36 72.2 6 % 1st Half: 7-10 70.0 7 % 1st Half: 8-12 66.7	% 2nc	half: 5	-44 50.0	% Gan	ne: 1	8-80 2-22 2-18	54	.0%						Deadbal ebound 4

FT % 1st Half: 7-10 70.0% 2nd half: 5-12 41.7% Game: 12-22 54.5% FT % 1st Half: 8-12 66.7% 2nd half: 1-6 16.7% Game: 9-18 50.0% Officials: John Hampton, Bart Lenox, Brent Hampton Technical fouls: Ottawa-None. Kentucky-None. Attendance: 20743

Score by periods	1st	2nd	Total
Ottawa	35	23	58
Kentucky	67	50	117

#### GAME ONE #2 KENTUCKY 78, ALBANY 65

# Official Basketball Box Score -- Game Totals -- Final Statistics Albany vs Kentucky 11/13/15 7:00 pm at Rupp Arena - Lexington, KY



Score tied - 0 times. Lead changed - 0 times.

Albany 65 • 0-1

			Total	3-Ptr		Ret	ooun	ds							
##	Player			FG-FGA	FT-FTA				PF	TP	А	то	Blk	Stl	Min
10	Rowley, Mike	r	1-1	0-0	0-0	2	1	3	5	2	0	5	0	4	31
43	Stire, Greig		4-7	0-0	1-2	3	1	4	4	9	0	1	0	0	26
00	Singletary, Evan	, I '	7-16	1-5	2-4	0	3	3	2	17	1	2	0	1	40-
01	Sanders, Ray		0-5	0-1	0-2	0	1	1	4	0	1	0	0	1	17
12	Hooley, Peter		6-15	0-5	6-8	1	2	3	2	18	2	3	0	2	37
02	Andrews, Jamir	1	1-5	0-3	4-4	0	0	0	1	6	0	1	0	0	11
03	Cremo, Joe		3-4	0-0	0-0	2	1	3	0	6	0	1	0	0	12
22	Peters, Richard		2-2	0-0	0-0	1	2	3	4	4	0	0	0	1	7
24	Ennema, Dallas		0-0	0-0	0-0	0	0	0	0	0	0	0	0	0	2
30	Charles, Travis		1-3	0-0	1-2	2	1	3	4	3	0	1	0	0	17
	Team					2	3	5				1			
	Totals	2	25-58	1-14	14-22	13	15	28	26	65	4	15	0	9	200
3FC F1	6 % 1st Half: 0-8 0.0% 2r	nd h nd h nd h	alf: 1	-33 48.5 -6 16.7 -7 71.4	'% Gan	ne: 2 ne: 1 ne: 1	1-14	7	.1% .1% .6%						Deadba Sebouni 4,1
			Total	3-Ptr		Doł	noun	de							
""	Player				FT-FTA				PF	TP	А	то	Blk	Stl	Min
00	Marcus Lee	-	5-7	0-0	2-7	5	3	8	2	12	3	10	3	0	27
03	Tyler Ulis		4-9	2-5	2-2	1	3	4	3	12	2	5	0	0	37
03		_	2-2	0-0	0-0	1	1	2	3	4	0	1	0	0	15
0.4															
	Charles Matthews														32
04 23 01	Jamal Murray		8-15 3-5	2-5	1-1	1	2	3	3	19 9	8	5	0	3	32 30
23 01	Jamal Murray Skal Labissiere		8-15 3-5	2-5 0-0	1-1	1	2	3 5		19 9	8		0	3	30
23 01 11	Jamal Murray Skal Labissiere Mychal Mulder		8-15	2-5	1-1 3-4	1	2	3 5 0	3 2	19	8 0	5	0	3	
23 01 11 15	Jamal Murray Skal Labissiere Mychal Mulder Isaac Humphries		8-15 3-5 1-1	2-5 0-0 0-0	1-1 3-4 0-0	1 1 0	2 4 0	3 5	3 2 0	19 9 2	8 0 0	5 3 0	0 4 0	3 0 0	30 2 7
23 01 11 15 22	Jamal Murray Skal Labissiere Mychal Mulder		8-15 3-5 1-1 0-1	2-5 0-0 0-0 0-0	1-1 3-4 0-0 4-4	1 1 0 0	2 4 0 2	3 5 0 2	3 2 0	19 9 2 4	8 0 0	5 3 0 1	0 4 0 0	3 0 0	30 2 7
23 01 11 15 22 25	Jamal Murray Skal Labissiere Mychal Mulder Isaac Humphries Alex Poythress		8-15 3-5 1-1 0-1 1-2	2-5 0-0 0-0 0-0 0-1	1-1 3-4 0-0 4-4 0-2	1 1 0 0	2 4 0 2 3	3 5 0 2 3	3 2 0 0 4	19 9 2 4 2	8 0 0 0	5 3 0 1 0	0 4 0 0 1	3 0 0 0	30 2 7 11
23 01 11 15 22 25	Jamal Murray Skal Labissiere Mychal Mulder Isaac Humphries Alex Poythress Dominique Hawkins		8-15 3-5 1-1 0-1 1-2 0-1	2-5 0-0 0-0 0-0 0-1 0-1	1-1 3-4 0-0 4-4 0-2 0-0	1 1 0 0 0	2 4 0 2 3 0	3 5 0 2 3	3 2 0 4 3	19 9 2 4 2 0	8 0 0 0 0	5 3 0 1 0	0 4 0 0 1	3 0 0 1 0	30 2 7 11 11
23 01 11 15 22 25	Jamal Murray Skal Labissiere Mychal Mulder Isaac Humphries Alex Poythress Dominique Hawkins Derek Willis		8-15 3-5 1-1 0-1 1-2 0-1	2-5 0-0 0-0 0-0 0-1 0-1	1-1 3-4 0-0 4-4 0-2 0-0	1 1 0 0 1 2	2 4 0 2 3 0 3	3 5 0 2 3 1 5	3 2 0 4 3	19 9 2 4 2 0	8 0 0 0 0 0 3	5 3 0 1 0 0 3	0 4 0 0 1	3 0 0 1 0	30 2 7 11 11 28
23 01 11 15 22 25 35 3FG 3FG FT Offic	Jamal Murray Skal Labissere Mychal Mulder Isaac Humphries Alex Poythreskins Dominique Hawkins Derek Willis Team Totals % 1st Haff: 13-28 46.4% 27 % 1st Haff: 41-11 26.4% 27 % 1st Haff: 41-11 27.7% 22 % 1st Haff: 41-11 72.7% 22 ials: Karl Hess, Brian Shey, Gler mical fouls: Albany-Charles, Tra	2 nd h nd h nd h	8-15 3-5 1-1 0-1 1-2 0-1 4-7 28-50 aalf: 15 aalf: 2 aalf: 8- uitt	2-5 0-0 0-0 0-1 2-5 6-17 -22 68.2 -6 33.3 13 61.5	1-1 3-4 0-0 4-4 0-2 0-0 4-4 16-24 % Gan % Gan	1 0 0 1 2 0 12 ne: 2 ne: 1	2 4 0 2 3 0 3 1 22 88-50 6-17 6-24	3 5 0 2 3 1 5 1 34 56 35	3 2 0 4 3 1 21 .0% .3%	19 9 2 4 2 0 14	8 0 0 0 0 0 3	5 3 0 1 0 0 3 1	0 4 0 0 1 0 0	3 0 0 1 2 6	30 2 7 11 11 28 200
23 01 11 15 22 25 35 25 35 35 6 FT Offic Tech Poyl Atte	Jamai Murray Skal Labissiere Mychal Mulder Isaac Humphres Dominique Hawkins Derek Willis Team Totals % 11 13-28 46.4% 29 % 15 14 Haif: A 11 36.4% 21 % 15 14 Haif: A 11 36.4\% 21 % 15 14 % 15 14 Haif: A 11 36.4\% 21 % 15 Haif: A 11 36.4\% 21 % 15 Haif: A 11	2 nd h nd h n T vis;	8-15 3-5 1-1 0-1 1-2 0-1 4-7 28-50 malf: 15 malf: 2 malf: 8- mult Singleta	2-5 0-0 0-0 0-1 2-5 6-17 -22 68.2 -6 33.3 13 61.5 ary, Evan	1-1 3-4 0-0 4-4 0-2 0-0 4-4 16-24 % Gan % Gan	1 0 0 1 2 0 12 ne: 2 ne: 1	2 4 0 2 3 0 3 1 22 88-50 6-17 6-24	3 5 0 2 3 1 5 1 34 56 35	3 2 0 4 3 1 21 .0% .3% .7%	19 9 2 4 2 0 14 78	8 0 0 0 0 0 0 3 16	5 3 0 1 0 0 3 1 20	0 4 0 1 0 0 8	3 0 0 0 1 0 2 6	30 2 7 11 11 28 200 200
23 01 11 15 22 25 35 25 35 35 6 FT Offic Tech Poyl Atte	Jamal Murray Skal Labissere Mychal Mulder Isaac Humphries Alex Poythress Dominique Hawkins Derek Willis Team Totals % 1st Half: 13-28 46.4% 2r % 1st Half: 411 25.4% 2r % 1st Half: 411 27.7% 22 % 1st Half: 411 72.7% 22 ials: Karl Hess, Brian Shey, Gler nical fouls: Abary-Charles, Tra thress: Jamal Murray: Tyler Ulis. ndance: 2208 re by periods 1st	2 nd h nd h nn T vis;	8-15 3-5 1-1 0-1 1-2 0-1 4-7 28-50 valf: 15 valf: 2 singleta	2-5 0-0 0-0 0-1 2-5 6-17 -22 68.2 -6 33.3 13 61.5	1-1 3-4 0-0 4-4 0-2 0-0 4-4 16-24 % Gan % Gan	1 0 0 1 2 0 12 ne: 2 ne: 1	2 4 0 2 3 0 3 1 22 88-50 6-17 6-24	3 5 0 2 3 1 5 1 34 5 66	3 2 0 4 3 1 21 .0% .3%	19 9 2 4 2 0 14	8 0 0 0 0 0 0 0 0 3 16	5 3 0 1 0 0 3 1	0 4 0 1 0 0 1 0 0 8 8	3 0 0 1 2 6	30 2 7 11 11 28 200 200

Last FG - ALBANY 2nd-00:19, UK 2nd-00:59. Largest lead - ALBANY None, UK by 21 2nd-08:33. ALBANY led for 00:00. UK led for 38:35. Game was tied for 01:25.

#### **EXHIBITION GAME TWO** KENTUCKY 111, KENTUCKY STATE 58

		Offici 11/6/1	к	Basketball entuck 6:00 p	y State	Unive	vs K	ent	uck	y		Y		
	Ке	ntucky State Unive 58	• (	0-0										
				Total	3-Ptr		Rel	oour	ids .					
	##	Player		FG-FGA	FG-FGA	FT-FTA	Off	Def	Tot	PF	TP	Α	то	Blk
3	32	William Bryant	f	0-1	0-0	0-0	2	3	5	5	0	0	1	0
	12	Julius Barton	с	1-3	0-0	1-4	1	0	1	5	3	0	0	0

			lotal	3-Ptr		Ret	ooun	ids .							
##	Player		FG-FGA	FG-FGA	FT-FTA	Off	Def	Tot	PF	TP	Α	ΤО	Blk	StI	Min
32	William Bryant	f	0-1	0-0	0-0	2	3	5	5	0	0	1	0	0	16
12	Julius Barton	2	1-3	0-0	1-4	1	0	1	5	3	0	0	0	0	8
00	Dorian Jordan	9	2-3	0-0	0-0	1	1	2	1	4	1	2	0	1	16
03	Tryston Ford	9	3-12	2-5	1-4	0	2	2	1	9	4	1	0	1	26
04	Malcolm Smith	9	4-12	2-4	4-4	3	2	5	0	14	0	7	0	0	21
01	Rob Shaw		2-4	0-0	0-0	0	0	0	2	4	0	1	0	1	9
05	Kevin Shaw		2-11	1-7	4-6	2	1	3	3	9	0	1	0	0	21
10	Teddy Ware		2-6	1-4	0-0	0	1	1	1	5	0	0	0	0	10
11	Daquan Boyd		0-0	0-0	0-0	0	1	1	1	0	2	2	0	0	8
15	Johntae Alexander		3-5	0-0	0-2	2	2	4	5	6	0	0	0	1	24
22	Quentin Henderson		0-6	0-0	1-2	0	2	2	2	1	0	0	0	0	15
24	Ivan Hooker		0-1	0-0	0-0	0	0	0	2	0	0	0	0	0	15
31	Michael Cross		1-4	0-2	1-1	2	2	4	3	3	1	1	0	0	11
	Team					2	3	5				1			
	Totals		20-68	6-22	12-23	15	20	35	31	58	8	17	0	4	200
3FC	5 % 1st Half: 2-9 22.2% 2r	nd	half: 4-	-32 34.4 13 30.8 -19 63.2	% Gan		0-68 6-22 2-23	27	.4% .3% .2%						Deadball ebounds 4

Kentucky 111 • 0-0

			Total	3-Ptr		Ret	ooun	ds							
##	Player		FG-FGA	FG-FGA	FT-FTA	Off	Def	Tot	PF	TP	Α	то	Blk	StI	Min
00	Lee,Marcus	f	3-5	0-0	3-4	3	8	11	2	9	2	0	2	0	26
01	Labissiere, Skal	f	9-12	0-0	4-5	2	7	9	3	22	0	3	1	1	17
03	Ulis,Tyler	g	4-8	0-1	7-8	0	3	3	2	15	4	1	0	3	29
13	Briscoe, Isaiah	g	3-7	1-3	1-7	0	2	2	3	8	4	1	0	3	26
23	Murray, Jamal	g	6-11	1-4	7-7	0	4	4	2	20	3	2	0	1	29
04	Matthews, Charles		3-5	0-0	5-6	3	1	4	1	11	1	1	0	0	14
10	David, Jonny		0-3	0-3	0-0	0	1	1	0	0	0	0	0	0	1
11	Mulder, Mychal		0-3	0-2	0-0	1	0	1	0	0	0	0	0	0	9
15	Humphries, Isaac		3-4	0-0	1-1	2	1	3	1	7	1	0	1	0	7
22	Poythress,Alex		5-7	1-1	2-4	2	6	8	3	13	0	0	4	0	17
24	Floreal, EJ		0-0	0-0	0-0	1	0	1	1	0	0	1	0	0	4
35	Willis, Derek		2-2	1-1	1-2	2	7	9	0	6	5	2	2	2	21
	Team					1	0	1							
	Totals		38-67	4-15	31-44	17	40	57	18	111	20	11	10	10	200
3FG	% 1st Half: 18-32 56.3% % 1st Half: 2-6 33.3% % 1st Half: 13-19 68.4%	2nd	i half: 2	-35 57.1 -9 22.2 -25 72.0	% Gan	ne:	18-67 4-15 11-44	26	.7% .7% .5%						Deadball tebounds 5

3FG % 1st Half: 2-6 33.3% 2nd half: 2-9 22.2% Game: 4-15 26.7% FT % 1st Half: 13-19 68.4% 2nd half: 18-25 72.0% Game: 31-44 70.5% Officials: John Hampton, Bart Lenox, Byron Jarrett Technical fouls: Kentucky State Unive-None. Kentucky-None. Attendance: 21328

Score by periods	1st	2nd	Total
Kentucky State Unive	20	38	58
Kentucky	51	60	111

#### **GAME TWO** #2 KENTUCKY 87, NJIT 57



Official Basketball Box Score -- Game Totals -- Final Statistics NJIT vs Kentucky 11/14/15 8:00 pm at Rupp Arena - Lexington, KY



NJIT 57 • 0-1

			Total	3-Ptr		Rel	oour	ids							
##	Player		FG-FGA	FG-FGA	FT-FTA	Off	Def	Tot	PF	TP	Α	то	Blk	Stl	Min
02	Coleman, Tim	f	3-9	0-3	4-4	1	3	4	3	10	0	3	1	4	20
15	Smith, Terrence	f	2-4	0-0	0-0	1	4	5	3	4	1	1	0	0	23
00	Howard, Ky	g	4-8	1-1	4-6	1	1	2	2	13	1	2	0	0	29
05	Lynn, Damon	g	6-15	4-9	3-4	1	0	1	2	19	0	3	0	0	27
11	Willis, Winfield	g	0-4	0-2	0-0	0	3	3	1	0	3	3	0	0	29
03	Jenkins, Chris		0-1	0-1	0-0	0	0	0	0	0	0	0	0	1	3
23	Izevbuwa, Osa		0-3	0-2	0-0	0	0	0	0	0	1	0	0	0	10
24	Tselentakis, Emmanuel		0-2	0-1	0-0	0	2	2	2	0	1	0	0	0	20
25	Ukawuba, Rob		2-6	0-0	2-2	1	1	2	3	6	1	2	0	0	22
33	Shustov, Vlad		0-1	0-0	2-2	0	0	0	2	2	0	0	0	1	9
34	Bendary, Mohamed		0-2	0-0	3-4	2	1	3	4	3	0	0	1	0	8
	Team					0	1	1							
	Totals		17-55	5-19	18-22	7	16	23	22	57	8	14	2	6	200
FG	% 1st Half: 11-27 40.7%	200	half 6-	28 21.4	% Gan		7-55	5 30	9%						Deadb
				11 18.2			5-19		3%						ebour
E.T.		lno	half: 15	-18 83.3		10.1	8-22	> 01	.8%						3.1

			Total	3-Ptr		Rel	oour	ids .							
7.8	Player		FG-FGA	FG-FGA	FT-FTA	Off	Def	Tot	PF	TP	Α	TO	Blk	Stl	Min
00	Marcus Lee	f	4-8	0-0	2-2	7	1	8	3	10	0	0	3	1	20
01	Labissiere, Skal	r	10-12	0-0	6-6	3	2	5	3	26	0	3	2	1	21
85	Derek Willis	f	4-5	3-4	0-0	0	3	3	1	11	1	0	2	0	17
03	Ulis, Tyler	g	1-8	0-2	3-4	2	3	5	1	5	5	1	0	0	31
23	Jamal Murray	g	3-13	1-10	1-1	1	4	5	2	8	2	3	0	1	30
04	Matthews, Charles		0-2	0-1	1-2	0	0	0	0	1	2	0	0	0	17
10	Jonny David		0-0	0-0	0-0	0	0	0	0	0	0	0	0	0	1
11	Mychal Mulder		0-0	0-0	0-0	0	2	2	0	0	1	0	0	0	:
13	Isaiah Briscoe		5-11	1-4	0-0	1	11	12	1	11	2	4	0	2	20
15	Isaac Humphries		2-4	0-0	1-2	1	2	3	1	5	0	2	1	0	6
22	Alex Poythress		3-5	0-0	3-5	3	4	7	4	9	0	1	1	1	2
25	Dominique Hawkins		0-1	0-0	1-2	1	0	1	2	1	1	0	0	0	3
	Team					3	0	3							
	Totals		32-69	5-21	18-24	22	32	54	18	87	14	14	9	6	200

FG % 1st Half:	14-34	41.2%	2nd half:	18-35	51.4%	Game:	32-69	46.4%
3FG % 1st Half:	2-11	18.2%	2nd half:	3-10	30.0%	Game:	5-21	23.8%
FT % 1st Half:	6-8	75.0%	2nd half:	12-16	75.0%	Game:	18-24	75.0%

Officials: Joe DeRosa, Chuck Jones, Jacyn Goble Technical fouls: NJIT-None. Kentucky-None.

Score by periods	1st	2nd	Total		In	Off	2nd
TILV	28	29	57	Points	Paint	T/O	Chance
Kentucky	36	51	87	NJIT UK	24 38	10 15	10 23

# **SEASON BOX SCORES**

#### **GAME THREE** #2 KENTUCKY 74, #5 DUKE 63



Official Basketball Box Score -- Game Totals -- Final Statistics Kentucky vs Duke Blue Devils 11/17/15 6:30 pm at United Center Chicago, IL



Kentucky 74 • 3-0

			Total	3-Ptr		Rel	oour	ıds							
##	Player		FG-FGA	FG-FGA	FT-FTA	Off	Def	Tot	PF	TP	А	то	Blk	Stl	Min
00	Marcus Lee	f	5-10	0-0	0-0	5	5	10	5	10	1	1	2	0	22
1	Skal Labissiere	f	3-5	0-0	1-2	2	2	4	5	7	1	2	1	0	13
13	Isaiah Briscoe	g	5-8	1-1	1-3	0	3	3	1	12	1	1	0	2	31
23	Jamal Murray	g	7-17	2-3	0-2	3	2	5	2	16	5	3	0	4	38
3	Tyler Ulis	g	6-13	0-4	6-6	0	4	4	0	18	6	0	1	2	40
15	Isaac Humphries		1-3	0-0	0-0	2	1	3	3	2	1	1	2	0	12
22	Alex Poythress		3-10	0-1	3-5	4	3	7	4	9	0	0	1	0	30
35	Derek Willis		0-1	0-1	0-0	0	0	0	1	0	0	0	0	0	7
4	Charles Matthews		0-0	0-0	0-0	0	0	0	0	0	0	0	0	1	7
	Team					1	2	3				1			
	Totals		30-67	3-10	11-18	17	22	39	21	74	15	9	7	9	200
3FC	6 % 1st Half: 16-37 43.2% 6 % 1st Half: 2-6 33.3% Γ % 1st Half: 3-6 50.0%	2nd	i half: 1	-30 46.7 -4 25.0 -12 66.7	0% Gan	ne:	80-67 3-10 1-18	30	.8% .0% .1%						Deadball tebounds 3

			Total	3-Ptr		Re	bour	ids							
#	Player		FG-FGA	FG-FGA	FT-FTA	Off	Def	Tot	PF	TP	Α	то	Blk	StI	Min
4	Brandon Ingram	f	1-6	0-0	2-2	0	1	1	4	4	1	4	1	0	19
1	Amile Jefferson	f	7-8	0-0	2-4	8	7	15	2	16	0	2	0	0	35
0	Marshall Plumlee	с	4-6	0-0	4-8	4	6	10	2	12	1	0	6	0	36
3	Matt Jones	g	5-11	3-6	3-4	0	0	0	2	16	2	0	0	2	35
	Grayson Allen	g	2-11	1-2	1-3	0	3	3	4	6	1	4	0	1	28
2	Derryck Thornton		3-7	1-2	0-0	0	3	3	3	7	3	4	0	0	29
	Chase Jeter		0-0	0-0	0-0	0	0	0	3	0	0	1	1	0	4
	Luke Kennard		0-5	0-3	2-2	1	1	2	0	2	1	0	0	0	14
	Team					2	3	5				1			
	Totals		22-54	5-13	14-23	15	24	39	20	63	9	16	8	3	200
BFG	% 1st Half: 2-7 28.6%	2nc	half: 3	-21 47.6 -6 50.0 -14 64.3	% Gan	ne:	22-54 5-13 14-23	38	.7% .5% .9%						Deadba eboun 4

Officials: Doug Sirmons, Roger Ayers, Tony Greene Technical fouls: Kentucky-None. Duke Blue Devils-None. Attendance: 21461

 
 Score by periods
 1st
 2nd
 Total

 Kentucky
 37
 37
 74

 Duke Blue Devils
 31
 32
 63
 In Off 2nd Fast Points Paint T/O Chance Break Bench UK 48 17 14 18 11 DU 30 5 23 4 9 Last FG - UK 2nd-04:09, DU 2nd-01:18. Largest lead - UK by 16 2nd-04:09, DU by 2 1st-08:42. UK led for 33:20. DU led for 00:05. Game was tied for 06:35. Score tied - 6 times. Lead changed - 2 times.

#### GAME FIVE #1 KENTUCKY 82, BOSTON U. 62

	200		Bo	Box Scor ston U pm at F	vs Ker	ntucl	кy				(		U		2
во	ston 0. 62 • 2-3		Total	3-Ptr		Dok	oun	do							
	Playor			FG-FGA	FT-FTA				PF	TP	А	то	DIL	Sti	Min
88	Player					_								0	
22	Dieudonne, Nathan Alston, Justin	f	5-10 1-3	0-1	1-2 0-1	0	4	4	3	11	3	2	2	0	37 15
32		f	5-12	3-10	2-2	1	2	2	4	15	2	2	0	1	36
02	Papale, John Mosely, Cheddi	g	2-11	2-9	4-4	0	2	1	4	10	0	2	0	1	29
15 25	Foreman, Kyle	g	4-8	1-2	2-3	1	1	2	4	11	3	8	0	2	32
	Johnson, Eric	g	0-4	0-0	2-3	0	0	0	2	2	0	1	0	2	32
00	Havener, Nick		2-4	1-1	2-2	2	3	5	∠ 5	2	0	1	0	1	18
05	Mbargorba, Blaise		0-1	0-0	1-2	1	2	3	1	1	0	1	0	0	6
13	Goff, Will		1-1	1-1	0-0	0	1	1	0	3	0	0	0	0	13
24			0-0	0-0	0-0	0	0	0	0	0	0	0	0	0	2
34	Johnson, Brandon		0-0	0-0	0-0	0	0	0	0	0	0	0	0	0	2
41			0-0	0-0	0-0	0	0	0	0	0	0	0	0	0	2
41	Team		0-0	0-0	0-0	3	3	6	0	0	0	0	0	0	2
-	Totals		20-54	8-24	14-18	8	19	27	22	62	9	17	2	6	200
F	3 % 1st Half: 5-15 33.3% 5 % 1st Half: 6-8 75.0% ntucky 82 • 5-0			-9 33.3 -10 80.0	% Gar	ne: 2 ne: 8 ne: 1	3-24	33	.0% .3% .8%						Deadball tebounds 3,1
Ke	r % 1st Half: 6-8 75.0% ntucky 82 • 5-0		i half: 8		1% Gar 1% Gar	ne: 8 ne: 1 Reb	3-24 4-18	33 77 ds	.3%	ТР	A	то	Blk		ebounds
F Ke	F % 1st Half: 6-8 75.0%		i half: 8	10 80.0	1% Gar 1% Gar	ne: 8 ne: 1 Reb	3-24 4-18	33 77 ds Tot	.3% .8%	TP 9	<u>A</u>		Blk 1	R	ebounds 3,1
F Ke	r % 1st Half: 6-8 75.0% ntucky 82 • 5-0 Player	2nd	Total	10 80.0 3-Ptr FG-FGA	% Gar % Gar FT-FTA	ne: 8 ne: 1 Reb	3-24 4-18 ooun Def	33 77 ds	.3% .8% PF			TO 2 2		R	ebounds 3,1 <u>Min</u>
F Ke	r % 1st Half: 6-8 75.0% ntucky 82 • 5-0 Player Marcus Lee	2nc	Total FG-FGA 4-4	3-Ptr FG-FGA 0-0	% Gar % Gar FT-FTA 1-4	ne: 8 ne: 1 Reb Off 2	3-24 4-18 ooun <u>Def</u> 0	33 77 ds <u>Tot</u> 2	.3% .8% PF 3	9	0	2	1	R Stl	Min 18
F Ke ## 00 01 03	r % 1st Half: 6-8 75.0% ntucky 82 • 5-0 Player Marcus Lee Labissiere, Skal	2nd f	Total FG-FGA 4-4 7-13	3-Ptr FG-FGA 0-0 0-0	% Gar % Gar FT-FTA 1-4 2-5	ne: 8 ne: 1 Reb Off 2 2	3-24 4-18 ooun Def 0 5	33 77 ds <u>Tot</u> 2 7	.3% .8% PF 3 3	9 16	0	2 2	1 3	R Stl 1	Min 18 29
F Ke 00 01 03 13	r % 1st Half: 6-8 75.0% ntucky 82 • 5-0 Player Marcus Lee Labissiere, Skal Ulis, Tyler	2nd f f g	Total FG-FGA 4-4 7-13 4-12	3-Ptr FG-FGA 0-0 0-0 1-5	% Gar % Gar FT-FTA 1-4 2-5 6-6	ne: 8 ne: 1 Reb Off 2 2 0	8-24 4-18 ooun Def 0 5 6	33 77 ds <u>Tot</u> 2 7 6	.3% .8% PF 3 3	9 16 15	0	2 2 2	1 3 0	R Stl 1 3	Min 18 29 34
F Ke 00 01 03 13 23	r % 1st Half: 6-8 75.0% ntucky 82 • 5-0 Player Marcus Lee Labissiere, Skal Ulis, Tyler Isaiah Briscoe	2nc f f g g	Total FG-FGA 4-4 7-13 4-12 4-10	3-Ptr FG-FGA 0-0 0-0 1-5 0-1	<ul> <li>Gar</li> <li>FT-FTA</li> <li>1-4</li> <li>2-5</li> <li>6-6</li> <li>3-7</li> </ul>	Reb 0ff 2 0 3	3-24 4-18 00un Def 0 5 6 4	33 77 ds <u>Tot</u> 2 7 6 7	.3% .8% PF 3 3 1 2	9 16 15 11	0 0 6 5	2 2 2 1	1 3 0 1	R Stl 1 3 3	Min 18 29 34 35
F Ke 00 01 03 13 23 04	r % 1st Hait: 6-8 75.0% ntucky 82 • 5-0 Player Marcus Lee Labissiere, Skal Ulis, Tyler Isaiah Briscoe Jamal Murray	2nc f f g g	Total FG-FGA 4-4 7-13 4-12 4-10 5-9	3-Ptr FG-FGA 0-0 0-0 1-5 0-1 2-5	Sar           FT-FTA           1-4           2-5           6-6           3-7           0-0	ne: 8 ne: 1 Reb 0ff 2 2 0 3 1	3-24 4-18 00un Def 0 5 6 4 2	33 77 ds <u>Tot</u> 2 7 6 7 3	.3% .8% PF 3 3 1 2 4	9 16 15 11 12	0 0 6 5 2	2 2 2 1 2	1 3 0 1 0	R Stl 1 3 3 0	Min 18 29 34 35 31
F Ke 00 01 03 13 23 04 10	r % 1st Half: 6-8 75.0% ntucky 82 • 5-0 Player Marcus Lee Labissiere, Skal Ulis, Tyler Isaiah Briscoe Jamal Murray Matthews, Charles	2nc f f g g	Total FG-FGA 4-4 7-13 4-12 4-10 5-9 1-1 0-0 0-0	3-Ptr FG-FGA 0-0 0-0 1-5 0-1 2-5 0-0	6% Gar 6% Gar 1-4 2-5 6-6 3-7 0-0 1-4	ne: 8 ne: 1 Reb 0 ff 2 2 0 3 1 3 1 3	3-24 4-18 00un Def 0 5 6 4 2 4	33 77 ds Tot 2 7 6 7 3 7	.3% .8% PF 3 3 1 2 4 0 0 0 0	9 16 15 11 12 3	0 0 6 5 2 2	2 2 1 2 1	1 3 0 1 0 0	F Stl 1 3 3 0 1 0 0 0	Min 3,1 18 29 34 35 31 18
F Ke 00 01 03 13 23 04 10 11	1% 1st Half: 6-8 75.0% ntucky 82 • 5-0 Player Marcus Lee Labissiere, Skal Ulis, Tyler Isaiah Briscoe Jamal Murray Matthews, Charles Jonny David Mychal Mulder Alex Poythress	2nc f f g g	Total FG-FGA 4-4 7-13 4-12 4-10 5-9 1-1 0-0	3-Ptr FG-FGA 0-0 0-0 1-5 0-1 2-5 0-0 0-0	% Gar % Gar 1-4 2-5 6-6 3-7 0-0 1-4 0-0	ne: 8 ne: 1 Reb 0ff 2 2 0 3 1 3 0	3-24 4-18 00un Def 0 5 6 4 2 4 0	33 77 ds Tot 2 7 6 7 3 7 0	.3% .8% PF 3 3 1 2 4 0 0 0 3	9 16 15 11 12 3 0	0 6 5 2 2 0	2 2 1 2 1 2 1 0	1 3 0 1 0 0 0	R Stl 1 3 3 0 1 0	Min 18 29 34 35 31 18 1
F Ke 00 01 03 13 23 04 10 11 22	7% 1st Hait: 6-8 75.0% ntucky 82 • 5-0 Player Marcus Lee Labissiere, Skal Ulis, Tyler Isalah Briscoe Jamai Murray Matthews, Charles Jonny David Mychal Muider Alex Poythress Dominique Hawkins	2nc f f g g	Total FG-FGA 4-4 7-13 4-12 4-10 5-9 1-1 0-0 0-0	3-Ptr FG-FGA 0-0 0-0 1-5 0-1 2-5 0-0 0-0 0-0 0-0	Gar           FT-FTA           1-4           2-5           6-6           3-7           0-0           1-4           0-0           0-0	ne: 8 ne: 1 Reb 0 ff 2 2 0 3 1 3 0 0 0	3-24 4-18 00000 0 5 6 4 2 4 0 0 5 0	33 77 ds <u>Tot</u> 2 7 6 7 7 6 7 7 0 0 10 0	.3% .8% PF 3 3 1 2 4 0 0 0 0	9 16 15 11 12 3 0 0 14 0	0 6 5 2 2 0 0	2 2 1 2 1 0 0	1 3 0 1 0 0 0 0	Stil 1 3 3 0 1 0 0 1 0 0	Min 18 29 34 35 31 18 1 1 21 3
F Ke 00 01 03 13 23 04 10 11 22 25	76. 1st Hait: 6-8 75.0% ntucky 82 • 5-0 Player Marcus Lee Labissiere, Skal Ulis, Tyler Isalah Briscoe Jamah Murcay Matthews, Charles Jonny David Mychal Mulder Alex Poythress Dominique Hawkins Derek Willis	2nc f f g g	Total FG-FGA 4-4 7-13 4-12 4-10 5-9 1-1 0-0 0-0 7-8	3-Ptr FG-FGA 0-0 0-0 1-5 0-1 2-5 0-0 0-0 0-0 0-0 0-0	% Gar FT-FTA 1-4 2-5 6-6 3-7 0-0 1-4 0-0 0-0 0-0 0-0	ne: 8 ne: 1 Reb 2 2 0 3 1 3 0 0 5 0 1	3-24 4-18 00000 0 5 6 4 2 4 0 0 5 0 5 0 1	33 77 ds Tot 2 7 6 7 6 7 3 7 0 0 10 0 2	.3% .8% PF 3 3 1 2 4 0 0 0 3	9 16 15 11 12 3 0 0 14	0 6 5 2 0 0 0	2 2 1 2 1 0 0 1 0 0	1 3 0 1 0 0 0 0 0 0	R Stl 1 3 3 0 1 0 0 1	Min 18 29 34 35 31 18 1 1 21
F Ke 00 01 03 13 23 04 10 11 22 25	7% 1st Hait: 6-8 75.0% ntucky 82 • 5-0 Player Marcus Lee Labissiere, Skal Ulis, Tyler Jamai Murray Matthews, Charles Jonny David Mychal Mulder Alex Poythress Dominique Hawkins Derek Willis Team	2nc f f g g	Total FG-FGA 4-4 7-13 4-12 4-10 5-9 1-1 0-0 0-0 7-8 0-1 1-6	3-Ptr FG-FGA 0-0 0-0 1-5 0-1 2-5 0-0 0-0 0-0 0-0 0-0 0-1 0-3	%         Gar           FT-FTA         1-4           2-5         6-6           3-7         0-0           1-4         0-0           0-0         0-0           0-0         0-0           0-0         0-0           0-0         0-0	me: 8 me: 1 Reb 0 ff 2 2 0 3 1 3 0 0 5 0 1 1	3-24 4-18 00un Def 0 5 6 4 2 4 0 0 5 0 1 0 1 0	33 777 ds Tot 2 7 6 7 3 7 0 0 0 10 0 2 1	.3% .8% PF 3 3 1 2 4 0 0 0 3 1 1 1	9 16 15 11 12 3 0 0 0 14 0 2	0 6 5 2 0 0 0 0 0	2 2 1 2 1 0 0 1 0 0 1 0 0	1 3 0 1 0 0 0 0 0 0 0	Stil 1 3 3 0 1 0 0 1 0 0 2	Min 18 29 34 35 31 18 1 21 3 9
F Ke 00 01 03 13 23 04 10 11 22 25	76. 1st Hait: 6-8 75.0% ntucky 82 • 5-0 Player Marcus Lee Labissiere, Skal Ulis, Tyler Isalah Briscoe Jamah Murcay Matthews, Charles Jonny David Mychal Mulder Alex Poythress Dominique Hawkins Derek Willis	2nc f f g g	Total FG-FGA 4-4 7-13 4-12 4-10 5-9 1-1 0-0 7-8 0-1	3-Ptr FG-FGA 0-0 1-5 0-1 2-5 0-0 0-0 0-0 0-0 0-0 0-0	% Gar FT-FTA 1-4 2-5 6-6 3-7 0-0 1-4 0-0 1-4 0-0 0-0 0-0 0-0 0-0	ne: 8 ne: 1 Reb 2 2 0 3 1 3 0 0 5 0 1	3-24 4-18 00000 0 5 6 4 2 4 0 0 5 0 5 0 1	33 77 ds Tot 2 7 6 7 6 7 3 7 0 0 10 0 2	.3% .8% PF 3 3 1 2 4 0 0 0 3 1 1 1	9 16 15 11 12 3 0 0 14 0	0 6 5 2 2 0 0 0 0	2 2 1 2 1 0 0 1 0 0	1 3 0 1 0 0 0 0 0 0 0	Stil 1 3 3 0 1 0 0 1 0 0	Min 18 29 34 35 31 18 1 21 3 9
F Ke 00 01 03 13 23 04 10 11 22 25 35 FC 35 FC 00 04 04 04 04 04 04 05 04 05 04 05 05 05 05 05 05 05 05 05 05	7% 1st Hait: 6-8 75.0% ntucky 82 • 5-0 Player Marcus Lee Labissiere, Skal Ulis, Tyler Jamai Murray Matthews, Charles Jonny David Mychal Mulder Alex Poythress Dominique Hawkins Derek Willis Team	2nc f f g g g g g g 2nc 2nc 2nc 2nc 2nc	Total <u>FG-FGA</u> 7-13 4-12 4-10 5-9 1-1 0-0 0-0 7-8 0-1 1-6 33-64 i half: 16 i half: 16 i half: 16 i half: 9 0-1 0-0 0-0 0-0 0-0 0-0 0-0 0-0	3-Ptr           FG-FGA           0-0           1-5           0-1           2-5           0-0           0-0           0-1           0-3           3-15           -30           -31           -32           -31           -32           -31           -35           -30           56.3           oole	%         Gar           FT-FTA         1-4           2-5         6-6           3-7         0-0           1-4         0-0           0-0         0-0           0-0         0-0           0-0         0-0           13-26         %           %         Gar           %         Gar	ne: 8 ne: 1 Netto 0 0 2 2 0 3 1 3 0 0 5 0 1 1 1 18 ne: 3	3-24 4-18 0000 Def 0 5 6 4 2 4 0 5 0 1 0 5 0 1 0 27 3-64 3-15	333 777 ds Tot 2 7 6 7 3 7 0 0 7 3 7 0 0 0 10 0 2 1 45 51 20	.3% .8% PF 3 3 1 2 4 0 0 0 3 1 1 1	9 16 15 11 12 3 0 0 0 14 0 2	0 6 5 2 0 0 0 0 0	2 2 1 2 1 0 0 1 0 0 1 0 0	1 3 0 1 0 0 0 0 0 0 0	R Stl 1 3 3 0 1 0 0 1 0 0 1 1 0 2 12	Min 18 29 34 35 31 18 1 21 3 9 200 Deadball
F Ke 00 01 03 13 23 04 10 11 22 25 35 FC 3FC 5FC 0ffie Cecl Atte	<pre>7% 1st Hait: 6-8 75.0% ntucky 82 • 5-0 Player Marcus Lee Labissiere, Skal Ulis, Tyler Isalah Briscoe Jamal Murray Matthews, Charles Jonny David Mychal Mulder Alex Poythress Dornifugue Hawkins Derek Willis Team Totals 3% 1st Haif: 17-34 50.0% 3% 1st Haif: 4-10 40.0% alais: Anthony Jordan, Karl Hamical folus: Soston U-Haven ndance: 22623</pre>	2nc f f g g g g 2nc 2nc 2nc 2nc 2nc 2nc	Total <u>FG-FGA</u> 4-4 7-13 4-12 4-10 5-9 1-1 0-0 0-0 7-8 0-1 1-6 33-64 1 half: 16 1 half: 16 1 half: 9 Dlandis Pc ick. Kentu	3-Ptr FG-FGA 0-0 0-0 1-5 0-0 1-5 0-0 0-0 0-0 0-0 0-0 0-0 0-0 0	%         Gar           FT-FTA         1-4           2-5         6-6           3-7         0-0           1-4         0-0           0-0         0-0           0-0         0-0           0-0         0-0           13-26         %           %         Gar           %         Gar	me: 1 Reb Off 2 2 0 3 1 3 0 0 5 0 1 1 18 me: 3 me: 3	3-24 4-18 0000 Def 0 5 6 4 2 4 0 5 0 1 0 5 0 1 0 27 3-64 3-15	333 777 ds Tot 2 7 6 7 3 7 0 0 7 3 7 0 0 0 10 0 2 1 45 51 20	.3% .8% PF 3 3 1 2 4 0 0 0 3 1 1 1 1 8 .6% .0%	9 16 15 11 12 3 0 0 0 14 0 2 82	0 6 5 2 2 0 0 0 0 0 0 15	2 2 2 1 2 1 2 1 0 0 1 0 0 1 1 2	1 3 0 1 0 0 0 0 0 0 0 5	R Stl 1 1 3 3 0 1 0 0 1 0 0 2 12	Min 18 29 34 35 31 18 1 21 3 9 200 Deadball
F Ke ## 00 01 03 13 23 04 10 11 22 25 35 F 35 F 0 3FC F 0 Office Atter Sco	% 1st Hait:     6-8     75.0%       ntucky 82 • 5-0       Player       Marcus Lee       Labissiere, Skal       Ulis, Tyler       Isalah Briscoe       Jamal Murray       Matthews, Charles       Jonny David       Mychal Mulder       Alex Poythress       Dorninique Hawkins       Derek Willis       Yean       Totals       3% 1st Haif. 17-34       5% 1st Haif. 4-10       40.0%       Jaks Anthony Jordan, Karl Heindiar Guiz. Boston U-Haven       Indical fold: Boston U-Haven       Motare L22e3       1ais: Anthony Jordan Zarl Hait.	2nc f f g g g g g 2nc 2nc 2nc 2nc 2nc 2nc 2nc	Total FG-FGA 4-4 7-13 4-12 4-10 5-9 1-1 0-0 0-0 7-8 0-1 1-6 33-64 6 half: 16 half: 16 half: 1 1 half: 9 0-1 1-6 33-64 7 half: 16 half: 16	3-Ptr           FG-FGA           0-0           1-5           0-1           2-5           0-1           2-5           0-0           0-1           2-5           0-0           0-1           3-15           -30           -30           0-1           0-3           3-15           -30           0-3           -3-16           56.3           ole           Jcky-Marc           tatal	%         Gar           FT-FTA         1-4           2-5         6-6           3-7         0-0           1-4         0-0           0-0         0-0           0-0         0-0           0-0         0-0           13-26         %           %         Gar           %         Gar	me: 1 Reb Off 2 2 0 3 1 3 0 0 5 0 1 1 18 me: 3 me: 3	3-24 4-18 00un Def 0 5 6 4 2 4 0 5 0 1 27 3-64 3-15 3-26	333 777 ds 77 6 7 7 6 7 7 0 0 10 0 2 1 45 50 50	.3% .8% PF 3 3 3 1 2 4 0 0 0 3 1 1 1 1 8 .6% .0%	9 16 15 11 12 3 0 0 0 14 0 2 82	0 6 5 2 2 0 0 0 0 0 0 0 15	2 2 2 1 2 1 0 0 0 1 0 0 1 1 2 2nd	1 3 0 1 0 0 0 0 0 0 0 0 5	R Stl 1 1 3 3 0 1 0 0 1 0 0 1 0 2 12 12	Min 18 29 34 35 31 18 1 21 3 9 200 200 200 6
F Ke ## 00 01 03 13 23 04 10 11 22 25 35 F 35 F Offlie Tecl Atte Bos	% 1st Hait:     6-8     75.0%       ntucky 82 • 5-0     Player       Marcus Lee     Labissiere, Skal       Ulis, Tyler     Isaiah Briscoe       Jamal Murray     Matthews, Charles       Jonny David     Mychal Mulder       Mychal Mulder     Alex Poythress       Dominique Hawkins     Derek Willis       Team     Totals       3% 1st Haif: 17-34     50.0%       3% 1st Haif: 10-10     0.0%       3% 1st Haif: 10-10     0.0%       alas: Anthony Jordan, Karl Hennical folus: Boston U. Havenn dance: 22623     1	2nc f f g g g g 2nc 2nc 2nc 2nc 2nc 2nc	Total <u>FG-FGA</u> 4-4 7-13 4-12 4-10 5-9 1-1 0-0 0-0 7-8 0-1 1-6 33-64 half: 16 half: 19 half: 9 Diandis Pc ick. Kentu	3-Ptr FG-FGA 0-0 0-0 1-5 0-0 1-5 0-0 0-0 0-0 0-0 0-0 0-0 0-0 0	%         Gar           FT-FTA         1-4           2-5         6-6           3-7         0-0           1-4         0-0           0-0         0-0           0-0         0-0           0-0         0-0           13-26         %           %         Gar           %         Gar	me: 1 Reb Off 2 2 0 3 1 3 0 0 5 0 1 1 18 me: 3 me: 3	3-24 4-18 0000 Def 0 5 6 4 2 4 0 5 0 1 0 5 0 1 0 27 3-64 3-15	333 777 ds Tot 2 7 6 7 3 7 0 0 0 0 10 0 2 1 45 50	.3% .8% PF 3 3 1 2 4 0 0 0 3 1 1 1 1 8 .6% .0%	9 16 15 11 12 3 0 0 0 14 0 2 82	0 6 5 2 2 0 0 0 0 0 0 0 0 15	2 2 2 1 2 1 2 1 0 0 1 0 0 1 1 2	1 3 0 1 0 0 0 0 0 0 0 5	R Stl 1 1 3 3 0 1 0 0 1 0 0 1 0 2 12 R R	Min 18 29 34 35 31 18 1 1 21 3 9 200 Deadball

Score tied - 0 times. Lead changed - 2 times.

Last FG - BOSTONU 2nd-02:00, UK 2nd-02:58. Largest lead - BOSTONU by 1 1st-03:40, UK by 24 2nd-02:12. BOSTONU led for 00:26. UK led for 39:17. Game was tied for 00:17.

#### **GAME FOUR** #2 KENTUCKY 78, WRIGHT STATE 63

Official Basketball Box Score -- Game Totals -- Final Statistics Wright State vs Kentucky 11/20/15 8:00 pm at Rupp Arena - Lexington, KY



			Total	3-Ptr			our								
##	Player		FG-FGA	FG-FGA	FT-FTA	Off	Def		PF	TP	Α	TO	Blk	StI	Min
11	Yoho, JT	f	6-15	1-1	0-0	2	3	5	3	13	3	2	0	2	33
22	Ernsthausen, Parker	f	1-4	0-0	3-4	1	0	1	4	5	0	1	0	0	24
13	Benzinger, Grant	g	4-9	3-6	8-9	0	4	4	4	19	0	1	0	0	35
23	Alstork, Mark	g	3-8	1-3	2-2	1	3	4	3	9	2	0	0	0	24
32	Thomasson, Joe	g	4-12	1-4	0-0	1	4	5	5	9	2	4	0	0	28
02	Collie, Daniel		0-0	0-0	0-0	0	0	0	1	0	0	0	0	0	2
03	Hughes, Mark		0-0	0-0	0-0	0	1	1	4	0	0	0	0	0	12
04	Vest, Alan		0-1	0-0	0-0	0	0	0	1	0	1	1	0	0	17
05	Mitchell, Justin		0-1	0-0	0-0	0	0	0	2	0	0	1	0	2	6
14	Karena, Michael		2-7	0-0	2-2	2	1	3	5	6	0	1	0	1	12
15	Neel, Brandon		0-0	0-0	0-0	0	2	2	0	0	0	0	1	0	6
21	Stacey, Trey		1-1	0-0	0-0	1	0	1	0	2	0	0	0	0	1
35	Davis, Roderick		0-0	0-0	0-0	0	0	0	1	0	0	1	0	0	0+
	Team					0	1	1							
	Totals		21-58	6-14	15-17	8	19	27	33	63	8	12	1	5	200
F		2nc	21-58 half: 11			8 ne: 2			33	63	8	12	1		
3F(	5 % 1st Half: 10-32 31.3% 2 5 % 1st Half: 3-6 50.0% 2	2nc	i half: 11 I half: 3	-26 42.3 -8 37.5	% Gan % Gan	ne: 2 ne:	1-58 6-14	3 36 42	.2%	63	8	12	1		Deadba eboun
3F(	5 % 1st Half: 10-32 31.3% 2 5 % 1st Half: 3-6 50.0% 2	2nc	i half: 11 I half: 3	-26 42.3	% Gan % Gan	ne: 2	1-58 6-14	3 36 42	.2%	63	8	12	1		200 Deadba eboun 1,3
3F0 F	5 % 1st Half: 10-32 31.3% 2 5 % 1st Half: 3-6 50.0% 2	2nc	i half: 11 I half: 3	-26 42.3 -8 37.5	% Gan % Gan	ne: 2 ne:	1-58 6-14	3 36 42	.2%	63	8	12	1		Deadba eboun
3F( F	G % 1st Half: 10-32 31.3% 2 G % 1st Half: 3-6 50.0% 2 F % 1st Half: 3-4 75.0% 2	2nc	i half: 11 I half: 3	-26 42.3 -8 37.5	% Gan % Gan	ne: 2 ne: 1	1-58 6-14	3 36 42 7 88	.2%	63	8	12	1		Deadba eboun
3F0 F	G % 1st Half: 10-32 31.3% 2 G % 1st Half: 3-6 50.0% 2 F % 1st Half: 3-4 75.0% 2	2nc	I half: 11 I half: 3 I half: 12 Total	-26 42.3 -8 37.5 -13 92.3	% Gan % Gan % Gan	ne: 2 ne: 1 ne: 1	21-58 6-14 5-11	3 36 42 7 88	.2% .9% .2%	63 TP	8 A		1 Blk	I R	Deadbi eboun 1,3
3F( F	3 % 1st Half:       10-32       31.3%       2         5 % 1st Half:       3-6       50.0%       2         7 % 1st Half:       3-4       75.0%       2         ntucky 78 • 4-0       4-0       4-0       4-0	2nc	I half: 11 I half: 3 I half: 12 Total	-26 42.3 -8 37.5 -13 92.3 3-Ptr	% Gan % Gan % Gan	ne: 2 ne: 1 ne: 1	21-58 6-14 5-11	3 36 42 7 88	.2% .9% .2%	,				I R	Deadba eboun 1,3 Min
3F( F Ke	3 % 1st Half: 10-32 31.3% 2 3 % 1st Half: 3-6 50.0% 2 7 % 1st Half: 3-4 75.0% 2 ntucky 78 • 4-0 Player Marcus Lee	2nc 2nc	half: 11 half: 3 half: 12 Total FG-FGA	-26 42.3 -8 37.5 -13 92.3 3-Ptr FG-FGA	% Gan % Gan % Gan	ne: 2 ne: 1 Ret Off	21-58 6-14 5-17 5-17	3 36 42 7 88 nds <u>Tot</u> 7	.2% .9% .2%	ТР	A	то	Bik	I R Stl	Deadba eboun 1,3 Min 23
3F( F Ke	3% 1st Half:         10-32         31.3%         2           3% 1st Half:         3-6         50.0%         2           7% 1st Half:         3-4         75.0%         2           ntucky 78 • 4-0         Player             Marcus Lee         Labissiere, Skal	2nc 2nc	I half: 11 I half: 3 I half: 12 Total FG-FGA 0-1	-26 42.3 -8 37.5 -13 92.3 3-Ptr FG-FGA 0-0	% Gan % Gan % Gan <u>FT-FTA</u> 0-1	ne: 2 ne: 1 Ret Off	1-58 6-14 5-13 5-13 50ur <u>Def</u>	3 36 42 7 88 nds <u>Tot</u>	.2% .9% .2% PF 0	TP	A 0	<u>T0</u> 0	Blk	Stl	Deadba eboun 1,3 Min 23 24
3F0 F Ke ## 00 01 03	3 % 1st Half: 10-32 31.3% 2 3 % 1st Half: 3-6 50.0% 2 7 % 1st Half: 3-4 75.0% 2 ntucky 78 • 4-0 Player Marcus Lee	2nc 2nc 2nc f f g	half: 11 half: 3 half: 12 Total FG-FGA 0-1 6-12	-26 42.3 -8 37.5 -13 92.3 3-Ptr FG-FGA 0-0 0-0 1-3	% Gan % Gan % Gan <u>FT-FTA</u> 0-1 1-5	ne: 2 ne: 1 Ret Off 1 2	21-58 6-14 5-12 00ur Def 6 1 2	3 36 42 7 88 nds <u>Tot</u> 7 3 2	2% 9% 2% PF 0 4	TP 0 13 21	A 0	TO 0 1 2	Blk 0 1	5tl 1 2	0eadba eboun 1,3 Min 23 24 36
3F0 F Ke 00 01 03 13	3 % 1st Half: 10-32 31.3% 2 3 % 1st Half: 3-6 50.0% 2 7% 1st Half: 3-4 75.0% 2 ntucky 78 • 4-0 Player Marcus Lee Labissiere, Skal Ulis, Tyler Isaiah Briscoe	2nc 2nc f f g g	Total FG-FGA 0-1 5-9	-26 42.3 -8 37.5 -13 92.3 3-Ptr FG-FGA 0-0 0-0 1-3 0-2	<ul> <li>6% Gan</li> <li>6% Gan</li> <li>6% Gan</li> <li>6% Gan</li> <li>7% Gan</li></ul>	ne: 2 ne: 1 Ret Off 1 2 0 0	21-58 6-14 5-12 00ur Def 6 1 2 3	3 36 42 7 88 nds <u>Tot</u> 7 3 2 3	.2% .9% .2% PF 0 4	TP 0 13 21 15	A 0 5	<u>TO</u> 0	Blk 0 1 0	Stl 0	Min 23 24 36 35
3F( F Ke ## 00 01 03	5 % 1st Half: 10-32 31.3% 2 3 % 1st Half: 3-6 50.0% 2 7% 1st Half: 3-4 75.0% 2 ntucky 78 • 4-0 Player Marcus Lee Labissiere, Skal Ulis, Tyler	2nc 2nc 2nc 2nc	half:         11           half:         3           half:         12           Total         FG-FGA           0-1         6-12           5-9         7-11	-26 42.3 -8 37.5 -13 92.3 3-Ptr FG-FGA 0-0 0-0 1-3	<ul> <li>6% Gan</li> <li>6% Gan</li> <li>6% Gan</li> <li>6% Gan</li> <li>7% Gan</li> <li>7% Gan</li> <li>70-1</li> <li>10-12</li> </ul>	ne: 2 ne: 1 Ret Off 1 2 0	21-58 6-14 5-12 00ur Def 6 1 2	3 36 42 7 88 nds <u>Tot</u> 7 3 2	2% .9% .2% PF 0 4 1 3	TP 0 13 21	A 0 5 2	TO 0 1 2 3	Blk 0 1	Stl 1 2 0	Deadbi eboun 1,3
3F( F Ke 00 01 03 13 23 04	3 % 1st Half: 10-32 31.3% 2 % 1st Half: 3-6 50.0% 2 % 1st Half: 3-6 75.0% 2 ntucky 78 • 4-0 Player Marcus Lee Labissiere, Skal Ulis, Tyler Isaiah Briscoe Jamal Murray Matthews, Charles	2nc 2nc f f g g	half: 11 half: 3 half: 12 Total FG-FGA 0-1 6-12 5-9 7-11 1-4	-26 42.3 -8 37.5 -13 92.3 3-Ptr FG-FGA 0-0 0-0 1-3 0-2 1-3	FT-FTA 0-1 1-5 10-12 1-5 10-10	ne: 2 ne: 1 Ne: 1	21-58 6-14 5-1 Dour Def 6 1 2 3 6 0	3 36 42 7 88 nds <u>Tot</u> 7 3 2 3 6 1	PF 0 4 1 3 1	TP 0 13 21 15 13 4	A 0 5 2 1	TO 0 1 2 3 5	Blk 0 1 0 0	Stl 1 0 2 0	Min 23 24 36 34
3F( F Ke 00 01 03 13 23 04 11	% 1st Half: 10-32 31.3% 2 % 1st Half: 3-6 50.0% 2 % 1st Half: 3-4 75.0% 2 ntucky 78 + 4-0 Player Marcus Lee Labissiere, Skal Ulis, Tyler Isalah Briscoe Jamal Murray Matthews, Charles Mychal Mulder	2nc 2nc f f g g	I half:         11           half:         3           half:         12           Total         FG-FGA           0-1         6-12           5-9         7-11           1-4         2-2           0-0         0-0	-26 42.3 -8 37.5 -13 92.3 3-Ptr FG-FGA 0-0 0-0 1-3 0-2 1-3 0-2 1-3 0-0 0-0	% Gan % Gan % Gan 0-1 1-5 10-12 1-5 10-10 0-0	Ret Off 1 2 0 0 0 1 0	21-58 6-14 5-11 00ur <u>Def</u> 6 1 2 3 6 0 2	3 36 42 7 88 Tot 7 3 2 3 6 1 2	.2% .9% .2% PF 0 4 1 3 1 3 1	TP 0 13 21 15 13 4 0	A 0 0 5 2 1 0 1	TO 0 1 2 3 5 1	Blk 0 1 0 0 0 0	1 R Stl 1 0 2 0 0 1	Mir 23 24 36 35 34 13 4
3F( F Ke 00 01 03 13 23	3 % 1st Half: 10-32 31.3% 2 % 1st Half: 3-6 50.0% 2 % 1st Half: 3-6 75.0% 2 ntucky 78 • 4-0 Player Marcus Lee Labissiere, Skal Ulis, Tyler Isaiah Briscoe Jamal Murray Matthews, Charles	2nc 2nc f f g g	half: 11 half: 3 half: 12 Total FG-FGA 0-1 6-12 5-9 7-11 1-4 2-2	-26 42.3 -8 37.5 -13 92.3 3-Ptr FG-FGA 0-0 0-0 1-3 0-2 1-3 0-0	%         Gan	ne: 2 ne: 1 Ne: 1	21-58 6-14 5-1 Dour Def 6 1 2 3 6 0	3 36 42 7 88 nds <u>Tot</u> 7 3 2 3 6 1	.2% .9% .2% PF 0 4 1 3 1 3	TP 0 13 21 15 13 4	A 0 5 2 1 0	TO 0 1 2 3 5 1 0	Blk 0 1 0 0 0	Stl 1 0 2 0 1 0	Mir 23 24 36 35 34 13
3F0 F 00 01 03 13 23 04 11 22	3 % 1st Half: 10-32 31.3% 2 % 1st Half: 3-6 50.0% 2 % 1st Half: 3-6 75.0% 2 ntucky 78 + 4-0 Player Marcus Lee Labissiere, Skal Ulis, Tyler Isaiah Briscoe Jamal Murray Matthews, Charles Mychal Mulder Alex Poythress	2nc 2nc f f g g	I half:         11           half:         3           half:         12           Total         FG-FGA           0-1         6-12           5-9         7-11           1-4         2-2           0-0         3-5	-26 42.3 -8 37.5 -13 92.3 3-Ptr FG-FGA 0-0 0-0 1-3 0-2 1-3 0-2 1-3 0-0 0-0 0-0 0-1	FT-FTA 0-1 1-5 10-12 1-5 10-10 0-0 0-0 4-4	ne: 2 ne: 1 Ne: 1 Net Off 1 2 0 0 0 1 0 0 2	21-58 6-14 5-17 Def 6 1 2 3 6 0 2 8	3 36 42 7 88 105 7 3 2 3 6 1 2 10	PF 0 4 1 3 1 3 1 3	TP 0 13 21 15 13 4 0 10	A 0 5 2 1 0 1 0	TO 0 1 2 3 5 1 0 0	Blk 0 1 0 0 0 0 0 0	stil 1 0 2 0 0 1 0	Mir 1,3 Mir 23 24 36 35 34 13 4 22

25-47 2-10 26-37 7 30 3 
 FG % 1st Half:
 17-29
 58.6%
 2nd half:
 8-18
 44.4%
 Game:
 25-47
 53.2%

 3FG % 1st Half:
 1-5
 20.0%
 2nd half:
 1-5
 20.0%
 Game:
 2-10
 20.0%

 FT % 1st Half:
 4-6
 66.7%
 2nd half:
 22-31
 71.0%
 Game:
 26-37
 70.3%
 Deadball Rebounds

Officials: Byron Jarrett, Don Daily, Marc Ellard Technical fouls: Wright State-Thomasson, Joe. Kentucky-Jamal Murray Attendance: 22563

Score by periods	1st	2nd	Total		In	Off	2nd	Fast
Wright State	26	37	63	Points	Paint	T/O	Chance	Break
Kentucky	39	39	78	WSU UK	20 38	5 16	8	6 10
ast FG - WSU 2nd-00:26.				UK			- 0 times	

	#1 KENT	Ū	ΞΚΥ		4E 9 501			FI	LC	R	ID	A	63	3	
Ŗ				Box Scor Kentuc 5 PM a	cky vs l	JSF							ļ		2
Kentuc	ky 84 • 6-0														
			Total	3-Ptr	I		ound								
## Play			FG-FGA	FG-FGA 0-0	FT-FTA	Off 3	Def 1 3	Fot 6	PF 2	TP 4	A 0	TO 0	Blk 0	Stl 1	Min 19
	cus Lee LLabissiere		2-5	0-0	7-8	3	3	4	2	17	2	0	3	1	29
	ah Briscoe		3-9	0-0	0-1	0	4	6	3	6	2	3	0	2	29
	al Murray		8-16	2-5	3-3	2	1	3	0	21	3	0	0	0	35
	r Ulis		2-4	2-3	2-2	2	0	2	0	8	2	1	0	2	14
	ny David		0-0	0-0	2-2	0	0	õ	0	2	õ	0	0	0	1
	hal Mulder		0-1	0-1	0-0	0	õ	õ	õ	õ	õ	õ	0	0	4
	ic Humphries		1-3	0-0	0-0	0	Ő	o	3	2	0	1	2	0	11
	Poythress		4-6	0-0	0-0	Ő	5	5	3	8	0	0	õ	0	21
25 Dom	ninique Hawkins		1-2	1-2	0-0	0	0	0	0	3	1	0	0	1	9
35 Dere	ek Willis		1-3	0-1	0-0	0	0	0	1	2	0	1	0	1	6
4 Cha	rles Matthews		4-5	1-1	2-2	1	1	2	2	11	1	2	0	1	24
Tear						4	5	9							
Tota	als		31-62	6-13	16-19	12	25	37	17	84	16	8	5	9	200
USF 63			Total	3-Ptr		Ret		is Tot	PF	тр	A	то	DIV	Stl	Min
	RY. Chris		5-11	0-0	2-3	4	4	8	4	12	0	1	0	0	32
	ERS, Roddy		1-4	0-0	0-0	Ó	2	2	3	2	2	6	0	0	27
05 MOF	RILLO, Nehemias		3-9	0-2	3-4	0	0	0	1	9	2	3	1	0	30
15 COL	JSINS, Jaleel		5-6	0-0	2-4	1	2	3	4	12	0	1	1	1	18
22 NUN	IEZ, Angel	*	2-7	1-3	2-2	1	3	4	0	7	1	1	0	0	29
	/URRAY, Jahmal		6-14	1-5	0-0	1	2	3	2	13	0	1	0	0	29
	ANT, Tre'		0-0	0-0	0-0	0	0	0	1	0	0	0	0	0	1
	WAY, Jake		0-0	0-0	0-0	0	0	0	0	0	0	0	0	0	1
	ID, Justin		0-1	0-0	0-0	0	0	0	0	0	0	0	0	0	1
	RRERO, Ruben GLER, Bo		4-4	0-0	0-2	2	3	5	2	8	0	1	2	1	27 5
Tear			0-0	0-0	0-0	1	5	6	0	0	0	0	0	0	5
Tota		-	26-56	2-10	9-15	10		31	17	63	5	14	4	2	200
Technical Attendanc	st Half: 1-6 16.7% st Half: 4-4 100.0 Anthony Jordan, Fores fouls: Kentucky-None.	2n 2n t Sigl	d half: d half: 5 er, Sean (	-30 60.0 -4 25.0 -11 45.5 :asey	)% Gar		2-10 9-15	20	.4% .0% .0%						Deadball tebounds 1
Score by Kentucky		1st 42		otal 34			Points		In Paint	01 T/		2nd Chance	Fa Bre		Bench
Kentucky USF		21		54 53			UK	-	40	2	3	14	E	5	17
		÷.,					USF		26	6	2	10	- 3		21

# 2015-16 University of Kentucky Men's Basketball

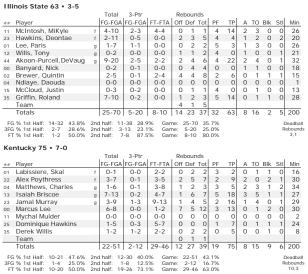
# **SEASON BOX SCORES**

#### **GAME SEVEN** #1 KENTUCKY 75, ILLINOIS STATE 63



Official Basketball Box Score -- Game Totals -- Final Statistics Illinois State vs Kentucky 11/30/15 7:00 pm at Rupp Arena - Lexington, KY





Officials: Joe Lindsay, Mike Nance, Doug Sirmons Technical fouls: Illinois State-None. Kentucky-None.

Score by periods	1st	2nd	Total		In	Off	2nd	Fast	
Illinois State	31	32	63	Points	Paint	T/O 14	Chance	Break	E
Kentucky	31	44	75	ILS UK	32 38	14	17	10	

Last FG - ILS 2nd-00:45, UK 2nd-01:19. Largest lead - ILS by 6 1st-17:06, UK by 16 2nd-12:00. ILS led for 09:41. UK led for 25:27. Game was tied for 04:16.

#### GAME NINE **#5 KENTUCKY 88, EASTERN KENTUCKY 67**



Official Basketball Box Score -- Game Totals -- Final Statistics EKU vs Kentucky 12/9/15 7:00 pm at Rupp Arena - Lexington, KY



Score tied - 6 times. Lead changed - 3 times.

Score tied - 0 times. Lead changed - 0 times.

ΕK	06/•/-3														
			Total	3-Ptr			ooun								
##	Player		FG-FGA	FG-FGA	FT-FTA	Off	Def	Tot	PF	TP	A	TO	Blk	StI	Min
10	Mayo, Nick	f	4-10	1-1	0-0	2	1	3	1	9	0	1	0	1	25
21	Hawkins, Javontae	f	9-15	0-3	1-3	2	3	5	3	19	5	4	0	0	33
30	Reischel, Jarelle	f	3-11	1-1	5-5	2	4	6	4	12	1	4	0	1	29
02	Jackson, Paul	g	3-8	0-0	4-5	1	1	2	2	10	3	1	0	0	35
05	McGlone, Isaac	g	2-4	1-3	0-0	1	1	2	2	5	0	0	1	2	26
00	Weaver, Dujuanta		0-0	0-0	0-0	0	0	0	2	0	0	0	0	0	4
01	King, Greg		2-4	0-0	0-1	2	2	4	1	4	1	2	0	1	14
04	Matthews, Tommy		0-0	0-0	0-0	0	0	0	0	0	0	0	0	0	3
11	Babb-Harrison, Jaylen		0-3	0-3	0-0	0	1	1	1	0	1	0	0	0	10
24	Bluford, K.J.		2-8	2-7	0-0	0	1	1	2	6	0	0	0	2	13
32	Powell, Ja'Mill		1-2	0-0	0-0	0	0	0	1	2	0	0	0	0	6
33	Pratt Jr, Anthony		0-0	0-0	0-0	0	0	0	0	0	0	1	0	0	2
	Team					1	0	1							
_	Totals		26-65	5-18	10-14	11	14	25	19	67	11	13	1	7	200
	F % 1st Half: 7-9 77.8% ntucky 88 • 8-1	2no		-5 60.0	)% Gar	ne: 1			.4%						0,2
			Total	3-Ptr			ooun	ds							
##	Player		FG-FGA	FG-FGA	FT-FTA	Off	Def	Tot	PF	TP	Α	TO	Blk	StI	Min
01	Labissiere, Skal	f	3-6	0-0	4-4	2	2	4	3	10	2	3	3	0	25
22	Alex Poythress	f	9-12	0-2	3-3	6	7	13	4	21	0	1	0	0	24
03	Ulis, Tyler	g	3-10	2-6	1-2	0	4	4	0	9	8	2	0	1	39
13	Isaiah Briscoe	g	5-9	0-0	0-3	2	4	6	4	10	1	1	0	2	26
23	Jamal Murray	g	6-15	2-9	2-4	2	5	7	2	16	4	4	1	0	36
00	Marcus Lee		5-5	0-0	1-1	3	5	8	2	11	0	4	5	0	25
04	Matthews, Charles		3-4	0-0	1-1	1	1	2	1	7	0	2	0	0	13
25	Dominique Hawkins		0-0	0-0	2-2	1	1	2	1	2	2	0	0	0	6
35	Derek Willis		1-3	0-2	0-0	0	1	1	0	2	1	0	0	0	6
	Team					1	2	3							
	Totals		35-64	4-19	14-20	18	32	50	17	88	18	17	9	3	200
3FG F1 Offic Tech	% 1st Half:         20-33         60.6%           % 1st Half:         2-9         22.2%           f % 1st Half:         8-10         80.0%           cials:         Antinio Petty, Tony Herninical fouls:         EKU-Reischel, Jandance:           ndarce:         22544	2nd 2nd	d half: 6 on, Michae	10 20.0 10 60.0	0% Gar 0% Gar	ne: 3 ne: 1	4-19	21	.7% .1% .0%						Deadball tebounds 1
C.e.e	no hu noniodo	4 - 4	Out T	Intel					1.0	~		Dor of	<b>F</b> .		
	ore by periods	1st		otal			Poin	ts.	In Paint	0		2nd banc		ast Þak	Bench
EKL		1st 36 50	31 6	otal 57 38			Poin EKU UK	ts	In Paint 30 58		0 ( 2	2nd Chanc 9 29	e Bre		Bench 12 22

# GAME EIGHT

	ι	JCL	.A 87	7, #1	KEN	ITI	JC	K١	7	7					
		Official		Kentuc	e Game <b>ky vs U</b> n eles	CLA	Fir a le		tatisti ilion	cs					2.
Kei	ntucky 77 • 7-1		Total	3-Ptr		Reb	oun	ds							
##	Player		FG-FGA	FG-FGA	FT-FTA	Off	Def	Tot	PF	TP	А	то	Blk	Stl	Min
00	Marcus Lee	f	1-1	0-0	0-0	0	2	2	1	2	0	0	0	0	4
01	Labissiere, Skal	f	2-3	0-0	2-2	Ő	1	1	4	6	Ő	1	2	0	16
23	Ulis, Tyler	9	2-12	1-5	4-4	õ	2	2	3	9	9	2	õ	2	38
13	Isaiah Briscoe	q	7-10	1-2	5-8	1	1	2	4	20	1	1	0	0	27
23	Jamal Murray	q	5-16	5-11	2-3	1	4	5	3	17	0	3	õ	2	35
24	Matthews, Charles	9	1-4	0-1	0-0	2	1	3	1	2	1	Ő	Ő	0	14
15	Isaac Humphries		1-2	0-0	2-4	2	4	6	1	4	0	1	0	0	27
22	Alex Poythress		1-6	0-1	2-2	3	2	5	5	4	1	0	0	1	17
25	Dominique Hawkins		1-3	0-1	0-0	2	1	3	0	2	0	0	0	0	8
	Derek Willis		4-9	1-4	2-2	3	3	6	5	11	0	0	0	1	14
	Team					2	0	2			-	-	-		
													-		
3FG	Totals % 1st Half: 12-32 37.5° % 1st Half: 3-9 33.3° % 1st Half: 2-2 100	% 2nd		16 31.3	2% Gan 3% Gan	ne: 2 ne: 8	5-66 3-25	32	.0%	77	12	8	2		200 Deadball tebounds 3
3FG FT	% 1st Half: 12-32 37.59	% 2nd	i half: 13	-34 38.2 -16 31.3	2% Gan 8% Gan	ne: 2 ne: 8 ne: 1	5-66 3-25	37 32 76	.9% .0%	77	12	8	2		Deadball lebounds
SFG FT	% 1st Half:       12-32       37.5'         % 1st Half:       3-9       33.3'         % 1st Half:       2-2       100         LA 87 • 5-3       5-3	% 2nd	i half: 13 half: 5- half: 17 Total	-34 38.2 -16 31.3 -23 73.9 3-Ptr	2% Gan 3% Gan 9% Gan	ne: 2 ne: 8 ne: 1 Reb	5-66 3-25 9-25	37 32 76	.9% .0% .0%			-		F	Deadball ebounds 3
3FG FT UC	% 1st Half:       12-32       37.5'         % 1st Half:       3-9       33.3'         % 1st Half:       2-2       100         LA 87 • 5-3       Player	% 2nd .0 2nd	half: 13 half: 5- half: 17 Total FG-FGA	-34 38.2 -16 31.3 -23 73.9 3-Ptr FG-FGA	2% Gan 3% Gan 9% Gan	ne: 2 ne: 8 ne: 1 Reb	5-66 3-25 9-25 ooun	37 32 76 ds Tot	.9% .0% .0% .PF	TP	A	TO	Blk	Stl	Deadball tebounds 3
3FG FT JC	% 1st Half: 12-32 37.5' % 1st Half: 3-9 33.3' % 1st Half: 2-2 100 LA 87 • 5-3 Player Parker, Tony	% 2nd .0 2nd	i half: 13 i half: 5- i half: 17 Total FG-FGA 3-5	-34 38.2 16 31.3 -23 73.9 3-Ptr FG-FGA 0-0	9% Gan 9% Gan 9% Gan FT-FTA 5-7	ne: 2 ne: 8 ne: 1 Reb Off 2	5-66 3-25 9-25 ooun Def 1	37 32 76 ds Tot 3	.9% .0% .0% PF 4	<u>тр</u> 11	A 2	<u>T0</u>	Blk	Stl	Deadball tebounds 3 Min 26
3FG FT JC	% 1st Half: 12-32 37.5' % 1st Half: 3-9 33.3' % 1st Half: 2-2 100 LA 87 • 5-3 Player Parker, Tony Welsh, Thomas	% 2nd .0 2nd f c	half: 13 half: 5- half: 17 Total FG-FGA 3-5 8-11	-34 38.2 -16 31.3 -23 73.9 3-Ptr FG-FGA 0-0 0-0	2% Gan 3% Gan 9% Gan FT-FTA 5-7 5-6	ne: 2 ne: 8 ne: 1 Reb Off 2 3	5-66 3-25 9-25 ooune Def 1 8	37 32 76 ds Tot 3 11	.9% .0% .0% PF 4 2	TP 11 21	A 2 0	TO 0	Blk 0 2	StI 0	Min 26 36
3FG FT JC 	% 1st Half: 12-32 37.5' % 1st Half: 3-9 33.3' % 1st Half: 2-2 100 LA 87 • 5-3 Player Parker, Tony Welsh, Thomas Holiday, Aaron	% 2nd .0 2nd f c g	Total FG-FGA 3-5 8-11 3-6	-34 38.2 -16 31.3 -23 73.9 3-Ptr FG-FGA 0-0 0-0 2-2	63 Gan 63 Gan 64 Gan 75 -7 75 -6 2 -2	ne: 2 ne: 8 ne: 1 Reb Off 2 3 1	5-66 3-25 9-25 ooune <u>Def</u> 1 8 7	37 32 76 ds Tot 3 11 8	.9% .0% .0% PF 4 2 3	TP 11 21 10	A 2 0 7	<u>T0</u>	Blk 0 2 0	Stl 1 0	Min 26 36 33
3FG FT UC 9# 23 10 33 10	% 1st Half: 12-32 37.5' % 1st Half: 3-9 33.3' % 1st Half: 2-2 100 LA 87 • 5-3 Player Parker, Tony Welsh, Thomas Holiday, Aaron Hamilton, Isaac	% 2nd .0 2nd f c g g	Total FG-FGA 3-5 8-11 3-6 4-11	-34 38.2 -16 31.3 -23 73.9 3-Ptr FG-FGA 0-0 0-0	2% Gan 3% Gan 9% Gan FT-FTA 5-7 5-6	ne: 2 ne: 8 ne: 1 Reb Off 2 3	5-66 3-25 9-25 ooune Def 1 8	37 32 76 ds <u>Tot</u> 3 11 8 3	.9% .0% .0% PF 4 2	TP 11 21	A 2 0	TO 0 5	Blk 0 2	StI 0	Min 26 36
3FG FT UC 23 40 23 10 20	% 1st Half: 12-32 37.5' % 1st Half: 3-9 33.3' % 1st Half: 2-2 100 LA 87 • 5-3 Player Parker, Tony Welsh, Thomas Holiday, Aaron Hamilton, Isaac Alford, Bryce	% 2nd .0 2nd f c g	half:         13           half:         5-           half:         17           Total         FG-FGA           3-5         8-11           3-6         4-11           5-13         -13	-34 38.2 -16 31.3 -23 73.9 3-Ptr FG-FGA 0-0 0-0 2-2 1-2 2-5	FT-FTA 5-7 5-6 2-2 6-8 3-4	ne: 2 ne: 8 ne: 1 Off 2 3 1 1 0	5-66 3-25 9-25 00und Def 1 8 7 2 5	37 32 76 ds Tot 3 11 8 3 5	.9% .0% .0% PF 4 2 3 3	TP 11 21 10 15 15	A 2 0 7 2 4	TO 0 5 1 4	Blk 0 2 0 0	Stl 1 0 1	Min 26 36 33 35
3FG FT UC 23 40 23 10 20 25	% 1st Half: 12-32 37.5% % 1st Half: 3-9 33.3% % 1st Half: 2-2 100 LA 87 • 5-3 Player Parker, Tony Welsh, Thomas Holiday, Aaron Hamilton, Isaac Alford, Bryce	% 2nd .0 2nd f c g g	H half: 13 Half: 5- Half: 17 Total FG-FGA 3-5 8-11 3-6 4-11 5-13 3-4	-34 38.2 -16 31.3 -23 73.9 3-Ptr FG-FGA 0-0 0-0 2-2 1-2	FT-FTA 5-7 5-7 6-8 3-4 2-4	ne: 2 ne: 8 ne: 1 Off 2 3 1 1	5-66 3-25 9-25 00un Def 1 8 7 2	37 32 76 ds <u>Tot</u> 3 11 8 3 5 3	.9% .0% .0% PF 4 2 3 3 2	TP 11 21 10 15	A 2 0 7 2	TO 0 5 1	Blk 0 2 0	Stl 1 0 1 1 0	Min 26 36 36 33 35 37 12
3FG FT UC 23 40 23 10 20 25	% 1st Half: 12-32 37.5' % 1st Half: 3-9 33.3' % 1st Half: 3-2 100 LA 87 • 5-3 Player Parker, Tony Welsh, Thomas Holiday, Aaron Hamilton, Isaac Alford, Bryce Ali, Prince Bolden, Jonah	% 2nd .0 2nd f c g g	half:         13           half:         5-           half:         17           Total         FG-FGA           3-5         8-11           3-6         4-11           5-13         -13	-34 38.2 -16 31.3 -23 73.5 FG-FGA 0-0 0-0 2-2 1-2 2-5 0-1	FT-FTA 5-7 5-6 2-2 6-8 3-4	ne: 2 ne: 8 ne: 1 Reb Off 2 3 1 1 0 0	5-66 3-25 9-25 00Un Def 1 8 7 2 5 3	37 32 76 ds Tot 3 11 8 3 5 3 3 3	.9% .0% .0% PF 4 2 3 3 2 0	TP 11 21 10 15 15 8	A 2 0 7 2 4 0	TO 0 5 1 4 0	Blk 0 2 0 0 0 0	Stl 1 0 1 1 0	Min 26 36 36 33 35 37
3FG FT UC 23 40 03 10 20 05	% 1st Half: 12-32 37.5% % 1st Half: 3-9 33.3% % 1st Half: 2-2 100 LA 87 • 5-3 Player Parker, Tony Welsh, Thomas Holiday, Aaron Hamilton, Isaac Alford, Bryce	% 2nd .0 2nd f c g g	H half: 13 Half: 5- Half: 17 Total FG-FGA 3-5 8-11 3-6 4-11 5-13 3-4	-34 38.2 -34 38.2 -3 73.9 -23	FT-FTA 5-7 5-7 6-8 3-4 2-4	ne: 2 ne: 8 ne: 1 Reb Off 2 3 1 1 0 0 2	5-66 3-25 9-25 00un Def 1 8 7 2 5 3 1	37 32 76 ds <u>Tot</u> 3 11 8 3 5 3	.9% .0% .0% PF 4 2 3 3 2 0	TP 11 21 10 15 15 8 7	A 2 0 7 2 4 0 1	TO 0 5 1 4 0	Blk 0 2 0 0 0 0	Stl 1 0 1 1 0	Min 26 36 35 37 12 21
3FG FT UC 23 40 03 10 20 05 43 FG 3FG FT Offic Fcch	% 1st Half: 12-32         37.5'           % 1st Half: 3-9         33.3'           % 1st Half: 2-22         100           LA 87 • 5-3         Player           Parker, Tony         Welsh, Thomas           Holiday, Aaron         Hamilton, Isaac           Alford, Bryce         Al, Prince           Bolden, Jonah         Team           Totals         50 42.9'           % 1st Half: 3-7         42.9'           % 1st Half: 3-7         62.9'           % 1st Half: 3-7         62.9'           % 1st Half: 3-7         62.9'	% 2nc .0 2nc f c g g g g % 2nc % 2nc % 2nc % 2nc	I half: 13 half: 5- half: 17 Total FG-FGA 3-5 8-11 3-6 4-11 5-13 3-4 2-3 28-53 Half: 14 half: 20 David Hal	34 38.2 -34 38.2 -34 38.2 -34 38.2 -34 58.2 -23 73.5 -23 73.5 -23 73.5 -24 50.0 -27 74.1 -25 56.0 -27 74.1	FT-FTA 5-7 5-6 2-2 6-8 3-4 2-4 3-3 26-34 9% Gan % Gan	ne: 2 ne: 8 Ne: 1 Ne: 1 Ne: 2 3 1 1 0 0 2 1 10 0 2 1 10 ne: 2	5-66 3-25 9-25 00000 1 8 7 2 5 3 1 2 8 -53 5-11	37 32 76 ds Tot 3 11 8 3 5 3 3 2 38 52 45	9% .0% .0% PF 4 2 3 3 2 0 4 4 18 .8% .5%	TP 11 21 10 15 15 8 7	A 2 0 7 2 4 0 1	TO 0 5 1 4 0 0	Blk 0 2 0 0 0 0 0	StI 1 0 1 1 1 1 5	Min 26 36 35 37 12 21
3FG FT UC 23 40 03 10 20 05 43 FG 3FG FT Offic Fech	% 1st Half: 12-32         37.5'           % 1st Half: 3-9         33.3'           % 1st Half: 2-2         100           LA 87 • 5-3         Player           Parker, Tony         Welsh, Thomas           Holiday, Aaron         Hamilton, Isaac           Alford, Bryce         Ali, Prince           Bolden, Jonah         Team           Totals         So.0'           % 1st Half: 14-28         50.0'           % 1st Half: 7-65.7'         42.9'           % 1st Half: 7-76.7'         55.7'           Hast: Verne Harris, Randy M.         Kist Half: 6-76.5.7'	% 2nc f c g g g % 2nc % 2nc % 2nc % 2nc % 2nc % 2nc	Half: 13 Half: 5- Half: 5- Half: 17 Total FG-FGA 3-5 8-11 3-6 4-11 5-13 3-4 2-3 28-53 Half: 14 Half: 20 David Hal -None.	-34 38.2 -16 31.3 -23 73.9 <b>FG-FGA</b> 0-0 0-0 2-2 1-2 2-5 0-1 0-1 5-111 -25 56.0 -27 74.1	FT-FTA 5-7 5-6 2-2 6-8 3-4 2-4 3-3 26-34 9% Gan % Gan	ne: 2 ne: 8 ne: 1 NReb 0ff 2 3 1 1 0 0 2 1 10 10 ne: 2 1	5-66 3-25 9-25 00000 1 8 7 2 5 3 1 2 8 -53 5-11	37 32 76 ds Tot 3 11 8 3 5 3 3 2 38 52 45	.9% .0% .0% PF 4 2 3 3 2 2 0 4 18 .8% .5%	TP 11 21 10 15 15 8 7 87	A 2 0 7 2 4 0 1	TO 0 5 1 4 0 0	Blk 0 2 0 0 0 0 1	Stil 1 0 1 1 1 5	Min 26 36 33 35 37 12 21 200 Deadball debounds
3FG FT UC 23 40 03 10 20 05 43 43 FG 3FG 7FT 0ffic rech 4tter 5 <b>Sco</b>	% 1st Half: 12-32 37.5' % 1st Half: 3-9 33.3' % 1st Half: 2-2 100 LA 87 • 5-3 Player Parker, Tony Welsh, Thomas Holiday, Aaron Hamilton, Isaac Alford, Bryce Ali, Prince Bolden, Jonah Team Totals % 1st Half: 3-7 42.9' % 1st Half: 6-7 85.7' lais: Verne Harris, Randy M nical fouls: Kentucky-None dnance: 1220 re by periods	% 2nc 0, 2nc f c g g g g g g % 2nc % 2nc % 2nc % 2nc % 2nc % 2nc % 1nc % 1ncc % 1nc % 1nc % 1nc % 1nc % 1nc % 1nc	I half:         1.5           I half:         5.1           I half:         1.7           Total         FG-FGA           3-5         8-11           3-6         4-11           5-13         3-6           4-11         5-13           3-4         2-3           28-53         I half:           14 half:         20           David Half:         20           David Half:         20           None.         2nd	-34 38.2 -34 38.2 -33 73.5 3-Ptr FG-FGA 0-0 0-0 2-2 1-2 2-5 0-1 -25 56.0 -4 50.0 -27 74.1	FT-FTA 5-7 5-6 2-2 6-8 3-4 2-4 3-3 26-34 9% Gan % Gan	ne: 2 ne: 8 ne: 1 NReb 0ff 2 3 1 1 0 0 2 1 10 10 ne: 2 1	5-66 3-25 9-25 00Und 1 8 7 2 5 3 1 1 28 8-53 5-11 6-34	37 32 76 ds Tot 3 11 8 3 5 3 3 2 38 52 45 76	.9% .0% .0% .0% .0% .0% .0% .0% .0% .0% .0	TP 11 21 15 15 8 7 87 87	A 2 0 7 2 4 0 1 1 16	TO 0 0 5 1 4 0 0 10	Blk 0 2 0 0 0 0 1 3	StI 1 0 1 1 1 0 1 1 5	Min 26 36 33 35 37 12 21 200 Deadball Rebounds 2
3FG FT UC 23 10 20 20 20 20 20 20 20 20 20 20 20 20 20	% 1st Half: 12-32         37.5'           % 1st Half: 3-9         33.3'           % 1st Half: 2-2         100           LA 87 • 5-3         Player           Parker, Tony         Welsh, Thomas           Holiday, Aaron         Hamilton, Isaac           Alford, Bryce         Al, Prince           Bolden, Jonah         Team           Totals         % 1st Half: 4-7         85.7'           % 1st Half: 4-7         42.9'           % 1st Half: 4-7         85.7'           Hair: Joure Harris, Randy Hair         Micro Harris, Randy Hudy           Incal fouris. Korne Harris, Randy Hudy         Vertok-Nonchane:           Yapriods         Teypriods           Ukty         Vertok	% 2nc f c g g g % 2nc % 2nc % 2nc % 2nc % 2nc % 2nc	I half:         13           I half:         5-           I half:         17           Total         FG-FGA           3-5         8-11           3-6         4-11           5-13         3-4           2-3         28-53           I half:         14           half:         14           half:         14           half:         20           David Hal         None.           2nd         Tc           48         7	-34 38.2 -16 31.3 -23 73.9 <b>FG-FGA</b> 0-0 0-0 2-2 1-2 2-5 0-1 0-1 5-111 -25 56.0 -27 74.1	FT-FTA 5-7 5-6 2-2 6-8 3-4 2-4 3-3 26-34 9% Gan % Gan	ne: 2 ne: 8 ne: 1 NReb 0ff 2 3 1 1 0 0 2 1 10 10 ne: 2 1	5-66 3-25 9-25 00000 1 8 7 2 5 3 1 2 8 -53 5-11	37 32 76 31 31 8 3 5 3 3 2 38 52 45 76	.9% .0% .0% PF 4 2 3 3 2 2 0 4 18 .8% .5%	TP 11 21 15 15 8 7 87 87	A 2 0 7 2 4 0 1 1 16	TO 0 5 1 4 0 0	Blk 0 2 0 0 0 0 1 3	StI 1 0 1 1 1 0 1 1 5	Min 26 36 33 35 37 12 21 200 Deadball debounds

Last FG - UK 2nd-00:23, UCLA 2nd-03:30. Largest lead - UK by 2 1st-19:32, UCLA by 15 2nd-13:08. UK led for 00:30. UCLA led for 38:10. Game was tied for 01:20.

			(	GAM	1E T	E١	J								
	#5 KENT	Т						Δ	5	ГΔ	T	F	58	2	
		~	CIVI	/ _,	7.11.1		211		-	. / '				, 	
_													_		_
11	Off Off	icial	Basketball						tatistic	S			11		
6	26 12/1	. / 1			te vs K				-		,		Ч	Ľ	16
5		2/1	5 3:15	PIVI at F	cupp Ar	ena	- Le	xin	gton	I, KI			E	-7	<u> </u>
Ar	izona State 58 • 6-3														
			Total	3-Ptr			ound								
22	Player				FT-FTA		Def '		PF	TP		TO		Stl	Min
02	Atwood, Willie	r	1-4	0-2	2-3	1	4	5	3	4	0	1	0	0	30
11	Goodman, Savon	f	2-6	0-0	1-4	1	4	5	4	5	0	0	0	1	23
21 00	Jacobsen, Eric Holder, Tra	r	2-4 6-16	0-0	0-2	2	5 2	7	3	4	0	2	0	0	27 33
00	Blakes, Gerry	g	3-8	0-2	0-0	2	2	4	4	6	0	3	0	2	21
01	O'Field, Maurice	g	0-1	0-0	0-0	0	1	1	1	Ö	0	1	0	0	6
05	Oleka, Obinna		1-6	0-4	3-4	2	0	2	2	5	õ	3	õ	1	18
22	Witherill, Austin		0-0	0-0	0-0	0	0	0	0	0	0	0	0	0	1
24	Spight, Andre		3-8	1-5	0-0	0	0	0	2	7	0	1	0	1	20
44	Justice, Kodi		5-9	2-4	0-0	3	0	3	1	12	3	5	0	0	21
	Team					3	1	4					-	_	
	Totals		23-62	4-20	8-15	15	21	36	24	58	6	17	0	5	200
	6 % 1st Half: 12-31 38.7%		half: 11			ne: 2	3-62		.1%						Deadball
	6 % 1st Half: 2-8 25.0% Γ % 1st Half: 5-6 83.3%			-12 16.7 -9 33.3		ne: 4			.0% .3%					R	ebounds 5,3
Ke	ntucky 72 • 9-1														
			Total	3-Ptr		Reb	ound	is .							
55	Player		FG-FGA	FG-FGA	FT-FTA	Off	ound Def	Tot	PF	TP				Stl	Min
## 01	Labissiere, Skal	ſ	FG-FGA 0-2	FG-FGA 0-0	0-0	Off O	Def 0	Tot O	5	0	0	1	1	0	13
01 22	Labissiere, Skal Alex Poythress	r	FG-FGA 0-2 3-3	FG-FGA 0-0 0-0	0-0 4-5	Off 0 0	Def 0 6	Tot 0 6	5 4	0 10	0	1 0	1 1	0	13 19
01 22 03	Labissiere, Skal Alex Poythress Ulis, Tyler	f	FG-FGA 0-2 3-3 3-11	FG-FGA 0-0 0-0 2-7	0-0 4-5 4-5	0ff 0 0	Def ' 0 6 4	0 6 5	5 4 0	0 10 12	0 0 6	1 0 2	1 1 0	0 1 0	13 19 40
01 22 03 13	Labissiere, Skal Alex Poythress Ulis, Tyler Isaiah Briscoe	f g g	FG-FGA 0-2 3-3 3-11 4-9	FG-FGA 0-0 0-0 2-7 1-3	0-0 4-5 4-5 0-2	0ff 0 1 0	Def 0 6 4 4	Tot 0 6 5 4	5 4 0 3	0 10 12 9	0 0 6 2	1 0 2 4	1 1 0 0	0 1 0 2	13 19 40 32
01 22 03 13 23	Labissiere, Skal Alex Poythress Ulis, Tyler Isaiah Briscoe Jamal Murray	f	FG-FGA 0-2 3-3 3-11 4-9 4-13	FG-FGA 0-0 0-0 2-7 1-3 2-6	0-0 4-5 4-5 0-2 7-8	0ff 0 1 0	Def 0 6 4 4 2	Tot 0 6 5 4 3	5 4 0 3 2	0 10 12 9 17	0 6 2 5	1 0 2 4 2	1 1 0 0	0 1 0 2 0	13 19 40 32 29
01 22 03 13 23 00	Labissiere, Skal Alex Poythress Ulis, Tyler Isaiah Briscoe Jamal Murray Marcus Lee	f g g	FG-FGA 0-2 3-3 3-11 4-9 4-13 6-8	FG-FGA 0-0 2-7 1-3 2-6 0-0	0-0 4-5 4-5 0-2 7-8 2-5	Off 0 1 0 1 2	Def 0 6 4 4 2 5	Tot 0 6 5 4 3 7	5 4 0 3 2 2	0 10 12 9 17 14	0 6 2 5 0	1 0 2 4 2 1	1 0 0 0 5	0 1 0 2 0 1	13 19 40 32 29 29
01 22 03 13 23 00 04	Labissiere, Skal Alex Poythress Ulis, Tyler Isaiah Briscoe Jamal Murray Marcus Lee Matthews, Charles	f g g	FG-FGA 0-2 3-3 3-11 4-9 4-13	FG-FGA 0-0 0-0 2-7 1-3 2-6	0-0 4-5 4-5 0-2 7-8	0ff 0 1 0	Def 0 6 4 4 2	Tot 0 6 5 4 3 7 1	5 4 0 3 2 2 0	0 10 12 9 17 14 0	0 6 2 5	1 0 2 4 2	1 1 0 0	0 1 0 2 0	13 19 40 32 29
01 22 03 13 23 00	Labissiere, Skal Alex Poythress Ulis, Tyler Isaiah Briscoe Jamal Murray Marcus Lee	f g g	FG-FGA 0-2 3-3 3-11 4-9 4-13 6-8 0-1	FG-FGA 0-0 2-7 1-3 2-6 0-0 0-0	0-0 4-5 4-5 0-2 7-8 2-5 0-0	Off 0 1 0 1 2 1	Def 0 6 4 4 2 5 0	Tot 0 6 5 4 3 7	5 4 0 3 2 2	0 10 12 9 17 14	0 6 2 5 0	1 0 2 4 2 1 1	1 0 0 5 0	0 1 0 2 0 1	13 19 40 32 29 29 8
01 22 03 13 23 00 04 10	Labissiere, Skal Alex Poythress Ulis, Tyler Isaiah Briscoe Jamal Murray Marcus Lee Matthews, Charles Jonny David	f g g	FG-FGA 0-2 3-3 3-11 4-9 4-13 6-8 0-1 0-1	FG-FGA 0-0 0-0 2-7 1-3 2-6 0-0 0-0 0-0 0-1	0-0 4-5 4-5 0-2 7-8 2-5 0-0 0-0	Off 0 1 0 1 2 1 0	Def 0 6 4 4 2 5 0 0	Tot 0 6 5 4 3 7 1 0	5 4 0 3 2 2 0 0	0 10 12 9 17 14 0 0	0 6 2 5 0 1	1 0 2 4 2 1 1 1	1 0 0 5 0 0	0 1 0 2 0 1 1 0	13 19 40 32 29 29 8 1
01 22 03 13 23 00 04 10 11	Labissiere, Skal Alex Poythress Ulis, Tyler Isaiah Briscoe Jamal Murray Marcus Lee Matthews, Charles Jonny David Mychal Mulder Isaac Humphries EJ Floreal	f g g	FG-FGA 0-2 3-3 3-11 4-9 4-13 6-8 0-1 0-1 0-1 0-1 1-1 0-0	FG-FGA 0-0 0-0 2-7 1-3 2-6 0-0 0-0 0-0 0-1 0-1 0-1 0-0 0-0	0-0 4-5 4-5 0-2 7-8 2-5 0-0 0-0 0-0 0-0 1-1 0-0	Off 0 1 0 1 2 1 0 2 1 1 1 1	Def 0 6 4 4 2 5 0 0 0 0 0 0 0 0 0 0 0	Tot 0 6 5 4 3 7 1 0 2 1 1	5 4 0 3 2 2 0 0 0 0 3 0	0 10 12 9 17 14 0 0 0 3 0	0 6 2 5 0 1 0 1 0 1 0	1 0 2 4 2 1 1 1 0 0 0	1 0 0 5 0 0 0 0 0 0 0	0 1 0 2 0 1 1 0 0 0 0 0	13 19 40 32 29 29 8 1 7 5 1
01 22 03 13 23 00 04 10 11 15	Labissiere, Skal Alex Poythress Ulis, Tyler Isaiah Briscoe Jamal Murray Marcus Lee Matthews, Charles Jonny David Mychal Mulder Isaac Humphries EJ Floreal Dominique Hawkins	f g g	FG-FGA 0-2 3-3 3-11 4-9 4-13 6-8 0-1 0-1 0-1 1-1 0-0 0-1	FG-FGA 0-0 0-0 2-7 1-3 2-6 0-0 0-0 0-1 0-1 0-1 0-0 0-0 0-0	0-0 4-5 4-5 0-2 7-8 2-5 0-0 0-0 0-0 1-1 0-0 0-0	Off 0 1 0 1 2 1 0 2 1 1 0 2 1 0	Def 0 6 4 2 5 0 0 0 0 0 0 0 0 0 0 0 0 0	Tot 0 6 5 4 3 7 1 0 2 1 1 0 2 1	5 4 0 3 2 2 0 0 0 0 0 3 0 0 0	0 10 12 9 17 14 0 0 0 0 3 0 0 0	0 6 2 5 0 1 0 1 0 0 0 0 0	1 0 2 4 2 1 1 1 0 0 0 0	1 0 0 5 0 0 0 0 0 0 0 0	0 1 0 2 0 1 1 1 0 0 0 0 0 0	13 19 40 32 29 29 8 1 7 5 1 2
01 22 03 13 23 00 04 10 11 15 24	Labissiere, Skal Alex Poythress Ulis, Tyler Isalah Briscoe Jamal Murray Marcus Lee Matthews, Charles Jonny David Mychal Mulder Isaac Humphries EJ Floreal Dominique Hawkins Derek Willis	f g g	FG-FGA 0-2 3-3 3-11 4-9 4-13 6-8 0-1 0-1 0-1 0-1 1-1 0-0	FG-FGA 0-0 0-0 2-7 1-3 2-6 0-0 0-0 0-0 0-1 0-1 0-1 0-0 0-0	0-0 4-5 4-5 0-2 7-8 2-5 0-0 0-0 0-0 0-0 1-1 0-0	Off 0 1 0 1 2 1 0 2 1 1 0 2 1 1 0 1	Def 0 6 4 2 5 0 0 0 0 0 0 2	Tot 0 6 5 4 3 7 1 0 2 1 1 0 2 1 1 0 3	5 4 0 3 2 2 0 0 0 0 3 0	0 10 12 9 17 14 0 0 0 3 0	0 6 2 5 0 1 0 1 0 1 0	1 0 2 4 2 1 1 1 0 0 0	1 0 0 5 0 0 0 0 0 0 0	0 1 0 2 0 1 1 0 0 0 0 0	13 19 40 32 29 29 8 1 7 5 1
01 22 03 13 23 00 04 10 11 15 24 25	Labissiere, Skal Alex Poythress Ulis, Tyler Isalah Briscoe Jamal Murray Marcus Lee Matthews, Charles Jonny David Mychal Mulder Isaac Humphries EJ Floreal Dominique Hawkins Derek Willis Team	f g g	FG-FGA 0-2 3-3 3-11 4-9 4-13 6-8 0-1 0-1 0-1 0-1 1-1 0-0 0-1 3-4	FG-FGA 0-0 2-7 1-3 2-6 0-0 0-1 0-1 0-1 0-1 0-0 0-0 0-0 0-0 1-2	0-0 4-5 4-5 0-2 7-8 2-5 0-0 0-0 0-0 0-0 1-1 0-0 0-0 0-0	Off 0 1 0 1 2 1 0 2 1 1 0 2 1 1 0 1 1	Def 0 6 4 2 5 0 0 0 0 0 0 0 0 0 2 2 2	Tot 0 6 5 4 3 7 1 1 0 2 1 1 1 0 3 3 3	5 4 0 2 2 0 0 0 0 3 0 0 1	0 10 12 9 17 14 0 0 0 3 0 0 7	0 6 2 5 0 1 0 1 0 0 0 0 0	1 2 4 2 1 1 1 0 0 0 1 1	1 0 0 5 0 0 0 0 0 0 0 0 1	0 1 0 2 0 1 1 1 0 0 0 0 0 0 1	13 19 40 32 29 29 8 1 7 5 1 2 14
01 22 03 13 23 00 04 10 11 15 24 25 35	Labissiere, Skal Alex Poyhress Ulis, Tyler Isaiah Briscoe Jamal Murray Marcus Lee Matthews, Charles Jonny David Mychal Mulder Isaac Humphries EJ Floreal Dominique Hawkins Derek Willis Team Totals	f g g	FG-FGA 0-2 3-3 3-11 4-9 4-13 6-8 0-1 0-1 0-1 1-1 0-0 0-1	FG-FGA 0-0 0-0 2-7 1-3 2-6 0-0 0-0 0-1 0-1 0-1 0-0 0-0 0-0	0-0 4-5 4-5 0-2 7-8 2-5 0-0 0-0 0-0 0-0 1-1 0-0 0-0 0-0 18-26	Off 0 1 0 1 2 1 0 2 1 1 0 2 1 1 0 1 1 1 1	Def 0 6 4 4 2 5 0 0 0 0 0 0 0 0 2 2 25	Tot 0 6 5 4 3 7 1 0 2 1 1 0 2 1 1 0 3	5 4 0 3 2 2 0 0 0 0 0 3 0 0 0	0 10 12 9 17 14 0 0 0 0 3 0 0 0	0 6 2 5 0 1 0 1 0 0 0 0 0	1 0 2 4 2 1 1 1 0 0 0 0	1 0 0 5 0 0 0 0 0 0 0 0	0 1 0 2 0 1 1 1 0 0 0 0 0 0	13 19 40 32 29 29 8 1 7 5 1 2
01 22 03 13 23 00 04 10 11 15 24 25 35	Labisiere, Skal Alex Poythress Ulis, Tyler Isalah Briscoe Jamal Murray Marcus Lee Matthews, Charles Jonny David Mychal Mulder Isaac Humphries E I Floreal Dominique Hawkins Derek Willis Team Totals % 1st hair. 9-29 31.0%	r 9 9 9	FG-FGA 0-2 3-3 3-11 4-9 4-13 6-8 0-1 0-1 1-1 0-0 0-1 1-1 0-0 0-1 3-4 24-55 half: 15	FG-FGA 0-0 0-0 2-7 1-3 2-6 0-0 0-0 0-1 0-1 0-1 0-0 0-1 1-2 -2 6-21	0-0 4-5 4-5 0-2 7-8 2-5 0-0 0-0 0-0 1-1 0-0 0-0 0-0 18-26	Off 0 1 0 1 2 1 0 2 1 1 0 2 1 1 1 0 1 1 1 1	Def 0 6 4 4 2 5 0 0 0 0 0 0 0 0 0 0 2 2 5 	Tot 0 6 5 4 3 7 1 0 2 1 1 0 2 1 1 0 3 3 3 6 43	5 4 0 3 2 2 0 0 0 3 0 0 3 0 0 1 1 20 .6%	0 10 12 9 17 14 0 0 0 3 0 0 7	0 6 2 5 0 1 0 1 0 0 0 0 0	1 2 4 2 1 1 1 0 0 0 1 1	1 0 0 5 0 0 0 0 0 0 0 0 1	0 1 0 2 0 1 1 1 0 0 0 0 0 0 1 1 6	13 19 40 32 29 29 8 1 7 5 1 2 14 200 weadball
01 22 03 13 23 00 04 10 11 15 24 25 35 FC 3FC	Labissiere, Skal Alex Poyhress Ulis, Tyler Isaiah Briscoe Jamal Murray Marcus Lee Matthews, Charles Jonny David Mychal Mulder Isaac Humphries EJ Floreal Dominique Hawkins Derek Willis Team Totals	r 9 9 9 9	FG-FGA 0-2 3-3 3-11 4-9 4-13 6-8 0-1 0-1 0-1 0-1 0-1 1-1 0-0 0-1 3-4 24-55 half: 15 half: 15 half: 15	FG-FGA 0-0 2-7 1-3 2-6 0-0 0-0 0-1 0-1 0-0 0-0 0-1 1-2 6-21	0-0 4-5 4-5 0-2 7-8 2-5 0-0 0-0 0-0 0-0 0-0 0-0 0-0 0-0 18-26	Off 0 1 0 1 2 1 0 2 1 1 0 2 1 1 0 1 1 1 1	Def 0 6 4 4 2 5 0 0 0 0 0 0 0 0 0 0 0 0 2 2 5 5 5 5 5 5 5 5 5 5 5 5 5	Tot 0 6 5 4 3 7 1 0 2 1 1 0 2 1 1 0 3 3 3 6 4 3 28	5 4 0 2 2 0 0 0 0 3 0 0 1 20 6%	0 10 12 9 17 14 0 0 0 3 0 0 7	0 6 2 5 0 1 0 1 0 0 0 0 0	1 2 4 2 1 1 1 0 0 0 1 1	1 0 0 5 0 0 0 0 0 0 0 0 1	0 1 0 2 0 1 1 1 0 0 0 0 0 0 1 1 6	13 19 40 32 29 29 8 1 7 5 1 2 14 200
01 22 03 13 23 00 04 10 11 15 24 25 35 35 5 5 7 7	Labissiere, Skal Alex Poyhtress Ulis, Tyler Isaiah Briscoe Jamal Murray Marcus Lee Matthews, Charles Jonny David Mychal Mulder Isaac Humphries E Florceal Dominique Hawkins Derek Willis Team Totals % 1st Haff: 9-29 310,% % 1st Haff: 1-11 91% % 1st Haff: 1-13 91.3%	r 9 9 9 9	FG-FGA           0-2           3-3           3-11           4-9           4-13           6-8           0-1           0-1           0-1           0-1           0-1           3-3           6.8           0-1           0-1           0-1           1.1           0-0           0-1           3-4           24-55           half:         15           half:         15	FG-FGA           0-0           0-0           2-7           1-3           2-6           0-0           0-1           0-1           0-1           0-1           0-1           0-1           0-1           0-1           0-1           0-1           0-1           0-1           0-1           0-1           0-1           0-1           0-1           0-1           0-2           0-3           0-4           0-5           0-1           0-5           0-1           1-2           0-3           0-4           0-5           0-5	0-0 4-5 4-5 0-2 7-8 2-5 0-0 0-0 0-0 0-0 0-0 0-0 0-0 0-0 18-26 7% Gar 3% Gar	Off 0 1 0 1 2 1 0 2 1 1 0 2 1 1 1 0 1 1 1 1	Def 0 6 4 4 2 5 0 0 0 0 0 0 0 0 0 0 0 0 2 2 5 5 5 5 5 5 5 5 5 5 5 5 5	Tot 0 6 5 4 3 7 1 0 2 1 1 0 2 1 1 0 3 3 3 6 4 3 28	5 4 0 2 2 0 0 0 0 3 0 0 1 20 6%	0 10 12 9 17 14 0 0 0 3 0 0 7	0 6 2 5 0 1 0 1 0 0 0 0 0	1 2 4 2 1 1 1 0 0 0 1 1	1 0 0 5 0 0 0 0 0 0 0 0 1	0 1 0 2 0 1 1 1 0 0 0 0 0 0 1 1 6	13 19 40 32 29 29 8 1 7 5 1 2 14 200 Deadball
01 22 03 13 23 00 04 10 11 15 24 25 35 24 25 35 5 7 7 7 7 7 7 7 7 7 7 7 7 7 7 7 7 7	Labissiere, Skal Alex Poythress Ulis, Tyler Isalah Briscoe Jamal Murray Marcus Lee Muthews, Charles Jonny David Mychal Mulder Isaac Humphries EJ Floreal Dorningue Hawkins Derek Willis Team Totals % 1st Haff: 9-29 31.0% % 1st Haff: 13-18 81.3% Jails Tory Greene, Doug She	r 9 9 9 9	FG-FGA 0-2 3-3 3-11 4-9 4-13 6-8 0-1 0-1 0-1 0-1 1-1 0-0 1 3-4 24-55 half: 15 half: 5- 0 be Lindsa	FG-FGA           0-0           0-0           2-7           1-3           2-6           0-0           0-1           0-1           0-1           0-1           0-1           0-1           0-1           0-1           0-1           0-1           0-1           0-1           0-1           0-1           0-2           0-1           0-3           0-4           0-5           0-5           0-10           50.0	0-0 4-5 4-5 0-2 7-8 2-5 0-0 0-0 0-0 0-0 0-0 0-0 0-0 0-0 18-26 7% Gar 3% Gar	Off 0 1 0 1 2 1 0 2 1 1 0 2 1 1 1 0 1 1 1 1	Def 0 6 4 4 2 5 0 0 0 0 0 0 0 0 0 0 0 0 2 2 5 5 5 5 5 5 5 5 5 5 5 5 5	Tot 0 6 5 4 3 7 1 0 2 1 1 0 2 1 1 0 3 3 3 6 4 3 28	5 4 0 2 2 0 0 0 0 3 0 0 1 20 6%	0 10 12 9 17 14 0 0 0 3 0 0 7	0 6 2 5 0 1 0 1 0 0 0 0 0	1 2 4 2 1 1 1 0 0 0 1 1	1 0 0 5 0 0 0 0 0 0 0 0 1	0 1 0 2 0 1 1 1 0 0 0 0 0 0 1 1 6	13 19 40 32 29 29 8 1 7 5 1 2 14 200 Deadball
01 22 03 13 23 00 04 10 11 15 24 25 35 24 25 35 5 7 7 7 7 7 7 7 7 7 7 7 7 7 7 7 7 7	Labissiere, Skal Alex Poyhtress Ulis, Tyler Isaiah Briscee Jamal Murray Marcus Lee Matthews, Charles Jonny David Mychal Mulder Isaac Humphries El Floreal Dominique Hawkins Derek Willis Team Totals % 1st Half: 9-29 31.0% % 1st Half: 9-29 31.0% % 1st Half: 11.1 0.1% % 1st Half: 13.16 81.3%	r 9 9 9 9	FG-FGA 0-2 3-3 3-11 4-9 4-13 6-8 0-1 0-1 0-1 0-1 1-1 0-0 1 3-4 24-55 half: 15 half: 5- 0 be Lindsa	FG-FGA           0-0           0-0           2-7           1-3           2-6           0-0           0-1           0-1           0-1           0-1           0-1           0-1           0-1           0-1           0-1           0-1           0-1           0-1           0-1           0-1           0-2           0-1           0-3           0-4           0-5           0-5           0-10           50.0	0-0 4-5 4-5 0-2 7-8 2-5 0-0 0-0 0-0 0-0 0-0 0-0 0-0 0-0 18-26 7% Gar 3% Gar	Off 0 1 0 1 2 1 0 2 1 1 0 2 1 1 1 0 1 1 1 1	Def 0 6 4 4 2 5 0 0 0 0 0 0 0 0 0 0 0 0 2 2 5 5 5 5 5 5 5 5 5 5 5 5 5	Tot 0 6 5 4 3 7 1 0 2 1 1 0 2 1 1 0 3 3 3 6 4 3 28	5 4 0 2 2 0 0 0 0 3 0 0 1 20 6%	0 10 12 9 17 14 0 0 0 3 0 0 7	0 6 2 5 0 1 0 1 0 0 0 0 0	1 2 4 2 1 1 1 0 0 0 1 1	1 0 0 5 0 0 0 0 0 0 0 0 1	0 1 0 2 0 1 1 1 0 0 0 0 0 0 1 1 6	13 19 40 32 29 29 8 1 7 5 1 2 14 200 Deadball
01 22 03 13 23 00 04 10 11 15 24 25 35 24 25 35 0 5 FC 3FC F 0ffit Tecl Atte	Labissiere, Skal Alex Poyhress Ulis, Tyler Isaiah Briscoe Jamal Murray Marcus Lee Matthews, Charles Jonny David Mychał Mulder Isaac Humphries E Floreal Dominique Hawkins Derek Willis Team Totals 3% 1st Hait: 9-29 31.0% % 1st Hait: 1-10.91% % 1st Hait: 1-10.91% % 1st Hait: 1-10.91%	2nc 2nc 2nc 2nc 2nc 2nc 1st	FG-FGA           0-2           3-3           3-11           4-9           4-13           6-8           0-1           0-1           1-1           0-0           1-1           0-3-4           24-55           half: 15           half: 5-           half: 5-	FG-FGA           0-0           0-0           2-7           1-3           2-6           0-0           0-1           0-1           0-1           0-1           0-1           0-1           0-1           0-2           0-1           0-1           0-2           0-1           0-2           0-1           0-2           0-1           0-2           0-3           0-4           0-5           0-10           50.0           vNone.           501	0-0 4-5 4-5 0-2 7-8 2-5 0-0 0-0 0-0 0-0 0-0 0-0 0-0 0-0 18-26 7% Gar 3% Gar	Off 0 1 0 1 2 1 0 2 1 1 0 2 1 1 1 0 1 1 1 1	Def 0 6 4 4 2 5 0 0 0 0 0 0 0 0 0 0 0 2 25 4-55 5-21 8-26	Tot 0 6 5 4 3 7 1 0 2 1 1 0 2 1 1 0 3 3 6 9 43 28 69	5 4 0 3 2 2 0 0 0 0 0 3 0 0 0 1 1 20 .6% .6%	0 10 12 9 17 14 0 0 0 3 0 0 7 7 72	0 6 2 5 0 1 0 0 0 0 0 1 5 7 7	1 0 2 4 1 1 1 0 0 0 1 1 1 1 1 4	1 1 0 0 5 0 0 0 0 0 0 1 8	0 1 2 0 1 1 0 0 0 0 0 0 1 1 6 <i>C</i> <i>C</i> <i>C</i> <i>C</i> <i>C</i> <i>C</i> <i>C</i> <i>C</i> <i>C</i> <i>C</i>	13 19 40 32 29 29 8 1 7 5 1 2 14 200 Deadball 4,1
01 22 03 13 23 00 04 10 11 15 24 25 35 24 25 35 35 6 35 6 35 6 35 6 7 7 0 0 ffil Tech Attec Atte	Labissiere, Skal Alex Poyhress Ulis, Tyler Isaaih Briscee Jamal Murray Marcus Lee Matthews, Charles Jonny David Mychal Mulder Usaac Humphries EJ Floreal Dominique Hawkins Derek Willis Team Totals 3% Ist Hair: 1-11 9, 11% 3% Ist Hair: 1-11 9, 11%	2nc 2nc 2nc 2nc 1st 31	FG-FGA           0-2           3-3           3-11           4-9           4-13           6-8           0-1           1-1           0-1           1-3-4           24-55           half:           1-15           half:           1-16           1-17           0-1           3-4	FG-FGA           0-0           0-0           2-7           1-3           2-6           0-0           0-1           0-1           0-1           0-1           0-1           0-1           0-1           0-1           0-1           0-1           0-1           0-2           0-1           0-3           0-4           0-5           0-7           1-2           6-21           6-22           6-21           10           50.0           wy           None.           58	0-0 4-5 4-5 0-2 7-8 2-5 0-0 0-0 0-0 0-0 0-0 0-0 0-0 0-0 18-26 7% Gar 3% Gar	Off 0 1 0 1 2 1 0 2 1 1 0 2 1 1 1 0 1 1 1 1	Def 0 6 4 4 2 5 0 0 0 0 0 0 0 0 0 0 0 0 2 2 5 5 5 5 5 5 5 5 5 5 5 5 5	Tot 0 6 5 4 3 7 1 0 2 1 1 0 2 1 1 0 3 3 6 9 43 28 69	5 4 0 3 2 2 2 0 0 0 0 0 3 0 0 0 1 20 .6% .6% .2%	0 10 12 9 17 14 0 0 0 3 0 0 7 7 72	0 6 2 5 0 1 0 1 0 0 0 0 1 5	1 0 2 4 1 1 1 0 0 0 0 1 1 1 1 4	1 1 0 0 0 0 0 0 0 0 0 1 8	0 1 2 0 1 1 0 0 0 0 0 0 0 1 1 6 0 0 0 0 0 0 1 1 8 8	13 19 40 32 29 29 8 1 7 5 1 2 14 200 Deadball
01 22 03 13 23 00 04 10 11 15 24 25 35 24 25 35 35 6 35 6 35 6 35 6 7 7 0 0 ffil Tech Attec Atte	Labissiere, Skal Alex Poyhress Ulis, Tyler Isaiah Briscee Jamal Murray Marcus Lee Matthews, Charles Jonny David Mychal Mulder Lean Humphries EJ Floreal Dominique Hawkins Derek Willis Team Totals 9, 5 tht Mir. 6-929 31.0%, 28, 15 thair. 6-929 31.0%, 28, 15 thair. 6-929 31.0%, 28, 15 thair. 6-929 31.0%, 28, 15 thair. 13-16 81.3% alials: Tory Greene, Doug She Indiance: 23665 re by periods on State	2nc 2nc 2nc 2nc 2nc 2nc 2nc 1st	FG-FGA           0-2           3-3           3-11           4-9           4-13           6-8           0-1           1-1           0-1           1-3-4           24-55           half:           1-15           half:           1-16           1-17           0-1           3-4	FG-FGA           0-0           0-0           2-7           1-3           2-6           0-0           0-1           0-1           0-1           0-1           0-1           0-1           0-1           0-2           0-1           0-1           0-2           0-1           0-2           0-1           0-2           0-1           0-2           0-3           0-4           0-5           0-10           50.0           vNone.           501	0-0 4-5 4-5 0-2 7-8 2-5 0-0 0-0 0-0 0-0 0-0 0-0 0-0 0-0 18-26	Off 0 1 0 1 2 1 0 2 1 1 0 2 1 1 1 0 1 1 1 1	Def 0 0 4 4 2 5 0 0 0 0 0 0 0 0 0 0 2 2 5 4-55 5-21 8-26 Point:	Tot 0 6 5 4 3 7 1 0 2 1 1 0 2 1 1 0 3 3 6 9 43 28 69	5 4 0 3 2 2 0 0 0 0 0 3 0 0 0 1 1 20 .6% .6%	0 10 12 9 17 14 0 0 0 3 0 0 7 7 72	0 6 2 5 0 1 0 0 0 0 0 0 15	1 0 2 4 2 1 1 1 1 0 0 0 1 1 1 1 1 4	1 1 0 0 5 0 0 0 0 0 0 0 0 1 8 8	0 1 2 0 1 1 0 0 0 0 0 0 1 1 6 8 8 8 8 8 8 8	13 19 40 32 29 29 8 1 7 5 1 2 14 200 Deadball ebounds 4,1

Last FG - ASU 2nd-00:19, UK 2nd-04:29. Largest lead - ASU by 1 1st-17:21, UK by 23 2nd-04:29. ASU led for 00:44. UK led for 37:55. Game was tied for 01:21.

Score tied - 1 time. Lead changed - 1 time.

Last FG - EKU 2nd-02:04, UK 2nd-01:06. Largest lead - EKU None, UK by 21 2nd-01:06. EKU led for 00:00. UK led for 39:42. Game was tied for 00:18.

# **SEASON BOX SCORES**

#### **GAME ELEVEN** OHIO STATE 74, #4 KENTUCKY 67



Official Basketball Box Score -- Game Totals -- Final Statistics Ohio State vs Kentucky 12/19/15 3:30 p.m. at Brooklyn, N.Y. (Barclays Center)



Deadball Rebounds

Score tied - 1 time. Lead changed - 3 times.

Ohio State 74 • 6-5

			Total	3-Ptr	1 1			ds							
##	Player		FG-FGA	FG-FGA	FT-FTA	Off	Def	Tot	PF	TP	Α	то	Blk	Stl	Min
02	Loving, Marc	f	3-10	2-3	4-4	2	6	8	2	12	2	1	1	3	31
33	Bates-Diop, Keita	f	5-12	2-5	2-5	1	6	7	0	14	3	2	0	3	39
32	Thompson, Trevor	с	4-7	0-0	2-2	2	3	5	3	10	0	0	5	0	24
01	Tate, Jae'Sean	g	3-9	0-2	0-0	6	4	10	4	6	1	1	1	1	22
13	Lyle, JaQuan	g	4-11	2-3	1-2	0	1	1	1	11	2	4	0	2	24
04	Giddens, Daniel		2-5	0-0	2-2	0	3	3	3	6	0	0	0	0	16
12	Harris, A.J.		2-4	2-3	0-0	0	0	0	1	6	0	1	0	0	16
15	Williams, Kam		3-6	1-2	2-2	0	2	2	2	9	2	1	0	0	28
_	Team					2	4	6				1			
	Totals		26-64	9-18	13-17	13	29	42	16	74	10	11	7	9	200

 FG % 1st Half:
 14-33
 42.4%
 2nd half:
 12-31
 38.7%
 Game:
 26-64
 40.6%

 3FG % 1st Half:
 7-12
 58.3%
 2nd half:
 2-6
 33.3%
 Game:
 9-18
 50.0%

 FT % 1st Half:
 2-100.0.2
 2nd half:
 173.3%
 Game:
 3-17
 76.5%

#### Kentucky 67 • 9-2

			Total	3-Ptr		Rel	ooun	ds							
##	Player		FG-FGA	FG-FGA	FT-FTA	Off	Def	Tot	PF	TP	Α	TO	Blk	StI	Min
01	Labissiere, Skal	f	1-7	0-0	0-0	1	4	5	1	2	0	0	2	0	21
22	Alex Poythress	f	2-4	1-1	1-3	2	5	7	4	6	1	2	1	0	28
03	Ulis, Tyler	g	4-12	1-7	2-2	1	1	2	1	11	4	3	0	1	39
13	Isaiah Briscoe	g	1-9	0-1	1-4	2	4	6	2	3	7	2	0	1	35
23	Jamal Murray	g	13-23	7-9	0-0	1	2	3	3	33	1	2	0	1	34
00	Marcus Lee		4-7	0-0	4-5	2	7	9	5	12	0	2	2	2	30
04	Matthews, Charles		0-0	0-0	0-0	0	0	0	1	0	0	1	0	1	7
11	Mychal Mulder		0-1	0-1	0-0	1	0	1	0	0	1	0	0	0	4
25	Dominique Hawkins		0-0	0-0	0-0	0	0	0	0	0	0	0	0	0	2
	Team					3	4	7							
	Totals		25-63	9-19	8-14	13	27	40	17	67	14	12	5	6	200
3FC	% 1st Half: 1-6 16.7%	nd	half: 8-	-27 51.9 -13 61.5 -11 54.5	5% Gan	ne:	25-63 9-19 8-14	47	.7% .4% .1%						Deadball lebounds 2
Tech Atte CBS	cials: Tony Greene, Terry Wyme nnical fouls: Ohio State-None. K ndance: 16311 Sports Classic Game 2 ntional Foul KY #3 - 2:56 in 2n	en	tucky-Nor												

 
 Score by periods
 1st
 2nd
 Total

 Ohio State
 37
 37
 74

 Kentucky
 25
 42
 67

 In
 Off
 2nd
 Fast

 Points
 Paint
 T/O
 Chance
 Break
 Bench

 OSU
 28
 16
 13
 2
 21

 UK
 26
 8
 9
 9
 12

Last FG - OSU 2nd-01:28, UK 2nd-00:08. Largest lead - OSU by 16 2nd-14:17, UK by 3 1st-16:13. OSU led for 35:31. UK led for 02:37. Game was tied for 01:52.

#### GAME THIRTEEN #10 KENTUCKY 83, OLE MISS 61

Ole				le Miss pm at R		tuck		xir	igtor	ח, K١	(		1	5	
			Total	3-Ptr	1		ound								
##	Player			FG-FGA			Def		PF	TP	A	TO		Stl	Mir
11	Saiz, Sebastian	ſ	5-10	0-0	2-3	3	3	6	3	12	0	3	0	1	26
12	Gielo, Tomasz	ſ	2-5	1-3	1-2	0	0	0	3	6	1	0	0	0	28
13	Perez, Anthony	ſ	2-5	0-1	1-2	1	3	4	3	5	2	0	0	0	22
01	Newby, Martavious	g	1-2	0-0	3-4	2	3	5	2	5	1	4	0	1	24
42	Moody, Stefan	g	6-9	2-5	9-9	2	0	2	1	23	1	5	0	0	30
02	Escobar, J.T.		1-2	0-0	0-1	0	0	0	1	2	0	0	0	0	6
03	Davis, Terence	_	0-0	0-0	0-0	0	0	0	0	0	0	0	0	0	
05	Hymon, Marcanvis		1-4	0-0	2-4	1	1	2	1	4	0	1	2	0	13
10	Finley, Sam	_	0-1	0-0	0-0	0	0	0	0	0	0	2	0	0	
14	Brooks, Rasheed		2-7	0-5	0-1	0	3	3	3	4	2	0	1	2	28
20	Fitzpatrick-Dorsey,D	_	0-2	0-0	0-0	0	0	0	2	0	0	0	0	0	11
25	Brutus, Terry		0-3	0-0	0-0	1	2	3	0	0	0	0	0	2	6
30	Coddington, Jake		0-0	0-0	0-0	0	0	0	0	0	0	0	0	0	
	Team Totals	_	20-50	3-14	18-26	0	2	2	19	61	7		3	6	20
3FG F1		2nd	I half: 11	-4 0.0 -15 73.3	% Gan	ne: 2 ne: 1 ne: 1	3-14 8-26	21 69	.0% .4%	011	,	16	0		ebou
3FG FT Ke	i % 1st Half: 3-10 30.0% % 1st Half: 7-11 63.6% ntucky 83 • 11-2, 1-0	2nd 2nd	i half: C i half: 11 Total	-4 0.0 -15 73.3 3-Ptr	1% Gan 1% Gan	ne: 1 ne: 1 Ret	3-14 8-26	21 69 ds	.0% .4% .2%				-	R	ebour 6,1
3FG F1 Ke	i % 1st Half: 3-10 30.0% % 1st Half: 7-11 63.6% ntucky 83 • 11-2, 1-0 Player	2nd 2nd	Total	-4 0.0 -15 73.3	1% Gan 1% Gan	ne: 1 ne: 1 Ret	3-14 8-26 bound	21 69 ds Tot	.0% .4% .2% PF	TP		то	Blk	R	ebour 6,1 Mir
3FG F1 Ke	% 1st Half:         3-10         30.0%           % 1st Half:         7-11         63.6%           ntucky 83 • 11-2, 1-0           Player           Marcus Lee	2nd 2nd	Total FG-FGA	-4 0.0 -15 73.3 3-Ptr FG-FGA 0-0	% Gan % Gan FT-FTA 1-5	ne: 1 Ret Off 3	3-14 8-26 bound Def 5	21 69 ds Tot 8	.0% .4% .2% PF 2	TP 13	A 0	<u>TO</u>	Blk 2	R Stl	ebour 6,1 Mir 28
3FG F1 Ke ## 00 22	: % 1st Half: 3-10 30.0% % 1st Half: 7-11 63.6% ntucky 83 • 11-2, 1-0 Player Marcus Lee Alex Poythress	2nd 2nd f	Total	-4 0.0 -15 73.3 3-Ptr FG-FGA	% Gan % Gan	ne: 1 ne: 1 Ret	3-14 8-26 bound Def	21 69 ds Tot	.0% .4% .2% PF	TP	A	то	Blk	R Stl 0	Mir 21 21
3FG F1 Ke ## 00 22 03	% 1st Half:         3-10         30.0%           % 1st Half:         7-11         63.6%           ntucky 83 • 11-2, 1-0           Player           Marcus Lee	2nd 2nd f f g	Total FG-FGA 2-5	-4 0.0 -15 73.3 3-Ptr FG-FGA 0-0 0-1	% Gan % Gan FT-FTA 1-5 2-3	ne: 1 Ret Off 3 3	3-14 8-26 00und Def 5 6	21 69 ds Tot 8 9	.0% .4% .2% PF 2 4	TP 13 6	A 0	TO 0 3	Blk 2 0	R Stl	Mir 28 23 38
3FG F1 Ke 22 03 13	% 1st Half:         3-10         30.0%           % 1st Half:         7-11         63.6%           ntucky 83 • 11-2, 1-0           Player           Marcus Lee           Alex Poythress           Ulis, Tyler	2nd 2nd f f g g	Total FG-FGA 6-9 2-5 8-13	-4 0.0 -15 73.3 3-Ptr FG-FGA 0-0 0-1 1-6	% Gan % Gan FT-FTA 1-5 2-3 3-4	ne: 1 Ret Off 3 3 1	3-14 8-26 00und Def 5 6 2	21 69 ds Tot 8 9 3	.0% .4% .2% PF 2 4 3	TP 13 6 20	A 0 10	TO 0 3 3	Blk 2 0	R Stl 0 6	Min 21 21 31 31
3FG F1 Ke ## 00 22 03 13 23	% 1st Half:         3-10         30.0%           % 1st Half:         7-11         63.6%           ntucky 83 • 11-2, 1-0           Player           Marcus Lee           Alex Poythress           Ulis, Tyler           Isaiah Briscoe           Jamal Murray	2nd 2nd f f g	Total FG-FGA 6-9 2-5 8-13 2-8	-4 0.0 -15 73.3 3-Ptr FG-FGA 0-0 0-1 1-6 0-2	% Gan % Gan FT-FTA 1-5 2-3 3-4 2-4	ne: 1 Ret Off 3 3 1 2	3-14 8-26 00und Def 5 6 2 3	21 69 ds Tot 8 9 3 5	.0% .4% .2% PF 2 4 3 3	TP 13 6 20 6	A 0 10 3	TO 0 3 3 1	Blk 2 0 0	R Stl 0 6 4	Min 21 21 31 31 31
3FG F1 Ke 22 00 22 03 13 23 01	i% 1st Half: 3-10 30.0% % 1st Half: 7-11 63.6% ntucky 83 • 11-2, 1-0 Player Marcus Lee Alex Poythress Ulis, Tyler Isaiah Briscoe	2nd 2nd f f g g	Total FG-FGA 6-9 2-5 8-13 2-8 7-17	-4 0.0 -15 73.3 3-Ptr FG-FGA 0-0 0-1 1-6 0-2 4-12	% Gan % Gan FT-FTA 1-5 2-3 3-4 2-4 0-0	ne: 1 Ret Off 3 3 1 2 3	3-14 8-26 00und Def 5 6 2 3 3	21 69 ds Tot 8 9 3 5 6	.0% .4% .2% PF 2 4 3 3 1	TP 13 6 20 6 18	A 0 10 3 3	TO 0 3 3 1 2	Blk 2 0 0 0	R Stl 0 6 4 1	Mir 28 23 38 39 14
3FG F1 Ke 22 00 23 13 23 01 04	1% 1st Half:         3-10         30.0%           % 1st Half:         7-11         63.6%           ntucky 83 • 11-2, 1-0           Player           Marcus Lee           Alex Poythress           Ulis, Tyler           Isaiah Briscoe           Jamai Murray           Labissiere, Skal	2nd 2nd f f g g	Total FG-FGA 6-9 2-5 8-13 2-8 7-17 4-7	-4 0.0 -15 73.3 3-Ptr FG-FGA 0-0 0-1 1-6 0-2 4-12 0-0	% Gan % Gan FT-FTA 1-5 2-3 3-4 2-4 0-0 1-2	ne: 1 Ret Off 3 3 1 2 3 3 3	3-14 8-26 00und Def 5 6 2 3 3 0	21 69 ds Tot 8 9 3 5 6 3	.0% .4% .2% PF 2 4 3 3 1 5	TP 13 6 20 6 18 9	A 0 10 3 3 0	TO 0 3 3 1 2 0	Blk 2 0 0 0 0	R Stl 0 6 4 1 0	Mir 6,1 28 23 38 38 39 14 10
3FG FT <b>Ke</b> 22 03 13 23 01 04 15	1% 1st Haif: 3-10 30.0% % 1st Haif: 7-11 63.6% ntucky 83 • 11-2, 1-0 Player Marcus Lee Alex Poythress Ulis, Tyler Isalah Briscoe Jamal Murcay Labissiere, Skal Matthews, Charles	2nd 2nd f f g g	Total FG-FGA 6-9 2-5 8-13 2-8 7-17 4-7 1-1	-4 0.0 -15 73.3 3-Ptr FG-FGA 0-0 0-1 1-6 0-2 4-12 0-0 0-0 0-0	%         Gan           %         Gan           1-5         2-3           3-4         2-4           0-0         1-2           1-2         1-2	ne: 1 Ret Off 3 3 1 2 3 3 1 2 3 1	3-14 8-26 00000 0 0 0 0 0 0	21 69 ds Tot 8 9 3 5 6 3 1	.0% .4% .2% PF 2 4 3 3 1 5 2	TP 13 6 20 6 18 9 3	A 0 10 3 3 0 0	TO 0 3 3 1 2 0 0	Blk 2 0 0 0 0 0 0 0	R Stl 0 6 4 1 0 2	Min 28 23 38 39 14 10
3FG F1 Ke 22 03 13 23 01 04 15 25	% 1st Hair: 3-10 30.0% % 1st Hair: 7-11 63.6% ntucky 83 • 11-2, 1-0 Player Marcus Lee Alex Poythress Ulis, Tyler Isaiah Briscoe Jamal Murray Labissiere, Skal Matthews, Charles Isaac Humphries	2nd 2nd f f g g	I half: 0 half: 11 FG-FGA 6-9 2-5 8-13 2-8 7-17 4-7 1-1 0-1	-4 0.0 -15 73.3 3-Ptr FG-FGA 0-0 0-1 1-6 0-2 4-12 0-0 0-0 0-0 0-0	% Gan % Gan 1-5 2-3 3-4 2-4 0-0 1-2 1-2 0-0	ne: 1 Ret Off 3 3 1 2 3 1 2 3 1 0	3-14 8-26 Def 5 6 2 3 3 0 0 0 0	21 69 ds Tot 8 9 3 5 6 3 1 0	.0% .4% .2% PF 2 4 3 3 1 5 2 2 2	TP 13 6 20 6 18 9 3 0	A 0 10 3 3 0 0 0	TO 0 3 3 1 2 0 0 0 1	Blk 2 0 0 0 0 0 0 0 0	Stl 0 6 4 1 0 2 0	Min 28 22 38 39 14 10
3FG F1 Ke 22 03 13 23 01 04 15 25	1% 1st Hair: 3-10 30.0% % 1st Hair: 7-11 63.6% Nutcky 83 of 11-2, 1-0 Player Marcus Lee Alex Poythress Ulis, Tyler Isaiah Briscoe Jamal Murray Labissiere, Skal Matthews, Charles Isaac Humphries Dominique Hawkins	2nd 2nd f f g g	I half: 0 half: 11 FG-FGA 6-9 2-5 8-13 2-8 7-17 4-7 1-1 0-1 0-1	-4 0.0 -15 73.3 3-Ptr FG-FGA 0-0 0-1 1-6 0-2 4-12 0-0 0-0 0-0 0-0 0-1	% Gan % Gan 1-5 2-3 3-4 2-4 0-0 1-2 1-2 1-2 0-0 0-0 0-0	ne: 1 Ret Off 3 3 1 2 3 1 2 3 1 0 0 0	3-14 8-26 00und 0 5 6 2 3 3 0 0 0 0 0 0 0	21 69 ds Tot 8 9 3 5 6 3 5 6 3 1 0 0 0	.0% .4% .2% PF 2 4 3 3 1 5 2 2 2 2 2	TP 13 6 20 6 18 9 3 0 0	A 0 10 3 3 0 0 0 1	TO 0 3 3 1 2 0 0 0 1 0	Blk 2 0 0 0 0 0 0 0 0 0 0 0	Stil 0 6 4 1 0 2 0 0	Mii 6,1 21 22 31 31 31 31 14
3FG F1 Ke 22 03 13 23 01 04 15 25	% 1st Hair: 3-10 30.0% % 1st Hair: 7-11 63.6% ntucky 83 • 11-2, 1-0 Player Marcus Lee Alex Poythress Ulis, Tyler Isaiah Briscoe Jamal Murray Labissiere, Skal Matthews, Charles Isaac Humphries Dorminique Hawkins Derek Willis	2nd 2nd f f g g	I half: 0 half: 11 FG-FGA 6-9 2-5 8-13 2-8 7-17 4-7 1-1 0-1 0-1	-4 0.0 -15 73.3 3-Ptr FG-FGA 0-0 0-1 1-6 0-2 4-12 0-0 0-0 0-0 0-0 0-1	% Gan % Gan 1-5 2-3 3-4 2-4 0-0 1-2 1-2 1-2 0-0 0-0 0-0	ne: 1 Reb Off 3 3 1 2 3 3 1 2 3 3 1 0 0 0 1 3	3-14 8-26 00000 0 0 0 0 0 0 0 0 0 0 0 0 0 0 0 0	21 69 ds Tot 8 9 3 5 6 3 5 6 3 1 0 0 1	.0% .4% .2% PF 2 4 3 3 1 5 2 2 2 2 1	TP 13 6 20 6 18 9 3 0 0 0 8	A 0 10 3 3 0 0 0 1	TO 0 3 3 1 2 0 0 0 1 0	Blk 2 0 0 0 0 0 0 0 0 0 0 0	Stil 0 6 4 1 0 2 0 0	Mii 6,1 21 21 31 31 31 31 31 31 31 31 31 31 31 31 31
3FG F1 Ke ## 00 22 03 13 23 01 04 15 25 35 6 F1 0 7 F1 0 7 F1 0 0 10 0 10 0 10 0 10	% 1st Hair: 3-10         30.0%           % 1st Hair: 7-11         63.6% <b>ntucky 83 • 11-2, 1-0</b> Player           Marcus Lee         Alex Poythress           Ulis, Tyler         Isaiah Briscoe           Jamal Murray         Labissiere, Skal           Matthews, Charles         Isaac Humphries           Dornique Hawkins         Derek Willis           Totals         Totals           % 1st Hair: 17-33         51.5%	2nd 2nd 1 1 9 9 9 9 9 9 9 9 9 9 9 9 9 9 9 9 9	I half: 0 half: 11 FG-FGA 6-9 2-5 8-13 2-8 7-17 4-7 1-1 0-1 0-1 3-4 33-66 half: 16 half: 16 half: 16 half: 17 total half: 17 total 16 half: 11	-4 0.0 -15 73.3 3-Ptr FG-FGA 0-0 0-1 1-6 0-2 4-12 0-0 0-0 0-1 2-3 7-25 -3 348.5 -14 28.6 -3 3.3 ore	%         Gan           FT-FTA         1-5           1-5         2-3           3-4         2-4           0-0         1-2           1-2         0-0           1-2         0-0           0-0	ne: 1 Reb Off 3 3 3 1 2 3 3 1 2 3 3 1 0 0 1 3 20 ne: 3	3-14 8-26 00000 00 0 0 0 0 0 0 0 0 0 0 0 0 0 0	21 69 ds Tot 8 9 3 5 6 3 1 0 0 1 5 41 50 28	.0% .4% .2% PF 2 4 4 3 3 1 5 2 2 2 2 2 2 1 2 5 .0% .0%	TP 13 6 20 6 18 9 3 0 0 0 8	A 0 10 3 3 0 0 0 1 1 1	TO 0 3 1 2 0 0 1 0 2	Blk 2 0 0 0 0 0 0 0 0 0 0 0 0	Stl 0 6 4 1 0 2 0 0 0 0 13	ebour 6,1 28 23 38 39 14 10 200 200
3FG F1 Ke ## 00 22 03 13 23 01 04 15 25 35 F1 04 15 25 35 F1 04 15 25 35 F1 04	% 1st Hair: 3-10         30.0%           % 1st Hair: 7-11         63.6%           htucky 83 • 11-2, 1-0         Player           Marcus Lee         Alex Poythress           Ulis, Tyler         Isaiah Briscoe           Jamal Murray         Labissiere, Skal           Mattuky Bay         Harkeys, Charles           Isaac Humphries         Dominique Hawkins           Derek Willis         Team           Totals         % 1st Hair: 3-11         27.3%           % 1st Hair: 0-17         2.9%           wist Hair: 0-17         5.5%           wist Hair: 0-17         5.0%           wist Hair: 0-17         5.0%           wist Hair: 0-17         5.0%           wist Hair: 0-17         5.0%           wist Hair: 0-17         5.0%	2nd 2nd r r g g g g 2nd 2nd 2nd 2nd 2nd 2nd	I half:         0           I half:         11           Total         FG-FGA           6-9         2-5           8-13         2-8           7-17         4-7           1-1         0-1           0-1         3-4           33-66         I half:         16           I half:         1           Terry Moccky-None         Cky-None	-4 0.0 -15 73.3 3-Ptr FG-FGA 0-0 0-1 1-6 0-2 4-12 0-0 0-0 0-1 2-3 7-25 -33 48.5 14 28.6 -3 33.3 ore	%         Gan           FT-FTA         1-5           1-5         2-3           3-4         2-4           0-0         1-2           1-2         0-0           1-2         0-0           0-0	ne: 1 Reb Off 3 3 1 2 3 3 1 2 3 3 1 2 3 3 1 0 0 1 3 20 ne: 3 ne: 3	3-14 8-26 00000 00 0 0 0 0 0 0 0 0 0 0 0 0 0 0	21 69 ds Tot 8 9 3 5 6 3 1 0 0 1 5 41 50 28	0% 4% 2% PF 2 4 3 3 1 5 5 2 2 2 1 2 2 1 2 5 .0% .0%	TP 13 6 20 6 18 9 3 0 0 0 8 8 3	A 0 10 3 3 0 0 0 1 1 1 18	TO 0 3 3 1 2 0 0 0 1 0 2 12	Blk 2 0 0 0 0 0 0 0 0 0 0 0 0 2	Stil 0 6 4 1 0 2 0 0 0 0 13	ebour 6,1 22 38 39 14 10 200 200 200
3FG F1 00 22 03 13 23 01 04 15 25 35 6 3FG 3FG 7 10 0ffic F1 0ffic Sco	% 1st Hair: 3-10         30.0%           % 1st Hair: 7-11         63.6% <b>ntucky 83 • 11-2, 1-0</b> Player           Player         Alex Poythress           Ulis, Tyler         Isaiah Briscoe           Jamal Murray         Labissiere, Skal           Mattuky Baker, Skal         Matthews, Charles           Isaac Humphries         Dominique HaiwKins           Derek Willis         Totals           % 1st Haif:         17-33         51.5%           % 1st Haif:         9-17         52.9%           ials: Tony Greene, Bryon Jarreniaal fords: Okiss-None, Kendance: 24599         11	2nd 2nd r r g g g g 2nd 2nd 2nd 2nd 2nd 2nd	I half:         0           I half:         11           Total         FG-FGA           6-9         2-5           8-13         2-8           7-17         4-7           1-1         0-1           3-4         3-4           33-66         I half:           I half:         14           I half:         14           Terry Modcky-None         2	-4 0.0 -15 73.3 3-Ptr FG-FGA 0-0 0-1 1-6 0-2 4-12 0-0 0-0 0-1 2-3 7-25 -3 348.5 -14 28.6 -3 3.3 ore	%         Gan           FT-FTA         1-5           1-5         2-3           3-4         2-4           0-0         1-2           1-2         0-0           1-2         0-0           0-0	ne: 1 Reb Off 3 3 1 2 3 3 1 2 3 3 1 2 3 3 1 0 0 1 3 20 ne: 3 ne: 3	3-14 8-26 00000 00 0 0 0 0 0 0 0 0 0 0 0 0 0 0	21 69 ds Tot 8 9 3 5 6 3 1 0 0 1 5 41 50 28 50	.0% .4% .2% PF 2 4 4 3 3 1 5 2 2 2 2 2 2 1 2 5 .0% .0%	TP 13 6 20 6 8 9 3 0 0 8 8 3 0 0 8 8 3	A 0 0 10 3 3 0 0 0 1 1 1 18	TO 0 3 1 2 0 0 1 0 2	Bik 2 0 0 0 0 0 0 0 0 0 0 0 0 2	R Stl 0 0 6 4 1 0 0 6 4 1 0 0 0 0 0 1 3 1 8	Mir 28 38 39 14 10 1 200 200

#### GAME TWELVE #12 KENTUCKY 75, #16 LOUISVILLE 73

Official Basketball Box Score -- Game Totals -- Final Statistics #16/15 Louisville vs Kentucky 12/26/15 12:00 pm at Rupp Arena - Lexington, KY



#16/15 Louisville 73 • 11-2

			Total	3-Ptr		Reb	our	ids							
##	Player		FG-FGA	FG-FGA	FT-FTA	Off I	Def	Tot	PF	TP	А	то	Blk	StI	Min
13	Spalding, Ray	f	1-4	0-0	1-2	3	2	5	1	3	0	3	1	0	23
32	Onuaku, Chinanu	f	4-7	0-0	1-3	6	4	10	2	9	2	3	0	0	26
00	Lee, Damion	g	8-20	2-7	9-10	0	1	1	2	27	0	2	0	1	40
02	Snider, Quentin	g	0-5	0-1	0-0	0	2	2	3	0	1	0	0	1	28
03	Lewis, Trey	g	6-10	2-3	1-1	1	1	2	4	15	1	3	0	2	29
05	Stockman, Matz		1-3	0-0	0-0	3	2	5	3	2	1	1	0	0	6
10	Johnson, Jaylen		3-6	0-0	0-2	2	1	3	2	6	0	1	0	0	17
14	Mahmoud, Anas		0-0	0-0	1-2	1	1	2	2	1	0	0	0	1	8
22	Adel, Deng		1-1	0-0	0-0	0	0	0	0	2	0	0	0	0	2
45	Mitchell, Donovan		3-7	0-3	2-2	2	3	5	2	8	3	1	0	0	21
	Team					3	1	4				1			
	Totals		27-63	4-14	15-22	21	18	39	21	73	8	15	1	5	200
3FC	6 % 1st Half: 12-32 37.5% 6 % 1st Half: 3-7 42.9% 6 % 1st Half: 9-12 75.0%	2nd	i half: 1	-31 48.4 -7 14.3 -10 60.0	3% Gar	ne: 2 ne: 4 ne: 1	1-14	28	.9% .6% .2%						Deadba ebound 3,2
Ke	ntucky 75 • 10-2		<b>.</b>												
			Total	3-Ptr		Reb									
##	Player			FG-FGA						TP	A	10	Blk	Stl	
00	Marcus Lee	f 4-5 0-0			0-0	4	3	7	4	8	0	1	1	1	30
22	Alex Poythress	f	5-7	0-1	4-7	2	4	6	1	14	1	1	3	1	34

00	Marcus Lee	f	4-5	0-0	0-0	4	- 3	/	4	8	0	1	1	- 1	30
22	Alex Poythress	f	5-7	0-1	4-7	2	4	6	1	14	1	1	3	1	34
03	Ulis, Tyler	g	7-12	4-7	3-4	0	1	1	2	21	8	1	1	1	39
04	Matthews, Charles	g	1-3	0-0	0-0	1	1	2	4	2	0	0	0	0	10
23	Jamal Murray	g	3-14	3-8	3-6	1	5	6	3	12	2	7	1	0	34
01	Labissiere, Skal		0-3	0-0	2-2	1	2	3	2	2	0	0	0	1	10
11	Mychal Mulder		0-0	0-0	0-0	0	0	0	0	0	0	0	0	0	1
25	Dominique Hawkins		3-4	3-4	4-6	0	1	1	3	13	1	1	0	0	26
35	Derek Willis		1-4	1-3	0-0	1	1	2	0	3	0	2	0	0	16
	Team					0	1	1				2			
	Totals		24-52	11-23	16-25	10	19	29	19	75	12	15	6	4	200

 FG % 1st Half:
 13-30
 43.3%
 2nd half:
 11-22
 50.0%
 Game:
 24-52
 46.2%

 3FG % 1st Half:
 5-10
 50.0%
 2nd half:
 6-13
 46.2%
 Game:
 11-23
 47.8%

 FT % 1st Half:
 13-19
 68.4%
 2nd half:
 3-6
 50.0%
 Game:
 16-25
 64.0%

Officials: Doug Shows, Pat Adams, Michael Roberts Technical fouls: #16/15 Louisville-TEAM. Kentucky-TEAM. Attendance: 24412

Score by periods	1st	2nd	Total
#16/15 Louisville	36	37	73
Kentucky	44	31	75

Points LOU UK	In Paint 38 24	Off T/O 18 14	2nd Chance 23 11	Fast Break 6 0	Bench 19 18
			- 5 times ged - 3 tir		

Deadball Rebounds

Last FG - LOU 2nd-01:39, UK 2nd-02:47. Largest lead - LOU by 5 1st-06:38, UK by 16 2nd-17:54. LOU led for 06:53. UK led for 30:22. Game was tied for 02:45.

#### **GAME FOURTEEN** LSU 85, #9 KENTUCKY 67





		Total	3-Ptr		Reb	oun	ds							
**	Player	FG-FGA	FG-FGA	FT-FTA	Off I	Def	Tot	PF	TP	Α	то	Blk	Stl	Min
00	Marcus Lee r	0-2	0-0	0-0	0	2	2	5	0	0	2	0	0	5
22	Alex Poythress r	2-3	0-1	0-3	0	4	4	5	4	0	3	0	0	26
03	Tyler Ulis g	7-16	2-6	7-8	1	0	1	1	23	6	2	0	0	40
3	Isaiah Briscoe g	2-6	0-2	1-7	1	5	6	4	5	0	3	1	1	30
3	Jamal Murray g	9-17	2-5	1-1	1	1	2	2	21	1	2	0	1	36
01	Skal Labissiere	1-3	0-0	1-2	1	1	2	2	3	0	1	0	0	16
04	Charles Matthews	0-0	0-0	0-0	1	0	1	1	0	1	1	0	0	- 7
1	Mychal Mulder	1-4	1-2	2-2	3	5	8	0	5	0	0	0	0	14
15	Isaac Humphries	0-2	0-0	0-0	0	1	1	3	0	0	0	0	0	7
85	Derek Willis	2-5	2-4	0-0	2	1	3	2	6	0	0	0	1	19
	Team				1	1	2							
	Totals	24-58	7-20	12-23	11	21	32	25	67	8	14	1	3	200
SFC F1	6 % 1st Half: 3-11 27.3% 2n	d half: 6	-30 50.0 -9 44.4 -9 66.7 3-Ptr	% Gan	ne: 2 ne: 7 ne: 1 Reb	2-20 2-23	35 52	.4% .0% .2%						Deadb ebour 4,1
5 F1	3 % 1st Half: 3-11 27.3% 2n F % 1st Half: 6-14 42.9% 2n U 85 • 9-5 (2-0)	d half: 4 d half: 6 Total	-9 44.4 -9 66.7 3-Ptr	% Gan % Gan	ne: 7 ne: 1 Reb	2-20 2-23	35 52 ds	.0% .2%	трІ	Δ	то	Bik	R	ebour 4,1
3FC F1	<ul> <li>3 % 1st Half: 3-11 27.3% 2n</li> <li>7 % 1st Half: 6-14 42.9% 2n</li> <li>U 85 • 9-5 (2-0)</li> <li>Player</li> </ul>	d half: 4 d half: 6 Total FG-FGA	-9 44.4 -9 66.7 3-Ptr FG-FGA	% Gan % Gan FT-FTA	ne: 7 ne: 1 Reb	2-20 2-23 oun Def	35 52 ds Tot	.0% .2%	TP 14	<u>A</u>		Blk_1	R	ebour 4,1 Mir
3F0 F1	3 % 1st Half: 3-11 27.3% 2n r % 1st Half: 6-14 42.9% 2n U 85 • 9-5 (2-0) Player SIMMONS, Ben r	d half: 4 d half: 6 Total	-9 44.4 -9 66.7 3-Ptr	% Gan % Gan	ne: 7 ne: 1 Reb	2-20 2-23	35 52 ds	.0% .2%	TP 14 15	A 3 1	TO 2 1	Blk 1	R	4,1
3FC F1	3 % 1st Half: 3-11 27.3% 2n 7 % 1st Half: 6-14 42.9% 2n U 85 • 9-5 (2-0) Player SIMMONS, Ben r VICTOR II, Craig r	thalf: 4 thalf: 6 Total FG-FGA 5-5	-9 44.4 -9 66.7 3-Ptr FG-FGA 0-0	% Gan % Gan FT-FTA 4-6	ne: 7 ne: 1 Reb Off 1	7-20 2-23 oun <u>Def</u> 7	35 52 ds <u>Tot</u> 10	.0% .2% PF 2	14	3	2	1	R Stl	4,1 Mir 27 36
3F0 F1 .5 25 32	3 % 1st Half: 3-11 27.3% 2n r % 1st Half: 6-14 42.9% 2n U 85 • 9-5 (2-0) Player SIMMONS, Ben r	Total FG-FGA 5-5 3-11	-9 44.4 -9 66.7 3-Ptr FG-FGA 0-0 0-1	% Gan % Gan <u>FT-FTA</u> 4-6 9-14	Reb Off 3 4	2-20 2-23 oun Def 7 8	35 52 ds Tot 10 12	.0% .2% PF 2 4	14 15	3 1	2 1	1	R Stl 2 1	Mir 27 36
3FC F1 	3 % 151 Half: 3-11 27.3% 2n 7 % 151 Half: 6-14 42.9% 2n U 85 • 9-5 (2-0) Player SIMMONS, Ben r VICTOR II, Craig r BLAKENEY, Antonio g HORNSBY, Keith g	Total FG-FGA 5-5 3-11 3-9	-9 44.4 -9 66.7 FG-FGA 0-0 0-1 0-3	% Gan % Gan FT-FTA 4-6 9-14 0-0	Reb 0ff 1 3 4 0	7-20 2-23 oun <u>Def</u> 7 8 0	35 52 ds Tot 10 12 0	0% 2% PF 2 4 2	14 15 6	3 1 1	2 1 1	1 1 0	R Stl 2 1 0	Mir 21 36 23
25 32 32 32 34	3 % 151 Half: 3-11 27.3% 2n 7 % 151 Half: 6-14 42.9% 2n U 85 • 9-5 (2-0) Player SIMMONS, Ben r VICTOR II, Craig r BLAKENEY, Antonio g HORNSBY, Keith g	Total FG-FGA 5-5 3-11 3-9 3-6	-9 44.4 -9 66.7 FG-FGA 0-0 0-1 0-3 2-3	% Gan % Gan <u>FT-FTA</u> 4-6 9-14 0-0 1-2	Reb 0ff 3 4 0	2-20 2-23 oun <u>Def</u> 7 8 0 4	35 52 ds <u>Tot</u> 10 12 0 4	PF 2 4 2 2	14 15 6 9	3 1 1 2	2 1 1 2	1 1 0 1	R Stl 2 1 0 2	Mir 23 26 23
5 12 12 14 15	3 % 151 Half: 3-11 27.3% 2n 7% 151 Half: 6-14 42.9% 2n U 85 • 9-5 (2-0) Player SIMMONS, Ben r VICTOR II, Craig r BLAKENEY, Antonio g HORNSBY, Keith g UQARTERMAN, Tim g	Total FG-FGA 5-5 3-11 3-9 3-6 9-15	-9 44.4 -9 66.7 <u>FG-FGA</u> 0-0 0-1 0-3 2-3 2-4	% Gan % Gan 4-6 9-14 0-0 1-2 1-2	Reb 0ff 1 3 4 0 6	2-20 2-23 oun Def 7 8 0 4 4	35 52 ds <u>Tot</u> 10 12 0 4 10	PF 2 4 2 2 1	14 15 6 9 21 0	3 1 1 2 7	2 1 1 2 0	1 1 0 1 1	R Stl 2 1 0 2 0	Mir 4,1 21 36 23 28 37 6
SFC FT S 2 2 2 2 2 4 3 5 3 2 12 12 14 13 13	3% ist Halif: 3-11 27.3% 2n % 1st Halif: 6-14 42.9% 2n U 85 • 9-5 (2-0) Player SIMMONS, Ben r VICTOR II, Craig r BLAKENEY, Antonio g HORNSBY, Keith g UUARTERNAN, Tim g SAMPSON, Brandon	Total FG-FGA 5-5 3-11 3-9 3-6 9-15 0-0	-9 44.4 -9 66.7 <u>FG-FGA</u> 0-0 0-1 0-3 2-3 2-4 0-0	% Gan % Gan 4-6 9-14 0-0 1-2 1-2 1-2 0-0	Reb 0ff 1 3 4 0 6 0	7-20 2-23 oun Def 7 8 0 4 4 4 1	35 52 ds Tot 10 12 0 4 10 1 10	PF 2 4 2 2 1 0	14 15 6 9 21 0	3 1 1 2 7 0	2 1 1 2 0 0	1 1 0 1 1 0	R Stl 2 1 0 2 0 0	4,1 Mir 23 36 23 28 31 6
25 22 24 25	3% 1st Half: 3-11 27.3% 2n % 1st Half: 6-14 42.9% 2n U 85 • 9-5 (2-0) Player SIMMONS, Ben r VICTOR II, Craig HORNSBY, Keith GUARTERMAN, Tim SAMPSON, Brandon ROBINSON III, Elbert	Total FG-FGA 5-5 3-11 3-9 3-6 9-15 0-0 0-1	-9 44.4 -9 66.7 FG-FGA 0-0 0-1 0-3 2-3 2-4 0-0 0-0 0-0	% Gan % Gan 4-6 9-14 0-0 1-2 1-2 0-0 0-0 0-0	Reb 0ff 3 4 0 6 0 0 0	7-20 2-23 00un Def 7 8 0 4 4 4 1 0	35 52 ds Tot 10 12 0 4 10 1 0 10	PF 2 4 2 2 1 0 2	14 15 6 9 21 0 0 4 6	3 1 2 7 0 0	2 1 2 0 0 0	1 0 1 1 0 0	R Stl 2 1 0 2 0 0 0	4,1 4,1 23 36 23 28 37 6
5 2 2 2 2 2 3 2 3 3 3 3 3 3 3 3 3 3 3 3	3% 1st Half: 3-11         27.3%         2n           % 1st Half: 3-14         42.9%         2n           U B5 • 9-5 (2-0)         Player           SIMMONS, Ben         r           VICTOR II, Craig         r           BLAKENEY, Antonio         9           HORNSBY, Keith         9           QUARTERMAN, Tim         9           SAMPSON, Brandon         ROBINSON III, Elbert           GRAY, Josh         Elbert	Total FG-FGA 5-5 3-11 3-9 3-6 9-15 0-0 0-1 1-4	-9 44.4 -9 66.7 FG-FGA 0-0 0-1 0-3 2-3 2-4 0-0 0-0 0-0 0-0 0-0	% Gan % Gan 4-6 9-14 0-0 1-2 1-2 1-2 0-0 0-0 2-2	Reb Off 3 4 0 6 0 0 0 0 0 0	7-20 2-23 oun <u>Def</u> 7 8 0 4 4 1 0 0	35 52 ds <u>Tot</u> 10 12 0 4 10 1 0 0 0	PF 2 4 2 1 0 2 1	14 15 6 9 21 0 0 4 6 2	3 1 2 7 0 0 2	2 1 2 0 0 0 2	1 1 1 1 0 0 0	Stl 2 1 0 2 0 0 0 1	Min 4,1 21 36 23 28 31 6 5 5 25
SFC FT S S S S S S S S S S S S S S S S S S	3% 1st Hulf: 3-11 27.3% 2n % 1st Hulf: 3-11 27.3% 2n % 1st Hulf: 6-14 42.9% 2n U 85 • 9-5 (2-0) Player SIMMONS, Ben r VICTOR II, Craig r BLAKENEY, Antonio g HORNSBY, Keith g QUARTERMAN, Tim g SAMPSON, Brandon ROBINSON III, Elbert GRAY, Josh PATTERSON, Jalyn	Total FG-FGA 5-5 3-11 3-9 3-6 9-15 0-0 0-1 1-4 2-5	9 44.4 -9 66.7 3-Ptr FG-FGA 0-0 0-1 0-3 2-3 2-4 0-0 0-0 0-0 0-0 0-0 0-1	% Gan % Gan 4-6 9-14 0-0 1-2 1-2 0-0 0-0 0-0 0-0 2-2 2-4	Reb Off 3 4 0 0 6 0 0 0 2	7-20 2-23 00un Def 7 8 0 4 4 4 1 0 0 1	35 52 ds <u>Tot</u> 10 12 0 4 10 10 10 0 3	PF 2 4 2 1 0 2 1 0 2 1 0	14 15 6 9 21 0 0 4 6 2 8	3 1 2 7 0 0 2 1	2 1 2 0 0 0 2 0	1 0 1 1 0 0 0 0	Stil 2 1 0 2 0 0 0 0 1 1	4,1 4,1 27 36 23 28 37 6 5 5 6 6 5 5 6 6 6 5 6 6 6 6 6 6 6 6
SFC F1 S S S S S S S S S S S S S S S S S S	3% 1st Half: 3-11         27.3%         2n           VB 1st Half: 3-14         42.9%         2n           U BS + 9-5 (2-0)         Player         SIMMONS, Ben         r           VICTOR II, Craig         r         VICTOR II, Craig         r           DARDERS, Kelth         9         QUARTERMAN, Tim         9           SAMPSON, Keith         9         QUARTERMAN, Tim         9           SAMPSON, Jaiyn         BRIDGEWATER, Briandon         RAV, Josh	Total FG-FGA 5-5 3-11 3-9 3-6 9-15 0-0 0-1 1-4 2-5 1-1	9 44.4 -9 66.7 FG-FGA 0-0 0-1 0-3 2-3 2-4 0-0 0-0 0-0 0-0 0-1 0-0	% Gan % Gan 4-6 9-14 0-0 1-2 1-2 0-0 0-0 2-2 2-4 0-0	Reb Off 3 4 0 0 6 0 0 0 2 0	7-20 2-23 00un Def 7 8 0 4 4 4 1 0 0 1 1 0 1	35 52 ds <u>Tot</u> 10 12 0 4 10 10 10 10 10 3 1 3	PF 2 4 2 1 0 2 1 0 0 0	14 15 6 9 21 0 0 4 6 2	3 1 2 7 0 0 2 1 0	2 1 2 0 0 0 2 0 0 0	1 0 1 1 0 0 0 0 0	R Stil 2 1 0 2 0 0 0 0 0 1 1 1 0	ebour 4,1
SFC FT S S S S S S S S S S S S S S S S S S	3% 1st Half: 3-11 27.3% 2n % 1st Half: 3-14 42.9% 2n U BS • 9-5 (2-0) Player SIMMONS, Ben r VICTOR II. Craig r BLAKENEY, Antonio g HORNSEY, Keith g QUARTERMAN, Tim g QUARTERM	d half:         4           d half:         4           Total         FG-FGA           5-5         3-11           3-9         3-6           9-15         0-0           0-1         1-4           2-5         1-1           3-4         0-0	9 44.4 -9 66.7 FG-FGA 0-0 0-1 0-3 2-3 2-4 0-0 0-0 0-0 0-0 0-0 0-1 0-0 2-2 0-0	% Gan % Gan % Gan FT-FTA 4-6 9-14 0-0 1-2 1-2 1-2 0-0 0-0 2-2 2-4 0-0 0-0 0-0 0-0	ne: 1 Reb Off 1 3 4 0 0 6 0 0 0 0 0 2 0 1 0 0 0	7-20 2-23 00un Def 7 8 0 4 4 4 1 0 0 1 1 0 1 3	35 52 ds <u>Tot</u> 10 12 0 4 10 1 0 0 3 1 1 1	PF 2 4 2 2 1 0 2 1 0 0 2 1 0 0 2 1 0 0 1	14 15 6 9 21 0 0 4 6 2 8 0	3 1 2 7 0 0 2 1 0 0 0 0	2 1 2 0 0 2 0 0 0 0 0 0 1	1 1 1 1 0 0 0 0 0 0 0 0 0	R Stl 2 1 0 2 0 0 0 0 0 1 1 0 1 0	4,1 4,1 27 36 23 28 37 6 6 5 5 6 6 5 5 6 6 5 6 6 6 5 6 6 6 7 22 5 7 6 7 6 7 7 7 7 7 7 7 7 7 7 7 7 7 7 7
FC F1 5 2 4 5 5 5 5 5 5 1	3% 1st Half: 3-11 27.3% 2n % 1st Half: 3-14 42.9% 2n U 85 • 9-5 (2-0) Player SIMMONS, Ben r VICTOR II, Craig r BLAKENEY, Antonio g HORNSBY, Keith g QUARTERMAN, Tim g SAMPSON, Keith g QUARTERMAN, Tim g SAMPSON, Srandon ROBINSON III, Elbert GRAY, Josh BRIDGEWATER, Brian EPPS, Aaron MALONE, Barcy	Total FG-FGA 5-5 3-11 3-9 3-6 9-15 0-0 0-1 1-4 2-5 1-1 3-4	9 44.4 -9 66.7 FG-FGA 0-0 0-1 0-3 2-3 2-4 0-0 0-0 0-0 0-0 0-0 0-1 0-0 0-1 0-0 2-2	% Gan % Gan FT-FTA 4-6 9-14 0-0 1-2 1-2 1-2 0-0 0-0 2-2 2-4 0-0 0-0 0-0 0-0	ne: 1 Reb Off 1 3 4 0 0 6 0 0 0 0 0 2 0 1 0 0 0	7-20 2-23 00un Def 7 8 0 4 4 4 1 0 0 1 1 0 1	355 52 ds Tot 10 12 0 4 10 11 0 0 3 1 1 1 1 1	PF 2 4 2 2 1 0 2 1 0 0 2 1 0 0 2 1 0 0 1	14 15 6 9 21 0 0 4 6 2 8	3 1 2 7 0 0 2 1 0 0	2 1 2 0 0 2 0 0 0 0 0 0 0 0 0 0	1 1 1 1 0 0 0 0 0 0 0 0 0	R Stil 2 1 0 2 0 0 0 0 0 1 1 0 1	4,1 4,1 27 36 23 28 37 6 6 5 5 6 6 5 5 6 6 5 6 6 6 5 6 6 6 7 22 5 7 6 7 6 7 7 7 7 7 7 7 7 7 7 7 7 7 7 7
SFG FT S S S S S S S S S S S S S S S S S S	3% 1st Hulf: 3-11 27.3% 2n % 1st Hulf: 3-11 27.3% 2n % 1st Hulf: 6-14 42.9% 2n U 85 • 9-5 (2-0) Player SIMMONS, Ben r VICTOR II, Craig r BLAKENEY, Antonio g HORNSBY, Keith g UUARTERMAN, Tim g SAMPSON, Brandon ROBINSON III, Elbert GRAY, Josh PATTERSON, Jalyn BRIDGEWATER, Brian EPPS, Aaron EPS, Aaron MALONE, Darcy Team Totals	Half:         4           Total         FG-FGA           5-5         3-11           3-9         3-6           9-15         0-0           0-1         1-4           2-5         1-1           3-4         0-0           30-61         30-61	9 44.4 -9 66.7 FG-FGA 0-0 0-1 0-3 2-3 2-4 0-0 0-0 0-0 0-0 0-0 0-1 0-0 2-2 0-0	% Gan % Gan % Gan FT-FTA 4-6 9-14 0-0 1-2 1-2 1-2 0-0 0-0 2-2 2-4 0-0 0-0 0-0 0-0 0-0 19-30	ne: 1 Reb Off 1 3 4 0 0 6 0 0 0 0 0 2 0 1 0 0 0	7-20 2-23 ooun Def 7 8 0 4 4 1 0 0 1 1 0 1 3 30	355 52 ds Tot 10 12 0 4 10 12 0 4 10 1 1 0 3 1 1 1 3 46	PF 2 4 2 2 1 0 2 1 0 0 2 1 0 0 2 1 0 0 1	14 15 6 9 21 0 0 4 6 2 8 0	3 1 2 7 0 0 2 1 0 0 0 0	2 1 2 0 0 2 0 0 0 0 0 0 1	1 0 1 0 0 0 0 0 0 0	R Stil 2 1 0 2 0 0 0 0 0 1 1 1 0 8	4,1 4,1 27 36 23 28 37 6 6 5 5 6 6 5 5 6 6 5 6 6 6 5 6 6 6 7 22 5 7 6 7 6 7 7 7 7 7 7 7 7 7 7 7 7 7 7 7

Officials: Doug Shows, Pat Adams, Joe DeRosa Technical fouls: Kentucky-None. LSU-TEAM.

core by periods	1st	2nd	Total		In	Off	2nd	Fast	
entucky	27	40	67	Points	Paint 24	T/O	Chance 14	Break	E
_SU	37	48	85	UK	24 44	10 22	14	8	



STEALS

Steals per game BLOCKS

Blocks per game

Home games-Avg/Game Neutral site-Avg/Game

ATTENDANČE

Score by Periods

Kentucky

Opponents

# 2015-16 Kentucky Men's Basketball Kentucky Combined Team Statistics (as of Jan 06, 2016) All games



RECORD:	OVERALL	HOME	AWAY	NEUTRAL
ALL GAMES	11-3	9-0	0-2	2-1
CONFERENCE	1-1	1-0	0-1	0-0
NON-CONFERENCE	10-2	8-0	0-1	2-1

					Total		3-Poir	nt	F-Thro	W		Rebou	nds									
##	Player	gp-gs	min	avg	fg-fga	fg%	3fg-fga	3fg%	ft-fta	ft%	off	def	tot	avg	pf	dq	а	to	blk	stl	pts	avg
23	Jamal Murray	14-14	472	33.7	82-198	.414	36-94	.383	39-52	.750	19	43	62	4.4	30	0	38	44	2	14	239	17.1
03	Tyler Ulis	13-13	465	35.8	56-141	.397	19-65	.292	53-61	.869	9	32	41	3.2	16	0	77	26	2	20	184	14.2
13	Isaiah Briscoe	12-11	369	30.8	52-113	.460	4-21	.190	18-51	.353	13	54	67	5.6	35	1	34	29	3	20	126	10.5
22	Alex Poythress	14-7	327	23.4	48-83	.578	1-11	.091	29-47	.617	32	67	99	7.1	50	2	5	12	10	8	126	9.0
01	Skal Labissiere	14-11	277	19.8	45-87	.517	0-0	.000	32-44	.727	18	30	48	3.4	45	3	5	18	23	4	122	8.7
00	Marcus Lee	14-10	310	22.1	52-80	.650	0-0	.000	14-33	.424	44	52	96	6.9	39	3	4	15	26	8	118	8.4
35	Derek Willis	13-1	162	12.5	26-56	.464	13-35	.371	8-8	1.000	11	17	28	2.2	15	1	6	9	4	8	73	5.6
04	Charles Matthews	14-3	197	14.1	16-31	.516	1-4	.250	9-19	.474	14	11	25	1.8	21	0	10	13	1	10	42	3.0
25	Dominique Hawkins	11-0	97	8.8	6-19	.316	4-14	.286	12-17	.706	5	3	8	0.7	13	0	6	3	1	2	28	2.5
15	Isaac Humphries	8-0	76	9.5	6-17	.353	0-0	.000	8-11	.727	6	10	16	2.0	16	0	1	7	5	0	20	2.5
11	Mychal Mulder	10-0	42	4.2	2-8	.250	1-5	.200	2-2	1.000	6	9	15	1.5	1	0	4	0	0	0	7	0.7
10	Jonny David	4-0	5	1.3	0-1	.000	0-1	.000	2-2	1.000	0	0	0	0.0	0	0	0	1	0	0	2	0.5
24	EJ Floreal	1-0	1	1.0	0-0	.000	0-0	.000	0-0	.000	1	0	1	1.0	0	0	0	0	0	0	0	0.0
	Team										21	23	44					5				
	Total	14	2800		391-834	.469	79-250	.316	226-347	.651	199	351	550	39.3	281	10	190	182	77	94	1087	77.6
	Opponents	14	2800		336-823	.408	68-223	.305	201-285	.705	171	294	465	33.2	306	-	126	195	38	81	941	67.2

ORING		CS UK OPP Date Opponent		Score	Att.
	87 941	1087 941 11/13/15 ALBANY	W	78-65	22080
oints per game	7.6 67.2	e 77.6 67.2 11/14/15 NJIT	W	87-57	22671
coring margin	).4 -	+10.4 - 1 11/17/15 vs #5/4 Duke	W	74-63	21461
ELD GOALS-ATT	34 336-823	TT 391-834 336-823 11/20/15 WRIGHT STATE	W	78-63	22563
ield goal pct	.408	.469 .408 11/24/15 BOSTON U.	W	82-62	22623
POINT FG-ATT	50 68-223	79-250 68-223 2 11/27/15 vs USF	W	84-63	10023
-point FG pct	.305		W	75-63	21894
-pt FG made per game	5.6 4.9	er game 5.6 4.9 12/03/15 at UCLA	L	77-87	12202
EE THROWS-ATT	47 201-285	ATT 226-347 201-285 12/9/15 EKU	W	88-67	22544
ree throw pct	.705		W	72-58	23665
-Throws made per game	6.1 14.4	per game 16.1 14.4 3 12/19/15 vs Ohio State	L	67-74	16311
BOUNDS	50 465	550 465 12/26/15 #16/15 LOUISVILLE	W	75-73	24412
ebounds per game	9.3 33.2	ame 39.3 33.2 * 01/02/16 OLE MISS	W	83-61	24399
ebounding margin	6.1 -	rgin +6.1 - * 01/05/16 at LSU	L	67-85	13573
SISTS	90 126	190 126			
ssists per game	3.6 9.0	e 13.6 9.0 * = Conference game			
RNOVERS	82 195		D		
urnovers per game	3.0 13.9			ami	
urnover margin	).9 -				
ssist/turnover ratio		ratio 1.0 0.6	<b>J</b> ·		
ELD GOALS-ATT ield goal pct POINT FG-ATT -point FG pct -pt FG made per game EE THROWS-ATT ree throw pct -Throws made per game BOUNDS ebounds per game ebounding margin SISTS ssists per game RNOVERS urnovers per game urnover margin	$\begin{array}{rrrrrrrrrrrrrrrrrrrrrrrrrrrrrrrrrrrr$	TT391-834336-823 $11/20/15$ WRIGHT STATE.469.408 $11/24/15$ BOSTON U79-250 $68-223$ $2$ $11/27/15$ vs USF.316.305 $11/30/15$ ILLINOIS STATEer game $5.6$ $4.9$ $12/03/15$ at UCLAATT226-347201-285 $12/9/15$ EKU.651.705 $12/12/15$ ARIZONA STATEper game $16.1$ $14.4$ $3$ $12/9/15$ vs Ohio State550 $465$ $12/26/15$ $#16/15$ LOUISVILLEame $39.3$ $33.2$ $\cdot$ $01/02/16$ OLE MISSrgin $+6.1$ - $\cdot$ $01/05/16$ at LSU190126 $*$ = Conference game1821951 = Champions Classic - United Center, Chicagaame13.013.9 $2$ = Hoophall Miami Inivitational - American Airling $0.1$ $+0.9$ - $3$ = CBS Sports Classic - Barclays Center, Broo	W W W L W W U L D D D D D D D D D D D D D D D D D D	78-63 82-62 84-63 75-63 77-87 88-67 72-58 67-74 75-73 83-61 67-85	2 2 1 2 1 2 2 1 2 2

94

6.7

77

5.5

-

1087

941

206851

9-22983

1st 2nd Totals

516 571

433 508

81

5.8

38

2.7

73570

2-12888

3-15932



# 2015-16 Kentucky Men's Basketball Kentucky Season Schedule/Results & Leaders (as of Jan 06, 2016) All games

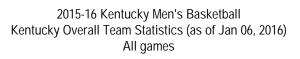


RECORD:	OVERALL	HOME	AWAY	NEUTRAL
ALL GAMES	11-3	9-0	0-2	2-1
CONFERENCE	1-1	1-0	0-1	0-0
NON-CONFERENCE	10-2	8-0	0-1	2-1

Date	Opponent		Score		Att.	High Points	High Rebounds
11/13/15	ALBANY	W	78-65		22080	(19)Jamal Murray	(8)Marcus Lee
11/14/15	NJIT	W	87-57		22671	(26)Labissiere, Skal	(12)Isaiah Briscoe
11/17/15	1vs #5/4 Duke	W	74-63		21461	(18)Tyler Ulis	(10)Marcus Lee
11/20/15	WRIGHT STATE	W	78-63		22563	(21)Ulis, Tyler	(10)Alex Poythress
11/24/15	BOSTON U.	W	82-62		22623	(16)Labissiere, Skal	(10)Alex Poythress
11/27/15	2vs USF	W	84-63		10023	(21)Jamal Murray	(6)Isaiah Briscoe
							(6)Marcus Lee
11/30/15	ILLINOIS STATE	W	75-63		21894	(18)Isaiah Briscoe	(12)Marcus Lee
12/03/15	at UCLA		77-87	L	12202	(20)Isaiah Briscoe	(6)Derek Willis
							(6)Isaac Humphries
12/9/15	EKU	W	88-67		22544	(21)Alex Poythress	(13)Alex Poythress
12/12/15	ARIZONA STATE	W	72-58		23665	(17)Jamal Murray	(7)Marcus Lee
12/19/15	3vs Ohio State		67-74	L	16311	(33)Jamal Murray	(9)Marcus Lee
12/26/15	#16/15 LOUISVILLE	W	75-73		24412	(21)Ulis, Tyler	(7)Marcus Lee
01/02/16	*OLE MISS	W	83-61		24399	(20)Ulis, Tyler	(9)Alex Poythress
01/05/16	*at LSU		67-85	L	13573	(23)Tyler Ulis	(8)Mychal Mulder

\* = Conference game 1 = Champions Classic - United Center, Chicago 2 = Hoophall Miami Inivitational - American Airlines Arena, Miami 3 = CBS Sports Classic - Barclays Center, Brooklyn, N.Y.

Attendance Summary	Games	Attend	Avg/Game
Home	9	206851	22983
Away	2	25775	12888
Neutral	3	47795	15932
Total	14	280421	20030





TEAM STATISTICS			UK	OPP
SCORING			1087	941
Points per game			77.6	67.2
Scoring margin			+10.4	-
FIELD GOALS-ATT			391-834	336-823
Field goal pct			.469	.408
3 POINT FG-ATT			79-250	68-223
3-point FG pct			.316	.305
3-pt FG made per game			5.6	4.9
FREE THROWS-ATT			226-347	201-285
Free throw pct			.651	.705
F-Throws made per game			16.1	14.4
REBOUNDS			550	465
Rebounds per game			39.3	33.2
Rebounding margin			+6.1	-
ASSISTS			190	126
Assists per game			13.6	9.0
TURNOVERS			182	195
Turnovers per game			13.0	13.9
Turnover margin			+0.9	-
Assist/turnover ratio			1.0	0.6
STEALS			94	81
Steals per game			6.7	5.8
BLOCKS			77	38
Blocks per game			5.5	2.7
WINNING STREAK			0	-
Home win streak			9	-
ATTENDANCE			206851	73570
Home games-Avg/Game			9-22983	2-12888
Neutral site-Avg/Game			-	3-15932
Score by Periods	1st	2nd	Totals	
Kentucky	516	571	1087	
Opponents	433	508	941	





# 2015-16 Kentucky Men's Basketball Kentucky Category Leaders (as of Jan 06, 2016) All games



Points	G	Pts	Pts/G
Jamal Murray	14	239	17.1
Tyler Ulis	13	184	14.2
Isaiah Briscoe	12	126	10.5
Alex Poythress	14	126	9.0
Skal Labissiere	14	122	8.7
Marcus Lee	14	118	8.4
Derek Willis	13	73	5.6
Charles Matthews	14	42	3.0
Dominique Hawkins	11	28	2.5
Isaac Humphries	8	20	2.5
Mychal Mulder	10	7	0.7
Jonny David	4	2	0.5
FG Percentage	FG	Att	Pct
Marcus Lee	52	80	.650
Alex Poythress	48	83	.578
Skal Labissiere	45	87	.517
Charles Matthews	16	31	.516
Derek Willis	26	56	.464
Isaiah Briscoe	52	113	.460
Jamal Murray	82	198	.414
Tyler Ulis	56	141	.397
Isaac Humphries	6	17	.353
Dominique Hawkins	6	19	.316
Mychal Mulder	2	8	.250
Jonny David	0	1	.000
3-Point Percentage	3FG	Att	Pct
Jamal Murray	36	94	.383
Derek Willis	13	35	.371
Tyler Ulis	19	65	.292
Dominique Hawkins	4	14	.286
Charles Matthews	1	4	.250
Mychal Mulder	1	5	.200
Isaiah Briscoe	4	21	.190
Alex Poythress	1	11	.091
Jonny David	0	1	.000

Free Throw Percent	FG	Att	Pct
Jonny David	2	2	1.000
Mychal Mulder	2	2	1.000
Derek Willis	8	8	1.000
Tyler Ulis	53	61	.869
Jamal Murray	39	52	.750
Isaac Humphries	8	11	.727
Skal Labissiere	32	44	.727
Dominique Hawkins	12	17	.706
Alex Poythress	29	47	.617
Charles Matthews	9	19	.474
Marcus Lee	14	33	.424
Isaiah Briscoe	18	51	.353

Coordinary Assessment	0	D4-	A
Scoring Average	<u> </u>	<u>Pts</u> 239	<u>Avg/G</u> 17.1
Jamal Murray Tyler Ulis	14	239 184	17.1
Isaiah Briscoe	13	184	14.2
	12	120	9.0
Alex Poythress Skal Labissiere	14 14		9.0 8.7
		122	
Marcus Lee	14 12	118	8.4
Derek Willis	13	73	5.6
Charles Matthews	14	42	3.0
Dominique Hawkins	11	28	2.5
Isaac Humphries	8	20	2.5
Mychal Mulder	10	7	0.7
Jonny David	4	2	0.5
Field Goal Attempts	G	Att	Att/G
Jamal Murray	14	198	14.1
Tyler Ulis	13	141	10.8
Isaiah Briscoe	12	113	9.4
Skal Labissiere	14	87	6.2
Alex Poythress	14	83	5.9
, ,			
Field Goals Made	G	Made	Made/G
Jamal Murray	14	82	5.9
Tyler Ulis	13	56	4.3
Isaiah Briscoe	12	52	4.3
Marcus Lee	14	52	3.7
Alex Poythress	14	48	3.4
3-Point EG Attemnts	G	Δtt	Att/G
3-Point FG Attempts	G 14	Att 94	Att/G
Jamal Murray	14	94	6.7
Jamal Murray Tyler Ulis	14 13	94 65	6.7 5.0
Jamal Murray Tyler Ulis Derek Willis	14 13 13	94 65 35	6.7 5.0 2.7
Jamal Murray Tyler Ulis Derek Willis Isaiah Briscoe	14 13 13 12	94 65 35 21	6.7 5.0 2.7 1.8
Jamal Murray Tyler Ulis Derek Willis	14 13 13	94 65 35	6.7 5.0 2.7
Jamal Murray Tyler Ulis Derek Willis Isaiah Briscoe	14 13 13 12	94 65 35 21	6.7 5.0 2.7 1.8
Jamal Murray Tyler Ulis Derek Willis Isaiah Briscoe Dominique Hawkins	14 13 13 12 11	94 65 35 21 14	6.7 5.0 2.7 1.8 1.3
Jamal Murray Tyler Ulis Derek Willis Isaiah Briscoe Dominique Hawkins <u>3-Point FG Made</u>	14 13 13 12 11 G	94 65 35 21 14 Made	6.7 5.0 2.7 1.8 1.3 Made/G
Jamal Murray Tyler Ulis Derek Willis Isaiah Briscoe Dominique Hawkins <u>3-Point FG Made</u> Jamal Murray	14 13 13 12 11 G 14	94 65 35 21 14 <u>Made</u> 36	6.7 5.0 2.7 1.8 1.3 <u>Made/G</u> 2.6
Jamal Murray Tyler Ulis Derek Willis Isaiah Briscoe Dominique Hawkins <u>3-Point FG Made</u> Jamal Murray Tyler Ulis	14 13 13 12 11 G 14 13	94 65 35 21 14 <u>Made</u> 36 19	6.7 5.0 2.7 1.8 1.3 <u>Made/G</u> 2.6 1.5
Jamal Murray Tyler Ulis Derek Willis Isaiah Briscoe Dominique Hawkins <u>3-Point FG Made</u> Jamal Murray Tyler Ulis Derek Willis	14 13 12 11 <u>G</u> 14 13 13	94 65 35 21 14 <u>Made</u> 36 19 13	6.7 5.0 2.7 1.8 1.3 <u>Made/G</u> 2.6 1.5 1.0
Jamal Murray Tyler Ulis Derek Willis Isaiah Briscoe Dominique Hawkins <u>3-Point FG Made</u> Jamal Murray Tyler Ulis Derek Willis Isaiah Briscoe Dominique Hawkins	14 13 12 11 <u>G</u> 14 13 13 12 11	94 65 35 21 14 <u>Made</u> 36 19 13 4 4	6.7 5.0 2.7 1.8 1.3 <u>Made/G</u> 2.6 1.5 1.0 0.3 0.4
Jamal Murray Tyler Ulis Derek Willis Isaiah Briscoe Dominique Hawkins <u>3-Point FG Made</u> Jamal Murray Tyler Ulis Derek Willis Isaiah Briscoe Dominique Hawkins <u>Free Throw Attempts</u>	14 13 12 11 6 14 13 13 12 11 6	94 65 35 21 14 <u>Made</u> 36 19 13 4 4 4 4	6.7 5.0 2.7 1.8 1.3 <u>Made/G</u> 2.6 1.5 1.0 0.3 0.4 <u>Att/G</u>
Jamal Murray Tyler Ulis Derek Willis Isaiah Briscoe Dominique Hawkins <u>3-Point FG Made</u> Jamal Murray Tyler Ulis Derek Willis Isaiah Briscoe Dominique Hawkins <u>Free Throw Attempts</u> Tyler Ulis	14 13 13 12 11 14 13 13 12 11 11 <b>G</b> 13	94 65 35 21 14 <u>Made</u> 36 19 13 4 4 4 4 51	6.7 5.0 2.7 1.8 1.3 <u>Made/G</u> 2.6 1.5 1.0 0.3 0.4 <u>Att/G</u> 4.7
Jamal Murray Tyler Ulis Derek Willis Isaiah Briscoe Dominique Hawkins <u>3-Point FG Made</u> Jamal Murray Tyler Ulis Derek Willis Isaiah Briscoe Dominique Hawkins <u>Free Throw Attempts</u> Tyler Ulis Jamal Murray	14 13 13 12 11 14 13 13 12 11 11 <b>G</b> 13 14	94 65 35 21 14 <u>Made</u> 36 19 13 4 4 4 4 4 52	6.7 5.0 2.7 1.8 1.3 <u>Made/G</u> 2.6 1.5 1.0 0.3 0.4 <u>Att/G</u> 4.7 3.7
Jamal Murray Tyler Ulis Derek Willis Isaiah Briscoe Dominique Hawkins <u>3-Point FG Made</u> Jamal Murray Tyler Ulis Derek Willis Isaiah Briscoe Dominique Hawkins <u>Free Throw Attempts</u> Tyler Ulis Jamal Murray Isaiah Briscoe	14 13 13 12 11 6 14 13 13 12 11 11 6 13 14 12	94 65 35 21 14 <u>Made</u> 36 19 13 4 4 4 4 4 52 51	6.7 5.0 2.7 1.8 1.3 <u>Made/G</u> 2.6 1.5 1.0 0.3 0.4 <u>Att/G</u> 4.7 3.7 4.3
Jamal Murray Tyler Ulis Derek Willis Isaiah Briscoe Dominique Hawkins <u>3-Point FG Made</u> Jamal Murray Tyler Ulis Derek Willis Isaiah Briscoe Dominique Hawkins <u>Free Throw Attempts</u> Tyler Ulis Jamal Murray Isaiah Briscoe Alex Poythress	14 13 13 12 11 <u>G</u> 14 13 13 12 11 <u>G</u> 13 14 12 14	94 65 35 21 14 <u>Made</u> 36 19 13 4 4 4 4 4 52 51 51 47	6.7 5.0 2.7 1.8 1.3 <u>Made/G</u> 2.6 1.5 1.0 0.3 0.4 <u>Att/G</u> 4.7 3.7 4.3 3.4
Jamal Murray Tyler Ulis Derek Willis Isaiah Briscoe Dominique Hawkins <u>3-Point FG Made</u> Jamal Murray Tyler Ulis Derek Willis Isaiah Briscoe Dominique Hawkins <u>Free Throw Attempts</u> Tyler Ulis Jamal Murray Isaiah Briscoe	14 13 13 12 11 6 14 13 13 12 11 11 6 13 14 12	94 65 35 21 14 <u>Made</u> 36 19 13 4 4 4 4 4 52 51	6.7 5.0 2.7 1.8 1.3 <u>Made/G</u> 2.6 1.5 1.0 0.3 0.4 <u>Att/G</u> 4.7 3.7 4.3
Jamal Murray Tyler Ulis Derek Willis Isaiah Briscoe Dominique Hawkins <u>3-Point FG Made</u> Jamal Murray Tyler Ulis Derek Willis Isaiah Briscoe Dominique Hawkins <u>Free Throw Attempts</u> Tyler Ulis Jamal Murray Isaiah Briscoe Alex Poythress Skal Labissiere	14 13 13 12 11 14 13 13 12 11 6 13 14 12 14 14	94 65 35 21 14 <u>Made</u> 36 19 13 4 4 4 4 4 51 52 51 47 44	6.7 5.0 2.7 1.8 1.3 <u>Made/G</u> 2.6 1.5 1.0 0.3 0.4 <u>Att/G</u> 4.7 3.7 4.3 3.4 3.1
Jamal Murray Tyler Ulis Derek Willis Isaiah Briscoe Dominique Hawkins <u>3-Point FG Made</u> Jamal Murray Tyler Ulis Derek Willis Isaiah Briscoe Dominique Hawkins <u>Free Throw Attempts</u> Tyler Ulis Jamal Murray Isaiah Briscoe Alex Poythress Skal Labissiere <u>Free Throws Made</u>	14 13 13 12 11 14 13 13 12 11 13 14 12 14 14 14 14 G	94 65 35 21 14 <u>Made</u> 36 19 13 4 4 4 4 <u>Att</u> 61 52 51 47 44 <u>Made</u>	6.7 5.0 2.7 1.8 1.3 <u>Made/G</u> 2.6 1.5 1.0 0.3 0.4 <u>Att/G</u> 4.7 3.7 4.3 3.4 3.1 <u>Made/G</u>
Jamal Murray Tyler Ulis Derek Willis Isaiah Briscoe Dominique Hawkins <u>3-Point FG Made</u> Jamal Murray Tyler Ulis Derek Willis Isaiah Briscoe Dominique Hawkins <u>Free Throw Attempts</u> Tyler Ulis Jamal Murray Isaiah Briscoe Alex Poythress Skal Labissiere <u>Free Throws Made</u> Tyler Ulis	14 13 13 12 11 14 13 13 12 11 13 14 12 14 14 14 14 14 13	94 65 35 21 14 <u>Made</u> 36 19 13 4 4 4 4 4 4 52 51 47 44 <u>Made</u> 53	6.7 5.0 2.7 1.8 1.3 <u>Made/G</u> 2.6 1.5 1.0 0.3 0.4 <u>Att/G</u> 4.7 3.7 4.3 3.4 3.1 <u>Made/G</u> 4.1
Jamal Murray Tyler Ulis Derek Willis Isaiah Briscoe Dominique Hawkins 3-Point FG Made Jamal Murray Tyler Ulis Derek Willis Isaiah Briscoe Dominique Hawkins Free Throw Attempts Tyler Ulis Jamal Murray Isaiah Briscoe Alex Poythress Skal Labissiere Free Throws Made Tyler Ulis Jamal Murray	14 13 13 12 11 6 14 13 13 12 11 13 14 12 14 14 14 14 14	94 65 35 21 14 <u>Made</u> 36 19 13 4 4 4 4 4 4 52 51 47 44 4 53 39	6.7 5.0 2.7 1.8 1.3 <u>Made/G</u> 2.6 1.5 1.0 0.3 0.4 <u>Att/G</u> 4.7 3.7 4.3 3.4 3.1 <u>Made/G</u> 4.1 2.8
Jamal Murray Tyler Ulis Derek Willis Isaiah Briscoe Dominique Hawkins <u>3-Point FG Made</u> Jamal Murray Tyler Ulis Derek Willis Isaiah Briscoe Dominique Hawkins <u>Free Throw Attempts</u> Tyler Ulis Jamal Murray Isaiah Briscoe Alex Poythress Skal Labissiere <u>Free Throws Made</u> Tyler Ulis Jamal Murray Skal Labissiere	14 13 13 12 11 6 14 13 13 12 11 13 14 12 14 14 14 14	94 65 35 21 14 <u>Made</u> 36 19 13 4 4 4 4 4 4 51 51 47 44 53 39 32	6.7 5.0 2.7 1.8 1.3 <u>Made/G</u> 2.6 1.5 1.0 0.3 0.4 <u>Att/G</u> 4.7 3.7 4.3 3.4 3.1 <u>Made/G</u> 4.1 2.8 2.3
Jamal Murray Tyler Ulis Derek Willis Isaiah Briscoe Dominique Hawkins 3-Point FG Made Jamal Murray Tyler Ulis Derek Willis Isaiah Briscoe Dominique Hawkins Free Throw Attempts Tyler Ulis Jamal Murray Isaiah Briscoe Alex Poythress Skal Labissiere Free Throws Made Tyler Ulis Jamal Murray	14 13 13 12 11 6 14 13 13 12 11 13 14 12 14 14 14 14 14	94 65 35 21 14 <u>Made</u> 36 19 13 4 4 4 4 4 4 52 51 47 44 4 53 39	6.7 5.0 2.7 1.8 1.3 <u>Made/G</u> 2.6 1.5 1.0 0.3 0.4 <u>Att/G</u> 4.7 3.7 4.3 3.4 3.1 <u>Made/G</u> 4.1 2.8



# 2015-16 Kentucky Men's Basketball Kentucky Category Leaders (as of Jan 06, 2016) All games



Rebounds	G	Reb	Reb/G
Alex Poythress	14	99	7.1
Marcus Lee	14	96	6.9
Isaiah Briscoe	12	67	5.6
Jamal Murray	14	62	4.4
Skal Labissiere	14	48	3.4
Rebound Average	G	Reb	Avg/G
Rebound Average Alex Poythress	G 14	Reb 99	Avg/G 7.1
J			
Alex Poythress	14	99	7.1
Alex Poythress Marcus Lee	14 14	99 96	7.1 6.9
Alex Poythress Marcus Lee Isaiah Briscoe	14 14 12	99 96 67	7.1 6.9 5.6

Offensive Rebounds	G	No.	Avg/G
Marcus Lee	14	44	3.1
Alex Poythress	14	32	2.3
Jamal Murray	14	19	1.4
Skal Labissiere	14	18	1.3
Charles Matthews	14	14	1.0
Defensive Rebounds	G	No.	Avg/G
Alex Poythress	14	67	4.8
Isaiah Briscoe	12	54	4.5
Marcus Lee	14	52	3.7
Jamal Murray	14	43	3.1
Tyler Ulis	13	32	2.5
Fouls	G	No.	Per/G
Alex Poythress	14	50	3.6
Skal Labissiere	14	45	3.2
Marcus Lee	14	39	2.8
Isaiah Briscoe	12	35	2.9
Jamal Murray	14	30	2.1
Foulouts	G	No.	
Marcus Lee	14	3	
Skal Labissiere	14	3	
Alex Poythress	14	2	
Isaiah Briscoe	12	1	
Derek Willis	13	1	

Assists	G	No.	Ast/G
Tyler Ulis	13	77	5.9
Jamal Murray	14	38	2.7
Isaiah Briscoe	12	34	2.8
Charles Matthews	14	10	0.7
Derek Willis	13	6	0.5
Dominique Hawkins	11	6	0.5
Steals	G	No.	StI/G
Isaiah Briscoe	12	20	1.7
Tyler Ulis	13	20	1.5
Jamal Murray	14	14	1.0
Charles Matthews	14	10	0.7
Marcus Lee	14	8	0.6
Derek Willis	13	8	0.6
Alex Poythress	14	8	0.6
Blocked Shots	G	No.	Blk/G
Marcus Lee	14	26	1.9
Skal Labissiere	14	23	1.6
Alex Poythress	14	10	0.7
Isaac Humphries	8	5	0.6
Derek Willis	13	4	0.3
	0		
Minutes	G	No.	Min/G
Jamal Murray	14	472	33.7
Tyler Ulis	13	465	35.8
Isaiah Briscoe	12	369	30.8
Alex Poythress	14	327	23.4
Marcus Lee	14	310	22.1
Turnovers	G	No.	TO/G
Jamal Murray	14	44	3.1
Isaiah Briscoe	14	29	2.4
Tyler Ulis	12	29	2.4
Skal Labissiere	13 14	20 18	2.0 1.3
Marcus Lee	14 14	18	1.3 1.1
Walcus Lee	14	10	1.1



171

Totals

Opponent

-

1.0

0.6

24

1.0

1.0

# 2015-16 Kentucky Men's Basketball Kentucky Overall/Conference Statistics (as of Jan 06, 2016) All games



				~	11.01									<u> </u>						
		min/~	fa0/		erall Sta		ala	otl	hlle	nte/~		minle	£~0/			Statistics	0/-	الم	بالم	nto/-
SUMMARY		min/g	fg% .414	3fg% .383	ft% .750	r/g 4.4	a/g 2.7	stl 14	blk 2		gp-gs 2-2	min/g 37.5	<u>fg%</u> .471	3fg% .353	ft% 1.000	<u>r/g</u> 4.0	<u>a/g</u> 2.0	stl 2	blk 0	
Jamal Murray	14-14	33.7																	-	
Tyler Ulis	13-13	35.8	.397	.292	.869	3.2	5.9	20	2	14.2	2-2	39.0	.517	.250	.833	2.0	8.0	6	0	21.5
Isaiah Briscoe	12-11	30.8	.460	.190	.353	5.6	2.8	20	3	10.5	2-2	32.5	.286	.000	.273	5.5	1.5	5	1	5.5
Alex Poythress	14-7	23.4	.578	.091	.617	7.1	0.4		10	9.0	2-2	24.5	.500	.000	.333	6.5	0.0	0	0	5.0
Skal Labissiere	14-11	19.8	.517	.000	.727	3.4	0.4	4	23	8.7	2-0	15.0	.500	.000	.500	2.5	0.0	0	0	6.0
Marcus Lee	14-10	22.1	.650	.000	.424	6.9	0.3	8	26	8.4	2-2	16.5	.545	.000	.200	5.0	0.0	0	2	6.5
Derek Willis	13-1	12.5	.464	.371	1.000	2.2	0.5	8	4	5.6	2-0	14.0	.556	.571	.000	2.0	0.5	1	0	7.0
Charles Matthews	14-3	14.1	.516	.250	.474	1.8	0.7	10	1	3.0	2-0	8.5	1.000	.000	.500	1.0	0.5	2	0	1.5
Dominique Hawkins	11-0	8.8	.316	.286	.706	0.7	0.5	2	1	2.5	1-0	3.0	.000	.000	.000	0.0	1.0	0	0	0.0
Isaac Humphries	8-0	9.5	.353	.000	.727	2.0	0.1	0	5	2.5	2-0	4.0	.000	.000	.000	0.5	0.0	0	0	0.0
Mychal Mulder	10-0	4.2	.250	.200	1.000	1.5	0.4	0	0	0.7	1-0	14.0	.250	.500	1.000	8.0	0.0	0	0	5.0
Jonny David	4-0	1.3	.000	.000	1.000	0.0	0.0	0	0	0.5										
EJ Floreal	1-0	1.0	.000	.000	.000	1.0	0.0	0	0	0.0										
Totals	14		.469	.316	.651		13.6	94	77	77.6	2		.460	.311	.512	36.5	13.0	16	3	75.0
Opponent	14		.408	.305	.705	33.2	9.0	81	38	67.2	2		.450	.321	.661	36.5	12.0	14	7	73.0
	Overall Statistics													Confe	erence S	Statistics				
SCORING	fg-fga	fg	% 3	fg-fga	3fg%	ft-fta	ft%	, pt	ts	pts/g	fg-fga	3	fg%	3fg-fga	3fg%	ft-fta	a ft	%	pts	pts/g
Jamal Murray	82-198	.4	14	36-94	.383	39-52	.750	23	39	17.1	16-34	ŀ.	471	6-17	.353	1-1	1.00	00	39	19.5
Tyler Ulis	56-141	.39	97	19-65	.292	53-61	.869	18	34	14.2	15-29	) .	517	3-12	.250	10-12	.83	33	43	21.5
Isaiah Briscoe	52-113	.40	60	4-21	.190	18-51	.353	12	26	10.5	4-14		286	0-4	.000	3-11	.27	73	11	5.5
Alex Poythress	48-83	.5	78	1-11	.091	29-47	.617	12	26	9.0	4-8		500	0-2	.000	2-6	5.33	33	10	5.0
Skal Labissiere	45-87	.5	17	0-0	.000	32-44	.727	12	22	8.7	5-10		500	0-0	.000	2-4	.50	00	12	6.0
Marcus Lee	52-80	.65	50	0-0	.000	14-33	.424	11	8	8.4	6-11		545	0-0	.000	1-5	5.20	00	13	6.5
Derek Willis	26-56	.40	64	13-35	.371	8-8	1.000	) 7	13	5.6	5-9		556	4-7	.571	0-0	.00	00	14	7.0
Charles Matthews	16-31	.5	16	1-4	.250	9-19	.474	4	12	3.0	1-1	1	000	0-0	.000	1-2	.50	00	3	1.5
Dominique Hawkins	6-19	.3	16	4-14	.286	12-17	.706	2	28	2.5	0-1		000	0-1	.000	0-0	.00	00	0	0.0
Isaac Humphries	6-17	.35	53	0-0	.000	8-11	.727	2	20	2.5	0-3		000	0-0	.000	0-0	.00	00	0	0.0
Mychal Mulder	2-8	.2	50	1-5	.200	2-2	1.000	)	7	0.7	1-4		250	1-2	.500	2-2	2 1.00	00	5	5.0
Jonny David	0-1	.00	00	0-1	.000	2-2	1.000	)	2	0.5										
EJ Floreal	0-0	.00	00	0-0	.000	0-0	.000	)	0	0.0										
Totals	391-83	4.40	69 7	79-250	.316	226-347	.651	108	37	77.6	57-12	4	460	14-45	.311	22-43	3.51	12	150	75.0
Opponent	336-82	3.40	08 6	58-223	.305	201-285	.705	94	11	67.2	50-11	1 .	450	9-28	.321	37-56	.66	51	146	73.0
				Ov	erall Sta	atistics								Confe	erence S	Statistics				
TOTALS	o-reb	d-reb	total	pt			to	a/t	to	hi pts	o-reb	d-rel	o tota				to	)	a/to	hi pts
Jamal Murray	19	43	62				44	0.		33	4			<u> </u>			4		1.0	21
Tyler Ulis	9	32	41	16			26	3.		23	2		<u>2</u>				5		3.2	23
Isaiah Briscoe	13	54	67	35			20	1.		20	3		- 3 1'				4		0.8	6
Alex Poythress	32	67	99	50			12	0.		20	3						6		0.0	6
Skal Labissiere	18	30	48				12	0.		26	4					-	1		0.0	9
Marcus Lee	44	52	96				15	0.	-	14	3	-	7 10		1	0	1	)	0.0	13
Derek Willis	11	17	28				9	0.		14	3			4 3	; 0		2	,	0.5	8
Charles Matthews	14	11	25				13	0.		14	2			2 3			1		1.0	3
Dominique Hawkins	5	3	25				3	2.		13	0			2 3 D 2			0		0.0	5 0
Isaac Humphries	6	10	0 16				3 7	0.		5	0			1 5			1		0.0	0
			10				0	0.			3			1 5 3 C			0		0.0	5
Mychal Mulder Jonny David	6 0	9 0	0				1	0.		5	3	:	5 (	5 (	0	0	U	,	0.0	С
	0									2										
EJ Floreal Totals	199	<u>0</u> 351	1 550	-			0 182	0.		0	31	4	7	3 50	) 3	26	26		1.0	83
1 UIGIN	199		1111	/01		190	10/		V	00	.51	4.	/ /:	1 30	1 .5	20	/0		1.0	Ö.



# 2015-16 Kentucky Men's Basketball Kentucky Team Game-by-Game (as of Jan 06, 2016) All games



### TEAM STATISTICS

				Total		3-Point	ers	Free thr	ows		Rebou	nds								
Opponent	Date	Score		fg-fga	pct	3fg-fga	pct	ft-fta	pct	off	def	tot	avg	pf	а	t/o	blk	stl	pts	avg
ALBANY	11/13/15	78-65	W	28-50	.560	6-17	.353	16-24	.667	12	22	34	34.0	21	16	20	8	6	78	78.0
NJIT	11/14/15	87-57	W	32-69	.464	5-21	.238	18-24	.750	22	32	54	44.0	18	14	14	9	6	87	82.5
vs #5/4 Duke	11/17/15	74-63	W	30-67	.448	3-10	.300	11-18	.611	17	22	39	42.3	21	15	9	7	9	74	79.7
WRIGHT STATE	11/20/15	78-63	W	25-47	.532	2-10	.200	26-37	.703	7	30	37	41.0	17	9	12	1	5	78	79.2
BOSTON U.	11/24/15	82-62	W	33-64	.516	3-15	.200	13-26	.500	18	27	45	41.8	18	15	12	5	12	82	79.8
vs USF	11/27/15	84-63	W	31-62	.500	6-13	.462	16-19	.842	12	25	37	41.0	17	16	8	5	9	84	80.5
ILLINOIS STATE	11/30/15	75-63	W	22-51	.431	2-12	.167	29-46	.630	12	27	39	40.7	19	8	15	9	6	75	79.7
at UCLA	12/03/15	77-87	L	25-66	.379	8-25	.320	19-25	.760	16	21	37	40.2	27	12	8	2	6	77	79.4
EKU	12/9/15	88-67	W	35-64	.547	4-19	.211	14-20	.700	18	32	50	41.3	17	18	17	9	3	88	80.3
ARIZONA STATE	12/12/15	72-58	W	24-55	.436	6-21	.286	18-26	.692	11	25	36	40.8	20	15	14	8	6	72	79.5
vs Ohio State	12/19/15	67-74	L	25-63	.397	9-19	.474	8-14	.571	13	27	40	40.7	17	14	12	5	6	67	78.4
#16/15 LOUISVILLE	12/26/15	75-73	W	24-52	.462	11-23	.478	16-25	.640	10	19	29	39.8	19	12	15	6	4	75	78.1
OLE MISS	01/02/16	83-61	W	33-66	.500	7-25	.280	10-20	.500	20	21	41	39.8	25	18	12	2	13	83	78.5
at LSU	01/05/16	67-85	L	24-58	.414	7-20	.350	12-23	.522	11	21	32	39.3	25	8	14	1	3	67	77.6
Kentucky		1087		391-834	.469	79-250	.316	226-347	.651	199	351	550	39.3	281	190	182	77	94	1087	77.6
Opponents		941		336-823	.408	68-223	.305	201-285	.705	171	294	465	33.2	306	126	195	38	81	941	67.2

Games played: 14 Points/game: 77.6 FG Pct: 46.9 3FG Pct: 31.6 FT Pct: 65.1 Rebounds/game: 39.3 Assists/game: 13.6 Turnovers/game: 13.0 Assist/turnover ratio: 1.0 Steals/game: 6.7 Blocks/game: 5.5



# 2015-16 Kentucky Men's Basketball Kentucky Opponent Game-by-Game (as of Jan 06, 2016) All games



### **OPPONENT STATISTICS**

				Total		3-Point	ers	Free thr	ows		Rebou	nds								
Opponent	Date	Score		fg-fga	pct	3fg-fga	pct	ft-fta	pct	off	def	tot	avg	pf	а	t/o	blk	stl	pts	avg
ALBANY	11/13/15	78-65	W	25-58	.431	1-14	.071	14-22	.636	13	15	28	28.0	26	4	15	0	9	65	65.0
NJIT	11/14/15	87-57	W	17-55	.309	5-19	.263	18-22	.818	7	16	23	25.5	22	8	14	2	6	57	61.0
vs #5/4 Duke	11/17/15	74-63	W	22-54	.407	5-13	.385	14-23	.609	15	24	39	30.0	20	9	16	8	3	63	61.7
WRIGHT STATE	11/20/15	78-63	W	21-58	.362	6-14	.429	15-17	.882	8	19	27	29.3	33	8	12	1	5	63	62.0
BOSTON U.	11/24/15	82-62	W	20-54	.370	8-24	.333	14-18	.778	8	19	27	28.8	22	9	17	2	6	62	62.0
vs USF	11/27/15	84-63	W	26-56	.464	2-10	.200	9-15	.600	10	21	31	29.2	17	5	14	4	2	63	62.2
ILLINOIS STATE	11/30/15	75-63	W	25-70	.357	5-20	.250	8-10	.800	14	23	37	30.3	32	8	16	2	5	63	62.3
at UCLA	12/03/15	77-87	L	28-53	.528	5-11	.455	26-34	.765	10	28	38	31.3	18	16	10	3	5	87	65.4
EKU	12/9/15	88-67	W	26-65	.400	5-18	.278	10-14	.714	11	14	25	30.6	19	11	13	1	7	67	65.6
ARIZONA STATE	12/12/15	72-58	W	23-62	.371	4-20	.200	8-15	.533	15	21	36	31.1	24	6	17	0	5	58	64.8
vs Ohio State	12/19/15	67-74	L	26-64	.406	9-18	.500	13-17	.765	13	29	42	32.1	16	10	11	7	9	74	65.6
#16/15 LOUISVILLE	12/26/15	75-73	W	27-63	.429	4-14	.286	15-22	.682	21	18	39	32.7	21	8	15	1	5	73	66.2
OLE MISS	01/02/16	83-61	W	20-50	.400	3-14	.214	18-26	.692	10	17	27	32.2	19	7	16	3	6	61	65.8
at LSU	01/05/16	67-85	L	30-61	.492	6-14	.429	19-30	.633	16	30	46	33.2	17	17	9	4	8	85	67.2
Opponents		941		336-823	.408	68-223	.305	201-285	.705	171	294	465	33.2	306	126	195	38	81	941	67.2
Kentucky		1087		391-834	.469	79-250	.316	226-347	.651	199	351	550	39.3	281	190	182	77	94	1087	77.6

Games played: 14 Points/game: 67.2 FG Pct: 40.8 3FG Pct: 30.5 FT Pct: 70.5 Rebounds/game: 33.2 Assists/game: 9.0 Turnovers/game: 13.9 Assist/turnover ratio: 0.6 Steals/game: 5.8 Blocks/game: 2.7



# 2015-16 Kentucky Men's Basketball Kentucky Points-Rebounds-Assists (as of Jan 06, 2016) All games



				00	01	03	04	10	11	13
Opponent	Date	Score		LEE,MARCUS	LABISSIERE	ULIS,TYLER	MATTHEWS,C	DAVID, JONN	MULDER,MYC	BRISCOE,IS
ALBANY	11/13/15	78-65	W	12-8-3	9-5-0	12-4-2	4-2-0	DNP	2-0-0	DNP
NJIT	11/14/15	87-57	W	10-8-0	26-5-0	5-5-5	1-0-2	0-0-0	0-2-1	11-12-2
vs #5/4 Duke	11/17/15	74-63	W	10-10-1	7-4-1	18-4-6	0-0-0	DNP	DNP	12-3-1
WRIGHT STATE	11/20/15	78-63	W	0-7-0	13-3-0	21-2-5	4-1-0	DNP	0-2-1	15-3-2
BOSTON U.	11/24/15	82-62	W	9-2-0	16-7-0	15-6-6	3-7-2	0-0-0	0-0-0	11-7-5
vs USF	11/27/15	84-63	W	4-6-0	17-4-2	8-2-2	11-2-1	2-0-0	0-0-0	6-6-7
ILLINOIS STATE	11/30/15	75-63	W	13-12-0	2-2-0	DNP	5-3-2	DNP	0-0-0	18-7-3
at UCLA	12/03/15	77-87	L	2-2-0	6-1-0	9-2-9	2-3-1	DNP	DNP	20-2-1
EKU	12/9/15	88-67	W	11-8-0	10-4-2	9-4-8	7-2-0	DNP	DNP	10-6-1
ARIZONA STATE	12/12/15	72-58	W	14-7-0	0-0-0	12-5-6	0-1-1	0-0-0	0-2-1	9-4-2
vs Ohio State	12/19/15	67-74	L	12-9-0	2-5-0	11-2-4	0-0-0	DNP	0-1-1	3-6-7
#16/15 LOUISVILLE	12/26/15	75-73	W	8-7-0	2-3-0	21-1-8	2-2-0	DNP	0-0-0	DNP
OLE MISS	01/02/16	83-61	W	13-8-0	9-3-0	20-3-10	3-1-0	DNP	DNP	6-5-3
at LSU	01/05/16	67-85	L	0-2-0	3-2-0	23-1-6	0-1-1	DNP	5-8-0	5-6-0
				15	22	23	24	25	35	
Opponent	Date	Score		15 HUMPHRIES,	22 POYTHRESS,	23 MURRAY,JAM	24 FLOREAL,EJ	25 HAWKINS,DO	35 WILLIS,DER	
Opponent ALBANY	Date 11/13/15	Score 78-65	W							
			W	HUMPHRIES,	POYTHRESS,	MURRAY, JAM	FLOREAL,EJ	HAWKINS,DO	WILLIS,DER	
ALBANY	11/13/15	78-65		HUMPHRIES, 4-2-0 5-3-0 2-3-1	POYTHRESS, 2-3-0	MURRAY,JAM 19-3-8	FLOREAL,EJ DNP DNP DNP	HAWKINS,DO 0-1-0 1-1-1 DNP	WILLIS,DER 14-5-3 11-3-1 0-0-0	
ALBANY NJIT	11/13/15 11/14/15	78-65 87-57	W	HUMPHRIES, 4-2-0 5-3-0	POYTHRESS, 2-3-0 9-7-0	MURRAY,JAM 19-3-8 8-5-2	Floreal,ej DNP DNP	HAWKINS,DO 0-1-0 1-1-1	WILLIS,DER 14-5-3 11-3-1	
ALBANY NJIT vs #5/4 Duke	11/13/15 11/14/15 11/17/15	78-65 87-57 74-63	W W	HUMPHRIES, 4-2-0 5-3-0 2-3-1	POYTHRESS, 2-3-0 9-7-0 9-7-0	MURRAY,JAM 19-3-8 8-5-2 16-5-5	FLOREAL,EJ DNP DNP DNP	HAWKINS,DO 0-1-0 1-1-1 DNP	WILLIS,DER 14-5-3 11-3-1 0-0-0	
ALBANY NJIT vs #5/4 Duke WRIGHT STATE	11/13/15 11/14/15 11/17/15 11/20/15	78-65 87-57 74-63 78-63	W W W	HUMPHRIES, 4-2-0 5-3-0 2-3-1 DNP	POYTHRESS, 2-3-0 9-7-0 9-7-0 10-10-0	MURRAY, JAM 19-3-8 8-5-2 16-5-5 13-6-1	FLOREAL,EJ DNP DNP DNP DNP DNP	HAWKINS,DO 0-1-0 1-1-1 DNP DNP	WILLIS,DER 14-5-3 11-3-1 0-0-0 2-0-0	
ALBANY NJIT vs #5/4 Duke WRIGHT STATE BOSTON U.	11/13/15 11/14/15 11/17/15 11/20/15 11/24/15	78-65 87-57 74-63 78-63 82-62	W W W	HUMPHRIES, 4-2-0 5-3-0 2-3-1 DNP DNP	POYTHRESS, 2-3-0 9-7-0 9-7-0 10-10-0 14-10-0	MURRAY,JAM 19-3-8 8-5-2 16-5-5 13-6-1 12-3-2	FLOREAL,EJ DNP DNP DNP DNP DNP DNP	HAWKINS,DO 0-1-0 1-1-1 DNP DNP 0-0-0	WILLIS,DER 14-5-3 11-3-1 0-0-0 2-0-0 2-2-0	
ALBANY NJIT vs #5/4 Duke WRIGHT STATE BOSTON U. vs USF	11/13/15 11/14/15 11/17/15 11/20/15 11/24/15 11/27/15	78-65 87-57 74-63 78-63 82-62 84-63	W W W W	HUMPHRIES, 4-2-0 5-3-0 2-3-1 DNP DNP 2-0-0	POYTHRESS, 2-3-0 9-7-0 9-7-0 10-10-0 14-10-0 8-5-0	MURRAY,JAM 19-3-8 8-5-2 16-5-5 13-6-1 12-3-2 21-3-3	FLOREAL,EJ DNP DNP DNP DNP DNP DNP DNP	HAWKINS,DO 0-1-0 1-1-1 DNP DNP 0-0-0 3-0-1	WILLIS,DER 14-5-3 11-3-1 0-0-0 2-0-0 2-2-0 2-2-0 2-0-0	
ALBANY NJIT vs #5/4 Duke WRIGHT STATE BOSTON U. vs USF ILLINOIS STATE	11/13/15 11/14/15 11/17/15 11/20/15 11/24/15 11/27/15 11/30/15	78-65 87-57 74-63 78-63 82-62 84-63 75-63	W W W W W	HUMPHRIES, 4-2-0 5-3-0 2-3-1 DNP DNP 2-0-0 DNP	POYTHRESS, 2-3-0 9-7-0 9-7-0 10-10-0 14-10-0 8-5-0 9-7-2	MURRAY,JAM 19-3-8 8-5-2 16-5-5 13-6-1 12-3-2 21-3-3 16-5-1	FLOREAL,EJ DNP DNP DNP DNP DNP DNP DNP DNP	HAWKINS,DO 0-1-0 1-1-1 DNP DNP 0-0-0 3-0-1 7-0-0	WILLIS,DER 14-5-3 11-3-1 0-0-0 2-0-0 2-2-0 2-0-0 5-2-0	
ALBANY NJIT vs #5/4 Duke WRIGHT STATE BOSTON U. vs USF ILLINOIS STATE at UCLA	11/13/15 11/14/15 11/17/15 11/20/15 11/24/15 11/27/15 11/20/15 12/03/15	78-65 87-57 74-63 78-63 82-62 84-63 75-63 77-87	W W W W W	HUMPHRIES, 4-2-0 5-3-0 2-3-1 DNP DNP 2-0-0 DNP 4-6-0	POYTHRESS, 2-3-0 9-7-0 9-7-0 10-10-0 14-10-0 8-5-0 9-7-2 4-5-1	MURRAY,JAM 19-3-8 8-5-2 16-5-5 13-6-1 12-3-2 21-3-3 16-5-1 17-5-0	FLOREAL,EJ DNP DNP DNP DNP DNP DNP DNP DNP DNP	HAWKINS,DO 0-1-0 1-1-1 DNP DNP 0-0-0 3-0-1 7-0-0 2-3-0	WILLIS,DER           14-5-3           11-3-1           0-0-0           2-0-0           2-2-0           2-0-0           5-2-0           11-6-0	
ALBANY NJIT vs #5/4 Duke WRIGHT STATE BOSTON U. vs USF ILLINOIS STATE at UCLA EKU	11/13/15 11/14/15 11/17/15 11/20/15 11/24/15 11/27/15 11/27/15 11/30/15 12/03/15 12/9/15	78-65 87-57 74-63 78-63 82-62 84-63 75-63 77-87 88-67	W W W W W L	HUMPHRIES, 4-2-0 5-3-0 2-3-1 DNP DNP 2-0-0 DNP 4-6-0 DNP	POYTHRESS, 2-3-0 9-7-0 10-10-0 14-10-0 8-5-0 9-7-2 4-5-1 21-13-0	MURRAY,JAM 19-3-8 8-5-2 16-5-5 13-6-1 12-3-2 21-3-3 16-5-1 17-5-0 16-7-4	FLOREAL,EJ DNP DNP DNP DNP DNP DNP DNP DNP DNP DNP	HAWKINS,DO 0-1-0 1-1-1 DNP DNP 0-0-0 3-0-1 7-0-0 2-3-0 2-2-2	WILLIS,DER           14-5-3           11-3-1           0-0-0           2-0-0           2-2-0           2-0-0           5-2-0           11-6-0           2-1-1	
ALBANY NJIT vs #5/4 Duke WRIGHT STATE BOSTON U. vs USF ILLINOIS STATE at UCLA EKU ARIZONA STATE	11/13/15 11/14/15 11/17/15 11/20/15 11/24/15 11/27/15 11/27/15 11/30/15 12/03/15 12/9/15 12/12/15	78-65 87-57 74-63 78-63 82-62 84-63 75-63 77-87 88-67 72-58	W W W W W W L W	HUMPHRIES, 4-2-0 5-3-0 2-3-1 DNP DNP 2-0-0 DNP 4-6-0 DNP 3-1-0	POYTHRESS, 2-3-0 9-7-0 10-10-0 14-10-0 8-5-0 9-7-2 4-5-1 21-13-0 10-6-0	MURRAY,JAM 19-3-8 8-5-2 16-5-5 13-6-1 12-3-2 21-3-3 16-5-1 16-5-1 17-5-0 16-7-4 17-3-5	FLOREAL,EJ DNP DNP DNP DNP DNP DNP DNP DNP DNP DNP	HAWKINS,DO 0-1-0 1-1-1 DNP DNP 0-0-0 3-0-1 7-0-0 2-3-0 2-2-2 0-0-0	WILLIS,DER           14-5-3           11-3-1           0-0-0           2-0-0           2-2-0           2-0-0           5-2-0           11-6-0           2-1-1           7-3-0	
ALBANY NJIT vs #5/4 Duke WRIGHT STATE BOSTON U. vs USF ILLINOIS STATE at UCLA EKU ARIZONA STATE vs Ohio State	11/13/15 11/14/15 11/17/15 11/20/15 11/24/15 11/27/15 11/30/15 12/03/15 12/03/15 12/9/15 12/12/15 12/19/15	78-65 87-57 74-63 78-63 82-62 84-63 75-63 75-63 77-87 88-67 72-58 67-74	W W W W U U W W U	HUMPHRIES, 4-2-0 5-3-0 2-3-1 DNP DNP 2-0-0 DNP 4-6-0 DNP 3-1-0 DNP	POYTHRESS, 2-3-0 9-7-0 10-10-0 14-10-0 8-5-0 9-7-2 4-5-1 21-13-0 10-6-0 6-7-1	MURRAY,JAM 19-3-8 8-5-2 16-5-5 13-6-1 12-3-2 21-3-3 16-5-1 17-5-0 16-7-4 17-3-5 33-3-1	FLOREAL,EJ           DNP	HAWKINS,DO 0-1-0 1-1-1 DNP 0-0-0 3-0-1 7-0-0 2-3-0 2-2-2 0-0-0 0-0-0 0-0-0	WILLIS,DER           14-5-3           11-3-1           0-0-0           2-0-0           2-2-0           2-0-0           5-2-0           11-6-0           2-1-1           7-3-0           DNP	
ALBANY NJIT vs #5/4 Duke WRIGHT STATE BOSTON U. vs USF ILLINOIS STATE at UCLA EKU ARIZONA STATE vs Ohio State #16/15 LOUISVILLE	11/13/15 11/14/15 11/17/15 11/20/15 11/24/15 11/27/15 11/20/15 12/03/15 12/03/15 12/19/15 12/19/15 12/19/15	78-65 87-57 74-63 78-63 82-62 84-63 75-63 77-87 88-63 77-87 88-67 72-58 67-74 75-73	W W W W L W W L W	HUMPHRIES, 4-2-0 5-3-0 2-3-1 DNP 2-0-0 DNP 4-6-0 DNP 4-6-0 DNP 3-1-0 DNP 0DNP 4-0	POYTHRESS,           2-3-0           9-7-0           10-10-0           14-10-0           8-5-0           9-7-2           4-5-1           21-13-0           10-6-0           6-7-1           14-6-1	MURRAY,JAM 19-3-8 8-5-2 16-5-5 13-6-1 12-3-2 21-3-3 16-5-1 17-5-0 16-7-4 17-3-5 33-3-1 22-6-2	FLOREAL,EJ           DNP           DNP <td>HAWKINS,DO 0-1-0 1-1-1 DNP 0-0-0 3-0-1 4-2-3-0 2-2-2 0-0-0 0-0-0 13-1-1</td> <td>WILLIS,DER           14-5-3           11-3-1           0-0-0           2-0-0           2-2-0           2-2-0           11-6-0           2-1-1           7-3-0           DNP           3-2-0</td> <td></td>	HAWKINS,DO 0-1-0 1-1-1 DNP 0-0-0 3-0-1 4-2-3-0 2-2-2 0-0-0 0-0-0 13-1-1	WILLIS,DER           14-5-3           11-3-1           0-0-0           2-0-0           2-2-0           2-2-0           11-6-0           2-1-1           7-3-0           DNP           3-2-0	



# 2015-16 Kentucky Men's Basketball Kentucky Game-by-Game Highs (as of Jan 06, 2016) All games



Oppopopt	Date	Score	Points	Rebounds	Assists	Steals	Blocked shots
Opponent ALBANY	11/13/15	78-65	19-Jamal Murray	8-Marcus Lee	8-Jamal Murray	3-Jamal Murray	4-Skal Labissiere
NJIT			5		2		
	11/14/15	87-57	26-Labissiere, Skal	12-Isaiah Briscoe	5-Ulis, Tyler	2-Isaiah Briscoe	3-Marcus Lee
vs #5/4 Duke	11/17/15	74-63	18-Tyler Ulis	10-Marcus Lee	6-Tyler Ulis	4-Jamal Murray	2-Isaac Humphries Marcus Lee
WRIGHT STATE	11/20/15	78-63	21-Ulis, Tyler	10-Alex Poythress	5-Ulis, Tyler	2-Ulis, Tyler	1-Labissiere, Skal
BOSTON U.	11/24/15	82-62	16-Labissiere, Skal	10-Alex Poythress	6-Ulis, Tyler	3-Ulis, Tyler Isaiah Briscoe	3-Labissiere, Skal
vs USF	11/27/15	84-63	21-Jamal Murray	6-Marcus Lee Isaiah Briscoe	7-Isaiah Briscoe	2-Isaiah Briscoe Tyler Ulis	3-Skal Labissiere
ILLINOIS STATE	11/30/15	75-63	18-Isaiah Briscoe	12-Marcus Lee	3-Isaiah Briscoe	2-Matthews, Charles	2-Marcus Lee Alex Poythress
at UCLA	12/03/15	77-87	20-Isaiah Briscoe	6-Isaac Humphries Derek Willis	9-Ulis, Tyler	2-Jamal Murray Ulis, Tyler	2-Labissiere, Skal
EKU	12/9/15	88-67	21-Alex Poythress	13-Alex Poythress	8-Ulis, Tyler	2-Isaiah Briscoe	5-Marcus Lee
ARIZONA STATE	12/12/15	72-58	17-Jamal Murray	7-Marcus Lee	6-Ulis, Tyler	2-Isaiah Briscoe	5-Marcus Lee
vs Ohio State	12/19/15	67-74	33-Jamal Murray	9-Marcus Lee	7-Isaiah Briscoe	2-Marcus Lee	2-Labissiere, Skal Marcus Lee
#16/15 LOUISVILLE	12/26/15	75-73	21-Ulis, Tyler	7-Marcus Lee	8-Ulis, Tyler	1-Marcus Lee Alex Poythress Labissiere, Skal Ulis, Tyler	3-Alex Poythress
OLE MISS	01/02/16	83-61	20-Ulis, Tyler	9-Alex Poythress	10-Ulis, Tyler	6-Ulis, Tyler	2-Marcus Lee
at LSU	01/05/16	67-85	23-Tyler Ulis	8-Mychal Mulder	6-Tyler Ulis	1-Derek Willis Jamal Murray Isaiah Briscoe	1-Isaiah Briscoe



# 2015-16 Kentucky Men's Basketball Kentucky Team High/Low Analysis (as of Jan 06, 2016) All games



# Kentucky - TEAM GAME HIGHS

POINTS	88		EKU (12/9/15)
	87		NJIT (11/14/15)
	84		vs USF (11/27/15)
	83		OLE MISS (01/02/16)
	82		BOSTON U. (11/24/15)
FIELD GOALS MADE	35		EKU (12/9/15)
	33		OLE MISS (01/02/16)
	33		BOSTON U. (11/24/15)
FIELD GOAL ATTEMPTS	69		NJIT (11/14/15)
	67		vs #5/4 Duke (11/17/15)
FIELD GOAL PERCENTAGE	.560	(28-50)	ALBANY (11/13/15)
	.547	(35-64)	EKU (12/9/15)
3 PT FIELD GOALS MADE	11	. ,	#16/15 LOUISVILLE (12/26/15)
	9		vs Ohio State (12/19/15)
3 PT FG ATTEMPTS	25		OLE MISS (01/02/16)
	25		at UCLA (12/03/15)
3 PT FG PERCENTAGE	.478	(11-23)	#16/15 LOUISVILLE (12/26/15)
	.474	(9-19)	vs Ohio State (12/19/15)
FREE THROWS MADE	29	. ,	ILLINOIS STATE (11/30/15)
	26		WRIGHT STATE (11/20/15)
FREE THROW ATTEMPTS	46		ILLINOIS STATE (11/30/15)
	37		WRIGHT STATE (11/20/15)
FREE THROW PERCENTAGE	.842	(16-19)	vs USF (11/27/15)
	.760	(19-25)	at UCLA (12/03/15)
REBOUNDS	54		NJIT (11/14/15)
	50		EKU (12/9/15)
ASSISTS	18		OLE MISS (01/02/16)
	18		EKU (12/9/15)
STEALS	13		OLE MISS (01/02/16)
	12		BOSTON U. (11/24/15)
BLOCKED SHOTS	9		EKU (12/9/15)
	9		ILLINOIS STATE (11/30/15)
	9		NJIT (11/14/15)
TURNOVERS	20		ALBANY (11/13/15)
	17		EKU (12/9/15)
FOULS	27		at UCLA (12/03/15)
	25		at LSU (01/05/16)
	25		OLE MISS (01/02/16)



# 2015-16 Kentucky Men's Basketball Kentucky High/Low Analysis (as of Jan 06, 2016) All games



# Opponent - GAME HIGHS

POINTS	87		at UCLA (12/03/15)
FOINTS	85		at LSU (01/05/16)
	74		vs Ohio State (12/19/15)
	74		#16/15 LOUISVILLE (12/26/15)
	67		EKU (12/9/15)
FIELD GOALS MADE	30		at LSU (01/05/16)
FIELD GOALS MADE	28		at UCLA (12/03/15)
FIELD GOAL ATTEMPTS	70		ILLINOIS STATE (11/30/15)
FIELD GOAL ATTEMPTS	65		EKU (12/9/15)
FIELD GOAL PERCENTAGE	.528	(28-53)	at UCLA (12/03/15)
FIELD GUAL PERCENTAGE			
	.492 9	(30-61)	at LSU (01/05/16)
3 PT FIELD GOALS MADE			vs Ohio State (12/19/15)
	8		BOSTON U. (11/24/15)
3 PT FG ATTEMPTS	24		BOSTON U. (11/24/15)
	20		ARIZONA STATE (12/12/15)
	20	(0, 1, 0)	ILLINOIS STATE (11/30/15)
3 PT FG PERCENTAGE	.500	(9-18)	vs Ohio State (12/19/15)
	.455	(5-11)	at UCLA (12/03/15)
FREE THROWS MADE	26		at UCLA (12/03/15)
	19		at LSU (01/05/16)
FREE THROW ATTEMPTS	34		at UCLA (12/03/15)
	30		at LSU (01/05/16)
FREE THROW PERCENTAGE	.882	(15-17)	WRIGHT STATE (11/20/15)
	.818	(18-22)	NJIT (11/14/15)
REBOUNDS	46		at LSU (01/05/16)
	42		vs Ohio State (12/19/15)
ASSISTS	17		at LSU (01/05/16)
	16		at UCLA (12/03/15)
STEALS	9		vs Ohio State (12/19/15)
	9		ALBANY (11/13/15)
BLOCKED SHOTS	8		vs #5/4 Duke (11/17/15)
	7		vs Ohio State (12/19/15)
TURNOVERS	17		ARIZONA STATE (12/12/15)
	17		BOSTON U. (11/24/15)
FOULS	33		WRIGHT STATE (11/20/15)
	32		ILLINOIS STATE (11/30/15)



# 2015-16 Kentucky Men's Basketball Kentucky High/Low Analysis (as of Jan 06, 2016) All games



# Kentucky - GAME LOWS

POINTS	67		vs Ohio State (12/19/15)
	67		at LSU (01/05/16)
	72		ARIZONA STATE (12/12/15)
	74		vs #5/4 Duke (11/17/15)
	75		ILLINOIS STATE (11/30/15)
	75		#16/15 LOUISVILLE (12/26/15)
FIELD GOALS MADE	22		ILLINOIS STATE (11/30/15)
	24		ARIZONA STATE (12/12/15)
	24		#16/15 LOUISVILLE (12/26/15)
	24		at LSU (01/05/16)
FIELD GOAL ATTEMPTS	47		WRIGHT STATE (11/20/15)
	50		ALBANY (11/13/15)
FIELD GOAL PERCENTAGE	.379	(25-66)	at UCLA (12/03/15)
	.397	(25-63)	vs Ohio State (12/19/15)
3 PT FIELD GOALS MADE	2		WRIGHT STATE (11/20/15)
	2		ILLINOIS STATE (11/30/15)
3 PT FG ATTEMPTS	10		vs #5/4 Duke (11/17/15)
	10		WRIGHT STATE (11/20/15)
3 PT FG PERCENTAGE	.167	(2-12)	ILLINOIS STATE (11/30/15)
	.200	(2-10)	WRIGHT STATE (11/20/15)
	.200	(3-15)	BOSTON U. (11/24/15)
FREE THROWS MADE	8		vs Ohio State (12/19/15)
	10		OLE MISS (01/02/16)
FREE THROW ATTEMPTS	14		vs Ohio State (12/19/15)
	18		vs #5/4 Duke (11/17/15)
FREE THROW PERCENTAGE	.500	(10-20)	OLE MISS (01/02/16)
	.500	(13-26)	BOSTON U. (11/24/15)
REBOUNDS	29		#16/15 LOUISVILLE (12/26/15)
	32		at LSU (01/05/16)
ASSISTS	8		ILLINOIS STATE (11/30/15)
	8		at LSU (01/05/16)
STEALS	3		EKU (12/9/15)
	3		at LSU (01/05/16)
BLOCKED SHOTS	1		WRIGHT STATE (11/20/15)
	1		at LSU (01/05/16)
TURNOVERS	8		vs USF (11/27/15)
5018.0	8		at UCLA (12/03/15)
FOULS	17		WRIGHT STATE (11/20/15)
	17		vs USF (11/27/15)
	17		EKU (12/9/15)
	17		vs Ohio State (12/19/15)



# 2015-16 Kentucky Men's Basketball Kentucky High/Low Analysis (as of Jan 06, 2016) All games



# Opponent - GAME LOWS

POINTS	57		NJIT (11/14/15)
	58		ARIZONA STATE (12/12/15)
	61		OLE MISS (01/02/16)
	62		BOSTON U. (11/24/15)
	63		vs #5/4 Duke (11/17/15)
	63		WRIGHT STATE (11/20/15)
	63		vs USF (11/27/15)
	63		ILLINOIS STATE (11/30/15)
FIELD GOALS MADE	17		NJIT (11/14/15)
	20		BOSTON U. (11/24/15)
	20		OLE MISS (01/02/16)
FIELD GOAL ATTEMPTS	50		OLE MISS (01/02/16)
	53		at UCLA (12/03/15)
FIELD GOAL PERCENTAGE	.309	(17-55)	NJIT (11/14/15)
	.357	(25-70)	ILLINOIS STATE (11/30/15)
3 PT FIELD GOALS MADE	1	. ,	ALBANY (11/13/15)
	2		vs USF (11/27/15)
3 PT FG ATTEMPTS	10		vs USF (11/27/15)
	11		at UCLA (12/03/15)
3 PT FG PERCENTAGE	.071	(1-14)	ALBANY (11/13/15)
	.200	(2-10)	vs USF (11/27/15)
	.200	(4-20)	ARIZONA STATE (12/12/15)
FREE THROWS MADE	8		ILLINOIS STATE (11/30/15)
	8		ARIZONA STATE (12/12/15)
FREE THROW ATTEMPTS	10		ILLINOIS STATE (11/30/15)
	14		EKU (12/9/15)
FREE THROW PERCENTAGE	.533	(8-15)	ARIZONA STATE (12/12/15)
	.600	(9-15)	vs USF (11/27/15)
REBOUNDS	23		NJIT (11/14/15)
	25		EKU (12/9/15)
ASSISTS	4		ALBANY (11/13/15)
	5		vs USF (11/27/15)
STEALS	2		vs USF (11/27/15)
	3		vs #5/4 Duke (11/17/15)
BLOCKED SHOTS	0		ALBANY (11/13/15)
	0		ARIZONA STATE (12/12/15)
TURNOVERS	9		at LSU (01/05/16)
	10		at UCLA (12/03/15)
FOULS	16		vs Ohio State (12/19/15)
	17		vs USF (11/27/15)
	17		at LSU (01/05/16)



# 2015-16 Kentucky Men's Basketball Kentucky Player High/Low Analysis (as of Jan 06, 2016) All games



# Kentucky - INDIVIDUAL GAME HIGHS

Points	33		lamal Murray vs. Obio Stato (12/10/15)
Points	33 26		Jamal Murray vs Ohio State (12/19/15)
	28		Labissiere, Skal vs NJIT (11/14/15) Tyler Ulis at LSU (01/05/16)
	23		Jamal Murray at LSU (01/05/16)
	21		Ulis, Tyler vs #16/15 Louisville (12/26/15)
	21		-
	21		Alex Poythress vs EKU (12/9/15) Jamal Murray vs USF (11/27/15)
	21		
Field Coole Made			Ulis, Tyler vs Wright State (11/20/15)
Field Goals Made	13		Jamal Murray vs Ohio State (12/19/15)
Field Cool Att	10		Labissiere, Skal vs NJIT (11/14/15)
Field Goal Att.	23		Jamal Murray vs Ohio State (12/19/15)
	17		Jamal Murray at LSU (01/05/16)
	17		Jamal Murray vs Ole Miss (01/02/16)
	17	(5.5)	Jamal Murray vs #5/4 Duke (11/17/15)
FG Pct (min 5 made)	1.000	(5-5)	Marcus Lee vs EKU (12/9/15)
	.875	(7-8)	Alex Poythress vs Boston U. (11/24/15)
3-Point FG Made	7		Jamal Murray vs Ohio State (12/19/15)
	5		Jamal Murray at UCLA (12/03/15)
3-Point FG Att.	12		Jamal Murray vs Ole Miss (01/02/16)
	11		Jamal Murray at UCLA (12/03/15)
3-Pt FG Pct (min 2 made)	1.000	(2-2)	Tyler Ulis vs USF (11/27/15)
	.778	(7-9)	Jamal Murray vs Ohio State (12/19/15)
Free Throws Made	10		Ulis, Tyler vs Wright State (11/20/15)
	10		Jamal Murray vs Wright State (11/20/15)
Free Throw Att.	13		Jamal Murray vs Illinois State (11/30/15)
	12		Ulis, Tyler vs Wright State (11/20/15)
FT Pct (min 3 made)	1.000	(10-10)	Jamal Murray vs Wright State (11/20/15)
	1.000	(6-6)	Ulis, Tyler vs Boston U. (11/24/15)
	1.000	(6-6)	Tyler Ulis vs #5/4 Duke (11/17/15)
	1.000	(6-6)	Labissiere, Skal vs NJIT (11/14/15)
	1.000	(4-4)	Labissiere, Skal vs EKU (12/9/15)
	1.000	(4-4)	Ulis, Tyler at UCLA (12/03/15)
	1.000	(4-4)	Alex Poythress vs Wright State (11/20/15)
	1.000	(4-4)	Derek Willis vs Albany (11/13/15)
	1.000	(4-4)	Isaac Humphries vs Albany (11/13/15)
	1.000	(3-3)	Alex Poythress vs EKU (12/9/15)
	1.000	(3-3)	Jamal Murray vs USF (11/27/15)
Rebounds	13		Alex Poythress vs EKU (12/9/15)
	12		Marcus Lee vs Illinois State (11/30/15)
	12		Isaiah Briscoe vs NJIT (11/14/15)
Assists	10		Ulis, Tyler vs Ole Miss (01/02/16)
	9		Ulis, Tyler at UCLA (12/03/15)
Steals	6		Ulis, Tyler vs Ole Miss (01/02/16)
	4		Isaiah Briscoe vs Ole Miss (01/02/16)
	4		Jamal Murray vs #5/4 Duke (11/17/15)
Blocked Shots	5		Marcus Lee vs Arizona State (12/12/15)
	5		Marcus Lee vs EKU (12/9/15)
Turnovers	7		Jamal Murray vs #16/15 Louisville (12/26/15)
	5		Isaiah Briscoe vs Illinois State (11/30/15)
	5		Jamal Murray vs Wright State (11/20/15)
	5		Jamal Murray vs Albany (11/13/15)
	5		Tyler Ulis vs Albany (11/13/15)
Fouls	5		Alex Poythress at LSU (01/05/16)

	5	Marcus Lee at LSU (01/05/16)
	5	Labissiere, Skal vs Ole Miss (01/02/16)
	5	Marcus Lee vs Ohio State (12/19/15)
	5	Labissiere, Skal vs Arizona State (12/12/15)
	5	Alex Poythress at UCLA (12/03/15)
	5	Derek Willis at UCLA (12/03/15)
	5	Isaiah Briscoe vs Illinois State (11/30/15)
	5	Marcus Lee vs #5/4 Duke (11/17/15)
	5	Skal Labissiere vs #5/4 Duke (11/17/15)
Minutes	40	Tyler Ulis at LSU (01/05/16)
	40	Ulis, Tyler vs Arizona State (12/12/15)
	40	Tyler Ülis vs #5/4 Duke (11/17/15)
	39	Jamal Murray vs Ole Miss (01/02/16)
	39	Ulis, Tyler vs #16/15 Louisville (12/26/15)
	39	Ulis, Tyler vs Ohio State (12/19/15)
	39	Ulis, Tyler vs EKU (12/9/15)



# 2015-16 Kentucky Men's Basketball Kentucky Opponent High/Low Analysis (as of Jan 06, 2016) All games



# OPPONENT INDIVIDUAL GAME HIGHS

Points	27		Lee, Damion vs #16/15 Louisville (12/26/15)
	23		Moody, Stefan vs Ole Miss (01/02/16)
	22		Akoon-Purcell,DeVaug vs Illinois State (11/30/15)
	21		QUARTERMAN, Tim at LSU (01/05/16)
	21		Welsh, Thomas at UCLA (12/03/15)
Field Goals Made	9		QUARTERMAN, Tim at LSU (01/05/16)
	9		Hawkins, Javontae vs EKU (12/9/15)
	9		Akoon-Purcell, DeVaug vs Illinois State (11/30/15)
Field Goal Att.	20		Lee, Damion vs #16/15 Louisville (12/26/15)
	20		Akoon-Purcell,DeVaug vs Illinois State (11/30/15)
FG Pct (min 5 made)	1.000	(5-5)	SIMMONS, Ben at LSU (01/05/16)
	.875	(7-8)	Amile Jefferson vs #5/4 Duke (11/17/15)
3-Point FG Made	4		Lynn, Damon vs NJIT (11/14/15)
	3		Papale, John vs Boston U. (11/24/15)
	3		Benzinger, Grant vs Wright State (11/20/15)
	3		Matt Jones vs #5/4 Duke (11/17/15)
3-Point FG Att.	10		Papale, John vs Boston U. (11/24/15)
	9		Mosely, Cheddi vs Boston U. (11/24/15)
	9		Lynn, Damon vs NJIT (11/14/15)
3-Pt FG Pct (min 2 made)	1.000	(2-2)	EPPS, Aaron at LSU (01/05/16)
	1.000	(2-2)	Holiday, Aaron at UCLA (12/03/15)
Free Throws Made	9		VICTOR II, Craig at LSU (01/05/16)
	9		Moody, Stefan vs Ole Miss (01/02/16)
	9		Lee, Damion vs #16/15 Louisville (12/26/15)
Free Throw Att.	14		VICTOR II, Craig at LSU (01/05/16)
	10		Lee, Damion vs #16/15 Louisville (12/26/15)
FT Pct (min 3 made)	1.000	(9-9)	Moody, Stefan vs Ole Miss (01/02/16)
	1.000	(5-5)	Reischel, Jarelle vs EKU (12/9/15)
	1.000	(4-4)	Loving, Marc vs Ohio State (12/19/15)
	1.000	(4-4)	McIntosh, MiKyle vs Illinois State (11/30/15)
	1.000	(4-4)	Mosely, Cheddi vs Boston U. (11/24/15)
	1.000	(4-4)	Coleman, Tim vs NJIT (11/14/15)
	1.000	(4-4)	Andrews, Jamir vs Albany (11/13/15)
	1.000	(3-3)	Bolden, Jonah at UCLA (12/03/15)
Rebounds	15		Amile Jefferson vs #5/4 Duke (11/17/15)
0	12		VICTOR II, Craig at LSU (01/05/16)
Assists	7		QUARTERMAN, Tim at LSU (01/05/16)
Charle	7		Holiday, Aaron at UCLA (12/03/15)
Steals	4		Coleman, Tim vs NJIT (11/14/15) Rowley, Mike vs Albany (11/13/15)
Blocked Shots	4		
BIOCKEU SHOLS	6		Marshall Plumlee vs #5/4 Duke (11/17/15)
Turnovoro	5		Thompson, Trevor vs Ohio State (12/19/15)
Turnovers	8		Foreman, Kyle vs Boston U. (11/24/15) PETERS, Roddy vs USF (11/27/15)
Fouls	6 5		Griffin, Roland vs Illinois State (11/20/15)
	5		Lee, Paris vs Illinois State (11/30/15)
	5		Havener, Nick vs Boston U. (11/24/15)
	5		Karena, Michael vs Wright State (11/20/15)
	5		Thomasson, Joe vs Wright State (11/20/15)
	5		Rowley, Mike vs Albany (11/13/15)
	0		



# 2015-16 Kentucky Men's Basketball Kentucky Team Game-by-Game Comparison (as of Jan 06, 2016) All games



Opponent	1st 2nd	Score	Mar	Total FG	FG Pct	3-Pointers	3FG Pct	Free Throws	FT Pct	Rebou	unds	Assist	T/Over	Block	Steal	Fouls
ALBANY	38/27 40/3	8 78-65	+13	28-50/25-58	.560/.431	6-17/1-14	.353/.071	16-24/14-22	.667/.636	34/28	+6	16/4	20/15	8/0	6/9	21/26
NJIT	36/28 51/2	87-57	+30	32-69/17-55	.464/.309	5-21/5-19	.238/.263	18-24/18-22	.750/.818	54/23	+31	14/8	14/14	9/2	6/6	18/22
#5/4 Duke	37/31 37/3	2 74-63	+11	30-67/22-54	.448/.407	3-10/5-13	.300/.385	11-18/14-23	.611/.609	39/39	-	15/9	9/16	7/8	9/3	21/20
WRIGHT STATE	39/26 39/3	78-63	+15	25-47/21-58	.532/.362	2-10/6-14	.200/.429	26-37/15-17	.703/.882	37/27	+10	9/8	12/12	1/1	5/5	17/33
BOSTON U.	40/33 42/2	82-62	+20	33-64/20-54	.516/.370	3-15/8-24	.200/.333	13-26/14-18	.500/.778	45/27	+18	15/9	12/17	5/2	12/6	18/22
USF	42/21 42/4	84-63	+21	31-62/26-56	.500/.464	6-13/2-10	.462/.200	16-19/9-15	.842/.600	37/31	+6	16/5	8/14	5/4	9/2	17/17
ILLINOIS STATE	31/31 44/3	2 75-63	+12	22-51/25-70	.431/.357	2-12/5-20	.167/.250	29-46/8-10	.630/.800	39/37	+2	8/8	15/16	9/2	6/5	19/32
UCLA	29/37 48/5	) 77-87	(10)	25-66/28-53	.379/.528	8-25/5-11	.320/.455	19-25/26-34	.760/.765	37/38	(1)	12/16	8/10	2/3	6/5	27/18
EKU	50/36 38/3	88-67	+21	35-64/26-65	.547/.400	4-19/5-18	.211/.278	14-20/10-14	.700/.714	50/25	+25	18/11	17/13	9/1	3/7	17/19
ARIZONA STATE	32/31 40/2	72-58	+14	24-55/23-62	.436/.371	6-21/4-20	.286/.200	18-26/8-15	.692/.533	36/36	-	15/6	14/17	8/0	6/5	20/24
Ohio State	25/37 42/3	67-74	(7)	25-63/26-64	.397/.406	9-19/9-18	.474/.500	8-14/13-17	.571/.765	40/42	(2)	14/10	12/11	5/7	6/9	17/16
#16/15 LOUISVILLE	44/36 31/3	75-73	+2	24-52/27-63	.462/.429	11-23/4-14	.478/.286	16-25/15-22	.640/.682	29/39	(10)	12/8	15/15	6/1	4/5	19/21
OLE MISS	46/22 37/3	83-61	+22	33-66/20-50	.500/.400	7-25/3-14	.280/.214	10-20/18-26	.500/.692	41/27	+14	18/7	12/16	2/3	13/6	25/19
LSU	27/37 40/4	67-85	(18)	24-58/30-61	.414/.492	7-20/6-14	.350/.429	12-23/19-30	.522/.633	32/46	(14)	8/17	14/9	1/4	3/8	25/17

Note: Game totals are displayed in the format TEAM/OPPONENT for each category