ALABAMA CRIMSON TIDE BASKETBALL



2015-16 GAME NOTES 19 NCAA APPEARANCES | 13 COMBINED SEC TITLES | 2ND IN SEC HISTORY IN TOTAL LEAGUE WINS

2015-16 SCHEDULE/RESULTS

Opponent		TV	Time/Result
No	vember		
6	TREVECCA NAZARENE (EXH)		W, 87-65
13	KENNESAW STATE	SECN+	W, 77-64
17	at Dayton+	ESPN	L, 48-80
	TOTAL STATE TO A DUTINE	07.017	

L, 48-80 20 LOUISIANA-LAFAYETTE W. 105-93 SECN+ L, 45-64 vs. No. 23 Xavier# ESPN2 26 27 vs. No. 20 Wichita State# ESPN3 W<u>, 64-60</u> 29 vs. No. 17 Notre Dame# ESPNU W, 74-73

December

4	at Southern Miss	Fox Sports 1	W, 58-55
13	at Clemson	ESPNU	W, 51-50
16	WINTHROP	SEC Network	W, 72-60
21	OREGON^	ESPNU	L, 68-72
29	JACKSONVILLE STATE	SECN+	W, 67-59 (ot)

January

,	uur y		
2	NORFOLK STATE	SEC Network	W, 68-49
7	at Ole Miss*	ESPNU	L, 66-74
9	No. 9 KENTUCKY*	SEC Network	L, 61-77
13	No. 19 SOUTH CAROLINA*	SEC Network	W, 73-50
16	at Vanderbilt*	SEC Network	L, 63-71
19	at Auburn*	SEC Network	L, 77-83
23	LSU*	ESPNU	L, 72-70
26	TENNESSEE*	SEC Network	W, 63-57
30	at South Carolina*	SEC Network	L, 64-78

February

2	at Mississippi State*	SEC Network	W, 82-80 (ot)
6	MISSOURI*	SEC Network	W, 80-71
10	No. 15 TEXAS A&M*	SEC Network	W, 63-62
13	at Florida*	SEC Network	W, 61-55
17	at LSU*	SEC Network	W, 76-69
20	MISSISSIPPI STATE*	SEC Network	L, 61-67
23	at No. 16 Kentucky*	ESPN	6 p.m.
27	AUBURN*	SEC Network	4 p.m.

March

2	ARKANSAS*	SEC Network	8 p.m.
5	at Georgia*	ESPN2	3 p.m.
9-1	3 at SEC Tournament%	TBD	TBD

+ ESPN College Hoops Tip-Off Marathon

2015 Advocare Invitational (Orlando, Fla.)

^ Game played at Legacy Arena (Birmingham, Ala.)
 % SEC Tournament (Nashville, Tenn.)

* SEC Tourna * SEC game

BOLD indicates home game

All times listed as Central and subject to change

FOLLOW US

Follow Alabama men's basketball on social media sites listed below for up-to-date news, exclusive content and more.



FOLLOW US ON TWITTER AND Instagram @Alabamambb



LIKE US ON FACEBOOK AT Alabamambb

GAME 27: ALABAMA AT NO. 16/14 KENTUCKY FEB. 23, 2016 | 7 P.M. ET | LEXINGTON, KY. | RUPP ARENA (23,000)

TV: ESPN (PBP: BRAD NESSLER, ANALYST: SEAN FARNHAM, SIDELINE: SHANNON SPAKE)

RADIO: CTSN (PBP: CHRIS STEWART, ANALAYST: BRYAN PASSINK) | SIRIUS/XM CHANNEL: 81/81



ALABAMA CRIMSON TIDE

2015-16 Record:	16-10
2015-16 SEC Record:	7-7
Leading Scorer:	Obasohan (16.9)
Leading Rebounder:	Taylor (5.2)
Leading in Assists:	Coleman (3.4)
Head Coach:	Avery Johnson
At Alabama (Years):	16-10 (1st)
College Career Record (Year	rs): 16-10 (1st)
Career Record (Years):	270-196 (8th)*
*includes NBA career record o	f 254-186



KENTUCKY wildcats

2015-16 Record:	20-7
2015-16 SEC Record:	10-4
Leading Scorer:	Murray (19.3)
Leading Rebounder:	Poythress (6.6)
Leading in Assists:	Ulis (6.9)
Head Coach:	John Calipari
At Kentucky (Years):	210-45 (7th)
Career Record (Years):	655-185 (24th)

INSIDE THE SERIES

Overall: Kentucky leads, 106-37

In Tuscaloosa: 23-30 | In Lexington: 55-10 | At Neutral Sites: 5-23 | Current Streak: Kentucky W3 Last Meeting: Kentucky 77, Alabama 61 (Jan. 9, 2016 in Tuscaloosa, Ala.)

Series Notes: Tuesday's contest between Alabama and Kentucky will mark the 144th meeting between the two programs – the sixth-most games UA has played against any single opponent.

OPENING TIP

➤ Alabama will travel to Lexington, Ky., to take on the No. 16/14 Kentucky Wildcats on Tuesday night at 6 p.m. CT (7 p.m. ET). It will mark the second contest between the two teams this season as Kentucky defeated Alabama, 77-61, back on Jan. 9 in Tuscaloosa, Ala.

▶ Tuesday's game will air on ESPN as Brad Nessler (play-by-play), Sean Farnham (analyst) and Shannon Spake (sideline) will be on the call. The contest will also be available via the Crimson Tide Sports Network, with Chris Stewart and Bryan Passink calling all the action. Fans will be able to follow along on gametracker (accessed through RollTide.com), and game updates will be available on Twitter via @AlabamaMBB.

✤ Senior guard Retin Obasohan has been making his case for first team all-conference honors. Against league competition, Obasohan is averaging 19.9 points, 5.0 rebounds, 3.4 assists and 1.5 steals per game, while shooting 49.2 percent from the floor and 37.0 percent from beyond the arc through 14 league games, He enters the Kentucky contest ranking fourth in scoring average, fifth in field goal percentage and tied for sixth in steals per game. Moreover, he has nine games of 20 or more points vs. SEC teams and has scored in double figures in all but one game in conference play.

➤ Alabama comes into its game at Kentucky with an RPI of No. 41 and a strength of schedule of No. 23 in the nation, according to ESPN.com (through games of Feb. 21). The Tide's RPI ranks fifth-best in the SEC, while its SOS is third-best in the league. Alabama shares the SEC lead with 5 wins vs. the RPI top 50 (5-5).

▶ Alabama owns a record of 4-2 against top-25 teams this season. The Tide defeated then-No. 20 Wichita State (64-60) on Nov. 27, then-No. 17 Notre Dame (74-73) on Nov. 29, then-No. 19 South Carolina (73-50) on Jan. 13 and then-No. 15 Texas A&M (63-62) on Feb. 10. The four top-25 victories leads the SEC.

➤ The Tide currently ranks first in the SEC wins vs. top-25 ranked teams (4), tied for first the SEC in RPI top-50 wins (5), third in the league in strength of schedule (23) and fifth in RPI (41).

➤ The Tide will begin a two-game homestand when it takes on the Auburn Tigers on Saturday, Feb. 27, at 4 p.m. on SEC Network. It will mark the second meeting this season between the two teams as the Tigers took an 83-77 victory back on Jan. 19 in Auburn, Ala.



SEC •	ALL • 16-1 7-7 10 • 6-4	10 HOME • 9-4 AWAY • 5-5 NEUTRAL • 2-1	PREVIOUS GAME'S HIGHLIGHTED IN SI		
1		RILEY NORRIS G/F • 6-7 • 203 • So. • Albertville, Ala. PPG RPG 3FG% APG SPG MPG 8.1 5.1 .402 0.6 0.9 28.4	LAST GAME: 4 rebs vs. Mississippi State NOTE: Leads team in 3FG% career high 27 pts & tied school record with 8 treys in win over South Carolina leads team with 2 double-doubles (Jax State - 10 pts/11 rebs & LSU - 10 pts/10 rebs) career high 16 boards at LSU avg. 10.4 ppg & 6.5 rpg in SEC play has 11 double-digit gms.	SEASON HIGHS Pts: 27 vs. South Carolina, 1/13/16 Reb: 16 at LSU, 2/17/16 Ast: 2 (3x), at Florida, 2/13/16 Stl: 2 (3x), vs. Texas A&M, 2/10/16	
2		LAWSON SCHAFFER G • 5-11 • 160 • Fr. • Cullman, Ala. PPG RPG APG SPG BPG MPG 0.7 0.0 0.1 0.1 0.0 2.4	LAST GAME: DNP vs. Mississippi State NOTE: A preferred walk-on scored first collegiate points on a 3-pointer vs. No. 9 Kentucky also hit a 3 vs. South Carolina 2 pts in 6 mins vs. Mizzou 6A Player of the Year ASWA 2015 boys "Super 5" team averaged 21.4 points, and 7.7 assists a game.	SEASON HIGHS Pts: 3 (2x), vs. S. Carolina, 1/13/16 Ast: 1 at Vanderbilt, 1/16/16 Stl: 1 vs. Norfolk State, 1/2/16	
3		MICHAEL KESSENS F • 6-9 • 228 • Jr. • Nyon, Switzerland PPG RPG FG% SPG BPG MPG 3.9 3.6 .597 0.5 0.4 17.0	LAST GAME: 2 rebs, 1 blk vs. Mississippi State NOTE: Third on team in FG%, making 40-of-67 shots on the year had season-high 10 pts along with 7 rebs at Ole Miss scored 8 pts & season-high 9 rebs vs. Notre Dame had 9 pts & 5 rebs vs. Jacksonville State.	SEASON HIGHS Pts: 10 at Ole Miss, 1/7/16 Reb: 9 (2x) vs. Norfolk State, 1/2/16 Ast: 2 (2x) vs. Missouri, 2/6/16	
4		ARTHUR EDWARDS G • 6-6 • 217 • Gr. • Washington, D.C. PPG RPG 3FG% APG SPG MPG 9.5 4.0 .387 1.4 0.7 28.4	LAST GAME: 5 pts, 7 rebs vs. Mississippi State NOTE: Ranks 2nd on team & 8th in SEC in 3-pt FG% 3rd on team in rpg & ppg scored a career-high 17 three times (at Southern Miss, at Ole Miss & vs. LSU) had a 15 pts vs. Notre Dame had 16 pts vs. Jax State 2nd on team with 14 double-digit scoring games graduate transfer (New Mexico).	SEASON HIGHS Pts: 17 (3x), vs. LSU, 1/23/16 Reb: 7 vs. Mississippi State, 2/20/16 Ast: 4 vs. South Carolina, 1/13/16 Blk: 2 at Mississippi State, 2/2/16	
5		JUSTIN COLEMAN G • 5-10 • 168 • So. • Birmingham, Ala. PPG RPG APG SPG 3FG% MPG 8.0 2.2 3.4 0.7 .272 26.0	LAST GAME: 1 pt, 3 asts, 2 rebs, 2 stls vs. Mississippi State NOTE: Leads team in assists & FT% (.889), 3rd in stls ranks fifth in the SEC and eighth in the nation in FT% ca- reer-high 24 along with 6 assists vs. Oregon had 21 pts at LSU 18 pts & career high 8 asts vs. Louisiana has led UA in assists 14 times this season named to SEC First Year Academic Honor Roll in 2014-15.	SEASON HIGHS Pts: 24 vs. Oregon, 12/21/15 Reb: 5 at Clemson, 12/13/15 Ast: 8 vs. Louisiana, 11/20/15 Stl: 3 vs. Louisiana, 11/20/15	
10		JIMMIE TAYLOR F • 6-10 • 248 • Jr. • Greensboro, Ala. PPG RPG FG% APG BPG MPG 5.9 5.2 .625 0.4 1.9 22.2	LAST GAME: 8 pts, 5 rebs, 2 stls, 1 blk vs. Mississippi State NOTE: 92 consecutive games played & 66 consecutive starts tops team in rebounds & blocks ranks 4th in SEC in blocks per game season highs of 14 pts & 11 rebs vs. Win- throp 13 pts, 6 rebs & season-high 5 blks vs. Jax State 11 rebs & 5 blks at Florida named SEC Academic Honor Roll.	SEASON HIGHS Pts: 14 vs. Winthrop, 12/16/15 Reb: 11 vs. Winthrop, 12/16/15 Blk: 5 (2x), at Florida, 2/13/16	
11		SHANNON HALE F • 6-8 • 233 • Jr. • Johnson City, Tenn. PPG RPG 3FG% APG SPG MPG 11.2 3.1 .302 0.6 0.5 25.4	LAST GAME: 22 pts, 5 rebs vs. Mississippi State NOTE: Has missed five games this season 2nd on team in scoring and 3rd in FT% (.776) reached double figures in 13 of the 21 games he's played scored a season-high 22 pts vs. Miss. State had 20 pts vs. Wichita State & vs. Tennessee scored 19 pts in win vs. Notre Dame.	SEASON HIGHS Pts: 22 vs. Mississippi State, 2/20/16 Reb: 8 vs. Tennessee, 1/26/16 Ast: 2 (2x) at Auburn, 1/19/16 Blk: 2 vs. Louisiana, 11/20/15	
12		DAZON INGRAM G • 6-5 • 208 • Fr. • Theodore, Ala. PPG RPG APG SPG BPG MPG 7.7 5.9 3.3 1.1 0.4 25.6	LAST GAME: DNP vs. Mississippi State NOTE: Injured left foot on Dec. 8 and is out the remainder of the year led team in rebounds and assists at the time of his injury scored 16 pts in debut – most pts by a freshman in his first game in seven years named 2015 Mr. Basketball in Alabama.	SEASON HIGHS Pts: 16 vs. Kennesaw St, 11/13/15 Reb: 9 vs. Xavier, 11/26/15 Ast: 5 vs. Louisiana, 11/20/15 Stl: 2 (3x), vs. Xavier, 11/26/15	
23		BRANDON AUSTIN G • 6-5 • 197 • Fr. • Montgomery, Ala. PPG RPG APG SPG BPG MPG 1.4 0.9 0.1 0.1 0.1 8.6	LAST GAME: 2 mins vs. Mississippi State NOTE: Had season high 7 pts in win over Winthrop collected 4 pts and 4 rebs at Miss. State named the 6A state tournament MVP and led Carver-Montgomery to the 2015 state championship First Team All-State honoree & ranked No. 2 player in the state of Alabama.	SEASON HIGHS Pts: 7 vs. Winthrop, 12/16/15 Reb: 3 (2x) at Miss. State, 2/2/16 Ast: 1 vs. South Carolina, 1/13/16	
24		CHRISTIAN CLARK F • 6-6 • 210 • So. • Chester, Va. PPG RPG APG SPG BPG MPG 0.0 0.1 0.0 0.0 1.3	- LAST GAME: DNP vs. Mississippi State NOTE: Walked on at Alabama prior to the 2014-15 season and is now eligible to suit up this year earned his spot through walk-on tryouts did not play in any games a year ago and only dressed for the team's final 10 contests.	SEASON HIGHS Pts: Reb: 1 at Dayton, 11/17/15 Ast:	
32		RETIN OBASOHAN G • 6-2 • 210 • Sr. • Antwerp, Belgium PPG RPG 3FG% APG SPG MPG 16.9 4.0 .356 2.8 1.5 32.7	LAST GAME: 22 pts, 6 rebs, 3 asts, 2 stls vs. Mississippi State NOTE: 12 gms of 20 or more pts & 20 double-figure scoring gms 2X SEC POW (12/14 & 2/8) & became first UA player to achieve that feat in same year since 2004-05 (Kennedy Winston) career-high 35 pts at LSU 27 at Auburn had 25 pts & career-high 8 asts at Miss. State had 19 pts & and hit game-winner vs. Notre Dame led UA in scoring 16 gms.	SEASON HIGHS Pts: 35 at LSU, 2/17/16 Reb: 7 (2x), at Florida, 2/13/16 Ast: 8 at Mississippi State, 2/2/16 Stls: 4 vs. Norfolk State, 1/2/16	
35		DONTA HALL F • 6-9 • 224 • Fr. • Luverne, Ala. PPG RPG FG% APG BPG MPG 2.4 3.8 .625 0.2 1.4 11.5	LAST GAME: 3 pts, 4 rebs, 1 blk vs. Mississippi State NOTE: Second on team in FG% and bpg ranks 3rd among SEC freshmen in FG% and blocks per game 2A Alabama Player of the Year averaged a triple-double as a senior (22.6 ppg, 18.1 rpg and nearly 12.0 bpg) is the first student-ath- lete from Luverne HS to earn a D-I scholarship.	SEASON HIGHS Pts: 7 at Dayton, 11/17/15 Reb: 10 vs. Texas A&M, 2/10/16 Blks: 4 (2x) vs. Missouri, 2/6/16	
www.R	RollTide.c	DM	2 INSTAGRAM/TWIT	ter @AlabamaMBB	

TALE OF THE TAPE: ALABAMA VS. KENTUCKY

A	VS.	YK.
16-10	Overall	20-7
7-7	Conference	10-4
6-4	Last 10	7-3
4-1	Last 5	4-1
67.6	PPG	78.8
67.1	OPP PPG	67.5
+0.5	Margin	+11.3
.428	FG%	.474
.401	FG% DEF	.393
.333	3PT%	.357
.322	3PT% DEF	.330
.651	FT%	.677
35.6	RPG	39.0
37.7	OPP RPG	33.5
-2.1	Margin	+5.5
10.8	APG	14.0
13.9	TOs PG	11.8
5.1	BPG	5.7
5.9	SPG	5.9

ALABAMA-KENTUCKY SERIES INFORMATION

Overall Series Record Kentucky leads, 106-37
Last five contestsKentucky leads, 4-1
Last 10 contestsKentucky leads, 8-2
Most points by Alabama101, Feb. 25, 1956
Fewest points by Alabama16, 1926
UA Largest Win Margin25, Feb. 17, 1990
Most points by UK111, Feb. 26, 1973
Fewest points by UK15, 1925
UK Largest Win Margin 42, 1949
At Kentucky10-55
At Rupp Arena
At Alabama23-30
At Coleman Coliseum17-19
Neutral site
Series Streak Kentucky won 4
First Meeting 1922
Last MeetingJan. 9, 2016
-

2015-16 LEADERS					
ALABAMA		CATEGORY	KENTUCKY		
Retin Obasohan	16.9	Scoring	19.3	Jamal Murray	
Jimmie Taylor	5.2	Rebounding	6.6	Alex Poythress	
Justin Coleman	3.4	Assists	6.9	Tyler Ulis	
Retin Obasohan	1.5	Steals	1.5	Tyler Ulis	
Jimmie Taylor	1.9	Blocks	1.7	Marcus Lee	
Retin Obasohan	149	Field Goals	179	Jamal Murray	
Retin Obasohan	319	Field Goal Attempts	206	Jamal Murray	
Jimmie Taylor	.629	Field Goal Percentage	.661	Marcus Lee	
Arthur Edwards	55	3-Point Field Goals	83	Jamal Murray	
Arthur Edwards	142	3-Point Field Goal Attempts	206	Jamal Murray	
Riley Norris	.402	3-Point Field Goal Percentage	.439	Derek Willis	
Retin Obasohan	105	Free Throws	121	Tyler Ulis	
Retin Obasohan	150	Free Throw Attempts	140	Tyler Ulis	
Justin Coleman	.889	Free Throw Percentage	.920	Derek Willis	

ABOUT ALABAMA'S OPPONENT — KENTUCKY

• Kentucky is currently on a 35-game win streak when playing in the friendly confines of Rupp Arena, the second-longest winning streak in the venue's history. UK's last home loss came on Feb. 27, 2014 in an overtime loss to Arkansas. With an all-time record of 544-64 (.895) in Rupp Arena, Kentucky is 117-4 (.967) in Rupp Arena under John Calipari including 62-1 (.984) against nonconference opponents. Calipari is just three wins shy of Tubby Smith for the second most for any UK head coach in the arena.

• Tuesday's game marks the Kentucky leads the 144th game played between Alabama and Kentucky – the sixth-most games played against any one opponent in UA men's basketball history. The Wildcats own a 105-37 edge in the all time series, including having won four straight games overall. The Tide is 10-55 in games played in Lexington and have only one six times in 29 total games played in Rupp Arena. Furthermore, Alabama has lost six straight games in Rupp Arena, with the last victory coming on Jan. 14, 2006 (won, 68-64).

• Kentucky led the Southeastern Conference with four players on the coaches' preseason All-SEC teams. Sophomore Tyler Ulis and freshman Skal Labissere were named to the All-SEC First Team while senior Alex Poythress and freshman Jamal Murray made the All-SEC Second Team. Ullis and Labissere were also named first team by the media while Poythress took home preseason second team honors.

• Though Kentucky isn't quite as big and as long as it was last season, the Wildcats are still one of the tallest teams in the country and still appear to be one of the best on the boards. The Wildcats rank third in the Southeastern Conference in rebounding offense (39.0), second rebound margin (+5.5) and first in rebounds allowed per game (33.5).

• *Kentucky probable starters (starting five from last game):* Guard Tyler Ulis (16.7 ppg, 6.9 apg, 1.5 spg), Guard Isaiah Briscoe (9.6 ppg, 5.4 rpg, 3.3 apg, 1.1 spg, 40.3 3FG%), Guard Jamal Murray (19.3 ppg, 4.8 rpg, 2.1 apg), Forward Derek Willis (7.8 ppg, 4.0 rpg, 43.9 3FG%), Forward Marcus Lee (6.7 ppg, 6.1 apg, 1.7 bpg).

BY THE NUMBERS

4

Alabama has defeated four top-25 teams in the regular season for the first time since the 2001-02 campaign. The Tide has recorded wins over then-No. 20 Wichita State (64-60) on Nov. 27, then-No. 17 Notre Dame (74-73) on Nov. 29, then-No. 19 South Carolina (73-50) on Jan. 13 and then-No. 15 Texas A&M (63-62) on Feb. 10.

7

The 2015-16 Alabama men's basketball team is one of the younger teams in the nation. Seven of the 12 available players on this year's roster are either freshmen or sophomores.

8

Riley Norris tied a school record with eight three-pointers in a win over then-No. 19 South Carolina on Jan. 13. He became the sixth different UA player to achieve the feat and the first since Mykal Riley did so on March 13, 2008.

11

The Crimson Tide has won 11 games that were decided by less than 10 points, with six of those games coming down to the game's final possession. The Tide has a record of 11-6 in games decided by 10 or fewer points and 5-1 in one possession games this season.

12

Retin Obasohan has recorded 12 games of 20 or more points this season.

32

Alabama has made 32 postseason appearances in program history. The Crimson Tide has reached the NCAA Tournament a total of 19 times, with the most recent trip coming in 2012.

41/23

Alabama's ESPN.com RPI and Strength of Schedule, respectively, entering its game at Kentucky (as of Feb. 22).

55

Number of games Alabama has won in league play over the past six years.UA ranks third in the league, trailing only Kentucky (78) and Florida (72). UA is one game ahead of Georgia (54) over the six-year span, followed by Ole Miss (53) and Tennessee (52).

62/191

The number of games it took Avery Johnson to win 50 games and 150 games, respectively, as an NBA head coach, both of which were league records.

254

Number of career NBA coaching wins head coach Avery Johnson collected during his seven-plus seasons as the head coach of the Dallas Mavericks and Brooklyn Nets.

1,616

Number of all time wins for Alabama, now in its 103rd year of basketball, which ranks second in the SEC. The Tide became just the 34th program in Division I to reach the milestone.

3

LAST TIME OUT: MISSISSIPPI STATE 67, ALABAMA 61 - FEB. 20, 2016 (TUSCALOOSA, ALA.)

D . I.



Official Basketball Box Score -- Game Totals -- Final Statistics Mississippi State vs Alabama 2/20/16 1:30 p.m. at Tuscaloosa, Ala. (Coleman Coliseum)



Mississippi 9	State 6	57 •	12-14,	5-9		
				T . I . I	~	D.

			Total	3-Ptr		Re	bour	nds							
##	Player		FG-FGA	FG-FGA	FT-FTA	Off	Def	Tot	PF	TP	Α	TO	Blk	Stl	Min
20	Gavin Ware	f	5-8	0-0	2-2	1	2	3	4	12	1	4	0	1	17
11	Q Weatherspoon	g	5-10	3-4	2-3	1	3	4	1	15	0	1	0	2	37
15	IJ Ready	g	4-7	0-1	2-4	0	1	1	3	10	3	0	0	2	29
23	Travis Daniels	g	1-2	0-0	1-2	1	5	6	3	3	0	0	0	0	27
32	Craig Sword	g	5-13	2-7	1-2	2	2	4	1	13	3	3	0	2	37
01	Fred Thomas		3-7	1-2	0-0	1	2	3	2	7	1	1	0	0	22
04	Johnny Zuppardo		1-3	0-2	0-0	0	4	4	4	2	0	1	0	0	18
21	Reggie Patterson		0-0	0-0	0-0	0	0	0	0	0	0	0	0	0	0+
35	Aric Holman		2-3	1-1	0-2	1	2	3	3	5	0	1	0	0	13
	Team					1	4	5							
	Totals		26-53	7-17	8-15	8	25	33	21	67	8	11	0	7	200
3FC	FG % 1st Half: 12-25 48.0% 2nd half: 14-28 50.0% Game: 26-53 49.1% Deadball 3FG % 1st Half: 4-9 44.4% 2nd half: 3-8 37.5% Game: 7-17 41.2% Rebounds FT % 1st Half: 4-7 57.1% 2nd half: 4-8 50.0% Game: 8-15 53.3% 1														

Alabama 61 • 16-10, 7-7

	Total	3-Ptr		Re	boun	ds							
## Player	FG-FGA	FG-FGA	FT-FTA	Off	Def	Tot	PF	TP	А	TO	Blk	Stl	Min
01 Norris, Riley f	0-0	0-0	0-0	2	2	4	4	0	0	2	1	0	24
03 Kessens, Michael f	0-0	0-0	0-0	1	1	2	1	0	1	1	1	0	13
10 Taylor, Jimmie f	4-4	0-0	0-3	3	2	5	2	8	0	2	1	2	22
04 Edwards, Arthur g	2-11	1-7	0-0	1	6	7	2	5	1	2	1	0	35
32 Obasohan, Retin g		1-4	5-8	2	4	6	2	22	3	0	0	2	39
05 Coleman, Justin	0-2	0-2	1-3	0	2	2	1	1	3	0	0	0	24
11 Hale, Shannon	7-15	4-8	4-5	0	5	5	0	22	0	3	0	0	26
23 Austin, Brandon	0-1	0-0	0-0	0	0	0	0	0	0	0	0	0	2
35 Hall, Donta	1-1	0-0	1-2	2	2	4	1	3	0	1	1	0	15
Team				0	1	1	1						
Totals	22-52	6-21	11-21	11	25	36	14	61	8	11	5	4	200
FG % 1st Half: 10-25 40.0% 2nd half: 12-27 44.4% Game: 22-52 42.3% Deadball 3FG % 1st Half: 4-10 40.0% 2nd half: 2-11 18.2% Game: 6-21 28.6% Rebounds FT % 1st Half: 5-8 62.5% 2nd half: 6-13 46.2% Game: 11-21 52.4% 4													
Officials: Olandis Poole, Brian Shey, Jamie Luckie Technical fouls: Mississippi State-Gavin Ware. Alabama-TEAM. Attendance: 15383													
Score by periods 1st		otal					In	Off		2nd		st	
Mississippi State 32		67			Poin MS	ts	Paint 22	T/O 19	0	Chanc 8		eak 4	Bench 14
Alabama 29	32	61			UA		26	9		10		, j	26
Last FG - MS 2nd-00:03, UA 2nd-00:07. Score tied - 2 times.													

Largest lead - MS by 9 1st-03:28, UA by 7 1st-14:39. MS led for 29:02. UA led for 07:43. Game was tied for 03:15.

2015-16 NUMERICAL ROSTER

No.	Name	Pos.	Ht.	Wt.	Cl.	Hometown (Previous School)
0	Nick King#	G/F	6-7	225	Jr.	Memphis, Tenn. (Memphis)
1	Riley Norris	G/F	6-7	203	So.	Albertville, Ala. (Albertville HS)
2	Lawson Schaffer	G	5-11	160	Fr.	Cullman, Ala. (Cullman HS)
3	Michael Kessens	F	6-9	228	Jr.	Nyon, Switzerland (Longwood)
4	Arthur Edwards%	G	6-6	217	Gr.	Washington, D.C. (New Mexico)
5	Justin Coleman	G	5-10	168	So.	Birmingham, Ala. (Wenonah HS)
10	Jimmie Taylor	F	6-10	248	Jr.	Greensboro, Ala. (Greensboro HS)
11	Shannon Hale	F	6-8	233	Jr.	Johnson City, Tenn. (Christ School)
12	Dazon Ingram	G	6-5	205	Fr.	Theodore, Ala. (Theodore HS)
13	Avery Johnson Jr.#	G	5-11	187	So.	Houston, Texas (Texas A&M)
23	Brandon Austin	G	6-5	197	Fr.	Montgomery, Ala. (Carver-Montgomery HS)
24	Christian Clark	F	6-6	210	So.	Chester, Va. (Thomas Dale HS)
32	Retin Obasohan	G	6-2	210	Sr.	Antwerp, Belgium (Leuven)
35	Donta Hall	F	6-9	224	Fr.	Luverne, Ala. (Luverne HS)

Lead changed - 1 time

4

TUSCALOOSA, Ala. -- The Alabama men's basketball team fell to Mississippi State, 67-61, in front of a sellout crowd at Coleman Coliseum on Saturday afternoon. Junior forward Shannon Hale finished with a season-high 22 points, but a late run by the Bulldogs helped snap a sixgame losing streak to the Tide in the series.

Playing in front of its fourth home sellout of the season, the crowd was on its feet when Alabama (16-10, 7-7 SEC) cut the Mississippi State lead to one point, 58-57, late in the contest. However, the Bulldogs (12-14, 5-9) went on 9-4 run the rest of the way to seal the win.

Senior guard Retin Obasohan scored 22 points to go along with six rebounds and three steals. It marked his 12th game of scoring 20 or more points and 20th double-figure scoring game of the year. Combined, Obasohan and Hale scored 44 of Alabama's 61 points.

The Bulldogs pulled away with a 15-3 run over 9:19 in the first half to take a 27-18 lead with 3:28 on the clock. Alabama battled back and Obasohan hit a buzzer-beating shot to trim the Bulldogs lead to 32-29.

The second half began with a pair of technical fouls on each team. Mississippi State's Gavin Ware was called for the first one with 17:46 to play. Just 15 seconds later, Alabama head coach Avery Johnson was whistled for his first technical foul of the season. That seemed to ignite the Tide, as it used a 7-0 run to pull within one point at 41-40 with 14:42 remaining.

However, Mississippi State immediately answered with a 6-0 run of their own to stretch its lead back up to seven, 48-41, with 11:02 left.

Trailing 58-51 with 6:05 left, Alabama refused to go away and rallied for six consecutive points late to make it a one point game with 4:27 to play. But the Tide could not get any closer as Mississippi State claimed its first win in Tuscaloosa since Jan. 19, 2008.

Junior forward Jimmie Taylor added eight points and five rebounds, while senior Arthur Edwards pulled down a game-high seven boards. Alabama won the battle of the boards, 36-33, losing for just the second time this year when outrebounding its opponents (12-2).

Quinndary Weatherspoon led the Bulldogs with 15 points, followed by Craig Sword with 13 and Ware with 12. Travis Daniels recorded six rebounds for Mississippi State.

2015-16 PRONUNCIATION GUIDE

PLAYERS

Shannon Hale	HAIL
Donta Hall	Don-TAY
Dazon Ingram	DAY-zahn
Retin Obasohan	Ret-in Oh-BOSS-a-hawn

COACHES

Antoine Pettway	PETT-way
Scott Pospichal	POSS-pickle
Lou DeNeen	Duh-NEEN

Will sit out the 2015-16 season per NCAA transfer rules % Fifth-year graduate transfer



Louisiana Sports HOF

2009 San Antonio Spurs HOF

2006 NBA Coach of the Year

2006

NBA Western Conference All-Star Coach

1999 NBA Champion (San Antonio Spurs)

1987 & 1988 2x SWAC Player of the Year 2 NCAA Tournaments

Career Assist Average at South-ern University (1987-88) – an NCAA Record That Still Stands

San Antonio Spurs Retired Johnson's No. 6 Jersey on Dec. 22, 2007

One of Only Two Players (Calvin Murphy) Under 6-feet in Height to Play Over 1,000 Games in the NBA

THE NUMBERS

San Antonio Spurs All-Time Assist Leader and Ranks 28th in NBA History 16

Played 16 Years in the NBA

4,474

12.0

ß

2

ON THE BENCH

BOB SIMON Associate Head Coach

Came to Alabama from Providence and brings more than 20 years of collegiate coaching experience to the Tide ... helped the Friars make back-to-back NCAA Tournament appearances in 2014 and 2015, a BIG EAST Championship in 2014 and

reach the NIT Ouarterfinals in 2013 ... was instrumental in helping bring in two top-25 recruiting classes in the last three years.

ANTOINE PETTWAY Assistant Coach

Former Crimson Tide star that was an integral part of the Tide's Elite Eight run in 2004 ... promoted to assistant coach at the end of the 2013 season ... was a former walk-on before earning a scholarship ... prior to his promotion, spent three seasons

as the director of operations ... graduated in 2004.

SCOTT POSPICHAL Assistant Coach

Has over 30 years of coaching experience at the AAU, junior college and high school levels ... comes to the Capstone after spending the previous 10 years building the Texas Titans into one of the AAU's elite basketball programs in the nation ... has

coached over 25 different players who signed D-I scholarships, including Julius Randle (Kentucky), Matthew Jones (Duke), Prince Ebeh (Texas) and Damion Jones (Vanderbilt).

INSTAGRAM/TWITTER @ALABAMAMBB

LOU DENEEN

Coming into his third season with the Crimson Tide ... brings over 30 years of strength and conditioning experience in collegiate athletics to the Capstone ... prior to coming to

Strength and Conditioning

Alabama, spent six years at UAB.

rs

onth (April) NBA Coach of the 60-22 2nd in Southwest 732 67-15 .817 1st in Southwest 51-31 622 4th in Southwest 194-70 .735

BROOKLYN/NEW JERSEY HEAD COACH, 2010-12 Eastern Conference Einish Vear Decord Pct

DIGO OTGETT()T(D)	, ,,,,,,,,,,,,,,,,,,,,,,,,,,,,,,,,,,,,,		., =010 1=	
Year	Record	Pct.	Eastern Conference Finish	Postseason/Honors
2010-11	24-58	.293	4th in Atlantic	
2011-12	22-44	.333	5th in Atlantic	
2012-13	14-14	.500		
Total (3)	60-116	.341		
NBA Career (7)	254-186	.577		2006 NBA Coach of the Year
Overall Career (8)	270-196	.579	1999 NBA C	hampion (San Antonio Spurs)
				3V NBA Coach of the Month

3X NBA Coach of the Month 2015 Louisiana Sports Hall of Fame 2009 San Antonio Hall of Fame San Antonio Retired Johnson's Number 6 on 12/22/07

San Antonio Spurs All-Time assist leader (4,474)

WHAT THEY'RE SAYING

GREGG POPOVICH - HEAD COACH, SAN ANTONIO SPURS

"Avery Johnson has a unique blend of desire, basketball knowledge and compassion. While we will miss having him in the NBA family, I'm excited to see what he brings to The University of Alabama and the NCAA. I think it's a great hire.'

BEN JOBE - JOHNSON'S COLLEGE COACH AND CURRENT NBA SCOUT FOR NEW YORK KNICKS

"I think he would do as much for Alabama as Alabama would do for him, probably more in terms of image. His knowledge of the game is off the charts. Avery has so many strong points. He's a good community man. He has a lot of passion for people and he's a giver, not a taker. He follows that Martin Luther King philosophy. I think he's anointed as a leader. He's the closest thing I've ever had in my life as an anointed leader. If I got sick or whatever, my practices ran better when he ran it."

DON NELSON - FORMER HEAD COACH, DALLAS MAVERICKS

"I always thought he was a natural coach. That's why I brought him in to replace me. He's [proved] that to be the case."

SKIP BAYLESS - ESPN ANALYST

"I think that Avery is going to surprise, if not shock, some people with the job he does at Alabama, the football school. He has high charisma. He is a lightning rod and I think it will serve him well in recruiting young men. We know he has a high basketball IQ. He is very well suited to this.

BILL SIMMONS - ANALYST. EDITOR, AUTHOR

"Big congrats to Avery Johnson for his new gig. Loved getting to know him last year - total joy to be around. I'm on the Bama Hoops bandwagon."

www.RollTide.com




SOUTHERN, 1988

AVERY

CAREER HISTORY AND RESULTS

UNIVERSIT	Y OF ALABAMA,	, HEAD COA	CH, 2015-PRESENT		
Year	Record	Pct.	SEC Record	Pct.	Postseason/Honors
2015-16	16-10	.615	7-7	.500	
DALLAS MA	VERICKS HEAD	COACH, 20	05-08		
Year	Record	Pct.	Western Conferen	ce Finish	Postseason/Honors
2004-05	16-2	.889	2nd in Southwest		NBA Playoffs (2nd Round)
				N	JBA Coach of the Month (April)











ALABAMA MEN'S BASKETBALL QUICK HITS

TEAM

 Avery Johnson was introduced as Alabama's 20th head men's basketball coach on April 8, 2015. Johnson, who led the San Antonio Spurs to the 1999 NBA title and was named the 2006 NBA Coach of the Year, came to the Capstone after a successful coaching career in the NBA. As an NBA coach for seven-plus season, Johnson owned a record of 254-186 (.577) after spending four-plus seasons with the Dallas Mavericks and two-plus seasons with the Brooklyn Nets. During his time in Dallas, Johnson led the Mavericks to the postseason in each of his three-plus seasons as head coach. He led the Mavericks to a record of 194-70 (.735) and set an NBA record for reaching the 50-win plateau (62 games) and the 150-win plateau (191 games), the fastest of any head coach in league history. In 2005-06, Johnson led the Mavericks to their first appearance in the NBA Finals en route to earning NBA Coach of the Year honors. The San Antonio Spurs retired his No. 6 jersey in 2007.

• Alabama enters Tuesday's game ranked No. 41 in the RPI and boasts the 23rd-toughest schedule in the nation, according to ESPN.com (as of Feb. 22). Alabama is tied for tops in the SEC in RPI top-50 wins (5) and leads the league in victories of Associated Press top-25 ranked teams (4). In addition, the Tide ranks third in the league strength of schedule and fifth in overall RPI.

• Alabama has played six ranked opponents this season and has won four of those games, which leads the SEC. It's the first time since the 2001-02 season that an Alabama team has four victories over AP top-25 teams during the regular season. In addition, Alabama has faced an additional four opponents who were receiving votes to be ranked at the time they played (Dayton, Oregon, at South Carolina and at LSU), making 10 of its 26 opponents this year ranked or receiving votes in the AP top-25 poll at the time the game was played.

• Including this season, Alabama has won 55 games in league play over the past six years. The number ranks third in the league, trailing only Kentucky (78) and Florida (72). UA is one game ahead of Georgia (54), followed by Ole Miss (53) and Tennessee (52).

• Alabama owns a record of 7-0 this season when holding opponents to less than 60 points in a game. Furthermore, the Tide is 12-2 on the year when holding the opposition to less than 70 points in a game.

• As a team, Alabama ranks among the league leaders in defensive stats entering the Kentucky game. The Tide ranks third in the league in three-point field goal percentage defense (.322/64th nationally), fourth in scoring defense (67.1/66th nationally), fifth blocked shots per game (5.1/32nd nationally) and ranks sixth in field goal percentage defense (.401/39th nationally).

• The Tide's defensive effort is even better during Southeastern Conference play. Against league competition only, Alabama leads the SEC in three-point field goal percentage defense (.293), ranks fourth in blocks per game (5.2), fourth in scoring defense (69.0) and fifth field goal percentage defense (.412).

• A key stat for Alabama this season is rebounding. Alabama, which currently ranks 11th out of 14 teams in the SEC in terms of rebounding margin (-2.1), is 10-2 this year when it outrebounds the competition, However, the Tide falls to 6-8 on the year when it is outrebounded by its opponents.

• This year's squad is one of the younger teams in the SEC. Of the 12 available players on the roster (Nick King and Avery Johnson Jr. both must sit out this year due to NCAA transfer rules), seven are either freshmen (4) or sophomores (3).

INDIVIDUAL

• Senior guard Retin Obasohan has twice been named the SEC Player of the Week for the weeks of Feb. 8 and Dec. 14. In doing so, Obasohan became the first Alabama men's basketball player to earn the recognition twice in the same season since Kennedy Winston did so during the 2004-05 campaign.

• Obasohan has been making his case for first team all-conference honors by his play during SEC play. The Antwerp, Belgium native is averaging 19.9 points, 5.0 rebounds, 3.4 assists and 1.5 steals per game, while shooting 49.2 percent from the floor and 37.0 percent from beyond the arc through 14 league games, He enters the Kentucky contest ranking fourth in scoring average, fifth in field goal percentage and tied for sixth in steals per game. Moreover, he has nine games of 20 or more points vs. SEC teams and has scored in double figures in all but one game in conference play.

• Making his first start of the season on Jan. 13 vs. South Carolina, sophomore forward Riley Norris went off for a career-high 27 points and tied a school record with eight made three-pointers en route to a win over No. 19 South Carolina, 73-50. During SEC play, Norris leads the team in rebounds per game (6.3) and three-point field goal percentage (.415) while ranking third in scoring average 9.6 points per game.

• Over his last six games, Justin Coleman has been on fire. Over the stretch, the Birmingham, Ala., native is averaging 10.5 points and 3.0 assists per game, while shooting 42.3 percent from beyond the arc (11-of-26). He enters Tuesday's ranking fifth the SEC and ranks eighth in the nation in free throw percentage (.889), having missed just six free throws the entire season (64-of-72).

• Junior forward Shannon Hale has missed a total of five games this season, including two games recently (at Mississippi State on Feb. 2 and vs. Missouri on Feb. 6). In the last eight games he has seen action, Hale has been a valuable piece for the Tide as the Johnson City, Tenn., native is averaging 12.5 points and 3.6 rebounds per game.

QUICK FACTS

UNIVERSITY

CITI / LIGHT I	
Location	Tuscaloosa, Ala.
Founded	April 12, 1831
Enrollment	37,100
Conference	Southeastern
Colors	Crimson and White
Nickname	Crimson Tide
President	Dr. Stuart Bell
Athletic Director	Bill Battle
Faculty Athletics	
Representative	Dr. James King
Arena	Coleman Coliseum (15,383)

COACHING STAFF

Head Coach	Avery Johnson
Alma Mater	Southern, 1988
Record at Alabama	16-10 (First Season)
Career Record	16-10 (First Season)
254-186,	.578 (Seven NBA Seasons)
Assoc. Head Coach	Bob Simon
	(Eastern Michigan, 1989)
Assistants Antoine	e Pettway (Alabama, 2004)
Scott Pospich	al (Florida Southern, 1983)
Special Assistant to Head	Coach Kobie Baker
Strength and Conditionin	g Lou DeNeen
Director of Operations	Colton Houston
Video Coordinator	Alex Fain
Assistant Video Coordina	tor David Miller
Graduate Assistant	Blake Gray
Athletic Trainer	Clarke Holter

TEAM INFORMATION

2014-15 Record	19-15
2014-15 SEC Record	8-10/T-8th
2014-15 H/A/N Record	14-5/4-8/1-2
Starters Returning/Lost	3/2
Letterwinners Returning/Lost	6/5
Newcomers	6*

* includes two transfers who will sit out this season

PROGRAM HISTORY

All-Time Record	1,616-964-1 (.619)
SEC Record	764-585 (.567)
SEC Tournament Record	61-49 (.555)
SEC Championships	7
(1934	, 56, 74t, 75t, 76, 87, 02)
SEC Divisional Championshi	ps 4
	(2002, 05, 11, 12)
SEC Tournament Champions	ships 6
((1934, 82, 87, 89, 90, 91)
NCAA Appearances	19
(1975, 76, 82, 83, 84, 85, 8	6, 87!, 89, 90, 91, 92, 94,
9	5, 02, 03, 04, 05, 06, 12)
NCAA Record	18-19! (.486)
NIT Appearances	13
(73, 77, 79, 80, 81, 93,	96, 99, 01, 07, 11, 13, 15)
NIT Record	24-16 (.600)

! 1987 NCAA Tournament appearance and record (2-1) were vacated

ATHLETICS COMMUNICATIONS

Basketball Contact	Aaron Jordan
Office	205-348-6084
Cell	205-913-1979
E-mail	ajordan@ia.ua.edu
Fax	205-348-8841
Website	www.RollTide.com
Mailing Address	1201 Coliseum Drive
	Room 170
	Tuscaloosa, AL 35487

ALABAMA COMPETING IN 103RD SEASON OF BASKETBALL

- Alabama is in its 103rd season of basketball in 2015-16.
- The Tide has an all-time record of 1,616-994-1 (.619), which includes a 763-585 (.567) record in SEC play.
- Alabama ranks second in the SEC in league victories and all-time winning percentage.
- UA has made 32 NCAA (19) or NIT (13) appearances and has won seven SEC regularseason titles and six SEC Tournament championships.

SCOUTING ALABAMA

- Alabama (16-10, 7-7 SEC) had its five-game winning streak snapped with a narrow home loss to Mississippi State last Saturday. With the defeat, the Tide falls to 6-2 over its last eight contests heading into Tuesday night's showdown at league-leaders Kentucky. It marks the second meeting between the Tide and Wildcats this season. Kentucky captured a 77-61 decision over Alabama back on Jan. 9 in Tuscaloosa, Ala.
- Senior guard Retin Obasohan, who averaged 28.5 ppg in two contests last week, including a career-best 35-point performance in the win at LSU on Feb. 17, leads Alabama in scoring (16.9 ppg), steals (1.5) and minutes (32.7 mpg) through the Tide's 26 contests. The Antwerp, Belgium, native currently ranks sixth in the SEC in scoring average and field goal percentage (.467), tied for fifth in steals per game and is seventh in minutes per game entering Tuesday's contest.
- Junior forward Shannon Hale and graduate transfer Arthur Edwards rank second and third on this year's team in scoring average at 11.2 ppg and 9.5 ppg, respectively. Hale, who has missed five games on the season, enters Saturday's contest averaging 12.5 points and 3.6 rebounds a game in the last eight games he has suited up. Meanwhile, Edwards ranks second on the team and eighth in the SEC in three-point field goal percentage at 38.7 percent (55-of-142) for the year. Edwards ranks second on the team in double-figure scoring games with 14, while Hale is third with 13.
- Sophomore Riley Norris has stepped up his play during the SEC season. The Albertville, Ala., native pulled down a career-high 16 rebounds in the win at LSU on Feb. 17 and leads the team in league play in rebounding (6.3 rpg) and three-point field goal percentage (.415), while ranking third in scoring (9.6 ppg).
- As a team, Alabama is outscoring the competition for the season by 0.5 points per game (67.6-67.1). The Tide comes into Tuesday's contest ranked among the top defensive teams in the SEC. Entering the game, Alabama ranks third in the league in three-point field goal percentage defense (.322), fourth in scoring defense (67.1), fifth in blocked shots per game (5.1) and is sixth in field goal percentage defense (.401). Offensively, the Tide is fourth in three-pointers made per game (7.7).

ALABAMA-KENTUCKY - SERIES NOTES

- Tuesday's game will mark the 144th meeting in series history between to two schools, and the second time this season the teams will square off on the hardwood. The Wildcats captured a 77-61 win over Alabama in Tuscaloosa back on Jan. 9.
- The 144 games played against one another stands as UA's sixth-most common opponent in program lore. Kentucky owns a 106-37 edge in the all-time series, including wins in four straight and 11 of the last 13 meetings.
- The Tide is 10-55 all-time against the Wildcats in Lexington and owns a 6-23 mark against UK in Rupp Arena.
- Alabama has lost six straight games when playing Kentucky in Lexington. The last time Alabama won at Rupp Arena came on Jan. 14, 2006 (won, 68-64).
- Alabama has only won twice in the last 14 games played at Rupp Arena. In addition to the win in 2006 at the historic venue, the Tide also captured a 64-61 victory in Lexington on Jan. 26, 2002.
- The last UA victory over UK came on a 59-55 win on Jan. 22, 2013 in Coleman Coliseum.
- The series began in 1923.

MISSISSIPPI STATE SNAPS ALABAMA'S FIVE-GAME WIN STREAK, 67-61

- The Alabama men's basketball team fell to Mississippi State, 67-61, in front of a sellout crowd at Coleman Coliseum on Saturday afternoon. Junior forward Shannon Hale finished with a season-high 22 points, but a late run by the Bulldogs helped snap a six-game losing streak to the Tide in the series.
- Playing in front of its fourth home sellout of the season, the crowd was on its feet when Alabama cut the Mississippi State lead to one point, 58-57, late in the contest. However, the Bulldogs went on 9-4 run the rest of the way to seal the win.
- Senior guard Retin Obasohan scored 22 points to go along with six rebounds and three steals. It marked his 12th game of scoring 20 or more points and 20th double-figure scoring game of the year. Combined, Obasohan and Hale scored 44 of Alabama's 61 points.

2015-16 ALABAMA MEN'S BASKETBALL

2015-16 SPECIALTY STATS

		Pts off							
Opponent	Paint	T/O	2ndCh	FastB	Bench				
KENNESAW STATE	12	8	10	4	12				
ALABAMA	48	25	12	10	18				
at Dayton	32	16	17	13	26				
ALABAMA	18	14	15	6	29				
LOUISIANA	32	17	19	10	38				
ALABAMA vs. Xavier	34 24	23 25	7	12 2	<u>39</u> 31				
ALABAMA	24	15	8	10	20				
vs. Wichita State	10	17	15	0	28				
ALABAMA	16	6	8	2	19				
vs. Notre Dame	30	15	6	2	4				
ALABAMA	44	11	8	0	14				
at Southern Miss	14	4	3	0	12				
ALABAMA	4	11	3	2	7				
at Clemson	24	18	12	8	15				
ALABAMA	26	8	12	6	8				
WINTHROP	22	16	4	4	15				
ALABAMA	42	17	10	11	13				
OREGON ALABAMA	32 22	22 7	8 8	6 7	15 18				
JACKSONVILLE ST.	12	11	<u> </u>	4	8				
ALABAMA	12	11	14	0	15				
NORFOLK STATE	10	8	6	0	15				
ALABAMA	18	11	11	4	14				
at Ole Miss	34	24	16	4	7				
ALABAMA	24	12	6	8	6				
KENTUCKY	34	10	11	6	3				
ALABAMA	20	10	10	2	22				
SOUTH CAROLINA	26	8	6	6	22				
ALABAMA	20	23	12	2	28				
at Vanderbilt	16	18	4	9	8				
ALABAMA at Auburn	<u>38</u> 22	7	10 11	7 0	24 8				
ALABAMA	30	10	11	4	8 25				
	40	14	15	10	23				
ALABAMA	24	18	18	2	8				
TENNESSEE	18	25	11	4	12				
ALABAMA	34	22	8	16	6				
at South Carolina	28	14	23	11	17				
ALABAMA	26	4	15	12	7				
at Mississippi State	50	23	16	10	46				
ALABAMA	30	15	17	2	19				
MISSOURI	32	17	10	6	14				
ALABAMA TEXAS A 8-M	26	5	21	2	16				
TEXAS A&M ALABAMA	18 26	8 11	8 9	4 8	10 21				
at Florida	20	10		6	12				
ALABAMA	28	5	6	4	12				
at LSU	26	19	8	6	2				
ALABAMA	20	7	10	0	23				
MISSISSIPPI STATE	22	19	8	4	14				
ALABAMA	26	9	10	0	26				
at Kentucky									
ALABAMA									
AUBURN									
ALABAMA ARKANSAS									
AKKANSAS ALABAMA									
at Georgia									
ALABAMA									
OPPONENT Totals	642	412	283	130	415				
Average/Game	24.7	15.8	10.9	5.0	16.0				
ALABAMA Totals	684	322	278	139	465				
Average/Game	26.3	12.4	10.7	5.3	17.9				

- The Bulldogs pulled away with a 15-3 run over 9:19 in the first half to take a 27-18 lead with 3:28 on the clock. Alabama battled back and Obasohan hit a buzzer-beating shot to trim the Bulldogs lead to 32-29.
- The second half began with a pair of technical fouls on each team. Mississippi State's Gavin Ware was called for the first one with 17:46 to play. Just 15 seconds later, Alabama head coach Avery Johnson was whistled for his first technical foul of the season. That seemed to ignite the Tide, as it used a 7-0 run to pull within one point at 41-40 with 14:42 remaining.
- However, Mississippi State immediately answered with a 6-0 run of their own to stretch its lead back up to seven, 48-41, with 11:02 left.
- Trailing 58-51 with 6:05 left, Alabama refused to go away and rallied for six consecutive points late to make it a one point game with 4:27 to play. But the Tide could not get any closer as Mississippi State claimed its first win in Tuscaloosa since Jan. 19, 2008.
- COACH AVERY JOHNSON'S THOUGHTS: "They just did a great job. We found out that (Mississippi State guard) Malik Newman was going to be scratched with some sort of injury before the game, and I don't know if that made us relax a little bit more. I thought that we didn't have our best game and Mississippi State had a lot to do with that. We weren't as sharp as we have been on both ends of the floor. We weren't as consistent as we've been in certain situations. But let's tip our hats to Mississippi State. It is not always about necessarily what we did wrong, even though we had some malfunctions, but they had a lot of energy. We didn't have the type of energy that we normally have in games recently. '

ALABAMA-MISSISSIPPI STATE: AN INSIDE LOOK AT THE NUMBERS

- What Lost The Game For UA: Alabama hit just 11-of-21 shots from the charity stripe in the contest. The 52.4 percent shooting from the foul line in the contest marked the third-lowest percentage by the Tide in a game this season.
- The Difference Maker: Retin Obasohan and Shannon Hale combined for 44 of the team's 61 points on the night, with each scoring 22 points. However, the duo did not have much support from their teammates. Obasohan (8) and Hale (7) combined for 15 of the team's 22 made field goals. They went 15-of-33 (.455) from the field, while the rest of the team combined to go 7-of-19 (.368).
- The Wow Stat: Both Mississippi State and Alabama had 11 turnovers in the contest. However, the Bulldogs had a big 19-9 advantage in points off turnovers. The Tide moves to 8-9 on the season when the competition has the same or more points off turnovers in a game. When Alabama outscores its opponents in the category, it is 8-1 this season.

SEC TURNAROUND

- Alabama started league play winning just once in its first six SEC contests. However, the Tide has turned things around by winning six of its last eight entering Tuesday's contest at Kentucky.
- The Tide had its five-game winning streak in league play snapped last Saturday by Mississippi State. It was the longest win streak in SEC play for Alabama since the 2010-11 season.
- Despite the loss, Alabama has now captured three-consecutive SEC road wins for the first time since the 2004-05 campaign.
- The difference has been made on the defensive end of the floor. Over the last eight games, the Tide has been holding the opposition to nearly points per game less a game, while the opponents' field goal percentage and three-point field goal percentage have also dropped drastically.
- · Below is a breakdown of Alabama's first six SEC contests compared to its last seven games.

	Record	PPG	OPP PPG	Margin	OPP FG%	OPP 3FG%
First Six Games	1-5	68.3	71.2	-2.9	.437	.337
Last Eight Games	6-2	68.8	67.4	+1.4	.395	.267

AI	LABAMA LAST THREE GAMES CUME STATS																					
	RECO		OVERALL				ОМЕ			NAY	,	NEUTRAL				-						
		SAMES	-			2-1			0-1			2-0			-	-0						
		CONFER	-	_		2-1 0-0			0-1 0-0			2-0)-0			-	-0 -0						
	NON-	CONFLE	LINC	L	0-0				0-0		,	J-0			0	-0						
					Tota	I	3-Poi	nt	F-Thre	w	F	Rebou	inds									
##	Player	gp-gs	min	avg	fg-fga	fg%	3fg-fga	3fg%	ft-fta	ft%	off	def	tot	avg	pf	dq	а	to	blk	stl	pts	avg
32	Obasohan, Retin	3-3	105	35.0	25-52	.481	4-12	.333	18-25	.720	3	14	17	5.7	10	1	8	1	0	4	72	24.0
11	Hale, Shannon	3-0	70	23.3	10-26	.385	5-14	.357	9-11	.818	0	9	9	3.0	4	0	1	7	0	2	34	11.3
05	Coleman, Justin	3-0	76	25.3	8-17	.471	7-14	.500	9-12	.750	0	5	5	1.7	2	0	9	3	0	0	32	10.7
10	Taylor, Jimmie	3-3	74	24.7	11-15	.733	0-0	.000	1-6	.167	6	8	14	4.7	10	1	2	8	8	5	23	7.7
04	Edwards, Arthur	3-3	92	30.7	8-26	.308	5-18	.278	0-0	.000	2	9	11	3.7	9	1	4	7	1	2	21	7.0
01	Norris, Riley	3-3	94	31.3	3-15	.200	1-7	.143	2-2	1.000	7	19	26	8.7	8	0	2	5	1	2	9	3.0
03	Kessens, Michael	3-3	39	13.0	2-2	1.000	0-0	.000	0-3	.000	1	6	7	2.3	3	0	2	1	1	0	4	1.3
35	Hall, Donta	3-0	37	12.3	1-1	1.000	0-0	.000	1-4	.250	3	8	11	3.7	6	0	0	3	3	0	3	1.0
23	Austin, Brandon	3-0	13	4.3	0-2	.000	0-1	.000	0-0	.000	1	1	2	0.7	2	0	0	0	0	0	0	0.0
02	Schaffer, Lawson	1-0	0	0.0	0-0	.000	0-0	.000	0-0	.000	0	0	0	0.0	0	0	0	0	0	0	0	0.0
	Team										3	5	8		1							
	Total	3	600		68-156	.436	22-66	.333	40-63	.635	26	84	110	36.7	55	3	28	35	14	15	198	66.0
	Opponents	3	600		66-173	.382	15-58	.259	44-77	.571	43	78	121	40.3	53	1	29	28	4	22	191	63.7

	2015-16 RECORD WHEN
Γ	At home
	On the road 4-5
	At neutral sites
	SEC home games
- 11	SEC road games
	In non-conference games
	In overtime 0-0
	In games decided by
- 11	5 points or less
- 11	6-10 points
	11 points or more 5-4
	Loading at the helf 11.2
	Leading at the half 11-3 Trailing at the half
	Tied at the half0-0
- 11	Shooting 40% or better 14-6
- 11	Shooting less than 40% 2-4 Opp. better than 40% 5-7
- 11	Opp. 40% or less
- 11	Shooting better than opp 14-4
	Shooting worse than opp 2-6
	Outrebounding opp 10-2
	Opp. outrebounds UA
	Rebounds are tied0-0
	70% or better on FT
	70% or less on FT 10-8 More FT att. than opp 10-3
- 11	Less FT att. than opp
	Same FT att. as opp 1-1
	40% or better on 3PT 5-3
	Less than 40% on 3PT 12-7
	More turnovers than opp 10-5
- 11	Less turnovers than opp
	Same turnovers as opp 1-2
	Scoring 80 or more points 3-0
	Scoring 70-79 points 5-2
	Scoring 60-69 points
- 11	Scoring 50-59 points 2-0 Scoring less than 50 points 0-2
- 11	Allowing 80 or more points 2-2
- 11	Allowing 70-79 points 2-6 Allowing 60-69 points
- 11	Allowing 50-59 points
	Allowing less than 50 points 1-0
ł	
II	On Sunday
	On Monday 0-1 On Tuesday 3-2
	On Wednesday
	On Thursday0-2
	On Friday
	On Saturday 3-5
	In November
	In December 4-1
	In January
	In February

8

TOPPLING THE TOP 25

- With the 63-62 win over No. 15/13 Texas A&M on Feb. 10, Alabama picked up with SEC-leading fourth win over top-25 opponents this season. It marked the first time since the 2001-02 season that the Tide has secured four top-25 wins during the regular season.
- It is the highest ranked team the Tide has toppled since defeating then-No. 12 Kentucky, 68-66, back on Jan. 18, 2011.
- Other ranked teams Alabama has defeated include then-No. 21 Wichita State (64-60) on Nov. 27 followed by a 74-73 victory over then-No. 17 Notre Dame on Nov. 29. The Tide also defeated then-No. 19 South Carolina, 73-50, on Jan. 13.
- Alabama's first two victories over ranked teams against Wichita State and Notre Dame came in back-toback contests. It marked the first time Alabama had won consecutive games against ranked opponents since they defeated then-No. 12 Florida on Feb. 26, 2006, after downing then-No.8 Tennessee on Feb. 18.
- The victory over Wichita State snapped a 21-game losing streak to ranked opponents dating back to Jan. 18, 2011, when Alabama beat then-No. 12 Kentucky at home (68-66). It also marked the first win over a ranked opponent at a neutral site since Nov. 29, 2009, when the Tide beat then-No. 15 Michigan.
- In all, Alabama has played 10 games in which its opponent has either been ranked or receiving votes to be ranked in its 25 games this season. The Tide enters Saturday's game vs. Mississippi State with the nation's No. 12-rated strength of schedule according to ESPN.com (as of Feb. 19).

RETIN'S RISING

- Retin Obasohan has recorded 12 20-point games and has 20 double-figure scoring contest this season. Moreover, he has reached the 20-point mark in seven of the last 10 Alabama games.
- The highlight over the stretch was Obasohan going for a career-high 35 points at LSU on Feb. 17. The senior guard connected on 11-of-18 shots from the floor and hit 11-of-11 foul shots against the Tigers.
- Obasohan currently leads the team in scoring (16.9 ppg), steals (38), minutes (32.7), field goals made (149) and attempted (319) and free throws made (105) and attempted (150), while ranking second in assists (2.8 apg).
- Obasohan has only gotten better in league play. During the SEC season, Obasohan is averaging 19.9 ppg, 5.0 rpg, 3.4 apg and 1.5 spg, while shooting 49.2 percent from the field and 37.0 percent from beyond the arc.
- In fact, the longer the season goes, the better Obasohan's numbers have gotten. Below is a breakdown of Obasohan's first six contests this season in comparison with his last 20 games, last 15 games, last 10 games, last three games

GAMES	PPG	RPG	APG	FG%	3FG%	MPG	
First Six Games	11.7	1.5	1.7	.397	.333	28.0	
Last 20 Games	18.5	4.7	3.1	.483	.361	34.3	
Last 15 Games	20.1	4.9	3.3	.507	.383	34.2	
Last 10 Games	22.1	4.9	4.0	.510	.381	34.7	
Last 3 Games	24.0	5.7	2.7	.481	.333	35.0	

ONE OF NATION'S MOST IMPROVED PLAYERS

- Retin Obasohan could make a case for the most improved player in the nation when looking at his numbers from last year to this year.
- One of the most obvious stats to compare is his scoring output. Last season, Obasohan had just 12 double-figure scoring games and did not have a game with 20 or more points. This season, he leads the team with 20 double-digit contests and 12 games of 20 or more points.
- The senior guard and 2015-16 team captain has made dramatic improvements in nearly every category. Below is a breakdown of his numbers from the 2014-15 season to this year.

SEASON	GP-GS	PPG	RPG	APG	SPG	FG%	3FG%	MPG	20-PT GMS
2014-15	31-12	6.2	2.9	0.8	0.9	.447	.378	19.5	0
2015-16	26-26	16.9	4.0	2.8	1.5	.467	.356	32.7	12

RETIN OBASOHAN NAMED SEC PLAYER OF THE WEEK...AGAIN

- Alabama men's basketball senior guard Retin Obasohan earned his second Southeastern Conference Player of the Week honor on Feb. 8. He also earned the recognition for the week of Dec. 14,
- Obasohan became the first Alabama men's basketball player to win the weekly honor twice in the same season since former standout Kennedy Winston achieved the feat during the 2005-06 campaign.
- Obasohan is just the fourth different Alabama men's basketball player to earn the league's POW award since 2013, joining Trevor Releford (week of Dec. 19, 2013), Levi Randolph (week of Nov. 24, 2015) and Ricky Tarrant (week of Dec. 29, 2015).

OBASOHAN NAMED ACADEMIC ALL-DISTRICT FIRST TEAM

 Alabama men's basketball player Retin Obasohan has been named to the 2015-16 Academic All-District 4 First Team, as selected by College Sports Information Directors of America (CoSIDA), the organization announced on Thursday.

MOST COMMON OPPONENTS

Below is a look at Alabama's most familiar foes in school history:

	Opponents	Games	Record
1.	Mississippi State	194	120-74
2.	Mississippi	175	118-57
3.	LSU	175	104-71
4.	Auburn	152	92-60
5.	Tennessee	145	78-67
6.	Kentucky	143	37-106
7.	Georgia	142	93-49
8.	Florida	140	74-66
9.	Vanderbilt	136	68-68
10.	Tulane	84	52-32

2015-16 SEC STANDINGS (AS OF 2/22)

	SEC	Overall
Kentucky	10-4	20-7
South Carolina	9-5	22-5
LSU	9-5	16-11
Texas A&M	9-5	20-7
Vanderbilt	8-6	16-11
Florida	8-6	17-10
Ole Miss	7-7	17-10
Georgia	7-7	14-11
Alabama	7-7	16-10
Arkansas	6-8	13-14
Tennessee	6-8	13-14
Mississippi State	5-9	12-14
Auburn	4-10	10-16
Missouri	3-11	10-17

UA IN SEC/NCAA STATS (AS OF 2/22)

Team	Overall	Rank	NCAA	SEC	Rank
Scoring Offense	67.6	14th	-	68.6	11th
Scoring Defense	67.1	4th	66th	69.0	4th
Scoring Margin	+0.5	12th	-	-0.4	8th
Free Throw %	.651	12th	-	.642	13th
FG %	.428	7th	-	.424	6th
FG % Defense	.401	6th	39th	.412	5th
3-PT FG %	.333	11th	-	.328	11th
3-PT FG % Def.	.322	3rd	64th	.293	1st
3-PT FG Made	7.8	4th	-	8.1	4th
Rebound Offense	35.6	13th	-	36.5	11th
Rebound Defense	37.7	10th	-	37.9	6th
Rebound Margin	-2.1	11th	-	-1.4	9th
Assists	10.8	14th	-	10.3	14th
Steals	5.9	9th	-	5.9	6th
Blocks	5.1	5th	32nd	5.2	4th
Turnover Margin	-1.4	12th	-	-2.1	11th
Assist/Turnover	0.8	14th	-	0.8	13th
Individual	Overall	Rank	NCAA	SEC	Rank
Scoring					
Retin Obasohan	16.9	6th	-	19.9	4th
Rebounding					
Riley Norris	_		_	6.3	15th
Rucy Ivollis				0.5	1501
Field Goal Percen	tage				
Retin Obasohan	.467	6th	-	.492	5th
3-Point Field Goa		0			
Arthur Edwards	.387	8th	-	-	-
Steals					
Retin Obasohan	1.5	t5th	-	1.5	t6th
Blocked Shots					
Jimmie Taylor	1.9	4th	55th	2.1	3rd
Donta Hall	-	-	-	1.4	t9th
Minutes Per Gam	e				
Retin Obasohan	32.7	7th	-	34.5	6th
o o o o o o o o o o o o o o o o o o o	02.0	,		0 1.0	0011
				1	

9

- With the nod, Obasohan becomes the third different Alabama player to earn first team academic alldistrict first team honors, joining Terrance Meade (2003) and Levi Randolph (2013, 2014, 2015).
- Obasohan is now eligible to become the second player in men's basketball program history to earn Academic All-American accolades (Levi Randolph achieved the feat in 2015). The Academic All-America team will be announced in late February.
- · A native of Antwerp, Belgium, Obasohan earned his undergraduate degree in finance last May, graduating with a 3.30 grade point average. He is currently pursuing a master's in marketing in which he has a perfect 4.0 GPA through two semesters.
- On the court, the 6-2, 210-pound guard has been equally impressive. Coming into Saturday's game at Florida, Obasohan, who is this year's co-captain, currently leads Alabama in points (16.0 ppg), steals (1.5 spg), shots made (124) and attempted (267), and free throws made (87) and attempted (125). Furthermore, Obasohan leads the Tide with 17 double-figure scoring games and 10 games of scoring 20 or more points.
- Obasohan, who speaks four languages English, Dutch, French and Nigerian and leads the Tide's efforts in the community as a two-time SEC Community Service award honoree.

STRENGTH OF SCHEDULE

- · Coming into Tuesday's contest, Alabama owns an RPI of No. 42 in the nation with a No. 23 overall strength of schedule, according to ESPN.com (through games of Feb. 21). The Tide ranks fifth in the SEC in terms of RPI and is third in the league in strength of schedule. Alabama is one of eight teams in the league to boast of a top-80 RPI.
- Ten of the Tide's 26 contests on the season have been played against teams either ranked in the Associated Press Top 25 or receiving votes at the time the game was played. The Tide has faced six top-25 teams (then-No. 23 Xavier, then-20 Wichita State, then-No. 17 Notre Dame and then-No. 9 Kentucky, then-No. 19 South Carolina and then-No. 15 Texas A&M) and an additional four teams (Dayton, Oregon, at South Carolina and at LSU) who were receiving votes to be ranked at the time of the game.

LAST TIME OUT: KENTUCKY 77, ALABAMA 61 - JAN. 9, 2016 (TUSCALOOSA, ALA.)

TUSCALOOSA, Ala. - Alabamasuffered its first true home loss of the season Saturday, dropping a 77-61 decision against then-No. 9/8 Kentucky on Jan. 9 in Coleman Coliseum in front of a sellout crowd.

Kentucky shot 68 percent over the second half any attempt at an Alabama comeback. The Tide closed to within four points early in the second period, but the Tide made two of its last 11 shot attempts as the Wildcats pulled away.

"it was a tough night for us tonight," head coach Avery Johnson said. "We got off to another slow start. They kind of dominated us on the boards early and set the tone in terms of the rebounding throughout the course of the game. We couldn't get [Alex] Poythress under control. He had a terrific game. [Jamal] Murray made some shots. We did a good job of defending the threepoint line tonight, but our interior defense just wasn't there and then offensively we're still a work in progress in terms of trying to become a balanced team."

Official Basketball Box Score Game Totals Final Statistics Kentucky vs Alabama 1/9/16 5:00 p.m. at Tuscaloosa, Ala. (Coleman Coliseum)														
Kentucky 77 • 12-3, 2-1														
		Total	3-Ptr			ooun								
## Player				FT-FTA		Def		PF	TP	A	TO	Blk	Stl	Min
00 Marcus Lee	f	4-5	0-0	0-5	5	6	11	4	8	0	2	1	0	24
22 Alex Poythress	f	8-10	0-1	9-11	3	4	7	3	25	0	4	1	0	34
03 Tyler Ulis	g	2-7	0-1	4-6	0	5	5	2	8	8	1	1	1	39
13 Isaiah Briscoe	g	6-10	0-1	0-2	1	4	5	1	12	4	1	0	0	36
23 Jamal Murray	g	7-13	1-4	6-6	2	3	5	3	21	0	1	0	1	31
01 Skal Labissiere		0-1	0-0	0-0	0	1	1	3	0	0	0	1	0	4
04 Charles Matthews		0-1	0-0	0-0	0	0	0	1	0	0	0	0	0	3
11 Mychal Mulder		1-4	1-2	0-0	2	2	4	2	3	0	1	0	0	11
24 EJ Floreal		0-0	0-0	0-0	0	0	0	0	0	0	0	0	0	1
35 Derek Willis		0-0	0-0	0-0	0	2	2	4	0	0	0	0	0	17
Team					1	2	3				1			
Totals		28-51	2-9	19-30	14	29	43	23	77	12	11	4	2	200
FG % 1st Half: 13-29 44.8% 2nd half: 15-22 68.2% Game: 28-51 54.9% Deadball 3FG % 1st Half: 2-7 28.6% 2nd half: 0-2 0.0% Game: 2-9 22.2% Rebounds FF % 1st Half: 10-13 76.9% Zorhalf: 0-7 59.4% 3 3														
Alabama 61 • 9-5, 0-2														
		Total	3-Ptr			ooun								
## Player		FG-FGA	FG-FGA	FT-FTA	Off	Def	Tot	PF	TP	Α	TO	Blk	Stl	Min
03 Kessens, Michael	f	0-1	0-1	0-0	0	0	0	2	0	0	0	1	0	7
10 Taylor, Jimmie	f	2-3	0-0	0-2	2	4	6	3	4	0	1	4	0	20
04 Edwards, Arthur	g	3-9	2-6	3-5	0	3	3	3	11	0	2	0	0	25
05 Coleman, Justin	g	1-6	1-4	0-0	0	0	0	3	3	2	0	0	0	25
32 Obasohan, Retin	g	6-14	3-4	6-8	0	2	2	2	21	1	2	0	1	36
01 Norris, Riley		3-5	0-1	4-4	2	1	3	2	10	2	0	1	1	27
02 Schaffer, Lawson		1-1	1-1	0-0	0	0	0	0	3	0	0	0	0	2
11 Hale, Shannon		1-9	0-6	4-6	0	2	2	4	6	0	0	0	1	26
23 Austin, Brandon		0-2	0-1	0-0	0	1	1	2	0	0	1	1	0	15
35 Hall, Donta		1-2	0-0	1-2	3	3	6	3	3	0	0	0	0	17
Team					1	1	2				1			
Totals		18-52	7-24	18-27	8	17	25	24	61	5	7	7	3	200
FG % 1st Half: 9-23 39.1% 3FG % 1st Half: 3-11 27.3% FT % 1st Half: 7-13 53.8%	2nd	i half: 9- i half: 4- i half: 11		3% Gar	ne: 1 ne: ne: 1	7-24	29	1.6% 0.2% 5.7%						Deadball ebounds 6
Officials: Olandis Poole, Lamar Si Technical fouls: Kentucky-Skal La Attendance: 15383				2.										
	1st		otal					In	0		2nd	Fa		
	38		77			Point UK	s	Paint 34	T/		hance 11		eak 5	Bench 3
Alabama	28	33 (51			UA		20	1		10		2	22
Last FG - UK 2nd-00:17, UA 2nd-00:01. Score tied - 0 times. Largest lead - UK by 19 2nd-00:51, UA None. Lead changed - 0 times.														

UK led by as many as 16 points in the first half, but the Tide finished on a 6-0 run and headed to the locker room down 38-28. Alabama stayed hot out of the break to extend the run to 14-4 and make the score 42-36 with 16:43 to play. Alabama was able to cut the lead down four points, 46-42, after a follow-up dunk by Jimmie Taylor, but Kentucky began a 12-2 run that lasted just over five minutes and put the game out of reach.

Alabama sunk seven three-pointers and blocked seven shots for the second game in a row. The Tide was 18-of-27 from the free throw line, but lost the rebounding battle 43-25. Kentucky also outscored Alabama 34-20 in the paint.

Senior Retin Obasohan finished with 21 points to mark his third straight game with more than 20 points. It was also the fifth 20-point game on the season for Obasohan, who hit 3-of-4 three pointers. Senior guard Arthur Edwards scored 11, while sophomore Riley Norris added 10. Junior Jimmie Taylor and freshman Donta Hall each led the Tide with six rebounds and Taylor blocked a gamehigh four shots.

Alex Poythress scored a game-high 25 points for Kentucky, while Jamal Murray put up 21. Marcus Lee led the Wildcats with a game-high 11 rebounds.

LET'S GO STREAKING

Below is a look at streaks that both the team and players have during the 2015-16 season (numbers may date back to the previous year).

TEAM STREAKS

Overall	Lost 1
Home Overall	Lost 1
Home SEC	Lost 1
Home Non-Conference (Coleman)	Won 15
Away	Won 3
Road SEC	Won 3
Neutral	Won 2

INDIVIDUAL STREAKS

Consecutive double-figure scoring games	
Retin Obasohan	11

1

Consecutive free throws made			
Riley Norris	7		
Shannon Hale	2		
Lawson Schaffer	2		

Consecutive games with at least one three

Retin Obasohan	3
Arthur Edwards	2
Shannon Hale	1
Dazon Ingram	1

Total Double-Doubles

Shannon Hale

Riley Norris	2
Jimmie Taylor	1

Total 30-minute games

3	
Retin Obasohan	17
Riley Norris	11
Arthur Edwards	10
Justin Coleman	6
Shannon Hale	4
Jimmie Taylor	3
Dazon Ingram	1

Consecutive games played

Semere guine punjen	
Jimmie Taylor	92
Justin Coleman	60
Riley Norris	60
Retin Obasohan	36
Arthur Edwards	26
Donta Hall	26
Michael Kessens	26
Brandon Austin	14
Shannon Hale	4

Consecutive games started

Jimmie Taylor	66
Retin Obasohan	34
Arthur Edwards	26
Riley Norris	12
Michael Kessens	6

• Five of Alabama's 10 losses have been to teams ranked in the top-35 of ESPN.com's latest RPI rankings (through games of Feb. 21), while eight of its 10 defeats have been to teams with an RPI inside the top 85. Seven of its 10 losses have come away from Coleman Coliseum.

SELLING OUT COLEMAN

- After selling out Coleman Coliseum on Jan. 9 vs. Kentucky Jan. 23 vs. LSU, Feb. 6 vs. Missouri and Feb. 20 vs. Mississippi State, the UA Athletics Department announced that Saturday's Auburn game is also sold out.
- The five sellouts are the most in a season since selling out Coleman Coliseum on six occasions during . the 2006-07 campaign.
- Alabama's average home attendance to this point is 12,863 per home game. That number would rank as the best single-season home average in the history of the Alabama men's basketball program.
- Below is a breakdown of the top five single-season attendance records at Coleman Coliseum:

	SEASON	OVERALL ATTENDANCE	AVERAGE ATTENDANCE
1.	2015-16	169,739	13,057
2.	2011-12	199,749	12,484
3.	1990-91	149,380	12,448
4.	2006-07	196,552	12.284
5.	1976-77	133,130	12,103

HOME SWEET HOME

- Dating back to the 2009-10 season, Alabama owns a record of 95-25 (.792) on the Coleman Coliseum floor, including a 9-3 mark this season. During the 2013-14 season, the Tide finished with a 13-4 mark at home and outscored teams by an average of 9.5 points a game (73.4-63.8). In 2014-15, Alabama finished with a 14-5 record in home games and outscored the competition by 7.2 points per game (67.3-60.1).
- Since the start of the 2010-11 campaign, the Tide has won 84 of the last 103 games played under the arched roof of Coleman Coliseum (84-19; .816).
- Overall, Alabama owns a record of 553-128 (.813) in the facility's 48th season of use.
- Alabama finished the non-conference portion of its schedule at 5-0 to extend non-conference win streak • to 15 straight games at Coleman Coliseum. The last home loss in the non-conference regular season came when the Tide dropped a 77-74 decision to Xavier on Dec. 21, 2013.

UPCOMING MILESTONES

2015-16 ALABAMA MEN'S BASKETBALL

Below is a list of the career milestones that Alabama players are approaching this season:

CAREER STEALS

5.	165 - Mike Davis	(1980-83)
6.	158 - Antoine Pettway	(2001-04)
7.	155 - Eric Richardson	(1981-84)
8.	150 - Levi Randolph	(2012-15)
9.	149 - Alonzo Gee	(2006-09)
10.	147 - Retin Obasohan	(2013-pres.)
11.	140 - Eric Washington	(1979-82)
CA	REER BLOCKS	
5.	212 - JaMychal Green	2009-12)
6.	188 - Derrick McKey	(1985-87)

8 9 1

j.	212 - JaMychal Green	2009-12)
j.	188 - Derrick McKey	(1985-87)
΄.	187 - Bobby Lee Hurt	(1982-85)
5.	152 - Richard Hendrix	(2006-08)
).	151 - Jermareo Davidson	(2004-06)
0.	148 - Jimmie Taylor	(2014-pres.)
		-

CAREER BLOCKS PER GAME AVERAGE

1.77 - Antonio McDyess	(1994-95)
1.75 - Jermareo Davidson	(2004-07)
1.73 - JaMychal Green	(2009-12)
1.60 - Richard Hendrix	(2006-08)
1.55 - Jimmie Taylor	(2014-pres.)
1.48 - Bobby Lee Hurt	(1982-85)
REER POINTS	
1,110 - Terrance Meade	(2000-03)
1,080 - Jimmy Hollon	(1970-72)
	 1.75 - Jermareo Davidson 1.73 - JaMychal Green 1.60 - Richard Hendrix 1.55 - Jimmie Taylor 1.48 - Bobby Lee Hurt REER POINTS 1,110 - Terrance Meade

	-,	(=====)
45.	1,080 - Jimmy Hollon	(1970-72)
46.	1,060 - Chuck Davis	(2003-07)
47.	1,056 - Mark Gottfried	(1983-87)
48.	1,036 - Retin Obasohan	(2013-pres.)
49.	1,032 - Senario Hillman	(2007-10)

INSTAGRAM/TWITTER @ALABAMAMBB

TRACKING THE TIDE

LEADING SCORER		Charges Drawn		20-POINT SCORING GA	MES	5-SECOND VIOLATIONS	;	First to Score
Obasohan	17	Alabama	16	Obasohan	12	Alabama	3	Alabama 14
Hale	5	Opponents	24	Hale	3	Opponents	1	Opponents 12
Coleman	4			Coleman	2			
Norris	4	Obasohan	8	Norris	1	SHOT CLOCK VIOLATION	IS	FIRST TO SCORE FOR UA
Edwards	1	Ingram	3			Alabama	8	Taylor 11
		Norris	2	THREE-POINT PLAYS		Opponents	12	Obasohan 6
LEADING REBOUNDER		Coleman	1	Alabama	25/39			Edwards 2
Taylor	8	Edwards	1			10-SECOND VIOLATION	IS	Hale 2
Norris	7	Kessens	1	Obasohan	10/16	Alabama	0	Norris 2
Hall	4			Coleman	4/4	Opponents	0	Hall 1
Kessens	4	Dunks		Hale	4/6			Ingram 1
Obasohan	4	Alabama	59	Taylor	2/5	TECHNICAL FOULS		Kessens 1
Ingram	3	Opponents	48	Norris	2/3	Alabama	4	
Edwards	2			Austin	1/2	Opponents	4	How UA Scored First Pts
		Taylor	21	Hall	1/1			3-Pointer 9
LEADER IN ASSISTS		Hall	12	Kessens	1/1	JUMP BALLS CONTROL	LED	Layup 6
Coleman	16	Hale	7	Ingram	0/1	Alabama	14/28	Jumper 4
Obasohan	10	Edwards	5	-		Taylor	14/28	Dunk 3
Ingram	3	Austin	3	FOUR-POINT PLAYS				Free throw 3
Norris	2	Ingram	3	Alabama	1			Tip-In 1
Hale	1	Kessens	3	Coleman	1			
Edwards	1	Obasohan	3					
Taylor		Norris	1	Opponents	1			

2015-16 TOP PERFORMANCES

CATEGORY	ALABAMA	OPPONENTS
Points	35 by Retin Obasohan at LSU, 2/17/16	34, Yonel Brown, Kennesaw State, 11/13/15
Field Goals Made	11, Retin Obasohan at LSU, 2/17/16	12, Gavin Ware, Mississippi State, 2/2/16
Field Goal Attempts	19, Retin Obasohan vs. Notre Dame, 11/29/15	21, Yonel Brown, Kennesaw State, 11/13/15
3-Pointers Made	8, Riley Norris vs. South Carolina, 1/13/16	5, 2x, last by Kareem Canty, Auburn, 1/19/16
3-Pointers Attempted	11, Riley Norris vs. South Carolina, 1/13/16	10, Hayward Register, Louisiana, 11/20/15
Rebounds	16 by Riley Norris at LSU, 2/17/16	18, Cinmeon Bowers, Auburn, 1/19/16
Assists	8, 2x, last by Retin Obasohan at Mississippi State, 2/2/16	8, Tyler Ulis, Kentucky, 1/9/16
Steals	4, Retin Obasohan vs. Norfolk State, 1/2/16	4, Scoochie Smith, Dayton, 11/17/15
Blocks	5, 2x, last by Jimmie Taylor at Florida, 2/13/16	5, Armani Moore, Tennessee, 1/26/16

www.RollTide.com

11

• Since 2009, Alabama owns a home record of 42-16 (.724) against SEC competition. Since 2011, the Tide boasts a 37-12 (.755) mark at home against the conference.

RECORD IN CLOSE GAMES

- Seventeen of Alabama's 26 contests this season have been decided by fewer than 10 points. In all, Alabama owns a record of 11-6 in such games this season.
- Entering this season, Alabama owned a combined 13-22 (.371) record in games that were decided by less than 10 points over the last two years. Last season, the Tide went 8-10 in such contests, which was an improvement from going 5-12 in such games during the 2013-14 campaign.
- For the year, the Crimson Tide is 5-1 in one possession games, which is something that has not come easy for Alabama teams in the past two years. Alabama has combined for a record of 5-9 (.357) in one possession games over the last two years (3-5 in 2014-15 and 2-4 in 2015-16).

TIDE'S TRENDS

- There there have been a few noticeable trends when it comes to the 2015-16 Alabama men's basketball team.
- One of the biggest trends to keep in eye during a game is the field goal percentages throughout a game. The Tide owns a record of 11-3 when holding its foes to less than 40 percent shooting in a game. In addition, Alabama is 12-2 when holding the opposition to 70 points or less in a game.
- Below is a breakdown of a few other key factors to look into during a game. Alabama is:
- 12-2 when holding opponents to less than 70 points
- 11-3 when holding the opposition to 40% or less field goal percentage
- 11-3 when leading at the half
- 14-4 when shooting better than the opposition
- 10-3 when attempting more free throws than its opponent
- 8-2 when scoring 70 or more points
- 10-2 when outrebounding the opposition
- 6-2 when shooting 70% or better from the free throw line
- 7-0 when holding opponents to less than 60 points

AVERY JOHNSON EMBARKS IN FIRST YEAR AS ALABAMA HEAD COACH

- Avery Johnson was introduced as Alabama's 20th head men's basketball coach on April 8, 2015. Johnson, who led the San Antonio Spurs to the 1999 NBA title and was named the 2006 NBA Coach of the Year, comes to the Capstone after a successful coaching career in the NBA.
- Johnson boasted a 254-186 (.577) career coaching record after spending seven-plus seasons as a head coach in the NBA (Dallas Mavericks and Brooklyn Nets).

2016 SIGNEES

Alabama head men's basketball coach Avery Johnson officially welcomed forward Braxton Key (Nashville, Tenn./Oak Hill Academy) and junior guard Ar'Mond Davis (Tacoma, Wash./College of Southern Idaho), who each signed a National Letter of Intent to be a part of the men's basketball program at the Capstone.

Braxton Key | F | 6-8 | 240 Nashville, Tenn. | Oak Hill Academy

Braxton Key is highly-touted signee who hails from Nashville, Tenn. The 6-8, 240-pound small forward is a consensus four-star recruit, who is rated as the No. 66 overall player in the nation and the No. 13 small forward, according to ESPN.com. Key (formerly known as Braxton Blackwell) currently plays at the famed Oak Hill Academy under head coach Steve Smith, but spent most of his prep career playing for Drew Maddox at Christ Presbyterian Academy. He was a two-time Class AA Mr. Basketball in the state of Tennessee, averaging 20.7 points, 10.5 rebounds and 4.9 assists in leading Christ Presbyterian Academy to a state title in 2014-15. As a sophomore, Key averaged 19.6 points, 11.2 rebounds and 3.6 assists, while shooting 67 percent from the floor and 41 percent from deep.

Ar'Mond Davis | G | 6-6 | 180 Tacoma, Wash. | Southern Idaho CC

Ar'Mond Davis is considered one of the top junior col lege prospects in the nation. The Tacoma, Wash., native is rated as a four-star prospect and ranked No. 6 overall junior college player in the nation by 247Sports.com. He currently plays at the College of Southern Idaho under head coach Jared Phay. As a freshman, Davis was second on the team with 10.9 points and 3.9 rebounds per game, helping his team to a 31-3 record. Through the early part of his sophomore year, the 6-6, 180-pound shooting guard is averaging 14.3 points, 5.6 rebounds and 1.5 steals per game while shooting 48 percent from the field. Davis was invited to attend the All-American JUCO Showcase Elite 80 West in Las Vegas, an event where Davis was one of the top prospects. Davis played his high school ball under Mike Cocke at Foss High School in Tacoma, Wash. As a senior, he averaged 26.3 points per game.

QUICK REFERENCE - 2015-16 PLAYER SEASON HIGHS

PLAYER	PTS	FG	FGA	3FG	3FGA	FT	FTA	REB	AST	STL	BLK	MIN
Austin	7	3	7	1 (4X)	6	1	1 (2X)	3 (2X)	1	1	1 (3X)	18 (2X)
Clark	-	-	1	-	-	-	-	1	-	-	-	2 (2X)
Coleman	24	7	16 (2X)	4	9	6 (3X)	6 (5X)	5 (2X)	8	3	-	37
Edwards	17 (3X)	6 (3X)	12 (2X)	5 (3X)	9	4 (3X)	5 (2X)	7	4	2 (6X)	2	37
Hale	22	7 (2X)	17 (2X)	5	9	9	10	8	4	2 (2X)	2	34 (3X)
Hall	7	2 (7X)	4 (2X)	-	-	3	8	6 (6X)	1 (4X)	2 (3X)	4 (2X)	21
Ingram*	16	8	11	1	1 (2X)	7	10	10	5	2 (3X)	1 (3X)	32
Kessens	10	4 (2X)	5 (4X)	1	2	4 (2X)	6	9 (2X)	2 (3X)	2 (3X)	2 (2X)	26
Norris	27	9	16	8	11	8	10	16	2 (2X)	3	2	41
Obasohan	35	11	19	4 (2X)	8 (2X)	11	13	7 (3X)	8	4	1 (6X)	43
Schaffer	6	1 (2X)	2	1 (2X)	1 (3X)	2	2 (2X)	-	1	1	-	6
Taylor	14	5 (2X)	7	-	-	5	10	11	2 (2X)	2 (4X)	5 (2X)	36

QUICK REFERENCE - 2015-16 PLAYER CAREER HIGHS

PLAYER	PTS	FG	FGA	3FG	3FGA	FT	FTA	REB	AST	STL	BLK	MIN
Austin	7	3	7	1 (4X)	6	1	1 (2X)	3 (2X)	1	1	1 (3X)	18 (2X)
Clark	-	-	1	-	-	-	-	1	-	-	-	2 (2X)
Coleman	24	7	16 (2X)	5	9 (2X)	7	8	5 (2X)	8	3 (3X)	-	37
Edwards	17 (3X)	6 (3X)	12 (2X)	5 (3X)	9	4 (5X)	7	8	4	3	2	37
Hale	27	7 (3X)	17 (2X)	5	9	10	12	11	6	3	3	39
Hall	7	2 (7X)	4 (2X)	-	-	3	8	10	1 (4X)	2 (3X)	4 (2X)	21
Ingram*	16	8	11	1	1 (2X)	7	10	9	5	2 (3X)	1 (3X)	32
Kessens	36	13	21	1 (7X)	3 (2X)	10	12	17	4 (3X)	3 (3X)	4 (2X)	40
Norris	27	9	16	8	11	8	10	16	2 (6X)	3 (2X)	2	41
Obasohan	35	11	19	4 (2X)	8 (2X)	13	15	12	8	6	4	45
Schaffer	6	1 (2X)	2	1 (2X)	1 (2X)	2	2 (2X)	-	1	1	-	6
Taylor	15 (2X)	7	10	-	-	5	10	11 (3X)	3	2 (7X)	7	36

*out for the remainder of the 2015-16 season with a broken foot

WWW.ROLLTIDE.COM

THE LAST TIME

TEAM

Scored 100 points or more: Nov. 21, 2015 - UA 105, Louisiana 93

Scored 110 points or more: Dec. 1, 2004 - UA 114, ETSU 77

Scored less than 50 points: Nov. 17, 2015 - Dayton 80, UA 48

Allowed 100 points: Dec. 4, 2004 - UA 102, Charlotte 101

Held opponent to 40 points or less: Jan. 10, 2015 - UA 56, Tennessee 38

Held opponent to less than 15 pts in half: Jan. 10, 2015 - 14 points allowed at Tennessee (2nd half)

Scored 50 points in a half: Dec. 6, 2014 - 54 points in second half at Xavier

Won an overtime game: Feb. 2, 2016 - UA 82, Miss. State 80

Lost an overtime game: Feb. 21, 2015 - Georgia 66, UA 65

Played a double-overtime game: Nov. 29, 2013 - Drexel 85, UA 83 (3OT)

Played a triple-overtime game: Nov. 29, 2013 - Drexel 85, UA 83

Played a quadruple-overtime game: Feb. 12, 1972 - UA 103, LSU 99

Shot 60% or better in a half: March 17, 2015 - 63.0% in 1st half vs. Illinois

Failed to hit a three-pointer in a game:Dec. 4, 2010 vs. Purdue (190 games)

Had at least 15 steals in a game: Feb. 20, 2013 vs. Mississippi State (18)

Forced 25 turnovers in a game: Nov. 11, 2012 vs. West Alabama (25)

Played a ranked opponent (AP poll): Feb. 10, 2016 vs. No. 15 Texas A&M (won, 63-62) Beat a ranked opponent at neutral site: Jan. 13, 2016 vs. No. 19 South Carolina (won, 73-50)

Beat a ranked opponent at home: Feb. 10, 2016 vs. No. 15 Texas A&M (won, 63-62)

Beat a ranked opponent on the road: Feb. 21, 2004 in Starkville, Miss. (beat No. 4 Mississippi State, 77-73)

Beat a top-10 opponent: Feb. 18, 2006 vs. No. 8 Tennessee (won, 92-79)

Beat a top-10 opponent on the road: Feb. 21, 2004 in Starkville, Miss. (beat No. 4 Mississippi State, 77-73)

Beat a top-5 opponent: Mar. 20, 2004 vs. No. 1 Stanford (NCAA tournament; won, 70-67)

Beat a top-5 opponent on the road: Feb. 21, 2004 in Starkville, Miss. (beat No. 4 Mississippi State, 77-73)

Played a No. 1 ranked opponent: Jan. 31, 2015 vs. No. 1/1 Kentucky (lost, 70-55)

Beat a No. 1 ranked opponent on the road: Jan. 28, 1983 at No. 1 UCLA (won,

Beat a No. 1 ranked opponent: Mar. 20, 2004 vs. No. 1 Stanford (NCAA tournament (won, 70-67)

INDIVIDUAL

70-67)

Had a player score 50 points: Michael Nordholz (50) vs. Southern Miss, 12/12/76 (single-game scoring record)

Had a player score 40 points: Reggie King (43) vs. Virginia, 12/29/78

Had a player score 35 points: Retin Obasohan (35) at LSU, 2/17/16

Had a player score 30 points: Retin Obasohan (35) at LSU, 2/17/16

Had a player grab 20 rebounds: Richard Hendrix (23) vs. Troy, 11/9/07 Had a player dish out 11 or more assists: Mikhail Torrence (11) vs. LSU, 1/27/10

Had a player block five shots: Jimmie Taylor (5) vs Florida, 2/13/16

Had a player block 10 shots: Roy Rogers (10) vs LSU, 2/17/1996

Had a player with seven or more steals in a game:

Jeremy Hays (8) vs Oregon State, 12/12/1998

Had two players record a double-double in same game:

JaMychal Green (14 pts. 11 rebs.), Tony Mitchell (10 pts., 12 rebs.) vs Kentucky, Dec. 12, 2010

Had three players record a double-double in same game:

Jermareo Davidson (12 pts, 12 rebs), Alonzo Gee (22 pts, 10 rebs), Richard Hendrix (18 pts, 12 rebs) vs Louisiana Monroe, Nov. 28, 2006

Had a player record a double-double in three consecutive games:

Richard Hendrix (24 pts, 16 rebs vs. Florida, 17 pts, 11 rebs at. Arkansas, 19 pts, 10 rebs at Georgia) (Jan. 8, Jan. 13, Jan. 16, 2008)

Had a player record a double-double in four consecutive games:

Richard Hendrix (19 pts, 13 rebs vs. Chicago State, 24 pts, 16 rebs vs. Florida, 17 pts, 11 rebs at Arkansas, 19 pts, 10 rebs at Georgia) (Jan. 4, Jan. 8, Jan. 13, Jan. 16 2008)

Had a player record a triple-double: Roy Rogers (27 pts, 10 rebs, 10 blocks) vs. LSU, Feb. 17, 1996

Had two players score 20 points in a game:

Retin Obasohan (35) and Justin Coleman (21) at LSU, Feb. 17, 2016

Had five or more players score in double figures:

Rriley Norris (18), Retin Obasohan (16), Justin Coleman (14), Arthur Edwards (11) and Jimmie Taylor (11) vs. Missouri (Feb. 2, 2016)



BRANDON AUSTIN

Montgomery, Ala. (Carver-Montgomery)

CAREER HIGHS

Points	7	Winthrop (12/16/15)
Field Goals	3	Winthrop (12/16/15)
FG Att.	7	vs. Xavier (11/26/15)
3-Point FG	1	5X, last vs. Texas A&M (2/10/16)
3-Point Att.	6	at Dayton (11/17/15)
Free Throws	1	at Vanderbilt (1/16/16)
FT Att.	1	2X, last at Mississippi State (2/2/16)
Rebounds	3	2X, last at Mississippi State (2/2/16)
Assists	1	South Carolina (1/13/16)
Steals	1	Norfolk State (1/2/16)
Blocks	1	3X, last at South Carolina (1/30/16)
Minutes	18	2X, last at Mississippi State (2/2/16)

2015-16 SEASON HIGHS

MISCELLANEOUS STATS CATEGORY

Double-digit scoring 20+ point games Double-digit rebounding Double-doubles Led UA in scoring Led UA in rebounding Led UA in three-pointers Led UA in assists Led UA in steals Led UA in blocks 5+ assist games 3+ three-pointers 3+ steal games 3+ block games

AUSTIN'S CAREER STATS

AUSTIN'S CAREER SEC STATS

YEAR 2015-16

YEAR

2015-16

TOTAL

Points	7	Winthrop (12/16/15)
Field Goals	3	Winthrop (12/16/15)
FG Att.	7	vs. Xavier (11/26/15)
3-Point FG	1	5X, last vs. Texas A&M (2/10/16)
3-Point Att.	6	at Dayton (11/17/15)
Free Throws	1	at Vanderbilt (1/16/16)
FT Att.	1	2X, last at Mississippi State (2/2/16)
Rebounds	3	2X, last at Mississippi State (2/2/16)
Assists	1	South Carolina (1/13/16)
Steals	1	Norfolk State (1/2/16)
Blocks	1	3X, last at South Carolina (1/30/16)
Minutes	18	2X, last at Mississippi State (2/2/16)

2015-1

2015-16 (FRESHMAN SEASON)

- Was 2-of-3 from the field to finish with four points and grabbed a season-high tying three rebounds and 18 minutes of action at Mississippi State (2/2)
- Set a season high with seven points against Winthrop (12/16) on 3-of-6 shooting in 18 minutes
- Scored four points in four minutes against then-No. 17 Notre Dame (11/29)
- Played 15 minutes against then-No. 23 Xavier (11/26) and scored four points
- Scored three points in the win over Texas A&M (2/10) • Played 14 minutes and tallied three points against Dayton (11/17)
- · Grabbed a season-high three rebounds while recording his first block against Oregon (12/21)


· Saw first collegiate action and scored his first basket vs. Kennesaw State (11/13)

- · Played at Carver-Montgomery High School under head coach and former Crimson Tide basketball player
- J.J. Jackson
- Named the 6A state-tournament MVP and led his team to the 2015 state championship
- Selected to the 2015 Alabama Boys All-Star Basketball Team
- Named as a 6A First Team All-State honoree by the Alabama Sports Writers Association
- Nominated to play in the McDonald's All-American Game
- Ranked No. 2 in the state of Alabama by MaxPreps and No. 5 by 247Sports
- Invited to Nike's Elite 100 camp
- Averaged 18 points per game as a senior including a game-high 16 point performance in the Alabama-Mississippi Classic
- Averaged 15 points, seven rebounds and four assists a game as a junior
- · Led his team to the state Final Four all four years

• Played in the 2014 AHSAA North-South All-Star game and was named the MVP of the South team with a game-high 15 points.

AUSTIN'S 2015-16 GAME-BY-GAME STATS

ithrop (12	2/10/15)																									
throp (12	2/16/15)	<u>oppon</u>			DATE	GS N	IIN F	G FG/	A PCT	3FG	FGA	PCT	FT	FTA	PCT	OFF	DEF	TOT	AVG	PF	A	TO	BLK	STL	PTS	AVG
Kavier (11	(26/15)		INESAW	STATE	11/13		5	1 2		0	1	.000	0	0	.000	0	0	0	0.0	0	0	0	0	0	2	2.0
as A&M (/		TON		11/17	1	4			1	6	.167	0	0	.000	0	1	1	0.5	1	0	0	0	0	3	2.5
avton (11	<u> </u>			AFAYETTI			_	DN																		
			avier		11/26			2 7		0	4	.000	0	0	.000	1	0	1	0.7	1	0	0	0	0	4	3.0
derbilt (1			Vichita St		11/27			$\frac{1}{0}$.000	0	0	.000	0	0	.000	0	0	0	0.5	1	0	0	0	0	0	2.3
ssippi State	e (2/2/16)		lotre Dan uthern M		11/29 12/4) 1	.000	0	1	.000	0	0	.000	0	1	1	0.4	0	0	0	0	0	0	1.8
ssippi State	e (2/2/16)		emson	1155	12/13			$\frac{5}{0}$		0	0	.000	0	0	.000	0	0	0	0.4	0	0	0	0	0	0	1.3
arolina (1	/13/16)		TRHOP		12/15		.8 .			1	2	.500	0	0	.000	0	1	1	0.5	1	0	1	0	0	7	2.0
olk State (GON		12/21		5			0	1	.000	0	0	.000	0	3	3	0.8	0	0	0	1	0	2	2.0
Carolina (<u> </u>	JACI	KSONVI	LLE STATI	E 12/29	1	0	1 5	.200	1	4	.250	0	0	.000	0	1	1	0.8	0	0	0	0	0	3	2.1
· · · · ·	<u> </u>	NOF	RFOLK S	TATE	1/2		8 () 1	.000	0	1	.000	0	0	.000	0	0	0	0.7	0	0	1	0	1	0	1.9
ssippi State	e (2/2/16)	at O	e Miss		1/7			DN	Р																	
			TUCKY		1/9) 2		0	1	.000	0	0	.000	0	1	1	0.8	2	0	1	1	0	0	1.8
			TH CAR	OLINA	1/13			0 1	.000	0	1	.000	0	0	.000	0	0	0	0.7	0	1	0	0	0	0	1.6
			inderbilt		1/16		0			0	1	.000	1	1	1.000	0	2	2	0.8	0	0	0	0	0	3	1.7
-16	CAREER		ıburn		1/19		5			1	2	.500	0	0	.000	0	0	0	0.7	0	0	0	0	0	3	1.8
		LSU	NESSEE		1/23) <u>1</u>) 1	.000	0	1	.000	0	0	.000	0	1	1	0.8	0	0	0	0	0	0	1.7
			uth Caro		1/26			$\frac{1}{0}$		0	0	.000	0	0	.000	0	1	1	0.7	1	0	2	1	0	0	1.6
			ississippi		2/2			23		0	1	.000	0	1	.000	1	2	3	0.8	1	0	0	0	0	4	1.5
			SOURI	orace	2/2) 4		0	2	.000	0	0	.000	2	0	2	0.9	1	0	0	0	0	0	1.6
			AS A&M	[2/10		6			1	2	.500	0	0	.000	1	0	1	0.9	1	0	0	0	0	3	1.6
			orida		2/13			0 1	.000	0	1	.000	0	0	.000	1	1	2	1.0	2	0	0	0	0	0	1.5
		at LS	U		2/17		2 (0 0	.000	0	0	.000	0	0	.000	0	0	0	0.9	0	0	0	0	0	0	1.5
	1		SISSIPPI	STATE	2/20																					
			entucky		2/23																					
			URN		2/27		_								_						_			_		
			ANSAS		3/2		_														_					
	1	<u>at G</u>	eorgia		3/5		_																	_		_
MIN	AVG	FG	FGA	PCT	3FG	3FGA	PCT		FT	FTA	PC	т	OFF	DEF	TO	T AV	6 5	F	FO	AST	TO	BL	K ST	ri p	TS	AVG
205	8.9	14	50	.280	5	34	.147		1	2	.50		6	15					0	1	5	3			34	1.5
205	8.9	14	50	.280	5	34	.147		1	2	.50		6	15				2	0	1	5	3			34 34	1.5
205	0.9	14	50	.280	3	54	.14/		1	2	.50	U	0	15	21	U. 1	9 1	2	U	1	3	3		1	94	1.5
MIN	AVG	FG	FGA	PCT	3FG	3FGA	PCT		FT	FTA	PC		OFF	DEF				F	FO	AST	TO	BL			PTS	AVG
101	8.4	5	19	.263	2	13	.154		1	2	.50	0	5	8	13	31.	1 8	8	0	1	3	2	. (0 1	13	1.1



23 0

23

GP

12 0

1.1





6-6 • 210 • So.

CHRISTIAN CLARK

Chester, Va. (Thomas Dale)

CAREER HIGHS

Points		
Field Goals		
FG Att.	1	Norfolk State (1/2/16)
3-Point FG		
3-Point Att.		
Free Throws		
FT Att.		
Rebounds	1	at Dayton (11/17/15)
Assists		
Steals		
Blocks		
Minutes	2	2X, last vs. South Carolina (1/13/16)

2015-16 SEASON HIGHS

2015-16 (SOPHOMORE SEASON)

- Saw one minute of action against Missouri (2/6)
- Played two minutes in the win over South Carolina (1/13)
- Saw two minutes of action in the win over Norfolk State (1/2)
- Played one minute against then-No. 23 Xavier (11/26)
- Saw his first collegiate action at Dayton (11/17) and grabbed one rebound
- Walked on at Alabama prior to the 2014-15 season
- Earned his spot through walk-on tryouts
- Did not play in any games and only dressed for the team's final 10 contests.
- A four-year letterwinner at Thomas Dale High School under head coach Eddie Goss
- · A second team all-district honoree as a high school senior
- Selected to the Virginia all-star game in 2014
- Helped Thomas Dale to a runner-up finish in the region in 2013 and a third-place finish in 2014
- Played for Team Richmond on the AAU circuit
- Also competed in track and field for his high school.

CLARK'S 2015-16 GAME-BY-GAME STATS

Points					02.1				0/11112		•																		
Field Goals					OPPON	NENT		DATE	GS	MIN	FG	FGA PCT	3FG	FGA	PCT	FT	FTA	PCT	OFF	DEF	TOT	AVG	PF	A	TO	BLK	STL	PTS	AVG
FG Att. 1		Norfe	olk State	e (1/2/16)	KEN	NESAW	STATE	11/13]	DNP																	
3-Point FG		110110	, in orace	0 (1/2/10)	 DAY 	YTON		11/17		1	0	0 .000	0	0	.000	0	0	.000	1	0	1	1.0	1	0	0	0	0	0	0.0
							LAFAYETT			_		DNP	_																
3-Point Att.						Kavier		11/26		1		0 .000	0	0	.000	0	0	.000	0	0	0	0.5	0	0	0	0	0	0	0.0
Free Throws						Wichita St		11/27		-		DNP	_											_					
FT Att.						Notre Dan		11/29		-		DNP													_		_		_
Rebounds 1		at D	avton (1	11/17/15)		outhern M	Aiss	12/4		-		DNP DNP	-											-	-				
Assists		ut D	uyton (1	11/1//10/	= <u>at G</u>	lemson NTRHOP		12/13		1	0	0 .000	0	0	.000	0	0	.000	0	0	0	0.3	0	0	0	0	0	0	0.0
						EGON		12/10		1		0 .000 DNP	0	0	.000	0	0	.000	0	0	0	0.5	0	0	0	0	0	0	0.0
Steals							LLE STAT			_		DNP DNP	-										-	-					-
Blocks						RFOLK S		1/2		2	0	1 .000	0	0	.000	0	0	.000	0	0	0	0.3	0	0	0	0	0	0	0.0
Minutes 2 2X	K, last v	s. South	Carolina	a (1/13/16)		le Miss		1/2		-		DNP	Ŭ	0	.000			.000	0			0.5				0			0.0
						NTUCKY		1/9		-		DNP											-						-
					SOU	JTH CAR	ROLINA	1/13		2	0	0 .000	0	0	.000	0	0	.000	0	0	0	0.2	0	0	0	0	0	0	0.0
MISCELLANEOUS STATS					at Va	anderbilt		1/16]	DNP																	
CATEGORY		2014	-15	CAREER		uburn		1/19				DNP																	
Double-digit scoring	r				- LSU			1/23				DNP																	
0	·					NESSEE		1/26		_		DNP																	
20+ point games	1.					outh Caro		1/30		1	0	0 .000	0	0	.000	0	0	.000	0	0	0	0.2	0	0	1	0	0	0	0.0
Double-digit reboun	ding					lississippi	State	2/2				DNP																	
Double-doubles						SOURI		2/6		1	0	0 .000	0	0	.000	0	0	.000	0	0	0	0.1	0	0	0	0	0	0	0.0
Led UA in scoring						<u>(AS A&M</u> lorida	1	2/10 2/13		-		DNP DNP	-											-	_				
Led UA in reboundir	nσ				- at Fi			2/13		-		DNP DNP	-												-				-
Led UA in three-poin	0					SISSIPPI	STATE	2/17		_		DNP	-										-	-					
	inters					entucky	JIAIL	2/23		_			_					_					-	_					
Led UA in assists						BURN		2/27		_													-				-		-
Led UA in steals						KANSAS		3/2		-													-						-
Led UA in blocks						eorgia		3/5																					
5+ assist games																													
3+ three-pointers					-																								
· · · · · · · · · · · · · · · · · · ·					-																								
3+ steal games					-																								
3+ block games																													
CLARK'S CAREER STATS																													-
YEAR	GP	GS	MIN	AVG	FG	FGA	PCT	3FG	3FGA	P	CT	FT	FTA	PC	т	OFF	DEF	TOT	AV	3 P	F	FO	AST	TO	BLM	STL	. PT	S	AVG
2015-16	7	0	9	1.3	0	1	.000	0	0	.00)0	0	0	.00	0	1	0	1	0.1	L :	1	0	0	1	0	0	0)	0.0

.000

0.1 1 0 0

2015-16 TOTAL

0

1.3

.000

0 0

CLARK'S CAREER S	EC STATS																								
YEAR	GP	GS	MIN	AVG	FG	FGA	PCT	3FG	3FGA	PCT	FT	FTA	PCT	OFF	DEF	TOT	AVG	PF	FO	AST	TO	BLK	STL	PTS	AVG
2015-16	3	0	4	1.3	0	0	.000	0	0	.000	0	0	.000	0	0	0	0.0	0	0	0	1	0	0	0	0.0
TOTAL	2	0	4	12	0	0	000	0	0	000	0	0	000	0	0	0	0.0	0	0	0	1	0	0	0	0.0

0 0

.000



0 0 0 0.0



JUSTIN COLEMAN

Birmingham, Ala. (Wenonah)

CAREER HIGHS

OMILEENTHONIO		
Points	24	Oregon (12/21/15)
Field Goals	7	Oregon (12/21/15)
FG Att.	16	2X, last vs. Oregon (12/21/15)
3-Point FG	5	2X, last at LSU (2/17/16)
3-Point Att.	9	2X, last vs. Xavier (11/26/15)
Free Throws	7	at Arkansas (1/22/15)
FT Att.	8	at Arkansas (1/22/15)
Rebounds	52	X, last vs. South Carolina (1/13/16)
Assists	8	Louisiana (11/20/15)
Steals	3 3	3X, last vs. Louisiana (11/20/15)
Blocks		
Minutes	37	at Ole Miss (1/7/16)

2015-16 SEASON HIGHS

Points	24	Oregon (12/21/15)
Field Goals	7	Oregon (12/21/15)
FG Att.	16	2X, last vs. Oregon (12/21/15)
3-Point FG	5	at LSU (2/17/16)
3-Point Att.	9	Louisiana (11/20/15)
Free Throws	6	3X, last vs. Jacksonville St. (12/29/15)
FT Att.	6	5X, last vs. Missouri (2/6/16)
Rebounds	5 2	X, last vs. South Carolina (1/13/16)
Assists	8	Louisiana (11/20/15)
Steals	3	Louisiana (11/20/15)
Blocks		
Minutes	37	at Ole Miss (1/7/16)

001E 10

CADEED

AVG MIN

21.4

20.1 622

614 18.1

651 26.0

1265

MIN AVG

298 16.6

324 24.9

MISCELLANEOUS STATS

COLEMAN'S CAREER STATS

COLEMAN'S CAREER SEC STATS

YEAR

2014-15

2015-16

TOTAL

YEAR

2014-15

2015-16

TOTAL

GATEGORY	2010-10	LAKEEK
Double-digit scoring	9	13
20+ point games	2	3
Double-digit rebounding		
Double-doubles		
Led UA in scoring	4	6
Led UA in rebounding		
Led UA in three-pointers	5	11
Led UA in assists	15	21
Led UA in steals	5	10
Led UA in blocks		
5+ assist games	10	11
3+ three-pointers	3	5
3+ steal games	1	3
3+ block games		
-		

GP GS

34 9

25

59

GP

18

31

16

2015-16 (SOPHOMORE SEASON)

• Leads the team in assists per game (3.4) and free throw percentage (.913)

• Leads the SEC and is fourth in the nation in free throw percentage (63-of-69)

• Scored a game-high and career-high 24 points against Oregon (12/21) while setting a career high in field goals (7) and matching his highs in field goal attempts (16) and minutes (36)

• Finished with 21 points at LSU (2/17) while dishing out five assists and matching his career high with five threes • Led the team in scoring with 18 points against Winthrop (12/16), while also dishing out at least five assists for the fourth time this season

 Scored 15 points and had four rebounds while shooting 3-of-5 from beyond the arc at Mississippi State (2/2) • Scored 14 points against Missouri (2/6) while recording

five assists and going 5-of-6 at the free throw line

• Scored 14 points, going a perfect 5-of-5 from the free

throw line and added six dimes while also matching his career high with five rebounds against South Carolina (1/16) • Finished with nine points at Auburn while leading the team with five assists

- Made first start of the season at Clemson (12/13) and dished out five assists while grabbing a career-high five rebounds
- Finished with 10 points while going a perfect 4-of-4 from the free throw line at Florida (2/13)
- Scored a team-high 10 points against then-No. 23 Xavier (11/26)

· Collected a career-high eight assists (compared to just one turnover) and also led the team with three steals and against Louisiana (11/20)

- Also led the team in scoring with 18 points against the Ragin' Cajuns while going a perfect 6-of-6 from the free throw line
- Had five assists and added six points in 27 minutes in the season opener against Kennesaw State (11/13)
 - A member of the SEC First Year Academic Honor Roll

• Finished third on the team with 48 assists (1.4 per game)

• Notched career-highs of 22 points and five three-pointers, all coming in the second half at Arkansas (1/22/15)

• Played in all 34 games, starting in nine contests

• Led UA in three-pointers and assists six times and in steals five times

COLEMAN'S 2015-16 GAME-BY-GAME STATS

PPONENT	DATE	GS MI	N FG	FGA	PCT	3FG	FGA	PCT	FT	FTA	PCT	OFF	DEF	TOT	AVG	PF	A	TO	BLK	STL	PTS	A
CENNESAW STATE	11/13	22	7 1	5	.200	1	3	.333	3	4	.750	0	1	1	1.0	2	5	2	0	2	6	6
DAYTON	11/17	19) 1	5	.200	1	3	.333	0	0	.000	0	1	1	1.0	0	2	3	0	1	3	4
OUISIANA-LAFAYETTI	E 11/20	22	7 5	16	.313	2	9	.222	6	6	1.000	0	3	3	1.7	3	8	1	0	3	18	9
s. Xavier	11/26	2	1 3	8	.375	2	7	.286	2	2	1.000	0	3	3	2.0	2	2	1	0	1	10	9
s. Wichita State	11/27	24	4 1	10	.100	0	7	.000	1	2	.500	1	3	4	2.4	0	1	2	0	0	3	8
s. Notre Dame	11/29	22	2 1	4	.250	0	3	.000	0	0	.000	0	2	2	2.3	1	2	2	0	0	2	7
t Southern Miss	12/4	18	3 2	6	.333	0	4	.000	3	4	.750	0	2	2	2.3	3	3	3	0	0	7	7
t Clemson	12/13	* 30) 1	5	.200	1	5	.200	0	0	.000	2	3	5	2.6	2	5	3	0	1	3	6
VINTRHOP	12/16	* 30	5 5	11	.455	3	5	.600	5	5	000	0	3	3	2.7	1	5	3	0	1	18	7
DREGON	12/21	* 30		16	.438	4	7	.571	6		000	2	1	3	2.7	0	6	3	0	1	24	9
ACKSONVILLE STATE		* 30		6	.000	0	5	.000	6		.000	0	0	0	2.5	2	3	5	0	2	6	9
JORFOLK STATE	1/2	* 3			.333	1	2	.500	2		.000	0	0	0	2.3	1	6	3	0	0	5	8
Dle Miss	1/7	* 37		9	.333	2	7	.286	0		.000	0	1	1	2.2	1	2	5	0	1	8	8
ENTUCKY	1/9	* 25		6	.167	1	4	.250	0	0	.000	0	0	0	2.0	3	2	0	0	0	3	8.
OUTH CAROLINA	1/13	24		8	.500	1	5	.200	5		1.000	0	5	5	2.2	1	6	3	0	1	14	8
t Vanderbilt	1/15	27		4	.500	0	2	.000	0	0	.000	1	2	3	2.3	2	3	1	0	0	4	8
Auburn	1/10	27		7	.286	0	3	.000	5	6	.833	0	4	4	2.4	3	5	2	0	1	9	8
SU	1/19	17		6	.167	1	4	.250	0	0	.000	0	0	<u>4</u> 0	2.4	0	0	0	0	1	3	8
ENNESSEE	1/25	11		2	.000	0	4	.000	0	0	.000	0	1	1	2.2	2	1	3	0	0	0	7
t South Carolina	1/26	20			.000	0	2	.000	0	0	.000	0	1	1	2.2	0	4	3	0	0	0	7
t Mississippi State	2/2	20			.444	3	5	.600	4		.000	0	4	4	2.1	1	2	2	0	0	15	7
I Mississippi State AISSOURI	2/2	2:		9	.444	3	4	.250	4		.833	0	3	3	2.2	3	5	3	0	1	15	8
	2/6				.000	0	3	.000	2		.000	1	3	2	2.2	2	2	3	0	2	2	7
EXAS A&M		29																				
t Florida	2/13	20		5	.400	2	4	.500	4		.000	0	2	2	2.2	0	1	1	0	0	10	7
t LSU	2/17	26	5 6	10	.600	5	8	.625	4	5	.800	0	1	1	1.5	1	5	2	0	0	21	8
AISSISSIPPI STATE	2/20		_			_														_		-
t Kentucky	2/23		-																	_		-
UBURN	2/27					_																_
RKANSAS	3/2		_			_														_		-
t Georgia	3/5		_															_		_		
G FGA PCT	3FG	3FGA	PCT		FT	FTA	PC		OFF	DEF	TOT			F	FO	AST	T0	BLK	STL			AVG
1 158 .259	26	109	.239		39	52	.750		8	28	36			3	0	48	37	0	19	14		4.3
7 180 .317	31	112	.277		53	69	.913	3	7	47	54	2.2	3	6	0	86	55	0	19	20)8	8.3
8 338 .290	57	221	.258	1	02	121	.843	3	15	75	90	1.5	; 6	9	0	134	92	0	38	35	55	6.0
							_	_						_								
G FGA PCT	3FG	3FGA	PCT		FT	FTA	PC	г	OFF	DEF	TOT	AVG	i P	F	FO	AST	TO	BLK	STL	P	S	
G FGA PCT 5 72 .208	3FG	3FGA 54	PCT .222		FT 27	FTA 36	PC .750		OFF 4	DEF	TOT 18	AV6			FO	AST 21	TO 15	BLK 0	STL 10	P 6		
)) 2								9	AVG 3.8 7.9





6-6 • 217 • Gr.

ARTHUR EDWARDS

Washington, D.C. (New Mexico)

CAREER HIGHS

Points	17	3X, last vs. LSU (1/23/16)
Field Goals	6	3X, last at Ole Miss (1/7/16)
FG Att.	12	2X, last at Mississippi State (2/2/16)
3-Point FG	5	3X, last at Ole Miss (1/7/16)
3-Point Att.	9	2X, last at LSU (2/17/16)
Free Throws	4	5X, last vs. LSU (1/23/16)
FT Att.	7	vs. Boston College (11/20/14)
Rebounds	8	vs. Air Force (3/11/15)
Assists	4	South Carolina (1/13/16)
Steals	3	at UNLV (1/21/15)
Blocks	2	at Mississippi State (2/2/16)
Minutes	37	Jacksonville State (12/29/15)

2015-16 SEASON HIGHS

Points	17	3X, last vs. LSU (1/23/16)
Field Goals	6	3X, last at Ole Miss (1/7/16)
FG Att.	12	2X, last at Mississippi State (2/2/16)
3-Point FG	5	3X, last at Ole Miss (1/7/16)
3-Point Att.	9	2X, last at LSU (2/17/16)
Free Throws	4	3X, last vs. LSU (1/23/16)
FT Att.	5	2X, last vs. Missouri (2/6/16)
Rebounds	62	X, last vs. Winthrop (12/16/15)
Assists	4	South Carolina (1/13/16)
Steals	2	6X, last at Florida (2/13/16)
Blocks	2	at Mississippi State (2/2/16)
Minutes	37	Jacksonville State (12/29/15)

MISCELLANEOUS STATS CATEGORY 2015-16 CARFFR Double-digit scoring 14 15 20+ point games Double-digit rebounding Double-doubles Led UA in scoring 1 Led UA in rebounding 1 Led UA in three-pointers 12 12 Led UA in assists 1 Led UA in steals 3 3 Led UA in blocks 2 5+ assist games 9 3+ three-pointers 9 3+ steal games 3+ block games

2015-16 (SENIOR SEASON)

• Leads team with 54 made threes and is second in threepoint percentage (.400), which ranks fifth in the SEC • Has reached double figures in 14 of the last 20 games he has played and is second on the team with 14 double-

digit scoring contests

• Third on the team in rebounding (3.9 rpg) and scoring (9.7 ppg)

• Matched career highs of 17 points and five threes at Ole Miss (1/7) while going 6-of-8 from the field

• Set a career high in scoring for the second consecutive game with 17 at Southern Miss (12/4) while making a career best five three-pointers

• Scored a career-high-tying 17 points and was a perfect 4-of-4 at the free throw line against LSU (1/23)

· Led the team with a game-high 16 points against Jacksonville State (12/29) while matching a career high with three assists in a career-high 37 minutes

• Put up 15 points on a career high-tying 5 threes against Norfolk State (1/2)

• Scored 15 points, all in the first half, on 6-of-7 shooting against then-No. 17 Notre Dame (11/26)

- Finished with 12 points and a career-high two blocks at Mississippi State (2/2)
- Collected 12 points while matching his career high in three point attempts (9) at LSU (2/17)
- Put up a dozen points on 4-of-6 shooting while going 3-of-4 from deep in the loss to Oregon (12/21)
- Played in 38 contests during his two seasons for the Lobos, including 22 games during the 2014-15 season
- Missed eight games last season due to an injury midway through the non-conference portion of the schedule
- Averaged 3.9 points and 2.0 rebounds in 12.0 minutes per game
- Appeared in 15 games in his first season at New Mexico in 2013-14
- Played one season at Northwest Florida State College and helped the Raiders to a 30-4 overall record on the season,
- advancing to the national championship game in Hutchinson, Kan.

• Named second team All-Panhandle Conference

EDWARDS' 2015-16 GAME-BY-GAME STATS

OPPONENT	DATE	GS	MIN	FG	FGA	PCT	3FG	FGA	PCT	FT	FTA	PCT	OFF	DEF	TOT	AVG	PF	A	TO	BLK	STL	PTS	AVG
KENNESAW STATE	11/13	*	21	2	7	.286	2	5	.400	0	2	.000	0	5	5	5.0	5	2	2	1	2	6	6.0
DAYTON	11/17	*	21	2	6	.333	1	3	.333	0	0	.000	1	1	2	3.5	3	1	1	0	0	5	5.5
LOUISIANA-LAFAYETT	E 11/20	*	21	5	6	.833	2	3	.667	0	0	.000	1	4	5	4.0	4	2	4	0	1	12	7.7
vs. Xavier	11/26	*	17	1	6	.167	1	5	.200	0	0	.000	1	2	3	3.8	4	1	2	1	0	3	6.5
vs. Wichita State	11/27	*	23	0	5	.000	0	2	.000	4	4	1.000	2	3	5	4.0	1	2	0	1	0	4	6.0
vs. Notre Dame	11/29	*	35	6	7	.857	3	4	.750	0	0	.000	0	2	2	3.7	3	0	2	0	2	15	7.5
at Southern Miss	12/4	*	32	6	9	.667	5	8	.625	0	0	.000	1	4	5	3.9	1	0	1	0	0	17	8.9
at Clemson	12/13	*	32	1	5	.200	1	4	.250	0	1	.000	2	4	6	4.1	1	2	4	1	2	3	8.1
WINTRHOP	12/16	*	30	5	9	.556	1	4	.250	0	0	.000	0	6	6	4.3	2	2	3	1	1	11	8.4
OREGON	12/21	*	28	4	6	.667	3	4	.750	1	3	.333	0	4	4	4.3	3	2	2	0	0	12	8.8
JACKSONVILLE STAT	E 12/29	*	37	5	11	.455	2	7	.286	4	4	1.000	0	5	5	4.4	2	3	1	0	0	16	9.5
NORFOLK STATE	1/2	*	29	5	12	.417	5	9	.556	0	0	.000	0	1	1	4.1	1	3	1	0	0	15	9.9
at Ole Miss	1/7	*	35	6	8	.750	5	6	.833	0	0	.000	0	4	4	4.1	4	2	5	0	2	17	10.5
KENTUCKY	1/9	*	25	3	9	.333	2	6	.333	3	5	.600	0	3	3	4.0	3	0	2	0	0	11	10.5
SOUTH CAROLINA	1/13	*	24	1	5	.200	1	4	.250	0	0	.000	0	5	5	4.1	3	4	3	0	0	3	10.0
at Vanderbilt	1/16	*	24	4	9	.444	4	8	.500	0	0	.000	1	3	4	4.1	4	0	1	0	0	12	10.1
at Auburn	1/19	*	26	1	4	.250	0	3	.000	0	0	.000	0	4	4	4.1	5	1	0	0	0	2	9.6
LSU	1/23	*	35	5	11	.455	3	7	.429	4	4	1.000	1	3	4	4.1	1	1	1	0	0	17	10.1
TENNESSEE	1/26	*	33	3	9	.333	2	7	.286	0	0	.000	0	4	4	4.1	1	0	2	1	2	8	9,9
at South Carolina	1/30	*	35	2	8	.250	0	4	.000	3	4	.750	2	3	5	4.1	4	1	3	0	1	7	9.8
at Mississippi State	2/2	*	30	5	12	.417	2	7	.286	0	0	.000	2	2	4	4.1	1	0	3	2	1	12	9.9
MISSOURI	2/6	*	26	3	9	.333	3	8	.375	2	5	.400	1	3	4	4.1	3	1	4	1	0	11	10.0
TEXAS A&M	2/10	*	28	3	8	.375	2	6	.333	0	0	.000	0	4	4	4.1	4	2	3	0	1	8	9.9
at Florida	2/13	*	22	2	6	.333	0	2	.000	0	0	.000	0	1	1	4.0	5	1	2	0	2	4	9.6
at LSU	2/17	*	35	4	9	.444	4	9	.444	0	0	.000	1	2	3	39	2	2	3	0	0	12	9.7
MISSISSIPPI STATE	2/20							,															
at Kentucky	2/23																						
AUBURN	2/27																						
ARKANSAS	3/2																						
at Georgia	3/5																						
	270																						

EDWARDS' CAREER STATS

YEAR	GP	GS	MIN	AVG	FG	FGA	PCT	3FG	3FGA	PCT	FT	FTA	PCT	OFF	DEF	TOT	AVG	PF	FO	AST	TO	BLK	STL	PTS	AVG
2013-14	15	0	10	8.0	5	28	.179	1	18	.056	3	4	.750	4	4	8	0.5	21	0	3	6	4	4	14	0.9
2014-15	22	2	263	12.0	26	72	.361	8	36	.222	26	39	.667	12	32	44	2.0	37	0	17	31	4	11	86	3.9
2015-16	25	25	704	28.2	84	196	.429	54	135	.400	21	32	.656	16	82	98	3.9	70	3	35	55	9	17	243	9.7
TOTAL	62	27	1087	17.5	115	296	.389	63	189	.333	50	75	.667	32	118	150	2.4	128	3	55	92	17	32	343	5.5

EDWARDS' CAREER SEC STATS

YEAR	GP	GS	MIN	AVG	FG	FGA	PCT	3FG	3FGA	PCT	FT	FTA	PCT	OFF	DEF	TOT	AVG	PF	FO	AST	TO	BLK	STL	PTS	AVG
2015-16	13	13	378	29.1	42	107	.393	28	77	.364	12	18	.667	8	41	49	3.8	40	2	15	32	4	9	124	9.5
TOTAL	13	13	378	29.1	42	107	.393	28	77	.364	12	18	.667	8	41	49	3.8	40	2	15	32	4	9	124	9.5





6-8 • 233 • Jr.

SHANNON HALE

Johnson City, Tenn. (Christ School)

CAREER HIGHS

OMILLENTINOTIO		
Points	27	at Ole Miss (2/26/14)
Field Goals	7	2X, last vs. Notre Dame (11/29/15)
FG Att.	17	2X, last at South Carolina (1/30/16)
3-Point FG	5	Louisiana (11/20/15)
3-Point Att.	9	at South Carolina (1/30/16)
Free Throws	10	at Ole Miss (2/26/14)
FT Att.	12	Ole Miss (2/11/14)
Rebounds	11	Southern Miss (11/20/14)
Assists	6	LSU (1/25/14)
Steals	3	Western Carolina (11/17/14)
Blocks	3	at Auburn (2/17/15)
Minutes	39	Ole Miss (2/11/14)

2015-16 SEASON HIGHS

Points	20	2X, last Tennessee (1/26/16)
Field Goals	7	vs. Notre Dame (11/29/15)
FG Att.	17	2X, last at South Carolina (1/30/16)
3-Point FG	5	Louisiana (11/20/15)
3-Point Att.	9	at South Carolina (1/30/16)
Free Throws	9	Tennessee (1/26/16)
FT Att.	10	Tennessee (1/26/16)
FT Att. Rebounds	10 8	Tennessee (1/26/16) Tennessee (1/26/16)
		· · · · · · · · · · · · · · · · · · ·
Rebounds	8	Tennessee (1/26/16)
Rebounds Assists	8 4	Tennessee (1/26/16) LSU (1/23/16)
Rebounds Assists Steals	8 4 2	Tennessee (1/26/16) LSU (1/23/16) 2X, last at Florida (2/13/16)

MISCELLANEOUS STATS

CATEGORY	2015-16	CAREER
Double-digit scoring	12	37
20+ point games	2	3
Double-digit rebounding		1
Double-doubles		1
Led UA in scoring	5	11
Led UA in rebounding		7
Led UA in three-pointers	4	17
Led UA in assists	1	7
Led UA in steals	2	8
Led UA in blocks		10
5+ assist games		1
3+ three-pointers	2	7
3+ steal games		1
3+ block games		1

2015-16 (JUNIOR SEASON)

· Returned to the lineup against Texas A&M after missing two games (Mississippi State [2/2] and Missouri [2/6] due to an injured foot and finished with 10 points • Has 12 double-figure scoring games

• Tied a season-high with 20 points in the win over Tennessee (1/26) while recording season-best marks in rebounds (8), field goals attempted (17), free throws made (9) and attempted (10) and two steals

• Put up 16 points while going a perfect 4-of-4 from the free throw line at South Carolina (1/30)

• Scored 13 points in consecutive games at Vanderbilt (1/16) and at Auburn (1/19)

• Did not play against Winthrop (12/16), Oregon (12/21)

or Jacksonville State (12/29) due to a medical condition • Has led the team in scoring in five games on the season

and finished with double-digit points in 12 games

• Led the team with 13 points at Vanderbilt (1/16)

• Led the team in scoring in all three games of the

AdvoCare Invitational, averaging 16.3 ppg

• Is second on the team in scoring average (10.7 ppg) and third in field goals made (69)

- Scored 19 points, including three treys, in the win over then-No. 17 Notre Dame (11/29)
- Put up a season-high 20 points in 28 minutes in the victory over then-No. 20 Wichita State (11/27)
- Led the team with 18 points on 5-of-6 shooting from behind the arc against Louisiana (11/20)

• Set a career high in three-pointers (5) and season highs in field goals (6), rebounds (4), blocks (2) and minutes (34) vs. the Ragin' Cajuns

• Scored 12 points and made the game-winning steal and dunk at Clemson (12/13) while also grabbing seven rebounds

• Scored 13 points in 26 minutes in the season opener against Kennesaw State (11/13)

• Played in 28 games, starting 15, before suffering a season-ending injury (foot) in the first half against South Carolina (2/24/15)

- Finished fourth on the team in steals (21) and scoring (8.2 ppg)
- Matched his season-high with 14 points at Mississippi State (2/10/15)

• Tabbed to SEC All-Freshman team in 2013-14, becoming the first Alabama player to earn a spot on the all-freshman team since Trevor Releford in 2011

HALE'S 2015-16 GAME-BY-GAME STATS

OPPONENT	DATE	GS	MIN	FG	FGA	PCT	3FG	FGA	PCT	FT	FTA	PCT	OFF	DEF	TOT	AVG	PF	Α	TO	BLK	STL	PTS	AVG
KENNESAW STATE	11/13	*	26	4	11	.364	0	3	.000	5	7	.714	2	1	3	3.0	3	0	3	0	0	13	13.0
DAYTON	11/17	*	20	1	7	.143	0	1	.000	0	0	.000	0	3	3	3.0	1	0	6	0	1	2	7.5
LOUISIANA-LAFAYETT	'E 11/20	*	34	6	12	.500	5	6	.833	1	2	.500	1	3	4	3.3	1	1	1	2	0	18	11.0
vs. Xavier	11/26	*	26	4	10	.400	2	6	.333	0	0	.000	1	1	2	3.0	2	1	5	0	0	10	10.8
vs. Wichita State	11/27	*	28	6	10	.600	2	4	.500	6	7	.857	0	3	3	3.0	3	0	2	0	0	20	12.6
vs. Notre Dame	11/29	*	34	7	14	.500	3	6	.500	2	3	.667	0	5	5	3.3	4	0	0	0	0	19	13.7
at Southern Miss	12/4	*	23	3	10	.300	2	7	.286	1	1	1.000	0	2	2	3.1	1	1	3	1	0	9	13.0
at Clemson	12/13	*	30	5	16	.313	1	4	.250	1	1	1.000	5	2	7	3.6	3	2	3	1	1	12	12.9
WINTRHOP	12/16				DNF	•																	
OREGON	12/21				DNF)																	
JACKSONVILLE STAT	E 12/29				DNF	,																	
NORFOLK STATE	1/2		14	0	3	.000	0	1	.000	2	2	1.000	0	1	1	3.3	3	0	1	0	0	2	11.7
at Ole Miss	1/7		15	1	4	.250	1	4	.250	1	2	.500	0	2	2	3.2	1	0	2	1	0	4	10.9
KENTUCKY	1/9		26	1	9	.111	0	6	.000	4	6	.667	0	2	2	3.1	4	0	0	0	1	6	10.5
SOUTH CAROLINA	1/13		24	2	4	.500	2	4	.500	2	2	1.000	1	0	1	2.9	1	0	1	0	1	8	10.3
at Vanderbilt	1/16		29	6	14	.429	1	6	.167	0	2	.000	1	1	2	2.8	5	0	2	0	1	13	10.5
at Auburn	1/19		28	4	11	.367	2	8	.250	3	4	.750	1	3	4	2.9	4	2	1	0	0	13	10.6
LSU	1/23	*	34	2	10	.200	1	8	.125	2	3	.667	1	2	3	2.9	2	4	4	0	1	7	10.4
TENNESSEE	1/26	*	31	5	17	.294	1	4	.250	9	10	.900	5	3	8	3.3	0	0	1	0	2	20	11.0
at South Carolina	1/30	*	23	5	17	.294	2	9	.222	4	4	1.000	0	2	2	3.2	3	1	1	1	0	16	11.3
at Mississippi State	2/2			D	NP-IN	JURE	D																
MISSOURI	2/6			D	NP-IN	JURE	D																
TEXAS A&M	2/10		18	4	9	.444	2	5	.400	0	0	.000	2	1	3	3.2	2	0	3	0	1	10	11.2
at Florida	2/13		25	2	5	.400	1	1	1.000	5	6	.833	0	2	2	3.1	1	1	2	0	2	10	11.2
at LSU	2/17		19	1	6	.167	0	5	.000	0	0	.000	0	2	2	3.1	3	0	2	0	0	2	10.7
MISSISSIPPI STATE	2/20																						
at Kentucky	2/23																						
AUBURN	2/27																						
ARKANSAS	3/2																						
at Georgia	3/5																						

HALE	S CARE	ER STATS
------	--------	----------

YEAR	GP	GS	MIN	AVG	FG	FGA	PCT	3FG	3FGA	PCT	FT	FTA	PCT	OFF	DEF	TOT	AVG	PF	FO	AST	TO	BLK	STL	PTS	AVG
2013-14	31	20	698	22.5	88	203	.433	31	88	.352	67	106	.632	28	83	111	3.6	62	0	32	54	11	17	274	8.8
2014-15	28	15	542	19.4	75	180	.417	26	86	.302	54	77	.701	29	60	89	3.2	54	1	32	53	14	21	230	8.2
2015-16	20	11	507	25.4	69	199	.347	28	98	.286	48	62	.774	20	41	61	3.1	47	1	13	43	6	11	214	10.7
TOTAL	79	46	1747	22.1	232	582	.399	85	272	.313	169	245	.690	77	184	261	3.3	163	2	77	150	31	49	718	9.1

HALF'S CADEED SEC STATE

HALE 3 GANEEN SEG 3	JIAIS																								
YEAR	GP	GS	MIN	AVG	FG	FGA	PCT	3FG	3FGA	PCT	FT	FTA	PCT	OFF	DEF	TOT	AVG	PF	FO	AST	TO	BLK	STL	PTS	AVG
2013-14	18	17	505	28.1	64	147	.435	21	60	.350	60	87	.690	18	56	74	4.1	45	0	24	42	6	14	209	11.6
2014-15	15	8	286	19.1	35	89	.393	16	47	.340	25	34	.735	18	24	42	2.8	23	0	14	25	9	8	111	7.4
2015-16	11	3	272	24.7	33	106	.311	13	60	.217	30	39	.769	11	20	31	2.8	26	1	8	19	2	9	109	9.9
TOTAL	44	28	1063	24.2	132	342	.386	50	167	.299	115	160	.719	47	100	147	3.3	94	1	46	86	17	31	429	9.8



WWW.ROLLTIDE.COM

TWITTER @ALABAMAMBB



DONTA HALL

Luverne, Ala. (Luverne)

CAREER HIGHS

Points	7	at Dayton (11/17/15)
Field Goals	2	7X, last vs. Texas A&M (2/10/16)
FG Att.	4	3X, last vs. Texas A&M (2/10/16)
3-Point FG		
3-Point Att.		
Free Throws	3	at Dayton (11/17/15)
FT Att.	8	at Dayton (11/17/15)
Rebounds	10	Texas A&M (2/10/16)
Assists	1	4X, last vs. Missouri (2/6/16)
Steals	2	3X, last vs. Texas A&M (2/10/16)
Blocks	4	2X, last vs. Missouri (2/6/16)
Minutes	21	Texas A&M (2/10/16)

2015-16 SEASON HIGHS

MISCELLANEOUS STATS CATEGORY

Double-digit scoring 20+ point games Double-digit rebounding Double-doubles Led UA in scoring Led UA in rebounding

Led UA in three-pointers Led UA in assists Led UA in steals Led UA in blocks

5+ assist games 3+ three-pointers 3+ steal games 3+ block games

HALL'S CAREER STATS

HALL'S CAREER SEC STATS

YEAR

2015-16

TOTAL

YEAR

2015-16

TOTAL

Points	7	at Dayton (11/17/15)
Field Goals	2	7X, last vs. Texas A&M (2/10/16)
FG Att.	4	3X, last vs. Texas A&M (2/10/16)
3-Point FG		
3-Point Att.		
Free Throws	3	at Dayton (11/17/15)
FT Att.	8	at Dayton (11/17/15)
Rebounds	10	Texas A&M (2/10/16)
Assists	1	4X, last vs. Missouri (2/6/16)
Steals	2	3X, last vs. Texas A&M (2/10/16)
Blocks	4	2X, last vs. Missouri (2/6/16)
Minutes	21	Texas A&M (2/10/16)

2015-16

4

11

5

GS

11.7

10 19 .526

25 0

GI GS

13 0

2015-16 (FRESHMAN SEASON)

- Second on the team and is 11th in the SEC with 1.4 blocks per game
- Leads the team in field goal percentage (.615), making 24-of-39 attempts this season
- Ranks third in blocked shots and field goal percentage among all SEC freshmen
- Recorded season-highs of 10 rebounds and two steals, while adding six points vs Texas A&M (2/10)
- · Collected six rebounds, four points, three blocks and two steals before fouling out in 14 minutes against Tennessee (1/26)
- Blocked a season-high four shots at Ole Miss (1/7) in just eight minutes of action
- Had seven points while leading the team in rebounding (6) in 20 minutes of action at Dayton (11/17)
- Had six rebounds and four blocks in the win over Missouri (2/6)
- · Led the team with six rebounds at South Carolina
- (1/30) while adding four points and a block
- Blocked three shots against then-No. 23 Xavier (11/26)
- Scored four points and had a block in the win over then-No. 17 Notre Dame (11/29)
- Led the team with six rebounds against Kentucky (1/9)
- Blocked two shots and grabbed two rebounds in his first collegiate action vs. Kennesaw State (11/13)
- Came to Alabama after a standout career at Luverne High School under head coach Richard Dorsey
- Rated the No. 81 recruit nationally and No. 25 in the region by ESPN.com
- Tabbed the 2A Player of the Year by the Alabama Sports Writers Association
- Named as a 2A first team all-state honoree for the second straight season
- Averaged a triple-double during his senior season with 22.6 points, 18.1 rebounds and nearly 12 blocks per game
- Is the first student-athlete from Luverne High School to earn a D-I scholarship
- Selected to the 2015 Alabama-Mississippi All-Star game where he 15 points
 - Was the Class 2A District 3 Regional Winner of the Bryant-Jordan Student Achievement Regional Scholarship, awarded annually to the top student-athletes in the state

HALL'S 2015-16 GAME-BY-GAME STATS

lyton (1	1/1//13)																										
is A&M	(2/10/16)	OPPOI	NENT		DATE	GS M	IN	FG	FGA	PCT	3FG	FGA	PCT	FT	FTA	PCT	OFF	DEF	TOT	AVG	PF	A	TO	BLK	STL	PTS	AVG
s A&M	(2/10/16)	KEN	INESAW	STATE	11/13	1	4	1	1 1	000.1	0	0	.000	0	0	.000	1	1	2	2.0	0	0	0	2	0	2	2.0
	(2/10/10)	DAY	TON		11/17	2	.0	2	4	.500	0	0	.000	3	8	.375	2	4	6	4.0	2	0	0	1	1	7	4.5
		LOU	JISIANA-I	LAFAYETTE	11/20	1	3	0	1 .	.000	0	0	.000	1	2	.500	0	5	5	4.3	1	1	0	3	1	1	3.3
			Kavier		11/26		6	1		000.1	0	0	.000	1	3	.333	1	1	2	3.8	3	0	1	3	0	3	3.3
yton (1	1/17/15)		Vichita St		11/27	1		1		000.1	0	0	.000	0	0	.000	0	1	1	3.2	2	0	1	1	0	2	3.0
vton (1	1/17/15)		Notre Dan		11/29		4	2		000.1	0	0	.000	0	0	.000	0	0	0	2.7	2	0	1	1	0	4	3.2
<u> </u>	2/10/16)		outhern N	liss	12/4		6	0		.000	0	0	.000	0	0	.000	0	3	3	2.7	0	0	0	1	0	0	2.7
<u> </u>			lemson		12/13		7	2		.500	0	0	.000	0	0	.000	0	2	2	2.6	2	0	0	1	0	4	2.9
	(2/6/16)		NTRHOP		12/16		_	1	1 1		0	0	.000	0	0	.000	1	1	2	2.6	3	0	2	0	0	2	2.8
is A&M	(2/10/16)		EGON		12/21	1		2		1.000	0	0	.000	0	0	.000	0	2	2	2.5	2	0	0	1	0	4	2.9
issouri	(2/6/16)			LLE STATE			5	1		1.000	0	0	.000	0	0	.000	2	2	4	2.6	2	0	1	0	0	2	2.8
4.8-M (2/10/16)		RFOLK S	IAIE	1/2		7	1		.500	0	0	.000	0	0	.000	0	3	3	2.7	2	0	1	2	0	2	2.8
110101 (.	2/10/10)		le Miss		1/7		8	0		.000	0	0	.000	0	0	.000	0	2	2	2.6	5	0	0	4	0	0	2.5
			ITUCKY		1/9	1		1		.500	0	0	.000	1	2	.500	3	3	6	2.9	3	0	0	0	0	3	2.6
			JTH CAF	OLINA	1/13	1		1		500	0	0	.000	1	2	.500	1	2	3	2.9	5	0		1	1	3	2.6
10	040550		<u>anderbilt</u> uburn		1/16 1/19		8 6	1 0		.500 .000	0	0	.000	2	4	.500	2	4	6	3.1 3.1	0	0	0	1 0	0	4	2.7
16	CAREER	LSU			1/19		5 7	1		.333	0	0	.000	0	0	.000	1	3	4	3.1	1	0	0	2	0	2	2.5
			INESSEE		1/25		4	2		.667	0	0	.000	0	0	.000	1	5	6	3.3	5	1	1	3	2	4	2.5
			outh Caro		1/20		2	2		.667	0	0	.000	0	2	.000	2	4	6	3.4	5	1	0	1	0	4	2.0
	1		lississippi		2/2		5	0		.000	0	0	.000	0	0	.000	1	4	5	3.5	2	0	0	0	0	0	2.5
			SOURI	otate	2/2		20	0		.000	0	0	.000	0	2	.000	3	3	6	3.6	1	1	0	4	0	0	2.4
			AS A&M	ſ	2/10	2		2		.500	0	0	.000	2	3	.667	6	4	10	3.9	4	0	1	1	2	6	2.6
			orida	•	2/13	1		0		.000	0	0	.000	0	0	.000	0	3	3	3.8	3	0	1	0	0	0	2.5
	4	at LS			2/17		0	0		.000	0	0	.000	0	2	.000	1	3	4	3.8	2	0	1	2	0	0	2.4
			SISSIPPI	STATE	2/20	-						ÿ															
			entucky		2/23																						
		AUF	BURN		2/27																						
	1	ARK	CANSAS		3/2																						
	11	at G	eorgia		3/5																						
			-																								
	5																										
																											-
MIN	AVG	FG	FGA	PCT	3FG	3FGA	PC	т	FT		TA	PC	т	OFF	DEI	F TO	T AN	/6	PF	FO	AST	TO	BL	K ST	1 0	PTS	AVG
284	11.4	24	39	.615	0	0	.00		11		30	.36		28	68				50	4	5	13	35			59	2.4
											30 30				68						5		35			59 59	
284	11.4	24	39	.615	0	0	.00	0	11		30	.36	/	28	68	i 90	5 3.	.8 (60	4	5	13	35	; 9	, :	59	2.4
MIN	AVG	FG	FGA	PCT	3FG	3FGA	PC	T	FT	I	TA	PC	T	OFF	DE	F TO	T AV	/G	PF	FO	AST	TO	BLI	K ST	L F	PTS	AVG
152	11.7	10	19	.526	0	0	.00	0	6		17	.35	3	21	43	64	4 4	.9	39	4	4	6	19) 7	7 2	26	2.0

64 4.9

43

21

.353



.000

2.0



DAZON INGRAM

Theodore, Ala. (Theodore)

CAREER HIGHS

GANEEN HIUHS		
Points	16	Kennesaw State (11/13/15)
Field Goals	8	Kennesaw State (11/13/15)
FG Att.	11	Kennesaw State (11/13/15)
3-Point FG	1	at Southern Miss (12/4/15)
3-Point Att.	1	2X, last at Southern Miss (12/4/15)
Free Throws	7	vs. Wichita State (11/27/15)
FT Att.	10	vs. Wichita State (11/27/15)
Rebounds	9	vs. Xavier (11/26/15)
Assists	5	Louisiana (11/20/15)
Steals	2	3X, last vs. Xavier (11/26/15)
Blocks	1	3X, last at Southern Miss (12/4/15)
Minutes	32	vs. Wichita State (11/27/15)

2015-16 SEASON HIGHS

16	Kennesaw State (11/13/15)
8	Kennesaw State (11/13/15)
11	Kennesaw State (11/13/15)
1	at Southern Miss (12/4/15)
1	2X, last at Southern Miss (12/4/15)
7	vs. Wichita State (11/27/15)
10	vs. Wichita State (11/27/15)
9	vs. Xavier (11/26/15)
5	Louisiana (11/20/15)
2	3X, last vs. Xavier (11/26/15)
1	3X, last at Southern Miss (12/4/15)
32	vs. Wichita State (11/27/15)
	8 11 1 7 10 9 5 2 1

MISCELLANEOUS STATS

CATEGURY	2015-16	CAREER
Double-digit scoring	3	3
20+ point games		
Double-digit rebounding		
Double-doubles		
Led UA in scoring		
Led UA in rebounding	3	3
Led UA in three-pointers		
Led UA in assists	3	3
Led UA in steals	3	3
Led UA in blocks	1	1
5+ assist games	1	1
3+ three-pointers	1	1
3+ steal games		
3+ block games		

2015-16 (FRESHMAN SEASON)

- Suffered a left foot injury in practice on Dec. 8 and will be sidelined for the remainder of the 2015-16 season
- Started each of the first seven contests, scoring in doubledigits three times
- At the time of his injury, he led the team in rebounds (5.9 rpg) and assists (3.3 apg)
- Started and scored 16 points on 8-of-11 shooting in his first collegiate game vs. Kennesaw State (11/13), while adding six rebounds and four assists in 28 minutes
- The debut was the best opening game by an Alabama freshman since JaMychal Green went for 17 points and 12 rebounds in the 2008-09 season opener vs. Mercer (11/6/08)
- Scored 11 points and finished with eight rebounds in the win over then-No. 20 Wichita State (11/27)
- Led the team with a season-high nine rebounds against then-No. 23 Xavier (11/26)
- Pulled down a then-season-high seven rebounds against Louisiana (11/20), while scoring 10 points to go along with five assists against the Ragin' Cajuns
- Was second on the team with five rebounds and recorded his first career block at Dayton (11/17)
- Played under head coach Phillip Roebling at Theodore High School
- Was named Mr. Basketball in his senior season by the Alabama Sports Writers Association
- Voted the 2015 Alabama Sports Writers Association's 7A Player of the Year
- Earned MVP honors at the Alabama/Mississippi All-Star Classic after recording 12 points and four assists in the 101-88 Alabama win
- Two-time Coastal Alabama Player of the Year by the Mobile Press Register
- Twice named as a first team All-Region and first team All-State performer
 - Led his team to the state semifinals and a 28-5 record
- Averaged 21 points, 11 rebounds and five assists per game in his senior season while recording 19 double-doubles and two triple-doubles
- In his junior year the Bobcats went 25-4 as he averaged 20 points, 10 rebounds and six assists per game
- Helped team to an undefeated home record (34-0) over his final two seasons at Theodore HS

INGRAM'S 2015-16 GAME-BY-GAME STATS

- OPPONENT - KENNESAW STATE	DATE 11/13	GS	MIN	FG	FGA	PCT	3FG	FGA	PCT	FT	FTA	PCT	OFF	DEF	TOT	AVG	PF	A	TO	BLK	071	DTO	
 KENNESAW STATE 	11/13								101		FIA	PUI	110	UEF	101	AVU	PF .	A	10	DLN	STL	PTS	AV
The A T THE COLOR T	11/13	*	28	8	11	.727	0	0	.000	0	1	.000	2	4	6	6.0	3	4	1	0	2	16	16
DAYTON	11/17	*	22	1	4	.250	0	1	.000	0	1	.000	1	4	5	5.5	3	4	4	1	2	2	9.
LOUISIANA-LAFAYE	TE 11/20	*	31	3	7	.426	0	0	.000	4	6	.667	2	5	7	6.0	5	5	1	0	1	10	9.
vs. Xavier	11/26	*	24	3	7	.429	0	0	.000	0	0	.000	1	8	9	6.8	3	1	6	1	2	6	8.
vs. Wichita State	11/27	*	32	2	3	.667	0	0	.000	7	10	.700	0	8	8	7.0	3	3	5	0	1	11	9.
vs. Notre Dame	11/29	*	20	2	4	.500	0	0	.000	0	0	.000	0	4	4	6.5	5	2	3	0	0	4	8
at Southern Miss	12/4	*	22	1		1.000	1	1	1.000	2	4	.500	0	2	2	5.9	2	4	4	1	0	5	7
at Clemson	12/13					IJUREI																	
WINTRHOP	12/16					IJUREI																	
OREGON	12/21					JUREI																	
JACKSONVILLE STA						JUREI																	_
NORFOLK STATE	1/2					IJUREI																	
at Ole Miss	1/7			Dì	NP-IN	IJUREI)																
KENTUCKY	1/9					JUREI																	_
SOUTH CAROLINA	1/13					IJUREI																	
at Vanderbilt	1/16					IJUREI																	
at Auburn	1/19					IJUREI																	
LSU	1/23					IJUREI																	
TENNESSEE	1/26					IJUREI																	
at South Carolina	1/30					JUREI																	
at Mississippi State	2/2					IJUREI																	
MISSOURI	2/6					IJUREI																	
TEXAS A&M	2/10					JUREI																	
<u>at Florida</u>	2/13					IJUREI																	_
at LSU	2/17			Dì	NP-IN	IJUREI)																
MISSISSIPPI STATE	2/20																		_				_
at Kentucky	2/23																						_
AUBURN	2/27																						_
ARKANSAS	3/2																						
at Georgia	3/5																						

INGRAM'S CAREER STATS

INUNAW 3 GANLEN 3	IAIS																								
YEAR	GP	GS	MIN	AVG	FG	FGA	PCT	3FG	3FGA	PCT	FT	FTA	PCT	OFF	DEF	TOT	AVG	PF	FO	AST	TO	BLK	STL	PTS	AVG
2015-16	7	7	179	25.6	20	37	.541	1	2	.500	13	22	.591	6	35	41	5.9	24	2	23	24	3	8	54	7.7
TOTAL	7	7	179	25.6	20	37	.541	1	2	.500	13	22	.591	6	35	41	5.9	24	2	23	24	3	8	54	7.7
INGRAM'S CAREER S	EC STATS																								
YEAR	GP	GS	MIN	AVG	FG	FGA	PCT	3FG	3FGA	PCT	FT	FTA	PCT	OFF	DEF	TOT	AVG	PF	FO	AST	TO	BLK	STL	PTS	AVG
2015-16																									
2015-10																									





6-9 • 225 • Jr.

Forward

MICHAEL KESSENS

Nyon, Switzerland (Longwood University)

CAREER HIGHS

Points	36	vs. VMI (3/7/13)
Field Goals	13	vs. VMI (3/7/13)
FG Att.	21	vs. VMI (3/7/13)
3-Point FG	1	7X, last vs. Jacksonville St. (12/29/15)
3-Point Att.	3	2X, last vs. Liberty (1/22/13)
Free Throws	10	vs. VMI (3/7/13)
FT Att.	12	vs. VMI (3/7/13)
Rebounds	17	vs. Central Penn (11/28/12)
Assists	4	3X, last vs. VCU (12/21/12)
Steals	3	3X, last vs. App. State (12/21/12)
Blocks	4	2X, last vs. Dartmouth (12/1/12)
Minutes	40	vs. VMI (3/7/13)

2015-16 SEASON HIGHS

Points	10	at Ole Miss (1/7/16)
Field Goals	4	2X, last vs. Notre Dame (11/29/15)
FG Att.	7	South Carolina (1/13/16)
3-Point FG	1	Jacksonville State (12/29/15)
3-Point Att.	2	Jacksonville State (12/29/15)
Free Throws	4	2X, last at Ole Miss (1/2/16)
FT Att.	6	at Ole Miss (1/2/16)
Rebounds	9	2X, last vs. Norfolk State (1/2/16)
Assists	2	3X, last vs. Missouri (2/6/16)
Steals	2	3X, last at Ole Miss (1/2/16)
Blocks	2	2X, last at South Carolina (1/30/16)
Minutes	26	at Ole Miss (1/2/16)

MISCELLANEOUS STATS

WIGOLLLANLOUG STATS		
CATEGORY	2015-16	CAREER
Double-digit scoring	1	31
20+ point games		5
Double-digit rebounding		14
Double-doubles		13
Led UA in scoring		2
Led UA in rebounding	4	14
Led UA in three-pointers		
Led UA in assists		2
Led UA in steals	2	6
Led UA in blocks	4	10
5+ assist games		
3+ three-pointers		
3+ steal games		3
3+ block games		7

GP GS

33 33

25 14

32 10

57

MIN AVG

677 21.2

428 17.1

1078 32.7

2183 24.3

2015-16 (JUNIOR SEASON)

- Has connected on 40-of-67 shots on the year to rank third on team in field goal percentage (.597)
- \bullet Scored a season-high 10 points at Ole Miss (1/7) while grabbing a team-best seven boards
- Led the team and tied his season high with nine rebounds in the win over Norfolk State (1/2)
- Scored a season-high nine points on 2-of-3 shooting while making all four of his free throw attempts in the win over Jacksonville State (12/29)
- Posted eight points while grabbing five rebounds and recording two assists against Missouri (2/6)
- Came off the bench for a team best nine rebounds while scoring eight points on 4-of-5 shooting in the win over then-No. 17 Notre Dame (11/29)
- Shot a perfect 4-of-4 and tallied eight points in the season opener against Kennesaw State (11/13)
- Went 3-of-4 shooting to score seven points in 15 minutes at Dayton (11/17)
- Grabbed four rebounds while scoring four points and dishing out two assists in his first win this year in the win over Winthrop (12/16)
- Finished with four points and four rebounds in the win at Clemson (12/13)
- Played 32 games, making 10 starts a year ago and led the team with 5.2 rebounds per game
- Finished second in field goal percentage at 50.0 percent
- Tied for team lead with two double-doubles
- Recorded 17 points and 10 rebounds against Appalachian State (12/21/14)
- Scored 18 points and grabbed a season-high 12 rebounds in the win over North Florida (1/2/15)
- Scored 10 points in his first career SEC game against Texas A&M (1/6/15)
- Also finished with 10 points in the NIT second round game against Miami (3/21/15)
- Earned his first start at Alabama against Tennessee Tech scoring seven points and adding five rebounds
- Scored five points and secured four rebounds against Western Carolina in his first game at Alabama.
- Sat out the 2013-14 season due NCAA transfer rules after transfering from Longwood University.

KESSENS' 2015-16 GAME-BY-GAME STATS

PPONENT		DATE	GS	MIN	FG	FGA	PCT	3FG	FGA	PCT	FT	FTA	PCT	OFF	DEF	TOT	AVG	PF	A	TO	BLK	STL	PTS	AVO
KENNESAW S	TATE	11/13		9	4		1.000	0	0	.000	0	0	.000	1	1	2	2.0	4	0	1	1	0	8	8.0
DAYTON		11/17		15	3	4	.750	0	0	.000	1	2	.500	0	2	2	2.0	1	0	1	0	0	7	7.5
OUISIANA-LA	AFAYETT			13	0	0	.000	0	0	.000	2	2	1.000	0	1	1	1.7	5	0	0	0	0	2	5.7
s. Xavier		11/26		11	1		1.000	0	0	.000	1	2	.500	2	3	5	2.5	0	0	1	0	1	3	5.0
s. Wichita Stat		11/27		4	1		1.000	0	0	.000	0	0	.000	0	0	0	2.0	2	0	0	0	0	2	4.4
s. Notre Dame	2	11/29		19	4	5	.800	0	0	.000	0	0	.000	4	5	9	3.2	1	0	0	0	2	8	5.0
t Southern Mi	\$\$	12/4		24	0	0	.000	0	0	.000	0	0	.000	0	1	1	2.9	0	1	0	2	0	0	4.3
t Clemson		12/13		12	2	5	.400	0	0	.000	0	0	.000	4	0	4	3.0	3	1	1	0	0	4	4.3
VINTRHOP		12/16	*	25	2	5	.400	0	0	.000	0	0	.000	2	2	4	3.1	3	2	1	1	0	4	4.
REGON		12/21	*	17	1	2	.500	0	0	.000	0	0	.000	1	2	3	3.1	2	0	0	0	1	2	4.
ACKSONVILI	LE STAT	E 12/29	*	23	2	3	.667	1	2	.500	4	4	1.000	1	4	5	3.3	1	1	1	0	2	9	4.
ORFOLK ST	ATE	1/2	*	18	0	0	.000	0	0	.000	3	4	.750	4	5	9	3.8	1	1	1	1	0	3	4.
Ole Miss		1/7	*	26	3	5	.600	0	0	.000	4	6	.667	3	4	7	4.0	4	1	0	0	2	10	4.
ENTUCKY		1/9	*	7	0	1	.000	0	1	.000	0	0	.000	0	0	0	3.7	2	0	0	1	0	0	4.
OUTH CARC	DLINA	1/13	*	23	3	7	.429	0	0	.000	0	0	.000	3	0	3	3.7	3	1	1	0	1	6	4.
Vanderbilt		1/16	*	14	1	2	.500	0	0	.000	1	4	.250	1	3	4	3.7	2	1	3	1	0	3	4.
Auburn		1/19	*	19	3		1.000	0	0	.000	0	0	.000	1	2	3	3.6	5	0	1	1	0	6	4.
SU		1/23		19	1	3	.333	0	0	.000	1	2	.500	1	2	3	3.6	3	0	1	0	1	3	4.
ENNESSEE		1/25		22	1		1.000	0	0	.000	0	0	.000	2	2	4	3.6	3	0	3	0	0	2	4
South Caroli	na	1/20		21	1	4	.250	0	0	.000	1	2	.500	2	4	6	3.8	5	0	0	2	1	3	4.
Mississippi S		2/2	*	25	1	2	.500	0	0	.000	0	0	.000	3	1	4	3.8	2	2	5	0	0	2	4.
ISSOURI	late	2/2	*	23	3	4	.750	0	0	.000	2	3	.667	3	2	5	3.8	2	2	2	0	0	8	4.
EXAS A&M		2/10	*	13	1	3	.333	0	0	.000	1	2	.500	1	1	2	3.7	2	0	0	0	1	3	4.
Florida		2/10	*	13	2	2	1.000	0	0	.000	0	3	.000	0	2	2	3.7	1	0	0	0	0	4	4.
t LSU		2/13	*	13	0	0	.000	0	0	.000	0	0	.000	0	3	3	3.6	1	0	0	0	0	4 0	4.
I LSU IISSISSIPPI S	TATE	2/1/ 2/20		13	0	0	.000	0	0	.000	0	0	.000	0	3	3	3.0	1	0	0	0	0	0	4.
	IATE																		-					-
Kentucky		2/23																_	_	_				-
UBURN		2/27																	_	_		_		-
RKANSAS		3/2																	_	_		_		_
Georgia		3/5																	_					_
G FGA	PCT	3FG	3FGA		PCT	F		FTA	PC		OFF	DEF	TOT	AVG	PI		FO	AST	TO	BLK		PTS		AVG
74 324	.537	4	18		22	10		.43	.699		86	204			10		4	47	96	42		452		13.7
3 146	.500	2	12	.1	67	4	0	61	.650	5	54	111	165	5.2	95	5	2	26	56	13	17	188	3	5.9
0 67	.597	1	3	.3	33	2	1	36	.583	3	39	52	91	3.6	58	8	3	14	23	10	12	102	2	4.1
7 537	.534	7	33	,7	12	16	1 2	40	.67		179	367	546	6.1	25	8	9	87	175	65	67	742	,	8.2
			00										- 10			~	-		1,0			, 1,	-	· · · ·



KESSENS' CAREER STATS

YEAR

2012-13

2014-15

2015-16

KESSENS' CAREER SEC	STATS																								
YEAR	GP	GS	MIN	AVG	FG	FGA	PCT	3FG	3FGA	PCT	FT	FTA	PCT	OFF	DEF	TOT	AVG	PF	FO	AST	TO	BLK	STL	PTS	AVG
2014-15	17	5	383	22.5	32	74	.432	0	3	.000	19	32	.594	32	60	92	5.4	52	1	14	32	8	8	83	4.9
2015-16	13	10	238	18.3	20	37	.541	0	1	.000	10	22	.455	20	26	46	3.5	35	2	8	16	5	6	50	3.8
TOTAL	30	15	621	20.7	52	111	.468	0	4	.000	29	54	.537	52	86	138	4.6	87	3	22	48	13	14	133	4.4





RILEY NORRIS

Albertville, Ala. (Albertville)

CAREER HIGHS

Points	27	South Carolina (1/13/16)
Field Goals	9	South Carolina (1/13/16)
FG Att.	16	South Carolina (1/13/16)
3-Point FG	8	South Carolina (1/13/16)
3-Point Att.	11	South Carolina (1/13/16)
Free Throws	8	Louisiana (11/20/15)
FT Att.	10	Louisiana (11/20/15)
Rebounds	16	at LSU (2/17/16)
Assists	2	6X, last at Florida (2/13/16)
Steals	3	2X, last vs. Tennessee (1/27/16)
Blocks	2	Jacksonville State (12/29/15)
Minutes	41	Jacksonville State (12/29/15)

2015-16 SEASON HIGHS

Points	27	South Carolina (1/13/16)
Field Goals	9	South Carolina (1/13/16)
FG Att.	16	South Carolina (1/13/16)
3-Point FG	8	South Carolina (1/13/16)
3-Point Att.	11	South Carolina (1/13/16)
Free Throws	8	Louisiana (11/20/15)
FT Att.	10	Louisiana (11/20/15)
Rebounds	16	at LSU (2/17/16)
Assists	2	2X, last at Florida (2/13/16)
Steals	3	Tennessee (1/27/16)
Blocks	2	Jacksonville State (12/29/15)
Minutes	41	Jacksonville State (12/29/15)

Minutes 41 Jacks	sonville State (1	2/29/15)	at Ole Miss	1/7		27	0	2 .000	0	2	.000	2	2 1.000	3	1	4	3.8	1	1	1	1	2	2	5.9
			KENTUCKY	1/9		27	3	5 .600	0	1	.000	4	4 1.000	2	1	3	3.7	2	2	0	1	1	10	6.2
			SOUTH CAROLINA	1/13	*	31	9	16 .563	8	11	.727	1	2 .500	4	3	7	3.9	3	1	1	0	1	27	7.6
MISCELLANEOUS STATS			at Vanderbilt	1/16	*	29	2	5 .400	1	2	.500	1	2 .500	2	0	2	3.8	3	0	1	0	0	6	7.5
CATEGORY	2015-16	CAREER	at Auburn	1/19	*	35	3	10 .300	2	8	.250	1	2 .500	1	1	2	3.7	4	0	1	0	1	9	7.6
Double-digit scoring	12	17	LSU TENNESSEE	1/23	*	33 35	4	<u>5 .800</u> 10 .300	2	2	1.000	0	1 .000	5	5	10	4.1	0	1	0	0	2	<u>10</u> 6	7.7
20+ point games	1	1	at South Carolina	1/20	*	37	4	12 .333	3	7	.429	0	0 .000	1	5	6	4.5	2	1	3	0	0	11	7.8
Double-digit rebounding	4	6	at Mississippi State	2/2	*	39	4	11 .364	4	8	.500	4	8 .500	1	4	5	4.6	1	1	1	0	0	16	8.2
Double-doubles	2	3	MISSOURI	2/6	*	34	5	11 .455	3	8	.375	5	6 .833	1	4	5	4.6	3	1	0	0	1	18	8.6
Led UA in scoring	4	4	TEXAS A&M	2/10	*	33	4	8 .500	3	6	.500	0	0 .000	1	4	5	4.7	1	0	2	0	2	11	8.7
Led UA in rebounding	7	13	at Florida at LSU	2/13 2/17	*	35 35	2	<u>8 .250</u> 7 .143	0	4	.333	2	2 1.000	5	<u>6</u> 11	16	4.7 5.2	2	0	2	0	1	2	8.7 8.4
Led UA in three-pointers	7	11	MISSISSIPPI STATE	2/20				/		•	.000	0	0 .000			10	0.2			2	0	<u> </u>		0.1
Led UA in assists	2	3	at Kentucky	2/23																				
Led UA in steals	7	12	AUBURN ARKANSAS	2/27 3/2					-													-		
Led UA in blocks	1	4	at Georgia	3/5					-															
5+ assist games																								
3+ three-pointers	5	7																						
3+ steal games	1	2																						
3+ block games																								
0																								
																								-
NORRIS' CAREER STATS																								

YEAR	GP	GS	MIN	AVG	FG	FGA	PCT	3FG	3FGA	PCT	FT	FTA	PCT	OFF	DEF	TOT	AVG	PF	FO	AST	TO	BLK	STL	PTS	AVG
2014-15	34	8	712	20.9	55	145	.379	25	74	.338	26	43	.605	40	102	142	4.2	79	1	22	31	7	21	161	4.7
2015-16	25	11	692	27.7	65	166	.392	37	92	.402	43	60	.717	42	87	129	5.2	43	0	16	27	6	25	210	8.4
TOTAL	59	19	1404	23.8	120	311	.386	62	166	.373	69	103	.670	82	189	271	4.6	122	1	38	58	13	46	371	6.3

NORRIS' CAREER SEC STATS

NOMINO ORMEEN DED D	INIV																								
YEAR	GP	GS	MIN	AVG	FG	FGA	PCT	3FG	3FGA	PCT	FT	FTA	PCT	OFF	DEF	TOT	AVG	PF	FO	AST	TO	BLK	STL	PTS	AVG
2014-15	18	4	381	21.2	24	75	.320	13	42	.310	14	25	.560	20	52	72	4.0	41	1	11	18	2	8	75	4.2
2015-16	13	11	429	33.0	44	110	.400	27	65	.415	20	29	.690	28	56	84	6.5	26	0	11	16	2	15	135	10.4
TOTAL	31	15	810	26.1	68	185	.368	40	107	.374	34	54	.630	48	108	156	5.0	67	1	22	34	4	23	210	6.8

- Has 10 double figure games over last 16 contests
- Leads the team with 5.2 rebounds per game

• In SEC play, he leads the team with 6.5 rebounds per game and 41 percent (27-of-65) shooting from behind the arc, to go along with 10.4 ppg

· Earned his first start and responded with a school record-tying eight three-pointers and a career-high 27 points in the win over South Carolina (1/16)

• Also established career high numbers of 9-of-16 shooting from the floor and 8-of-11 from deep against the Gamecocks on his way to becoming the sixth player in school history, and the first since Mykal Riley on March 13, 2008, to hit eight treys in a game

• Recorded his second career double-double with 10 points and a game-high 11 rebounds against Jacksonville State (12/29) while also blocking two shots in a careerhigh 41 minutes

- Recorded his second double-double of the season and
- third of his career against LSU (1/23) with a 10 points and a team-high 10 rebounds
- Set a career high with 16 rebounds at LSU (2/17)
- Led the team with 18 points against Missouri (2/6)
- Made 4-of-8 shots from deep on his way to 15 points at Mississippi State (2/2)
- Led the team with a career-high 13 rebounds to go along with six points and two steals against Tennessee (1/26)
- Tallied 11 points on 4-of-8 shooting while going 3-of-6 from beyond the arc against Texas A&M (2/10)
- Finished with 11 points and a team-high six rebounds at South Carolina (1/30)
- Hit 8-of-10 from the free throw line to lead the team with 18 points against Louisiana (11/20)
 - Finished with 12 points in the win over then-No. 20 Wichita State (11/27)
 - Scored 12 points and tied for the team lead with five rebounds against the Ducks (12/21)
 - Scored 10 points in the win over Norfolk State (1/2) while recording eight rebounds
 - Played 15 minutes and grabbed four rebounds against Kennesaw State

FG FGA PCT

6 .500

4

3

.000

.800

.000

.600

.000

.000

.000

.333

.444

10 .300

• A member of the SEC First Year Academic Honor Roll

23

18

18

22

21

16

25

28

41

Named team's Most Outstanding Freshman

DATE GS MIN

11/13 11/17

11/26

11/27

11/29

12/4

12/13

12/16

1/2

OPPONENT

DAYTON

vs. Xavier

at Clemson

WINTRHOP

vs. Wichita State

at Southern Miss

NORFOLK STATE

vs. Notre Dame

KENNESAW STATE

LOUISIANA-LAFAYETTE 11/20

OREGON 12/21 JACKSONVILLE STATE 12/29

• Recorded his first double-double at LSU (2/7/15) with a dozen in both points and rebounds

3FG FGA

• Finished fourth on the team in three-point percentage, shooting .338 on 25-of-74 shots from behind the arc NORRIS' 2015-16 GAME-BY-GAME STATS

.000 .500

1.000

.500 4

.000

.000

.000

.000

.400

.250

.500

.000 0

PCT FT FTA PCT

000

1.000

10 .800 8

4 1.000

.000

.000

.000

1.000

1.000

.429

1.000

0 .000

(LAlama

TOT

11 3.4

2.8

2.4

2.0

1.9

2.3

PTS

18 9.0

0

12 7.8

4

10 5.9

10

0

0 0

0

0

0

4.5

6.8

5.6

4.8



RETIN OBASOHAN

Antwerp, Belgium (Leuven)

CAREER HIGHS

•••••••		
Points	35	at LSU (2/17/16)
Field Goals	11	at LSU (2/17/16)
FG Att.	19	vs. Notre Dame (11/29/15)
3-Point FG	4	2X, last at Clemson (12/13/15)
3-Point Att.	8	2X, last at Mississippi State (2/2/16)
Free Throws	13	Charleston Southern (12/14/13)
FT Att.	15	Drexel (11/29/13)
Rebounds	12	Georgia (2/21/15)
Assists	8	at Mississippi State (2/2/16)
Steals	6	Charleston Southern (12/14/13)
Blocks	4	Mississippi State (1/15/14)
Minutes	45	Drexel (11/29/13)

2015-16 SEASON HIGHS

Points	35	at LSU (2/17/16)
Field Goals	11	at LSU (2/17/16)
FG Att.	19	vs. Notre Dame (11/29/15)
3-Point FG	4	2X, last at Clemson (12/13/15)
3-Point Att.	8	2X, last at Mississippi State (2/2/16)
Free Throws	11	at LSU (2/17/16)
FT Att.	13	at South Carolina (1/31/16)
Rebounds	7	3X, last at Florida (2/13/16)
Assists	8	at Mississippi State (2/2/16)
Steals	4	Norfolk State (1/2/16)
Blocks	1	7X, last at Texas A&M (2/10/16)
Minutes	43	at Mississippi State (2/2/16)

MISCELLANEOUS STATS

CATEGORY	2015-16	CAREER
Double-digit scoring	19	44
20+ point games	11	13
Double-digit rebounding		1
Double-doubles		1
Led UA in scoring	15	20
Led UA in rebounding	4	11
Led UA in three-pointers	5	16
Led UA in assists	9	18
Led UA in steals	12	39
Led UA in blocks	2	21
5+ assist games	4	6
3+ three-pointers	6	8
3+ steal games	7	24
3+ block games		5

2015-16 (SENIOR SEASON)

· A two-time SEC Player of the Week honoree (Dec. 14 and Feb. 8), becoming the first Alabama player to win two weekly honors in the same season since Kennedy Winston achieved the feat during the 2004-05 season • Ranks sixth in the SEC in field goal percentage (.468)

and in scoring (16.7 ppg) • Leads the team in points (16.7 ppg), steals (36), field

goals made (141) and free throws made (100) Has 11 games of 20 or more points

· Averaging 22.1 points, 4.8 rebounds and 4.0 assists a game, while shooting 51.9 percent from the floor and 39.5 percent from deep over last nine games

• Scored his 1,000 career point on his way to a career-high 35-point night at LSU (2/17) while making career-high 11 field goals and a season-high 11 free throws

• Became the 49th player in Alabama history to reach the 1,000 point mark

• Led the team with a career-high 27 points at Auburn (1/19) on 8-of-17 shooting while recording six rebounds

• Dished out a career-high eight assists while putting up 25 points for his fifth consecutive 20-plus point game at Mississippi State (2/2) and recorded his 140th career steal to move into tenth place in school history

• Finished with 22 points while making a career-high 10 field goals against Tennessee (1/26)

- Finished with 23 points in win at Clemson (12/13)
- Ranks 10th in school history with 145 career steals

• Led the team in scoring with 23 points for his fourth consecutive 20-plus point game at South Carolina (1/30) while going 6-of-10 from the field and recording four assists and three steals

- Matched his career high with 23 points against Norfolk State (1/2) and again at Ole Miss (1/7)
- · Grabbed a season-high six rebounds against the Rebels while recording four steals

• Finished with 21 points against Kentucky (1/9)

- Finished with 20 points for the seventh time this season against LSU (1/23) while recording five rebounds and four assists
- Finished with with 20 points at Southern Miss (12/4)
 Scored a season-high 19 points in the win over then-No. 17 Notre Dame (11/29) while making a career-best eight field goals including the game-winning layup with eight seconds left
- Named to SEC Academic Honor Roll for third straight season
- Earned team's Hustle Award and named to SEC Community Service team for a second straight seasons
- Played in 31 games, starting 12 contests a year ago, while finishing third on the team with 27 steals
- Averaged 12.3 points, 4.8 rebounds, 1.4 steals and 31.8 minutes per game over his final 14 games
- Recorded first career double-double with a season-high 16 points and career-high 12 rebounds against Georgia (2/21/15) while setting career highs in field goals (6) and three-pointers attempted (6)

OBASOHAN'S 2015-16 GAME-BY-GAME STATS

OPPONENT	DATE	GS	MIN	FG	FGA	PCT	3FG	FGA	PCT	FT	FTA	PCT	OFF	DEF	TOT	AVG	PF	A	TO	BLK	STL	PTS	AVG
KENNESAW STATE	11/13	*	29	6	10	.600	1	4	.250	5	6	.833	0	3	3	3.0	1	1	1	0	3	18	18.0
DAYTON	11/17	*	27	2	10	.200	1	3	.333	2	2	1.000	0	1	1	2.0	2	0	1	0	1	7	12.5
LOUISIANA-LAFAYETT	E 11/20	*	23	5	8	.625	4	5	.800	3	6	.500	0	1	1	1.7	5	2	3	0	0	17	14.0
vs. Xavier	11/26	*	24	0	6	.000	0	3	.000	2	2	1.000	0	1	1	1.5	3	1	2	0	1	2	11.0
vs. Wichita State	11/27	*	21	2	5	.400	1	2	.500	2	2	1.000	0	0	0	1.2	3	1	1	0	0	7	10.2
vs. Notre Dame	11/29	*	38	8	19	.421	0	4	.000	3	5	.600	1	2	3	1.5	1	5	3	0	3	19	11.7
at Southern Miss	12/4	*	37	5	12	.417	3	8	.375	7	8	.875	0	5	5	2.0	1	2	3	1	3	20	12.9
at Clemson	12/13	*	38	9	16	.563	4	7	.571	1	1	1.000	1	4	5	2.4	2	3	4	0	0	23	14.1
WINTRHOP	12/16	*	26	6	13	.462	0	2	.000	0	2	.000	1	4	5	2.7	3	2	0	0	0	12	13.9
OREGON	12/21	*	36	1	9	.111	0	4	.000	3	5	.600	0	1	1	2.5	3	3	3	0	1	5	13.0
JACKSONVILLE STAT	E 12/29	*	37	1	6	.167	0	2	.000	6	12	.500	1	4	5	2.7	3	3	2	0	1	8	12.5
NORFOLK STATE	1/2	*	30	9	12	.750	3	6	.500	2	2	1.000	0	3	3	2.8	2	2	1	0	4	23	13.4
at Ole Miss	1/7	*	39	8	17	.471	1	6	.167	6	7	.857	0	6	6	3.0	4	4	5	0	3	23	14.2
KENTUCKY	1/9	*	36	6	14	.429	3	4	.750	6	8	.750	0	2	2	2.9	2	1	2	0	1	21	14.6
SOUTH CAROLINA	1/13	*	31	1	5	.200	0	2	.000	2	4	.500	1	5	6	3.1	1	2	3	1	3	4	13.9
at Vanderbilt	1/16	*	30	4	8	.500	0	0	.000	2	4	.500	0	7	7	3.4	2	1	3	0	1	10	13.7
at Auburn	1/19	*	36	8	17	.471	3	6	.500	8	10	.800	2	4	6	3.5	3	1	2	0	0	27	14.5
LSU	1/23	*	32	7	14	.500	3	3	1.000	3	5	.600	1	4	5	3.6	1	4	4	1	0	20	14.8
TENNESSEE	1/26	*	39	10	16	.625	1	5	.200	1	1	1.000	0	1	1	3.5	1	5	3	1	0	22	15.2
at South Carolina	1/30	*	29	6	10	.600	1	2	.500	10	13	.769	2	4	6	3.6	5	4	4	1	3	23	15.6
at Mississippi State	2/2	*	43	8	17	.471	2	8	.250	7	10	.700	0	5	5	3.7	4	8	4	1	3	25	16.0
MISSOURI	2/6	*	25	6	8	.750	2	3	.667	2	3	.667	1	6	7	3.8	3	4	3	0	0	16	16.0
TEXAS A&M	2/10	*	38	6	15	.400	0	3	.000	4	7	.571	0	2	2	3.7	1	5	1	1	3	16	16.0
at Florida	2/13	*	31	6		.375	1	1	1.000	2	6	.333	1	6	7	3.9	5	2	1	0	1	15	16.0
at LSU	2/17	*	35	11	18	.611	2	7	.286	11	11	1.000	0	4	4	3.9	3	3	0	0	1	35	16.7
MISSISSIPPI STATE	2/20																						
at Kentucky	2/23																						
AUBURN	2/27																						
ARKANSAS	3/2																						
at Georgia	3/5																						

OBASOHAN'S CAREER STATS

YEAR	GP	GS	MIN	AVG	FG	FGA	PCT	3FG	3FGA	PCT	FT	FTA	PCT	OFF	DEF	TOT	AVG	PF	FO	AST	TO	BLK	STL	PTS	AVG
2012-13	31	1	404	13.0	37	99	.374	10	35	.286	37	48	.771	8	34	42	1.4	43	1	23	33	8	27	121	3.9
2013-14	30	20	862	28.7	83	218	.381	14	57	.246	104	156	.667	13	77	90	3.0	85	3	48	56	29	54	284	9.5
2014-15	31	12	604	19.5	67	150	.447	17	45	.378	40	66	.606	21	68	89	2.9	67	3	24	35	16	28	191	6.2
2015-16	25	25	810	32.4	141	301	.468	36	100	.360	100	142	.704	12	85	97	3.9	64	3	69	59	7	36	418	16.7
TOTAL	117	58	2680	22.9	328	768	.427	77	237	.325	281	412	.682	54	264	318	2.7	259	10	164	183	60	145	1014	8.7
OBASOHAN'S CARE	ER SEC STAT	S																							

YEAR GP MIN AVG PCT PC1 DEF TOT AVC 2012-13 10.8 14 0 151 14 35 .400 14 .286 18 22 .818 14 18 13 3.6 6.9 2013-14 16 9 419 26.2 34 101 .337 23 .217 37 65 569 34 41 2.6 46 19 25 16 110 2014-15 9 346 21.6 44 101 .436 13 31 .419 25 39 10 38 48 3.0 34 21 7.9 16 .641 14 13 126 2015-16 13 13 444 34.2 87 175 .497 19 50 .380 64 89 .719 56 64 4.9 35 44 35 19 257 19.8 TOTAL 59 31 1360 23.1 179 412 434 118 347 144 215 .670 29 142 171 2.9 132 94 64 9.2

WWW.ROLLTIDE.COM







Guard

LAWSON SCHAFFER

Cullman, Ala. (Cullman)

CAREER HIGHS

•••••••		
Points	3	2X, last vs. South Carolina (1/13/16)
Field Goals	1	2X, last vs. South Carolina (1/13/16)
FG Att.	2	Norfolk State (1/2/16)
3-Point FG	1	2X, last vs. South Carolina (1/13/16)
3-Point Att.	1	4X, last vs. South Carolina (1/13/16)
Free Throws	2	Missouri (2/6/16)
FT Att.	2	3X, last vs. Missouri (2/6/16)
Rebounds		
Assists	1	at Vanderbilt (1/16/16)
Steals	1	Norfolk State (1/2/16)
Blocks		
Minutes	6	Missouri (2/6/16)

2015-16 SEASON HIGHS

3+ three-pointers 3+ steal games 3+ block games

SCHAFFER'S CAREER STATS

YEAR

2015-16

TOTAL

Points	3	2X, last vs. South Carolina (1/13/16)
Field Goals	1	2X, last vs. South Carolina (1/13/16)
FG Att.	2	Norfolk State (1/2/16)
3-Point FG	1	2X, last vs. South Carolina (1/13/16)
3-Point Att.	1	4X, last vs. South Carolina (1/13/16)
Free Throws	2	Missouri (2/6/16)
FT Att.	2	3X, last vs. Missouri (2/6/16)
Rebounds		
Assists	1	at Vanderbilt (1/16/16)
Steals	1	Norfolk State (1/2/16)
Blocks		
Minutes	6	Missouri (2/6/16)

MISCELLANEOUS STATS CATEGORY Double-digit scoring 20+ point games Double-digit rebounding Double-doubles Led UA in scoring Led UA in rebounding Led UA in three-pointers Led UA in assists Led UA in steals Led UA in blocks 5+ assist games

GS

12 0

12

	NORFOLK STATE	1/2
Missouri (2/6/16)	at Ole Miss	1/7
	KENTUCKY	1/9
	SOUTH CAROLINA	1/13
	at Vanderbilt	1/16
2015-16 CAREER	at Auburn	1/19
	LSU	1/23
	TENNESSEE	1/26
	at South Carolina	1/30
	A Ministering Costs	0.10

AVG

2.2 26

MIN

26 2.2

2015-16 (FRESHMAN SEASON)

- · Scored two points in a season-high six minutes against Missouri (2/6)
- · Recorded his first assist in one minute of play at Vanderbilt (1/16)
- · Scored three-points on his only shot of the night against South Carolina (1/16)
- Scored his first career points on a three-pointer agianst Kentucky (1/9)
- Played the final two minutes against Norfolk State and recorded a steal
- Saw two minutes of action in the win over Winthrop (12/16)
- Played three minutes at Mississippi State (2/2)
- Played three minutes against Xavier (11/26)

· Saw first collegiate action with one minute vs. Kennesaw State (11/13) in Tide's season opener


- Joins Alabama as a preferred walk-on after a standout career at Cullman High School under head coach Bobby
- Meyer
- Tabbed the 6A Player of the Year by the Alabama Sports Writers Association (ASWA)
- Also named to the 2015 boys "Super 5" team by the ASWA
- A two-time first team all-state honoree
- Was one of 12 players who were selected to represent the state of Alabama to compete at the Alabama-Mississippi All-Star game
- Scored 707 points during his senior season and set the Cullman HS career scoring record with 1,997 points
- As a senior, averaged 21.4 points, 7.7 assists and 7.0 rebounds per game while collecting 114 steals to lead the Area
- Shot 40 percent from beyond the arc and 84 percent from the free throw line
- In his two playoff games he averaged 31.5 points, 7.5 rebounds, 4.0 assists and 3.5 steals a game
- Led the Bearcats to a 23-9 record and a No. 3 ranking in the state of Alabama
- As a junior, he averaged 21 points, 6.0 rebounds, 7.2 assists and 4.1 steals while shooting 51 percent from the field, 84 percent from the three-throw line and 44 percent from 3-point range
- Named MVP of the Mitch Smith Chevrolet Yule Tide Classic.

SCHAFFER'S 2015-16 GAME-BY-GAME STATS

DAYTO LOUIS vs. Xav vs. Wic vs. Not at Sout at Clen WINT OREG IACKS NORF at Ole I KENT SOUT at Vanc at Aub LSU	SIANA-LAFAYETT vier chita State the Dame thern Miss mson FRHOP OON SONVILLE STAT OLK STATE Miss UCKY	11/26 11/27 11/29 12/4 12/13 12/16 12/21 YE 12/29 1/2	1 2 3 3	3	0	0 .000 1 .000 DNP 0 .000 DNP DNP DNP	0	0 1 0	.000 .000 .000	0 0 0	0 0 0 0	.000 .000 .000	0 0 0 0	0 0 0	0 0 0 0	0.0 0.0 0.0	1 0 0	0 0 0	0 0 0	0 0 0 0	0 0 0 0	0 0 0 0	0.0
LOUIS: vs. Xav vs. Wic vs. Not at Sout at Clen WINT OREG IACKS NORF at Ole 1 KENT SOUT at Vanc at Aubb LSU	SIANA-LAFAYETT vier chita State the Dame thern Miss mson FRHOP OON SONVILLE STAT OLK STATE Miss UCKY	TE 11/20 11/26 11/27 11/29 12/4 12/13 12/16 12/21 TE TE 12/29	3	3	0	DNP 0 .000 DNP DNP																	
vs. Xav vs. Wic vs. Not at Sout at Clen WINT OREG JACKS NORF at Ole J KENT SOUT at Vanc at Aub LSU	vier chita State thre Dame thern Miss mson TRHOP GON SONVILLE STAT FOLK STATE Miss TUCKY	11/26 11/27 11/29 12/4 12/13 12/16 12/21 YE 12/29 1/2			0	0 .000 DNP DNP	0	0	.000	0	0	.000	0	0	0	0.0	0	0	0	0	0	0	0.0
vs. Wic vs. Not at Sout at Clen WINT OREG JACKS NORF at Ole J KENT SOUT at Vanc at Aub LSU	chita State tre Dame thern Miss mson TRHOP GON SONVILLE STAT OLK STATE Miss 'UCKY	11/27 11/29 12/4 12/13 12/16 12/21 YE 12/29 1/2				DNP DNP	0	0	.000	0	0	.000	0	0	0	0.0	0	0	0	0	0	0	0.0
vs. Not at Sout at Clen WINT OREG JACKS NORF at Ole J KENT SOUT at Vanc at Aub LSU	tre Dame thern Miss mson IRHOP GON SONVILLE STAT 'OLK STATE Miss 'UCKY	11/29 12/4 12/13 12/16 12/21 <u>E 12/29</u> 1/2	2	2		DNP																	
at Sout at Clen WINT OREG JACKS NORF at Ole J KENT SOUT at Vanc at Aub LSU	thern Miss mson TRHOP GON SONVILLE STAT COLK STATE Miss TUCKY	12/4 12/13 12/16 12/21 TE 12/29 1/2	2	2			_																
at Clen WINT OREG JACKS NORF at Ole 1 KENT SOUT at Vanc at Aub LSU	mson TRHOP GON SONVILLE STAT COLK STATE Miss TUCKY	12/13 12/16 12/21 TE 12/29 1/2	2	2		DNP																	
WINT OREG JACKS NORF at Ole 1 KENT SOUT at Vanc at Aub LSU	TRHOP GON SONVILLE STAT GOLK STATE Miss TUCKY	12/16 12/21 TE 12/29 1/2	2	2																-			
OREG JACKS NORF at Ole J KENT SOUT at Vano at Aub LSU	GON SONVILLE STAT COLK STATE Miss CUCKY	12/21 'E 12/29 1/2	2	2		DNP																	
JACKS NORF at Ole J KENT SOUT at Vanc at Aub LSU	SONVILLE STAT FOLK STATE Miss TUCKY	<u>E 12/29</u> 1/2			0	0 .000	0	0	.000	0	0	.000	0	0	0	0.0	0	0	0	0	0	0	0.0
NORF at Ole I KENT SOUT at Vano at Aub LSU	OLK STATE Miss UCKY	1/2				DNP														-			
at Ole I KENT SOUT at Vand at Aub LSU	Miss TUCKY					DNP														-			
at Ole I KENT SOUT at Vand at Aub LSU	Miss TUCKY		2	2	0	2 .000	0	1	.000	0	0	.000	0	0	0	0.0	0	0	0	0	1	0	0.0
KENT SOUT at Vand at Aub LSU	UCKY	1/7				DNP																	
SOUT at Vanc at Aub LSU		1/9	2	,	1	1 1.00) 1	1	1.000	0	0	.000	0	0	0	0.0	0	0	0	0	0	3	0.5
at Vano at Aub LSU	'H CAROLINA	1/13	3		1	1 1.00		1	1.000	0	2	.000	0	0	0	0.0	0	0	1	0	0	3	0.9
at Aub LSU		1/16	1		0	0 .000		0	.000	0	0	.000	0	0	0	0.0	0	1	0	0	0	0	0.8
LSU		1/19			0	DNP	Ŭ		.000	0	0		v					<u> </u>					
		1/23		_		DNP											_						
TENN	VESSEE	1/25		_		DNP					_												-
	th Carolina	1/20	1		0	0 .000	0	0	.000	0	0	.000	0	0	0	0.0	0	0	0	0	0	0	0.3
	sissippi State	2/2	3		0	0 .000		0	.000	0	0	.000	0	0	0	0.0	0	0	0	0	0	0	0.0
MISSC		2/2	6		0	3 .000		3	.000	2		1.000	0	0	0	0.0	0	0	0	0	0	2	0.0
	S A&M	2/10	0	,		DNP	0	5	.000	2	2	1.000	0	0	0	0.0	0	0	0	0	0		0
at Flori		2/10	1		0	0 .000	0	0	.000	0	0	.000	0	0	0	0.0	0	0	0	0	0	0	0.3
at LSU		2/13	1			DNP	0	0	.000	0	0	.000	0	0		0.0	0	0	0		0		0.7
	SSIPPI STATE			-		DNr	_											-	-		-		-
at Kent		2/20 2/23		-			_												-				
AUBU		2/23		-			-										_		-		_		_
				-													-		-		-		-
ARKA		3/2		-			-												-		-		
at Geor	orgia	3/5		-			-										_		_		_		_
FG	FGA PCT	3FG	3FGA	P	CT	FT	FTA	PCT	· (OFF	DEF	TOT	AVG	PF		FO	AST	TO	BLK	STL	PTS	3	AVG
2	8 .250	2	7	.28	86	2	4	.500		0	0	0	0.0	1		0	1	1	0	1	8		0.7
2	8 .250	2	7	.28	36	2	4	.500		0	0	0	0.0	1		0	1	1	0	1	8		0.7
			-							-	-					-							

SCHAFFER'S CAREER SEC STATS YEAR AVG TOT MIN FGA PCT 3FG/ PCT FTA PCT OFF DEF AVG AVG GS 2015-16 .400 0.0 1.1 0 16 2.3 .400 500 0 0 0 TOTAL 400 0.0





JIMMIE TAYLOR

Greensboro, Ala. (Greensboro)

CAREER HIGHS

•••••••		
Points	15	2X, last vs. Florida (3/12/15)
Field Goals	7	Western Carolina (11/18/14)
FG Att.	10	vs. Florida (3/12/15)
3-Point FG		
3-Point Att.		
Free Throws	5	Jacksonville State (12/29/15)
FT Att.	10	Jacksonville State (12/29/15)
Rebounds	11	3X, last vs. Winthrop (12/16/15)
Assists	3	Ole Miss (3/3/15)
Steals	2	6X, last at Florida (2/13/16)
Blocks	7	Appalachian State (12/21/14)
Minutes	36	at Mississippi State (2/2/16)

2015-16 SEASON HIGHS

MISCELL ANEOLIS STATS

Points	14	Winthrop (12/16/15)
Field Goals	5	2X, last at Florida (2/13/16)
FG Att.	7	at Florida (2/13/16)
3-Point FG		
3-Point Att.		
Free Throws	5	Jacksonville State (12/29/15)
FT Att.	10	Jacksonville State (12/29/15)
Rebounds	11	Winthrop (12/16/15)
Assists	2	2X, last at Florida (2/13/16)
Steals	2	3X, last at Florida (2/13/16)
Blocks	5	2X, last at Florida (2/13/16)
Minutes	36	at Mississippi State (2/2/16)

WIGOLLLANLOUG STATS		
CATEGORY	2015-16	CAREER
Double-digit scoring	4	12
20+ point games		
Double-digit rebounding	2	5
Double-doubles	1	5
Led UA in scoring		1
Led UA in rebounding	8	21
Led UA in three-pointers		
Led UA in assists	1	3
Led UA in steals	5	9
Led UA in blocks	17	52
5+ assist games		
3+ three-pointers		
3+ steal games		

18

2015-16 (JUNIOR SEASON)

- · Has played in 91 straight games and started 64 5consecutive times for the Tide, which leads the team in both categories
- Leads the team with 1.9 blocks per game which ranks fourth in the SEC
- Ranks third in the SEC active leaders in career blocked shots (147)
- · Set a season-high with 14 points in the win over Winthrop (12/16) while grabbing a team-leading 11 rebounds for his first double-double this year
- Finished with 13 points, six rebounds and a season-high five blocks against Jacksonville State (12/29)
- · Led the team with a season-high five blocks and two steals at Florida (2/13), while scoring 11 points
- · Scored 11 points and blocked four shots, while leading the team in steals against Missouri (2/6)
- Led the team in rebounds (9) and blocks (3) at Vanderbilt (1/16)
- Grabbed nine rebounds, blocked two shots and recorded two steals at Clemson (12/13)
- Blocked four shots and recorded eight points against LSU (1/23)
- Blocked two shots against then-No. 17 Notre Dame (11/29) with five rebounds, three points and two assists
- Led the team with eight rebounds while also scoring eight points at Auburn (1/19)
- Finished 3-of-3 from the field for eight points while leading the team with six rebounds in a career-high 36 minutes at Mississippi State (2/2)
- Had three blocks against Louisiana (11/20), while also going a perfect 4-of-4 from the field to finish with nine points
- Led the team in rebounds (10) and blocks (2), while adding six points in season-opening win over Kennesaw State (11/13)
- Was a perfect 3-of-3 from the field and finished with seven points and five boards vs. Oregon (12/21)
- Named to 2014-15 SEC Academic Honor Roll
- Named team's Most Improved Player for the 2014-15 season
- Played and started all 34 games
- Led the Tide with 59 blocks, the most in a season since JaMychal Green recorded 70 in 2010-11
- Shot 60.2 percent from the field to lead the team and finished SEC play shooting 70.4 percent from the field last season
- Recorded three or more blocks in a team-leading eight games and led in blocks a team-high 21 times
- Set a career high with seven blocks against Appalachian State (12/21/14)
- Recorded first career double-double against Western Carolina (11/17/14) with 15 points and 10 rebounds
- Put up 13 points and matched his career-high with 11 rebounds against Ole Miss (3/3/15) for his second double-double

of the year TAYLOR'S 2015-16 GAME-BY-GAME STATS

OPPONENT	DATE	GS	MIN	FG	FGA	PCT	3FG	FGA	PCT	FT	FTA	PCT	OFF	DEF	TOT	AVG	PF	Α	TO	BLK	STL	PTS	AVG
KENNESAW STATE	11/13	*	25	2	4	.500	0	0	.000	2	6	.333	2	8	10	10.0	2	1	1	2	1	6	6.0
DAYTON	11/17	*	16	1	4	.250	0	0	.000	1	2	.500	2	2	4	7.0	4	0	4	1	0	3	4.5
LOUISIANA-LAFAYETT		*	19	4		1.000	0	0	.000	1	1	1.000	0	0	0	4.7	3	0	0	3	0	9	6.0
vs. Xavier	11/26	*	24	2	5		0	0	.000	0	1	.000	1	4	5	4.8	2	0	0	2	0	4	5.5
vs. Wichita State	11/27	*	29	1	1	1.000	0	0	.000	1	4	.250	2	2	4	4.6	3	0	0	2	0	3	5.0
vs. Notre Dame	11/29	*	19	1	1	1.000	0	0	.000	1	2	.500	3	2	5	4.7	5	2	1	2	0	3	4.7
at Southern Miss	12/4	*	14	0	0	.000	0	0	.000	0	0	.000	0	4	4	4.6	0	0	1	0	0	0	4.0
at Clemson	12/13	*	27	1	6	.167	0	0	.000	0	2	.000	4	5	9	5.1	2	0	0	2	2	2	3.8
WINTRHOP	12/16	*	30	5	6	.833	0	0	.000	4	8	.500	4	7	11	5.8	1	1	2	0	0	14	4.9
OREGON	12/21	*	29	3	3	1.000	0	0	.000	1	4	.250	0	5	5	5.7	3	0	3	1	0	7	5.1
JACKSONVILLE STAT	E 12/29	*	35	4	4	1.000	0	0	.000	5	10	.500	2	4	6	5.7	4	0	2	5	1	13	5.8
NORFOLK STATE	1/2	*	21	3	6	.500	0	0	.000	2	5	.400	0	7	7	5.8	0	1	2	0	0	8	6.0
at Ole Miss	1/7	*	13	1	4	.250	0	0	.000	0	1	.000	2	0	2	5.5	4	0	1	1	0	2	5.7
KENTUCKY	1/9	*	20	2	3	.667	0	0	.000	0	2	.000	2	4	6	5.6	3	0	1	4	0	4	5.6
SOUTH CAROLINA	1/13	*	20	2	3	.667	0	0	.000	1	4	.250	0	3	3	5.4	3	1	0	1	0	5	5.5
at Vanderbilt	1/16	*	28	4	6	.667	0	0	.000	0	3	.000	1	8	9	5.6	2	0	1	3	0	8	5.7
at Auburn	1/19	*	18	3	6	.500	0	0	.000	2	6	.333	4	4	8	5.8	5	0	3	0	1	8	5.8
LSU	1/23	*	20	3	5	.600	0	0	.000	2	4	.500	2	1	3	5.6	4	1	1	4	0	8	5.9
TENNESSEE	1/26	*	11	0	1	.000	0	0	.000	1	2	.500	1	0	1	5.4	0	0	0	0	0	1	5.7
at South Carolina	1/30	*	14	0	1	.000	0	0	.000	0	0	.000	1	3	4	5.3	5	0	0	1	0	0	5.4
at Mississippi State	2/2	*	36	3		1.000	0	0	.000	2	4	.500	4	2	6	5.3	4	1	4	2	1	8	5.5
MISSOURI	2/6	*	21	4	5	.800	0	0	.000	2	3	.667	3	2	5	5.3	2	0	0	4	2	11	5.8
TEXAS A&M	2/10	*	14	1	1	1.000	0	0	.000	2	2	1.000	1	2	3	5.2	4	1	0	1	0	4	5.7
at Florida	2/13	*	27	5	7	.714	0	0	.000	1	3	.333	1	3	4	5.2	3	2	2	5	2	11	5.9
at LSU MISSISSIPPI STATE	2/17 2/20		25	2	4	.500	0	0	.000	0	0	.000	2	3	5	5.2	5	0	4	2	1	4	5.8
at Kentucky	2/20																						
AUBURN	2/23																						-
ARKANSAS	3/2			-																			-
at Georgia	3/5																						-
at Georgia	5/5																						-

TAYLOR'S CAREER STATS

3+ block games

YEAR	GP	GS	MIN	AVG	FG	FGA	PCT	3FG	3FGA	PCT	FT	FTA	PCT	OFF	DEF	TOT	AVG	PF	FO	AST	TO	BLK	STL	PTS	AVG
2013-14	32	18	542	16.9	38	62	.613	0	0	.000	21	52	.404	40	65	105	3.3	73	3	5	15	40	5	97	3.0
2014-15	34	34	801	23.6	71	118	.602	0	0	.000	46	93	.495	55	113	168	4.9	94	3	17	40	59	9	188	5.5
2015-16	25	25	555	22.2	57	93	.613	0	0	.000	32	82	.390	44	85	129	5.2	73	4	11	33	48	11	146	5.8
TOTAL	91	77	1898	20.9	166	273	.608	0	0	.000	99	227	.436	139	263	402	4.4	240	10	33	88	147	25	431	4.7

TAVI OR'S CAREER SEC STATS

TATLON 5 DANLEN 5	LUSIAIS																								
YEAR	GP	GS	MIN	AVG	FG	FGA	PCT	3FG	3FGA	PCT	FT	FTA	PCT	OFF	DEF	TOT	AVG	PF	FO	AST	TO	BLK	STL	PTS	AVG
2013-14	18	6	312	17.3	22	35	.629	0	0	.000	11	28	.393	16	35	51	2.8	50	3	4	7	26	3	55	3.1
2014-15	18	18	431	23.9	38	54	.704	0	0	.000	31	62	.500	27	56	83	4.6	52	1	9	18	30	9	107	5.9
2015-16	13	13	267	20.5	30	49	.612	0	0	.000	14	37	.378	24	35	59	4.5	44	3	6	17	28	7	74	5.7
TOTAL	49	37	1010	20.6	90	138	.652	0	0	.000	56	127	.441	67	126	193	3.9	146	7	19	42	84	19	236	4.8



WWW.ROLLTIDE.COM

2015-16 CUMULATIVE STATS



2015-16 Alabama Basketball Alabama Combined Team Statistics (as of Feb 20, 2016) All games

ΠΠ



		RECORD:			0	/ERA	LL	F	IOME		A	WAY	•		NEU	TR/	۹L					
		ALL GAMES				16-10			9-4			5-5			2	-1		_				
		CONFERENC	Έ			7-7			4-3			3-4			0	-0						
		NON-CONFE	RENC	E		9-3			5-1			2-1			2	-1						
					Total	l	3-Poi	nt	F-Thro	w		Rebou	inds									
##	Player	gp-gs	min	avg	fg-fga	fg%	3fg-fga	3fg%	ft-fta	ft%	off	def	tot	avg	pf	dq	а	to	blk	stl	pts	avg
32	Obasohan, Reti	n 26-26	849	32.7	149-319	.467	37-104	.356	105-150	.700	14	89	103	4.0	66	3	72	59	7	38	440	16.9
11	Hale, Shannon	21-11	533	25.4	76-214	.355	32-106	.302	52-67	.776	20	46	66	3.1	47	1	13	46	6	11	236	11.2
04	Edwards, Arthu	r 26-26	739	28.4	86-207	.415	55-142	.387	21-32	.656	17	88	105	4.0	72	3	36	57	10	17	248	9.5
01	Norris, Riley	26-12	716	27.5	65-166	.392	37-92	.402	43-60	.717	44	89	133	5.1	47	0	16	29	7	25	210	8.1
05	Coleman, Justin	n 26-7	675	26.0	57-182	.313	31-114	.272	64-72	.889	7	49	56	2.2	37	0	89	55	0	19	209	8.0
12	Ingram, Dazon	7-7	179	25.6	20-37	.541	1-2	.500	13-22	.591	6	35	41	5.9	24	2	23	24	3	8	54	7.7
10	Taylor, Jimmie	26-26	577	22.2	61-97	.629	0-0	.000	32-85	.376	47	87	134	5.2	75	4	11	35	49	13	154	5.9
03	Kessens, Micha	iel 26-15	441	17.0	40-67	.597	1-3	.333	21-36	.583	40	53	93	3.6	59	3	15	24	11	12	102	3.9
35	Hall, Donta	26-0	299	11.5	25-40	.625	0-0	.000	12-32	.375	30	70	100	3.8	61	4	5	14	36	9	62	2.4
23	Austin, Brandon	n 24-0	207	8.6	14-51	.275	5-34	.147	1-2	.500	6	15	21	0.9	12	0	1	5	3	1	34	1.4
02	Schaffer, Lawso	on 12-0	26	2.2	2-8	.250	2-7	.286	2-4	.500	0	0	0	0.0	1	0	1	1	0	1	8	0.7
24	Clark, Christian	7-0	9	1.3	0-1	.000	0-0	.000	0-0	.000	1	0	1	0.1	1	0	0	1	0	0	0	0.0
	Team										30	42	72		1			11				
	Total	26	5250		595-1389	.428	201-604	.333	366-562	.651	262	663	925	35.6	503	20	282	361	132	154	1757	67.6
	Opponents	26	5250		593-1479	.401	168-522	.322	391-585	.668	331	648	979	37.7	514	12	284	324	78	165	1745	67.1
TE	AM STATISTICS	6		UA	OF	P			Date	0	ppone	ent							Scoi	re		Att.
SC	ORING		1	757	174	45			11/13/15	K	ENNE	SAW	STAT	E			W		77-6	i4	14	970

SCORING	1757	1745		11/13/15	KENNESAW STATE	W	77-64	14970
Points per game	67.6	67.1		11/17/15	at Dayton	L	48-80	12118
Scoring margin	+0.5	-		11/20/15	LOUISIANA	W	105-93	11465
FIELD GOALS-ATT	595-1389	593-1479		11/26/15	vs Xavier	L	45-64	4629
Field goal pct	.428	.401		11/27/15	vs Wichita State	W	64-60	4170
3 POINT FG-ATT	201-604	168-522		11/29/15	vs Notre Dame	W	74-73	4633
3-point FG pct	.333	.322		12/04/15	at Southern Miss	W	58-55	3296
3-pt FG made per game	7.7	6.5		12/13/15	at Clemson	W	51-50	7412
FREE THROWS-ATT	366-562	391-585		12/16/15	WINTHROP	W	72-60	10005
Free throw pct	.651	.668	%	12/21/15	OREGON	L	68-72	14508
F-Throws made per game	14.1	15.0		12/29/15	JACKSONVILLE STATE	Wot	67-59	11417
REBOUNDS	925	979		1/2/16	NORFOLK STATE	W	68-49	10884
Rebounds per game	35.6	37.7	*	1/7/16	at Ole Miss	L	66-74	9500
Rebounding margin	-2.1	-	*	1/9/16	KENTUCKY	L	61-77	15383
ASSISTS	282	284	*	1/13/16	SOUTH CAROLINA	W	73-50	12443
Assists per game	10.8	10.9	*	1/16/16	at Vanderbilt	L	63-71	12565
TURNOVERS	361	324	*	1/19/16	at Auburn	L	77-83	9121
Turnovers per game	13.9	12.5	*	1/23/16	LSU	L	70-72	15383
Turnover margin	-1.4	-	*	1/26/16	TENNESSEE	W	63-57	11429
Assist/turnover ratio	0.8	0.9	*	1/30/16	at South Carolina	L	64-78	18000
STEALS	154	165	*	2/2/16	at Mississippi State	Wot	82-80	6265
Steals per game	5.9	6.3	*	2/6/16	MISSOURI	W	80-71	15383
BLOCKS	132	78	*	2/10/16	TEXAS A&M	W	63-62	11086
Blocks per game	5.1	3.0	*	2/13/16	at Florida	W	61-55	12045
ATTENDANCE	169739	114457	*	2/17/16	at LSU	W	76-69	10703
Home games-Avg/Game	13-13057	10-10102	*	2/20/16	MISSISSIPPI STATE	L	61-67	15383
Neutral site-Avg/Game	-	3-4477						
			%	= Vulcan Cla	assic (Birmingham, Ala.)			
Score by Periods 1st	2nd OT To	ntale		- Conforance				

Score by Periods	1st	2nd	от	Totals
Alabama	869	861	27	1757
Opponents	818	910	17	1745

% = Vulcan Classic (Birmingham, Ala.) * = Conference game

2015-16 SEC STATS



2015-16 Alabama Basketball Alabama Combined Team Statistics (as of Feb 20, 2016) **Conference games**

ΠΠ



	Ē	RECORD:			ov	/ERA	LL	н	ΟΜΕ		A	WAY			NEU	TRA	L	_				
	A	ALL GAMES				7-7			4-3			3-4			0	-0						
		CONFERENC				7-7			4-3			3-4			0	-0						
	Ν	ION-CONFE	RENC	E		0-0			0-0			0-0			0	-0						
					Total		3-Poir	nt	F-Thro	w		Rebou	nds									
##	Player	gp-gs	min	avg	fg-fga	fg%	3fg-fga	3fg%	ft-fta	ft%	off	def	tot	avg	pf	dq	а	to	blk	stl	pts	avg
32	Obasohan, Retin	n 14-14	483	34.5	95-193	.492	20-54	.370	69-97	.711	10	60	70	5.0	37	2	47	35	6	21	279	19.9
11	Hale, Shannon	12-3	298	24.8	40-121	.331	17-68	.250	34-44	.773	11	25	36	3.0	26	1	8	22	2	9	131	10.9
01	Norris, Riley	14-12	453	32.4	44-110	.400	27-65	.415	20-29	.690	30	58	88	6.3	30	0	11	18	3	15	135	9.6
04	Edwards, Arthur	14-14	413	29.5	44-118	.373	29-84	.345	12-18	.667	9	47	56	4.0	42	2	16	34	5	9	129	9.2
05	Coleman, Justin	14-2	348	24.9	29-87	.333	16-54	.296	30-35	.857	2	27	29	2.1	20	0	41	24	0	7	104	7.4
10	Taylor, Jimmie	14-14	289	20.6	34-53	.642	0-0	.000	14-40	.350	27	37	64	4.6	46	3	6	19	29	9	82	5.9
03	Kessens, Michae	el 14-11	251	17.9	20-37	.541	0-1	.000	10-22	.455	21	27	48	3.4	36	2	9	17	6	6	50	3.6
35	Hall, Donta	14-0	167	11.9	11-20	.550	0-0	.000	7-19	.368	23	45	68	4.9	40	4	4	7	20	7	29	2.1
02	Schaffer, Lawson	n 7-0	16	2.3	2-5	.400	2-5	.400	2-4	.500	0	0	0	0.0	0	0	1	1	0	0	8	1.1
23	Austin, Brandon	13-0	103	7.9	5-20	.250	2-13	.154	1-2	.500	5	8	13	1.0	8	0	1	3	2	0	13	1.0
24	Clark, Christian	3-0	4	1.3	0-0	.000	0-0	.000	0-0	.000	0	0	0	0.0	0	0	0	1	0	0	0	0.0
	Team										16	23	39		1			9				
	Total	14	2825		324-764	.424	113-344	.328	199-310	.642	154	357	511	36.5	286	14	144	190	73	83	960	68.6
	Opponents	14	2825		327-794	.412	76-259	.293	236-361	.654	183	347	530	37.9	275	7	152	161	34	86	966	69.0

TEAM STATISTICS	UA	OPP	_	Date	Opponent		Score	Att.
SCORING	960	966	*	1/7/16	at Ole Miss	L	66-74	9500
Points per game	68.6	69.0	*	1/9/16	KENTUCKY	L	61-77	15383
Scoring margin	-0.4	-	*	1/13/16	SOUTH CAROLINA	W	73-50	12443
FIELD GOALS-ATT	324-764	327-794	*	1/16/16	at Vanderbilt	L	63-71	12565
Field goal pct	.424	.412	*	1/19/16	at Auburn	L	77-83	9121
3 POINT FG-ATT	113-344	76-259	*	1/23/16	LSU	L	70-72	15383
3-point FG pct	.328	.293	*	1/26/16	TENNESSEE	W	63-57	11429
3-pt FG made per game	8.1	5.4	*	1/30/16	at South Carolina	L	64-78	18000
FREE THROWS-ATT	199-310	236-361	*	2/2/16	at Mississippi State	Wot	82-80	6265
Free throw pct	.642	.654	*	2/6/16	MISSOURI	W	80-71	15383
F-Throws made per game	14.2	16.9	*	2/10/16	TEXAS A&M	W	63-62	11086
REBOUNDS	511	530	*	2/13/16	at Florida	W	61-55	12045
Rebounds per game	36.5	37.9	*	2/17/16	at LSU	W	76-69	10703
Rebounding margin	-1.4	-	*	2/20/16	MISSISSIPPI STATE	L	61-67	15383
ASSISTS	144	152						
Assists per game	10.3	10.9	9	% = Vulcan C	lassic (Birmingham, Ala.)			
TURNOVERS	190	161	*	= Conferenc	e game			
Turnovers per game	13.6	11.5			-			
Turnover margin	-2.1	-						
Assist/turnover ratio	0.8	0.9						
STEALS	83	86						
Steals per game	5.9	6.1						
BLOCKS	73	34						
Blocks per game	5.2	2.4						
ATTENDANCE	96490	78199						
Home games-Avg/Game	7-13784	7-11171						
Neutral site-Avg/Game	-	0-0						
Score by Periods 1st		tals						
Alabama 455		960						
Opporte 115	F00 40	000						

Alabama	455	490	15	960
Opponents	445	508	13	966

2015-16 TEAM STATS



2015-16 Alabama Basketball Alabama Overall Team Statistics (as of Feb 20, 2016) All games

ΠΠ



TEAM STATISTICS				UA	OPP
SCORING			1	757	1745
Points per game			6	57.6	67.1
Scoring margin			+	0.5	-
FIELD GOALS-ATT			595-1	389	593-1479
Field goal pct				428	.401
3 POINT FG-ATT			201-	604	168-522
3-point FG pct				333	.322
3-pt FG made per game				7.7	6.5
FREE THROWS-ATT			366-	562	391-585
Free throw pct				651	.668
F-Throws made per game	5		1	4.1	15.0
REBOUNDS				925	979
Rebounds per game			3	35.6	37.7
Rebounding margin			-	2.1	-
ASSISTS				282	284
Assists per game			1	.0.8	10.9
TURNOVERS				361	324
Turnovers per game			1	.3.9	12.5
Turnover margin			-	1.4	-
Assist/turnover ratio				0.8	0.9
STEALS				154	165
Steals per game				5.9	6.3
BLOCKS				132	78
Blocks per game				5.1	3.0
WINNING STREAK				0	-
Home win streak				0	-
ATTENDANCE			169	739	114457
Home games-Avg/Game			13-13	057	10-10102
Neutral site-Avg/Game				-	3-4477
Score by Periods	1st	2nd	от	Totals	
Alabama	869	861	27	1757	
a .	~		. –		

818

910

17

1745

Opponents

2015-16 POINTS-REBOUNDS-ASSISTS



2015-16 Alabama Basketball Alabama Points-Rebounds-Assists (as of Feb 20, 2016) All games

ΠΠΠ



			01	02	03	04	05	10	11
Opponent	Date	Score	NORRIS,RIL	SCHAFFER,L	KESSENS,MI	EDWARDS,AR	COLEMAN, JU	TAYLOR, JIM	HALE,SHANN
KENNESAW STATE	11/13/15	77-64 v		0-0-0	8-2-0	6-5-2	6-1-5	6-10-1	13-3-0
at Dayton	11/17/15		L 9-3-1	0-0-0	7-2-0	5-2-1	3-1-2	3-4-0	2-3-0
LOUIŚIANA	11/20/15	105-93 v	v 18-4-0	DNP	2-1-0	12-5-2	18-3-8	9-0-0	18-4-1
vs Xavier	11/26/15		L 0-0-0	0-0-0	3-5-0	3-3-1	10-3-2	4-5-0	10-2-1
vs Wichita State	11/27/15	64-60 v		DNP	2-0-0	4-5-2	3-4-1	3-4-0	20-3-0
vs Notre Dame	11/29/15	74-73 v	v 0-0-0	DNP	8-9-0	15-2-0	2-2-2	3-5-2	19-5-0
at Southern Miss	12/04/15	58-55 v		DNP	0-1-1	17-5-0	7-2-3	0-4-0	9-2-1
at Clemson	12/13/15	51-50 v	v 0-1-1	DNP	4-4-1	3-6-2	3-5-5	2-9-0	12-7-2
WINTHROP	12/16/15	72-60 v		0-0-0	4-4-2	11-6-2	18-3-5	14-11-1	DNP
OREGON	12/21/15	68-72	L 12-5-1	DNP	2-3-0	12-4-2	24-3-6	7-5-0	DNP
JACKSONVILLE STATE	12/29/15	67-59 v	v 10-11-0	DNP	9-5-1	16-5-3	6-0-3	13-6-0	DNP
NORFOLK STATE	1/2/16	68-49 v		0-0-0	3-9-1	15-1-3	5-0-6	8-7-1	2-1-0
at Ole Miss	1/7/16		L 2-4-1	DNP	10-7-1	17-4-2	8-1-2	2-2-0	4-2-0
KENTUCKY	1/9/16		L 10-3-2	3-0-0	0-0-0	11-3-0	3-0-2	4-6-0	6-2-0
SOUTH CAROLINA	1/13/16	73-50 v		3-0-0	6-3-1	3-5-4	14-5-6	5-3-1	8-1-0
at Vanderbilt	1/16/16		L 6-2-0	0-0-1	3-4-1	12-4-0	4-3-3	8-9-0	13-2-0
at Auburn	1/19/16	77-83	L 9-2-0	DNP	6-3-0	2-4-1	9-4-5	8-8-0	13-4-2
LSU	1/23/16		∟ 10-10-1	DNP	3-3-0	17-4-1	3-0-0	8-3-1	7-3-4
TENNESSEE	1/26/16	63-57 v	v 6-13-1	DNP	2-4-0	8-4-0	0-1-1	1-1-0	20-8-0
at South Carolina	1/30/16	64-78	L 11-6-1	0-0-0	3-6-0	7-5-1	0-1-4	0-4-0	16-2-1
at Mississippi State	2/2/16	82-80 v		0-0-0	2-4-2	12-4-0	15-4-2	8-6-1	DNP
MISSOURI	2/6/16	80-71 v	v 18-5-1	2-0-0	8-5-2	11-4-1	14-3-5	11-5-0	DNP
TEXAS A&M	2/10/16	63-62 v	v 11-5-0	DNP	3-2-0	8-4-2	2-2-2	4-3-1	10-3-0
at Florida	2/13/16	61-55 v		0-0-0	4-2-1	4-1-1	10-2-1	11-4-2	10-2-1
at LSU	2/17/16	76-69 v		DNP	0-3-0	12-3-2	21-1-5	4-5-0	2-2-0
MISSISSIPPI STATE	2/20/16	61-67	L 0-4-0	DNP	0-2-1	5-7-1	1-2-3	8-5-0	22-5-0
			12	23	24	32	35		
Opponent	Date	Score	INGRAM,DAZ	AUSTIN, BRA	CLARK,CHRI	OBASOHAN,R	HALL,DONTA		
KENNESAW STATE	11/13/15	77-64 v	,	2-0-0	DNP	18-3-1	2-2-0		
at Davton	11/17/15		L 2-5-4	3-1-0	0-1-0	7-1-0	7-6-0		
LOUISIANA	11/20/15	105-93 v		DNP	DNP	17-1-2	1-5-1		
vs Xavier	11/26/15		L 6-9-1	4-1-0	0-0-0	2-1-1	3-2-0		
vs Wichita State	11/27/15	64-60 v		0-0-0	DNP	7-0-1	2-1-0		
vs Notre Dame	11/29/15	74-73 v		0-0-0	DNP	19-3-5	4-0-0		
at Southern Miss	12/04/15	58-55 V		0-1-0	DNP	20-5-2	0-3-0		
at Clemson	12/13/15	51-50 v		0-0-0	DNP	23-5-3	4-2-0		
WINTHROP	12/16/15	72-60 v		7-1-0	0-0-0	12-5-2	2-2-0		
OREGON	12/21/15		L DNP	2-3-0	DNP	5-1-3	4-2-0		
JACKSONVILLE STATE	12/29/15	67-59 V		3-1-0	DNP	8-5-3	2-4-0		
NORFOLK STATE	1/2/16	68-49 v		0-0-0	0-0-0	23-3-2	2-3-0		
at Ole Miss	1/7/16		L DNP	DNP	DNP	23-6-4	0-2-0		
KENTUCKY	1/9/16		L DNP	0-1-0	DNP	21-2-1	3-6-0		
SOUTH CAROLINA	1/13/16	73-50 V	V DNP	0-0-1	0-0-0	4-6-2	3-3-0		
at Vanderbilt	1/16/16		L DNP	3-2-0	DNP	10-7-1	4-6-1		
at Auburn	1/19/16		L DNP	3-0-0	DNP	27-6-1	0-3-0		
ISU	1/23/16	70-72		0-1-0	DNP	20-5-4	2-4-0		

0-1-0

0-0-0

0-1-0

4-3-0

0-2-0

3-1-0

0-2-0

0-0-0

0-0-0

DNP

DNP

0-0-0

DNP

0-0-0

DNP

DNP

DNP

DNP

LSU

TENNESSEE

MISSOURI

at Florida

at LSU

TEXAS A&M

at South Carolina

at Mississippi State

MISSISSIPPI STATE

70-72

63-57

64-78

82-80

80-71

63-62

61-55

76-69

61-67

L

W

L

W

W

W

W

W

L

1/23/16

1/26/16

1/30/16

2/2/16

2/6/16

2/10/16

2/13/16

2/17/16

2/20/16

DNP

DNP

DNP

DNP

DNP

DNP

DNP

DNP

DNP

20-5-4 22-1-5 23-6-4 25-5-8

16-7-4

16-2-5 15-7-2

35-4-3

22-6-3

2-4-0

4-6-1 4-6-1 0-5-0

0-6-1

6-10-0

0-3-0

0-4-0

3-4-0

2015-16 COMPARISON STATS

A					Alabama ⁻		6 Alabam -by-Game Cor All gan	mparison (a	t ball Is of Feb 20, 20	016)					South	ERENE
Opponent	1st	2nd	Score	Mar	Total FG	FG Pct	3-Pointers	3FG Pct	Free Throws	FT Pct	Rebounds	Assist	T/Over	Block	Steal	Fouls
KENNESAW STATE	43/32	34/32	77-64	+13	29-57/19-55	.509/.345	4-17/7-19	.235/.368	15-27/19-26	.556/.731	38/39 (1)	13/6	12/16	6/4	11/7	21/25
Dayton	24/40	24/40	48-80	(32)	17-57/28-60	.298/.467	5-20/9-21	.250/.429	9-17/15-21	.529/.714	34/47 (13)	8/14	20/18	3/6	7/11	20/20
LOUISIANA	55/39	50/54	105-93	+12	32-59/28-61	.542/.459	15-25/11-27	.600/.407	26-35/26-40	.743/.650	32/43 (11)	19/9	11/15	8/5	6/6	30/24
Xavier	24/27	21/37	45-64	(19)	17-55/21-54	.309/.389	5-28/7-23	.179/.304	6-10/15-25	.600/.600	31/47 (16)	6/17	18/18	7/3	5/8	20/18
Wichita State	32/30	32/30	64-60	+4	17-42/19-61	.405/.311	5-20/10-30	.250/.333	25-33/12-18	.758/.667	30/41 (11)	8/10	12/10	4/0	2/4	19/23
Notre Dame	43/39	31/34	74-73	+1	31-57/25-56	.544/.446	6-17/7-14	.353/.500	6-10/16-23	.600/.696	34/32 +2	11/12	12/9	3/3	7/5	22/14
Southern Miss	29/30	29/25	58-55	+3	17-40/21-58	.425/.362	11-29/11-29	.379/.379	13-18/2-4	.722/.500	28/35 (7)	12/12	17/16	6/0	5/6	9/19
Clemson	34/26	17/24	51-50	+1	21-61/18-48	.344/.375	7-20/4-14	.350/.286	2-5/10-14	.400/.714	44/30 +14	14/12	15/11	5/10	7/8	16/13
WINTHROP	32/27	40/33	72-60	+12	28-54/21-56	.519/.375	5-15/5-26	.333/.192	11-17/13-17	.647/.765	40/30 +10	12/6	14/11	2/3	3/4	17/20
OREGON	38/26	30/46	68-72	(4)	23-49/25-58	.469/.431	9-21/6-16	.429/.375	13-20/16-20	.650/.800	30/35 (5)	12/16	14/9	4/3	4/9	16/16
JACKSONVILLE STATE	27/29	28/26	67-59	+8	17-46/22-64	.370/.344	5-24/9-22	.208/.409	28-43/6-8	.651/.750	37/41 (4)	10/10	13/18	7/2	6/5	15/32
NORFOLK STATE	33/28	35/21	68-49	+19	22-48/19-54	.458/.352	11-24/6-22	.458/.273	13-17/5-8	.765/.625	36/29 +7	13/8	13/12	4/5	8/6	12/15
Ole Miss	40/32	26/42	66-74	(8)	22-49/23-55	.449/.418	9-25/4-15	.360/.267	13-18/24-33	.722/.727	30/37 (7)	10/14	19/13	7/2	10/9	24/18
KENTUCKY	28/38	33/39	61-77	(16)	18-52/28-51	.346/.549	7-24/2-9	.292/.222	18-27/19-30	.667/.633	25/43 (18)	5/12	7/11	7/5	3/2	24/23
SOUTH CAROLINA	35/22	38/28	73-50	+23	24-51/19-53	.471/.358	13-28/3-18	.464/.167	12-21/9-17	.571/.529	38/33 +5	16/9	17/18	3/3	8/4	20/19
Vanderbilt	31/33	32/38	63-71	(8)	25-52/20-49	.481/.408	6-19/9-16	.316/.563	7-20/22-36	.350/.611	39/29 +10	7/14	12/7	5/1	4/5	23/18
Auburn	37/40	40/43	77-83	(6)	25-60/22-56	.417/.393	8-30/11-30	.267/.367	19-28/28-40	.679/.700	38/42 (4)	9/9	10/11	1/3	3/1	29/24
LSU	41/36	29/36	70-72	(2)	24-58/29-59	.414/.492	10-25/4-10	.400/.400	12-19/10-14	.632/.714	34/39 (5)	11/14	12/11	7/0	5/5	12/19
TENNESSEE	24/25	39/32	63-57	+6	24-60/22-65	.400/.338	4-21/8-33	.190/.242	11-13/5-5	.846/1000	42/38 +4	8/11	16/17	5/5	9/9	14/16
South Carolina	26/35	38/43	64-78	(14)	20-60/22-60	.333/.367	6-24/6-19	.250/.316	18-25/28-46	.720/.609	41/50 (9)	12/10	16/11	7/5	5/9	30/19
Mississippi State	38/34	29/33	82-80	+2	27-58/33-71	.466/.465	11-29/3-18	.379/.167	17-27/11-16	.630/.688	40/39 +1	14/14	20/12	5/4	5/9	16/25
MISSOURI	40/28	40/43	80-71	+9	25-53/24-57	.472/.421	9-28/3-16	.321/.188	21-33/20-24	.636/.833	38/30 +8	14/8	13/9	9/0	4/5	18/23
TEXAS A&M	32/27	31/35	63-62	+1	22-55/19-45	.400/.422	8-25/8-17	.320/.471	11-16/16-23	.688/.696	36/29 +7	10/8	13/13	3/2	12/6	21/18
Florida	23/27	38/28	61-55	+6	21-50/18-63	.420/.286	5-12/3-21	.417/.143	14-24/16-27	.583/.593	35/54 (19)	10/5	10/12	5/4	8/6	22/18
LSU	31/36	45/33	76-69	+7	25-54/22-57	.463/.386	11-33/5-20	.333/.250	15-18/20-35	.833/.571	39/34 +5	10/16	14/5	4/0	3/9	19/14
MISSISSIPPI STATE	29/32	32/35	61-67	(6)	22-52/26-53	.423/.491	6-21/7-17	.286/.412	11-21/8-15	.524/.533	36/33 +3	8/8	11/11	5/0	4/7	14/21

ΠΠΙ

Note: Game totals are displayed in the format TEAM/OPPONENT for each category

2015-16 TEAM GAME-BY-GAME



2015-16 Alabama Basketball Alabama Team Game-by-Game (as of Feb 20, 2016) All games

ΠΠΠ



TEAM STATISTICS

				Total		3-Point	ers	Free thre	ows		Rebou	nds								
Opponent	Date	Score		fg-fga	pct	3fg-fga	pct	ft-fta	pct	off	def	tot	avg	pf	а	t/o	blk	stl	pts	avg
KENNESAW STATE	11/13/15	77-64	W	29-57	.509	4-17	.235	15-27	.556	10	28	38	38.0	21	13	12	6	11	77	77.0
at Dayton	11/17/15	48-80	L	17-57	.298	5-20	.250	9-17	.529	11	23	34	36.0	20	8	20	3	7	48	62.5
LOUISIANA	11/20/15	105-93	W	32-59	.542	15-25	.600	26-35	.743	6	26	32	34.7	30	19	11	8	6	105	76.7
vs Xavier	11/26/15	45-64	L	17-55	.309	5-28	.179	6-10	.600	8	23	31	33.8	20	6	18	7	5	45	68.8
vs Wichita State	11/27/15	64-60	W	17-42	.405	5-20	.250	25-33	.758	6	24	30	33.0	19	8	12	4	2	64	67.8
vs Notre Dame	11/29/15	74-73	W	31-57	.544	6-17	.353	6-10	.600	10	24	34	33.2	22	11	12	3	7	74	68.8
at Southern Miss	12/04/15	58-55	W	17-40	.425	11-29	.379	13-18	.722	1	27	28	32.4	9	12	17	6	5	58	67.3
at Clemson	12/13/15	51-50	W	21-61	.344	7-20	.350	2-5	.400	21	23	44	33.9	16	14	15	5	7	51	65.2
WINTHROP	12/16/15	72-60	W	28-54	.519	5-15	.333	11-17	.647	10	30	40	34.6	17	12	14	2	3	72	66.0
OREGON	12/21/15	68-72	L	23-49	.469	9-21	.429	13-20	.650	6	24	30	34.1	16	12	14	4	4	68	66.2
JACKSONVILLE STATE	12/29/15	67-59	Wot	17-46	.370	5-24	.208	28-43	.651	10	27	37	34.4	15	10	13	7	6	67	66.3
NORFOLK STATE	1/2/16	68-49	W	22-48	.458	11-24	.458	13-17	.765	9	27	36	34.5	12	13	13	4	8	68	66.4
at Ole Miss	1/7/16	66-74	L	22-49	.449	9-25	.360	13-18	.722	8	22	30	34.2	24	10	19	7	10	66	66.4
KENTUCKY	1/9/16	61-77	L	18-52	.346	7-24	.292	18-27	.667	8	17	25	33.5	24	5	7	7	3	61	66.0
SOUTH CAROLINA	1/13/16	73-50	W	24-51	.471	13-28	.464	12-21	.571	13	25	38	33.8	20	16	17	3	8	73	66.5
at Vanderbilt	1/16/16	63-71	L	25-52	.481	6-19	.316	7-20	.350	9	30	39	34.1	23	7	12	5	4	63	66.2
at Auburn	1/19/16	77-83	L	25-60	.417	8-30	.267	19-28	.679	10	28	38	34.4	29	9	10	1	3	77	66.9
LSU	1/23/16	70-72	L	24-58	.414	10-25	.400	12-19	.632	13	21	34	34.3	12	11	12	7	5	70	67.1
TENNESSEE	1/26/16	63-57	W	24-60	.400	4-21	.190	11-13	.846	12	30	42	34.7	14	8	16	5	9	63	66.8
at South Carolina	1/30/16	64-78	L	20-60	.333	6-24	.250	18-25	.720	14	27	41	35.0	30	12	16	7	5	64	66.7
at Mississippi State	2/2/16	82-80	Wot	27-58	.466	11-29	.379	17-27	.630	13	27	40	35.3	16	14	20	5	5	82	67.4
MISSOURI	2/6/16	80-71	W	25-53	.472	9-28	.321	21-33	.636	14	24	38	35.4	18	14	13	9	4	80	68.0
TEXAS A&M	2/10/16	63-62	W	22-55	.400	8-25	.320	11-16	.688	14	22	36	35.4	21	10	13	3	12	63	67.8
at Florida	2/13/16	61-55	W	21-50	.420	5-12	.417	14-24	.583	6	29	35	35.4	22	10	10	5	8	61	67.5
at LSU	2/17/16	76-69	W	25-54	.463	11-33	.333	15-18	.833	9	30	39	35.6	19	10	14	4	3	76	67.8
MISSISSIPPI STATE	2/20/16	61-67	L	22-52	.423	6-21	.286	11-21	.524	11	25	36	35.6	14	8	11	5	4	61	67.6
Alabama		1757		595-1389	.428	201-604	.333	366-562	.651	262	663	925	35.6	503	282	361	132	154	1757	67.6
Opponents		1745		593-1479	.401	168-522	.322	391-585	.668	331	648	979	37.7	514	284	324	78	165	1745	67.1

Games played: 26 Points/game: 67.6 FG Pct: 42.8 3FG Pct: 33.3 FT Pct: 65.1

Rebounds/game: 35.6 Assists/game: 10.8 Turnovers/game: 13.9 Assist/turnover ratio: 0.8 Steals/game: 5.9 Blocks/game: 5.1

2015-16 OPPONENT GAME-BY-GAME



2015-16 Alabama Basketball Alabama Opponent Game-by-Game (as of Feb 20, 2016) All games

ΠΠΙ



OPPONENT STATISTICS

				Total		3-Point	ers	Free th	rows		Rebou	nds								
Opponent	Date	Score		fg-fga	pct	3fg-fga	pct	ft-fta	pct	off	def	tot	avg	pf	a	t/o	blk	stl	pts	avg
KENNESAW STATE	11/13/15	77-64	W	19-55	.345	7-19	.368	19-26	.731	12	27	39	39.0	25	6	16	4	7	64	64.0
at Dayton	11/17/15	48-80	L	28-60	.467	9-21	.429	15-21	.714	14	33	47	43.0	20	14	18	6	11	80	72.0
LOUISIANA	11/20/15	105-93	W	28-61	.459	11-27	.407	26-40	.650	16	27	43	43.0	24	9	15	5	6	93	79.0
vs Xavier	11/26/15	45-64	L	21-54	.389	7-23	.304	15-25	.600	14	33	47	44.0	18	17	18	3	8	64	75.2
vs Wichita State	11/27/15	64-60	W	19-61	.311	10-30	.333	12-18	.667	19	22	41	43.4	23	10	10	0	4	60	72.2
vs Notre Dame	11/29/15	74-73	W	25-56	.446	7-14	.500	16-23	.696	12	20	32	41.5	14	12	9	3	5	73	72.3
at Southern Miss	12/04/15	58-55	W	21-58	.362	11-29	.379	2-4	.500	10	25	35	40.6	19	12	16	0	6	55	69.9
at Clemson	12/13/15	51-50	W	18-48	.375	4-14	.286	10-14	.714	9	21	30	39.2	13	12	11	10	8	50	67.4
WINTHROP	12/16/15	72-60	W	21-56	.375	5-26	.192	13-17	.765	8	22	30	38.2	20	6	11	3	4	60	66.6
OREGON	12/21/15	68-72	L	25-58	.431	6-16	.375	16-20	.800	10	25	35	37.9	16	16	9	3	9	72	67.1
JACKSONVILLE STATE	12/29/15	67-59	Wot	22-64	.344	9-22	.409	6-8	.750	15	26	41	38.2	32	10	18	2	5	59	66.4
NORFOLK STATE	1/2/16	68-49	W	19-54	.352	6-22	.273	5-8	.625	9	20	29	37.4	15	8	12	5	6	49	64.9
at Ole Miss	1/7/16	66-74	L	23-55	.418	4-15	.267	24-33	.727	15	22	37	37.4	18	14	13	2	9	74	65.6
KENTUCKY	1/9/16	61-77	L	28-51	.549	2-9	.222	19-30	.633	14	29	43	37.8	23	12	11	5	2	77	66.4
SOUTH CAROLINA	1/13/16	73-50	W	19-53	.358	3-18	.167	9-17	.529	15	18	33	37.5	19	9	18	3	4	50	65.3
at Vanderbilt	1/16/16	63-71	L	20-49	.408	9-16	.563	22-36	.611	6	23	29	36.9	18	14	7	1	5	71	65.7
at Auburn	1/19/16	77-83	L	22-56	.393	11-30	.367	28-40	.700	13	29	42	37.2	24	9	11	3	1	83	66.7
LSU	1/23/16	70-72	L	29-59	.492	4-10	.400	10-14	.714	12	27	39	37.3	19	14	11	0	5	72	67.0
TENNESSEE	1/26/16	63-57	W	22-65	.338	8-33	.242	5-5	1.000	13	25	38	37.4	16	11	17	5	9	57	66.5
at South Carolina	1/30/16	64-78	L	22-60	.367	6-19	.316	28-46	.609	20	30	50	38.0	19	10	11	5	9	78	67.1
at Mississippi State	2/2/16	82-80	Wot	33-71	.465	3-18	.167	11-16	.688	14	25	39	38.0	25	14	12	4	9	80	67.7
MISSOURI	2/6/16	80-71	W	24-57	.421	3-16	.188	20-24	.833	10	20	30	37.7	23	8	9	0	5	71	67.8
TEXAS A&M	2/10/16	63-62	W	19-45	.422	8-17	.471	16-23	.696	8	21	29	37.3	18	8	13	2	6	62	67.6
at Florida	2/13/16	61-55	W	18-63	.286	3-21	.143	16-27	.593	23	31	54	38.0	18	5	12	4	6	55	67.0
at LSU	2/17/16	76-69	W	22-57	.386	5-20	.250	20-35	.571	12	22	34	37.8	14	16	5	0	9	69	67.1
MISSISSIPPI STATE	2/20/16	61-67	L	26-53	.491	7-17	.412	8-15	.533	8	25	33	37.7	21	8	11	0	7	67	67.1
Opponents		1745		593-1479	.401	168-522	.322	391-585	.668	331	648	979	37.7	514	284	324	78	165	1745	67.1
Alabama		1757		595-1389	.428	201-604	.333	366-562	.651	262	663	925	35.6	503	282	361	132	154	1757	67.6

Games played: 26 Points/game: 67.1 FG Pct: 40.1 3FG Pct: 32.2 FT Pct: 66.8

Rebounds/game: 37.7 Assists/game: 10.9 Turnovers/game: 12.5 Assist/turnover ratio: 0.9 Steals/game: 6.3 Blocks/game: 3.0

2015-16 ALABAMA GAME HIGHS



2015-16 Alabama Basketball Alabama Team High/Low Analysis (as of Feb 20, 2016) All games

ΠΠΠ



Alabama - TEAM GAME HIGHS

POINTS	105		LOUISIANA (11/20/15)
	82		at Mississippi State (2/2/16)
	80		MISSOURI (2/6/16)
	77		at Auburn (1/19/16)
	77		KENNESAW STATE (11/13/15)
FIELD GOALS MADE	32		LOUISIANA (11/20/15)
	31		vs Notre Dame (11/29/15)
FIELD GOAL ATTEMPTS	61		at Clemson (12/13/15)
	60		at South Carolina (1/30/16)
	60		TENNESSEE (1/26/16)
	60		at Auburn (1/19/16)
FIELD GOAL PERCENTAGE	.544	(31-57)	vs Notre Dame (11/29/15)
	.542	(32-59)	LOUISIANA (11/20/15)
3 PT FIELD GOALS MADE	15		LOUISIANA (11/20/15)
	13		SOUTH CAROLINA (1/13/16)
3 PT FG ATTEMPTS	33		at LSU (2/17/16)
	30		at Auburn (1/19/16)
3 PT FG PERCENTAGE	.600	(15-25)	
	.464	(13-28)	
FREE THROWS MADE	28		JACKSONVILLE STATE (12/29/15)
	26		LOUISIANA (11/20/15)
FREE THROW ATTEMPTS	43		JACKSONVILLE STATE (12/29/15)
	35		LOUISIANA (11/20/15)
FREE THROW PERCENTAGE	.846	(11-13)	
	.833	(15-18)	
REBOUNDS	44		at Clemson (12/13/15)
	42		TENNESSEE (1/26/16)
ASSISTS	19		LOUISIANA (11/20/15)
	16		SOUTH CAROLINA (1/13/16)
STEALS	12		TEXAS A&M (2/10/16)
	11		KENNESAW STATE (11/13/15)
BLOCKED SHOTS	9		MISSOURI (2/6/16)
TIDNOVEDO	8		LOUISIANA (11/20/15)
TURNOVERS	20		at Mississippi State (2/2/16)
	20		at Dayton (11/17/15)
FOULS	30		at South Carolina (1/30/16)
	30		LOUISIANA (11/20/15)

2015-16 OPPONENT GAME HIGHS



2015-16 Alabama Basketball Alabama High/Low Analysis (as of Feb 20, 2016) All games

ΠΠ



Opponent - GAME HIGHS

POINTS	93		LOUISIANA (11/20/15)
	83		at Auburn (1/19/16)
	80		at Mississippi State (2/2/16)
	80		at Dayton (11/17/15)
	78		at South Carolina (1/30/16)
FIELD GOALS MADE	33		at Mississippi State (2/2/16)
	29		LSU (1/23/16)
FIELD GOAL ATTEMPTS	71		at Mississippi State (2/2/16)
	65		TENNESSEE (1/26/16)
FIELD GOAL PERCENTAGE	.549	• • •	KENTUCKY (1/9/16)
	.492	(29-59)	LSU (1/23/16)
3 PT FIELD GOALS MADE	11		at Auburn (1/19/16)
	11		at Southern Miss (12/04/15)
	11		LOUISIANA (11/20/15)
3 PT FG ATTEMPTS	33		TENNESSEE (1/26/16)
	30		at Auburn (1/19/16)
	30	(0, 10)	vs Wichita State (11/27/15)
3 PT FG PERCENTAGE	.563	(9-16)	at Vanderbilt (1/16/16)
	.500	(7-14)	vs Notre Dame (11/29/15)
FREE THROWS MADE	28		at South Carolina (1/30/16)
	28		at Auburn (1/19/16)
FREE THROW ATTEMPTS	46		at South Carolina (1/30/16)
	40		at Auburn (1/19/16)
FREE THROW PERCENTAGE	40	(5 5)	LOUISIANA (11/20/15)
FREE THROW PERCENTAGE	1.000 .833	(5-5) (20-24)	TENNESSEE (1/26/16) MISSOURI (2/6/16)
REBOUNDS	.855	(20-24)	at Florida (2/13/16)
REDOUNDS	50		at South Carolina (1/30/16)
ASSISTS	17		vs Xavier (11/26/15)
A331313	16		at LSU (2/17/16)
	16		OREGON (12/21/15)
STEALS	11		at Dayton (11/17/15)
STERES	9		at LSU (2/17/16)
	9		at Mississippi State (2/2/16)
	9		at South Carolina (1/30/16)
	9		TENNESSEE (1/26/16)
	9		at Ole Miss (1/7/16)
	9		OREGON (12/21/15)
BLOCKED SHOTS	10		at Clemson (12/13/15)
	6		at Dayton (11/17/15)
TURNOVERS	18		SOUTH CAROLINA (1/13/16)
	18		JACKSONVILLE STATE (12/29/15)
	18		vs Xavier (11/26/15)
	18		at Dayton (11/17/15)
FOULS	32		JACKSONVILLE STATE (12/29/15)
	25		at Mississippi State (2/2/16)
	25		KENNESAW STATE (11/13/15)

2015-16 ALABAMA GAME LOWS



2015-16 Alabama Basketball Alabama High/Low Analysis (as of Feb 20, 2016) All games

ΠΠ



Alabama - GAME LOWS

POINTS	45		vs Xavier (11/26/15)
	48		at Dayton (11/17/15)
	51		at Clemson (12/13/15)
	58		at Southern Miss (12/04/15)
	61		KENTUCKY (1/9/16)
	61		at Florida (2/13/16)
	61		MISSISSIPPI STATE (2/20/16)
FIELD GOALS MADE	17		at Dayton (11/17/15)
	17		vs Xavier (11/26/15)
	17		vs Wichita State (11/27/15)
	17		at Southern Miss (12/04/15)
	17		JACKSONVILLE STATE (12/29/15)
FIELD GOAL ATTEMPTS	40		at Southern Miss (12/04/15)
	42		vs Wichita State (11/27/15)
FIELD GOAL PERCENTAGE	.298	(17-57)	at Dayton (11/17/15)
	.309	(17-55)	vs Xavier (11/26/15)
3 PT FIELD GOALS MADE	4		KENNESAW STATE (11/13/15)
	4		TENNESSEE (1/26/16)
3 PT FG ATTEMPTS	12		at Florida (2/13/16)
	15		WINTHROP (12/16/15)
3 PT FG PERCENTAGE	.179	(5-28)	vs Xavier (11/26/15)
	.190	(4-21)	TENNESSEE (1/26/16)
FREE THROWS MADE	2		at Clemson (12/13/15)
	6		vs Xavier (11/26/15)
	6		vs Notre Dame (11/29/15)
FREE THROW ATTEMPTS	5		at Clemson (12/13/15)
	10		vs Xavier (11/26/15)
	10	(7.20)	vs Notre Dame (11/29/15)
FREE THROW PERCENTAGE	.350	(7-20)	at Vanderbilt (1/16/16)
REPOLINIDO	.400	(2-5)	at Clemson (12/13/15)
REBOUNDS	25		KENTUCKY (1/9/16)
ACCICTC	28		at Southern Miss (12/04/15)
ASSISTS	5		KENTUCKY (1/9/16)
STEALS	6 2		vs Xavier (11/26/15)
STEALS	2		vs Wichita State (11/27/15)
	3		WINTHROP (12/16/15) KENTUCKY (1/9/16)
	3		at Auburn (1/19/16)
	3		at LSU (2/17/16)
BLOCKED SHOTS	1		at Auburn (1/19/16)
BEOCKED SHOTS	2		WINTHROP (12/16/15)
TURNOVERS	7		KENTUCKY (1/9/16)
TORNOVERS	10		at Auburn (1/19/16)
	10		at Florida (2/13/16)
FOULS	9		at Southern Miss (12/04/15)
	12		NORFOLK STATE (1/2/16)
	12		LSU (1/23/16)
	14		

2015-16 OPPONENT GAME LOWS



2015-16 Alabama Basketball Alabama High/Low Analysis (as of Feb 20, 2016) All games

ΠΠ



Opponent - GAME LOWS

POINTS	49		NORFOLK STATE (1/2/16)
1 OINTS	50		at Clemson (12/13/15)
	50		SOUTH CAROLINA (1/13/16)
	55		at Southern Miss (12/04/15)
	55		at Florida (2/13/16)
FIELD GOALS MADE	18		at Clemson (12/13/15)
	18		at Florida (2/13/16)
FIELD GOAL ATTEMPTS	45		TEXAS A&M (2/10/16)
	48		at Clemson (12/13/15)
FIELD GOAL PERCENTAGE		(18-63)	
	.311		vs Wichita State (11/27/15)
3 PT FIELD GOALS MADE	2	. ,	KENTUCKY (1/9/16)
	3		SOUTH CAROLINA (1/13/16)
	3		at Mississippi State (2/2/16)
	3		MISSOURI (2/6/16)
	3		at Florida (2/13/16)
3 PT FG ATTEMPTS	9		KENTUCKY (1/9/16)
	10		LSU (1/23/16)
3 PT FG PERCENTAGE	.143	(3-21)	at Florida (2/13/16)
	.167	(3-18)	SOUTH CAROLINA (1/13/16)
	.167	(3-18)	at Mississippi State (2/2/16)
FREE THROWS MADE	2		at Southern Miss (12/04/15)
	5		NORFOLK STATE (1/2/16)
	5		TENNESSEE (1/26/16)
FREE THROW ATTEMPTS	4		at Southern Miss (12/04/15)
	5		TENNESSEE (1/26/16)
FREE THROW PERCENTAGE	.500	(2-4)	at Southern Miss (12/04/15)
	.529	(9-17)	SOUTH CAROLINA (1/13/16)
REBOUNDS	29		NORFOLK STATE (1/2/16)
	29		at Vanderbilt (1/16/16)
	29		TEXAS A&M (2/10/16)
ASSISTS	5		at Florida (2/13/16)
	6		KENNESAW STATE (11/13/15)
075440	6		WINTHROP (12/16/15)
STEALS	1		at Auburn (1/19/16)
	2		KENTUCKY (1/9/16)
BLOCKED SHOTS	0		vs Wichita State (11/27/15)
	0		at Southern Miss (12/04/15)
	0		LSU (1/23/16)
	0		MISSOURI (2/6/16)
	0		at LSU $(2/17/16)$
TURNOVERS	0 5		MISSISSIPPI STATE (2/20/16)
IUKINUVLKJ	5		at LSU (2/17/16) at Vanderbilt (1/16/16)
FOULS	13		at Clemson (12/13/15)
10013	14		vs Notre Dame (11/29/15)
	14		at LSU (2/17/16)
	T		

2015-16 ALABAMA INDIVIDUAL GAME HIGHS



2015-16 Alabama Basketball Alabama Player High/Low Analysis (as of Feb 20, 2016) All games

ΠΠ



Alabama - INDIVIDUAL GAME HIGHS

Points	35		Obasohan, Retin at LSU (2/17/16)	
1 onnes	27		Obasohan, Retin at Auburn (1/19/16)	
	27		Norris, Riley vs South Carolina (1/13/16)	
	25		Obasohan, Retin at Mississippi State (2/2/16)	
	24		Coleman, Justin vs Oregon (12/21/15)	
Field Goals Made	11		Obasohan, Retin at LSU (2/17/16)	
	10		Obasohan, Retin vs Tennessee (1/26/16)	
Field Goal Att.	19		Obasohan, Retin vs Notre Dame (11/29/15)	
	18		Obasohan, Retin vs Mississippi State (2/20/16)	
	18		Obasohan, Retin at LSU (2/17/16)	
FG Pct (min 5 made)	.857	(6-7)	Edwards, Arthur vs Notre Dame (11/29/15)	
(.833	(5-6)	Taylor, Jimmie vs Winthrop (12/16/15)	
	.833	(5-6)	Edwards, Arthur vs Louisiana (11/20/15)	
3-Point FG Made	8	()	Norris, Riley vs South Carolina (1/13/16)	
	5		Coleman, Justin at LSU (2/17/16)	
	5		Edwards, Arthur at Ole Miss (1/7/16)	
	5		Edwards, Arthur vs Norfolk State (1/2/16)	
	5		Edwards, Arthur at Southern Miss (12/04/15)	
	5		Hale, Shannon vs Louisiana (11/20/15)	
3-Point FG Att.	11		Norris, Riley vs South Carolina (1/13/16)	
	9		Edwards, Arthur at LSU (2/17/16)	
	9		Hale, Shannon at South Carolina (1/30/16)	
	9		Edwards, Arthur vs Norfolk State (1/2/16)	
	9		Coleman, Justin vs Louisiana (11/20/15)	
3-Pt FG Pct (min 2 made)	1.000	(3-3)	Obasohan, Retin vs LSU (1/23/16)	
	1.000	(2-2)	Norris, Riley vs LSU (1/23/16)	
	1.000	(2-2)	Norris, Riley vs Louisiana (11/20/15)	
Free Throws Made	11	()	Obasohan, Retin at LSU (2/17/16)	
	10		Obasohan, Retin at South Carolina (1/30/16)	
Free Throw Att.	13		Obasohan, Retin at South Carolina (1/30/16)	
	12		Obasohan, Retin vs Jacksonville State (12/29/15)	
FT Pct (min 3 made)	1.000	(11 - 11)	Obasohan, Retin at LSU (2/17/16)	
	1.000	(6-6)	Coleman, Justin vs Jacksonville State (12/29/15)	
	1.000	(6-6)	Coleman, Justin vs Oregon (12/21/15)	
	1.000	(6-6)	Coleman, Justin vs Louisiana (11/20/15)	
	1.000	(5-5)	Coleman, Justin vs South Carolina (1/13/16)	
	1.000	(5-5)	Coleman, Justin vs Winthrop (12/16/15)	
	1.000	(4-4)	Coleman, Justin at Florida (2/13/16)	
	1.000	(4-4)	Coleman, Justin at Mississippi State (2/2/16)	
	1.000	(4-4)	Hale, Shannon at South Carolina (1/30/16)	
	1.000	(4-4)	Edwards, Arthur vs LSU (1/23/16)	
	1.000	(4-4)	Norris, Riley vs Kentucky (1/9/16)	
	1.000	(4-4)	Kessens, Michael vs Jacksonville State (12/29/15)	
	1.000	(4-4)	Edwards, Arthur vs Jacksonville State (12/29/15)	
	1.000	(4-4)	Edwards, Arthur vs Wichita State (11/27/15)	
	1.000	(4-4)	Norris, Riley vs Wichita State (11/27/15)	
Rebounds	16		Norris, Riley at LSU (2/17/16)	
	13		Norris, Riley vs Tennessee (1/26/16)	
Assists	8		Obasohan, Retin at Mississippi State (2/2/16)	
	8		Coleman, Justin vs Louisiana (11/20/15)	
Steals	4		Obasohan, Retin vs Norfolk State (1/2/16)	
	3		Obasohan, Retin vs Texas A&M (2/10/16)	
	3		Obasohan, Retin at Mississippi State (2/2/16)	
	3		Obasohan, Retin at South Carolina (1/30/16)	
	3		Norris, Riley vs Tennessee (1/26/16)	
	3		Obasohan, Retin vs South Carolina (1/13/16)	
	3		Obasohan, Retin at Ole Miss (1/7/16)	
	3		Obasohan, Retin at Southern Miss (12/04/15)	
	3		Obasohan, Retin vs Notre Dame (11/29/15)	
	3		Coleman, Justin vs Louisiana (11/20/15)	
	3		Obasohan, Retin vs Kennesaw State (11/13/15)	
Blocked Shots	5		Taylor, Jimmie at Florida (2/13/16)	
	5		Taylor, Jimmie vs Jacksonville State (12/29/15)	
Turnovers	6		Ingram, Dazon vs Xavier (11/26/15)	
Bar Terra and				

WWW.ROLLTIDE.COM



2015-16 Alabama Basketball Alabama Opponent High/Low Analysis (as of Feb 20, 2016) All games



OPPONENT INDIVIDUAL GAME HIGHS

28 Gavin Ware at Mississipp State (2/2/16) 25 Carby, Kareem at Auburn (1/19/16) 25 Alex Poythress vs Kentucky (1/9/16) 25 JOHNSON, Keon vs Wintrop (12/16/15) 26 Long, Shawn vs Louisland (11/20/15) 27 JOHNSON, Keon vs Wintrop (12/16/15) 28 Cavin Ware at Mississipp State (2/2/16) 29 BROWN, Yonel vs Kennessaw State (11/13/15) 20 Gavin Ware at Mississipp State (2/2/16) 20 BROWN, Yonel vs Kennessaw State (11/13/15) 20 BROWN, Yonel vs Kennesse Vs Kentucky (1/9/16) 3-Point FG Made 5 3-Point FG Att. 10 9 Punter, Kevin vs Tennessee (12/2/16) 3-Point FG Att. 10 9 BROWN, Yonel vs Kennesse State (11/13/15) 3-Pt FG Pct (min 2 made) 1.00 10 CarRERA, Michael at South Carolina (1/20/15) 7 Free Throws Made 13 7 Free Throws Made 13 1000 (6-6) Jamal Murray vs Kentucky (1/9/16) 1000 (7-7) COOKF, Charelas ta Dayton (11/17/15)	Points	34		BROWN, Yonel vs Kennesaw State (11/13/15)
25 Carty, Kareem at Auburn (1/19/16) 25 JOHNSON, Keon vs Winthrop (12/16/15) Field Goals Made 12 Gavin Ware at Mississippi State (2/2/16) Field Goal Att. 21 BROWN, Yonel vs Kennesaw State (11/13/15) Field Goal Att. 21 BROWN, Yonel vs Kennesaw State (11/13/15) Field Goal Att. 21 BROWN, Yonel vs Kennesaw State (11/13/15) Field Goal Att. 21 BROWN, Yonel vs Kennesaw State (11/13/15) Field Goal Att. 21 BROWN, Yonel vs Kennesaw State (11/13/15) Field Goal Att. 21 BROWN, Yonel vs Kennesaw State (11/13/15) S-Point FG Att. 10 Register, Hayward vs Louisiana (11/20/15) S-Point FG Att. 10 Register, Hayward vs Louisiana (11/20/15) S-Point FG Att. 10 Gavin Wright, Jay vs Louisiana (11/20/15) Free Throws Made 13 Moody,Stefan at 01e Miss (11/14) Giange State (11/13/15) 1000 (6-5) Free Throw Att. 19 Stev Vastura vs Notter Dame (11/20/15) Free Throw Att. 19 Stev Vastura vs Notter Dame (11/20/15) Free Throw Att. 19				, , , , ,
25 Alex Poythress vs Rentucky (1/9/16) 25 Long, Shawn vs Louisiana (11/20/15) Field Goals Made 12 Gavin Ware at Mississippi State (27/16) Field Goal Att. 11 BROWN, Yonel vs Kennesaw State (11/13/15) Field Goal Att. 11 BROWN, Yonel vs Kennesaw State (11/13/15) FG Pct (min 5 made) 833 (5-6) HORNSP, Keith vs USU (12/2/16) 3-Point FG Made 5 LACHANCE, Riley at Vanderbitt (11/16/16) Keinvis VSU (11/16/16) 3-Point FG Att. 10 Register, Hayward vs Louislana (11/20/15) BROWN, Yonel vs Kennesaw State (11/13/15) 3-Point FG Att. 10 Register, Hayward vs Louislana (11/20/15) BROWN, Yonel vs Kennesaw State (11/13/15) 3-Point FG Att. 10 Register, Hayward vs Louislana (11/20/15) BROWN, Yonel vs Kennesaw State (11/13/15) 3-Pt FG Pct (min 2 made) 1.000 (2-2) Wright, Jay vs Louislana (11/20/15) Free Throw Made 13 Moody, Stefan at De Miss (11/7/16) Free Throw Att. 19 BROWN, Yonel vs Kennesaw State (11/13/15) FP C (min 3 made) 1.000 (4-6) DMONN, Keen vs Winhtrop (12/16/15)				
25 JOHNSÓN, Keon vs Winthröp (12/16/15) Field Goals Made 12 Gavin Ware at Mississippi State (2/2/16) Field Goal Att. 21 BROWN, Yonel vs Kennesaw State (11/13/15) Field Goal Att. 21 BROWN, Yonel vs Kennesaw State (11/13/15) Field Goal Att. 21 BROWN, Yonel vs Kennesaw State (11/13/15) Field Goal Att. 21 BROWN, Yonel vs Kennesaw State (11/13/15) Field Goal Att. 10 Purter, Kevin vs Minsouri (2/6/16) 3-Point FG Made 5 Carty, Kareem at Auburn (1/19/16) 3-Point FG Att. 10 Register, Hayward vs Louisiana (11/20/15) 3-Point FG Att. 10 Register, Hayward vs Louisiana (11/20/15) 3-Point FG Att. 10 Register, Hayward vs Louisiana (11/20/15) 5-FFG Pct (min 2 made) 1.000 (2-2) Wright, Jay vs Louisiana (11/20/15) Free Throw Att. 19 SIMMONS, Ben at LSU (1/13/16) Free Throw Att. 19 6-Fe Ct (min 3 made) 1.000 (6-6) JARNERA, Michael at South Carolina (1/30/16) Free Throw Att. 19 SIMMONS, Keon vs Winthrop (12/16/15) 7-Fe Ct (min 3 made)				
25 Long, Shawn vs Louisiana (11/20/15) Field Goal Made 11 BROWN, Yonei vs Kennesaw State (11/13/15) Field Goal Att. 21 BROWN, Yonei vs Kennesaw State (11/13/15) Field Goal Att. 17 PDRYEAR, Kevin vs Missouri (2/6/16) 76 Pct (min 5 made) 33 (5-6) HORNSEY, Keith vs LSU (123/16) 3-Point FG Made 5 Carty, Kerem at Auburn (11/19/16) 3-Point FG Att. 9 Durber, Kewin vs Tennessee (1/26/16) 3-Point FG Att. 9 BROWN, Yonei vs Kennesaw State (11/13/15) 3-Point FG Att. 9 BROWN, Yonei vs Kennesaw State (11/13/15) 3-Point FG Att. 10000 (2-3) Steve Vasturia vs Notre Dame (11/29/15) 3-Pt FG Pct (min 2 made) 1.000 (2-3) Steve Vasturia vs Notre Dame (11/29/15) 1000 (2-3) Steve Vasturia vs Notre Dame (11/29/15) Mody, Stefan at Ole Miss (17/16) Free Throw Made 13 Moody, Stefan at Ole Miss (11/13/15) Moody, Stefan at Ole Miss (11/13/15) Free Throw Att. 19 SIMMONS, Ben at LSU (2/17/16) Moody, Stefan at Ole Miss (11/16) 1000 (6-6) MROW,		25		, , , , , ,
11 BROWN, Yonel vs Kennessw State (11/13/15) Field Goal Att. 17 BROWN, Yonel vs Kennessw State (11/13/15) Field Goal Att. 17 PURYEAR, Kevin vs Missouri (2/6/16) G Pct (min 5 made) .833 (5-6) HORNSEY, Keith vs LSU (1/23/16) 3-Point FG Made 5 Canty, Kareem at Auburn (1/19/16) 3-Point FG Att. 10 Register, Hayward vs Louisiana (1/20/15) 9 BAKER, Ron vs Wichita State (11/13/15) 9 3-Pt FG Att. 100 (2-3) Steve Vasturia vs Notre Dame (11/29/15) 1.000 (2-3) Steve Vasturia vs Notre Dame (11/29/15) 1 7ree Throws Made 13 Moody, Stefan at Ole Miss (1/7/16) 1 1.000 (2-3) Winght, Bay vs Louisiana (11/20/15) 1 7ree Throw Matt. 19 StiMMOns, Ben at LSU (2/17/16) 1 1.000 (6-6) Jamain Auray vs Kentucky (1/9/16) 1 1 1.000 (6-6) Jamain Auray vs Kentucky (1/9/16) 1 1 1.000 (6-6) Jamain Auray vs Kentucky (1/9/16) 1 1		25		
Field Goal Att. 21 BROWN, Yonel vs Kennessew State (11/13/15) FG Ptc (min 5 made) .83 (5-6) HORNSEY, Keith vs LSU (1/23/16) .800 (S-0) Alex Poythress vs Kentucky (1/9/16) 3-Point FG Made 5 Canty, Kareem at Auburn (1/19/16) 3-Point FG Att. 10 Register, Hayward vs Louislana (11/20/15) 9 Ponter, Kevin vs Tennessee (1/26/16) 9 3-Pt FG Pct (min 2 made) 1.000 (3-3) 3-Pt FG Pct (min 2 made) 1.000 (3-3) 1.000 (2-2) Wright, Jay vs Louislana (11/20/15) 1.000 (2-3) Sittee Northess vs Law (11/13/15) 1.000 (2-3) Wright, May vs Louislana (11/20/15) 1.000 (6-6) Jamal Murray vs Kennessew State (11/13/15) 1.000 (6-6) Jamal Murray vs Kentucky (1/9/16)	Field Goals Made	12		Gavin Ware at Mississippi State (2/2/16)
17 PURYEAR, Kevin vs Missouri (2/6/16) FG Pct (min 5 made) 333 (5-0) HQRNSDY, Keith vs LSU (1/23/16) 3-Point FG Made 5 Canty, Kareem at Aubum (1/19/16) 3-Point FG Att. 10 Register, Hayward vs Louisiana (1/20/15) 3-Point FG Att. 10 Register, Hayward vs Louisiana (1/20/15) 3-Pt FG Pct (min 2 made) 1.000 (2-2) 3-Pt FG Pct (min 2 made) 1.000 (2-2) Tree Throws Made 13 Moody, Stefan at Ole Miss (1/7/16) Free Throws Made 13 Moody, Stefan at Ole Miss (1/7/16) Free Throw Att. 19 SIMMONS, Ben at LSU (2/17/16) 1 1000 (f-6) Jaman Murray vs Kennessw State (11/3)/15) 1 1000 (f-6) Jaman Murray vs Kennessw State (11/3)/16) 1 1000 (f-6) Jaman Murray vs Kennessw State (11/20/15) 1 1000 (f-6) Jaman Murray vs Kennessw State (11/20/15) 1 1000 (f-6) Jaman Murray vs Kennessw State (11/20/15) 1 1000 (f-6) Jaman Murray vs Kenutevs (1/9/16) <		11		BROWN, Yonel vs Kennesaw State (11/13/15)
FG Pet (min 5 made) .833 (5-6) HORNSBY, Keith vs LSU (1/23/16) 3-Point FG Made 5 Canty, Kareem at Auburn (1/19/16) 3-Point FG Att. 10 Register, Hayward vs Louisiana (11/20/15) 3-Point FG Att. 10 Register, Hayward vs Louisiana (11/20/15) 3-Pt FG Pct (min 2 made) 1.000 (3-3) 3-Pt FG Pct (min 2 made) 1.000 (3-3) 5-ree Throws Made 13 Moody, Stefan at Ole Miss (1/7/16) 6-ree Throws Made 13 Moody, Stefan at Ole Miss (1/7/16) 7-ree Throw Made 10 Moody, Stefan at Ole Miss (1/7/16) 7-ree Throw Matt. 19 SIMMONS, Ben at LSU (2/17/16) 6-60 Moody, Stefan at Ole Miss (1/7/16) 10-00 7-7 COAKE, Charles at Dayton (11/27/15) 1.000 1.000 (6-6) JBHMurray vs Entucky (11/20/15) 1.000 (6-6) JBHMuray vs Vs Cargon (12/21/15) 1.000 (6-6) JBHMuray vs Vs Areen (11/20/15) 1.000 (6-6) JBHMuray vs Vs Areen (11/20/15) 1.000 (6-4) BOROWN, Vonel vs Kenntexe (1/2/21/15)	Field Goal Att.	21		BROWN, Yonel vs Kennesaw State (11/13/15)
		17		PURYEAR, Kevin vs Missouri (2/6/16)
3-Point FG Made 5 Canty, Kareem at Auburn (1/19/16) 3-Point FG Att. 10 Register, Hayward vs Louisiana (11/20/15) 3-Point FG Att. 10 Register, Hayward vs Louisiana (11/20/15) 9 Punter, Kevin vs Tennessee (12/6/16) 9 3-PE FG Pct (min 2 made) 1.000 (3-3) Steve Vasturia vs Notre Dame (11/29/15) Free Throws Made 13 Moody, Stefan at Ole Miss (1/7/16) Free Throw Att. 19 SIMMONS, Ben at LSU (2/17/16) Free Throw Att. 19 SIMMONS, Ben at LSU (2/17/16) 10000 (6-6) WRIGHT, Namon vs Missouri (2/6/16) 10000 (6-6) WRIGHT, Namon vs Missouri (2/6/16) 10000 (6-6) JOHNSON, Keon vs Winthrop (12/16/15) 10000 (6-6) JOHNSON, Keon vs Usoutiana (11/20/15) 10000 (4-4) Dorsey, Tyler vs Oregon (12/21/15) 10000 (4-4) Dorsey, Tyler vs Oregon (12/21/15) 10000 (4-4) BOSBURG, Ryne vs Missiang (11/20/15) 10000 (4-4) BOSBURG, Ryne vs Missiang (12/21/15) 10000 (4-4) BOROBURG,	FG Pct (min 5 made)	.833	(5-6)	HORNSBY, Keith vs LSU (1/23/16)
3-Point FG Att. 10 Register, Hayward vs Louisiana (11/20/15) 3-Point FG Att. 9 Punter, Kevin vs Tennessee (1/26/16) 9 BAKER, Ron vs Wichita State (11/27/15) 9 BROWN, Yonel vs Kennesaw State (11/27/15) 9 BROWN, Yonel vs Kennesaw State (11/27/15) 1.000 (2-2) 9 StRM MoNS, Ben at LSU (2/17/16) 12 CARRERA, Michael at South Carolina (11/30/16) 17 Free Throw Att. 19 18 Moody, Stefan at Ole Miss (1/7/16) 10 (6-6) BROWN, Yonel vs Kennesaw State (11/3/15) 1000 (7-7) COOKE, Charles at Dayton (11/17/15) 1000 (6-6) BRONN, Yonel vs Winthrop (12/16/15) 1000 (6-6) Jamal Murray vs Kentucky (1/9/16) 1000 (6-6) Shepherd, Kasey vs Louisiana (11/20/15) 1000 (4-4) Developmert ws Mistore (12/16/15) 1000 (4-4) Benjamin, Dwayne vs Oregon (12/21/15) 1000 (4-4) Benjamin, Dwayne vs Missouri (2/6/16) 1000 (3-3) ROSBURG, Ryan vs Missouri (2/6/16)		.800	(8-10)	Alex Poythress vs Kentucky (1/9/16)
3-Point FG Att. 10 Register, Hayward vs Louisiana (11/20/15) 9 Punter, Kevin vs Tennessee (1/26/16) 9 BRAKER, Ron vs Wichta State (11/23/15) 3-Pt FG Pct (min 2 made) 1.000 (3-3) 1.000 (3-3) Steve Vasturia vs Notre Dame (11/29/15) Free Throws Made 13 Moody, Stefan at Ole Miss (1/7/16) Free Throw Att. 19 SIMMONS, Ben at LSU (2/17/16) FT Pct (min 3 made) 1.000 (8-8) 1.000 (6-6) WRIGHT, Namon vs Missouri (2/6/16) 1.000 (6-6) WRIGHT, Namon vs Missouri (2/6/16) 1.000 (6-6) JOHNSON, Keen vs Winthrop (12/16/15) 1.000 (6-6) JOHNSON, Keen vs Gragon (12/21/15) 1.000 (4-4) Questherspoon at Mississippi State (2/2/16) 1.000 (4-4) Barjamin, Dwayne vs Oregon (12/21/15) 1.000 (4-4) Rosey, Johnsher vs Tennessee (1/26/16) 1.000 (4-4) Barjamin, Dwayne vs Oregon (12/21/15) 1.000 (4-4) Store, Johnsher vs Tennessee (1/26/16) 1.000 (3-3) HOGNWEL	3-Point FG Made			Canty, Kareem at Auburn (1/19/16)
9 Punter, Revin vs Tennessee (1/26/15) 9 BAKER, Ron vs Wichta State (11/27/15) 9 BROWN, Yonel vs Kennesaw State (11/13/15) 9 BROWN, Yonel vs Kennesaw State (11/13/15) 9 BROWN, Yonel vs Kennesaw State (11/13/15) 9 Wright, Jay vs Louisiana (11/20/15) 9 CARRERA, Michael at Ole Miss (1/7/16) 9 SIMMONS, Ben at Cle Miss (1/7/16) 9 SIMMONS, Ben at LSU (2/17/16) 9 SIMMONS, Ben at LSU (2/17/16) 9 SIMMONS, Ben at LSU (2/17/16) 1000 (6-8) 9 National Murray vs Kentucky (1/9/16) 1000 (6-6) 1000 (6-6) 1000 (6-6) 1000 (6-6) 1000 (6-6) 1000 (6-6) 1000 (4-4) 1000 (4-4) 1000 (4-4) 1000 (4-4) 1000 (4-4) 1000 (4-4) 1000 (3-3) 1000 (3-3) <td></td> <td>5</td> <td></td> <td>LACHANCE, Riley at Vanderbilt (1/16/16)</td>		5		LACHANCE, Riley at Vanderbilt (1/16/16)
9 BAKER, Ron vs Wichta State (11/27/15) 3-Pt FG Pct (min 2 made) 1.000 (3-3) 5-Pt FG Pct (min 2 made) 1.000 (2-2) Wright, Jay vs Louisiana (11/20/15) 1.000 (2-2) Free Throws Made 13 Moody,Stefan at Ole Miss (1/7/16) Free Throw Att. 19 SIMMONS, Ben at LSU (2/17/16) Free Throw Att. 19 SIMMONS, Men at LSU (2/17/16) FT Pct (min 3 made) 1.000 (R-8) BROWN, Yonel vs Kennesaw State (11/13/15) 1.000 (G-6) WRIGHT, Manor vs Missouri (2/6/16) 1.000 1.000 (G-6) Jamal Murray vs Kentucky (1/9/16) 1.000 1.000 (G-6) Shepherd, Kasey vs Louisiana (11/20/15) 1.000 1.000 (G-6) Shepherd, Kasey vs Coopin (12/21/15) 1.000 1.000 (G-4) THORNWELL, Sindarius at South Carolina (1/30/16) 1.000 1.000 (G-4) Benjamin, Dwayne vs Oregon (12/21/15) 1.000 1.000 (4-4) Benjamin, Dwayne vs Oregon (12/21/15) 1.000 1.000 (3-3) ROSBURG, Ryan vs Missou	3-Point FG Att.			Register, Hayward vs Louisiana (11/20/15)
9 BROWN, Yonel vs Kennesaw State (11/13/15) 3-Pt FG Pt (min 2 made) 1.000 (2-3) Free Throws Made 13 Moody,Stefan at Ole Miss (17/16) Free Throw Att. 19 SIMMONS, Ben at LSU (21/716) Free Throw Att. 16 Moody,Stefan at Ole Miss (17/16) FT Pct (min 3 made) 1.000 (7-7) COCKE, Charles at Dayton (11/17/15) 1.000 (7-7) 1.000 (6-6) WRIGHT, Namon vs Missouri (26/16) 1.000 (6-6) JOHNSON, Keon vs Winthrop (12/16/15) 1.000 (6-6) JOHNSON, Keon vs Winthrop (12/16/15) 1.000 (4-4) Q Weatherspoon at Mississippi State (12/2/15) 1.000 (4-4) Dorsey, Tyler vs Oregon (12/21/15) 1.000 (4-4) Dorsey, Tyler vs Oregon (12/21/15) 1.000 (4-4) MACURA, J.P. vs Xavier (11/26/15) 1.000 (4-4) MACURA, J.P. vs Xavier (11/26/15) 1.000 (4-4) MACURA, J.P. vs Xavier (11/26/15) 1.000 (3-3) NOTEC, Duane vs South Carolina (1/31/16) 1.000 (3-3) NOTE		-		, , , ,
3-Pt FG Pct (min 2 made) 1.000 (2-3) Steve Vasturia vs Notre Dame (11/29/15) Free Throws Made 13 Moody,Stefan at Ole Miss (17/716) Free Throw Att. 12 CARRERA, Michael at South Carolina (1/30/16) Free Throw Att. 13 SIMMONS, Ben at LSU (2/17/16) Free Throw Att. 13 SIMMONS, Ben at LSU (2/17/16) FT Pct (min 3 made) 1.000 (8-8) BROWN, Yonel vs Rennessew State (11/13/15) FT Pct (min 3 made) 1.000 (6-6) Jamal Murray vs Kentucky (19/16) 1.000 (6-6) Jamal Murray vs Kentucky (19/16) 1.000 1.000 (6-6) Shepherd, Kasey vs Louisiana (11/20/15) 1.000 1.000 (6-6) Shepherd, Kasey vs Louisiana (11/20/15) 1.000 1.000 (4-4) THORNWELL, Sindarius at South Carolina (1/30/16) 1.000 1.000 (4-4) Benjamin, Dwayne vs Oregon (12/21/15) 1.000 1.000 (4-4) Benjamin, Dwayne vs Soure (2/6/16) 1.000 1.000 (4-4) Steve, Johnathan vs Louisiana (11/20/15) 1.000 1.000 (3-3)				
Interface Interface Interface Free Throws Made 13 Moody, Stefan at Ole Miss (1/7/16) Free Throw Att. 19 SIMMONS, Ben at LSU (2/17/16) Free Throw Att. 19 SIMMONS, Vene at LSU (2/17/16) FT Pct (min 3 made) 1.000 (8-8) BROWN, Yonel vs Kennesaw State (11/13/15) FT Pct (min 3 made) 1.000 (6-6) WRIGHT, Namon vs Missouri (2/6/16) 1.000 (6-6) Jamal Murray vs Kentucky (1/9/16) 1.000 1.000 (6-6) Jamal Murray vs Kentucky (1/9/16) 1.000 1.000 (6-6) Johnson, Keon vs Winthrop (12/16/15) 1.000 1.000 (6-6) Johnson, Keon vs Winthrop (12/21/15) 1.000 1.000 (4-4) Q Weatherspoon at Mississippi State (2/2/16) 1.000 1.000 (4-4) Dorsey, Tyler vs Oregon (12/21/15) 1.000 1.000 (4-4) Benjamin, Dwayne vs Oregon (12/21/15) 1.000 1.000 (4-4) Stove, Johnathan vs Louislana (1/20/15) 1.000 1.000 (3-3) HuCDRN J.P. vs Xavier (11/26/16) 1.000 <td></td> <td>_</td> <td></td> <td></td>		_		
Free Throws Made 13 Moody, Stefan at Ole Miss (1/7/16) Free Throw Att. 19 SIMMONS, Ben at LSU (2/17/16) Free Throw Att. 19 SIMMONS, Ben at LSU (2/17/16) FT Pct (min 3 made) 1.000 (8-8) BROWN, Yonel vs Kennessw State (11/13/15) 1.000 1.000 (6-6) Jamal Murray vs Kentucky (1/9/16) 1.000 (6-6) Jamal Murray vs Kentucky (1/9/16) 1.000 (6-6) Shepherd, Kasey vs Louislana (11/20/15) 1.000 (6-6) Shepherd, Kasey vs Louislana (12/21/16) 1.000 (4-4) Weatherspoon at Missispip State (2/2/16) 1.000 (4-4) Benjamin, Dwayne vs Oregon (12/21/15) 1.000 (4-4) Benjamin, Dwayne vs Oregon (12/21/15) 1.000 (3-3) NUCTOR II, Craig vs LSU (1/23/16) 1.000 (3-3) VICTOR II, Craig vs LSU (1/23/16) 1.000 (3-3) HUbbs III, Robert vs Tennessee (1/26/16) 1.000 (3-3) VICTOR II, Craig vs LSU (1/23/15) 1.000 (3-3) HOLMES, Avry at Clemson (12/13/15) Rebounds 18 </td <td>3-Pt FG Pct (min 2 made)</td> <td></td> <td>. ,</td> <td></td>	3-Pt FG Pct (min 2 made)		. ,	
12 CARRÉRA, Michael at South Carolina (1/30/16) Free Throw Att. 16 Mody,Stefan at Ole Miss (1/7/16) FT Pct (min 3 made) 1.000 (8-8) BROWN, Yonel Vs Kennesaw State (11/13/15) 1.000 (7-7) COOKE, Charles at Dayton (11/17/15) 1.001 1.000 (6-6) Jamal Murray vs Kentucky (1/9/16) 1.001 1.000 (6-6) JOHNSON, Keon vs Winthrop (12/16/15) 1.000 1.000 (6-6) JOHNSON, Keon vs Winthrop (12/16/15) 1.000 1.000 (6-6) JOHNSON, Keon vs Winthrop (12/16/15) 1.000 1.000 (4-4) Q Weatherspoon at Mississippi State (2/2/16) 1.000 1.000 (4-4) Dorsey, Tyler vs Oregon (12/21/15) 1.000 1.000 (4-4) Benjamin, Dwayne vs Oregon (12/21/15) 1.000 1.000 (4-4) Stove, Johnathan vs Louisiana (11/20/15) 1.000 1.000 (4-4) Stove, Johnathan vs Louisiana (11/20/15) 1.000 1.33 1.000 (3-3) HOBMES, Avry at Clemson (12/13/15) 1.000 1.33 1.000 ((2-2)	
Free Throw Att. 19 SIMMONS, Ben at LSU (2/17/16) FT Pct (min 3 made) 1.000 (8-8) BROWN, Yonel vs Kennesaw State (11/13/15) FT Pct (min 3 made) 1.000 (8-7) COOKE, Charles at Dayton (11/17/15) 1.000 (6-6) Jamal Murray vs Kentucky (1/9/16) 1000 1.000 (6-6) Jamal Murray vs Kentucky (1/9/16) 1000 1.000 (6-6) JoHNSON, Keon vs Winthrop (12/16/15) 1000 1.000 (6-6) Shepherd, Kasey vs Louisiana (11/20/15) 1000 1.000 (4-4) Q Weatherspoon at Mississippi State (2/2/16) 1000 1.000 (4-4) Benjamin, Dwayne vs Oregon (12/21/15) 1000 1.000 (3-3) Hubbs III, Chaig vs LSU (1/23/16) 1000 1.000 (3-3) </td <td>Free Throws Made</td> <td></td> <td></td> <td></td>	Free Throws Made			
International state Mody,Stefan at Ole Miss (1/7/16) FT Pct (min 3 made) 1.000 (8-8) BROWN, Yonel vs Kennesaw State (11/13/15) International state 1.000 (7-7) COOKE, Charles at Dayton (11/17/15) International state 1.000 (6-6) WRIGHT, Namon vs Missouri (2/6/16) International state 1.000 (6-6) JOHNSON, Keon vs Winthrop (12/16/15) International state 1.000 (6-6) JOHNSON, Keon vs Winthrop (12/16/15) International state 1.000 (6-4) Q Weatherspoon at Mississippi State (2/2/16) International state 1.000 (4-4) Dorsey, Tyler vs Oregon (12/21/15) International state 1.000 (4-4) Benjamin, Dwayne vs Oregon (12/21/15) International state 1.000 (4-4) Store, Johnathan vs Louislana (11/20/15) International state Store, Johnathan vs Louislana (11/20/15) 1.000 International state Store, Johnathan vs Louislana (11/20/15) 1.000 International state Store, Johnathan vs Louislana (11/20/15) 1.000 International state Store, Johnathan vs Louislana (11/20/15)				
FT Pct (min 3 made) 1.000 (8-8) BROWN, Yonel vs Kennesåv Staté (11/13/15) 1.000 (6-6) WRIGHT, Namon vs Missouri (2/6/16) 1.000 (6-6) Jamal Murray vs Kentucky (11/9/16) 1.000 (6-6) Johnson, Keon vs Winstrop (12/16/15) 1.000 (6-6) Shepherd, Kasey vs Louislana (11/20/15) 1.000 (4-4) Q Weatherspoon at Mississippi State (2/2/16) 1.000 (4-4) Dorsey, Tyler vs Oregon (12/21/15) 1.000 (4-4) Benjamin, Dwayne vs Oregon (12/21/15) 1.000 (4-4) Stove, Johnsthan vs Cusiana (11/20/15) 1.000 (4-4) Stove, Johnsthan vs Oregon (12/21/15) 1.000 (3-3) NGUCE, Rue vs Oregon (12/21/16) 1.000 (3-3) NGUCE, Duae vs South Carolina (1/13/16) 1.000 (3-3) NGUCE, Duae vs South Carolina (1/13/16) 1.000 (3-3) NOTICE, Jouae vs South Carolina (1/13/16) 1.000 (3-3)	Free Throw Att.			
1.000 (7-7) COOKE, Charles at Dayton (1/17/15) 1.000 (6-6) Jamal Murray vs Kentucky (1/9/16) 1.000 (6-6) Jamal Murray vs Kentucky (1/9/16) 1.000 (6-6) JOHNSON, Keon vs Winthrop (12/16/15) 1.000 (6-6) JOHNSON, Keon vs Uouisiana (11/20/15) 1.000 (4-4) Q Weatherspoon at Mississippi State (2/2/16) 1.000 (4-4) Dorsey, Tyler vs Oregon (12/21/15) 1.000 (4-4) Benjamin, Dwayne vs Oregon (12/21/15) 1.000 (4-4) Benjamin, Dwayne vs Oregon (12/21/15) 1.000 (4-4) MACURA, J.P. vs Xavier (11/26/15) 1.000 (4-4) Benjamin, Dwayne vs Oregon (12/21/15) 1.000 (4-4) Benjamin, Dwayne vs Oregon (12/21/15) 1.000 (3-3) ROSBURG, Ryan vs Missouri (2/6/16) 1.000 (3-3) Hubbs III, Robert vs Tennessee (12/26/16) 1.000 (3-3) HOLMES, Avry at Clemson (12/13/15) 1.000 (3-3) HOLMES, Avry at Clemson (12/13/15) Rebounds 18 Bowers, Clnmeon at Auburn (1/19/16) 1.				
1.000 (6-6) WRIGHT, Namon vs Missouri (2/6/16) 1.000 (6-6) Jamal Murray vs Kentucky (1/9/16) 1.000 (6-6) JOHNSON, Keon vs Winthrop (12/15/15) 1.000 (6-6) Shepherd, Kasey vs Louisiana (11/20/15) 1.000 (4-4) Q Weatherspoon at Mississippi State (2/2/16) 1.000 (4-4) Benjamin, Dwayne vs Oregon (12/21/15) 1.000 (4-4) Stove, Johnathan vs Louisiana (11/20/15) 1.000 (4-4) Stove, Johnathan vs Louisiana (11/20/15) 1.000 (3-3) ROSBURG, Ryan vs Missouri (2/6/16) 1.000 (3-3) VICTOR II, Craig vs LSU (1/23/16) 1.000 (3-3) NOTICE, Duare vs South Carolina (1/13/16) 1.000 (3-3) NOTICE, Duare vs South Carolina (1/13/16) 1.000 (3-3) NOTICE, Duare vs South Carolina (1/13/16) 1.000 (3-3) NOTICE, Duare vs South Carolina (1/13/16) <td>FT Pct (min 3 made)</td> <td></td> <td>. ,</td> <td>· · ·</td>	FT Pct (min 3 made)		. ,	· · ·
1.000 (6-6) Jamal Murray vs Kentucky (1/9/16) 1.000 (6-6) JOHNSON, Keon vs Winthrop (12/16/15) 1.000 (6-6) Shepherd, Kasey vs Louisiana (11/20/15) 1.000 (4-4) Q Weatherspoon at Mississippi State (2/2/16) 1.000 (4-4) Dorsey, Tyler vs Oregon (12/21/15) 1.000 (4-4) Benjamin, Dwayne vs Oregon (12/21/15) 1.000 (4-4) Benjamin, Dwayne vs Oregon (12/21/15) 1.000 (4-4) MACURA, J.P. vs Xavier (11/26/15) 1.000 (4-4) MAURG, Nya vs Missiouri (2/6/16) 1.000 (4-4) Stove, Johnathan vs Louisiana (11/20/15) 1.000 (3-3) HUBUS III, Robert vs Tennessee (1/26/16) 1.000 (3-3) HUCTOR II, Craig vs LSU (1/23/16) 1.000 (3-3) NOTICE, Duane vs South Carolina (1/13/16)			. ,	, , , , ,
1.000 (6-6) JOHNSON, Keon vs Winthrop (12/16/15) 1.000 (6-6) Shepherd, Kasey vs Louisiana (11/20/15) 1.000 (4-4) Q Weatherspoon at Mississippi State (2/2/16) 1.000 (4-4) DORsey, Tyler vs Oregon (12/21/15) 1.000 (4-4) Benjamin, Dwayne vs Oregon (12/21/15) 1.000 (4-4) Benjamin, Dwayne vs Oregon (12/21/15) 1.000 (4-4) Stove, Johnathan vs Louisiana (11/20/15) 1.000 (4-4) Stove, Johnathan vs Louisiana (11/20/15) 1.000 (3-3) ROSBURG, Ryan vs Missouri (2/6/16) 1.000 (3-3) Hubbs III, Robert vs Tennessee (1/26/16) 1.000 (3-3) NOTICE, Duane vs South Carolina (1/13/16) 1.000 (3-3) NOTICE, Duane vs South Carolina (1/13/16) 1.000 (3-3) NOTICE, Duane vs South Carolina (1/13/16) 1.000 (3-3) NOTICE, Jouane vs South Carolina (1/13/16) 1.000 (3-3) NOTICE, Jouane vs South Carolina (1/13/16) 1.000 (3-3) NOTICE, Jouane vs South Carolina (1/13/16) 1.000 (3-3) NOWSER, JaQuaii vs				
1.000 (6-5) Shepherd, Kasey vs Louisiana (11/20/15) 1.000 (4-4) Q Weatherspoon at Mississippi State (2/2/16) 1.000 (4-4) THORNWELL, Sindarius at South Carolina (1/30/16) 1.000 (4-4) Benjamin, Dwayne vs Oregon (12/21/15) 1.000 (4-4) Benjamin, Dwayne vs Oregon (12/21/15) 1.000 (4-4) Benjamin, Dwayne vs Oregon (12/21/15) 1.000 (4-4) Stove, Johnathan vs Louisiana (11/20/15) 1.000 (4-4) Stove, Johnathan vs Louisiana (11/20/15) 1.000 (3-3) ROSBURG, Ryan vs Missouri (2/6/16) 1.000 (3-3) NCITCR II, Craig vs LSU (1/23/16) 1.000 (3-3) NCITCE, Duane vs South Carolina (1/13/16) 1.000 (3-3) HOLMES, Avry at Clemson (12/13/15) Rebounds 18 Bowers, Cinmeon at Auburn (1/19/16) Assists 8 Tyler Ulis vs Kentucky (1/9/16) 6 Craig Sword at Mississippi State (2/2/16) 6 ToWNSER, JaQuail vs Jackson vs Notre Dame (11/29/15) 6 Demetrius Jackson vs Notre Dame (11/29/15) 6 Demetrius J				
1.000 (4-4) Q Weatherspoon at Missispip State (2/2/16) 1.000 (4-4) THORNWELL, Sindarius at South Carolina (1/30/16) 1.000 (4-4) Dorsey, Tyler vs Oregon (12/21/15) 1.000 (4-4) Benjamin, Dwayne vs Oregon (12/21/15) 1.000 (4-4) MaCURA, J.P. vs Xavier (11/26/15) 1.000 (4-4) Stove, Johnathan vs Louisiana (11/20/15) 1.000 (3-3) ROSBURG, Ryan vs Missouri (2/6/16) 1.000 (3-3) Hubbs III, Robert vs Tennessee (1/26/16) 1.000 (3-3) VICTOR II, Craig vs LSU (1/23/16) 1.000 (3-3) VICTOR II, Craig vs LSU (1/23/16) 1.000 (3-3) NOTICE, Duane vs South Carolina (1/13/16) 1.000 (3-3) NOTICE, Duane vs South Carolina (1/13/16) 1.000 (3-3) HOLMES, Avry at Clemson (12/13/15) Rebounds 18 Bowers, Cinmeon at Auburn (1/19/16) 6 Craig Sword at Mississippi State (2/2/16) 6 6 TOWNSER, JaQuail vs Jackson vs Notre Dame (11/29/15) 6 DOWNSER, JaQuail vs Jackson vs Notre Dame (11/29/15) 7 <td></td> <td></td> <td>. ,</td> <td>, , , , , ,</td>			. ,	, , , , , ,
1.000 (4-4) THORNWELL, Sindarius at South Carolina (1/30/16) 1.000 (4-4) Dorsey, Tyler vs Oregon (12/21/15) 1.000 (4-4) Benjamin, Dwayne vs Oregon (12/21/15) 1.000 (4-4) Benjamin, Dwayne vs Oregon (12/21/15) 1.000 (4-4) MACURA, J.P. vs Xavier (11/26/15) 1.000 (4-4) Stove, Johnathan vs Louisiana (11/20/15) 1.000 (3-3) ROSBURG, Ryan vs Missouri (2/6/16) 1.000 (3-3) Hubbs III, Robert vs Tennessee (1/26/16) 1.000 (3-3) VICTOR II, Craig vs LSU (1/23/16) 1.000 (3-3) NOTICE, Duane vs South Carolina (1/13/16) 1.000 (3-3) NOTICE, Duane vs South Carolina (1/13/16) 1.000 (3-3) HOLMES, Avry at Clemson (12/13/15) Rebounds 18 Bowers, Cinmeon at Auburn (1/19/16) 1 Garaig Sword at Mississipi State (2/2/16) 6 Craig Sword at Mississipi State (12/29/15) 6 Demetrius Jackson vs Notre Dame (11/29/15) 6 TOWNSER, JaQuail vs Jacksonville State (11/29/15) 7 6 SUMNER, Edmond vs Xav				
1.000 (4-4) Dorsey, Tyler vs Oregon (12/21/15) 1.000 (4-4) Benjamin, Dwayne vs Oregon (12/21/15) 1.000 (4-4) MACURA, J.P. vs Xavier (11/26/15) 1.000 (4-4) Stove, Johnathan vs Louisiana (11/20/15) 1.000 (3-3) ROSBURG, Ryan vs Missouri (2/6/16) 1.000 (3-3) HOLMEN, IV, vs Xavier (11/26/15) 1.000 (3-3) HOLTOR II, Craig vs LSU (1/23/16) 1.000 (3-3) NOTICE, Duane vs South Carolina (1/13/16) 1.000 (3-3) HOLMES, Avry at Clemson (12/13/15) Rebounds 18 Bowers, Cinmeon at Auburn (1/19/16) 1.000 (3-3) HOLMES, Avry at Clemson (12/13/15) Rebounds 18 Bowers, Cinmeon at Auburn (1/19/16) 1 6 Craig Sword at Mississippi State (2/2/16) 6 Craig Sword at Mississippi State (2/2/16) 6 TOWNSER, JaQuail vs Jacksonville State (11/29/15) 6 SUMNER, Edmond vs Xavier (11/26/15) 5 Moore, Armani vs Tennessee (1/26/16) 6 SUMNER, Edmond vs Jacksonville State (12/29/15) 6			. ,	
1.000 (4-4) Benjamin, Dwayne vs Oregon (12/21/15) 1.000 (4-4) MACURA, 1.P. vs Xavier (11/26/15) 1.000 (4-4) Stove, Johnathan vs Louisiana (11/20/15) 1.000 (3-3) ROSBURG, Ryan vs Missouri (2/6/16) 1.000 (3-3) Hubbs III, Robert vs Tennessee (1/26/16) 1.000 (3-3) Hubbs III, Robert vs Tennessee (1/26/16) 1.000 (3-3) LACHANCE, Riley at Vanderbilt (1/16/16) 1.000 (3-3) LACHANCE, Riley at Vanderbilt (1/16/16) 1.000 (3-3) NOTICE, Duane vs South Carolina (1/13/16) 1.000 (3-3) NOTICE, Duane vs South Carolina (1/13/16) 1.000 (3-3) NOTICE, Nuare vs South Carolina (1/13/16) 1.000 (3-3) NOTICE, Duane vs South Carolina (1/13/16) 1.000 (3-3) NOTICE, Nuare vs South Carolina (1/13/16) 1.000 (3-3) NOTICE, Nuare vs South Carolina (1/19/16) Assists 18 Bowers, Cinmeon at Auburn (1/19/16) Assists 5 Turnovers (1/27/15) 6 Craig Sword at Mississisisipi State (2/2/16)			. ,	
1.000 (4-4) MACURA, J.P. vs Xavier (11/26/15) 1.000 (4-4) Stove, Johnathan vs Louisiana (11/20/15) 1.000 (3-3) ROSBURG, Ryan vs Missouri (2/6/16) 1.000 (3-3) Hubbs III, Robert vs Tennessee (1/26/16) 1.000 (3-3) VICTOR II, Craig vs LSU (1/23/16) 1.000 (3-3) LACHANCE, Riley at Vanderbiit (1/16/16) 1.000 (3-3) NOTICE, Duane vs South Carolina (1/13/16) 1.000 (3-3) HOLMES, Avry at Clemson (12/13/15) Rebounds 18 Bowers, Cinmeon at Auburn (1/19/16) Assists 8 Tyler Ulis vs Kentucky (1/9/16) Assists 8 Tyler Ulis vs Kentucky (1/9/16) 6 Craig Sword at Mississippi State (2/2/16) 6 TOWNSER, JaQuail vs Jacksonville State (12/29/15) 6 TAYLOR II, Ty vs Wichita State (11/27/15) 6 SUMNER, Edmond vs Xavier (11/26/15) 5 Moore, Armani vs Tennessee (1/26/16) 6 SUMNER, Edmond vs Xavier (11/27/15) 8 Molte, Armani vs Tennessee (1/26/16) 7 Moore, Armani vs Tennessee (1/26/16) <td></td> <td></td> <td>. ,</td> <td></td>			. ,	
1.000 (4-4) Stove, Johnathan vs Louisiana (11/20/15) 1.000 (3-3) ROSBURG, Ryan vs Missouri (2/6/16) 1.000 (3-3) Hubbs III, Robert vs Tennessee (1/26/16) 1.000 (3-3) VICTOR II, Craig vs LSU (1/23/16) 1.000 (3-3) LACHANCE, Riley at Vanderbilt (1/16/16) 1.000 (3-3) NOTICE, Duane vs South Carolina (1/13/16) Rebounds 18 Bowers, Cinmeon at Auburn (1/19/16) 6 Craig Sword at Mississippi State (2/2/16) 6 6 Craig Sword at Mississippi State (12/29/15) 7 6 TAYLOR II, Ty vs Wichita State (11/27/15) 8 Gummetris Jackson vs Notre Dame (11/29/15) 9 6 SUMNER, Edmond vs Xavier (11/26/15) 9 6<			. ,	
1.000 (3-3) ROSBURG, Ryan vs Missouri (2/6/16) 1.000 (3-3) Hubbs III, Robert vs Tennessee (1/26/16) 1.000 (3-3) VICTOR II, Craig vs LSU (1/23/16) 1.000 (3-3) LACHANCE, Riley at Vanderbilt (1/16/16) 1.000 (3-3) NOTICE, Duane vs South Carolina (1/13/16) 1.000 (3-3) NOTICE, Duane vs South Carolina (1/13/16) 1.000 (3-3) NOTICE, Duane vs South Carolina (1/13/16) 1.000 (3-3) HOLMES, Avry at Clemson (12/13/15) Rebounds 18 Bowers, Cinmeon at Auburn (1/19/16) Assists 8 Tyler Ulis vs Kentucky (1/9/16) Assists 8 Tyler Ulis vs Kentucky (1/9/16) 6 Craig Sword at Mississippi State (2/2/16) 6 TOWNSER, JaQuail vs Jacksonville State (12/29/15) 6 Demetrius Jackson vs Notre Dame (11/29/15) 6 SUMNER, Edmond vs Xavier (11/26/15) 5 MOOR, Landry at Clemson (12/13/15) 6 SUMITH, Scoochie at Dayton (11/17/15) 8 Blocked Shots 5 7 6 Alex Caruso vs Texas A&M (2/10/16) 6 Mody,Stefan at Ole M			. ,	
1.000 (3-3) Hubbs III, Robert vs Tennessee (1/26/16) 1.000 (3-3) VICTOR II, Craig vs LSU (1/23/16) 1.000 (3-3) LACHANCE, Riley at Vanderbilt (1/16/16) 1.000 (3-3) IACHANCE, Riley at Vanderbilt (1/16/16) 1.000 (3-3) IACHANCE, Riley at Vanderbilt (1/16/16) 1.000 (3-3) HOLMES, Avry at Clemson (12/13/15) Rebounds 18 Bowers, Cinmeon at Auburn (1/19/16) Assists 8 Tyler Ulis vs Kentucky (1/9/16) Assists 8 Tyler Ulis vs Kentucky (1/9/16) 6 Craig Sword at Mississippi State (2/2/16) 6 TOWNSER, JaQuail vs Jacksonville State (11/29/15) 6 TOWNSER, JaQuail vs Jackson vs Notre Dame (11/29/15) 6 TAYLOR II, Ty vs Wichita State (11/27/15) 6 SUMNER, Edmond vs Xavier (11/26/15) 5 Steals 4 Baulkman, Devon vs Tennessee (1/26/16) 5 Moore, Armani vs Tennessee (1/26/16) 6 Alex Caruso vs Texas A&M (2/10/16) 7 G Alex Caruso vs Texas A&M (2/10/16) 6			. ,	, , , , ,
1.000 (3-3) VICTOR II, Craig vs LSU (1/23/16) 1.000 (3-3) LACHANCE, Riley at Vanderbilt (1/16/16) 1.000 (3-3) NOTICE, Duane vs South Carolina (1/13/16) 1.000 (3-3) HOLMES, Avry at Clemson (12/13/15) Rebounds 18 Bowers, Cinmeon at Auburn (1/19/16) Assists 16 Saiz,Sebastian at Ole Miss (1/7/16) Assists 8 Tyler Ulis vs Kentucky (1/9/16) 6 Craig Sword at Mississippi State (2/2/16) 6 TOWNSER, JaQuail vs Jacksonville State (12/29/15) 6 Demetrius Jackson vs Notre Dame (11/29/15) 6 Demetrius Jackson vs Notre Dame (11/29/15) 6 TYLOR II, Ty vs Wichita State (11/27/15) 6 SUMNER, Edmond vs Xavier (11/26/15) 5 Moore, Armani vs Tennessee (1/26/16) 7 MOKO, Landry at Clemson (12/13/15) 7 1 8 Susters As M (2/10/16) 9 Alex Caruso vs Texas A&M (2/10/16) 10 6 DRUMWRIGHT, Malcolm vs Jacksonville State (12/29/15) 7 Fouls 5				
1.000(3-3)LACHANCE, Riley at Vanderbilt (1/16/16)1.000(3-3)NOTICE, Duane vs South Carolina (1/13/16)1.000(3-3)HOLMES, Avry at Clemson (12/13/15)Rebounds18Bowers, Cinmeon at Auburn (1/19/16)Assists16Saiz,Sebastian at Ole Miss (1/7/16)Assists8Tyler Ulis vs Kentucky (1/9/16)6Craig Sword at Mississippi State (2/2/16)6TOWNSER, JaQuail vs Jacksonville State (12/29/15)6Demetrius Jackson vs Notre Dame (11/29/15)6TAVLOR II, Ty vs Wichita State (11/27/15)6SUMNER, Edmond vs Xavier (11/26/15)5teals44SMITH, Scoochie at Dayton (11/17/15)Blocked Shots56Alex Caruso vs Texas A&M (2/10/16)767Furnovers6Alex Caruso vs Texas A&M (2/10/16)757575768YICTOR II, Craig at LSU (2/17/16)757576879697969796979697969796979698989998999999				
1.000(3-3)NOTICE, Duane vs South Carolina (1/13/16)1.000(3-3)HOLMES, Avry at Clemson (12/13/15)Rebounds18Bowers, Cinmeon at Auburn (1/19/16)16Saiz,Sebastian at Ole Miss (1/7/16)Assists8Tyler Ulis vs Kentucky (1/9/16)6Craig Sword at Mississippi State (2/2/16)6TOWNSER, JaQuail vs Jacksonville State (12/29/15)6Demetrius Jackson vs Notre Dame (11/29/15)6TAYLOR II, Ty vs Wichita State (11/27/15)6SUMNER, Edmond vs Xavier (11/26/15)5teals48SMITH, Scoochie at Dayton (11/17/15)Blocked Shots57MNOKO, Landry at Clemson (12/13/15)7G7NNOKO, Stefan at Ole Miss (1/7/16)6DRUMWRIGHT, Malcolm vs Jacksonville State (12/29/15)Fouls57VICTOR II, Craig at LSU (2/17/16)6SURINER, Frence vs Missouri (2/6/16)75768VICTOR II, Craig vs LSU (1/23/16)9VICTOR II, Craig vs LSU (1/23/16)9VICTOR II, Craig vs LSU (1/23/16)9Harris, Tyler at Auburn (1/19/16)9KORNET, Luke at Vanderbilt (1/16/16)				
1.000(3-3)HOLMES, Avry at Clemson (12/13/15)Rebounds18Bowers, Climeon at Auburn (1/19/16)Assists16Saiz, Sebastian at Ole Miss (1/7/16)Assists8Tyler Ulis vs Kentucky (1/9/16)Assists6Craig Sword at Mississippi State (2/2/16)6TOWNSER, JaQuail vs Jacksonville State (12/29/15)6Demetrius Jackson vs Notre Dame (11/29/15)6TAYLOR II, Ty vs Wichita State (11/27/15)6SUMNER, Edmond vs Xavier (11/26/15)565Moore, Armani vs Tennessee (1/26/16)6SMITH, Scoochie at Dayton (11/17/15)Blocked Shots56Alex Caruso vs Texas A&M (2/10/16)7Moody,Stefan at Ole Miss (1/7/16)6DRUMWRIGHT, Malcolm vs Jacksonville State (12/29/15)Fouls57VICTOR II, Craig at LSU (2/17/16)5Craig Sword at Mississippi State (2/2/16)6SUTOR II, Craig vs LSU (1/23/16)6VICTOR II, Craig vs LSU (1/23/16)7State (12/29/15)6Harris, Tyler at Auburn (1/19/16)7State (12/216)7State (2/2/16)7State (11/27/16)7State (12/216)7State (11/23/16)7State (11/23/16)7State (11/23/16)7State (11/23/16)7State (11/23/16)7State (11/23/16)7State (11/23/16)7State (11/23/16)7State (11/23/16)<				
Rebounds18Bowers, Cinmeon at Auburn (1/19/16)Assists16Saiz,Sebastian at Ole Miss (1/7/16)Assists8Tyler Ulis vs Kentucky (1/9/16)6Craig Sword at Mississippi State (2/2/16)6TOWNSER, JaQuail vs Jacksonville State (12/29/15)6Demetrius Jackson vs Notre Dame (11/29/15)6TAYLOR II, Ty vs Wichita State (11/27/15)6SUMNER, Edmond vs Xavier (11/26/15)569Baulkman, Devon vs Tennessee (1/26/16)4SMITH, Scoochie at Dayton (11/17/15)9610Askson vs Tennessee (1/26/16)11411NNOKO, Landry at Clemson (12/13/15)111111612Alex Caruso vs Texas A&M (2/10/16)6DRUMWRIGHT, Malcolm vs Jacksonville State (12/29/15)12514VICTOR II, Craig at LSU (2/17/16)15PHILLIPS, Terrence vs Missouri (2/6/16)5VICTOR II, Craig vs LSU (1/23/16)5Harris, Tyler at Auburn (1/19/16)5KORNET, Luke at Vanderbilt (1/16/16)			. ,	
16Saiz,Sebastian at Ole Miss (1/7/16)Assists8Tyler Ulis vs Kentucky (1/9/16)6Craig Sword at Mississippi State (2/2/16)6TOWNSER, JaQuail vs Jacksonville State (12/29/15)6TOWNSER, JaQuail vs Jacksonville State (12/29/15)6TAYLOR II, Ty vs Wichita State (11/27/15)6SUMNER, Edmond vs Xavier (11/26/15)565More, Armani vs Tennessee (1/26/16)848More, Armani vs Tennessee (1/26/16)9610Alex Caruso vs Texas A&M (2/10/16)106117/16)11511512613714NNOKO, Landry at Clemson (12/13/15)14NNOKO, Landry at Clemson (12/13/15)15616DRUMWRIGHT, Malcolm vs Jacksonville State (12/29/15)165175105105117125135141015101651710185191019101051051110121013101410151016101710181019101910101010	Rebounds		(3-3)	
Assists8Tyler Ulis vs Kentucky (1/9/16)6Craig Sword at Mississippi State (2/2/16)6TOWNSER, JaQuail vs Jacksonville State (12/29/15)6Demetrius Jackson vs Notre Dame (11/29/15)6TAYLOR II, Ty vs Wichita State (11/27/15)6SUMNER, Edmond vs Xavier (11/26/15)5Steals4Baulkman, Devon vs Tennessee (1/26/16)4SMITH, Scoochie at Dayton (11/17/15)Blocked Shots55Moore, Armani vs Tennessee (1/26/16)74NNOKO, Landry at Clemson (12/13/15)Turnovers66Alex Caruso vs Texas A&M (2/10/16)6DRUMWRIGHT, Malcolm vs Jacksonville State (12/29/15)Fouls55PHILLIPS, Terrence vs Missouri (2/6/16)5Craig Sword at Mississippi State (2/2/16)5VICTOR II, Craig at LSU (2/17/16)5Harris, Tyler at Auburn (1/19/16)5KORNET, Luke at Vanderbilt (1/16/16)	Rebounds			
6Craig Sword at Mississippi State (2/2/16)6TOWNSER, JaQuail vs Jacksonville State (12/29/15)6Demetrius Jackson vs Notre Dame (11/29/15)6TAYLOR II, Ty vs Wichita State (11/27/15)6SUMNER, Edmond vs Xavier (11/26/15)5Baulkman, Devon vs Tennessee (1/26/16)8SMITH, Scoochie at Dayton (11/17/15)8Blocked Shots5Moore, Armani vs Tennessee (1/26/16)7MITH, Scoochie at Caruso vs Texas A&M (2/10/16)6Alex Caruso vs Texas A&M (2/10/16)6DRUMWRIGHT, Malcolm vs Jacksonville State (12/29/15)Fouls55PHILIPS, Terrence vs Missouri (2/6/16)5Craig Sword at Mississippi State (2/2/16)6SUTOR II, Craig at LSU (2/17/16)5VICTOR II, Craig vs LSU (1/23/16)5VICTOR II, Craig vs LSU (1/23/16)5KORNET, Luke at Vanderbilt (1/16/16)	Assists			, , , , ,
6TOWNSER, JaQuail vs Jacksonville State (12/29/15)6Demetrius Jackson vs Notre Dame (11/29/15)6TAYLOR II, Ty vs Wichita State (11/27/15)6SUMNER, Edmond vs Xavier (11/26/15)5Steals4Baulkman, Devon vs Tennessee (1/26/16)4SMITH, Scoochie at Dayton (11/17/15)Blocked Shots54NNOKO, Landry at Clemson (12/13/15)7urnovers66Alex Caruso vs Texas A&M (2/10/16)6DRUMWRIGHT, Malcolm vs Jacksonville State (12/29/15)Fouls55PHILLIPS, Terrence vs Missouri (2/6/16)5Craig Sword at Mississippi State (2/2/16)5VICTOR II, Craig vs LSU (1/23/16)5Harris, Tyler at Auburn (1/19/16)5KORNET, Luke at Vanderbilt (1/16/16)	A331313			
6Demetrius Jackson vs Notre Dame (11/29/15)6TAYLOR II, Ty vs Wichita State (11/27/15)6SUMNER, Edmond vs Xavier (11/26/15)Steals44Baulkman, Devon vs Tennessee (1/26/16)4SMITH, Scoochie at Dayton (11/17/15)Blocked Shots54NNOKO, Landry at Clemson (12/13/15)Turnovers66Alex Caruso vs Texas A&M (2/10/16)6Moody,Stefan at Ole Miss (1/7/16)6DRUMWRIGHT, Malcolm vs Jacksonville State (12/29/15)Fouls55VICTOR II, Craig at LSU (2/17/16)5VICTOR II, Craig vs LSU (1/23/16)5Harris, Tyler at Auburn (1/19/16)5KORNET, Luke at Vanderbilt (1/16/16)				
6TAYLOR II, Ty vs Wichita State (11/27/15)6SUMNER, Edmond vs Xavier (11/26/15)Steals48Baulkman, Devon vs Tennessee (1/26/16)4SMITH, Scoochie at Dayton (11/17/15)Blocked Shots54NNOKO, Landry at Clemson (12/13/15)Turnovers66Alex Caruso vs Texas A&M (2/10/16)6Moody,Stefan at Ole Miss (1/7/16)6DRUMWRIGHT, Malcolm vs Jacksonville State (12/29/15)Fouls55PHILLIPS, Terrence vs Missouri (2/6/16)5Craig Sword at Mississippi State (2/2/16)5VICTOR II, Craig vs LSU (1/23/16)5Harris, Tyler at Auburn (1/19/16)5KORNET, Luke at Vanderbilt (1/16/16)				
6SUMNER, Edmond vs Xavier (11/26/15)Steals4Baulkman, Devon vs Tennessee (1/26/16)4SMITH, Scoochie at Dayton (11/17/15)Blocked Shots54NNOKO, Landry at Clemson (12/13/15)Turnovers66Alex Caruso vs Texas A&M (2/10/16)6Moody,Stefan at Ole Miss (1/7/16)6DRUMWRIGHT, Malcolm vs Jacksonville State (12/29/15)Fouls55PHILLIPS, Terrence vs Missouri (2/6/16)5Craig Sword at Mississippi State (2/2/16)5VICTOR II, Craig vs LSU (1/23/16)5Harris, Tyler at Auburn (1/19/16)5KORNET, Luke at Vanderbilt (1/16/16)				
Steals4Baulkman, Devon vs Tennessee (1/26/16)4SMITH, Scoochie at Dayton (11/17/15)Blocked Shots55Moore, Armani vs Tennessee (1/26/16)4NNOKO, Landry at Clemson (12/13/15)Turnovers66Alex Caruso vs Texas A&M (2/10/16)6Moody,Stefan at Ole Miss (1/7/16)6DRUMWRIGHT, Malcolm vs Jacksonville State (12/29/15)Fouls55VICTOR II, Craig at LSU (2/17/16)5PHILLIPS, Terrence vs Missouri (2/6/16)5Craig Sword at Mississippi State (2/2/16)5Harris, Tyler at Auburn (1/19/16)5KORNET, Luke at Vanderbilt (1/16/16)				
4SMITH, Scoochie at Dayton (11/17/15)Blocked Shots54NNOKO, Landry at Clemson (12/13/15)Turnovers66Alex Caruso vs Texas A&M (2/10/16)6Moody, Stefan at Ole Miss (1/7/16)6DRUMWRIGHT, Malcolm vs Jacksonville State (12/29/15)Fouls55PHILLIPS, Terrence vs Missouri (2/6/16)5Craig Sword at Mississippi State (2/2/16)5VICTOR II, Craig vs LSU (1/23/16)5Harris, Tyler at Auburn (1/19/16)5KORNET, Luke at Vanderbilt (1/16/16)	Steals			
Blocked Shots5Moore, Armani vs Tennessee (1/26/16)4NNOKO, Landry at Clemson (12/13/15)Turnovers66Alex Caruso vs Texas A&M (2/10/16)6Moody, Stefan at Ole Miss (1/7/16)6DRUMWRIGHT, Malcolm vs Jacksonville State (12/29/15)Fouls55VICTOR II, Craig at LSU (2/17/16)5Craig Sword at Mississippi State (2/2/16)5VICTOR II, Craig vs LSU (1/23/16)5Harris, Tyler at Auburn (1/19/16)5KORNET, Luke at Vanderbilt (1/16/16)				
4NNOKO, Landry at Clemson (12/13/15)Turnovers66Alex Caruso vs Texas A&M (2/10/16)6Moody,Stefan at Ole Miss (1/7/16)6DRUMWRIGHT, Malcolm vs Jacksonville State (12/29/15)Fouls55VICTOR II, Craig at LSU (2/17/16)5PHILLIPS, Terrence vs Missouri (2/6/16)5Craig Sword at Mississippi State (2/2/16)5VICTOR II, Craig vs LSU (1/23/16)5Harris, Tyler at Auburn (1/19/16)5KORNET, Luke at Vanderbilt (1/16/16)	Blocked Shots			, , , , ,
Turnovers6Alex Caruso vs Texas A&M (2/10/16)6Moody,Stefan at Ole Miss (1/7/16)6DRUMWRIGHT, Malcolm vs Jacksonville State (12/29/15)Fouls5VICTOR II, Craig at LSU (2/17/16)5PHILLIPS, Terrence vs Missouri (2/6/16)5Craig Sword at Mississippi State (2/2/16)5VICTOR II, Craig vs LSU (1/23/16)5Harris, Tyler at Auburn (1/19/16)5KORNET, Luke at Vanderbilt (1/16/16)				
6Moody,Stefan at Ole Miss (1/7/16)6DRUMWRIGHT, Malcolm vs Jacksonville State (12/29/15)Fouls5VICTOR II, Craig at LSU (2/17/16)5PHILLIPS, Terrence vs Missouri (2/6/16)5Craig Sword at Mississippi State (2/2/16)5VICTOR II, Craig vs LSU (1/23/16)5Harris, Tyler at Auburn (1/19/16)5KORNET, Luke at Vanderbilt (1/16/16)	Turnovers			
6DRUMWRIGHT, Malcolm vs Jacksonville State (12/29/15)Fouls5VICTOR II, Craig at LSU (2/17/16)5PHILLIPS, Terrence vs Missouri (2/6/16)5Craig Sword at Mississippi State (2/2/16)5VICTOR II, Craig vs LSU (1/23/16)5Harris, Tyler at Auburn (1/19/16)5KORNET, Luke at Vanderbilt (1/16/16)	TUTTOVELS			
Fouls5VICTOR II, Craig at LSU (2/17/16)5PHILLIPS, Terrence vs Missouri (2/6/16)5Craig Sword at Mississippi State (2/2/16)5VICTOR II, Craig vs LSU (1/23/16)5Harris, Tyler at Auburn (1/19/16)5KORNET, Luke at Vanderbilt (1/16/16)				
5PHILLIPS, Terrence vs Missouri (2/6/16)5Craig Sword at Mississippi State (2/2/16)5VICTOR II, Craig vs LSU (1/23/16)5Harris, Tyler at Auburn (1/19/16)5KORNET, Luke at Vanderbilt (1/16/16)	Fouls			
5Craig Sword at Mississippi State (2/2/16)5VICTOR II, Craig vs LSU (1/23/16)5Harris, Tyler at Auburn (1/19/16)5KORNET, Luke at Vanderbilt (1/16/16)				
5VICTOR II, Craig vs LSU (1/23/16)5Harris, Tyler at Auburn (1/19/16)5KORNET, Luke at Vanderbilt (1/16/16)				
5Harris, Tyler at Auburn (1/19/16)5KORNET, Luke at Vanderbilt (1/16/16)				
5 KORNET, Luke at Vanderbilt (1/16/16)				
				, , , , ,
		Ŭ		,

// // // 2015-16 ALABAMA MEN'S BASKETBALL

93

105

GAME 1

KENNESAW STATE Alabama

Nov. 13, 2015 • Tuscaloosa, Ala. Coleman Coliseum • 14,970

Alabama had three players in double digits to help push the Crimson Tide past the Kennesaw State Owls, 77-64, in front 14,970 fans inside Coleman Coliseum. The win was the first of head coach Avery Johnson's collegiate coaching career.

The 14,970 fans at the game was the largest crowd at a home opener since a crowd of 15,043 fans were in attendance against North Carolina in the 1989 season opener.

Alabama, which led wire to wire, held the Owls to just one point over the first 6:45 to build a 12-1 lead. With 17:48 left in the first half, the Tide went on a 19-4 run over 6:50, leading 21-5. The Tide took an 11-point lead to the locker room at halftime, up 43-32.

The second half began with a long scoring drought from KSU which went 0-of-4 and had three turnovers across 3:45. Alabama was bale to build its largest lead of the game, 52-35.

Kennesaw State responded midway through the half with an eight-point run of its own to close the gap to trail just 56-49, but that's as close as it would come.

Senior Retin Obasohan led Alabama with 18 points, while Dazon Ingram added 16 in his first career start. Shannon Hale scored 13. Taylor's 10 rebounds led the Tide. Alabama outscored the Owls 25-8 in points off of turnovers and had a 48-12 advantage in points in the paint.

KENNES	SAW	ST/	ATE				64
Player	FG	3FG	FT	R	ТР	A	MIN
Pruitt - F	0-3	0-1	1-2	2	1	0	18
Jones - F	0-2	0-0	0-0	2	0	0	5
Ray - G	4-16	2-5	7-8	5	17	2	31
Brown - G	11-21	4-9	8-8	10	34	1	40
Masterson - G	0-2	0-1	0-0	1	0	0	22
Hector	0-0	0-0	0-2	0-0	0	1	27
Morena	2-5	1-2	1-2	6	6	1	22
Williams	2-6	0-0	2-4	12	6	1	35
TEAM				3			
Totals	19-55	7-19	19-26	39	64	6	200

	Half (32)	Final
FG%	.333 (10-30)	.345
3FG%	.250 (2-8)	.368
FT%	.714 (10-14)	.731

ALABA	MA						77
Player	FG	3FG	FT	R	ТР	A	MIN
Taylor - F	2-4	0-0	2-6	10	6	1	25
<u>Hale - F</u>	4-11	0-3	5-7	3	13	0	26
Edwards - G	2-7	2-5	0-2	5	6	2	21
Ingram - G	8-11	0-0	0-1	6	16	4	28
<u>Obasohan - G</u>	6-10	1-4	5-6	3	18	1	29
Norris	0-2	0-1	0-1	4	0	0	15
Schaffer	0-0	0-0	0-0	0	0	0	1
Kessens	4-4	0-0	0-0	2	8	0	9
Coleman	1-5	1-3	3-4	1	6	5	27
Austin	1-2	0-1	0-0	0	2	0	5
Hall	1-1	0-0	0-0	2	2	0	14
TEAM				2			
Totals	29-57	4-17	15-27	38	77	13	200
		(43)	-	inal			
FG%		563 (1				509	
3FG%		.333 (· · ·			235	
FT%		.308 (+	4-13)			556	

GAME 2

64

77

ALABAMA (RV) DAYTON

> Nov. 17, 2015 • Dayton, Ohio Dayton Arena • 12,118

Alabama fell its 2015-16 road opener, 80-48, against the Dayton Flyers at UD Arena.

It was a back-and-forth game early on, as the Tide's junior forward Jimmie Taylor opened the scoring on a put back off of an offensive rebound.

Sophomore forward Riley Norris gave the Tide the lead at 18-16 with 10 minutes left, however, it was all Dayton from that point on. The Flyers began with 1 10-0 run and would eventually stretch to a 24-6 run over the final 10 minutes to open up a 40-24 lead going into the locker room.

Dayton was a perfect 9-for-9 from the foul line in the half and shot 41 percent (13-of-32) from field, draining five from beyond the arc. Meanwhile, the Tide committed 10 turnovers and shot just 30 percent (9-of-30) from the floor.

Alabama could not gain any traction in the second half, making only eight field goals while turning the ball over 10 more times.

For the game, the Flyers made 46.7 percent (28-60) of their shots, which included 9-of-21 from behind the arc. Dayton also hauled in 47 rebounds. The Tide was 29.8 percent (17-57) overall and recorded 34 rebounds.

The loss was the largest margin of defeat since a 105-71 setback against Ole Miss on March 3, 2001.

ALABA	MA						48		
Player	FG	3FG	FT	R	ТР	A	MIN		
Taylor - F	1-4	0-0	1-2	4	3	0	16		
Hale - F	1-7	0-1	0-0	3	2	0	20		
Edwards - G	2-6	1-3	0-0	2	5	1	21		
Ingram - G	1-4	0-1	0-1	5	2	4	22		
Obasohan - G	2-10	1-3	2-2	1	7	0	27		
Norris	3-6	1-2	2-2	3	9	1	23		
Schaffer	0-1	0-1	0-0	0	0	0	2		
Kessens	3-4	0-0	1-2	2	7	0	15		
Coleman	1-5	1-3	0-0	1	3	2	19		
Austin	1-6	1-6	0-0	1	3	0	14		
Clark	0-0	0-0	0-0	1	0	0	1		
Hall	2-4	0-0	3-8	6	7	0	20		
TEAM		5							
Totals	17-57	5-20	9-17	34	48	8	200		
FG% 3FG% FT%		.300 (9 .250 (.667 (.298 .250 .529					
<u>Dayto</u>							80		
Player	FG	3FG	FT	R	TP	A	MIN		
Pollard - F	1-4	0-0	0-2	8	2	0	17		
Pollard - F McElvene - C	1-4 6-9	0-0	0-2	8 11	2 13	0			
				-	-	-	17		
McElvene - C	6-9	0-0	1-2	11	13	1	17 23		
<u>McElvene - C</u> Davis, K G	6-9 1-5	0-0 0-1	1-2 1-3	11 7	13 3	1	17 23 22		
McElvene - C Davis, K G Cooke - G	6-9 1-5 6-9	0-0 0-1 2-3	1-2 1-3 7-7	11 7 7	13 3 21	1 2 3	17 23 22 29		
<u>McElvene - C</u> Davis, K G <u>Cooke - G</u> Smith - G	6-9 1-5 6-9 5-10	0-0 0-1 2-3 3-6	1-2 1-3 7-7 2-2	11 7 7 1	13 3 21 15	1 2 3 3	17 23 22 29 28		
<u>McElvene - C</u> Davis, K G Cooke - G Smith - G Davis, D.	6-9 1-5 6-9 5-10 4-10	0-0 0-1 2-3 3-6 2-5	1-2 1-3 7-7 2-2 0-0	11 7 7 1 2	13 3 21 15 10	1 2 3 3 2	17 23 22 29 28 22		
<u>McElvene - C</u> <u>Davis, K G</u> <u>Cooke - G</u> <u>Smith - G</u> <u>Davis, D.</u> <u>Miller</u>	6-9 1-5 6-9 5-10 4-10 2-4	0-0 0-1 2-3 3-6 2-5 1-3	1-2 1-3 7-7 2-2 0-0 2-2	11 7 7 1 2 2	13 3 21 15 10 7	1 2 3 3 2 1	17 23 22 29 28 22 15		
McElvene - C Davis, K G Cooke - G Smith - G Davis, D. Miller Crosby	6-9 1-5 6-9 5-10 4-10 2-4 0-0	0-0 0-1 2-3 3-6 2-5 1-3 0-0	1-2 1-3 7-7 2-2 0-0 2-2 0-0	11 7 7 1 2 2 0	13 3 21 15 10 7 0	1 2 3 3 2 1 2	17 23 22 29 28 22 15 5		
McElvene - C Davis, K G Cooke - G Smith - G Davis, D. Miller Crosby Williams	6-9 1-5 6-9 5-10 4-10 2-4 0-0 1-5	0-0 0-1 2-3 3-6 2-5 1-3 0-0 0-1	1-2 1-3 7-7 2-2 0-0 2-2 0-0 2-2 0-0 2-2	11 7 7 1 2 2 0 5	13 3 21 15 10 7 0 4	1 2 3 3 2 1 2 0	17 23 22 29 28 22 15 5 18		
McElvene - C Davis, K G Cooke - G Smith - G Davis, D. Miller Crosby Williams Wehrli	6-9 1-5 6-9 5-10 4-10 2-4 0-0 1-5 1-1	0-0 0-1 2-3 3-6 2-5 1-3 0-0 0-1 0-0	1-2 1-3 7-7 2-2 0-0 2-2 0-0 2-2 0-0 2-2 0-1	11 7 7 1 2 2 0 5 1	13 3 21 15 10 7 0 4 2	1 2 3 3 2 1 2 0 0	17 23 22 29 28 22 15 5 18 6		
McElvene - C Davis, K G Cooke - G Smith - G Davis, D. Miller Crosby Williams Wehrli Mikesell	6-9 1-5 6-9 5-10 4-10 2-4 0-0 1-5 1-1 1-3	0-0 0-1 2-3 3-6 2-5 1-3 0-0 0-1 0-0 1-2	1-2 1-3 7-7 2-2 0-0 2-2 0-0 2-2 0-0 2-2 0-1	11 7 7 1 2 2 0 5 1 2	13 3 21 15 10 7 0 4 2	1 2 3 3 2 1 2 0 0	17 23 22 29 28 22 15 5 18 6		

GAME 3	
LOUISIANA	
ALABAMA	

48

20

Nov. 21, 2015 • Tuscaloosa, Ala. Coleman Coliseum • 11,465

Alabama used 15 three-point baskets and six double-figure scoring efforts to earn the 105-93 victory over Louisiana.

The 100-plus points marked the first time the Crimson Tide has finished in triple-figures since Nov. 18, 2013, against Stillman College, and was the first time against a Division I foe since Dec. 27, 2005, when the Tide took down Jackson State, 101-66. The last time Alabama scored 105 points was 10 years ago to the day against Alabama State on Nov. 20, 2005. Moreover, the Tide's 15 threepointers were the most an Alabama team has collected since they hit a school record 19 against East Tennessee State on Dec. 1, 2004.

The Tide made its first seven three-point attempts and used an 18-4 run midway through the first half to take a 29-14 lead.

The Tide led 55-39 at halftime and continued to control the game in the second half, while shooting 54 percent from the field. Alabama finished the game shooting 60 percent from threepoint range and 74 percent from the free throw line.

Riley Norris, Shannon Hale and Justin Coleman each had 18 points to lead the team. Coleman's added eight assists (one turnover), while Dazon Ingram added 10 points, a team-high seven rebounds and five assists. Retin Obasohan had 17 points, while Arthur Edwards added 12.

LOUISI A	NA						93
Player	FG	3FG	FT	R	ТР	A	MIN
Long - F	9-16	3-6	4-10	14	25	0	35
Washington - F	1-1	0-0	0-0	2	2	0	13
Wright - G	4-5	2-2	1-2	2	11	1	19
Register - G	3-12	2-10	0-0	4	8	0	23
Stove - G	2-6	1-3	4-4	2	9	2	23
Walker	0-2	0-0	2-2	2	2	0	9
Wooten	2-4	1-2	4-6	2	9	1	16
Wronkoski	0-1	0-0	0-0	1	0	1	8
Shepherd	5-7	1-1	6-6	3	17	2	22
Hedgeman	2-7	1-3	5-10	8	10	2	25
Williams	0-0	0-0	0-0	0	2	0	7
TEAM				3			
Totals	28-61	11-27	26-40	43	93	9	200

Half (39)	Final
.444 (12-27)	.459
.357 (5-14)	.407
.625 (10-16)	.459

ALABA	MA						<u>105</u>
Player	FG	3FG	FT	R	TP	A	MIN
Taylor - F	4-4	0-0	1-1	0	9	0	19
Hale - F	6-12	5-6	1-2	4	18	1	34
Edwards - G	5-6	2-3	0-0	5	12	2	21
Ingram - G	3-7	0-0	4-6	7	10	5	31
Obasohan - G	5-8	4-5	3-6	1	17	2	23
Norris	4-5	2-2	8-10	4	18	0	19
Kessens	0-0	0-0	2-2	1	2	0	13
Coleman	5-16	2-9	6-6	3	18	8	27
Hall	0-1	0-0	1-2	5	1	1	13
TEAM				2			
Totals	32-59	15-25	26-35	32	105	19	200

Half (55)	Final
.542 (32-59)	.542
.727 (8-11)	.600
.688 (11-16)	.743

GAME 4
ALABAMA No. 23 Xavier

Nov. 26, 2015 • Orlando, Fla. HP Field House • 4,629

45

64

Alabama fell to No. 23 Xavier, 64-45, in the opening round of the AdvoCare Classic on Thanksgiving Day.

The Tide got out to a strong start over the first five minutes, taking a 9-2 lead and holding Xavier to 0-of-5 shooting. Alabama also outrebounded the Musketeers 9-3 during the stretch. The Tide then went cold, shooting just 2-of-10 from the field in the next five minutes as Xavier answered back with their first field goal at the 13:47 mark to spark a 6-0 run and pull within one point.

With 9:52 to play in the first half, Alabama began a five-plus minute scoring drought that saw it turn the ball over six times as Xavier used another 6-0 run to take a 14-13 lead. The Tide finished the half down 27-24.

The two teams combined for 17 turnovers and just 29 percent shooting over the opening 20 minutes. Alabama had 13 fouls to the Musketeers five, which turned into 19 free throws for Xavier compared to Alabama's two.

The Tide cut the lead to two points, 30-28, early in the second half, but the Musketeers would answer. Xavier notched back-to-back threes sparking a 13-0 run over 3:32 to give the Musketeers a 43-28 lead with 13:25 left in the game. Xavier went on to cruise from there and remain undefeated on the year.

Shannon Hale and Justin Coleman led the Tide with 10 points each, while Retin Obasohan, the team's leading scorer entering the game at 14.5 ppg, was held to just two.

ALABAN	MA_						<u>45</u>
Player	FG	3FG	FT	R	ТР	A	MIN
Taylor - F	2-5	0-0	0-1	5	4	0	24
Hale - F	4-10	2-6	0-0	2	10	1	26
Edwards - G	1-6	1-5	0-0	3	3	1	17
Ingram - G	3-7	0-0	0-0	9	9	1	24
Obasohan - G	0-6	0-3	2-2	1	2	1	24
Norris	0-4	0-3	0-0	0	0	0	18
Schaffer	0-0	0-0	0-0	0	0	0	3
Kessens	1-1	0-0	1-2	5	3	0	11
Coleman	3-8	2-7	2-2	3	10	2	21
Austin	2-7	0-4	0-0	1	4	0	15
Clark	0-0	0-0	0-0	0	0	0	1
Hall	1-1	0-0	1-3	2	3	0	16
TEAM				0			
Totals	17-55	5-28	6-10	31	45	6	200
3FG% FT%		.200 (3 .500 (179 600	
XAVIER							64
					_		
Player	FG	3FG	FT	R	ТР	A	MIN
	FG 4-7	3FG 0-0	FT 2-4	R 9	TP 10	A 0	
Reynolds - F							MIN
Reynolds - F Sumner - G	4-7	0-0	2-4	9	10	0	MIN 24
Reynolds - F Sumner - G Bluiett - G	4-7 0-6	0-0	2-4 1-2	9 1	10 1	0	MIN 24 23
Reynolds - F Sumner - G Bluiett - G Abell - G	4-7 0-6 5-10	0-0 0-3 2-5	2-4 1-2 3-5	9 1 5	10 1 15	0 6 2	MIN 24 23 31
Reynolds - F Sumner - G Bluiett - G Abell - G Davis - G	4-7 0-6 5-10 0-5	0-0 0-3 2-5 0-0	2-4 1-2 3-5 1-2	9 1 5 2	10 1 15 1	0 6 2 1	MIN 24 23 31 20
Reynolds - F Sumner - G Bluiett - G Abell - G Davis - G Austin, Jr.	4-7 0-6 5-10 0-5 2-7	0-0 0-3 2-5 0-0 2-6	2-4 1-2 3-5 1-2 0-0	9 1 5 2 6	10 1 15 1 6	0 6 2 1 2	MIN 24 23 31 20 26
Reynolds - F Sumner - G Bluiett - G Abell - G Davis - G Austin, Jr. Farr	4-7 0-6 5-10 0-5 2-7 0-1	0-0 0-3 2-5 0-0 2-6 0-1	2-4 1-2 3-5 1-2 0-0 1-2	9 1 5 2 6 0	10 1 15 1 6 1	0 6 2 1 2 2 2	MIN 24 23 31 20 26 13
Reynolds - F Sumner - G Bluiett - G Abell - G Davis - G Austin, Jr. Farr London	4-7 0-6 5-10 0-5 2-7 0-1 3-4	0-0 0-3 2-5 0-0 2-6 0-1 0-0	2-4 1-2 3-5 1-2 0-0 1-2 0-0	9 1 5 2 6 0 7	10 1 15 1 6 1 6	0 6 2 1 2 2 0	MIN 24 23 31 20 26 13 20
Reynolds - F Sumner - G Bluiett - G Abell - G Davis - G Austin, Jr. Farr London Stainbrook	4-7 0-6 5-10 0-5 2-7 0-1 3-4 2-4	0-0 0-3 2-5 0-0 2-6 0-1 0-0 1-2	2-4 1-2 3-5 1-2 0-0 1-2 0-0 1-2	9 1 5 2 6 0 7 1	10 1 15 1 6 1 6 6	0 6 2 1 2 2 0 0 0	MIN 24 23 31 20 26 13 20 10
Reynolds - F Sumner - G Bluiett - G Abell - G Davis - G Austin, Jr. Farr London Stainbrook Gates	4-7 0-6 5-10 0-5 2-7 0-1 3-4 2-4 0-0	0-0 0-3 2-5 0-0 2-6 0-1 0-0 1-2 0-0	2-4 1-2 3-5 1-2 0-0 1-2 0-0 1-2 0-0	9 1 5 2 6 0 7 1 0	10 1 15 1 6 1 6 6 6 0	0 6 2 1 2 2 0 0 0 0	MIN 24 23 31 20 26 13 20 10 2
Reynolds - F Sumner - G Bluiett - G Abell - G Davis - G Austin, Jr. Farr London Stainbrook Gates O'Mara	4-7 0-6 5-10 0-5 2-7 0-1 3-4 2-4 0-0 0-1	0-0 0-3 2-5 0-0 2-6 0-1 0-0 1-2 0-0 0-1	2-4 1-2 3-5 1-2 0-0 1-2 0-0 1-2 0-0 0-0 0-0 0-0	9 1 5 2 6 0 7 1 0 3	10 1 15 1 6 1 6 6 6 0 0 0	0 6 2 1 2 2 0 0 0 0 0 0	MIN 24 23 31 20 26 13 20 10 2 4
Reynolds - F Sumner - G Bluiett - G Abell - G Davis - G Austin, Jr. Farr London Stainbrook Gates O'Mara Macura	4-7 0-6 5-10 0-5 2-7 0-1 3-4 2-4 0-0 0-1 1-2	0-0 0-3 2-5 0-0 2-6 0-1 0-0 1-2 0-0 0-1 0-0 0-1 0-0	2-4 1-2 3-5 1-2 0-0 1-2 0-0 1-2 0-0 0-0 0-0 0-0 2-4	9 1 5 2 6 0 7 1 0 3 0	10 1 15 1 6 1 6 6 6 0 0 0 4	0 6 2 1 2 2 0 0 0 0 0 0 0 0 0	MIN 24 23 31 20 26 13 20 10 2 4 6
Player Reynolds - F Sumner - G Bluiett - G Abell - G Davis - G Stainbrook Gates O'Mara TEAM Totals	4-7 0-6 5-10 0-5 2-7 0-1 3-4 2-4 0-0 0-1 1-2	0-0 0-3 2-5 0-0 2-6 0-1 0-0 1-2 0-0 0-1 0-0 0-1 0-0	2-4 1-2 3-5 1-2 0-0 1-2 0-0 1-2 0-0 0-0 0-0 0-0 2-4	9 1 5 2 6 0 7 1 0 3 0 5	10 1 15 1 6 1 6 6 6 0 0 0 4	0 6 2 1 2 2 0 0 0 0 0 0 0 0 0	MIN 24 23 31 20 26 13 20 10 2 4 6

INSTAGRAM/TWITTER @ALABAMAMBB

FG% 3FG% FT%

FG% 3FG% FT%

58

55

GAME 5

ALABAMA	
NO. 20 WICHITA STATE	

Nov. 27, 2015 • Orlando, Fla. HP Field House • 4,170

Alabama upset No. 20 Wichita State, 64-60, in the second round of the 2015 AdvoCare Invitational

The win snapped a 21-game losing streak to ranked opponents and was the first win over a ranked opponent at a neutral site since Nov. 29, 2009, when the Tide beat then-No. 15 Michigan.

The game saw eight ties and nine lead changes, and was not decided until the final 10 seconds.

Alabama started off well when it took an early lead, as the Shockers failed to score for four minutes beginning at the 18:49 mark. The Tide finished the half strong by going on a 14-6 run over the last 3:41 to take a 32-30 lead at intermission.

Wichita State put together an 11-5 run to start the second half and took a 41-39 lead at the 16:13 mark. Alabama had three turnovers in 90 seconds during the run. The Tide then went 1-of-7 shooting over the next six minutes to fall behind 48-45. That would be the largest lead by Wichita State, as Alabama responded with a 9-1 run to grab a 52-49 lead. However, the Shockers answered with back-to-back threes for a 55-52 lead at the nine-minute mark.

The Tide would again respond, this time with back-to-back threes from Shannon Hale and Riley Norris to retake the lead, 58-55, and never trailed again.

Hale finished with 20 points on 6-of-10 shooting and 6-of-7 from the free throw line. Norris added 12 and Ingram scored 11. Ingram was the Tide's leading rebounder with eight boards, while Arthur Edwards added five. The Tide finished shooting a season-best 76 percent at the free throw line.

<u>ALABA</u>	MA						<u>64</u>
Player	FG	3FG	FT	R	ТР	А	MIN
Taylor - F	1-1	0-0	1-4	4	3	0	29
Hale - F	6-10	2-4	6-7	3	20	0	28
Edwards - G	0-5	0-2	4-4	5	4	2	23
Ingram - G	2-3	0-0	7-10	8	11	3	32
Obasohan - G	2-5	1-2	2-2	0	7	1	21
Norris	2-5	2-4	4-4	1	12	1	22
Kessens	1-1	0-0	0-0	0	2	0	4
Coleman	1-10	0-7	1-2	4	3	1	24
Austin	0-1	0-1	0-0	0	0	0	6
Hall	1-1	0-0	0-0	1	2	0	11
TEAM				4			
Totals	17-42	5-20	25-33	30	64	8	200
		Half	(32)		F	inal	
FG%		.429 (9	9-21)			405	
3FG%		.222 (250	
FT%		706 (1	2-17)			758	
WICHIT	A ST	ATE					60
Player	FG	3FG	FT	R	ТР	А	MIN
Kelly - F	1-5	1-1	0-0	2	3	0	
Kelly - r					5	0	16
Brown - F	0-4	0-3	2-4	5	2	1	16 16
Brown - F		0-3 0-1	2-4 1-2				
	0-4			5	2	1	16
Brown - F Grady - F	0-4 1-7	0-1	1-2	5 6	2 3	1	16 17
Brown - F Grady - F Wessel - G Baker - G	0-4 1-7 3-4	0-1 3-4	1-2 0-0	5 6 3	2 3 9	1 0 0	16 17 24
Brown - F Grady - F Wessel - G Baker - G Taylor II	0-4 1-7 3-4 4-12	0-1 3-4 3-9	1-2 0-0 4-6	5 6 3 3	2 3 9 15	1 0 0 3	16 17 24 39
Brown - F Grady - F Wessel - G	0-4 1-7 3-4 4-12 4-15	0-1 3-4 3-9 0-6	1-2 0-0 4-6 0-0	5 6 3 3 5	2 3 9 15 8	1 0 0 3 6	16 17 24 39 30
Brown - F Grady - F Wessel - G Baker - G Taylor II Simon	0-4 1-7 3-4 4-12 4-15 0-0	0-1 3-4 3-9 0-6 0-0	1-2 0-0 4-6 0-0 0-0	5 6 3 3 5 0	2 3 9 15 8 0	1 0 3 6 0	16 17 24 39 30 2
Brown - F Grady - F Wessel - G Baker - G Taylor II Simon Wamukota	0-4 1-7 3-4 4-12 4-15 0-0 0-1	0-1 3-4 3-9 0-6 0-0 0-0	1-2 0-0 4-6 0-0 0-0 2-2	5 6 3 3 5 0 7	2 3 9 15 8 0 2	1 0 3 6 0 0	16 17 24 39 30 2 23
Brown - F Grady - F Wessel - G Baker - G Taylor II Simon Wamukota Hamilton	0-4 1-7 3-4 4-12 4-15 0-0 0-1 1-4	0-1 3-4 3-9 0-6 0-0 0-0 0-0 0-2	1-2 0-0 4-6 0-0 0-0 2-2 2-2 2-2	5 6 3 3 5 0 7 0	2 3 9 15 8 0 2 4	1 0 3 6 0 0 0 0	16 17 24 39 30 2 23 9
Brown - F Grady - F Wessel - G Baker - G Taylor II Simon Wamukota Hamilton McDuffie TEAM	0-4 1-7 3-4 4-12 4-15 0-0 0-1 1-4 5-9	0-1 3-4 3-9 0-6 0-0 0-0 0-0 0-2	1-2 0-0 4-6 0-0 2-2 2-2 2-2 1-2	5 6 3 5 0 7 0 7 7	2 3 9 15 8 0 2 4	1 0 3 6 0 0 0 0	16 17 24 39 30 2 23 9
Brown - F Grady - F Wessel - G Baker - G Taylor II Simon Wamukota Hamilton McDuffie	0-4 1-7 3-4 4-12 4-15 0-0 0-1 1-4 5-9	0-1 3-4 3-9 0-6 0-0 0-0 0-0 0-2 3-4	1-2 0-0 4-6 0-0 2-2 2-2 2-2 1-2	5 6 3 5 0 7 0 7 0 7 3	2 3 9 15 8 0 2 4 14	1 0 3 6 0 0 0 0 0	16 17 24 39 30 2 23 9 24
Brown - F Grady - F Wessel - G Baker - G Taylor II Simon Wamukota Hamilton McDuffie TEAM	0-4 1-7 3-4 4-12 4-15 0-0 0-1 1-4 5-9	0-1 3-4 3-9 0-6 0-0 0-0 0-0 0-2 3-4	1-2 0-0 4-6 0-0 2-2 2-2 1-2 1-2 12-18	5 6 3 5 0 7 0 7 0 7 3	2 3 9 15 8 0 2 4 14 60	1 0 3 6 0 0 0 0 0	16 17 24 39 30 2 23 9 24
Brown - F Grady - F Wessel - G Baker - G Taylor II Simon Wamukota Hamilton McDuffie TEAM	0-4 1-7 3-4 4-12 4-15 0-0 0-1 1-4 5-9 19-61	0-1 3-4 3-9 0-6 0-0 0-0 0-2 3-4 10-30 Half 313 (1	1-2 0-0 4-6 0-0 2-2 2-2 1-2 1-2 12-18 (30) 0-32)	5 6 3 5 0 7 0 7 0 7 3	2 3 9 15 8 0 2 4 14 60	1 0 3 6 0 0 0 0 0 0 10	16 17 24 39 30 2 23 9 24
Brown - F Grady - F Wessel - G Baker - G Taylor II Simon Wamukota Hamilton McDuffie TEAM Totals	0-4 1-7 3-4 4-12 4-15 0-0 0-1 1-4 5-9 19-61	0-1 3-4 3-9 0-6 0-0 0-2 3-4 10-30 Half	1-2 0-0 4-6 0-0 2-2 2-2 1-2 1-2 12-18 (30) 0-32) 3-15)	5 6 3 5 0 7 0 7 0 7 3	2 3 9 15 8 0 2 2 4 14 60 F	1 0 3 6 0 0 0 0 0 0 0 0 0 0 0 0 0	16 17 24 39 30 2 23 9 24

GAME 6

64

60

ALABAMA **NO. 17 NOTRE DAME**

> Nov. 29, 2015 • Orlando, Fla. HP Field House • 4.633

The Alabama men's basketball team earned its second upset over a top-25 team in three days, taking down No.17 Notre Dame, 74-73, on Nov. 29 at the AdvoCare Invitational in Orlando, Fla.

Senior guard Retin Obasohan finished with a game-high 19 points, and converted a last-second layup to secure the victory., while junior Shannon Hale also had 19. Graduate transfer Arthur Edwards finished with a career-high 15 points and junior forward Michael Kessens led the team with nine rebounds to go along with eight points off the bench.

Alabama set the tone early as Edwards' sparked an 18-3 run over 5:20 of the first half, including a 13-0 stretch as the Tide took a 21-8 lead. Notre Dame answered with a 7-0 run of its own and managed to close the gap to 43-39 at intermission

The Irish started hot in the second half, using a 10-2 run to take a 49-45 lead with 17:18 to play. From that point on the teams were never separated by more than three points in a game that featured eight ties and nine lead changes.

Notre Dame held a one-point lead, up 73-72, with 28.6 seconds left in the game when forward Zach Auguste, who finished with 16 points, had a chance to pad the Irish's lead at the free throw line. However, he missed both free throw attempts and Alabama called a timeout with 23.5 seconds to play.

The Tide couldn't get anything going out of the timeout, so head coach Avery Johnson called another with 12.6 seconds to play, setting up Obasohan's heroics

ALABA	MA						74
Player	FG	3FG	FT	R	ТР	A	MIN
Taylor - F	1-1	0-0	1-2	5	3	2	19
Hale - F	7-14	3-6	2-3	5	19	0	34
Edwards - G	6-7	3-4	0-0	2	15	0	35
Ingram - G	2-4	0-0	0-0	4	4	2	20
Obasohan - G	8-19	0-4	3-5	3	19	5	38
Norris	0-1	0-0	0-0	0	0	0	7
Kessens	4-5	0-0	0-0	9	8	0	19
Coleman	1-4	0-3	0-0	2	2	2	22
Austin	0-0	0-0	0-0	0	0	0	2
Hall	2-2	0-0	0-0	0	4	0	4
TEAM				4			
Totals	31-57	6-17	6-10	34	74	11	200
FG% 3FG% FT%		Half 545 (1 .444 (.500 (8-33) (4-9)			inal 544 353 500	
NOTRE	ПАМ	IE					73
							10
Player	FG	3FG	FT	R	ТР	A	MIN
Player Beachem - F			FT 1-1	R 4	TP 13	A 0	
	FG	3FG					MIN
Beachem - F	FG 5-9	3FG 2-5	1-1	4	13	0	MIN 35
Beachem - F Auguste - F	FG 5-9 6-14	3FG 2-5 0-0	1-1 4-9	4	13 16	0	MIN 35 39
Beachem - F Auguste - F Colson - F	FG 5-9 6-14 3-7	3FG 2-5 0-0 0-0	1-1 4-9 0-0	4 10 5	13 16 6	0 0 0	MIN 35 39 28
Beachem - F Auguste - F Colson - F Jackson - G	FG 5-9 6-14 3-7 4-13	3FG 2-5 0-0 0-0 2-4	1-1 4-9 0-0 6-7	4 10 5 5	13 16 6 16	0 0 0 6	MIN 35 39 28 40
Beachem - F Auguste - F Colson - F Jackson - G Vasturia - G	FG 5-9 6-14 3-7 4-13 6-10	3FG 2-5 0-0 0-0 2-4 3-3	1-1 4-9 0-0 6-7 3-4	4 10 5 5 5 5	13 16 6 16 18	0 0 6 3	MIN 35 39 28 40 39
Beachem - F Auguste - F Colson - F Jackson - G Vasturia - G Torres	FG 5-9 6-14 3-7 4-13 6-10 0-0	3FG 2-5 0-0 2-4 3-3 0-0	1-1 4-9 0-0 6-7 3-4 0-0	4 10 5 5 5 5 0	13 16 6 16 18 0	0 0 6 3 0	MIN 35 39 28 40 39 2
Beachem - F Auguste - F Colson - F Jackson - G Vasturia - G Torres Ryan	FG 5-9 6-14 3-7 4-13 6-10 0-0 0-2	3FG 2-5 0-0 2-4 3-3 0-0 0-2	1-1 4-9 0-0 6-7 3-4 0-0 2-2	4 10 5 5 5 0 1	13 16 6 16 18 0 2	0 0 6 3 0 2	MIN 35 39 28 40 39 2 11
Beachem - F Auguste - F Colson - F Jackson - G Vasturia - G Torres Ryan Farrell	FG 5-9 6-14 3-7 4-13 6-10 0-0 0-2	3FG 2-5 0-0 2-4 3-3 0-0 0-2 0-2 0-0	1-1 4-9 0-0 6-7 3-4 0-0 2-2	4 10 5 5 5 0 1 0	13 16 6 16 18 0 2	0 0 6 3 0 2	MIN 35 39 28 40 39 2 11

GAME 7	
ALABAMA Southern Mi	99

74

73

Dec. 4, 2015 • Hattiesburg, Miss. Reed Green Coliseum • 3,296

The Alabama men's basketball won its third consecutive game, defeating Southern Miss for its first true road win, 58-55. The Tide used a big 19-4 second half run to hold off the Golden Eagles.

Retin Obasohan led the Tide with a seasonhigh 20 points to go along with five rebounds and three steals.. Arthur Edwards set a career high for the second consecutive game, tallying 17 while going 5-of-8 from behind the arc, to go along with five boards. Shannon Hale finished with nine points but struggled offensively, hitting just 3-of-10 shots from the floor on the night.

Trailing by five points, 39-34, at the 15:29 mark of the second half, the Tide used a 19-4 run over the next 8:03 to build a ten-point lead at 53-43 with 7:09 to play. That run included a 12-0 stretch when Southern Miss failed to score for eight minutes while shooting 0-of-9.

Alabama struggled to put the game away, going on a scoring drought of its own. The Tide failed to score for nearly four minutes after taking a 10-point lead and Southern Miss cut the lead down to three in the final seconds. Dazon Ingram had a chance to seal the win, but missed both his free throws. Southern Miss came down and took two three-pointers, but both were off the mark and Alabama walked away with the three-point win.

Southern Miss outscored the Tide 16-10 over the final 10 minutes of the first half. It looked like Alabama would take a 29-27 lead into the locker room, but USM's Khari Price hit a buzzer-beating shot over three quarters of the court to give the Eagles a 30-29 halftime lead - their first halftime lead this season.

The two teams combined to make 22 threepoint baskets with each shooting 11-of-29.

ALABA	MA						58
Player	FG	3FG	FT	R	ТР	A	MIN
Taylor - F	0-0	0-0	0-0	4	0	0	14
Hale - F	3-10	2-7	1-1	2	9	1	23
Edwards - G	6-9	5-8	0-0	5	17	0	32
Ingram - G	1-1	1-1	2-4	2	5	4	22
Obasohan - G	5-12	3-8	7-8	5	20	2	37
Norris	0-1	0-0	0-1	1	0	1	21
Kessens	0-0	0-0	0-0	1	0	1	24
Coleman	2-6	0-4	3-4	2	7	3	18
Austin	0-1	0-1	0-0	1	0	0	3
Hall	0-0	0-0	0-0	3	0	0	6
TEAM				2			
Totals	17-40	11-29	13-18	28	58	12	200
		Half	(29)		F	inal	
FG%		.360 (9	9-25)			425	
3FG%		.250 (4	4-16)			379	
FT%		1.000	(7-7)			722	
SOUTH	ERN	MIS	23				55
		11/11/2					
Player	FG	3FG	FT	R	ТР	A	MIN
Player Davis III - F				R 8	TP 11	A 3	
	FG	3FG	FT				MIN
Davis III - F	FG 4-9	3FG 3-6	FT 0-0	8	11	3	MIN 32
Davis III - F Campbell - F	FG 4-9 2-6	3FG 3-6 2-5	FT 0-0 0-0	8	11 6	3	MIN 32 26
Davis III - F Campbell - F Jackson - G	FG 4-9 2-6 2-6	3FG 3-6 2-5 1-3	FT 0-0 0-0 0-0	8 2 4	11 6 5	3 2 2	MIN 32 26 29
Davis III - F Campbell - F Jackson - G Price - G	FG 4-9 2-6 2-6 6-12	3FG 3-6 2-5 1-3 3-7	FT 0-0 0-0 0-0 1-2	8 2 4 1	11 6 5 16	3 2 2 2	MIN 32 26 29 31
Davis III - F Campbell - F Jackson - G Price - G Blevins - G	FG 4-9 2-6 2-6 6-12 2-8	3FG 3-6 2-5 1-3 3-7 0-3	FT 0-0 0-0 0-0 1-2 1-2	8 2 4 1 3	11 6 5 16 5	3 2 2 2 1	MIN 32 26 29 31 27
Davis III - F Campbell - F Jackson - G Price - G Blevins - G Watts	FG 4-9 2-6 2-6 6-12 2-8 2-8 2-8	3FG 3-6 2-5 1-3 3-7 0-3 0-2	FT 0-0 0-0 1-2 1-2 0-0	8 2 4 1 3 6	11 6 5 16 5 4	3 2 2 2 1 0	MIN 32 26 29 31 27 18
Davis III - F Campbell - F Jackson - G Price - G Blevins - G Watts Edwards	FG 4-9 2-6 2-6 6-12 2-8 2-8 0-2	3FG 3-6 2-5 1-3 3-7 0-3 0-2 0-0	FT 0-0 0-0 1-2 1-2 0-0 0-0 0-0	8 2 4 1 3 6 0	11 6 5 16 5 4 0	3 2 2 2 1 0 0	MIN 32 26 29 31 27 18 3
Davis III - F Campbell - F Jackson - G Price - G Blevins - G Watts Edwards Thomas III	FG 4-9 2-6 2-6 6-12 2-8 2-8 2-8 0-2 0-1	3FG 3-6 2-5 1-3 3-7 0-3 0-2 0-0 0-0	FT 0-0 0-0 1-2 1-2 0-0 0-0 0-0 0-0	8 2 4 1 3 6 0 2	11 6 5 16 5 4 0 0	3 2 2 1 0 0 2	MIN 32 26 29 31 27 18 3 13
Davis III - F Campbell - F Jackson - G Price - G Blevins - G Watts Edwards Thomas III Ramey	FG 4-9 2-6 2-6 6-12 2-8 2-8 2-8 0-2 0-1 3-6	3FG 3-6 2-5 1-3 3-7 0-3 0-2 0-0 0-0 2-3	FT 0-0 0-0 1-2 1-2 0-0 0-0 0-0 0-0 0-0	8 2 4 1 3 6 0 2 1	11 6 5 16 5 4 0 0 8	3 2 2 2 1 0 0 2 0	MIN 32 26 29 31 27 18 3 13 19
Davis III - F Campbell - F Jackson - G Price - G Blevins - G Watts Edwards Thomas III Ramey Rowe	FG 4-9 2-6 2-6 6-12 2-8 2-8 0-2 0-1 3-6 0-0	3FG 3-6 2-5 1-3 3-7 0-3 0-2 0-0 0-0 2-3	FT 0-0 0-0 1-2 1-2 0-0 0-0 0-0 0-0 0-0	8 2 4 1 3 6 0 2 1 0	11 6 5 16 5 4 0 0 8	3 2 2 2 1 0 0 2 0	MIN 32 26 29 31 27 18 3 13 19

500 (1-2)

FT%

GAME 8	
ALABAMA Clemson	

Dec. 13, 2015 • Greenville, S.C. BSW Arena • 7,412

51

50

Alabama won its third straight one-possession game, defeating Clemson on the road, 51-50. The victory also marked the Tide's fourth consecutive win away from home.

The Tide finished with a season high 44 rebounds, including 21 on the offensive glass, while senior Retin Obasohan set a career-high with 23 points. His previous career high came against Charleston Southern on Dec. 14, 2013.

The Tide trailed 50-49 with under a minute to play when Shannon Hale stole a pass and took it to the rim for what would be the game-winning dunk. Clemson ran the clock down to just under five seconds before shooting for the win. Avry Holmes' shot fell short and Jaron Blossomgame's put back was no good as the ball went out of bounds, giving the Tide possession with three seconds remaining.

Alabama started the first half well, making its first four three-point shots to take a 16-7 lead on the back of a 13-2 run over a 2:43 stretch. Clemson answered with a 6-0 run to cut the Tide's lead to 19-13. Midway through the half, Alabama went on an 11-2 run over four and half minutes to take a 30-19 lead - it's largest of the game - with 5:36 on the clock.

Clemson slowly chipped away at the deficit for the entire second half and pulled to within four, down 45-41, with 10 minutes to play. From that point on the Tide made just one of its 13 field goal attempts, until Hale's heroics.

Alabama, without leading rebounder Dazon Ingram (5.9 rpg), grabbed 44 boards to Clemson's 30, and is now 2-0 when outrebounding their opponent. Justin Coleman, who started in place of Ingram, finished with a career-best five rebounds.

ALABA	AN						51
Player	FG	3FG	FT	R	ТР	А	MIN
Taylor - F	1-6	0-0	0-2	9	2	0	27
Hale - F	5-16	1-4	1-1	7	12	2	30
Edwards - G	1-5	1-4	0-1	6	3	2	32
Coleman - G	1-5	1-5	0-0	5	3	5	30
Obasohan - G	9-16	4-7	1-1	5	23	3	38
Norris	0-4	0-0	0-0	1	0	1	16
Kessens	2-5	0-0	0-0	4	4	1	12
Austin	0-0	0-0	0-0	0	0	0	8
Hall	2-4	0-0	0-0	2	4	0	7
TEAM				5			
Totals	21-61	7-20	2-5	44	51	14	200
FG% 3FG%		Half 400 (1 .500 (6	4-35) 5-12)			inal 344 350	
FT%		.000 (0-2)			400	
<u>CLEMS(</u>	DN				_		50
Player	FG	3FG	FT	R	TP	A	MIN
Blossomgame -		0-1	4-6	7	8	0	37
Grantham - F	3-6	2-3	0-0	1	8	2	32
Djitte - C	1-2	0-0	0-0	4	2	2	14
Holmes -G	3-6	2-4	3-3	4	11	2	26
Roper - G	2-11	0-2	2-2	2	6	5	28
Robertin	0-0	0-0	0-0	0	0	0	2
DeVoe	0-5	0-3	0-0	3	0	1	23
Hudson	0-2	0-1	0-0	1	0	0	10
Smith	0-0	0-0	0-0	0	0	0	4
Nnoko	7-9	0-0	1-3	6	15	0	24
TEAM				2			
Totals	18-48	4-14	10-14	30	50	12	200
FG%		Half	(26)		F	inal	

www.RollTide.com

.875 (7-8)

.667

FT%

FT%

.857 (6-7)

714

59

67

GAME 9

WINTHROP ALABAMA

Dec. 16, 2015 • Tuscaloosa, Ala. Coleman Coliseum • 10,005

Alabama returned home with a 72-60 victory over Winthrop. Alabama had four players score in double-figures, led by Jimmie Taylor who recorded the team's first double-double with 14 points and a game-high 11 rebounds in the victory. Justin Coleman also had a solid outing as he matched his season high with 18 points to go along with a game-high five assists.

Alabama and Winthrop remained close until late in a first half that featured seven ties and six lead changes. However, the Tide ended the final 2:39 on a 7-0 run and closed the half making four of its last five field goal attempts to take 32-27 lead into the locker room.

The Tide kept its momentum rolling after the break. Alabama began the second half by outscoring the Eagles, 19-4, to seize control of the contest. In all, Alabama's 26-4 from the end of the first half to the beginning of the second half, spanned 8:42 and gave the Tide a commanding 51-31 lead. The Tide started the second half 8-of-11 from the field while holding Winthrop to just 2-of-11 shooting.

Winthrop used two 7-0 runs to trim the Tide's lead, but never closer than the 12-point final margin.

Alabama won the rebounding battle, 40-30, and dominated, which marked the second consecutive game the Tide had 40 or more rebounds. Alabama also dominated in the paint with 42 points, compared to just 22 for the Eagles.

Senior guard Retin Obasohan finished with 12 points and Arthur Edwards scored 11 points and six rebounds. Brandon Austin finished with a season-high seven points, while Riley Norris grabbed a season-high seven rebounds.

WINTHE	<u>ROP</u>						60
Player	FG	3FG	FT	R	TP	А	MIN
Perkins - F	1-4	1-4	0-0	0	3	0	16
Cooks - F	4-15	0-5	5-8	6	13	1	34
Price - C	1-4	0-0	0-0	6	2	0	13
Johnson - G	9-14	1-5	6-6	3	25	1	37
Gavin - G	1-5	0-2	0-0	1	2	2	39
Broman	1-5	1-5	0-0	0	3	1	21
Pickett	1-1	1-1	0-0	1	3	0	7
Scott	2-5	1-3	0-0	7	5	1	15
Davenport	1-3	0-1	2-3	5	4	0	18
TEAM				1			
Totals	21-56	5-26	13-17	30	60	6	200
FG% 3FG% FT%		Half .364 (8 .125 (833 (1	8-22) 1-8)			inal 375 192 765	
3FG%		.364 (8 .125 (8-22) 1-8)			375 192	72
3FG% FT%		.364 (8 .125 (8-22) 1-8)	R		375 192	72
3FG% FT% ALABAI	MA	.364 (8 .125 (833 (1	8-22) 1-8) 0-12)	R 4		375 192 765	
3FG% FT% ALABAI Player	MA FG	.364 (8 .125 (833 (1 <u>3FG</u>	8-22) 1-8) 0-12) FT		TP	375 192 765 <u>A</u>	MIN
3FG% FT% ALABAI Player Kessens - F	FG 2-5	.364 (8 .125 (833 (1 <u>3FG</u> 0-0	8-22) 1-8) 0-12) FT 0-0	4		375 192 765 <u>A</u> 2	MIN 25
3FG% FT% ALABAI Player Kessens - F Taylor - F	FG 2-5 5-6	.364 (4 .125 (833 (1 <u>3FG</u> 0-0 0-0	8-22) 1-8) 0-12) FT 0-0 4-8	4	TP 4 14	375 192 765 <u>A</u> 2 1	MIN 25 30
3FG% FT% ALABAI Player Kessens - F Taylor - F Edwards - G	FG 2-5 5-6 5-9	.364 (8 .125 (833 (1 <u>3FG</u> 0-0 0-0 1-4	8-22) 1-8) 0-12) FT 0-0 4-8 0-0	4 11 6	TP 4 14 11	375 192 765 <u>A</u> 2 1 2	MIN 25 30 30
3FG% FT% ALABAN Player Kessens - F Taylor - F Edwards - G Coleman - G	FG 2-5 5-6 5-9 5-11	.364 (\$.125 (833 (1 3FG 0-0 0-0 1-4 3-5	8-22) 1-8) 0-12) FT 0-0 4-8 0-0 5-5	4 11 6 3	TP 4 14 11 18	375 192 765 <u>A</u> 2 1 2 5	MIN 25 30 30 36
SFG% FT% ALABAN Player Kessens - F Taylor - F Edwards - G Coleman - G Obasohan - G	FG 2-5 5-6 5-9 5-11 6-13	.364 (\$.125 (833 (1 <u>3FG</u> 0-0 0-0 1-4 3-5 0-2	8-22) 1-8) 0-12) FT 0-0 4-8 0-0 5-5 0-2	4 11 6 3 5	TP 4 14 11 18 12	375 192 765 <u>A</u> 2 1 2 5 2	MIN 25 30 30 36 26

GAME 10

60	(RV) OREGON
72	ALABAMA

Dec. 21, 2015 • Birmingham, Ala. Legacy Arena • 14,508

Alabama lost to Oregon at Birmingham's Legacy Arena in the Vulcan Classic, 72-68. Sophomore Justin Coleman set a career high with 24 points, but the Tide let a 12-point halftime lead slip away in the second half.

Alabama had a chance to win in the final seconds. Down 68-65, sophomore Riley Norris attempted a three-point shot with 19 seconds left that fell short. The Tide immediately fouled the Ducks. Arthur Edwards sank a three-point shot with six seconds left to pull within two, but the Tide was forced to foul, sending Oregon back to the line to secure the four-point victory.

The Tide started hot, shooting 63 percent from beyond the arc in the first half. Coleman scored 12 unanswered points by himself to give Alabama a 17-8 lead with 11:14 left in the first half. With 10:28 left before the break, Alabama used a 15-6 run to take a 32-20 lead, it's largest of the game. The Tide would take a 38-26 lead into the locker room

Oregon came out of the break strong, using a 21-6 run to take a 47-44 lead with 13:53 to play. Neither team took more than a six-point lead for the rest of the game. Coleman tied the game at 60 with back-to-back three-pointers with 5:42 left in the game. Norris would later tie it 65-65 with 2:22 to play but the Tide never regained the lead.

The Ducks forced 14 turnovers for 22 points and stole the ball nine times. Alabama lost the rebounding battle 35-30.

Coleman led the Tide in scoring while making a career-high seven field goals and matching his high with six free throws. Norris and Edwards each finished with 12 points. Jimmie Taylor and Norris led the team with five rebounds each.

OREGO	N						72
Player	FG	3FG	FT	R	ТР	А	MIN
Bell - F	7-11	0-0	1-2	5	15	2	30
Cook - F	4-7	1-2	0-0	9	9	0	28
Brooks - F	9-15	1-3	4-6	4	23	5	40
Benson - G	0-4	0-2	0-0	2	0	3	22
Dorsey - G	2-9	2-3	4-4	5	10	5	28
Benjamin	0-4	0-2	4-4	3	4	0	23
Small	0-0	0-0	0-0	0	0	0	3
Boucher	3-8	2-4	3-4	7	11	1	26
TEAM				0			
Totals	25-58	6-16	16-20	35	72	16	200
FG%		Half .321 (9	9-28)			inal 431	
3FG% FT%		.143 (.875 (375 800	
		.075 (7-0)			800	co
ALABA				R			68
ALABA Player	MA FG	3FG 0-0	FT 0-0	<u>R</u> 3	<u>TP</u> 2	A 0	68 MIN 17
ALABA	FG	3FG	FT		TP	A	MIN
ALABA Player Kessens - F	FG 1-2	3FG 0-0	FT 0-0	3	<u>TP</u> 2	A 0	MIN 17
ALABA Player Kessens - F Taylor - F	FG 1-2 3-3	3FG 0-0 0-0	FT 0-0 1-4	3	TP 2 7	A 0 0	MIN 17 29
ALABA Player Kessens - F Taylor - F Edwards - G	FG 1-2 3-3 4-6	3FG 0-0 0-0 3-4	FT 0-0 1-4 1-3	3 5 4	TP 2 7 12	A 0 2	MIN 17 29 28
ALABA Player Kessens - F Taylor - F Edwards - G Coleman - G	FG 1-2 3-3 4-6 7-16	3FG 0-0 0-0 3-4 4-7	FT 0-0 1-4 1-3 6-6	3 5 4 3	TP 2 7 12 24	A 0 2 6	MIN 17 29 28 36
ALABA Player Kessens - F Taylor - F Edwards - G Coleman - G Obasohan - G	FG 1-2 3-3 4-6 7-16 1-9	3FG 0-0 0-0 3-4 4-7 0-4	FT 0-0 1-4 1-3 6-6 3-5	3 5 4 3 1	TP 2 7 12 24 5	A 0 0 2 6 3	MIN 17 29 28 36 36
ALABA Player Kessens - F Taylor - F Edwards - G Coleman - G Obasohan - G Norris	FG 1-2 3-3 4-6 7-16 1-9 4-9	3FG 0-0 0-0 3-4 4-7 0-4 2-5	FT 0-0 1-4 1-3 6-6 3-5 2-2	3 5 4 3 1 5	TP 2 7 12 24 5 12	A 0 2 6 3 1	MIN 17 29 28 36 36 28
ALABA Player Kessens - F Taylor - F Edwards - G Coleman - G Obasohan - G Norris Austin	FG 1-2 3-3 4-6 7-16 1-9 4-9 1-2	3FG 0-0 0-0 3-4 4-7 0-4 2-5 0-1	FT 0-0 1-4 1-3 6-6 3-5 2-2 0-0	3 5 4 3 1 5 3	TP 2 7 12 24 5 12 2	A 0 2 6 3 1 0	MIN 17 29 28 36 36 36 28 15
ALABA Player Kessens - F Taylor - F Edwards - G Coleman - G Obasohan - G Norris Austin Hall	FG 1-2 3-3 4-6 7-16 1-9 4-9 1-2	3FG 0-0 0-0 3-4 4-7 0-4 2-5 0-1	FT 0-0 1-4 1-3 6-6 3-5 2-2 0-0	3 5 4 3 1 5 3 2	TP 2 7 12 24 5 12 2	A 0 2 6 3 1 0	MIN 17 29 28 36 36 36 28 15
ALABA Player Kessens - F Taylor - F Edwards - G Obasohan - G Obasohan - G Norris Austin Hall TEAM	FG 1-2 3-3 4-6 7-16 1-9 4-9 1-2 2-2 2-2 23-49	3FG 0-0 3-4 4-7 0-4 2-5 0-1 0-0	FT 0-0 1-4 1-3 6-6 3-5 2-2 0-0 0-0 13-20 (38) 4-25)	3 5 4 3 1 5 3 2 4	TP 2 7 12 24 5 12 2 4 4 68	A 0 2 6 3 1 0 0	MIN 17 29 28 36 36 28 15 11

GAME 11

72

68

JACKSONVILLE STATE ALABAMA

Dec. 29, 2015 • Tuscaloosa, Ala. Coleman Coliseum • 11,417

Alabama' won in overtime against Jacksonville State, 67-59. The Tide, which held a doublefigure lead in the second half, used a 10-0 run in overtime to take control of the game.

Arthur Edwards led Alabama with 16 points to go along with five rebounds and three assists, while Riley Norris scored 10 points and grabbed a game-high 11 rebounds for his second career double-double. Jimmie Taylor added 13 points and six rebounds while blocking a season-high five shots.

After starting the second half 6-of-10 from the field and take a 46-33 lead with 11:13 remaining in regulation, Alabama went cold, missing its final 11 attempts and allowing the Gamecocks to pull back to a 55-55 tie. The Tide had a chance to win in the final seconds, but senior guard Retin Obasohan missed both potential game-winning free throw chances with 2.3 seconds left on the clock.

After allowing an early bucket in overtime, Alabama scored 10 unanswered points while going a perfect 8-of-8 from the free throw line after making just 20-of-35 in regulation. The Gamecocks would not score again until there were 29 seconds remaining.

The first half featured seven lead changes and two ties before Jacksonville State took a 29-27 lead to the locker room. Alabama shot 43 percent and was outrebounded 20-13. The Tide staved in the game by forcing eight Gamecock turnovers in the first frame alone.

Alabama started the second half with a 19-4 run over the first 8.47 to take a 46-33 lead, its largest of the game, and seemed on its way to a victory. However, the Gamecocks immediately answered with a 13-3 run of their own to trim the lead to 49-46 with 2:14 left to play. Jacksonville State continued to claw its way back with a pair of threes in the final minute to tie the game at 55-55.

JACKSO	NVI	LLE	STA	TE	_		59
Player	FG	3FG	FT	R	ТР	A	MIN
Hamilton - F	6-10	2-3	2-2	4	16	1	34
Watson - F	5-14	1-4	0-0	5	11	0	32
Tucker - G	3-9	3-7	1-2	1	10	2	26
Townser - G	5-15	1-5	3-4	5	14	6	41
Drumwright - (G 0-6	0-0	0-0	6	0	0	35
Bogan	1-1	1-1	0-0	0	3	1	12
Laing	0-0	0-0	0-0	1	0	0	0
Ba	0-1	0-0	0-0	1	0	0	3
Cunningham	1-3	0-0	0-0	6	2	0	25
Statam	1-5	1-2	0-0	4	3	0	17
TEAM				8			
Totals	22-64	9-22	6-8	41	59	10	225
FG% 3FG% FT%		Half 355 (1 .385 (1 1.000	1-31) 5-13)			inal 344 409 750	
ALABAI		1.000	(2-2)			/ 50	67
Player	FG	3FG	FT	R	TP	Α	MIN
Kessens - F	2-3	1-2	4-4	5	9	1	23
Taylor - F	4-4	0-0	5-10	6	13	0	35
Edwards - G	5-11	2-7	4-4	5	16	3	37
Coleman - G	0-6	0-5	6-6	0	6	3	36
Obasohan - G	1-6	0-2	6-12	5	8	3	37
Norris	3-10	1-4	3-7	11	10	0	41
Austin	1-5	1-4	0-0	1	3	0	10
Hall	1-1	0-0	0-0	4	2	0	6
TEAM				0			
Totals	17-46	5-24	28-43	37	67	10	225
FG% 3FG%		Half .429 (9	9-21)			inal 370 208	
FT%		.556 (5-9)			651	

GAME 12

NORFOLK STATE ALABAMA

Jan. 2. 2016 • Tuscaloosa, Ala. Coleman Coliseum • 10,884

49

68

Alabama started the new year with a 68-49 win over Norfolk State at Coleman Coliseum in its final non-conference game of the regular season. The Crimson Tide held the Spartans to just 25 percent shooting over the second half to take control of the game.

Retin Obasohan matched his career high, going for a game-high 23 points on 9-of-12 shooting from the floor and 3-of-6 from beyond the arc. The Antwerp, Belgium, native had a season-high four steals as he recorded third 20-point game of the season. Arthur Edwards matched his career high with five three-point baskets to add 15 points, while Riley Norris came off the bench to record 10 points and eight boards.

Alabama put together an 8-0 run early in the game to take a 14-8 lead with 12:18 remaining before the break. Alabama used hot shooting throughout the opening stanza to take a 33-28 edge at halftime as six of the Tide's 10 made field goals were from beyond the arc (6-of-14). Obasohan scored 14 points in the opening 20 minutes, while junior forward Michael Kessens pulled down eight of his game-high nine rebounds.

Alabama outscored Norfolk State 15-5 to start the second half, taking a 15-point lead at 48-23. Just over a minute later Alabama started a 16-3 run that would last seven-plus minutes and push the score to 64-38. The Tide cruised from there, capturing its 15th consecutive non-conference home victory at Coleman Coliseum.

The Tide's defense stepped up after the break. Obasohan recorded all four of his steals in the second half and the team forced eight turnovers overall. The game marks the first time the Tide has held a team to under 50 points since Feb. 4, 2015, when Alabama defeated Missouri 62-49.

49									
MIN									
30									
18									
34									
29									
25									
11									
24									
14									
9									
2									
4									
200									
Half (28) Final .462 (12-26) .352									
.402 (12-26) .552 .222 (2-9) .273									
68									
68									
MIN									
MIN 18									
MIN 18 21									
MIN 18 21 29									
MIN 18 21 29 31									
MIN 18 21 29 31 30									
MIN 18 21 29 31 30 28									
MIN 18 21 29 31 30 28 2									
MIN 18 21 29 31 30 28 2 14									
MIN 18 21 29 31 30 28 2 14 8									
MIN 18 21 29 31 30 28 2 14 8 2									
MIN 18 21 29 31 30 28 2 14 8 2									
MIN 18 21 29 31 30 28 2 14 8 2 17									
MIN 18 21 29 31 30 28 2 14 8 2 17									
MIN 18 21 29 31 30 28 2 14 8 2 17									

www.RollTide.com

Half (32)

.481 (13-27)

.250 (2-8)

.667 (4-6)

0-0 0-0 0-0

1-1 0-0 0-0

0 0

2 2 0

200

Final

.519

.333

.647

28-54 5-15 11-17 40 72 12

Clark

Hall

TEAM Totals

FG%

3FG%

FT%

50

73

GAME 13

ALABAMA OLE MISS

Jan. 7, 2016 • Oxford, Miss. The Pavilion at Ole Miss • 9,500

Alabama began conference play with a loss at Ole Miss (11-3, 1-1 SEC). The Crimson Tide controlled the first half but let the game get away in the second thanks to being outscored 42-26 after the break.

The Rebels, opening their new facility The Pavilion, took an early 25-15 lead on the back of a 7-0 run and 6-of-8 free throw shooting. Alabama (9-4, 0-1 SEC) responded with a 25-7 run over the last 8:36 of the first half to take a 40-32 lead. Senior guard Retin Obasohan and graduate transfer Arthur Edwards each scored 14 points in the opening frame. The Tide defense held Ole Miss to just 33 percent shooting and recorded five steals.

Alabama came out cold in the second half and allowed the Rebels to tie the game at 44 with a 12-4 run over the first six minutes. Ole Miss would spark an 11-0 run a few minutes later to take a 59-52 advantage with 6:55 to play. The Tide stayed close and pulled within two points, down 65-63 with 2:59 on the clock, but a 6-0 run from the Rebels would see Alabama fall eight points back with just 1:26 left.

The Tide defense finished with 10 steals and seven blocks, but got into foul trouble early. Four players were each charged with four fouls and Donta Hall fouled out. Hall had four blocks.

Alabama made nine three-pointers as Edwards matched his career high with five. Edwards joined Obasohan in matching their career highs in scoring. Obasohan put up 23 points to lead Alabama and Edwards added 17. Michael Kessens, who led the team with seven rebounds, scored 10 points.

ALABA	MA						66		
Player	FG	3FG	FT	R	ТР	A	MIN		
Kessens - F	3-5	0-0	4-6	7	10	1	26		
Taylor - F	1-4	0-0	0-1	2	2	0	13		
Edwards - G	6-8	5-6	0-0	4	17	2	35		
Coleman - G	3-9	2-7	0-0	1	8	2	37		
Obasohan - G	8-17	1-6	6-7	6	23	4	39		
Norris	0-2	0-2	2-2	4	2	1	27		
Hale	1-4	1-4	1-2	2	4	0	15		
Hall	0-0	0-0	0-0	2	0	0	8		
TEAM				2					
Totals	22-49	9-25	13-18	30	66	10	200		
		Half (40) Final							
FG%		500 (1				449			
3FG%		.538 (1				360			
FT%		.636 (1	7-11)			722			

OLE MI	SS						74
Player	FG	3FG	FT	R	ТР	A	MIN
Saiz - F	8-13	0-0	5-6	16	21	0	38
Gielo - F	4-12	2-5	2-3	1	12	4	36
Newby - G	1-4	0-1	1-4	3	3	4	31
Brooks - G	4-8	0-2	2-2	4	10	1	32
Moody - G	3-9	2-5	13-16	2	21	2	37
Hymon	1-3	0-0	0-0	1	2	1	4
Perez	1-3	0-2	1-2	4	3	2	18
Fitzpatrick-Do	rsey 1-3	0-0	0-0	2	2	0	4
TEAM				4			
Totals	23-55	4-15	24-33	37	74	14	200
FG% 3FG%		Half .333 (9	9-27)			inal 418 267	
FT%		647 (1	· · ·			727	

GAME 14

66

74

NO. 9 KENTUCKY
ALABAMA

Jan. 9, 2016 • Tuscaloosa, Ala. Coleman Coliseum • 15,383

Alabama suffered its first true home loss of the season, dropping a 77-61 decision against No. 9/8 Kentucky.

Kentucky shot 68 percent over the second half any attempt at an Alabama comeback. The Tide closed to within four points early in the second period, but the Tide made two of its last 11 shot attempts as the Wildcats pulled away.

The game was played in front of a sellout crowd of 15,383 fans - the Tide's first packed house of the year.

UK led by as many as 16 points in the first half, but the Tide finished on a 6-0 run and headed to the locker room down 38-28. Alabama stayed hot out of the break to extend the run to 14-4 and make the score 42-36 with 16:43 to play. Alabama was able to cut the lead down four points, 46-42, after a follow-up dunk by Jimmie Taylor, but Kentucky began a 12-2 run that lasted just over five minutes and put the game out of reach.

Alabama sunk seven three-pointers and blocked seven shots for the second game in a row. The Tide was 18-of-27 from the free throw line, but lost the rebounding battle 43-25. Kentucky also outscored Alabama 34-20 in the paint.

Senior Retin Obasohan finished with 21 points to mark his third straight game with more than 20 points. It was also the fifth 20-point game on the season for Obasohan, who hit 3-of-4 three pointers. Senior guard Arthur Edwards scored 11, while sophomore Riley Norris added 10. Junior Jimmie Taylor and freshman Donta Hall each led the Tide with six rebounds and Taylor blocked a game-high four shots.

KENTUG	CKY						77
Player	FG	3FG	FT	R	ТР	A	MIN
Lee - F	4-5	0-0	0-5	11	8	0	24
Poythress - F	8-10	0-1	9-11	7	25	0	34
Ulis - G	2-7	0-1	4-6	5	8	8	39
Briscoe - G	6-10	0-1	0-2	5	12	4	36
Murray - G	7-13	1-4	6-6	5	21	0	31
Labissiere	0-1	0-0	0-0	1	0	0	4
Matthews	0-1	0-0	0-0	0	0	0	3
Mulder	1-4	1-2	0-0	4	3	0	11
Floreal	0-0	0-0	0-0	0	0	0	1
Willis	0-0	0-0	0-0	2	0	0	17
TEAM				3			
Totals	28-51	2-9	19-30	43	77	12	200
3FG% FT% ALABAI		.286 (769 (1				222 633	67
Plaver	FG	3FG	FT	R	TP	A	MIN
Kessens - F	0-1	0-1	0-0	0	0	0	7
Taylor - F	2-3	0-0	0-2	6	4	0	20
Edwards - G	3-9	2-6	3-5	3	11	0	25
Coleman - G	1-6	1-4	0-0	0	3	2	25
Obasohan - G	6-14	3-4	6-8	2	21	1	36
Norris	3-5	0-1	4-4	3	10	2	27
Scaffer	1-1	1-1	0-0	0	3	0	2
Hale	1-9	0-6	4-6	2	6	0	26
Austin	0-2	0-1	0-0	1	0	0	15
					3	0	
Hall	1-2	0-0	1-2	6	3	0	17
<u>Hall</u> TEAM	1-2	0-0	1-2	2	3	0	17

Half (28)

391 (9-23)

.273 (3-11)

.538 (7-13)

FG%

3FG%

FT%

Final

.346

.292

.667

GAME 15

77

61

NO. 19 SOUTH CAROLINA Alabama

Jan. 13, 2016 • Tuscaloosa, Ala. Coleman Coliseum • 12,443

Riley Norris scored a career-high 27 points and tied a school record with eight three-pointers to lead the Alabama past No. 19/15 South Carolina, 73-50, in Coleman Coliseum. The Tide handed the previously undefeated Gamecocks their first loss of the year as Crimson Tide captured its third victory over a top-25 team this season.

Making his first start this year, Norris hit 8-of-11 treys on the night. He became the sixth different player in program history to reach the milestone and the first since Mykal Riley accomplished the feat on March 16, 2008.

Furthermore, in addition to Johnson securing his first Southeastern Conference win on Wednesday night, the Tide also captured its first home win over a ranked team since defeating then-No. 12 Kentucky, 68-66, on Jan. 18, 2011.

Alabama got off to a hot start with a 19-4 run over the first 8:21 that saw Norris sink four three-pointers on his way to 18 first half points. The Albertville, Ala., native hit all five of his threepointers in the opening stanza to help the Tide take a 35-22 lead to the locker room.

South Carolina would fail to score over the first eight minutes of the second half, as Alabama used a 13-0 run to build a 26-point lead at 48-22 with 14:07 left. Alabama would take its largest lead of the game moments late on a Norris three-pointer to put them up by 27.

Alabama made 13 three-pointers and won the rebounding battle 38-30 to improve to 5-0 this season when outrebounding the opposition.

In addition to his scoring output, Norris led the team with seven rebounds to go along hitting 9-of-16 shots from the field. Justin Coleman scored 14 points, five rebounds and had a game-high six assists, while Shannon Hale added eight points off the bench.

SOUTH O	CAR	OLI	NA				50
Player	FG	3FG	FT	R	ТР	А	MIN
Chatkevicius - F	3-7	0-2	0-0	3	6	0	18
Carrera - F	5-10	2-5	2-2	10	14	1	32
Kacinas - F	2-8	0-2	2-4	5	6	1	31
Thornwell - G	1-6	0-3	0-0	2	2	0	31
Dozier - G	0-5	0-1	0-0	1	0	0	15
Stroman	0-2	0-0	0-0	1	0	0	16
Doby	2-2	0-0	0-0	0	4	0	4
Gregory	3-3	1-1	1-3	0	8	1	9
Notice	2-8	0-4	3-3	1	7	3	22
McKie	0-0	0-0	0-0	1	0	3	9
Ragin	0-0	0-0	0-0	0	0	0	2
Cobb	1-2	0-0	0-0	2	2	0	3
Silva	0-0	0-0	1-5	2	1	0	8
TEAM				5			
Totals	19-53	3-18	9-17	33	50	9	200
		Half	(22)		F	inal	
FG%		.308 (8			-	358	
3FG%		.100 (1				167	
FT%		.500 (5	5-10)			529	
<u>Alaban</u>	I A						73
Player	FG		FT		TP	Α	
	ru	3FG	T1	R	11	- 11	MIN
Norris - F	9-16	3FG 8-11	1-2	<u>к</u> 7	27	1	MIN 31
Norris - F Kessens - F							
	9-16	8-11	1-2	7	27	1	31
Kessens - F	9-16 3-7	8-11 0-0	1-2 0-0	7 3	27 6	1	31 23
Kessens - F Taylor - F	9-16 3-7 2-3	8-11 0-0 0-0	1-2 0-0 1-4	7 3 35	27 6 5	1 1 1	31 23 20
<u>Kessens - F</u> <u>Taylor - F</u> Edwards - G	9-16 3-7 2-3 1-5	8-11 0-0 0-0 1-4	1-2 0-0 1-4 0-0	7 3 35 5	27 6 5 3	1 1 1 4	31 23 20 24
<u>Kessens - F</u> <u>Taylor - F</u> <u>Edwards - G</u> Obasohan - G	9-16 3-7 2-3 1-5 1-5	8-11 0-0 0-0 1-4 0-2	1-2 0-0 1-4 0-0 2-4	7 3 35 5 6	27 6 5 3 4	1 1 4 2	31 23 20 24 31
Kessens - F Taylor - F Edwards - G Obasohan - G Schaffer	9-16 3-7 2-3 1-5 1-5 1-1	8-11 0-0 0-0 1-4 0-2 1-1	1-2 0-0 1-4 0-0 2-4 0-2	7 3 35 5 6 0	27 6 5 3 4 3	1 1 4 2 0	31 23 20 24 31 3
Kessens - F Taylor - F Edwards - G Obasohan - G Schaffer Coleman	9-16 3-7 2-3 1-5 1-5 1-1 4-8	8-11 0-0 0-0 1-4 0-2 1-1 1-5	1-2 0-0 1-4 0-0 2-4 0-2 5-5	7 3 35 5 6 0 5	27 6 5 3 4 3 14	1 1 4 2 0 6	31 23 20 24 31 3 24
Kessens - F Taylor - F Edwards - G Obasohan - G Schaffer Coleman Hale	9-16 3-7 2-3 1-5 1-5 1-1 4-8 2-4	8-11 0-0 1-4 0-2 1-1 1-5 2-4	1-2 0-0 1-4 0-0 2-4 0-2 5-5 2-2	7 3 35 5 6 0 5 1	27 6 5 3 4 3 14 8	1 1 4 2 0 6 0	31 23 20 24 31 3 24 24 24
Kessens - F Taylor - F Edwards - G Obasohan - G Schaffer Coleman Hale Austin	9-16 3-7 2-3 1-5 1-5 1-1 4-8 2-4 0-1	8-11 0-0 0-0 1-4 0-2 1-1 1-5 2-4 0-1	1-2 0-0 1-4 0-0 2-4 0-2 5-5 2-2 0-0	7 3 35 5 6 0 5 1 0	27 6 5 3 4 3 14 8 0	1 1 4 2 0 6 0 1	31 23 20 24 31 3 24 24 24 7
Kessens - F Taylor - F Edwards - G Obasohan - G Schaffer Coleman Hale Austin Clark	9-16 3-7 2-3 1-5 1-5 1-1 4-8 2-4 0-1 0-0	8-11 0-0 1-4 0-2 1-1 1-5 2-4 0-1 0-0	1-2 0-0 1-4 0-0 2-4 0-2 5-5 2-2 0-0 0-0	7 3 5 6 0 5 1 0 0 0	27 6 5 3 4 3 14 8 0 0	1 1 4 2 0 6 0 1 0	31 23 20 24 31 3 24 24 24 7 2
Kessens - F Taylor - F Edwards - G Obasohan - G Schaffer Coleman Hale Austin Clark Hall	9-16 3-7 2-3 1-5 1-5 1-1 4-8 2-4 0-1 0-0 1-1	8-11 0-0 1-4 0-2 1-1 1-5 2-4 0-1 0-0 0-0 0-0 13-28	1-2 0-0 1-4 0-0 2-4 0-2 5-5 2-2 0-0 0-0 1-2 12-21	7 3 5 6 0 5 1 0 0 3	27 6 5 3 4 3 14 8 0 0 3 73	1 1 4 2 0 6 0 1 1 0 0 1 6 1 6	31 23 20 24 31 3 24 24 24 7 2
Kessens - F Taylor - F Edwards - G Obasohan - G Schaffer Coleman Hale Austin Clark Hall TEAM Totals	9-16 3-7 2-3 1-5 1-5 1-1 4-8 2-4 0-1 0-0 1-1 24-51	8-11 0-0 1-4 0-2 1-1 1-5 2-4 0-1 0-0 0-0 13-28 Half	1-2 0-0 1-4 0-0 2-4 0-2 5-5 2-2 0-0 0-0 1-2 12-21 (35)	7 3 5 6 0 5 1 0 0 3 5	27 6 5 3 4 3 14 8 0 0 3 3 73	1 1 4 2 0 6 0 1 0 0 0 0 0 1 6 16 inal	31 23 20 24 31 3 24 24 24 7 2 2 11
Kessens - F Taylor - F Edwards - G Obasohan - G Schaffer Coleman Hale Austin Clark Hall TEAM Totals FG%	9-16 3-7 2-3 1-5 1-5 1-1 4-8 2-4 0-1 0-0 1-1 24-51	8-11 0-0 1-4 0-2 1-1 1-5 2-4 0-1 0-0 0-0 13-28 Half 481 (1	1-2 0-0 1-4 0-0 2-4 0-2 5-5 2-2 0-0 0-0 1-2 12-21 (35) 3-27)	7 3 5 6 0 5 1 0 0 3 5	27 6 5 3 4 4 3 14 8 0 0 0 3 3 73 F	1 1 4 2 0 6 0 1 0 0 0 0 0 1 6 0 0 0 1 6 1 6 1 0 0 0 1 1 0 0 0 1 1 4 4 1 1 1 1 1 1 1	31 23 20 24 31 3 24 24 24 7 2 2 11
Kessens - F Taylor - F Edwards - G Obasohan - G Schaffer Coleman Hale Austin Clark Hall TEAM Totals	9-16 3-7 2-3 1-5 1-5 1-1 4-8 2-4 0-1 0-0 1-1 24-51	8-11 0-0 1-4 0-2 1-1 1-5 2-4 0-1 0-0 0-0 13-28 Half	1-2 0-0 1-4 0-0 2-4 0-2 5-5 2-2 0-0 0-0 1-2 12-21 (35) 3-27) 7-15)	7 3 5 6 0 5 1 0 0 3 5	27 6 5 3 4 4 3 14 8 0 0 0 3 3 73 F	1 1 4 2 0 6 0 1 0 0 0 0 0 1 6 16 inal	31 23 20 24 31 3 24 24 24 7 2 2 11

GAME 16 Alabama Vanderbilt

Jan. 16, 2016 • Nashville, Tenn. Memorial Gym • 12,565

63

71

Alabama dropped the game at Vanderbilt, 71-63. The Tide connected on just 7-of-20 free throws (32 percent) and 6-of-20 (32 percent) from beyond the arc en route to its 12th loss in its last 13 contests at Memorial Gymnasium.

Alabama kept the game close through the first half. After falling behind early, the Tide used a 6-0 run to tie the game at 14-14 with 9:45 on the clock. Vanderbilt answered with an 8-0 run of its own to take a 23-16 lead. However, Alabama responded with another 6-0 run to pull within one point at the 4:54 mark. The teams were never separated by more than three points again in the first half.

Junior forward Shannon Hale scored 11 of his team-leading 13 points in the first half. Alabama outscored the Commodores 24-6 in the paint, recorded three blocks, and led the rebounding battle 17-14 at halftime.

Vanderbilt began the second half on a 10-1 run to take an 11-point lead, 43-32, with 15:02 left in the game. The Tide trailed by as many as 16 points, 63-47 with 3:02 left, before a late rally trimmed the lead to single digits in the final seconds.

Vanderbilt had a big advantage at the free throw line, hitting 22-of-36 from the charity stripe compared to 7-of-20 free throws made for Alabama. The Tide won the battle of the boards, 39-29, marking the first time it has lost a game when outrebounding the competition (5-1).

Hale's 13 points led the Tide's offense, while Arthur Edwards (12) and Retin Obasohan (10) also finished in double figures. Jimmie Taylor finished with eight points and team highs of nine rebounds and three blocked shots.

ALABA	MA						63
Player	FG	3FG	FT	R	ТР	A	MIN
Norris - F	2-5	1-2	1-2	2	6	0	29
Kessens - F	1-2	0-0	1-4	4	3	1	14
<u>Taylor - F</u>	4-6	0-0	0-3	9	8	0	28
Edwards - G	4-9	4-8	0-0	4	12	0	24
<u>Obasohan - G</u>	4-8	0-0	2-4	7	10	1	30
Schaffer	0-0	0-0	0-0	0	0	1	1
Coleman	2-4	0-2	0-0	3	4	3	27
Hale	6-14	1-6	0-2	2	13	0	29
Austin	1-2	0-1	1-1	2	3	0	10
Hall	1-2	0-0	2-4	6	4	1	8
TEAM				0			
Totals	25-52	6-19	7-20	39	63	7	200
DOM:		Half			-	inal	
FG%		560 (1				481	
3FG% FT%		.286 (316 350	
Γ1 %		.250 (1-4)			550	
VANDER	RBIL	T			_		71
Player	FG	3FG	FT	R	TP	A	MIN
Kornet - F	3-8	0-2	2-5	6	8	2	32
	4-7	3-4	5-7		16	5	36
Roberson - F	4=/	5-4	5-7	11	16	5	23
	4-7	0-0	5-8	2	13	1	
						-	32
Jones - C	4-13	0-0	5-8	2	13	1	32 35
Jones - C Baldwin IV - G Lachance - G	4-13 1-4	0-0	5-8 6-9	2	13 8	1	
Jones - C Baldwin IV - G Lachance - G Justice	4-13 1-4 5-8	0-0 0-0 5-6	5-8 6-9 3-3	2 5 1	13 8 18	1 5 1	35
Jones - C Baldwin IV - G Lachance - G Justice	4-13 1-4 5-8 0-1	0-0 0-0 5-6 0-1	5-8 6-9 3-3 1-2	2 5 1 0	13 8 18 1	1 5 1 0	35 5
Jones - C Baldwin IV - G Lachance - G Justice Toye	4-13 1-4 5-8 0-1 0-0	0-0 0-0 5-6 0-1 0-0	5-8 6-9 3-3 1-2 0-0	2 5 1 0	13 8 18 1 0	1 5 1 0 0	35 5 1
Jones - C Baldwin IV - G Lachance - G Justice Toye Fisher-Davis	4-13 1-4 5-8 0-1 0-0 1-2	0-0 0-0 5-6 0-1 0-0 1-2	5-8 6-9 3-3 1-2 0-0 0-0	2 5 1 0 0	13 8 18 1 0 3	1 5 1 0 0 0	35 5 1 16
Jones - C Baldwin IV - G Lachance - G Justice Toye Fisher-Davis Josephs	4-13 1-4 5-8 0-1 0-0 1-2 0-0	0-0 0-0 5-6 0-1 0-0 1-2 0-0	5-8 6-9 3-3 1-2 0-0 0-0 0-0	2 5 1 0 0 0 0	13 8 18 1 0 3 0	1 5 1 0 0 0 0	35 5 1 16 1
Jones - C Baldwin IV - G Lachance - G Justice Toye Fisher-Davis Josephs Sehic	4-13 1-4 5-8 0-1 0-0 1-2 0-0 0-0 0-0	0-0 0-0 5-6 0-1 0-0 1-2 0-0 0-0 0-0	5-8 6-9 3-3 1-2 0-0 0-0 0-0 0-0 0-0	2 5 1 0 0 0 0 0	13 8 18 1 0 3 0 0	1 5 1 0 0 0 0 0	35 5 1 16 1 1
Jones - C Baldwin IV - G Lachance - G Justice Toye Fisher-Davis Josephs Sehic Cressler	4-13 1-4 5-8 0-1 0-0 1-2 0-0 0-0 0-0 0-2	0-0 0-0 5-6 0-1 0-0 1-2 0-0 0-0 0-0 0-1	5-8 6-9 3-3 1-2 0-0 0-0 0-0 0-0 0-0 0-0	2 5 1 0 0 0 0 0 0 0 0	13 8 18 1 0 3 0 0 0 0	1 5 1 0 0 0 0 0 0 0 0	35 5 1 16 1 1 5
Jones - C Baldwin IV - G Lachance - G Justice Toye Fisher-Davis Josephs Sehic Cressler Henderson TEAM	4-13 1-4 5-8 0-1 0-0 1-2 0-0 0-0 0-0 0-2 2-4	0-0 0-0 5-6 0-1 0-0 1-2 0-0 0-0 0-0 0-1	5-8 6-9 3-3 1-2 0-0 0-0 0-0 0-0 0-0 0-0	2 5 1 0 0 0 0 0 0 0 3	13 8 18 1 0 3 0 0 0 0	1 5 1 0 0 0 0 0 0 0 0	35 5 1 16 1 1 5
Jones - C Baldwin IV - G Lachance - G Justice Toye Fisher-Davis Josephs Sehic Cressler Henderson TEAM	4-13 1-4 5-8 0-1 0-0 1-2 0-0 0-0 0-0 0-2 2-4 20-49	0-0 0-0 5-6 0-1 0-0 1-2 0-0 0-0 0-0 0-1 0-0 9-16 Half	5-8 6-9 3-3 1-2 0-0 0-0 0-0 0-0 0-0 0-0 0-2 22-36 (33)	2 5 1 0 0 0 0 0 0 0 0 0 3 1	13 8 18 1 0 3 0 0 0 0 4 71	1 5 1 0 0 0 0 0 0 0 0 0	35 5 1 16 1 1 5 13
Jones - C Baldwin IV - G Lachance - G Justice Toye Fisher-Davis Josephs Sehic Cressler Henderson TEAM Totals FG%	4-13 1-4 5-8 0-1 0-0 1-2 0-0 0-0 0-0 0-2 2-4 20-49	0-0 0-0 5-6 0-1 0-0 1-2 0-0 0-0 0-1 0-0 9-16	5-8 6-9 3-3 1-2 0-0 0-0 0-0 0-0 0-0 0-0 0-2 22-36 (33)	2 5 1 0 0 0 0 0 0 0 0 0 3 1	13 8 18 1 0 3 0 0 0 0 4 71 F	1 5 1 0 0 0 0 0 0 0 0 0 0 0 14	35 5 1 16 1 1 5 13
Jones - C Baldwin IV - G Lachance - G Justice Toye Fisher-Davis Josephs Sehic Cressler Henderson TEAM Totals	4-13 1-4 5-8 0-1 0-0 1-2 0-0 0-0 0-2 2-4 20-49	0-0 0-0 5-6 0-1 0-0 1-2 0-0 0-0 0-0 0-1 0-0 9-16 Half	5-8 6-9 3-3 1-2 0-0 0-0 0-0 0-0 0-0 0-2 22-36 (33) 0-27) 4-9)	2 5 1 0 0 0 0 0 0 0 0 0 3 1	13 8 18 1 0 0 0 0 0 4 71 F.	1 5 1 0 0 0 0 0 0 0 0 0 0 14 inal	35 5 1 16 1 1 5 13

57

63

GAME 17

ALABAMA AUBURN

Jan. 19, 2016 • Auburn, Ala. Auburn Arena • 9,121

Alabama fell to Auburn, 83-77, in front of a sold out crowd at Auburn Arena. Senior guard Retin Obasohan recorded his team-leading sixth 20-point game of the season, going for a careerhigh 27 points in the losing effort.

The Crimson Tide had three starters foul out of the contest in Jimmie Taylor, Michael Kessens and Arthur Edwards. Both Alabama (29) and Auburn (24) were whistled for a combined 53 fouls resulting in 40 free throw attempts by the Tigers and 28 for the Tide. Auburn finished the game outscoring Alabama by nine points at the free throw line (28-19).

Auburn was able to take the lead for good thanks to a 6-0 run over 1:11 to take a 58-51 lead with 13:39 left . Alabama was able to cut the lead to two points, but could not get any closer. In all, the game featured nine lead changes and six ties and neither team led by more than seven points in the second half.

The Tide started the game off well. After going down 10-2 in the early minutes, Alabama used a 22-4 run over a span of 8:24 to take a 24-14 lead - the largest lead of the game for either team. Auburn quickly answered with eight consecutive points, all on free throws, on its way to an 11-0 spurt that would see the Tigers regain the lead. The teams were separated by just three points at halftime, with the Tide trailing 40-37.

Obasohan, who has reached the 20-point mark in six of his last 11 games, was joined in double figures by junior forward Shannon Hale, who finished with 13 points off the bench. Junior Jimmie Taylor recorded a team-leading eight rebounds to go along with eight points before fouling out with just under five minutes to play. Sophomore guard Justin Coleman added nine points and a team-high five assists.

	MA						
Player	FG	3FG	FT	R	TP	A	MIN
Norris - F	3-10	2-8	1-2	2	9	0	35
Kessens - F	3-3	0-0	0-0	3	6	0	19
Taylor - F	3-6	0-0	2-6	8	8	0	18
Edwards - G	1-4	0-3	0-0	4	2	1	26
Obasohan - G	8-17	3-6	8-10	6	27	1	36
Coleman	2-7	0-3	5-6	4	9	5	27
Hale	4-11	2-8	3-4	4	13	2	28
Austin	1-2	1-2	0-0	0	3	0	5
Hall	0-0	0-0	0-0	3	0	0	6
TEAM				4			
Totals	25-60	8-30	19-28	38	77	9	200
FG%		Half 429 (1			-	inal 417	
3FG%		.313 (!	5-16)			267	
FT%		.667 (8	8-12)			579	
AUBUR	N						83
Player	FG	3FG	FT	R	TP	A	
	FG 6-11	3FG 2-5	FT 6-10	R 18	TP 20	A 2	MIN
Bowers - F							MIN 32
Player Bowers - F Harris - F Granger - F	6-11	2-5	6-10	18	20	2	MIN 32 29
Bowers - F Harris - F Granger - F	6-11 2-10	2-5 1-3	6-10 9-12	18 3	20 14	2	MIN 32 29 26
Bowers - F Harris - F Granger - F Canty - G	6-11 2-10 2-4	2-5 1-3 1-3	6-10 9-12 0-0	18 3 0	20 14 5	2 0 1	MIN 32 29
Bowers - F Harris - F Granger - F Canty - G Lang - G	6-11 2-10 2-4 7-11	2-5 1-3 1-3 5-8	6-10 9-12 0-0 6-7	18 3 0 2	20 14 5 25	2 0 1 3	MIN 32 29 26 35 31
Bowers - F Harris - F	6-11 2-10 2-4 7-11 2-6	2-5 1-3 1-3 5-8 1-5	6-10 9-12 0-0 6-7 6-9	18 3 0 2 3	20 14 5 25 11	2 0 1 3 1	MIN 32 29 26 35 31
Bowers - F Harris - F Granger - F Canty - G Lang - G Spencer	6-11 2-10 2-4 7-11 2-6 2-6	2-5 1-3 1-3 5-8 1-5 0-0	6-10 9-12 0-0 6-7 6-9 1-2	18 3 0 2 3 8	20 14 5 25 11 5	2 0 1 3 1 1	MIN 32 29 26 35 31 15 23
Bowers - F Harris - F Granger - F Canty - G Lang - G Spencer Brown Keim	6-11 2-10 2-4 7-11 2-6 2-6 1-8	2-5 1-3 5-8 1-5 0-0 1-6	6-10 9-12 0-0 6-7 6-9 1-2 0-0	18 3 0 2 3 8 8 3	20 14 5 25 11 5 3	2 0 1 3 1 1 1	MIN 32 29 26 35 31 15 23 4
Bowers - F Harris - F Granger - F Canty - G Lang - G Spencer Brown Keim Waddell	6-11 2-10 2-4 7-11 2-6 2-6 1-8 0-0	2-5 1-3 1-3 5-8 1-5 0-0 1-6 0-0	6-10 9-12 0-0 6-7 6-9 1-2 0-0 0-0	18 3 0 2 3 8 3 0	20 14 5 25 11 5 3 0	2 0 1 3 1 1 1 0	MIN 32 29 26 35 31 15 23 4 4
Bowers - F Harris - F Granger - F Canty - G Lang - G Spencer Brown Keim Waddell Williams	6-11 2-10 2-4 7-11 2-6 2-6 1-8 0-0 0-0	2-5 1-3 5-8 1-5 0-0 1-6 0-0 0-0	6-10 9-12 0-0 6-7 6-9 1-2 0-0 0-0 0-0	18 3 0 2 3 8 3 0 0 0	20 14 5 25 11 5 3 0 0	2 0 1 3 1 1 1 0 0	MIN 32 29 26 35 31 15 23 4 4
Bowers - F Granger - F Canty - G Lang - G Spencer Brown Keim Waddell Williams TEAM	6-11 2-10 2-4 7-11 2-6 2-6 1-8 0-0 0-0 0-0 0-0	2-5 1-3 5-8 1-5 0-0 1-6 0-0 0-0	6-10 9-12 0-0 6-7 6-9 1-2 0-0 0-0 0-0 0-0 0-0	18 3 0 2 3 8 3 0 0 0 0	20 14 5 25 11 5 3 0 0	2 0 1 3 1 1 1 0 0	MIN 32 29 26 35 31 15 23 4 4 4 1
Bowers - F Harris - F Granger - F Canty - G Lang - G Spencer Brown Keim Waddell Williams TEAM Totals	6-11 2-10 2-4 7-11 2-6 2-6 1-8 0-0 0-0 0-0 0-0 22-56	2-5 1-3 5-8 1-5 0-0 1-6 0-0 0-0 0-0 0-0 11-30 Half	6-10 9-12 0-0 6-7 6-9 1-2 0-0 0-0 0-0 0-0 0-0 28-40 (40)	18 3 0 2 3 8 3 0 0 0 5	20 14 5 25 11 5 3 0 0 0 0 83 F	2 0 1 3 1 1 1 0 0 0 0 9 9	MIN 32 29 26 35 31 15 23 4 4 4 1
Bowers - F Harris - F Granger - F Canty - G Lang - G Spencer Brown Keim Waddell Williams TEAM	6-11 2-10 2-4 7-11 2-6 2-6 1-8 0-0 0-0 0-0 0-0 0-0 0-0	2-5 1-3 1-3 5-8 1-5 0-0 1-6 0-0 0-0 0-0 0-0 11-30	6-10 9-12 0-0 6-7 6-9 1-2 0-0 0-0 0-0 0-0 0-0 28-40 (40) 0-25)	18 3 0 2 3 8 3 0 0 0 5	20 14 5 25 11 5 3 0 0 0 0 83 F	2 0 1 3 1 1 1 0 0 0 0 9	MIN 32 29 26 35 31 15 23 4 4

GAME 18 LSU

ALABAMA

77

83

Jan. 23, 2016 • Tuscaloosa, Ala. Coleman Coliseum • 15,383

Alabama lost in the final seconds to LSU, 72-70, in front of a sold out crowd at Coleman Coliseum. Senior guard Retin Obasohan finished 20 points, but his final layup to tie the game came up short.

With the scored tied at 70, Tim Quarterman made a put-back layup to give LSU a two-point lead with 33.7 seconds on the clock. Obasohan missed his first attempt at a game-tying layup, but created a tie-up with the LSU defenders to force a jump ball and keep the ball from alternating possession with 17.1 seconds left. After a timeout, Obasohan had a second chance to send the game to overtime, but his shot missed and the Tigers secured the rebound.

Obasohan added five rebounds and a teamleading four assists to his 20-point total. It was his team-leading seventh 20-point performance on the season. Edwards matched his career high with 17 points, while Norris finished with his third career double-double, recording 10 points and a team-leading 10 rebounds.

Alabama finished the first half on a 22-9 run over the last eight-plus minutes to take a 41-36 lead to the locker room. Arthur Edwards scored seven points over the run and finished the half with 14

Midway through the second half, the Tide took a 60-54 lead, its largest of the contest. The Tigers immediately answered with a 6-0 run to tie the game, and the teams were never separated by more than three points again. The game featured six ties and 11 lead changes. Alabama dropped its first one possession game this season (3-1) and is now 4-2 in games decided by four points or less.

The loss snaps Alabama's 10-game home winning streak against LSU, which dated back to a 60-54 defeat to the Tigers on Jan. 31, 2004.

LSU							72
Player	FG	3FG	FT	R	TP	A	MIN
Simmons - F	9-15	0-0	5-9	8	23	5	33
Victor II - F	4-15	0-0	3-3	5	11	0	27
Hornsby - G	5-6	2-3	0-0	2	12	0	29
Gray - G	0-0	0-0	0-0	2	0	1	8
Patterson - G	2-5	1-4	0-0	4	5	3	32
Blakeney	5-8	0-2	0-0	5	10	0	26
Robinson III	0-0	0-0	0-0	0	0	0	2
Bridgewater	0-0	0-0	0-0	0	0	0	1
Epps	0-1	0-0	0-0	0	0	0	3
Malone	0-0	0-0	0-0	2	0	1	7
Quarterman	4-9	1-1	2-2	9	11	4	32
TEAM				2			
Totals	29-59	4-10	10-14	39	72	14	200
		Half			-	inal	
FG%		484 (1				492	
3FG%		.333 (400	
FT%		.571 (4-7)			714	-
ALABA	MA						70
Player	FG	3FG	FT	R	TP	Α	MIN
Norris - F	4-5	2-2	0-1	10	10	1	33
Taylor - F	3-5	0-0	2-4	3	8	1	20
Hale - F	2-10	1-8	2-3	3	7	4	34
Edwards - G	5-11	3-7	4-4	4	17	1	35
Obasohan - G	7-14	3-3	3-5	5	20	4	32
Kessens	1-3	0-0	1-2	3	3	0	19
Coleman	1-6	1-4	0-0	0	3	0	17
Austin	0-1	0-1	0-0	1	0	0	3
Hall	1-3	0-0	0-0	4	2	0	7
TEAM				1			
				34	70	11	200
Totals	24-58	10-25	12-19	34	70		
Totals	24-58	10-25 Half		34		inal	200
<u>Totals</u> FG%			(41)	34	F		200
		Half	(41) 3-30)	34	F	inal	200

GAME 19	
TENNESSEE	
Alabama	

72

70

Jan. 26, 2016 • Tuscaloosa, Ala. Coleman Coliseum • 11,429

Alabama used a 16-2 run over the final four minutes and finished with an improbable 63-57 victory over Tennessee. UA trailed 48-33 with 13:54 left, but outscored the Volunteers 30-9 the rest of the way to snap a three-game losing streak.

Retin Obasohan finished with a game-high 22 points, while Shannon Hale added a season-high 20 points en route to the victory.

The Tide got off to a rough start, scoring just four points in the first 10 minutes of the game, which allowed the Volunteers to take a 16-4 lead. However, Alabama ended the half on a 14-6 run to pull within one point at the break, 25-24. The Tide overcame a first half that featured 11 turnovers and just 18 percent shooting from beyond the arc.

Alabama immediately scored out of the break, but Tennessee used a 21-5 run over the next 4:52 to take a commanding 48-33 lead with 13:54 remaining in the contest. But the tide turned as Hale scored 10 straight points for a 10-0 Alabama run to pull Alabama within five points. After a Tennessee timeout, the momentum continued when Obasohan scored consecutive buckets, the last coming in the form of an electric dunk that sent the 11,429 fans into a frenzy. The 14-0 run pulled Alabama within one point, 48-47.

After the Tide had a couple of chances to take the lead, Tennessee, which was 0-of-12 from the field during the run, answered with a 7-0 push of its own to take a 55-47 lead with 4:16 left.

But the Tide showed resiliency as it finished the game on 16-2 run to result in the final score. Graduate senior Arthur Edwards gave his team the lead for good on a three-pointer with 38 seconds remaining. The Alabama defense then held, and Obasohan finished the game with an and-1, converting a layup and the ensuing free throw.

Riley Norris finished with a career-high 13 rebounds and three steals to go along with six points.

TENNES	SEE						57
Player	FG	3FG	FT	R	ТР	A	MIN
Moore - F	3-8	1-3	0-0	11	7	4	39
Schofield - F	4-10	2-7	0-0	6	10	0	21
Punter - G	5-14	3-9	2-2	2	15	1	27
Hubbs III - G	5-12	0-2	3-3	3	13	1	35
Baulkman - G	0-8	0-6	0-0	5	0	4	38
Alexander	1-2	0-0	0-0	3	2	0	11
Mostella	2-9	1-5	0-0	0	5	0	13
Reese	1-1	0-0	0-0	1	2	1	12
Phillips	1-1	1-1	0-0	0	3	0	4
TEAM				7			
Totals	22-65	8-33 Half	5-5	38	57	11 inal	200
FG% 3FG% FT%		.345 (10-29) .338 .231 (3-13) .242 1.000 (2-2) 1.000					
ALABA	MA						70
Player	FG	3FG	FT	R	ТР	A	MIN
Norris - F	3-10	0-3	0-0	13	6	1	35
Taylor - F	0-1	0-0	1-2	1	1	0	11
	5-17	1-4	9-10	8	20	0	31
Hale - F			2 10	0			
	3-9	2-7	0-0	4	8	0	33
Edwards - G	3-9 10-16						33 39
Edwards - G Obasohan - G		2-7	0-0	4	8	0	
Edwards - G Obasohan - G Kessens	10-16	2-7 1-5	0-0 1-1	4	8 22	0	39
Edwards - G Obasohan - G Kessens Coleman	10-16 1-1	2-7 1-5 0-0	0-0 1-1 0-0	4 1 4	8 22 2	0 5 0	39 22
Edwards - G Obasohan - G Kessens Coleman Austin	10-16 1-1 0-2	2-7 1-5 0-0 0-1	0-0 1-1 0-0 0-0	4 1 4 1	8 22 2 0	0 5 0 1	39 22 11
Hale - F Edwards - G Obasohan - G Kessens Coleman <u>Austin</u> Hall TEAM	10-16 1-1 0-2 0-1	2-7 1-5 0-0 0-1 0-1	0-0 1-1 0-0 0-0 0-0	4 1 4 1 0	8 22 2 0 0	0 5 0 1 0	39 22 11 4

0 8	20
11/1	ZH
Un	20

ALABAMA 64 **SOUTH CAROLINA** 78

Jan. 30, 2016 • Columbia, S.C. Colonial Life Arena • 18,000

Alabama got into foul trouble early at South Carolina and lost on the road, 78-64, in front of a sold out crowd at Colonial Life Arena. Retin Obasohan, who was one of four Crimson Tide players to foul out of the contest, finished with a game-high 23 points in the losing effort.

Alabama struggled early, shooting just 25 percent from the field and 23 percent from deep in the first half. The Tide did briefly take the lead at 20-19, but South Carolina finished the half on a 16-6 run over the last 8:32. At the half, the Tide trailed, 35-26, and had turned the ball over nine times

Out of the break, the Tide pulled within five points (45-40), but the Gamecocks used a 9-2 run to open up a 12-point lead. Another Gamecocks run pushed the score to 60-45 with 8:53 to play.

The Tide never surrendered as Obasohan sparked a 16-7 Alabama run, while scoring 14 straight points for the Tide along the way. The run pulled Alabama to within six points, trailing 67-61 with 4:23 to play.

However, South Carolina's Michael Carrera hit a three pointer which began a 7-0 run to take a 74-61 lead and seal their victory.

The Tide was outscored from the charity stripe 28-18 as the Gamecocks took advantage of 46 free throw attempts, compared to 25 for Alabama. The Gamecocks outscored the Tide 14-4 in points off turnovers and won the rebounding battle 50-41.

In addition to Obasohan's team-leading ninth game of 20 or more points, Shannon Hale added 16 and Riley Norris had 11. Obasohan also added team highs of six rebounds, four assists and three steals.

ALABAI	MA						64
Player	FG	3FG	FT	R	ТР	A	MIN
Norris - F	4-12	3-7	0-0	6	11	1	37
Taylor - F	0-1	0-0	0-0	4	0	0	14
Hale - F	5-17	2-9	4-4	2	16	1	23
Edwards - G	2-8	0-4	3-4	5	7	1	35
Obasohan - G	6-10	1-2	10-13	6	23	4	29
Schaffer	0-0	0-0	0-0	0	0	0	1
Kessens	1-4	0-0	1-2	6	3	0	21
Coleman	0-5	0-2	0-0	1	0	4	20
Austin	0-0	0-0	0-0	1	0	0	7
Clark	0-0	0-0	0-0	0	0	0	1
Hall	2-3	0-0	0-2	6	4	1	12
TEAM				4			
Totals	20-60	6-24	18-25	41	64	12	200
FT% SOUTH	CAR	.750 (9 OLI	9-12) NA			720	78
Player	FG	3FG	FT	R	ТР	A	MIN
Carrera - F	3-12	2-5	12-14	11	20	3	31
Kacinas - F	3-9	1-5	1-3	6	8	3	33
Silva - F	4-4	0-0	4-6	6	12	1	21
Thornwell - G	4-9	2-3	4-4	7	14	0	37
Dozier - G	3-9	0-2	1-3	5	7	2	17
Stroman	0-4	0-0	1-2	6	1	0	18
Doby	0-2	0-0	0-0	0	0	0	3
Notice	2-6	1-3	2-6	3	7	0	28
Notice Chatkevicius	2-6 3-5	1-3 0-1	2-6 2-4	3	7	0	28 11
Chatkevicius	3-5	0-1	2-4	4	8	1	11
<u>Chatkevicius</u> Cobb	3-5 0-0	0-1	2-4 1-4 28-46	4	8 1 78	1	11

62

63

GAME 21

ALABAMA	
MISSISSIPPI STATE	

Feb. 2, 2016 • Starkville, Miss. Humphrey Coliseum • 6,265

Retin Obasohan recorded 25 points and a career-best eight assists to lead Alabama to an 82-80 overtime victory at Mississippi State. It was the sixth consecutive win in the series for the Crimson Tide, the longest streak in the series since winning six straight from 1985-87. It is also the fourth victory in the last five trips to Humphrey Coliseum.

Obasohan scored 16 points in the first half en route to his fifth straight game of 20 or more points. Riley Norris had 16 points, while Justin Coleman added 15 points.

The Tide led throughout the opening half and took a 38-34 lead at half. With UA leading 43-42 at the 15:10 mark, a Coleman three sparked an 8-0 to give UA its biggest lead of the game, 51-42. However, MSU responded with 14-0 run for their first lead of the game to take a 56-51 lead with 8:53 remaining.

State led by as many as seven (64-57) with five minutes left, but Alabama rallied tie the game at 65-65 with 1:43 left. Each team scored once more before the final minute.

The Bulldogs scored four straight points, but the Tide evened the score at 73-73. Alabama then went ahead 76-74 thanks to a threepoint play by Obasohan with 2:05 to play. Coleman made another shot from deep after the Bulldogs tied the score at 76-76. Alabama went 3-of-4 from the free throw line, two makes from Coleman and one by Norris, in the last nine seconds to ice the victory.

For the game, the Tide shot 27-of-58 (46.6 percent), including 11-of-29 from beyond the arc. Mississippi State was 33-for-71 (46.5 percent) from the floor, but just 3-for-18 from deep. Alabama grabbed 40 rebounds compared to 39 for the Bulldogs, but the Tide committed 20 turnovers to only 12 by Mississippi State.

ALABA	MA						82
Player	FG	3FG	FT	R	TP	A	MIN
Norris - F	4-11	4-8	4-8	5	16	1	39
Kessens - F	1-2	0-0	0-0	4	2	2	25
Taylor - F	3-3	0-0	2-4	6	8	1	36
Edwards - G	5-12	2-7	0-0	4	12	0	30
Obasohan - G	8-17	2-8	7-10	5	25	8	43
Schaffer	0-0	0-0	0-0	0	0	0	3
Coleman	4-9	3-5	4-4	4	15	2	25
Austin	2-3	0-1	0-1	3	4	0	18
Hall	0-1	0-0	0-0	5	0	0	6
TEAM				4			
Totals	27-58	11-29		40	82	14 inal	225
FG% 3FG% FT%		Half 517 (1 .364 (4 .800 (5-29) 4-11)			466 379 630	
MISSIS	SIPF	- `	,			630	80
Player	FG	3FG	FT	R	TP	А	MIN
Daniels - F	5-9	1-4	0-0	7	11	0	23
Holman - F							
	1-2	0-1	0-0	1	2	0	12
Weatherspoon -		0-1	0-0 4-4	1	2 8	0	12 41
Weatherspoon - Newman - G							
	G 2-9	0-3	4-4	6	8	1	41
Newman - G	G 2-9 1-4	0-3	4-4 1-2	6	8	1	41 25
Newman - G Sword - G	G 2-9 1-4 4-10	0-3 0-1 0-2	4-4 1-2 2-3	6 2 7	8 3 10	1 1 6	41 25 36
<u>Newman - G</u> Sword - G Thomas	G 2-9 1-4 4-10 4-9	0-3 0-1 0-2 1-6	4-4 1-2 2-3 0-0	6 2 7 2	8 3 10 9	1 1 6 1	41 25 36 21
<u>Newman - G</u> Sword - G Thomas Zuppardo	G 2-9 1-4 4-10 4-9 0-1	0-3 0-1 0-2 1-6 0-0	4-4 1-2 2-3 0-0 0-0	6 2 7 2 0	8 3 10 9 0	1 1 6 1 0	41 25 36 21 3
Newman - G Sword - G Thomas Zuppardo Ready	G 2-9 1-4 4-10 4-9 0-1 4-11	0-3 0-1 0-2 1-6 0-0 1-1	4-4 1-2 2-3 0-0 0-0 0-0	6 2 7 2 0 3	8 3 10 9 0 9	1 1 6 1 0 4	41 25 36 21 3 35
Newman - G Sword - G Thomas Zuppardo Ready Ware	G 2-9 1-4 4-10 4-9 0-1 4-11	0-3 0-1 0-2 1-6 0-0 1-1	4-4 1-2 2-3 0-0 0-0 0-0 4-7 11-16	6 2 7 2 0 3 6	8 3 10 9 0 9 28 80	1 1 6 1 0 4	41 25 36 21 3 35
Newman - G Sword - G Thomas Zuppardo Ready Ware TEAM Totals FG%	G 2-9 1-4 4-10 4-9 0-1 4-11 12-16 33-71	0-3 0-1 0-2 1-6 0-0 1-1 0-0 3-18 Half 438 (1	4-4 1-2 2-3 0-0 0-0 0-0 4-7 11-16 (34) 4-32)	6 2 7 2 0 3 6 5	8 3 10 9 0 9 28 28 80 F	1 1 6 1 0 4 1 1 14	41 25 36 21 3 35 29
Newman - G Sword - G Thomas Zuppardo Ready Ware TEAM Totals	G 2-9 1-4 4-10 4-9 0-1 4-11 12-16 33-71	0-3 0-1 0-2 1-6 0-0 1-1 0-0 3-18 Half	4-4 1-2 2-3 0-0 0-0 0-0 4-7 11-16 (34) 4-32) 1-8)	6 2 7 2 0 3 6 5	8 3 10 9 0 9 28 80 F	1 6 1 0 4 1 14 inal	41 25 36 21 3 35 29

GAME 22
MISSOURI
ALABAMA

82

80

Feb. 6, 2016 • Tuscaloosa, Ala. Coleman Coliseum • 15,383

Alabama led by as many as 24 points and went on to defeat Missouri, 80-71, in front of a sellout crowd at Coleman Coliseum. Five Crimson Tide players scored double-digit points, led by sophomore forward Riley Norris' 18-point day.

In addition to Norris' scoring output, senior guard Retin Obasohan tallied 16 points to go along with a game-high seven rebounds and four assists on the night. Sophomore guard Justin Coleman had his second straight solid outing, finishing with 14 points and a team-leading five assists.

The Tide took control of the game early with a 15-2 run midway through the first half. The run turned a 16-16 tie into a 31-18 lead for Alabama. The Tide outrebounded Missouri 20-13 in the first half and turned the ball over just three times en route to taking a 40-28 lead into the locker room.

Out of the break, the teams traded baskets until Alabama went on a 10-0 run to extend its lead to the largest of the lead, 67-43, with 9:28 remaining.

However, the Tigers never gave up and responded with an 8-0 spurt to cut the Alabama lead to 67-51. Missouri eventually cut the lead to single digits down the stretch, but could not overcome the Tide's advantage.

Alabama shot 47 percent from the field and 50 percent in the second half. The team blocked nine shots with Jimmie Taylor and Donta Hall each recording four swats. Alabama finished with 21 second chance points.

Arthur Edwards (11) and Jimmie Taylor (11) also finished in double figures. It was the second time this season that Alabama has had five players score in double-figures. Both Taylor and Donta Hall blocked four shots on the night.

MISSOL	JRI						71
Player	FG	3FG	FT	R	ТР	A	MIN
Puryear - F	9-17	2-3	2-2	6	22	0	30
Rosburg - F	7-12	0-0	3-3	7	17	0	23
Phillips - G	1-5	0-2	0-0	2	2	3	33
Wright - G	1-7	0-5	6-6	3	8	0	27
Clark - G	2-7	0-1	4-5	3	8	3	32
Isabell	3-4	0-0	4-6	1	10	1	14
Walton	0-0	0-0	0-0	1	0	1	6
Wolf	0-1	0-1	0-0	3	0	0	12
VanLeer	1-4	1-4	1-2	0	4	0	24
TEAM				4			
Totals	24-57	3-16	20-24	30	71	8	200
FG% 3FG% FT%		.375 (9 .200 (2 .889 (2-10)			421 188 833	
ALABA	MA						80
Player	FG	3FG	FT	R	ТР	A	MIN
Norris - F	5-11	3-8	5-6	5	18	1	34
Kessens - F	3-4	0-0	2-3	5	8	2	23
Taylor - F	4-5	0-0	3-6	5	11	0	21
Edwards - G	3-9	3-8	2-5	4	11	1	26
Obasohan - G	6-8	2-3	2-3	7	16	4	25
Schaffer	0-3	0-3	2-2	0	2	0	6
Coleman	4-9	1-4	5-6	3	14	5	30
Austin	0-4	0-2	0-0	2	0	0	15
Clark	0-0	0-0	0-0	0	0	0	1
	0-0	0-0	0-2	6	0	1	20
Hall				1			
Hall TEAM Totals	25-53	9-28	21-33	38	80	14	200

GAME 23	
NO. 15 TEXAS A&M Alabama	

71

80

Feb. 10, 2016 • Tuscaloosa, Ala. Coleman Coliseum • 11,086

Alabama upset No. 15/13 Texas A&M, winning 63-62 in Coleman Coliseum. With the win the Tide has now defeated four teams ranked in the AP Top 25 in the regular season for the first time since 2001-02.

Alabama built an 11-point lead with 6:34 to play, but the Aggies battled back to pull within one in the final seconds. Texas A&M guard Anthony Collins had a chance to win the game or send it to overtime, but Collins, a 93 percent free throw shooter for year entering the contest, missed both free throws with just two seconds on the clock. The Tide then ran out the clock to seal the victory.

Retin Obasohan led the team with 16 points five assists and three steals. He now has 11 double-digit scoring games in the last 12 contests. Donta Hall grabbed a season-high 10 rebounds to go along with six points and a pair of steals in 21 minutes of action.

Alabama was down early, but used a 14-4 run over the final 9:13 of the first half to take a 32-27 lead at half. Riley Norris scored all 11 of his points in the first half. Both teams shot well in the opening frame, sinking a combined 11 three-pointers.

Texas A&M regained the lead three minutes into the second half, going up 38-37. However, Alabama immediately answered with an 8-0 run and would never trail again. The Tide held the Aggies scoreless for nearly five minutes during the run. With 9:04 to play, Alabama used a 7-0 run to extend its lead to 58-47 - its largest lead of the game.

Then the Aggies rallied, using a 15-5 run over the final six and a half minutes to pull within one point and setting the stage for the dramatic finish.

uramatic i	1111311							
TEXAS /	A& N						62	
Player	FG	3FG	FT	R	TP	A	MIN	
Jones - F	6-13	2-3	7-8	7	21	0	35	
Davis - C	3-5	0-0	0-0	5	6	0	25	
Collins - G	3-8	3-5	2-4	1	11	5	30	
Caruso - G	1-2	0-0	0-0	3	2	3	30	
House - G	3-7	1-4	5-8	8	12	0	34	
Hogg	0-2	0-0	0-0	0	0	0	13	
Gilder	1-2	0-1	2-3	0	4	0	13	
Trocha-Morelos	2-5	2-4	0-0	2	6	0	16	
Miller	0-1	0-0	0-0	1	0	0	4	
TEAM				2				
Totals	1-45	8-17	16-23	29	62	8	200	
		Half	(27)		F	inal		
FG%		400 (1				422		
3FG%		.625 (5-8)			471		
FT%		.500 (2-4)		.696			
ALABA	MA						63	
ALABAI Player	FG	3FG	FT	R	ТР	A	63 MIN	
		3FG 3-6	FT 0-0	R 5	TP 11	A 0		
Player	FG						MIN	
Player Norris - F	FG 4-8	3-6	0-0	5	11	0	MIN 33	
Player Norris - F Kessens - F	FG 4-8 1-3	3-6 00	0-0	5 2	11 3	0	MIN 33 13	
Player Norris - F Kessens - F Taylor - F	FG 4-8 1-3 1-1	3-6 00 0-0	0-0 1-2 2-2	5 2 3	11 3 4	0 0 1	MIN 33 13 14	
Player Norris - F Kessens - F Taylor - F Edwards - G	FG 4-8 1-3 1-1 3-8	3-6 00 0-0 2-6	0-0 1-2 2-2 0-0	5 2 3 4	11 3 4 8	0 0 1 2	MIN 33 13 14 28	
Player Norris - F Kessens - F Taylor - F Edwards - G Obasohan - G	FG 4-8 1-3 1-1 3-8 6-15	3-6 00 0-0 2-6 0-3	0-0 1-2 2-2 0-0 4-7	5 2 3 4 2	11 3 4 8 16	0 0 1 2 5	MIN 33 13 14 28 38	
Player Norris - F Kessens - F Taylor - F Edwards - G Obasohan - G Coleman	FG 4-8 1-3 1-1 3-8 6-15 0-5	3-6 00 0-0 2-6 0-3 0-3	0-0 1-2 2-2 0-0 4-7 2-2	5 2 3 4 2 2	11 3 4 8 16 2	0 0 1 2 5 2	MIN 33 13 14 28 38 29	
Player Norris - F Kessens - F Taylor - F Edwards - G Obasohan - G Coleman Hale	FG 4-8 1-3 1-1 3-8 6-15 0-5 4-9	3-6 00 2-6 0-3 0-3 2-5	0-0 1-2 2-2 0-0 4-7 2-2 0-0	5 2 3 4 2 2 3	11 3 4 8 16 2 10	0 0 1 2 5 2 0	MIN 33 13 14 28 38 29 18	
Player Norris - F Kessens - F Taylor - F Edwards - G Obasohan - G Coleman Hale Austin	FG 4-8 1-3 1-1 3-8 6-15 0-5 4-9 1-2	3-6 00 2-6 0-3 0-3 2-5 1-2	0-0 1-2 2-2 0-0 4-7 2-2 0-0 0-0 0-0	5 2 3 4 2 2 3 1	11 3 4 8 16 2 10 3	0 0 1 2 5 2 0 0	MIN 33 13 14 28 38 29 18 6	
Player Norris - F Kessens - F Taylor - F Edwards - G Obasohan - G Coleman Hale Austin Hall	FG 4-8 1-3 1-1 3-8 6-15 0-5 4-9 1-2	3-6 00 2-6 0-3 0-3 2-5 1-2	0-0 1-2 2-2 0-0 4-7 2-2 0-0 0-0 0-0	5 2 3 4 2 2 3 1 10	11 3 4 8 16 2 10 3	0 0 1 2 5 2 0 0	MIN 33 13 14 28 38 29 18 6	
Player Norris - F Kessens - F Taylor - F Edwards - G Obasohan - G Coleman Hale Austin Hall TEAM	FG 4-8 1-3 1-1 3-8 6-15 0-5 4-9 1-2 2-4	3-6 00 2-6 0-3 0-3 2-5 1-2 0-0 8-25	0-0 1-2 2-2 0-0 4-7 2-2 0-0 0-0 2-36 11-16	5 2 3 4 2 2 3 1 10 4	11 3 4 8 16 2 10 3 6 6 6 3	0 0 1 2 5 2 0 0 0 0 0 10	MIN 33 13 14 28 38 29 18 6 21	
Player Norris - F Kessens - F Taylor - F Edwards - G Obasohan - G Coleman Hale Austin Hall TEAM Totals	FG 4-8 1-3 1-1 3-8 6-15 0-5 4-9 1-2 2-4 22-55	3-6 00 2-6 0-3 0-3 2-5 1-2 0-0 8-25 Half	0-0 1-2 2-2 0-0 4-7 2-2 0-0 0-0 2-36 11-16 (32)	5 2 3 4 2 2 3 1 10 4	11 3 4 8 16 2 10 3 6 6 6 7 6 7 6 7 7	0 0 1 2 5 2 0 0 0 0 0 10	MIN 33 13 14 28 38 29 18 6 21	
Player Norris - F Kessens - F Taylor - F Edwards - G Obasohan - G Coleman Hale Austin Hall TEAM TEAM Totals FG%	FG 4-8 1-3 1-1 3-8 6-15 0-5 4-9 1-2 2-4 22-55	3-6 0-0 2-6 0-3 2-5 1-2 0-0 8-25 Half 462 (1	0-0 1-2 2-2 0-0 4-7 2-2 0-0 0-0 2-36 11-16 (32) 2-26)	5 2 3 4 2 2 3 1 10 4	11 3 4 8 16 2 10 3 6 6 63 F	0 0 1 2 5 2 0 0 0 0 0 0 0 0 0 0 0 0 0 0 0 0 0	MIN 33 13 14 28 38 29 18 6 21	
Player Norris - F Kessens - F Taylor - F Edwards - G Obasohan - G Coleman Hale Austin Hall TEAM Totals	FG 4-8 1-3 1-1 3-8 6-15 0-5 4-9 1-2 2-4 22-55	3-6 00 2-6 0-3 0-3 2-5 1-2 0-0 8-25 Half	0-0 1-2 2-2 0-0 4-7 2-2 0-0 0-0 2-36 11-16 (32) 2-26) 5-15)	5 2 3 4 2 2 3 1 10 4	11 3 4 8 16 2 10 3 6 6 6 F	0 0 1 2 5 2 0 0 0 0 0 10	MIN 33 13 14 28 38 29 18 6 21	

44

GAME 24 Alabama Florida

Feb. 13, 2016 • Gainesville, Fla. O'Connell Center • 12,045

61

55

Alabama defeated Florida on the road on, 61-55. The win snapped an 11-game losing streak to the Gators and also marks the first time the Tide has won in Gainesville since Feb. 25, 1995 (10 straight losses).

The Tide had to overcome adversity to clinch its fourth straight win and fifth win over its last six games. Leading 48-44 with 5:35 to play, senior Retin Obasohan was charged with his fifth foul.

Arthur Edwards fouled out just 13 seconds later, but Alabama responded by holding Florida to 0-of-6 from the field over the next two minutes. In doing so, Alabama was able to extend its lead going on a 9-4 run over the next 5:03 to stretch its lead to 57-49 with 39 seconds remaining.

Obasohan was one of four Alabama players to reach double-figures with a game-high 15 points to go along with team highs of seven rebounds and two assists. Junior Jimmie Taylor had a big game as he finished with 11, including a couple of thunderous dunks late in the game, to go along with five blocked shots. Sophomore Justin Coleman and junior Shannon Hale each added 10 points off the bench.

Coleman ended the first half with a buzzerbeating three-pointer as Alabama trailed by four at halftime, 27-23. Both teams shot just 30 percent in the opening frame (9-of-30). Florida outrebounded the Tide 26-18 with 10 offensive rebounds.

The Tide pulled even with the Gators early in the second half, but would not take a lead until midway through the half. A 7-0 run over 2:16 gave Alabama a six-point lead, up 47-41, with 6:34 to play.

ALABA	MA						61
Player	FG	3FG	FT	R	TP	A	MIN
Norris - F	2-8	1-3	2-2	6	7	2	35
Kessens - F	2-2	0-0	0-3	2	4	1	13
Taylor - F	5-7	0-0	1-3	4	11	2	27
Edwards - G	2-6	0-2	0-0	1	4	1	22
Obasohan - G	6-16	1-1	2-6	7	15	2	31
Schaffer	0-0	0-0	0-0	0	0	0	1
Coleman	2-5	2-4	4-4	2	10	1	26
Hale	2-5	1-1	5-6	2	10	1	25
Austin	0-1	0-1	0-0	2	0	0	9
Hall	0-0	0-0	0-0	3	0	0	12
TEAM				6			
Totals	21-50	5-12	14-24	35	61	10	200
		Half			F	inal	
FG%		.300 (9				420	
3FG%		.429 (417	
FT%		1.000	(2-2)		.:	583	
FLORID	A						55
Player	FG	3FG	FT	R	ТР	A	MIN
Robinson - F	0-5	0-3	2-2	12	2	0	26
Finney-Smith -	F 3-8	0-2	6-7	9	12	0	34
Egbunu - C	2-9	0-0	6-14	11	10	0	32
Allen - G	5-12	1-5	1-2	4	12	2	34
Chiozza - G	3-12	0-4	1-2	4	7	2	28
Hill	1-3	0-1	0-0	1	2	0	8
Francis-Ramire	z 0-3	0-2	0-0	1	0	1	10
Hayes	0-0	0-0	0-0	0	0	0	6
Leon	4-11	2-4	0-0	5	10	0	21
Rimmer	0-0	0-0	0-0	1	0	0	1
TEAM				6			
Totals	18-63	3-21	16-27	54	55	5	200
FG%		Half .300 (9-30)			inal 286	
3FG% FT%		.222 (.778 (· · ·			143 593	

GAME 25

ALABAMA Florida

Feb. 17, 2016 • Baton Rouge, La. Pete Maravich Assembly Center • 10,703

Alabama defeated Florida on the road on, 61-55. The win snapped an 11-game losing streak to the Gators and also marks the first time the Tide has won in Gainesville since Feb. 25, 1995 (10 straight losses).

Senior Retin Obasohan scored a career-high 35 points, including 23 in the second half, to lead the Alabama men's basketball to an impressive 76-69 victory over league-leaders LSU on Wednesday night in Baton Rouge, La. Obasohan, who also eclipsed the 1,000-point mark for his career, became the first Crimson Tide player to score 35 points in a game since Trevor Releford went for 35 in triple overtime at LSU on Feb. 23, 2013.

Obasohan was not the only Alabama player to shine, as Justin Coleman scored 21 points on the strength of a career-best five three pointers, while Arthur Edwards scored 12 points. Combined, the trio accounted for 68 of the Tide's 76 points on the night.

Alabama used two second half runs to take control of the game. Down 46-38 with 15:49 to play, the Tide used a 10-1 run to take its first lead in the second half. Obasohan scored his 1,000th career point on an 18-foot jumper with 5:54 left to tie the game at 53-53. Later in the half, a 7-0 run at the 3:26 mark gave Alabama control of the game, 69-62.

LSU built a first half lead on the back of a 13-3 run over four-plus minutes and took a 36-31 lead to the locker room.

Obasohan finished 11-of-18 from the field and a perfect 11-of-11 at the foul throw line. Sophomore Riley Norris also played impressively, as he recorded a career-high 16 rebounds.

ALABAN							<u>76</u>
Player	FG	3FG	FT	R	TP	A	MIN
Kessens - F	0-0	0-0	0-0	3	0	0	13
Taylor - F	2-4	0-0	0-0	5	4	0	25
Norris - F	1-7	0-4	0-0	16	2	0	35
Edwards - G	4-9	4-9	0-0	3	12	2	35
Obasohan - G	11-18	2-7	11-11	4	35	3	35
Coleman	6-10	5-8	4-5	1	21	5	26
Hale	1-6	0-5	0-0	2	2	0	19
Austin	0-0	0-0	0-0	0	0	0	2
Hall	0-0	0-0	0-0	4	0	0	10
TEAM				1			
Totals	25-54	11-33	15-18	39	76	10	200
FG% 3FG% FT%		Half (414 (1 278 (5 1.000 (2-29) 5-18)		-	inal 463 333 883	
LSU		1.000	(2 2)			005	69
Player	FG	3FG	FT	R	ТР	Α	MIN
Simmons- F	5-10	0-0	10-19	10	20	3	38
Victor II - F	7-13	0-0	7-8	7	21	1	30
Blakeney- C	1-6	0-2	1-4	4	3	4	36
Hornsby- G	6-12	4-8	2-2	5	18	1	38
	6-12 2-10	4-8 1-8	2-2 0-0	5 5	18 5	2	38
Quarterman- G							
<u>Quarterman- G</u> Robinson III	2-10	1-8	0-0	5	5	2	31
Hornsby- G Quarterman- G Robinson III Gray Patterson	2-10 0-1	1-8 0-0	0-0	5 0	5	2	31 6
Quarterman- G Robinson III Gray	2-10 0-1 0-2	1-8 0-0 0-1	0-0 0-2 0-0	5 0 0	5 0 0	2 0 2	31 6 9
Quarterman- G Robinson III Gray Patterson	2-10 0-1 0-2 1-2	1-8 0-0 0-1 0-1	0-0 0-2 0-0 0-0	5 0 0 0	5 0 0 2	2 0 2 3	31 6 9 10
Quarterman- G Robinson III Gray Patterson Epps	2-10 0-1 0-2 1-2	1-8 0-0 0-1 0-1	0-0 0-2 0-0 0-0	5 0 0 0 1	5 0 0 2	2 0 2 3	31 6 9 10

GAME 26

76

69

MISSISSIPPI STATE
ALABAMA

Feb. 20, 2016 • Tuscaloosa, Ala. Coleman Coliseum • 15,383

67

61

Alabama fell to Mississippi State, 67-61, in front of a sellout crowd at Coleman Coliseum. Shannon Hale finished with a season-high 22 points, but a late run by the Bulldogs helped snap a six-game losing streak to the Tide in the series.

Playing in front of its fourth home sellout of the season, Alabama cut the Mississippi State lead to one point, 58-57, late in the contest. However, the Bulldogs went on 9-4 run the rest of the way to seal the win.

Retin Obasohan scored 22 points to go along with six rebounds and three steals. It marked his 12th game of scoring 20 or more points and 20th double-figure scoring game of the year. Combined, Obasohan and Hale scored 44 of Alabama's 61 points.

The Bulldogs pulled away with a 15-3 run over 9:19 in the first half to take a 27-18 lead with 3:28 on the clock. Alabama battled back and Obasohan hit a buzzer-beating shot to trim the Bulldogs lead to 32-29.

The second half began with a pair of technical fouls on each team. Mississippi State's Gavin Ware was called for the first one with 17:46 to play. Just 15 seconds later, Alabama head coach Avery Johnson was whistled for his first technical foul of the season. That seemed to ignite the Tide, as it used a 7-0 run to pull within one point at 41-40 with 14:42 remaining.

However, Mississippi State immediately answered with a 6-0 run of their own to stretch its lead back up to seven, 48-41, with 11:02 left.

Trailing 58-51 with 6:05 left, Alabama refused to go away and rallied for six consecutive points late to make it a one point game with 4:27 to play. But the Tide could not get any closer as Mississippi State claimed its first win in Tuscaloosa since Jan. 19, 2008.

	3FG 0-0 3-4 0-1 0-0 2-7 1-2 0-2 0-2 0-0 1-1 7-17 Half 480 (1 .444 (.571 (2-25) (4-9)	R 3 4 1 6 4 3 4 0 3 5 5 33	2	A 1 0 3 0 3 1 0 0 0 0 0 0 8 inal 491 412 533	MIN 17 377 299 277 377 222 188 1 1 33 200
5-10 4-7 1-2 5-13 3-7 1-3 0-0 2-3 26-53	3-4 0-1 2-7 1-2 0-2 0-0 1-1 7-17 Half 480 (1 .444 (2-3 2-4 1-2 0-0 0-0 0-0 0-2 8-15 (32) 2-25) (4-9)	4 1 6 4 3 4 0 3 5	15 10 3 13 7 2 0 5 5 67 F	0 3 0 3 1 0 0 0 0 0 8 inal 491 412	37 29 27 37 22 18 1 13 200
4-7 1-2 5-13 3-7 1-3 0-0 2-3 26-53	0-1 0-0 2-7 1-2 0-2 0-0 1-1 7-17 Half 480 (1 .444 (2-4 1-2 0-0 0-0 0-2 8-15 (32) 2-25) (4-9)	1 6 4 3 4 0 3 5	10 3 13 7 2 0 5 67 F 	3 0 3 1 0 0 0 0 8 inal 491 412	29 27 37 22 18 1 13 200
1-2 5-13 3-7 1-3 0-0 2-3 26-53	0-0 2-7 1-2 0-2 1-1 1-1 7-17 Half 480 (1 .444 (1-2 1-2 0-0 0-0 0-2 8-15 (32) 2-25) (4-9)	6 4 3 4 0 3 5	3 13 7 2 0 5 5 67 F	0 3 1 0 0 0 0 8 inal 491 412	27 37 22 18 1 13 200
5-13 3-7 1-3 0-0 2-3 26-53	2-7 1-2 0-2 0-0 1-1 7-17 Half 480 (1 .444 (1-2 0-0 0-0 0-2 8-15 (32) 2-25) (4-9)	4 3 4 0 3 5	13 7 2 0 5 67 F	3 1 0 0 0 8 inal 491 412	37 22 18 1 13 200
3-7 1-3 0-0 2-3 26-53	1-2 0-2 1-1 7-17 Half 480 (1 .444 (0-0 0-0 0-2 8-15 (32) 2-25) (4-9)	3 4 0 3 5	7 2 0 5 67 F	1 0 0 0 8 inal 491 412	22 18 1 13 200
1-3 0-0 2-3 26-53	0-2 0-0 1-1 7-17 Half 480 (1 .444 (0-0 0-2 8-15 (32) 2-25) (4-9)	4 0 3 5	2 0 5 67 F	0 0 0 8 inal 491 412	18 1 13 200
0-0 2-3 26-53	0-0 1-1 7-17 Half 480 (1 .444 (0-0 0-2 8-15 (32) 2-25) (4-9)	0 3 5	0 5 67 F	0 0 8 inal 491 412	1 13 200
2-3 26-53	1-1 7-17 Half 480 (1 .444 (0-2 8-15 (32) 2-25) (4-9)	3	5 67 F	0 8 inal 491 412	13 200
<u>26-53</u>	7-17 Half 480 (1 .444 (8-15 (32) (2-25) (4-9)	5	67 F	8 inal 491 412	200
	Half 480 (1 .444 ((32) 2-25) (4-9)		F	inal 491 412	
	Half 480 (1 .444 ((32) 2-25) (4-9)	33	F	inal 491 412	
	480 (1 .444 (2-25) (4-9)		2	491 412	
A	.571 ((4-7)			533	
IA						
						61
FG	3FG	FT	R	TP	A	MIN
0-0	0-0	0-0	4	0	0	24
0-0	0-0	0-0	2	0	1	13
4-4	0-0	0-3	5	8	0	22
2-11	1-7	0-0	7	5	1	35
8-18	1-4	5-8	6	22	3	39
0-2	0-2	1-3	2	1	3	24
7-15	4-8	4-5	5	22	0	26
0-1	0-0	0-0	0	0	0	2
1-1	0-0	1-2	4	3	0	15
			1			
	Half 400 (1	(29) 0-25)	36		inal	200
	0-2 7-15 0-1 1-1 22-52	0-2 0-2 7-15 4-8 0-1 0-0 1-1 0-0 22-52 6-21 Half .400 (1	0-2 0-2 1-3 7-15 4-8 4-5 0-1 0-0 0-0 1-1 0-0 1-2 22-52 6-21 11-21 Half (29) .400 (10-25)	0-2 0-2 1-3 2 7-15 4-8 4-5 5 0-1 0-0 0-0 0 1-1 0-0 1-2 4 1 1 1 1 22-52 6-21 1 1-21 Half (29) .400 (10-25) .400	$\begin{array}{cccccccccccccccccccccccccccccccccccc$	$\begin{array}{c ccccccccccccccccccccccccccccccccccc$

www.	R	oll	IDE.	COM
------	---	-----	------	-----

RADIO-TV CHART



6-7 • 225 • Jr. NICK KING Memphis, Tenn. (Memphis)



6-7 • 203 • So. RILEY NORRIS Albertville, Ala.

Albertville, Ala. (Albertville HS)



5-11 • 160 • Fr. LAWSON SCHAFFER Cullman, Ala. (Cullman HS)



MICHAEL KESSENS Nyon, Switzerland (Longwood)



ARTHUR EDWARDS

Washington, D.C. (New Mexico)



5-10 • 168 • So. JUSTIN COLEMAN Birmingham, Ala. (Wenonah HS)



Greenwood, Ala. (Greenwood HS)



Johnson City, Tenn. (Christ School)



Theodore, Ala. (Theodore HS)



Houston, Texas (Texas A&M)



Montgomery, Ala. (Carver Montgomery HS)





RETIN OBASOHAN Antwerp, Belgium (K.A. Redingenhof Leuven)



Luverne, Ala. (Luverne HS)

