Texas A&M Media Relations • www. 12thMan.com

Men's Basketball Contact: Adam Quisenberry / E-Mail: aquisenberry@athletics.tamu.edu / 0: (979) 862-5453/ C: (713) 582-5135

### **MEDIA COVERAGE**

Dan Shulman Jay Bilas	ESPN Play-by-Play Commentary Reporter
Dave South	OAM (Bryan-College Station)Play-by-PlayCommentary
	Sirius (Ch. 8) / XM (Ch. 8)

### **2015-16 SCHEDULE**

N 13	USC UPSTATE (SEC Network+)	,
N 16	SOUTHEASTERN LOUISIANA (SEC Network+)	,
N 19 †	TAMU-CORPUS CHRISTI (SEC Network+)	W, 95-70
N 21	UNC ASHEVILLE (SEC Network+)	W, 75-47
N 25 †	Texas (AXS TV)	W, 84-73
N 26 †	#10 Gonzaga	W, 62-61
N 27 †	Syracuse	L, 74-67
D 2	FLORIDA GULF COAST (SEC Network+)	W, 75-65
D 5	at Arizona State (ESPN2)	L, 67-54
D 12	KANSAS STATE (SEC Network)	W, 78-68
D 19	#16 BAYLOR (ESPNU)	W, 80-61
D 29	CAL POLY (SEC Network+)	W, 62-83
J 2 *	ARKANSAS (SEC Network)	W, 92-69
J 6 *	at Mississippi State (SEC Network)	W, 61-60
J 9 *	at Tennessee (SEC Network)	W, 92-88
J 12 *	FLORIDA (ESPN/SEC Network)	W, 71-68
J 16 *	at Georgia (ESPNU)	W, 79-45
J 19 *	LSU (ESPN)	W, 71-57
J 23 *	MISSOURI (SEC Network)	W, 66-53
J 27 *	at Arkansas (ESPNU)	L, 74-71
J 30	#14 IOWA STATE (ESPN)	W, 72-62
F 4 *	at Vanderbilt (ESPN2)	L, 77-60
F 6 *	#25 SOUTH CAROLINA (ESPNU)	L, 81-78
F 10 *	at Alabama (SEC Network)	L, 63-62
F 13*	at LSU (CBS)	L, 76-71
F 16 *	OLE MISS (ESPN/ESPNU)	W, 71-56
F 20 *	KENTUCKY (ESPN)	5:30 PM
F 24 *	MISSISSIPPI STATE (ESPN2)	6:00 PM
F 27 *	at Missouri (ESPNU)	3:00 PM
M 1 *	at Auburn (ESPNU)	8:00 PM
M5 *	VANDERBILT (ESPN/ESPN2)	11:00 AM
M 9-13 !	SEC TOURNAMENT	

\* - SEC Game / ! - SEC Tournament (Nashville, Tenn.) † - Battle4Atlantis (Paradise Island, Bahamas) All Times Central

### **SOCIAL MEDIA**

TWITTER	@AggieMensHoops
	@AggiesBTB
FACEBOOK	Facebook.com/AggieMensHoops
	#12thMan #AggieHoops



### \*\*\*KENTUCKY WILDCATS

Record	20-6, 10-3 SEC
Ranking	
Streak	Won 4
Last 5 / Last 10	4-1 / 7-3
On the Road (In S	<b>EC Play)</b> 3-5 (3-3)
Last Game	Feb. 18
	at $^{\text{#}14}$ Kentucky 80, Tennessee 70
Head Coach	John Calipari (Clarion `82)
Overall Record.	613-182 (24 <sup>th</sup> Season)
at Kentucky	210-44 (7 <sup>th</sup> Season)
vs. Texas A&M	4-1

# AM.

### \*\*\*TEXAS A&M AGGIES

<b>Record</b>
<b>Ranking</b> RV / No. 24 (USAT)
Streak Won 1
<b>Last 5 / Last 10</b> 1-4 / 5-5
At Home (In SEC Play) 14-1 (3-1)
<b>Last Game</b> Feb. 16
at Texas A&M 71, Ole Miss 56
Head Coach Billy Kennedy (SE Louisiana `86)
<b>Overall Record</b> 301-247 (18 <sup>th</sup> Season)
at Texas A&M90-68 (5th Season)
vs. Kentucky 1-3

### A&M PROBABLE STARTERS (MOST COMMON LINEUP)

## Anthony Collins Houston, Texas

(Westbury Christian / USF)

points	rebounds	assists	minutes
5.1	1.5	4.5	26.7

Alex Caruso
College Station, Texas

points	rebounds	ASSISTS	minutes
8.1	3.3	4.9	28.1

(A&M Consolidated HS)

Danuel House
Fresno, Texas
(Hightower HS / Univ. of Houston)

POINTS	rebounds	assists	MINUTES
15.6	5.1	2.4	30.9

Jalen Jones
Dallas, Texas
(Kimball HS / SMU)

POINTS	REBOUNDS	assists	minutes
15.6	7.0	0.6	27.1

Tyler Davis
Plano, Texas
(Plano West HS)

points	rebounds	BLOCKS	minutes
10.8	5.6	0.9	22.2

### G • 6-1 • 184 • Sr [Grad]-TR • 26 gp / 26 gs

Quick Notes: Senior transfer who brings experience and a steady hand to run the point on the Aggie attack ... Owns a 2.8 assist-to-turnover ratio this season ... Scored 15 points with six assists in the win over Texas (11/25) ... Played four seasons (2011-15) at USF, missing most of the 13-14 campaign due to injury to be granted a medical redshirt ... Stands out as third among active NCAA players with in assists with 687 dimes.

#### G • 6-5 • 186 • Sr-3L • 26 gp / 26 gs

**Quick Notes:**  $2^{nd}$  Team Preseason All-SEC selection (SEC coaches) ... Led the league in steals last season with 69 (2.1 per game) 8 paced the conference in assists (182 / 5.7 per game) for the  $2^{nd}$  straight season, becoming the first SEC player to do so since Nick Calathes (UF '08-09) ... Enters the UK game as the active NCAA Division I & Texas A&M leader in career steals (258) ... Also ranks  $2^{nd}$  in A&M record books with 591 career assists.

#### G • 6-7 • 212 • Sr-1L • 25 gp / 23 gs

Quick Notes: Averaged 17.6 points during three games at the Battle4Atlantis, contributing 19 points against Texas & Gonzaga earning All-Tournament honors ... Scored 24 points at Arkansas (1/27) & 20 vs ISU (1/30), marking his 12th & 13th games of 20 or motr points at A&M ... 1st Team Preseason All-SEC selection after garnering 1st Team All-SEC accolades last season ... Named to the watch lists for the Naismith, Wooden & Jerry West SG Awards.

### G/F $\cdot$ 6-7 $\cdot$ 220 $\cdot$ Sr-1L $\cdot$ 22 gp / 17 gs

Quick Notes: Has reached the 20-point mark nine times this season, including 28 in the SEC opener vs. Arkansas (1/2) and 27 at Tennessee (1/9) ... Missed the first four games of the 2015-16 season ... Earned 2<sup>nd</sup> Team All-SEC honors a year ago ... Named Naismith Trophy Player of the Week (1/12) & twice SEC Player of the Week (1/4 & 1/18) ... Honored with spot on Oscar Robertson Trophy & Naismith Trophy midseason watch lists.

#### C • 6-10 • 265 • Fr-HS • 24 gp / 22 gs

Quick Notes: Talented freshman who stands out as one of the SEC's best rookies ... Named SEC Freshman of the Week on Dec. 21 after win over #16 Baylor (12/19) ... Notched first career double-double vs. SLU (11/16), finishing with 18 points & 12 rebounds ... Honored as Mr. Basketball in the state of Texas by the Texas Association of Basketball Coaches following a standout season at Plano West HS ... Selected SEC Freshman of the Week on Dec. 21.



### **HEAD COACH BILLY KENNEDY**



Billy Kennedy is in his fifth season as the head coach of the Aggie basketball program. His teams have won four conference titles and made five trips to the postseason.

#### THE KENNEDY FILE

BORN	February 2, 1964	
HOMETOWN	Metairie, Louisiana	
WIFE	the former Mary Ethredge	
CHILDREN	Will, Lexie, Brooks, Anna Cate	
HIGH SCHOOL	Holy Cross High School, 1982	
	utheastern Louisiana University Social Studies Education, 1986)	

#### **HEAD COACHING RECORD**

NO NECOND	JOALIIII	IILAD C
24-34	Y (2 years)	CENTENARY
	10-20	1997-98
	14-14	1998-99
SIANA (6 years) 80-92	TERN LOUISIA	SOUTHEAST
	10-17	1999-00
	8-21	2000-01
	7-20	2001-02
	11-16	2002-03
SLC Champs	20-9	2003-04
SLC Champs/NCAA 1st Rd	24-9	2004-05
rs) 107-53	TATE (5 years	MURRAY ST
	16-14	2006-07
	18-13	2007-08
	19-12	2008-09
OVC Champs/NCAA 2nd Rd	31-5	2009-10
OVC Champs/NIT	23-9	2010-11
90-68	1 (5 <sup>th</sup> year)	TEXAS A&M
	14-18	2011-12
	18-15	2012-13
CBI Quarterfinals	18-16	2013-14
NIT	21-12	2014-15
•	19-7	2015-16

### **KENNEDY NOTABLES**

TOTAL (18th year)

• 2010 & 2011 Ohio Valley Conference Coach of the Year

301-247

2

- Led team to 54 wins, two league titles and two trips to postseason in final seasons at Murray State
- His teams have averaged 20 wins over his last 10 seasons as a head coach, earning four league titles and making five trips to the postseason (2 NCAA, 2 NIT. 1 CBI)
- His 13th-seeded Racers knocked off No. 4-seed Vanderbilt in the 2010 NCAA Tournament, and came within two points of taking down eventual national finalist Butler
- Named NABC District 19 Coach of the Year and a finalist for the Skip Prosser and Hugh Durham awards following the 2009-10 season
- 10-time Coach of the Year honoree
- Was an assistant on the 1990-91 Texas A&M team under Kermit Davis, Jr.
- FCA's John Lotz "Barnabas" Award winner at the 2011 NCAA Final Four

### THE AGGIE RESERVES

**Kobie Eubanks** 

Fort Lauderdale, Fla. Our Savior New American School [New York]

G • 6-5 • 218 • Fr-HS • 3 gp / 0 gs

Quick Notes: Freshman who joined the squad in mid-December ... Made his Texas A&M debut, scoring three points at Georgia (1/16).

points	rebounds
1.0	0.7
assists	minutes
0.3	2.3

D.J. Hogg Plano, Texas

(Plano West HS)

G • 6-8 • 216 • Fr-HS • 26 gp / 3 gs

Quick Notes: Talented true freshman who is regarded as one of the top shooters nationally in the incoming class ... Scored 20 points in his college debut vs. USC Upstate (11/13), going 7-of-11 from the floor with a 5-of-9 mark from 3-point range ... Named to preseason watch list for 2016 Julius Erving Small Forward of the Year Award.

points	rebounds
6.3	3.0
assists	minutes
1.0	18.3

Admon Gilder

Dallas, Texas (Madison HS)

G • 6-3 • 186 • Fr-HS • 25 gp / 0 gs

Quick Notes: Well-rounded rookie who has been impressive during his first 25 collegiate games, including a 16-point outing during the season-opener against USC Upstate (11/13) ... 2015 Gatorade Texas Player of the Year and Parade All-American ... Three-time TABA All-State selection at Dallas Madison High School.

points	rebounds
6.8	2.2
assists	minutes
1.5	18.8

Tonny Trocha-Morelos Cartagena, Colombia (Mayor Jose Celestino Mutis)

C • 6-10 • 229 • So-1L • 26 gp / 11 gs

**Quick Notes:** Made 10 consecutive starts to begin the campaign . Scored a personal best 15 against A&M-Corpus Christi (11/19) Notched 12 points against UNC Asheville (11/21) while pulling down a career-best nine rebounds ... Hit four 3-pointers and went 5-of-6 from field for 14 points in win over Gonzaga (11/26) ... Collected 1st career double-double vs. Arkansas (1/2).

points	rebounds
6.8	4.1
assists	minutes
1.0	17.9

**Juan Aparicio** Bogotá, Colombia

(Second Baptist HS [Houston])

G • 6-4 • 196 • Sr-1L • 9 gp / 0 gs

Quick Notes: Has seen action during the closing minutes of nine games this season, playing a total of 18 minutes.

	0.1	2.0
	assists	minutes
	0.6	0.0
6	points	rebounds

**Chris Collins** 

Friendswood, Texas (Friendswood HS)

G • 6-2 • 178 • So-1L • 0 gp / 0 gs

Quick Notes: Appeared in three games during his first season in Aggieland last year (14-15), playing a total of five minutes.

t f	points	rebounds	
·   -		_	
	assists	minutes	
	_	_	

Frank Byers Dallas, Texas

(South Oack Cliff HS)

G • 5-9 • 168 • Fr-HS • 6 gp / 0 gs

Quick Notes: Made his Texas A&M debut vs. Southeastern Louisiana (11/16).

1	points	rebounds
	0.3	0.0
	assists	minutes
	0.0	1.0

Kvle Dobbins

**Houston, Texas** (Memorial HS)

G • 6-0 • 175 • Sr-2L • 12 gp / 0 gs

Quick Notes: Energetic guard who has played in 32 games during his A&M career, including nine games this season ... Has dished out five assists this year.

points	rebounds
1.1	0.2
assists	minutes
0.4	1.8

T.J. Distefano **College Station, Texas** 

(St. Joseph HS)

G • 6-2 • 160 • Fr-HS • 8 gp / 0 gs

Quick Notes: Local product who played his prep career at St. Joseph High School ... Has played in eight games this season, totaling 11 minutes on the court.

points	rebounds
0.0	0.3
assists	minutes
0.0	1.4

Tavario Miller

Long Island, Bahamas (Wheatley HS [Houston])

Quick Notes: Valuable reserve who brings energy and toughness of the A&M bench ... Has played in 25 games this season, pulling down 10 rebounds vs. Missouri (1/23) during his first career start ... Grabbed 8 boards vs. Ole Miss (2/16) Took a step forward on the court last season as a sophomore, playing in 25 games and averaging 11.3 minutes per contest.

points	rebounds
2.2	3.9
assists	minutes
0.4	11.2

F • 6-7 • 226 • Jr-2L • 25 gp / 1 gs

### **Opening Tips**

- Texas A&M looks to close the gap in the SEC race Saturday evening when the Aggies host No. 14 Kentucky ... The Wildcats maintain the top spot in the SEC standings with a 10-3 league mark, but the Aggies are close behind in a tie for third with an 8-5 conference record.
- The series between the Aggies & Wildcats has been a closely contested one since Texas A&M joined the SEC for the 2012-13 season ... The two schools have faced off four times in league play with two games going into overtime, including last season's double-overtime thriller at Reed Arena that stood out as UK's closest call during an undefeated regular season run.
- Along the way to earning First-Team All-SEC honors last season, senior **Danuel House** garnered national attention for his impressive outing vs. Kentucky during the Aggies' double overtime loss to the 'Cats ... Only Auburn's Antoine Mason, who scored 28 points vs. Kentucky on Feb. 21, put up more than House's 25 points against the Wildcats during their undefeated regular season run.
- The Aggies have already faced off against four ranked teams this season and own a 3-1 record in those contests ... Two of the wins have come inside Reed Arena where A&M defeated No. 16 Baylor 80-61 on Dec. 19 and No. 14 Iowa State 72-62 on Jan. 31.
- Senior **Alex Caruso** is coming off a milestone performance, scoring four points Tuesday against Ole Miss to become the 35<sup>th</sup> member of Texas A&M's 1,000-Point Club with exactly 1,000 points during his A&M tenure ..
- Already A&M's all-time steals leader with 258 career take-aways, **Caruso** is approaching another top spot in program history as he enters the UK game with 591 career assists ... His assist total trails only David Edwards, who dished out 602 dimes for the Maroon & White from 1991-94.

### **Texas A&M vs. Ranked Teams This Season**

Texas A&M has faced four ranked teams this season, owning a 3-1 in those contests. Two of the victories have come inside Reed Arena while Nov. 26th's victory over then 10th-ranked Gonzaga came in the Bahamas during the Battle4Atlantis.

AGGIES VS. RANKED TEAMS			
<u>Date</u>	<u>Opponent</u>	<u>Score</u>	<b>Leading Scorer</b>
Nov. 26	#16 Gonzaga (Bahamas)	.W, 62-61	House (19)
Dec. 19	<sup>#16</sup> Baylor	.W, 80-61	House, Jones (17)
Jan. 31	<sup>#14</sup> Iowa State	.W, 72-62	House (20)
Feb. 6	#25 South Carolina	.L. 81-78(	Caruso, House (16)

### **Caruso Set School Record for Steals; Approaching Assists Record**

With a first period steal against Arkansas on Jan. 2, Caruso passed David Edwards on Aggie basketball's list of all-time steals to become A&M's career leader. The College Station native now has 258 career take-aways.

Additionally, Caruso notched his 500th career assist during the Dec. 12th win over Kansas State. Caruso native currently has 591 during his A&M career to rank second in school history behind only David Edwards (1991-94) who owns first place with 602 career assists.

TEXAS A&M ALL-TIME STEALS		
Rk Player	Years	Career Stl
1. ALEX CARUSO	2012-Present	258
2. David Edwards	1991-94	228
3. Todd Holloway	1983-87	208

TEXAS A&M ALL-TIME ASSISTS					
Rk	Player	Years	Career Assists		
1.	David Edwards	1991-94	602		
2.	ALEX CARUSO	2012-Present	591		
3	Rernard King	1999-03	550		

### A&M Searching for Ninth 20-Win Season in 12 Years

An 80-55 victory over Auburn on Feb. 28 of last season stood out as the team's  $20^{\text{th}}$  win of the season.

The 20-win season was the  $14^{th}$  in program history and the first since the 2010-11 campaign. Texas A&M has won 20 or more games in eight of the last 11 seasons.

### **Kennedy Notches Career Win No. 300**

Aggie head coach Billy Kennedy has enjoyed successful coaching stops at Centenary (1997-99), Southeastern Louisiana (1999-05), Murray State (2006-11) and now Texas A&M (2011-).

On Jan. 30 when the Aggies earned a 72-62 victory over No. 14 lowa State, Kennedy hit a career milestone as he captured his 300th victory as a collegiate head coach.

Kennedy enters the Kentucky game with a career record of 301-247 in 18 seasons as a collegiate head coach.





### **SERIES HISTORY: KENTUCKY**

### Kentucky leads 5-2 A&M streak: Lost 3

- Saturday will be the eighth meeting between the Aggies & Wildcats on the hardwood and the fifth in SEC league play.
- The two schools first met during the 1941-42 season when the 'Cats earned a 49-29 victory.
- Last year on Jan. 10, the top-ranked Wildcats got their biggest scare of what would be an undefeated regular season as they edged the Aggies 70-64 in double overtime at Reed Arena ... Danuel House led the way for the Aggies with 25 points.
- · A&M's Billy Kennedy is 1-3 against Kentucky.
- Kennedy's head coaching counterpart, UK's John Calipari, is 4-1 all-time against the Aggies ... Before his tenure at UK, his lone contest against Texas A&M came on March 22, 2007, while coaching at Memphis ... The Tigers defeated the Aggies 65-64 during the NCAA Tournament's South Regional semifinal at San Antonio's Alamodome.

#### **SERIES RECORDS**

In College Station:	UK, 2-0
At Reed Arena:	UK, 2-0
In Lexington:	Series tied, 2-2
At Rupp Arena:	A&M, 2-1
Current Win Streak:	UK, 3 games
Longest Texas A&M Win Streak:	2 games
Largest A&M Win:	12 (83-71, 1/12/13)
Billy Kennedy vs Kentucky:	1-3
John Calipari vs Texas A&M:	4-1

#### **LAST 10 MEETINGS (UK LEADS 5-2)**

Date AM/Op RkSite				Score
1941-42		_	L	29-49
1946-47		Lexington	L	18-84
1978 D2	2 17/11	Lexington	W	73-69
2013 J1	2	Lexington	W	83-71
2013 J1	8	College Station	L	67-72 (OT)
2014 J 2	1 -/14	Lexington	L	51-68
2015 I 1	0 -/1	Lexington	L	64-70 (20T)

#### TALE OF THE TAPE

	::: <b>-</b> :::	
A&M		UK
75.9	points/game	78.8
65.4	opp. points/game	67.0
+10.5	scoring margin	+11.8
.458	field goal %	473
	opp. field goal %	
.363	3-point %	351
	free throw %	
38.2	rebounds	39.1
+3.3	rebound margin	+5.9
17.4	assists	14.0
12.5	turnovers	11.9
7.1	steals	6.0
3.6	blocks	5.7

### **NATIONAL POLLS**

#### **AP TOP 25**

#### (FEB. 15)

1	Villanova (44)	22-3	1 601
2	Kansas (21)		
3	Oklahoma		
4	lowa		
5	North Carolina		
6	Maryland		
7	Virginia		
8	Xavier	22-3	1,174
8	Michigan State	21-5	1,174
10	West Virginia	20-5	1,094
11	Miami (FL)	20-4	1,036
12	Arizona	21-5	823
13	Iowa State	18-7	742
14	Kentucky		
15	Dayton		
16	Oregon		
17	Purdue		
18	Louisville	19-6	494
19	Notre Dame	18-7	489
20	Duke	19-6	462
21	SMU		
22	Indiana	20-6	232
23	Providence	19-7	125
24	Texas		
25	Baylor	18-7	97

Others receiving votes: TEXAS AGM 90, Utah 75, Saint Joseph's 57, Wisconsin 47, South Carolina 39, USC 38, Michigan 17, Syracuse 17, Wichita St 14, Stony Brook 13, Monmouth 10, California 8, Hawaii 5, UNC Wilmington 4, San Diego State 3, Yale 3, Cincinnati 2

#### **USA TODAY COACHES POLL**

#### (FEB. 15)

•			
1	Villanova (25)	22-3	785
2	Kansas (7)	21-4	764
3	Oklahoma	20-4	680
4	North Carolina	21-4	674
5	Maryland	22-4	636
6	lowa	20-5	624
7	Xavier	22-3	615
8	Virginia	20-5	579
9	Michigan State	21-5	560
10	Miami (FL)		
11	West Virginia	20-5	488
12	Arizona	21-5	425
13	Dayton	21-3	382
14	Kentucky	19-6	346
15	Iowa State	18-7	319
16	Purdue	20-6	298
17	Oregon	20-6	259
18	Notre Dame		
19	Duke	19-6	183
20	Providence	19-7	161
21	Indiana	20-6	154
22	Baylor	18-7	109
23	South Carolina		
24	TEXAS A&M	18-7	106
25	Texas	16-9	73

Others receiving votes: Utah 60, Wisconsin 32, Wichita St 30, Michigan 29, USC 26, Gonzaga 26, Saint Joseph's 17, Pittsburgh 16, Caliornia 15, LSU 13, Saint Mary's 13, Seton Hall 11, Hawaii 7, Florida 5, Texas Tech 5, Syracuse 3, Valparaiso 1, Stony Brook 1, Monmouth 1

#### **A&M'S RANKING WEEK-BY-WEEK**

DATE	<u>AP</u>	<u>USAT</u>	I	DATE	AP	<u>USAT</u>
Preseason	RV	RV		Jan. 18	10	8
Nov. 16	RV	RV		Jan. 25	5	5
Nov. 23	25	RV		Feb. 1	8	8
Nov. 30	19	20		Feb. 8	15	13
Dec. 7	RV	25		Feb. 15	RV	24
Dec. 14	24	24		Feb. 22		
Dec. 21	21	19		Feb. 29		
Dec. 28	20	19		Mar. 7		
Jan. 4	21	17				
lan. 11	15	14				

### **Aggies Building An Impressive Post-Season Resume**

Texas A&M is building a case to not only make a sixth appearance in the NCAA Tournament in the last 11 seasons but highlight the March Madness field as a high seed. Tasked with quite possibly the toughest nonconference schedule in school history as well as a run through the gauntlet of SEC play, the Aggies have responded and are currently 4-0 against opponents ranked in the top 30 of the NCAA's Daily RPI Report (2/18).

The Aggies are currently ranked 25th in the NCAA RPI

Here's a look at the Aggies' showings vs. top 30 RPI opponents this season...

TEXAS A&M VS. TOP 30 RPI OPPONENTS (4-0)						
<u>Date</u>	Opponent*	<u>Score</u>	Opp Current RPI^			
Nov. 25	Texas	W, 84-73	21			
Dec. 19	<sup>#16</sup> Baylor	W, 80-61	26			
Jan. 12	Florida	W, 71-68	30			
Jan. 30	<sup>#14</sup> Iowa State	W, 72-62	17			
			e			

\* - AP rankings at game time ^ - NCAA RPI Report (2/18)

### **Caruso Continues to Develop as a Shooter**

Senior guard Alex Caruso stands out as one of the SEC's most dynamic players, leading the entire league in assists each of the last two seasons as well as total steals last season, but one area of his game that observers noted he could improve early in his career was his shooting.

Now in his fourth year in the Aggie program, Caruso has worked extremely hard to grow in that area and the fruits of his labors are showing on the court this season as he ranked among the team leaders in both field goal percentage (51.0 percent) and 3-point field goal percentage (39.3 percentage).

CARUSO'S IMPROVMENT BY THE NUMBERS					
	Total	3-Point			
Season	FG-FGA Pct.	FG-FGA Pct.	Avg.		
2012-13 (FR)	62-166 .373	13-49 .265	5.5		
2013-14 (SO)	103-224 .460	24-72 .333	9.0		
2014-15 (JR)	106-229 .463	26-71 .366	9.1		
2015-16 (SR)	76-149 .510	22-56 .393	8.1		

### A&M Goes 4-0 vs. the Big 12 Conference

The Aggies embarked on one of the most challenging non-conference slates this season, including four tilts against their former home, the Big 12 Conference. The Aggies went 4-0 against the Big 12, defeating Texas, Kansas State, Baylor and Iowa State with the closest margin of victory being 10 points in victories over KSU and ISII

WINS VS. THE BIG 12 THIS SEASON					
<u>Date</u>	<u>Opponent</u>	<u>Score</u>	<b>Leading Scorer</b>		
Nov. 25	Texas (Bahamas)	W, 84-73	House (19)		
Dec. 12	Kansas State	W, 78-68	Jones (25)		
Dec. 19	<sup>#16</sup> Baylor	W, 80-61	House, Jones (17)		
lan 31	#14 Inwa State	W 72-62	House (20)		

### Jones Earns Spot on Oscar Robertson Trophy Midseason Watch List

Texas A&M senior Jalen Jones was honored Jan. 25 as one of just 20 players nationally with a spot on the midseason watch list for the Oscar Robertson Trophy, which is presented annually to men's college basket-ball's National Player of the Year by the U.S. Basketball Writers Association.

The Oscar Robertson Trophy will be presented at the College Basketball Awards gala in Oklahoma City on April 11, 2016, at the National Cowboy & Western Heritage Museum. Access Sports, a non-profit organization committed to supporting various charitable causes, will serve as host for the gala. Funds from the gala are used to support youth basketball programs in Oklahoma that allow disadvantaged youth the opportunity to participate in leagues and training.

### **A&M Hits Highest Ever National Ranking**

Entering the season with high aspirations, Texas A&M got off to a hot start and raced out to a 4-0 record allowing it to climb back into the Nov. 23<sup>rd</sup> edition of the *Associated Press* rankings at No. 25.

It marked the first time the Aggies have appeared in the rankings since they were No. 22 in the AP rankings on Dec. 12, 2011. The Jan. 25 edition of the rankings saw the Aggies reach No. 5 in both the *Associated Press* Top 25 & *USA Today*/Coaches Poll, marking the highest ranking in school history and breaking the previous high of No. 6 set on several occasions during the 2006-07 campaign.

Texas A&M is currently No. 24 in the *USA Today*/Coaches Poll and receiving votes in the *Associated Press* Top 25.

### STATISTICAL LEADERS



**JALEN JONES** 15.6 Points Per Game 7.0 Rebounds Per Game (12th in the SEC)



**ALEX CARUSO** 127 Assists (4.9 per game) (6th in the SEC) 59 Steals (2.3 per game) (1st in the SEC)



TYLER DAVIS 23 Blocked Shots 66.2 FG Percentage (1st in the SEC)

### **Reed Arena Success**

- The Aggies are 14-1 on their home court this year and are now 222-77 (.742) all time in 18 seasons at Reed Arena ... the Aggies were 41-41 the first six years at Reed and are 181-36 since.
- In the last three seasons, Texas A&M is 45-8 (.849) on its home floor.
- A&M has won 92 of its last 108 home games against unranked opponents (36 of last 48 in league play).
- Texas A&M is 9-0 in non-conference games at Reed Arena this season ... the Aggies are 136-13 (.913) alltime in non-conference games inside the facility, which hosted its first basketball game in the fall of 1998 ... a loss to Rice on Dec. 22, 2011, snapped A&M's 67-game non-conference home win streak at Reed Arena (which dated back to the start of the 2005-06 season) and 80-game regular-season, non-conference home win streak (which dated back to 2003), both school records.

HOME IMPROVEMENTS UNDER KENNEDY					
Season	Home Record	Winning %			
2011-12	11-7	.611			
2012-13	12-6	.667			
2013-14	17-3	.850			
2014-15	14-4	.778			
2015-16	14-1	.933			
Totals	68-21	.764			

### **Aggies Boast Trio of 1,000-Point Scorers**

The Aggies stand out as one of the only schools in the SEC to boast three 1,000-point scorers. Danuel House (1,509 career points), Jalen Jones (1,474 career points), and Alex Caruso (1,000 career points).

The next closest Aggie to 1,000 career points is senior Anthony Collins with 954 career points (821 at USF / 133 at A&M).

AGGIES' ACTIVE 1,000-POINT SCORERS						
Player	Before A&M	Career Gms	Career Pts	Career PPG		
Danuel House (Sr.)	736 pts (57 gms	s) 108	1,509	14.0		
Jalen Jones (Sr.)	705 pts (64 gms	s) 117	1,474	12.6		
Alex Caruso (Sr.)	_	126	1,000	7.9		
APPROACHING 1,000 CAREER POINTS						
Player	Before A&M	Career Gms	Career Pts	Career PPG		
Anthony Collins (Sr.)	821 pts (101 gms	s) 127	954	7.5		

### Jones Named SEC Player of the Week - Part II (Jan. 18)

For the second time this season, Texas A&M's Jalen Jones has been named SEC Player of the Week by the league office.

A 6-foot-7, 220-pound senior forward from Dallas, Texas, averaged 19 points and nine rebounds in wins over Florida and at Georgia. Against the Gators, Jones made 8-of-13 shots from the field, including 3-of-4 from 3-point range, to finish with a game-high 26 points and post his sixth 20-point outing of the season.

The Dallas native followed up that performance with his 12th career double-double (third at A&M) at Georgia, scoring 12 points and pulling down a season-best 12 boards. For the week, Jones shot 46.2 percent from the floor and 57.1 percent from long range.

### **A&M QUICK FACTS**

Location	Callaga Station Toyon 77942
	College Station, Texas 77842
	1872 (opened 1876)
	59,000 (fall 2015)
Nickname	Aggies
Colors	Maroon (Pantone 505) and White
Conference	Southeastern
National Affiliati	on NCAA Division I
Home Court	Reed Arena (12,989)
<b>Home Court Reco</b>	ord222-77 (18 <sup>th</sup> season)
All-Time Record .	1,363-1,227 (104th season)
President	Michael K. Young (BYU `73)
Director of Athletic	sScott Woodward (LSU `85)
<b>Compliance Offic</b>	er David Batson
<b>Faculty Represer</b>	tative Dr. Thomas Adair
Head Coach	Billy Kennedy (SE Louisiana `86)
Record at A&M	90-68 (5 <sup>th</sup> season)
Overall Record.	301-247 (18th season)
<b>Associate Head C</b>	oach

Rick Stansbury (Cambellsville [Ky] College `82) **Assistant Coaches** 

Kyle Keller (Oklahoma State '90) Amir Abdur-Rahim (Southeastern Louisiana '04) Special Assistant .... Mitch Cole (MSU-Billings '92) Strength Coach...... Darby Rich (Alabama '92) Dir./Student-Athlete Dev. . Barry Davis (A&M `76) Ast. AD/Basketball ..... Peter Warden (Texas A&M `05) Video Coordinator......Alex Lloyd (Pamona '04) Athletic Trainer...... Matt Doles (New Mexico '99) Academic Advisor..... Paul Stoltzfus (Appalachian St. '07) 2014-15 Record...... 21-12, 11-7 SEC (T-3<sup>rd</sup>) Lettermen Returning/Lost ...... 8 / 8 Starters Returning/Lost ...... 3 / 2

**2015 Postseason**...... NIT (2<sup>nd</sup> Round)

### POSTSEASON HISTORY

NCAA Appearances	12
(1951, 64, 69, 75, 80, 87, 2006, 07, 08, 09,	10,
	11)
All-Time NCAA Tourney Record9-	13
<b>Sweet 16 Appearances</b> 1951*, 1969†, 1980, 20 * 16-team field † 25-team field	107
NIT Appearances 7 (1979, 82, 85, 86, 94, 05,	15)
All-Time NIT Record	3-6
<b>CBI Appearances</b> 1 (20	14)
All-Time CBI Record	1-1

### **MEDIA POLICIES**

MID-WEEK INTERVIEWS: Players generally are available for short interviews before practice. All player interviews must be arranged with 24 hours advance notice through the SID Office (979-862-5451). Coach Kennedy is available on a weekly basis. Contact SID office for schedule.

POSTGAME INTERVIEWS: For home games, players will be brought to the interview room. Coach Kennedy will enter the room after the player interviews are completed. Additional players may be available outside the locker room. For road games, A&M will use whatever space is available. THE LOCKER ROOM IS CLOSED AT ALL TIMES.

CREDENTIALS: Please request credentials for A&M home games at least one week prior to the game via www.sportssystems.com/seccredentials. If time permits, credentials will be mailed. Otherwise, credentials will be delivered to local hotels or will be available at the SID Office or the loading dock entrance of Reed Arena.

PREGAME MEALS: Pregame meals as well as water and coffee are available in the media hospitality room near the loading dock. are available throughout all

### STATISTICAL TRENDS

#### 2015-16 Record When...

2015-16 Record V	Vhen	<b>)</b>
	Total	
Leading at Halftime Trailing at Halftime		
Tied at Halftime	1-0	1-0 0-0
Lead w/5:00 Left	16-1	13-0 3-1
Trail w/5:00 Left	1-5	0-0 1-5
Bench Outscores Opp		
Bench Outscored10+ Bench Pt Margin (either team		
Same Bench Points		
Shooting 50%+ FG		
Shooting Under 50%	13-6	11-1 2-5
Shooting 45%+ FGShooting Under 45%	12-2	9-13-1
Shooting 40%+FG		
Shooting Under 40% FG		
Opp. Shoots 50%+ FG		
Opp. Under 50% FG Opp. Shoots 45%+ FG		
Opp. Under 45% FG		
Opp. Shooting 40%+ FG	9-6	5-1 4-5
Opp. Under 40% FG		
Att. 20+ 3-Pt. FG Att. Under 20 3-Pt. FG		
More FTA than Opp		
Fewer/Same FTA than Opp		
Outrebounding/Same Opp.		
Outrebounded by Opp		
15+ Offensive Rebounds		
15+ Second Chance Pts		
More/Same TO than Opp		
Fewer TO than Opp		
15 or Fewer Turnovers Opp. 12+ Turnovers		
More Pt. off TO than Opp	17-2	13-14-1
More than 25 Points in Paint	15-5	13-12-4
10+ Fast Break Points		
Scoring 80+ Points		
Scoring 70-79 Points Scoring 60-69 Points		
Scoring 50-59 Points	0-1	0-0 0-1
Scoring 49 or Less		
Opp. Scores 80+ Points Opp. Scores 70-79 Points	1-1	0-1 1-0
Opp. Scores 60-69 Points		
Opp. Scores 59 or Less		
Overtime Games	0-0	0-0 0-0
vs. Ranked Teams	3-1	2-1 1-0
vs. RPI Top 100 (NCAA.com 2/15)	9-4	6-1 3-5
Day Games		
Night Games		
Sunday Games	0-0 1-0	0-0 1-0
Tuesday Games	4-0	4-0 0-0
Wednesday Games	3-2	2-0 1-2
Thursday Games Friday Games		
Saturday Games		
After a Loss		
C		

### Games Decided by...

0-5 Points or OT	4-4	1-1	3-3	
6-10 Points	3-1	3-0	0-1	
11-15 Points	4-1	4-0	1-1	
16-19 Points	2-1	2-0	0-1	
20+ Points	6-0	5-0	1-0	

### **Aggies Open SEC Play with Seven Straight Wins**

- The Aggies began SEC play with a seven-game league winning streak, which stood out as the longest winning streak since a nine-game Southwest Conference run during the 1979-80 season.
- The 7-0 start to SEC play was Texas A&M's best start since joining the league for the 2012-13 campaign.

AaM	I'S LONGEST	MINNING	STREAKS	S IN CON	FERENCE PLAY
<u>GMS</u>	<u>SEASON</u>	<u>START</u>	<u>END</u>	<u>LEAGUE</u>	<u>COACH</u>
16	1919-20	_	_	SWC	Bill Driver
9	1979-80	Jan. 3	Jan. 30	SWC	Shelby Metcalf
9	1922-23	_	_	SWC	D.X. Bible
7	2015-16	Jan. 3	Jan.27	SEC	Billy Kennedy
7	2005-06	Feb. 8	March 4	Big 12	Billy Gillispie
7	1993-94	Jan. 12	Feb. 12	SWC	Tony Barone
7	1968-69	Feb. 8	Feb. 28	SWC	Shelby Metcalf
7	1963-64	Feb. 4	March 5	SWC	Shelby Metcalf
6	2014-15	Jan. 13	Feb. 4	SEC	Billy Kennedy
6	2008-09	Feb. 16	March 7	Big 12	Mark Turgeon
6	1921-22	_	_	SWC	D.X. Bible

### Jones Named Naismith Award Player of the Week (Jan. 12)

After spearheading the Aggie offense during road wins over Mississippi State and Tennessee, Texas A&M senior Jalen Jones was named Naismith Trophy Player of the Week on Jan. 12.

The Dallas native averaged 19 points and pulled down 15 rebounds during the two victories. Highlighting the week, was a game-high 27-point performance during a come-from-behind win over the Vols in Knoxville.

### Caruso Stands Out as NCAA-I Active Steals Leader

- Senior Alex Caruso is the NCAA's active Division-I leader in steals (258), one of just four active players with 200 or more steals ... Senior Anthony Collins ranks 17th on the list (180).
- A&M is the only school to have two players in the top 17 of the active career steals list.

NCAA D-I ACTIVE STEALS LEADI	ERS	
Rk Player, School	<u>Gms</u>	<u>Steals</u>
1 ALEX CARUSO, TEXAS A&M	126 .	258
2 Jordan Fouse, Green Bay	125	246
3 Shaquille Harrison, Tulsa	126	234
4 Juan'Ya Green, Hofstra	126	221
5 Jalan West, Northwestern St	96	219
17 ANTHONY COLLINS, TEXAS A&M	127 .	180

Statistics via NCAA.org, reflecting games through 2/17

### **Collins & Caruso Rank Among Nation's Assist Leaders**

- Senior Anthony Collins ranks third among all NCAA Division-I players with 687 career assists, while teammate Alex Caruso ranks seventh on the list (591).
- A&M is the only school to have two players in the top seven of the career assists list for active players.

NCAA D-I ACTIVE ASSISTS LEA	DERS	
<u>Rk Player, School</u>	Gms A	<u> Assists</u>
1 Kahlil Fielder, Oakland	94	722
2 Juan'Ya Green, Hofstra	126	717
3 ANTHONY COLLINS, TEXAS A&M.	127	687
4 Chris Fowler, Central Mich	113	650
5 Kyle Collinsworth , BYU	130	627
6 Jalan West , Northwestern St	96	614
7 ALEX CARUSO, TEXAS A&M	126	591
Statistics via NCAA.org, reflecting games throu	gh 2/17	

### Jones Named SEC Player of the Week (Jan. 4)

Following standout performances in Aggie wins over Cal Poly and Arkansas, Texas A&M's Jalen Jones was named SEC Men's Basketball Player of the Week on Jan. 4.

A 6-foot-7, 220-pound senior forward from Dallas, Jones averaged 19.5 points and 6.5 rebounds in wins over Cal Poly and Arkansas. Jones exploded for a career-high 28 points during the Aggies' SEC-opening victory over Arkansas, converting 9-of-13 shots from the field, including 4-of-6 from 3-point range, while grabbing seven rebounds and notching two steals.

Earlier in the week, Jones scored 11 points with six rebounds, two assists, two blocks and a steal as the Aggies defeated Cal Poly at Reed Arena.

### Davis Named SEC Freshman of the Week (Dec. 21)

Following an outstanding performance in a victory over No. 16 Baylor, rookie Tyler Davis was named SEC Men's Basketball Freshman of the Week.

A 6-foot-10, 265-pound center from Plano, Texas, Davis helped the Aggies earn their second win over a ranked opponent this season, scoring 13 points by going a perfect 6-of-6 from the field during the 80-61 win Saturday night at Reed Arena. Playing against Baylor standout big man Rico Gathers, Davis was solid on the defensive end, adding five rebounds to go along with a game-high two blocked shots.

Davis is shooting a team-high 71.4 percent from the floor this season. The rookie center leads the country in 2-point basket shooting percentage according to KenPom.com.

### House & Jones Named to Battle4Atlantis All-Tournament Team

Following a strong showing in the Bahamas, seniors Danuel House and Jalen Jones were named to the Battle4Atlantis All-Tournament team. House led the Aggies with a 17.7 point-per-game scoring average during the event, while Jones contributed a game-high 23 points in the title contest.

ter making his long awaited debut season on the court of the Aggie big man Tonny Trocha-Morelos struggled at times last season to feel comfortable on the court after waiting almost two seasons to hit the court. The Columbian averaged under two points in 10.2 minutes per contest a year ago, but this season is turning heads as one of the most improved players on the A&M roster.

Trocha-Morelos' numbers are significantly up across the board through 26 games of his sophomore campaign, including his first career double-double [10 points and 10 rebounds vs. Arkansas on Jan. 2].

TROCHA-MORELOS' IMPROVEMENT BY THE NUMBERS								
Category	2014-15 (29 gms)	2015-16 (26 gms)						
Points per game	1.5	6.8						
Games w/ 9 or More Point	ts1	9						
Shooting %	29.1%	46.4%						
3-Point shooting %	0%	44.0%						
Rebounds per game	2.0	4.1						
Assists per game	0.2	1.0						
Blocked Shots per game	0.4	0.7						
Minutes per game	10.2	17.9						

After watching Trocha-Morelos at the Battle4Atlantis in November, in particular a 14-point showing vs. then No. 10 Gonzaga, ESPN's Andy Katz was impressed by the player and the team, tweeting...

**@ESPNAndyKatz:** If you are watching Zags-A&M, you know now what Aggies have been preaching: Trocha-Morelos is a difference maker. Aggies SEC contenders.

### Ags Turn Heads with Runner-Up Showing at Battle4Atlantis

Playing against one of the best fields of any in-season tournament in front of national TV audience, the Battle4Atlantis (Paradise Island, Bahamas) stood out as a huge stage for Texas A&M to make an impression on the college basketball world. The Aggies did not disappoint, winning a pair of games to reach the event's title game and turning heads of national media nundits along the way.

ATLANTIS

After opening the event by defeating rival Texas 84-73 on Nov. 25, the Aggies returned to the court on Nov. 26 where they downed No. 10 Gonzaga 62-61. The win stood out as the program's first over a top-10 opponent since a 80-63 victory over Texas on Jan. 30, 2008.

Following the win over the Zags, the Aggies received praise from the national media on twitter.

**@JonRothstein (Jon Rothstein, CBS Sports):** Texas A&M with a statement win over Gonzaga in the Bahamas. Aggies are FOR REAL. Legitimate challenger in the SEC. Advance to title game.

**@ESPNAndyKatz (Andy Katz, ESPN):** Well now. That was an NCAA type game. Aggies defended Kyle Wiltjer and Zags well on last possession.

**@franfraschilla (Fran Fraschilla, ESPN):** Not a classier guy in coaching than Texas A&M's @Coach\_Kennedy. Very solid program win over Gonzaga. Terrific nucleus for 15-16 & future.

Despite a 74-67 loss to Syracuse in the championship game, Texas A&M generated a significant amount of buzz at the Battle4Atlantis and signaled that it would be a team to be reckoned with on the national scene this season.

### Aggies Topple No. 10 Gonzaga for first Top-10 Win since '08

A final shot from the Zags' guard Silas Melson rimmed out during the closing seconds of a 62-61 win over No. 10 Gonzaga on Nov. 26 at the Battle4Atlantis to give the Aggies a signature win during the campaign's opening month, as well as their first over a top-10 opponent in eight seasons.

The victory was the Aggies' first over a top-10 opponent (AP rankings) since a 80-63 victory over Texas on Jan. 30, 2008, as well as the first over any ranked opponent since a 70-68 win over #20 Missouri in College Station on Feb. 7, 2013

### REED ARENA ATTENDANCE RECORDS

### 13,000-plus Crowds, All-Time (19)

_	·		
1.	13,888	vs. LSU	1/9/16
2.	13,717	vs. Texas	2/27/10
3.	13,657	vs. Kansas	2/15/10
4.	13,648	vs. Texas Tech	1/30/10
5.	13,584	vs. Oklahoma State	2/16/08
6.	13,555	vs. Texas	1/30/08
7.	13,300	vs. Texas	1/31/11
8.	13,203	vs. Missouri	3/3/07
9.	13,196	vs. Texas	2/5/07
10.	13,187	vs. Oklahoma State	1/20/07
11.	13,176	vs. Texas	3/1/06
12.	13,158	vs. Oklahoma	2/2/08
13.	13,151	vs. St. Joseph's (NIT)	3/23/05
14.	13,136	vs. Texas Tech	2/26/05
15.	13,051	vs. Baylor	2/24/07
16.	13,048	vs. Oklahoma	1/27/07
17.	13,021	vs. Baylor	2/6/10
18.	13,016	vs. Oklahoma State	2/12/05
19.	13,007	vs. Missouri	3/7/09

### **Season Average Records**

	Average	Year	Games	Record
1.	10,343	2007-08	20	16-4
2.	9,889	2009-10	16	15-1
3.	9,812	2006-07	19	18-1
4.	9,438	2008-09	18	16-2
5.	9,000	2010-11	17	15-2
6.	8,590	2015-16	15	14-1
7.	8,148	2004-05	20	17-3
8.	7,962	2005-06	18	16-2
9.	7,383	2011-12	18	11-7
10.	7,107	2014-15	17	14-4
11.	6,466	2002-03	14	10-4
12.	6,331	2012-13	18	12-6
13.	6,061	2001-02	14	5-9
14.	5,952	2003-04	15	6-9
15.	5,216	2013-14	20	17-3
16.	4,906	1999-00	12	5-7
17.	4,119	2000-01	14	7-7
18.	4,083	1998-99	14	9-5

### **Record by Year**

TOTAL	222 77 (742)
2015-16	14-1
2014-15	14-4
2013-14	17-3
2012-13	12-6
	11-7
2010-11	15-2
2009-10	15-1
2008-09	16-2
2007-08	16-4
2006-07	18-1
2005-06	16-2
2004-05	17-3
2003-04	5-9
2002-03	10-4
2001-02	5-9
2000-01	7-7
1999-00	5-7
1998-99	9-5

TOTAL.....222-77 (.742)

### **CAREER DOUBLE-DOUBLES**

#### **ALEX CARUSO**

#### Season (0) / Career (1)

1/31/15 vs Vanderbilt (14 points / 10 assists)

#### TYLER DAVIS

#### Season (1) / Career (1)

• 1/16/15 vs SE Louisiana (18 points / 12 rebounds)

### **JALEN JONES**

#### Season (3) / A&M Career (5) / College Career (14)

- 1/30/16 vs Iowa State (13 points / 14 rebounds)
- 1/27/16 at Arkansas (10 points / 10 rebounds)
- 1/19/16 at Georgia (12 points / 12 rebounds)
- 2/24/15 at Arkansas (10 points / 13 rebounds)
- 11/21/14 vs Col. of Charleston (12 points / 11 rebounds)

#### TONNY TROCHA-MORELOS

#### Season (1) / Career (1)

• 1/2/16 vs Arkansas (10 points / 10 rebounds)

### **HONORS & AWARDS THIS SEASON**

#### **ALEX CARUSO**

- 2nd Preseason All-SEC (Media)
- 2<sup>nd</sup> Preseason All-SEC (Coaches)

#### **TYLER DAVIS**

• SEC Freshman of the Week (Dec. 21)

#### D.J. HOGG

• Julius Erving Small Forward of the Year Award Watch List

#### **DANUEL HOUSE**

- 1st Preseason All-SEC (Media)
- 1st Preseason All-SEC (Coaches)
- Jerry West Shooting Guard of the Year Award Watch List
- John R. Wooden Award Watch List
- Naismith Award Watch List

#### **JALEN JONES**

- SEC Player of the Week (Jan. 4)
- Naismith Trophy Player of the Week (Jan. 12)
- SEC Player of the Week (Jan. 18)
- Oscar Robertson Trophy Miseason Watch List (Jan. 25)
- . Jerry West Shooting Guard of the Year Award Finalist (Feb. 2)
- Naismith Trophy Miseason Watch List (Feb. 11)

### Aggie Hoops to Play in 2016 DIRECTV Wooden Legacy

The Texas A&M men's basketball team is California-bound next season as the Aggies were announced as one of eight teams set to participate in the 2016 DIRECTV Wooden Legacy.



The field for the annual tournament, dedicated to legendary UCLA coach John Wooden who delivered 10 national championships, includes UCLA (Pac-12). Cal State Northridge (Big West), Dayton (Atlantic 10), Nebraska (Big Ten), New Mexico (Mountain West), Portland (West Coast), Texas A&M (SEC) and Virginia Tech (ACC).

The tournament will be played on Nov. 24-25 in Cal State Fullerton's Titan Gym with the final day of play on Nov. 27 at the Honda Center in Anaheim.

### **House, Caruso Garner Preseason All-SEC Honors**

The roll out of preseason honors continued for the Aggie men's basketball team in the weeks leading up to the start of the season with Danuel House (1st Team) and Alex Caruso (2nd Team) receiving preseason All-SEC honors from both the SEC coaches and the media that covers the league.

Both players, along with fellow senior Jalen Jones, garnered All-SEC accolades from various media outlets after last season with House (1st Team) and Jones (2nd Team) recognized by the league's coaches and Caruso selected honorable mention all-league from the *Associated Press*.

### Texas A&M Only SEC Team to Return Multiple All-SEC Selections

Texas A&M stands out as the only SEC school to return multiple player who garnered All-SEC honors from the league's coaches last season as seniors Danuel House ( $1^{st}$  Team) and Jalen Jones ( $2^{nd}$  Team) are back on the hardwood this year.

Additionally, House, who also garnered second team all-district honors from the National Association of Basketball Coaches (NABC), stands out as one of only three first team All-SEC player back for this season (Stefan Moody, Ole Miss and Damian Jones, Vanderbilt).

### **Eubanks Joins the Active Roster & 2015 Signing Class**

The heralded Texas A&M men's basketball 2015 recruiting class received a late boost in late December as shooting guard Kobie Eubanks joined the roster.

A 6-foot-5 prospect, Eubanks is considered a big, talented guard with scoring ability and will join the Aggies at the semester break this December.

The Fort Lauderdale. Fla., native is regarded as a four-start prospect by ESPN, 247Sports, Rivals.com and Scout.com. A consensus top-100 recruit, Eubanks was listed as the fifth-ranked player in New York and No. 21 in the East Region coming out of high school.

Eubanks made his Texas A&M debut Jan. 16 at Georgia, scoring three points against the Bulldogs

### Collins Joins Aggies after Four-Year run at USF

The Aggies added another veteran ball-handler to the roster during the offseason as graduate transfer Anthony Collins joined the program after a four-year career at South Florida.

The 6-foot-1 guard missed a total of 24 games during the 2013-14 season due to injury, qualifying for a medical redshirt.

During his four seasons in Tampa, Collins drew the starting assignment in 98 of 101 games played after joining the Bulls' starting lineup early during his freshman campaign in 2011-12. He averaged 33.9 minutes per outing during his tenure and stood out as a solid scorer, averaging 8.1 points per contest including a career-best 9.0 average his freshman season when he shot 50.8 percent from the floor.

As a rookie, Collins reached double-digit scoring in 10 of USF's final 11 games to help lead the Bulls to the third round of 2012 NCAA Tournament.

Collins dished out 569 assists during his USF career, including an American Athletic Conference-leading 167 dimes last season, ranking 34th nationally with a 5.2 assist-per-game average. He dished out 10 or more assists three times a year ago and finished with the eighth-most in USF single season history.

An outstanding free throw shooter, Collins maintained a 78.0 percent clip at the charity stripe during his time with the Bulls.



### Texas A&M Inks Two Standouts During Early Signing Period

A year after signing a consenus top-10 class, the Texas A&M coaching is continuing its roll on the recruiting trail and is aready well on its way to reeling in another outstanding class by inking a pair of impressive athletes during the early signing period.

#### J.J. CALDWELL

#### Point Guard • 5-11 • Cypress, Texas (Cypress Woods HS / SATCH)

A 5-foot-11 athlete, Caldwell is regarded by well-known recruiting expert Bob Gibbins as the nation's fifth-ranked point guard recruit as well as the country's No. 30 overall recruit. Additionally, he is a member of the ESPN Top 100, ranking as the No. 84 recruit nationally and listed as a four-star prospect by ESPN, 247 Sports, Rivals.com and Scout.com. Scout also slots him as the 53rd-ranked player in the country.

#### **ROBERT WILLIAMS**

#### Power Forward • 6-8 • Vivian, La. (North Caddo HS)

Williams is considered a consensus four-star prospect, with ESPN regarding him as a member of its Top 100 as well as the No. 1 player in the Pelican State. Both ESPN and Scout.com slot Williams as the No. 12 power forward prospect nationally with ESPN ranking him as the 48th overall recruit in the country.

### Aggies Enjoy August EuroTrip to Italy & Greece

The Texas A&M men's basketball team got a jump start on the 2015-16 campaign this summer when the squad embarked on a 10-day tour of Italy and Greece in mid-August.

The trip spanned from Aug. 13-23 and saw the Aggies visit the Italian cities of Rome, Latina, Sorrento and Pompeii before concluding the voyage in Athens, Greece. Four games against local competition highlighted the trip as Texas A&M earned three wins on the court.

### **Current Aggies' Career Stats vs. Kentucky**

Five current Aggies have seen action against the Wildcat during their collegiate career, highlighted by senior Alex Caruso who's played four games against UK. Here's a look at their career stats vs. the Wildcats.

							Caruso,	Alex											
Season	gp-gs	min/avg	Total fg-fga	pct	3-Point fg-fga	pct	F-Throw ft-fta	s pct	off	Rebo	unds tot	avg	pf	fo	ast	to	blk	stl	Scoring pts avg
2012-13 2013-14 2014-15 TOTAL	2-0 1-1 1-1 4-2	40/20.0 35/35.0 43/43.0 118/29.5	4-11 4-6 3-9 11-26	.364 .667 .333 .423	0-1 0-0 0-1 0-2	.000 .000 .000	1-2 4-8 1-2 6-12	.500 .500 .500 .500	2 0 1 3	4 4 9 17	6 4 10 20	3.0 4.0 10.0 5.0	8 2 2 12	1 0 0 1	6 3 3 12	2 4 3 9	2 0 0 2	4 3 2 9	9 4.5 12 12.0 7 7.0 28 7.0
							Kyle Dol	obins											
Season 2013-14 TOTAL	gp-gs 1-0 1-0	min/avg 1/1.0 1/1.0	Total fg-fga 0-0 0-0	.000 .000	3-Point fg-fga 0-0 0-0	.000 .000	F-Throw ft-fta 0-2 0-2	.000 .000	off 0 0	Rebo	unds tot 0	avg 0.0 0.0	pf 0 0	fo 0 0	ast 0 0	to 0	0 0	stl 0	Scoring pts avg 0 0.0 0 0.0
101/12		.,		.0001		.0001						0.0	·	·	·	ŭ	·	٩	0 0.0
							House,D												
Season	gp-gs	min/avg	Total fg-fga	pct	3-Point fg-fga	pct	F-Throw ft-fta	s pct	off	Rebo def	unds tot	avg	pf	fo	ast	to	blk	stl	Scoring pts avg
2014-15 TOTAL	1-1 1-1	50/50.0 50/50.0	8-20 8-20	.400 .400	2-7 2-7	.286 .286	7-11 7-11	.636 .636	2	7 7	9 9	9.0 9.0	3	0	0	1 1	0	0	25 25.0 25 25.0
							Miller, Ta	vario											
Season	gp-gs	min/avg	Total fg-fga	pct	3-Point fg-fga	pct	F-Throw ft-fta	s pct	off	Rebo def	unds tot	avg	pf	fo	ast	to	blk	stl	Scoring pts avg
2013-14 2014-15 TOTAL	1-0 1-0 2-0	9/9.0 22/22.0 31/15.5	0-2 0-3 0-5	.000 .000 .000	0-0 0-0 0-0	.000 .000 .000	1-2 2-6 3-8	.500 .333 .375	1 3 4	2 3 5	3 6 9	3.0 6.0 4.5	2 2 4	0 0 0	0 0 0	0 2 2	0 1 1	0 0 0	1 1.0 2 2.0 3 1.5
						Tro	cha-More	los,To	nny										
Season	ap-as	min/avq	Total fg-fga	pct	3-Point	pct	F-Throw ft-fta	s pct	off	Rebo	unds tot	avq	pf	fo	ast	to	blk	stl	Scoring pts avg
2014-15   TOTAL	1-0 1-0	9/9.0 9/9.0	1-1	1.000	0-0 0-0	.000	0-0 0-0	.000	1	0	1	1.0	3	0	0	2 2	0	0	2 2.0 2 2.0





Wednesday (Feb. 24)
Reed Arena
College Station, TX
6 PM • ESPN2

### **LAST TIME OUT**



### Texas A&M 71. Ole Miss 56

Feb. 17, 2016 Reed Arena (College Station, TX)

**COLLEGE STATION, Texas (AP)** - Danuel House scored 13 points to lead four Texas A&M players in double figures, and the Aggies snapped a four-game skid with a 71-56 win over Mississippi on Tuesday night.

The Aggies trailed by double digits in the first half before rallying to take the lead.

They led by 5 at halftime and were still up by that amount before scoring the next eight points to extend their advantage to 53-40 with about 15 1/2 minutes remaining. House got A&M going in that stretch with a 3-pointer and Jalen Jones added a dunk to help Texas A&M push the lead.

Mississippi missed six shots in that span, with four coming on layups and never threatened again.

The Rebels were led by Stefan Moody's 17 points.

Tyler Davis added 11 points for A&M and Anthony Collins and D.J. Hogg had 10 apiece.

Ole Miss couldn't do much in the second half offensively and made just 2 of 20 shots in a stretch in the second half that ended with about one minute remaining. The Aggies used a 6-0 run at the end of that span to stretch the lead to 71-54.

Texas A&M dropped out of the top 25 this week after a loss at LSU that was its fifth in six games. Their last three games had been close, with the losses coming by a combined nine points. Early on it looked like they might be headed for another defeat with Ole Miss jumping out to a 20-11 lead after a 3-pointer by Moody with about 12 minutes left in the first half.

The Aggies found their offense soon after that, using a 13-5 run to cut the lead to 25-24. Admon Gilder opened that spurt with a 3-point play and House capped it with another one.

Tomasz Gielo made a 3-pointer for the Rebels, but A&M responded with three consecutive dunks to take a 30-28 lead about 4 1/2 minutes before halftime.

The game was tied a couple of minutes later when the Aggies scored eight straight points, with the first six on free throws, to make it 40-32.

#### **TEAM NOTES**

• The Aggies outrebounded Ole Miss, 50-36, in the contest led by Jalen Jones' nine ... Four Aggies recorded seven or more boards.

A&M's bench scored 27 points to Ole Miss' 12 and outscored the Rebels 40-18 in the paint.

#### **INDIVIDUAL NOTES**

- Senior **Anthony Collins** recorded 10 points, eight assists and a season-high six rebounds.
- Freshman **DJ Hogg** scored 10 points off the bench for his first double-digit performance since January 6 against Mississippi State and his fifth of the season.
- Senior *Alex Caruso* became the 35th member of Texas A&M's 1,000-Point Club, hitting the mark on a dunk put-back with 4:39 remaining in the first period.
- Fellow senior **Danuel House** also hit a milestone, eclipsing 1,500 career points between his time at the University of Houston and Texas A&M ... The Fresno, Texas, product notched 13 points on the night, leaving him with 1,511 points for his career.

(COMPLETE BOX SCORE ON PAGE 23)

### **THE LAST TIME**

Texas A&M	
	100 vs Southeastern Louisiana, 11/16/15
	ield25.9% at Florida, 2/1/14
Shot 50 Percent From 3-Point Ran	ge (more than 10 attempts)50.0% at Georgia, 1/16/16
Had 40 Free Throw Attempts	
Made 30 Free Throws	
Had 50 Rebounds	50 vs Ole Miss, 2/18/16
Had 30 Assists	32 vs USC Upstate, 11/13/15
Had 15 Steals	16 at A&M-Corpus Christi, 11/15/10
Had 10 Blocked Shots	
Had Four Players Score in Double F	Figures4 vs Ole Miss, 2/16/16
	igures5 vs Arkansas, 1/2/16
Had Two Players Score 20 Points	Jalen Jones (26) & Danuel House (22) vs Florida, 1/12/16
	57-55 on a 3-pointer by Josh Carter at Nebraska, 2/24/09
a Texas A&M Player	
	Jalen Jones (13 pts/14 reb) vs Iowa State, 1/31/16
	Bernard King (20 pts/10 reb/10 ast) vs Texas Tech, 1/9/02
Scored 30 Points	
	6, Danuel House vs Southeastern Louisiana, 11/16/15
	21, Vernon Smith and Rynn Wright vs UNLV, 12/15/78
	10, Alex Caruso vs Vanderbilt, 1/31/15
	5, Alex Caruso at Tennessee, 1/9/16
	5, Keith Davis vs Sam Houston State, 12/7/11
	21, Danuel House vs Florida, 1/12/16
•	15, Danuel House vs Mississippi State, 1/13/15
an Opposing Team	110 (110 110)   7   1   100 100
	61.6% by Kansas State, 12/20/14
	ield28.1% by Kentucky, 1/10/15
	47 by Baylor, 1/23/08
	37 by Alcorn State, 11/12/10 30 by Grambling State, 12/28/06
	30 by Grambling State, 12/26/06
an Opposing Player	Royce White of Iowa State (10 pts./18 reb./10 ast.), 1/7/12
Socrad 40 Doints	
	5, Stefan Moody of Ole Miss 2/16/16
	5, Keith Hornsby of LSU, 2/13/16
riad 5 Diucks	

### **OVERTIME GAMES**

Overall Overtime Record	33-48
Home Overtime Record	12-18
Reed Arena Overtime Record	4-8
Road Overtime Record	21-30
Double Overtime Record	6-12
Triple Overtime Record	0-2
Triple Overtime Record	0-1
Five-Overtime Record	0-1
Postseason Overtime Record	1-3
Last OT Played (2 OT)	vs Kentucky (L, 64-70, 1/10/15)
Last Double OT (2 OT)	vs Kentucky (L, 64-70, 1/10/15)
Last Triple OT (4 OT)	vs Tennessee (L, 85-93, 2/23/13)

### **FREE-THROW PROFICIENCY**

Player	1+1	3-Pt.	Crunch (11 gms)
Aparicio	0-0	0-0	0-0
Byers	0-0	0-1	0-0
Caruso	3-3	4-4	9-11
A. Collins	3-5	3-3	8-11
C. Collins	0-0	0-0	0-0
Davis	5-7	13-20	0-0
Distefano	0-0	0-0	0-0
Dobbins	0-0	0-0	0-0
Eubanks	0-0	0-0	0-0
Gilder	1-2	5-7	2-2
Hogg	1-3	1-1	0-0
House	3-6	7-8	10-14
Jones	7-9	6-9	0-0
Miller	2-2	0-0	0-0
Trocha-Morelos	1-4	1-2	0-0
A&M	27-43 (.628)	39-55 (.709)	29-38 (.763)
Opponent	28-42 (.667)	22-35 (.629)	22-36 (.611)

KEY: 1+1, first free throw of one-one-one; 3-Pt., free throw to complete 3-point (or 4-point) play; Crunch, free throws in final two minutes of games within 10 points and in overtime.

### TEXAS A&M MISCELLANEOUS STATISTICS (SEASON / CAREER)

											vidual Game Lea	aders
Player	10+ Points	20+ Points	30+ Points	10+ Reb.	15+ Reb.	10+ Assists	Dunks	3-Pt. Plays	Double-Doubles	Points	Rebounds	Assists
Aparicio	- / -	- / -	- / -	- / -	- / -	- / -	- / -	- / -	- / -	- / -	- / -	- / -
Byers	- / -	- / -	- / -	- / -	- / -	- / -	- / -	- / -	- / -	- / -	- / -	- / -
Caruso	10 / 44	- / 5	- / -	- / 1	- / -	- / 5	13 / 40	4 / 21	- / 1	3 / 16	1 / 15	16 / 84
A. Collins	4 / 4	- / -	- / -	- / -	- / -	- / -	- / -	3 / 3	- / -	- / -	- / -	11 / 11
C. Collins	- / -	- / -	- / -	- / -	- / -	- / -	- / -	- / -	- / -	- / -	- / -	- / -
Davis	13 / 13	- / -	- / -	1/1	- / -	- / -	7 / 7	13 / 13	1 / 1	2 / 2	5 / 5	- / -
Distefano	- / -	- / -	- / -	- / -	- / -	- / -	- / -	- / -	- / -	- / -	- / -	- / -
Dobbins	- / -	- / -	- / -	- / -	- / -	- / -	- / -	- / -	- / -	- / -	- / -	- / -
Eubanks	- / -	- / -	- / -	- / -	- / -	- / -	- / -	- / -	- / -	- / -	- / -	- / -
Gilder	7 / 7	- / -	- / -	- / -	- / -	- / -	1 / 1	5 / 5	- / -	- / -	- / -	2 / 2
Hogg	5 / 5	1 / 1	- / -	- / -	- / -	- / -	5 / 5	1 / 1	- / -	2 / 2	3 / 3	- / -
House	23 / 42	6 / 13	- / -	1 / 1	- / -	- / -	14 / 22	7 / 11	- / -	12 / 22	6 / 7	2 / 4
Jones	17 / 42	9 / 12	- / -	3 / 5	- / -	- / -	18 / 41	6 / 17	3 / 5	12 / 23	9 / 21	- / -
Miller	- / 2	- / -	- / -	1 / 1	- / -	- / -	2 / 14	- / -	- / -	- / 1	1 / 2	-/-
Trocha-Morelos	7/7	-/-	- / -	1/1	- / -	-/-	9 / 12	1 / 4	1 / 1	2/2	3 / 3	2 / 2

## **RESULTS AND LEADERS**

RECORD	<u>OVERALL</u>	<u>HOME</u>	<u>AWAY</u>	<b>NEUTRAL</b>
ALL GAMES	19-7	14-1	3-5	2-1
CONFERENCE	8-5	5-1	3-4	0-0
NON-CONFERENCE	11-2	9-0	0-1	2-1

DATE OF	PONENT	RESULT	SCORE	ATT.	HIGH POINTS	HIGH REBOUNDS	HIGH ASSISTS
NOV 13	USC UPSTATE	W	104-64	6,552	Hogg - 20	Davis - 7	A. Collins - 8
NOV 16	SE LOUISIANA	W	100-58	4,903	House - 20	Davis - 12	Caruso, Gilder, Trocha-Morelos -5
NOV 19	A&M-CORPUS CHRISTI	W	95-70	5,392	Davis - 16	Davis - 8	Caruso, A. Collins - 5
NOV 21	UNC-ASHVILLE	W	75-47	5,557	House, Trocha-Morelos - 12	Trocha-Morelos - 9	Trocha-Morelos - 4
Nov 25 †	vs. Texas	W	84-73	1,647	House -19	House - 7	A. Collins - 6
Nov 26 †	vs. #10/11 Gonzaga	W	62-61	1,331	House -19	House, Jones - 4	Caruso - 5
Nov27 †	vs. Syracuse	L	74-67	2,309	Jones - 23	Trocha-Morelos - 8	Caruso, A. Collins - 5
DEC 2	FGCU	W	75-65	5,589	Jones - 22	Jones - 7	A. Collins - 9
Dec 5	at Arizona State	L	67-54	7,608	House - 17	House - 8	Caruso - 4
DEC 12	KANSAS STATE	W	78-68	7,003	Jones - 25	Jones - 9	Caruso - 9
<b>DEC 19</b>	#16/14 BAYLOR	W	80-61	9,056	House, Jones - 17	House - 8	Caruso - 8
<b>DEC 29</b>	CAL POLY	W	82-63	7,442	Davis - 18	Davis - 8	Caruso - 6
JAN 2 *	ARKANSAS	W	92-69	11,332	Jones - 28	Trocha-Morelos - 10	A.Collins - 8
Jan 6 *	at Mississippi State	W	61-60	6,693	Caruso, Jones, Hogg - 11	Hogg - 9	Caruso - 8
Jan 9 *	at Tennessee	W	92-88	14,907	Jones - 27	Jones - 7	A. Collins - 9
JAN 12 *	FLORIDA	W	71-68	9,766	Jones - 26	Caruso - 7	Caruso - 7
Jan 16 *	at Georgia	W	79-45	10,523	Caruso, House, Jones - 12	Jones -12	Caruso, A. Collins, Gilder - 4
JAN 19 *	LSU	W	71-57	13,888	Jones - 20	House - 10	A. Collins, House - 6
JAN 23 *	MISSOURI	W	66-53	12,198	Jones - 20	Miller - 10	House - 7
Jan 27 *	at Arkansas	L	74-71	14,410	House - 24	Jones - 10	Caruso - 5
JAN 30	#14/16 IOWA STATE	W	72-62	12,473	House - 20	Jones - 14	Caruso - 6
Feb 4 *	at Vanderbilt	L	77-60	10,432	Trocha-Morelos - 14	Jones - 6	Caruso - 4
FEB 6 *	#25/23 SOUTH CAROLINA	L	81-78	11,240	Caruso, House - 16	Hogg - 7	Caruso - 8
Feb 10 *	at Alabama	L	63-62	11,086	Jones - 21	House - 8	A. Collins - 5
Feb 13 *	at LSU	L	76-71	12,928	House - 20	Davis, Hogg - 6	Caruso - 3
FEB 16 *	OLE MISS	W	71-56	6,460	House - 13	Jones - 9	A. Collins - 9
FEB 20 *	KENTUCKY						

FEB 20 \* KENTUCKY

FEB 24 \* MISSISSIPPI STATE

Feb 27 \* at Missouri

Mar 1 \* at Auburn

MAR 5 \* VANDERBILT

† - Battle4Atlantis (Paradise Island, Bahamas); \* - SEC Conference Game; ! - SEC Tournament (Nashville, Tenn.)

ATTENDANCE	GAME	TOTALS	AVG/GAME
HOME	15	128,851	8,590
SEC HOME			
AWAY			
NEUTRAL	3	5,287	1,762
OVERALL	26	222 725	8.566

Margin	1	2	3	4	5	6	7	8	9	10	11	12	13	14	15	16	17	18	19	20	21	22	23	24	25	25+	30+	35+
Victory	2	-	1	1	-	-	-	-	-	3	1	-	1	1	1	-	-	-	2	-	-	-	1	-	1	1	1	2
Defeat	1	-	2	-	1	-	1	-	-	-	-	-	1	-	-	-	1	-	-	-	-	-	-	-	-	-	-	-

**Largest Home Win:** 41 (11/16 - A&M 100, SLU 58)

Largest Home Loss:

Largest Road/Neutral Win:

Largest Road/Neutral Loss:

3 (2/6 - South Carolina 81, at A&M 78) 34 (1/16 - A&M 79, Georgia 45)

13 (12/5 - at Arizona St. 67, A&M 54)

## **SEASON SUPERLATIVES**

### **TEXAS A&M**

### **TEAM GAME HIGHS**

Points	104	vs USC Upstate (11/13/15)
Field Goals Made	38	vs USC Upstate (11/13/15)
Field Goal Att.	65	vs Arkansas (1/2/16)
Field Goal Pct	.667 (38-57)	vs USC Upstate (11/13/15)
3-Point FG Made	14	vs SE Louisiana (11/16/15)
3-Point FG Att.	33	vs Cal Poly (12/29/15)
3-Pt FG Pct	.560 (14-25)	vs SE Louisiana (11/16/15)
Free Throws Made	28	at Arkansas (1/27/16)
		vs Texas (11/25/15)
Free Throw Att.	37	vs Texas (11/25/15)
Free Throw Pct	.923 (24-26)	vs Texas A&M-CC (11/19/15)
Rebounds	50	vs Ole Miss (2/16/16)
Assists	32	vs USC Upstate (11/13/15)
Steals	12	vs FGCU (12/2/15)
		vs SE Louisiana (11/16/15)
Blocked Shots	8	vs Ole Miss (2/16/16)
Turnovers	21	at Arkansas (1/27/16)
Fouls	25	three times, last at Arkansas (1/27/16)

### **TEAM GAME LOWS**

Points	54	at Arizona State (12/5/15)
Field Goals Made	19	four times, last at Alabama (2/10/16)
Field Goal Att.	45	at Alabama (2/10/16)
Field Goal Pct	.306 (19-62)	at Mississippi State (1/6/16)
3-Point FG Made	3	vs FGCU (12/2/15)
3-Point FG Att.	13	at Arkansas (1/27/16)
3-Pt FG Pct	.176 (3-17)	vs FGCU (12/2/15)
Free Throws Made	6	at LSU (2/13/16)
Free Throw Att.	7	at LSU (2/13/16)
Free Throw Pct	.429 (9-21)	vs Cal Poly (12/29/15)
	(12-28)	vs Baylor (12/19/15)
Rebounds	26	vs Gonzaga (11/26/15)
Assists	8	at Alabama (2/10/16)
Steals	3	vs Iowa State (1/30/16)
		vs Texas (11/25/15)
		vs Ole Miss (2/16/16)
Blocked Shots	0	at Mississippi State (1/6/16)
Turnovers	5	vs Missouri (1/23/16)
Fouls	10	at Vanderbilt (2/4/16)

### **PLAYER GAME HIGHS**

Points	28	Jalen Jones vs Arkansas (1/2/16)
Field Goals Made	10	Jalen Jones at Tennessee (1/9/16)
		Jalen Jones vs Syracuse (11/27/15)
Field Goal Att.	24	Danuel House vs Florida (1/12/16)
FG Pct (min 6 made)	1.000 (6-6)	Tyler Davis vs Baylor (12/19/15)
3-Point FG Made	6	Danuel House vs SE Louisiana (11/16/15)
3-Point FG Att.	15	Danuel House at Arizona State (12/5/15)
3-Pt FG Pct (min 3 made)	1.000 (4-4)	Tonny Trocha-Morelos vs Gonzaga (11/26/15)
Free Throws Made	9	Jalen Jones vs Missouri (1/23/16)
		Danuel House vs FGCU (12/2/15)
Free Throw Att.	12	Danuel House vs Texas (11/25/15)
FT Pct (min 7 made)	1.000 (7-7)	Jalen Jones at Tennessee (1/9/16)
	(7-7)	Anthony Collins vs Texas (11/25/15)
Rebounds	14	Jalen Jones vs Iowa State (1/30/16)
Assists	9 three	e times, last by Anthony Collins at Tennessee (1/9/15)
Steals	6	Alex Caruso vs Kansas State (12/12/15)
Blocked Shots	3	Tyler Davis at Arizona State (12/5/15)
		Tyler Davis vs Syracuse (11/27/15)

### **OPPONENTS**

### **TEAM GAME HIGHS**

		- (
Points	88	Tennessee (1/9/16)
Field Goals Made	30	South Carolina (2/6/16)
		Vanderbilt (2/4/16)
Field Goal Att.	67	USC Upstate (11/13/15)
Field Goal Pct	.526 (30-57)	South Carolina (2/6/16)
3-Point FG Made	13	Vanderbilt (2/4/16)
3-Point FG Att.	30	twice, last Ole Miss (2/16/16)
3-Pt FG Pct	.571 (12-21)	South Carolina (2/6/16)
Free Throws Made	23	LSU (2/13/16)
Free Throw Att.	37	Texas (11/25/15)
Free Throw Pct	.900 (18-20)	A&M-Corpus Christi (11/19/15)
Rebounds	42	Arizona State (12/5/15)
Assists	22	South Carolina (2/6/16)
Steals	12	LSU (2/13/16)
		Alabama (2/10/16)
Blocked Shots	7	Vanderbilt (2/4/16)
		Arkansas (1/27/16)
Turnovers	22	SE Louisiana (11/16/15)
Fouls	31	Texas (11/25/15)

### **TEAM GAME LOWS**

45	Georgia (1/16/16)
15	Georgia (1/16/16)
48	Texas (11/25/15)
.283 (15-53)	Georgia (1/16/16)
3	Missouri (1/23/16)
16	Arkansas (1/2/16)
.158 (3-19)	Missouri (1/23/16)
4	four times, last Vanderbilt (2/4/16)
6	Vanderbilt (2/4/16)
.333 (4-12)	Iowa State (1/30/16)
(4-12)	Florida (1/12/16)
26	SE Louisiana (11/16/15)
	A&M-Corpus Christi (11/19/15)
8	Georgia (1/16/16)
	UNC-Asheville (11/21/15)
1	Florida (1/12/16)
	Cal Poly (12/29/15)
0	three times, most recent LSU (1/19/16)
8	Ole Miss (2/16/16)
13	Vanderbilt (2/4/16)
	Georgia (1/16/16)
	15 48 .283 (15-53) 3 16 .158 (3-19) 4 6 .333 (4-12) (4-12) 26 8 1

### **PLAYER GAME HIGHS**

Points	28	Bryce Douvier of Texas A&M-Corpus Chr (11/19/15)
Field Goals Made	9	Sindarius Thornwell of South Carolina (2/6/16)
		Wesley Iwundu of Kansas State (12/12/15)
Field Goal Att.	20	Sindarius Thornwell of South Carolina (2/6/16)
FG Pct (min 5 made)	1.000 (6-6)	Michael Carrera of South Carolina (2/6/16)
3-Point FG Made	5	Michael Carrera of South Carolina (2/6/16)
		Reese Morgan of Cal Polu (12/29/15)
		Stefan Moody of Ole Miss (2/16/16)
3-Point FG Att.	15	Stefan Moody of Ole Miss (2/16/16)
3-Pt FG Pct (min 2 made)	1.000 (5-5)	Michael Carrera of South Carolina (2/6/16)
	(3-3)	Tyler Lydon of Syracuse (11/27/15)
Free Throws Made	9	Bryce Douvier of Texas A&M-Corpus Chr (11/19/15)
Free Throw Att.	11	Michael Gbinije of Syracuse (11/27/15)
		Bryce Douvier of Texas A&M-Corpus Chr (11/19/15)
FT Pct (min 3 made)	1.000 (8-8)	Kevin Punter of Tennessee (1/9/16)
Rebounds	18	Rico Gathers of Baylor (12/19/15)
Assists	9	Michael Carrera of South Carolina (2/6/16)
Steals	5	five players, last Keith Hornsby of LSU (2/13/16)
Blocked Shots	5	Damian Jones of Vanderbilt (2/4/16)
		Armani Moore of Tennessee (1/9/16)

## **2015-16 SEASON STATISTICS - ALL GAMES**

RECORD:	OVERALL	HOME	AWAY	NEUTRAL
ALL GAMES	19-7	14-1	3-5	2-1
CONFERENCE	8-5	5-1	3-4	0-0
NON-CONFERENCE	11-2	9-0	0-1	2-1

					Total		3-Poir	nt	F-Thro	W		Rebou	ınds									
##	Player	gp-gs	min	avg	fg-fga	fg%	3fg-fga	3fg%	ft-fta	ft%	off	def	tot	avg	pf	dq	а	to	blk	stl	pts	avg
23	Danuel House	25-23	773	30.9	128-310	.413	56-172	.326	79-116	.681	25	102	127	5.1	37	0	61	47	7	15	391	15.6
12	Jalen Jones	22-17	596	27.1	116-271	.428	23-65	.354	88-116	.759	38	116	154	7.0	69	3	14	31	9	14	343	15.6
34	Tyler Davis	25-23	551	22.0	98-148	.662	0-0	.000	73-114	.640	63	79	142	5.7	68	0	19	44	23	18	269	10.8
21	Alex Caruso	26-26	730	28.1	76-149	.510	22-56	.393	37-48	.771	28	58	86	3.3	67	0	127	63	11	59	211	8.1
03	Admon Gilder	26-0	489	18.8	62-150	.413	25-73	.342	27-40	.675	11	45	56	2.2	36	0	39	21	3	22	176	6.8
10	Tonny Trocha-Morelos	26-11	466	17.9	70-151	.464	22-50	.440	14-33	.424	40	66	106	4.1	52	0	26	18	19	10	176	6.8
01	DJ Hogg	26-3	477	18.3	59-151	.391	34-100	.340	13-22	.591	21	57	78	3.0	33	0	25	16	2	15	165	6.3
11	Anthony Collins	26-26	694	26.7	40-98	.408	21-44	.477	32-37	.865	6	33	39	1.5	47	0	118	42	1	24	133	5.1
15	Elijah Thomas	8-0	79	9.9	12-19	.632	0-0	.000	6-18	.333	5	15	20	2.5	23	2	6	9	8	0	30	3.8
42	Tavario Miller	25-1	281	11.2	19-38	.500	0-0	.000	18-34	.529	30	67	97	3.9	48	2	10	24	10	6	56	2.2
25	Kyle Dobbins	12-0	22	1.8	3-5	.600	0-0	.000	7-12	.583	1	1	2	0.2	1	0	5	3	0	0	13	1.1
00	Kobie Eubanks	3-0	7	2.3	1-1	1.000	1-1	1.000	0-0	.000	0	2	2	0.7	0	0	1	1	0	0	3	1.0
13	Juan Aparicio	9-0	18	2.0	2-6	.333	1-3	.333	0-2	.000	0	0	0	0.0	4	0	1	0	1	0	5	0.6
22	Frank Byers	6-0	6	1.0	1-2	.500	0-0	.000	0-1	.000	0	0	0	0.0	1	0	0	0	0	1	2	0.3
33	TJ Distefano	8-0	11	1.4	0-2	.000	0-0	.000	0-0	.000	0	2	2	0.3	1	0	0	2	0	0	0	0.0
	Team										46	36	82					5				
	Total	26	5200		687-1501	.458	205-564	.363	394-593	.664	314	679	993	38.2	487	7	452	326	94	184	1973	75.9
	Opponents	26	5200		597-1476	.404	191-583	.328	315-493	.639	299	607	906	34.8	521	13	348	391	78	137	1700	65.4

TEAM STATISTICS	TAMU	OPP	
SCORING	1973	1700	
Points per game	75.9	65.4	
Scoring margin	+10.5	-	
FIELD GOALS-ATT	687-1501	597-1476	
Field goal pct	.458	.404	
3 POINT FG-ATT	205-564	191-583	
3-point FG pct	.363	.328	
3-pt FG made per game	7.9	7.3	
FREE THROWS-ATT	394-593	315-493	
Free throw pct	.664	.639	
F-Throws made per game	15.2	12.1	
REBOUNDS	993	906	
Rebounds per game	38.2	34.8	
Rebounding margin	+3.3	-	
ASSISTS	452	348	
Assists per game	17.4	13.4	
TURNOVERS	326	391	
Turnovers per game	12.5	15.0	
Turnover margin	+2.5	-	
Assist/turnover ratio	1.4	0.9	
STEALS	184	137	
Steals per game	7.1	5.3	
BLOCKS	94	78	
Blocks per game	3.6	3.0	
ATTENDANCE	128851	93874	
Home games-Avg/Game	15-8590	8-11073	
Neutral site-Avg/Game	-	3-1762	

Score by Periods	1st	2nd	Totals
Texas A&M	981	992	1973
Opponents	832	868	1700

	Date	Opponent		Score	Att.
	11/13/15	USC UPSTATE	W	104-64	6552
	11/16/15	SE LOUISIANA	W	100-58	4903
	11/19/15	TEXAS A&M-CORPUS CHR	W	95-70	5392
	11/21/15	UNC-ASHEVILLE	W	75-47	5557
	11/25/15	vs Texas	W	84-73	1647
	11/26/15	vs Gonzaga	W	62-61	1331
	11/27/15	vs Syracuse	L	67-74	2309
	12/02/15	FGCU	W	75-65	5589
	12/05/15	at Arizona State	L	54-67	7608
	12/12/15	KANSAS STATE	W	78-68	7003
	12/19/15	BAYLOR	W	80-61	9056
	12/29/15	CAL POLY	W	82-63	7442
ŧ	01/02/16	ARKANSAS	W	92-69	11332
t	01/06/16	at Mississippi State	W	61-60	6693
t	01/09/16	at Tennessee	W	92-88	14907
ŧ	01/12/16	FLORIDA	W	71-68	9766
ŧ	01/16/16	at Georgia	W	79-45	10523
ŧ	01/19/16	LSU	W	71-57	13888
ŧ	01/23/16	MISSOURI	W	66-53	12198
ŧ	01/27/16	at Arkansas	L	71-74	14410
	01/30/16	IOWA STATE	W	72-62	12473
ŧ	02/04/16	at Vanderbilt	L	60-77	10432
ŧ	02/06/16	SOUTH CAROLINA	L	78-81	11240
ŧ	2/10/16	at Alabama	L	62-63	11086
t	02/13/16	at LSU	L	71-76	12928
t	02/16/16	OLE MISS	W	71-56	6460

<sup>\* =</sup> SEC game

## **2015-16 SEASON STATISTICS - SEC GAMES ONLY**

RECORD:	OVERALL	HOME	AWAY	NEUTRAL
ALL GAMES	8-5	5-1	3-4	0-0
CONFERENCE	8-5	5-1	3-4	0-0
NON-CONFERENCE	0-0	0-0	0-0	0-0

					Total		3-Poir	nt	F-Thro	W		Rebou	ınds									
##	Player	gp-gs	min	avg	fg-fga	fg%	3fg-fga	3fg%	ft-fta	ft%	off	def	tot	avg	pf	dq	а	to	blk	stl	pts	avg
12	Jalen Jones	13-12	356	27.4	68-155	.439	17-43	.395	58-76	.763	22	67	89	6.8	42	2	6	22	6	11	211	16.2
23	Danuel House	12-11	391	32.6	61-145	.421	27-78	.346	39-53	.736	14	48	62	5.2	19	0	31	27	5	6	188	15.7
21	Alex Caruso	13-13	381	29.3	42-79	.532	15-30	.500	21-30	.700	15	30	45	3.5	33	0	63	33	8	28	120	9.2
34	Tyler Davis	12-12	275	22.9	38-72	.528	0-0	.000	31-48	.646	31	31	62	5.2	28	0	5	22	8	8	107	8.9
03	Admon Gilder	13-0	243	18.7	29-71	.408	12-40	.300	11-18	.611	4	20	24	1.8	21	0	15	9	2	10	81	6.2
01	DJ Hogg	13-2	237	18.2	25-72	.347	14-48	.292	7-10	.700	11	31	42	3.2	12	0	12	5	2	7	71	5.5
10	Tonny Trocha-Morelos	13-1	206	15.8	28-73	.384	7-25	.280	7-12	.583	15	28	43	3.3	22	0	5	3	9	5	70	5.4
11	Anthony Collins	13-13	342	26.3	20-45	.444	9-21	.429	14-17	.824	2	17	19	1.5	24	0	60	20	1	11	63	4.8
42	Tavario Miller	13-1	146	11.2	9-22	.409	0-0	.000	7-16	.438	16	42	58	4.5	31	2	4	14	5	3	25	1.9
00	Kobie Eubanks	3-0	7	2.3	1-1	1.000	1-1	1.000	0-0	.000	0	2	2	0.7	0	0	1	1	0	0	3	1.0
13	Juan Aparicio	4-0	6	1.5	1-3	.333	1-2	.500	0-0	.000	0	0	0	0.0	1	0	1	0	0	0	3	8.0
25	Kyle Dobbins	5-0	4	8.0	1-2	.500	0-0	.000	1-2	.500	0	0	0	0.0	0	0	1	0	0	0	3	0.6
22	Frank Byers	3-0	3	1.0	0-0	.000	0-0	.000	0-0	.000	0	0	0	0.0	0	0	0	0	0	0	0	0.0
33	TJ Distefano	3-0	3	1.0	0-0	.000	0-0	.000	0-0	.000	0	1	1	0.3	0	0	0	0	0	0	0	0.0
	Team										20	15	35					4				
	Total	13	2600		323-740	.436	103-288	.358	196-282	.695	150	332	482	37.1	233	4	204	160	46	89	945	72.7
	Opponents	13	2600		310-749	.414	101-292	.346	146-222	.658	149	313	462	35.5	240	6	185	181	45	68	867	66.7

TEAM STATISTICS	TAMU	OPP
SCORING	945	867
Points per game	72.7	66.7
Scoring margin	+6.0	-
FIELD GOALS-ATT	323-740	310-749
Field goal pct	.436	.414
3 POINT FG-ATT	103-288	101-292
3-point FG pct	.358	.346
3-pt FG made per game	7.9	7.8
FREE THROWS-ATT	196-282	146-222
Free throw pct	.695	.658
F-Throws made per game	15.1	11.2
REBOUNDS	482	462
Rebounds per game	37.1	35.5
Rebounding margin	+1.5	-
ASSISTS	204	185
Assists per game	15.7	14.2
TURNOVERS	160	181
Turnovers per game	12.3	13.9
Turnover margin	+1.6	-
Assist/turnover ratio	1.3	1.0
STEALS	89	68
Steals per game	6.8	5.2
BLOCKS	46	45
Blocks per game	3.5	3.5
ATTENDANCE	64884	80979
Home games-Avg/Game	6-10814	7-11568
Neutral site-Avg/Game	-	0-0

Score by Periods	1st	2nd	<u>Totals</u>
Texas A&M	462	483	945
Opponents	427	440	867

	Date	Opponent		Score	Att.
*	01/02/16	ARKANSAS	W	92-69	11332
*	01/06/16	at Mississippi State	W	61-60	6693
*	01/09/16	at Tennessee	W	92-88	14907
*	01/12/16	FLORIDA	W	71-68	9766
*	01/16/16	at Georgia	W	79-45	10523
*	01/19/16	LSU	W	71-57	13888
*	01/23/16	MISSOURI	W	66-53	12198
*	01/27/16	at Arkansas	L	71-74	14410
*	02/04/16	at Vanderbilt	L	60-77	10432
*	02/06/16	SOUTH CAROLINA	L	78-81	11240
*	2/10/16	at Alabama	L	62-63	11086
*	02/13/16	at LSU	L	71-76	12928
*	02/16/16	OLE MISS	W	71-56	6460

<sup>\* =</sup> SEC game

## **TEXAS A&M / OPPONENT GAME-BY-GAME STATS**

		ТОТА	4 <i>L</i>	3-PTI	RS			REBOUN	DS							
Date	Texas A&M/Opponent	FG-FGA	Pct	3FG-FGA	Pct	FT-FTA	Pct	Off-Def-Tot	Avg	PF	A	TO	Blk	Stl	Pts	Avg
N 13	Texas A&M	38-57	.667	13-24	.542	15-27	.556	10-36-46	46.0	20	32	18	5	5	104	104.0
	USC Upstate	22-67	.328	7-23	.304	13-23	.565	12-16-28	28.0	22	12	13	2	7	64	64.0
N 16	Texas A&M	33-61	.541	14-25	.560	20-33	.606	17-32-49	47.5	25	27	20	5	12	100	102.0
	Southeastern Louisiana	18-51	.353	4-17	.235	18-31	.581	9-17-26	27.0	28	10	22	0	9	58	61.0
N 19	Texas A&M	31-57	.544	9-22	.409	24-26	.923	9-29-38	44.3	23	22	16	4	9	95	99.7
	A&M-Corpus Christi	23-58	.397	6-21	.286	18-20	.900	8-18-26	26.7	25	14	16	2	5	70	64.0
N 21	Texas A&M	31-63	.492	5-16	.313	8-14	.571	11-28-39	43.0	18	18	9	2	8	75	93.5
	UNC Asheville	16-53	.302	6-28	.214	9-19	.474	14-23-37	29.3	18	8	19	0	4	47	59.8
N 25	Texas A&M	24-49	.490	8-22	.364	28-37	.757	10-22-32	40.8	25	13	13	3	3	84	91.6
	Texas	22-48	.458	7-20	.350	22-37	.595	11-21-32	29.8	31	13	14	3	4	73	62.4
N 26	Texas A&M	21-47	.447	7-14	.500	13-16	.813	5-21-26	38.3	15	14	12	3	7	62	86.7
	#10 Gonzaga	24-52	.462	9-22	.409	4-11	.364	11-24-35	30.7	18	15	15	1	5	61	62.2
N 27	Texas A&M	27-64	.422	6-20	.300	7-11	.636	17-22-39	38.4	19	18	13	4	4	67	83.9
	Syracuse	22-53	.415	11-25	.440	19-24	.792	11-20-31	30.7	17	12	16	1	7	74	63.9
D 2	Texas A&M	26-64	.406	3-17	.176	20-29	.690	16-22-38	38.4	19	15	10	3	12	75	82.8
	FGCU	25-53	.472	4-17	.235	11-17	.647	10-27-37	31.5	22	11	21	5	3	65	64.0
D 5	Texas A&M	19-61	.311	6-26	.231	10-21	.476	16-28-44	39.0	23	11	14	5	6	54	79.6
D 10	Arizona State	20-55	.364	10-30	.333	17-24	.708	11-31-42	32.7	18	14	13	6	4	67	64.3
D 12	Texas A&M Kansas State	27-50	.540	7-14 5-20	.500	17-25	.680	8-23-31	38.2	19	18	13	3	11 5	78	79.4
D 19	Texas A&M	26-61 30-63	.426 .476	5-20 8-22	.250 .364	11-16 12-28	.688 .429	16-19-35 19-26-45	32.9 38.8	20 18	12 23	16 12	<u>2</u> 5	 8	68 80	64.7 79.5
ם ום	#16 Baylor	21-59	.356	6-22 7-21	.333	12-26	.632	16-24-40	33.5	22	23 15	16	3	o 10	61	64.4
D 29	Texas A&M	31-63	.492	11-33	.333	9-21	.429	16-27-43	39.2	14	21	7	 5	7	82	79.7
D 23	Cal Poly	22-57	.386	8-24	.333	11-18	.611	11-23-34	33.6	20	16	13	4	1	63	64.2
J 2	Texas A&M	32-65	.492	11-26	.423	17-26	.654	11-29-40	39.2	21	20	10	4	11	92	80.6
, _	Arkansas	24-59	.407	6-16	.375	15-24	.625	11-27-38	33.9	19	16	15	2	4	69	64.6
J 6	Texas A&M	19-62	.306	9-27	.333	14-19	.737	20-21-41	39.4	13	15	11	0	5	61	79.2
, ,	Mississippi State	21-49	.429	6-23	.261	12-18	.667	10-24-34	33.9	14	9	14	5	6	60	64.3
J 9	Texas A&M	31-62	.500	9-21	.429	21-28	.750	14-20-34	39.0	21	21	14	3	11	92	80.1
	Tennessee	29-59	.492	12-27	.444	18-21	.857	12-21-33	33.9	22	18	18	6	6	88	65.9
J 12	Texas A&M	22-61	.361	7-23	.304	20-30	.667	15-24-39	39.0	13	14	7	6	7	71	79.5
	Florida	27-61	.443	10-26	.385	4-12	.333	14-27-41	34.3	25	18	16	6	1	68	66.0
J 16	Texas A&M	29-55	.527	11-22	.500	10-15	.667	10-29-39	39.0	20	21	10	3	9	79	79.5
	Georgia	15-53	.283	4-18	.222	11-19	.579	14-20-34	34.3	13	8	15	2	2	45	64.8
J 19	Texas A&M	28-58	.483	6-25	.240	9-15	.600	8-29-37	38.9	17	21	16	4	10	71	79.0
	LSU	22-59	.373	6-19	.316	7-10	.700	10-26-36	34.4	17	15	19	0	3	57	64.3
J 23	Texas A&M	22-61	.361	7-28	.250	15-26	.577	12-28-40	38.9	16	17	5	4	4	66	78.3
	Missouri	20-56	.357	3-19	.158	10-17	.588	12-33-45	34.9	23	11	15	1	2	53	63.7
J 27	Texas A&M	19-48	.396	5-13	.385	28-35	.800	12-30-42	39.1	25	10	21	2	6	71	77.9
	Arkansas	25-59	.424	8-21	.381	16-24	.667	8-20-28	34.6	25	17	12	7	7	74	64.2
J 30	Texas A&M	26-62	.419	5-21	.238	15-23	.652	10-31-41	39.2	16	16	9	1	3	72	77.7
	#14 Iowa State	26-60	.433	6-23	.261	4-12	.333	10-31-41	34.9	20	11	16	4	5	62	64.1
F 4	Texas A&M	21-57	.368	7-22	.318	11-17	.647	10-21-31	38.8	10	11	7	3	8	60	76.9
	Vanderbilt	30-59	.508	13-29	.448	4-6	.667	9-29-38	35.0	13	19	12	7	2		64.7
F 6	Texas A&M	26-53	.491	12-25	.480	14-22	.636	10-20-30	38.4	20	19	17	4	5	78	76.9
	#25 South Carolina	30-57	.526	12-21	.571	9-16	.563	10-22-32	34.9	20	22	15	1	8	81	65.4
F 10	Texas A&M	19-45	.422	8-17	.471	16-23	.696	8-21-29	38.0	18	8	13	2	6	62	76.3
E 12	Alabama Tayaa AGM	22-55	.400	8-25	.320	11-16	.688	14-22-36	35.0	21	10	13	3	12	63	65.3
r 13	Texas A&M	29-52	.558	7-20 5-10	.350	6-7	.857	7-23-30	37.7	23	11	19	3	4	71 76	76.1
E 16	LSU Texas A&M	24-57 26-51	.421 .426	5-18	.278	23-29 15-19	.793 .789	14-17-31 13-37-50	34.8	10	12	9	2	12	<u>76</u> 71	65.8 75.9
L 10	Ole Miss	26-51 21-66	.426	4-19 8-30	.211 .267	6-10	.600	13-37-50	38.2 34.8	16 18	16 10	10 8	8 3	3 3	71 56	75.9 65.4
TEVA						394-593										
TEXAS		687-1501	.458	205-564	.363			314-679-993	38.2	487	452	326	94	184	1973	75.9
UPPÜ	NENTS	597-1476	.404	191-583	.328	315-493	.639	299-607-906	34.8	521	348	391	78	137	1700	65.4

## **POINTS - REBOUNDS - ASSISTS**

				00	01	03	10	11	12	13
Opponent	Date	Score		EUBANKS,KO	HOGG,DJ	GILDER,ADM	TROCHA-MOR	COLLINS,AN	JONES,JALE	APARICIO,J
USC UPSTATE	11/13/15	104-64	W	DNP	20-6-1	16-4-3	12-5-1	0-2-8	DNP	0-0-0
SE LOUISIANA	11/16/15	100-58	W	DNP	11-5-0	14-4-5	12-3-5	8-0-4	DNP	0-0-0
TEXAS A&M-CORPUS CHR		95-70	W	DNP	14-4-2	6-3-3	15-4-1	7-1-4	DNP	0-0-0
UNC-ASHEVILLE	11/21/15	75-47	W	DNP	2-2-3	8-4-2	12-9-4	5-2-2	DNP	2-0-0
vs Texas	11/25/15 11/26/15	84-73 62-61	W	DNP DNP	5-1-0 7-2-0	12-2-1 0-2-2	6-2-1 14-3-0	15-5-6 2-1-3	9-6-1 6-4-1	DNP DNP
vs Gonzaga vs Syracuse	11/20/15	67-74	W	DNP	7-2-0 5-3-2	0-2-2 8-2-0	6-8-2	2-1-3 2-0-5	23-6-0	DNP
FGCU	12/02/15	75-65	W	DNP	3-1-1	7-4-1	9-6-0	4-2-9	22-7-0	DNP
at Arizona State	12/05/15	54-67	L	DNP	3-1-0	1-0-0	0-6-1	2-2-2	6-7-1	DNP
KANSAS STATE	12/12/15	78-68	W	DNP	5-4-0	9-1-2	4-2-3	5-0-0	25-9-0	DNP
BAYLOR	12/19/15	80-61	W	DNP	4-1-2	5-4-2	4-4-0	8-3-7	17-6-2	0-0-0
CAL POLY	12/29/15	82-63	W	DNP	9-2-1	9-2-3	4-6-2	11-1-3	11-6-2	DNP
ARKANSAS	01/02/16	92-69	W	DNP	7-2-1	10-0-1	10-10-1	4-2-8	28-7-0	0-0-0
at Mississippi State	01/06/16	61-60	W	DNP	11-9-1	10-4-2	7-1-0	7-1-4	11-8-0	DNP
at Tennessee	01/09/16 01/12/16	92-88 71-68	W	DNP DNP	3-1-2 3-3-0	3-0-1 0-1-1	5-3-0 0-3-0	5-3-9 4-1-3	27-7-1 26-6-0	DNP DNP
FLORIDA at Georgia	01/12/16	71-66 79-45	W	3-1-1	3-3-0 6-4-0	0-1-1 2-5-4	9-3-2	4-1-3 9-2-4	26-6-0 12-12-1	3-0-1
LSU	01/10/10	71-57	W	DNP	6-4-2	13-1-0	2-1-1	0-0-6	20-6-0	DNP
MISSOURI	01/23/16	66-53	W	0-1-0	9-2-1	5-2-0	6-7-0	0-1-3	20-5-1	0-0-0
at Arkansas	01/27/16	71-74	L	DNP	3-2-0	3-5-1	1-2-0	2-1-1	10-10-2	DNP
IOWA STATE	01/30/16	72-62	w	DNP	6-4-1	0-0-0	8-5-1	1-1-5	13-14-1	DNP
at Vanderbilt	02/04/16	60-77	L	0-0-0	6-1-1	8-1-3	13-4-0	2-0-1	4-6-1	DNP
SOUTH CAROLINA	02/06/16	78-81	L	DNP	7-7-2	5-1-0	2-1-0	9-0-7	14-5-0	DNP
at Alabama	2/10/16	62-63	L	DNP	0-0-0	4-0-0	6-2-0	11-1-5	21-7-0	DNP
at LSU	02/13/16	71-76	L	DNP	0-6-2	11-1-1	3-4-0	0-1-1	12-1-0	DNP
OLE MISS	02/16/16	71-56	W	DNP	10-1-0	7-3-1	6-2-1	10-6-8	6-9-0	0-0-0
				21	22	23	25	33	34	42
Opponent	Date	Score		CARUSO,ALE	BYERS,FRAN	HOUSE,DANU	25 DOBBINS,KY	33 DISTEFANO,	DAVIS,TYLE	MILLER,TAV
USC UPSTATE	11/13/15	104-64	W	CARUSO,ALE 5-3-6	BYERS,FRAN  DNP	HOUSE,DANU 15-6-3	DOBBINS,KY 1-0-2	DISTEFANO, 0-1-0	DAVIS,TYLE 16-7-2	MILLER,TAV 8-3-3
USC UPSTATE SE LOUISIANA	11/13/15 11/16/15	104-64 100-58	W	5-3-6 4-3-5	BYERS,FRAN DNP 0-0-0	HOUSE,DANU 15-6-3 20-4-2	DOBBINS,KY 1-0-2 1-1-2	0-1-0 0-0-0	DAVIS,TYLE 16-7-2 18-12-3	8-3-3 6-7-0
USC UPSTATE SE LOUISIANA TEXAS A&M-CORPUS CHR	11/13/15 11/16/15 11/19/15	104-64 100-58 95-70	W W	5-3-6 4-3-5 6-2-5	DNP 0-0-0 0-0-0	15-6-3 20-4-2 15-7-5	1-0-2 1-1-2 4-0-0	0-1-0 0-0-0 0-0-0	DAVIS,TYLE 16-7-2 18-12-3 16-8-1	8-3-3 6-7-0 8-4-0
USC UPSTATE SE LOUISIANA TEXAS A&M-CORPUS CHR UNC-ASHEVILLE	11/13/15 11/16/15 11/19/15 11/21/15	104-64 100-58 95-70 75-47	W W W	5-3-6 4-3-5 6-2-5 8-3-3	DNP 0-0-0 0-0-0 DNP	HOUSE,DANU 15-6-3 20-4-2 15-7-5 12-2-2	1-0-2 1-1-2 4-0-0 4-1-0	0-1-0 0-0-0 0-0-0 0-0-0 0-0-0	DAVIS,TYLE 16-7-2 18-12-3 16-8-1 11-6-1	8-3-3 6-7-0 8-4-0 4-7-0
USC UPSTATE SE LOUISIANA TEXAS A&M-CORPUS CHR UNC-ASHEVILLE vs Texas	11/13/15 11/16/15 11/19/15 11/21/15 11/25/15	104-64 100-58 95-70 75-47 84-73	W W W	5-3-6 4-3-5 6-2-5 8-3-3 2-3-2	DNP 0-0-0 0-0-0 DNP DNP	15-6-3 20-4-2 15-7-5 12-2-2 19-7-1	1-0-2 1-1-2 4-0-0 4-1-0 DNP	0-1-0 0-0-0 0-0-0 0-0-0 0-0-0 DNP	16-7-2 18-12-3 16-8-1 11-6-1 14-4-1	8-3-3 6-7-0 8-4-0 4-7-0 0-0-0
USC UPSTATE SE LOUISIANA TEXAS A&M-CORPUS CHR UNC-ASHEVILLE vs Texas vs Gonzaga	11/13/15 11/16/15 11/19/15 11/21/15 11/25/15 11/26/15	104-64 100-58 95-70 75-47 84-73 62-61	W W W W	5-3-6 4-3-5 6-2-5 8-3-3 2-3-2 8-0-5	DNP 0-0-0 0-0-0 DNP DNP DNP	HOUSE, DANU 15-6-3 20-4-2 15-7-5 12-2-2 19-7-1 19-4-2	1-0-2 1-1-2 4-0-0 4-1-0 DNP DNP	0-1-0 0-0-0 0-0-0 0-0-0 DNP DNP	DAVIS,TYLE 16-7-2 18-12-3 16-8-1 11-6-1 14-4-1 6-2-0	8-3-3 6-7-0 8-4-0 4-7-0 0-0-0 0-2-1
USC UPSTATE SE LOUISIANA TEXAS A&M-CORPUS CHR UNC-ASHEVILLE vs Texas	11/13/15 11/16/15 11/19/15 11/21/15 11/25/15 11/26/15 11/27/15	104-64 100-58 95-70 75-47 84-73 62-61 67-74	W W W	5-3-6 4-3-5 6-2-5 8-3-3 2-3-2 8-0-5 0-3-5	DNP 0-0-0 0-0-0 DNP DNP DNP DNP DNP	HOUSE, DANU  15-6-3  20-4-2  15-7-5  12-2-2  19-7-1  19-4-2  15-5-2	1-0-2 1-1-2 4-0-0 4-1-0 DNP DNP 0-0-0	0-1-0 0-0-0 0-0-0 0-0-0 DNP DNP DNP	DAVIS,TYLE  16-7-2  18-12-3  16-8-1  11-6-1  14-4-1  6-2-0  8-7-2	8-3-3 6-7-0 8-4-0 4-7-0 0-0-0 0-2-1 0-0-0
USC UPSTATE SE LOUISIANA TEXAS A&M-CORPUS CHR UNC-ASHEVILLE vs Texas vs Gonzaga vs Syracuse	11/13/15 11/16/15 11/19/15 11/21/15 11/25/15 11/26/15 11/27/15 12/02/15 12/05/15	104-64 100-58 95-70 75-47 84-73 62-61 67-74 75-65 54-67	W W W W L	5-3-6 4-3-5 6-2-5 8-3-3 2-3-2 8-0-5 0-3-5 7-4-0 15-3-4	DNP 0-0-0 0-0-0 DNP DNP DNP DNP DNP DNP DNP DNP DNP	HOUSE, DANU  15-6-3 20-4-2 15-7-5 12-2-2 19-7-1 19-4-2 15-5-2 15-4-3 17-8-2	1-0-2 1-1-2 4-0-0 4-1-0 DNP DNP 0-0-0 DNP DNP	0-1-0 0-0-0 0-0-0 0-0-0 0-0-0 DNP DNP DNP DNP DNP	DAVIS,TYLE  16-7-2 18-12-3 16-8-1 11-6-1 14-4-1 6-2-0 8-7-2 7-3-1 8-7-0	8-3-3 6-7-0 8-4-0 4-7-0 0-0-0 0-2-1 0-0-0 1-0-0 2-4-1
USC UPSTATE SE LOUISIANA TEXAS A&M-CORPUS CHR UNC-ASHEVILLE vs Texas vs Gonzaga vs Syracuse FGCU at Arizona State KANSAS STATE	11/13/15 11/16/15 11/19/15 11/21/15 11/25/15 11/26/15 11/27/15 12/02/15 12/05/15 12/12/15	104-64 100-58 95-70 75-47 84-73 62-61 67-74 75-65 54-67 78-68	W W W W L	5-3-6 4-3-5 6-2-5 8-3-3 2-3-2 8-0-5 0-3-5 7-4-0 15-3-4 13-3-9	DNP 0-0-0 0-0-0 DNP	HOUSE, DANU  15-6-3 20-4-2 15-7-5 12-2-2 19-7-1 19-4-2 15-5-2 15-4-3 17-8-2 7-5-3	1-0-2 1-1-2 4-0-0 4-1-0 DNP DNP 0-0-0 DNP DNP DNP DNP	0-1-0 0-0-0 0-0-0 0-0-0 DNP DNP DNP DNP DNP DNP DNP	DAVIS,TYLE  16-7-2 18-12-3 16-8-1 11-6-1 14-4-1 6-2-0 8-7-2 7-3-1 8-7-0 10-5-1	8-3-3 6-7-0 8-4-0 4-7-0 0-0-0 0-2-1 0-0-0 1-0-0 2-4-1 0-1-0
USC UPSTATE SE LOUISIANA TEXAS A&M-CORPUS CHR UNC-ASHEVILLE vs Texas vs Gonzaga vs Syracuse FGCU at Arizona State KANSAS STATE BAYLOR	11/13/15 11/16/15 11/19/15 11/21/15 11/25/15 11/26/15 11/27/15 12/02/15 12/12/15 12/12/15	104-64 100-58 95-70 75-47 84-73 62-61 67-74 75-65 54-67 78-68 80-61	W W W W L W L	CARUSO,ALE  5-3-6 4-3-5 6-2-5 8-3-3 2-3-2 8-0-5 0-3-5 7-4-0 15-3-4 13-3-9 6-3-8	BYERS, FRAN  DNP 0-0-0 0-0-0 DNP	HOUSE, DANU  15-6-3 20-4-2 15-7-5 12-2-2 19-7-1 19-4-2 15-5-2 15-4-3 17-8-2 7-5-3 17-8-1	1-0-2 1-1-2 4-0-0 4-1-0 DNP DNP 0-0-0 DNP DNP DNP DNP DNP DNP DNP	0-1-0 0-0-0 0-0-0 0-0-0 DNP DNP DNP DNP DNP DNP DNP DNP DNP DNP	DAVIS,TYLE  16-7-2 18-12-3 16-8-1 11-6-1 14-4-1 6-2-0 8-7-2 7-3-1 8-7-0 10-5-1 15-5-0	8-3-3 6-7-0 8-4-0 4-7-0 0-0-0 0-2-1 0-0-0 1-0-0 2-4-1 0-1-0 2-5-1
USC UPSTATE SE LOUISIANA TEXAS A&M-CORPUS CHR UNC-ASHEVILLE vs Texas vs Gonzaga vs Syracuse FGCU at Arizona State KANSAS STATE BAYLOR CAL POLY	11/13/15 11/16/15 11/19/15 11/21/15 11/25/15 11/26/15 11/27/15 12/02/15 12/12/15 12/12/15 12/19/15	104-64 100-58 95-70 75-47 84-73 62-61 67-74 75-65 54-67 78-68 80-61 82-63	W W W W L W L W	5-3-6 4-3-5 6-2-5 8-3-3 2-3-2 8-0-5 0-3-5 7-4-0 15-3-4 13-3-9 6-3-8 8-5-6	BYERS, FRAN  DNP 0-0-0 0-0-0 DNP	HOUSE, DANU  15-6-3 20-4-2 15-7-5 12-2-2 19-7-1 19-4-2 15-5-2 15-4-3 17-8-2 7-5-3 17-8-1 12-3-2	1-0-2 1-1-2 4-0-0 4-1-0 DNP DNP 0-0-0 DNP DNP DNP DNP DNP O-0-0 0-0-0	0-1-0 0-0-0 0-0-0 0-0-0 DNP DNP DNP DNP DNP DNP DNP DNP DNP DNP	DAVIS,TYLE  16-7-2  18-12-3  16-8-1  11-6-1  14-4-1  6-2-0  8-7-2  7-3-1  8-7-0  10-5-1  15-5-0  18-8-2	8-3-3 6-7-0 8-4-0 4-7-0 0-0-0 0-2-1 0-0-0 1-0-0 2-4-1 0-1-0 2-5-1 0-6-0
USC UPSTATE SE LOUISIANA TEXAS A&M-CORPUS CHR UNC-ASHEVILLE vs Texas vs Gonzaga vs Syracuse FGCU at Arizona State KANSAS STATE BAYLOR CAL POLY ARKANSAS	11/13/15 11/16/15 11/19/15 11/21/15 11/25/15 11/26/15 11/27/15 12/02/15 12/02/15 12/12/15 12/19/15 12/29/15 01/02/16	104-64 100-58 95-70 75-47 84-73 62-61 67-74 75-65 54-67 78-68 80-61 82-63 92-69	W W W W L W L W	CARUSO,ALE  5-3-6 4-3-5 6-2-5 8-3-3 2-3-2 8-0-5 0-3-5 7-4-0 15-3-4 13-3-9 6-3-8 8-5-6 11-3-3	BYERS, FRAN  DNP 0-0-0 0-0-0 DNP	HOUSE, DANU  15-6-3 20-4-2 15-7-5 12-2-2 19-7-1 19-4-2 15-5-2 15-4-3 17-8-2 7-5-3 17-8-1 12-3-2 14-3-4	1-0-2 1-1-2 4-0-0 4-1-0 DNP DNP 0-0-0 DNP DNP DNP DNP DNP 0-0-0 0-0-0 2-0-0	0-1-0 0-0-0 0-0-0 0-0-0 DNP DNP DNP DNP DNP DNP DNP DNP DNP DNP	DAVIS, TYLE  16-7-2 18-12-3 16-8-1 11-6-1 14-4-1 6-2-0 8-7-2 7-3-1 8-7-0 10-5-1 15-5-0 18-8-2 4-6-2	8-3-3 6-7-0 8-4-0 4-7-0 0-0-0 0-2-1 0-0-0 1-0-0 2-4-1 0-1-0 2-5-1 0-6-0 2-3-0
USC UPSTATE SE LOUISIANA TEXAS A&M-CORPUS CHR UNC-ASHEVILLE vs Texas vs Gonzaga vs Syracuse FGCU at Arizona State KANSAS STATE BAYLOR CAL POLY ARKANSAS at Mississippi State	11/13/15 11/16/15 11/19/15 11/21/15 11/25/15 11/26/15 11/27/15 12/02/15 12/05/15 12/12/15 12/19/15 01/06/16	104-64 100-58 95-70 75-47 84-73 62-61 67-74 75-65 54-67 78-68 80-61 82-63 92-69 61-60	W W W W L W L W W W	CARUSO,ALE  5-3-6 4-3-5 6-2-5 8-3-3 2-3-2 8-0-5 0-3-5 7-4-0 15-3-4 13-3-9 6-3-8 8-5-6 11-3-3 11-7-8	BYERS, FRAN  DNP 0-0-0 0-0-0 DNP	HOUSE, DANU  15-6-3 20-4-2 15-7-5 12-2-2 19-7-1 19-4-2 15-5-2 15-4-3 17-8-2 7-5-3 17-8-1 12-3-2 14-3-4 DNP	1-0-2 1-1-2 4-0-0 4-1-0 DNP DNP 0-0-0 DNP DNP DNP DNP 0-0-0 0-0-0 0-0-0 2-0-0	0-1-0 0-0-0 0-0-0 0-0-0 DNP DNP DNP DNP DNP DNP DNP DNP DNP DNP	DAVIS, TYLE  16-7-2 18-12-3 16-8-1 11-6-1 14-4-1 6-2-0 8-7-2 7-3-1 8-7-0 10-5-1 15-5-0 18-8-2 4-6-2 4-4-0	8-3-3 6-7-0 8-4-0 4-7-0 0-0-0 0-2-1 0-0-0 1-0-0 2-4-1 0-1-0 2-5-1 0-6-0 2-3-0 0-5-0
USC UPSTATE SE LOUISIANA TEXAS A&M-CORPUS CHR UNC-ASHEVILLE vs Texas vs Gonzaga vs Syracuse FGCU at Arizona State KANSAS STATE BAYLOR CAL POLY ARKANSAS at Mississippi State at Tennessee	11/13/15 11/16/15 11/19/15 11/21/15 11/25/15 11/26/15 11/27/15 12/02/15 12/05/15 12/12/15 12/19/15 01/02/16 01/09/16	104-64 100-58 95-70 75-47 84-73 62-61 67-74 75-65 54-67 78-68 80-61 82-63 92-69 61-60 92-88	W W W W L W W W W W	5-3-6 4-3-5 6-2-5 8-3-3 2-3-2 8-0-5 0-3-5 7-4-0 15-3-4 13-3-9 6-3-8 8-5-6 11-3-3 11-7-8 13-5-7	DYERS, FRAN  DNP 0-0-0 0-0-0 DNP	HOUSE, DANU  15-6-3 20-4-2 15-7-5 12-2-2 19-7-1 19-4-2 15-5-2 15-4-3 17-8-2 7-5-3 17-8-1 12-3-2 14-3-4 DNP 23-5-1	1-0-2 1-1-2 4-0-0 4-1-0 DNP DNP 0-0-0 DNP DNP DNP 0-0-0 0-0-0 2-0-0 DNP DNP	0-1-0 0-0-0 0-0-0 0-0-0 DNP DNP DNP DNP DNP DNP DNP DNP DNP DNP	DAVIS, TYLE  16-7-2 18-12-3 16-8-1 11-6-1 14-4-1 6-2-0 8-7-2 7-3-1 8-7-0 10-5-1 15-5-0 18-8-2 4-6-2 4-4-0 11-6-0	8-3-3 6-7-0 8-4-0 4-7-0 0-0-0 0-2-1 0-0-0 1-0-0 2-4-1 0-1-0 2-5-1 0-6-0 2-3-0 0-5-0 2-3-0
USC UPSTATE SE LOUISIANA TEXAS A&M-CORPUS CHR UNC-ASHEVILLE vs Texas vs Gonzaga vs Syracuse FGCU at Arizona State KANSAS STATE BAYLOR CAL POLY ARKANSAS at Mississippi State at Tennessee FLORIDA	11/13/15 11/16/15 11/19/15 11/19/15 11/25/15 11/25/15 11/26/15 11/27/15 12/02/15 12/12/15 12/12/15 12/19/15 12/29/15 01/02/16 01/09/16 01/12/16	104-64 100-58 95-70 75-47 84-73 62-61 67-74 75-65 54-67 78-68 80-61 82-63 92-69 61-60 92-88 71-68	W W W W L W W W W W W W	5-3-6 4-3-5 6-2-5 8-3-3 2-3-2 8-0-5 0-3-5 7-4-0 15-3-4 13-3-9 6-3-8 8-5-6 11-3-3 11-7-8 13-5-7 5-7-7	DNP 0-0-0 0-0-0 DNP	HOUSE, DANU  15-6-3 20-4-2 15-7-5 12-2-2 19-7-1 19-4-2 15-5-2 15-4-3 17-8-2 7-5-3 17-8-1 12-3-2 14-3-4 DNP 23-5-1 22-5-3	1-0-2 1-1-2 4-0-0 4-1-0 DNP DNP 0-0-0 DNP DNP 0-0-0 0-0-0 2-0-0 DNP DNP	0-1-0 0-0-0 0-0-0 DNP	DAVIS, TYLE  16-7-2 18-12-3 16-8-1 11-6-1 14-4-1 6-2-0 8-7-2 7-3-1 8-7-0 10-5-1 15-5-0 18-8-2 4-6-2 4-4-0 11-6-0 8-5-0	8-3-3 6-7-0 8-4-0 4-7-0 0-0-0 0-2-1 0-0-0 1-0-0 2-4-1 0-1-0 2-5-1 0-6-0 2-3-0 0-5-0 2-3-0 3-6-0
USC UPSTATE SE LOUISIANA TEXAS A&M-CORPUS CHR UNC-ASHEVILLE vs Texas vs Gonzaga vs Syracuse FGCU at Arizona State KANSAS STATE BAYLOR CAL POLY ARKANSAS at Mississippi State at Tennessee FLORIDA at Georgia	11/13/15 11/16/15 11/19/15 11/21/15 11/25/15 11/26/15 11/27/15 12/02/15 12/02/15 12/12/15 12/12/15 12/12/15 12/19/15 01/06/16 01/06/16 01/12/16	104-64 100-58 95-70 75-47 84-73 62-61 67-74 75-65 54-67 78-68 80-61 82-63 92-69 61-60 92-88 71-68 79-45	W W W W W L W W W W W W W W	5-3-6 4-3-5 6-2-5 8-3-3 2-3-2 8-0-5 0-3-5 7-4-0 15-3-4 13-3-9 6-3-8 8-5-6 11-3-3 11-7-8 13-5-7 5-7-7 12-0-4	DNP 0-0-0 0-0-0 DNP	HOUSE, DANU  15-6-3 20-4-2 15-7-5 12-2-2 19-7-1 19-4-2 15-5-2 15-4-3 17-8-2 7-5-3 17-8-1 12-3-2 14-3-4 DNP 23-5-1 22-5-3 12-1-2	1-0-2 1-1-2 4-0-0 4-1-0 DNP DNP 0-0-0 DNP DNP 0-0-0 0-0-0 2-0-0 DNP DNP	0-1-0 0-0-0 0-0-0 DNP	DAVIS,TYLE  16-7-2 18-12-3 16-8-1 11-6-1 14-4-1 6-2-0 8-7-2 7-3-1 8-7-0 10-5-1 15-5-0 18-8-2 4-6-2 4-4-0 11-6-0 8-5-0 9-4-0	8-3-3 6-7-0 8-4-0 4-7-0 0-0-0 1-0-0 2-4-1 0-1-0 2-5-1 0-6-0 2-3-0 0-5-0 2-3-0 3-6-0 2-1-1
USC UPSTATE SE LOUISIANA TEXAS A&M-CORPUS CHR UNC-ASHEVILLE vs Texas vs Gonzaga vs Syracuse FGCU at Arizona State KANSAS STATE BAYLOR CAL POLY ARKANSAS at Mississippi State at Tennessee FLORIDA at Georgia LSU	11/13/15 11/16/15 11/19/15 11/21/15 11/25/15 11/25/15 11/27/15 12/02/15 12/02/15 12/12/15 12/19/15 01/02/16 01/09/16 01/12/16 01/16/16 01/19/16	104-64 100-58 95-70 75-47 84-73 62-61 67-74 75-65 54-67 78-68 80-61 82-63 92-69 61-60 92-88 71-68 79-45 71-57	W W W W L W W W W W W W W	CARUSO,ALE  5-3-6 4-3-5 6-2-5 8-3-3 2-3-2 8-0-5 0-3-5 7-4-0 15-3-4 13-3-9 6-3-8 8-5-6 11-3-3 11-7-8 13-5-7 5-7-7 12-0-4 5-4-4	DNP 0-0-0 0-0-0 DNP	HOUSE, DANU  15-6-3 20-4-2 15-7-5 12-2-2 19-7-1 19-4-2 15-5-2 15-4-3 17-8-2 7-5-3 17-8-1 12-3-2 14-3-4 DNP 23-5-1 22-5-3	1-0-2 1-1-2 4-0-0 4-1-0 DNP DNP 0-0-0 DNP DNP DNP 0-0-0 0-0-0 2-0-0 DNP DNP DNP	0-1-0 0-0-0 0-0-0 DNP	DAVIS,TYLE  16-7-2 18-12-3 16-8-1 11-6-1 14-4-1 6-2-0 8-7-2 7-3-1 8-7-0 10-5-1 15-5-0 18-8-2 4-6-2 4-4-0 11-6-0 8-5-0 9-4-0 18-5-1 DNP	8-3-3 6-7-0 8-4-0 4-7-0 0-0-0 0-2-1 0-0-0 1-0-0 2-4-1 0-1-0 2-5-1 0-6-0 2-3-0 0-5-0 2-3-0 3-6-0
USC UPSTATE SE LOUISIANA TEXAS A&M-CORPUS CHR UNC-ASHEVILLE vs Texas vs Gonzaga vs Syracuse FGCU at Arizona State KANSAS STATE BAYLOR CAL POLY ARKANSAS at Mississippi State at Tennessee FLORIDA at Georgia	11/13/15 11/16/15 11/19/15 11/21/15 11/25/15 11/26/15 11/27/15 12/02/15 12/02/15 12/12/15 12/12/15 12/12/15 12/19/15 01/06/16 01/06/16 01/12/16	104-64 100-58 95-70 75-47 84-73 62-61 67-74 75-65 54-67 78-68 80-61 82-63 92-69 61-60 92-88 71-68 71-57 66-53 71-74	W W W W L W W W W W W W W	5-3-6 4-3-5 6-2-5 8-3-3 2-3-2 8-0-5 0-3-5 7-4-0 15-3-4 13-3-9 6-3-8 8-5-6 11-3-3 11-7-8 13-5-7 5-7-7 12-0-4	BYERS, FRAN  DNP 0-0-0 0-0-0 DNP	HOUSE, DANU  15-6-3 20-4-2 15-7-5 12-2-2 19-7-1 19-4-2 15-5-2 15-4-3 17-8-2 7-5-3 17-8-1 12-3-2 14-3-4 DNP 23-5-1 22-5-3 12-1-2 5-10-6	1-0-2 1-1-2 4-0-0 4-1-0 DNP DNP 0-0-0 DNP DNP 0-0-0 0-0-0 2-0-0 DNP DNP	0-1-0 0-0-0 0-0-0 0-0-0 DNP	DAVIS,TYLE  16-7-2 18-12-3 16-8-1 11-6-1 14-4-1 6-2-0 8-7-2 7-3-1 8-7-0 10-5-1 15-5-0 18-8-2 4-6-2 4-4-0 11-6-0 8-5-0 9-4-0	8-3-3 6-7-0 8-4-0 4-7-0 0-0-0 0-2-1 0-0-0 1-0-0 2-4-1 0-1-0 2-5-1 0-6-0 2-3-0 0-5-0 2-3-0 3-6-0 2-1-1 2-5-1 2-10-0 4-5-0
USC UPSTATE SE LOUISIANA TEXAS A&M-CORPUS CHR UNC-ASHEVILLE vs Texas vs Gonzaga vs Syracuse FGCU at Arizona State KANSAS STATE BAYLOR CAL POLY ARKANSAS at Mississippi State at Tennessee FLORIDA at Georgia LSU MISSOURI	11/13/15 11/16/15 11/19/15 11/21/15 11/25/15 11/25/15 11/27/15 12/02/15 12/02/15 12/12/15 12/12/15 12/19/15 01/02/16 01/09/16 01/12/16 01/19/16 01/19/16 01/23/16 01/27/16 01/30/16	104-64 100-58 95-70 75-47 84-73 62-61 67-74 75-65 54-67 78-68 80-61 82-63 92-69 61-60 92-88 71-68 79-45 71-57 66-53 71-74 72-62	W W W W W W W W W W W W W W W W W W W	CARUSO,ALE  5-3-6 4-3-5 6-2-5 8-3-3 2-3-2 8-0-5 0-3-5 7-4-0 15-3-4 13-3-9 6-3-8 8-5-6 11-3-3 11-7-8 13-5-7 5-7-7 12-0-4 5-4-4 6-4-5 10-3-5 9-6-6	BYERS, FRAN  DNP  0-0-0  0-0-0  DNP  DNP  DNP  DNP  DNP  DNP  DNP  DN	HOUSE, DANU  15-6-3 20-4-2 15-7-5 12-2-2 19-7-1 19-4-2 15-5-2 15-4-3 17-8-2 7-5-3 17-8-1 12-3-2 14-3-4 DNP 23-5-1 22-5-3 12-1-2 5-10-6 17-5-7 24-6-1 20-2-2	1-0-2 1-1-2 4-0-0 4-1-0 DNP DNP 0-0-0 DNP	0-1-0 0-0-0 0-0-0 DNP	DAVIS,TYLE  16-7-2 18-12-3 16-8-1 11-6-1 14-4-1 6-2-0 8-7-2 7-3-1 8-7-0 10-5-1 15-5-0 18-8-2 4-6-2 4-4-0 11-6-0 8-5-0 9-4-0 18-5-1 DNP 14-8-0 15-6-0	8-3-3 6-7-0 8-4-0 4-7-0 0-0-0 0-2-1 0-0-0 1-0-0 2-4-1 0-1-0 2-5-1 0-6-0 2-3-0 0-5-0 2-3-0 3-6-0 2-1-1 2-5-1 2-5-1 2-5-1 2-10-0 4-5-0 DNP
USC UPSTATE SE LOUISIANA TEXAS A&M-CORPUS CHR UNC-ASHEVILLE vs Texas vs Gonzaga vs Syracuse FGCU at Arizona State KANSAS STATE BAYLOR CAL POLY ARKANSAS at Mississippi State at Tennessee FLORIDA at Georgia LSU MISSOURI at Arkansas IOWA STATE at Vanderbilt	11/13/15 11/16/15 11/19/15 11/21/15 11/25/15 11/25/15 11/27/15 12/02/15 12/02/15 12/02/15 12/12/15 12/19/15 01/02/16 01/06/16 01/16/16 01/16/16 01/19/16 01/23/16 01/23/16 01/30/16 02/04/16	104-64 100-58 95-70 75-47 84-73 62-61 67-74 75-65 54-67 78-68 80-61 82-63 92-69 61-60 92-88 71-68 79-45 71-57 66-53 71-74 72-62 60-77	W W W W W W W W W L L W W L L W W W W W	CARUSO,ALE  5-3-6 4-3-5 6-2-5 8-3-3 2-3-2 8-0-5 0-3-5 7-4-0 15-3-4 13-3-9 6-3-8 8-5-6 11-3-3 11-7-8 13-5-7 5-7-7 12-0-4 5-4-4 6-4-5 10-3-5 9-6-6 11-2-4	BYERS, FRAN  DNP  0-0-0  0-0-0  DNP  DNP  DNP  DNP  DNP  DNP  DNP  DN	HOUSE, DANU  15-6-3 20-4-2 15-7-5 12-2-2 19-7-1 19-4-2 15-5-2 15-4-3 17-8-2 7-5-3 17-8-1 12-3-2 14-3-4 DNP 23-5-1 22-5-3 12-1-2 5-10-6 17-5-7 24-6-1 20-2-2 10-5-1	1-0-2 1-1-2 4-0-0 4-1-0 DNP DNP 0-0-0 DNP	0-1-0 0-0-0 0-0-0 DNP	DAVIS,TYLE  16-7-2 18-12-3 16-8-1 11-6-1 14-4-1 6-2-0 8-7-2 7-3-1 8-7-0 10-5-1 15-5-0 18-8-2 4-6-2 4-4-0 11-6-0 8-5-0 9-4-0 18-5-1 DNP 14-8-0 15-6-0 6-3-0	8-3-3 6-7-0 8-4-0 4-7-0 0-0-0 0-2-1 0-0-0 1-0-0 2-4-1 0-1-0 2-5-1 0-6-0 2-3-0 0-5-0 2-3-0 3-6-0 2-1-1 2-5-1 2-10-0 4-5-0 DNP 0-3-0
USC UPSTATE SE LOUISIANA TEXAS A&M-CORPUS CHR UNC-ASHEVILLE vs Texas vs Gonzaga vs Syracuse FGCU at Arizona State KANSAS STATE BAYLOR CAL POLY ARKANSAS at Mississippi State at Tennessee FLORIDA at Georgia LSU MISSOURI at Arkansas IOWA STATE at Vanderbilt SOUTH CAROLINA	11/13/15 11/16/15 11/19/15 11/21/15 11/25/15 11/25/15 11/26/15 12/02/15 12/02/15 12/02/15 12/12/15 12/19/15 01/06/16 01/09/16 01/12/16 01/16/16 01/19/16 01/19/16 01/23/16 01/27/16 02/04/16 02/04/16	104-64 100-58 95-70 75-47 84-73 62-61 67-74 75-65 54-67 78-68 80-61 82-63 92-69 61-60 92-88 71-68 79-45 71-57 66-53 71-74 72-62 60-77 78-81	W W W W W W W W W W L L W W L L L L	CARUSO,ALE  5-3-6 4-3-5 6-2-5 8-3-3 2-3-2 8-0-5 0-3-5 7-4-0 15-3-4 13-3-9 6-3-8 8-5-6 11-3-3 11-7-8 13-5-7 5-7-7 12-0-4 5-4-4 6-4-5 10-3-5 9-6-6 11-2-4 16-4-8	BYERS, FRAN  DNP  0-0-0  0-0-0  DNP  DNP  DNP  DNP  DNP  DNP  DNP  C-0-0  DNP  DNP  DNP  DNP  DNP  DNP  DNP  DN	HOUSE, DANU  15-6-3 20-4-2 15-7-5 12-2-2 19-7-1 19-4-2 15-5-2 15-4-3 17-8-2 7-5-3 17-8-1 12-3-2 14-3-4 DNP 23-5-1 22-5-3 12-1-2 5-10-6 17-5-7 24-6-1 20-2-2 10-5-1 16-3-2	1-0-2 1-1-2 4-0-0 4-1-0 DNP DNP 0-0-0 DNP DNP DNP 0-0-0 0-0-0 2-0-0 DNP	0-1-0 0-0-0 0-0-0 0-0-0 DNP DNP DNP DNP DNP DNP DNP DNP O-0-0 DNP 0-1-0 DNP	DAVIS, TYLE  16-7-2 18-12-3 16-8-1 11-6-1 14-4-1 6-2-0 8-7-2 7-3-1 8-7-0 10-5-1 15-5-0 18-8-2 4-6-2 4-4-0 11-6-0 8-5-0 9-4-0 18-5-1 DNP 14-8-0 15-6-0 6-3-0 7-3-0	8-3-3 6-7-0 8-4-0 4-7-0 0-0-0 0-2-1 0-0-0 1-0-0 2-4-1 0-1-0 2-5-1 0-6-0 2-3-0 3-6-0 2-1-1 2-5-1 2-10-0 4-5-0 DNP 0-3-0 2-4-0
USC UPSTATE SE LOUISIANA TEXAS A&M-CORPUS CHR UNC-ASHEVILLE vs Texas vs Gonzaga vs Syracuse FGCU at Arizona State KANSAS STATE BAYLOR CAL POLY ARKANSAS at Mississippi State at Tennessee FLORIDA at Georgia LSU MISSOURI at Arkansas IOWA STATE at Vanderbilt SOUTH CAROLINA at Alabama	11/13/15 11/16/15 11/19/15 11/21/15 11/25/15 11/25/15 11/26/15 12/05/15 12/05/15 12/05/15 12/19/15 01/06/16 01/09/16 01/12/16 01/12/16 01/23/16 01/23/16 01/23/16 02/04/16 02/04/16 02/04/16	104-64 100-58 95-70 75-47 84-73 62-61 67-74 75-65 54-67 78-68 80-61 82-63 92-69 61-60 92-88 71-68 71-57 66-53 71-74 72-62 60-77 78-81 62-63	W W W W W W W W W L L W L L L L	5-3-6 4-3-5 6-2-5 8-3-3 2-3-2 8-0-5 0-3-5 7-4-0 15-3-4 13-3-9 6-3-8 8-5-6 11-3-3 11-7-8 13-5-7 5-7-7 12-0-4 5-4-4 6-4-5 10-3-5 9-6-6 11-2-4 16-4-8 2-3-3	BYERS, FRAN  DNP 0-0-0 0-0-0 DNP DNP DNP DNP DNP DNP DNP DNP O-0-0 DNP	HOUSE, DANU  15-6-3 20-4-2 15-7-5 12-2-2 19-7-1 19-4-2 15-5-2 15-4-3 17-8-2 7-5-3 17-8-1 12-3-2 14-3-4 DNP 23-5-1 22-5-3 12-1-2 5-10-6 17-5-7 24-6-1 20-2-2 10-5-1 16-3-2 12-8-0	1-0-2 1-1-2 4-0-0 4-1-0 DNP DNP 0-0-0 DNP DNP 0-0-0 0-0-0 2-0-0 DNP	0-1-0 0-0-0 0-0-0 DNP DNP DNP DNP DNP DNP DNP DNP DNP O-0-0 DNP O-1-0 DNP	DAVIS, TYLE  16-7-2 18-12-3 16-8-1 11-6-1 14-4-1 6-2-0 8-7-2 7-3-1 8-7-0 10-5-1 15-5-0 18-8-2 4-6-2 4-4-0 11-6-0 8-5-0 9-4-0 18-5-1 DNP 14-8-0 15-6-0 6-3-0 7-3-0 6-5-0	8-3-3 6-7-0 8-4-0 4-7-0 0-0-0 0-2-1 0-0-0 1-0-0 2-4-1 0-1-0 2-5-1 0-6-0 2-3-0 0-5-0 2-3-0 3-6-0 2-1-1 2-5-1 2-10-0 4-5-0 DNP 0-3-0 2-4-0 0-1-0
USC UPSTATE SE LOUISIANA TEXAS A&M-CORPUS CHR UNC-ASHEVILLE vs Texas vs Gonzaga vs Syracuse FGCU at Arizona State KANSAS STATE BAYLOR CAL POLY ARKANSAS at Mississippi State at Tennessee FLORIDA at Georgia LSU MISSOURI at Arkansas IOWA STATE at Vanderbilt SOUTH CAROLINA	11/13/15 11/16/15 11/19/15 11/21/15 11/25/15 11/25/15 11/26/15 12/02/15 12/02/15 12/02/15 12/12/15 12/19/15 01/06/16 01/09/16 01/12/16 01/16/16 01/19/16 01/19/16 01/23/16 01/27/16 02/04/16 02/04/16	104-64 100-58 95-70 75-47 84-73 62-61 67-74 75-65 54-67 78-68 80-61 82-63 92-69 61-60 92-88 71-68 79-45 71-57 66-53 71-74 72-62 60-77 78-81	W W W W W W W W W L L L L	CARUSO,ALE  5-3-6 4-3-5 6-2-5 8-3-3 2-3-2 8-0-5 0-3-5 7-4-0 15-3-4 13-3-9 6-3-8 8-5-6 11-3-3 11-7-8 13-5-7 5-7-7 12-0-4 5-4-4 6-4-5 10-3-5 9-6-6 11-2-4 16-4-8	BYERS, FRAN  DNP  0-0-0  0-0-0  DNP  DNP  DNP  DNP  DNP  DNP  DNP  C-0-0  DNP  DNP  DNP  DNP  DNP  DNP  DNP  DN	HOUSE, DANU  15-6-3 20-4-2 15-7-5 12-2-2 19-7-1 19-4-2 15-5-2 15-4-3 17-8-2 7-5-3 17-8-1 12-3-2 14-3-4 DNP 23-5-1 22-5-3 12-1-2 5-10-6 17-5-7 24-6-1 20-2-2 10-5-1 16-3-2	1-0-2 1-1-2 4-0-0 4-1-0 DNP DNP 0-0-0 DNP DNP DNP 0-0-0 0-0-0 2-0-0 DNP	0-1-0 0-0-0 0-0-0 0-0-0 DNP DNP DNP DNP DNP DNP DNP DNP O-0-0 DNP 0-1-0 DNP	DAVIS, TYLE  16-7-2 18-12-3 16-8-1 11-6-1 14-4-1 6-2-0 8-7-2 7-3-1 8-7-0 10-5-1 15-5-0 18-8-2 4-6-2 4-4-0 11-6-0 8-5-0 9-4-0 18-5-1 DNP 14-8-0 15-6-0 6-3-0 7-3-0	8-3-3 6-7-0 8-4-0 4-7-0 0-0-0 0-2-1 0-0-0 1-0-0 2-4-1 0-1-0 2-5-1 0-6-0 2-3-0 3-6-0 2-1-1 2-5-1 2-10-0 4-5-0 DNP 0-3-0 2-4-0

## **STARTING LINEUPS**

DATE	OPPONENT	1	2	3	4	5	W-L	FIRST OFF BENCH
Nov. 13	USC UPSTATE	A. Collins	Caruso	House	Trocha-Morelos	Davis	1-0	Miller (1st - 15:56)
Nov. 16	SE LOUISIANA	A. Collins	Caruso	House	Trocha-Morelos	Davis	2-0	Gilder, Miller (1st - 14:11)
Nov. 19	TEXAS A&M-CORPUS CHRISTI	A. Collins	Caruso	House	Trocha-Morelos	Davis	3-0	Gilder, Miller (1st - 15:58)
Nov. 21	UNC ASHEVILLE	A. Collins	Caruso	House	Trocha-Morelos	Davis	4-0	Miller (1st - 16:17)
Nov. 25	vs. Texas	A. Collins	Caruso	House	Trocha-Morelos	Davis	5-0	Jones (1 <sup>st</sup> - 16:09)
Nov. 26	vs. #10 Gonzaga	A. Collins	Caruso	House	Trocha-Morelos	Davis	6-0	Jones, Miller (1st - 15:28)
Nov. 27	vs. Syracuse	A. Collins	Caruso	House	Trocha-Morelos	Davis	6-1	Miller (1st - 15:47)
Dec. 2	FGCU	A. Collins	Caruso	Hogg	Jones	Trocha-Morelos	1-0	Davis, Gilder, House (1st - 14:18)
Dec. 5	at Arizona State	A. Collins	Caruso	House	Jones	Trocha-Morelos	0-1	Davis (1st - 16:19)
Dec. 12	KANSAS STATE	A. Collins	Caruso	House	Trocha-Morelos	Davis	7-1	Gilder, Jones, Miller (1st - 16:09)
Dec. 19	#16 BAYLOR	A. Collins	Caruso	House	Jones	Davis	1-0	Miller (1st - 14:27)
Dec. 29	CAL POLY	A. Collins	Caruso	House	Jones	Davis	2-0	Miller (1st - 16:06)
Jan. 2	ARKANSAS	A. Collins	Caruso	House	Jones	Davis	3-0	Miller (1st - 16:04)
Jan. 6	at Mississippi State	A. Collins	Caruso	Hogg	Jones	Davis	1-0	Miller (1st - 16:01)
Jan. 9	at Tennessee	A. Collins	Caruso	Hogg	Jones	Davis	2-0	Trocha-Morelos (1st - 16:41)
Jan. 12	FLORIDA	A. Collins	Caruso	House	Jones	Davis	4-0	Gilder, Miller (1st - 13:36)
Jan. 16	at Georgia	A. Collins	Caruso	House	Jones	Davis	5-0	Miller (1st - 15:53)
Jan. 19	LSU	A. Collins	Caruso	House	Jones	Davis	6-0	Gilder (1st - 14:12)
Jan. 23	MISSOURI	A. Collins	Caruso	House	Jones	Miller	1-0	Trocha-Morelos (1st - 14:43)
Jan. 27	at Arkansas	A. Collins	Caruso	House	Jones	Davis	6-1	Gilder (1st - 17:47)
Jan. 30	#14 IOWA STATE	A. Collins	Caruso	House	Jones	Davis	7-1	Trocha-Morelos (1st - 16:01)
Feb. 4	at Vanderbilt	A. Collins	Caruso	House	Jones	Davis	7-2	Gilder, Miller, Trocha-Morelos (1st - 13:43)
Feb. 6	#25 SOUTH CAROLINA	A. Collins	Caruso	House	Jones	Davis	7-3	Gilder, Miller (1st - 15:15)
Feb. 10	at Alabama	A. Collins	Caruso	House	Jones	Davis	7-4	Gilder, Hogg, Miller (1st - 13:46)
Feb. 13	at LSU	A. Collins	Caruso	House	Trocha-Morelos	Davis	7-2	Gilder, Jones, Miller (1st - 14:50)
Feb. 16	OLE MISS	A. Collins	Caruso	House	Jones	Davis	8-4	Gilder, Miller (1st - 13:59)

## **TECHNICALS / FOUL OUTS**

DATE	OPPONENT	RESULT	A&M TECH (0)	OPP TECH (1)	A&M DQ (7)	OPP DQ (13)
Nov. 13	USC UPSTATE	W, 104-64	_	_	_	-
Nov. 16	SE LOUISIANA	W, 100-58	_	_	Thomas (2 <sup>nd</sup> , 1:12)	
Nov. 19	A&M-CORPUS CHRISTI	W, 95-70	_	Thomas (1st, 5:02)	Thomas (2 <sup>nd</sup> , 3:52)	Thomas (2 <sup>nd</sup> , 5:03)
Nov. 21	UNC ASHEVILLE	W, 75-47	_	_	_	
Nov. 25	vs. Texas	W, 84-73	_	_	_	Ridley (2 <sup>nd</sup> , 3:05)
Nov. 26	vs. #10 Gonzaga	W, 62-61	_	_	_	Sabonis (2 <sup>nd</sup> , 2:39)
Nov. 27	vs. Syracuse	L, 74-67	_	_	Jones (2 <sup>nd</sup> , 0:06)	<del>-</del>
Dec. 2	FGCU	W, 75-65	_	_	_	<del>-</del>
Dec. 5	at Arizona State	L, 67-54	_	_	_	
Dec. 12	KANSAS STATE	W, 78-68	_	_	_	
Dec. 19	#16 BAYLOR	W, 80-61	_	_	_	Wainright (2 <sup>nd</sup> , 0:29)
Dec. 29	CAL POLY	W, 82-63	_	_	_	Nwaba (2 <sup>nd</sup> , 1:10)
Jan. 2	ARKANSAS	W, 92-69	_	_	Miller (2 <sup>nd</sup> , 3:45)	
Jan. 6	at Mississippi State	W, 61-60	_	_	_	
Jan. 9	at Tennessee	W, 92-88	_	_	_	
Jan. 12	FLORIDA	W, 71-68	_	_	_	Egbubu (2 <sup>nd</sup> , 0:07)
Jan. 16	at Georgia	W, 79-45	_	_	Miller (2 <sup>nd</sup> , 2:32)	
Jan. 19	LSU	W, 71-57	_	_	_	
Jan. 21	MISSOURI	W, 66-53	_	_	_	Rosburg (2 <sup>nd</sup> , 4:33), Phillips (2 <sup>nd</sup> , 2:17)
Jan. 27	at Arkansas	L, 74-71	_	_	Jones (2 <sup>nd</sup> , 1:09)	Thompson (2 <sup>nd</sup> , 4:18), Watkins (2 <sup>nd</sup> , 0:07)
Jan. 30	#14 IOWA STATE	W, 66-53	_	_	_	Niang (2 <sup>nd</sup> , 1:39), McKay (2 <sup>nd</sup> , 0:28)
Feb. 4	at Vanderbilt	L, 77-60	_	_	_	Roberson (2 <sup>nd</sup> , 1:05)
Feb. 6	#25 SOUTH CAROLINA	L, 81-78	_	_	Jones (2 <sup>nd</sup> , 1:14)	
Feb. 10	at Alabama	L, 63-62	_	_	_	_
Feb. 13	at LSU	L, 76-71	_	_	_	_
Feb. 17	Ole Miss	W, 71-56	_	_	_	_

### **BOX SCORES**

#### **Game 1:** A&M 104, USC Upstate 64 (College Station)

11/13

### USC Upstate 64 • 0-1

		Total	3-Ptr		Rel	bour	ıds							
##	Player	FG-FGA	FG-FGA	FT-FTA	Off	Def	Tot	PF	TP	Α	TO	Blk	Stl	Min
01	Mike Cunningham *	2-6	0-3	4-7	0	2	2	1	8	1	3	0	1	28
02	Marvin Smith *	1-2	0-0	0-0	0	4	4	3	2	1	2	0	1	21
10	Josh Cuthbertson *	5-9	4-7	1-3	1	6	7	2	15	4	2	0	0	26
11	Deion Holmes *	1-12	1-6	2-2	1	0	1	2	5	2	1	0	0	23
33	Jacob Schulte *	1-4	0-0	0-0	1	0	1	3	2	0	0	0	1	18
00	Damian Goodwin	2-11	0-3	2-4	1	1	2	4	6	1	2	0	0	19
03	Jure Span	2-6	0-0	2-2	1	2	3	2	6	1	0	0	1	20
04	Ramel Thompkins	0-2	0-1	0-0	0	0	0	1	0	2	1	0	1	10
14	Tristan Thomas	2-4	2-3	0-0	0	0	0	1	6	0	2	0	1	8
21	Blake Edwards	0-0	0-0	1-2	0	0	0	0	1	0	0	0	0	0+
24	Malik Moore	1-1	0-0	1-2	0	1	1	0	3	0	0	0	1	4
44	Michael Buchanan	5-10	0-0	0-1	5	0	5	3	10	0	0	2	0	23
	Team				2	0	2							
	Totals	22-67	7-23	13-23	12	16	28	22	64	12	13	2	7	200

FG % 1st Half: 11-37 29.7% 2nd half: 11-30 36.7% Game: 22-67 32.8% 3FG % 1st Half: 3-14 21.4% 2nd half: 4-9 44.4% Game: 7-23 30.4% FT % 1st Half: 7-11 63.6% 2nd half: 6-12 50.0% Game: 13-23 56.5%

Total 3-Ptr

#### Texas A&M 104 • 1-0

			Total	3=FU		Ker	Jour	ius .							
##	Player		FG-FGA	FG-FGA	FT-FTA	Off	Def	Tot	PF	TP	Α	TO	Blk	Stl	Min
10	Tonny Trocha-Morelos	*	6-9	0-0	0-1	2	3	5	1	12	1	3	1	0	17
11	Anthony Collins	*	0-1	0-0	0-0	0	2	2	2	0	8	3	0	1	24
21	Alex Caruso	*	2-4	1-1	0-0	1	2	3	2	5	6	2	1	1	25
23	Danuel House	*	5-10	3-7	2-5	2	4	6	1	15	3	2	0	0	27
34	Tyler Davis	*	5-5	0-0	6-7	1	6	7	3	16	2	0	1	1	19
01	DJ Hogg		7-11	5-9	1-2	1	5	6	1	20	1	1	0	1	23
03	Admon Gilder		6-10	4-7	0-0	0	4	4	2	16	3	1	0	0	22
13	Juan Aparicio		0-0	0-0	0-0	0	0	0	3	0	0	0	0	0	3
15	Elijah Thomas		3-3	0-0	5-10	1	4	5	3	11	3	2	2	0	18
25	Kyle Dobbins		0-0	0-0	1-2	0	0	0	0	1	2	1	0	0	4
33	TJ Distefano		0-0	0-0	0-0	0	1	1	0	0	0	2	0	0	2
42	Tavario Miller		4-4	0-0	0-0	0	3	3	2	8	3	1	0	1	16
	Team					2	2	4							
	Totals		38-57	13-24	15-27	10	36	46	20	104	32	18	5	5	200

FG % 1st Half: 18-28 64.3% 2nd half: 20-29 69.0% Game: 38-57 66.7% 3FG % 1st Half: 7-12 58.3% 2nd half: 6-12 50.0% Game: 13-24 54.2% FT % 1st Half: 9-18 50.0% 2nd half: 6-9 66.7% Game: 15-27 55.6%

Officials: Lee Cassell, Kevin Fehr, Bart Lenox Technical fouls: USC Upstate-None. Texas A&M-TEAM. Attendance: 6552

Score by periods	1st	2nd	Total
USC Upstate	32	32	64
Texas A&M	52	52	104

	In	Off	2nd	Fast		
Points	Paint	T/O	Chance	Break	Bench	
UPST	28	18	9	7	32	
TAMU	46	17	12	15	56	

### Game 3: A&M 95, A&M-Corpus Christi 70 (College Station) 11/19

#### Texas A&M-Corpus Chr 70 ● 1-1

		Tot	:al	3-Ptr		Re	bour	ıds							
##	Player	FG-F	GA	FG-FGA	FT-FTA	Off	Def	Tot	PF	TP	Α	TO	Blk	Stl	Min
00	Pye,Brandon	1-	4	0-2	1-1	0	0	0	0	3	2	0	0	1	18
01	Ali,Hameed	0-	4	0-1	0-0	0	3	3	2	0	4	3	1	3	27
11	Currie, Jelani	1-	4	0-1	0-0	0	1	1	1	2	0	0	1	1	13
23	Douvier,Bryce	8-1	16	3-6	9-11	4	5	9	3	28	1	4	0	0	29
25	Thomas,Rashawn	4-	8	0-0	0-0	1	0	1	5	8	2	4	0	0	16
03	Kilgore,Joe	5-	9	1-3	2-2	0	1	1	2	13	1	0	0	0	22
04	Amin,Ehab	1-	4	0-3	4-4	0	2	2	1	6	3	0	0	0	20
05	Traylor,TJ	0-	2	0-0	0-0	0	3	3	0	0	0	0	0	0	6
13	South,Kareem	0-	2	0-1	2-2	2	0	2	1	2	1	1	0	0	10
22	Toney,Emmanuel	0-	0	0-0	0-0	0	0	0	4	0	0	1	0	0	11
31	Juricek, Viktor	3-	3	2-2	0-0	0	2	2	3	8	0	2	0	0	19
34	Francis,Dale	0-	2	0-2	0-0	0	0	0	3	0	0	1	0	0	9
	Team					1	1	2							
	Totals	23-	58	6-21	18-20	8	18	26	25	70	14	16	2	5	200

FG % 1st Half: 10-28 35.7% 2nd half: 13-30 43.3% Game: 23-58 39.7% 3FG % 1st Half: 2-10 20.0% 2nd half: 4-11 36.4% Game: 6-21 28.6% FT % 1st Half: 12-13 92.3% 2nd half: 6-7 85.7% Game: 18-20 90.0%

Deadball

### Texas A&M 95 • 3-0

		TOLAI	3-Ptr		. Rei	ouri	ius .							
##	Player	FG-FGA	FG-FGA	FT-FTA	Off	Def	Tot	PF	TP	Α	TO	Blk	Stl	Min
10	Tonny Trocha-Morelos *	6-7	3-4	0-0	1	3	4	4	15	1	2	0	0	22
11	Anthony Collins *	2-3	1-2	2-2	0	1	1	1	7	4	1	0	2	25
21	Alex Caruso *	2-6	0-2	2-2	1	1	2	3	6	5	2	1	3	21
23	Danuel House *	5-11	1-6	4-4	1	6	7	2	15	5	3	0	0	24
34	Tyler Davis *	5-6	0-0	6-6	1	7	8	1	16	1	2	1	2	23
01	DJ Hogg	6-9	2-4	0-0	2	2	4	2	14	2	1	0	1	22
03	Admon Gilder	2-7	2-4	0-0	0	3	3	2	6	3	3	0	1	25
13	Juan Aparicio	0-0	0-0	0-2	0	0	0	0	0	0	0	1	0	2
15	Elijah Thomas	2-5	0-0	0-0	1	2	3	5	4	1	0	0	0	13
22	Frank Byers	0-1	0-0	0-0	0	0	0	1	0	0	0	0	0	1
25	Kyle Dobbins	0-0	0-0	4-4	0	0	0	0	4	0	0	0	0	3
33	TJ Distefano	0-0	0-0	0-0	0	0	0	0	0	0	0	0	0	2
42	Tavario Miller	1-2	0-0	6-6	1	3	4	2	8	0	2	1	0	17
	Team				1	1	2							
	Totals	31-57	0-22	24-26	۵	20	38	23	95	22	16	- 1	۵	200

FG % 1st Half: 16-32 50.0% 2nd half: 15-25 60.0% Game: 31-57 54.4% 3FG % 1st Half: 6-14 42.9% 2nd half: 3-8 37.5% Game: 9-22 40.9% FT% 1st Half: 9-9 10.00 2nd half: 15-17 88.2% Game: 2-22 92.3%

Deadball Rebounds

Officials: Chuck Jones, Mike Thibodeaux, Kevin Fehr Technical fouls: Texas A&M-Corpus Chr-Thomas,Rashawn. Texas A&M-None. Attendance: 5392

Score by periods	1st	2nd	Total
Texas A&M-Corpus Chr	34	36	70
Texas A&M	47	48	95

### Game 2: A&M 100, Southeastern Louisiana 58 (College Station) 11/13

		lotai	3-Ptr		. Rei	bour	ıds							
##	Player	FG-FG/	FG-FGA	FT-FTA	Off	Def	Tot	PF	TP	Α	TO	Blk	Stl	Min
02	Cook, Dimi	1-7	0-3	6-6	1	4	5	4	8	3	1	0	1	29
05	Hawkins, Mike	0-6	0-5	2-2	0	1	1	1	2	1	0	0	0	24
10	Jackson, Zay	3-5	1-2	2-3	1	2	3	3	9	2	7	0	2	24
11	Charleston, Keith	3-4	0-0	1-6	1	4	5	3	7	2	3	0	0	23
33	Grieves, Daniel	3-6	0-2	2-4	1	0	1	4	8	0	2	0	0	16
00	Veal, Marlain	3-6	2-3	2-6	1	1	2	0	10	1	4	0	1	21
01	Capps, Jordan	1-3	0-1	0-0	0	0	0	2	2	0	1	0	1	9
03	Filmore, Joshua	1-3	1-1	3-4	0	1	1	3	6	0	3	0	1	13
04	Nelson, Dominic	0-0	0-0	0-0	0	0	0	1	0	0	0	0	0	8
13	Greenwood, Mo	1-4	0-0	0-0	1	0	1	3	2	0	0	0	0	7
23	Currington, James	2-7	0-0	0-0	0	4	4	4	4	1	1	0	3	26
	Team				3	0	3							
	Totals	18-51	4-17	18-31	9	17	26	28	58	10	22	0	9	200

FG % 1st Half: 10-28 35.7% 2nd half: 8-23 34.8% Game: 18-51 35.3% 3FG % 1st Half: 2-9 22.2% 2nd half: 2-8 25.0% Game: 4-17 23.5% FT % 1st Half: 8-15 53.3% 2nd half: 10-16 62.5% Game: 18-31 58.1%

#### Texas A&M 100 ● 2-0

			Total	3-Ptr		. Rei	oour	ıds							
##	Player		FG-FGA	FG-FGA	FT-FTA	Off	Def	Tot	PF	TP	Α	TO	Blk	Stl	Min
10	Tonny Trocha-Morelos	*	4-6	1-1	3-6	2	1	Ω	3	12	5	1	1	0	17
11	Anthony Collins	*	3-7	2-2	0-0	0	0	0	2	8	4	2	0	2	23
21	Alex Caruso	*	2-3	0-1	0-0	1	2	3	4	4	5	6	0	2	19
23	Danuel House	*	6-12	6-11	2-2	1	3	4	1	20	2	2	1	1	27
34	Tyler Davis	*	6-8	0-0	6-9	4	8	12	3	18	3	2	0	2	24
01	DJ Hogg		3-5	3-5	2-2	1	4	5	2	11	0	1	0	1	23
03	Admon Gilder		5-10	2-5	2-3	2	2	4	3	14	5	2	1	3	26
13	Juan Aparicio		0-1	0-0	0-0	0	0	0	0	0	0	0	0	0	3
15	Elijah Thomas		3-4	0-0	0-3	1	5	6	5	6	1	2	2	0	13
22	Frank Byers		0-0	0-0	0-0	0	0	0	0	0	0	0	0	1	1
25	Kyle Dobbins		0-1	0-0	1-2	1	0	1	0	1	2	0	0	0	4
33	TJ Distefano		0-1	0-0	0-0	0	0	0	1	0	0	0	0	0	2
42	Tavario Miller		1-3	0-0	4-6	4	3	7	1	6	0	2	0	0	18
	Team					0	4	4							
	Totals		33-61	14-25	20-33	17	32	49	25	100	27	20	5	12	200

FG % 1st Half: 16-31 51.6% 2nd half: 17-30 56.7% Game: 33-61 54.1% 3FG % 1st Half: 9-16 56.3% 2nd half: 5-9 55.6% Game: 14-25 56.0% FT % 1st Half: 9-16 56.3% 2nd half: 11-17 64.7% Game: 20-33 60.6%

Officials: Karl Hess, Don Daily, Glenn Tuitt Technical fouls: SE Louisiana-None. Texas A&M-None. Attendance: 4903

Score by periods	1st	2nd	Total
SE Louisiana	30	28	58
Texas A&M	50	50	100

### Game 4: A&M 75, UNC Asheville 47 (College Station)

11/21

### UNC-Asheville 47 • 1-3

		Total	3-Ptr		Rel	ooun	ds							
##	Player	FG-FGA	FG-FGA	FT-FTA	Off	Def	Tot	PF	TP	Α	TO	Blk	Stl	Min
10	Kevin Vannatta *	2-5	0-3	0-1	2	2	4	2	4	0	1	0	0	25
13	David Robertson *	0-3	0-3	0-0	1	2	3	1	0	1	3	0	0	19
14	Ahmad Thomas *	1-8	0-1	1-2	1	2	3	4	3	0	4	0	2	25
22	Dwayne Sutton *	5-11	1-6	3-8	5	7	12	2	14	0	2	0	1	34
32	Will Weeks *	1-2	0-0	0-0	0	1	1	2	2	2	3	0	0	22
02	Alec Wnuk	1-1	0-0	0-0	0	1	1	0	2	0	0	0	0	2
03	Trae Bryant	0-3	0-2	0-0	0	0	0	0	0	1	3	0	0	14
12	Raekwon Miller	1-3	1-3	0-0	0	0	0	0	3	0	0	0	0	3
21	Giacomo Zilli	0-0	0-0	0-0	0	1	1	0	0	0	0	0	0	2
24	Dylan Smith	4-8	4-8	2-4	0	0	0	2	14	2	3	0	0	24
31	Sam Hughes	1-7	0-2	2-2	2	2	4	4	4	2	0	0	1	27
41	John Cannon	0-2	0-0	1-2	1	0	1	1	1	0	0	0	0	3
	Team				2	5	7							
	Totals	16-53	6-28	9-19	14	23	37	18	47	8	19	0	4	200

FG % 1st Half: 8-27 29.6% 2nd half: 8-26 30.8% Game: 16-53 30.2% 3FG % 1st Half: 3-14 21.4% 2nd half: 3-14 21.4% Game: 6-28 21.4% FT% 1st Half: 4-8 50.0% 2nd half: 5-11 45.5% Game: 9-19 47.4%

#### Texas A&M 75 • 4-0

			TOLAI	3-PLF		. Rei	ouri	us .							
##	Player		FG-FGA	FG-FGA	FT-FTA	Off	Def	Tot	PF	TP	Α	TO	Blk	Stl	Min
10	Tonny Trocha-Morelos	*	4-9	2-4	2-2	3	6	9	2	12	4	1	0	0	22
11	Anthony Collins	*	2-6	1-2	0-0	1	1	2	0	5	2	2	0	1	24
21	Alex Caruso	*	3-8	0-0	2-2	0	3	3	2	8	3	1	0	3	25
23	Danuel House	*	5-9	2-5	0-0	0	2	2	3	12	2	0	0	1	25
34	Tyler Davis	*	4-6	0-0	3-5	3	3	6	3	11	1	1	0	0	15
01	DJ Hogg		1-6	0-3	0-0	0	2	2	1	2	3	2	0	1	22
03	Admon Gilder		4-6	0-1	0-0	1	3	4	1	8	2	0	0	2	24
13	Juan Aparicio		1-2	0-1	0-0	0	0	0	0	2	0	0	0	0	3
15	Elijah Thomas		3-5	0-0	1-5	1	1	2	3	7	1	1	2	0	19
25	Kyle Dobbins		2-2	0-0	0-0	0	1	1	0	4	0	0	0	0	3
33	TJ Distefano		0-1	0-0	0-0	0	0	0	0	0	0	0	0	0	1
42	Tavario Miller		2-3	0-0	0-0	1	6	7	3	4	0	1	0	0	17
	Team					1	0	1							
	Totals		31-63	5-16	8-14	11	28	39	18	75	18	9	2	8	200

FG % 1st Half: 14-32 43.8% 2nd half: 17-31 54.8% Game: 31-63 49.2% 3FG % 1st Half: 4-8 50.0% 2nd half: 1-8 12.5% Game: 5-16 31.3% FT % 1st Half: 1-2 50.0% 2nd half: 7-12 58.3% Game: 8-14 57.1%

Deadball Rebounds 4

Officials: Ted Valentine, Bart Lenox, Brent Hampton Technical fouls: UNC-Asheville-None. Texas A&M-None. Attendance: 5557

Score by periods	15	t	2nd	Total
UNC-Asheville	2	3	24	47
Texas A&M	3.	3	42	75

### **BOX SCORES**

### Game 5: #25 A&M 84, Texas 73 (Paradise Island, Bahamas) 11/25

## Toyac 72 a 1-2

те	xas 73 ● 1-2														
			Total	3-Ptr		Rel	oour	ıds .							
##	Player		FG-FGA	FG-FGA	FT-FTA	Off	Def	Tot	PF	TP	Α	TO	Blk	Stl	Min
21	Connor Lammert	f	3-4	2-3	1-1	3	2	5	4	9	0	1	1	1	20
55	Cameron Ridley	С	5-8	0-0	4-7	1	4	5	5	14	0	3	1	2	29
01	Isaiah Taylor	g	2-9	0-2	6-10	0	2	2	4	10	5	3	0	0	26
02	Demarcus Holland	g	1-4	0-3	2-2	1	1	2	3	4	2	1	0	1	30
03	Javan Felix	g	0-1	0-0	0-0	0	1	1	3	0	1	0	0	0	11
00	Tevin Mack		1-4	1-3	5-6	1	2	3	0	8	2	1	1	0	13
10	Eric Davis Jr.		6-10	4-7	3-5	0	1	1	3	19	1	2	0	0	28
12	Kerwin Roach Jr.		1-5	0-2	1-2	0	1	1	4	3	2	1	0	0	19
32	Shaquille Cleare		3-3	0-0	0-2	2	3	5	2	6	0	1	0	0	16
44	Prince Ibeh		0-0	0-0	0-2	1	2	3	3	0	0	1	0	0	8
	Team					2	2	4							
	Totals		22-48	7-20	22-37	11	21	32	31	73	13	14	3	4	200

FG % 1st Half: 13-28 46.4% 2nd half: 9-20 45.0% Game: 22-48 45.8% 3FG % 1st Half: 5-11 45.5% 2nd half: 2-9 22.2% Game: 7-20 35.0% FT % 1st Half: 10-16 62.5% 2nd half: 12-21 57.1% Game: 22-37 59.5%

Roboundo

#### Texas A&M 84 ● 5-0

			lotai	3-Ptr		Rei	ooun	ias .							
##	Player		FG-FGA	FG-FGA	FT-FTA	Off	Def	Tot	PF	TP	Α	TO	Blk	Stl	Min
10	Tonny Trocha-Morelos	С	2-2	1-1	1-1	1	1	2	4	6	1	0	1	1	20
34	Tyler Davis	С	5-7	0-0	4-5	4	0	4	4	14	1	2	1	1	24
11	Anthony Collins	g	3-4	2-3	7-7	2	3	5	2	15	6	5	0	0	34
21	Alex Caruso	g	1-3	0-2	0-0	0	3	3	3	2	2	1	0	0	22
23	Danuel House	g	6-14	2-7	5-12	1	6	7	3	19	1	2	0	1	35
01	DJ Hogg		1-4	1-4	2-2	1	0	1	2	5	0	1	0	0	13
03	Admon Gilder		3-5	2-2	4-4	0	2	2	2	12	1	0	0	0	18
12	Jalen Jones		2-8	0-3	5-6	0	6	6	4	9	1	0	0	0	21
15	Elijah Thomas		1-2	0-0	0-0	1	1	2	1	2	0	1	0	0	7
42	Tavario Miller		0-0	0-0	0-0	0	0	0	0	0	0	0	1	0	6
	Team					0	0	0				1			
	Totals		24-49	8-22	28-37	10	22	32	25	84	13	13	3	3	200

FG % 1st Half: 15-30 50.0% 2nd half: 9-19 47.4% Game: 24-49 49.0% 3FG % 1st Half: 4-13 30.8% 2nd half: 4-9 44.4% Game: 8-22 36.4% FT % 1st Half: 15-17 88.2% 2nd half: 13-20 65.0% Game: 28-37 75.7% Deadball Rebounds

Officials: Mike Stuart, Bert Smith, Don Daily Technical fouls: Texas-None. Texas A&M-None Attendance: 1647 Battle 4 Attantis - Game 3 Imperial Arena at Atlantis

Score by periods	1st	2nd	Total
Texas	41	32	73
Texas A&M	49	35	84

	In	Off	2nd	Fast	
Points	Paint	T/O	Chance	Break	Bench
UT	28	20	14	10	36
TAMII	20	18	9	5	28

11/27

### Game 7: Syracuse 74, #25 A&M 67 (Paradise Island, Bahamas)

### Syracuse 74 ● 6-0

		lotai	3-Ptr		Re	bour	ıas 🏻							
##	Player	FG-FGA	FG-FGA	FT-FTA	Off	Def	Tot	PF	TP	Α	TO	Blk	Stl	Min
21	Tyler Roberson f	3-6	0-0	0-0	1	3	4	4	6	1	3	0	1	33
32	DaJuan Coleman c	2-4	0-0	0-0	3	3	6	4	4	0	1	1	0	18
00	Michael Gbinije g	4-11	4-6	8-11	1	1	2	3	20	4	4	0	1	37
10	Trevor Cooney g	5-16	2-8	3-5	1	1	2	2	15	5	5	0	3	40
23	Malachi Richardson g	4-11	2-8	6-6	1	2	3	2	16	1	1	0	1	37
14	Kaleb Joseph	0-0	0-0	0-0	0	0	0	0	0	0	0	0	0	4
20	Tyler Lydon	4-5	3-3	2-2	2	6	8	2	13	1	1	0	1	31
	Team				2	4	6				1			
	Totals	22-53	11-25	19-24	11	20	31	17	74	12	16	1	7	200
-	20/ 1-11-15/ 12/21/ 20/70/ 2-		45.5			)		F0/						

FG % 1st Half: 12-31 38.7% 2nd half: 10-22 45.5% Game: 22-53 41.5% 3FG % 1st Half: 6-13 46.2% 2nd half: 5-12 41.7% Game: 11-25 44.0% FT % 1st Half: 3-5 60.0% 2nd half: 16-19 84.2% Game: 19-24 79.2%

### Texas A&M 67 ● 6-1

	AUS AUTO OF TO I														
			Total	3-Ptr		Ret	ooun	ds							
##	Player		FG-FGA	FG-FGA	FT-FTA	Off	Def	Tot	PF	TP	Α	TO	Blk	Stl	Min
10	Tonny Trocha-Morelos	С	3-11	0-1	0-0	6	2	8	4	6	2	1	0	0	24
34	Tyler Davis	С	3-5	0-0	2-3	1	6	7	2	8	2	1	3	1	22
11	Anthony Collins	g	1-1	0-0	0-0	0	0	0	2	2	5	0	0	0	24
21	Alex Caruso	g	0-3	0-3	0-0	0	3	3	0	0	5	5	0	3	26
23	Danuel House	g	5-12	3-8	2-2	1	4	5	1	15	2	0	0	0	33
01	DJ Hogg		2-8	1-5	0-0	0	3	3	0	5	2	1	0	0	21
03	Admon Gilder		3-6	1-2	1-2	2	0	2	1	8	0	1	0	0	17
12	Jalen Jones		10-17	1-1	2-4	3	3	6	5	23	0	2	0	0	26
15	Elijah Thomas		0-0	0-0	0-0	0	0	0	3	0	0	2	1	0	3
25	Kyle Dobbins		0-0	0-0	0-0	0	0	0	0	0	0	0	0	0	0+
42	Tavario Miller		0-1	0-0	0-0	0	0	0	1	0	0	0	0	0	4
	Team					4	1	5							
	Totals		27-64	6-20	7-11	17	22	39	19	67	18	13	4	4	200

Officials: Mike Stuart, Mike Stephens, Doug Sirmons Technical fouls: Syracuse-None. Texas A&M-None. Attendance: 2309 Battle 4 Atlantis - Game 10 Imperial Arena at Atlantis

Score by periods	1st	2nd	Total
Syracuse	33	41	74
Texas A&M	35	32	67

	In	Off	2nd	Fast	
Points	Paint	T/O	Chance	Break	Bench
SU	20	22	11	2	13
TAMU	38	16	16	8	36

### Game 6: #25 A&M 62, #10 Gonzaga 61 (Paradise Island, Bahamas)

#### Texas A&M 62 • 6-0

			lotal	3-Ptr		Rei	ooun	ias .							
##	Player		FG-FGA	FG-FGA	FT-FTA	Off	Def	Tot	PF	TP	Α	TO	Blk	Stl	Min
10	Tonny Trocha-Morelos	С	5-6	4-4	0-0	0	3	3	2	14	0	1	2	1	22
34	Tyler Davis	С	1-3	0-0	4-6	0	2	2	3	6	0	2	0	1	24
11	Anthony Collins	g	1-6	0-1	0-0	0	1	1	1	2	3	1	0	0	32
21	Alex Caruso	g	3-6	0-1	2-2	0	0	0	4	8	5	3	0	3	28
23	Danuel House	g	6-9	2-4	5-6	1	3	4	0	19	2	1	0	1	32
01	DJ Hogg		3-3	1-1	0-0	0	2	2	2	7	0	1	0	0	17
03	Admon Gilder		0-4	0-1	0-0	1	1	2	0	0	2	1	0	1	11
12	Jalen Jones		2-10	0-2	2-2	1	3	4	1	6	1	0	0	0	21
15	Elijah Thomas		0-0	0-0	0-0	0	1	1	2	0	0	1	1	0	4
42	Tavario Miller		0-0	0-0	0-0	1	1	2	0	0	1	1	0	0	9
	Team					1	4	5							
	Totals		21-47	7-14	13-16	5	21	26	15	62	14	12	3	7	200

FG % 1st Half: 15-27 55.6% 2nd half: 6-20 30.0% Game: 21-47 44.7% 3FG % 1st Half: 4-9 44.4% 2nd half: 3-5 60.0% Game: 7-14 50.0% FT % 1st Half: 1-2 50.0% 2nd half: 12-14 85.7% Game: 13-16 81.3%

Doboundo

#### Gonzaga 61 • 3-1

		TOLAI	. 3-PLF		Rei	Dour	ius ,							
##	Player	FG-FGA	FG-FGA	FT-FTA	Off	Def	Tot	PF	TP	Α	TO	Blk	Stl	Min
33	Kyle Wiltjer f	7-13	4-8	0-0	2	5	7	2	18	2	4	0	0	32
24	Przemek Karnowski c	4-8	0-0	2-4	3	2	5	2	10	2	1	0	0	29
03	Kyle Dranginis g	2-6	2-4	1-2	2	3	5	4	7	5	2	0	2	37
13	Josh Perkins g	6-11	2-6	1-5	1	4	5	1	15	4	3	0	1	36
23	Eric Mcclellan g	2-4	0-1	0-0	1	1	2	2	4	0	1	0	2	15
00	Silas Melson	2-7	1-3	0-0	0	2	2	2	5	2	0	0	0	28
10	Bryan Alberts	0-0	0-0	0-0	0	1	1	0	0	0	1	0	0	5
11	Domantas Sabonis	1-3	0-0	0-0	0	4	4	5	2	0	2	1	0	18
	Team				2	2	4				1			
	Totals	24-52	9-22	4-11	11	24	35	18	61	15	15	1	5	200

FG % 1st Half: 13-28 46.4% 2nd half: 11-24 45.8% Game: 24-52 46.2% 3FG % 1st Half: 6-15 40.0% 2nd half: 3-7 42.9% Game: 9-22 40.9% FT % 1st Half: 0-0 0.0% 2nd half: 4-11 36.4% Game: 4-11 36.4%

Officials: Jamie Luckie, Mike Roberts, Ron Groover Technical fouls: Texas A&M-None. Gonzaga-None. Attendance: 1331 Battle 4 Atlantis - Game 5 Imperial Arena at Atlantis

Score by periods	1st	2nd	Total
Texas A&M	35	27	62
Gonzaga	32	29	61

core by periods	1st	2nd	Total		In	Off	2nd	Fast	
exas A&M	35	27	62	Points	Paint	T/O	Chance	Break	Bench
onzaga	32	29	61	TAMU GON	20 20	19 11	6	6	13 7

### Game 8: #18 A&M 75, FGCU 65 (College Station)

12/2

11/26

## FGCU 65 • 4-4

			Total	3-Ptr		Rel	ooun	ids į							
##	Player		FG-FGA	FG-FGA	FT-FTA	Off	Def	Tot	PF	TP	Α	TO	Blk	Stl	Min
03	Julian Debose	*	1-4	0-1	0-0	0	1	1	3	2	1	0	1	0	11
05	Zach Johnson	*	6-11	1-4	0-0	0	2	2	1	13	3	1	1	0	27
15	Filip Cvjeticanin	*	1-6	1-5	0-0	0	3	3	1	3	0	0	0	0	21
21	Demetris Morant	*	3-6	0-0	2-4	4	5	9	4	8	0	1	2	0	18
25	Marc-Eddy Norelia	*	2-5	0-0	0-0	0	1	1	3	4	0	4	0	0	20
01	Reggie Reid		3-5	0-2	2-2	0	3	3	1	8	3	3	0	1	19
10	Kevin Mickle		0-1	0-0	0-0	1	1	2	1	0	2	1	0	0	17
11	Christian Terrell		5-8	2-4	2-4	0	2	2	3	14	0	5	0	2	32
24	Rayjon Tucker		1-2	0-1	2-2	1	1	2	2	4	2	3	1	0	18
32	Antravious Simmons		3-5	0-0	3-5	0	3	3	3	9	0	3	0	0	17
	Team					4	5	9							
	Totals		25-53	4-17	11-17	10	27	37	22	65	11	21	5	3	200

FG % 1st Half: 10-21 47.6% 2nd half: 15-32 46.9% Game: 25-53 47.2% 3F6 % 1st Half: 1-6 16.7% 2nd half: 3-11 27.3% Game: 4-17 23.5% FT % 1st Half: 8-11 72.7% 2nd half: 3-6 50.0% Game: 11-17 64.7%

#### Texas A&M 75 • 7-1

			Total	3-Ptr		Rel	ooun	ds .							
##	Player		FG-FGA	FG-FGA	FT-FTA	Off	Def	Tot	PF	TP	Α	TO	Blk	Stl	Min
01	DJ Hogg	*	1-7	1-3	0-0	1	0	1	2	3	1	0	0	2	15
10	Tonny Trocha-Morelos	*	4-7	1-2	0-5	4	2	6	2	9	0	1	0	0	25
11	Anthony Collins	*	1-3	0-1	2-2	0	2	2	2	4	9	2	0	3	32
12	Jalen Jones	*	8-14	1-2	5-6	1	6	7	3	22	0	2	0	1	31
21	Alex Caruso	*	3-5	0-1	1-1	3	1	4	4	7	0	2	0	2	30
03	Admon Gilder		3-8	0-3	1-1	0	4	4	1	7	1	0	0	2	20
23	Danuel House		3-16	0-5	9-10	0	4	4	0	15	3	2	0	1	25
34	Tyler Davis		3-4	0-0	1-2	2	1	3	4	7	1	1	2	1	16
42	Tavario Miller		0-0	0-0	1-2	0	0	0	1	1	0	0	1	0	6
	Team					5	2	7							
	Totals		26-64	3-17	20-29	16	22	38	19	75	15	10	3	12	200

Officials: Tony Greene, Tony Henderson, Gerry Pollard Technical fouls: FGCU-None. Texas A&M-None. Attendance: 5589

Score by periods	1st	2nd	Total		In	Off	2nd
FGCU	29	36	65	Points FGCU	Paint	T/O	Chance
Texas A&M	39	36	75	TAMU	32 40	5 21	12

Deadball

12/19

Deadball Rebounds

#### Teyas ∆&M 54 • 7-2

			Total	3-Ptr		Rel	ooun	ıds							
#	Player		1	FG-FGA	FT-FTA		Def		PF	TP	Α	то	Blk	Stl	Mir
12	Jalen Jones	f	2-10	0-2	2-4	1	6	7	4	6	1	2	0	0	29
10	Tonny Trocha-Morelos	С	0-4	0-1	0-0	2	4	6	4	0	1	1	0	1	19
11	Anthony Collins	g	0-5	0-1	2-2	0	2	2	3	2	2	1	0	1	32
21	Alex Caruso	g	6-10	2-4	1-2	1	2	3	4	15	4	1	0	2	30
23	Danuel House	g	6-21	3-15	2-5	1	7	8	0	17	2	1	1	0	34
01	DJ Hogg		1-3	1-2	0-0	0	1	1	1	3	0	0	0	0	13
03	Admon Gilder		0-3	0-1	1-4	0	0	0	1	1	0	2	0	0	14
15	Elijah Thomas		0-0	0-0	0-0	0	1	1	1	0	0	0	0	0	2
34	Tyler Davis		3-4	0-0	2-4	5	2	7	4	8	0	4	3	0	16
42	Tavario Miller		1-1	0-0	0-0	2	2	4	1	2	1	2	1	2	11
	Team					4	1	5							
	Totals		19-61	6-26	10-21	16	28	44	23	54	11	14	5	6	200

FG % 1st Half: 6-27 22.2% 2nd half: 13-34 38.2% 3FG % 1st Half: 2-11 18.2% 2nd half: 4-15 26.7% FT % 1st Half: 5-9 55.6% 2nd half: 5-12 41.7%

Rebounds

#### Arizona State 67 • 6-2

##	Plaver	IFG-FGA	FG-FGA	ET-ETA	Off	Dof	Tot	PF	TP	A	то	Blk	StI	Min
					_						_		Ju	
02	Willie Atwood f	5-8	3-6	2-2	0	2	2	2	15	2	0	0	0	20
11	Savon Goodman f	3-6	0-1	4-7	1	11	12	4	10	0	2	1	1	25
21	Eric Jacobsen c	1-3	0-0	0-0	1	4	5	4	2	1	2	3	0	24
00	Tra Holder g	3-9	1-4	6-7	0	3	3	0	13	2	1	0	2	30
04	Gerry Blakes g	3-9	2-6	3-4	2	4	6	1	11	2	2	0	0	35
01	Maurice O'Field	0-0	0-0	0-0	0	0	0	0	0	0	0	0	0	1
05	Obinna Oleka	1-7	0-2	1-2	3	4	7	3	3	1	1	2	0	23
22	Austin Witherill	0-0	0-0	0-0	0	0	0	0	0	0	0	0	0	1
24	Andre Spight	1-5	1-4	0-0	0	0	0	0	3	3	0	0	0	13
34	Tyler Harris	0-0	0-0	0-0	0	0	0	0	0	0	0	0	0	1
44	Kodi Justice	3-8	3-7	1-2	0	1	1	4	10	3	2	0	1	26
55	Shazier Lawson	0-0	0-0	0-0	0	0	0	0	0	0	0	0	0	1
	Team				4	2	6				3			
	Totals	20-55	10-30	17-24	11	31	42	18	67	14	13	6	4	200

FG % 1st Half: 10-28 35.7% 2nd half: 10-27 37.0% Game: 20-55 36.4% 3FG % 1st Half: 616 37.5% 2nd half: 414 28.6% Game: 10-30 33.3% FT % 1st Half: 7-10 70.0% 2nd half: 10-14 71.4% Game: 17-24 70.8%

Total 3-Ptr

Officials: DAVID HALL, RANDY McCALL, DEIRDRE CARR Officials: JAVID HALL, NATION HICKLE, DELINDE CARK
Technical fouls: Texas A&M-None. Arizona State-None.
Attendance: 7608
Texas A&M ranked 18th by Associated Press.
ASU's next game is Saturday, Dec. 12 at No. 1 Kentucky (ESPN/3:15 ET) 1

Score by periods	1st	2nd	Total
Texas A&M	19	35	54
Arizona State	33	34	67

	In	Off	2nd	Fast	
Points	Paint	T/O	Chance	Break	Bench
TAMU	26	8	17	8	14
ASU	16	22	7	0	16

### Game 11: #24 A&M 80, #16 Baylor 61 (College Station)

Baylor 61 • 8-2

			Total	3-Ptr		ıds į									
##	Player		FG-FGA	FG-FGA	FT-FTA	Off	Def	Tot	PF	TP	Α	TO	Blk	Stl	Min
02	Rico Gathers	*	4-10	0-0	0-5	7	11	18	4	8	1	3	2	2	36
11	Lester Medford	*	5-12	1-4	5-6	0	1	1	4	16	5	2	0	5	34
21	Taurean Prince	*	2-8	1-5	3-4	1	2	3	4	8	0	4	1	1	26
24	Ishmail Wainright	*	4-8	4-5	0-0	2	0	2	5	12	2	1	0	0	24
25	Al Freeman	*	1-6	1-2	2-2	2	4	6	1	5	1	2	0	1	28
03	Jake Lindsey		1-5	0-2	2-2	0	2	2	1	4	6	0	0	0	17
05	Johnathan Motley		3-6	0-0	0-0	2	3	5	3	6	0	3	0	0	20
22	King McClure		0-3	0-3	0-0	0	0	0	0	0	0	1	0	1	11
31	Terry Maston		1-1	0-0	0-0	0	0	0	0	2	0	0	0	0	4
	Team					2	1	3							
	Totals		21-59	7-21	12-19	16	24	40	22	61	15	16	3	10	200

FG % 1st Half: 12-25 48.0% 2nd half: 9-34 26.5% Game: 21-59 35.6% 3FG % 1st Half: 2-8 25.0% 2nd half: 5-13 38.5% Game: 7-21 33.3% FT % 1st Half: 4-8 50.0% 2nd half: 8-11 72.7% Game: 12-19 63.2%

Texas A&M 80 • 9-2

			Total 3-Ptr Rebounds												
##	Player		FG-FGA	FG-FGA	FT-FTA	Off	Def	Tot	PF	TP	Α	TO	Blk	Stl	Min
11	Anthony Collins	*	2-6	2-4	2-2	1	2	Ω	3	8	7	2	0	2	32
12	Jalen Jones	*	8-15	1-3	0-0	1	5	6	1	17	2	1	1	1	26
21	Alex Caruso	*	2-4	0-0	2-2	3	0	3	2	6	8	1	0	2	26
23	Danuel House	*	6-13	4-9	1-1	2	6	8	2	17	1	2	0	2	29
34	Tyler Davis	*	6-6	0-0	3-6	1	4	5	3	15	0	2	2	0	27
01	DJ Hogg		1-5	1-4	1-3	0	1	1	2	4	2	1	0	1	14
03	Admon Gilder		1-7	0-1	3-4	1	3	4	1	5	2	1	0	0	15
10	Tonny Trocha-Morelos		2-4	0-1	0-3	2	2	4	0	4	0	1	2	0	14
13	Juan Aparicio		0-0	0-0	0-0	0	0	0	0	0	0	0	0	0	1
22	Frank Byers		1-1	0-0	0-1	0	0	0	0	2	0	0	0	0	1
25	Kyle Dobbins		0-0	0-0	0-2	0	0	0	0	0	0	1	0	0	2
33	TJ Distefano		0-0	0-0	0-0	0	0	0	0	0	0	0	0	0	1
42	Tavario Miller		1-2	0-0	0-4	4	1	5	4	2	1	0	0	0	12
	Team					4	2	6							
	Totals		30-63	8-22	12-28	19	26	45	18	80	23	12	5	8	200

FG % 1st Half: 18-30 60.0% 2nd half: 12-33 36.4% Game: 30-63 47.6% 3FG % 1st Half: 6-11 54.5% 2nd half: 2-11 182.9% Game: 8-22 36.4% FT % 1st Half: 9-15 60.0% 2nd half: 3-13 23.1% Game: 12-28 42.9% Deadball Rebounds

Officials: Antinio Petty, Olandis Poole, Byron Jerrett Technical fouls: Baylor-None. Texas A&M-None. Attendance: 9056

Score by periods	1st	2nd	Total
Baylor	30	31	61
Texas A&M	51	29	80

	In	Off	2nd	Fast		
Points	Paint	T/O	Chance	Break	Bench	
BU	22	15	12	4	12	
TAMU	38	25	15	8	17	

#### Kansas State 68 • 7-2

		Total	3-Ptr											
##	Player	FG-FGA	FG-FGA	FT-FTA	Off	Def	Tot	PF	TP	Α	TO	Blk	Stl	Min
03	Kamau Stokes *	3-10	1-5	2-3	2	4	6	2	9	3	3	0	0	26
14	Justin Edwards *	2-12	2-7	2-2	3	1	4	3	8	3	2	0	0	34
25	Wesley Iwundu *	9-15	1-3	4-6	1	2	3	3	23	2	4	0	2	37
32	Dean Wade *	1-3	0-2	0-0	2	3	5	3	2	0	0	0	0	14
41	Stephen Hurt *	3-7	0-1	0-1	1	5	6	3	6	3	3	0	1	28
01	Carlbe Ervin II	0-0	0-0	0-0	0	0	0	1	0	0	0	0	0	6
04	D.J. Johnson	6-7	0-0	2-2	4	2	6	3	14	0	2	2	0	26
05	Barry Brown	1-5	1-2	1-2	0	1	1	1	4	1	1	0	1	17
33	Brian Rohleder	0-0	0-0	0-0	0	0	0	1	0	0	0	0	0	0+
35	Austin Budke	1-2	0-0	0-0	0	0	0	0	2	0	0	0	1	12
	Team				3	1	4				1			
	Totals	26-61	5-20	11-16	16	19	35	20	68	12	16	2	5	200

Rebounds

#### Texas A&M 78 • 8-2

##	Player		FG-FGA	FG-FGA	FT-FTA	Off	Def	Tot	PF	TP	Α	TO	Blk	Stl	Min
10	Tonny Trocha-Morelos	*	2-5	0-1	0-1	0	2	2	1	4	3	3	2	2	23
11	Anthony Collins	*	1-1	1-1	2-2	0	0	0	4	5	0	0	0	0	14
21	Alex Caruso	*	4-5	2-3	3-4	0	3	3	3	13	9	1	0	6	35
23	Danuel House	*	2-11	0-3	3-6	1	4	5	1	7	3	3	0	1	35
34	Tyler Davis	*	5-5	0-0	0-2	1	4	5	4	10	1	2	1	0	20
01	DJ Hogg		2-3	1-2	0-0	2	2	4	2	5	0	2	0	0	15
03	Admon Gilder		3-5	1-2	2-2	0	1	1	0	9	2	1	0	2	23
12	Jalen Jones		8-15	2-2	7-8	3	6	9	3	25	0	0	0	0	30
42	Tavario Miller		0-0	0-0	0-0	0	1	1	1	0	0	1	0	0	5
	Team					1	0	1							
	Totals		27-50	7-14	17-25	8	23	31	19	78	18	13	3	11	200

Total 3-Ptr

FG % 1st Half: 13-26 50.0% 2nd half: 14-24 58.3% Game: 27-50 54.0% 3FG % 1st Half: 5-8 62.5% 2nd half: 2-6 33.3% Game: 7-14 50.0% FT % 1st Half: 4-4 100.0 2nd half: 13-21 61.9% Game: 17-25 68.0% Deadball

Officials: Antinio Petty, Tony Henderson, Lee Cassell Technical fouls: Kansas State-None. Texas A&M-None. Attendance: 7003

Score by periods	1st	2nd	Total	
Kansas State	29	39	68	
Texas A&M	35	43	78	

### Game 12: #20 A&M 82, Cal Poly 63 (College Station)

12/29

Deadhall Rebounds 5

12/12

### Cal Poly 63 • 6-7

			lotai	3-Ptr		. Kei	Dour	ıas į							
##	Player		FG-FGA	FG-FGA	FT-FTA	Off	Def	Tot	PF	TP	Α	TO	Blk	Stl	Min
00	David Nwaba	*	3-9	0-0	4-5	1	5	6	5	10	6	3	0	0	27
05	Reese Morgan	*	5-12	5-8	1-3	1	2	3	3	16	2	0	1	1	28
10	Ridge Shipley	*	4-10	3-8	0-0	0	0	0	0	11	1	2	0	0	31
21	Luke Meikle	*	1-5	0-1	2-2	2	3	5	3	4	1	2	0	0	18
44	Zach Gordon	*	1-1	0-0	2-4	3	4	7	2	4	0	0	1	0	19
02	Trevor John		0-2	0-2	0-0	0	0	0	0	0	0	0	0	0	1
04	Jaylen Shead		0-0	0-0	0-0	0	0	0	1	0	1	2	0	0	11
11	Taylor Sutlive		1-4	0-3	0-0	0	1	1	0	2	0	1	0	0	16
15	Josh Martin		0-0	0-0	1-2	2	3	5	1	1	3	3	0	0	20
25	Joel Awich		1-4	0-2	0-0	0	3	3	2	2	2	0	1	0	8
34	Brian Bennett		6-10	0-0	1-2	1	1	2	3	13	0	0	1	0	21
	Team					1	1	2							
	Totals		22-57	8-24	11-18	11	23	34	20	63	16	13	4	1	200

FG % 1st Half: 11-27 40.7% 2nd half: 11-30 36.7% 3FG % 1st Half: 4-11 36.4% 2nd half: 4-13 30.8% FT % 1st Half: 3-8 37.5% 2nd half: 8-10 80.0%

#### Texas A&M 82 • 10-2

			Total	3-Ptr		Ret	our	ıds							
##	Player		FG-FGA	FG-FGA	FT-FTA	Off	Def	Tot	PF	TP	Α	TO	Blk	Stl	Min
11	Anthony Collins	*	4-8	3-5	0-0	0	1	1	0	11	3	1	0	1	26
12	Jalen Jones	*	3-8	1-2	4-6	4	2	6	2	11	2	2	2	1	23
21	Alex Caruso	*	3-6	2-5	0-0	3	2	5	2	8	6	1	1	2	29
23	Danuel House	*	5-14	2-10	0-1	0	3	3	2	12	2	0	0	1	24
34	Tyler Davis	*	8-9	0-0	2-7	5	3	8	2	18	2	2	1	0	24
01	DJ Hogg		4-10	1-6	0-3	1	1	2	1	9	1	0	0	1	22
03	Admon Gilder		3-5	1-3	2-2	0	2	2	1	9	3	0	0	1	19
10	Tonny Trocha-Morelos		1-3	1-2	1-2	0	6	6	2	4	2	0	0	0	17
25	Kyle Dobbins		0-0	0-0	0-0	0	0	0	1	0	0	1	0	0	2
42	Tavario Miller		0-0	0-0	0-0	1	5	6	1	0	0	0	1	0	14
	Team					2	2	4							
	Totals		31-63	11-33	9-21	16	27	43	14	82	21	7	5	7	200

Officials: Olandis Poole, Lamar Simpson, Jeffrey Anderson Technical fouls: Cal Poly-None. Texas A&M-None Attendance: 7442

Score by periods	1st	2nd	Total
Cal Poly	29	34	63
Texas A&M	44	38	82

Points	Paint	T/O	Chance	Break	Bench
CP	22	5	9	0	18
TAMU	32	21	17	10	22

#### Arkansas 69 • 6-7, 0-1 SEC

	•		Total	3-Ptr		Rel	boun	ds							
##	Player		FG-FGA	FG-FGA	FT-FTA	Off	Def	Tot	PF	TP	Α	TO	Blk	Stl	Min
04	Jabril Durham	*	2-5	0-1	0-0	0	1	1	2	4	5	2	0	0	17
05	Anthlon Bell	*	5-13	4-9	2-2	1	5	6	3	16	2	2	0	2	26
21	Manuale Watkins	*	5-10	0-0	0-1	3	3	6	1	10	4	0	0	0	30
33	Moses Kingsley	*	3-7	0-0	5-6	4	3	7	2	11	1	3	1	0	26
55	Keaton Miles	*	0-4	0-0	0-0	0	1	1	1	0	0	2	0	0	9
01	Trey Thompson		1-3	0-0	4-5	0	6	6	2	6	1	3	1	0	23
03	Dusty Hannahs		3-5	1-3	3-6	0	1	1	0	10	0	0	0	0	17
24	Jimmy Whitt		3-5	1-1	1-2	1	0	1	3	8	1	2	0	1	17
31	Anton Beard		1-6	0-2	0-0	0	3	3	2	2	2	1	0	1	23
50	Willy Kouassi		1-1	0-0	0-2	1	1	2	3	2	0	0	0	0	12
	Team					1	3	4							
	Totals		24-59	6-16	15-24	11	27	38	19	69	16	15	2	4	200

FG % 1st Half: 10-31 32.3% 2nd half: 14-28 50.0% Game: 24-59 40.7% 3FG % 1st Half: 0-7 0.0% 2nd half: 6-9 65.7% Game: 6-16 37.5% FT % 1st Half: 6-9 66.7% 2nd half: 9-15 60.0% Game: 15-24 62.5%

#### Texas A&M 92 • 11-2, 1-0 SEC

			Total	3-Ptr		Reb	our	ıds							
##	Player		FG-FGA	FG-FGA	FT-FTA	Off	Def	Tot	PF	TP	Α	TO	Blk	Stl	Min
11	Anthony Collins	*	2-4	0-1	0-0	0	2	2	0	4	8	1	0	2	29
12	Jalen Jones	*	9-13	4-6	6-7	0	7	7	2	28	0	1	0	2	26
21	Alex Caruso	*	4-5	2-2	1-2	0	3	3	3	11	3	2	0	2	26
23	Danuel House	*	4-9	2-4	4-5	0	3	3	3	14	4	3	1	1	28
34	Tyler Davis	*	0-3	0-0	4-10	3	3	6	3	4	2	1	1	1	19
01	DJ Hogg		3-10	1-7	0-0	1	1	2	0	7	1	0	0	2	19
03	Admon Gilder		3-5	2-4	2-2	0	0	0	3	10	1	0	0	0	16
10	Tonny Trocha-Morelos		5-11	0-1	0-0	5	5	10	2	10	1	0	1	0	22
13	Juan Aparicio		0-1	0-1	0-0	0	0	0	0	0	0	0	0	0	1
22	Frank Byers		0-0	0-0	0-0	0	0	0	0	0	0	0	0	0	1
25	Kyle Dobbins		1-2	0-0	0-0	0	0	0	0	2	0	0	0	0	1
33	TJ Distefano		0-0	0-0	0-0	0	1	1	0	0	0	0	0	0	1
42	Tavario Miller		1-2	0-0	0-0	1	2	3	5	2	0	2	1	1	11
	Team					1	2	3							
	Totals		32-65	11-26	17-26	11	29	40	21	92	20	10	4	11	200

FG % 1st Half: 14-34 41.2% 2nd half: 18-31 58.1% Game: 32-65 49.2% 3FG % 1st Half: 7-16 43.8% 2nd half: 4-10 40.0% Game: 11-26 42.3% FT % 1st Half: 12-13 92.3% 2nd half: 5-13 38.5% Game: 17-26 65.4%

Deadball Rebounds 4,1

Officials: Antinio Petty, Tony Henderson, Sean Casey Technical fouls: Arkansas-None. Texas A&M-None. Attendance: 11332

Score by periods	1st	2nd	Total
Arkansas	26	43	69
Texas A&M	47	45	92

	In	Off	2nd	Fast	
Points	Paint	T/O	Chance	Break	Bench
AR	30	8	14	6	28
TAMU	38	22	6	19	31

### Game 15: #21 A&M 92, Tennessee 88 (Knoxville)

1/9

### Texas A&M 92 • 13-2, 3-0 SEC

			Total	3-Ptr		Rel	ooun	ıds							
##	Player		FG-FGA	FG-FGA	FT-FTA	Off	Def	Tot	PF	TP	Α	TO	Blk	Stl	Min
1	Hogg, DJ	f	1-4	1-4	0-0	0	1	1	1	3	2	0	0	0	16
12	Jones, Jalen	f	10-15	0-0	7-7	2	5	7	4	27	1	2	1	2	29
34	Davis, Tyler	С	4-10	0-0	3-6	4	2	6	3	11	0	3	1	0	25
11	Collins, Anthony	g	1-1	1-1	2-2	1	2	3	4	5	9	0	0	1	26
21	Caruso, Alex	g	3-4	3-4	4-6	1	4	5	3	13	7	3	0	5	37
10	Trocha-Morelos, Tonny		2-7	1-3	0-0	1	2	3	1	5	0	0	1	0	13
23	House, Danuel		8-15	2-7	5-7	2	3	5	3	23	1	1	0	2	32
3	Gilder, Admon		1-3	1-2	0-0	0	0	0	0	3	1	3	0	0	15
42	Miller, Tavario		1-3	0-0	0-0	2	1	3	2	2	0	2	0	1	7
	Team					1	0	1							
	Totals		31-62	9-21	21-28	14	20	34	21	92	21	14	3	11	200

FG % 1st Half: 12-32 37.5% 2nd half: 19-30 63.3% Game: 31-62 50.0% 3FG % 1st Half: 5-13 38.5% 2nd half: 4-8 50.0% Game: 9-21 42.9% FT % 1st Half: 9-11 81.8% 2nd half: 12-17 70.6% Game: 21-28 75.0%

Deadball Rebounds 3

#### Tennessee 88 • 8-7, 1-2 SEC

		lotal	. 3-Ptr		Re	bour	ıas							
##	Player	FG-FGA	FG-FGA	FT-FTA	Off	Def	Tot	PF	TP	Α	TO	Blk	Stl	Min
4	Moore, Armani	3-9	0-1	0-1	5	1	6	4	6	5	2	5	1	26
5	Schofield, Admiral	6-9	3-6	1-2	1	5	6	4	16	0	0	0	1	25
0	Punter, Kevin	4-11	3-8	8-8	0	4	4	4	19	5	5	1	0	36
3	Hubbs III, Robert	5-9	0-1	0-0	2	2	4	0	10	5	2	0	2	28
34	Baulkman, Devon	4-8	3-5	0-0	2	2	4	2	11	2	3	0	0	29
11	Alexander, Kyle	0-0	0-0	0-0	0	0	0	0	0	0	0	0	0	2
15	Mostella, Detrick	4-6	3-5	0-0	0	1	1	2	11	0	3	0	1	17
23	Reese, Derek	0-1	0-0	0-0	0	4	4	3	0	1	1	0	1	19
25	Phillips, Shembari	3-6	0-1	9-10	1	1	2	3	15	0	1	0	0	18
	Team				1	1	2				1			
	Totals	29-59	12-27	18-21	12	21	33	22	88	18	18	6	6	200

FG % 1st Half: 16-29 55.2% 2nd half: 13-30 43.3% Game: 29-59 49.2% 3FG % 1st Half: 6-12 50.0% 2nd half: 6-15 40.0% Game: 12-27 44.4% FT % 1st Half: 8-9 88.9% 2nd half: 10-12 83.3% Game: 18-21 85.7%

Officials: Karl Hess, Chuck Jones, Marc Ellard Technical fouls: Texas A&M-None. Tennessee-None. Attendance: 14907 6:21 1st Half: Flagrant 1 Foul on TAMU 34 Davis.

Score by periods	1st	2nd	Total
Texas A&M	38	54	92
Tennessee	46	42	88

	In	Off	2nd	Fast		
Points	Paint	T/O	Chance	Break	Bench	
TAMU	38	21	16	18	33	
TEN	28	22	13	7	26	

### Game 14: #21 A&M 61, MSU 60 (Starkville)

Texas A&M 61 • 12-2, 2-0 ## Player 01 DJ Hogg FG-FGA FG-FGA FT-FTA Off Def Tot PF 3-10 4-12 0-0 34 Tyler Davis 1-6 2-3 0-0 2-3 2-2 1-1 Anthony Collins 11 12 Jalen Jones 9 3-6 3-12 3-9 0-1 3-13 0-2 5-6 3-5 1-7 2-2 3-4 Alex Caruso 21 03 Admon Gilder 10 Tonny Trocha-Morelos 1-2 0-2 0-1 0-0 42 Tavario Miller Team 61 15 11 0 19-62 9-27 14-19 20 21 41 13 Totals

FG % 1st Half: 9-32 28.1% 2nd half: 10-30 33.3% Game: 19-62 30.6% 3FG % 1st Half: 5-14 35.7% 2nd half: 4-13 30.8% Game: 9-27 33.3% FT% 1st Half: 5-7 71.4% 2nd half: 9-12 75.0% Game: 14-19 73.4%

### Mississippi State 60 ● 7-6, 0-1

		Total	. 3-Ptr		Rel	ooun	ıds į							
##	Player	FG-FGA	FG-FGA	FT-FTA	Off	Def	Tot	PF	TP	Α	TO	Blk	Stl	Min
20	Gavin Ware	5-9	0-0	5-6	4	9	13	2	15	0	1	1	1	33
23	Travis Daniels	1-1	0-0	0-0	2	4	6	1	2	0	3	1	1	27
14	Malik Newman	4-11	3-7	3-6	0	3	3	3	14	2	2	0	0	33
15	IJ Ready	3-6	1-4	0-0	0	2	2	1	7	2	2	0	0	30
32	Craig Sword	2-8	0-4	3-4	0	2	2	3	7	3	5	1	2	25
01	Fred Thomas	1-4	1-3	0-0	0	0	0	2	3	0	0	0	0	17
04	Johnny Zuppardo	0-0	0-0	0-0	1	0	1	1	0	0	0	0	0	7
11	Q Weatherspoon	5-9	1-4	1-2	3	2	5	1	12	2	1	1	2	26
35	Aric Holman	0-1	0-1	0-0	0	0	0	0	0	0	0	1	0	2
	Team				0	2	2							
	Totals	21-49	6-23	12-18	10	24	34	14	60	9	14	5	6	200

FG % 1st Half: 9-25 36.0% 2nd half: 12-24 50.0% Game: 21-49 42.9% 3FG % 1st Half: 2-11 18.2% 2nd half: 4-12 33.3% Game: 6-23 26.1% FT % 1st Half: 5-8 62.5% 2nd half: 7-10 70.0% Game: 12-18 66.7%

Rebounds 3 Officials: Doug Showls, Doug Sirmons, Don Daily Technical fouls: Texas A&M-None. Mississippi State-None. Attendance: 6693

Score by periods

 
 1st
 2nd
 Total

 28
 33
 61

 25
 35
 60
 Texas A&M Mississippi State

### Game 16: #15 A&M 71, Florida 62 (College Station)

1/12

### Florida 68 • 10-6; 2-2 SEC

			Total	3-Ptr		Rel	ooun	ıds ˌ							
##	Player		FG-FGA	FG-FGA	FT-FTA	Off	Def	Tot	PF	TP	Α	TO	Blk	Stl	Min
04	KeVaughn Allen	*	0-4	0-3	0-0	2	1	3	2	0	3	2	0	0	18
10	Dorian Finney-Smith	*	6-9	4-6	1-3	3	9	12	4	17	2	3	0	0	36
11	Chris Chiozza	*	5-11	2-6	0-0	0	4	4	2	12	8	3	0	0	33
15	John Egbunu	*	3-8	0-0	2-3	1	1	2	5	8	1	3	2	1	30
24	Justin Leon	*	7-8	2-2	0-2	2	2	4	4	16	0	1	1	0	21
00	Kasey Hill		3-9	0-1	1-4	2	4	6	1	7	3	2	1	0	25
01	DeVon Walker		0-1	0-0	0-0	0	0	0	1	0	0	0	0	0	4
02	B. Francis-Ramirez		1-4	1-3	0-0	0	2	2	0	3	1	0	0	0	7
03	Devin Robinson		2-6	1-5	0-0	0	1	1	3	5	0	2	1	0	16
13	Kevarrius Hayes		0-0	0-0	0-0	1	0	1	2	0	0	0	0	0	5
32	Schuyler Rimmer		0-1	0-0	0-0	1	0	1	1	0	0	0	1	0	5
	Team					2	3	5							
	Totals		27-61	10-26	4-12	14	27	41	25	68	18	16	6	1	200

Rehounds

#### Texas A&M 71 • 14-2; 4-0 SEC Total 3-Ptr

			local	J-F ti		. IVE	Jour	ius .							
##	Player		FG-FGA	FG-FGA	FT-FTA	Off	Def	Tot	PF	TP	Α	TO	Blk	Stl	Min
11	Anthony Collins	*	0-1	0-1	4-4	0	1	1	1	4	3	0	0	1	30
12	Jalen Jones	*	8-13	3-4	7-11	3	3	6	3	26	0	1	1	0	32
21	Alex Caruso	*	2-6	1-2	0-2	2	5	7	3	5	7	1	2	2	33
23	Danuel House	*	7-24	2-10	6-6	3	2	5	0	22	3	1	1	0	31
34	Tyler Davis	*	3-7	0-0	2-5	2	3	5	2	8	0	1	0	3	25
01	DJ Hogg		1-3	1-2	0-0	0	3	3	0	3	0	0	0	0	13
03	Admon Gilder		0-5	0-3	0-0	1	0	1	0	0	1	0	0	1	13
10	Tonny Trocha-Morelos		0-1	0-1	0-0	2	1	3	1	0	0	0	2	0	11
42	Tavario Miller		1-1	0-0	1-2	1	5	6	3	3	0	3	0	0	12
	Team					1	1	2							
	Totals		22-61	7-23	20-30	15	24	39	13	71	14	7	6	7	200

FG % 1st Half: 12-32 37.5% 2nd half: 10-29 34.5% Game: 22-61 36.1% 3FG % 1st Half: 3-10 30.0% 2nd half: 4-13 30.8% Game: 7-23 30.4% FT % 1st Half: 6-11 54.5% 2nd half: 14-19 73.7% Game: 20-30 66.7%

Officials: Anthony Jordan, Olandis Poole, Darron George Technical fouls: Florida-None. Texas A&M-None. Attendance: 9766

by periods 1st	2nd	Total		In	Off	2nd	Fa
28	40	68	Points	Paint	T/O	Chance	Break
A&M 33	38	71	UF TAMU	30 26	4	12	9

#### Texas A&M 79 • 15-2 (5-0)

			Total	3-Ptr		Rel	bour	ıds							
##	Player		FG-FGA	FG-FGA	FT-FTA	Off	Def	Tot	PF	TP	Α	TO	Blk	Stl	Min
34	Tyler Davis	С	4-4	0-0	1-1	1	3	4	4	9	0	3	2	1	19
11	Anthony Collins	g	3-3	1-1	2-2	0	2	2	1	9	4	2	0	0	23
12	Jalen Jones	g	4-13	1-3	3-6	4	8	12	2	12	1	0	1	1	26
21	Alex Caruso	g	5-6	2-2	0-0	0	0	0	1	12	4	1	0	0	28
23	Danuel House	g	3-7	2-4	4-5	0	1	1	1	12	2	0	0	0	23
00	Kobie Eubanks		1-1	1-1	0-0	0	1	1	0	3	1	1	0	0	4
01	DJ Hogg		2-7	2-5	0-0	0	4	4	2	6	0	1	0	0	16
03	Admon Gilder		1-4	0-2	0-1	0	5	5	1	2	4	0	0	5	23
10	Tonny Trocha-Morelos		4-8	1-3	0-0	1	2	3	2	9	2	0	0	2	18
13	Juan Aparicio		1-1	1-1	0-0	0	0	0	1	3	1	0	0	0	3
22	Frank Byers		0-0	0-0	0-0	0	0	0	0	0	0	0	0	0	1
25	Kyle Dobbins		0-0	0-0	0-0	0	0	0	0	0	1	0	0	0	1
33	TJ Distefano		0-0	0-0	0-0	0	0	0	0	0	0	0	0	0	1
42	Tavario Miller		1-1	0-0	0-0	0	1	1	5	2	1	2	0	0	14
	Team					4	2	6							
	Totals		29-55	11-22	10-15	10	29	39	20	79	21	10	3	9	200

FG % 1st Half: 15-30 50.0% 2nd half: 14-25 56.0% Game: 29-55 52.7% 3FG % 1st Half: 5-10 50.0% 2nd half: 6-12 50.0% Game: 11-25 50.0% FT% 1st Half: 3-7 42.9% 2nd half: 7-8 87.5% Game: 10-15 66.7%

#### Georgia 45 • 9-6 (2-3)

		lotai	3-Ptr		. Ret	ooun	as .							
##	Player	FG-FGA	FG-FGA	FT-FTA	Off	Def	Tot	PF	TP	Α	TO	Blk	Stl	Min
01	Yante Maten f	4-13	0-0	3-4	2	4	6	3	11	0	1	0	0	29
34	Derek Ogbeide f	1-1	0-0	2-3	3	3	6	1	4	3	3	1	0	21
04	Charles Mann g	3-9	0-3	2-3	0	2	2	0	8	1	2	0	0	27
12	Kenny Gaines g	1-8	1-5	0-0	1	3	4	1	3	0	0	0	1	28
30	J.J. Frazier g	2-9	1-4	1-1	0	0	0	3	6	3	1	0	0	25
00	William Jackson Ii	2-5	2-4	0-0	0	1	1	0	6	0	2	0	0	12
13	E'Torrion Wilridge	0-1	0-1	0-0	0	0	0	0	0	0	1	0	0	8
15	Osahen Iduwe	0-1	0-0	0-2	1	1	2	1	0	0	0	0	0	4
24	Houston Kessler	0-0	0-0	0-0	0	0	0	3	0	0	1	0	0	6
25	Kenny Paul Geno	1-4	0-1	0-0	1	2	3	0	2	0	1	0	1	20
32	Mike Edwards	1-2	0-0	3-6	2	4	6	1	5	1	0	1	0	20
	Team				4	0	4				3			
	Totals	15-53	4-18	11-19	14	20	34	13	45	8	15	2	2	200

FG % 1st Half: 8-29 27.6% 2nd half: 7-24 29.2% Game: 15-53 28.3% 3FG % 1st Half: 2-10 20.0% 2nd half: 2-8 25.0% Game: 4-18 22.2% FT % 1st Half: 5-8 62.5% 2nd half: 6-11 54.5% Game: 11-19 57.9%

Officials: Tony Greene, Chuck Jones, Glenn Tuitt Technical fouls: Texas A&M-None. Georgia-None. Attendance: 10523

Score by periods	1st	2nd	Total
Texas A&M	38	41	79
Georgia	23	22	45

	In	Off	2nd	Fast	
Points	Paint	T/O	Chance	Break	Bench
TAMU	30	27	8	10	25
UGA	20	6	13	Ω	13

### **Game 19:** #10 A&M 66, Missouri 53 (College Station)

1/23

### Missouri 53 • 8-11; 1-5 SEC

	, -		-												
			Total	3-Ptr		Reb	oun	ds							
##	Player		FG-FGA	FG-FGA	FT-FTA	Off	Def	Tot	PF	TP	Α	TO	Blk	Stl	Min
01	Terrence Phillips	*	3-10	1-4	2-3	0	5	5	5	9	2	4	0	0	33
12	Namon Wright	*	3-10	0-5	0-0	0	5	5	4	6	2	4	0	0	27
15	Wes Clark	*	4-9	2-4	2-2	2	7	9	2	12	2	3	0	1	32
24	Kevin Puryear	*	3-8	0-1	5-7	1	5	6	2	11	1	2	0	0	30
44	Ryan Rosburg	*	5-6	0-0	0-0	1	3	4	5	10	0	1	1	0	18
10	K.J. Walton		2-3	0-1	0-0	1	1	2	1	4	2	0	0	0	10
23	Jakeenan Gant		0-5	0-1	1-2	2	2	4	0	1	0	1	0	1	14
25	Russell Woods		0-2	0-0	0-3	2	1	3	4	0	1	0	0	0	18
33	Cullen Vanleer		0-3	0-3	0-0	0	1	1	0	0	1	0	0	0	18
	Team					3	3	6							
	Totals		20-56	3-19	10-17	12	33	45	23	53	11	15	1	2	200
3FG	6 % 1st Half: 10-29 34.5 6 % 1st Half: 1-10 10.6 7 % 1st Half: 4-7 57.	)% 2n		-27 37.0 -9 22.2 -10 60.0	% Gan	ne: 2 ne: 3 ne: 1	3-19	15	.7% .8% .8%						Deadball Rebounds 3

### Texas A&M 66 • 17-2; 7-0 SEC

			Total	3-Ptr		Rel	oour	ıds							
##	Player		FG-FGA	FG-FGA	FT-FTA	Off	Def	Tot	PF	TP	Α	TO	Blk	Stl	Min
11	Anthony Collins	*	0-0	0-0	0-0	0	1	1	1	0	3	2	0	1	22
12	Jalen Jones	*	5-14	1-4	9-11	2	3	5	4	20	1	0	0	1	27
21	Alex Caruso	*	3-7	0-2	0-0	2	2	4	3	6	5	1	1	1	27
23	Danuel House	*	6-16	4-12	1-2	0	5	5	2	17	7	0	0	0	36
42	Tavario Miller	*	1-4	0-0	0-2	2	8	10	2	2	0	1	1	0	21
00	Kobie Eubanks		0-0	0-0	0-0	0	1	1	0	0	0	0	0	0	2
01	DJ Hogg		2-6	1-5	4-4	1	1	2	0	9	1	0	0	0	19
03	Admon Gilder		2-7	1-5	0-3	0	2	2	2	5	0	1	1	0	19
10	Tonny Trocha-Morelos		3-6	0-0	0-2	4	3	7	2	6	0	0	1	1	23
13	Juan Aparicio		0-1	0-0	0-0	0	0	0	0	0	0	0	0	0	1
22	Frank Byers		0-0	0-0	0-0	0	0	0	0	0	0	0	0	0	1
25	Kyle Dobbins		0-0	0-0	1-2	0	0	0	0	1	0	0	0	0	1
33	TJ Distefano		0-0	0-0	0-0	0	0	0	0	0	0	0	0	0	1
	Team					1	2	3							
	Totals		22-61	7-28	15-26	12	28	40	16	66	17	5	4	4	200

FG % 1st Half: 10-31 32.3% 2nd half: 12-30 40.0% Game: 22-61 36.1% 3FG % 1st Half: 316 18.8% 2nd half: 412 33.3% Game: 7-28 25.0% FT % 1st Half: 6-10 60.0% 2nd half: 9-16 56.3% Game: 15-26 57.7%

Deadball Rebounds 5

Officials: Karl Hess, Bart Lenox, Terry Moore Technical fouls: Missouri-None. Texas A&M-None. Attendance: 12198

Score by periods	1st	2nd	Total
Missouri	25	28	53
Texas A&M	29	37	66

	In	Off	2nd	Fast	
Points	Paint	T/O	Chance	Break	Bench
MU	28	2	0	14	5
TAMU	24	11	5	4	21

#### LSU 57 • 11-7; 4-2 SEC

		TOLAI	3-PLF		. Rei	Journ	us .							
##	Player	FG-FGA	FG-FGA	FT-FTA	Off	Def	Tot	PF	TP	Α	TO	Blk	Stl	Min
04	Keith Hornsby *	3-7	2-5	0-0	0	4	4	2	8	1	2	0	0	33
05	Josh Gray *	0-3	0-1	0-0	0	2	2	2	0	3	2	0	0	17
15	Jalyn Patterson *	1-5	1-5	0-0	1	1	2	2	3	1	3	0	0	19
25	Ben Simmons *	3-9	0-0	4-6	3	8	11	1	10	5	4	0	3	38
32	Craig Victor II *	4-9	0-0	2-2	1	1	2	4	10	1	0	0	0	23
00	Brandon Sampson	1-3	1-3	0-0	0	0	0	0	3	1	1	0	0	7
02	Antonio Blakeney	3-6	1-2	0-0	0	1	1	0	7	1	0	0	0	21
03	Elbert Robinson III	2-5	0-0	0-1	0	4	4	4	4	0	1	0	0	12
21	Aaron Epps	0-1	0-0	0-0	0	0	0	0	0	0	0	0	0	2
22	Darcy Malone	0-1	0-0	0-0	1	1	2	1	0	0	1	0	0	5
55	Tim Quarterman	5-10	1-3	1-1	1	0	1	1	12	2	5	0	0	23
	Team				3	4	7							
	Totals	22-59	6-19	7-10	10	26	36	17	57	15	19	0	3	200

FG % 1st Half: 13-31 41.9% 2nd half: 9-28 32.1% Game: 22-59 37.3% 3FG % 1st Half: 5-11 45.5% 2nd half: 1-8 12.5% Game: 6-19 31.6% FT% 1st Half: 3-4 75.0% 2nd half: 4-6 66.7% Game: 7-10 70.0%

#### Texas A&M 71 • 16-2; 6-0 SEC

			Total	J-F (I		IVEL	Journ	us							
##	Player		FG-FGA	FG-FGA	FT-FTA	Off	Def	Tot	PF	TP	Α	TO	Blk	Stl	Min
11	Anthony Collins	*	0-2	0-2	0-0	0	0	0	2	0	6	1	0	1	34
12	Jalen Jones	*	9-14	1-4	1-3	0	6	6	3	20	0	3	1	1	27
21	Alex Caruso	*	1-4	0-2	3-4	1	3	4	3	5	4	5	0	3	20
23	Danuel House	*	2-9	1-5	0-0	1	9	10	2	5	6	5	0	0	32
34	Tyler Davis	*	7-9	0-0	4-6	4	1	5	2	18	1	0	1	1	29
01	DJ Hogg		2-5	1-4	1-2	1	3	4	3	6	2	0	1	1	15
03	Admon Gilder		5-8	3-5	0-0	0	1	1	1	13	0	1	0	2	21
10	Tonny Trocha-Morelos		1-5	0-3	0-0	0	1	1	0	2	1	0	0	0	8
42	Tavario Miller		1-2	0-0	0-0	1	4	5	1	2	1	1	1	1	14
	Team					0	1	1							
	Totals		28-58	6-25	9-15	8	29	37	17	71	21	16	4	10	200

FG % 1st Half: 16-28 57.1% 2nd half: 12-30 40.0% Game: 28-58 48.3% 3FG % 1st Half: 4-13 30.8% 2nd half: 2-12 16.7% Game: 62-52 24.0% FT% 1st Half: 2-6 33.3% 2nd half: 7-9 77.8% Game: 9-15 60.0%

Officials: Olandis Poole, Michael Roberts, Rogers Ayers Technical fouls: LSU-None. Texas A&M-None. Attendance: 13888

Score by periods	1st	2nd	Total
LSU	34	23	57
Texas A&M	38	33	71

### Game 20: Arkansas 74, #5 A&M 71 (Fayetteville)

1/27

#### Texas A&M 71 • 17-3, 7-1 SEC

	·		Total	3-Ptr		Rel	ooun	ds							
##	Player		FG-FGA	FG-FGA	FT-FTA	Off	Def	Tot	PF	TP	Α	TO	Blk	Stl	Min
12	Jalen Jones	f	2-7	0-2	6-6	2	8	10	5	10	2	5	1	0	28
34	Tyler Davis	С	3-6	0-0	8-9	4	4	8	4	14	0	2	1	1	26
11	Anthony Collins	g	1-4	0-1	0-0	0	1	1	1	2	1	3	0	0	32
21	Alex Caruso	g	3-9	0-3	4-5	1	2	3	4	10	5	4	0	1	19
23	Danuel House	g	7-12	4-5	6-9	3	3	6	1	24	1	3	0	3	34
01	DJ Hogg		1-4	0-1	1-2	1	1	2	2	3	0	0	0	0	13
03	Admon Gilder		1-2	1-1	0-0	0	5	5	3	3	1	3	0	0	24
10	Tonny Trocha-Morelos		0-1	0-0	1-2	0	2	2	2	1	0	0	0	1	15
42	Tavario Miller		1-3	0-0	2-2	1	4	5	3	4	0	0	0	0	9
	Team					0	0	0				1			
	Totals		19-48	5-13	28-35	12	30	42	25	71	10	21	2	6	200

FG % 1st Half: 9-17 52.9% 2nd half: 10-31 32.3% Game: 19-48 39.6% 3FG % 1st Half: 2-4 50.0% 2nd half: 3-9 33.3% Game: 5-13 38.5% FT % 1st Half: 13-16 81.3% 2nd half: 15-19 78.9% Game: 28-35 80.0%

Arkansas 74 • 10-10, 4-4 SEC

		Total	3-Ptr		. Re	bour	nds .							
##	Player	FG-FGA	FG-FGA	FT-FTA	Off	Def	Tot	PF	TP	Α	TO	Blk	Stl	Min
33	Moses Kingsley f	6-13	0-0	6-8	5	6	11	3	18	3	1	2	1	33
03	Dusty Hannahs g	5-12	3-8	4-4	0	2	2	1	17	0	2	0	2	31
04	Jabril Durham g	1-2	1-1	0-0	1	1	2	3	3	7	3	0	1	28
05	Anthlon Bell g	6-10	3-6	2-2	1	0	1	2	17	3	0	0	0	28
21	Manuale Watkins g	3-6	0-0	0-3	0	4	4	5	6	0	0	0	0	23
01	Trey Thompson	3-3	0-0	1-3	0	1	1	5	7	1	2	1	1	14
24	Jimmy Whitt	0-5	0-2	0-0	1	2	3	1	0	2	1	0	0	14
31	Anton Beard	1-7	1-4	1-2	0	2	2	2	4	0	2	0	2	20
55	Keaton Miles	0-1	0-0	2-2	0	2	2	3	2	1	1	4	0	9
	Team				0	0	0							
	Totals	25-59	8-21	16-24	8	20	28	25	74	17	12	7	7	200

Deadball Rebounds 3

Officials: Pat Adams, Tony Henderson, Mark Whitehead Technical fouls: Texas A&M-None. Arkansas-None. Attendance: 14410 Estimated Actual Attendance: 10,548 Fouled out: Arkansas #1 Thompson at 4:18 Q2; #21 Watkins at 07.3 Q2 Texas A&M #12 Jones at 1:09 Q2

Scor Texa: Arkar

re by periods	1st	2nd	Total		In	Off	2nd	Fast	
as A&M	33	38	71	Points	Paint	T/0		Break	Bend
ansas	40	34	74	TAMU AR	26 30	15	12 13	8	11 13

#### Iowa State 62 • 16-5

			Total	3-Ptr		Rel	oour	ıds							
##	Player		FG-FGA	FG-FGA	FT-FTA	Off	Def	Tot	PF	TP	Α	TO	Blk	Stl	Min
01	Jameel McKay	*	4-7	0-0	1-5	6	8	14	5	9	0	3	2	1	35
02	Abdel Nader	*	3-8	1-5	0-1	0	4	4	3	7	2	5	0	0	32
11	Monte Morris	*	4-14	0-5	0-0	0	1	1	0	8	6	2	0	1	40
21	Matt Thomas	*	3-6	3-6	0-0	0	6	6	4	9	0	1	0	1	38
31	Georges Niang	*	6-13	1-3	2-3	0	6	6	5	15	2	3	0	0	26
03	Hallice Cooke		1-1	1-1	0-0	0	0	0	1	3	0	0	0	0	5
23	Jordan Ashton		0-1	0-1	0-0	0	2	2	1	0	0	0	0	0	5
30	Deonte Burton		5-10	0-2	1-3	2	2	4	1	11	1	2	2	2	19
	Team					2	2	4							
	Totals		26-60	6-23	4-12	10	31	41	20	62	11	16	4	5	200

FG % 1st Half: 13-28 46.4% 2nd half: 13-32 40.6% Game: 26-60 43.3% 3FG % 1st Half: 4-12 33.3% 2nd half: 2-11 18.2% Game: 6-23 26.1% FT % 1st Half: 0-3 0.0% 2nd half: 4-9 44.4% Game: 4-12 33.6%

Deadball Rebounds

#### Texas A&M 72 • 18-3

			Total	3-Ptr		. Rel	bour	ıds							
##	Player		FG-FGA	FG-FGA	FT-FTA	Off	Def	Tot	PF	TP	Α	TO	Blk	Stl	Min
11	Anthony Collins	*	0-2	0-1	1-3	0	1	1	1	1	5	2	0	0	30
12	Jalen Jones	*	5-19	0-5	3-4	2	12	14	4	13	1	0	0	0	33
21	Alex Caruso	*	3-7	0-3	3-3	0	6	6	1	9	6	4	0	2	33
23	Danuel House	*	7-13	1-4	5-9	0	2	2	2	20	2	2	0	0	32
34	Tyler Davis	*	6-8	0-0	3-4	4	2	6	4	15	0	1	0	1	22
01	DJ Hogg		2-5	2-4	0-0	1	3	4	3	6	1	0	0	0	20
03	Admon Gilder		0-3	0-1	0-0	0	0	0	0	0	0	0	0	0	12
10	Tonny Trocha-Morelos		3-5	2-3	0-0	2	3	5	1	8	1	0	1	0	18
	Team					1	2	3							
	Totals		26-62	5-21	15-23	10	31	41	16	72	16	9	1	3	200

FG % 1st Half: 11-30 36.7% 2nd half: 15-32 46.9% Game: 26-62 41.9% 3FG % 1st Half: 1-14 7.1% 2nd half: 4-7 57.1% Game: 5-21 23.8% FT % 1st Half: 7-10 70.0% 2nd half: 8-13 61.5% Game: 15-23 65.2%

Deadball

2/6

Officials: Joe Lindsay, Brian Shey, Don Daily Technical fouls: Iowa State-None. Texas A&M-None. Attendance: 12473

Score by periods	1st	2nd	Total
Iowa State	30	32	62
Texas A&M	30	42	72

	In	Off	2nd	Fast	
Points	Paint	T/O	Chance	Break	Benci
ISU	34	4	9	9	14
TAMU	40	21	12	6	14

### Game 23: #25 South Carolina 81, #8 A&M 78 (College Station)

### South Carolina 81 ● 20-3, 7-3 SEC

		lotai	3-Ptr		Rei	ooun	ias į							
##	Player	FG-FGA	FG-FGA	FT-FTA	Off	Def	Tot	PF	TP	Α	TO	Blk	Stl	Min
00	Sindarius Thornwell	9-20	4-8	3-4	3	3	6	0	25	9	1	0	3	39
15	PJ Dozier	4-7	0-2	1-2	2	2	4	1	9	4	3	0	1	25
24	Michael Carrera	6-6	5-5	3-7	1	3	4	1	20	2	1	0	0	36
25	Mindaugas Kacinas	4-8	2-3	1-2	2	1	3	4	11	1	2	0	0	25
30	Chris Silva	3-6	0-0	1-1	1	5	6	4	7	0	0	0	1	20
01	Marcus Stroman	0-0	0-0	0-0	0	0	0	3	0	2	1	0	0	6
04	Jamall Gregory	0-1	0-0	0-0	0	0	0	3	0	1	2	1	2	12
10	Duane Notice	2-4	1-3	0-0	0	1	1	2	5	2	2	0	1	21
14	L. Chatkevicius	2-5	0-0	0-0	0	3	3	2	4	1	3	0	0	16
	Team				1	4	5							
	Totals	30-57	12-21	9-16	10	22	32	20	81	22	15	1	8	200

FG % 1st Half: 14-28 50.0% 2nd half: 16-29 55.2% 3FG % 1st Half: 7-10 70.0% 2nd half: 5-11 45.5% FT % 1st Half: 5-8 62.5% 2nd half: 4-8 50.0%

Deadball Rebounds

#### Texas A&M 78 • 18-5, 7-3 SEC

			Total	3-Ptr		Rel	ooun	ds .							
##	Player		FG-FGA	FG-FGA	FT-FTA	Off	Def	Tot	PF	TP	Α	TO	Blk	Stl	Min
11	Anthony Collins	*	3-10	2-5	1-1	0	0	0	3	9	7	1	0	0	29
12	Jalen Jones	*	4-7	2-4	4-7	0	5	5	5	14	0	4	0	0	23
21	Alex Caruso	*	5-7	2-2	4-5	1	3	4	1	16	8	3	1	3	32
23	Danuel House	*	6-12	4-10	0-0	0	3	3	3	16	2	5	1	0	34
34	Tyler Davis	*	2-5	0-0	3-4	3	0	3	2	7	0	2	0	1	22
01	DJ Hogg		3-5	1-1	0-1	2	5	7	0	7	2	0	1	1	24
03	Admon Gilder		2-5	1-2	0-0	1	0	1	0	5	0	0	0	0	13
10	Tonny Trocha-Morelos		1-2	0-1	0-0	0	1	1	3	2	0	1	1	0	14
42	Tavario Miller		0-0	0-0	2-4	1	3	4	3	2	0	1	0	0	9
	Team					2	0	2							
	Totals		26-53	12-25	14-22	10	20	30	20	78	19	17	4	5	200

FG % 1st Half: 14-27 51.9% 2nd half: 12-26 46.2% Game: 26-53 49.1% 3FG % 1st Half: 8-14 57.1% 2nd half: 4-11 36.4% Game: 12-25 48.0% FT % 1st Half: 5-9 55.6% 2nd half: 9-13 69.2% Game: 14-22 63.6% Deadball Rebounds 3

Officials: Karl Hess, Tony Henderson, Marc Ellard Technical fouls: South Carolina-None. Texas A&M-None. Attendance: 11240

Score by periods	1st	2nd	Total
South Carolina	40	41	81
Texas A&M	41	37	78

### Game 22: Vanderbilt 77, #8 A&M 60 (Nashville)

ı e	Kas AQM OU • 10-4, /-	2 3	EC												
			Total	3-Ptr		Rel	boun	ds							
##	Player		FG-FGA	FG-FGA	FT-FTA	Off	Def	Tot	PF	TP	Α	TO	Blk	Stl	Min
12	Jalen Jones	f	1-13	1-3	1-2	2	4	6	1	4	1	1	0	2	22
34	Tyler Davis	С	3-6	0-0	0-0	1	2	3	0	6	0	1	0	0	25
11	Anthony Collins	g	1-2	0-0	0-0	0	0	0	2	2	1	2	0	0	19
21	Alex Caruso	g	5-7	0-2	1-2	0	2	2	1	11	4	0	0	4	28
23	Danuel House	g	2-8	2-7	4-7	1	4	5	0	10	1	1	0	0	35
00	Kobie Eubanks		0-0	0-0	0-0	0	0	0	0	0	0	0	0	0	1
)1	DJ Hogg		2-5	1-3	1-1	1	0	1	2	6	1	1	0	1	19
03	Admon Gilder		3-6	1-3	1-1	0	1	1	1	8	3	0	1	0	22
10	Tonny Trocha-Morelos		4-9	2-4	3-4	1	3	4	3	13	0	0	2	1	18
12	Tavario Miller		0-1	0-0	0-0	1	2	3	0	0	0	0	0	0	11
	Team					3	3	6				1			
	Totals		21-57	7-22	11-17	10	21	31	10	60	11	7	3	8	200

Game: 21-57 36.8% Game: 7-22 31.8% Game: 11-17 64.7% FG % 1st Half: 12-29 41.4% 2nd half: 9-28 32.1% 3FG % 1st Half: 6-12 50.0% 2nd half: 1-10 10.0% FT % 1st Half: 3-6 50.0% 2nd half: 8-11 72.7%

2/4

#### Vanderbilt 77 • 13-9, 5-4 SEC Total 2 Dtr

T----- AOM CO - 10 4 7 2 CEC

		IULai	. J=PU		. Kei	Jour	ius .							
##	Player	FG-FGA	FG-FGA	FT-FTA	Off	Def	Tot	PF	TP	Α	TO	Blk	Stl	Min
03	Luke Kornet f	5-8	4-6	0-0	1	8	9	3	14	1	2	1	1	28
11	Jeff Roberson f	8-10	3-4	1-1	0	1	1	5	20	3	0	0	0	32
30	Damian Jones c	6-9	0-0	1-2	5	5	10	2	13	1	3	5	0	34
04	Wade Baldwin Iv g	7-12	3-6	0-0	1	2	3	2	17	8	1	0	0	32
05	Matthe Fisher-Davis g	1-6	1-5	2-3	1	1	2	0	5	0	2	0	0	29
00	Camron Justice	1-3	1-3	0-0	0	0	0	0	3	0	1	0	0	8
02	Joe Toye	0-1	0-0	0-0	0	1	1	1	0	0	1	0	0	3
13	Riley Lachance	2-9	1-5	0-0	0	3	3	0	5	4	2	0	1	21
21	Samir Sehic	0-0	0-0	0-0	0	0	0	0	0	0	0	0	0	4
24	Nolan Cressler	0-0	0-0	0-0	0	0	0	0	0	0	0	0	0	1
40	Josh Henderson	0-1	0-0	0-0	0	3	3	0	0	2	0	1	0	8
	Team				1	5	6							
	Totals	30-59	13-29	4-6	9	29	38	13	77	19	12	7	2	200

Robounde

FG % 1st Half: 16-33 48.5% 2nd half: 14-26 53.8% Game: 30-59 50.8% 3FG % 1st Half: 7-18 38.9% 2nd half: 6-11 54.5% Game: 13-29 44.8% FT % 1st Half: 1-2 50.0% 2nd half: 3-4 75.0% Game: 4-6 66.7%

Officials: Tony Greene, Antinio Petty, Anthony Jordan Technical fouls: Texas A&M-None. Vanderbilt-None. Attendance: 10432

Score by periods	1st	2nd	Total
Texas A&M	33	27	60
Vanderbilt	40	37	77

	In	Off	2nd	Fast	
Points	Paint	T/O	Chance	Break	Bench
TAMU	22	7	4	9	27
VU	28	10	2	4	8

### Game 24: Alabama 63, #15 A&M 62 (Tuscaloosa)

2/10

### Texas A&M 62 • 18-6, 7-4

			Total	3-Ptr		Rel	oour	ıds į							
##	Player		FG-FGA	FG-FGA	FT-FTA	Off	Def	Tot	PF	TP	Α	TO	Blk	Stl	Min
12	Jalen Jones	f	6-13	2-3	7-8	3	4	7	3	21	0	0	1	1	35
34	Tyler Davis	С	3-5	0-0	0-0	2	3	5	2	6	0	2	0	0	25
11	Anthony Collins	g	3-8	3-5	2-4	0	1	1	2	11	5	1	0	1	30
21	Alex Caruso	g	1-2	0-0	0-0	1	2	3	4	2	3	6	1	3	30
23	Danuel House	g	3-7	1-4	5-8	1	7	8	1	12	0	3	0	0	34
01	DJ Hogg		0-2	0-0	0-0	0	0	0	0	0	0	0	0	1	13
03	Admon Gilder		1-2	0-1	2-3	0	0	0	2	4	0	1	0	0	13
10	Tonny Trocha-Morelos		2-5	2-4	0-0	0	2	2	4	6	0	0	0	0	16
42	Tavario Miller		0-1	0-0	0-0	0	1	1	0	0	0	0	0	0	4
	Team					1	1	2							
	Totals		19-45	8-17	16-23	8	21	29	18	62	8	13	2	6	200

FG % 1st Half: 10-25 40.0% 2nd half: 9-20 45.0% 3FG % 1st Half: 5-8 62.5% 2nd half: 3-9 33.3% FT % 1st Half: 2-4 50.0% 2nd half: 14-19 73.7% Game: 19-45 42.2% Game: 8-17 47.1% Game: 16-23 69.6%

#### Alabama 63 • 14-9, 5-6

			rotar	3-PLF		Rei	Journ	ius							
##	Player	F	G-FGA	FG-FGA	FT-FTA	Off	Def	Tot	PF	TP	Α	TO	Blk	Stl	Min
01	Riley Norris	F	4-8	3-6	0-0	1	4	5	1	11	0	2	0	2	33
03	Michael Kessens	F	1-3	0-0	1-2	1	1	2	2	3	0	0	0	1	13
10	Jimmie Taylor	F	1-1	0-0	2-2	1	2	3	4	4	1	0	1	0	14
04	Arthur Edwards	9	3-8	2-6	0-0	0	4	4	4	8	2	3	0	1	28
32	Retin Obasohan	9	6-15	0-3	4-7	0	2	2	1	16	5	1	1	3	38
05	Justin Coleman		0-5	0-3	2-2	1	1	2	2	2	2	1	0	2	29
11	Shannon Hale		4-9	2-5	0-0	2	1	3	2	10	0	3	0	1	18
23	Brandon Austin		1-2	1-2	0-0	1	0	1	1	3	0	0	0	0	6
35	Donta Hall		2-4	0-0	2-3	6	4	10	4	6	0	1	1	2	21
	Team					1	3	4				2			
	Totals	2	22-55	8-25	11-16	14	22	36	21	63	10	13	3	12	200

FG % 1st Half: 12-26 46.2% 2nd half: 10-29 34.5% Game: 22-55 40.0% 3FG % 1st Half: 6-15 40.0% 2nd half: 2-10 20.0% Game: 8-25 32.0% FT % 1st Half: 2-4 50.0% 2nd half: 9-12 75.0% Game: 11-16 68.8%

Officials: Karl Hess, Doug Sirmons, Mark Whitehead Technical fouls: Texas A&M-None. Alabama-None. Attendance: 11086

Score by periods	1st	2nd	Total
Texas A&M	27	35	62
Alabama	32	31	63

	In	Off	2nd	Fast	
Points	Paint	T/O	Chance	Break	Bench
TAMU	18	8	8	4	10
HΔ	26	11	9	R	21

### **BOX SCORES**

### **Game 25:** LSU 75, #15 A&M 71 (Baton Rouge)

2/13

**Game 26:** A&M 71, Ole Miss 56 (College Station)

2/17

#### Texas A&M 71 • 18-7 (7-5)

			Total	3-Ptr		Rel	bour	ıds							
##	Player		FG-FGA	FG-FGA	FT-FTA	Off	Def	Tot	PF	TP	Α	TO	Blk	Stl	Min
10	Tonny Trocha-Morelos	С	1-5	1-4	0-0	0	4	4	2	3	0	0	0	0	18
34	Tyler Davis	С	4-4	0-0	1-1	2	4	6	3	9	1	5	1	0	24
11	Anthony Collins	g	0-0	0-0	0-0	0	1	1	2	0	1	2	0	0	5
21	Alex Caruso	g	5-11	2-4	2-2	0	0	0	4	14	3	4	1	3	32
23	Danuel House	g	9-14	1-4	1-1	1	3	4	2	20	2	4	0	0	39
01	DJ Hogg		0-1	0-1	0-0	1	5	6	0	0	2	2	0	1	22
03	Admon Gilder		5-6	1-2	0-1	1	0	1	4	11	1	0	0	0	23
12	Jalen Jones		4-9	2-5	2-2	0	1	1	3	12	0	2	0	0	27
25	Kyle Dobbins		0-0	0-0	0-0	0	0	0	0	0	0	0	0	0	0+
42	Tavario Miller		1-2	0-0	0-0	1	3	4	3	2	1	0	1	0	10
	Team					1	2	3							
	Totals		29-52	7-20	6-7	7	23	30	23	71	11	19	3	4	200

FG % 1st Half: 14-25 56.0% 2nd half: 15-27 55.6% Game: 29-52 55.8% 3F6 % 1st Half: 5-12 41.7% 2nd half: 2-8 25.0% Game: 7-20 35.0% FT% 1st Half: 4-4 10.00 2nd half: 2-3 66.7% Game: 6-7 85.7%

Deadball Rebounds 0,1

#### LSU 76 • 16-9 (9-3)

		Total	3-Ptr		Ret	oour	ıds							
##	Player	FG-FGA	FG-FGA	FT-FTA	Off	Def	Tot	PF	TP	Α	TO	Blk	Stl	Min
25	Ben Simmons f	4-11	0-0	8-9	4	7	11	3	16	7	0	1	3	40
32	Craig Victor II	4-7	0-0	8-9	3	1	4	3	16	0	2	0	0	25
02	Antonio Blakeney	4-10	2-6	0-0	0	0	0	1	10	0	1	0	2	34
04	Keith Hornsby	5-10	2-6	3-4	1	2	3	1	15	0	2	0	5	35
55	Tim Quarterman	2-5	1-3	4-6	2	3	5	0	9	3	2	1	1	34
00	Brandon Sampson	0-2	0-0	0-0	0	0	0	0	0	0	0	0	0	5
03	Elbert Robinson III	0-0	0-0	0-0	1	0	1	0	0	1	1	0	0	3
05	Josh Gray	2-4	0-1	0-0	1	0	1	1	4	0	0	0	0	6
15	Jalyn Patterson	0-3	0-2	0-0	1	0	1	0	0	0	0	0	0	6
20	Brian Bridgewater	2-3	0-0	0-1	1	0	1	0	4	0	1	0	1	8
21	Aaron Epps	1-2	0-0	0-0	0	0	0	1	2	1	0	0	0	4
	Team				0	4	4							
	Totals	24-57	5-18	23-29	14	17	31	10	76	12	9	2	12	200

FG % 1st Half: 12-33 36.4% 2nd half: 12-24 50.0% Game: 24-57 42.1% 3FG % 1st Half: 2-8 25.0% 2nd half: 3-10 30.0% Game: 5-18 27.8% FT % 1st Half: 7-10 70.0% 2nd half: 16-19 84.2% Game: 23-29 79.3%

Deadball Rebounds

Officials: Antinio Petty, Ron Groover, Byron Jarrett Technical fouls: Texas A&M-None. LSU-None. Attendance: 12928

Score by periods	1st	2nd	Total
Texas A&M	37	34	71
LSU	33	43	76

	In	Off	2nd	Fast		
Points	Paint	T/O	Chance	Break	Bench	
TAMU	38	10	8	6	25	
1011	28	20	12	2	10	

## Ole Miss 56 • 16-10,6-7 SEC Total 3-Ptr

			local	3=FU		. Rei	Journ	us .							
##	Player		FG-FGA	FG-FGA	FT-FTA	Off	Def	Tot	PF	TP	Α	TO	Blk	Stl	Min
01	Martavious Newby	*	0-5	0-0	0-2	2	2	4	2	0	5	1	0	0	27
11	Sebastian Saiz	*	4-9	0-2	0-0	3	3	6	2	8	0	2	0	0	23
12	Tomasz Gielo	*	6-10	3-5	0-0	0	8	8	4	15	1	1	1	0	35
14	Rasheed Brooks	*	2-9	0-6	0-0	1	0	1	2	4	1	1	0	2	23
42	Stefan Moody	*	5-19	5-15	2-3	0	1	1	1	17	3	2	0	1	36
03	Terence Davis		0-0	0-0	0-0	0	1	1	0	0	0	0	0	0	3
05	Marcanvis Hymon		2-5	0-0	0-1	3	2	5	2	4	0	0	0	0	16
10	Sam Finley		0-2	0-0	0-0	0	1	1	0	0	0	0	0	0	2
13	Anthony Perez		2-5	0-2	2-2	1	2	3	3	6	0	0	2	0	22
20	D Fitzpatrick-Dorsey		0-2	0-0	2-2	0	1	1	2	2	0	0	0	0	13
	Team					1	4	5				1			
	Totals		21-66	8-30	6-10	11	25	36	18	56	10	8	3	3	200

FG % 1st Half: 14-31 45.2% 2nd half: 7-35 20.0% Game: 21-66 31.8% 3FG % 1st Half: 7-17 41.2% 2nd half: 1-13 7.7% Game: 8-30 26.7% FT% 1st Half: 0-0 0.0% 2nd half: 6-10 60.0% Game: 6-10 60.0%

Rebounds

Total 3-Ptr

#### Texas A&M 71 ● 19-7; 8-5 SEC

##	Player		FG-FGA	FG-FGA	FT-FTA	Off	Def	Tot	PF	TP	Α	TO	Blk	Stl	Min
11	Anthony Collins	*	4-7	0-1	2-3	0	6	6	3	10	8	3	1	2	33
12	Jalen Jones	*	3-11	0-3	0-0	1	8	9	4	6	0	1	0	0	22
21	Alex Caruso	*	2-5	0-0	0-0	2	1	3	2	4	2	2	2	1	32
23	Danuel House	*	4-12	2-6	3-3	2	5	7	1	13	2	1	2	0	33
34	Tyler Davis	*	4-7	0-0	3-4	1	6	7	1	11	1	1	1	0	19
01	DJ Hogg		4-8	2-5	0-0	0	1	1	1	10	0	0	0	0	16
03	Admon Gilder		2-6	0-3	3-3	0	3	3	2	7	1	0	0	0	16
10	Tonny Trocha-Morelos		2-4	0-1	2-2	1	1	2	0	6	1	0	1	0	14
13	Juan Aparicio		0-0	0-0	0-0	0	0	0	0	0	0	0	0	0	1
25	Kyle Dobbins		0-0	0-0	0-0	0	0	0	0	0	0	0	0	0	1
42	Tavario Miller		1-1	0-0	2-4	3	5	8	2	4	1	1	1	0	13
	Team					3	1	4				1			
	Totals		26-61	4-19	15-19	13	37	50	16	71	16	10	8	3	200

FG % 1st Half: 14-32 43.8% 2nd half: 12-29 41.4% Game: 26-61 42.6% 3FG % 1st Half: 2-9 22.2% 2nd half: 2-10 20.0% Game: 4-19 21.1% FT % 1st Half: 10-10 100.0 2nd half: 5-9 55.6% Game: 15-19 78.9% Deadball Rebounds

Officials: Tony Greene, Patrick Evans, Joe DeRosa Technical fouls: Ole Miss-None. Texas A&M-None. Attendance: 6460

Score by periods	1st	2nd	Total
Ole Miss	35	21	56
		24	
Texas A&M	40	31	/1



PTS

RBS

AST

STL

BLK

**3PM** 1

MIN 4

J 27

F 4 F 6

M 1 M 5 VANDERBILT TOTALS (3 gp/ 0 gs)

J 23 MISSOURI

J 30 IOWA STATE

F 10 at Alabama

F 13 at LSU

F 16 OLE MISS F 20 KENTUCKY F 24 MISSISSIPPI ST F 27 at Missouri at Auburn

at Arkansas

at Vanderbilt

SOUTH CAROLINA

0-0


0-0

.000 0-0

.000 0-0 .000 0-0

.000 0-0

## KOBIE EUBANKS



#### **Season Highs Career Highs** PTS 3 at Georgia (1/16/16) 3 at Georgia (1/16/16) 1 at Georgia (1/16/16) & vs Missouri (1/23/16) RBS at Georgia (1/16/16) 1 at Georgia (1/16/16) at Georgia (1/16/16) AST 1 1 STL BLK

**3PM** 1

MIN 4

2015-16 Game-by-Game Statistics

at Georgia (1/16/16)

at Georgia (1/16/16)

	2010 10 dame by dame statistics																	
		Min	FG-A	Pct	3FG-A	Pct	FT-A	Pct	O-D-Tot	Avg	PF	FO	A	TO	Blk	Stl	Pts	Avg
N 13	USC UPSTATE						D	ID NOT PLA	4 <i>Y</i>									
N 16	SE LOUISIANA						D	ID NOT PLA	4 <i>Y</i>									
N 19	TAMU-CORPUS CHRISTI						D	ID NOT PLA	4Y									
N 21	UNC ASHEVILLE						D	ID NOT PLA	4Y									
N 25	vs. Texas						D	ID NOT PLA	4Y									
N 26	vs. Gonzaga						D	ID NOT PLA	4Y									
N 27	vs. Syracuse						D	ID NOT PLA	4Y									
D 2	FGCU		DID NOT PLAY															
D 5	at Arizona State		- DID NOT PLAY															
D 12	KANSAS STATE						D	ID NOT PLA	4Y									
D 19	BAYLOR						D	ID NOT PLA	4Y									
D 29	CAL POLY						D	ID NOT PLA	4Y									
J 2	ARKANSAS						D	ID NOT PLA	4Y									
J 6	at Mississippi St		- DID NOT PLAY -															
J 9	at Tennessee	DID NOT PLAY																
J 12	FLORIDA						D	ID NOT PLA	4Y									
J 16	at Georgia	4	1-1	1.000	1-1	1.000	0-0	.000	0-1-1	1.0	0	0	1	1	0	0	3	3.0
J 19	LSU		- DID NOT PLAY															

.000

-- DID NOT PLAY --

-- DID NOT PLAY --

.000

- DID NOT PLAY -

-- DID NOT PLAY -

- DID NOT PLAY

0-1-1

0-0-0

0.7 0 0 0

1.0 0 0 0 0 0

0

0

						C	areer	Statis	stics •	All Gar	nes								
	GP-GS	Min	Avg	FG-A	Pct	3FG-A	Pct	FT-A	Pct	O-D-Tot	Avg	PF	FO	Α	TO	Blk	Stl	Pts	Avg
2015-16	3-0	7	2.3	1-1	1.000	1-1	1.000	0-0	.000	0-2-2	0.7	0	0	1	1	0	0	3	1.0
TOTAL	3-0	7	2.3	1-1	1.000	1-1	1.000	0-0	.000	0-2-2	0.7	0	0	1	1	0	0	3	1.0

					Ca	reer S	tatist	ics • C	onfer	ence Ga	ames	Onl	у						
	GP-GS	Min	Avg	FG-A	Pct	3FG-A	Pct	FT-A	Pct	0-D-Tot	Avg	PF	FO	Α	TO	Blk	Stl	Pts	Avg
2015-16	3-0	7	2.3	1-1	1.000	1-1	1.000	0-0	.000	0-2-2	0.7	0	0	1	1	0	0	3	1.0
TOTAL	3-0	7	2.3	1-1	1.000	1-1	1.000	0-0	.000	0-2-2	0.7	0	0	1	1	0	0	3	1.0

### **Season Notes**

Made career debut at Georgia, finsihing with three points, one rebound and one assist in four minutes of action.

#### **Personal**

at Georgia (1/16/16)

at Georgia (1/16/16)

0 0

0

Eubanks was regarded as a four-start prospect by ESPN, 247Sports, Rivals.com and Scout.com. A consensus top-100 recruit, Eubanks was listed as the fifth-ranked player in New York and No. 21 in the East Region coming out of high school.

## DJ HOGG



Position	Foward
Height	6-8
Weight	216 lbs.
Class (Exp)	Freshman (HS)
Hometown	Plano, Texas
High School	Plano West HS
Major	Sports Management

		Season Highs			Career Highs
PTS	20	vs USC Upstate (11/13/15)	PTS	20	vs USC Upstate (11/13/15)
RBS	9	at Mississippi State (1/6/16)	RBS	9	at Mississippi State (1/6/16)
AST	3	vs UNC-Asheville (11/21/15)	AST	3	vs UNC-Asheville (11/21/15)
STL	2	FGCU (12/2/15) & Arkansas (1/2/16)	STL	2	FGCU (12/2/15) & Arkansas (1/2/16)
BLK	1	vs LSU (1/19/16) & South Carolina (2/6/16)	BLK	1	vs LSU (1/19/16) & South Carolina (2/6/16)
3РМ	5	vs USC Upstate (11/13/15)	3PM	5	vs USC Upstate (11/13/15)
MIN	32	at Mississippi State (1/6/16)	MIN	32	at Mississippi State (1/6/16)

					2015	-160	iame-	by-Ga	ame Sta	tisti	CS							
		Min	FG-A	Pct	3FG-A	Pct	FT-A	Pct	O-D-Tot	Avg	PF	FO	A	TO	Blk	Stl	Pts	Avg
N 13	USC UPSTATE	23	7-11	.636	5-9	.556	1-2	.500	1-5-6	6.0	1	0	1	1	0	1	20	20.0
N 16	SE LOUISIANA	23	3-5	.600	3-5	.600	2-2	1.000	1-4-5	5.5	2	0	0	1	0	1	11	15.5
N 19	TAMU-CORPUS CHRISTI	22	6-9	.667	2-4	.500	0-0	.000	2-2-4	5.0	2	0	2	1	0	1	14	15.0
N 21	UNC ASHEVILLE	22	1-6	.167	0-3	.000	0-0	.000	0-2-2	4.3	1	0	3	2	0	1	2	11.8
N 25	vs. Texas	13	1-4	.250	1-4	.250	2-2	1.000	1-0-1	3.6	2	0	0	1	0	0	5	10.4
N 26	vs. Gonzaga	17	3-3	1.000	1-1	1.000	0-0	.000	0-2-2	3.3	2	0	0	1	0	0	7	9.8
N 27	vs. Syracuse	21	2-8	.250	1-5	.200	0-0	.000	0-3-3	3.3	0	0	2	1	0	0	5	9.1
D 2	FGCU *	15	1-7	.143	1-3	.333	0-0	.000	1-0-1	3.0	2	0	1	0	0	2	3	8.4
D 5	at Arizona State	13	1-3	.333	1-2	.500	0-0	.000	0-1-1	2.8	1	0	0	0	0	0	3	7.8
D 12	KANSAS STATE	15	2-3	.667	1-2	.500	0-0	.000	2-2-4	2.9	2	0	0	2	0	0	5	7.5
D 19	BAYLOR	14	1-5	.200	1-4	.250	1-3	.333	0-1-1	2.7	2	0	2	1	0	1	4	7.2
D 29	CAL POLY	22	4-10	.400	1-6	.167	0-3	.000	1-1-2	2.7	1	0	1	0	0	1	9	7.3
J 2	ARKANSAS	19	3-10	.300	1-7	.143	0-0	.000	1-1-2	2.6	0	0	1	0	0	2	7	7.3
J 6	at Mississippi St *	32	4-12	.333	3-10	.300	0-0	.000	3-6-9	3.1	1	0	1	1	0	0	11	7.6
<u>J</u> 9	at Tennessee *	16	1-4	.250	1-4	.250	0-0	.000	0-1-1	2.9	1	0	2	0	0	0	3	7.3
J 12	FLORIDA	13	1-3	.333	1-2	.500	0-0	.000	0-3-3	2.9	0	0	0	0	0	0	3	7.0
J 16	at Georgia	16	2-7	.286	2-5	.400	0-0	.000	0-4-4	3.0	2	0	0	1	0	0	6	6.9
J 19	LSU	15	2-5	.400	1-4	.250	1-2	.500	1-3-4	3.1	3	0	2	0	1	1	6	6.9
J 23	MISSOURI	19	2-6	.333	1-5	.200	4-4	1.000	1-1-2	3.0	0	0	1	0	0	0	9	7.0
<u>J</u> 27	at Arkansas	13	1-4	.250	0-1	.000	1-2	.500	1-1-2	3.0	2	0	0	0	0	0	3	6.8
J 30	IOWA STATE	20	2-5	.400	2-4	.500	0-0	.000	1-3-4	3.0	3	0	1	0	0	0	6	6.8
F 4	at Vanderbilt	19	2-5	.400	1-3	.333	1-1	1.000	1-0-1	2.9	2	0	1	1	0	1	6	6.7
F 6	SOUTH CAROLINA	24	3-5	.600	1-1	1.000	0-1	.000	2-5-7	3.1	0	0	2	0	1	1	7	6.7
F 10	at Alabama	13	0-2	.000	0-0	.000	0-0	.000	0-0-0	3.0	0	0	0	0	0	1	0	6.5
F 13	at LSU	22	0-1	.000	0-1	.000	0-0	.000	1-5-6	3.1	0	0	2	2	0	1	0	6.2
F 16	OLE MISS	16	4-8	.500	2-5	.400	0-0	.000	0-1-1	3.0	1	0	0	0	0	0	10	6.3
F 20	KENTUCKY																	
F 24	MISSISSIPPI ST																	
F 27	at Missouri																	
M 1	at Auburn																	
M 5	VANDERBILT																	
TOTA	LS (26 gp / 3 gs)	477	59-151	.391	34-100	.340	13-22	.591	21-57-78	3.0	33	0	25	16	2	15	165	6.3

						Ca	areer	Statis	tics•	All Gan	nes								
	GP-GS	Min	Avg	FG-A	Pct	3FG-A	Pct	FT-A	Pct	O-D-Tot	Avg	PF	F0	Α	TO	Blk	Stl	Pts	Avg
2015-16	26-3	477	18.3	59-151	.391	34-100	.340	13-22	.591	21-57-78	3.0	33	0	25	16	2	15	165	6.3
TOTAL	26.2	477	10 2	EQ.1E1	201	24-100	240	12-22	E01	21.57.70	20	22	_	25	16	•	15	165	6.2

					Ca	reer S	tatist	ics • C	onfer	ence Ga	mes	Onl	у						
	GP-GS	Min	Avg	FG-A	Pct	3FG-A	Pct	FT-A	Pct	O-D-Tot	Avg	PF	FO	Α	TO	Blk	Stl	Pts	Avg
2015-16	13-2	237	18.2	25-72	.347	14-48	.292	7-10	.700	11-31-42	3.2	12	0	12	5	2	7	71	5.5
ΤΩΤΔΙ	13.2	237	18.2	25.72	347	14-48	292	7-10	700	11.31.42	32	12		12	5	2	7	71	55

### **Season Notes**

Selected to the watch list for the Julius Erving Small Forward of the Year Award ... opened the season with a 20-point effort, going 5-for-9 from beyond the three-point line against USC Upstate ... scored 11 points against Southeastern Louisiana, making three three-pointers and a pair of free-throws ... was perfect from the field in A&M's upset win over then-10th ranked Gonzaga at the Battle for Atlantis, was 3-for-3 from the floor including a three-pointer ... made first career start against FGCU, finishing with three points, two steals, one rebound and an assist in 15 minutes of action ... played double-digit minutes for the 13th straight game against Arkansas, socring seven points and grabbing a pair of rebounds ... made second career start at Mississippi State, played a season-high 32 minutes, nearly tallied first career double-double with 11 points and nine rebounds  $\dots$ scored in double figures (10) for the second time in league, helping Texas A&M defeat Ole Miss.

#### **Personal**

Dennis Hogg, Jr., was born in Columbus, Ohio, on Sept. 3, 1996, to parents Dennis and Sherry Hogg ... has a brother, Darren, and two sisters, Heather and Hannah ... majoring in sports management ... enjoys listening to Drake, bowling and fishing in his spare time ... chose Texas A8M over Arizona, Baylor, Oklahoma State, Texas and UCLA among others.



## ADMON GILDER

3

Position	Guard
Height	6-3
Weight	186 lbs
Class (Exp)	Freshman (HS
Hometown	Dallas, Texas
High School	Madison HS
Major	Business Administration

		Season Highs			Career Highs
PTS	16	vs USC Upstate (11/13/15)	PTS	16	vs USC Upstate (11/13/15)
RBS	5	at Georgia (1/16/16) & at Arkansas (1/27/16)	RBS	5	at Georgia (1/16/16) & at Arkansas (1/27/16)
AST	5	vs SE Louisiana (11/16/15)	AST	5	vs SE Louisiana (11/16/15)
STL	5	at Georgia (1/16/16)	STL	5	at Georgia (1/16/16)
BLK	1	three times, last at Vanderbilt (2/4/16)	BLK	1	three times, last at Vanderbilt (2/4/16)
3РМ	4	vs USC Upstate (11/13/15)	3PM	4	vs USC Upstate (11/13/15)
MIN	26	vs SE Louisiana (11/16/15)	MIN	26	vs SE Louisiana (11/16/15)

					2015	5-16 (	iame-	by-Ga	ıme Sta	tistic	CS							
		Min	FG-A	Pct	3FG-A	Pct	FT-A	Pct	O-D-Tot	Avg	PF	FO	A	TO	Blk	Stl	Pts	Avg
N 13	USC UPSTATE	22	6-10	.600	4-7	.571	0-0	.000	0-4-4	4.0	2	0	3	1	0	0	16	16.0
N 16	SE LOUISIANA	26	5-10	.500	2-5	.400	2-3	.667	2-2-4	4.0	3	0	5	2	1	3	14	15.0
N 19	TAMU-CORPUS CHRISTI	25	2-7	.286	2-4	.500	0-0	.000	0-3-3	3.7	2	0	3	3	0	1	6	12.0
N 21	UNC ASHEVILLE	24	4-6	.667	0-1	.000	0-0	.000	1-3-4	3.8	1	0	2	0	0	2	8	11.0
N 25	vs. Texas	18	3-5	.600	2-2	1.000	4-4	1.000	0-2-2	3.4	2	0	1	0	0	0	12	11.2
N 26	vs. Gonzaga	11	0-4	.000	0-1	.000	0-0	.000	1-1-2	3.2	0	0	2	1	0	1	0	9.3
N 27	vs. Syracuse	17	3-6	.500	1-2	.500	1-2	.500	2-0-2	3.0	1	0	0	1	0	0	8	9.1
D 2	FGCU	20	3-8	.375	0-3	.000	1-1	1.000	0-4-4	3.1	1	0	1	0	0	2	7	8.9
D 5	at Arizona State	14	0-3	.000	0-1	.000	1-4	.250	0-0-0	2.8	1	0	0	2	0	0	1	8.0
D 12	KANSAS STATE	23	3-5	.600	1-2	.500	2-2	1.000	0-1-1	2.6	0	0	2	1	0	2	9	8.1
D 19	BAYLOR	15	1-7	.143	0-1	.000	3-4	.750	1-3-4	2.7	1	0	2	1	0	0	5	7.8
D 29	CAL POLY	19	3-5	.600	1-3	.333	2-2	1.000	0-2-2	2.7	1	0	3	0	0	1	9	7.9
J 2	ARKANSAS	16	3-5	.600	2-4	.500	2-2	1.000	0-0-0	2.5	3	0	1	0	0	0	10	8.1
<u>J</u> 6	at Mississippi St	25	3-12	.250	1-7	.143	3-4	.750	1-3-4	2.6	2	0	2	0	0	2	10	8.2
<u>J</u> 9	at Tennessee	15	1-3	.333	1-2	.500	0-0	.000	0-0-0	2.4	0	0	1	3	0	0	3	7.9
J 12	FLORIDA	13	0-5	.000	0-3	.000	0-0	.000	1-0-1	2.3	0	0	1	0	0	1	0	7.4
J 16	at Georgia	23	1-4	.250	0-2	.000	0-1	.000	0-5-5	2.5	1	0	4	0	0	5	2	7.1
J 19	LSU	21	5-8	.625	3-5	.600	0-0	.000	0-1-1	2.4	1	0	0	1	0	2	13	7.4
J 23	MISSOURI	19	2-7	.286	1-5	.200	0-3	.000	0-2-2	2.4	2	0	0	1	1	0	5	7.3
<u>J</u> 27	at Arkansas	24	1-2	.500	1-1	1.000	0-0	.000	0-5-5	2.5	3	0	1	3	0	0	3	7.1
J 30	IOWA STATE	12	0-3	.000	0-1	.000	0-0	.000	0-0-0	2.4	0	0	0	0	0	0	0	6.7
F 4	at Vanderbilt	22	3-6	.500	1-3	.333	1-1	1.000	0-1-1	2.3	1	0	3	0	1	0	8	6.8
F 6	SOUTH CAROLINA	13	2-5	.400	1-2	.500	0-0	.000	1-0-1	2.3	0	0	0	0	0	0	5	6.7
F 10	at Alabama	13	1-2	.500	0-1	.000	2-3	.667	0-0-0	2.2	2	0	0	1	0	0	4	6.6
F 13	at LSU	23	5-6	.833	1-2	.500	0-1	.000	1-0-1	2.1	4	0	1	0	0	0	11	6.8
F 16	OLE MISS	16	2-6	.333	0-3	.000	3-3	1.000	0-3-3	2.2	2	0	1	0	0	0	7	6.8
F 20	KENTUCKY																	
F 24	MISSISSIPPI ST																	
F 27	at Missouri																	
M 1	at Auburn																	
M 5	VANDERBILT																	
TOTA	LS (26 gp / 0 gs)	489	62-150	.413	25-73	.342	27-40	.675	11-45-56	2.2	36	0	39	21	3	22	176	6.8

						Cá	areer	Statis	tics •	All Gan	ies								
	GP-GS	Min	Avg	FG-A	Pct	3FG-A	Pct	FT-A	Pct	O-D-Tot	Avg	PF	FO	A	TO	Blk	Stl	Pts	Avg
2015-16	26-0	489	18.8	62-150	.413	25-73	.342	27-40	.675	11-45-56	2.2	36	0	39	21	3	22	176	6.8
TOTAL	26-0	489	18.8	62-150	.413	25-73	.342	27-40	.675	11-45-56	2.2	36	0	39	21	3	22	176	6.8

					Ca	reer S	tatist	ics • C	onfer	ence Ga	ames	Onl	у						
	GP-GS	Min	Avg	FG-A	Pct	3FG-A	Pct	FT-A	Pct	O-D-Tot	Avg	PF	FO	A	TO	Blk	Stl	Pts	Avg
2015-16	13-0	243	18.7	29-71	.408	12-40	.300	11-18	.611	4-20-24	1.8	21	0	15	9	2	10	81	6.2
TOTAL	13-0	243	187	29.71	408	12-40	300	11-18	611	4-20-24	1.8	21		15	9	2	10	81	62

### **Season Notes**

Made 4-of-7 three-pointers in his A&M debut against USC Upstate, finished with 16 points in 22 minutes of action ... scored in double figures (14) for the second straight game, also added five assists against Southeastern Louisiana to tie for game high with teammates Tonny Trocha-Morelos and Alex Caruso ... reached double figures for the third time in opening game of the Battle for Atlantis, helping the Aggies defeat Texas with 12 points, two rebounds and an assist ... matched career-high with four rebounds against FGCU, logging at least 20 minutes of floor time for the fifth time this season  $\dots$  surpassed the 20 minute mark for the sixth time in win against Kansas State, scoring nine points, dishing out two assists and making two steals ... finished with double-digit points for the fourth time this season in A&M's SEC opener against Arkansas, drained a pair of threepointers and a pair of free-throws agaisnt the Hogs ... scored in double figures for second straight game at Mississippi State, finishing with 10 points and matching season-high four rebounds ... provided a spark off the bench in A&M's win over LSU, scored 13 points on 5-of-8 shooting including a 3-for-5 night from three-point range ... matched career-high five rebounds at Arkansas ... tallied 11 points in 23 minutes of action at LSU.

### **Personal**

Admon Gilder was born in Dallas, Texas, on Nov. 14, 1995, to parents Admon Gilder Sr. and Paula Gilder ... Has a brother, Y'kendrick, and a sister, Teamber ... majoring in business administration ... in his spare time enjoys watching movies.



## **TONNY TROCHA-MORELOS**

TONY
TRO-SHA MOR-AY-LOS

10

Position	Centei
Height	6-10
Weight	229 lbs
Class (Exp)	Sophomore (1L)
Hometown	Cartagena, Colombia
High School	Mayor Jose Celestino Mutis
Major	University Studies Business

		Season Highs			Career Highs
PTS	15	vs A&M-CC (11/19/15)	PTS	15	vs A&M-CC (11/19/15)
RBS	10	vs Arkansas (1/2/16)	RBS	10	vs Arkansas (1/2/16)
AST	5	vs SE Louisiana (11/16/15)	AST	5	vs SE Louisiana (11/16/15)
STL	2	vs Kansas State (12/12/15) & at Georgia (1/16/16)	STL	2	three times, last at Georgia (1/16/16)
BLK	2	five times, last at Vanderbilt (2/5/16)	BLK	2	eight times, last at Vanderbilt (2/5/16)
3РМ	4	vs Gonzaga (11/26/15)	3РМ	4	vs Gonzaga (11/26/15)
MIN	25	FGCU (12/2/15)	MIN	25	FGCU (12/2/15)

Min   Fig.   Pet   SFG.   Pet
N 16 SE LOUISIANA * 17
N 19 TAMU-CORPUS CHRISTI
N 21 UNC ASHEVILLE * 22
N 25 vs. Texas
N26         vs. Gonzaga         22         56         .833         4-4         1.000         0-0         .000         0-3-3         4.3         2         0         0         1         2         1         14         11           N 27         vs. Syracuse         24         3-11         .273         0-1         .000         0-0         .000         6-2-8         4.9         4         0         2         1         0         0         6         11           D 2         FGCU         25         4-7         .571         1-2         .500         0-5         .000         4-2-6         5.0         2         0         0         1         0         0         9         10           D 5         at Arizona State         19         0-4         .000         0-1         .000         0-0         .000         2-46         5.1         4         0         1         1         0         1         0         9         10           B 7         KANSAS STATE         23         2-5         .400         0-1         .000         0-1         .000         0-2-2         4.8         1         0         3         3         2         2
N26 vs. Gorzága 22 5-6 833 4-4 1.000 0-0 .000 0-3-3 4.3 2 0 0 0 1 2 1 1 4 11 1
D2       FGCU       25       4-7       .571       1-2       .500       0-5       .000       4-2-6       5.0       2       0       0       1       0       0       9       1         D5       at Arizona State       19       0-4       .000       0-1       .000       0-0       .000       2-4-6       5.1       4       0       1       1       0       1       0       9       1         D12       KANSAS STATE       23       2-5       .400       0-1       .000       0-1       .000       0-2-2       4.8       1       0       3       3       2       2       4       9         D19       BAYLOR       14       2-4       .500       0-1       .000       0-3       .000       2-2-4       4.7       0       0       0       1       2       0       4       8
D5 at Arizona State 19 0-4 .000 0-1 .000 0-0 .000 0-2-4-6 5.0 2 0 0 1 0 1 0 0 9 10 0 0 0 0 0 0 0 0 0 0
D12 KANSAS STATE ' 23 2-5 .400 0-1 .000 0-1 .000 0-2-2 4.8 1 0 3 3 2 2 2 4 9 D19 BAYLOR 14 2-4 .500 0-1 .000 0-3 .000 2-2-4 4.7 0 0 0 0 1 2 0 4 8
D 19 BAYLOR 14 2-4 .500 0-1 .000 0-3 .000 2-2-4 4.7 0 0 0 1 2 0 4 8
D 29 CAL POLY 17 1-3 .333 1-2 .500 1-2 .500 0-6-6 4.8 2 0 2 0 0 0 4 8
J2 ARKANSAS 22 5-11 .455 0-1 .000 0-0 .000 5-5-10 5.2 2 0 1 0 1 0 10 8
J 6 at Mississippi St 16 3-9 .333 0-0 .000 1-2 .500 0-1-1 4.9 0 0 0 2 0 0 7 8
J 9 at Tennessee 13 2-7 .286 1-3 .333 0-0 .000 1-2-3 4.8 1 0 0 0 1 0 5 8
<u>J12 FLORIDA 11 0-1 .000 0-1 .000 0-0 .000 2-1-3 4.7 1 0 0 0 2 0 0 7.</u>
J 16 at Georgia 18 4-8 .500 1-3 .333 0-0 .000 1-2-3 4.6 2 0 2 0 0 2 9 7.
J 19 LSU 8 1-5 .200 0-3 .000 0-0 .000 0-1-1 4.4 0 0 1 0 0 0 2 7.
<u>J23 MISSOURI 23 3-6 .500 0-0 .000 0-2 .000 4-3-7 4.5 2 0 0 0 1 1 6 7.</u>
J27 at Arkansas 15 0-1 .000 0-0 .000 1-2 .500 0-2-2 4.4 2 0 0 0 0 1 1 6
130 IOWA STATE 18 3-5 .600 2-3 .667 0-0 .000 2-3-5 4.4 1 0 1 0 1 0 8 7.
F4 at Vanderbilt 18 4-9 .444 2-4 .500 3-4 .750 1-3-4 4.4 3 0 0 0 2 1 13 7.
F6 SOUTH CAROLINA 14 1-2 .500 0-1 .000 0-0 .000 0-1-1 4.3 3 0 0 1 1 0 2 7
F10 at Alabama 16 2-5 .400 2-4 .500 0-0 .000 0-2-2 4.2 4 0 0 0 0 0 6 7
F13 at LSU * 18 1-5 .200 1-4 .250 0-0 .000 0-4-4 4.2 2 0 0 0 0 0 3 6
F16 OLEMISS 14 2-4 .500 0-1 .000 2-2 1.000 1-1-2 4.1 0 0 1 0 1 0 6 6
F 20 KENTUCKY
F 24 MISSISSIPPI ST
F 27 at Missouri
M 1 at Auburn
M 5 VANDERBILT

	Career Statistics • All Games																		
	GP-GS Min Avg FG-A Pct 3FG-A Pct FT-A Pct O-D-Tot Avg PF FO A TO Blk Stl Pts Av															Avg			
2014-15	29-1	297	10.2	18-64	.281	0-5	.000	7-19	.368	23-34-57	2.0	33	0	5	11	12	6	43	1.5
2015-16	1015-16 26-11 466 17.9 70-151 .464 22-50 .440 14-33 .424 40-66-106 4.1 52 0 26 18 19 10 176 6.8																		
ΤΠΤΔΙ																			


					Ca	reer S	tatist	ics • C	onfer	ence Ga	ımes	Onl	у						
	GP-GS	Min	Avg	FG-A	Pct	3FG-A	Pct	FT-A	Pct	O-D-Tot	Avg	PF	FO	A	TO	Blk	Stl	Pts	Avg
2014-15	17-0	169	9.9	11-32	.344	0-1	.000	5-12	.417	15-19-34	2.0	23	0	3	7	5	3	27	1.6
2015-16	13-1	206	15.8	28-73	.384	7-25	.280	7-12	.583	15-28-43	3.3	22	0	5	3	9	5	70	5.4
TOTAL	20.1	275	12 E	20.105	271	7.26	260	12.24	Enn	20-47-77	26	45	_		10	1/		07	- 2 2

### **Season Notes**

Set then career-high of 12 points to open season against USC Upstate, made 6-of-9 attempts from the field ... matched career high (12) against Southeastern Louisiana, including making his first career threepointer ... tied for game high five assists against the Lions with teammates Admon Gilder and Alex Caruso ... scored a person-best 15 points, including a trio of 3-point baskets, during a win over A&M-CC (11/19) ... narrowly missed his first career double-double vs. UNC Asheville (11/21), scoring 12 points with nine rebounds ... made career-high four three-pointers against Gonzaga, helping the Aggies defeat the then-No. 10 Bulldogs in game two of the Battle for Atlantis tournament, finshed with 14 points, three rebounds and a pair of blocks ... paced the Aggies with eight rebounds in championship game in the Bahamas, added six points and a pair of assists against the Orange ... started ninth straight game against FGCU, logging a career-high 25 minutes of action, finished with 9 points and 6 rebounds against the Eagles ... made 10th straight start in win against Kansas State, finishing with four points, three assists, two steals and two blocks in win over Wildcats ... tallied first career double-double in SEC opening win over Arkansas, finished with 10 points and 10 rebounds against the Hogs to go along with an assist and a block ... made pair of clutch three-point baskets late in the second half to help secure the win against No. 14 Iowa State, finished with eight points and five rebounds in 18 minutes of action against Cyclones ... scored a team-high 13 points at Vanderbilt (2/4), going 4-of-9 from the field with a career-high tying two blocks.

### **Personal**

Tonny Trocha-Morelos is the son of Mariano Trocha and Betty Morelos ... born June 21, 1994, in Cartagena, Colombia ... has three brothers - Mariano, Sergio and Charles ... majoring in university studies business with hopes of one day being a CPA ... in his spare time enjoys listening to music, watching Netflix, playing video games, listening to music, Skyping with family and spending time with friends.



TOTALS (26 gp / 26 gs)

## ANTHONY COLLINS

Position Guard
Height 6-1
Weight 175 lbs.
Class (Exp) Senior (TR)
Hometown Houston, Texas
High School Westbury Christian School
Major M.S. in Sport Management

		Season Highs			Career Highs (at A&M)
PTS	15	vs Texas (11/25/15)	PTS	15	vs Texas (11/25/15)
RBS	6	vs Ole Miss (2/16/16)	RBS	5	vs Texas (11/25/15)
AST	9	vs FGCU (12/2/15) & at Tennessee (1/9/16)	AST	9	vs FGCU (12/2/15) & at Tennessee (1/9/16)
STL	3	vs FGCU (12/2/15)	STL	3	vs FGCU (12/2/15)
BLK	1	vs Ole Miss (2/16/16)	BLK	1	vs Ole Miss (2/16/16)
3РМ	3	vs Cal Poly (12/29)	3PM	3	vs Cal Poly (12/29)
MIN	34	vs Texas (11/25/15) & LSU (1/19/16)	MIN	34	vs Texas (11/25/15) & LSU (1/19/16)

						2015	-160	iame-	by-Ga	me Sta	tistic	CS							
		м	lin	FG-A	Pct	3FG-A	Pct	FT-A	Pct	O-D-Tot	Avg	PF	FO	Α	TO	Blk	Stl	Pts	Avg
N 13	USC UPSTATE	* 2	24	0-1	.000	0-0	.000	0-0	.000	0-2-2	2.0	2	0	8	3	0	1	0	0.0
N 16	SE LOUISIANA	* 2	23	3-7	.429	2-2	1.000	0-0	.000	0-0-0	1.0	2	0	4	2	0	2	8	4.0
N 19	TAMU-CORPUS CHRISTI	* 2	25	2-3	.667	1-2	.500	2-2	1.000	0-1-1	1.0	1	0	4	1	0	2	7	5.0
N 21	UNC ASHEVILLE	* 2	24	2-6	.333	1-2	.500	0-0	.000	1-1-2	1.3	0	0	2	2	0	1	5	5.0
N 25	vs. Texas	* 3	34	3-4	.750	2-3	.667	7-7	1.000	2-3-5	2.0	2	0	6	5	0	0	15	7.0
N 26	vs. Gonzaga	* 3	32	1-6	.167	0-1	.000	0-0	.000	0-1-1	1.8	1	0	3	1	0	0	2	6.2
N 27	vs. Syracuse	* 2	24	1-1	1.000	0-0	.000	0-0	.000	0-0-0	1.6	2	0	5	0	0	0	2	5.6
D 2	FGCU	* 3	32	1-3	.333	0-1	.000	2-2	1.000	0-2-2	1.6	2	0	9	2	0	3	4	5.4
D 5	at Arizona State	* 3	32	0-5	.000	0-1	.000	2-2	1.000	0-2-2	1.7	3	0	2	1	0	1	2	5.0
D 12	KANSAS STATE	* 1	Ι4	1-1	1.000	1-1	1.000	2-2	1.000	0-0-0	1.5	4	0	0	0	0	0	5	5.0
D 19	BAYLOR	* 3	32	2-6	.333	2-4	.500	2-2	1.000	1-2-3	1.6	3	0	7	2	0	2	8	5.3
D 29	CAL POLY	* 2	26	4-8	.500	3-5	.600	0-0	.000	0-1-1	1.6	0	0	3	1	0	1	11	5.8
J 2	ARKANSAS	* 2	29	2-4	.500	0-1	.000	0-0	.000	0-2-2	1.6	0	0	8	1	0	2	4	5.6
<u>J 6</u>	at Mississippi St	* 3	30	2-3	.667	2-3	.667	1-1	1.000	1-0-1	1.6	2	0	4	2	0	2	7	5.7
J 9	at Tennessee	* 2	26	1-1	1.000	1-1	1.000	2-2	1.000	1-2-3	1.7	4	0	9	0	0	1	5	5.7
J 12	FLORIDA	* 3	30	0-1	.000	0-1	.000	4-4	1.000	0-1-1	1.6	1	0	3	0	0	1	4	5.6
<u>J 16</u>	at Georgia	* 2	23	3-3	1.000	1-1	1.000	2-2	1.000	0-2-2	1.6	1	0	4	2	0	0	9	5.8
J 19	LSU	* 3	34	0-2	.000	0-2	.000	0-0	.000	0-0-0	1.6	2	0	6	1	0	1	0	5.4
J 23	MISSOURI	* 2	22	0-0	.000	0-0	.000	0-0	.000	0-1-1	1.5	1	0	3	2	0	1	0	5.2
<u>J 27</u>	at Arkansas	* 3	32	1-4	.250	0-1	.000	0-0	.000	0-1-1	1.5	1	0	1	3	0	0	2	5.0
J 30	IOWA STATE	* 3	30	0-2	.000	0-1	.000	1-3	.333	0-1-1	1.5	1	0	5	2	0	0	1	4.8
F 4	at Vanderbilt	* 1	19	1-2	.500	0-0	.000	0-0	.000	0-0-0	1.4	2	0	1	2	0	0	2	4.7
F 6	SOUTH CAROLINA	* 2	29	3-10	.300	2-5	.400	1-1	1.000	0-0-0	1.3	3	0	7	1	0	0	9	4.9
F 10	at Alabama	* 3	30	3-8	.375	3-5	.600	2-4	.500	0-1-1	1.3	2	0	5	1	0	1	11	5.1
F 13	at LSU	*	5	0-0	.000	0-0	.000	0-0	.000	0-1-1	1.3	2	0	1	2	0	0	0	4.9
F 16	OLE MISS	* 3	33	4-7	.571	0-1	.000	2-3	.667	0-6-6	1.5	3	0	8	3	1	2	10	5.1
F 20	KENTUCKY																		
F 24	MISSISSIPPI ST																		
F 27	at Missouri																		
М 1	at Auburn																		
М 5	VANDERBILT																		

						A&M	Care	er Sta	tistic	s•All G	iame	S							
	GP-GS	Min	Avg	FG-A	Pct	3FG-A	Pct	FT-A	Pct	O-D-Tot	Avg	PF	FO	A	TO	Blk	Stl	Pts	Avg
2015-16	26-26	694	26.7	40-98	.408	21-44	.477	32-37	.865	6-33-39	1.5	47	0	118	42	1	24	133	5.1
TOTAL	26-26	694	26.7	40.98	408	21-44	477	32-37	865	6-33-39	15	47	0	118	42	1	24	133	5.1

					A&M	Caree	r Stat	tistics	• Con	ference	Gan	nes C	nly						
	GP-GS	Min	Avg	FG-A	Pct	3FG-A	Pct	FT-A	Pct	O-D-Tot	Avg	PF	FO	Α	TO	Blk	Stl	Pts	Avg
2015-16	13-13	342	26.3	20-45	.444	9-21	.429	14-17	.824	2-17-19	1.5	24	0	60	20	1	11	63	4.8
TOTAL	13-13	342	26.3	20-45	444	9-21	.429	14-17	.824	2-17-19	1.5	24	0	60	20	1	11	63	4.8

### **Season Notes**

Finished with a game-high eight assists in debut for the Aggies against USC Upstate ... scored eight points against Southeastern Louisiana, including a perfect 2-for-2 mark from beyond the three-point arc ... set new A&M career-high with 15 points in Battle for Atlantis opening round victory over Texas, was a perfect 7-for-7 from the free-throw line and dished out a game-high six assists ... matched Alex Caruso's five assists to lead the Aggies in Batlle for Atlantis championship game against Syracuse ... remained perfect from the charity stripe on the year with a 2-for-2 effort against FGCU, set a season-high 9 assists against the Eagles, the most by an Aggie this season ... finished two assists shy of season-high in win over Baylor, scoring eight points and collecting two steals in 32 minutes of action against Bears ... Scored 11 points, making a trio of 3-point baskets against Cal Poly (12/29) ... finished with game-high eight assists in Texas A&M's SEC-opening win over Arkansas, scored four points and made two steals in Aggies win over the Hogs ... made two clutch threepoint baskets in A&M's road win against Mississippi State, including a four-point play to help the Aggies overcome a nine-point first half deficit to lead by three at half ... matched season-high nine assists in road win against Tennessee against no turnovers, made a pair of clutch free-throws in final minutes to help cap the Aggies 13 point come from behind win ... made four-of-four free-throws in final 22 seconds to clinch three-point win over Florida ... matched SEC-play high 9 points against South Carolina, making 2-of-5 three-point shots ... limited to just five minutes of action due to illness at LSU ... scored in double-figures (10) for the fourth time this season, helping A&M defeat Ole Miss. Added season-high six rebounds against the Rebels.

#### Personal

Born July 3, 1992, to parents Eltonic Collins and Cassandra Durisseau ... played AAU ball for Houston Hoops ... Brother, J.D., played ball at West Virginia (2002-06) ... graduated from South Florida with a degree in interdisciplinary social sciences ... pursing his master's degree in sports management at Texas A&M



## JALEN JONES



Position	Guard/Forward
Height	6-7
Weight	220 lbs.
Class (Exp)	Senior (1L)
Hometown	Dallas, Texas
High School	Kimball HS
Previous School	SMU
Major	Sports Management

		Season Highs			Career Highs (at A&M)
PTS	28	vs Arkansas (1/2/16)	PTS	28	vs Arkansas (1/2/16)
RBS	14	vs Iowa State (1/30/16)	RBS	14	vs Iowa State (1/30/16)
AST	2	three times, last at Arkansas (1/27/16)	AST	3	vs Vanderbilt (1/31/15)
STL	2	vs Arkansas (1/2/16) & at Tennessee (1/9/16)	STL	3	four times, last vs LSU (2/17/15)
BLK	2	vs Cal Poly (12/29/15)	BLK	2	six times, last vs Cal Poly (12/29/15)
3PM	4	vs Arkansas (1/2/16)	3PM	4	vs Youngstown State (12/13/14) & Arkansas (1/2/16)
MIN	33	vs Iowa State (1/30/16)	MIN	37	vs Alabama (3/7/15)

2015-16 Game-by-Game Statistics

		Mir	r FG-A	Pct	3FG-A	Pct	FT-A	Pct	O-D-Tot	Δvø	PF	FO	А	то	Blk	Stl	Pts	Avg
N 13	USC UPSTATE					. ••		ID NOT PLA								•		
N 16	SE LOUISIANA						- D	ID NOT PLA	Y									
N 19	TAMU-CORPUS CHRISTI						D	ID NOT PLA	Y									
N 21	UNC ASHEVILLE						D	IID NOT PLA	Y									
N 25	vs. Texas	21	2-8	.250	0-3	.000	5-6	.833	0-6-6	6.0	4	0	1	0	0	0	9	9.0
N 26	vs. Gonzaga	21	2-10	.200	0-2	.000	2-2	1.000	1-3-4	5.0	1	0	1	0	0	0	6	7.5
N 27	vs. Syracuse	26	10-17	.588	1-1	1.000	2-4	.500	3-3-6	5.3	5	1	0	2	0	0	23	12.7
D 2	FGCU *	31	8-14	.571	1-2	.500	5-6	.833	1-6-7	5.8	3	0	0	2	0	1	22	15.0
D 5	at Arizona State *	29	2-10	.200	0-2	.000	2-4	.500	1-6-7	6.0	4	0	1	2	0	0	6	13.2
D 12	KANSAS STATE	30	8-15	.533	2-2	1.000	7-8	.875	3-6-9	6.5	3	0	0	0	0	0	25	15.2
D 19	BAYLOR *	26	8-15	.533	1-3	.333	0-0	.000	1-5-6	6.4	1	0	2	1	1	1	17	15.4
D 29	CAL POLY *	23	3-8	.375	1-2	.500	4-6	.667	4-2-6	6.4	2	0	2	2	2	1	11	14.9
J 2	ARKANSAS *	26	9-13	.692	4-6	.667	6-7	.857	0-7-7	6.4	2	0	0	1	0	2	28	16.3
J 6	at Mississippi St *	32	3-13	.231	0-2	.000	5-6	.833	3-5-8	6.6	3	0	0	2	0	1	11	15.8
J 9	at Tennessee *	29	10-15	.667	0-0	.000	7-7	1.000	2-5-7	6.6	4	0	1	2	1	2	27	16.8
J 12	FLORIDA *	32	8-13	.615	3-4	.750	7-11	.636	3-3-6	6.6	3	0	0	1	1	0	26	17.6
J 16	at Georgia *	26	4-13	.308	1-3	.333	3-6	.500	4-8-12	7.0	2	0	1	0	1	1	12	17.2
J 19	LSU *	27	9-14	.643	1-4	.250	1-3	.333	0-6-6	6.9	3	0	0	3	1	1	20	17.4
J 23	MISSOURI *	27	5-14	.357	1-4	.250	9-11	.818	2-3-5	6.8	4	0	1	0	0	1	20	17.5
J 27	at Arkansas *	28	2-7	.286	0-2	.000	6-6	1.000	2-8-10	7.0	5	1	2	5	1	0	10	17.1
J 30	IOWA STATE *	33	5-19	.263	0-5	.000	3-4	.750	2-12-14	7.4	4	0	1	0	0	0	13	16.8
F 4	at Vanderbilt *	22	1-13	.077	1-3	.333	1-2	.500	2-4-6	7.3	1	0	1	1	0	2	4	16.1
F 6	SOUTH CAROLINA *	23	4-7	.571	2-4	.500	4-7	.571	0-5-5	7.2	5	1	0	4	0	0	14	16.0
F 10	at Alabama *	35	6-13	.462	2-3	.667	7-8	.875	3-4-7	7.2	3	0	0	0	1	1	21	16.3
F 13	at LSU	27	4-9	.444	2-5	.400	2-2	1.000	0-1-1	6.9	3	0	0	2	0	0	12	16.0
F 16	OLE MISS *	22	3-11	.273	0-3	.000	0-0	.000	1-8-9	7.0	4	0	0	1	0	0	6	15.6
F 20	KENTUCKY																	
F 24	MISSISSIPPI ST																	
F 27	at Missouri																	
М 1	at Auburn																	

						A&M	l Car	eer Sta	tisti	cs • All G	ame	S							
	GP-GS	Min	Avg	FG-A	Pct	3FG-A	Pct	FT-A	Pct	O-D-Tot	Avg	PF	FO	A	TO	Blk	Stl	Pts	Avg
2014-15	31-31	892	28.8	148-329	.450	12-40	.300	118-162	.728	59-147-206	6.6	79	1	25	45	17	30	426	13.7
2015-16	22-17	596	27.1	116-271	.428	23-65	.354	88-116	.759	38-116-154	7.0	69	3	14	31	9	14	343	15.6
TOTAL	53-48	1488	28.1	264-600	.440	35-105	.333	206-278	.741	97-263-360	6.8	148	4	39	76	26	44	769	14.5

596 116-271 .428 23-65 .354 88-116 .759 38-116-154 7.0

					A&M	Caree	r Sta	tistics	Cor	nference	Gan	ies C	Inly						
	GP-GS	Min	Avg	FG-A	Pct	3FG-A	Pct	FT-A	Pct	O-D-Tot	Avg	PF	FO	Α	TO	Blk	Stl	Pts	Avg
2014-15	16-16	490	30.6	74-178	.416	3-19	.158	70-90	.778	32-82-114	7.1	41	0	13	26	8	16	221	13.8
2015-16	13-12	356	27.4	68-155	.439	17-43	.395	58-76	.763	22-67-89	6.8	42	2	6	22	6	11	211	16.2
TOTAL	29-28	846	29.2	142-333	.426	20-62	.323	128-166	.771	54-149-203	7.0	83	2	19	48	14	27	432	14.9

### **Season Notes**

Sat out first four games due to NCAA penalties ... made his presence known in his return to the court against Texas in game one at the Battle for Atlantis, scoring nine points and six rebounds ... scored 23 points in Battle for Atlantis championship game against Syracuse. Was 10-for-17 from the floor, marking the first time an Aggie made 10 FGs in a game since he did in NIT first round match-up against Montana (3/7/15), named to Battle for Atlantis All-Tournament Team ... exploded for 19 points in first half against FGCU, in his first start of the year, most points in the first-half by an Aggie since Elston Turner scored 22 in 1st half against Ole Miss (2/13/13), finished with 22 points and 7 rebounds against the Eagles ... scored 20 points for the third time this season, coming off bench in win over Kansas State. Narrowly missed double-double against Wildcats finishing with 25 points and nine rebounds ... scored in double figures for fourth time this season in 19 point win over then-16th-ranked Baylor ... named SEC Player of the Week (1/4/16) after scoring career-high 28 points against Arkansas, made season-high four three-pointers and six freethrows against the Hogs ... scored in double-figures for the fifth straight game helping the Aggies win at Mississippi State, played a season-high 32 minutes ... scored 27 in come-from-behind win at Tennessee, eclipsed the 20 point mark for the fifth time this season. Was perfect 7-for-7 from the free-throw line to go along with seven rebounds, two steals and a block against Vols ... named Naismith Trophy National Player of the week following road wins over Tennessee and Mississippi State ... stayed hot in conference play scoring 26 points against Florida ... tallied third double-double in the maroon and white, finishing with 12 points and 12 rebounds at Georgia ... named SEC Player of the Week for second time this season after A&M's wins over Florida and Georgia ... scored 20 points in A&M's wins over LSU & Missouri, was his seventh & eighth games this season with 20 or more points ... recorded his second double-double of the season at Arkansas, finishing with 10 points and 10 rebounds in 28 minutes of action ... finished with third double-double, second straight, in win over Iowa State. Scored 13 points to go along with careerhigh 14 rebounds against Cyclones ... contributed 21 points in loss at Alabama.


### Personal

Jalen Jones is the son of Reginald and Yolanda Jones ... father played basketball at Prairie View A&M ... mother played volleyball and ran track as a prep athlete ... majoring in university studies leadership ... enjoys hanging out during his free time.

M 5 VANDERBILT

TOTALS (22 gp / 17 gs)

14 31



## **JUAN APARICIO**

AHH-PA-RE-ZIO

13

Position	Guard
Height	6-4
Weight	194 lbs.
	Senior (1L)
Hometown	Bogotá, Colombia
High School	Second Baptist HS [Houston]
Major	Mechanical Engineering

		Season Highs			Career Highs
PTS	3	at Georgia (1/16/16)	PTS	3	at Georgia (1/16/16)
RBS	_	_	RBS	1	vs Northwestern State (11/14/14)
AST	1	at Georgia (1/16/16)	AST	1	at Georgia (1/16/16)
STL	_	_	STL	_	-
BLK	1	vs A&M-Corpus Christi (11/19/15)	BLK	1	vs Northwestern State (11/14/14) & A&M-CC (11/19/15)
3PM	1	at Georgia (1/16/16)	3РМ	1	at Georgia (1/16/16)
MIN	3	four times, last at Georgia (1/16/16)	MIN	3	four times, last at Georgia (1/16/16)

					2015	-160	iame-	by-Ga	ame Sta	tistic	cs							
		Min	FG-A	Pct	3FG-A	Pct	FT-A	Pct	O-D-Tot	Avg	PF	FO	Α	TO	Blk	Stl	Pts	Avg
N 13	USC UPSTATE	3	0-0	.000	0-0	.000	0-0	.000	0-0-0	0.0	3	0	0	0	0	0	0	0.0
N 16	SE LOUISIANA	3	0-1	.000	0-0	.000	0-0	.000	0-0-0	0.0	0	0	0	0	0	0	0	0.0
N 19	TAMU-CORPUS CHRISTI	2	0-0	.000	0-0	.000	0-2	.000	0-0-0	0.0	0	0	0	0	1	0	0	0.0
N 21	UNC ASHEVILLE	3	1-2	.500	0-1	.000	0-0	.000	0-0-0	0.0	0	0	0	0	0	0	2	0.5
N 25	vs. Texas						D	ID NOT PL	4Y									
N 26	vs. Gonzaga						D	ID NOT PL	4Y									
N 27	vs. Syracuse						D	ID NOT PL	4Y									
D 2	FGCU						D	ID NOT PL	4Y									
D 5	at Arizona State						D	ID NOT PL	4Y									
D 12	KANSAS STATE						D	ID NOT PL	4Y									
D 19	BAYLOR	1	0-0	.000	0-0	.000	0-0	.000	0-0-0	0.0	0	0	0	0	0	0	0	0.4
D 29	CAL POLY						D	ID NOT PL	4Y									
J 2	ARKANSAS	1	0-1	.000	0-1	.000	0-0	.000	0-0-0	0.0	0	0	0	0	0	0	0	0.3
J 6	at Mississippi St						D	ID NOT PL	4Y									
J 9	at Tennessee						D	ID NOT PL	4Y									
J 12	FLORIDA						D	ID NOT PL	4Y									
J 16	at Georgia	3	1-1	1.000	1-1	1.000	0-0	.000	0-0-0	0.0	1	0	1	0	0	0	3	0.7
J 19	LSU						D	ID NOT PL	4Y									
J 23	MISSOURI	1	0-1	.000	0-0	.000	0-0	.000	0-0-0	0.0	0	0	0	0	0	0	0	0.6
J 27	at Arkansas						D	ID NOT PL	4Y									
J 30	IOWA STATE						D	ID NOT PL	4Y									
F 4	at Vanderbilt						D	ID NOT PL	4Y									
F 6	SOUTH CAROLINA						D	ID NOT PL	4Y									
F 10	at Alabama						D	ID NOT PL	4Y									
F 13	at LSU						D	ID NOT PL	4Y									
F 16	OLE MISS	1	0-0	.000	0-0	.000	0-0	.000	0-0-0	0.0	0	0	0	0	0	0	0	0.6
F 20	KENTUCKY																	
F 24	MISSISSIPPI ST																	
F 27	at Missouri																	
M 1	at Auburn																	
M 5	VANDERBILT																	
TOTA	LS (10 gp / 0 gs)	18	2-6	.333	1-3	.333	0-2	.000	0-0-0	0.0	4	0	1	0	1	0	5	0.6

						C	areer	Statis	tics•	All Gar	nes								
	GP-GS	Min	Avg	FG-A	Pct	3FG-A	Pct	FT-A	Pct	O-D-Tot	Avg	PF	FO	Α	TO	Blk	Stl	Pts	Avg
2013-14	-	-	-	-	-	-	-	-	-	-	-	-	-	-	-	-	-	-	-
2014-15	1-0	2	2.0	0-3	.000	0-0	.000	0-0	.000	0-1-1	1.0	0	0	0	0	1	0	0	0.0
2015-16	9-0	18	2.0	2-6	.333	1-3	.333	0-2	.000	0-0-0	0.0	4	0	1	0	1	0	5	0.6
TOTAL	10-0	20	2.0	2-9	.222	1-3	.333	0-2	.000	0-1-1	0.1	4	0	1	0	2	0	5	0.5


					Ca	reer S	tatist	ics • C	onfer	ence G	ames	Onl	у						
	GP-GS	Min	Avg	FG-A	Pct	3FG-A	Pct	FT-A	Pct	O-D-Tot	Avg	PF	FO	Α	TO	Blk	Stl	Pts	Avg
2013-14	-	-	-	-	-	-	-	-	-	-	-	-	-	-	-	-	-	-	-
2014-15	-	-	-	-	-	-	-	-	-	-	-	-	-	-	-	-	-	-	-
2015-16	4-0	6	1.5	1-3	.333	1-2	.500	0-0	.000	0-0-0	0.0	1	0	1	0	0	0	3	0.8
TOTAL	4-0	6	1.5	1-3	.333	1-2	.500	0-0	.000	0-0-0	0.0	1	0	1	0	0	0	3	0.8

### **Season Notes**

Played a career-high three minutes in season opener against USC Upstate ... matched career-high in minutes (3) against SE Louisiana ... played in first-career conference game against Arkansas ... set or matched career-highs of points, assists, three-point field goals and minutes at Georgia.

### **Personal**

Juan Aparicio was born Jan. 21, 1994, in Bogota, Colombia, to parents Alvaro Aparicio and Nancy Ruiz ... has a brother, Santiago Aparicio ... majoring in mechanical engineering ... enjoys playing guitar, watching movies and reading in his spare time.



## ALEX CARUSO



Position	Guard
Height	6-5
Weight	186 lbs
Class (Exp)	Senior (3L)
Hometown	College Station, Texas
High School	A&M Consolidated HS
Major	Sports Management

		Season Highs			Career Highs
PTS	16	South Carolina (2/6/16)	PTS	28	vs Missouri (3/13/14)
RBS	7	at Mississippi State (1/6/16) & vs Florida (1/12/16)	RBS	10	vs Kentucky (1/10/15)
AST	9	vs Kansas State (12/12/15)	AST	11	vs Arkansas (1/8/14) & at Missouri (2/7/15)
STL	6	vs Kansas State (12/12/15)	STL	6	three times, most recent vs Kansas State (12/12/15)
BLK	2	vs Florida (1/12/16)	BLK	3	vs Miss Valley St. (11/11/13) & UTPA (1/4/14)
3РМ	3	at Mississippi State (1/6/16) & at Tennessee (1/9/16)	3РМ	5	vs Missouri (3/13/14)
MIN	37	at Mississippi State (1/6/16) & at Tennessee (1/9/16)	MIN	50	vs Missouri (3/13/14)

					201	5-16 (	iame-	by-Ga	ame Sta	tistic	CS							
		Mir	r FG-A	Pct	3FG-A	Pct	FT-A	Pct	O-D-Tot	Avg	PF	FO	A	TO	Blk	Stl	Pts	Avg
N 13	USC UPSTATE *	25	2-4	.500	1-1	1.000	0-0	.000	1-2-3	3.0	2	0	6	2	1	1	5	5.0
N 16	SE LOUISIANA *	19	2-3	.667	0-1	.000	0-0	.000	1-2-3	3.0	4	0	5	6	0	2	4	4.5
N 19	TAMU-CORPUS CHRISTI *	21	2-6	.333	0-2	.000	2-2	1.000	1-1-2	2.7	3	0	5	2	1	3	6	5.0
N 21	UNC ASHEVILLE *	25	3-8	.375	0-0	.000	2-2	1.000	0-3-3	2.8	2	0	3	1	0	3	8	5.8
N 25	vs. Texas	22	1-3	.333	0-2	.000	0-0	.000	0-3-3	2.8	3	0	2	1	0	0	2	5.0
N 26	vs. Gonzaga *	28	3-6	.500	0-1	.000	2-2	1.000	0-0-0	2.3	4	0	5	3	0	3	8	5.5
N 27	vs. Syracuse *	26	0-3	.000	0-3	.000	0-0	.000	0-3-3	2.4	0	0	5	5	0	3	0	4.7
D 2	FGCU *	30	3-5	.600	0-1	.000	1-1	1.000	3-1-4	2.6	4	0	0	2	0	2	7	5.0
D 5	at Arizona State *	30	6-10	.600	2-4	.500	1-2	.500	1-2-3	2.7	4	0	4	1	0	2	15	6.1
D 12	KANSAS STATE *	35	4-5	.800	2-3	.667	3-4	.750	0-3-3	2.7	3	0	9	1	0	6	13	6.8
D 19	BAYLOR *	26	2-4	.500	0-0	.000	2-2	1.000	3-0-3	2.7	2	0	8	1	0	2	6	6.7
D 29	CAL POLY *	29	3-6	.500	2-5	.400	0-0	.000	3-2-5	2.9	2	0	6	1	1	2	8	6.8
J 2	ARKANSAS *	26	4-5	.800	2-2	1.000	1-2	.500	0-3-3	2.9	3	0	3	2	0	2	11	7.2
J 6	at Mississippi St *	37	3-6	.500	3-5	.600	2-2	1.000	4-3-7	3.2	1	0	8	1	0	0	11	7.4
J 9	at Tennessee *	37	3-4	.750	3-4	.750	4-6	.667	1-4-5	3.3	3	0	7	3	0	5	13	7.8
J 12	FLORIDA *	33	2-6	.333	1-2	.500	0-2	.000	2-5-7	3.6	3	0	7	1	2	2	5	7.6
J 16	at Georgia *	28	5-6	.833	2-2	1.000	0-0	.000	0-0-0	3.4	1	0	4	1	0	0	12	7.9
J 19	LSU *	20	1-4	.250	0-2	.000	3-4	.750	1-3-4	3.4	3	0	4	5	0	3	5	7.7
J 23	MISSOURI *	27	3-7	.429	0-2	.000	0-0	.000	2-2-4	3.4	3	0	5	1	1	1	6	7.6
J 27	at Arkansas *	19	3-9	.333	0-3	.000	4-5	.800	1-2-3	3.4	4	0	5	4	0	1	10	7.8
J 30	IOWA STATE *	33	3-7	.429	0-3	.000	3-3	1.000	0-6-6	3.5	1	0	6	4	0	2	9	7.8
F 4	at Vanderbilt *	28	5-7	.714	0-2	.000	1-2	.500	0-2-2	3.5	1	0	4	0	0	4	11	8.0
F 6	SOUTH CAROLINA *	32	5-7	.714	2-2	1.000	4-5	.800	1-3-4	3.5	1	0	8	3	1	3	16	8.3
F 10	at Alabama *	30	1-2	.500	0-0	.000	0-0	.000	1-2-3	3.5	4	0	3	6	1	3	2	8.0
F 13	at LSU *	32	5-11	.455	2-4	.500	2-2	1.000	0-0-0	3.3	4	0	3	4	1	3	14	8.3
F 16	OLE MISS *	32	2-5	.400	0-0	.000	0-0	.000	2-1-3	3.3	2	0	2	2	2	1	4	8.1
F 20	KENTUCKY																	
F 24	MISSISSIPPI ST																	
F 27	at Missouri																	
M 1	at Auburn																	
M 5	VANDERBILT																	
TOTA	LS (26 gp / 26 gs)	698	74-144	.514	22-56	.393	37-48	.771	26-57-83	3.3	65	0	125	61	9	58	207	8.3

						Cá	areer	Statis	tics	All Gam	es								
	GP-GS	Min	Avg	FG-A	Pct	3FG-A	Pct	FT-A	Pct	O-D-Tot	Avg	PF	FO	A	TO	Blk	Stl	Pts	Avg
2012-13	33-17	815	24.7	62-166	.373	13-49	.265	45-75	.600	25-82-107	3.2	93	4	112	75	15	61	182	5.5
2013-14	34-33	1013	29.8	103-224	.460	24-72	.333	76-111	.685	15-107-122	3.6	91	5	170	84	28	69	306	9.0
2014-15	33-33	1038	31.5	106-229	.463	26-71	.366	63-92	.685	24-126-150	4.5	67	1	182	100	2	69	301	9.1
2015-16	26-26	730	28.1	76-149	.510	22-56	.393	37-48	.771	28-58-86	3.3	67	0	127	63	11	59	211	8.1
TOTAL	126-109	3596	28.5	347-768	.452	85-248	.343	221-326	.678	92-373-465	3.7	318	10	591	322	56	258	1000	7.9
					Ca	reer St	tatic	tirs • Cr	nnfe	rence Ga	mes	Only	v						


					<b>La</b>	icei ə	CU5	1165 6	лпС	GIICE Ga	⊞Æ	UIII	y						
	GP-GS	Min	Avg	FG-A	Pct	3FG-A	Pct	FT-A	Pct	O-D-Tot	Avg	PF	FO	A	TO	Blk	Stl	Pts	Avg
2012-13	18-10	465	25.8	36-102	.353	9-32	.281	21-37	.568	14-41-55	3.1	63	4	61	47	6	33	102	5.7
2012-13	18-17	547	30.4	48-112	.429	8-29	.276	39-59	.661	5-56-61	3.4	55	5	89	40	11	34	143	7.9
2014-15	18-18	604	33.6	62-136	.456	20-49	.408	38-53	.717	13-81-94	5.2	40	1	92	55	2	32	182	10.1
2015-16	13-13	381	29.3	42-79	.532	15-30	.500	21-30	.700	15-30-45	3.5	33	0	63	33	8	28	120	9.2
TOTAL	67-58	1997	29.8	188-429	.438	52-140	.371	119-179	.665	47-208-255	3.8	191	10	305	175	27	127	547	8.2

### **Season Notes**

Recorded a steal in the in season-opener against USC Upstate, giving him 200 steal in his career, just the third in program history to reach 200 ... scored 8 points in A&M's win over 10th-ranked Gonzaga, added five assists to match team-high with Anthony Collins, also tallied three steals against the Bulldogs, moving past former A&M standout Todd Holloway (208, 1983-87) into sole possession of second place (211) on the all-time list ... tallied five assists in Battle for Atlantis championship game against Syracuse, giving him 495 for his career and moving him past Holloway (491, 1983-87) into fifth place on A&M's all-time assists list ... scored season-high 15 points against Arizona State in 30 minutes of action, added 4 assists to bring career tally to 499 ... matched career-high six steals against Kansas State, becoming NCAA active career steals leader. Finished one assist shy of double-double against Wildcats, 13 points and nine assists, as he tallied his 500th career assist ... One of five Aggies to reach 500 assist mark ... dished out eight assists in 19-point victory over then 16th-ranked Baylor, finished with six points, three rebounds and two steals ... Notched a gamehigh six assists to go along with eight points and five rebounds against Cal Poly (12/29) ... Collected two steals against the Mustangs to tie for the most career take-aways in A&M program (228) ... set Texas A&M career steals mark with a pair of steals in win over Arkansas ... finished with 11 points against the Razorbacks, scoring in double-figures for the third time this season ... scored in double-figures for fifth time in last seven games, helping A&M come from behind to win at Tennessee, made five steals including a pair in waining moments of comeback over Vols ... filled stat sheet against Florida, finishing with seven assists, seven rebounds, five points, two blocks and two steals in 33 minutes against Gators ... moved past Acie Law IV (545, 2003-07) & Bernard King (550, 199-03) into sole possession of of 2nd place on A&M's all-time assists list ... scored season-high 16 points against South Carolina, was 5-of-7 from the floor and 2-for-2 from the three-point line ... scored four points against Ole Miss to became 35th member of Texas A&M's 1,000 point club.

### Personal

Alex Caruso is the son of Mike and Jackie Caruso ... born Feb. 28, 1994, in College Station, Texas ... grew up around the A&M program, spending many seasons as a ball boy for the Aggies ... father, Mike, played four years at Creighton and coached under Eddie Sutton and is currently an associate athletic director at Texas A&M ... has two sisters who are both Aggies, Megan, class of `14 and Emily, class of `18 ... majoring in sports management.



## **FRANK BYERS**



Position	Guard
Height	5-10
Weight	168 lbs
Class (Exp)	Freshman (HS
Hometown	Dallas, Texa
High School	South Oak Cliff HS
Major	Petroleum Engineering

		Season Highs			Career Highs
PTS	2	vs Baylor (12/19/15)	PTS	2	vs Baylor (12/19/15)
RBS	-	-	RBS	-	
AST	_	_	AST	_	
STL	1	vs SE Louisiana (11/16/15)	STL	1	vs SE Louisiana (11/16/15)
BLK	_	_	BLK	_	
3PM	_	_	3РМ		
MIN	1	four times, last vs Arkansas (1/2/16)	MIN	1	four times, last vs Arkansas (1/2/16)

					2015	-16 (	lame-	by-Ga	ıme Sta	tistic	CS							
		Min	FG-A	Pct	3FG-A	Pct	FT-A	Pct	O-D-Tot	Avg	PF	FO	A	TO	Blk	Stl	Pts	Avg
N 13	USC UPSTATE						D	ID NOT PLA	NY									
N 16	SE LOUISIANA	1	0-0	.000	0-0	.000	0-0	.000	0-0-0	0.0	0	0	0	0	0	1	0	0.0
N 19	TAMU-CORPUS CHRISTI	1	0-1	.000	0-0	.000	0-0	.000	0-0-0	0.0	1	0	0	0	0	0	0	0.0
N 21	UNC ASHEVILLE						D	ID NOT PLA	NY									
N 25	vs. Texas						D	ID NOT PLA	NY									
N 26	vs. Gonzaga						D	ID NOT PLA	NY									
N 27	vs. Syracuse						D	ID NOT PLA	NY									
D 2	FGCU						D	ID NOT PLA	NY									
D 5	at Arizona State						D	ID NOT PLA	NY									
D 12	KANSAS STATE						D	ID NOT PLA	NY									
D 19	BAYLOR	1	1-1	1.000	0-0	.000	0-1	.000	0-0-0	0.0	0	0	0	0	0	0	2	0.7
D 29	CAL POLY						D	ID NOT PLA	lΥ									
J 2	ARKANSAS	1	0-0	.000	0-0	.000	0-0	.000	0-0-0	0.0	0	0	0	0	0	0	0	0.5
<u>J</u> 6	at Mississippi St	at Mississippi St — DID NOT PLAY —																
<u>J</u> 9	at Tennessee						D	ID NOT PLA	NY									
J 12	FLORIDA						D	ID NOT PLA	NY									
J 16	at Georgia	1	0-0	.000	0-0	.000	0-0	.000	0-0-0	0.0	0	0	0	0	0	0	0	0.4
J 19	LSU						D	ID NOT PLA	NY									
J 23	MISSOURI	1	0-0	.000	0-0	.000	0-0	.000	0-0-0	0.0	0	0	0	0	0	0	0	0.3
J 27	at Arkansas						D	ID NOT PLA	NY									
J 30	IOWA STATE						D	ID NOT PLA	NY									
F 4	at Vanderbilt						D	ID NOT PLA	NY									
F 6	SOUTH CAROLINA						D	ID NOT PLA	NY									
F 10	at Alabama						D	ID NOT PLA	NY									
F 13	at LSU						D	ID NOT PLA	NY									
F 16	OLE MISS																	
F 20	KENTUCKY																	
F 24	MISSISSIPPI ST																	
F 27	at Missouri																	
M 1	at Auburn																	
M 5	VANDERBILT																	
TOTA	LS (6 gp / 0 gs)	6	1-2	.500	0-0	.000	0-1	.000	0-0-0	0.0	1	0	0	0	0	1	2	0.3

	Career Statistics • All Games																		
	GP-GS	Min	Avg	FG-A	Pct	3FG-A	Pct	FT-A	Pct	O-D-Tot	Avg	PF	FO	Α	TO	Blk	Stl	Pts	Avg
2015-16	6-0	6	1.0	1-2	.500	0-0	.000	0-1	.000	0-0-0	0.0	1	0	0	0	0	1	2	0.3
TOTAL	6-0	6	10	1.2	500	0-0	nnn	0.1	nnn	0-0-0	0.0	1	0	0	0	0	1	2	0.3

	Career Statistics • Conference Games Only																		
	GP-GS	Min	Avg	FG-A	Pct	3FG-A	Pct	FT-A	Pct	0-D-Tot	Avg	PF	FO	Α	TO	Blk	Stl	Pts	Avg
2015-16	3-0	3	1.0	0-0	.000	0-0	.000	0-0	.000	0-0-0	0.0	0	0	0	0	0	0	0	0.0
TOTAL	3-0	3	1.0	0-0	.000	0-0	.000	0-0	.000	0-0-0	0.0	0	0	0	0	0	0	0	0.0

### **Season Notes**

Made A&M debut against SE Louisiana, playing one minute and making one steal ... scored first career points in A&M's 19-point win over then 16th-ranked Baylor.

### **Personal**

Frank Byers, Jr. is the son of Frank Byers, Sr. and Stephanie King ... born Oct. 19, 1996, in Dallas, Texas ... has two brothers, Wonya and Stephan, and two sisters, Desaree and Yasmine ... in his spare times, enjoys shooting and hanging out with friends ... plans to major in petroleum engineering.



## DANUEL HOUSE

Pronunciation guide

DAN-YOU-EL



Guarc
6-7
212 lbs
Senior (1L)
Fresno, Texas
Hightower HS
University of Houstor
Recreation, Park & Tourism Science

		Season Highs			Career Highs (at A&M)
PTS	24	at Arkansas (1/27/16)	PTS	28	at Arkansas (2/24/15)
RBS	10	vs LSU (1/19/16)	RBS	10	vs LSU (1/19/16)
AST	7	vs Missouri (1/23/16)	AST	7	vs Missouri (1/23/16)
STL	3	at Arkansas (1/27/16)	STL	3	at Arkansas (1/27/16)
BLK	2	vs Ole Miss (2/16/16)	BLK	2	vs Ole Miss (2/16/16)
3РМ	6	vs SE Louisiana (11/16/15)	3РМ	7	at South Carolina (2/21/15)
MIN	39	at LSU (2/13/16)	MIN	50	vs Kentucky (1/10/15)

N 13 USC UPSTATE * 27 5-10 5.00 3-7 4.29 2-5 4.00 2-4-6 6.0 1 0 3 2 0 0 0 15 15.0  N 16 SE LOUISIANA * 27 6-12 5.00 6-11 5.45 2-2 1.000 1-3-4 5.0 1 0 2 2 1 1 1 20 17.5  N 19 IMMUGROSHORI * 24 5-11 4.55 1-6 1.67 4-4 1.000 1-6-7 5.7 2 0 5 3 0 0 1 1 22 15.5  N 21 UNC ASHEVILLE * 25 5-9 .556 2-5 .400 0-0 .000 0-2-2 4.8 3 0 0 2 0 0 1 1 19 16.7  N 21 UNC ASHEVILLE * 25 5-9 .556 2-5 .400 0-0 .000 0-2-2 4.8 3 0 0 1 2 0 0 1 1 19 16.7  N 25 VS. Texas * 35 6-14 .429 2-7 286 5-12 .417 1-6-7 5.2 3 0 1 2 2 0 1 1 19 16.7  N 26 VS. Gonzaga * 32 6-9 .667 2-4 .500 5-6 .833 1-3-4 5.0 0 0 0 0 2 2 1 0 0 1 19 16.7  N 27 VS. Syrause * 33 5-12 .417 3-8 .375 2-2 1.000 1-4-5 5.0 1 0 2 0 0 0 0 15 15 16.4  D 2 FGCU 25 3-16 .188 0-5 .000 9-10 9.00 0-4-4 4.9 0 0 0 3 2 0 0 0 1 15 16.3  D 12 KANSAS STATE * 35 2-11 1.02 0-3 .000 3-6 .500 1-4-5 5.2 1 0 3 3 0 0 1 7 1 10 17 16.3  D 12 KANSAS STATE * 35 2-11 1.02 0-3 .000 3-6 .500 1-4-5 5.2 1 0 3 3 0 0 1 1 2 15.5  D 29 GAL POLY * 24 5-14 .357 2-10 .200 0-15 .000 0-3-3 5.3 2 0 2 0 0 0 1 1 12 15.3  D 29 AL POLY * 24 5-14 .357 2-10 .200 0-15 .000 0-3-3 5.1 3 0 0 1 1 0 0 2 0 0 0 1 1 12 15.3  D 12 KANSAS STATE * 35 .533 2-7 .266 5-7 .714 2-3-5 5.1 3 0 0 1 1 0 0 2 2 0 0 0 1 1 12 15.3  D 29 AL POLY * 24 5-14 .357 2-10 .200 0-15 .000 0-3-3 5.1 3 0 0 1 1 0 0 2 2 1 0 0 1 1 12 15.3  D 29 GAL POLY * 24 5-14 .357 2-10 .200 0-15 .000 0-3-3 5.1 3 0 0 1 1 0 0 2 2 1 1 1 1 1 1 1 1 1 1 1 1							2015	-16 C	iame-	by-Ga	me Sta	tistic	CS							
N16 SELOUISIANA * 27 6-12 .500 6-11 .545 2-2 1.000 1-3-4 5.0 1 0 2 2 1 1 1 20 17.5 N19 MMLCORPINCHERIN * 24 5-11 .455 1-6 .167 4-4 .1000 1-6-7 5.7 2 0 5 3 0 0 15 16.7 N19 INVERSIBLE * 25 5-9 .556 2-5 .400 0-0 .000 0-2-2 4.8 3 0 2 0 0 1 12 15.5 N25 vs. Texas * 35 6-14 .429 2-7 .286 5-12 .417 1-6-7 5.2 3 0 1 2 0 0 1 19 16.2 N26 vs. Gonzaga * 32 6-9 .667 2-4 .500 5-6 .833 1-3-4 5.0 0 0 2 1 0 1 19 16.7 N27 vs. Syracuse * 33 5-12 .417 3-8 .375 2-2 .1000 1-4-5 5.0 1 0 2 0 0 0 1 19 16.7 N27 vs. Syracuse * 33 5-12 .417 3-8 .375 2-2 .1000 1-4-5 5.0 1 0 2 0 0 0 1 15 16.4 D2 FGCU 25 3-16 .188 0-5 .000 9-10 .900 0-4-4 4.9 0 0 3 2 0 1 15 16.3 D12 KANSAS STATE * 35 2-11 .182 0-3 .000 3-6 .500 1-4-5 5.2 1 0 3 3 0 0 1 7 15 16.3 D12 KANSAS STATE * 35 2-11 .182 0-3 .000 3-6 .500 1-4-5 5.2 1 0 3 3 0 0 1 7 7 15.4 D19 BAYLOR * 29 6-13 .462 4-9 .444 1-1 .1000 2-6-8 5.5 2 0 1 2 0 0 1 12 15.5 D29 CAL POLLY * 24 5-14 .357 2-10 .200 0-1 .000 0-3-3 5.3 2 0 2 0 0 1 12 15.3 J2 ARKANSAS * 28 4-9 .444 2-4 .500 4-5 .800 0-3-3 5.3 2 0 2 0 0 1 1 1 1 0 1.7 J12 FLORIDA * 31 7-24 .292 2-10 .200 6-6 1.000 3-2-5 5.1 3 0 1 1 0 0 2 2 3 15.7 J12 FLORIDA * 31 7-24 .292 2-10 .200 6-6 1.000 3-2-5 5.1 0 0 3 1 1 0 0 2 2 16.1 J16 at Georgia * 23 3-7 .429 2-4 .500 4-5 .800 0-5-5 5.1 2 0 6 5 0 0 5 15.2 J23 MISSOURI * 36 6-16 .375 4-12 .333 1-2 .500 0-5-5 5.1 2 0 7 0 0 0 1 1 5.5 J24 At Arkansas * 34 6-7-12 .583 4-5 .800 6-9 .667 3-3-6 5.2 1 0 1 3 0 0 2 0 0 1 1 5.5 J25 At Arkansas * 34 7-12 .583 4-5 .800 6-9 .667 3-3-6 5.2 1 0 1 3 0 0 2 0 0 1 1 5.5 J27 At Arkansas * 34 7-12 .583 4-5 .800 6-9 .667 3-3-6 5.2 1 0 1 3 0 0 2 0 0 1 1 5.5 J27 At Arkansas * 34 7-12 .583 4-5 .800 6-9 .667 3-3-6 5.2 1 0 1 3 0 0 2 1 1 0 1 5.7 J28 At Arkansas * 34 7-12 .583 4-5 .800 6-9 .667 3-3-6 5.2 1 0 1 3 0 0 2 1 1 0 0 1 0 15.7 J28 At Arkansas * 34 7-12 .583 4-5 .800 6-9 .667 3-3-6 5.2 1 0 1 3 0 0 2 1 1 0 0 1 0 15.7 J29 At Arkansas * 34 7-12 .583 4-5 .800 6-9 .667 3-3-6 5.2 1 0 0 0 1 1 1 0 0 0 10 15.7 J20 At Arkansas * 34 7-12 .583 4-5 .800 6-9 .667 3-3-6 5.2 1 0 0 0 0 1 1 1 0 0 0 10 15				Min	FG-A	Pct	3FG-A	Pct	FT-A	Pct	O-D-Tot	Avg	PF	F0	A	TO	Blk	Stl	Pts	Avg
N 19 TAMILORRINGRIT * 24 5-11 .455	N 13	USC UPSTATE '		27	5-10	.500	3-7	.429	2-5	.400	2-4-6	6.0	1	0	3	2	0	0	15	15.0
N21 UNC ASHEVILLE   25	N 16	SE LOUISIANA '		27	6-12	.500	6-11	.545	2-2	1.000	1-3-4	5.0	1	0	2	2	1	1	20	17.5
N 25 vs. Texas	N 19	TAMU-CORPUS CHRISTI *		24	5-11	.455	1-6	.167	4-4	1.000	1-6-7	5.7	2	0	5	3	0	0	15	16.7
N26 vs. Gonzaga * 32 6-9 667 2-4 500 5-6 833 1-3-4 5.0 0 0 2 1 0 1 19 16.7  N27 vs. Syracuse * 33 5-12 417 3-8 3.75 2-2 1.000 1-4-5 5.0 1 0 2 0 0 0 15 16.4  D2 FGCU 25 3-16 1.88 0-5 0.00 9-10 9.00 0-4-4 4.9 0 0 3 2 0 1 15 16.3  D5 at Arizona State * 34 6-21 2.86 3-15 2.00 2-5 4.00 1-7-8 5.2 0 0 2 1 1 0 17 16.3  D12 KANSAS STATE * 35 2-11 1.82 0-3 0.00 3-6 5.50 1-4-5 5.2 1 0 3 3 3 0 1 7 15.4  D19 BAYLOR * 29 6-13 .462 4-9 .444 1-1 1.000 2-6-8 5.5 2 0 1 2 0 2 17 15.5  D29 CAL POLY * 24 5-14 .357 2-10 .200 0-1 0.000 0-3-3 5.3 2 0 2 0 0 0 1 12 15.3  J2 ARKANSAS * 28 4-9 .444 2-4 .500 4-5 .800 0-3-3 5.1 3 0 4 3 1 1 1 4 15.2  J6 at Mississippi St	N 21	UNC ASHEVILLE '	*	25	5-9	.556	2-5	.400	0-0	.000	0-2-2	4.8	3	0	2	0	0	1	12	15.5
N26 VS. LORIZAGE  1 2	N 25	vs. Texas	k	35	6-14	.429	2-7	.286	5-12	.417	1-6-7	5.2	3	0	1	2	0	1	19	16.2
D2 FGCU	N 26	vs. Gonzaga '		32	6-9	.667	2-4	.500	5-6	.833	1-3-4	5.0	0	0	2	1	0	1	19	16.7
D5 at Arizona State * 34 6-21 .286 3-15 .200 2-5 .400 1-7-8 5.2 0 0 0 2 1 1 1 0 17 16.3  D12 KANSAS STATE * 35 2-11 .182 0-3 .000 3-6 .500 1-4-5 5.2 1 0 3 3 0 1 7 15.4  D19 BAYLOR * 29 6-13 .462 4-9 .444 1-1 1.000 2-6-8 5.5 2 0 1 2 0 2 17 15.5  D29 CAL POLY * 24 5-14 .357 2-10 .200 0-1 .000 0-3-3 5.3 2 0 2 0 0 1 12 15.3  J2 ARKANSAS * 28 4-9 .444 2-4 .500 4-5 .800 0-3-3 5.1 3 0 4 3 1 1 14 15.2  J6 at Mississippi St	N 27	vs. Syracuse '	٠	33	5-12	.417	3-8	.375	2-2	1.000	1-4-5	5.0	1	0	2	0	0	0	15	16.4
D12 KANSAS STATE * 35	D 2	FGCU		25	3-16	.188	0-5	.000	9-10	.900	0-4-4	4.9	0	0	3	2	0	1	15	16.3
D 19 BAYLOR	D 5	at Arizona State '		34	6-21	.286	3-15	.200	2-5	.400	1-7-8	5.2	0	0	2	1	1	0	17	16.3
D19 BAYLUR	D 12	KANSAS STATE	٠	35	2-11	.182	0-3	.000	3-6	.500	1-4-5	5.2	1	0	3	3	0	1	7	15.4
2	D 19	BAYLOR '	•	29	6-13	.462	4-9	.444	1-1	1.000	2-6-8	5.5	2	0	1	2	0	2	17	15.5
For the first content of the	D 29	CAL POLY '		24	5-14	.357	2-10	.200	0-1	.000	0-3-3	5.3	2	0	2	0	0	1	12	15.3
Section   Sect	J 2	ARKANSAS '	٠	28	4-9	.444	2-4	.500	4-5	.800	0-3-3	5.1	3	0	4	3	1	1	14	15.2
J12         FLORIDA         * 31         7-24         .292         .2-10         .200         6-6         1.000         .3-2-5         5.1         0         0         3         1         1         0         22         16.1           J 16         at Georgia         * 23         3-7         .429         2-4         .500         .45         .800         .0-11         .48         1         0         2         0         0         0         12         .15.9           J 19         LSU         * 32         2-9         .222         .1-5         .200         .0-0         .000         .1-9.10         .5.1         2         0         6         .5         0         0         .5         15.2           J 23         MISSOURI         * 36         6-16         .375         4-12         .333         1-2         .500         .0-5-5         5.1         2         0         7         0         0         0         17         15.3           J 27         at Arkansas         * 34         .7-12         .583         .45         .800         6-9         .667         .3-3-6         5.2         1         0         1         3         0         <	J 6	at Mississippi St							D	ID NOT PLA	Y									
12 FLURIDA	J 9	at Tennessee		32	8-15	.533	2-7	.286	5-7	.714	2-3-5	5.1	3	0	1	1	0	2	23	15.7
18   18   18   18   18   18   18   18	J 12	FLORIDA '	٠	31	7-24	.292	2-10	.200	6-6	1.000	3-2-5	5.1	0	0	3	1	1	0	22	16.1
J23         MISSOURI         * 36         6-16         .375         4-12         .333         1-2         .500         0-5-5         5.1         2         0         7         0         0         0         17         15.3           J 27         at Arkansas         * 34         7-12         .583         4-5         .800         6-9         .667         3-3-6         5.2         1         0         1         3         0         3         24         15.8           J30         IOWA STATE         * 32         7-13         .538         1-4         .250         5-9         .556         0-2-2         5.0         2         0         2         2         0         0         20         16.0           F4         4t Vanderbilt         * 35         2-8         .250         2-7         .286         4-7         .571         1-4-5         5.0         0         0         1         1         0         0         10         15.7           F6         SUTH CAROLINA         * 34         6-12         .500         4-10         .400         .00         0         0         0         1         1         0         0         1         1	J 16	at Georgia '	•	23	3-7	.429	2-4	.500	4-5	.800	0-1-1	4.8	1	0	2	0	0	0	12	15.9
J27       at Arkansas       34       7-12       .583       .45       .800       6-9       .667       .3-3-6       5.2       1       0       1       3       0       3       24       15.8         J 30       IOWA STATE       32       7-13       .538       1-4       .250       5-9       .556       0-2-2       5.0       2       0       2       2       0       0       20       16.0         F 4       at Vanderbilt       35       2-8       .250       2-7       .286       4-7       .571       1-4-5       5.0       0       0       0       1       1       0       0       10       15.7         F 6       SUTH CAROLINA       34       6-12       .500       4-10       .400       0-0       .000       0-3-3       4.9       3       0       2       5       1       0       16       15.7         F 10       at Alabama       34       3-7       .429       1-4       .250       5-8       .625       1-7-8       5.0       1       0       0       3       0       0       12       15.6         F 13       at LSU       39       9-14       .643	J 19	LSU '	*	32	2-9	.222	1-5	.200	0-0	.000	1-9-10	5.1	2	0	6	5	0	0	5	15.2
J30 IOWA STATE * 32 7-13 .538 1-4 .250 5-9 .556 0-2-2 5.0 2 0 2 2 0 0 20 16.0  F4 at Vanderbilt * 35 2-8 .250 2-7 .286 4-7 .571 1-4-5 5.0 0 0 1 1 0 0 10 15.7  F6 SOUTH CAROLINA * 34 6-12 .500 4-10 .400 0-0 .000 0-3-3 4.9 3 0 2 5 1 0 16 15.7  F10 at Alabama * 34 3-7 .429 1-4 .250 5-8 .625 1-7-8 5.0 1 0 0 3 0 0 12 15.6  F13 at LSU * 39 9-14 .643 1-4 .250 1-1 1.000 1-3-4 5.0 2 0 2 4 0 0 2 20 15.8  F16 OLE MISS * 33 4-12 .333 2-6 .333 3-3 1.000 2-5-7 5.1 1 0 2 1 2 0 13 15.6  F20 KENTUCKY  F24 MISSISSIPPI ST  F27 at Missouri  M 1 at Alabuma	J 23	MISSOURI '	٠	36	6-16	.375	4-12	.333	1-2	.500	0-5-5	5.1	2	0	7	0	0	0	17	15.3
F4 at Vanderbilt * 35	J 27	at Arkansas	•	34	7-12	.583	4-5	.800	6-9	.667	3-3-6	5.2	1	0	1	3	0	3	24	15.8
F6 SUITH CAROLINA 3 4 6-12 .500 4-10 .400 0-0 .000 0-3-3 4.9 3 0 2 5 1 0 16 15.7 F10 at Alabama 3 4 3-7 .429 1-4 .250 5-8 .625 1-7-8 5.0 1 0 0 3 0 0 12 15.6 F13 at LSU 3 9 9-14 .643 1-4 .250 1-1 1.000 1-3-4 5.0 2 0 2 4 0 0 20 15.8 F16 OLE MISS 3 3 4-12 .333 2-6 .333 3-3 1.000 2-5-7 5.1 1 0 2 1 2 0 13 15.6 F20 KENTUCKY F24 MISSISSIPPI ST F27 at Missouri M 1 at Auburn	J 30	IOWA STATE	*	32	7-13	.538	1-4	.250	5-9	.556	0-2-2	5.0	2	0	2	2	0	0	20	16.0
F10 at Alabama * 34 37 .429 1.4 .250 5.8 .625 1.7-8 5.0 1 0 0 3 0 0 12 15.6 F13 at LSU * 39 9.14 .643 1.4 .250 1.1 1.000 1.3-4 5.0 2 0 2 4 0 0 20 15.8 F16 OLE MISS * 33 4.12 .333 2.6 .333 3.3 1.000 2.5-7 5.1 1 0 2 1 2 0 13 15.6 F20 KENTUCKY F24 MISSISSIPPI ST F27 at Missouri M 1 at Auburn	F 4	at Vanderbilt '	٠	35	2-8	.250	2-7	.286	4-7	.571	1-4-5	5.0	0	0	1	1	0	0	10	15.7
F 13 at LSU 39 9-14 643 1-4 250 1-1 1.000 1-3-4 5.0 2 0 2 4 0 0 20 15.8 F 16 OLE MISS 3 4-12 .333 2-6 .333 3-3 1.000 2-5-7 5.1 1 0 2 1 2 0 13 15.6 F 20 KENTUCKY F 24 MISSISSIPPI ST F 27 at Missouri M 1 at Auburn	F 6	SOUTH CAROLINA '	•	34	6-12	.500	4-10	.400	0-0	.000	0-3-3	4.9	3	0	2	5	1	0	16	15.7
F 13 at LSU 39 9-14 .643 1-4 .250 1-1 1.000 1-3-4 5.0 2 0 2 4 0 0 20 15.8 F 16 OLE MISS * 33 4-12 .333 2-6 .333 3-3 1.000 2-5-7 5.1 1 0 2 1 2 0 13 15.6 F 20 KENTUCKY F 24 MISSISSIPPI ST F 27 at Missouri M 1 at Auburn	F 10		*	34	3-7	.429	1-4	.250	5-8	.625	1-7-8	5.0	1	0	0	3	0	0	12	15.6
F 10 ULE MISS 33 4-12 .333 2-6 .333 3-3 1.000 2-5-7 5.1 1 0 2 1 2 0 13 15.6 F 20 KENTUCKY F 24 MISSISSIPPI ST F 27 at Missouri M 1 at Auburn	F 13	at LSU '	٠	39	9-14	.643	1-4	.250	1-1	1.000	1-3-4	5.0	2	0	2	4	0	0	20	15.8
F 24 MISSISSIPPI ST F 27 at Missouri M 1 at Auburn	F 16	OLE MISS '	•	33	4-12	.333	2-6	.333	3-3	1.000	2-5-7	5.1	1	0	2	1	2	0	13	15.6
F 27 at Missouri M 1 at Auburn	F 20	KENTUCKY																		
M 1 at Auburn	F 24	MISSISSIPPI ST																		
	F 27	at Missouri																		
M 5 VANDERBILT	M 1	at Auburn																		
	M 5	VANDERBILT																		

	A&M Career Statistics • All Games (A&M Career Only)																		
	GP-GS	Min	Avg	FG-A	Pct	3FG-A	Pct	FT-A	Pct	O-D-Tot	Avg	PF	FO	A	TO	Blk	Stl	Pts	Avg
2014-15	26-23	845	32.5	125-300	.417	62-155	.400	72-112	.643	22-76-98	3.8	42	0	55	50	16	17	384	14.8
2015-16	25-23	773	30.9	128-310	.413	56-172	.326	79-116	.681	25-102-127	5.1	37	0	61	47	7	15	391	15.6
TOTAL	51-46	1618	31.7	253-610	.415	118-327	.361	151-228	.662	47-178-225	4.4	79	0	116	97	23	32	775	15.2

TOTALS (25 gp / 23 gs) 773 128-310 .413 56-172 .326 79-116 .681 25-102-127 5.1 37

	A&M Career Statistics • Conference Games Only																		
	GP-GS	Min	Avg	FG-A	Pct	3FG-A	Pct	FT-A	Pct	O-D-Tot	Avg	PF	FO	Α	TO	Blk	Stl	Pts	Avg
2014-15	17-16	580	34.1	90-216	.417	46-112	.411	49-77	.636	17-44-61	3.6	27	0	36	42	11	11	275	16.2
2015-16	12-11	391	32.6	61-145	.421	27-78	.346	39-53	.736	14-48-62	5.2	19	0	31	27	5	6	188	15.7
TOTAL	29-27	971	33.5	151-361	.418	73-190	.384	88-130	.677	31-92-123	4.2	46	0	67	69	16	17	463	16.0

### **Season Notes**

Named to the watch list for both the John R. Wooden Award and the Jerry West Shooting Guard of the Year Award ... preseason first team All-SEC selection by the SEC coaches and media that covers the league ... scored 15 points in season-opener against USC Upstate, making 5-of-10 field goals and 3-of-7 from beyond the three-point line ... finished with 20 points against SE Louisiana, scoring 20 or more points for the for the eighth time as an Aggie ... scored 15 points in a win over A&M-CC (11/19) ... notched 12 points on 5-of-9 shooting during a win over UNC Asheville (11/21) ... tied for high-point honors with 19 points against Texas in Battle for Atlantis opening round win, also added game-high seven rebounds against the Horns ... was one point shy of 20 points for the second straight game, helping the Aggies upset then-No. 10 Gonzaga in the second round of the Battle for Atlantis ... scored 15 points in Battle for Atlantis championship game against Syracuse, finishing at 17.7 points per game in the Bahamas, named to All-Tournament Team ... finished with 15 points in 25 minutes of action against FGCU, went 9-for-10 from the free-throw line against the Eagles ... scored game-high 17 points at Arizona State, adding seasonhigh 8 rebounds, 2 assists and a block in 34 minutes of floor time ... poured in 17 points, making four three-pointers in A&M's 19-point win over then 16thranked Baylor, set season-high with eight rebounds against the Bears ... finished with 14 points on 4-of-9 shooting in win over Arkansas, was 4-for-5 from the free-throw line and 2-of-4 from beyond the threepoint arc ... scored 23 points to go along with five rebounds and two steals in A&M's win at Tennessee, marked second-time this season House has scored 20 or more points ... eclipsed 20-point mark for second straight game, scored 22 points against Florida to go along with five rebounds and three assists in 31 minutes ... set career-high (10) in rebounds in win over LSU, matched career-high in assists (6) against the Tigers ... finished with season-high 24 points at Arkansas, went 4-for-5 from three-point range against the Razorbacks ... scored 12 points in final 4:04 as Aggies finished on 16-4 run to defeats Iowa State, finished with 20 points against the Cyclones ... scored 20 points in a loss at LSU, finishing 9-of-14 from the field.

#### Personal

Danuel Kennedy House Jr., is the son of Lisa and Danuel House Sr. ... born June 7, 1993, in Houston ... has a daughter, Ava Kennedy House, born June 13, 2015 ... also has three brothers Jerrel, Terrel and Danuel III, as well as a sister, Dannisha ... majoring in recreation, park and tourism sciences ... enjoys swimming, watching movies and shoe shopping during his spare time.



TOTALS (12 gp / 0 gs)

## **KYLE DOBBINS**



Position	Guarc
Height	6-C
Weight	175 lbs
Class (Exp)	Senior (2L)
Hometown	Houston, Texas
High School	Memorial HS
Major	Mechanical Engineering

		Season Highs			Career Highs
PTS	4	vs A&M-CC (11/19/15) & UNC Asheville (11/21/15)	PTS	5	vs SHSU (11/24/13)
RBS	1	vs SE Louisiana (11/16/15) & UNC Asheville (11/21/15)	RBS	1	twice, last vs SE Louisiana (11/16/15)
AST	2	vs USC Upstate (11/13/15) & SE Louisiana (11/16/15)	AST	2	twice, last vs SE Louisiana (11/16/15)
STL	-	-	STL	1	vs Mississippi State (2/5/14) & Alabama (2/20/14)
BLK	_	-	BLK	_	
3РМ	_	_	3PM	_	
MIN	4	twice, last vs SE Louisiana (11/16/15)	MIN	4	three times, last vs SE Louisiana (11/16/15)

					2015	-160	iame-	by-Ga	me Sta	tistic	CS							
		Min	FG-A	Pct	3FG-A	Pct	FT-A	Pct	O-D-Tot	Avg	PF	FO	A	TO	Blk	Stl	Pts	Avg
N 13	USC UPSTATE	4	0-0	.000	0-0	.000	1-2	.500	0-0-0	0.0	0	0	2	1	0	0	1	1.0
N 16	SE LOUISIANA	4	0-1	.000	0-0	.000	1-2	.500	1-0-1	0.5	0	0	2	0	0	0	1	1.0
N 19	TAMU-CORPUS CHRISTI	3	0-0	.000	0-0	.000	4-4	1.000	0-0-0	0.3	0	0	0	0	0	0	4	2.0
N 21	UNC ASHEVILLE	3	2-2	1.000	0-0	.000	0-0	.000	0-1-1	0.5	0	0	0	0	0	0	4	2.5
N 25	vs. Texas						D	ID NOT PLA	IY									
N 26	vs. Gonzaga						D	ID NOT PLA	IY									
N 27	vs. Syracuse	0	0-0	.000	0-0	.000	0-0	.000	0-0-0	0.4	0	0	0	0	0	0	0	2.0
D 2	FGCU						D	ID NOT PLA	Y									
D 5	at Arizona State						D	ID NOT PLA	Y									
D 12	KANSAS STATE						D	ID NOT PLA	IY									
D 19	BAYLOR	2	0-0	.000	0-0	.000	0-2	.000	0-0-0	0.3	0	0	0	1	0	0	0	1.7
D 29	CAL POLY	2	0-0	.000	0-0	.000	0-0	.000	0-0-0	0.3	1	0	0	1	0	0	0	1.4
<u>J 2</u>	ARKANSAS	1	1-2	.500	0-0	.000	0-0	.000	0-0-0	0.3	0	0	0	0	0	0	2	1.5
<u>J</u> 6	at Mississippi St						D	ID NOT PLA	IY									
<u>J</u> 9	at Tennessee						D	ID NOT PLA	IY									
J 12	FLORIDA						D	ID NOT PLA	IY									
<u>J</u> 16	at Georgia	1	0-0	.000	0-0	.000	0-0	.000	0-0-0	0.2	0	0	1	0	0	0	0	1.3
J 19	LSU						D	ID NOT PLA	IY									
J 23	MISSOURI	1	0-0	.000	0-0	.000	1-2	.500	0-0-0	0.2	0	0	0	0	0	0	1	1.3
J 27	at Arkansas						D	ID NOT PLA	IY									
J 30	IOWA STATE						D	ID NOT PLA	IY									
F 4	at Vanderbilt						D	ID NOT PLA	IY									
F 6	SOUTH CAROLINA						D	ID NOT PLA	IY									
F 10	at Alabama						D	ID NOT PLA	IY									
F 13	at LSU	0+	0-0	.000	0-0	.000	0-0	.000	0-0-0	0.2	0	0	0	0	0	0	0	1.2
F 16	OLE MISS	1	0-0	.000	0-0	.000	0-0	.000	0-0-0	0.2	0	0	0	0	0	0	0	1.1
F 20	KENTUCKY																	
F 24	MISSISSIPPI ST																	
F 27	at Missouri																	
M 1	at Auburn																	
M 5	VANDERBILT																	

						Cí	areer	<b>Statis</b>	tics•	All Gan	nes								
	GP-GS	Min	Avg	FG-A	Pct	3FG-A	Pct	FT-A	Pct	O-D-Tot	Avg	PF	FO	Α	TO	Blk	Stl	Pts	Avg
2012-13	3-0	3	1.0	0-0	.000	0-0	.000	1-2	.500	0-0-0	0.0	2	0	2	0	0	0	1	0.3
2013-14	013-14 11-0 15 1.4 2-6 .333 0-0 .000 2-7 .286 0-1-1 0.1 1 0 2 2 0 2 6 0.5															0.5			
2014-15	6-0	9	1.5	1-3	.333	0-1	.000	0-0	.000	0-0-0	0.0	1	0	2	2	0	0	2	0.3
2015-16	12-0	22	1.8	3-5	.600	0-0	.000	7-12	.583	1-1-2	0.2	1	0	5	3	0	0	13	1.1
TOTAL	32-0	49	1.5	6-14	.429	0-1	.000	10-21	.476	1-2-3	0.1	5	0	11	7	0	2	22	0.7
					Гa	roor S	tatiet	ire • f	onfer	ence G	ames	Onl	v						

7-12 .583

					La	reer 5	aust	ics • C	onter	ence G	ames	UNI	y						
	GP-GS	Min	Avg	FG-A	Pct	3FG-A	Pct	FT-A	Pct	O-D-Tot	Avg	PF	FO	A	TO	Blk	Stl	Pts	Avg
2012-13	-	-	-	-	-	-	-	-	-	-	-	-	-	-	-	-	-	-	-
2013-14	6-0	7	1.2	0-2	.000	0-0	.000	0-2	.000	0-0-0	0.0	1	0	2	1	0	2	0	0.0
2014-15	3-0	2	0.7	1-1	1.000	0-0	.000	0-0	.000	0-0-0	0.0	0	0	1	1	0	0	2	0.7
2015-16	5-0	4	0.8	1-2	.500	0-0	.000	1-2	.500	0-0-0	0.0	0	0	1	0	0	0	3	0.6
TOTAL	14-0	13	0.9	2-5	.400	0-0	.000	1-4	.250	0-0-0	0.0	1	0	4	2	0	2	5	0.4

### **Season Notes**

Matched career-high four minutes in season-opener against USC Upstate, set career-high with a pair of assists against the Spartans ... played four minutes against SE Louisiana, matching career-high in minutes and assists for the second straight game ... matched last-season's conference point tally in SEC opening win over Arkansas.

### **Personal**

Kyle Dobbins is the son of Mark and Laura Dobbins of Houston ... born Aug. 27, 1993, in Houston ... has one sister, Marisa ... majoring in mechanical engineering ... enjoys playing ping pong and video games in his spare time.



## **TJ DISTEFANO**



Position	Guard
Height	6-2
Weight	150 lbs
	Freshman (HS
	College Station, Texas
	St. Joseph HS
•	Sport Managemen

		Season Highs			Career Highs
PTS	-	_	PTS	_	_
RBS	1	vs USC Upstate (11/13/15) & Arkansas (1/2/16)	RBS	1	vs USC Upstate (11/13/15) & Arkansas (1/2/16)
AST	-	-	AST	-	-
STL	-	-	STL	-	-
BLK	_	_	BLK	_	-
3РМ	_	_	3PM	_	_
MIN	2	three times, last vs A&M-CC (11/19/15)	MIN	2	three times, last vs A&M-CC (11/19/15)

					2015	-16(	iame-	by-Ga	ame Sta	tistic	CS							
		Min	FG-A	Pct	3FG-A	Pct	FT-A	Pct	O-D-Tot	Avg	PF	FO	A	TO	Blk	Stl	Pts	Avg
N 13	USC UPSTATE	2	0-0	.000	0-0	.000	0-0	.000	0-1-1	1.0	0	0	0	2	0	0	0	0.0
N 16	SE LOUISIANA	2	0-1	.000	0-0	.000	0-0	.000	0-0-0	0.5	1	0	0	0	0	0	0	0.0
N 19	TAMU-CORPUS CHRISTI	2	0-0	.000	0-0	.000	0-0	.000	0-0-0	0.3	0	0	0	0	0	0	0	0.0
N 21	UNC ASHEVILLE	1	0-1	.000	0-0	.000	0-0	.000	0-0-0	0.3	0	0	0	0	0	0	0	0.0
N 25	vs. Texas						D	ID NOT PL	4Y									
N 26	vs. Gonzaga						D	ID NOT PL	4Y									
N 27	vs. Syracuse						D	ID NOT PL	4Y									
D 2	FGCU						D	ID NOT PL	4 <i>Y</i>									
D 5	at Arizona State						D	ID NOT PL	4Y									
D 12	KANSAS STATE						D	ID NOT PL	4Y									
D 19	D 29 CAL POLY DID NOT PLAY																	
D 29	D 29 CAL POLY - DID NOT PLAY -																	
J2 ARKANSAS 1 0-0 .000 0-0 .000 0-0 .000 0-1-1 0.3 0 0 0 0 0 0 0 0 0.00																		
<u>J</u> 6	at Mississippi St						D	ID NOT PL	4Y									
<u>J</u> 9	at Tennessee						D	ID NOT PL	4Y									
J 12	FLORIDA						D	ID NOT PL	4Y									
J 16	at Georgia	1	0-0	.000	0-0	.000	0-0	.000	0-0-0	0.3	0	0	0	0	0	0	0	0.0
J 19	LSU						D	ID NOT PL	4Y									
J 23	MISSOURI	1	0-0	.000	0-0	.000	0-0	.000	0-0-0	0.3	0	0	0	0	0	0	0	0.0
<u>J</u> 27	at Arkansas						D	ID NOT PL	4Y									
<u>J</u> 30	IOWA STATE						D	ID NOT PL	4 <i>Y</i>									
F 4	at Vanderbilt						D	ID NOT PL	4Y									
F 6	SOUTH CAROLINA						D	ID NOT PL	4Y									
F 10	at Alabama						D	ID NOT PL	4 <i>Y</i>									
F 13	at LSU						D	ID NOT PL	4 <i>Y</i>									
F 16	OLE MISS						D	ID NOT PL	4Y									
F 20	KENTUCKY																	
F 24	MISSISSIPPI ST																	
F 27	at Missouri																	
M 1	at Auburn																	
M 5	VANDERBILT																	
TOTA	LS (8 gp / 0 gs)	11	0-2	.000	0-0	.000	0-0	.000	0-2-2	0.3	1	0	0	2	0	0	0	0.0

						A&M	l Care	er Sta	atistic	s•All C	iame	S							
	GP-GS	Min	Avg	FG-A	Pct	3FG-A	Pct	FT-A	Pct	O-D-Tot	Avg	PF	FO	Α	TO	Blk	Stl	Pts	Avg
2015-16	8-0	11	1.4	0-2	.000	0-0	.000	0-0	.000	0-2-2	0.3	1	0	0	2	0	0	0	0.0
TOTAL	8-0	11	1.4	0-2	.000	0-0	.000	0-0	.000	0-2-2	0.3	1	0	0	2	0	0	0	0.0

					A&M	Caree	r Stat	istics	• Con	ference	Gan	nes C	nly						
	GP-GS	Min	Avg	FG-A	Pct	3FG-A	Pct	FT-A	Pct	O-D-Tot	Avg	PF	FO	A	TO	Blk	Stl	Pts	Avg
2015-16	3-0	3	1.0	0-0	.000	0-0	.000	0-0	.000	0-1-1	0.3	0	0	0	0	0	0	0	0.0
TOTAL	3-0	3	1.0	0-0	.000	0-0	.000	0-0	.000	0-1-1	0.3	0	0	0	0	0	0	0	0.0

### **Season Notes**

Made A&M debut against USC Upstate on opening night, played two minutes and grabbed first rebound as an Aggie ... played two minutes against SE Louisiana.

### **Personal**

Anthony James Distefano was born on Aug. 22, 1996, in Gulfport, Miss., to parents James and Jennifer Distefano ... his father serves as a team doctor for Texas A&M athletics, including work with the men's basketball team ... has one brother, Joseph, and two sisters, Bailey and Sadie ... majoring in sports management with aspirations of becoming a coach in the future ... enjoys fishing in his spare time.



## TYLER DAVIS

Position	Freshman
Height	6-10
Weight	265 lbs.
Class (Exp)	Freshman (HS)
Hometown	Plano, Texas
High School	Plano West HS
Major	Communication

		Season Highs			Career Highs
PTS	18	three times, last vs LSU (1/19/16)	PTS	18	three times, last vs LSU (1/19/16)
RBS	12	vs SE Louisiana (11/16/15)	RBS	12	vs SE Louisiana (11/16/15)
AST	3	vs SE Louisiana (11/16/15)	AST	3	vs SE Louisiana (11/16/15)
STL	3	vs Florida (1/12/16)	STL	3	vs Florida (1/12/16)
BLK	3	vs Syracuse (11/27/15) & at Arizona State (12/5/15)	BLK	3	vs Syracuse (11/27/15) & at Arizona State (12/5/15)
3РМ	_	_	3РМ	_	-
MIN	29	vs LSU (1/19/16)	MIN	29	vs LSU (1/19/16)

						2015	-16(	Game-	by-Ga	ame Sta	tisti	CS							
			Min	FG-A	Pct	3FG-A	Pct	FT-A	Pct	O-D-Tot	Avg	PF	FO	A	TO	Blk	Stl	Pts	Avg
N 13	USC UPSTATE	*	19	5-5	1.000	0-0	.000	6-7	.857	1-6-7	7.0	3	0	2	0	1	1	16	16.0
N 16	SE LOUISIANA	*	24	6-8	.750	0-0	.000	6-9	.667	4-8-12	9.5	3	0	3	2	0	2	18	17.0
N 19	TAMU-CORPUS CHRISTI	*	23	5-6	.833	0-0	.000	6-6	1.000	1-7-8	9.0	1	0	1	2	1	2	16	16.7
N 21	UNC ASHEVILLE	*	15	4-6	.667	0-0	.000	3-5	.600	3-3-6	8.3	3	0	1	1	0	0	11	15.3
N 25	vs. Texas	*	24	5-7	.714	0-0	.000	4-5	.800	4-0-4	7.4	4	0	1	2	1	1	14	15.0
N 26	vs. Gonzaga	*	24	1-3	.333	0-0	.000	4-6	.667	0-2-2	6.5	3	0	0	2	0	1	6	13.5
N 27	vs. Syracuse	*	22	3-5	.600	0-0	.000	2-3	.667	1-6-7	6.6	2	0	2	1	3	1	8	12.7
D 2	FGCU		16	3-4	.750	0-0	.000	1-2	.500	2-1-3	6.1	4	0	1	1	2	1	7	12.0
D 5	at Arizona State		16	3-4	.750	0-0	.000	2-4	.500	5-2-7	6.2	4	0	0	4	3	0	8	11.6
D 12	KANSAS STATE	*	20	5-5	1.000	0-0	.000	0-2	.000	1-4-5	6.1	4	0	1	2	1	0	10	11.4
D 19	BAYLOR	*	27	6-6	1.000	0-0	.000	3-6	.500	1-4-5	6.0	3	0	0	2	2	0	15	11.7
D 29	CAL POLY	*	24	8-9	.889	0-0	.000	2-7	.286	5-3-8	6.2	2	0	2	2	1	0	18	12.3
J 2	ARKANSAS	*	19	0-3	.000	0-0	.000	4-10	.400	3-3-6	6.2	3	0	2	1	1	1	4	11.6
J 6	at Mississippi St	*	17	1-6	.167	0-0	.000	2-2	1.000	4-0-4	6.0	2	0	0	1	0	0	4	11.1
J 9	at Tennessee	*	25	4-10	.400	0-0	.000	3-6	.500	4-2-6	6.0	3	0	0	3	1	0	11	11.1
J 12	FLORIDA	*	25	3-7	.429	0-0	.000	2-5	.400	2-3-5	5.9	2	0	0	1	0	3	8	10.9
J 16	at Georgia	*	19	4-4	1.000	0-0	.000	1-1	1.000	1-3-4	5.8	4	0	0	3	2	1	9	10.8
J 19	LSU	*	29	7-9	.778	0-0	.000	4-6	.667	4-1-5	5.8	2	0	1	0	1	1	18	11.2
J 23	MISSOURI							D	ID NOT PL	AY									
J 27	at Arkansas	*	26	3-6	.500	0-0	.000	8-9	.889	4-4-8	5.9	4	0	0	2	1	1	14	11.3
J 30	IOWA STATE	*	22	6-8	.750	0-0	.000	3-4	.750	4-2-6	5.9	4	0	0	1	0	1	15	11.5
F 4	at Vanderbilt	*	25	3-6	.500	0-0	.000	0-0	.000	1-2-3	5.8	0	0	0	1	0	0	6	11.2
F 6	SOUTH CAROLINA	*	22	2-5	.400	0-0	.000	3-4	.750	3-0-3	5.6	2	0	0	2	0	1	7	11.0
F 10	at Alabama	*	25	3-5	.600	0-0	.000	0-0	.000	2-3-5	5.6	2	0	0	2	0	0	6	10.8
F 13	at LSU	*	24	4-4	1.000	0-0	.000	1-1	1.000	2-4-6	5.6	3	0	1	5	1	0	9	10.8
F 16	OLE MISS	*	19	4-7	.571	0-0	.000	3-4	.750	1-6-7	5.7	1	0	1	1	1	0	11	10.8
F 20	KENTUCKY																		
F 24	MISSISSIPPI ST																		
F 27	at Missouri																		
М 1	at Auburn																		
М 5	VANDERBILT																		
TOTA	LS (25 gp / 23 gs)		551	98-148	.662	0-0	.000	73-114	.640	63-79-142	5.7	68	0	19	44	23	18	269	10.8

						Ci	areer	Statis	tics	All Gam	les								
	GP-GS	Min	Avg	FG-A	Pct	3FG-A	Pct	FT-A	Pct	O-D-Tot	Avg	PF	F0	A	TO	Blk	Stl	Pts	Avg
2015-16	25-23	551	22.0	98-148	.662	0-0	.000	73-114	.640	63-79-142	5.7	68	0	19	44	23	18	269	10.8
TOTAL	25-23	551	22.0	98-148	.662	0-0	.000	73-114	.640	63-79-142	5.7	68	0	19	44	23	18	269	10.8

	Career Statistics • Conference Games Only																		
	GP-GS	Min	Avg	FG-A	Pct	3FG-A	Pct	FT-A	Pct	O-D-Tot	Avg	PF	FO	Α	TO	Blk	Stl	Pts	Avg
2015-16	12-12	275	22.9	38-72	.528	0-0	.000	31-48	.646	31-31-62	5.2	28	0	5	22	8	8	107	8.9
TOTAL	12-12	275	22.9	38-72	.528	0-0	.000	31-48	.646	31-31-62	5.2	28	0	5	22	8	8	107	8.9

### **Season Notes**

Made A&M debut on opening night, finishing with 16 points, making all five of his shots from the field and 6-of-7 free-throws ... registered first career double-double against SE Louisiana (18 points / 12 rebounds), made 6-of-8 field goals ... tallied three assists and a pair of steals against the Lions ... chipped in 16 points on 5-of-6 shooting with a game-high eight boards against A&M-CC (11/19) ... reached double-digits for a thrid straight contest, scoring 11 points vs. UNC Asheville (11/21) ... scored 14 points in Battle for Atlantis opening round victory over Texas on 5-of-7 shooting from the floor and going 4-for-5 from the free-throw line ... pulled down seven rebounds in championship game in the Bahamas to go along with eight points, three blocks and a pair of assists against Syracuse ... finished with 8 points, 7 rebounds and 3 blocks at Arizona State ... scored 10 points in win over Kansas State, finishing in double figures for the sixth time in 10 games played ... named SEC Freshman of the Week after scoring 15 points and grabbing five rebounds in 19-point win over then 16th-ranked Baylor, was perfect 6-for-6 from the floor ... returned to double-digit scoring in A&M's comeback win at Tennessee, finished with 11 points, six rebounds and a block in 25 minutes of action against Vols ... scored 18 points for the third time this season, shooting 7-for-9 from the floor, in A&M's win over LSU ... returned to action against Arkansas, scoring 14 points and collecting eight rebounds in 26 minutes of action ... scored in double-figures for the 12th time this season in win over Iowa State, finished with 14 points on 6-for-8 shooting from the floor to go along with six rebounds and a steal in 22 minutes against Cyclones.

### Personal

Tyler Davis is the son of Deon Davis and Yvette Rubio and was born on May 22, 1997, in San Jose, Calif. ... has a brother, Logan, and a sister, Mariah.



## **TAVARIO MILLER**

42

Position	Forward
Height	6-7
Weight	226 lbs
_	Junior (2L
Hometown	Long Island, Bahamas
High School	Wheatley HS [Houston, Texas
Major	University Studies Leadership

		Season Highs	Career Highs					
PTS	8	vs USC Upstate (11/13/15) & A&M-CC (11/19/15)	PTS	15	vs Northwestern State (11/14/14)			
RBS	10	vs Missouri (1/23/16)	RBS	10	vs Missouri (1/23/16)			
AST	3	vs USC Upstate (11/13/15)	AST	3	vs USC Upstate (11/13/15)			
STL	2	at Arizona Upstate (12/5/15)	STL	3	vs Prairie View A&M (11/19/13)			
BLK	1	nine times, at LSU (2/13/16)	BLK	3	vs Mississippi State (1/13/15)			
3PM	_	_	3РМ	_	_			
MIN	21	vs Missouri (1/23/16)	MIN	22	vs Kentucky (1/10/15)			

	2015-16 Game-by-Game Statistics																	
		Min	FG-A	Pct	3FG-A	Pct	FT-A	Pct	O-D-Tot	Avg	PF	FO	A	TO	Blk	Stl	Pts	Avg
N 13	USC UPSTATE	16	4-4	1.000	0-0	.000	0-0	.000	0-3-3	3.0	2	0	3	1	0	1	8	8.0
N 16	SE LOUISIANA	18	1-3	.333	0-0	.000	4-6	.667	4-3-7	5.0	1	0	0	2	0	0	6	7.0
N 19	TAMU-CORPUS CHRISTI	17	1-2	.500	0-0	.000	6-6	1.000	1-3-4	4.7	2	0	0	2	1	0	8	7.3
N 21	UNC ASHEVILLE	17	2-3	.667	0-0	.000	0-0	.000	1-6-7	5.3	3	0	0	1	0	0	4	6.5
N 25	vs. Texas	6	0-0	.000	0-0	.000	0-0	.000	0-0-0	4.2	0	0	0	0	1	0	0	5.2
N 26	vs. Gonzaga	9	0-0	.000	0-0	.000	0-0	.000	1-1-2	3.8	0	0	1	1	0	0	0	4.3
N 27	vs. Syracuse	4	0-1	.000	0-0	.000	0-0	.000	0-0-0	3.3	1	0	0	0	0	0	0	3.7
D 2	FGCU	6	0-0	.000	0-0	.000	1-2	.500	0-0-0	2.9	1	0	0	0	1	0	1	3.4
D 5	at Arizona State	11	1-1	1.000	0-0	.000	0-0	.000	2-2-4	3.0	1	0	1	2	1	2	2	3.2
D 12	KANSAS STATE	5	0-0	.000	0-0	.000	0-0	.000	0-1-1	2.8	1	0	0	1	0	0	0	2.9
D 19	BAYLOR	12	1-2	.500	0-0	.000	0-4	.000	4-1-5	3.0	4	0	1	0	0	0	2	2.8
D 29	CAL POLY	14	0-0	.000	0-0	.000	0-0	.000	1-5-6	3.3	1	0	0	0	1	0	0	2.6
J 2	ARKANSAS	11	1-2	.500	0-0	.000	0-0	.000	1-2-3	3.2	5	1	0	2	1	1	2	2.5
J 6	at Mississippi St	11	0-1	.000	0-0	.000	0-2	.000	2-3-5	3.4	2	0	0	1	0	0	0	2.4
J 9	at Tennessee	7	1-3	.333	0-0	.000	0-0	.000	2-1-3	3.3	2	0	0	2	0	1	2	2.3
J 12	FLORIDA	12	1-1	1.000	0-0	.000	1-2	.500	1-5-6	3.5	3	0	0	3	0	0	3	2.4
J 16	at Georgia	14	1-1	1.000	0-0	.000	0-0	.000	0-1-1	3.4	5	1	1	2	0	0	2	2.4
J 19	LSU	14	1-2	.500	0-0	.000	0-0	.000	1-4-5	3.4	1	0	1	1	1	1	2	2.3
J 23	MISSOURI *	21	1-4	.250	0-0	.000	0-2	.000	2-8-10	3.8	2	0	0	1	1	0	2	2.3
J 27	at Arkansas	9	1-3	.333	0-0	.000	2-2	1.000	1-4-5	3.9	3	0	0	0	0	0	4	2.4
J 30	IOWA STATE						D	ID NOT PL	4Y									
F 4	at Vanderbilt	11	0-1	.000	0-0	.000	0-0	.000	1-2-3	3.8	0	0	0	0	0	0	0	2.3
F 6	SOUTH CAROLINA	9	0-0	.000	0-0	.000	2-4	.500	1-3-4	3.8	3	0	0	1	0	0	2	2.3
F 10	at Alabama	4	0-1	.000	0-0	.000	0-0	.000	0-1-1	3.7	0	0	0	0	0	0	0	2.2
F 13	at LSU	10	1-2	.500	0-0	.000	0-0	.000	1-3-4	3.7	3	0	1	0	1	0	2	2.2
F 16	OLE MISS	13	1-1	1.000	0-0	.000	2-4	.500	3-5-8	3.9	2	0	1	1	1	0	4	2.2
F 20	KENTUCKY																	
F 24	MISSISSIPPI ST																	
F 27	at Missouri																	
M 1	at Auburn																	
M 5	VANDERBILT																	
TOTA	LS (25 gp / 1 gs)	281	19-38	.500	0-0	.000	18-34	.529	30-67-97	3.9	48	2	10	24	10	6	56	2.2

	Career Statistics • All Games																		
	GP-GS	Min	Avg	FG-A	Pct	3FG-A	Pct	FT-A	Pct	O-D-Tot	Avg	PF	FO	A	TO	Blk	Stl	Pts	Avg
2013-14	31-0	304	9.8	20-48	.417	0-0	.000	16-34	.471	24-50-74	2.4	55	0	6	14	9	7	56	1.8
2014-15	25-0	283	11.3	28-44	.636	0-1	.000	11-27	.407	34-42-76	3.0	62	1	5	18	9	1	67	2.7
2015-16	25-1	281	11.2	19-38	.500	0-0	.000	18-34	.529	30-67-97	3.9	48	2	10	24	10	6	56	2.2
TOTAL	81-1	868	10.7	67-130	.515	0-1	.000	45-95	.474	88-159-247	3.0	165	3	21	56	28	14	179	2.2

	Career Statistics • Conference Games Only																		
	GP-GS	Min	Avg	FG-A	Pct	3FG-A	Pct	FT-A	Pct	O-D-Tot	Avg	PF	FO	Α	TO	Blk	Stl	Pts	Avg
2013-14	15-0	157	10.5	11-23	.478	0-0	.000	11-20	.550	13-29-42	2.8	27	0	4	3	2	3	33	2.2
2014-15	18-0	208	11.6	17-31	.548	0-1	.000	6-18	.333	28-34-62	3.4	48	1	5	17	7	1	40	2.2
2015-16	13-1	146	11.2	9-22	.409	0-0	.000	7-16	.438	16-42-58	4.5	31	2	4	14	5	3	25	1.9
TOTAL	46-1	511	11.1	37-76	.487	0-1	.000	24-54	.444	57-105-162	3.5	106	3	13	34	14	7	98	2.1

### **Season Notes**

Played 16 minutes in season-opener against USC Upstate, scored 8 points on 4-for-4 shooting, tallying a career-high three assists ... corralled seven rebounds against SE Louisiana, scoring six points in 18 minutes of action ... scored eight points to go along with four rebounds and a block against A&M-CC (11/19) ... was one of two Bahamas' natives in the field for the Battle for Atlantis tournament, playing in all three games contested in his native country ... made first career start against Missouri, played season-high 21 minutes against the Tigers.

#### **Personal**

Tavario Miller was born Feb. 26, 1994, in Freeport, The Bahamas, to parents Gregory Miller and Pathrica Bain ... has two brothers, Dalano and Greg, and a sister, Tanishia ... majoring in university studies leadership.

### 2015-16 TEXAS A&M ROSTER

### **Alphabetical Roster**

	NAME	POS.	HT.	WT.	CL-EXP	HOMETOWN (HIGH SCHOOL / COLLEGE)
13	Juan Aparicio	G	6-4	196	Sr-1L	Bogota, Colombia (Second Baptist HS {Houston})
22	Frank Byers	G	5-9	168	Fr-HS	Dallas, Texas (South Oak Cliff HS)
21	Alex Caruso	G	6-5	186	Sr-3L	College Station, Texas (A&M Consolidated HS)
11	Anthony Collins	G	6-1	175	Sr (Grad.)-TR	Houston, Texas (Westbury Christian School / USF)
20	Chris Collins	G	6-2	178	So-1L	Friendswood, Texas (Friendswood HS)
34	Tyler Davis	С	6-10	265	Fr-HS	Plano, Texas (Plano West HS)
33	T.J. Distefano	G	6-2	150	FrHS	College Station, Texas (St. Joseph HS)
25	Kyle Dobbins	G	6-0	175	Sr-2L	Houston, Texas (Memorial HS)
0	Kobie Eubanks	G	6-5	218	Fr-HS	Fort Lauderdale, Fla. (Our Savior New American School [New York]
3	Admon Gilder	G	6-3	186	Fr-HS	Dallas, Texas (Madison HS)
1	D.J. Hogg	F	6-8	216	Fr-HS	Plano, Texas (Plano West HS)
23	Danuel House	G	6-7	212	Sr-1L	Fresno, Texas (Hightower HS / Univ. of Houston)
12	Jalen Jones	G/F	6-7	220	Sr-1L	Dallas, Texas (Kimball HS / SMU)
42	Tavario Miller	F	6-7	226	Jr-2L	Long Island, Bahamas (Wheatley HS {Houston})
10	Tonny Trocha-Morelos	С	6-10	229	So-1L	Cartagena, Colombia (Mayor Jose Celestino Mutis)

### **Numerical Roster**

	NAME	POS.	HT.	WT.	CL-EXP	HOMETOWN (HIGH SCHOOL / COLLEGE)
0	Kobie Eubanks	G	6-5	218	Fr-HS	Fort Lauderdale, Fla. (Our Savior New American School [New York]
1	D.J. Hogg	F	6-8	216	Fr-HS	Plano, Texas (Plano West HS)
3	Admon Gilder	G	6-3	186	Fr-HS	Dallas, Texas (Madison HS)
10	Tonny Trocha-Mor	elos C	6-10	229	So-1L	Cartagena, Colombia (Mayor Jose Celestino Mutis)
11	Anthony Collins	G	6-1	175	Sr (Grad.)-TR	Houston, Texas (Westbury Christian School / USF)
12	Jalen Jones	G/F	6-7	220	Sr-1L	Dallas, Texas (Kimball HS / SMU)
13	Juan Aparicio	G	6-4	196	Sr-1L	Bogota, Colombia (Second Baptist HS {Houston})
20	Chris Collins	G	6-2	178	So-1L	Friendswood, Texas (Friendswood HS)
21	Alex Caruso	G	6-5	186	Sr-3L	College Station, Texas (A&M Consolidated HS)
22	Frank Byers	G	5-9	168	Fr-HS	Dallas, Texas (South Oak Cliff HS)
23	Danuel House	G	6-7	212	Sr-1L	Fresno, Texas (Hightower HS / Univ. of Houston)
25	Kyle Dobbins	G	6-0	175	Sr-2L	Houston, Texas (Memorial HS)
33	T.J. Distefano	G	6-2	150	FrHS	College Station, Texas (St. Joseph HS)
34	Tyler Davis	С	6-10	265	Fr-HS	Plano, Texas (Plano West HS)
42	Tavario Miller	F	6-7	226	Jr-2L	Long Island, Bahamas (Wheatley HS {Houston})

### **Coaching & Support Staff**

**Head Coach:** Billy Kennedy (Southeastern Louisiana `86), 5<sup>th</sup> season **Associate Head Coach:** Rick Stansbury (Campbellsville (Ky.) College `82)

Assistant Coach: Kyle Keller (Oklahoma State `90) Special Assistant: Mitch Cole (MSU-Billings `92) Internal Operations: Peter Warden (Texas A&M '05) Athletic Trainer: Matt Doles (New Mexico '99) Assistant Coach: Amir Abdur-Rahim (SE Louisiana `04)
Student-Athlete Development: Barry Davis (Texas A&M `76)
Video Coordinator: Alex Lloyd (Pomona College '06)
Strength & Conditioning: Darby Rich (Alabama '92)

### PRONUNCIATION GUIDE

Name	Pronunciation
Juan APARICIO	ahh-PA-re-zio
D.J. <b>HOGG</b> HC	DEG [RHYMES WITH ROGUE]
DANUEL House	DAN-you-el
T TROCUA MORELOC	Tarres TDO also Mars AV/ Isa

### **Aggies by Class**

SENIORS	5
Juan Aparicio	
Alex Caruso	
Anthony Collins	
Kyle Dobbins	
Danuel House	
Jalen Jones	
JUNIORS	1
Tavario Miller	
SOPHOMORES	2
Chris Collins	_
Tonny Trocha-Morelos	
FRESHMEN	6
Frank Byers	
Tyler Davis	
T.J. Distefano	
Kobie Eubanks	
Admon Gilder	
D.J. Hogg	

### **Aggies by Height**

6'10"	Tyler Davis / Tonny Trocha-Morelos
6'8"	D.J. Hogg
6'7"	Danuel House / Jalen Jones / Tavario Miller
6'5"	Alex Caruso / Kobie Eubanks
6'4"	Juan Aparicio
6'3"	Admon Gilder
6'2"	Chris Collins / T.J. Distefano
6'1"	Anthony Collins
6'0"	Kyle Dobbins
5'9"	Frank Byers

### **Aggies by State**

TEXAS	1	. 1
	Frank Byers (Dallas)	
	Alex Caruso (College Station)	
	Anthony Collins (Houston)	
	Chris Collins (Friendswood)	
	Tyler Davis (Plano)	
	T.J. Distefano (College Station)	
	Kyle Dobbins (Houston)	
	Admon Gilder (Dallas)	
	DJ Hogg (Plano)	
	Danuel House (Sugar Land)	
	Jalen Jones (Dallas)	
FLORIDA		
	Kobie Eubanks (Fort Lauderdale)	

### **International Aggies**

BAHAMAS .		1
	Tavario Miller (Long Island)	
COLOMBIA		2

Juan Aparicio (Bogota)
Tonny Trocha-Morelos (Cartagena)

## **RADIO/TV SPEED CHART**



Kobie Eubanks

6-5 • 218 • Fr-HS
Fort Lauderdale, Fla.



D.J. Hogg
6-8 • 216 • Fr-HS
Plano, Texas



Admon Gilder

6-3 • 186 • Fr-HS
Dallas, Texas



Tonny Trocha-Morelos

6-10 • 229 • So-1L
Cartagena, Colombia



Anthony Collins

11 6-1 · 175 · Sr [Grad]-TR
Houston, Texas



Jalen Jones
12 6-7 • 220 • Sr-1L
Dallas, Texas



Juan Aparicio

6-4 · 196 · Sr-1L
Bogotá, Colombia



Chris Collins
6-2 • 175 • So-1L
Friendswood, Texas



Alex Caruso
6-5 • 186 • Sr-3L
College Station, Texas



Frank Byers
5-9 • 168 • Fr-HS
Dallas, Texas



Danuel House
6-7 • 212 • Sr-1L
Fresno, Texas



Kyle Dobbins

6-0 • 175 • Sr-2S
Houston, Texas



T.J. Distefano

6-2 · 160 · Fr-HS
College Station, Texas



Tyler Davis

6-10 · 265 · Fr-HS
Plano, Texas



Tavario Miller

6-7 · 226 · Jr-2L

Long Island, Bahamas



Billy Kennedy Head Coach



Rick Stansbury
Associate Head Coach



Kyle Keller Assistant Coach



Amir Abdur-Rahim
Assistant Coach