2015-16 SCHEDULE

OVERALL RECORDS 19-12 HOME: 14-4 • ROAD: 3-8 • NEUTRAL: 2-0

SEC RECORDS 10-8

HOME: 7-2 . ROAD: 3-6

	HUMER 7-2 RUADE 8	יייי	
NOVEMBE Fri. 13 Fri. 20 Wed. 25 Sat. 28	Chattanooga (SECN+) Murray St. (SECN+) High Point (ESPNU) at Seton Hall (FS1)	W W L	0 T-90-92 63-52 49-46 62-69
Tues. 1 Fri. 4 Tues. 8 Sat. 19 Tues. 22 Tues. 29	Oakland (SECN+) Kansas St. (SECN) Winthrop (SECN) Georgia Tech (SECN) Clemson (SECN) Robert Morris (SECN)	W W W W	86-82 66-68 74-64 75-61 71-48 79-67
JANUARY Sat. 2 Wed. 6 Sat. 9 Wed. 13 Sat. 16 Wed. 20 Sat. 23 Tues. 26 Sat. 30	* at Florida (ESPNU) * Missouri (SECN) * at Ole Miss (SECN) * Tennessee (SECN) * Texas A&M (ESPNU) * at Missouri (SECN) * Arkansas (SECN) * at LSU (ESPN) # at Baylor (ESPN2)	W L W W L L	63-77 77-59 71-72 81-72 45-79 60-57 0T-76-73 85-89 73-83
FEBRUARY Tues. 2 Sat. 6 Tues. 9 Sat. 13 Tues. 16 Sat. 20 Wed. 24 Sat. 27	* S. Carolina (ESPNU) * Auburn (SECN) * at Kentucky (ESPN) * at Miss. State (SECN) * Florida (ESPN) * at Vanderbilt (ESPN2) * at Auburn (SECN) * Ole Miss (SECN)	W W L W L L L W	69-56 65-55 48-82 66-57 53-57 67-80 81-84 80-66
MARCH Thur. 3 Sat. 5 Thur. 10 Fri. 11 Sat. 12 *-SE	* at S. Carolina (ESPN2) * Alabama (ESPN2) & vs. Miss. State (SECN) & vs. S. Carolina (SECN) & vs. Kentucky (SECN) EC games	W W W W	74-72 70-63 79-69 65-64 3:30 ET

GEORGIA: 19-12, 10-8 SEC vs. KENTUCKY: 24-8, 13-5 SEC



30 J.J. FRAZIER

DATE: Saturday, March 12 TIPOFF: Approx. 3:30 p.m. ET ARENA: Bridgestone Arena (17,804) LOCATION: Nashville, Tenn.



16.6 3.2

2.2 2.7

COACH: Mark Fox 125-101 in 7th season at UGA 248-144 in 12th season overall

(5-10; 155; Jr.; Glennville, Ga.)

COACH: John Calipari 207-44 in 7th season at UK 617-184 in 24th season overall

(5-9; 160; Soph.; Chicago, III.)

3 TYLER ULIS

0.5 G • F 15 ISAAC HUMPHRIES

NO. NAME PPG RPG NO. NAME PPG RPG

G

16.9

4.7

	(0 10) 100) 011 010111111111111111111111			(5 5, 155, 55, 51, 51, 51, 51, 51, 51, 51	
12	KENNY GAINES (6-3; 205; Sr.; Atlanta, Ga.) 13.2	3.2	G	23 JAMAL MURRAY 20.1 5. (6-4; 207; Fr.; Kitchener, Ontario)	.0
4	CHARLES MANN 10.5 (6-5; 215; Sr.; Alpharetta, Ga.)	4.2	G	13 ISAIAH BRISCOE 9.5 5 (6-6; 200; Fr.; Columbia, S.C.)	.2
1	YANTE MATEN 16.0 (6-8; 240; Soph.; Pontiac, Mich.)	8.1	F	22 ALEX POYTHRESS 10.3 6. (6-8; 230; Sr.; Clarksville, Tenn.)	.3
34	DEREK OGBEIDE 4.1 (6-8; 250; Fr.; Atlanta, Ga.)			1 SKAL LABISSIERE 6.8 3. (6-11; 225; Fr.; Port-au-Prince, Haiti)	.2
	OFF	ZĽ		BENCH	
25	KENNY PAUL GENO 2.7 (6-6; 210; Jr.; Booneville, Miss.)			00 MARCUS LEE (6-9; 224; Jr.; Antioch, Calif.) 6.7 6.	.5
32	MIKE EDWARDS 2.7 (6-9; 225; Fr.; Westland, Mich.)	3.3	F	35 DEREK WILLIS 7.7 3. (6-9; 220; Jr.; Mt. Washington, Ky.)	.8
24	HOUSTON KESSLER 2.1 (6-8; 225; R-Jr.; Newnan, Ga.)			25 DOMINIQUE HAWKINS 2.3 0. (6-4; 183; Fr.; Memphis, Tenn.)	.7
13	E'TORRION WILRIDGE 1.3 (6-6; 215; Fr.; Beaumont, Texas)			4 CHARLES MATTHEWS 1.8 1. (6-6; 189; Fr.; Chicago, III.)	.7

MEDIA COVERAGE

TV: SEC NETWORK

Brad Nessler (pbp); Dick Vitale (analyst); Shannon Spake (sideline);

RADIO: GEORGIA NETWORK

> Scott Howard (pbp); Chuck Dowdle (color); Tony Schiavone (producer)

Flagship: WSB AM 750; Sirius: 145; XM: 190

LIVE STATS: WWW.SEC.STATBROADCAST.COM

0 WILLIAM JACKSON II

(6-4; 185; Fr.; Athens, Ga.)

UK leads the all-time series with UGA, 120-26, including a 9-1 mark in SECTournament matchups.

UGA and UK are the only teams to reach the semifinals of the last three SECTourneys.

UGA leads the SEC and ranks No. 3 nationally in field goal percentage defense at .380.

On Jan. 1, UGA was No. 8 in the SEC and No. 158 nationally in rebound margin (+1.6). Now, UGA is No. 4 and No. 63 (+3.5).

Kenny Gaines and Charles Mann have led UGA to three straight double-digit SEC win tallies for the first time ever and its most home wins in a four-season stretch (53).



(7-0; 260; Fr.; Sydney, Australia)

TALE OF THE TAPE

STATISTIC	UGA	UK
Points Per Game	69.8	79.2
Opp. Point Per Game	68.2	67.6
Scoring Margin	+1.5	+11.6
Field Goal Pct.	.418	.478
Opp. Field Goal Pct.	.380	.397
3-Point Pct.	.364	.367
3-Pointers Per Game	6.4	6.8
Opp. 3-Point Pct.	.324	.330
Free Throw Pct.	.701	.676
Free Throws Per Game	17.2	15.3
Rebounds Per Game	39.5	39.1
Opp. Rebound Per Game	36.0	33.2
Rebound Margin	+3.5	+5.9
Assists Per Game	12.5	14.6
Turnovers Per Game	13.5	11.2
Assist-to-Turnover Ratio	0.9	1.3
Turnover Margin	-2.6	+1.2
Steals Per Game	4.9	5.5
Blocks Per Game	5.3	5.7

UGA QUICK FACTS

LOCATION	Athens, Ga.
ENROLLMENT	
FOUNDED	1785
CONFERENCE	Southeastern
NICKNAME	Bulldogs
MASCOT	Uga X
COLORS	Red & Black
PRESIDENT	

..... Jere W. Morehead (UGA J.D. '80)
FACULTY ATHLETICS REPRESENTATIVE
.................. David Shipley (Oberlin '72)

J. REID PARKER DIRECTOR OF ATHLETICS
......Greg McGarity (Georgia '76)

UGA: FIRST & STILL FOREMOST

- UGA was chartered on Jan. 27, 1785, and

 as the first state-chartered university in
 America serves as the birthplace of public higher education in the U.S.
- UGA's was chartered two years before the U.S. Constitution was signed and four years prior to George Washington's inauguration as our first President.
- UGA has been ranked among the nation's top-25 public universities by U.S. News & World Report every year since 2000.

PRO-NUN-SEE-A-SHUN GUY'D

25 Kenny Paul **GENO** (Jee-no)

15 **OSAHEN** (Oh-suh-hen) **IDUWE** (Ee-doo-way)

34 Derek **OGBEIDE** (Owhg-BAY-DAY)

1 YANTE (Yahn-tay)
MATEN (May-tin)

3 JUWAN (Jah-wahn) Parker

13 **E'TORRION** (Ee-tore-ee-un) Wilridge

BULLDOGS ADVANCE TO TAKE ON WILDCATS SEC TOURNEY SEMIFINALS

Georgia will look to continue its impressive late-season surge on Saturday when the Bulldogs face No. 16 Kentucky in the semifinals of the SECTournament. The Bulldogs and Wildcats will square at approximately 3:30 p.m. ET following the afternoon's first date between LSU and Texas A&M.

The Bulldogs and the Wildcats are the only two programs to reach the semifinals of the last three SEC Tournaments.

Georgia is currently riding the SEC's second-longest winning streak of five games – a trio of "Ws" against top-100 RPI opponents to end the regular season and victories over Mississippi State and South Carolina in SEC Tournament play.

More importantly, Georgia is in search of a quality win to push itself further into the NCAA bubble banter. In the Bulldogs' favor?

Georgia's non-conference strength of schedule ranks No. 6 nationally in the NCAA RPI. By comparison, the eight "last teams in" in the most quoted bracketology sport an average a non-con SOS of 140.

Georgia was 7-4 in non-conference play despite playing six of 11 games without a starter in the current rotation – Derek Ogbeide for five games and Kenny Gaines for one.

One indicator that UGA may be closer than most think is the KPI rankings – rumored to be a "favorite in the room" of the selection committee – which currently has the Bulldogs as the first team out of the bracket.

Georgia's balanced offensive attack features four Bulldogs averaging double figures in the scoring column. All told, that quartet has compiled 90 double-digit scoring outputs and 29 20-point performances this season.

Second-team All-SEC picks J.J. Frazier and Yante Maten lead the Bulldogs.

Frazier averages a team-high 16.9 ppg and is ranked among the SEC's top-10 in a league-high eight stats...basically everything but rebounds, blocks and field goal percentage.

KEEPING AN EYE ON

ENTERING TODAY'S GAME: AMONG UGA'S CAREER LEADERS

CHARLES MANN IS...

- 16 points from No. 14 Levi Stukes
- 29 points from No. 13 Trey Thompkins
- 4 assists from No. 7 Pertha Robinson
- 5 assists from co-No. 5s Vern Fleming and Dustin Ware

KENNY GAINES IS...

- 63 points from No. 18 Willie Anderson
- 5 3FGs from No. 4 Ezra Williams
- · 7 3FGs from No. 3 Litterial Green
- 31 3FGAs from No. 3 Ezra Williams

J.J. FRAZIER IS...

- 2 3FGs from No. 10 Kentavious Caldwell-Pope
- 3 3FGAs from No. 13Terrance Woodbury

Maten is contributing 16.0 ppg and is the top boarding Bulldog at 8.1 rpg. Maten is the only player ranked among the SEC's top-10 in scoring, rebounding, field goal percentage and free throw percentage.

Seniors Kenny Gaines (13.2 ppg) and Charles Mann (10.5 ppg) also are averaging double figures. Both Mann and Gaines have ascended into Georgia's top-20 career scoring leaders at No. 15 and No. 19, respectively.

Kentucky improved to 24-8 with Friday's win over Alabama in the SEC quarterfinals. The Wildcats were league co-champions with Texas A&M after finishing 13-5 in SEC play.

Tyler Ulis headlines the Kentucky roster as SEC Player and Defensive Player of the Year. The sophomore from Chicago averages 16.6 ppg and an SEC-leading 7.3 apg. However, freshman Jamal Murray is actually the Wildcats' leading scorer at 20.1 ppg, while Alex Poythress contributes 10.3 ppg.

SERIES HISTORY WITH THE WILDCATS

Kentucky owns 120-26 advantage in the alltime series between UGA and UK, including a 9-1 lead in SEC Tournament action.

G-GS No. Name FGs Pct. 3FGs Pct. Pct. PPG RPG A B S **FTs** 0 William Jackson II 1-2 1-2 2-2 1 1-0 .500 .500 1.000 5.0 0.0 0 0 1 Yante Maten 12-28 .429 0-0 .000 13-14 .929 12.3 9.0 1 3-1 4 0 4 Charles Mann 12-38 .316 1-6 .167 23-36 .639 8.0 3.5 23 0 3 6-5 4-17 3 2 12 Kenny Gaines 5-4 16-53 .302 .235 4-7 8.0 2.2 4 .571 13 E'Torrion Wilridge 0-0 0 1-0 0-0 .000 0-0 .000 .000 0.0 3.0 0 0 14 Brandon Young 0-0 2-3 15 Osahen Iduwe 2-0 0-1 .000 0-0 .000 .667 1.0 0.0 0 0 0 24 Houston Kessler 4-1 2-4 .500 2-3 .667 1-2 500 1.8 1.0 1 0 1 25 Kenny Paul Geno 3-1 0-0 .000 0-0 .000 0-0 .000 0.0 0.3 1 0 0 30 J.J. Frazier 5-2 6-23 .261 4-15 .267 6-8 .750 4.4 3.0 6 0 1 32 Mike Edwards 1-0 0-2 .000 0-0 .000 0-0 .000 0.0 1.0 0 0 0 33 Connor O'Neill 0-0 34 Derek Ogbeide 1-0 1-6 .167 0-0 .000 2-4 .500 7.0 0 0 0

Georgia and Kentucky last met in the SEC Tournament two years ago in the 2014 semifinals, with the Wildcats eliminating the Bulldogs, 70-58, at the Georgia Dome.

"Kentucky is a really good basketball team," Mark Fox said. "To win the game we needed to play very complete basketball. We didn't rebound it well enough and just couldn't get enough stops in the second half to win."

Georgia fought off Kentucky runs from the opening tip. The Wildcats opened the game on a 12-2 spurt, shooting 5-for-6 from the field during the four-minute span.

Georgia, however, used an 8-2 run midway through the half to bring the score to 19-15. After Kentucky constructed another run, the Bulldogs shrunk the deficit to 36-32 when Marcus Thornton hit a short jumper as time expired in the half.

A Kenny Gaines layup cut the Kentucky lead to just 41-39 five minutes into the second stanza before the Wildcats went on a 12-4 spurt capped by seven points off of offensive rebounds on three straight possessions to take a 53-43 lead.

Gaines cut the deficit to 56-48 with eight minutes remaining, but the Wildcats put together another 12-4 run to go up 16 points and secure their spot in the tourney final.

A complete box score from that game – as well as results from Georgia's SEC Tournament matchups and last 10 meetings Kentucky – can be found in the column to on the right-hand side of this page.

Kentucky also defeated the Bulldogs, 82-48, on Feb. 9 this season in Lexington. Yante Maten recorded his sixth double-double of the season with 16 points and 11 rebounds to lead Georgia.

The Wildcats used a hot shooting start to spark a 20-9 run and take a nine-point lead before the halfway point in the first half.

The Georgia defense then clamped down, holding Kentucky scoreless for more than six minutes, but the Bulldogs were only able to cut the lead to six.

Kentucky took control of the game in the later stages of the first half. The Wildcats closed the period on an 18-6 run to build a 42-24 edge at intermission.

Kentucky started fast in the second half as well, utilizing a 10-0 run to further increase the distance.

LAST TIME OUT

J.J. Frazier's late-game heroics led Georgia to a 65-64 comeback win against South Carolina Friday night in the quarterfinals of the SEC Tournament at Bridgestone Arena.

Frazier broke a double team near mid-court tying the score at 64-64 as time ran down on the shot clock. He then stole the ball on South Carolina's next possession with 2.1 seconds left in the game, while drawing a foul to earn a shot at the free throw line to win the game. The junior buried his first attempt, securing the win for the Bulldogs.

Frazier led the Bulldogs with 20 points, marking his 12th game this season with at least 20 points. Yante Maten added 17 points of his own and 12 rebounds, his team-leading ninth double-double of the campaign.

"That was a very good game against a terrific South Carolina team – a team that was playing without one of their best players and a team that I think belongs in the NCAA Tournament." Mark Fox said. "It was a battle. We didn't start the game well and credit goes to the South Carolina defense. They had us rattled, but we battled back and showed great resiliency."

The Gamecocks jumped out to a 16-11 lead and extended their lead to 11 with three minutes left in the half. Georgia ended the period on a strong note, cutting South Carolina's lead to 29-26 at the break.

The Gamecocks pushed the lead back to 11 points before Charles Mann and Frazier made things interesting, scoring five points to narrow the score to 45-43 and then tying things up with nine minutes to go after Frazier scored on a run out.

CAREER PPG RPG A No. Name G-GS **FGs** Pct. 3FGs Pct. FTs В S Pct. 0 William Jackson 0 0 1-0 .000 0-0 .000 0-0 .000 0.0 0.0 0 0-0 1 Yante Maten 4-2 19-39 .487 1-1 1.000 14-18 .778 13.3 3 8 8.8 0 4 Charles Mann 7-6 20-46 .435 3-9 .333 36-49 .735 11.3 3.0 20 0 5 6 12 Kenny Gaines 6-5 17-58 .293 10-31 .323 13-16 .813 2.3 4 9.5 0 0.0 1 13 E'Torrion Wilridge 1-1 1.000 1.000 2-0 1-1 0-0 .000 1.5 1 0 14 Brandon Young 0-0 15 Osahen Iduwe 0-0 24 Houston Kessler 4-0 1-2 .500 0-0 .000 0-0 .000 0.5 8.0 0 0 0 25 Kenny Paul Geno 4-2 1-5 .200 0-2 .000 1-2 .500 0.8 4.3 3 1 0 30 J.J. Frazier 6-3 25-57 .439 11-29 .379 17-20 .850 13.0 3.0 15 0 10 32 Mike Edwards 2-0 3-7 .429 0-0 .000 0-0 .000 3.0 2.5 0 1 1 33 Connor O'Neill 0-0 34 Derek Ogbeide 2-2 2-7 .286 0-0 .000 2-4 .500 3.0 3.0 0 0

> SERIES HISTORY

UK LEADS OVERALL:	120-26
UK LEADS IN SECTOURNEY:	1-9
UK LEADS LAST 10 MEETING	S: 8-2

SECTOURNAMENT MATCHUPS

43-51	at Knoxville	F	L	3/2/40
30-59	at Louisville	QF	L	2/26/43
29-57	at Louisville	1st	L	2/24/44
63-79	at Louisville	SF	L	3/4/50
79-92	at Nashville	SF	L	3/8/84
57-62	at Baton Rouge	F	L	3/13/88
68-95	at Memphis	F	L	3/9/97
60-69	at Atlanta	QF	L	3/12/04
60-56	at Atlanta	QF	W	3/15/08
58-70	at Atlanta	SF	L	3/15/14
63 79 57 68 60 60	at Louisville at Nashville at Baton Rouge at Memphis at Atlanta at Atlanta	SF SF F GF QF	L L L	3/4/50 3/8/84 3/13/88 3/9/97 3/12/04 3/15/08

LAST 10 MATCHUPS

LAST 10 MATCHUPS								
1/8/11	W	Athens	77-70					
1/29/11	L	at Lexington	60-66					
1/2412	L	Athens	44-57					
3/1/12	L	at Lexington	49-79					
3/7/13	W	Athens	72-62					
1/25/14	L	at Lexington	54-79					
3/15/14	L %	at Atlanta	58-70					
2/315	L	at Lexington	58-69					
3/3/15	L	Athens	64-72					
3/9/16	L	at Lexington	48-81					
	% -	SEC Tournament game						

LAST SECT MEETING

32

Kentucky 70, Georgia 58 3/15/14 • Atlanta, Ga.

58

6 7 2 8 200

GEORGIA (19-13) FGs 3FGs FTs Player Morris 4 0-0 0 0 0 0 1 Williams 0-0 0-0 1-2 Thornton 2-4 0-1 0-1 0 1 0 30 6-14 1-4 0-0 13 0 31 1 0 Gaines 1 Mann 4-10 1-4 3-4 0 24 Parker 0-1 0 15 0-0 0-0 0 0 0 Dixon Forte 2-2 0-0 0-0 4 1 0 0 Frazier 2-2 1-1 0-0 0 5 0 0 1-4 0-2 5-8 0 Diurisic 1 0 2 TÉAM

17-38 3-13 21-30 21 16

KENTUCKY (24-9)

Totals

Player	FGs	3FGs	FTs	Rb	Pf	Pts	Α	Τ	В	S	MP
Young	6-8	2-4	0-0	3	3	14	0	1	0	0	22
Randle	4-10	0-0	4-7	11	3	12	1	2	0	1	32
Johnson	3-6	0-0	0-4	8	2	6	0	3	0	1	23
Aa. Harrisor	n 7-10	4-7	4-5	1	2	22	2	0	0	0	36
An. Harrison	า 5-10	2-2	0-0	5	0	12	9	3	0	0	37
Lee	0-2	0-0	0-0	1	2	0	0	0	0	0	6
Polson	1-2	1-2	1-2	1	1	4	0	0	0	0	10
Hood	0-0	0-0	0-0	0	1	0	0	1	0	0	1
Cauley-Stein	n 0-1	0-0	0-0	3	4	0	0	0	2	0	13
Poythress	0-2	0-1	0-0	1	3	0	0	0	0	0	15
Floreal	0-0	0-0	0-0	0	0	0	0	0	0	0	1
Hawkins	0-0	0-0	0-0	0	1	0	0	0	0	0	2
Long	0-0	0-0	0-0	0	0	0	0	0	0	0	1
Willis	0-0	0-0	0-0	0	0	0	0	0	0	0	1
TEAM				2							
Totals	26-51	I 9-16	9-18	36	22	70	12	10	2	2	200

Score by Periods 1st 2nd Total Deadball Reb. Tot Georgia 32 36 58 Georgia 4 Kentucky 36 34 70 Kentucky 70

Points in the paint Points off turnovers 24 30 2nd chance points 2 7 Bench points 23 4

Officials: Tony Greene, Mike Nance, Lee Cassell. Att:20,330.

DOUBLE-DIGIT DOGS

Į			
	POINTS Yante Maten J.J. Frazier Kenny Gaines Charles Mann Mike Edwards Kenny Paul Geno Derek Ogbeide Juwan Parker	SEASON 27 24 21 18 1 1 1 0	CAREER 32 42 66 70 1 1 1 6
	REBOUNDS Yante Maten Derek Ogbeide J.J. Frazier Houston Kessler Charles Mann Kenny Gaines	SEASON 10 2 1 1 0 0 0	CAREER 11 2 2 1 2 1 1
	ASSISTS J.J. Frazier	SEASON 1	CAREER 1
	DOUBLE-DOUBLES Yante Maten J.J. Frazier Charles Mann Kenny Gaines	SEASON 9 2 0 0	CAREER 10 2 2 1
	20-POINT GAMES J.J. Frazier Yante Maten Kenny Gaines Charles Mann	SEASON 12 10 6 1	CAREER 14 10 14 8
	30-POINT GAMES J.J. Frazier Kenny Gaines	SEASON 1 1	CAREER 2 1

LEADING THE DOGS

GAMES LEADING	PT.	REB.	AST.	BLK.	STL.			
Mike Edwards	0	2	0	4	2			
J.J. Frazier	14	6	21	1	17			
Kenny Gaines	3	2	2	6	7			
Kenny Paul Geno	0	1	4	2	7			
Osahen Iduwe	0	0	0	1	0			
William Jackson II	0	1	1	1	3			
Houston Kessler	0	2	1	4	3			
Charles Mann	2	3	13	0	6			
Yante Maten	12	21	0	20	7			
Derek Ogbeide	0	5	1	8	0			
E'Torrion Wilridge	0	1	1	3	1			
* – Includes when tied for team-high								

South Carolina took a 59-56 lead into the final media timeout before Georgia took its first lead of the game at the 3:03 mark with a free throw from Mann.

There were four ties and five lead changes in the closing minutes, lastly on a Frazier free throw with 2.1 seconds left. He intentionally missed the second attempt at the line and Mann intercepted a long pass from the Gamecocks as time expired.

BULLDOGS IN SEARCH OF 20TH WIN

Georgia is one victory shy of reaching the 20-win plateau for the third consecutive season. The Bulldogs have strung together a trio of 20-win campaigns one other time – from the 1995-96 through 1997-97 campaigns.

Mark Fox already is only the second Georgia coach to lead the Bulldogs to back-to-back 20-win efforts. Tubby Smith is the other, doing so in 1995-96 and 1996-97.

Fox has three 20-win performances in his first six seasons in Athens, second only to Hugh Durham in Georgia Basketball annals. Durham had four 20-win teams during his 17 seasons in Athens.

MANN SETS "GP" RECORD...SORT OF

Barring the most unforeseen of circumstances, Charles Mann will play in his 130th game for the Georgia Bulldogs on Saturday.

That represents the most ever by a fouryear Bulldog...and the second-most by any Georgia player.

G.G. Smith and Michael Chadwick both played in 129 games for Georgia from 1995-99, the current record for four-year players.

However, Marcus Thornton played in 133 contests in his five-season career. Thornton played in nine games in 2012-13 before redshirting due to an injury.

BULLDOGS HOT AT THE STRIPE

Georgia's five-game winning streak has been aided by excellent free throw shooting.

Over their past quintet of outings, Georgia has connected on 111-of-138 trips to the line, a stellar 80.4.

J.J. Frazier and Yante Maten have done much of the damage at the line. Frazier is 39-of-45 (.867) and Maten is 25-of-27 (.926).

Both players also had streaks of 20 consecutive makes during that span. Frazier was 12-of-12 against Alabama in the regular-season finale and 8-of-8 versus Mississippi State last night. Maten was 5-of-5 from the line in each of the first four contests in that stretch.

GEORGIA'S SECTOURNEY HISTORY

Georgia sports a 44-53 all-time record in 55 editions of the SEC Tournament.

The Bulldogs have compiled a 35-34 record in SEC Tournament action since the event resumed competition in 1979 following a 26-year hiatus from 1953-78.

The Bulldogs won the 1983 and 2008 SEC Tournaments and finished as runners-up in 1940, 1981, 1988 and 1997.

Georgia has advanced to the semifinals 15 times – fifth-most in league history – including each of the past three years. The only other time the Bulldogs have advanced to the SEC semifinals three straight seasons was from 1983-85.

Georgia's year-by-year results in the SEC Tournament can be found on Page 10 of these Game Notes.

DOGS' "D" HAS BEEN CONSISTENT

Georgia leads the SEC and is No. 3 nationally in field goal defense at 38.0 percent.

The Bulldogs have held 28 of 31 opponents under their season field goal percentage, with two opponents shooting in the 50s, seven shooting in the 40s, 19 shooting in the 30s and three shooting in the 20s.

During the 2015 calendar portion of the schedule, Georgia's opponents connected on a paltry 36.6 percent (218-of-596) of their shots from the field.

2015-16 GEORGIA BULLDOG ROSTER

NO.	NAME	HT.	WT.	CL.	POS.	HOMETOWN	PPG	RPG	NOTES
0	WILLIAM JACKSON II	6-4	185	Fr.	G	Athens, Ga.	1.1	0.5	First Athens signee since Carlos Strong and Terrell Bell ('92)
1	YANTE MATEN	6-8	240	Soph.	F	Pontiac, Mich.	16.0	8.1	Double-digits in 28 of last 34 games dating to last season
3	JUWAN PARKER	6-4	205	Jr.	G	Tulsa, Okla.	0.0	0.0	BBA in Management recieved 12/18; grad. school in Jan.
4	CHARLES MANN	6-5	215	Sr.	G	Alpharetta, Ga.	10.5	4.2	Among SEC career leaders, No. 3 in FTAs and No. 6 in FTs
12	KENNY GAINES	6-3	205	Sr.	G	Atlanta, Ga.	13.2	3.2	Nationally, No. 55 in 3FGs per game & No. 75 in 3FG pct.
13	E'TORRION WILRIDGE	6-6	215	Fr.	F	Beaumont, Texas	1.3	1.4	SEC-best five points vs. 25 S.C. in Athensall in first half
14	BRANDON YOUNG	5-10	160	Jr.	G	Atlanta, Ga.	0.2	0.0	Former walk-on awarded scholarship on Nov. 3
15	OSAHEN IDUWE	6-10	245	Soph.	F	Benin City, Nigeria	0.5	0.4	Began playing hoops in '09, same year Fox came to UGA
24	HOUSTON KESSLER	6-8	225	R-Jr.	F	Newnan, Ga.	2.1	2.8	2 starts & 4.9 mpg as FrSoph14 starts & 16.2 mpg as Jr.
25	KENNY PAUL GENO	6-6	210	Jr.	F	Booneville, Miss.	2.7	3.0	Third on the team in assists (46)astto-TO ratio of 2.4
30	J.J. FRAZIER	5-10	155	Jr.	G	Glennville, Ga.	16.9	4.7	Has four 20-point <i>second halves</i> – GT, UT, LSU & at AU
32	MIKE EDWARDS	6-9	225	Fr.	F	Westland, Mich.	2.7	3.3	Equaled his career high with 8 rebounds at Auburn
33	CONNOR O'NEILL	6-6	220	Fr.	F	Roswell, Ga.	0.0	0.0	PT in home games vs. Clemson, Mizzou, Auburn & Ole Miss
34	DEREK OGBEIDE	6-8	250	Fr.	F	Atlanta, Ga.	4.1	5.0	Starter for 12 games, including last nine contests

UGA MBB ACADEMICS

APR

946

946

960

986

* 990

* 990

* top-10 percent nationally

GSR

36

43

50

63

71

100

RELEASED

2009-10

2010-11

2011-12

2012-13

2013-14

2014-15



GEORGIA MAKING THE GRADE

Georgia has enjoyed great success both on the court and in the classroom during Mark Fox's tenure with the Bulldogs.

Georgia has three 20-win campaigns under Fox and is the midst of its winningest three-year stretch in SEC play ever (32 victories).

All told, 24 Bulldogs – including former NBA players Jarvis Hayes and Damien Wilkins – have graduated from UGA since Fox arrived in 2009. That tally features a current and former Bulldog who received their diplomas on Dec. 18.

Junior Juwan Parker (pictured above with Fox) earned his degree in Management, impressively in just two and a half years after his arrival in Athens. He will begin pursuing a master's degree

in Sport Management in January. Adrian Jones, who played for the Bulldogs from 1997-01, also secured his bachelor's in Recreation and Leisure Studies. Three more – Kenny Gaines, Houston Kessler and Charles Mann – are on track to add to that total in May.

Georgia's academic successes are evident in the two primary tracking systems of the NCAA – the Academic Performance Rate (APR) and Graduation Success Rate (GSR). The Bulldogs are one of two SEC schools to receive public recognition from the NCAA for having an APR among the nation's top-10 percent twice in the past three years. In October, the NCAA announced that Georgia has a 100 percent GSR for its 2014-15 measuring window.

Subtract out those totals and the Bulldogs' opposition made 45.8 percent (3203-of-6990) of their field goals attempted.

Georgia also held 15 of its 18 SEC foes under their season shooting performance.

In the league opener on Jan. 2, Florida became the first team to shoot a better percentage against the Bulldogs than otherwise. The Gators entered the game shooting 42.2 percent but hit 42.3 – yes, .1 of one percent better – versus Georgia.

Texas A&M was the first team to make half its attempts against UGA at 52.7 percent. Kentucky also did so, shooting 51.8 percent.

BETTER BOARDING BULLDOGS

Georgia's rebounding efforts have improved consistently this season.

The Bulldogs entered league action ranked No. 8 in the league and No. 158 nationally in rebounding margin at +1.6.

Georgia has since ascended to No. 4 in the SEC and No. 62 nationally at +3.5. More impressively, the Bulldogs were No. 2 in rebound margin in SEC play at +5.6.

Much of that improvement can be contributed to Georgia's youthful frontcourt performers – sophomore Yante Maten and freshmen Mike Edwards and Derek Ogbeide.

Maten upped his rebounding numbers from 7.5 rpg in games during the 2015 calendar to 8.3 rpg versus SEC foes. Ogbeide was at 3.2 rpg in Georgia's first 10 games but grabbed 5.9 rpg in SEC play, while Edwards jumped from 2.8 rpg to 3.7 rpg.

UGA IN MIDST OF MOST SEC SUCCESS

Georgia has extended its most successful stretch in Southeastern Conference play ever. The Bulldogs finished with a 10-8 league record and in the process:

- Posted their fourth straight .500 or better league record – the first time in 84 seasons of SEC play that Georgia has put together four consecutive .500 or better campaigns;
- Notched their third straight double-figure SEC win total – another program first;
- Improved their best-ever SEC win tallies over three-season (33) and four-season (42) spans.

Georgia was 11-7 and tied for third in the SEC last season. That followed a 12-6 record in 2013-14 when Georgia tied for second in the SEC and a 9-9 effort during 2012-13.

The Bulldogs' 23 combined wins in 2013-14 and 2014-15 also represent Georgia's winningest two-year SEC span.

MARK FOX FACTS



HEAD COACH MARK FOX

GEORGIA HIGHLIGHTS:

- Back-to-back 20-win seasons for just the third time UGA's 110 seasons of hoops.
- Second coach to lead UGA to consecutive 20-win seasons (Tubby Smith in 1995-96 and 1996-97).
- Three 20-win campaigns in six seasons at UGA (second-most to Hugh Durham's four 20-win teams in 17 seasons).
- 42 SEC wins since 2012-13, the winningest four-year stretch in program history.
- Three NBA Draft picks Travis Leslie and Trey Thompkins in 2011 and Kentavious Caldwell-Pope in 2013.
- All 16 seniors during his tenure have graduated from UGA.
- All told, 24 Bulldogs have received degrees from UGA during Fox's tenure, including former NBA players Jarvis Hayes and Damien Wilkins.

COACHING CAREER HIGHLIGHTS:

- ♦ Eight 20-win campaigns in 11 seasons as a head coach.
- ♦ Average of 22.2 wins per season.
- ♦ Eight post-season appearances five NCAA Tournament, one NIT and two CBI.
- Established what was then a record for best winning percentage in first three seasons as a DI MBB head coach (81-18=.818).
- ♦ Three-time WAC Don Haskins Coach of the Year (2005, 2006, 2007).
- Five conference Player of the Year honorees

 four WAC and one SEC.
- Twelve players who have gone on to play in the NBA, including first-round draft picks Kirk Snyder in 2004, JaVale McGee in 2008, Luke Babbitt in 2010 and Kentavious Caldwell-Pope in 2013.

SEASON-BY-SEASON RESULTS

NEVADA:			123-43 (.741)
SEASON	OVERALL	WAC	POST
2004-05	25-7	16-2 (1st)	NCAA
2005-06	27-6	13-3 (1st)	NCAA
2006-07	29-5	14-2 (1st)	NCAA
2007-08	21-12	12-4 (t-1st)	CBI
2008-09	21-13	11-5 (2nd)	CBI
GEORGIA		1	25-101 (.553)
SEASON	OVERALL	SEC	POST
2009-10	14-17	5-11 (6th)	
2010-11	21-12	9-7 (t-3rd)	NCAA
2011-12	15-17	5-11 (11th)	
2012-13	15-17	9-9 (t-8th)	
2013-14	20-14	12-6 (t-2nd)	NIT
2014-15	21-12	11-7 (t-3rd)	NCAA
2015-16	19-12	10-8 (t-6th)	
OVERALL		2	48-144 (.633)

BY THE NUMBERS

GEORGIA'S RECORD IS...

	Overall	SEC
Currently	19-12	10-8
at Stegeman Coliseum:	14-4	7-2
on the road:		
at a neutral site:	2-0	0-0
Day Games:	4-3	2-2
Night Games:	15-9	8- <u>6</u>
In November:		
In December:		
In January:	4-5	4-4
In February:	4-4	4-4
In March:	4-0	2-0
On Sunday:	0-0	0-0
On Monday:	0-0	0-0
On Tuesday:	4-3	1-3
On Wednesday:	4-1	3-1
On Thursday:	2-0	1-0
On Friday:		
On Saturday:		

GEORGIA'S RECORD WHEN...

GLONGIA S NECOND WIT		
	Overall	SEC
Leading at the half:	14-4	8-2
Trailing (or tied) at the half:	5-8	2- <u>6</u>
Shooting 50% or better:	5-3	2-1
Shooting less than 50%:	14-9	8-7
Opp. shooting 50% or better:	0-2	0-2
Opp. shooting 50% or less:	19-10	10- <u>6</u>
UGA outrebounds opponent:	15-3	12-3
Opponent outrebounds UGA:	3-9	0-5
Teams tied in rebounds:	1-0	0- <u>0</u>
UGA shooting >70% FT:	13-2	6-2
Game is decided by 1-4 points:	6-6	3-4
Game is decided by 5-10 points	s:5-2	4-0
Game is decided by >10 pts:	8-4	3-4
Scoring less than 50 points:	1-2	0-2
Scoring 50-59 points:	0-1	0-1
Scoring 60-69 points:		
Scoring 70-79 points:		
Scoring 80-89 points:	3-2	2-2
Scoring 90-99 points:		
Scoring > 100 points:	0-0	0- <u>0</u>
Allowing less than 50 points:	2-0	0-0
Allowing 50-59 points:	6-1	5-1
Allowing 60-69 points:		
Allowing 70-79 points:		
Allowing 80-89 points:		
Allowing 90-99 points:		
Allowing >100 points:	0-0	<u>0-0</u>
One player in double digits:	1-2	0-2
2 players in double digits:	4-0	1-0
3 players in double digits:		
4 or more players in double dig	<u> jits: 6-3</u>	<u>4-1</u>
UGA bench outscores opp. ber		
Playing overtime:		
Playing on television:	17-11	10-8

SPECIALTY STATS

	IN PT.	OFF TO	2ND CH	BENCH
Georgia	748	362	318	334
Opponent	718	399	283	534
Difference	+30	-37	+35	-200

Game-by-game breakdown on Page 10

A SPECIAL "SENIOR DAY" IN ATHENS

Kenny Gaines and Charles Mann will forever be remembered fondly in University of Georgia annals. The Peach State natives chose to attend their state university and help build the stature of Georgia Basketball. Over the past four years, they've done just exactly that.

In addition to the aforementioned firsts in SEC play, Gaines and Mann have helped lead the Bulldogs to back-to-back postseason bids and 53 victories at Stegeman Coliseum over the past four years – the winningest four-season home stretch in program history.

GAINES, MANN REWRITING RECORDS

Kenny Gaines and Charles Mann are consistently making moves on UGA's career scoring leaders ledger.

Mann entered the season at No. 36 among the Bulldogs' all-time points leaders and has ascended to No. 15. Gaines became Georgia's 46th 1,000-point scorer against Clemson on Dec. 22 and is now No. 19.

Mann now has 1,367 points, 16 points from No. 14 Levi Stukes.

Gaines currently has 1,285 points, 63 shy of No. 18 Willie Anderson.

A MASSIVE AMOUNT OF "PT"

Kenny Gaines and Charles Mann have played a significant roles since they arrived on campus in 2012.

Between them, Gaines and Mann have a combined 252 games played, 193 starts and 6,615 minutes played.

Much of those numbers have been compiled together.

Gaines and Mann have started together for 87 of Georgia's 97 contests since the beginning of the their sophomore year of 2013-14. All told, they have played 2,114 minutes and 17 seconds together at Georgia.

A POSITIVE BREAKOUT

Not that the media needs any self affirmation but the folks who predicted Yante Maten would be one of the nation's "breakout" players this season – including those at CBS, NBC and SI – are probably feeling pretty good.

Most expected Maten to up his contributions following the departure of senior frontcourt playing mates Nemanja Djurisic and Marcus Thornton.

He's done more than just that.

As a freshman a year ago, Maten averaged 5.0 points, 4.3 rebounds and 18.2 minutes per game for the Bulldogs.

This season, Maten has more than tripled his scoring (16.0 ppg) and also has upped both his rebounding (8.1 rpg) and playing time (29.9 mpg) by massive chunks.

Maten has posted five career-high scoring outputs this season, including four in the first seven games.

He improved from 13 points entering the year, to 17 points versus Chattanooga in the opener, to 21 points in back-to-back outings against Seton Hall and Oakland, and to 24 points versus Winthrop. Maten topped that mark with 25 points at Mississippi State on Feb. 13.

Maten's increased production can actually be traced back to last year's postseason. He notched his first double-double with 13 points and 10 rebounds against South Carolina in the SEC Tourney.

That opened an active 34-game stretch in which Maten has recorded:

- 28 of his 32 double-digit scoring outputs;
- All 10 of his 20-point performances;
- All 11 of his career double-figure rebounding efforts; and
- All 10 of his double-doubles.

J.J. ALMOST EVERYWHERE IN SEC STATS

J.J. Frazier is ranked among the Southeastern Conference's top-10 leaders in a leaguehigh eight of 11 major statistical categories.

The 5-10, junior from Glennville, Ga., is currently No. 4 in steals (1.5), No. 5 in assist-to-TO ratio (2.5), No. 6 in scoring (16.9), No. 7 in 3-point percentage (.400), No. 8 in free throw percentage (.810), No. 8 in 3-pointers per game (2.4), No. 9 in minutes (32.3) and No. 10 in assists (4.2).

The only categories without Frazier listed are field goal percentage, rebounds and blocked shots.

Trailing Frazier and ranked in seven top-10s is Stefan Moody of Ole Miss, followed by Kevin Punter of Tennessee, Ben Simmons of LSU and Tyler Ulis of Kentucky all with six.

FRAZIER TABBED TOP GEORGIA PLAYER

J.J. Frazier has been named the state of Georgia's men's college basketball Player of the Year by the Atlanta Tipoff Club.

Frazier is the Bulldogs' eighth recipient of the state's top hoops honor.

Vern Fleming was chosen in 1984, the initial year the award was given. Additional honorees include Jumaine Jones in 1999, Jarvis Hayes in both 2002 and 2003, Rashad Wright in 2004, Trey Thompkins in 2011 and Kentavious Caldwell-Pope in 2013.

FRAZIER CRANKS IT UP AFTER HALF

J.J. Frazier has shown quite the penchant for second-half scoring, with four 20-point **second-halves** this season.

Frazier poured in 22 of his season-high 35 points against Georgia Tech – the most points ever by a Bulldog against the Yellow Jackets – after the break on Dec. 19. He also scored 21 points in the second stanzas of matchups against Tennessee on Jan. 13 and at LSU on Jan. 26 and popped for 24 points following intermission at Auburn on Feb. 24.

BULLDOGS IN THE BPI & RPI

Through games of March 10, Georgia was No. 53 in the ESPN's BPI and No. 67 in the NCAA's RPI.

The Bulldogs' strength of schedule, which was ranked as the nation's toughest in both ledgers for a good bit of December, is No. 13 in the BPI and No. 27 in the RPI. Georgia's non-conference RPI was ranked No. 6.

FRAZIER 100 ASSISTS, 50 3s AGAIN

J.J. Frazier has 131 assists and 74 made 3-pointers, topping the century and half-century marks for the second consecutive year.

Last season, Frazier posted 104 assists and knocked down 50 3-pointers.

Frazier joins G.G. Smith as the only two Bulldogs to reach those milestones twice. All told, UGA players have accomplished that feat eight times as outlined below.

100 ASSIST, 50 "3" BULLDOGS SEASON PLAYER ASTS. 3FGS Litterial Green 62 1991-92 115 62 1995-96 Katu Davis 122 G.G. Smith 148 52 1996-97 1997-98 G.G. Smith 148 81 2000-01 D.A. Layne 108 65 2010-11 **Dustin Ware** 114 57 2014-15 J.J. Frazier 104 50 2015-16 J.J. Frazier 131 74

INJURIES AT AN INOPPORTUNE TIME

After a relatively injury-free preseason, the Bulldogs were bitten hard in the week of the season opener.

Following a Nov. 6 exhibition outing, freshman Derek Ogbeide (pronounced "Ohwg-Bay-Day") suffered a shoulder injury that kept him out of action for four weeks.

In addition, Juwan Parker, who started the first 14 games last season, has been held out of action since the exhibition due to soreness in his Achilles. Parker missed virtually the entire second half of last season due to that injury, which required offseason surgery.

The lateness of those changes forced Georgia to mix and match rotation combinations for much of the first several games.

OGBEIDE BACK, MAKING BIG STRIDES

Following the aforementioned injury-induced detour, Derek Ogbeide (pronounced "Ohwg-Bay-Day") has shown progressed steadily during the season.

Ogbeide enjoyed an impressive unofficial debut in a Nov. 6 exhibition win over Armstrong State with a game-high 10 rebounds in 19 minutes of action. He then suffered a right shoulder injury in practice and missed Georgia's first five games.

Ogbeide finally made his official premiere against Kansas State, checking at the 17:27 mark of the first half versus the Wildcats and playing two minutes in the contest.

"He was just cleared today a little before 2 o'clock," Mark Fox said. "I just wanted to get him 45 seconds here and there just to get him to relax and so he'd been out there before."

The day before the Kansas State contest Fox was asked about what Georgia was missing without Ogbeide.

"He would allow us to impose our size and physicality on people" Fox said.

Ogbeide now is doing just that.

Ogbeide is No. 16 among league leaders in stats for conference games only at 5.9 rpg games...despite being the only player in the top-20 averaging less than 20.0 mpg.

MANN BREAKS UGA FT RECORD

With his successful trip to the line at the 8:22 mark of the second half against South Carolina on Feb. 6, Charles Mann became Georgia's most prolific free throw shooter.

Mann broke Alec Kessler's UGA career record for free throw makes. In January, he broke Litterial Green's career attempts mark.

Mann also ranks among the SEC's top-10 in FTs and FTAs as outlined below.

SEC CAREER FREE THROW ATTEMPTS Rk. FTA Player Seasons FT 1. 1152 Pete Maravich, LSU 1968-70 893 892 Bailey Howell, MSU 1957-59 682 2. 876 Charles Mann, UGA 2013-16 604 3. 873 BJ McKie, SC 4. 1996-99 672 848 Carl Widseth, UT 1953-56 621 785 Ronnie Williams, UF 1982-84 546 7. 784 Jerry Harper, Bama 1954-56 473 773 Udonis Haslem, UF 1999-02 515 767 Allan Houston, UT 1991-93 651 744 Litterial Green, UGA 1989-92 548 10.

SEC CAREER FREE THROW MAKES

SEC CAREER FREE THROW WAKES						
FT	Player	Seasons	FTA			
893	Pete Maravich, LSU	1968-70	1152			
682	Bailey Howell, MSU	1957-59	892			
672	BJ McKie, SC	1996-99	873			
651	Allan Houston, UT	1990-93	767			
621	Carl Widseth, UT	1953-56	848			
604	Charles Mann, UGA	2013-16	876			
550	Kenny Walker, UK	1983-88	733			
549	Alec Kessler, UGA	1987-90	720			
548	Litterial Green, UGA	1989-92	744			
546	Ronnie Williams, UF	1982-84	785			
	893 682 672 651 621 604 550 549	FT Player 893 Pete Maravich, LSU 682 Bailey Howell, MSU 672 BJ McKie, SC 651 Allan Houston, UT 621 Carl Widseth, UT 604 Charles Mann, UGA 550 Kenny Walker, UK 549 Alec Kessler, UGA 548 Litterial Green, UGA	FT Player Seasons 893 Pete Maravich, LSU 1968-70 682 Bailey Howell, MSU 1957-59 672 BJ McKie, SC 1996-99 651 Allan Houston, UT 1990-93 621 Carl Widseth, UT 1953-56 604 Charles Mann, UGA 2013-16 550 Kenny Walker, UK 1983-88 549 Alec Kessler, UGA 1987-90 548 Litterial Green, UGA 1989-92			

MORE PT FOR KPG

Kenny Paul Geno entered the 2015-16 season with a career high of 21 minutes played against Missouri late last season.

This season, Geno is averaging 20.0 minutes of action per game. The Booneville, Miss., native has matched or bettered his previous career-most MP in 13 games, including a career-best of 35 versus Chattanooga.

MANN JOINS UGA TOP-10 ASSIST LIST

Charles Mann moved into Georgia's all-time top-10 assists leaders during the Bulldogs' Jan. 23 victory over Arkansas.

STAT RANKINGS

TEAM CATEGORIES

(SEC rankings through games of March 11) (NCAA rankings through games of March 10)

	OVERALL				C
STATISTIC	NO.	SEC N	ICAA	NO.	SEC
Scoring Off.	69.8	12	248	68.4	11
Scoring Def.	68.2	5	93	69.4	4
Scoring Margin	+1.5	10	167	-1.0	10
FG Pct.	.418	12	272	.398	13
Opp. FG Pct.	.380	1	3	.385	1
3FG Pct.	.364	4	79	.376	4
3FGs Per Game	6.4	11	225	6.6	11
Opp. 3FG Pct.	.324	2	69	.341	6
FT Pct.	.701	5	167	.685	7
Rebound Margin	+3.5	4	63	+5.6	2
Assists Per Game	12.5	11	211	11.6	11
TO Margin	-2.6	14	320	-3.3	13
Assist-to-TO	0.9	12	252	0.8	12
Blocks Per Game	5.3	4	20	4.9	5
Steals Per Game	4.9	13	296	4.8	11

INDIVIDUAL CATEGORIES

		ERAL		SE	С
STATISTIC		SEC N	ICAA	NO.	SEC
POINTS PER GAI	VIE				
J.J. Frazier	16.9	6	136	16.8	6
Yante Maten		9	191	15.5	10
Kenny Gaines	13.2			12.9	23
REBOUNDS PER					
Yante Maten	8.1	6	111	8.3	6
Derek Ogbeide	_			5.9	16
FG PERCENTAGE					
Yante Maten	.493	5	103	.445	9
FT PERCENTAGE					
J.J. Frazier	.810	8	128	.804	9
Yante Maten	_783	10			
3FG PERCENTAG	ìΕ				
J.J. Frazier	.400	7		.412	8
Kenny Gaines	.392	8	75	.391	10
3FGs PER GAME					
	2.7	4	55	2.8	5
J.J. Frazier	2.4	8	131	2.3	8
ASSISTS PER GA					
J.J. Frazier	4.2	10	139		
ASSIST-TO-TURI	NOVER	RAT	10		
J.J. Frazier	2.5	5	58	2.7	5
STEALS PER GAI	ME				
J.J. Frazier	1.5	4	137	1.7	3
BLOCKS PER GA	ME				
Yante Maten	1.9	4	56	1.8	5
MINUTES PLAYE	D				
J.J. Frazier	32.3	9		33.1	18

>UPDATED RECORDS

	CAREER POINTS					
Rk	. No.	Player	Seasons	G		
1	. 2,111	Litterial Green	1989-92	116		
5	. 1,679	Walter Daniels	1976-79	101		
10	. 1,451	D.A. Layne	1999-2001	91		
11	. 1,430	James Banks	1981-84	125		
12	. 1,414	Carlos Strong	1993-96	118		
13	. 1,396	Trey Thompkins	2009-11	89		
14	. 1,383	Levi Stukes	2004-07	115		
15	. 1,367	Ronnie Hogue	1971-73	77		
	1,367	Charles Mann	2013-16	129		
17	7. 1,349	Ezra Williams	2001-03	90		
18	. 1,348	Willie Anderson	1985-88	107		
19	. 1,285	Kenny Gaines	2013-16	123		
20	. 1,274	Charles Claxton	1992-95	116		
21	. 1,261	Eric Marbury	1979-82	110		
22	. 1,259	Bob Healey	1947-50	100		
23	. 1,253	Lavon Mercer	1977-80	106		
24	. 1,240	Jimmy Pitts	1963-65	78		
25	. 1,234	Jacky Dorsey	1975-76	52		

CAREER FREE THROW MAKES

Rk.	FT	Player	Seasons	FTA
1.	604	Charles Mann	2013-16	876
2.	549	Alec Kessler	1987-90	758
3.	548	Litterial Green	1989-92	744

CAREER FREE THROW ATTEMPTS

Rk.	FTA	Player	Seasons	FT
1.	876	Charles Mann	2013-16	604
2.	744	Litterial Green	1989-92	548
3.	720	Alec Kessler	1987-90	549

CAREER 3-POINT MAKES

Rk.	3FG	Player	Seasons	3FGA
1.	261	Levi Stukes	2004-07	683
2.	231	D.A. Layne	1999-01	583
3.	215	Litterial Green	1989-92	544
4.	213	Ezra Williams	2001-03	582
5.	208	Kenny Gaines	2013-16	551
6.	194	Dustin Ware	2009-12	536
7.	193	G.G. Smith	1996-99	500
8.	184	Bernard Davis	1991-94	453
9.	172	Jody Patton	1988-91	387
10.	149	K. Caldwell-Pope	2012-13	439
11.	147	J.J. Frazier	2014-16	383
12.	143	Ty Wilson	1992-95	383
	143	Ray Harrison	1996-99	412

CAREER 3-POINT ATTEMPTS

Rk.	3FGA	Player	Seasons	3FG
1.	683	Levi Stukes	2004-07	261
2.	583	D.A. Layne	1999-01	231
3.	582	Ezra Williams	2001-03	213
4.	551	Kenny Gaines	2013-16	208
5.	544	Litterial Green	1989-92	215
6.	536	Dustin Ware	2009-12	194
7.	500	G.G. Smith	1996-99	193
8.	453	Bernard Davis	1991-94	184
9.	439	K. Caldwell-Pope	2012-13	149
10.	427	Ray Harrison	1996-99	143
11.	400	Sundiata Gaines	2005-08	121
12.	387	Jody Patton	1988-91	172
13.	386	Terrance Woodbury	2006-09	132
14.	383	Ty Wilson	1992-95	143
	383	J.J. Frazier	2014-16	147

CAREER ASSISTS				
Rk.	Ast.	Player	Seasons	GP
1.	493	Rashad Wright	2001-04	119
2.	476	Sundiata Gaines	2005-08	123
3.	466	Litterial Green	1989-92	116
4.	440	G.G. Smith	1996-99	129
5.	400	Vern Fleming	1981-84	125
	400	Dustin Ware	2009-12	128
7.	399	Pertha Robinson	1993-96	107
8.	395	Charles Mann	2013-16	127

Mann distributed five buckets-to-be against the Razorbacks to up his career total to 355. That tied Donald Hartry, who was a member of Georgia's 1983 NCAA Final Four and 1984 and 1986 NIT teams, for the No. 10 slot.

Mann enters the Kentucky game with 395 assists, four shy of the current No. 7, Pertha Robinson and five away from co-No. 5s Vern Fleming and Dustin Ware.

MANN'S VERSATILITY NOT JUST HYPE

It's not uncommon to hear a comment like "Ya know, he could play all five positions."

Charles Mann has proven that isn't idle hyperbole when discussing his game, largely due to the aforementioned rotation shuffling early in the season following injuries to Derek Ogbeide and Juwan Parker.

Mann, one of two Bulldogs along with Yante Maten to start every game, got the nod at four different positions during the first eight games. He started at his natural '1' slot in five games but also did so at the '2' versus Winthrop, at the '3' against Georgia Tech and at the '5' - yes the '5' - against Chattanooga.

Against High Point, Mann saw action at all five spots. Perhaps most impressive was his defensive effort in several matchups with John Brown, the nation's No. 4 active scorer.

"He's been so unselfish and willing and has not complained one time," Mark Fox said.

SMALL IN STATURE, BIG ON BOARDS

J.J. Frazier grabbed 10 rebounds against Winthrop on Dec. 8. In the process, the junior became the most prominent name on a list of Division I players under 6-feet tall.

A year ago, Frazier was among seven players under 6-feet who recorded a double-figure rebounding effort. He hauled in 11 boards against Seton Hall.

With his effort against Winthrop, Frazier joined five other under-6-foot players with 10 or more boards at that point this season.

Frazier and Frank Mason III of Kansas are the only players in the nation under 6-feet to have a double-figure rebounding performance in each of the past two seasons. Mason had 10 boards against Texas Tech on Jan. 10 and 10 versus Michigan State last year.

GAINES, FRAZIER EARN SEC HONORS

Senior Kenny Gaines and Junior J.J. Frazier were tabbed as the SEC's Player of the Week on Nov. 23 and Dec. 21, respectively.

Gaines, who shared the accolade with Tyler Ulis of Kentucky, was selected after his career-high 35-point outburst against Murray State. Gaines accounted for a school-record 55.6 percent of UGA's points in the 63-52 win. He also equaled the No. 15 single-game scoring output by a Bulldog, as well as tying marks for No. 6 in 3-pointers made (7) and No. 5 in 3-pointers attempted (14).

Frazier was chosen after he scored 35 points against Georgia Tech, the highest output ever by a Bulldog against the Yellow Jackets. Frazier also dished out four assists, meaning he had a hand in 43 (57.3 percent) of the Bulldogs' 75 points in the contest. He scored 22 second-half points and converted on 8-of-8 attempts at the line in the final 1:29.

FRAZIER, GAINES POP FOR 35 EACH

Kenny Gaines poured in 35 points against Murray State on Nov. 20, and J.J. Frazier matched that versus Georgia Tech on Dec. 19.

They became the first pair of Bulldog teammates to score 35 points or more in a game during the same season.

Only four times has UGA had two 35-point performances in a single season. The other three instances involved a single Bulldog doing so.

In 1952-53, Zippy Morocco scored 38 points vs. Tennessee and 37 vs. Alabama. In 1974-75, Jacky Dorsey posted 43 vs. Southern Miss and 41 vs. LSU. In 1990-91, Litterial Green notched 38 vs. UCLA and 35 vs. Florida.

Frazier, who also scored a career-high 37 at Mississippi State on Jan. 24 last season, ioined the aforementioned trio of and Willie Anderson as the only five Georgia players to score 35 points or more on two occasions.

GAINES PUTS UP RECORD PERCENTAGE

Kenny Gaines scored 35 of Georgia's 63 points against Murray State on Nov. 20.

Gaines accounting for 55.6 percent of the Bulldogs' points against the Racers represented the largest chunk by a single player in program history.

Gaines' performance was just the eighth time a Bulldog has scored half of Georgia's points going as far back as complete records for UGA Basketball exist (beginning with the 1960-61 season) as outlined below.

50 PERCENT OF UGA'S POINTS

Player, points	Game info
Kenny Gaines, 35	63-52, Murray St. (11/20/15)
J.J. Frazier, 37	72-66, Miss. St. (1/24/15)
K. Caldwell-Pope, 32	63-68, LSU (3/14/13)
Travis Leslie, 34	66-78, Vanderbilt (3/12/10)
Levi Stukes, 20	38-50, Florida (3/2/05)
Willie Anderson, 36	71-65, Florida (2/10/88)
Donald Hartry, 31	62-61, Miss. St. (2/8/86)
Dominique Wilkins, 33	64-58, Ole Miss (2/27/82)

THE MOST...FOULS...EVER

A great deal of digging through dusty files (by intern Brandon Weiss) revealed that the 63 combined fouls against Chattanooga is likely the most ever in a Georgia game.

UGA archives provide complete box scores beginning with the 1960-61 season. No game since then – all 1.649 of them from the start of the 1960-61 campaign through the matchup with the Mocs - featured as many as fouls.

UGA'S ALL-SEC TANDEM...

Kenny Gaines and Charles Mann were both named preseason first-team All-SEC in voting of league coaches, becoming just the second duo of Bulldogs to earn first-team preseason honors since the recognition began prior to the 2004-05 season.

Travis Leslie and Trey Thompkins were first-team preseason All-SEC selections prior to the 2010-11 season.

Mann, who also was a first-team pick a year ago, is Georgia's first-ever two-time first-team preseason All-SEC selection.

A CHALLENGING NON-CONFERENCE

Georgia's non-conference strength of schedule has ranked among the nation's top-5 for almost the entire season.

The Bulldogs' 11 non-conference opponents this season averaged 19.3 wins a year ago with an average NCAA RPI of 115.

"Our goal was a non-conference schedule that would put us in a proper position with the strength of schedule numbers at the end of the season," Mark Fox said. "You never know what kind of season a team will have, but with the numbers from last year, I think we've been able to establish the strength of schedule we want and need."

Nine of the Bulldogs' non-conference opponents ranked No. 153 or better in the final 2014-15 NCAA RPI and only one team finished with an RPI in the 200s.

Last season's average RPI is the best by Georgia's non-conference foes since its 2001-02 non-conference opposition finished with an average RPI of 111 during 2000-01.

HOMEGROWN BULLDOGS

Eight of the 14 players on Georgia's 2015-16 roster are products of Peach State prep basketball.

The Bulldogs who are playing for their state university are: seniors Kenny Gaines (Whitefield Academy in Atlanta) and Charles Mann (Milton High in Alpharetta); juniors J.J. Frazier (Faith Baptist Christian Academy in Glennville), Houston Kessler (Landmark Christian High in Newnan) and Brandon Young (Marist School in Atlanta); and freshmen William "Turtle" Jackson (Athens Christian School), Connor O'Neill (Blessed Trinity Catholic High in Roswell) and Derek Ogbeide (Pepplebrook High in Atlanta).

BULLDOGS SIGN CRUMP, HARRIS

Tyree Crump and Jordan Harris, a pair of premier perimeter players generally regarded as top-100 national prospects, signed letters-of-intent with Georgia on Wednesday, Nov. 11.

Both players are from Southwest Georgia. Crump attends Bainbridge High, and Harris is from Seminole County High. "We are excited to welcome both Tyree and Jordan into our program," Mark Fox said. "They are both very talented basketball players from the state of Georgia who have grown up as fans of UGA and will now have the opportunity to play for the Dogs. We expect both of these guys to be great additions to our team."

Crump (6-2, 175) was named first-team All-State for Class 4A by the Atlanta Journal-Constitution as a junior after earning second-team recognition for Class 5A as a sophomore. Last season, Crump averaged 22.6 points, 4.7 rebounds and 3.3 assists per game for the Bearcats. That followed his averaging 22.4 points, 4.7 rebounds and 2.1 assists per game as a sophomore when Bainbridge reached the quarterfinals of the state tournament.

"Tyree is a very good athlete and has demonstrated a great ability to shoot and score," Fox said. "He is a very competitive young man who we certainly think will have a positive impact on our program in the very near future."

Harris (6-5, 175) was named 2015 Class 2A Georgia Player of the Year by the Georgia Sports Writers Association and the AJC after leading Seminole County to a state championship. Harris has been named All-State three times. He was a Class A honorable mention selection as a freshman and a second-team choice as a sophomore before Seminole County moved to Class 2A in 2014. Last season, Harris averaged 27.4 points, 11.2 rebounds, 7.2 assists, 3.6 steals and 1.9 blocks.

"Jordan brings an element of length and athleticism into our program that we are very excited about," Fox said. "He has the ability to play multiple positions and we love the fact that he led his high school team to a state championship last year."

B.Y. RECEIVES A SCHOLLY

Following two seasons as a walk-on, Brandon Young was placed on scholarship. Mark Fox announced the move during Georgia preseason banquet on Nov. 3.

Fox introduced each player on the Bulldogs' roster alphabetically before arriving at Young, the final name in that process.

"Brandon grew up in a family that loves the University of Georgia," Fox said. "He grew up – much like Houston (Kessler) – bleeding Red and Black. But what I love about 'B.Y.' – and I think our players would say the same thing – is that Brandon Young epitomizes everything that a Georgia Bulldog should be. He's a great student. He's a wonderful person. He is a terrific player. He is the best teammate – would everyone agree? – the best teammate on this team. Because of all that 'B.Y.' I think we should give you a scholarship tonight."

Young was then mobbed by his teammates.

UPDATED RECORDS

SEASON 3-POINT MAKES

Rk.	3FG	Player S	Season	3FGA
1.	93	Ezra Williams	2002	251
2.	91	D.A. Layne	2000	237
3.	85	Levi Stukes	2007	198
4.	84	Kentavious Caldwell-Pop	e 2013	225
5.	81	G.G. Smith	1998	186
6.	80	Bernard Davis	1994	178
	80	Kenny Gaines	2016	204
8.	77	Ezra Williams	2003	186
9.	75	D.A. Layne	1999	182
10.	74	J.J. Frazier	2016	185

SEASON 3-POINT ATTEMPTS

Rk.	3FGA	Player	Seasons	3FG
1.	251	Ezra Williams	2002	93
2.	237	D.A. Layne	2000	91
3.	225	Kentavious Caldwell-P	ope 2013	84
4.	214	Kentavious Caldwell-P	ope 2012	65
5.	204	Kenny Gaines	2016	80
6.	198	Levi Stukes	2007	85
7.	186	G.G Smith	1998	81
	186	Ezra Williams	2003	77
9.	185	J.J. Frazier	2016	74
10.	182	D.A. Layne	1999	75
	182	Dustin Ware	2012	55

SEASON ASSISTS

Rk.	Ast.	Player	Seasons	GP
1.	169	Pertha Robinson	1995	27
2.	154	Sundiata Gaines	2007	32
3.	153	Rashad Wright	2002	32
4.	152	Donald Hartry	1986	30
5.	150	Willie Anderson	1987	30
6.	149	Rashad Wright	2003	27
7.	148	G.G. Smith	1997	33
	148	G.G. Smith	1998	35
9.	145	Pertha Robinson	1996	30
10.	144	Gerald Crosby	1985	31
11.	143	Sundiata Gaines	2008	34
12.	139	Willie Anderson	1988	35
13.	133	Litterial Green	1989	31
	133	Gerald Robinson	2011	33
15.	131	J.J. Frazier	2016	31
16.	125	Gino Gianfrancesco	1972	24
	125	Barry Cohen	1971	25

SEASON BLOCKS

Rk.	Blk.	Player	Seasons	GP
1.	94	Charles Claxton	1995	28
2.	91	Richard Corhen	1984	30
3.	88	Lavon Mercer	1977	27
4.	83	Terrell Bell	1996	31
5.	76	Lavon Mercer	1980	27
6.	60	Antonio Harvey	1991	29
7.	58	Charles Claxton	1994	30
	58	Yante Maten	2016	31
9.	56	Lavon Mercer	1979	25
10.	51	Donte' Williams	2012	32

▶ GEORGIA'S ALL-TIME SEC TOURNAMENT RESULTS

1933 - ATLANTA (7 SEED)

2/24 1st L Tulane 46, Georgia 22

1934 – ATLANTA (9 SEED)

2/23 1st W Georgia 33, Georgia Tech 19 2/24 QF L Vanderbilt 46, Georgia 29

1936 - KNOXVILLE (10 SEED)

2/28 1st L Auburn 43, Georgia 26

1937 – KNOXVILLE (6 SEED)

2/26 1st L Tennessee 35, Georgia 11

1938 - BATON ROUGE (9 SEED)

3/3 1st L Tulane 47, Georgia 36

1939 - KNOXVILLE (2 SEED)

3/2 QF L LSU 50, Georgia 28

1940 - KNOXVILLE (3 SEED)

2/28 1st W Georgia 48, Auburn 41 2/29 QF W Georgia 45, Ole Miss 28 3/1 SF W Georgia 30, Alabama 28 3/2 F L Kentucky 51, Georgia 43

1941 - LOUISVILLE (9 SEED)

2/28 QF L Tennessee 41, Georgia 39

1942 - LOUISVILLE (7 SEED)

2/26 1st L Tennessee 62, Georgia 50

1943 - LOUISVILLE (10 SEED)

2/25 1st W Georgia 36, Ole Miss 27 2/26 QF L Kentucky 59, Georgia 30

1944 - LOUISVILLE (3 SEED)

2/24 1st L Kentucky 57, Georgia 29

1945 - LOUISVILLE (11 SEED)

2/28 1st L Ga.Tech 68, Georgia 49

1946 - LOUISVILLE (6 SEED)

 2/28
 1st W
 Georgia 36, Ga. Tech 30

 3/1
 QF W
 Georgia 45, Mississispipi State 44

 3/2
 SF L
 LSU 60, Georgia 41

1947 - LOUISVILLE (10 SEED)

2/27 1st L Tennessee 58, Georgia 45

1948 - LOUISVILLE (6 SEED)

3/5 QF L Ga. Tech 60, Georgia 57

1949 - LOUISVILLE (8 SEED)

3/4 QF L Tulane 92, Georgia 62

1950 - LOUISVILLE (6 SEED)

3/2 1st W Georgia 59, Ole Miss 58 3/3 QF W Georgia 52, Alabama 51 (OT) 3/4 SF L Kentucky 79, Georgia 63

1951 - LOUISVILLE (7 SEED)

3/1 QF L Vanderbilt 70, Georgia 60

1952 - LOUISVILLE (11 SEED)

2/28 1st L Vanderbilt 61, Georgia 49

1979 - BIRMINGHAM (7 SEED)

2/28 1st W Georgia 75, Mississippi State 72 3/1 QF L Auburn 95, Georgia 91 (4OT)

1980 - BIRMINGHAM (8 SEED)

2/27 1st L Auburn 79, Georgia 71

1981 - BIRMINGHAM (5 SEED)

3/4 QF W Georgia 88, Alabama 80 3/5 SF W Georgia 68, LSU 60 3/6 F L Ole Miss 66, Georgia 62

1982 - LEXINGTON (6 SEED)

3/6 QF L Alabama 85, Georgia 74

CHAMPIONS 1983 - BIRMINGHAM (6 SEED)

3/11 QF W Georgia 69, Ole Miss 55 3/12 SF W Georgia 79, Tennessee 60 3/13 F W Georgia 86, Alabama 71

1984 - NASHVILLE (8 SEED)

3/7 QF W Georgia 52, Mississippi State 49 3/8 SF L Kentucky 92, Georgia 79

1985 – BIRMINGHAM (2 SEED)

3/7 QF W Georgia 67, Tennessee 61 3/8 SF L Alabama 74, Georgia 53

1986 - LEXINGTON (6 SEED)

B/6 QF L Alabama 79, Georgia 59

1987 - ATLANTA (3 SEED)

3/6 QF W Georgia 65, Ole Miss 63 3/7 SF L LSU 89, Georgia 88 (2OT)

1988 - BATON ROUGE (7 SEED)

3/10 1st W Georgia 64, Mississippi State 43 3/11 QF W Georgia 65, Auburn 60 3/12 SF W Georgia 72, Florida 70 3/13 F L Kentucky 62, Georgia 57

1989 - KNOXVILLE (9 SEED)

3/9 1st W Georgia 83, Mississippi State 68 3/10 QF L Florida 62, Georgia 61

1990 - ORLANDO (1 SEED)

3/9 QF L Vanderbilt 78, Georgia 74 (OT)

1991 - NASHVILLE (5 SEED)

3/8 QF W Georgia 80, Vanderbilt 72 3/9 SF L Tennessee 85, Georgia 65

1992 - BIRMINGHAM (E4 SEED)

3/12 1st W Georgia 85, Ole Miss 66 3/13 QF L Arkansas 73, Georgia 60

1993 - LEXINGTON (E4 SEED)

3/11 1st W Georgia 87, Mississippi State 56 3/12 QF L Arkansas 65, Georgia 60

1994 - MEMPHIS (E4 SEED)

3/10 1st W Georgia 83, LSU 70 3/11 QF L Arkansas 95, Georgia 83

1995 – ATLANTA (E4 SEED)

3/10 QF L Alabama 68, Georgia 57

1996 - NEW ORLEANS (E2 SEED)

3/8 QF W Georgia 74, Tennessee 63 3/9 F L Misssisippi State 86, Georgia 68

1997 - MEMPHIS (E3 SEED)

3/6 1st W Georgia 75, LSU 54
3/7 QF W Georgia 65, Arkansas 63
3/8 SF W Georgia 78, South Carolina 63
3/9 F L Kentucky 95, Georgia 68

1998 - ATLANTA (E4 SEED)

3/5 1st W Georgia 79, Mississippi State 76 3/6 QF L Ole Miss 72, Georgia 67

1999 – ATLANTA (E4 SEED)

3/4 1st L Alabama 65, Georgia 58

2000 - ATLANTA (E6 SEED)

9 1st L Arkansas 71, Georgia 64

2001 - NASHVILLE (E3 SEED)

3/8 1st L LSU 63, Georgia 62

2002 - ATLANTA (E1 SEED)

3/8 QF L LSU 78, Georgia 76

2003 - NEW ORLEANS

Georgia did not participate

2004 - ATLANTA (E5 SEED)

3/11 1st W Georgia 73, Auburn 59 3/12 QF L Kentucky 69, Georgia 60

2005 - ATLANTA (E6 SEED)

3/10 1st L Mississippi State 76, Georgia 65

2006 - NASHVILLE (E6 SEED)

3/9 1st L Arkansas 80, Georgia 67

2007 - ATLANTA (E5 SEED)

3/8 1st W Georgia 80, Auburn 65 3/9 QF L Florida 74, Georgia 57

CHAMPIONS 2008 - ATLANTA (EG SEED)

3/13 1st W Georgia 97, Ole Miss 95 (OT)
3/15 QF W Georgia 60, Kentucky 56 (OT)
3/15 SF W Georgia 64, Mississippi State 60
3/16 F W Georgia 66, Arkansas 57

2009 - TAMPA (E6 SEED)

2 1st L Mississippi State 79, Georgia 60

2010 - NASHVILLE (E6 SEED)

3/11 1st W Georgia 77, Arkansas 64 3/12 QF L Vanderbilt 78, Georgia 66

2011 - ATLANTA (E4 SEED)

3/10 1st W Georgia 69, Auburn 51 3/11 QF L Alabama 65, Georgia 59 (OT)

2012 - NEW ORLEANS (11 SEED)

3/8 1st W Georgia 71, Mississippi State 61 3/9 QF L Vanderbilt 63, Georgia 41

2013 - NASHVILLE (8 SEED)

3/14 QF L LSU 68, Georgia 63

2014 – ATLANTA (3 SEED)

3/14 QF W Georgia 75, Ole Miss 73 3/15 SF L Kentucky 70, Georgia 58

2015 - NASHVILLE (3 SEED)

3/13 QF W Georgia 74, South Carolina 62 3/14 SF L Arkansas 60, Georgia 49

2016 - NASHVILLE (6 SEED)

3/10 2nd W Georgia 79, Mississippi State 69 3/11 QF W Georgia 65, South Carolina 64

2015-16 GEORGIA BULLDOGS (19-12)

INDIVIDUAL STATISTICS – ALL GAMES
HOME: 14-4 AWAY: 3-8 NEUTRAL: 2-0

No. Player	G-GS	MP-Avg.	FG-FGA	Pct.	3FG-FGA	Pct.	FT-FTA	Pct.	OR	DR1	Гот. -A vg.	PF-DQ	Α	TO	В	S	PtsAvg
30 J.J. Frazier	31-26	1000-32.3	155-375	.413	74-185	.400	141-174	.810	16	131	147-4.7	82-2	131	52	4	47	525-16.9
01 Yante Maten	31-31	928-29.9	185-375	.493	4-9	.444	123-157	.783	83	168	251-8.1	87-3	23	69	58	9	497-16.0
12 Kenny Gaines	30-30	898-29.9	129-335	.385	80-204	.392	57-79	.722	24	71	95-3.2	100-5	33	49	22	24	395-13.2
04 Charles Mann	31-31	894-28.8	82-217	.378	16-46	.348	145-208	.697	17	114	131-4.2	87-2	87	89	1	28	325-10.5
34 Derek Ogbeide	26-12	392-15.1	45-95	.474	0-0	.000	17-36	.472	45	86	131-5.0	46-1	12	32	20	2	107-4.1
25 Kenny Paul Geno	31-10	619-20.0	32-90	.356	12-46	.261	8-14	.571	25	69	94-3.0	54-0	46	19	13	19	84-2.7
32 Mike Edwards	31-1	503-16.2	36-81	.444	0-0	.000	11-35	.314	37	66	103-3.3	76-4	11	28	15	4	83-2.7
24 Houston Kessler	31-14	501-16.2	27-75	.360	2-18	.111	9-15	.600	33	55	88-2.8	64-1	9	21	13	10	65-2.1
13 E'Torrion Wilridge	30-0	265-8.8	14-25	.560	3-9	.333	8-18	.444	6	35	41-1.4	15-0	19	18	11	2	39-1.3
00 William Jackson I	l 29-0	190-6.6	9-37	.243	6-24	.250	9-12	.750	6	9	15-0.5	18-0	16	17	5	8	33-1.1
15 Osahen Iduwe	18-0	49-2.7	2-5	.400	0-0	.000	5-10	.500	3	5	8-0.4	15-0	0	2	1	0	9-0.5
14 Brandon Young	6-0	7-1.2	0-2	.000	0-0	.000	1-2	.500	0	0	0-0.0	1-0	1	2	0	0	1-0.2
33 Connor O'Neill	4-0	4-1.0	0-0	.000	0-0	.000	0-2	.000	0	0	0-0.0	0-0	0	0	0	0	0-0.0
TM TEAM									64	56	120-3.9	1		20			
Total	31		716-1712	.418	197-541	.364	534-762	.701	359	8651	224-39.5	646-18	388	418	163	153	2163-69.8
Opponents	31	·	686-1805	.380	227-701	.324	516-745	.693	361	7541	115-36.0	656-24	344	337	116	197	2115-68.2

BY PERIOD	1st	2nd	10T	Total
Georgia	986	1149	28	2163
Opponents	940	1148	27	2115

DEADBALL REBOUNDS	TOTAL
Georgia	112
Opponents	121

TEAM STATISTICS

OGA	011
2163	2115
69.8	68.2
+1.5	-
716-1712	686-1805
.418	.380
197-541	227-701
.364	.324
6.4	7.3
534-762	516-745
.701	.693
17.2	16.6
1224	1115
39.5	36.0
+3.5	
388	344
12.5	11.1
418	337
13.5	10.9
	-
0.9	1.0
153	197
4.9	6.4
163	116
5.3	3.7
136605	143970
18-7589	11-10379
-	2-14900
	69.8 +1.5 716-1712 .418 197-541 .364 6.4 534-762 .701 17.2 1224 39.5 +3.5 388 12.5 418 13.5 -2.6 0.9 153 4.9 163 5.3

UGA

OPP

PAGE 12 GEORGIA VS. SOUTH CAROLINA GAME NOTES

2015-16 GAME-BY-GAME TEAM STATS

							O+D=T	 -					(1/2/OT)	In	Off	2nd	Bench
Game	FGs	Pct.	3FGs	Pct.	FTs	Pct.	Reb.	Α	то	BL	ST	PF	PTS	Paint	T/0	Ch.	Pts.
Chattanooga	30-69	.435	12-30	.400	20-31	.645	15+22=37	11	16	2	9	33	39-35-18=92	32	25	14	40
Georgia	26-48	.542	10-10	.500	28-45	.622	8+28=36	12	21	11	11	30	31-43-16=90	30	18	13	17
Murray State	17-56	.304	4-23	.174	14-21	.667	10+27=37	8	9	2	8	24	27-25=52	20	9	3	14
Georgia	17-57	.298	8-22	.364	21-29	.724	15+32=47	9	10	4	4	21	29-34=63	14	13	9	14
High Point	19-64	.297	1-15	.067	7-17	.412	15+26=41	8	10	3	3	21	22-24=46	26	10	7	6
Georgia	13-44	.295	6-21	.286	17-20	.850	5+35=40	6	16	9	4	22	33-16=49	8	5	5	13
at Seton Hall	23-55	.418	6-20	.300	17-27	.630	13+21=34	8	10	4	6	17	30-39=69	30	15	10	11
Georgia	22-47	.468	6-18	.333	12-18	.667	6+25=31	11	13	2	2	24	30-32=62	20	11	8	6
Oakland Georgia	27-65 32-60	.415 .533	11-29 7-22	.379 .318	17-21 15-22	.810 .682	13+24=37 8+28=36	11 19	11 10	2 6	5 5	18 17	37-45=82 34-52=86	32 32	10 16	16 8	21 37
Georgia Kansas St.	23-59	.390	6-16	.375	16-24	.667	16+20=36	10	9	6	6	23	28-40=68	26	18	13	12
Georgia	23-55	.451	3-10	.300	17-25	.680	11+24=35	13	13	8	5	20	37-29=66	34	12	14	18
Winthrop	21-60	.350	8-23	.348	14-16	.875	8+25=33	10	12	4	6	26	25-39=64	16	14	12	25
Georgia	21-55	.382	3-15	.200	29-36	.806	14+30=44	17	14	7	6	16	33-41=74	28	17	7	13
Ga. Tech	20-51	.392	7-20	.350	14-17	.824	11+23=34	10	12	4	4	28	34-27=61	18	12	12	25
Georgia	24-50	.480	6-15	.400	21-32	.656	13+22=35	15	11	5	4	19	33-42=75	32	22	12	5
Clemson	16-59	.271	7-27	.259	9-11	.818	17+17=35	9	14	3	4	17	24+24=48	14	8	9	26
Georgia	25-48	.521	6-19	.316	15-19	.789	8+27=35	13	14	6	8	19	39+32=71	26	18	9	18
Robert Morris	22-58	.379	3-24	.125	20-30	.667	14+19=33	8	12	5	8	14	27-40=67	24	14	11	20
Georgia	31-57	.544	6-15	.400	11-13	.846	9+25=34	23	15	4	7	22	38-41=79	46	12	10	25
at Florida	22-52	.423	9-22	.409	24-42	.571	15+28=43	12	14	4	6	24	38-39=77	20	15	11	24
Georgia	21-59	.356	2-12	.167	19-27	.704	15+22=37	10	14	3	6	28	31-32=63	24	13	12	9
Missouri	19-55	.345	3-19	.158	18-23	.783	9+20=29	9	9 16	0	6	17 20	23-27=59	26	10 14	8	25
Georgia	29-53	.547	11-19	.579	8-10	.800	6+29=35	19		3	3 11		45-32=77	20	14	7	14
at Ole Miss Georgia	21-58 21-58	.362 .362	6-20 7-18	.300 .389	24-35 22-34	.686 .647	12+32=44 13+27=40	12 13	14 15	2 5	9	22 26	35-37=72 44-27=71	28 18	9	15 18	7 13
Tennessee	22-58	.379	6-23	.261	22-34	.846	6+22=28	12	13	0	10	25	35-37=72	24	20	0	23
Georgia	28-56	.500	12-19	.632	13-23	.565	11+32=43	13	20	5	4	23	28-53=81	18	14	12	7
Texas A&M	29-55	.529	11-22	.500	10-15	.667	10+29=39	21	10	3	9	20	38-41=79	30	27	8	25
Georgia	15-53	.283	4-18	.222	11-19	.579	14+20=34	8	15	2	2	13	23-22=45	20	6	13	13
at Missouri	19-53	.358	7-21	.333	12-19	.632	6+26=32	7	11	3	3	15	22-35=57	22	14	6	12
Georgia	24-61	.393	5-15	.333	7-10	.700	12+31=43	14	12	6	7	15	22-38=60	28	17	9	7
Arkansas	24-61	.393	8-19	.421	17-28	.607	9+28=37	14	12	6	8	23	25-29-9=73	16	11	3	21
Georgia	26-60	.433	8-20	.400	16-30	.533	13+33=46	13	13	5	6	23	28-36-12=76	20	14	5	2
at LSU	23-53	.434	6-19	.316	37-55	.673	9+29=38	11	9	0	7	22	33-56=89	32	15	7	14
Georgia	32-63	.508	6-23	.261	15-24	.625	7+29=36	7	12	5	6	33	30-55=85	42	9	12	13
at Baylor	24-53	.453	7-17	.412	28-36	.778	13+21=34	19	8	5 4	5 3	22 25	32-51=83	34	12 13	15 8	26 7
Georgia	25-50	.500	8-18 7-23	.444	15-26 13-19	.577 .684	8+20=28	22 9	10 14	9	3	23	35-38=73	30 22	12	12	13
S. Carolina Georgia	18-58 22-56	.393	7-23 8-22	.364	17-25	.680	13+24=37 13+31=44	11	13	9	9	23 19	23-33=56 33-36=69	22	14	16	8
Auburn	15-57	.263	6-30	.200	19-28	.679	9+31=40		11	4	4	24	22-33=55	18	13	4	13
Georgia	20-57	.351	2-9	.222	23-37	.622	12+36=48	9	8	9	8	20	31-34=65	34	10	10	12
at Kentucky	29-56	.518	10-21	.476	14-22	.636	10+24=34	13	7	7	8	20	42-40=82	28	15	12	22
Georgia	11-50	.220	3-11	.273	23-27	.852	16+20=36	5	15	0	0	20	24-24=48	14	2	10	11
at Mississippi St.	21-68	309	8-28	.286	7-11	.636	15+20=35	11	9	3	9	18	21-36=57	14	29	15	14
Georgia	25-54	.463	3-12	.250	13-17	.765	12+33=45	9	20	4	4	12	32-34=66	34	11	10	8
Florida	20-55	.364	5-25	.200	12-21	.571	11+29=40	10	6	10	4	13	19-38=57	22	7	9	9
Georgia	20-63	.317	8-21	.381	5-8	.625	16+30=46	15	10	3	4	17	25-28=53	12	6	23	5
at Vanderbilt	25-55	.455	7-21	.333	23-29	.793	9+30=39	15	5	3	5	17	37-43=80	28	4	9	12
Georgia	24-63	.381	8-18	.444	11-20	.550	13+25=38	12	7	5	3	23	28=39=67	24	8	8	6
at Auburn	22-56	.393	11-24	.458	29-39	.744	9+29=38	12	12	5	6	25	39-45=84	22	11	8	16
Georgia	26-64	.406	10-22	.455	19-28	.679	14+32=46	14	15	8	2	30	23-58=81	22	12	2	4
Ole Miss	22-56	.393	11-25	.440	11-15 18-24	.733	13+21=34	12 11	14 7	3 5	4 6	17 16	32-34=66 33-47=80	22	2 22	7 19	4
Georgia at S. Carolina	26-58	.448	9-26	.476		.750	14+24=38	11						28			<u>4</u> 11
Georgia	25-73 22-55	.342 .400	9-26 7-19	.346 .368	13-16 23-27	.813 .852	16+19=35 15+31=46	11 11	9 19	3 9	9 4	20 18	34-38=72 39-35=74	30 24	12 2	11 9	11
Alabama	21-53	.396	11-26	.423	10-18	.556	8+18=26	13	8	5	7	23	25-38=63	16	11	3	27
Georgia	20-53	.377	4-15	.267	26-32	.813	19+29=48	15	15	2	3	19	27-43=70	24	6	13	7
vs. Mississippi St.	23-62	.371	8-24	.333	15-18	.833	10+28=38	14	13	2	4	22	34-35=69	22	9	7	29
Georgia	24-55	.436	7-20	.350	24-28	.857	5+30=35	12	10	4	6	20	42-37=79	26	13	7	5
vs. South Carolina	24-62	.387	6-19	.316	10-15	.667	16+22=38	7	14	4	10	23	29-35=64	28	13	17	11
Georgia	21-54	.389	3-12	.250	20-27	.741	14+25=39	7	15	5	2	16	26-39=65	34	16	15	9
_																	

2015-16 GEORGIA BULLDOG5 (10-8)

INDIVIDUAL STATISTICS – SEC GAMES ONLY HOME: 7-2 AWAY: 3-6 NEUTRAL: 0-0

NO. Player	G-GS	MP-Avg.	FG-FGA	Pct.	3FG-FGA	Pct.	FT-FTA	Pct.	OR	DR	Гот. -А vg.	PF-DQ	Α	TO	В	S	PtsAvg
30 J.J. Frazier	18-18	595-33.1	89-217	.410	42-102	.412	82-102	.804	10	80	90-5.0	52-2	74	27	1	31	302-16.8
01 Yante Maten	18-18	547-30.4	106-238	.445	3-6	.500	64-83	.771	48	101	149-8.3	44-2	14	40	33	4	279-15.5
12 Kenny Gaines	18-18	561-31.2	78-210	.371	50-128	.391	27-39	.692	19	39	58-3.2	58-3	22	31	9	13	233-12.9
04 Charles Mann	18-18	531-29.5	50-131	.382	10-31	.323	82-120	.683	8	72	80-4.4	53-1	47	50	0	14	192-10.7
34 Derek Ogbeide	18-10	306-17.0	35-73	.479	0-0	.000	14-28	.500	39	68	107-5.9	35-1	8	27	16	1	84-4.7
25 Kenny Paul Geno	18-3	325-18.1	19-50	.380	7-22	.318	1-4	.250	14	37	51-2.8	41-0	18	12	7	10	46-2.6
32 Mike Edwards	18-1	265-14.7	15-43	.349	0-0	.000	7-20	.350	27	39	66-3.7	42-3	9	10	9	3	37-2.1
24 Houston Kessler	18-4	262-14.6	12-42	.286	1-10	.100	4-8	.500	20	23	43-2.4	30-1	2	13	7	8	29-1.6
00 William Jackson I	I 17-0	88-5.2	3-18	.167	3-11	.273	4-6	.667	2	2	4-0.2	8-0	6	10	1	2	13-0.8
13 E'Torrion Wilridge	e 17-0	116-6.8	4-10	.400	2-4	.500	2-4	.500	3	18	21-1.2	5-0	9	10	4	0	12-0.7
15 Osahen Iduwe	8-0	21-2.6	1-3	.333	0-0	.000	2-6	.333	2	3	5-0.6	6-0	0	1	1	0	4-0.5
14 Brandon Young	3-0	5-1.7	0-1	.000	0-0	.000	0-0	.000	0	0	0-0.0	0-0	0	2	0	0	0-0.0
33 Connor O'Neill	3-0	3-1.0	0-0	.000	0-0	.000	0-2	.000	0	0	0-0.0	0-0	0	0	0	0	0-0.0
TM TEAM									43	32	75-4.2	1		13			
Total	18		412-1036	.398	118-314	.376	289-422	.685	235	514	749-41.6	375-13	209	246	88	86	1231-68.4
Opponents	18		397-1032	.385	141-414	.341	315-461	.683	189	459	648-36.0	368-14	211	187	70	119	1250-69.4

BY PERIOD	1st	2nd	10T	Total
Georgia	546	673	12	1231
Opponents	552	679	9	1250

DEADBALL REBOUN	NDS TOTAL
Georgia	66
Opponents	75

TEAM STATISTICS

	UUA	UFF
SCORING	1231	1250
Points per game	68.4	69.4
Scoring margin	-1.1	-
FIELD GOALS-ATT	412-1036	397-1032
Field goal pct	.398	.385
3 POINT FG-ATT	118-314	141-414
3-point FG pct	.376	.341
3-pt FG made per game	6.6	7.8
FREETHROWS-ATT	289-422	315-461
Free throw pct	.685	.683
F-Throws made per game	16.1	17.5
REBOUNDS	749	648
Rebounds per game	41.6	36.0
Rebounding margin	+5.6	-
ASSISTS	209	211
Assists per game	11.6	11.7
TURNOVERS	246	187
Turnovers per game	13.7	10.4
Turnover margin	-3.3	-
Assist/turnover ratio	0.8	1.1
STEALS	86	119
Steals per game	4.8	6.6
BLOCKS	88	70
Blocks per game	4.9	3.9
ATTENDANCE	77622	97943
Home games-Avg/Game	9-8625	9-10883

UGA

OPP

2015-16 SINGLE-GAME SUPERLATIVES

GEORGIA	TEAM	HIGHS	६ LOWS

CATEGORY	HIGH	LOW
Total Points:	90 vs. Chattanooga	45 vs. Texas A&M
1st Half Points:	45 vs. Missouri-1	22 vs. Missouri-2
2nd Half Points:	58 vs. Auburn-2	16 vs. High Point
Rebounds:	48 vs. Alabama, Auburn-1	28 vs. Baylor
FGs Made:	32 vs. LSU, Oakland	11 vs. Kentucky
FGs Attempted:	64 vs. Auburn-2	44 vs. High Point
FG Percentage:	.547 vs. Missouri-1 (29x53)	.220 vs. Kentucky (11x50)
3FGs Made:	12 vs. Tennessee	2 vs. Auburn-1, Florida-1
3FGs Attempted:	23 vs. LSU	9 vs. Auburn-1
3FG Percentage:	.632 vs. Tennessee (12x19)	.167 vs. Florida-1 (2x12)
FTs Made:	29 vs. Winthrop	5 vs. Florida-2
FTs Attempted:	45 vs. Chattanooga	8 vs. Florida-2
FT Percentage:	.857 vs. Mississippi St2 (24x28)	.533 vs. Arkansas (16x30)
Assists:	23 vs. Robert Morris	5 vs. Kentucky
Turnovers:	21 vs. Chattanooga	7 vs. Ole Miss-2, Vanderbilt
Blocked Shots:	11 vs. Chattanooga	0 vs. Kentucky
Steals:	11 vs. Chattanooga	0 vs. Kentucky
Personal Fouls:	33 vs. LSU	12 vs. Mississippi St1

OPPONENT TEAM HIGHS & LOWS

	OPPONENT LEANT INGLIS	- 10115
CATEGORY	HIGH	LOW
Total Points:	92 by Chattanooga	46 by High Point
1st Half Points:	42 by Kentucky	19 by Florida-2
2nd Half Points:	56 by LSU	24 by Clemson, High Point
Rebounds:	44 by Ole Miss-1	26 by Alabama
FGs Made:	30 by Chattanooga	15 by Auburn-1
FGs Attempted:	73 by S. Carolina-2	51 by Ga. Tech
FG Percentage:	.527 by Texas A&M (29x55)	.263 by Auburn-1 (15x57)
3FGs Made:	12 by Chattanooga	1 by High Point
3FGs Attempted:	30 by Auburn-1, Chattanooga	15 by High Point
3FG Percentage:	.500 by Texas A&M (11x22)	.067 by High Point (1x15)
FTs Made:	37 by LSU	7 by Mississippi St1, High Point
FTs Attempted:	55 by LSU	11 by Mississippi St1, Clemson
FT Percentage:	.875 by Winthrop (14x16)	.412 by High Point (7x17)
Assists:	21 by Texas A&M	7 by S. Carolina-3, Auburn-1, Missouri-2
Turnovers:	16 by Chattanooga	5 by Vanderbilt
Blocked Shots:	10 by Florida-2	0 by LSU, Tennessee, Missouri-1
Steals:	11 by Ole Miss-1	3 by Ole Miss-2, S. Carolina-1,
	•	Missouri-2, High Point
Personal Fouls:	33 by Chattanooga	13 by Florida-2

INDIVIDUAL HIGHS & LOWS

	INDIVIDUAL HIGHS 4	LUWS
CATEGORY	GEORGIA	OPPONENT
Total Points:	35 by J.J. Frazier vs. Ga. Tech	29 by Stefan Moody (Ole Miss-1)
	35 by Kenny Gaines vs. Murray St.	
Rebounds:	13 by Derek Ogbeide vs. Mississippi St1	16 by Damian Jones (Vanderbilt)
	13 by Yante Maten vs. Chattanooga	·
FGs Made:	10 by Yante Maten vs. Mississippi St1, Missouri-2, W	/inthrop 9 by Dusty Hannahs (Arkansas)
	10 by J.J. Frazier vs. LSU, Tennessee	9 by Jalen Hayes (Oakland)
	10 by Kenny Gaines vs. Murray St.	9 by Casey Jones (Chattanooga)
FGs Attempted:	21 by Yante Maten vs. Vanderbilt, Missouri-2	21 by Michael Carrera (S. Carolina-2)
3FGs Made:	7 by Kenny Gaines vs. Murray St.	7 by Max Hooper (Oakland)
3FGs Attempted:	14 by Kenny Gaines vs. Murray St.	14 by Max Hooper (Oakland)
FTs Made:	12 by J.J. Frazier vs. Alabama, Auburn-2	15 by Stefan Moody (Ole Miss-1)
FTs Attempted:	16 by J.J. Frazier vs. Auburn-2	19 by Tim Quarterman (LSU)
•	16 by Charles Mann vs. Chattanooga	
Assists:	11 by J.J. Frazier vs. Baylor	8 by Tyler Ulis (Kentucky)
		8 by Lester Medford (Baylor)
Blocked Shots:	6 by Yante Maten vs. Missouri-2	5 by Jimmie Taylor (Alabama)
Steals:	5 by J.J. Frazier vs. Auburn-1, Ole Miss-1	5 by Admon Gilder (Texas A&M)
Minutes:	41 by Charles Mann vs. Chattanooga	42 by Casey Jones (Chattanooga)

2015-16 RESULTS/SCHEDULE

					<i></i>		
DATE	OPPONENT	9	SCORE/TIP	UGA POINTS	UGA BOARDS	OPP POINTS	OPP. BOARDS
11/13	CHATTANOOGA	L	OT-90-92	22 Frazier	13 Maten	23 Burroughs-Cook, Jones	8 Ester
11/20	MURRAY ST.	W	63-52	35 Gaines	10 Maten	11 Three Players	7 Jones
11/25	HIGH POINT	W	49-46	13 Mann	8 Frazier, Wilridge	14 Cugini	8 Cugini
11/28	at Seton Hall	L	62-69	21 Maten	8 Maten	22 Whitehead	11 Delgado
12/1	OAKLAND	W	86-82	23 Frazier	8 Maten	23 Felder, Hayes	8 Felder, Gibson
12/4	KANSAS ST.	L	66-68	20 Maten	7 Kessler	17 Wade	8 Edwards
12/8	WINTHROP	W	74-64	24 Maten	12 Maten	21 Johnson	9 Okeke
12/19	GEORGIA TECH	W	75-61	35 Frazier	8 Kessler	14 Jackson	8 White
12/22	CLEMSON	W	71-48	18 Mann	5 Frazier, Gaines, Jackson	11 Nnoko	6 Nnoko
12/29	ROBERT MORRIS	W	79-67	20 Maten	7 Maten, Ogbeide	22 Pryor	8 Pryor
1/2	* at Florida	L	63-77	20 Maten	7 Frazier, Maten	18 Allen	12 Egbunu
1/6	* MISSOURI	W	77-59	16 Frazier	6 Four Players	19 Puryear	6 Gant
1/9	* at Ole Miss	L	71-72	20 Maten	10 Ogbeide	29 Moody	10 Three Players
1/13	* TENNESSEE	W	81-72	28 Frazier	8 Frazier, Maten	16 Mostella, Punter	8 Moore
1/16	* 15/14 TEXAS A&M	L	45-79	11 Maten	6 Edwards, Maten, Ogbeide	12 Caruso, Collins, Jones	12 Jones
1/20	* at Missouri	W	60-57	21 Maten	12 Maten	12 Phillips, Wright	7 Puryear
1/23	* ARKANSAS	W	OT-76-73	26 Frazier	12 Maten	24 Hannahs	10 Kingsley
1/26	* at LSU	L	85-89	26 Frazier	9 Mann	22 Simmons, Quarterman	14 Simmons
1/30	# at 17/18 Baylor	L	73-83	21 Frazier	7 Maten	17 Gathers	9 Gathers
2/2	* 25/23 S. CAROLINA	W	69-56	18 Maten	8 Maten	18 Thornwell	11 Thornwell
2/6	* AUBURN	W	65-55	16 Frazier	12 Maten	12 Bowers, Harris	13 Bowers
2/9	* at 22/21 Kentucky	L	48-82	16 Maten	11 Maten	24 Murray	7 Labissiere
2/13	* at Mississippi St.	W	66-57	25 Maten	13 Ogbeide	17 Weatherspoon	6 Sword, Ware
2/16	* FLORIDA	L	53-57	12 Gaines	9 Gaines	19 Allen	8 Leon
2/20	* at Vanderbilt	L	67-80	21 Frazier	10 Maten	17 Baldwin	16 Jones
2/24	* at Auburn	L	81-84	29 Frazier	8 Edwards, Maten	18 Granger	11 Granger
2/27	* OLE MISS	W	80-66	26 Frazier	10 Maten	19 Perez	9 Perez
3/3	* at S. Carolina	W	74-72	20 Gaines	9 Frazier	21 Kacinas	7 Chatkevicius
3/5	* ALABAMA	W	70-63	19 Maten	7 Mann	25 Hale	6 Norris
3/10	& vs. Mississippi St.	W	79-69	28 Frazier	8 Geno, Maten	19 Sword	10 Ware
		147	CE CA	20 Frazier	12 Maten	23 Thornwell	9 Chatkevicius
3/11	& vs. S. Carolina	W	65-64	ZU FIAZIEI	12 IVIALEII	23 I IIUIIIWEII	3 Gliatrevicius

[&]amp; Denotes SEC Tournament game (Nashville, Tenn.)

GEORGIA VS. SOUTH CAROLINA GAME NOTES

HE LAST TIME GEORGIA...

SCORING

Scored 30 points: see next

Scored 35 points: J.J. Frazier vs. Ga. Tech, 12/19/15 Scored 40 points: Vern Fleming (44) vs. Vanderbilt, 2/27/84

Scored 20 points/half: Kenny Gaines (20) and J.J. Frazier (24), 2nd vs. Auburn, 2/24/16 Scored 20 points in three consecutive games: Kenny Gaines (23 vs. Auburn, 23 vs. Ole

Miss and 20 vs. South Carolina) 2/24/16-3/3/16

Scored 20 points in four consecutive games: Yante Maten (21 vs. Seton Hall, 21 vs. Oakland, 20 vs. Kansas State and 24 vs. Winthrop) 11/28/15-12/8/15

Three players scored 20 points: Rashad Wright (25), Damien Wilkins (24) and Jonas Hayes (20) vs. Florida Atlantic, 11/25/03

Zero players in double figures: vs. Kentucky, 1/18/09

Five players in double figures: J.J. Frazier (23), Yante Maten (21), Charles Mann (15), Mike Edwards (14) and Kenny Gaines (10) vs. Oakland, 12/1/15

Six players in double figures: Steve Thomas (18), Ezra Williams (13), Chris Daniels (12), Jarvis Hayes (11), Rashad Wright (11) and Jonas Hayes (10), vs. Appalachian State,

UGA scored 60 points/half: 60 vs. Jacksonville State, 11/9/07

UGA scored 50 points/half: 58 vs. Auburn, 2nd, 2/24/16

UGA scored 100 points/SEC game: 101 at Florida, 2/22/95

UGA scored 100 points/non-SEC game: 107 vs. Jacksonville State, 11/9/07

UGA scored less than 20 points/half: 16 vs. High Point, 2nd, 11/25/15

UGA scored less than 50 points/game: 48 vs. Kentucky, 2nd, 2/9/16

FIELD GOAL SHOOTING

Made 10 field goals: 10 by Yante Maten vs. Mississippi State, 2/13/16 Attempted 20 field goals: 21 by Yante Maten vs. Vanderbilt, 2/20/16 UGA shot 60 percent/half: 60.0 (15x25), 2nd, vs. Robert Morris, 2/29/15 UGA shot 70 percent/half: 73.9 (17x23), 2nd, vs. Mississippi State, 2/12/14 UGA shot 60 percent/both halves: 60.0 (15x25) and 66.7 (16x24) vs. Chattanooga, 12/2/14

UGA shot 60 percent/game: 63.3 (31x49) vs. Chattanooga, 12/2/14 UGA shot under 20 percent/half: 13.6 (3x22) 2nd vs. High Point, 11/25/15 UGA shot under 30 percent/half: 28.0 (7x25) 1st vs. South Carolina, 3/11/16 UGA shot under 30 percent/game: 22.0 (11x50) vs. Kentucky, 2/9/16

Made 5 3-pointers: J.J. Frazier and Kenny Gaines vs. Ole Miss, 2/27/16

Made 6 3-pointers: Kenny Gaines vs. Auburn, 2/24/16 Made 7 3-pointers: Kenny Gaines vs. Murray St., 11/20/15 Made 8 3-pointers: Levi Stukes vs. Fresno State, 3/14/07

Attempted 10 3-pointers: 10 by Kenny Gaines vs. Ole Miss, 2/27/16

UGA made 10 3-pointers: 10 vs. Ole Miss, 2/27/16 UGA made 15 3-pointers: 17 vs. N.C. A&T, 12/28/08

UGA did not make a 3-pointer: vs. Ole Miss (0x6), 2/2/02 (449 games ago)

UGA attempted 30 3-pointers: 30 vs. Southern Miss, 1/15/12

UGA shot 60 percent 3FGs (min. 10 attempts): 63.2 (12x19) vs. Tennessee 1/13/16

UGA shot 50 percent 3FGs (min. 10 attempts): see above

GEORGIA FREE THROWS

Made 10x10 or better: 12x12 by J.J. Frazier vs. Alabama, 3/5/16 Made at least 10 free throws: 12 by J.J. Frazier vs. Alabama, 3/5/16 UGA shot 90 percent free throws (min. 10 atts): 90.5 (19x21) vs. Auburn, 3/7/15 UGA shot 100 percent free throws (min. 10 atts.): 12x12 vs. Vanderbilt, 1/14/89 UGA shot under 50 percent free throws: .455 (5x11) vs. Miss. State, 2/11/12 UGA made fewer than five free throws: 1 (3 att.) vs. Kentucky, 1/24/12 UGA did not score from the FT line: vs. East Tennessee State (0x1), 11/23/12 UGA attempted 50 free throws: 50 (made 33) vs. South Carolina, 1/22/14 UGA attempted five or fewer free throws: vs. East Tennessee State (0x1), 11/23/12

REBOUNDS

Had 15 rebounds: Trey Thompkins (17) vs. Alabama, 2/20/10 Had 20 rebounds: Tim Bassett (25) vs. Miss. State, 1/29/73 Had 30 rebounds: Bob Lienhard (32) vs. Sewanee, 12/3/68

Two players had double-figure rebounds: Yante Maten (12) and J.J. Frazier (10) vs.

Winthrop, 12/8/15

UGA had 50 rebounds: 57 vs. Mercer, 12/27/14

UGA had 60 rebounds: 68 vs. Long Island, 12/6/91, in Boulder, Colo.

Had 10 assists: 11 by J.J. Frazier vs. Baylor, 1/30/16 UGA had 30 assists: 32 vs. South Carolina State, 11/21/06 UGA had 5 or fewer assists: 5 vs. Kentucky, 2/9/16

BLOCKED SHOTS

Blocked 5 shots: 5 by Yante Maten vs. Auburn, 2/6/16 UGA blocked 10 shots: 11 vs. Chattanooga, 11/13/15

Had 5 steals: 5 by J.J. Frazier vs. Auburn, 2/6/16 UGA had 20 steals: 20 vs. USC Upstate, 11/14/08

DOUBLE FIGURES

Points & rebounds: Yante Maten (17 pts., 12 rebs.) vs. South Carolina, 3/11/16 Points & rebounds/consecutive games: Yante Maten vs. Missouri (21 pts., 12 rebs.), 1/20/16, and Arkansas (17 pts., 12 rebs.), 1/23/16

Points & assists: J.J. Frazier (21 pts., 11 asts.) vs. Baylor, 1/30/16

Two players had double-doubles: Marcus Thornton (17 pts., 11 rebs.) and Kenny Gaines (13 pts., 10 rebs.) vs. Mercer, 12/27/14

GEORGIA TURNOVERS

UGA committed 20 or more turnovers: 20 vs. Mississippi State, 2/13/16 UGA committed 25 or more turnovers: 25 vs. George Washington, 1/4/13 UGA committed 5 or fewer turnovers: 4 vs. Miss. State, 2/11/12 UGA committed fewer than 10 turnovers: 7 vs. Ole Miss, 2/27/16

MISCELLANEOUS

Led UGA in points, rebounds and assists: see below

Led UGA in points, rebounds, assists, and steals: J.J. Frazier (28 pts., 8 rebs., 4 asts & 3 stls) vs. Tennessee 1/13/16

Hit a last-second shot to win a game: Jeremy Price vs. St. Louis, 11/20/10

Played every minute: Sundiata Gaines vs. Tennessee, 2/16/08 Played 50 minutes: Charles Mann vs. Mercer, 12/27/14 Incurred a technical foul: Osahen Iduwe vs. Auburn, 2/24/16

OVERTIME

UGA won an overtime game at home: vs. Arkansas (76-73), 1/23/16 UGA won an overtime game on the road: vs. Alabama (66-65), 2/21/15 UGA lost an overtime game: vs. Chattanooga (90-92), 1/13/15 UGA played two overtimes: vs. LSU (84-87), 1/10/15

UGA played three overtimes: vs. Mercer (86-77), 12/27/14 UGA played four overtimes: vs. Auburn (91-95), 3/1/79

RANKINGS

Was ranked in the AP poll: January 10, 2011 (24th)

UGA played the No. 1 team in the AP poll: vs. Kentucky, 3/3/15, Lost, 64-72

Defeated a team ranked in the Top 10 of the AP poll, at home: 1/8/11, 77-70 over No. 10 Kentucky

Defeated a team ranked in the Top 10 of the AP poll, on the road: 1/17/04, 65-57 over No. 5 Kentucky

Defeated a team ranked 11-25 in the AP poll, at home: 2/2/16, 69-56 over No. 25 South

Defeated a team ranked 11-25 in the AP poll, on the road: 1/8/14, 70-64 (OT) over No. 21 Missouri

ODDITIES

Won two games in one day: March 15, 2008...defeated Kentucky, 60-56 in overtime and Mississippi State 64-60

Had a game postponed by w0eather: March 14, 2008...SEC Tournament second round game vs. Kentucky postponed because of damage to Georgia Dome caused by a category F2 tornado.

THE LAST TIME AN OPPONENT...

SCORING

Player scored 30 points: 32 by Kyle Wiltjer, Gonzaga, 11/26/14 Player scored 35 points: 35 by Jordan McRae, Tennessee, 3/2/13 Player scored 40 points: 44 by Kevin Martin, Western Carolina, 11/21/03

Three players with 20 points: Kay Felder (23), Jalen Hayes (23) and Max Hooper (21) of Oakland, 12/1/15

Six players with double-figure points: Marquis Estill (16), Gerald Fitch (14), Erik Daniels (12), Keith Bogans (12), Chuck Hayes (11) and Cliff Hawkins (11) at Kentucky, 2/11/03

No players with double-figure points: Miss. State, 3/5/14 Scored 100 points: 104 by Florida, 1/25/11 (2OT game)

Scored 100 points in regulation game: 101 by Vanderbilt, 3/1/00 (Vanderbilt won, 101-

89)

Non-SEC team to score 100 points: 107 by Texas, 1/23/94 (Texas won, 107-96)
Scored 50 points in a half: 51 by Baylor, 2nd, 1/30/16 (Baylor won, 83-73)
Scored less than 20 points in a half: 19 by Florida, 1st, 2/16/16 (Florida won, 57-53)
Scored less than 10 points in a half: 9 by South Carolina, 1st, 2/12/11 (UGA won 60-56)
Scored less than 50 points in a game: 48 by Clemson, 12/22/15

FIELD GOAL SHOOTING

Player made 10 field goals: 10 by Roquez Johnson, Miss. State, 1/24/15 Player attempted 20 field goals: 21 by Michael Carrera, South Carolina, 3/3/16

Shot 60 percent/game: see next

Shot 70 percent/game: 74.4 (29x39) by Iowa St., 3/17/04

Shot 50 percent/both halves: 50.0 (15x30) and 56.0 (14x25) by Texas A&M, 1/13/16

Shot 60 percent/half: 62.1 (18x29), 2nd by Florida, 2/27/10 Shot 70 percent/half: 81.0 (17x21), 2nd by lowa State, 3/17/04 Shot under 20 percent/half: 16.1 (5x31) by South Carolina, 2/22/14

Shot under 30 percent/both halves: 25.9 (25.9 in 1st, 26.7 in 2nd) by Auburn, 2/6/16

3-POINTERS

Player made 6 3-pointers: Jamal Murray, Kentucky, 2/9/16 Player made 7 3-pointers: Max Hooper, Oakland, 12/1/15 Player made 8 3-pointers: Jordan McRae, Tennessee, 3/2/13

Player attempted 10 3-pointers: 10 by Michael Carrera, South Carolina, 3/3/16

Opponent made 10 3-pointers: 11 by Auburn, 2/24/16 Opponent made 15 3-pointers: 15 by Kentucky, 3/1/12

Opponent did not make a 3-pointer: Miss. State (0x15), 3/5/14, 64 games ago

Opponent attempted 30 3-pointers: 31 by Auburn, 2/6/16

FREE THROWS

Player made 10 free throws: 13 by Tim Quarterman and 10 by Ben Simmons, LSU, 1/26/16

Player made 15 free throws: 15 by Stefan Moody, Ole Miss, 1/9/16 Player attempted 10 free throws: 10 by TJ Lang, Auburn, 2/24/16

Player attempted 15 free throws: 19 by Tim Quarterman and 17 by Ben Simmons, LSU, 1/26/16

Player shot 100 percent free throws (min. 8 atts): Stefan Moody, Ole Miss, (10x10)

Team shot 100 percent free throws (min. 10 atts.): 26x26 by Colorado, 12/28/13 Shot under 50 percent free throws: .412 (7x17) by High Point, 11/25/15

REBOUNDING

Player had 15 rebounds: 15 by Andre Roberson, Colorado, 11/28/11 Player had 16-20 rebounds: 16 by Damien Jones, Vanderbilt, 2/20/16

Two players with double figure rebounds: Sindarius Thornwell (11) and Michael Carrera (10), South Carolina, 2/2/16

Three players with double figure rebounds: Rasheed Brooks (10), Martavious Newby (10) and Sebastian Saiz (10), Ole Miss, 1/9/16

Opponent had 50 rebounds: 51 by Auburn, 2/18/09

DOUBLE-DOUBLES

Double-double, points & rebounds: Jordan Granger (18 pts., 11 rebs.), Aubum 2/24/16
Double double, points & assists: Anthony Collins (17 pts., 10 asts.), USF 11/30/12
Two players with double-doubles: Sindarius Thornwell (18 pts., 11 rebs.) and Michael
Carrera (11 pts., 10 rebs.), South Carolina, 1/9/16

Triple-double: Nick Calathes, Florida (20 pts., 13 rebs., 10 asts.), 1/28/09

ASSISTS

Player had 10 assists: 10 by Anthony Collins, USF, 11/30/12 Player had 15 assists:15 by Fred Jenkins, at Tennessee, 2/28/87

Opponent had 25 assists: 25 by Missouri, 1/2/10

Opponent had 30 assists: never

TURNOVERS

Opponent committed 25 turnovers: 25 by Texas A&M-Corpus Christi, 12/22/08 Opponent committed 30 turnovers: 30 by Valdosta State, 11/18/06 Opponent committed 6-10 turnovers: 8 by Alabama, 3/5/16

Opponent committed 6-10 turnovers: 8 by Alabama, 3/5/16
Opponent committed 5 or fewer turnovers: 5 by Vanderbilt, 2/20/16

BLOCKS

Player blocked 5 shots: 5 by Jimmie Taylor, Alabama, 3/5/16 Player blocked 10 shots: 10 by Jarvis Varnado, Miss. State, 1/12/08 Opponent blocked 10 shots: 10 by Florida, 2/16/16

STEALS

Player had 5 steals: 5 by Admon Gilder, Texas A&M, 1/13/16

Opponent had 20 steals: 20 at Kentucky, 2/27/94

Georgia 63,

	Georgia 90 – OT										
			/13/		· A	the	ns,	G	a.		
CHAT		DOG	A (1-								
Player	FGs	3FGs			Pf	Pt	Α	Т	В	SM	
McLean	1-4	0-2	0-0	5	5	2	2	3	0		20
Robertsor		1-3	0-0	1	5	5	1	1	0		13
Tuoyo	1-3	0-0	2-2	2	4	4	0	1	0		18
Pryor	4-10	4-6	6-6	1	4	18	1	2	0		38
Jones	9-17	1-2	4-7	6	5	23	3	4	1		42
Ester	1-6	0-1	0-0	8	2	2	0	2	1		32
Oldham	2-6	1-4	4-8	4	2	9	2	0	0		15
Burroughs-Coo		3-8	4-8	4	4	23		2	0		31
Woods	2-4	2-4	0-0	1	2	6	0	1	0	0 ′	16
TEAM				5							
Totals	30-69	12-30	20-31	37	33	92	11	16	2	9 22	25
GEOR	GIA (0-1)									
Player	FGs	3FGs	FTs	Rb	Pf	Pt	Α	Т	В	SM	Ρ
Mann	3-6	1-2	10-16	7	5	17	3	7	0		41
Geno	2-3	1-1	0-0	5	3	5	0	2	1		35
Maten	5-7	0-0	7-10	13	4	17	0	3	4		0-
Gaines	4-10	3-6	1-2	3	5	12	0	4	2		16
Frazier	6-14	4-8	6-7	2	4	22	8	3	1		34
Jackson	1-3	1-3	1-2	0	2	4	0	0	1		14
Wilridge	3-3	0-0	2-6	3	2	8	1	1	1		26
Kessler	1-1	0-0	0-0	1		2	0	1	1	0 1	12
Edwards	1-1	0-0	1-2	0	3	3	0	0	0	0	7
TEAM				2							
Totals	26-48	10-20	28-45	36	30	90	12	21	11	11 22	25
Score by	Periods			Total	D	eadb	all R	ebo	und	ds Tot	tal
Chattanoo	oga	39 3		92	С	hatta	noog	ја			8
Georgia		31 43	3 16	90	G	eorg	ia				8
		U'									
Points in 1	the pain			30							
Points off				18							
2nd chance				13							
Bench poi	ints		40	17							

Officials: Joe Lindsay, Tim Gattis, Vladimir Voyard-Tadal. Att: 5,925.

Chattanooga 92,


		Murray State 52 11/20/15 • Athens, Ga.									
MURR					• A	tne	ns,	G	a.		
IVIONN Player	FGs	3FGs	E (Z- FTs		Pf	Pt	Α	т	В	S	MΡ
McGhee	0-1	0-1	3-4	5	1	3	2	1	1	0	35
Moss	1-10 3-7	1-7 0-0	0-0 2-2	2	4 5	3 8	0	1	0	1	22 27
Langston Croaker	3-7 4-12	0-0	3-5	6	3	11	1	1	0	0	33
Jones	3-10	0-3	5-5	7	4	11	3	3	Ō	2	34
Sanchious		0-0	0-2	2	1	2	0	2	1	0	11
Culbreath Seymour	4-10 1-5	2-7 1-3	1-3 0-0	3	1 5	11 3	1	0	0	2	15 23
TEAM	1-5	1-3	0-0	3	5	3	'	'	U	'	23
Totals	17-56	4-23	14-21	37	24	52	8	9	2	8	200
GEOR						_		_	_	_	
Player Geno	FGs 1-3	3FGs 0-1	FTs 0-0	Rb	Pf	Pt 2	A	T	B	S	MP 24
Kessler	1-3	0-1	0-0 1-1	7 8	1	3	1	1	0	0	21
Maten	2-8	0-0	3-6	10	3	7	0	2	2	0	27
Gaines	10-18	7-14	8-10	3	3	35	0	1	0	1	31
Mann Jackson	0-7 1-3	0-0 0-1	2-4 2-2	4	2	2 4	3	2	0	1	22 7
Wilridge	0-0	0-0	0-0	1	1	0	Ó	ő	Ö	Ö	16
Iduwe	0-0	0-0	0-0	1	1	0	0	0	0	0	4
Frazier	1-11	1-6 0-0	5-6	2	3	8 2	2	3	0	0	22 26
Edwards TEAM	1-5	0-0	0-0	3	3	2	1	1	1	U	20
Totals	17-57	8-22	21-29	47	21	63	9	10	4	4	200
Score by F			2nd Tot			Iball I		und	ds	T	otal
Murray St Georgia	ate	27 29		52 63	Geo	ray St	ate				5 5
deorgia					GCOI	giu					
Points in t		MS		iA 14							
Points off				13							
2nd chanc		s	3	9							
Bench poi	nts		16	14							
Officials: A Murray, M						rent H	amp	ton.	Tec	hni	cals:

13		High Point 46									
	4	11	/25/						2		
HIGH	POIN			13	• ^	LIIC	113,	J	a.		
Player	FGs	3FGs	ÝΤs	Rb	Pf	Pt	Α	Т	В	SI	MP
Weary	5-17	1-2	2-4	6	3	13	1	3	1	1	36
Cugini	6-12 5-11	0-3 0-0	2-2 1-5	8 4	2	14 11	1	1	0	0	33 27
Brown Lindauer	0-10	0-0 0-7	0-0	2		0	2	0	0	0	34
McIntyre	1-2	0-7	0-2	4	2	2	1	2	Ö	0	15
White	0-2	0-0	0-0	1	Ō	0	Ó	0	Ō	0	8
Fox	0-1	0-1	0-0	1	0	0	0	0	0	0	2
Thompso		0-0	1-1	5	3	3	0	2	0	0	12
Perez-Laha Madison	m 1-4 0-1	0-1 0-0	0-0 1-3	4	3	2	3	1	0	1	25 8
TEAM	0-1	0-0	1-3	4	2	1	U	1	U	U	٥
Totals	19-64	1-15	7-17	41	21	46	8	10	3	3	200
GEOR											
Player	FGs	3FGs	FTs	Rb	Pf	Pt	A	Ţ	В		MP
Geno Kessler	1-8 0-2	1-5 0-2	0-0 0-0	2	1	3	0	2	2	1	22 24
Maten	0-2 2-5	0-2	0-0 4-4	4	5	8	0	3	2	1	19
Gaines	4-8	3-6	1-2	5	4	12	ŏ	ĭ	3	ò	33
Mann	2-7	1-2	8-8	3	3	13	2	3	1	1	31
Jackson	0-1	0-1	0-0	1	0	0	0	2	0	1	7
Wilridge Iduwe	1-2 0-0	0-0 0-0	0-0 1-2	8 1	1	2	2	2	0	0	21 2
Frazier	0-0 3-10	0-0 1-5	3-4	8	1	10	2	2	1	0	32
Edwards	0-1	0-0	0-0	2	5	0	ō	0	ó	0	9
TEAM				3	-	-		1	Ĭ	-	
Totals	13-44	6-21	17-20	40	22	49	-	16	9	-	200
Score by High Poin		1st 2 22	24 Tot	t al 46		iball I Poin		unc	ls	T	otal 5
Georgia	ı	33		49	Geo						3
		HP									
Points in			26	8							
Points off 2nd chan			10 7	5 5							
Bench po		3		13							
Officials:	Karl Hes	s, Kevin	Fehr,	Jeffe	ry Cla	ark. A	tt: 53	48.			

Georgia 49,

Seton Hall 69, Georgia 62 11/28/15 • Newark, N.J. A T B 1 0 0 0 2 1 1 0 1 GEORGIA (2-2) Player **FGs** 3FGs Rb Geno Kessler 4-4 2-3 3-3 0-1 13 4 0 0 1 0 Maten 3-7 0-1 Gaines 5-10 2-6 0-1 1-2 13 5 Mann 0-0 0-0 0-0 0-0 0-0 0-0 Jackson 0-0 0-0 Wilridge Iduwe 0 2 3 1 2-11 1-2 4 Frazier 4 2 3 Edwards TEAM 0-0 0-0 0 Totals 22-47 6-18 12-18 31 24 62 11 13 2 2 200 SETON HALL (5-1) Player FGs 3FGs FTs Rb Rodriguez 5-8 1-2 0-1 0 Sanogo 0-4 0-0 0-2 8 A T 2 1 2 1 1 2 3 1 0 3 0 0 0 0 **Pf Pt** 5 11 3 0 B SI 0 2 0 0 18 35 Sanogo Delgado Delgado 1-2 Carrington 7-13 3-4 5-10 5-5 0-1 1-4 3 0 1 3 0 1 1 2 1 3 0 0 2 0 20 22 6 2 0 2 Whitehead 7-19 3-10 0-0 0-0 1-2 0-0 2-2 1-1 5 Anderson 0-1 Gordon 3-7 0 Singh TEAM 0-1 23-55 6-20 17-27 34 17 69 8 10 4 6 200 Totals 1st 2nd Total **Deadball Rebounds** Score by Periods Total 32 Georgia Georgia Seton Hall 30 39 69 Seton Hall UGA SHU Points in the paint Points off turnovers 20 11 30 15 2nd chance points 10 Bench points 6 11 Officials: Mike Roberts, Joe Lindsey, Brent Hampton. Att: 6,553.

	5		Georgia 86, Oakland 82 12/1/15 • Athens, Ga.										
				2/ 1/	י כו	AL	nei	15,	G	1.			
	OAKL				ъ.	ъ,	ъ.		_	_	٠.		ı
	Player	FGs	3FGs 0-2	FTs	Rb	Pf 2	Pt 4	A 2	Ţ	В		MP	ı
	Dorsey-Walke	9-13	0-2 1-2	2-2 4-5	8	4	23	1	3	0	2	38 34	ı
	Hayes						23 11	0	3			30	ı
	Gibson	4-11	0-0	3-4	8	5				2	1		ı
	Daniels	0-3	0-2	0-0	2 5	1	0	1	1	0	0	12	ı
	Felder	6-20	3-9	8-10		3	23	5	1	0	0	39	ı
	Hooper	7-14	7-14	0-0	1	0	21	2	2	0	1	31	ı
	Brechting	0-0	0-0	0-0	1	1	0	0	0	0	0	6	ı
	Cumberlan		0-0	0-0	2	0	0	0	1	0	0	1	ı
	Olujobi	0-0	0-0	0-0	0	2	0	0	0	0	0	9	ı
	TEAM Totals	27-65	44.00	47.04	4	18	00	11		3	_	200	ı
	Iotais	27-65	11-29	17-21	37	18	82	11	11	3	5	200	ı
	GEOR	GIA (3-2)										ı
	Player	FGs	3FGs	FTs	Rb	Pf	Pt	Α	Т	В	SI	MP	ı
- 1	Geno	0-3	0-3	0-0	4	0	0	2	0	0	0	21	ı
	Kessler	1-2	1-1	0-0	1	2	3	ō	1	Õ	Õ	-8	ı
	Maten	6-12	0-1	9-10	8	2	21	1	0	3	Ō	34	ı
	Gaines	4-8	2-4	0-0	2	4	10	3	1	1	1	34	ı
	Mann	5-8	1-2	4-8	4	2	15	5	2	Ó	3	31	ı
	Jackson	0-2	0-2	0-0	1	0	0	1	0	Õ	Õ	9	ı
	Wilridge	0-2	0-2	0-0	2	Õ	Õ	1	Õ	Õ	Õ	9	ı
	Iduwe	0-0	0-0	0-0	ō	ĭ	Õ	ò	1	Õ	ŏ	2	ı
	Frazier	9-15	3-7	2-2	5	3	23	6	1	1	1	29	ı
	Edwards	7-8	0-0	0-2	6	3	14	Ô	3	i	Ö	29	ı
	TEAM	, 0	0 0	0 2	3	·		·	1	•	٠	20	ı
	Totals	32-60	7-22	15-22	36	17	86	19		5	5	200	ı
.	Score by F	Periods	1st 2	2nd Tot	tal	Dear	ball	Reho	unc	łs	т	otal	ı
:	Oakland	0	37		82	Oakl					•	1	ı
: 1	Georgia		34		86	Geoi						3	ı
١	Coo. giu			U UG		-001	9.4					·	ı
	Points in t	ha nain			32								ı
	Points off				32 16								ı
													ı
	2nd chance			16 21 :	8 37								ı
	Bench poi		_										ı
	Officials: A	Antinio I	Petty, G	erry Po	llard	, Byro	n Ja	rrett.	Att	: 51	66.		ı
						•							ı



After scoring seven points in the first four games, Mike Edwards doubled that tally with 14 points versus Oakland by connecting on 7-of-8 field goal attempts.

		Georgia 66									
		12	2/4/	15 •	Āt	her	ıs,	Gá	Э.		
KANS											
Player	FGs	3FGs			Pf	Pt	Α	Т	В		VΙΡ
lwundu	4-9	0-0	6-10	3	3	14	2	3	0	1	35
Wade	6-13 0-5	1-4 0-2	4-6	6	4	17 0	2	0	1	0	30
Hurt Edwards	บ-ธ 5-12	0-2 2-2	0-0 0-0	5 8	3	12	3	3	0	1	17 31
Stokes	3-12	2-2 3-5	0-0 4-4	1	3 4	13	3 1	0	0	1	25
Ervin II	1-3	0-0	0-0	2	1	2	i	0	0	Ó	11
Johnson	3-5	0-0	0-1	3	i	6	ò	Ô	1	1	24
Brown	1-5	0-2	2-3	4	1	4	ĭ	1	2	1	18
Budke	0-1	0-1	0-0	0	2	0	0	0	1	0	9
TEAM				4							
Totals	23-59	6-16	16-24	36	23	68	10	9	6	6	200
GEOR											
Player	FGs	3FGs	FTs	Rb	Pf	Pt	Α	Т	В		MP
Geno	0-1	0-1	0-0	1	0	0	3	0	0	0	16
Kessler	2-5	0-1	1-2 4-5	7 5	4	5 20	1	0	2	0	22 31
Maten Gaines	8-11 6-13	0-0 2-5	4-5 3-3	5 5	2	20 17	0	3	2	1	31 31
Mann	1-7	2-5 1-1	3-3 3-6	4	2	6		ა 1	0	1	27
Jackson	1-1	0-0	0-0	ō	1	2	3	i	Ö	Ö	7
Wilridge	0-0	0-0	0-0						1	2	14
		0-0	0-0	0	1	0	1	1	- 1		14
Iduwe	0-0	0-0	0-0	0	2	Ö	Ö	Ö	0	0	4
Frazier	0-0 3-10	0-0 0-2	0-0 5-6	0	2	0 11	0	0	0	0 1	4 26
Frazier Edwards	0-0 3-10 2-3	0-0 0-2 0-0	0-0 5-6 1-3	0 4 3	1 3	0 11 5	0 2 0	0 1 2	0 0	0 1 0	4 26 20
Frazier Edwards Ogbeide	0-0 3-10	0-0 0-2	0-0 5-6	0 4 3 0	2	0 11	0	0 1 2 0	0	0 1	4 26
Frazier Edwards Ogbeide TEAM	0-0 3-10 2-3 0-0	0-0 0-2 0-0 0-0	0-0 5-6 1-3 0-0	0 4 3 0 6	2 1 3 0	0 11 5 0	0 2 0 0	0 1 2 0 1	0 0 0	0 1 0 0	4 26 20 2
Frazier Edwards Ogbeide TEAM Totals	0-0 3-10 2-3 0-0 23-51	0-0 0-2 0-0 0-0 3-10	0-0 5-6 1-3 0-0 17-25	0 4 3 0 6 35	2 1 3 0 20	0 11 5 0	0 2 0 0	0 1 2 0 1 13	0 0 0	0 1 0 0	26 20 2 20 2
Frazier Edwards Ogbeide TEAM Totals Score by	0-0 3-10 2-3 0-0 23-51 Periods	0-0 0-2 0-0 0-0 3-10	0-0 5-6 1-3 0-0 17-25 2nd Tot	0 4 3 0 6 35	2 1 3 0 20 Dead	0 11 5 0 66 dball 1	0 2 0 0 13 Rebo	0 1 2 0 1 13	0 0 0	0 1 0 0	26 20 2 20 2 200 otal
Frazier Edwards Ogbeide TEAM Totals	0-0 3-10 2-3 0-0 23-51 Periods	0-0 0-2 0-0 0-0 3-10	0-0 5-6 1-3 0-0 17-25 2nd Tot	0 4 3 0 6 35	2 1 3 0 20 Dead	0 11 5 0 66 dball I	0 2 0 0 13 Rebo	0 1 2 0 1 13	0 0 0	0 1 0 0	26 20 2 20 2

Kansas State 68,

18 Officials: Pat Adams, Ron Groover, Joe DeRosa. Att: 6,949.

Georgia 75,

Ga. Tech 61

UGA

KSU

26 18 34 12

12

Points in the paint

Bench points

Points off turnovers 2nd chance points



Yante Maten has shot 60.0 percent from the floor (30-of-60) and 86.7 percent from the line (26-of-30) during his four-game, 20-point scoring streak from Nov. 28-Dec. 8.

Georgia 74, Winthrop 64 12/8/15 • Athens, Ga. WINTHROP (6-2) 3FGs FTs Rb в ѕмр **Plaver** FGs 3-12 2-7 0-2 0 0 0 Gavin 2-6 1-1 2 3 1 36 22 19 1 3 3 Cooks Price 0-0 0-0 20 39 19 0-2 1-5 0 21 9 0-5 7-17 Broman 0 5 9 0 0 3 1 0 6-6 3-4 Johnson Okeke 3-3 0-0 4-8 0-0 0-0 0-0 0-0 2 26 1 8 Perkins 2 2 0 1 0-1 1-2 Pickett 0 0-1 3 0 0 Scott Davenport 0-0 TEAM 0-0 2 Ö Ö 10 14-16 33 26 21-60 8-23 64 10 12 4 6 200 **Totals GEORGIA** (4-3)**FGs** 1-5 **3FGs** 0-2 **Rb** 3 SMP Player 0 2 1 0 Geno 1 28 19 2-2 4-4 Kessler 0-0 10-16 2-8 12 5 10 Maten 0-1 1-2 3 24 14 1 0 2 2 0 32 27 34 17 14 4 Mann 9-10 Frazier 4-13 2-6 5-6 15 2 6 2 2 1 0 0-2 0-2 2-2 2-6 2 5 0 0 1 2 0 Jackson Wilridge 0 Iduwe 0-0 0-0 2-2 0 0 0 0 0-0 22 Edwards 0-0 0 0 Edbeide 0-0 TFΔM 21-55 3-15 29-36 44 16 74 17 14 7 6 200 Totals 1st 2nd Total **Deadball Rebounds** Score by Periods Total 64 74 Winthrop 25 33 39 41 Winthrop 2 Georgia WU UGA Points in the paint 16 14 28 17 Points off turnovers

2nd chance points

Bench points

13 Officials: Joe Lindsay, Anthony Jordan, Darron George. Att: 4,621.

25

12/19/15 • Athens, Ga. **GEORGIA TECH (7-3)** Player FGs Georges-Hunt 1-5 3FGs В **FGs** 0-2 0-0 9-10 11 10 4 1 0 25 28 0 Mitchell 0-0 0 Smith 4-12 2-5 3-8 0-2 0-0 0 5 4 11 4 28 26 0-0 Heath Jackson 0 0 0-1 1-1 Jorgenson 0-1 Stephens 1-1 0-0 0 0 2 0 0 8 11 0-0 Ö 8 5 4 4 0 1 Lammers 2-3 0-0 0-0 **Totals** 20-51 7-20 14-17 34 28 61 10 12 4 4 200 GEORGIA (5-3) **FGs** 1-6 Player FTs Rb **T** 3 0 4 1 1 0-0 0-1 0 32 28 Mann 0 0-0 Kessler 0-0 0-4 8-11 2-7 2 32 25 Maten 4-8 Gaines 6-9 9-14 0 35 0 33 11-12 Frazier 0-0 0-0 0-0 0-0 Jackson 0 3 2-2 0 Wilridge 0-0 0-0 1-2 0 0 Ö Ō 0+ Young Iduwe 0-0 0-1 0-0 0-1 0-0 2 0 0 0 Geno 0-0 0 0 18 0-0 Ö 0-0 0-0 Edwards Ogbeide TEAM 1-5 0-0 4 2 2 6-15 21-32 35 24-50 19 75 15 11 5 4 200 **Totals** Score by Periods 1st 2nd Total **Deadball Rebounds** Total Ga. Tech Ga. Tech Georgia 33 42 75 Georgia

GT UGA

18 12 32 22

12 12

25 Officials: Pat Adams, Ron Groover, Chuck Jones. Att: 8,011.

Points in the paint

2nd chance points

Bench points

Points off turnovers

Georgia 71, Clemson 48 12/22/15 • Athens, Ga. CLEMSON (7-5) Player FGs 3FGs FTs Rb Pf Pt A T B SMP												
	FGs 2-7	3FGs 1-2 1-6 0-0 2-5 0-2 0-0 1-5 1-4 1-3 0-0	0-0 0-1 0-0 2-3 0-0 0-0 2-2 2-2 0-0 3-3	Rb 5 4 5 1 3 2 2 0 4 6 3	Pf 1 1 2 2 0 2 2 2 2 3	Pt 5 5 4 8 0 0 7 5 3 11	A 2 3 0 1 0 0 1 1 0 1	T 2 1 1 3 3 0 2 1 0 1	B 0 0 1 0 0 1 1 0 0 0 0	0 1 0 1 0 0 1 0 1 0	MP 17 31 17 26 22 7 25 17 20 18	
	16-59	7-27	9-11	35	17	48	9	14	3	4	200	Ľ
Mann Kessler Maten Gaines Frazier Jackson Wilridge Young Iduwe Geno Edwards O'Neill Ogbeide TEAM	5-8 0-2 3-3 6-10 3-9 2-3 1-1 0-1 0-0 1-3 1-2 0-0 3-6	3FGs 0-1 0-1 0-0 3-6 2-7 1-2 0-0 0-0 0-0 0-2 0-0 0-0 0-0	8-8 1-2 2-2 2-2 1-3 0-0 0-0 0-0 0-0 1-2 0-0 0-0	Rb 1 4 3 5 5 5 1 0 1 2 2 0 4 2	Pf 1 3 4 3 1 1 0 1 0 2 0 3	Pt 18 1 8 17 9 5 2 0 0 2 3 0 6	A 2 0 1 1 1 4 1 0 0 0 0 3 0 0 1 1	T 3 1 2 0 0 2 0 0 1 4 0 0 1	B 0 0 2 0 0 0 0 0 1 3 0 0	2 2 1 1 1 1 0 0 0 0 0 0	MP 26 22 15 23 28 15 8 2 5 20 24 1	
	25-48	6-19	15-19	35	19	.71 		14	6	-	200	1
Score by Pe Clemson Georgia	eriods	1st 2 24 39		t al 48 71	Clem Geor		Rebo	unc	is	Т	otal 1 1	
Points in th Points off to 2nd chance Bench poin	urnove points	t 1 rs	8 9	3 A 26 18 9								į
Officials: T Robertin, C	ony G U – 13:	reene, 56, 2nd.	Chuck Att: 1	Jone 0,523	es, Jo 3.	erry	Heat	er.	Тес	hnic	als:	

Georgia 79, **Robert Morris 67** 12/29/15 • Athens, Ga. ROBERT MORRIS (2-11) 3FGs FTs **B SMP** Player FGs Rb 0-4 8-20 0-1 0-7 5-8 6-8 29 36 Still 0 0 4 2 2 2 2 1 Pryor Giles 20 27 33 0-0 McConnell 2-8 Stewart 4-10 0-5 0-1 0-0 6-7 2 0 0 14 Ö Whitley 0-0 0 0 0 Minnie 4-11 2-9 3-4 13 4 29 17 Frederick Ö 0-0 TEAM 3-24 20-30 33 14 67 8 12 5 8 200 22-58 Totals **GEORGIA** -3) **B** 0 Player FGs 3FGs FTs Rb SMP 0-0 Mann 1-5 3-6 0 Kessler 0-0 25 28 22 31 19 8 0 Maten 8-15 0-0 20 0 2 2 2 0 2-2 Ö 1-5 3 0 0 0 0 2 2 7 7 17 Gaines razier 0 2 0 1-2 3 4 Jackson 1-2 0-0 ō 0-0 0-0 0 Wilridae 0-0 1-2 0-0 0-0 0 0 1 0+ 2 22 0-0 Young 0 0 0 0-0 0 lduwe 2 2-5 0-3 2-2 6 Geno Edwards 0-0 1 64 Ogbeide TEAM 2-2 0-0 0-0 Totals 31-57 6-15 11-13 34 22 79 23 15 4 7 200 Score by Periods 1st 2nd Total **Deadball Rebounds** Total Robert Morris 27 40 Robert Morris 38 41 Georgia 79 Georgia RMU UGA Points in the paint 46 12 Points off turnovers 2nd chance points 10 Bench points 20 25 Officials: Anthony Jordan, Patrick Evans, Kip Kissenger. Att: 6458.

Florida 77, Georgia 63 1/2/16 • Gainesville, Fla. GEORGIA (7-4, 0-1)											
GEOR	GIA (7-4. (0-1)								
Player	FGs	3FGs	FTs	Rb	Pf	Pt	Α	т	В	S	MP
Mann	1-7	0-0	7-8	3	4	9	0	3	0	0	26
Kessler	0-2	0-0	0-0	Ō	2	Õ	Ō	1	Õ	Õ	9
Maten	6-12	0-1	8-11	7	3	20	1	0	1	Ō	32
Gaines	6-13	1-4	0-0	3	5	13	1	2	0	1	31
Frazier	4-8	1-2	3-3	7	5	12	4	2	Õ	4	32
Jackson	0-3	0-3	0-0	1	1	0	1	1	0	0	9
Wilridge	0-2	0-0	0-0	3	Ó	Ō	1	1	0	Ō	10
lduwe	0-0	0-0	0-0	Õ	Ŏ	Õ	Ó	Ó	ĭ	Õ	2
Geno	0-3	0-2	0-0	Ō	4	Ō	1	Ō	0	1	15
Edwards	0-2	0-0	1-4	3	2	1	Ö	Õ	Õ	Ö	16
Ogbeide	4-7	0-0	0-1	5	2	8	1	3	1	Õ	18
TEAM			٠.	5	_	·	•	1	•	٠	
Totals	21-59	2-12	19-27	37	28	63	10	14	3	6	200
FLORI	DA (G	-4 1	٠٥١								
Player	FGs	3FGs	FTs	Rb	Pf	Pt	Α	т	В	SI	MP
Finney-Smit		1-4	0-0	3	3	7	0	2	1	0	29
Leon	2-5	1-2	0-2	2	2	5	Ö	3	ò	Ö	20
Egbunu	5-8	0-0	2-3	12	4	12	1	1	2	1	31
Allen	5-11	3-6	5-6	2	4	18	1	2	0	1	31
Chiozza	3-8	2-4	3-4	6	i	11	6	1	Õ	ò	27
Hill	1-6	0-3	8-16	6	3	10	4	4	ĭ	4	27
Walker	0-2	0-1	1-2	3	2	1	Ö	Ö	Ö	Ö	17
Francis-Rami		0-0	0-0	Õ	0	ò	Õ	Õ	Õ	Õ	1
Robinson		2-2	5-7	2	1	13	ŏ	Õ	Õ	ő	10
Hayes	0-0	0-0	0-2	1	4	0	Ô	1	Ô	Õ	7
TEAM	0 0	0 0	0 2	6	7	U	·		U	٠	,
Totals	22-52	9-22	24-42	43	24	77	12	14	4	6	200
Score by	Periods	1st 2	2nd Tot	al	Dead	lball l	Rebo	und	ds	Т	otal
Georgia		31	32	63	Geor	gia					3
Florida		38	39	77	Flori						11
		UG	iA I	JF							
Points in	the pain			20							
Points off				15							
2nd chan				11							
Bench po		-		24							
Officials:		sell. Tir			illi C.	l Was	shind	iton	. Te	chi	nical
o molalo.	-00 000	JUII, 111		٠, ٧٧				,		, 0111	uı

fouls: Georgia Bench - 12:13, 2nd. Att: 9,053.

	I	2	1	G N /6/1	liss	rgi sou Atl	ıri !	59	За			
	MISSO Player Walton Puryear Woods Clark Phillips Isabell Allen Wright Gant VanLeer Rosburg	PURI FGs 0-1 5-9 0-1 5-15 0-3 1-4 1-1 3-9 2-6 1-4 1-2	(7-7, 3FGs 0-0 0-1 0-0 2-7 0-3 0-0 0-0 0-4 0-1 1-3 0-0	0-1) FTs 0-0 9-10 0-0 1-2 2-2 0-0 0-0 3-4 1-2 0-0 2-3		Pf 1 2 4 0 4 0 1 1 2 0 2	Pt 0 19 0 13 2 2 9 5 3 4	A 0 0 0 1 5 1 0 2 0 0 0	T 0 1 0 3 1 0 0 1 2 0 1	B 0 0 0 0 0 0 0 0 0 0 0 0 0 0 0 0 0 0 0	SI 0 1 0 2 1 0 1 0 0 0	MP 19 27 8 28 23 16 7 25 25 8 14
	TEAM Totals	19-55	3-19	18-23	3 29	17	59	9	9	0	6	200
	GEOR Player Mann Kessler Maten Gaines Frazier Jackson Wilridge Young Iduwe Geno Edwards O'Neill Ogbeide TEAM	GIA (FGs 5-9 3-8 6-7 4-9 5-11 0-2 1-1 0-0 0-0 2-2 1-1 0-0 2-3	8-4, 3FGs 2-3 0-0 0-0 3-8 4-6 0-0 1-1 0-0 0-0 1-1 0-0 0-0 0-0	1-1) FTs 2-3 1-1 3-3 0-0 2-2 0-0 0-0 0-0 0-0 0-0 0-0	Rb 6 3 6 0 6 0 0 0 3 3 0 6 2	Pf 2 0 3 4 0 2 0 0 2 0 5 0 2	Pt 14 7 15 11 16 0 3 0 0 5 2 0 4	A 6 0 3 1 4 2 0 0 1 2 0 0	T 1 0 5 2 2 2 0 1 0 1 0 0 2	B 0 0 0 1 1 0 0 0 0 0 1 1 1 0 0 0 1 1	\$1 0 1 0 0 0 0 0 0 0 1 1 0 0	28 22 23 26 29 11 9 2 3 15 16 2
3	Totals	29-53	11-19	8-10	35	20	77	19		3	-	200
I	Score by I Missouri Georgia Points in 1 Points off 2nd chance Bench poi	the pain turnove e points	32 45 M t ers	32 IU UG 26 10 8	59 77	Deac Miss Geor		Rebo	unc	is	Т	otal 3 0

Officials: Olandis Poole, Joe DeRosa, Kipp Kissinger. Att: 5,422.

Ole Miss 72, Georgia 71 1/9/16 • Oxford, Miss. **GEORGIA (8-5, 1-2)** FGs 3-5 0-4 7-15 **3FGs FTs Rb** 2-2 7-10 2 **A**2 0 T B SMP Player 15 0 20 Mann 2-2 0-1 1-1 0 0 1 1 0 0 1 1 2 9 3 7 0 5 1 1 3 1 0 1 2 29 0 20 1 30 1 35 5 36 0 2 0 3 0 18 0 11 Kessler Maten 0-0 5-8 2-7 2-5 0-0 Gaines 6-8 1-2 0-0 Frazier 3-10 Jackson 0-0 Wilridge 0-0 0-2 0-0 0-0 0-0 2 0 Geno Edwards 1-3 0-1 0-0 Ö Ō Ogbeide TEAM 3-5 0-0 3-6 10 4 9 1 Õ 16 7-18 22-34 40 26 71 21-58 13 15 5 9 200 **Totals OLE MISS (12-3,** 2-1) S MP 0 37 3 32 1 12 2 31 3 38 0 2 0 2 **3FGs FTs** 3-8 1-2 Player Brooks **FGs** 5-14 Rb T 1 2 0 3 5 0 0 1 **B** 0 1 1 0 0 0 0 0 3 3 4 4 3 0 0 14 Saiz 0-0 4-4 10 Hymon Newby 0-0 10 4 0 0 0-0 38 2 2 13 Moody 2-8 15-18 29 0-0 0-0 0 0 Escobar 0-0 Finley 0-0 0-2 1-2 0-0 0-0 1-6 1-2 0 Gielo 0-5 0 3 0 0 0 6 1 Perez Perez 2-3 Fitzpatrick-Dorsey 0-2 0 0 25 7 Brutus TEAM 0-0 0-0 0-0 2 0 0 0 0 Totals 21-58 6-20 24-35 44 22 72 12 14 2 11 200 **Deadball Rebounds** Score by Periods 1st 2nd Total Total 44 27 71 35 37 72 Georgia Ole Miss Georgia Ole Miss **OM** 28 UGA Points in the paint 18 Points off turnovers 2nd chance points Bench points 15 7 18 Officials: Antinio Petty, Patrick Evans, Garrick Shannon. Technicals:

Georgia 81, Tennessee 72 1/13/16 • Athens, Ga.

TENNESSEE (8-8, 1-3)												
Player	FGs	3FĠs			Pf	Pt	Α	Т	В	SI	MΡ	
Moore	2-8	0-2	6-7	8	2	10	5	5	0	0	32	
Baulkman	3-11	2-7	4-5	3	3	12	1	2	0	2	32	
Schofield	0-3	0-2	2-2	1	3	2	0	0	0	0	14	
Hubbs	2-4	0-1	5-6	6	1	9	2	0	0	1	32	
Punter	7-17	0-4	2-3	2	4	16		3	0	2	31	
Alexander		0-0	0-0	1	2	0	0	1	0	1	10	
Mostella	6-11	4-7	0-0	1	5	16	1	0	0	1	18	
Reese	1-1	0-0	2-2	5	3	4	0	0	0	3	23	
Phillips	1-2	0-0	1-1	0	2	3	0	2	0	0	8	
TEAM	00 50			1			40					
Totals	22-58	6-23	22-26	28	25	72	12	13	0	10	200	
GEOR	GIA (9-5, 2	2-2)									
Player	FGs	3FGs	FTs	Rb	Pf	Pt	Α	Т	В	SI	VIΡ	
Mann	2-3	1-1	5-9	1	4	10	3	2	0	0	29	
Maten	5-15	0-0	0-0	8	0	10	1		2	0	35	
Ogbeide	1-5	0-0	1-3	7	2	3	1	2	1	0	18	
Gaines	8-12	6-10	1-2	1	5	23	1	3	0	0	27	
Frazier	10-14	4-5	4-4	8	3	28	4	4	0	3	35	
Jackson	0-1	0-1	2-2	0	2	2	1	2	0	1	7	
Wilridge	0-0	0-0	0-0	1	0	0	0	0	0	0	4	
Kessler	0-1	0-1	0-1	2		0	0	0	0	0	11	
Geno Edwards	2-4 0-1	1-1 0-0	0-2 0-0	5 5	4	5 0	0	2	0	0	21 13	
	U- I	0-0	0-0	5 5	2	U	2	2	2	U	13	
TEAM												
TEAM Totals	28-56	12-19	13.23		23	21	12	20	5	4	200	
Totals	28-56	12-19	13-23	43	23	81 	13		5	-	200	
Totals Score by F	eriods	1st 2	2nd To	43 tal	Dead	iball l	Rebo		•	-	otal	
Totals	eriods		2nd To	43	Dead	iball l nesse	Rebo		•	-		

12 Bench points Officials: Lee Cassell, Anthony Jordan, Gerry Polland. Att: 8,029.

UT UGA

24 20 18 14

23

Points in the paint Points off turnovers

2nd chance points



Kenny Gaines (above) and J.J. Frazier scored 25 straight Georgia points as the Bulldogs turned a 43-36 deficit into a 61-54 lead against Tennessee.

Geno, UGA - 5:13, 1st. Att: 9487.

No. 15/14 Texas A&M 79, Georgia 45 1/13/16 • Athens, Ga.

TEXAS	S A&	M (15	5-2, 5	5-0)							
Player	FGs	3FGs	FTs	Rb	Pf	Pt	Α	Т	В	SMP	
Jones	4-13	1-3	3-6	12	2	12	1	0	1	1 26	
House	3-7	2-4	4-5	1	1	12	2	0	0	0 23	
Davis	4-4	0-0	1-1	4	4	9	0	3	2	1 19	
Caruso	5-6	2-2	0-0	0	1	12	4	1	0	0 28	
Collins	3-3	1-1	2-2	2	1	9	4	2	0	0 23	
Eubanks	1-1	1-1	0-0	1	0	3	1	1	0	0 3	
Hogg	2-7	2-5	0-0	4	2	6	0	1	0	0 16	
Gilder	1-4	0-2	0-1	5 3	2	2 9	4	0	0	5 23 2 18	
Trocha-Morel	1-1	1-3 1-1	0-0 0-0	0	1	3	1	0	0		
Aparicio Byers	0-0	0-0	0-0	0	0	0	0	0	0	0 3	
Dobbins	0-0	0-0	0-0	0	0	0	1	0	0	0 1	
Distefano		0-0	0-0	0	0	0	Ó	0	0	0 1	
Miller	1-1	0-0	0-0	1	5	2	1	2	0	0 14	
TEAM		0 0	0 0	6	9	_		_	٠	0 14	•
Totals	29-55	11-22	10-15	39	20	79	21	10	3	9 200)
GEOR	GIA I	0-6	o-31								
Player	FGs	3FGs	FTs	Rb	Pf	Pt	Δ	т	В	SMP	
											•
	3-9	0-3	2-3	2	0	8	1	2	0	0 27	
Mann Maten	3-9 4-13										7
Mann Maten		0-3	2-3	2	0	8	1	2	0	0 27	7)
Mann	4-13 1-1 1-8	0-3 0-0	2-3 3-4 2-3 0-0	2 6 6 4	0 3 1 1	8 11 4 3	1 0 3 0	2 1 3 0	0	0 27 0 29 0 21 1 28	7 }
Mann Maten Ogbeide Gaines Frazier	4-13 1-1 1-8 2-9	0-3 0-0 0-0 1-5 1-4	2-3 3-4 2-3 0-0 1-1	2 6 6 4 0	0 3 1 1 3	8 11 4 3 6	1 0 3 0 3	2 1 3 0 1	0 0 1 0	0 27 0 29 0 21 1 28 0 25	7
Mann Maten Ogbeide Gaines Frazier Jackson	4-13 1-1 1-8 2-9 2-5	0-3 0-0 0-0 1-5 1-4 2-4	2-3 3-4 2-3 0-0 1-1 0-0	2 6 6 4 0	0 3 1 1 3 0	8 11 4 3 6 6	1 0 3 0 3 0	2 1 3 0 1 2	0 0 1 0 0	0 27 0 29 0 21 1 28 0 25 0 12	3
Mann Maten Ogbeide Gaines Frazier Jackson Wilridge	4-13 1-1 1-8 2-9 2-5 0-1	0-3 0-0 0-0 1-5 1-4 2-4 0-1	2-3 3-4 2-3 0-0 1-1 0-0 0-0	2 6 6 4 0 1	0 3 1 1 3 0	8 11 4 3 6 6 0	1 0 3 0 3 0 0	2 1 3 0 1 2	0 0 1 0 0 0	0 27 0 29 0 21 1 28 0 25 0 12 0 8	3
Mann Maten Ogbeide Gaines Frazier Jackson Wilridge Iduwe	4-13 1-1 1-8 2-9 2-5 0-1 0-1	0-3 0-0 0-0 1-5 1-4 2-4 0-1 0-0	2-3 3-4 2-3 0-0 1-1 0-0 0-0 0-2	2 6 6 4 0 1 0 2	0 3 1 1 3 0 0	8 11 4 3 6 6 0	1 0 3 0 3 0 0	2 1 3 0 1 2 1 0	0 0 1 0 0 0 0	0 27 0 29 0 21 1 28 0 25 0 12 0 8 0 4	7 9 1 3 3 4
Mann Maten Ogbeide Gaines Frazier Jackson Wilridge Iduwe Kessler	4-13 1-1 1-8 2-9 2-5 0-1 0-1 0-0	0-3 0-0 0-0 1-5 1-4 2-4 0-1 0-0 0-0	2-3 3-4 2-3 0-0 1-1 0-0 0-0 0-2 0-0	2 6 6 4 0 1 0 2	0 3 1 1 3 0 0 1 3	8 11 4 3 6 6 0 0	1 0 3 0 3 0 0 0	2 1 3 0 1 2 1 0 1	0 0 1 0 0 0 0 0	0 27 0 29 0 21 1 28 0 25 0 12 0 8 0 4 0 6	33 33 33 33 33 33 33 33 33 33 33 33 33
Mann Maten Ogbeide Gaines Frazier Jackson Wilridge Iduwe Kessler Geno	4-13 1-1 1-8 2-9 2-5 0-1 0-1 0-0 1-4	0-3 0-0 0-0 1-5 1-4 2-4 0-1 0-0 0-0	2-3 3-4 2-3 0-0 1-1 0-0 0-0 0-2 0-0 0-0	2 6 6 4 0 1 0 2 0 3	0 3 1 1 3 0 0 1 3 0	8 11 4 3 6 6 0 0 0	1 0 3 0 3 0 0 0 0	2 1 3 0 1 2 1 0 1	0 0 1 0 0 0 0 0	0 27 0 29 0 21 1 28 0 25 0 12 0 8 0 4 0 6 1 20	7
Mann Maten Ogbeide Gaines Frazier Jackson Wilridge Iduwe Kessler Geno Edwards	4-13 1-1 1-8 2-9 2-5 0-1 0-1 0-0	0-3 0-0 0-0 1-5 1-4 2-4 0-1 0-0 0-0	2-3 3-4 2-3 0-0 1-1 0-0 0-0 0-2 0-0	2 6 6 4 0 1 0 2 0 3 6	0 3 1 1 3 0 0 1 3	8 11 4 3 6 6 0 0	1 0 3 0 3 0 0 0	2 1 3 0 1 2 1 0 1 1 0	0 0 1 0 0 0 0 0	0 27 0 29 0 21 1 28 0 25 0 12 0 8 0 4 0 6	7
Mann Maten Ogbeide Gaines Frazier Jackson Wilridge Iduwe Kessler Geno Edwards TEAM	4-13 1-1 1-8 2-9 2-5 0-1 0-1 0-0 1-4 1-2	0-3 0-0 0-0 1-5 1-4 2-4 0-1 0-0 0-0 0-1 0-0	2-3 3-4 2-3 0-0 1-1 0-0 0-0 0-2 0-0 0-0 3-6	2 6 6 4 0 1 0 2 0 3 6 4	0 3 1 1 3 0 0 1 3 0	8 11 4 3 6 6 0 0 0 2 5	1 0 3 0 3 0 0 0 0 0	2 1 3 0 1 2 1 0 1 1 0 3	0 0 1 0 0 0 0 0 0	0 27 0 29 0 21 1 28 0 25 0 12 0 8 0 4 0 6 1 20 0 20	7 9 1 8 8 9 9 9 9 9 9
Mann Maten Ogbeide Gaines Frazier Jackson Wilridge Iduwe Kessler Geno Edwards TEAM Totals	4-13 1-1 1-8 2-9 2-5 0-1 0-0 1-4 1-2 15-53	0-3 0-0 0-0 1-5 1-4 2-4 0-1 0-0 0-0 0-1 0-0	2-3 3-4 2-3 0-0 1-1 0-0 0-0 0-2 0-0 0-0 3-6	2 6 6 4 0 1 0 2 0 3 6 4 3	0 3 1 1 3 0 0 1 3 0 1	8 11 4 3 6 6 0 0 2 5	1 0 3 0 3 0 0 0 0 0 1	2 1 3 0 1 2 1 0 1 1 0 3 15	0 0 1 0 0 0 0 0 0 0 1	0 27 0 29 0 21 1 28 0 25 0 12 0 8 0 6 1 20 0 20	7 9 1 3 3 3 4 3 9 9 9
Mann Maten Ogbeide Gaines Frazier Jackson Wilridge Iduwe Kessler Geno Edwards TEAM Totals Score by	4-13 1-1 1-8 2-9 2-5 0-1 0-0 1-4 1-2 15-53 Periods	0-3 0-0 0-0 1-5 1-4 2-4 0-1 0-0 0-0 0-1 0-0	2-3 3-4 2-3 0-0 1-1 0-0 0-0 0-2 0-0 0-0 3-6 11-19	2 6 6 4 0 1 0 2 0 3 6 4 34 tal	0 3 1 1 3 0 0 1 3 0 1 1 13	8 11 4 3 6 6 0 0 2 5 45	1 0 3 0 3 0 0 0 0 1 8 Rebo	2 1 3 0 1 2 1 0 1 1 0 3 15	0 0 1 0 0 0 0 0 0 0 1	0 27 0 29 0 21 1 28 0 25 0 12 0 8 0 4 0 6 1 20 0 20 2 200 Tota	7 9 1 3 3 1 1 3 1 1 1 1 1 1
Mann Maten Ogbeide Gaines Frazier Jackson Wilridge Iduwe Kessler Geno Edwards TEAM Totals Score by Texas A&	4-13 1-1 1-8 2-9 2-5 0-1 0-0 1-4 1-2 15-53 Periods	0-3 0-0 0-0 1-5 1-4 2-4 0-1 0-0 0-1 0-0 4-18 1st 2	2-3 3-4 2-3 0-0 1-1 0-0 0-2 0-0 0-0 3-6 11-19	2 6 6 4 0 1 0 2 0 3 6 4 34 tal	0 3 1 1 3 0 0 1 3 0 1 1 13 Dead Texa	8 11 4 3 6 0 0 0 2 5 45 45 s A≪ I	1 0 3 0 3 0 0 0 0 1 8 Rebo	2 1 3 0 1 2 1 0 1 1 0 3 15	0 0 1 0 0 0 0 0 0 0 1	0 27 0 29 0 21 1 28 0 25 0 12 0 8 0 4 0 6 1 20 0 20 Z 200 Tota	7 9 1 8 8 8 9 1 1 8 9 9 1
Mann Maten Ogbeide Gaines Frazier Jackson Wilridge Iduwe Kessler Geno Edwards TEAM Totals Score by	4-13 1-1 1-8 2-9 2-5 0-1 0-0 1-4 1-2 15-53 Periods	0-3 0-0 0-0 1-5 1-4 2-4 0-1 0-0 0-0 0-1 0-0	2-3 3-4 2-3 0-0 1-1 0-0 0-2 0-0 0-0 3-6 11-19 2nd Tor 41 22	2 6 6 4 0 1 0 2 0 3 6 4 34 tal	0 3 1 1 3 0 0 1 3 0 1 1 13	8 11 4 3 6 0 0 0 2 5 45 45 s A≪ I	1 0 3 0 3 0 0 0 0 1 8 Rebo	2 1 3 0 1 2 1 0 1 1 0 3 15	0 0 1 0 0 0 0 0 0 0 1	0 27 0 29 0 21 1 28 0 25 0 12 0 8 0 4 0 6 1 20 0 20 2 200 Tota	7 9 1 8 8 8 9 1 1 8 9 9 1

25

Officials: Tony Greene, Chuck Jones, GlennTuitt. Att: 10523.

6

Points off turnovers

2nd chance points

Missouri 57 1/20/16 • Columbia, Mo. **GEORGIA (10-6, 3-3)** B SMP 3FGs Plaver FGs FTs Rb 5 21 0 6 0 Mann 3 2 1 33 36 12 30 36 2 3 Maten 10-21 0-0 0-0 3 Ō Edwards 0-1 0-2 0 2-6 2-5 0 Gaines 1-1 Frazier 16 0-0 0 0-0 0-0 0 .Jackson 0-0 1-4 1-3 Wilridge 0-0 0 0 0 3 1 10 2 0-1 Kessler 0-0 2 23 ō 18 0-0 2 Geno 1-1 0 Ogbeide TEAM 0-0 3 0 0-0 2 0 0 5-15 7-10 43 15 60 14 12 6 24-61 7 200 Totals **MISSOURI** (8-10, 1-4)3FGs FTs 4-6 **FGs** 3-8 Pf **T** 0 Player Rb В SMP Wright 28 25 0-1 0 10 0 0 Rosburg 0-0 1-3 0-1 6 5 0 25 21 1 3 4 0 0-0 Clark Phillips 3-9 3-5 3-4 12 0 28 2 Isabell 3-10 0 - 33-6 0 24 11 Allen 0-0 Ō Walton 0-0 0-0 0-0 0 0 0 0 6 0 0 0-2 0-1 0-0 0 Gant 0-0 0 0 3 Woods 0-0 VanLeer 1-5 1-4 0-0 0 3 0 1 0 0 TEAM 19-53 7-21 12-19 32 15 57 7 11 3 Score by Periods 1st 2nd Total **Deadball Rebounds** 22 38 22 35 Georgia 60 Georgia 2 Missouri 57 Missouri MU UGΔ Points in the paint 22 28 17 14 Points off turnovers

Georgia 60,

12 Officials: Mike Nance, Michael Roberts, Lamar Simpson. Att: 5453.

2nd chance points

Bench points



Despite playing with a migraine, J.J. Frazier scored a game-high 26 points - his fifth 20-point game of the season - to lead Georgia past Arkansas.

Georgia 76, Arkansas 73 – OT 1/23/16 • ∆thens Ga

		1/	23/	16 •	Αt	ner	ıs,	Gá	Э.			
ARKA	ARKANSAS (9-10, 3-4)											
Player	FGs	3FGs			Pf	Pt	Α	Т	В	SI	MΡ	
Bell	2-5	2-5	2-2	5	2	8	0	2	1	2	33	
Kingsley	4-10	0-0	3-9	10	3	11	2	1	2	1	28	
Miles	2-8	0-1	0-0	4	4	4	2	1	1	0	37	
Hannahs	9-18	4-7	2-3	6	2	24	1	3	0	1	34	
Durham	1-4	1-3	2-2	3	5	5	6	1	0	1	19	
Thompso		0-0	0-0	1	2	0	0	2	2	0	18	
Watkins	1-3	0-0	0-1	1	0	2	0	0	0	0	13	
Whitt	0-2	0-0	0-0	1	0	0	0	0	0	1	7	
Beard	5-9	1-3	7-9	2	4	18 1	3	0	0	2	30	
Kouassi TEAM	0-1	0-0	1-2	0	- 1	ı	U	1	U	0	6	
Totals	24-61	8-19	17-28	3 7	23	73	14	12	6		225	
Totals	24-01	0-13	17-20	3/	23	/3	14	12	0	0	223	
GEOR	GIA (11-6,	4-3)									
Player	FGs	3FGs	FTs		Pf	Pt	Α	Т	В		ИP	
Mann	4-10	0-1	2-6	6	3	10	5	4	0	1	38	
Maten	6-12	0-0	3-4	12	2	15	2	0	2	0	38	
Kessler	2-2	0-0	3-4	4	4	.7	0	1	2	0	29	
Gaines	6-15	4-8	0-2	5	4	16	1	2	0	1	40	
Frazier	8-16	4-9	6-10	4	4	26	3	1	0	3	35	
Jackson	0-1	0-0	0-0	0	0	0	1	0	0	0	6	
Geno	0-2	0-2	0-0	3 7	2	0	1	0	0	1	16	
Edwards	0-1 0-1	0-0 0-0	0-2 2-2	2	3	0	0	3	0	0	15 8	
Ogbeide TEAM	0-1	0-0	2-2	3	3	2	U	3 1	U	U	ō	
Totals	26-60	8-20	16-30	46	23	76	13	13	5	6	225	
0		4-4-0		Total		eadb)	- II D			ı. T	-4-1	
Score by I	rerious	25 39		73		rkans		ebo	unc	15 1		
Georgia		28 36		73 76		eorgi					6 7	
devigia						eorg	d				,	
			IA UG									
Points in	the nain	+ '	16	20								
Points off				14								

Officials: Brian Shey, Willi CJ Washington, Garrick Shannon. Att: 10.523.

3

21

LSU 89. Georgia 85 1/26/16 • Baton Rouge, La. **GEORGIA (11-7, 4-4)**

3FGs FTs В Player **FGs** 4 5 19 5 2 0 2 33 20 0-0 Maten 0 0 Ogbeide Gaines 7-15 10-18 3-9 3-10 3-3 3-3 4 20 26 1 0 35 37 ŏ Frazier Jackson 0-0 0 0 0 3 Wilridge 0-0 0-0 0-1 0-0 0 0 0-0 0-1 Ŏ Ŏ Iduwe Kessler 1-3 0-2 0-0 0 16 Geno 0-2 0-0 5 4 4 0 22 Edwards 0-0 1-2 TEAM 32-63 6-23 15-24 36 33 85 7 12 5 6 200 Totals

LSU (13-7, 6 3FĠs Pt **A** 5 Т В Player FGs FTs Rb SMP Quarterman 4-9 22 13-19 6 3 1 3 3 0 1 2 1 10-17 22 11 0 Simmons 6-12 Victor 0-0 0 25 Ö Õ Hornsby 4-7 1-2 26 3-7 0-1 3 0 0 32 Patterson 0 Sampson 0-1 0-0 0 Blakeney Ö 0 Ö 28 5-6 3 12 3-7 1-3 Robinson 0-0 0-0 0 Ō 0 Gray 0-2 0-0 0 1 0 0 9 Ö 2 0-2 0-0 0-0 0 0 0 0 0 Epps TĖÄM 23-53 6-19 37-55 38 22 89 11 9 0 7 200 Totals

Deadball Rebounds Score by Periods 1st 2nd Total Total Georgia 55 Georgia 89 10 UGA LSU Points in the paint 42 32

Points off turnovers 15 2nd chance points 13 14

Officials: Pat Adams, Karl Hess, Byron Jarrett. Technicals: Georgia Team - 6:27, 2nd. Att: 10,749.

GEORGIA (11-8)

No. 17/18 Baylor 83, Georgia 73 1/30/16 • Waco, Texas

SMP **FGs** 3FGs В Player 30 20 Mann 13 18 3 0 0 8-12 0-0 Maten 0 0 Kessler Gaines 3-7 4-8 1-2 5-7 14 6-12 21 Frazier Jackson Wilridge 0-0 0-0 0-0 0-0 0 0-0 0-0 Iduwe` 0-0 0-0 0-0 0 0 0 13 Geno 1-6 **Fdwards** 1-2 0-0 0 27 Ogbeide 0-0 0-2 25-50 8-18 15-26 28 25 73 22 10 4 3 200 Totals

BAYLOR (17-4) Pf B SMP Player **FGs** 3FGs FTs Rb Wainright 1-3 0 1 1 2 7-7 5-7 13 17 33 Prince Gathers 6-12 0-0 ō 29 3-5 0 0 Freeman 5-6 14 3-6 Medford 31 1 0 0-1 0-0 0-0 Lindsey 0 0 9 0-0 2-3 0 14 Motley 12 Heard McClure 0-0 0-0 0 0 0 0 0 Ō 2-3 2-2 3-4 2-3 10 0 0 13 Maston 1-3 0-0 Mills 0-0 0-0 0 0 0 0 0 0+ TFAM 7-17 28-36 34 24-53 22 83 19 8 5 **Totals** Total

Score by Periods 1st 2nd Total **Deadball Rebounds** Georgia 35 Georgia Baylor 32 51 83 Baylor UGA BU Points in the paint 30 34 12 Points off turnovers 13

15

26

Officials: Mike Stuart, Lee Cassell, Olandis Poole. Att: 9.675.

2nd chance points

Bench points

2nd chance points

Bench points

Georgia 69 No. 25/23 S. Carolina 56 2/2/16 • Athens, Ga.

S. CAROLINA (19-3, 6-3) FGs 3FGs FTs В SMP Player Rb 2-5 0-2 Carrera 4-12 4 3 3 37 22 3-6 2-8 Kacinas Silva 2 2 0 Thornwell 5-15 Dozier 2-8 2-8 0-1 11 18 4 37 24 Stroman 0 663 Doby 0-0 0-0 0 0 Gregory 0-0 0-0 Notice 2-6 0-0 0 30 Chatvevicius 2-4 McKie 0-0 22 2 3 1-1 2-2 0 0-0 Cobb 0-0 0-0 0-0 0 0 0 0 0 0 0 TFAM 18-58 7-23 13-19 37 23 56 Totals **GEORGIA (12-8, 5-4)** Player **FGs** 3FGs FTs Rb В SMP Mann

5 3 11 3 3 0 2 2 2 0 31 17 1 Geno 1-2 0-1 0-0 8 18 Maten 8-15 0-0 0 37 2-3 2-4 4-6 3-8 35 25 8 12 Gaines 3-8 13 Frazier 3-11 0 0-1 0-0 0 ō Jackson Wilridge 2-2 0-0 1 0 Kessler 0-0 0-0 0 0 0 6 0-0 0 16 Edwards 1-2 2 Ogbeide TFAM 0-0 2 0 Totals 22-56 8-22 17-25 44 19 69 11 13 9 9 200

Score by Periods 1st 2nd Total **Deadball Rebounds** Total S. Carolina 33 S. Carolina Georgia 33 36 69 Georgia 5

USC UGA Points in the paint 22 14 Points off turnovers 2nd chance points 12 16 Bench points 13

Officials: Antinio Petty, Joe DeRosa, Jamie Luckie. Technicals: Carrera, SC - 00:31, 2nd, Att; 6,427.

21	

Georgia 65, Auburn 55 2/6/16 • Athens, Ga.

AUBURN (9-13, 3-7)

Player	FGs [°]	3FGs	FTs	Rb	Pf	Pt	Α	Т	В	SI	MP
Spencer	1-2	0-0	0-0	2	5	2	0	1	1	0	10
Bowers	3-11	0-2	6-10	13	1	12	1	1	2	2	33
Harris	4-13	1-4	3-4	5	3	12	1	4	0	0	33
Brown	2-11	2-10	3-3	0	4	9	1	1	0	0	18
Lang	0-5	0-4	7-11	4	3	7	1	1	0	0	34
Walker	1-1	1-1	0-0	0	0	3	0	0	0	0	1
Keim	0-1	0-0	0-0	2	1	0	0	0	0	0	7
Allison	0-0	0-0	0-0	0	0	0	1	0	0	0	1
Granger	2-8	0-6	0-0	4	3	4	1	0	1	0	28
Waddell	1-1	1-1	0-0	0	0	3	0	0	0	2	12
Stockton	0-0	0-0	0-0	0	1	0	0	0	0	0	1
Williams	1-4	1-2	0-0	1	3	3	1	1	0	0	22
TEAM				9				2			
Totals	15-57	6-30	19-28	40	24	55	7	11	4	4	200

GEORGIA (13-8 6-4)

GEUN	GIA (0-4	1							
Player	FGs	3FGs	FTs	Rb	Pf	Pt	Α	Т	В	s	MΡ
Mann	3-6	0-1	6-8	4	2	12	1	0	0	2	24
Geno	3-7	0-0	0-0	7	2	6	2	0	0	0	22
Maten	4-11	0-0	4-8	12	0	12	0	0	5	0	28
Gaines	1-5	1-4	4-4	2	3	7	1	1	2	1	21
Frazier	3-10	1-2	9-11	6	2	16	4	0	0	5	26
Jackson	0-1	0-0	0-2	0	1	0	0	2	0	0	13
Wilridge	1-2	0-0	0-0	3	1	2	1	2	0	0	18
Young	0-1	0-0	0-0	0	0	0	0	1	0	0	3
Iduwe	1-1	0-0	0-0	1	1	2	0	1	0	0	6
Kessler	0-5	0-2	0-2	1	2	0	0	0	1	0	13
Edwards	2-5	0-0	0-0	5	1	4	0	0	0	0	19
O'Neill	0-0	0-0	0-2	0	0	0	0	0	0	0	1
Ogbeide TEAM	2-3	0-0	0-0	5 2	5	4	0	1	1	0	6
Totals	20-57	2-9	23-37	48	20	65	9	8	9	8	200

1st 2nd Total

Auburn 22 33 55 31 34 65 Georgia AU UGA Points in the paint

Score by Periods


Points off turnovers 13 10 2nd chance points 10 13 12 Bench points

Officials: Ron Groover, Byron Jarrett, Vladimir Voyard-Tadal. Technical fouls: UGA - Edwards (hanging on rim) - 10:19, 2nd. Att: 10,523.

Deadball Rebounds

Auburn

Georgia



Charles Mann scored a season-high 21 points to help Georgia defeat Mississippi State in Starkville.

No. 22/21 Kentucky 82, Georgia 48 2/9/16 • Lexington, Ky.

GEORGIA (13-9, 6-5)

Player	FGs	3FGs	FIS	Кb	Ρt	Ρt	Α		В	SI	MP
Mann	2-4	0-0	5-6	3	2	9	1	6	0	0	28
Geno	0-0	0-0	0-0	0	4	0	1	1	0	0	23
Maten	4-14	0-0	8-8	11	1	16	0	3	0	0	30
Gaines	3-12	2-5	0-0	2	3	8	0	1	0	0	24
Frazier	0-8	0-4	4-4	4	5	4	1	0	0	0	31
Jackson	1-2	1-2	2-2	0	1	5	1	1	0	0	8
Wilridge	0-0	0-0	0-0	3	2	0	0	2	0	0	12
Iduwe	0-1	0-0	2-3	0	0	2	0	0	0	0	3
Kessler	0-1	0-0	0-0	2	0	0	1	0	0	0	13
Edwards	0-2	0-0	0-0	1	1	0	0	0	0	0	12
Ogbeide	1-6	0-0	2-4	7	1	4	0	1	0	0	16
TĔAM				3							
Totals	11-50	3-11	23-27	36	20	48	5	15	0	0	200

KENTUCKY (18-6, 8-3) Player 3FGs FTs Rb FGs 8-14 6-10 2-2

24 11 4 7 30 28 16 Murray 0 0 Willis 4-8 0-0 Lee 23 34 18 Briscoe 0-0 3-8 0 0 1 Ulis Labissiere 0-2 0-1 2-3 0-0 14 6 7 6-11 16 2 3 0 0 0 2-2 0-0 3-4 0-0 Matthews 0-0 0 ó 0-0 0 0 David Mulder 0-0 0-0 0-0 0-0 14 Humphries 0-1 0-0 0 0 4 0 0-0 0-0 0 Floreal Hawkins Ō TFAM 29-56 10-21 14-22 34 20 82 13 7 7 8 200 Totals

1st 2nd Total

24 24 42 40 Georgia Kentucky 82 UGA UK Points in the paint 14 2 28 15

Points off turnovers 2nd chance points Bench points 12 11 22

Officials: Pat Adams, Tony Henderson, Gerry Pollard. Att: 22,136.



Georgia 66, Mississippi State 57 2/13/16 • Starkville, Miss.

GEORGIA (14-9, 7-5)

ı	riayer	rus	3FGS	FIS	nυ	г	Гι	А		ь	3	IVIT
	Mann	7-10	2-3	5-6	7	3	21	1	5	0	1	33
	Maten	10-16	0-0	5-7	7	2	25	1	6	1	0	30
	Ogbeide	2-6	0-0	0-0	13	1	4	0	0	0	0	22
	Gaines	0-4	0-3	0-0	3	2	0	1	1	1	0	19
	Frazier	3-11	1-6	1-1	4	1	8	2	3	0	0	33
	Jackson	0-0	0-0	0-0	0	0	0	0	0	0	1	3
	Wilridge	0-0	0-0	0-0	0	0	0	0	0	0	0	4
	Kessler	1-2	0-0	0-0	1	1	2	0	0	1	2	18
	Geno	1-2	0-0	1-2	7	1	3	4	0	0	0	27
	Edwards	1-3	0-0	1-1	1	1	3	0	1	1	0	11
	TEAM				2				4			
	Totals	25-54	3-12	13-17	45	12	66	9	20	4	4	200

MISSISSIPPI STATE (10-14, 3-9)

Player	FGs	3FGs	FTs	Řb	Pf	Pt	Α	Т	В	S	MΡ
Sword	4-14	2-5	3-3	6	4	13	2	1	0	1	22
Daniels	0-4	0-2	0-0	2	1	0	0	0	0	0	14
Ware	3-6	0-0	0-0	6	4	6	0	2	0	1	25
Weatherspoor	n 6-15	3-7	2-4	2	1	17	2	0	0	1	35
Newman	2-8	2-5	1-2	2	1	7	1	2	0	0	28
Thomas	0-4	0-4	0-0	3	2	0	2	2	0	2	19
Zuppardo	1-4	1-2	0-0	3	1	3	0	0	1	2	12
Ready	4-9	0-3	1-2	1	0	9	4	2	0	2	29
Holman	1-4	0-0	0-0	2	4	2	0	0	2	0	16
TEAM				8							
Totals	21-68	8-28	7-11	35	18	57	11	9	3	9	200

Score by Periods 1st 2nd Total Deadball Rebounds Total Georgia Mississippi St. 32 34 21 36 66 57 Georgia Mississippi St.

UGA MSU Points in the paint Points off turnovers 2nd chance points 29 15 11 10 Bench points

Officials: Lee Cassell, Patrick Evans, Chuck Jones. Att: 6811.



Score by Periods

Total

8

Florida 57. Georgia 53 2/16/16 • Athens, Ga.

Rh Df Dt

Deadball Rebounds

Georgia

Kentucky

FLORIDA (17-9, 8-5)

riayer	rus	SEGS	FIS	מח	г	Гι	А	•	D	3	IVIE
Finney-Smit	h 1-10	0-6	5-7	7	1	7	2	2	1	0	35
Leon	2-7	0-3	1-2	8	1	5	1	1	1	1	23
Egbunu	4-8	0-0	2-2	7	3	10	0	0	5	0	28
Allen	7-13	4-9	1-2	2	2	19	0	1	1	2	34
Hill	3-9	0-3	1-6	3	3	7	5	1	0	1	27
Francis-Ramire	ez 0-0	0-0	0-0	0	0	0	0	1	0	0	6
Robinson	2-5	1-3	0-0	6	1	5	1	0	1	0	21
Chiozza	1-2	0-1	2-2	2	2	4	1	0	0	0	14
Rimmer	0-1	0-0	0-0	2	0	0	0	0	1	0	13
TEAM				3							
Totals	20-55	5-25	12-21	40	13	57	10	6	10	4	200
GEOR	GIA	14-10). 7 -6	3)							

Player FGs 3FGs FTs Rb Pf Pt A T B SMP

Mann	2-11	1-4	2-3	3	4	- 7	- 5	2	0	- 1	31
Maten	4-18	1-1	2-2	8	1	11	Ĭ	0	2	Ó	33
Ogbeide	4-5	0-0	0-0	7	2	8	0	1	0	0	26
Gaines	4-11	4-9	0-0	9	4	12	1	2	0	0	35
Frazier	4-10	1-4	1-3	3	4	10	5	3	0	0	35
Jackson	0-0	0-0	0-0	0	0	0	0	0	0	0	0+
Wilridge	0-0	0-0	0-0	0	0	0	1	0	0	0	4
Kessler	1-3	0-1	0-0	2	0	2	0	0	0	1	10
Geno	1-4	1-2	0-0	1	1	3	2	2	1	2	13
Edwards	0-1	0-0	0-0	2	1	0	0	0	0	0	13
TEAM				11							
Totals	20-63	8-21	5-8	46	17	53	15	10	3	4	200
Score by	Periods	1st	2nd To	tal	Dead	lball	Rebo	unc	ls	1	otal
Florida		19	38	57	Flori	da					3
Georgia		25	28	23	Gani	cin					1

UF UGA Points in the paint 22 7 12 Points off turnovers 2nd chance points 23 Bench points

Officials: Ron Groover, Olandis Poole, Doug Sirmons. Att: 8,021.

Vanderbilt 80, Georgia 67 2/20/16 • Nashville, Tenn.

GEORGIA (14-11, 7-7)

Player	FGs	3FGs	FTs	Ŕb	Pf	Pt	Α	Т	В	SI	MP
Mann	1-4	0-1	3-6	4	4	5	4	1	0	0	26
Maten	7-21	1-2	4-6	10	3	19	0	2	0	1	29
Ogbeide	5-9	0-0	1-3	4	1	11	0	1	3	0	29
Gaines	2-10	1-5	0-0	4	1	5	3	1	0	0	27
Frazier	7-13	4-7	3-5	1	4	21	3	1	0	1	38
Jackson	0-1	0-0	0-0	0	0	0	0	0	0	0	1
Wilridge	0-0	0-0	0-0	4	0	0	1	1	1	0	8
Kessler	1-1	1-1	0-0	0	2	3	0	0	1	0	8
Geno	1-3	1-2	0-0	4	4	3	1	0	0	1	19
Edwards	0-1	0-0	0-0	2	3	0	0	0	0	0	15
TEAM				5	1						
Totals	24-63	8-18	11-20	38	23	67	12	7	5	3	200

VANDE	:RBI	LT (10	6-11,	, 8-(6)						
Player	FGs	3FGs	FTs	Rb	Pf	Pt	Α	Т	В	S	MΡ
Roberson	2-3	0-1	8-9	2	3	12	1	1	0	0	24
Kornet	4-10	1-5	2-3	4	2	11	2	0	1	2	35
Jones	6-11	0-1	3-5	16	2	15	2	1	2	0	36
Fisher-Davis	4-8	3-7	2-2	4	5	13	2	0	0	0	35
Baldwin	4-14	1-3	8-10	6	3	17	7	1	0	2	39
Justice	2-2	2-2	0-0	0	0	6	0	1	0	0	7
Toye	2-3	0-0	0-0	0	1	4	0	0	0	1	11
LaChance	0-3	0-2	0-0	2	0	0	1	0	0	0	5
Josephs	0-0	0-0	0-0	0	0	0	0	0	0	0	0+
Henderson	1-1	0-0	0-0	3	1	2	0	0	0	0	8
TEAM				2				1			
Totals	25-55	7-21	23-29	39	17	80	15	5	3	5	200
					_		. .			-	

Total **Deadball Rebounds** Score by Periods 1st 2nd Total Georgia 28 39 Georgia 43 Vanderbilt 37 80 Vanderbilt

UGA VU 28 Points in the paint Points off turnovers 2nd chance points Bench points 12

 ${\bf Officials:} \ {\bf Ron\ Groover, Kevin\ Fehr, Terry\ Moore.} \ {\bf Technical\ fouls:} \ {\bf Georgia}$ Bench – 3:35, 1st. Att: 11745.

Georgia 74,

Georgia 80,

74	ı				rgı						
			14/1		Au	bui	'n,	Αl	a.		
GEOR								_	_	٠.	
Player Mann	FGs 3-9	3FGs 1-2	4-4	5	Pf 5	Pt 11	A	T	B	0	VIP 26
Maten Ogbeide	5-9 2-6	0-0 0-0	0-0 0-0	8 7	3 1	10 4	0	1	1	0	28 20
Gaines	7-16	6-12	3-6	3	5	23	1	4	2	1	35
Frazier	7-14	3-4	12-16	6	3	29	6	2	0	1	33
Jackson	0-0	0-0	0-0	0	0	0	0	0	0	0	3
Wilridge Iduwe	0-0 0-0	0-0 0-0	0-2 0-0	1	1	0	1	1	1	0	10 2
Kessler	0-0	0-0	0-0	2	3	0	1	1	0	0	12
Geno	0-3	0-3	0-0	0	4	Ö	ż	ò	1	Ö	15
Edwards	2-6	0-0	0-0	8	3	4	0	1	0	0	16
TEAM Totals	26-64	10-22	19-28	5 46	30	81	14	15	8	2	200
AUBU	DNI /	11_16	F-16	n۱							
Player	FGs	3FGs	FTs	Rb	Pf	Pt	Α	т	В	sı	ИP
Bowers	3-5	1-1	1-3	5	3	8	1	3	0	0	17
Granger	4-9	4-7	6-6	11	2	18	0	0	0	1	33
Spencer	4-8 5-7	0-0 3-4	1-2 8-10	8 1	5 1	9 21	1	5	4 0	3	29 33
Lang Dunans	5-7 3-11	3-4 1-4	5-10 5-6	4	5	12	7	1	0	1	33 32
Brown	2-11	2-5	6-8	6	2	12	ó	ò	Ö	ò	26
Keim	0-2	0-1	2-4	1	1	2	1	0	0	0	8
Waddell	1-3	0-2	0-0	0	3	2	0	2	0	0	13
Williams TEAM	0-0	0-0	0-0	1	3	0	1	- 1	- 1	1	9
Totals	22-56	11-24	29-39	38	25	84	12	12	5	6	200
Score by	Periods		nd Tot			lball l	Rebo	unc	ls	Т	otal
Georgia Auburn		23 39		31 34	Geor						4
Auburn		39 UG		34 NU	Aubi	ırn					3
Points in t	he paint			22							
Points off	turnover	s		11							
2nd chanc Bench poir			2	8 16							
Officials: J Iduwe – 0	oe Lindsa		assell, [Doug				ical	fou	ls: L	JGA

Auburn 84

	74					Mis						
				/27/		• At	her	ıs,	Gá	1.		
	OLE N		18-1	1 <u>, 8</u> -8	3)				_	_	٠.	
	Player Gielo Perez Saiz Newby Moody Davis Hymon Brooks Fitzpatrick-Dors	FGs 4-10 5-10 5-11 2-5 5-13 0-2 0-0 1-5 ey 0-0	3FGs 3-7 3-4 0-0 1-2 3-7 0-2 0-0 1-3 0-0	2-3 6-7 0-0 0-0 2-3 0-0 1-2 0-0 0-0	8 5 1 0 2 1 1	Pf 1 4 2 2 5 1 0 1	Pt 13 19 10 5 15 0 1 3 0	A 2 0 0 1 6 0 0 3	T 0 4 1 2 4 0 0 0 3	B 0 0 1 2 0 0 0 0 0 0	0 2 0 1 1 0 0 0	33 31 32 27 33 4 10 20 8
	Coddingto TEAM	on 0-0	0-0	0-0	0	0	0	0	0	0	0	2
'	Totals	22-56	11-25	11-15	1 34	17	66	12	14	3	4	200
۱ ا	GEOR	GIA (15-1	2.8-8	3)							
1 1 3	Player Mann Maten Ogbeide Gaines Frazier Jackson Wilridge Young Iduwe Kessler Geno Edwards O'Neill TEAM Totals	FGs 1-6 7-13 0-1 8-15 8-16 0-0 0-1 0-0 0-0 0-1 2-5 0-0 26-58	3FGs 0-2 0-0 0-0 5-10 5-8 0-0 0-1 0-0 0-0 0-0 0-0 0-0 0-0	FTs 6-10 5-5 0-0 2-2 5-7 0-0 0-0 0-0 0-0 0-0 0-0 0-0	Rb 3 10 3 2 5 0 2 0 0 2 2 5 0 4 38	Pf 4 3 0 2 2 0 0 0 0 0 2 3 0 16	Pt 8 19 0 23 26 0 0 0 0 4 0 0 80	A 4 0 0 1 2 0 2 0 0 0 0 1 1 1	T 2 2 1 0 0 0 0 1 0 1 7	B 0 2 1 1 0 0 0 0 0 1 0 5	0 0 1 2 2 0 0 0 0 0 0 1 0	26 31 15 38 37 0+ 4 0+ 12 15 22 0+ 200
	Score by I Ole Miss	Periods	1st 2 32	2nd Tot 34 6	al 66	Dead Ole N	<mark>lball</mark> I	Rebo	unc	ls	T	otal
	Georgia		33		30	Geor						3
١.	Points in the Points off 2nd change Bench points	turnove e points	t :	2 2	6 A 28 22 19 4							
	Officials:	Pat Adan	ns, Joh	n Hamp	oton,	Byro	n Jarı	rett. A	Att:	9,9	74.	

South Carolina 72 3/3/16 • Columbia, S.C. **GEORGIA (16-12, 9-8)** B SMP 3FGs FTs Rb Player FGs 4 3 2 0 3 3 Mann 0-1 28 32 15 6 13 5 Maten 4-9 0-1 Ogbeide 2-3 0-0 1-2 38 36 4 3 9 0 Gaines 4-8 Frazier 5-17 2-8 7-8 19 0-0 Ō 0 Wilridge 0-0 0-0 0 0 22 14 11 0-0 0-0 2 2 1 Kessler 0 0 1 Geno 1-1 0-0 Ō Ō 0 Edwards 1-2 0-0 0-0 18 74 22-55 7-19 23-27 46 11 19 9 4 200 **Totals SOUTH CAROLINA (23-7, 10-7)** Player FGs 3FGs FTs Rb SMP Carrera Kacinas 5-21 6-12 1-10 5-7 0 0 Chatkevicius 3-11 0-0 24 1-4 1-4 Notice 0-0 2 0 3 35 39 Thornwell 1-2 16 Stroman 0-0 0-0 1-2 0 0 0 0 0 12 Gregory Dozier 1-2 0-0 2-2 2 0 0 4 0 Silva 2 2 0-0 1-2 0 0 TEAM 25-73 9-26 13-16 35 20 72 11 9 3 9 200 Totals Score by Periods 1st 2nd Total **Deadball Rebounds** Total 39 35 34 38 74 72 South Carolina South Carolina UGA SC Points in the paint 30 12 Points off turnovers 2nd chance points 11 Bench points Officials: Tony Greene, Lee Cassell, Tim Gattis. Att: 15,397.

Georgia 70, Alabama 63 3/5/16 • Athens, Ga. ALABAMA (17-13, 8-10) 3FGs FTs **B SMP** Player **FGs** Rb 39 13 Norris 0-0 3 2 0 2-5 0-0 1-4 Kessens 5 0 Taylor Edwards 2-5 2-3 3-5 0-0 0 0 0 24 38 Obasohan 5-13 2-3 15 Schaffer 0-0 2 0 0 0 Coleman 0-6 0-4 2-2 1 0 8-12 4-7 5 25 Ŏ Hale 25 Hall 0-0 0-0 3 3 0 0 0 0 0-1 TFAM 11-26 10-18 26 23 63 13 8 5 7 200 21-53 Totals GEORGIA (17-12, 10-8) Pf Pt B SMP 3FGs FTs Rb Α Т **FGs** Player 0 Mann 2 1 6 2 2 1 2 1 19 Maten 7-11 0-0 5-5 26 24 Oabeide 3-5 0-0 2-3 0 0 37 Gaines 1-5 4 0 Frazier 2-12 12-12 17 36 0 0 0 0-0 0-0 0-0 0 0 0 0+ Jackson Wilridge 0-0 0-0 0-0 0 0 0 12 0-0 0 Kessler 0-3 0-0 0 0 0-0 0 1-1 0 Geno 1-1 Edwards 2-4 0-0 0-1 4 Ō 2 0 0 TFAM 20-53 4-15 26-32 48 19 70 15 15 2 3 200 **Totals** Score by Periods 1st 2nd Total **Deadball Rebounds** Total Alabama Alabama Georgia 27 43 70 Georgia 2 UA UGA Points in the paint 16 24 Points off turnovers 11 6 2nd chance points 13 27 Bench points Officials: Karl Hess, Tony Henderson, Kevi Fehr. Att: 8,820.

Georgia 79, Mississippi State 69 3/10/16 • Nashville, Tenn. **MISSISSIPPI STATE (14-17)** 3FGs FTs B SMP Player ŘЬ Sword Daniels 6-16 0-4 4 0 35 18 0-0 1-1 0-1 0 0 Ware 25 33 Weatherspoon 1-6 Ready 5-13 0-2 2-3 2-2 1-2 0 13 22 11 17 Thomas 0 0 Zuppardo 1-3 3-7 1-2 1-4 0-0 0 0 0 0 0-0 Ŏ Newman Holman 1-1 0-0 0-0 0 0 2 0 TFAM 23-62 15-18 38 22 69 14 13 2 4 200 Totals 8-24 **GEORGIA (18-12)** 3FGs Pf Α B SMP **FGs** Rb Т Player FTs 2 Mann 6-7 3 0 2 0 Maten 7-11 1-1 20 35 16 0-2 Oabeide 0-0 0 Gaines 2-9 4-4 0 32 4-9 0 Frazier 8-17 8-8 28 36 0 0 Wilridge 0-0 0-0 0-0 0-0 1-2 0-0 Kessler 0-2 0 Geno 0 - 10 28 Edwards 0-0 2 0 0 0 2-3 0-0 15 TEAM 24-55 24-28 35 20 79 12 10 4 6 200 Totals 7-20 **Deadball Rebounds** Score by Periods 1st 2nd Total Total Mississippi State 69 Mississippi State 37 Georgia Georgia MSU UGA Points in the paint Points off turnovers 13 7 2nd chance points 29 5 Officials: Joe Lindsay, Anthony Jordan, Chuck Jones. Att: 11,750.

Georgia 65, **South Carolina 64** 3/11/16 • Nashville, Tenn. **GEORGIA (19-12)** 3FGs Player FGs Rb 0-2 0-0 Mann 4-8 2-4 5-7 10 17 5 1 0 29 33 5 12 Maten 6-15 Ogbeide Gaines 1-3 1-5 3 30 39 7-10 Frazier Jackson 0-0 0 Wilridge 1-1 1-1 1-1 0-0 0 0 0 0 0-0 0-0 12 Kessler 0-0 0 0 0 Geno 0 **Fdwards** 1-4 0-0 0-0 3 TEAM Totals 21-54 3-12 20-27 39 16 65 7 15 5 2 200 **SOUTH CAROLINA (24-8)** Player FGs 3FGs FTs Rb T 1 2 3 0 5 1 0-0 1-2 0 Dozier 1-3 0-0 0 0 1 Kacinas 33 24 38 Chatkevicius 6-10 9 1-7 2-4 0 1 Notice 2-13 Thornwell 9-17 5 5 2 2 23 37 3-7 2-3 2 2 0 2-2 0-0 26 2 13 7 2 Stroman 0 Doby 0-1 0-0 0 McKie 0-0 0 0 0-1 0 0 Silva TEAM 0-0 0-0 4 Totals 24-62 6-19 10-15 38 23 64 7 14 4 10 200 Score by Periods 1st 2nd Total **Deadball Rebounds** Total Georgia 39 Georgia 2 S. Carolina 29 35 64 S. Carolina UGA USC Points in the paint 28 13 Points off turnovers 16 2nd chance points 15 17 Bench points

Officials: Pat Adams, Antinio Petty, Tony Henderson. Att: 18,049.



POINTS

BOTH 6 Texas A&M (1/13/16)

REBOUNDS

BOTH 5 Clemson (12/22/15)

ASSISTS

BOTH 3 Robert Morris (12/29/15)

BLOCKS

BOTH 2 Robert Morris (12/29/15)

STEALS

BOTH 2 Robert Morris (12/29/15)

2 Winthrop (12/8/15)

MINUTES

BOTH 19 Robert Morris (12/29/15)

FGs MADE

BOTH 2 Texas A&M (1/13/16)

2 Clemson (12/22/15)

FG ATTEMPTS

5 Texas A&M (1/13/16) BOTH

3FGs MADE

BOTH 2 Texas A&M (1/13/16)

3FG ATTEMPTS

BOTH 4 Texas A&M (1/13/16)

FTs MADE

2 Tennessee (1/13/16) BOTH

2 Winthrop (12/8/15)

2 Murray St. (11/20/15)

FT ATTEMPTS

BOTH 2 Tennessee (1/13/16)

2 Winthrop (12/8/15) 2 Murray St. (11/20/15)

2 Chattanooga (11/13/15)

MISCELLANEOUS STATS SEA. CAR.

DOUBLE-DIGIT POINTS: 0 0 **DOUBLE-DIGIT REBOUNDS:** 0 0 **DOUBLE-DOUBLES:** 0 0 20-POINT GAMES: 0

Opponent

MURRAY ST.

HIGH POINT

at Seton Hall

OAKLAND

KANSAS ST.

WINTHROP

GA.TECH

CLEMSON

R MORRIS

at Florida

MISSOURI

at Ole Miss

TENNESSEE

TEXAS A&M

at Missouri

ARKANSAS

at LSU

at Baylor

AUBURN

FI ORIDA

at Kentucky

at Miss. State

at Vanderbilt

at Auburn

OLE MISS

ALABAMA

at S. Carolina

vs. Miss. State

vs. S. Carolina

S. CAROLINA

CHATTANOOGA

6-4 • 185 • FR. • G • ATHENS, GA. • MAJOR: PREBUSINESS/MANAGEMENT

FGs

1-3 1-3 0-0 0+0=0

1-3

0-1 0-1 0-0 0+1=10 0 0 2 0

0-0 0-0 0-0 0+1=1

0-2 0-2 0-0 0+1=10 0 0 0 0 3

1-1 0-0 0-0 0+0=0

0-4 0-2 2-2 1+1=2

0-0 0-0 0-0 0+1=1 0 0 0 0 0

2-3 1-2 0-0

1-2 1-2 0-0 0+0=03 3 3 2

0-3 0-3 0-0 1+0=1

0-2 0-0 0-0 0+0=0 2 0 2 0

0-0 0-0 0-0 0+0=0 0 0 0 0

0-0 0-0 2-2 0+0=0

2-5 2-4 0-0 0+1=1 0 6 0 0

0-0 0-0 0-0 0+0=0

0-1

0-0 0-0 0-0 0+1=10 0 0 0 0 0 3

0-0 0-0 0-0 0+0=0

0-2 0-1 0-0 1+0=1

1-2 1-2

0-0 0-0 0-0

0-0 0-0 0-0 0+0=0٥ Λ n Λ Λ n 0+

0-1 0-0 0-0 0+0=0 0 0 n Λ 0 0

0-0 0-0 0-0 0+0=0 0 0 0 0 0 0

0-0 0-0

DNP

0-0 0-0

DNP

0-0

0-0

0-0 0-1

0-0

0-1

> GAME-BY-GAME LINESCORES

0+0=0

3+2=5

0+0=0

0+0=0

0+0=0

0+0=0

0+0=0

0-0 0+0=0

0-0 0+0=0

0 0 0 0 0

0 0 0 0

0

0-0

2-2

0-0

PF PTS.

4 0 0

0 0 0 0 0 5

5

0

0

0 0 0 0 0 2

0 0 0 0 8

5

0 0

0 0 0 0 0+

0 0 0 0

0 0 0 0

A TO B S

7 1

17

5

15

19

9

11

12

2

6

8

3

3

0+

0 7

0

Λ

2

3FGs FTs REBS.

0-0

2015-16 HIGHLIGHTS:

- ♦ The roster says "William" but you'll hear almost everyone acknowledge him by his well-traveled nickname of "Turtle." The moniker was given to him prior to his birth during an ultrasound.
- ♦ Scored Georgia's first field goal in exhibition win over Armstrong State with a steal and breakaway dunk on the opposite end.
- ♦ Chipped in four points in each of the Bulldogs' first two outings.
- ♦ Tied for the team high with five rebounds against Clemson.
- ♦ Double-digit minutes once in the first six games but five times in the next nine outings.
- ♦ Logged his most SEC PT against Auburn.
- ◊ First DNP of season at South Carolina.

CAREER HIGHLIGHTS:

- ♦ Coached by legendary Ron Link at Athens Christian School.
- ♦ A four-time All-State performer who
- helped Athens Christian compile a 108-14 record from 2012-15. ♦ Wrapped up his career with 2,275 points and 10 school records.
- As a senior, averaged 21.3 points, 7.7 assists, 6.2 rebounds and 3.5 steals while leading the Eagles to a 29-1 finish, the semifinals of the Class A private state tournament and the No. 3 spot in the final Class A poll.
- ♦ During his freshman year, faced current Georgia teammate Kenny Gaines in the 2012 state title game. Jackson scored 20 points, while Gaines, then a senior, poured in a game-high 26 points to lead Whitefield Academy to a 73-49 victory.
- ♦ Georgia's first signee from Athens since Carlos Strong and Terrell Bell from Cedar Shoals High signed with the Bulldogs as part of the Class of 1992.

PERSONAL:

- Villiam Harold Jackson II was born March 26, 1997 in Amherst, N.Y., and is majoring in Pre-Business/Management.
- ♦ Recipient of the Sam and Lara Holmes Men's Basketball Scholarship.

TURTLE'S CAREER STATISTICS **OVERALL**

GP-GS	MP-Avg.	FGs	Pct.	3FGs	Pct.	FTs	Pct.	O+R=TotAvg.	PF-D	Α	TO	BL	ST	PtsAvg.
2015-16 29-0	190-6.6	9-37	.243	6-24	.250	9-12	.750	6+9=15-0.5	18-0	16	17	5	8	33-1.1
TOTALS 29-0	190-6.6	9-37	.243	6-24	.250	9-12	.750	6+9=15-0.5	18-0	16	17	5	8	33-1.1
						SEC								
GP-GS	MP-Avg.	FGs	Pct.	3FGs	Pct.	FTs	Pct.	O+R=TotAvg.	PF-D	Α	TO	BL	ST	PtsAvg.
2015-16 17-0	88-5.2	3-18	.167	3-11	.273		.667							
TOTALS 17-0	88-5.2	3-18	.167	3-11	.273	4-6	.667	2+2=4-0.2	8-0	6	10	1	2	13-0.8



POINTS

SEASON 25 Miss. State (2/13/16) CAREER 25 Miss. State (2/13/16)

REBOUNDS

SEASON 13 Chattanooga (11/13/15) CAREER 13 Chattanooga (11/13/15)

ASSISTS

SEASON 3 Missouri (1/6/16) CAREER 3 Missouri (1/6/16)

BLOCKS

SEASON 6 Missouri (1/20/16) CAREER 6 Missouri (1/20/16)

6 Chattanooga (12/2/14)

STEALS

SEASON

1 9 times, most recent Alabama (3/5/16)

CAREER 2 Troy (11/21/14)

MINUTES

SEASON 40 Chattanooga (11/13/15) CAREER 40 Chattanooga (11/13/15)

FGs MADE

SEASON 10 Miss. State-1 & Winthrop CAREER 10 Miss. State-1 & Winthrop

FG ATTEMPTS

SEASON 21 Vanderbilt & Missouri-2 CAREER 21 Vanderbilt & Missouri-2

3FGs MADE

SEASON 14 times, most recent

Miss. State (3/10/16)

CAREER 14 times, most recent

Miss. State (3/10/16)

3FG ATTEMPTS

SEASON 2 Vanderbilt (2/20/16) CAREER 2 Vanderbilt (2/20/16)

FTs MADE

SEASON 9 Oakland & Seton Hall CAREER 9 Oakland (12/1/15)

9 Seton Hall (11/28/15)

FT ATTEMPTS

SEASON 11 Florida-1 & Seton Hall CAREER 11 Florida-1 & Seton Hall

MISCELLANEOUS STATS

	SEA.	CAR.
DOUBLE-DIGIT POINTS:	27	32
DOUBLE-DIGIT REBOUNDS	: 10	11
DOUBLE-DOUBLES:	9	10
20-POINT GAMES:	10	10

1 YANTE MATEN

6-8 • 240 • SOPH. • F • PONTIAC, MICH. • MAJOR: WILD LIFE & FISHERIES

2015-16 HIGHLIGHTS:

- Garnered a great deal of offseason acclaim as a potential "breakout" player nationally during 2015-16, including lists published by CBS, NBC and SI.
- Opened with then career highs of 17 points, 13 rebounds and 40 minutes versus Chattanooga.
- In UGA's last 34 games dating back to 2015 SECTourney, has posted all 10 of his double-doubles and all 11 of his double-digit rebounding games, as well as 28 of 32 doublefigure scoring outputs.
- Has five career-high scoring performances this season, from 13 as a freshman, to 17, to back-toback 21-point performances, to 24, to 25 at Mississippi State.
- Had seven 20-point outings over a 10game stretch from Nov. 28-Jan. 9, averaging 18.6 ppg and hitting 60.2 percent (68-of-113) of his FGs and 79.0 (49-of-62) of his FTs.

> GAME-BY-GAME LINESCORES

Opponent	FGs	3FGs	FTs	REBS.	PF	PTS.	Α	то	В	s	MP
CHATTANOOGA	A* 5-7	0-0	7-10	3+10=13	4	17	0	3	4	1	40-
MURRAY ST.	* 2-8	0-0	3-6	6+4=10	3	7	0	2	2	0	27
HIGH POINT	* 2-5	0-0	4-4	1+3=4	5	8	0	3	2	1	19
at Seton Hall	* 6-11	0-0	9-11	2+6=8	3	21	1	1	0	0	36
OAKLAND	* 6-12	0-1	9-10	5+3=8	2	21	1	0	3	0	34
KANSAS ST.	* 8-11	0-0	4-5	1+4=5	4	20	1	3	3	0	31
WINTHROP	*10-16	0-1	4-4	3+9=12	3	24	0	2	1	1	32
GA.TECH	* 8-11	0-0	1-4	3+2=5	3	17	2	3	2	0	32
CLEMSON	* 3-3	0-0	2-2	0+3=3	4	8	1	2	2	1	15
R. MORRIS	* 8-15	0-0	4-4	5+2=7	4	20	1	5	0	0	28
at Florida	* 6-12	0-1	8-11	2+5=7	3	20	1	0	1	0	32
MISSOURI	* 6-7	0-0	3-3	2+4=6	3	15	3	5	0	0	23
at Ole Miss	* 7-15	1-1	5-8	2+7=9	5	20	2	1	1	1	30
TENNESSEE	* 5-15	0-0	0-0	4+4=8	0	10	1	3	2	0	35
TEXAS A&M	* 4-13	0-0	3-4	2+4=6	3	11	0	1	0	0	29
at Missouri	*10-21	0-0	1-1	5+7=12	3	21	0	2	6	0	36
ARKANSAS	* 6-12	0-0	3-4	4+8=12	2	15	2	0	2	0	38
at LSU	* 2-6	0-0	1-3	1+2=3	5	5	0	3	2	0	20
at Baylor	* 8-12	0-0	2-2	2+5=7	4	18	0	0	1	1	20
S. CAROLINA	* 8-15	0-0	2-3	1+7=8	1	18	0	2	4	0	37
AUBURN	* 4-11	0-0	4-8	2+10=12	0	12	0	0	5	0	28
at Kentucky	* 4-14	0-0	8-8	3+8=11	1	16	0	3	0	0	30
at Miss. State	*10-16	0-0	5-7	2+5=7	2	25	1	6	1	0	30
FLORIDA	* 4-18	1-1	2-2	4+4=8	1	11	1	0	2	0	33
at Vanderbilt	* 7-21	1-2	4-6	6+4=10	3	19	0	2	0	1	29
at Auburn	* 5-9	0-0	0-0	1+7=8	3	10	0	1	1	0	28
OLE MISS	* 7-13	0-0	5-5	5+5=10	3	19	0	2	2	0	31
at S. Carolina	* 4-9	0-1	5-5	2+5=7	4	13	1	3	3	1	32
ALABAMA	* 7-11	0-0	5-5	0+5=5	2	19	2	6	1	1	26
vs. Miss. State	* 7-11	1-1	5-5	0+8=8	1	20	1	4	3	0	35
vs. S. Carolina	* 6-15	0-0	5-7	4+8=12	2	17	1	1	2	0	33

CAREER HIGHLIGHTS:

- ♦ Logged action in 32 of 33 games as a freshman and blocked 45 shots, trying Terry Fair and Marcus Thornton for the No. spot 15 among the UGA's all-time season leaders.
- ♦ Posted his first collegiate double-digit scoring output with 11 points (on 4-of-5 FGs) against Stony Brook in the season's second outing.
- Missed the Jan. 14 Vanderbilt game after suffering a concussion, the result of a Jan. 11 pedestrian/auto accident on campus. Was struck by a car while using a crosswalk.
- His two best games of the SEC schedule came vs. No. 1 Kentucky: 13 points, nine rebounds in Lexington; and eight points, seven rebounds, three blocks in Athens.
- ♦ Coached by Duane Graves at Bloomfield Hills High as a senior after playing for Duane Graves as Lahser High as a freshman, sophomore and junior.
- ♦ Lahser and Andover High Schools combined to form Bloomfield prior to Maten's senior year.
- ♦ Tabbed 2014 Gatorade Player of the Year in Michigan after a standout senior season.
- ♦ As a senior, averaged 19.8 points, 15.2 rebounds, 6.6 blocks and 4.8 assists at Bloomfield Hills, which went 24-4 and reached the Michigan Class A state championship game in 2014. Also shot 66 percent from the field as a senior.

CAREER HIGHLIGHTS:

GP-GS MP-Ava.

TOTALS 35-19 869-24.8 136-314 .433

- ◊ Yante Khaaliq Daiyaan Maten was born Aug. 14, 1996 in Pontiac, Mich., and is majoring in Wild Life & Fisheries.
- ♦ Recipient of the Kevin Brophy Memorial Scholarship.

FGs Pct.

YANTE'S CAREER STATISTICS

OVERALL 3FGs Pct. FTs Pct. O+R=Tot.-Avg. PF-D A TO BL ST Pts.-Avg.

3-7 .429 95-128 .742 78+145=223-6.4 83-4 19 54 49 10 370-10.6

2014-15 32-2	583-18.2	57-137	.416	0-1	.000	46-71	.648	56+80=136-4.3	67-2	8	30	45	10	160-5.0
2015-16 31-31	928-29.9	185-375	.493	4-9	.444	123-157	.783	83+168=251-8.1	87-3	23	69	58	9	497-16.0
TOTALS 63-33	1511-24.0	242-512	.473	4-10	.400	169-228	.741	139+248=387-6.1	154-5	31	99	103	19	657-10.4
						SEC								
GP-GS	MP-Avg.	FGs	Pct.	3FGs	Pct.	FTs	Pct.	O+R=TotAvg.	PF-D	Α	TO	BL	ST	PtsAvg.
2014-15 17-1	322-18.9	30-76	.395	0-1	.000	31-45	.689	30+44=74-4.4	39-2	5	14	16	6	91-5.4
2015-16 18-18	547-30.4	106-238	.445	3-6	.500	64-83	.771	48+101=149-8.3	44-2	14	40	33	4	279-15.5



POINTS SEASON

CAREER 16 Miss. State (2/12/14)

REBOUNDS SEASON -

CAREER 9 Gard.-Webb (12/19/13)

ASSISTS SEASON

CAREER 4 Missouri (2/25/14)

4 Ole Miss (2/15/14)

BLOCKS SEASON

CAREER 1 6 times, most recent

Auburn (3/7/15)

STEALS SEASON

CAREER 3 Gard.-Webb (12/19/13)

MINUTES SEASON -

CAREER 32 Davidson (11/21/13)

FGs MADE SEASON -

CAREER 4 Arkansas (1/16/15)

4 Miss. State (2/12/14)

FG ATTEMPTS

SEASON

CAREER 10 Colorado (12/7/14)

10 Vanderbilt (1/29/14)

3FGs MADE SEASON -

CAREER 1 13 times, most recent

Arkansas (1/16/15)

3FG ATTEMPTS

SEASON

CAREER 5 Vanderbilt (1/29/14)

FTs MADE SEASON

CAREER 7 Kentucky (3/15/14)

7 Miss. State (2/12/14)

FT ATTEMPTS

SEASON

CAREER 8 Kentucky (3/15/14)

MISCELLANEOUS STATS SEA. CAR.

DOUBLE-DIGIT POINTS: 0 6
DOUBLE-DIGIT REBOUNDS: 0 0
DOUBLE-DOUBLES: 0 0
20-POINT GAMES: 0 0

3 JUWAN PARKER

6-4 • 205 • JR. • G • TULSA, OKLA. • MAJOR: MANAGEMENT

2015-16 HIGHLIGHTS:

- Collected six boards in 19 minutes of action in exhibition against Armstrong State.
- Has not played since due to Achilles issues.
- ♦ Saw his first "action" in Stegeman Coliseum since the Nov. 6 exhibition on Dec. 18...when he walked across the stage to receive his bachelor's degree in Management.
- Began classes for a master's in Sport Management in January.

CAREER HIGHLIGHTS:

- Named to NABC Honors Court and SEC Academic Honor Roll in 2015.
- Starter for the first 14 contests before missing all but four of the final 19 games with an Achilles injury.
- ♦ Established season highs of 11 points and seven rebounds in SEC opener vs. No. 23 Arkansas.
- Aggravated his Achilles in next outing on Jan. 10 at LSU. Subsequently did not play at Vanderbilt on Jan.

▶ GAME-BY-GAME LINESCORES

FGs 3FGs FTs REBS. PF PTS. A TO B S MP Opponent CHATTANOOGA DNP (injured) MURRAY ST. DNP (injured) HIGH POINT DNP (Injured) DNP (Injured) at Seton Hall OAKLAND DNP (Injured) KANSAS ST. DNP (Injured) DNP (Injured) WINTHROP GA.TECH DNP (Injured) DNP (Injured) CLEMSON R MORRIS DNP (Injured) at Florida DNP (Injured) MISSOURI DNP (Injured) at Ole Miss DNP (Injured) TENNESSEE DNP (Injured) **TEXAS A&M** DNP (Injured) DNP (Injured) at Missouri DNP (Injured) ARKANSAS at LSU DNP (Injured) at Baylor DNP (Injured) S. CAROLINA DNP (Injured) AUBURN DNP (Injured) at Kentucky DNP (Injured) DNP (Injured) at Miss. State FI ORIDA DNP (Injured) at Vanderbilt DNP (Injured) at Auburn DNP (Injured) **OLE MISS** DNP (Injured) DNP (Injured) at S. Carolina ALABAMA DNP (Injured) vs. Miss. State DNP (Injured) DNP (Injured) vs. S. Carolina

- 14 and logged six minutes versus Florida on Jan. 17 before posting 10 consecutive DNPs. Did not see major minutes again until regular-season finale at Auburn.
- ♦ As a freshman, recorded significant playing time as a reserve, playing in 33 of 34 games.
- ♦ Paced the Bulldogs offensively twice 12 points versus Gardner-Webb and 13 points at No. 7 Florida – and on the boards three times – six versus Georgia Tech, six versus Davidson and nine versus Gardner-Webb.
- Despite suffering from a stomach virus on day of the game, posted a career-high 16 points on Feb. 12 at Mississippi State, including 14 in the second half.
- Coached by Shea Seals for his first three seasons at Booker T. Washington and by Joe Redmond as a senior.
- ♦ Helped Booker T. Washington to back-to-back Oklahoma 5A state titles in 2010 and 2011.
- ♦ Named the 2011 Player of the Year in his home state by the Tulsa World.

PERSONAL:

- ♦ Juwan Howard Parker was born Sept. 7, 1994 in Tulsa, Okla. Received his bachelor's in Management in Dec.15), and currently pursuing master's in Sport Management.
- ♦ Recipient of the Vincent J. and Barbara Dooley Basketball Scholarship.
- ♦ Older brother Jason Parker played at Tulsa (where he was coached by former UGA assistant Kwanza Johnson) and professionally in Russia, Greece and Italy.

JUWAN'S CAREER STATISTICS OVERALL

						_									
G	P-GS	MP-Avg.	FGs	Pct.	3FGs	Pct.	FTs	Pct.	O+R=TotAvg.	PF-D	Α	TO	BL	ST	PtsAvg.
2013-14	33-3	579-17.5	38-130	.292	8-42	.190	50-63	.794	19+80=99-3.0	43-0	38	25	4	19	134-4.1
2014-15	18-14	364-20.2	28-73	.384	5-24	.208	27-36	.750	16+51=67-3.7	31-0	15	21	2	11	88-4.9\
2015-16	-														
TOTALS	51-17	943-18.5	66-203	.325	13-66	.197	77-99	.778	35+131=166-3.3	74-0	53	46	6	30	222-4.4
							SEC								
۸ ا	D 00	MD A	FO.	D.4	250.	D.4	_		O.D. T.4 A	DE D		TΛ	DI.	СТ	D4 - A
l G	iP-GS	MP-Avg.	FGS	Pct.	3FGs	PCT.	FIS	Pct.	O+R=TotAvg.	ע-זץ	Α	IU	RL	ð١	PtsAvg.
2013-14	17-1	274-16.1	16-70	.229	4-25	.160	26-33	.788	13+36=49-2.92	22-0	22	11	4	1	62-3.6
2014-15	5-2	62-12.4	6-17	.353	1-6	.167	6-11	.545	2+11=13-2.6	7-0	1	4	1	1	19-3.8
2015-16	_														
TOTALS	22-3	336-15.3	22-87	.253	5-31	.161	32-44	.727	15+47=62-2.8	29-0	23	15	5	13	81-3.7



POINTS

SEASON 21 Miss. State (2/13/16) **CAREER** 29 Vermont (3/19/14)

REBOUNDS

SEASON 9 LSU (1/26/16) CAREER 10 Norfolk St. (1/3/15) 10 LSU (3/8/14)

ASSISTS

SEASON 6 Missouri (1/6/16) CAREER 8 Miss. State (3/5/14) 8 Tennessee (3/2/13)

BLOCKS

SEASON 1 High Point (11/25/15) **CAREER** 2 S. Florida (11/30/12)

STEALS

SEASON 4 Chattanooga (11/13/15) CAREER 4 Chattanooga (11/13/15) 4 Gonzaga (11/26/14)

MINUTES

SEASON 41 Chattanooga (11/13/15) **CAREER** 50 Mercer (12/27/14)

FGs MADE

SEASON 7 Miss. State (2/13/16) **CAREER** 8 Vermont (3/19/14)

FG ATTEMPTS

SEASON 11 Florida (2/16/16) CAREER 14 Michigan St. (3/20/15) 14 S. Carolina (2/17/15)

14 Missouri (1/8/14)

3FGs MADE

SEASON 2 Miss. State, Ole Miss

& Missouri-1

CAREER 4 Ga. Tech (11/13/13)

3FG ATTEMPTS

SEASON 4 Florida (2/16/16) **CAREER** 7 Texas A&M (2/11/15)

FTs MADE

SEASON 10 Chattanooga (11/13/15) **CAREER** 13 Alabama (1/11/14)

FT ATTEMPTS

SEASON 16 Chattanooga (11/13/15) **CAREER** 18 Alabama (1/11/14)

MISCELLANEOUS STATS SEA, CAR.

DOUBLE-DIGIT POINTS: 18 70
DOUBLE-DIGIT REBOUNDS: 0 2
DOUBLE-DOUBLES: 0 2
20-POINT GAMES: 1 8

A CHARLES MANN

6-5 • 215 • SR. • G • ALPHARETTA, GA. • MAJOR: HOUSING

2015-16 HIGHLIGHTS:

- ♦ Tabbed preseason first-team All-SEC in balloting of league coaches, Georgia's first-ever two-time firstteam preseason honoree.
- ♦ Voted second-team preseason All-SEC by league and national media.
- ♦ Started at four different in the first eight games – '2' vs. Winthrop, '3' vs. Georgia Tech, '5' vs.

Chattanooga and '1' in five others.

Played all five positions – from point

- guard to post against High Point.

 Among UGA's career scoring leaders, has climbed from No. 36 at the start of the season to now at No. 15...now 16 points from No. 14 Levi
- ♦ Joined UGA's top-10 career assist leaders against Arkansas. Now four from No. 7 Pertha Robinson.
- ♦ UGA's career leader in free throws attempts and made.
- ♦ Among SEC career leaders, No. 3 in FTAs (16 shy of No. 2)and No. 6 in FTs (17 from No. 5).

▶ GAME-BY-GAME LINESCORES

Opponent	FGs	3FGs	FTs	REBS.	DE	PTS.	Α	TO	В	s	MP
CHATTANOOG		1-2	10-16	2+5=7	F F	17	3	7	0	4	41
MURRAY ST.	* 0-7	0-0	2-4	1+3=4	2	2	3	2	0	1	22
HIGH POINT	* 2-7	1-2	8-8	0+3=3	3	13	2	3	1	1	31
at Seton Hall	* 2-6	0-1	1-2	1+1=2	4	5	3	2	0	0	23
OAKLAND	* 5-8	1-2	4-8	1+3=4	2	15	5	2	0	3	31
KANSAS ST.	* 1-7	1-1	3-6	0+4=4	2	6	3	1	0	1	27
WINTHROP	* 2-8	1-2	9-10	2+3=5	1	14	2	3	0	0	27
GA.TECH	* 1-6	0-0	2-4	0+5=5	4	4	3	4	0	0	32
CLEMSON	* 5-8	0-1	8-8	0+1=1	1	18	2	3	0	2	26
R. MORRIS	* 1-5	0-0	2-4	1+4=5	1	4	2	2	0	0	17
at Florida	* 1-7	0-0	7-8	0+3=3	4	9	0	3	0	0	26
MISSOURI	* 5-9	2-3	2-3	1+5=6	2	14	6	1	0	0	28
at Ole Miss	* 3-5	2-2	7-10	0+2=2	4	15	2	5	0	2	29
TENNESSEE	* 2-3	1-1	5-9	0+1=1	4	10	3	2	0	0	29
TEXAS A&M	* 3-9	0-3	2-3	0+2=2	0	8	1	2	0	0	27
at Missouri	* 2-11	0-2	1-2	0+2=2	1	5	2	3	0	3	33
ARKANSAS	* 4-10	0-1	2-6	0+6=6	3	10	5	4	0	1	38
at LSU	* 6-10	0-0	7-12	1+8=9	4	19	2	2	0	2	33
at Baylor	* 3-6	1-2	6-7	0+2=2	4	13	5	3	0	0	30
S. CAROLINA	* 2-5	1-3	6-8	1+4=5	3	11	3	3	0	1	31
AUBURN	* 3-6	0-1	6-8	0+4=4	2	12	1	0	0	2	24
at Kentucky	* 2-4	0-0	5-6	1+2=3	2	9	1	6	0	0	28
at Miss. State	* 7-10	2-3	5-6	0+7=7	3	21	1	5	0	1	33
FLORIDA	* 2-11	1-4	2-3	1+2=3	4	7	5	2	0	1	31
at Vanderbilt	* 1-4	0-1	3-6	1+3=4	4	5	4	1	0	0	26
at Auburn	* 3-9	1-2	4-4	0+5=5	5	11	3	4	0	0	26
OLE MISS	* 1-6	0-2	6-10	0+3=3	4	8	4	2	0	0	26
at S. Carolina	* 0-3	0-1	6-7	1+7=8	2	6	2	4	0	0	28
ALABAMA	* 3-9	0-2	6-9	1+6=7	2	12	2	1	0	1	35
vs. Miss. State	* 3-4	0-0	6-7	0+4=4	3	12	4	2	0	2	28
vs. S. Carolina	* 4-8	0-2	2-4	1+4=5	3	10	3	5	0	0	29

CAREER HIGHLIGHTS:

Stukes.

- ♦ One of only two players (along with Nemanja Djurisic) on an injury-riddled roster to play in all 33 games and also tied with Djurisic for the most starts (32) during 2014-15.
- ♦ Posted season highs of 23 points and four steals against No. 10 Gonzaga.
- ♦ Became UGA's 45th 1,000-point scorer at Auburn on March 7, 2015.
- ♦ During 2013-14, ranked No. 11 and No. 21 nationally in FT takes and makes, respectively. Put up the second-most attempts (277) and converted on third-most (195) in program history.
- ♦ Scored 25 of his career-high 29 points in 2014 NIT first-round win over Vermont in the second half as Georgia overcame a nine-point deficit.
- ♦ Named to the coaches' Freshman All-SEC team in 2013.
- Coached by David Boyd as a senior at Milton after playing for Russell Atkins at Union Grove during his freshman, sophomore and junior years.
- ♦ Helped Milton, a top-5 team nationally, to a 28-4 record and the Georgia Class 5A state title by averaging 16.2 points and 5.8 assists per game.

PERSONAL:


♦ Charles Mann, Jr. was born Aug. 12, 1994 in Queens, N.Y., and is majoring in Housing.

♦ Recipient of the Charles Jones Basketball Scholarship.

CHARLES' CAREER STATISTICS

						U	VEKA	LL						
GP	-GS	MP-Avg.	FGs	Pct.	3FGs	Pct.	FTs	Pct.	O+R=TotAvg.	PF-D	A TO	BL	ST	PtsAvg.
2012-13	32-8	688-21.5	46-133	.346	6-18	.333	117-170	.688	16+83=99-3.92	52-2	92 87	4	25	215-6.7
2013-14 33	3-32	980-29.7	121-295	.410	21-68	.309	195-277	.704	23+115=138-4.2	82-1	97 113	2	35	458-13.9
2014-15 33	3-32	1009-30.6	104-260	.400	14-51	.275	147-220	.668	23+140=163-4.9	99-2	119 106	4	21	369-11.2
2015-16 3	1-31	894-28.8	82-217	.378	16-46	.348	145-208	.697	17+114=131-4.2	87-2	87 89	1	28	325-10.5
TOTALS12	9-103	3571-27.7	353-905	.390	57-183	.311	604-876	.689	79+452=531-4.1	320-7	395 395	11	109	1367-10.6
							SEC							

							OLU								
	GP-GS	MP-Avg.	FGs	Pct.	3FGs	Pct.	FTs	Pct.	O+R=TotAvg.	PF-D	Α	TO	BL	ST	PtsAvg.
2012-1	3 18-5	413-22.9	26-79	.329	3-11	.273	76-106	.717	9+49=58-3.2	41-2	56	54	1	14	131-7.3
2013-1	4 18-18	561-31.2	58-163	.356	12-42	.286	117-168	.696	16+76=92-5.1	47-1	61	62	0	14	245-13.6
2014-1	5 18-18	548-30.4	51-138	.370	6-30	.200	76-104	.731	16+74=90-5.0	56-1	66	63	2	7	184-10.2
2015-1	6 18-18	531-29.5	50-131	.382	10-31	.323	82-120	.683	8+72=80-4.4	53-1	47	50	0	14	192-10.7
TOTAL	S 72-59	2053-28.5	185-511	.362	31-114	.272	351-497	.706	49+271=320-4.4	197-5	230	229	3	49	752-10.4



POINTS

SEASON 35 Murray St. (11/20/15) CAREER 35 Murray St. (11/20/15)

REBOUNDS

SEASON 9 Florida (2/16/16) **CAREER** 10 Mercer (12/27/14)

ASSISTS

SEASON 4 Robert Morris (12/29/15) **CAREER** 5 Mercer (12/27/14) 5 Lipscomb (12/14/13)

BLOCKS

SEASON 3 High Point (11/25/15) **CAREER** 4 Troy (11/23/14)

STEALS

SEASON 25Times, most recent

Ole Miss (2/27/16)

CAREER 3 4 Times, most recent
Texas A&M (2/11/15)

MINUTES

SEASON 40 Arkansas (1/23/16) CAREER 40 Arkansas (1/23/16)

FGs MADE

SEASON 10 Murray St. (11/20/15) CAREER 10 Murray St. (11/20/15)

FG ATTEMPTS

SEASON 18 Murray St. (11/20/15) CAREER 18 Murray St. (11/20/15)

3FGs MADE

SEASON 7 Murray St. (11/20/15) CAREER 7 Murray St. (11/20/15)

3FG ATTEMPTS

SEASON 14 Murray St. (11/20/15) CAREER 14 Murray St. (11/20/15)

FTs MADE

SEASON 8 Murray St. (11/20/15) **CAREER** 9 Davidson (11/21/13)

FT ATTEMPTS

SEASON 10 Murray St. (11/20/15) CAREER 10 Murray St. (11/20/15)

10 Davidson (11/21/13)

MISCELLANEOUS STATS

SEA. CAR.

DOUBLE-DIGIT POINTS: 21 66

DOUBLE-DIGIT REBOUNDS: 0 1

 DOUBLE-DOUBLES:
 0
 1

 20-POINT GAMES:
 6
 14

 30-POINT GAMES:
 1
 1

12 KENNY GAINES

Opponent

MURRAY ST.

HIGH POINT

at Seton Hall

KANSAS ST.

WINTHROP

GA.TECH

CLEMSON

R MORRIS

at Florida

MISSOURI

at Ole Miss

TENNESSEE

TEXAS A&M

at Missouri

ARKANSAS

S. CAROLINA

at LSU

at Baylor

AUBURN

FI ORIDA

at Kentucky

at Miss. State

at Vanderbilt

at Auburn

OLE MISS

ALABAMA

at S. Carolina

vs. Miss. State

vs. S. Carolina * 1-6

OAKLAND

CHATTANOOGA* 4-10

6-3 • 205 • SR. • G • ATLANTA, GA. • MAJOR: HOUSING

> GAME-BY-GAME LINESCORES

8-10 0+3=3

1-2

2-2

1-1

0-2

0+5=5

1+4=5

0+0=0

2+3=5

0+3=3

2+2=4

1+2=3

1+1=2

4 10 0 1 0 0

4-4

PF PTS.

4

3 17

4 16

12

35

13

11

14

3

11

8

0

12

5

23

A TO B S

22

33

34

31

23

31

35

27

28

30

40

35

35

35

24

19

27

35

32

2 25

0 4 2

12 0 1 3 0

0 0

2 1 0 26

0 2 22

Λ

0

0

0

0

2

0

2

2 0 0 35

0

3

FGs 3FGs FTs REBS.

3-6 1-2 0+3=3

3-6

3-7 0-1 0+1=1 4 13 1 1 1 0 25

2-4 0-0 0+2=2 4 10 3 1

0-4 4-8 0+2=2 3 8 0

3-6

1-5 2-2 0+3=3 3 7

1-4 0-0 2+1=3

3-8 0-0 0+0=0

6-10 1-2 0+1=1

1-5 0-0 1+3=4

4-8

3-9 3-3 1+0=1 4 20

3-7 1-2 1+2=3 5 14

3-8 2-4 1+6=7 2 17

1-4 4-4 1+1=2

0-3 0-0

4-9 0-0 1+8=9

1-5 0-0 0+4=4

6-12 3-6 0+3=3 5 23

4-8

1-3 4-4

DNP (Injured)

*10-18 7-14

* 4-8

* 5-10

* 4-8

* 6-13 2-5 3-3 1+4=5 2 17 0 3

* 2-7

* 6-10

* 2-6

* 6-13

* 4-9

* 3-14 2-7 6-8 2+1=3 3

* 8-12

* 1-8

* 4-11 2-6

* 6-15

* 7-15

* 5-15

* 6-15

* 1-5

* 3-12 2-5 0-0 2+0=2 3

* 0-4

* **4**-11

* 2-10

* 7-16

* 8-15 5-10 2-2 1+1=2

* 6-17

* 2-8 2-7 1-2 3+2=5 4 7 2 2 0 0 37

* 2-14 2-9

2015-16 HIGHLIGHTS:

- ↑ Tabbed preseason first-team All-SEC in balloting of league coaches.
- Named SEC co-Player of the Week on Nov. 23 following his 35-point outburst against Murray State.
- ♦ Accounted for 55.6 percent of UGA's offense in a 63-52 win over the Racers, the highest percentage on record for the Bulldogs dating back to the 1960-61 season.
- Missed the Winthrop game due to a slight knee injury.
- Became UGA's 46th 1,000-point scorer with a 3-pointer with 16:47 left in the first half against Clemson. Now up to No. 19...63 shy of No. 18 Willie Anderson.
- Among UGA's career leaders, ranks No. 4 in 3FGs attempted (31 away from No. 3 Ezra Williams) and No. 5 3FGs made (five from No. 4 Ezra Williams).

CAREER HIGHLIGHTS:

♦ UGA's top offensive threat in SEC play, leading the Bulldogs' offen-

sively in six conference games en route to an 11.9 ppg average.

- Missed only two games despite three significant setbacks: 1) an illness which caused him
 to miss nearly all of the preseason; 2) a sprained shoulder incurred in the Colorado game
 Dec. 7; and 3) a foot sprain which forced him to miss the regular-season finale and SEC
 Tourney date with Arkansas.
- ♦ An honorable mention All-SEC selection by the Associated Press in 2014.
- ♦ In SEC play, connected on a league-leading 45.1 percent of his 3-point attempts in 2013-14.
- ♦ As a freshman, clutch second-half performer in back-to-back road wins at South Carolina and Tennessee. Scored a season-high 11 points (all in the second half) in Columbia and surpassed in Knoxville, posting 12 (nine after intermission) in 15 MP.
- ♦ Coached by Tyrone Johnson at Whitefield (pronounced Whit-field).
- ♦ One of two Georgians tabbed to the 2012 Parade Magazine All-America team.

PERSONAL:

- Kenneth James Gaines, Jr., was born on Jan. 28, 1994 in Riverdale, Ga., and is majoring in Housing.
- ♦ Recipient of the Joel & Wealthy Eaves Athletic Scholarship.

KENNY'S CAREER STATISTICS

OVERALL

GP-GS	MP-Avg.	FGs	Pct.	3FGs	Pct.	FTs	Pct.	O+R=TotAvg.	PF-D	Α	TO	BL	ST	PtsAvg.
2012-13 30-0	309-10.3	39-106	.368	15-43	.349	19-29	.655	13+21=34-1.1	43-2	10	16	9	7	112-3.7
2013-14 32-32	907-28.3	139-313	.444	57-152	.375	80-103	.777	22+57=79-2.5	76-0	31	40	23	22	415-13.0
2014-15 31-29	930-30.0	125-303	.413	56-152	.368	57-80	.713	23+82=105-3.4	79-4	50	47	28	36	363-11.7
2015-16 30-30	898-29.9	129-335	.385	80-204	.392	57-79	.722	24+71=95-3.2	100-5	33	49	22	24	395-13.2
TOTALS123-91	3044-24.7	432-1057	.409	208-551	.377	213-290	.734	82+232=314-2.62	298-11	124	152	82	88	1285-10.4
						SEC								

(GP-GS	MP-Avg.	FGs	Pct.	3FGs	Pct.	FTs	Pct.	O+R=TotAvg.	PF-D	Α	TO	BL	ST	PtsAvg.
2012-13	16-0	172-10.8	26-64	.406	10-25	.400	14-21	.667	8+15=23-1.4	29-2	6	8	3	3	76-4.8
2013-14	16-16	475-29.7	77-167	.461	41-91	.451	41-54	.759	9+34=43-2.7	41-0	14	19	13	9	236-14.8
2014-15	17-17	549-32.3	69-183	.377	35-92	.380	30-42	.714	14+51=65-3.8	40-2	24	30	17	19	203-11.9
2015-16	18-18	561-31.2	78-210	.371	50-128	.391	27-39	.692	19+39=58-3.2	58-3	22	31	9	13	233-12.9
TOTALS	67-51	1757-26 2	250-624	401	136-336	405	112-157	713	50+139=189-28	168-7	66	88	42	44	748-11 2



POINTS

BOTH 8 Chattanooga (11/13/15)

REBOUNDS

BOTH 8 High Point (11/25/15)

ASSISTS

BOTH 2 Ole Miss (2/27/16)

2 Ga. Tech (12/19/15) 2 Seton Hall (11/28/15) 2 High Point (11/25/15)

BLOCKS

BOTH 2 Ga. Tech (12/19/15)

2 Winthrop (12/8/15)

STEALS

BOTH 2 Kansas St. (12/4/15)

MINUTES

BOTH 26 Chattanooga (11/13/15)

FGs MADE

BOTH 3 Chattanooga (11/13/15)

FG ATTEMPTS

BOTH 4 Winthrop (12/8/15)

3FGs MADE

BOTH 1 S. Carolina (3/11/16)

1 S. Carolina (2/2/16)

1 Missouri (1/6/16)

3FG ATTEMPTS

BOTH 2 Winthrop (12/8/15)

2 Oakland (12/1/15)

FTs MADE

BOTH 2 S. Carolina (2/2/16)

2 Ga. Tech (12/19/15) 2 Winthrop (12/8/15) 2 Chattanooga (11/13/15)

FT ATTEMPTS

BOTH 6 Winthrop (12/8/15)

6 Chattanooga (11/13/15)

MISCELLANEOUS STATS

SEA. CAR.

DOUBLE-DIGIT POINTS: 0 0
DOUBLE-DIGIT REBOUNDS: 0 0
DOUBLE-DOUBLES: 0 0
20-POINT GAMES: 0 0

13 ETORRION WILRIDGE

6-6 • 215 • FR. • F • BEAUMONT, TEXAS • MAJOR: SPORT MANAGEMENT

2015-16 HIGHLIGHTS:

- Solid linescore of five points, four rebounds, two assists, two blocks and two steals in exhibition outing against Armstrong State.
- Earned georgiadogs top-5 play of the weekend status for his doublepump dunk from the left wing against Armstrong State.
- Perfect from the field in the season opener against Chattanooga, scoring six of his eight points in the second half.
- ♦ Tied with J.J. Frazier for team-high rebounding honors against High Point, with all eight of his boards coming on the defensive end.
- Quietly made nice contributions through non-conference play, leading Georgia (including ties with teammates) in boards and assists against High Point, steals versus Kansas State and blocks versus Winthrop and Georgia Tech.
- Scored his SEC-high of five points all in the first half against South Carolina.

> GAME-BY-GAME LINESCORES

Opponent	FGs	3FGs	FTs	REBS.	PF F			TO	В	S	MP
CHATTANOOGA	3-3	0-0	2-6	1+2=3	2	8	1	1	1	0	26
MURRAY ST.	0-0	0-0	0-0	0+1=1	1	0	0	0	0	0	16
HIGH POINT	1-2	0-0	0-0	0+8=8	1	2	2	2	0	0	21
at Seton Hall	0-0	0-0	0-0	0+0=0	2	0	2	1	0	0	7
OAKLAND	0-2	0-2	0-0	0+2=2	0	0	1	0	0	0	9
KANSAS ST.	0-0	0-0	0-0	0+0=0	1	0	1	1	1	2	14
WINTHROP	2-3	0-2	2-6	1+4=5	1	6	0	2	2	0	14
GA.TECH	0-0	0-0	2-2	0+0=0	0	2	2	0	2	0	9
CLEMSON	1-1	0-0	0-0	1+0=1	0	2	0	0	0	0	8
R. MORRIS	2-2	0-0	0-0	0+0=0	1	4	0	0	0	0	8
at Florida	0-2	0-0	0-0	1+2=3	0	0	1	1	0	0	10
MISSOURI	1-1	1-1	0-0	0+0=0	0	3	0	0	0	0	9
at Ole Miss	1-1	0-0	0-0	0+0=0	0	2	0	1	1	0	3
TENNESSEE	0-0	0-0	0-0	0+1=1	0	0	0	0	0	0	4
TEXAS A&M	0-1	0-1	0-0	0+0=0	0	0	0	1	0	0	8
at Missouri	0-0	0-0	0-0	0+1=1	0	0	0	0	0	0	1
ARKANSAS	DNP										
at LSU	0-1	0-0	0-0	0+1=1	1	0	1	0	0	0	3
at Baylor	0-0	0-0	0-0	0+0=0	0	0	0	0	0	0	7
S. CAROLINA	1-1	1-1	2-2	0+1=1	0	5	0	1	1	0	12
AUBURN	1-2	0-0	0-0	0+3=3	1	2	1	2	0	0	18
at Kentucky	0-0	0-0	0-0	1+2=3	2	0	0	2	0	0	12
at Miss. State	0-0	0-0	0-0	0+0=0	0	0	0	0	0	0	4
FLORIDA	0-0	0-0	0-0	0+0=0	0	0	1	0	0	0	4
at Vanderbilt	0-0	0-0	0-0	0+4=4	0	0	1	1	1	0	8
at Auburn	0-0	0-0	0-2	0+1=1	1	0	1	1	1	0	10
OLE MISS	0-1	0-1	0-0	1+1=2	0	0	2	0	0	0	4
at S. Carolina	0-0	0-0	0-0	0+0=0	0	0	0	0	0	0	4
ALABAMA	0-0	0-0	0-0	0+1=1	0	0	1	0	0	0	2
vs. Miss. State	0-0	0-0	0-0	0+0=0	0	0	1	0	1	0	3
vs. S. Carolina	1-1	1-1	0-0	0+0=0	1	3	0	1	0	0	7

CAREER HIGHLIGHTS:

- ♦ Coached by Robert Lee at Beaumont Central Medical Magnet.
- ◊ A two-time first-team All-State honoree by the Texas Association of Basketball Coaches (TABC), doing so in Class 4A as a junior and Class 5A as a senior.
- ♦ Named to the second team of USAToday's all-class, All-State team for Texas in 2015.
- ♦ As a senior, averaged 19.5 ppg, 12.0 rpg, 7.5 bpg and 2.0 apg to lead Central's Jaguars to a 30-4 finish and the quarterfinals of the 5A state playoff bracket.
- Led Central Medical Magnet to the semifinals of the Class 4A state tourney as a junior and opened the SF by scoring eight points (on 4-of-5 shooting from the floor) in the first seven minutes before suffering a knee strain that forced him to miss the remainder of the contest.
- Oboth parents played college basketball. His father, Errol, played at Southwestern University and Cameron University. His mother, Cicely, played at Odessa Junior College from 1992-94, helping the Wranglers compile a combined 55-12 record and earn final national rankings of No. 4 in 1992-93 and No. 10 in 1993-94.

PERSONAL:

- ♦ E'Torrion Le'Derrol Wilridge was born on Oct. 24, 1996 in Beaumont, Texas and it majoring in Sport Management.
- ♦ Recipient of the James E. and Peggy A. Hickey Memorial Scholarship Endowment.

ETORRION'S CAREER STATISTICS OVERALL

					•									
GP-GS	MP-Avg.	FGs	Pct.	3FGs	Pct.	FTs	Pct.	O+R=TotAvg.	PF-D	Α	TO	BL	ST	PtsAvg.
2015-16 30-0	265-8.8	14-25	.560	3-9	.333	8-18	.444	6+35=41-1.4	15-0	19	18	11	2	39-1.3
TOTALS 30-0	265-8.8	14-25	.560	3-9	.333	8-18	.444	6+35=41-1.4	15-0	19	18	11	2	39-1.3
						SEC								
GP-GS	MP-Avg.	FGs	Pct.	3FGs	Pct.	FTs	Pct.	O+R=TotAvg.	PF-D	Α	TO	BL	ST	PtsAvg.
2015-16 17-0	116-6.8	4-10	.400	2-4	.500	2-4	.500	3+18=21-1.2	5-0	9	10	4	0	12-0.7
TOTALS 17-0	116-6.8	4-10	.400	2-4	.500	2-4	.500	3+18=21-1.2	5-0	9	10	4	0	12-0.7



POINTS

SEASON 1 Ga. Tech (12/19/15) CAREER 1 Ga. Tech (12/19/15)

REBOUNDS SEASON -

CAREER 1 S. Carolina (1/31/15)

ASSISTS

SEASON 1 Robert Morris (12/29/15) CAREER 1 Robert Morris (12/29/15)

1 LSU (2/6/14)

BLOCKS SEASON -CAREER -

STEALS SEASON -CAREER -

MINUTES

SEASON 3 Auburn (2/6/16) CAREER 3 Auburn (2/6/16) 3 Chattanooga (12/2/13)

3 Nebraska (11/24/13)

FGs MADE SEASON -CAREER -

FG ATTEMPTS

SEASON 1 Auburn (2/6/16) 1 Clemson (12/22/15)

CAREER 1 Auburn (2/6/16)

1 Clemson (12/22/15) 1 Missouri (2/28/15) 1 S. Carolina (1/31/15) 1 Miss. State (3/5/14) 1 Chattanooga (12/2/13)

1 Wofford (11/8/13)

3FGs MADE SEASON – CAREER –

3FG ATTEMPTS SEASON –

CAREER 1 S. Carolina (1/31/15)

1 Wofford (11/8/13)

FTs MADE

SEASON 1 Ga. Tech (12/19/15) CAREER 1 Ga. Tech (12/19/15)

FT ATTEMPTS

SEASON 2 Ga. Tech (12/19/15) CAREER 2 Ga. Tech (12/19/15)

BRANDON YOUNG 5-10 • 160 • JR. • G • ATLANTA, GA. • MAJOR: MANAGEMENT

Opponent

MURRAY ST.

HIGH POINT

at Seton Hall

OAKLAND

KANSAS ST.

WINTHROP

GA.TECH

CLEMSON

R. MORRIS

at Florida

MISSOURI

at Ole Miss

TENNESSEE

TEXAS A&M

at Missouri

ARKANSAS

S. CAROLINA

at I SU

at Baylor

AUBURN

FI ORIDA

at Kentucky

at Miss. State

at Vanderbilt

at Auburn

OLE MISS

ALABAMA

at S. Carolina

vs. Miss. State

vs. S. Carolina

CHATTANOOGA DNP

DNP

DNP

DNP

DNP

DNP

DNP

0-0 0-0 1-2 0+0=0 0

0-1 0-0 0-0

0-0 0-0

DNP

0-0 0-0

DNP

DNP

DNP

DNP

DNP

DNP

DNP

0-1

DNP

DNP

DNP

DNP

DNP

0-0

DNP

DNP

DNP

DNP

0-0

> GAME-BY-GAME LINESCORES

0+0=0

0-0 0+0=0 0

DNP - checked in and out without time off clock

0-0 0+0=0 1

0-0 0+0=0 0

0-0 0+0=0

FGs 3FGs FTs REBS. PF PTS. A TO B S MP

0 0 1 0 0 0 0+

0 0 0 0

0 0 1 0 0

0 0 2 0 0

0 0 0 0 0

1

0 0 0 0 0

0+

2

2015-16 HIGHLIGHTS:

- Provided a highlight of Georgia's Nov. 3 preseason banquet when Mark Fox announced he was being awarded a scholarship.
- ♦ Scored one point and grabbed a rebound in exhibition against Armstrong State.
- Probably couldn't have written a better script to his first career point as a Bulldog. An Atlanta native and generations-old UGA fan who did so with a free throw with 12.2 seconds left against arch-rival Georgia Tech.

CAREER HIGHLIGHTS:

- Recipient of the team's Most Inspirational Award for 2014-15.
- ♦ Named to the SEC Academic Honor Roll for a second consecutive year.
- Logged action in seven outings, including the closing seconds of NCAA Tournament matchup with No. 23 Michigan State.
- ◊ Joined the Bulldogs as a walk-on in 2013-14 and saw action in 10 con
 - tests five non-conference dates and five SEC matchups.
- A two-sport standout at Marist who was a four-year letterwinner in basketball and a threeyear letterwinner in football.
- Ocached by Greg McClaire in basketball at Marist where he was captain as a junior and senior, led the War Eagles to a combined 42-13 record and the quarterfinals of the 2012 and 2013 Georgia Class 4A state tournaments.
- ♦ Coached by Alan Chadwick in football at Marist and helped the War Eagles reach the quarterfinals of the Georgia 4A state tournament in 2012 as a senior.
- ♦ Selected as Marist's male recipient of the 2013 Vince Dooley Award, presented by Athletes for a Better World and the Georgia High School Association to athletes statewide who have distinguished themselves for their character, outstanding teamwork and citizenship.

PERSONAL:

- ♦ Brandon Howard Young was born on July 12, 1994 in Atlanta, Ga., and is majoring in Management.
- ◊ From a long line of UGA graduates, including his late grandfather, William Young, who was a two-year letterwinner for the Georgia football team at left tackle in 1952-53.

BRANDON'S CAREER STATISTICS OVERALL

GP-GS	MP-Avg.	FGs	Pct.	3FGs	Pct.	FTs	Pct.	O+R=TotAvg.	PF-D	Α	TO	BL	ST	PtsAvg.
2013-14 10-0	12-1.2	0-3	.000	0-1	.000	0-0	.000	0+1=1-0.1	0-0	0	1	0	0	0.0.0
2014-15 7-0	5-0.7	0-2	.000	0-1	.000	0-0	.000	0+1=1-0.1	0-0	0	0	0	0	0-0.0
2015-16 6-0	7-1.2	0-2	.000	0-0	.000	1-2	.500	0+0=0-0.0	1-0	1	2	0	0	1-0.2
TOTALS 23-0	24-1.0	0-7	.000	0-2	.000	1-2	.500	0+2=2-0.1	1-0	1	3	0	0	1-0.0
						SEC								
GP-GS	MP-Avg.	FGs	Pct.	3FGs	Pct.	FTs	Pct.	O+R=TotAvg.	PF-D	Α	TO	BL	ST	PtsAvg.
2013-14 5-0	3-0.6	0-1	.000	0-0	.000	0-0	.000	0+1=1-0.2	0-0	0	1	0	0	0-0.0
2014-15 2-0	3-1.5	0-2	.000	0-1	.000	0-0	.000	0+1=1-0.5	0-0	0	0	0	0	0-0.0]\
2015-16 3-0	5-1.7	0-1	.000	0-0	.000	0-0	.000	0+0=0-0.0	0-0	0	2	0	0	0-0.0
TOTALS 10-0	11-1.1	0-4	.000	0-1	.000	0-0	.000	0+2=2-0.2	0-0	0	3	0	0	0-0.0



POINTS

SEASON 2 Kentucky (2/9/16)

2 Auburn (2/6/16)

2 Robert Morris (12/29/15)

2 Winthrop (12/8/15) **CAREER**

2 Kentucky (2/9/16) 2 Auburn (2/6/16)

2 Robert Morris (12/29/15)

2 Winthrop (12/8/15)

REBOUNDS

SEASON 2 Texas A&M 1/13/16)

CAREER 2 Texas A&M 1/13/16)

ASSISTS

SEASON

CAREER

BLOCKS

SEASON 1 Florida (1/2/16) **CAREER** 1 Florida (1/2/16)

1 Vanderbilt (1/14/15)

STEALS

SEASON

CAREER 1 S. Carolina (1/31/15)

1 Troy (11/21/14)

MINUTES

SEASON 6 Auburn (2/6/16)

CAREER 6 Auburn (2/6/16)

6 S. Carolina (1/31/15)

FGs MADE

SEASON 1 Auburn (2/6/16)

1 Robert Morris (12/29/15)

CAREER 1 Auburn (2/6/16)

1 Robert Morris (12/29/15)

FG ATTEMPTS

SEASON 2 Robert Morris (12/29/15)

2 Robert Morris (12/29/15) CAREER

3FGs MADE

SEASON

CAREER

3FG ATTEMPTS

SEASON

CAREER

FTs MADE

SEASON 2 Kentucky (2/9/16)

2 Winthrop (12/8/15)

CAREER 2 Kentucky (2/9/16)

2 Winthrop (12/8/15)

FT ATTEMPTS

SEASON 3 Kentucky (2/9/16) **CAREER** 3 Kentucky (2/9/16)

Opponent

6-10 • 245 • SO. • F • BENIN CITY, NIGERIA • MAJOR: UNDECIDED

2015-16 HIGHLIGHTS:

- ♦ Logged first-half minutes in each of UGA's last nine non-conference outings.
- ♦ Along with J.J. Frazier, the first Bulldogs off the bench against Murray State, checking in at the 16:19 mark of the first half.
- ♦ Scored his first career point with a free throw at the 11:34 mark of the first half against High Point.
- ♦ Sank his first career FG on an assist from Brandon Young - to close out the scoring against Robert Morris.
- ♦ Made his first career FG in SEC play with a nifty hook following an offensive board against Auburn.

CAREER HIGHLIGHTS:

- ♦ Saw action in 11 contests during 2014-15, five non-conference dates and six league outings, all in the regular season.
- ♦ With Yante Maten out of action due to a concussion, played four minutes at Vanderbilt and swatted one shot against Commodores.

CHATTANOOGA DNP MURRAY ST. 0-0 0-0 0-0 0+1=1 0 0 HIGH POINT 0-0 0-0 1+0=1 0 0 0 0 0 2 1-2 1 at Seton Hall 0-0 0-0 0-0 0+0=10 0 0 0 0 2 OAKLAND 0-0 0-0 0-0 0+0=0 0 0 1 0 0 2 KANSAS ST. 0-0 0-0 0-0 0+0=0 2 0 0 0 0 0 4 WINTHROP 0-0 0-0 2-2 0+0=0 2 GA.TECH 0-0 0-0 0-0 0+0=0 2 0 0 0 0 0 2 CLEMSON 0-0 0-0 0-0 0+1=1 0 0 0 0 0 0 5 R. MORRIS 1-2 0-0 0-0 0+0=0 2 2 0 0 0 0 2 at Florida 0-0 0-0 0-0 0+0=00 0 0 0 1 0 2 MISSOURI 0-0 0-0 0-0 0+0=0 0 0 0 0 at Ole Miss DNP TENNESSEE DNP TEXAS A&M 0-1 0-0 0-2 1+1=2 0 0 0 0 at Missouri DNP

0-1 0+1=1

0-0 0+0=0

0-0 1+0=1

2-3 0+0=0

0-0 0+1=1

0-0 0+0=0

0 0

0 0 0 0 0 0

2

0

0

0 0 0 0

0

1 0 0

0 0 0 0

0 0 0 0 0

0 0 0 0

1

6

3

2

▶ GAME-BY-GAME LINESCORES

PF PTS.

FGs 3FGs FTs REBS.

- **AUBURN** at Kentucky 0-0 0-1 DNP at Miss. State FI ORIDA DNP at Vanderbilt DNP at Auburn 0-0 0-0 **OLE MISS** 0-0 0-0 at S. Carolina DNP ALABAMA DNP vs. Miss. State DNP DNP vs. S. Carolina
- ♦ Clocked a season-most six minutes of PT at South Carolina collected a steal in that contest.

ARKANSAS

at I SU

at Baylor

S. CAROLINA

DNP

0-0

0-0 0-0

DNP

1-1 0-0

0-0

- ♦ Coached by Bryan Clayton at St. John's Northwestern Military Academy in Delafield, Wis., during the 2013-14 season.
- ♦ Played one season for the Lancers, averaging 8.8 points, 8.2 rebounds and 2.4 blocks.
- ♦ Coached by Dr. Levan Parker at Central Park Christian School in Birmingham, Ala., during 2012-13, his one season of high school basketball.
- ♦ Posted per-game averages of 8.5 points, 10.2 rebounds and 3.2 blocks at Central Park Christian during the 2012-13 season.

PERSONAL:

- ♦ Fred Osahen Iduwe was born on Jan. 27, 1994 in Benin City, Nigeria and is undecided on a
- ♦ Recipient of the William K. Holmes Scholarship.
- Only began playing basketball at the age of 15 but quickly drew the attention of local coaches due to his ability to dunk.
- ♦ Came to the U.S. just four years ago as part of the Ejike Ugboaja Foundation, which provides educational opportunities abroad for prospective Nigerian student-athletes.
- ♦ Ejike Ugboaja, a native of Lagos, Nigeria, was drafted by the Cleveland Cavaliers in the second round (55th overall selection) in the 2006 NBA Draft. He has played professionally in Africa, the U.S., Europe and Asia and represented Nigeria in the 2012 London Olympics.

OSAHEN'S CAREER STATISTICS **OVERALL**

(P-GS	MP-Avg.	FGs	Pct.	3FGs	Pct.	FTs	Pct.	O+R=TotAvg.	PF-I) A	T0	BI	. ST	PtsAvg.
2014-15	11-0	27-2.5	0-2	.000	0-0	.000	0-0	.000	0+1=1-0.1	4-	0 0	0	,	2	0-0.0
2015-16	18-0	49-2.7	2-5	.400	0-0	.000	5-10	.500	3+5=8-0.4	15-	0 0) 2	. '	0	9-0.5
TOTALS	29-0	76-2.6	2-7	.286	0-0	.000	5-10	.500	3+6=9-0.3	19-	0 0) 2	: 2	2 2	9-0.3
							SEC								
(P-GS	MP-Avg.	FGs	Pct.	3FGs	Pct.	FTs	Pct.	O+R=TotAvg.	Α	TO	BL	ST	PF-D	PtsAvg.
2014-15	6-0	17-2.8	0-2	.000	0-0	.000		.000	0+0=0-0.0						0-0.0
2015-16	8-0	21-2.6	1-3	.333	0-0	.000	2-6	.333	2+3=5-0.6	6-0	0	1	1	0	4-0.5
TOTALS	14-0	38-2.7	1-5	.200	0-0	.000	2-6	.333	2+3=5-0.4	9-0	0	1	2	1	4-0.3



POINTS

SEASON 7 Arkansas & Missouri-1 7 Arkansas & Missouri-1 7 Kentucky (2/3/15)

REBOUNDS

SEASON 10 Missouri (1/20/16) CAREER 10 Missouri (1/20/16)

ASSISTS

SEASON 2 Baylor (1/30/16) CAREER 2 Baylor (1/30/16)

BLOCKS

SEASON 2 Arkansas, Winthrop

& Kansas St.

CAREER 2 Arkansas, Winthrop

& Kansas St.

STEALS

SEASON 2 Miss. State, Missouri-2

& Clemson

CAREER 2 Miss. State, Missouri-2

& Clemson

MINUTES

SEASON 29 Arkansas (1/23/16) CAREER 29 Arkansas (1/23/16)

FGs MADE

SEASON 3 Missouri-1, Robert Morris

& Ga. Tech

CAREER 3 Missouri-1, Robert Morris

& Ga. Tech

FG ATTEMPTS

SEASON 8 Missouri (1/6/16)

CAREER 8 Missouri (1/6/16)

3FGs MADE

SEASON 1 Vanderbilt (2/20/16)

1 Oakland (12/1/15)

CAREER 2 Kentucky (2/3/15)

3FG ATTEMPTS

SEASON 2 High Point (11/25/15)

CAREER 3 Kentucky (2/3/15)

FTs MADE

SEASON 3 Arkansas (1/23/16) CAREER 3 Arkansas (1/23/16)

FTs ATTEMPTS

SEASON 4 Arkansas (1/23/16) CAREER 4 Arkansas (1/23/16)

MISCELLANEOUS STATS

SEA. CAR.

DOUBLE-DIGIT POINTS: 0 0

DOUBLE-DIGIT REBOUNDS: 1 1

DOUBLE-DOUBLES: 0 0

24 HOUSTON KESSLER

6-8 • 225 • R-JR. • F • NEWNAN, GA. • MAJOR: ECONOMICS

2015-16 HIGHLIGHTS:

- Against Georgia Tech, posted careerbest efforts in rebounds, assists, minutes, FGs and FGAs.
- Led UGA on the boards against both Kansas State and Georgia Tech.
- ♦ Solid in both outings against
 Missouri, equaling his career-high
 scoring output in Athens on Jan.
 6, and hauling in a career-best 10
 rebounds in Columbia on Jan. 20.
- After logging two starts and 4.9 mpg in his first two seasons, has 14 nods and 16.2 mpg in 2015-16.

CAREER HIGHLIGHTS:

- Named to the 2015 NABC Honors Court and the SEC Academic Honor Roll (for the third straight year).
- Logged playing time in 29 of 34 games, including his second career start at No. 1 Kentucky on Feb. 3.
- Saw greatly increase PT after to concussion to MarcusThornton. Logged 80 minutes (with three DNPs) in the first 19 games, then clocked 41 combined minutes and

▶ GAME-BY-GAME LINESCORES

Opponent	FGs	3FGs	FTs	REBS.		PTS.	Α	. •	В	S	MP
CHATTANOOGA		0-0	0-0	0+1=1	2	2	0	1	1	0	12
MURRAY ST.	* 1-2	0-0	1-1	1+7=8	4	3	1	1	0	0	21
HIGH POINT	* 0-2	0-2	0-0	0+3=3	2	0	0	0	0	0	24
at Seton Hall	* 2-3	0-1	0-0	0+3=3	3	4	0	2	1	0	24
OAKLAND	* 1-2	1-1	0-0	0+1=1	2	3	0	1	0	0	8
KANSAS ST.	* 2-5	0-1	1-2	3+7=7	4	5	1	0	2	0	22
WINTHROP	* 1-2	0-0	2-2	1+1=2	2	4	1	1	2	0	19
GA.TECH	* 3-6	0-1	0-0	5+3=8	3	6	1	1	0	0	28
CLEMSON	* 0-2	0-1	1-2	0+4=4	3	1	0	1	0	2	22
R. MORRIS	* 3-6	0-0	0-0	1+3=4	2	6	1	1	0	0	25
at Florida	* 0-2	0-0	0-0	0+0=0	2	9	0	1	0	0	9
MISSOURI	* 3-8	0-0	1-1	0+3=3	0	7	0	0	0	1	22
at Ole Miss	* 0-4	0-1	0-0	2+0=2	2	0	0	1	0	0	20
TENNESSEE	0-1	0-1	0-1	0+2=2	1	0	0	0	0	0	11
TEXAS A&M	0-0	0-0	0-0	0+0=0	3	0	0	1	0	0	6
at Missouri	1-4	0-1	0-0	4+6=10	1	2	0	3	0	2	23
ARKANSAS	* 2-2	0-0	3-4	3+1=4	4	7	0	1	2	0	29
at LSU	1-3	0-2	0-0	0+1=1	5	2	0	1	1	1	16
at Baylor	* 0-1	0-1	0-0	1+1=2	0	0	2	0	0	0	15
S. CAROLINA	0-0	0-0	0-0	0+1=1	1	0	0	0	0	1	6
AUBURN	0-5	0-2	0-2	0+1=1	2	0	0	0	1	0	13
at Kentucky	0-1	0-0	0-0	2+0=2	0	0	1	0	0	0	13
at Miss. State	1-2	0-0	0-0	1+0=1	1	2	0	0	1	2	18
FLORIDA	1-3	0-1	0-0	1+1=2	0	2	0	0	0	1	10
at Vanderbilt	1-1	1-1	0-0	0+0=0	2	3	0	0	1	0	8
at Auburn	0-1	0-1	0-0	0+2=2	3	0	1	1	0	0	12
OLE MISS	0-0	0-0	0-0	2+0=2	0	0	0	1	0	0	12
at S. Carolina	2-2	0-0	0-0	0+4=4	2	4	0	3	1	0	22
ALABAMA	0-3	0-0	0-0	5+1=6	1	0	0	0	0	0	12
vs. Miss. State	0-0	0-0	0-0	0+1=1	4	0	0	0	0	0	7
vs. S. Carolina	1-1	0-0	0-0	1+0=1	3	2	0	0	0	0	12

- averaged 4.5 ppg and 3.5 rpg in contests at South Carolina and at Kentucky.

 ♦ Played in 13 games as a redshirt freshman, including nine contests against SEC opposition.
- An unexpected starter Feb. 1 at Auburn. Scored his first points as a collegian with a 3-pointer just 47 seconds after tipoff.
- ♦ Practiced with the Bulldogs throughout the 2013 season while redshirting.
- ♦ Coached by Raymond McCallister at Landmark Christian where he earned first-team Class A All-State honors from the Georgia Sports Writers Association as a senior in 2012.
- ♦ Helped the War Eagles post a 39-16 record during his junior and senior years, including a 20-8 mark in 2012 that was capped by a Round of 16 showing in the Class A state tourney.

PERSONAL:

- Houston Willis Kessler was born on Jan. 19, 1994 in Augusta, Ga., and is majoring in Economics.
- ♦ Recipient of the Thomas & Sara Cooney Scholarship.
- Son of Chad Kessler, a four-year Bulldog letterman from 1983-87 who scored 675 career points, won Academic All-America honors and was a fifth-round draft choice of the L.A. Clippers in 1987. And the nephew of the late Alec Kessler, UGA's No. 2 career scoring leader at 1,788 points and a 1990 lottery pick (12th overall) of the Houston Rockets.

HOUSTON'S CAREER STATISTICS

						U	VERA	LL							
	GP-GS	MP-Avg.	FGs	Pct.	3FGs	Pct.	FTs	Pct.	O+R=TotAvg.	PF-D	Α	TO	BL	ST	PtsAvg.
2013-1	4 13-1	26-2.0	1-5	.200	1-3	.333	0-0	.000	2+5=7-0.5	5-0	1	0	0	0	3-0.2
2014-1	5 29-1	181-6.2	9-26	.346	3-9	.333	5-10	.500	10+17=27-0.9	22-0	0	9	4	2	26-0.9
2015-1	6 31-14	501-16.2	27-75	.360	2-18	.111	9-15	.600	33+55=88-2.8	64-1	9	21	13	10	65-2.1
TOTAL	S 73-16	708-9.7	37-106	.349	6-30	.200	14-25	.560	45+77=122-1.7	91-1	10	30	17	12	94-1.3
							SEC								

	GP-GS	MP-Avg.	FGs	Pct.	3FGs	Pct.	FTs	Pct.	O+R=TotAvg.	Α	TO	BL	ST	PF-D	PtsAvg.
2013-14	9-1	14-1.6	1-3	.333	1-3	.333	0-0	.000	0+4=4-0.4	4-0	0	0	0	0	3-0.3
2014-15	15-1	121-8.1	7-15	.467	3-8	.375	3-6	.500	4+11=15-1.0 1	2-0	0	1	3	1	20-1.3
2015-16	18-4	262-14.6	12-42	.286	1-10	.100	4-8	.500	20+23=43-2.4 3	30-1	2	13	7	8	29-1.6
TOTALS	42-6	397-9.5	20-60	.333	5-21	.238	7-14	.500	24+38=62-1.5 4	6-1	2	14	10	9	52-1.2



POINTS

SEASON 13 Seton Hall (11/28/15) CAREER 13 Seton Hall (11/28/15)

REBOUNDS

SEASON 8 Miss. State (3/10/16) CAREER 8 Miss. State (3/10/16)

ASSISTS

SEASON 7 Robert Morris (12/29/15) CAREER 7 Robert Morris (12/29/15)

BLOCKS

SEASON 2 S. Carolina-2 & High Point CAREER 2 S. Carolina-2 & High Point

STEALS

SEASON 2 Florida-2, Murray St. & Chattanooga
CAREER 2 Florida-2, Murray St. & Chattanooga

2 Miss. State (3/5/14)

MINUTES

SEASON 35 Chattanooga (11/13/15) CAREER 35 Chattanooga (11/13/15)

FGs MADE

SEASON 4 Seton Hall (11/28/15) CAREER 4 Seton Hall (11/28/15)

FG ATTEMPTS

SEASON 8 High Point (11/25/15) CAREER 8 High Point (11/25/15)

3FGs MADE

SEASON 3 Seton Hall (11/28/15) CAREER 3 Seton Hall (11/28/15)

3FG ATTEMPTS

SEASON 5 High Point (11/25/15) CAREER 5 High Point (11/25/15)

FTs MADE

SEASON 2 Robert Morris (12/29/15)

2 Winthrop (12/8/15)

2 Seton Hall (11/28/15) CAREER 2 7 times, most recent vs.

Robert Morris (12/29/15)

FT ATTEMPTS

SEASON 4 Seton Hall (11/28/15) CAREER 4 Seton Hall (11/28/15)

MISCELLANEOUS STATS

SEA. CAR.

DOUBLE-DIGIT POINTS: 1 1 1 DOUBLE-DIGIT REBOUNDS: 0 0 DOUBLE-DOUBLES: 0 0 20-POINT GAMES: 0 0

25 KENNY PAUL GENO

6-6 • 210 • JR. • F • BOONEVILLE, MISS. • MAJOR: COMMUNICATION STUDIES

2015-16 HIGHLIGHTS:

- Starter at the '3' for the first seven games. All told, started 13 of the last 15 games dating back to last season's SEC Tournament through the Winthrop contest.
- ♦ Entered 2015-16 with a career-high of 21 minutes, but has matched or topped that 13 times.
- Vas perfect from the field en route career-high output at Seton Hall.
- Produced four career-best assist tallies in a six-game Dec. span, going from two to seven.
- ♦ Third on the team with 46 assists.
- ♦ Sports a solid 2.4 assist-to-TO ratio.

CAREER HIGHLIGHTS:

- ◊ Earned increased playing time last season until suffering broken left wrist in the first half of SEC opener vs. No. 23 Arkansas on Jan. 6.
- ♦ Underwent corrective surgery on Jan. 8 and missed the next 10 games.
- Returned Feb. 17 vs. South Carolina and played the remainder of the season with a protective wrap.

▶ GAME-BY-GAME LINESCORES

Opponent	FGs	3FGs	FTs	REBS.		PTS.		TO	_	S	MP
CHATTANOOG		1-1	0-0	2+3=5	3	5	0	2	1	2	35
MURRAY ST.	* 1-3	0-1	0-0	2+5=7	1	2	1	0	1	2	24
HIGH POINT	* 1-8	1-5	0-0	1+1=2	1	3	0	2	2	1	22
at Seton Hall	* 4-4	3-3	2-4	2+3=5	0	13	1	0	0	1	33
OAKLAND	* 0-3	0-3	0-0	0+4=4	0	0	2	0	0	0	21
KANSAS ST.	* 0-1	0-1	0-0	0+1=1	0	0	3	0	0	0	16
WINTHROP	* 1-5	0-2	2-2	1+2=3	1	4	6	1	0	1	28
GA.TECH	0-1	0-1	0-0	0+0=0	1	0	2	0	0	1	18
CLEMSON	1-3	0-2	0-0	0+2=2	0	2	3	1	1	0	20
R. MORRIS	2-5	0-3	2-2	0+2=2	2	6	7	0	1	1	22
at Florida	0-3	0-2	0-0	0+0=-0	4	0	1	0	0	1	15
MISSOURI	2-2	1-1	0-0	1+2=3	0	5	1	1	0	1	15
at Ole Miss	1-3	0-2	0-0	0+2=2	2	2	0	1	1	0	18
TENNESSEE	2-4	1-1	0-2	2+3=5	4	5	0	2	0	0	21
TEXAS A&M	1-4	0-1	0-0	1+2=3	0	2	0	1	0	1	20
at Missouri	1-3	1-1	0-0	0+2=2	2	3	3	1	0	0	18
ARKANSAS	0-2	0-2	0-0	1+2=3	2	0	1	0	0	1	16
at LSU	2-4	0-2	0-0	1+4=5	4	4	0	1	1	1	22
at Baylor	0-0	0-0	0-0	0+0=0	2	0	1	0	0	0	13
S. CAROLINA	* 1-2	0-1	0-0	1+1=2	3	2	0	0	0	1	17
AUBURN	* 3-7	0-0	0-0	3+4=7	2	6	2	0	0	0	22
at Kentucky	* 0-0	0-0	0-0	0+0=0	4	0	1	1	0	0	23
at Miss. State	1-2	0-0	1-2	1+6=7	1	3	4	0	0	0	27
FLORIDA	1-4	1-2	0-0	0+1=1	1	3	2	2	1	2	13
at Vanderbilt	1-3	1-2	0-0	1+3=4	4	3	1	0	0	1	19
at Auburn	0-3	0-3	0-0	0+0=0	4	0	2	0	1	0	15
OLE MISS	0-1	0-0	0-0	1+1=2	2	0	0	0	0	1	15
at S. Carolina	2-2	1-1	0-0	1+3=4	2	5	0	2	2	0	14
ALABAMA	1-1	1-1	0-0	0+1=1	0	3	0	0	1	0	15
vs. Miss. State	0-2	0-1	1-2	1+7=8	2	1	2	1	0	0	28
vs. S. Carolina	1-2	0-1	0-0	2+2=4	0	2	0	0	0	0	14

- ♦ Earned first start on Feb. 21 at Alabama and remained in the lineup for six of final eight games, including both SECTournament outings.
- ♦ As a freshman, secured PT in 21 contests, including 13 vs. SEC foes.
- ♦ Enjoyed his most productive outing of the season at Mississippi State on Feb. 12...and did so playing in front of nearly 100 supporters from his hometown of Booneville, Miss., just a 90-minute drive from Starkville. Posted season-high efforts for points (six) and minutes played (14) versus the SEC West's Bulldogs in Starkville.
- ♦ Provided a huge spark off the bench at MSU. With UGA trailing by 14 with 9:54 left in the first half, Geno scored six points in a 20-5 run to end the half of an eventual 75-55 victory.
- ♦ Coached by Michael Smith at Booneville, where he helped the Blue Devils capture the Mississippi 3A state title as a sophomore in 2011 and finish as runner-up in 2012 and 2013.
- ♦ Named to the Jackson Clarion-Ledger's five-player first-team All-State squad as a senior.

PERSONAL:

- Kenneth Paul Geno III was born on June 25, 1995 in Booneville, Miss., and is majoring in Communications Studies.
- ♦ Recipient of the Mike and Ruth Kooyman Basketball Scholarship.
- Kenny Paul's uncle, 6-9 Mackie Don Smith, played at Memphis State from 1966-69 and was drafted by the ABA's Denver Rockets.

KENNY PAUL'S CAREER STATISTICS

OVERALL

GP-	-GS	MP-Avg.	FGs	Pct.	3FGs	Pct.	FTs Pct	. O+R=TotAvg.	PF-D	Α	TO	BL	ST	PtsAvg.
2013-14 2	21-0	80-3.8	9-17	.529	2-4	.500	4-6 .66	7 8+7=15-0.7	10-0	3	1	1	4	24-1.1
2014-15 2	22-6	251-11.4	13-31	.419	2-9	.222	8-13 .61	5 9+24=33-1.5	27-0	8	7	4	6	36-1.6
2015-16 31	1-10	619-20.0	32-90	.356	12-46	.261	8-14 .57	1 25+69=94-3.0	54-0	46	19	13	19	84-2.7
TOTALS 74	l-16	950-12.8	54-138	.391	16-59	.271	20-33 .60	6 42+100=142-1.9	91-0	57	27	18	29	144-1.9
							SEC							
							JEC							
GP-	-GS	MP-Avg.	FGs	Pct.	3FGs	Pct.	FTs Pct	. O+R=TotAvg.	PF-D	Α	TO	BL	ST	PtsAvg.
	- GS 12-0	MP-Avg. 42-3.5		Pct 700		Pct. .500					TO	BL 1	ST 2	PtsAvg. 17-1.4
2013-14 1		U		.700	1-2		FTs Pct) 4+4=8-0.7	7-0	1		BL 1	2	•
2013-14 1: 2014-15	12-0 7-4	42-3.5	7-10	.700 .455	1-2 2-4	.500	FTs Pct 2-2 1.000) 4+4=8-0.7) 3+10=13-1.9	7-0 11-0	1	1	1 1	2	17-1.4



POINTS

SEASON 35 Ga. Tech (12/19/15) **CAREER** 37 Miss. State (1/24/15)

REBOUNDS

SEASON 10 Winthrop (12/8/15) **CAREER** 11 Seton Hall (12/21/14)

ASSISTS

SEASON 11 Baylor (1/30/16) CAREER 11 Baylor (1/30/16)

BLOCKS

SEASON 14 times, most recent

Missouri (1/6/16)

CAREER 2 Ga. Tech (11/14/14)

STEALS

CAREER

SEASON 5 Auburn (2/6/16)

5 Ole Miss (1/9/16) 5 Auburn (2/6/16)

5 Ole Miss (1/9/16)

MINUTES

SEASON 39 S. Carolina (3/11/16) **CAREER** 45 Mercer (12/17/14)

FGs MADE

SEASON 10 LSU (1/26/16)

10 Tennessee (1/13/16)

CAREER 12 Miss. State (1/24/15)

FG ATTEMPTS

SEASON 18 LSU (1/26/16) CAREER 18 LSU (1/26/16)

3FGs MADE

SEASON 6 Ga. Tech (12/19/15) **CAREER** 7 Miss. State (1/24/15)

3FG ATTEMPTS

SEASON 10 LSU (1/26/16) CAREER 10 LSU (1/26/16)

FTs MADE

SEASON 12 Alabama-2 & Auburn CAREER 12 Alabama-2 & Auburn

FT ATTEMPTS

SEASON 16 Auburn (2/24/16) CAREER 16 Auburn (2/24/16)

MISCELLANEOUS STATS

	SEA.	CAR.
DOUBLE-DIGIT POINTS:	24	42
DOUBLE-DIGIT REBOUNDS	3: 1	2
DOUBLE-DIGIT ASSISTS:	1	1
DOUBLE-DOUBLES:	2	2
20-POINT GAMES:	12	14
30-POINT GAMES:	1	2

5-10 • 155 • JR. • G • GLENNVILLE, GA. • MAJOR: SPORT MANAGEMENT

Opponent

MURRAY ST.

HIGH POINT

at Seton Hall

OAKLAND

KANSAS ST.

WINTHROP

GA.TECH

CLEMSON

R MORRIS

at Florida

MISSOURI

at Ole Miss

TENNESSEE

TEXAS A&M

at Missouri

ARKANSAS

S. CAROLINA

at LSU

at Baylor

AUBURN

FI ORIDA

at Kentucky

at Miss. State

at Vanderbilt

at Auburn

OLE MISS

ALABAMA

at S. Carolina

vs. Miss. State

vs. S. Carolina * 6-14

CHATTANOOGA* 6-14

▶ GAME-BY-GAME LINESCORES

0+8=8

5-6 3+7=10

11-12 0+3=3

0+5=5

2+5=7 2 9

0+4=4

1+3=4

1+4=5

12-16 2+4=6

12-12 1+5=6

8-8 1+3=4

7-10 0+3=3

PF PTS.

22 8 3

8

10 2 2

11

15

9

17

12

28

16

8

10 5 3 0 0 35

21 3 1 0

26

28 4 2 0

0 35

4 26 3

5 4

3 29

4 17

2

A TO B S

1

0

0

0

0 2 31

0 5

0

0

0 0 37

Λ

0

Λ

0

2

0 29

3

0

22

27

29

26

34

33

28

32

36

35

34

31

33

38

33

36

36

0 32

FGs 3FGs FTs REBS.

3-4

1-2

4-4 0+6=6

9-11 0+6=6

4-4

7-8 1+8=9

6-10 0+4=4

4-8 6-7 0+2=2

2-7 1-3

4-5 1-1 0+3=3

1-2 3-3 1+6=7

4-6 2-2 0+6=6 0 16 4 2

4-5 4-4 0+8=8

1-4 1-1 0+0=0 3 6 0 2 0 0 12

2-5

4-9

3-8 4-6 1+5=6 4 13

1-6 1-1

1-4 1-3 0+3=3

3-4

5-8 5-7

4-9

1-5

1-11 1-6 5-6 0+2=2

3-10 1-5

2-11 0-6 0-0 1+3=4 4 4 3 2 0

9-15 3-7 2-2 0+5=5 3 23 6 1

3-10 0-2 5-6 1+3=4

* 4-13 2-6

* 9-14 6-9

* 3-9

* 6-8

* 4-8

* 5-11

* 3-10 2-5

*10-14

* 2-9

* 5-9

* 8-16

*10-18 3-10 3-3 0+2=2 3 26

* 6-12 4-8 5-7 0+4=4 4 21 11 4 0

* 3-11

* 3-10

* 0-4 0-4

* 3-11

* 4-10

* 7-14

* 8-16

* 5-17

* 2-12 1-5

* 8-17

2015-16 HIGHLIGHTS:

- Missed exhibition outing against Armstrong State after suffering a nasal fracture during practice the previous day.
- Played with the mask for the first three-plus games, returning to no mask for second half at Seton Hall.
- His career-high eight assists against Chattanooga resulted in 20 points.
 That – with his team-high 22 points – gave him a hand in 42 of UGA's 90 points versus the Mocs.
- Named SEC Player of the Week on Dec. 21 after scoring 35 points against Ga. Tech, the most-ever by a Bulldog versus UGA's arch rival.
- Despite playing with a migraine, poured in 26 points – and played 35 minutes – in an overtime victory against Arkansas.
- Has four 20-point second-halves 22 vs. Ga. Tech, 21 vs. Tennessee, 21 at LSU and 24 at Auburn.

CAREER HIGHLIGHTS:

♦ Played in 32 of 33 games in 2014-15,

missing Feb. 17 South Carolina game after suffering a concussion and orbital bone fracture in Feb. 14 Auburn game.

Started at Vanderbilt on Jan. 14 (following Juwan Parker Achilles injury) and got the nod 10 straight games before his own injury.

♦ Ranked among the nation's top-100 FT pct. (No. 83 at .827) and assist-to-TOs (No. 85 at 2.12).

- Exploded for 37 points at Mississippi State on Jan. 24, the highest single-game output by an SEC player during 2014-15 and also tying the No. 9 output in UGA history (also Zippy Morocco vs. Alabama on Jan. 20, 1953, and Dominique Wilkins vs. Florida on Jan. 7, 1981).
- During his freshman season, increased contributions during SEC play. Emerged from obscurity to play 17 valuable minutes in a Jan. 18 win over Arkansas. Played the final 5:13 of regulation while starter Charles Mann was sidelined with foul trouble.
- ♦ Coached by Matt Sellars at Faith Baptist, where he averaged 26.5 points in leading FBA to a 26-5 record and the state title of the Georgia Association of Christian Schools as a senior.

PERSONAL:

2013-14 18-0

2014-15 17-11

2015-16 18-18

177-9.8

520-30.6

595-33.1

- ◊ James Frazier, Jr., was born on Sept. 19, 1995 in Savannah, Ga., and is majoring in Sport Management.
- Recipient of the Keiser Family Basketball Scholarship.

309

.410

17-55

49-123 .398

89-217

J.J.'S CAREER STATISTICS

OVERALL

GP-GS	MP-Avg.	FGs	Pct.	3FGs	Pct.	FTs	Pct.	O+R=TotAvg.	PF-D	Α	TO	BL	ST	PtsAvg.
2013-14 30-0	317-10.6	35-98	.357	23-71	.324	18-27	.667	2+34=36-1.2	42-0	27	18	3	15	111-3.7
2014-15 32-16	943-29.5	84-212	.396	50-127	.394	86-104	.827	23+100=123-3.8	72-1	104	49	5	37	304-9.5
2015-16 31-26	1000-32.3	155-375	.413	74-185	.400	141-174	.810	16+131=147-4.7	82-2	131	52	4	47	525-16.9
TOTALS 93-42	2260-24.3	274-685	.400	147-383	.384	245-305	.803	41+265=306-3.3	196-3	262 1	119	12	99	940-10.1
						SEC								
GP-GS	MP-Avg.	FGs	Pct.	3FGs	Pct.		Pct.	O+R=TotAvg.	PF-D	Α .	TO	BL	ST	PtsAvg.

10-13 .769

.804

51-65 .785

82-102

0+17=17-0.9

14+52=66-3.9

10+80=90-5.0

20-0

37-0

52-2

16 10

58 29

74 27

3 8

1 31

5 58

19

56-3.1

180-10.6

302-16.8

538-10.2

12-42 .286

.412

TOTALS 53-29 1292-24.4 155-395 .392 85-216 .394 143-180 .794 24+149=173-3.3 109-2 148 66

31-72 .431

42-102

A TO B S

0 0 0 0

0 0 20

0

26

9

22

20

16

16

13

15

14

16

19

12

11

22

15

0 11

0 20

0

0 0 12

▶ GAME-BY-GAME LINESCORES

3+5=8

0+2=21-2

1+1=2

1+6=7

2+4=5

0+1=1

1+4=5

2+0=2

0+1=1 2

0-2

0-2

0-0

0-0

0-0

PF PTS.

5

3 0 0 0

0

2 0 3 0 0 18

0 0 0 0

3

6 0 0 0 0 13

2 0 0

0

0

0 0

3 2 0 0 27

0 ٥ 0 0

3

Λ ٥ n Λ ٥ 13

0 ٥ n n 0 15

4 ٥ Λ 0 16

4

4 0 0 0

2 0

0

0

٥ n ٥

2

0 0 0

0 0 2

FGs 3FGs FTs REBS.

0-0

0-0 1+1=2

0-0

0-0 0-1

1-1 0-0 1-2 0+0=0

1-5

1-2 0-0 0-0 0+4=4

7-8 0-0 0-2 1+5=6 3 14 0 3 0 29

2-3 0-0 1-3 3+0=3

1-3 0-0 0-0 0+1=1

0-0 0-0 0-0 0+0=0

1-2 0-0

3-4 0-0 0-0 0+2=2

0-2 0-0 1-4 2+1=3

1-1 0-0 0-0 2+1=3

0-1 0-0 0-0 1+2=3

0-1 0-0 0-0 1+4=5

1-2 0-0 3-6 2+4=6

0-1 0-0

3-4 0-0 1-2 2+2=4

1-2 0-0 1-6 2+2=4

0-1 0-0 1-2 1+2=3

2-5 0-0

0-2

1-3 0-0 1-2 0+1=1

0-1 0-0 0-0 0+2=2

0-1 0-0 0-0 1+1=2

2-6 0-0 0-0 6+2=8

2-5 0-0

1-2

2-4 0-0 0-1 2+2=4 5 4 0 2 0 0 13

2-3

1-4 0-0 0-0 0+4=4

0-0

0-0

* 0-1 0-0



SEASON & CAREER HIGHS

POINTS

BOTH 14 Oakland (12/1/15)

REBOUNDS

BOTH 8 Auburn (2/24/16)

8 Murray St. (11/20/15)

ASSISTS

BOTH 2 Ole Miss (2/27/16)

2 Tennessee (1/13/16)

2 Missouri (1/6/16)

BLOCKS

BOTH 3 Clemson (12/22/15)

STEALS

BOTH

1 Miss. State (3/10/16) 1 S. Carolina (3/3/16)

1 LSU (1/26/16) 1 Missouri (1/6/16)

MINUTES

BOTH 29 Oakland (12/1/15)

FGs MADE

BOTH 7 Oakland (12/1/15)

FG ATTEMPTS

BOTH 8 Oakland (12/1/15)

3FGs MADE BOTH

3FG ATTEMPTS BOTH

FTs MADE

BOTH 3 Texas A&M (1/16/16)

FT ATTEMPTS

6 Baylor (1/30/16) BOTH

6 Texas A&M (1/16/16)

MISCELLANEOUS STATS SEA. CAR.

DOUBLE-DIGIT POINTS: DOUBLE-DIGIT REBOUNDS: 0 0 **DOUBLE-DOUBLES:** 0 0 **20-POINT GAMES:** 0

Opponent

MURRAY ST.

HIGH POINT

at Seton Hall

KANSAS ST.

WINTHROP

GA.TECH

CLEMSON

R MORRIS

at Florida

MISSOURI

at Ole Miss

TENNESSEE

TEXAS A&M

at Missouri

ARKANSAS

at I SU

at Baylor

AUBURN

FI ORIDA

at Kentucky

at Miss. State

at Vanderbilt

at Auburn

OLE MISS

ALABAMA

at S. Carolina

vs. Miss. State

vs. S. Carolina

S. CAROLINA

OAKLAND

CHATTANOOGA

6-9 • 225 • FR. • F • WESTLAND, MICH. • MAJOR: PREBUSINESS/FINANCE

2015-16 HIGHLIGHTS:

- ♦ Georgia's leading scorer with 11 points in the Bulldogs' exhibition victory over Armstrong State.
- ♦ Fouled out in just nine minutes against High Point but his final whistle was one praised by Mark Fox following the game..." for Mike Edwards to go in there with four fouls and (us) up three and say, 'Do I give up a layup or should I just foul the guy and force him to make two free throws?' Great foul by Mike Edwards." John Brown then converted one of two FTs.
- ◊ Ignited a 15-6 run with an emphatic fast-break dunk midway through the first half against Oakland that cut a nine-point deficit to one.
- ♦ Eventually scored 14 points against Oakland, which is located less than an hour from his hometown.
- ♦ Led UGA in rebounds vs. an SEC foe for the first time against No. 15 Texas A&M with six boards (tying Maten and Ogbeide for team-high).
- ◊ Notched first career start at Missouri.
- ♦ Grabbed a career- and team-high (tying with Maten) eight rebounds at Auburn.
- ♦ Double-digit minutes in every game during 2016 calendar.

CAREER HIGHLIGHTS:

♦ Coached by Rod Watts at John Glenn High School.

15-43 .349

15-43 .349

265-14.7

- ♦ Tabbed captain of the Class A All-State by the Detroit Free Press as a senior.
- Selected to the Basketball Coaches Association of Michigan "Best of the Best" 10-player All-State team as a senior.
- Named first-team All-State by the Associated Press in 2015, as well as second team by the Detroit News and third-team by Preps Hoops Michigan.
- As a senior, averaged a double-double of 18.8 points and 10.3 rebounds per game, as well as 2.5 blocks and 2.3 steals per game.
- ♦ Helped lead the Rockets to the finals of the Class A, District 15 Tourney.

0-0 .000

0-0 .000

♦ Averaged 4.0 points and 4.0 rebounds per game as a junior before his breakout senior campaign. Said John Glenn coach Rod Watts: "(Mike has shown the) most improvement of any player I've ever coached. To go from where he was last year to where he is now, credit his work ethic."

PERSONAL:

2015-16 18-1

TOTALS 18-1 265-14.7

- Michael Markus James Edwards was born on May 20, 1997 in Westland, Mich., and is majoring in PreBusiness/Finance.
- ♦ His father, also named Mike, played defensive end at Michigan State from 1990-92 and tied for team-high sack honors during his senior season with 3.0 for -18 yards.

MIKE'S CAREER STATISTICS OVERALI

						_	4 FII/								
G	P-GS	MP-Avg.	FGs	Pct.	3FGs	Pct.	FTs	Pct.	O+R=TotAvg.	PF-D	Α	TO	BL	ST	PtsAvg.
2015-16	31-1	503-16.2	36-81	.444	0-0	.000	11-35	.314	37+66=103-3.3	76-4	11	28	15	4	83-2.7
TOTALS	31-1	503-16.2	36-81	.444	0-0	.000	11-35	.314	37+66=103-3.3	76-4	11	28	15	4	83-2.7
							SEC								
C	D CC	MD Ava	ECc	Dot	2ECc	Dot	ETc	Dot	OLD-Tot Ava	DE D	٨	TΛ	DI	СT	Dtc Ava

7-20 .350

7-20 .350 27+39=66-3.7 42-3

27+39=66-3.7 42-3

9 10 9 3

9 10

37-2.1

37-2.1



POINTS BOTH

REBOUNDS

BOTH

ASSISTS BOTH

BLOCKS

BOTH

STEALS BOTH

MINUTES

BOTH 2 Missouri (1/6/16)

FGs MADE BOTH -

FG ATTEMPTS BOTH -

3FGs MADE

BOTH -

3FG ATTEMPTS BOTH -

FTs MADE BOTH -

FT ATTEMPTS

BOTH 2 Auburn (2/6/16)

MISCELLANEOUS STATS

SEA. CAR.

DOUBLE-DIGIT POINTS:00DOUBLE-DIGIT REBOUNDS:00DOUBLE-DOUBLES:0020-POINT GAMES:00

6-6 • 220 • FR. • F • ROSWELL, GA. • MAJOR: PREBUSINESS/MANAGEMENT

2015-16 HIGHLIGHTS:

- Recorded a block in the closing minutes of exhibition outing versus Armstrong State.
- ♦ Logged his first regular-season playing time against Clemson.
- Garnered his initial SEC PT in the closing minutes against Missouri in Athens.
- All three of his appearances have come against Tigers – Clemson, Missouri and Auburn.

CAREER HIGHLIGHTS:

- ♦ Attended Tilton School, an independent, college-preparatory school in Tilton, N.H., during 2014-15.
- ♦ Coached by Marcus O'Neil at Tilton.
- Averaged 7.0 points and 3.0 rebounds per game while helping the Rams to a 29-5 finish.
- ♦ Selected as the team's Most Improved Player, one of only three individual awards given by Tilton.
- ♦ HelpedTilton capture the 2015 New England Prep School Athletic Association Class 2A title.

▶ GAME-BY-GAME LINESCORES

, <u> </u>							_				
Opponent CHATTANOOGA	FGs DNP	3FGs	FTs	REBS.	PF P	TS.	Α	то	В	s	M
MURRAY ST.	DNP										
HIGH POINT	DNP										
at Seton Hall	DNP										
OAKLAND	DNP										
KANSAS ST.	DNP										
WINTHROP	DNP										
GA.TECH	DNP										
CLEMSON	0-0	0-0	0-0	0+0=0	0	0	0	0	0	0	
R. MORRIS	DNP										
at Florida	DNP										
MISSOURI	0-0	0-0	0-0	0+0=0	0	0	0	0	0	0	:
at Ole Miss	DNP										
TENNESSEE	DNP										
TEXAS A&M	DNP										
at Missouri	DNP										
ARKANSAS	DNP										
at LSU	DNP										
at Baylor	DNP										
S. CAROLINA	DNP										
AUBURN	0-0	0-0	0-2	0+0=0	0	0	0	0	0	0	
at Kentucky	DNP										
at Miss. State	DNP										
FLORIDA	DNP										
at Vanderbilt	DNP										
at Auburn	DNP										
OLE MISS	0-0	0-0	0-0	0+0=0	0	0	0	0	0	0	0-
at S. Carolina	DNP										
ALABAMA	DNP										
vs. Miss. State	DNP										
vs. S. Carolina	DNP										

- ♦ Then helped the Rams advance to quarterfinals of the National Prep School Championship where Tilton fell to Brewster Academy, the eventual champs.
- ♦ Coached by Brian Marks at Blessed Trinity Catholic High School.
- ♦ As a senior, averaged a team-best 14.0 points and also led the Blessed Trinity in rebounds.
- Helped BlessedTrinity record a 24-7 record and reach the Sweet 16 round of the Georgia Class 3A state tournament.
- ♦ Also played wide receiver for Blessed Trinity's football team.

PERSONAL:

♦ Joseph Connor O'Neill was born on Sept. 5, 1995 in Atlanta, Ga., and is majoring in PreBusiness/Management.

CONNOR'S CAREER STATISTICS

							0	VERA	LL							
	G	P-GS	MP-Avg.	FGs	Pct.	3FGs	Pct.	FTs	Pct.	O+R=TotAvg.	PF-D	Α	TO	BL	ST	PtsAvg.
1	2015-16	4-0	4-1.0	0-0	.000	0-0	.000	0-2	.000	0+0=0-0.0	0-0	0	0	0	0	0-0.0
•	TOTALS	4-0	4-1.0	0-0	.000	0-0	.000	0-2	.000	0+0=0-0.0	0-0	0	0	0	0	0-0.0
								SEC								
	G	P-GS	MP-Avg.	FGs	Pct.	3FGs	Pct.	FTs	Pct.	O+R=TotAvg.	PF-D	Α	TO	BL	ST	PtsAvg.
2	2015-16	3-0	3-1.0	0-0	.000	0-0	.000	0-2	.000	0+0=0-0.0	0-0	0	0	0	0	0-0.0
•	D IATOI	2-0	2-10	0-0	ሰሰሰ	0-0	ሰሰሰ	0₋2	ሰሰሰ	0.0-0.0	Λ.Λ	Λ	Λ	٨	Λ	0.0 0

0

0 0 11

0

6

0 2 1 0 13

0 3 0 0

0

٥

0

٥

0

0 0 0

1 2

8 0 1 0

11

8

4

0 2 0 16

3

0 0 24

2

3

11

18

14

16

18

21

9

8

13

16

22

26

29

20

16

0 16



SEASON & CAREER HIGHS

POINTS

BOTH 11 Vanderbilt (2/20/16)

REBOUNDS

BOTH 13 Miss. State (2/13/16)

ASSISTS

BOTH 3 Texas A&M (1/13/16)

BLOCKS

BOTH 3 S. Carolina (3/3/16)

3 Auburn (2/24/16) 3 Vanderbilt (2/20/16)

STEALS

BOTH 1 Miss. State (3/10/16)

1 Ole Miss (2/27/16)

MINUTES

BOTH 29 Vanderbilt (2/20/16)

FGs MADE

BOTH 5 Vanderbilt (2/20/16)

FG ATTEMPTS

BOTH 9 Vanderbilt (2/20/16)

3FGs MADE BOTH -

3FG ATTEMPTS

BOTH -

FTs MADE

BOTH 3 Ole Miss (1/9/16)

FT ATTEMPTS

BOTH 6 Ole Miss (1/9/16)

MISCELLANEOUS STATS

SEA. CAR.

DOUBLE-DIGIT POINTS: 1 1 1 DOUBLE-DIGIT REBOUNDS: 2 2 DOUBLE-DOUBLES: 0 0 20-POINT GAMES: 0 0

34 DEREK OGBEIDE

Opponent

MURRAY ST.

HIGH POINT

at Seton Hall

OAKLAND

KANSAS ST.

WINTHROP

GA.TECH

CLEMSON

R. MORRIS

MISSOURI

at Ole Miss

TENNESSEE

TEXAS A&M

at Missouri

ARKANSAS

S. CAROLINA

at LSU

at Baylor

AUBURN

FI ORIDA

at Kentucky

at Miss. State

at Vanderbilt

at Auburn

OLE MISS

ALABAMA

at S. Carolina

vs. Miss. State

vs. S. Carolina * 0-3

at Florida

6-8 • 250 • FR. • F • ATLANTA, GA. • MAJOR: PREBUSINESS/MARKETING

CHATTANOOGA DNP (Injured)

DNP (Injured)

DNP (Injured)

DNP (Injured)

DNP (Injured)

0-0 0-0 0-0 0+0=0

0-0 0-0 1-2 0+1=1

1-5 0-0 0-0 2+2=4

3-6 0-0 0-0

2-2 0-0 0-0 1+6=7

4-7 0-0 0-1 2+3=5

2-3 0-0 0-1 0+6=6

3-5 0-0

1-1 0-0 2-3 3+3=6

1-1

0-1 0-0

1-2 0-0 0-0 1+4=5

2-2 0-0 0-2 0+2=2

1-4 0-0 0-0 3+4=7

2-3 0-0 0-0

1-6 0-0

* 2-6

* 4-5

* 5-9

* 2-6

* 0-1

* 2-3

* 2-4 0-0

3-5 0-0 2-3 3+2=5

0-0

0-0

0-0 0-0 3+4=7

0-0 1-2 1+3=4

0-0 0-0 2+5=7

0-0 0-0 0+3=3

0-0

▶ GAME-BY-GAME LINESCORES

2+2=4

3+7=10

0+3=3

2-2 0+2=2

2+3=5

5+2=7

0+2=2

0-0 5+8=13

3-6

0-0

2-4

1-2 4+1=5

0-2 1+3=4

FGs 3FGs FTs REBS. PF PTS. A TO B S MP

2015-16 HIGHLIGHTS:

- Collected a game-high 10 rebounds in Georgia's exhibition matchup with Armstrong State.
- Missed the first five games after sustaining a right shoulder injury in practice following the exhibition.
- ♦ Was cleared to return to action on Friday, Dec. 4.
- Checked in for the first time in the regular season at the 17:27 mark of the first half against Kansas State.
- ♦ Made first career start against Tennessee, becoming the fifth – of now six – current Bulldog to do so as a freshman (others are Edwards, Frazier, Kessler, Mann and Maten).
- Grabbed 13 rebounds at Mississippi State, equaling the most by a Bulldog in a game this season (also Maten vs. Chattanooga).
- Following 11-day break for Finals has averaged 4.4 ppg, 5.4 rpg and 16.1 mpg in last 24 outings.
- Averaged 5.9 rpg in 17.0 mpg in SEC action. Among rebounding leaders for SEC games only, ranked No.

16...and the only player in the top-20 averaging less than 20.0 mpg.

♦ Starter for 12 games, including the last nine contests.

CAREER HIGHLIGHTS:

- ♦ Coached by George E. Washington Jr. at Pebblebrook High School.
- ♦ Transferred to Pebblebrook for his final two seasons after attending Monsignor Percy Johnson Catholic High School in Toronto during his first two years of high school.
- ♦ Named first-team All-State for Class 6A by HoopSeen.com as a senior, as well as a second-team by the Atlanta Journal-Constitution and the Georgia Sports Writers Association.
- ♦ As a senior, averaged 14.8 points, 10.2 rebounds and 4.5 blocks to lead Pebblebrook to a 27-6 finish and a runner-up showing in the Georgia 6A state tournament.
- ♦ Wrapped up his prep career with a double-double of 14 points (on 7-of-11 FG shooting) and 24 rebounds in a 59-58 loss in the 6A state title tilt to Wheeler, which finished No. 6 in the final USAToday Super 25 Expert Rankings.
- ♦ Set a Georgia High School Association (GHSA) record for state championship and state tournament games with his 24 boards against Wheeler in the 2015 6A state final.

PERSONAL:

- ♦ Derek Ik Ogbeide was born on March 28, 1997 in Lagos, Nigeria and is majoring in PreBusiness/Marketing.
- ♦ Recipient of the Leon Farmer Athletic Scholarship Endowment.
- ♦ Born in Lagos, Nigeria, Derek lived in succession in London, Sweden, Maryland, Nigeria, Maryland and Canada before attending Pebblebrook as a junior and senior.

DEREK'S CAREER STATISTICS

					0	VERA	LL							
GP-GS	MP-Avg.	FGs	Pct.	3FGs	Pct.	FTs	Pct.	O+R=TotAvg.	PF-D	Α	TO	BL	ST	PtsAvg.
2015-16 26-12	392-15.1	45-95	.474	0-0	.000			45+86=131-5.0						
TOTALS 26-12	392-15.1	45-95	.474	0-0	.000	17-36	.472	45+86=131-5.0	46-1	12	32	20	2	107-4.1
						SEC								
GP-GS	MP-Avg.	FGs	Pct.	3FGs	Pct.	FTs	Pct.	O+R=TotAvg.	PF-D	Α	TO	BL	ST	PtsAvg.
2015-16 18-10	306-17.0	35-73	.479	0-0	.000			39+68=107-5.9						
TOTAL \$ 18-10	306-170	35.73	479	0-0	000	14.28	500	39468-107-5 9	35.1	Q	27	16	1	84.47

0

LLIAM JACKSON II

SEASON & CAREER POINTS 6 Texas A&M (1/13/16) REBOUNDS 5 Clemson (12/22/15) ASSISTS 3 Robert Morris (12/29/15) **BLOCKS** 2 Robert Morris (12/29/15) **STEALS** 2 Robert Morris (12/29/15)

2 Winthrop (12/8/15) MINUTES 19 Robert Morris (12/29/15)

SEASON CAREER **POINTS** 25 Miss. State (2/13/16) 25 Miss. State (2/13/16) REBOUNDS 13 Chattanooga (11/13/15) 13 Chattanooga (11/13/15)

ASSISTS 3 Missouri (1/6/16) 3 Missouri (1/6/16) **BLOCKS** 6 Missouri (1/20/16) 6 Missouri (1/20/16) 6 Chattanooga (12/2/14)

STEALS 1 9 times, most recent 2 Troy (11/21/14) Alabama (3/5/16)

MINUTES 40 Chattanooga (11/13/15) 40 Chattanooga (11/13/15)

3 JUWAN PARKER

SEASON CAREER POINTS 15 Miss. State (2/12/14) REBOUNDS 9 Gardner-Webb (12/19/13) **ASSISTS** 4 Missouri (2/25/14) 4 Ole Miss (2/15/14) **BLOCKS** 1 6 times, most recent Auburn (3/7/15) **STEALS** 3 Gardner-Webb (12/19/13) **MINUTES** 32 Davidson (11/21/13)

CHARLES MANN

SEASON 21 Miss. State (2/13/16) **POINTS**

29 Vermont (3/19/14) **REBOUNDS** 9 LSU (1/26/16) 10 Norfolk St. (1/3/15) 10 LSU (3/8/14)

ASSISTS 6 Missouri (1/6/16)

8 Miss, State (3/5/14) 8 Tennessee (3/2/13) 2 S. Florida (11/30/12)

CAREER

BLOCKS 1 High Point (11/25/15) **STEALS**

4 Chattanooga (11/13/15) 4 Chattanooga (11/13/15) 4 Gonzaga (11/26/14)

MINUTES 41 Chattanooga (11/13/15) 50 Mercer (12/27/14)

12 KENNY GAINES

SEASON CAREER 35 Murray St. (11/20/15) 35 Murray St. (11/20/15) **POINTS** REBOUNDS 9 Florida (2/16/16) 10 Mercer (12/27/14)

ASSISTS 4 Robert Morris (12/29/15) 5 Mercer (12/27/14) 5 Lipscomb (12/14/13)

BLOCKS 3 High Point (11/25/15) 4 Troy (11/23/14) **STEALS** 3 3 times, most recent 2 5 times, most recent

Ole Miss (2/27/16) Texas A&M (2/11/15) MINUTES 40 Arkansas (1/23/16) 40 Arkansas (1/23/16)

E'TORRION WILRIDGE

SEASON & CAREER **POINTS** 8 Chattanooga (11/13/15) REBOUNDS 8 High Point (11/25/15) **ASSISTS** 2 Ole Miss (2/27/16) Ga. Tech (12/19/15) 2 Seton Hall (11/28/15) 2 High Point (11/25/15) **BLOCKS** 2 Ga. Tech (12/19/15) 2 Winthrop (12/8/15)

STEALS 2 Kansas St. (12/4/15) **MINUTES** 26 Chattanooga (11/13/15)

BRANDON YOUNG

SEASON **POINTS** 1 Ga. Tech (12/19/15) **REBOUNDS**

CAREER 1 Ga. Tech (12/19/15) 1 S. Carolina (1/31/15) 1 LSU (2/6/14)

ASSISTS 1 Robert Morris (12/29/15) 1 Robert Morris (12/29/15)

BLOCKS STEALS

MINUTES 3 Auburn (2/6//16) 3 Auburn (2/6/16)

3 Chattanooga (12/2/13) 3 Nebraska (11/24/13)

15 OSAHEN IDUWE

SEASON CAREER **POINTS** 2 4 times, most recent 2 4 times, most recent Kentucky (2/9/16) Kentucky (2/9/16) REBOUNDS 2 Texas A&M (1/13/16) 2 Texas A&M (1/13/16) ASSISTS **BLOCKS** 1 Florida (1/2/16) 1 Florida (1/2/16)

1 Vanderbilt (1/14/15) 1 S. Carolina (1/31/15) 1 Troy (11/21/14)

MINUTES 6 Auburn (2/6/16) 6 Auburn (2/6/16) 6 S. Carolina (1/31/15)

30 J.J. FRAZIER

2 Ga. Tech (11/14/14)

5 Auburn (2/6/16)

5 Ole Miss (1/9/16)

STEALS

SEASON **POINTS** REBOUNDS 10 Winthrop (12/8/15)

CAREER 35 Ga. Tech (12/19/15) 37 Miss. State (1/24/15) 11 Seton Hall (12/21/14) ASSISTS 11 Baylor (1/30/16) 11 Baylor (1/30/16)

BLOCKS 1 4 times, most reent

Missouri (1/6/16) STEALS 5 Auburn (2/6/16)

5 Ole Miss (1/9/16) MINUTES

39 S. Carolina (3/11/16) 45 Mercer (12/17/14)

24 HOUSTON KESSLER

SEASON **POINTS** 7 Arkansas (1/23/16) 7 Missouri (1/6/16)

REBOUNDS 10 Missouri (1/20/16) **ASSISTS** 2 Baylor (1/30/16)

BLOCKS 2 Arkansas, Winthrop & Kansas St.

STEALS 2 Miss. State, Missouri-2 & Clemson

MINUTES

CAREER 7 Arkansas (1/23/16)

7 Missouri (1/6/16) 7 Kentucky (2/3/15) 10 Missouri (1/20/16)

2 Baylor (1/30/16) 2 Arkansas, Winthrop

& Kansas St. Miss. State, Missouri-2 & Clemson

29 Arkansas (1/23/16) 29 Arkansas (1/23/16)

KENNY PAUL GENO

SEASON POINTS

CAREER 13 Seton Hall (11/28/15) 13 Seton Hall (11/28/15) REBOUNDS 7 Miss, State (3/10/16) 7 Miss. State (3/10/16)

ASSISTS 7 Robert Morris (12/29/15) 7 Robert Morris (12/29/15) 2 S. Carolina (3/3/16) **BLOCKS** 2 S. Carolina (3/3/16)

2 High Point (11/25/15) 2 High Point (11/25/15) **STEALS** 2 Florida-2, Murray St. Chattanooga

2 4 times, most recent Florida (2/16/16)

MINUTES 35 Chattanooga (11/13/15) 35 Chattanooga (11/13/15)

MIKE EDWARDS

SEASON & CAREER POINTS 14 Oakland (12/1/15)

REBOUNDS 8 Auburn (2/24/16), Murray St. (11/20/15)

ASSISTS 2 Ole Miss (2/27/16), Tennessee (1/13/16) & Missouri (1/6/16)

BLOCKS 3 Clemson (12/22/15)

STEALS 1 Miss. State (3/10/16), S. Carolina (3/3/16),

LSU (1/26/16) & Missouri (1/6/16)

MINUTES 29 Oakland (12/1/15)

33 CONNOR O'NEILL

SEASON & CAREER

POINTS REBOUNDS ASSISTS **BLOCKS STEALS**

MINUTES 2 Missouri (1/6/16)

DEREK OGBEIDE

SEASON & CAREER POINTS 11 Vanderbilt (2/20/16) REBOUNDS 13 Miss, State (2/13/16) **ASSISTS** 3 Texas A&M (1/13/16) **BLOCKS** 3 S. Carolina (3/3/16) 3 Auburn (2/24/16) 3 Vanderbilt (2/20/16)

STEALS 1 Miss. State (3/10/16) 1 Ole Miss (2/27/16)

MINUTES

29 Vanderbilt (2/20/16)

DOUBLE-DIGIT DOGS

POINTS SEA. CAR. | REBOUNDS SEA. CAR. Yante Maten 27 32 Yante Maten 10 11 42 2 J.J. Frazier 24 Derek Ogbeide 2 2 Kenny Gaines 21 66 J.J. Frazier 1 Charles Mann 18 70 Houston Kessler 1 2 Mike Edwards Charles Mann U Kenny Paul Geno Kenny Gaines 0 1 Derek Ogbeide DOUBLE-DOUBLES SEA. CAR. DOUBLE-DOUBLES SEA. CAR. Yante Maten 9 10 Charles Mann 0 J.J. Frazier 2 Kenny Gaines 0

RADIO



HEAD COACH MARK FOX 125-101 in 7th season at UGA 248-144 in 12th season overall



WILLIAM JACKSON II 6-4 • 185 • Fr. • G Athens, Ga.



YANTE MATEN 6-8 • 240 • So. • F Pontiac, Mich.



JUWAN **PARKER** 6-4 • 205 • Jr. • G Tulsa, Okla.



CHARLES MANN 6-5 • 215 • Sr. • G Alpharetta, Ga.



KENNY GAINES 6-3 • 205 • Sr. • G Atlanta, Ga.



E'TORRION WILRIDGE 6-6 • 215 • Fr. • F Beaumont, Texas



BRANDON YOUNG 5-10 • 160 • Jr. • G Atlanta, Ga.



OSAHEN IDUWE 6-10 • 245 • So. • F Benin City, Nigeria



HOUSTON KESSLER 6-8 • 225 • R-Jr. • F Newnan, Ga.



KENNY PAUL GENO 6-6 • 210 • Jr. • F Booneville, Miss.



J.J. **FRAZIER** 5-10 • 155 • Jr. • G Glennville, Ga.



MIKE EDWARDS 6-9 • 225 • Fr. • F Westland, Mich.



CONNOR O'NEILL 6-6 • 220 • Fr. • F Roswell, Ga.



DEREK OGBEIDE 6-8 • 250 • Fr. • F Atlanta, Ga.



15 **OSAHEN** (Oh-suh-hen) **IDUWE** (Ee-doo-way)

34 Derek OGBEIDE (Owhg-BAY-DAY)

1 YANTE (Yahn-tay) MATEN (May-tin)

3 JUWAN (Jah-wahn) Parker

13 E'TORRION (Ee-tore-ee-un) Wilridge

2015-16 GEORGIA ROSTERS

NUMERICAL

NO.	NAME	HT.	WT.	PO5.	CLEXP.	HOMETOWN / PREVIOUS SCHOOL
0	William Jackson II	6-4	185	G	FrHS	Athens, Ga. / Athens Christian School
1	Yante Maten	6-8	240	F	So1L	Pontiac, Mich. / Bloomfield Hills High School
3	Juwan Parker	6-4	205	G	Jr2L	Tulsa, Okla. / Booker T. Washington High School
4	Charles Mann	6-5	215	G	Sr3L	Alpharetta, Ga. / Milton High School
12	Kenny Gaines	6-3	205	G	Sr3L	Atlanta, Ga. / Whitefield Academy
13	E'Torrion Wilridge	6-6	215	F	FrHS	Beaumont, Texas / Central Medical Magnet High School
14	Brandon Young	5-10	160	G	Jr2L	Atlanta, Ga. / Marist School
15	Osahen Iduwe	6-10	245	F	So1L	Benin City, Nigeria / St. John's NW Military Academy
24	Houston Kessler	6-8	225	F	RJr-2L	Newnan, Ga. / Landmark Christian School
25	Kenny Paul Geno	6-6	210	F	Jr2L	Booneville, Miss. / Booneville High School
30	J.J. Frazier	5-10	155	G	Jr2L	Glennville, Ga. / Faith Baptist Christian Academy
32	Mike Edwards	6-9	225	F	FrHS	Westland, Mich. / John Glenn High School
33	Connor O'Neill	6-6	220	F	FrHS	Roswell, Ga. /Tilton (N.H.) School
34	Derek Ogbeide	6-8	250	F	FrHS	Atlanta, Ga. / Pebblebrook High School

ALPHABETICAL

NO.	NAME	HT.	WT.	PO5.	CLEXP.	HOMETOWN / PREVIOUS SCHOOL
32	Mike Edwards	6-9	225	F	FrHS	Westland, Mich. / John Glenn High School
30	J.J. Frazier	5-10	155	G	Jr2L	Glennville, Ga. / Faith Baptist Christian Academy
12	Kenny Gaines	6-3	205	G	Sr3L	Atlanta, Ga. / Whitefield Academy
25	Kenny Paul Geno	6-6	210	F	Jr2L	Booneville, Miss. / Booneville High School
15	Osahen Iduwe	6-10	245	F	So1L	Benin City, Nigeria / St. John's NW Military Academy
0	William Jackson II	6-4	185	G	FrHS	Athens, Ga. / Athens Christian School
24	Houston Kessler	6-8	225	F	RJr-2L	Newnan, Ga. / Landmark Christian School
4	Charles Mann	6-5	215	G	Sr3L	Alpharetta, Ga. / Milton High School
1	Yante Maten	6-8	240	F	So1L	Pontiac, Mich. / Bloomfield Hills High School
33	Connor O'Neill	6-6	220	F	FrHS	Roswell, Ga. /Tilton (N.H.) School
34	Derek Ogbeide	6-8	250	F	FrHS	Atlanta, Ga. / Pebblebrook High School
3	Juwan Parker	6-4	205	G	Jr2L	Tulsa, Okla. / Booker T. Washington High School
13	E'Torrion Wilridge	6-6	215	F	FrHS	Beaumont, Texas / Central Medical Magnet High School
14	Brandon Young	5-10	160	G	Jr2L	Atlanta, Ga. / Marist School

HEAD COACH:

Mark Fox (Eastern New Mexico '91)

ASSOCIATE HEAD COACH:

Philip Pearson (Alabama '93)

ASSISTANT COACHES:

Jonas Hayes (Georgia '04) Yasir Rosemond (Oregon '03)

PRO-NUN-SEE-A-SHUN GUY'D

Kenny Paul **GENO** (Jee-no)

OSAHEN (Oh-suh-hen) IDUWE (Ee-doo-way)

Derek OGBEIDE (Ohwg-BAY-DAY)

YANTE (Yahn-tay) MATEN (May-tin)

JUWAN (Jah-wahn) Parker

E'TORRION (Ee-tore-ee-un) Wilridge